

G.		



# CENSUS OF MASSACHUSETTS:

# 1885.

PREPARED UNDER THE DIRECTION OF

### CARROLL D. WRIGHT,

CHIEF OF THE BUREAU OF STATISTICS OF LABOR.

## VOLUME III.

# AGRICULTURAL PRODUCTS AND PROPERTY.

#### BOSTON:

WRIGHT & POTTER PRINTING COMPANY, STATE PRINTERS, 18 Post Office Square. 1887.



# TABLE OF CONTENTS.

Analysis of tabular presentations	for	Volu	ıme I	IT.	Agr	icult	aral	Prodi	icts	and	Page
Property,											xvii-lxii
TABI	ULAI	R P	RESE	NT.	AT10	NS.					
[In the tabular presentations beginni 'CAPITAL' letters; the names of citien "Roman" letters.]	ng on	page	e 566,	the	names	of c					
AGRICULTURAL PRODUCTS AND PI	ROPE	RTY.	By	To	wns,						1-586
[A classified showing of agricultural prohe quantity and value of agricultural profined fagricultural property, with aggregates occapitulation of aggregates, and percentaities, and towns, and for the State. For a pry notes on pages 3-6.]	roduct ducts of proc ges of	s and and a lucts : value	proper articles and pro of pro	ty by of d opert duct	y cities lomesti y by c s of val	ie or l lassitic lue of	iome i ed title prope	manufa s, foll rty, by	icture owed coun	and by a ties,	
Explanatory notes,											3~6
Agricultural products and proj	perty	by t	owns	, .							7-565
Abington (Plymouth),											419-421
Acton (Middlesex), .											294, 295
Acushnet (Bristol), .											76-78
Adams (Berkshire), .											25, 26
Agawam (Hampden), .											215-217
Alford (Berkshire), .											26-28
Amesbury (Essex)											117, 118
Amherst (Hampshire),											255, 256
Andover (Essex),											118-120
Arlington (Middlesex),											295-297
Ashburnham (Worcester),											466, 467
Ashby (Middlesex), .											297, 298
Ashfield (Franklin), .										•	170, 171
Ashland (Middlesex), .					Ċ	· ·	Ť			•	299, 300
Athol (Worcester), .		Ċ				Ċ		•	•	•	467-469
Attleborough (Bristol),			•	•	•	•	•	•	•	•	78-80
Auburn (Worcester),	:		:			•			•	•	469-471
Ayer (Middlesex), .	•		•	•	•	٠	•	•	•	٠	300-302
ayer (madiesex),	•	•	•	•	•	•	•	•	•	•	a00-a02
Barnstable (Barnstable),											7, 8
Barre (Worcester), .						Ċ	·	·	·	•	471-473
Becket (Berkshire), .						•	·	·	•	•	28, 29
Bedford (Middlesex), .		·		•	•	•	•	•	•	•	302, 303
Belchertown (Hampshire),	Ĭ.		Ċ		•				•		257, 258
Bellingham (Norfolk),		•	•	•	•	•	•	٠	•		381, 382
Belmont (Middlesex),.		•	•	•		•		•	•	•	303-305
Berkley (Bristol), .			•	•		•		•	•	•	
Berlin (Worcester),	•	•	•	•	•	•	•	•	•	•	80, 81
Bernardston (Franklin),	•	•	•	•	•	٠	•	•	•	•	473, 474
Percela (Frankin),	•	•	•	•	•	٠	•	•	•	•	172, 173

AGRICU	LTURAL PRODUCTS AND PR	OPE	RTY.	Ву	Tov	vns-	- Cor	ı.				
Ag	ricultural products and prop	erty	by t	owns	— С	on.						Page
												-
	Blackstone (Worcester),											475, 476
	Blandford (Hampden),											
	Bolton (Worcester), .											476-478
	Boston (Suffolk), .											461, 462
	Boston (Suffolk), . Bourne (Barnstable), .											8, 9
	Boxborough (Middlesex),											307, 308
	Boxford (Essex), .					Ĭ.		• .	Ţ.	·	•	122, 123
	Boylston (Worcester),									·	٠.	478, 479
	Bradford (Essex),		•	•				•				123-125
	Braintree (Norfolk), .				·				Ċ		Ċ	383, 384
	Brewster (Barnstable),							•	•			10
	Bridgewater (Plymouth),		·	•		·	·		:			421, 422
	Brimfield (Hampden),		•	•	•	•	•	•	•	•		219, 220
	Brockton (Plymouth),		•		•			•	•	•		
	Brookfield (Worcester),		•	•				•	•	•		480, 481
	Brookline (Norfolk), .		•	•	•	•	•	•	•	•		384, 385
	Buckland (Franklin), .		•	•	•	•	•	•	•	•	•	,
	Burlington (Middlesex),	•	•	•	•	•	٠	•	٠	•	•	
	burnington (Middlesex),	•	•	•	٠	•	•	٠	•	•	٠	308, 309
	Company (Middlesser)											910
	Cambridge (Middlesex),		٠	٠	•	•	•	•	٠	•	•	310
	Canton (Norfolk), .	•	٠	٠	٠	•	•	•	•	•	•	385-387
	Carlisle (Middlesex), .	•	•	•	٠	•	•	•	•	•		310-312
	Carver (Plymouth), .		٠	•	٠	•	•	•	•	•	٠	424, 425
	Charlemont (Franklin),	•	•	•	٠	•	•	•	•	•		175-177
	Charlton (Worcester),	•	٠	•	•	•	•	•		•		481-483
	Chatham (Barnstable),	•	•	•	٠	•	•	•		•		10, 11
	Chelmsford (Middlesex),		•	•	•	•	•	•	•		٠	312-314
	Chelsea (Suffolk), .	•	•		٠	•	•	•		•		462, 463
	, , , , , , , , , , , , , , , , , , , ,				•		•					29 - 31
	Chester (Hampden), .	•	•	•	•	•	•		•			220 - 222
	Chesterfield (Hampshire),			•	•	•	•	•	•			<b>259</b> , 260
	Chicopee (Hampden), .			•	•	•	•					222 - 224
	Chilmark (Dukes), .											108-110
	Clarksburg (Berkshire),											31, 32
	Clinton (Worcester), .											483.484
												387, 388
	Colrain (Franklin), .											177 - 179
	Concord (Middlesex),.											314, 315
	Conway (Franklin), .											179 - 181
	Cottage City (Dukes),											110, 111
	Cummington (Hampshire).											260 - 262
	Dalton (Berkshire), .			•		•	•					32 - 34
	Dana (Worcester), .											485, 486
	Danvers (Essex),											125 - 127
	Dartmouth (Bristol), .											82, 83
	Dedham (Norfolk), .											388 - 390
	Deerfield (Franklin), .											181, 182
	Dennis (Barnstable), .											11. 12
	Dighton (Bristol), .							,				83 - 85
	Douglas (Worcester),											486-488
	Dover (Norfolk), .						,					390, 391
	Dracut (Middlesex), .											316, 317
	Dudley (Worcester), .											488, 489
	Dunstable (Middlesex),											317-319
	Duxbury (Plymouth),.											426, 427

Agricultural products and prop	erty	by t	towns	s — C	on.						Page
East Bridgewater (Plymou	th).										427-129
Footham (Pometable)											10 10
Easthampton (Hampshire) Easton (Bristol), Edgartown (Dukes), Egremont (Berkshire), Enfield (Hampshire),											262, 263
Easton (Bristol).	,	Ċ									85-87
Edgartown (Dukes)						• .		Ċ		·	111-113
Egrement (Berkshire)		·	·	·	·	Ť		Ţ.	Ţ.	•	34-36
Entield (Hampshire)	•	•	•	•	•	•	•	•	•	•	261 265
Freing (Franklin)	•	•	•	•	•	•	•	•	•	•	183, 184
Erving (Franklin), . Essex (Essex),	•	•	•	•	•	•	•	•	•	•	127, 128
Everett (Middlesex)	•	•	•	•	•	•	•	٠	•		
Everett (Middlesex).	•	•	•	•	•	•	•	•	٠	•	010, 020
Fairhaven (Bristol), .											87, 88
FALL RIVER (Bristol),											89, 90
Falmouth (Barustable)		i			• •	· ·					14, 15
Falmouth (Barnstable), FITCHBURG (Worcester),		·	·				•		·	·	
Florida (Berkshire)	•	•	•	•	•	•	•				
Florida (Berkshire), .	•	•	•	•	•	•	•	•	•	•	391-393
Foxborough (Norfolk), Framingham (Middlesex),	•	•	•	•	•	•	•	•	•		320-322
Franklin (Norfolk)	•	•	•	•	•	•	•	•	•	•	393, 394
Franklin (Norfolk), . Freetown (Bristol), .	•	•	•	•	•	•	•	•	•	•	90, 91
ricciowii (Blistoi), .	•	•	•	•	•	•	٠	٠	•	•	30, 31
Gardner (Worcester), .											491-493
Gardner (Worcester), . Gay Head (Dukes), .											113, 114
Georgetown (Essex), .											128-130
Gill (Franklin)	•	·			•	Ī	•	·		•	184-186
Gill (Franklin), GLOUCESTER (ESSEX), .		·	•		•	•		•			
Goshen (Hampshire), .	•	•	•	•	•	•	٠				
Gosnold (Dukes)	•	•	•	•	•	·	•	•	•	•	114, 115
Gosnold (Dukes), Grafton (Worcester),.	•	•	•	•	•	•	•	•	•		
Granby (Hompeline)	•	•	•	•	•	•	•	•	•	•	267, 268
Granby (Hampshire), . Granville (Hampden),	•	•	•	•	•	•	•		•	•	
Granville (Hampden), Great Barrington (Berkshi		•	•	•	•	•		•			
Creanfold (Franklin)	iej,	•	•	•	•	•	•	•			186, 187
Greenfield (Franklin), Greenwich (Hampshire),	•	•	٠	•	•	٠	٠	•	•	•	
Greenwich (Hampshire),	•	٠	•	•	•	,	•	•	•		268-270
Groton (Middlesex), .	•	•	•	•	•	•	•	•	•	•	322-324 132, 133
Groveland (Essex), .	•	•	•	•	•	•	•	•	•	•	102, 100
Hadley (Hampshire), .											270-272
Halifax (Plymouth), .							,				429,430
Hamilton (Essex).											134, 135
Hamilton (Essex), Hampden (Hampden), Hancock (Berkshire),											226, 227
Hancock (Berkshire), .											39-41
											431, 432
Hanson (Plymouth), .						·		·	Ċ		432, 433
Hardwick (Worcester),		•		Ť	Ť	•	•	·	·	·	494-496
Harvard (Worcester),	•	•		•			•	•	•	•	496-498
Harwich (Barnstable),	•	•	•	•	•	•	•	•	•	•	15, 16
Hattield (Hampshire),	•	•	•	•	•	•	•	•	•	•	272, 273
	•	•	•	•	•	•	•	•	•	•	
HAVERHILL (Essex), .	•	•	•	•	•	•	•	•	•	•	135-137
Hawley (Franklin), .	•	٠	•	•	•	•		•	•	•	188, 189
Heath (Franklin), .	٠	•	•	•	٠	•	•	•	•	٠	189-191
Hingham (Plymonth)	:	•	•	•	•	•	•	•		•	434, 435
Hinsdale (Berkshire),.	•	•	٠	•	٠	•	•	•	•	•	41. 42
Holbrook (Norfolk)		•	•	•	•	•	•			٠	395
Holden (Worcester), .	•	•		•	•	•	•	•	•	٠	498-500
Holland (Hampden), .	•	•	•	٠	•	•	•	•	•	•	228, 229
Holliston (Middlesex),	•	•	•	•	•	•	3		•	•	<b>324</b> , 325

AGRICULTURAL PRODUCTS AND PRO	OPEI	RTY.	By	Tov	vys –	- Cor	ı.				
Agricultural products and prop	erty	by t	owns	s — C	on.						Page
Holyoke (Hampden),		·									229-23
Hopkinton (Middlesex).											296 29
Hubbardston (Worcester), Hudson (Middlesex), Hull (Plymouth), Huntington (Hampshire), Hyde Park (Norfolk).						-		·	•	•	500 50
Undson (Middlesex)						•		•	•	•	397 990
Hull (Plymouth).		Ċ	· ·	•	•	•	•	•	•	•	125 426
Huntington (Hampshire)	•	•	•	•	•	•	•	•	•	•	971 97
Hyde Park (Norfolk)	•	•	•	•	•	•	•	•	•	•	214, 216
Ti, de Talk (Nolloik).	•	•	•	•	•	•	•	•	•	•	99(
Ipswich (Essex), .	•	•	•	•	•	•	•	٠	٠		137, 138
Kingston (Plymouth),			•		•						436, 437
Lakeville (Plymouth).											437-439
Lancaster (Worcester),											
Lancaster (Worcester), Lanesborough (Berkshire),											42-4
Lawrence (Essex), .		·			•	•	•				
Lee (Borkshire)	•	•	•	•	•	•	•	•	•	•	11 1
Laignston (Warneston)	•	•	•	•	•	•	•	•	•	•	502 505
Lee (Berkshire), Leicester (Worcester), Lenox (Berkshire), . Leominster (Worcester), Leverett (Franklin), .	•	•	•	•	•	•	•	•	•	•	505-50a
Lenox (Berkshire),	•	•	•	•	•	•	•	•	•	•	40, 47
Leominster (Worcester),	•		•	•	•	٠	•	•	•	•	505, 500
Leverett (Franklin),	•	•	•	•	•	•	•	•	•	٠	191, 19:
Lexington (Middlesex),				•	•	•	•	•			-329, 330
Leyden (Franklin), Lincoln (Middlesex), .	•		•	•	•	•	•	•		•	192-194
Lincoln (Middlesex), .			•	•	•	•	•	٠	•		331, 332
Littleton (Middlesex), Longmeadow (Hampden), Lowell (Middlesex), Ludlow (Hampden),			•	•	•	•	•	•			332-334
Longmeadow (Hampden),											231-233
Lowell (Middlesex)											334, 335
Ludlow (Hampden), .											233, 234
Lunenburg (Worcester),											507, 508
Lynn (Essex),											140, 141
Lunenburg (Worcester), LYNN (Essex), Lynnfield (Essex),					•			·	•		141, 142
31 (35 131)											997
Malden (Middlesex), .	•	•	•	•		•		٠		•	336
Malden (Middlesex), .  Manchester (Essex), .  Manchester (Essex), .	•	•	•	•	•	•	•		•		
Mansheld (Bristol)	•	•	•	•	•	•	•		•		92, 93
Marblehead (Essex), . Marion (Plymouth)	•	•	•	•	•	•	•	•	•	٠	144, 145
Marion (Plymouth)		•	•	•	•	•	•	•			439, 440
Marlborough (Middlesex),				•	•	•	•				337, 338
Marshfield (Plymouth), Mashpee (Barnstable).				•							440-442
Mashpee (Barnstable).											16, 17
Mattapoisett (Plymouth),											442-444
Maynard (Middlesex),											338-340
Maynard (Middlesex), Medfield (Norfolk),											397, 398
Medford (Middlesex).											340, 341
Medway (Norfolk),	•	•	•	Ť	·	·					398-400
Melrose (Middlesex),		:	:	·	Ċ		:	·	·	•	341, 342
Mendon (Worcester), .											508-510
	•	•	•	•	•	•	•	•	•		145, 140
Merrimac (Essex), .	•	•	•	•	•	٠	•	•	•	٠	
Methuen (Essex), .	•	•	•	•	•	•	٠	٠	•	٠	147, 148
Middleborough (Plymouth)		•	•		•	٠	•	•	•	•	444, 445
, i	•	•	•	٠	٠	•	•	•	•	٠	275-277
Middleton (Essex), .	•	•	•	•		•	•	•			148, 149
Milford (Worcester), .				•	•	•	•				510-512
Millbury (Worcester),						•	•	•			512, 513
Millis (Norfolk),					•		•	•			<b>4</b> 00, 401
											401-403
Monroe (Franklin), .											194, 195

AGRICULTURAL PRODUCT	s and Pro	PER	ΓY.	Вх	Tow	rs —	-Con					
Agricultural product	s and prope	erty I	by t	owns	- C	on.						Page
Monson (Hampd												235, 236
Montague (Fran	klin), .											196, 197
Monterey (Berks	shire),											47-49
Monterey (Berks Montgomery (H:	ampden),											237, 238
Mount Washingt	ton (Berksl	ıire)	,									49, 50
** * * * * * * * * * * * * * * * * * * *												
Nahant (Essex). Nantucket (Nant				•	•	•	•	•				150 380, 381
				٠	•	•	•	٠	٠		٠	
Natick (Middlese			٠	٠	٠		•	•	•	•		343, 344
Needham (Norfo						•	•	•			٠	403, 404
New Ashford (B	erkshire),	•	•	٠	•	٠	•	•	٠		٠	50-52
NEW BEDFORD (	Bristol),	•	•		•	•	•	•			٠	93-95
New Braintree (				•		•	•	•	•	٠	٠	513 - 515
Newbury (Essex			•			•	•	•		٠		
Newburyport (								•		•		152, 153
New Marlboroug	th (Berkshi	ire),	٠					•			•	52, 53
New Salem (Fra	nklin),											198, 199
Newton (Middle	esex),											344. 345
Norfolk (Norfol	k), .											404-406
Norfolk (Norfol North Adams (B	Berkshire),											54, 55
NORTHAMPTON (	Hampshire	),										277, 278
North Andover ( Northborough (	Essex).											153-155
Northborough (	Worcester)											
Northbridge (W	orcester).											
North Brookfield												
Northfield (Fran				Ċ			·	Ċ				199-201
North Reading (					:		:					346, 347
Norton (Bristol)			•				•			•		
Norwood (Norfe					•		•	:				406, 407
1011 poor (1011)	), ·	•	•		•	•	•	•	•	•	•	400, 407
Oakham (Woree	ster)											520, 521
Orange (Frankli												
Orleans (Barnsta			-									17-19
Otis (Berkshire)	,							·	·			<b>5</b> 5, 56
Oxford (Worees					:		:	·				522, 523
Oxford (Worces		•	•	•	•	•	•	•	•	•	•	022, 020
Palmer (Hampde												238-240
Paxton (Worces	ter), .											523-525
Peabody (Essex)												155, 156
Pelham (Hampsl												279, 280
Pembroke (Plym	nouth).											
Pepperell (Midd)	lesex).											
Peru (Berkshire												
Petersham (Wor		•	•	•	•	•	•	•	•	•	•	525, 526
Phillipston (Wo:		•	•		•	•	•	•	•	•	•	527, 528
Pittsfield (Berks		•	•	•	•	•	•		•	•	•	58-60
Plaintield (Ham		•	•	•	•	•	•		•	•		280-282
Plymouth (Plym		•	•	•	•	•	•	•	•	•	•	
		•	•	•	•	•		•	•	•		447-419
Plympton (Plym	/ '	•	•	•	•	•		•	•	•	٠	449, 450
Prescott (Hamps		•	•	•	٠	•	٠		•		٠	282, 283
Princeton (Word		•	•	•	•	٠	•		•	٠	•	528-530
Provincetown (I	Barnstable)	,	•	٠	•	•	•	•	•	٠	٠	19, 20
Quincy (Norfolk	:), .											407, 408
Randolph (Norf	olk)											408-410
Rayuham (Brist	• . ′	•	•	•	•	•	•	•	•	•	•	96-98
nayimam (Brist	ol), .		•									36-38

AGRICULTURAL PRODUCTS AND PRO	PER	TY.	Ву	Tow	rs —	- Con				
Agricultural products and prope	rty	by t	owns	— C	on.					Page
Reading (Middlesex), .										349, 350
	,									
										463, 464
Richmond (Berkshire).										
Rochester (Plymoath),										450-452
Rockland (Plymouth),										452, 453
Rockport (Essex),										
Rowe (Franklin), .										203-205
Rowley (Essex),										158, 159
Royalston (Worcester),										
Russell (Hampden), .										
Rutland (Worcester), .	•	•	•							
Salem (Essex),										160, 161
Salisbury (Essex), .										
·Sandisfield (Berksbire).										62, 63
Sandwich (Barnstable),										20, 21
Saugus (Essex),					•					163, 164
Savoy (Berkshire), .			Ċ				· ·	•	Ċ	63-65
Savoy (Berkshire), . Scituate (Plymouth), .		•	•	•	•	•	•	•	·	453-455
Seekonk (Bristol).										100, 101
Sharon (Norfolk)	•	٠	•	•	•	•	•			
Sharon (Norfolk), . Sheffield (Berkshire), .	•	•	•	•	•	. :				
Shelhumo (Franklin)	•	•	•	•	•					
Shelburne (Franklin), . Sherborn (Middlesex),	•	•	•	•	٠	•				
Sherborn (Middlesex), Shirley (Middlesex), .	•	•	•	•		•				351, 352
Shirley (Middlesex), .	•	•	•	•	•					352-354
Shrewsbury (Worcester),	•	•	•	•	•	•				534, 535
Shutesbury (Franklin), Somerset (Bristol), Somerville (Middlesex),	•	•	•	•		•				
Somerset (Bristol), .	٠.	•	•	٠	•					
Somerville (Middlesex), South Abington (Plymouth	•	•	•	٠	•			•	•	354, 355
South Abington (Plymouth	),	•	•	•	•					455, 456
Southampton (Ilampshire),									٠	284, 285
Southborough (Worcester)	,		•		•			•		535-537
Southbridge (Worcester),		•				٠	•			537, 538
South Hadley (Hampshire)									•	285 - 287
South Scituate (Plymonth)	,									456 - 458
Southwick (Hampden),										242, 243
Spencer (Worcester),. Springfield (Hampden), Sterling (Worcester),.										539,540
Springfield (Hampden),										243 - 245
Sterling (Worcester), .										540 - 542
Stockbridge (Berkshire),										67, 68
Stoneham (Middlesex),										355, 356
Stoughton (Norfolk),.										412, 413
and the same of th										357, 358
Sturbridge (Worcester),										542-544
Sudbury (Middlesex), .										358-360
Sunderland (Franklin),										208-210
Sutton (Worcester), .										544-546
Swampscott (Essex), .										164, 165
Swansea (Bristol), .			•	•			•		•	103-105
Taunton (Bristol), .										105, 106
Templeton (Worcester),										546, 547
Tewksbury (Middlesex),										360-362
(11)										115, 116
(1) 11 1 (1)										245-247
										165, 166
1,,		-	-		•					

GRICULTURAL PRODUCTS AND PROPER					Con					
Agricultural products and property										Page
Townsend (Middlesex), .										362, 363
Truro (Barnstable),										21, 22
Tyngsborough (Middlesex),										364, 865
Tyringham (Berkshire),										68-70
-3										
Upton (Worcester),										548, 519
Uxbridge (Worcester).			•							549 - 551
Wakefield (Middlesex)										365, 366
Wales (Hampden),										247 - 249
Walpole (Norfolk),										413, 414
Waltham (Middlesex),		•								367, 368
										287-289
Ware (Hampshire),										458, 459
Warren (Worcester),	•									551-553
Warwick (Franklin),										210, 211
		•	•							70, 71
Washington (Berkshire), .			•	•	•					
Watertown (Middlesex).					•					368, 369
Wayland (Middlesex), .	٠			•		•				370, 371
Webster (Worcester), .	•				٠	•		•		<b>5</b> 53, 554
Wellesley (Norfolk),	•	•	•	•	•	•	•	•		415, 416
Wellfleet (Barnstable),	•	•	•	•			•			23, 24
Wendell (Franklin),										212, 213
Wenham (Essex), Westborough (Worcester),										167, 168
Westborough (Worcester),										554-556
West Boylston (Worcester),										556-558
West Bridgewater (Plymouth).										459-461
West Bridgewater (Plymouth), West Brookfield (Worcester),										558, 559
Westfield (Hampden), .	· ·	Ť.	•	•						249-251
Westford (Middlesex),	•			:	•					371-373
Westhampton (Hampshire),		•	:							289, 290
Westminster (Worcester), .	•	•	•			•				560, 561
West Newbury (Essex), .	•		•	•	•					
										168-170
Weston (Middlesex),					٠					373, 374
Westport (Bristol),	•	•	•	•	•	•	•			107, 108
West Springfield (Hampden),	•	•	•	•	•	•	•			
West Stockbridge (Berkshire),	•	•	•	•	•	•	•	•		71 - 73
Weymouth (Norfolk),			•	•	•					416, 417
whately (Franklin)	•					•				213 - 215
Wilbraham (Hampden),										253, 254
Williamsburg (Hampshire), Williamstown (Berkshire)										291, 292
Williamstown (Berkshire)										73, 74
Wilmington (Middlesex)										375, 376
Winchendon (Worcester), .						Ĭ.		Ť		561-563
Winchester (Middlesex), .				:	•	•	•	•	•	376 <u>-</u> 378
Windsor (Berkshire),					•	•	•	•	•	
Winthrop (Suffolk),		•	•	•	•	•	•	٠		
*** *		•	•	•	٠	•	•	٠		
Wordester (Wordester), .	•	•	•	٠	•	•	•	٠	•	378, 379
	•	•	•	•	•	•	•	•		
Worthington (Hampshire),	•	٠	•	•	•	•	•	•		292 - 291
Wrentlam (Norfolk),		•	•	•	•	•	•	•		418, 419
Yarmouth (Barnstable), .										24, 25
Recapitulation of city and town agg	rega	tes:	prod	nets.						566-575
Towns in Barnstable county,	-									566, 567
Towns in Berkshire county,										566. 567
Cities and towns in Bristol cour	ntv.								•	566. 567
	5 ,	•		•	•	•	•	•	•	JOH. 001

AGRICULTURAL PRODUCTS AND PROPERTY.	$\mathbf{B}\mathbf{Y}$	Tow	NS (	Con.					
Recapitulation of city and town aggregate	es:	prod	nets-	- Coi	a.				Page
Towns in Dukes county,									566-569
Cities and towns in Essex county,									568, 569
Towns in Franklin county,									568, 569
Cities and towns in Hampden county.					_				568-571
Cities and towns in Hampshire count	ν,								570, 571
Cities and towns in Middlesex county									570-573
Towns in Nantucket county,									572, 573
Towns in Norfolk county,									572, 573
Towns in Norfolk county, Cities and towns in Plymouth county	,								572-575
Cities and towns in Suffolk county,									574, 575
Cities and towns in Worcester county	,								
Recapitulation of aggregates: products.									
Recapitulation of city and town aggregate	PG • .	prop	rte						578-582
Towns in Barnstable county,					:				578
Towns in Berkshire county, .	•	•	•	•					578
Cities and towns in Bristol county,			•	•					578
Towns in Dukes county,	•		•						
Cities and towns in Essex county,	•	•	•	•	•				
Towns in Eventlin county,	•		•						
Towns in Franklin county, Cities and towns in Hampden county,	•	•	•				•	•	579
Cities and towns in Hampshire county,			•	•	٠			•	
Cities and towns in Hampshire count	у,	•	•						580
Cities and towns in Middlesex county	,	•	•	•	٠		•		580, 581
Towns in Nantucket county, .	•				•	•	•		58I
Towns in Norfolk county, Cities and towns in Plymouth county, Cities and towns in Suffolk county,	•	٠	•	•	•	•	•		581
Cities and towns in Plymouth county,	,	•	•	•	•	٠.	•		581, 582
Cities and towns in Suffolk county,		•	•	•	•	•	•		
Cities and towns in Worcester county	,	•		•	•	•	•	•	582
Recapitulation of aggregates: property.	The	Sta	te and	cou	nties,				583
Percentages of value of products of value	of	prop	erty,						584-586
Towns in Barnstable county, .									584
Towns in Berkshire county, .									584
Cities and towns in Bristol county,									584
Towns in Dukes county,									584
Cities and towns in Essex county.									584
Towns in Franklin county, .									584
Cities and towns in Hampden county.									584, 585
Cities and towns in Hampden county, Cities and towns in Hampshire county	ζ-	•	•						
Cities and towns in Middlesex county		•	•						585
Towns in Nantucket county	,	•	•						585
Towns in Nantucket county,	•	•	•				:		
Cities and towns in Plymouth county.	•	•	•						
Cities and towns in Trymouth County,	,	•	•	•	•	•	•	•	586
Cities and towns in Worcester county,		•	•	•	•	•	•	•	586
		•	•	•	•	•	•	•	586
Recapitulation. The State and count	ies,	•	•	•	•	•	•	•	990
AGRICULTURAL PRODUCTS. BY NAME, .			٠						587-736
[Tabular presentations of the principal agricultural value, by counties, cities and towns, with a recapitulation by name, showing quantity, value, average value, nupersons making return, and average value to each peraltee for the State, by classified titles, and a showiproducts, with acreage, average yield per acre, and average	n for mber rson. ng fe	the S of to Also or the	State of wns m o, a re State	all a akiug capiti of p	gricult gretur nlation rincipa	ural pont of ag	roduet nber o ggregat	s of e	
Animal products,									589-595
Manure,					•				589-591
Wool (merino; Saxony; other than n	nerii	10 01	Saxo	ny:	aggre	gate	s),		591-595
				J 7	.00-,	9			_

#### TABLE OF CONTENTS.

Agri	CULTURAL PRO	DUCT	s. 1	By N	AME	→ Co	11.								Page
1	Dairy products.														595-608
	Dairy products, Butter (for	sale;	for	use;	agg	regate	·×),								595=G00
	Cheese (for	sale	; foi	· use ;	agg	regat	es),								601-60;
	Cheese (for Cream, .														604, 603
	Milk, .														606-608
ŀ	Food products, Maple mola														608-617
	Maple mola:	sses (	(for	sale;	for	nse;	aggre	gates	,						608 - 610
	Mapie sugai	. (101	San	); LO1	. 11-6	: 222	тедац	es).							611, 612
	Vinegar (fo	or sale	e; fe	or use	; ag	grega	ites),			•					612 - 617
1	iquors and bev														
	Cider (for s	sale;	ior	use;	aggr	egate	∹),	•	•	•	٠	•		•	617-622
T	oultry product	s.													622_630
•	Eggs,														
	Dressed pot														
	P		(		,	, .		, , ,		p - a.	, ,	99.		.,,	020 000
V	Vood products,	, .													630-641
	Firewood (	for sa	ile;	for u	se; a	ggres	rates)	),							630-635
	Firewood (: Lumber (fo	r sale	; fo	r use	; ag	grega	tes),								635-640
	Railroad sle	epers	s,				. ′								
		•													, , , , , ,
	other products,														641, 642
	Tobacco,														641, 642
															,
C	Cereals, .														642-657
	Barley,														642-644
	Barley, Buckwheat,							:							644-646
	Corn, India	n													
	Corn, pop Oats,														
	Rye, .														
	Wheat,.					·	·	:	:						
															000,000
F	ruits, berries,	and n	uts,												657-667
	Apples,														
	Cranberries														
	Pears, .														662-664
	Pears, . Strawberrie	s,									· .	·			664-667
1	lay, straw, and	fodd	ler,												666-682
	Hay (clover	; En	glish	; mea	adow	; mil	let; s	alt; r	ot e	classi	fied;	aggr	egate	s),	666-677
	Corn, dry, a	ınd o	at fo	odder,											678-682
7	leats and game	,		•			•	•							683-687
	Meats (beef	f; po	rk;	veal;	aggi	regate	es),		•			•			683-687
7	regetables,														688-729
	Λsparagus,						•	•	:	•	•	•	•	•	688, 689
	Beans (dry									•	•	•	•	•	
	Cabbage,		ng a						,,	•	•	•	٠		690-691
	Carrots,			٠	•	•	•	•	•	•	•	•	•	•	695-697
	•			•	•	•	•	•	•	•	•	•	٠		697=699
	Celery, .		•							•	•	•	٠		700, 701
	Corn, green					•					•	•	•	•	702-704
	Cucumbers	(bus)	uels;	num	ber:	aggr	egate	e valu	e).	٠	•	•			704-709
	Lettuce,	•	•	•											709 - 711
	Onions														712-714

AGRICULTURAL PRODUCTS. BY NAME — Co	on.								
Vegetables — Con.									Page
Pease, green									714-716
Potatoes,									
Pumpkins,									719-721
Squashes,									
Tomatoes,									
Turnips, table	٠								727-729
Recapitulation. For the State,									730-734
Recapitulation of aggregate values, by c	lassifi	ed ti	tles.	For	the	State	, .		735
Principal agricultural products, with ac	reage.	Fo	r the	Stat	æ,			٠	735, 736
AGRICULTURAL PROPERTY. BY NAME, .									737-818
[Tabular presentations of agricultural property becounties, cities, and towns, with a recapitulation for the showing quantity, value, average value, number of towardurn, and average value to each person, and a recapical classified titles.]	y name he State ans mal	, shove of al	ring q l agric eturn,	uanti ultur numl	ty and al pro er of	total v perty b person:	value, by nar s mak	by ne, ing	
Land,									738-767
Cultivated land (hay - used for;	prine	ipal	crops	s t	sed	for;	marl	set	
gardens; nurseries; orchards; se	eed ga	urden	s; 0	ther	culti	vated	; cra	ın-	
berry bogs; total),									738-749
Uncultivated land (permanent pastu	re; ot	her u	nimp	rove	d; u	nimpr	ovab	le,	
etc. — including mines, quarries, p	pits, e	tc.;	total)	),					748-759
Woodland (over 30 years' growth;	of 3	0 yea	ars' g	row	th o	r less	; fr	)m	
seeds or transplanted seedlings;	not cla	issifie	ed; to	otal)	, .				748-750
Total cultivated land, uncultivated	land, a	and v	roodl	and,					760-764
Percentages of cultivated land, unco	altivat	ed la	nd, a	nd v	vood	land,	of to	tal	
land, on basis of acres,									765-767
Buildings,									768-779
Recapitulations. For the State and									778, 779
Number and value of dwelling-	houses	3,							778
Number and value of barns,									779
									780-791
Machines, implements, etc.,									790-800
Recapitulations. For the State and									802, 800
Number and value of horses,									802
Number and value of milch cow	rs,								802
Number and value of sheep.									800
Number and value of hens and									808
Fruit trees and vines,		-							804-816
Recapitulations. For the State and									814-816
Number and value of apple tree									814
Number and value of peach tree		•	•	•	•	•	•	Ĭ.	815
Number and value of pear trees		•	•	•	•	•	•	·	810
Number and value of grape vine		•	•	•	•	•	•	•	810
•		•	•	•	•	٠	•		
Recapitulation. For the State	•	•	•	•	•	•	•	٠	011, 010
Recapitulation of aggregate values, by o	lassifi	ed ti	tles.	Fo	r the	State	, .		818
FARM LAND: CLASSIFIED BY ACREAGE,									819-832
[Number of persons making return of farm land b persons making return, by counties, cities, and towns,	y specif	fied ac	ereage State.]	s, and	the t	total n	ımbeı	of	
Towns in Barnstable county,									820, 821
Towns in Berkshire county,									820, 821
Cities and towns in Bristol county.		•	•	Ť				•	820-823
Onics and towns in Dristor county		-	-	-	-	-	-	-	

FARM LAND: CLASSIFIED BY ACREAGE — CO	n.							Page .
Towns in Dukes county,								822, 823
Cities and towns in Essex county,								822, 823
Towns in Franklin county,								822-825
Cities and towns in Hampden county,								824, 825
Cities and towns in Hampshire county	·, ·							824, 825
Cities and towns in Middlesex county,	, .							824-827
Towns in Nantucket county,								826, 827
Towns in Norfolk county,								826, 827
Cities and towns in Plymouth county,			•					828, 829
Cities and towns in Suffolk county,								828, 829
Cities and towns in Worcester county	, .							828-831
Recapitulation. The State and count	ies, .	•	•	•	•	٠		831-832
FARM PLANT,								833-844
[Number of persons making return of farm plant by		· l kinds	of hr	ildina	· atc	hy or		000-014
ties, cities, and towns, and for the State; a classification of a summary showing indicating the total number of the state.	ion of f	arm pl	ant in	detail	, for			
Towns in Barnstable county,								835
Towns in Berkshire county,								835
Cities and towns in Bristol county,								835, 836
Towns in Dukes county,								836
Cities and towns in Essex county,								836
Towns in Franklin county,								836, 837
Cities and towns in Hampden county,				•.				837
Cities and towns in Hampshire county	·, •							837
Cities and towns in Middlesex county,	, .			•				837, 838
Towns in Nantucket county,								838
Towns in Norfolk county,				•				838
Cities and towns in Plymouth county,								839
Cities and towns in Suffolk county,								839
Cities and towns in Worcester county								839, 840
Recapitulation. The State and counti								840
Classification of farm plant, in detail.				•				841, 842
Classification of farm plant — summar	y. Fo	or the	State	2, .	•	•	٠	843, 844
FARMS, MARKET GARDENS, ETC.: NUMBER GARDENS,		•						845-852
and towns, and for the State, with a showing for the Statend value.]								
Towns in Barnstable county,		•	•	•				847
Towns in Berkshire county,		•	•		•	•		847
Cities and towns in Bristol county, .		•		٠	٠			847. 848
Towns in Dukes county,		•		•	•			848
Cities and towns in Essex county,	•	•	•	•		•		848
Towns in Franklin county,		•	•	•	٠		٠	818
Cities and towns in Hampden county,		•	•	•	•		•	849
Cities and towns in Hampshire county		•	•					849
Cities and towns in Middlesex county,		•	•	•		٠	٠	£49, 850
Towns in Nantucket county,		•	٠	•	•	•		850
Towns in Norfolk county,		•	•	•	٠	•		850
Cities and towns in Plymouth county.		•	•				•	850, 851
Cities and towns in Suffolk county,		•	•				•	851
Cities and towns in Worcester county,					•			851
Recapitulation. The State and counting		٠.		•	•			852
Danaga to constant and account of agreement of	and real	no T	.: com 41	10 Cto	140			0.50

Persons Engaged in Agriculture,							, .	Page 853-860
[Number of farmers, farm laborers, and other persons en	າຕາຕເ	ad in sø	rienlti					000 000
and towns, and for the State.]	15450	u m ug	110410	11c, b)	COUL	cies, ci	iles,	
Towns in Barnstable county,								855
Towns in Berkshire county,	•	•		•				855
Cities and towns in Bristol county, .		•		•	•			855, 856
Towns in Dukes county,		•	•		•	•		856
Cities and towns in Essex county, .				•	•	•		856
Towns in Franklin county,		•	•	•	•	•	•	856, 857
Cities and towns in Hampden county,	•	•	•	•				857
Cities and towns in Hampshire county,			٠	•		•		857
Cities and towns in Middlesex county,	•	•	٠	•	•	•	•	857, 858
Towns in Nantucket county,	•	•	•	•	•		•	858
Towns in Norfolk county,	,	•	•	•	•			858
Cities and towns in Plymouth county,	•	•	•	•	•	٠	•	858, 859
Cities and towns in Suffolk county, .	•	•	•	•		•		859
Cities and towns in Worcester county,	•	•	٠		•			859
Recapitulation. The State and counties.	, .	•	•	•	٠	•	•	860
Total Wages Paid in Agriculture,								861-866
	d in	o ani on t			ntion	oition	and	
[Number of persons paying wages, and total wages paid towns, and for the State.]	1 111	agriciii	ture,	ay con	nues,	cities,	anu	
Towns in Barnstable county,								863
Towns in Berkshire county,								863
Cities and towns in Bristol county, .								863
Towns in Dukes county,		•						863
Cities and towns in Essex county,			•					863
Towns in Franklin county,								863
Cities and towns in Hampden county,								864
Cities and towns in Hampshire county,								864
Cities and towns in Middlesex county,								864
Towns in Nantucket county,					•			864
Towns in Norfolk county,								864
Cities and towns in Plymouth county.				•	•			864, 865
Cities and towns in Suffolk county			•	•				865
Cities and towns in Worcester county,								865
Recapitulation. The State and counties,	•	•	•	٠	•			865, 866
Fertilizers,								867-874
"	od e	w comb	onnde	d on f	o rm a	mith t	stal	
[Number of persons making return of fertilizers purchas quantity and value of each, by counties, cities, and towns, an				d on i	arms,	with to	Jui	
Towns in Barnstable county								869
Towns in Berkshire county,								869
Cities and towns in Bristol county, .								869
Towns in Dukes county,								870
Cities and towns in Essex county, .								870
Towns in Franklin county								870
Cities and towns in Hampden county,								870, 871
Cities and towns in Hampshire county,								871
Cities and towns in Middlesex county,								871. 872
Towns in Nantucket county,								872
Towns in Norfolk county,								872
Cities and towns in Plymouth county,								872, 873
Cities and towns in Suffolk county								873
								873
Recapitulation. The State and counties,								874

Forestry,								Page 875-930
	•	,						010-200
[Age of trees at time of cutting, number of cuttings at a at all ages, for each kind of wood cut, together with the p counties, cities, and towns, and for the State.]								
Towns in Barnstable county,								876, 877
Towns in Berkshire county,								876-881
Cities and towns in Bristol county,								882-885
Towns in Dukes county,								881, 885
Cities and towns in Essex county,								884-889
Towns in Franklin county,								888-593
Cities and towns in Hampden county,								892-897
Cities and towns in Hampshire county,								896-901
Cities and towns in Middlesex county,								200-202
Towns in Nantucket county,								908, 909
Towns in Norfolk county								908-913
Cities and towns in Plymouth county,								912-917
Cities and towns in Suffolk county, .								916, 917
Cities and towns in Worcester county.								916-925
Recapitulation. The State and counties	٠							926-929
Recapitulation by totals. For the State		count	ies.					928, 929
Average age at time of cutting. For th				nties.				930
Average age at time of cutting. By kir						ite,		930
DESTRUCTION BY FOREST FIRES								931-934
[Number of persons making return, and value of tim				ther g	rowin	gor	cut,	
destroyed by forest fires, by counties, cities, and towns, and	l for th	ie Stat	e.]					
Towns in Barnstable county,								933
Towns in Berkshire county,								933
Cities and towns in Bristol county, .								933
Towns in Dukes county,								933
Cities and towns in Essex county,								933
Towns in Franklin county								933
Cities and towns in Hampden county,								933
Cities and towns in Hampshire county,								933
Cities and towns in Middlesex county,								933
Towns in Norfolk county								934
Cities and towns in Plymouth county,								934
Cities and towns in Worcester county,						-		934
Recapitulation. The State and counties								934
		-	-		•		-	



## VOLUME III.

# AGRICULTURAL PRODUCTS AND PROPERTY.

### ANALYSIS.

The difficulty of collecting the statistics of, and relating to, the Agriculture of the Commonwealth increases with each recurring Census. More inquiries become necessary in order to bring out the facts relating to those crops which are rapidly taking the place of the staple products of the farm, the new products in nearly every instance involving many details and necessitating what might be called much petty work; yet no comparison of the agricultural products of Massachusetts for one period—so far as value is concerned—can be made with the products of any other period without entering upon the collection of minute details of information.

Our farm work becomes more and more complicated. The temporary employment of farm lands and the use of agricultural machinery, the combination of occupations—that of farming with other occupations,—and many features of modern farming in this State, enter into the complications of these conditions, and to arrive at a fairly accurate conclusion as to the value of all products it becomes necessary to increase the scope of the schedule on which agricultural products are returned, and not only to increase the scope but to adjust the increase in such a way as to bring out information which might appear to be, by itself, disconnected, or even valueless, material.

The schedule for the Census of 1885, which is known in the Census law as Schedule No. 4, and on which the Agricultural Statistics for 1885 have been collected, was constructed by the Census officers in constant consultation with, and having the approval of, a special committee of the Board of Agriculture. When the points of inquiry had been fully and specifically discussed, the completed schedule, as approved by the committee of the Board of Agriculture, was submitted, according to law, to

the Governor and Council for their action. The schedule was approved by them March 18, 1885.

Still bearing in mind all the difficulties which have been referred to, and which it was confidently believed had been met so far as the schedule itself was concerned, the Office tried to remove as many difficulties as possible in the enumeration or collection of the statistics by furnishing every farmer with a copy of the schedule in advance of the collection of information called for by it. To this end the enumerators charged with the collection of the statistics relating to the population, and who commenced their duties May 1, 1885, were instructed to return to this Office a complete list of all farmers found in their respective enumeration districts, and also to leave with each farmer a copy of the agricultural schedule. By the Act under which the Census of 1885 was taken, Chapter 181, Acts of 1884, the information concerning agriculture to be collected by the Census related to the products for the year ending November 15, 1885, and to conditions as they existed November 15, 1885, instead of May 1, as had been the case in previous Censuses.

In the winter of 1885 and 1886 a selected force of enumerators, chosen from among those who had been employed in the month of May previous, were designated to collect the statistics of Agriculture for the year 1885. Each farmer had been reminded that the object in view in leaving the schedule with him was not that he should fill it up in full, but to give him an opportunity, in advance, to know what inquiries would be made, and thus enable him to make such memorandums as would aid his memory and ensure complete returns. He was informed that he could use the schedule to record the facts called for as he gathered his crops during the summer and fall of 1885; he was also told that he need not take the trouble to fill the schedule completely, but to keep it with his memorandums until the enumerator for his district should call upon him. Each farmer was also informed that it would be the enumerator's duty, when he called for the schedule, to complete his return if it was deficient, and to correct it if it was erroneous.

It was intended that every person owning, hiring, or carrying on a farm, market garden, orchard, nursery, seed garden, etc., who was engaged in domestic or home manufactures or raising agricultural products, should receive and fill out one of these schedules, no matter how small the quantity or what might be the value of his farm property or of his agricultural products or home manufactures, provided he carried on a farm as a matter of occupation. The farmer was also informed in advance, by the schedule specified, that it was of importance to every one engaged in developing the natural resources of the Commonwealth that the fullest and most correct return possible should be obtained from him; that no producer should allow himself to perform his duty in a careless or imperfect manner; that the facts supplied by him would not be used as a basis of any system of taxation or other liability, and that the information secured from him would be presented in the Census abstract by figures

only, the names of persons in no case being printed. He was also informed that the enumerator was bound by law and by his oath of office to consider the answers as strictly confidential. These precautions, both in the construction of the schedule and in its distribution, were thought ample to secure a very complete enumeration of all the information necessary relative to the home manufactures and agricultural products and property of the Commonwealth for the Census year.

Under the law, the products for the year ending November 15, 1885, were called for and the conditions of farm property, such as land, buildings, machines, implements, domestic animals, fruit trees and vines, silos, etc., were to be returned as they existed on November 15, 1885.

The facts were collected on the schedule specified, and the results are herewith presented in the form required by the Census law.

While this volume appears a year later than the corresponding volume relating to Agriculture in the Census of 1875, it should be borne in mind that it relates to facts of a year later; that is, the Agricultural volume in the Census of 1875 related principally to the crops for 1874, and was published December, 1876, while this volume relates to the facts concerning Agriculture for the year ending November 15, 1885, and is published December, 1887, relatively the same as ten years ago. In speaking of comparisons, however, instead of saying 1874 and 1885, we shall speak of the facts as shown by the Censuses of 1875 and 1885.

In the actual work of the enumeration, it was proved that the schedules left in May by the population enumerators received but little, if any, attention by the farmers themselves, and between 5,000 and 6,000 were lost or thrown away. The farmers, as a rule, took but little interest in the matter, and in many cases avoided the enumerator, thus adding greatly to the expense of collecting the information required by law. Schedules were ultimately obtained from all farmers whose names were returned to the Office by the enumerators in May as engaged in agriculture, and any omissions in the lists or returns were supplied from the best information obtainable.

In spite of the statements made on the schedule, an erroneous impression prevailed among the farmers that the income of the farmer, and not the value of the products of the farm, was wanted, but these extraneous items of income, when included, were carefully eliminated. It was also thought that their statements would in some way affect the valuation of their property for taxation. This is the usual difficulty in all Censuses of property, and it is quite impossible to avoid it. The result is that the valuation of property as returned is undoubtedly, as a rule, too low.

The efforts of the Census Office to secure complete and satisfactory returns of dairy products have not been very successful. Every effort was made to prevent the weaknesses in this respect resulting from the enumeration of 1875. The schedule for 1885, prepared with the care which has been specified, and after a great deal of consideration spe-

cially devoted to that part of it which related to dairy products, comprehended inquiries which called for the following matters:

Quantity of milk used by family.

Quantity of milk made into butter by family.

Quantity of milk made into cheese by family.

Total quantity of milk used by or in family.

Quantity of milk sold to cheese factories.

Quantity of milk sold (not including that sold to cheese factories).

Total quantity of milk sold.

Total product of milk (used by or in family, or sold) during the Census year.

Milch cows supplying this total product of milk.

Quantity of butter made by family.

Quantity of cheese made by family.

By the foregoing questions it was expected that information would be given which would enable our agricultural scientists to get the exact facts relating to every phase of the dairy business; but again a comparative failure has attended the effort. For, in some cases, milk from which cream was sold to the creameries was given at the price of new milk, the value of the cream also being given. In other cases the value of the cream sold was given, and the milk was returned as of no money value, such return being accompanied with a statement that it was fed to swine. In many cases where cream was sold to co-operative creameries, the value of the cream, milk, and butter was given, but the butter was returned as having been made by the family. Where calves had been fattened an estimate had been made of the quantity of milk necessary for the fattening, and the value of the milk returned in such cases at the value placed upon or obtained for the calves. These are a few examples only of the complications which arise when an attempt is made to secure exact information relative to dairy products. There is no branch of agricultural statistics so difficult of classification, and only by the employment of experts, thoroughly familiar with all the features connected with dairy work throughout the entire State, can the statisties of dairy products be made scientifically satisfactory in any census. The Office has been obliged, therefore, to attempt to do no more with the dairy question than to return the total quantity and value of milk at the price of new milk, the total quantity and value of cream sold or used as cream, and the total quantity and value of butter and cheese made on farms. The quantity and value of butter and cheese made by creamcries is given in the Census volume relating to Manufactures.

The facts given in this connection are of great value and have been limited to those points which offer the greatest accuracy, but in so many cases the difficulties raised have been so great, that only disappointment would have been the result of any attempt to classify dairy products in accordance with the schedule approved by the committee of the Board of Agriculture. While those interested in such matters will be greatly disappointed, their disappointment cannot exceed that of the Census Office,

ANALYSIS. XXI

the officers of which content themselves with the disappointment limited to the facts themselves rather than to one made up of deceptive statistics.

The Census of 1875 clearly proved to our people that agriculture was not on a decline in this State. The facts showed, to be sure, that the great staple products - those which come to mind when we think of oldfashioned farming - were gradually being replaced by minor, but more valuable, crops. The total value of all products, however, was encouraging to the farming interests of the Commonwealth, and answered emphatically the criticism that the farms of Massachusetts were losing their importance. Massachusetts is not a great farming State, and it does not compete with the West. It has its own features of farm industries, however, and these are valuable and should be fostered, and it is as essential that the facts relating to them should be collected and made known at stated periods as it is that the facts relating to our population and manufactures should be collected and published. The question may well be asked, however, whether there may not be a simpler and less expensive method of collecting these agricultural facts. Experience in three Censuses inclines the writer to the view that a cheaper and yet reasonably satisfactory method might be adopted. It is impossible to persuade many farmers that the facts are not wanted for purposes of taxation, and so far as property is concerned the Census enumerators, as a rule, secure simply the values which are given to the assessors. proposition that the assessors of the cities and towns collect the main facts relating to farm property and products, once in five or ten years, is one which should meet the careful consideration of the legislature prior to the taking of the next State Census.

It should be remembered that the abstracts given in this volume relate entirely to farms, market gardens, orchards, nurseries, seed gardens, etc., and that no facts returned are for village lots, products of small house gardens, or of property not on farms, the Census law contemplating simply an account of the farm business of the Commonwealth.

Special features of the Census will be brought out in this Analysis as each table is treated.

AGRICULTURAL PRODUCTS AND PROPERTY (page 1) is the title of the first table and covers, with its proper recapitulations, 586 pages. This table presents a picture of the farm work of each city and town in the Commonwealth, with aggregates for each. The "Products" are classified as to titles, and alphabetically under each title as to details. The classified titles, those given in italics, are for animal products, dairy products, food products, etc., etc., while under each of such separate titles the details are stated, and the quantity and value of each article produced are given. Under "Property" the classification covers land, buildings, machines, implements, etc., domestic animals, etc., and fruit trees and vines, and under each of these titles the specific articles forming the classification, together with the quantity and value of each, are given. For each city and town the "Aggregates" bring into a small table the value

of products and property, by classified titles, so that one is enabled to see at a glance the relation of products to property, and the values in detail under each, so far as the classification is concerned. A very cursory examination of this table by towns shows the great diversity of the products of our farms, and while in many respects some of the items appear trifling, experience shows that they are essential, and that the aggregates for any town usually surprise the inhabitants thereof, and even the farmers themselves. They are not aware that they are producing so much in value or so many different things.

Turning to the recapitulation of aggregates of products, which covers pages 566-577, the results for the counties and the State being shown on pages 576 and 577, it is found that the total value of products for the State, for the year 1885, amounted to \$47,756,033. This, as compared with 1875, on a gold basis, is an increase of 28.82 per cent. This emphasizes the statement that Massachusetts not only holds her own, so far as the work of her farmers is concerned, but makes a reasonable progress each decade of years. In 1865 the total value of the farm products of the State was, in gold, \$32,027,821; in 1875, on a gold basis, \$37,073,034; and in 1885, as stated, in gold, \$47,756,033. The relative rank of the counties and the total value of products of each under the present Census is as follows:

Worcester, with \$9,385,744, is first in rank; Middlesex, second in rank, having a total product of \$8,030,965; third, Essex, \$4,412,618; fourth, Berkshire, \$4,400,025; fifth, Franklin, \$3,939,993; sixth, Hampshire, \$3,794,173; seventh, Hampden, \$3,510,429; eighth, Bristol, \$3,444,914; ninth, Norfolk, \$2,639,313; tenth, Plymouth, \$2,343,878; eleventh, Barnstable, \$950,175; twelfth, Suffolk, \$608,985; thirteenth, Dukes, \$211,320; fourteenth, Nantucket, \$83,501.

To show the relative proportion of population of each city and town to the others, and the relative proportion of the value of farm products, and thus the comparative rank for agriculture and for population, the following table has been prepared. From this table it is seen that Worcester ranks first in agriculture and second in population, while Boston ranks second in agriculture and first in population. Boston's rank in agriculture is secured largely by the great value of her dairy and greenhouse products.

					Total	RELATIVE RANK			
CITIES AN	р То	wns.		Counties		Total Population	Value of Agricultural Products	For Agricult- ure	For Popula- tion
Worcester,				Worcester,	.	68,389	\$620,756	1	· <sub>2</sub>
Boston, .				Suffolk, .	.	390,393	450,541	2	1
Westfield,				Hampden, .		8,961	446,093	3	37
Deerfield,				Franklin, .		3,042	428,381	4	114
Amherst, .				Hampshire,		4,199	400,820	5	84
Hadley, .				Hampshire,		1,747	389,840	6	186

Claman		Total	Total Value of Agricultural	For For		
CITIES AND TOWNS.	Counties	Population	Agricultural Products	Agricult- ure	Popula- tion	
Dartmouth,	Bristol,	3,118	\$362,407	7	107	
Pittslield,	Berkshire,	14,466	354,957	8	22	
Agawam,	Hampden,	2,357	345,294	9	145	
Westport,	Bristol,	2,706	338,556	10	133	
Concord,			337,808	11	[(()	
Lexington,			335,682	12	131	
Arlington,		4,673	334,470	1:3	69	
		2,307	330,681	11	150	
Attleborough,	· .	13,175	309,331	15	21	
	Plymouth,	,	306,581	16	63	
Rehoboth,	**		301,365	17 18	182	
		5,711	300,957	19		
NORTHAMPTON, FITCHBURG,	337	4 = 10 = =	296,308 294,558	20	25 20	
Barre,	***	2,093	289,738	21	165	
Great Barrington,	Berkshire,	4,471	289,070	22	7.1	
Williamstown,		3,729	285,469	23	99	
Newbury,	4.3	1,590	276,868	24	205	
New Marlborough,	Berkshire,	1.661	275,537	25	195	
Framingham,	Middlesex.	8,275	273,586	26	42	
Hatfield,	Hampshire,		273,568	27	219	
Sudbury,	Middlesex.	1,165	268,024	28	239	
Conway,	Franklin, .	4	266,556	29	207	
Danvers,	Essex.		266,349	30	47	
Charlton,	Worcester,	1,823	265,657	31	181	
Methuen,	Essex, .	1 ~ /1-7	259,243	32	71	
Sheffield,	Berkshire, .	2,033	253,927	33	169	
Weston,	Middlesex,	1,427	253,388	34	215	
Greenfield,	Franklin, .	4,869	253,335	35	65	
Swansea,	Bristol, .	1,403	$248,\!526$	36	216	
Ipswich,	Essex, .		243,905	37	82	
Belmont,	Middlesex,	1,639	$243,\!156$	38	$20\overline{0}$	
Draeut,	Middlesex,	1,927	242,233	39	175	
Groton,	Middlesex,	1	231,748	4()	171	
Marlborough,	Middlesex,	10,941	232,514	41	30	
Ashfield,	Franklin,	,	231,894	42	243	
Sterling,	Worcester,	1,331	229,860	43	221	
Harvard,	Worcester,	1,184	229,533	44	235	
Seekonk,	Bristol, .	1,295	228,599	45	226	
Peabody,	Essex,	9,530	228,805	46	32	
Lineoln,	Middlesex, Worcester,	$\begin{array}{c c} 901 \\ 2,100 \end{array}$	226,882	47	270 164	
474	_ ′	$\frac{2,100}{37,575}$	220,904	$\begin{vmatrix} 48 \\ 49 \end{vmatrix}$	1	
Westborough,	Hampden, . Worcester,	4,880	218,787 $218,508$	$\frac{49}{50}$	$\frac{8}{64}$	
Grafton,	Worcester, Worcester,	4,498	218,022	51	72	
Northfield,	17 1 1	1,705	217,967	$\frac{51}{52}$	192	
Spencer,	Worcester,	8,247	215,658	53	43	
South Hadley,	Hampshire,	3,949	215,256	51	91	
Hardwick,	Wanasakan	3,145	214,027	55	110	
Waltham,	Middlesex,	1 4 000	213,416	56	21	
West Springfield,	17 1	4,448	211,925	57	75	
Acton,	Middlesex,	1,785	209,633	58	183	
Southampton,	Hampshire,	1.005	208,683	59	250	
Beverly,	Essex,	0,100	206,111	60	35	
Ludlow,	Hampden,	4 0 40	203,039	61	197	
TAUNTON,	Bristol,	23,674	201,901	62	11	
Billeriea,	Middlesex,	0.101	201,737	63	159	
Monson,	Hampden,	9.050	200,854	64	90	
Whately,	Franklin,		198,959	65	254	
Lunenburg,	Worcester, .		198,488	66	246	
Tewksbury,	Middlesex, .		197,738	67	149	
Sunderland,	Franklin,	700	197,398	68	298	

			Total	RELATIV	E RANK
CITIES AND TOWNS.	Counties	Total Population	Value of Agricultural Products	For Agricult- ure	For Popula- tion
North Andover, .	. Essex,	3,425	\$197,098	69	108
	. Hampshire, .	729	196,357	70	294
	. Worcester, .	1,556	193,931	71	209
	. Worcester, .	2,948	193,887	72	117
Orange,	. Franklin,	3,650	193,861	73	102
	. Norfolk,	2,710	193,787	74	132
	.   Hampden,	1,677	193,729	75	194
	.   Hampden,	11,516	193,323	76	29
	Norfolk,	6,641	192,294	77	48
	. Hampshire, .	6,003	191,680	78	54
3.7	. Franklin, Middlesex, .	1,614 $19,759$	190,300 189,886	79 80	$\frac{202}{18}$
1) ) ( ) 1	.   Middlesex,	3,013	189,187	81	115
	Worcester, .	5,297	188,734	82	61
Colrain	Franklin,	1,605	187,282	83	203
3 Y 7 . 3 Y	Essex,	1,899	183,984	81	177
Stockbridge,	Berkshire,	2,114	182,078	85	162
	Franklin,	5,629	181,637	86	59
Lancaster,	. Worcester, .	2,050	180,761	87	167
Westford,	. Middlesex, .	2,193	<b>1</b> 80,136	88	157
	. Bristol,	1,782	179,182	89	184
	. Woreester, .	558	178,114	90	316
	Barnstable, .	4,050	177,262	91	85
D.14	. Worcester, .	1,450	175,616	92	213
T 1 1	. Worcester, Middlesex, .	876	175,523	93 94	274
(1 1 1 )	133 3 1 1	1,067 1,448	174,793 $174,343$	95	$\frac{247}{214}$
T.T	Essex,	21,795	173,973	96	15
[T.11.	Worcester,	2,471	173,575	97	141
Sutton,	Worcester, .	3,101	173,543	98	113
TT 11 1 .	. Worcester, .	1,303	172,726	99	225
T	Berkshire,	2,154	172,433	100	160
	. Worcester, .	1,038	170,473	101	248
	. Middlesex, .	1,946	169,357	102	174
	. Worcester, .	1,032	167,583	103	249
	. Middlesex, .	64,107	166,954	104	3
	Berkshire,	4,274	166,872	105	81
O 1	Norfolk,	3,983 5,923	165,371	$\frac{106}{107}$	$\begin{array}{c} 88 \\ 55 \end{array}$
D 1 C 11	Hamidan	1,137	161,572 $161,303$	107	$\frac{33}{242}$
01 1 0 1	Middlesex,	2,304	160,009	109	151
1	Worcester,	2,923	159,518	110	$\frac{101}{122}$
37 (1)	Worcester, .	1,853	159,313	111	179
0 1 0 11	Berkshire,	1,019	157,846	112	252
Blandford,	. Hampden,	954	156,059	113	263
Granville,	. Hampden,	1,193	$155,\!999$	114	234
Dudley,	Worcester, .	2,742	155,395	115	130
A 7	Hampshire,	4,291	154,038	116	80
3.77	Berkshire,	8,283	154,017	117	41
T) 1	. Worcester, .	4,032	153,168	118	87
TT/* 1 /	. Worcester, Middlesex, .	963 4,390	151,997	$\begin{array}{c c} 119 \\ 120 \end{array}$	$\frac{261}{77}$
(1)	22122	1,391	151,388 $150,929$	120	$\begin{array}{c} 77 \\ 217 \end{array}$
37 (1 1) 1 (2 3 3	. Middlesex,	4,201	148,703	122	83
Milton,	. Norfolk,	3,555	148,297	123	105
T 1	Berkshire,	1,212	148,011	124	$\frac{100}{232}$
Charlemont,	. Franklin,	958	147,400	125	262
	. Middlesex, .	3,922	145,924	126	93
	. Middlesex, .	976	$144,\!332$	127	258
337°111	. Worcester, .	1,747	144,249	128	187
	Hampden,	1,724	143,818	129	188
Brockton,	Plymouth,	20,783	143,801	130	17
	l	!			

		m. 4-1	Total	RELATIV	E RANK
CITIES AND TOWNS.	Counties	Total Population	Value of Agricultural Products	Agricult- ure	For Popula Lion
Buckland,	Franklin,	1,760	\$143,671	134	185
4.7. 1	Worcester,	4 77 5 0	143,653	132	68
D 13	Plymouth,	1	141,378	133	96
O:II C	Franklin,	000	140,733	134	279
n (	Essex,	1,141	140,551	135	211
37 2 13	Bristol,	0,000	110,266	136	118
*	Bristol,	0.477	139,441	137	140
Oxford,	3.87	() () F F	139,419	138	116
Bedford,	7 1 1 1 1 1 1	0.90	139,023	139	268
Ashby,	1 3 4 4 3 3 3	871	138,604	110	276
V	Norfolk,	10,740	138,552	141	31
Easton,	1 70 1 1 1	0.010	137,112	112	92
Quiney,	37 0 11	10 117	136,940	143	27
Hillbury,	777	4,555	136,401	144	70
GLOUCESTER,	1 73	21,703	134,981	145	16
Egremont,	1 22 2 4 4	0.00	134,694	146	287
Southwick,	**	000	134,431	147	256
Mendon,	***	0.45	134,231	148	264
West Stockbridge, .	1 70 1 11	1,648	133,681	149	199
Lakeville,	731	0.00	133,680	150	257
Royalston,	777	1,153	133,144	151	240
Bernardston,	73 331	0.90	132,981	152	269
Harwich,	7.	2,783	132,570	153	128
Worthington,	77 10	763	132,394	154	292
Needham,	1 3 x 2 3 3 3	0.500	132,275	155	138
Pepperell,	1 3 (1 3 3)	2,587	132,118	156	137
Wobium,	3 (* 1 1)	11,750	132,075	157	28
Auburn,	1 777	1,268	132,032	158	227
Williamsburg,	77 1	2,044	130,280	159	168
Acushnet,	1	1,071	128,657	160	245
Upton,	Worcester, .	2,265	128,648	161	154
New Bedford,	T	33,393	127,944	162	9
Boylston,	Worcester, .	834	127,437	163	285
Newburyport,	Essex,	13,716	125,762	164	23
Marshfield,	1 733	1,649	125,254	165	198
Sturbridge,	TTT	1,980	125,152	166	172
Burlington,	3 51 3 33	604	123,124	167	309
West Boylston,	Worcester, .	2,927	122,590	168	119
Holyoke,	Hampden,	27,895	122,544	169	12
North Adams,	1 1 1 1 1	10 - 10	121,467	170	26
Windsor,	Berkshire,	657	121,271	171	305
Berlin,	737	899	120,881	172	271
Scituate,	1 733	2,350	120,705	173	147
Richmond	Berkshire,	854	119,244	174	280
lampden,	1 7 7 7	000	118,189	175	278
Dalton,	Berkshire,	2,113	118,074	176	163
Fairhaven,	D.,	2,880	117,414	177	121
Valpole,	37 6 11	0.110	117,381	178	143
Raynham,	D 1	1,535	116,533	179	211
Berkley,	The second second	0.11	116,209	180	265
Dakham,	1 7 7 7	749	115,478	181	293
Blaekstone,	317	1 - 400	115,381	182	60
Milford,	1	9,343	115,313	183	33
Boxford,	1 72	810	114,695	181	284
Rowley,	7.3	1,183	114,443	185	236
Revere,	G 09 11	3,637	113,136	186	103
Essex,	1 70	1,722	112,456	187	189
Iolliston,	7 7 7 7 7 7 7 7 7 7 7 7 7 7 7 7 7 7 7 7	2,926	112,319	188	120
Fownsend,	3 ( ) 3 3	1,846	111,635	189	180
Ashburnham,	777	2,058	111,454	190	166
1 41	1 12 1 11	568	140,279	191	314
Heatn, Dover,	Norfolk,	664	108,672	192	303

			Total	RELATIV	E RANK
CHIES AND TOWNS,	Counties	Total Population	Value of Agricultural	For	For
11110 11110 1011111		1 opulation	Products	Agricult- ure	Popula- tion
Leverett,	Franklin,	779	\$108,573	193	290
Bradford,	Essex,	3,106	$108,\!294$	194	112
Shirley,	Middlesex, .	1,242	107,753	195	229
Rochester,	Plymouth,	1,021 851	$106,\!402$ $106,\!121$	196 197	$\frac{251}{282}$
Carver,	Plymouth,	1,091	105,791	198	$\frac{262}{244}$
Chesterfield,	Hampshire, .	698	105,502	199	299
Chester,	Hampden,	1,318	105,304	200	223
Hinsdale,	Berkshire,	1,656	104,737	201	196
Templeton,	Worcester, .	2,627	103,728	202	136
North Reading,	Middlesex, .	878	103,269	203	273
Salisbury,	Essex, Plymouth,	4,840 1,707	$103,\!176$ $103,\!043$	$\frac{204}{205}$	$\frac{66}{191}$
Hawley,	Franklin,	545	102,639	$\frac{205}{206}$	318
FALL RIVER,	Bristol.	56,870	102,260	207	5
New Salem,	Franklin,	832	102,240	208	286
Southbridge	Worcester, .	6,500	102,206	209	49
Braintree,	Norfolk,	4,040	100,615	210	86
Falmouth,	Barnstable, .	2,520	99,901	211	139
Huntington,	Hampshire, .	1,267	98,764	212	228
Becket,	Berkshire, Norfolk,	$\begin{vmatrix} 938 \\ 3.013 \end{vmatrix}$	98,095	213	$\frac{266}{116}$
Welfesley,	Nor101k, Hampshire, .	541	$98,093 \\ 97,946$	$ \begin{array}{c c} 214 \\ 215 \end{array} $	$\frac{116}{319}$
SOMERVILLE,	Middlesex, .	29,971	97,582	216	10
Natick,	Middlesex, .	8,460	96,815	217	$\tilde{39}$
Monterey,	Berkshire,	571	96,668	218	313
Orleans,	Barnstable, .	1,176	96,106	219	237
Medfield,	Norfolk,	1,594	$95,\!759$	220	204
Leyden,	Franklin,	447	94,855	221	333
Georgetown,	Essex,	2,299	94,796	$\frac{222}{223}$	$\frac{152}{89}$
Hudson,	Middlesex, . Middlesex, .	3,968 3,539	$94,\!523$ $93,\!341$	$\frac{223}{224}$	106
Gardner	Worcester, .	7,283	92,476	225	45
Boxborough,	Middlesex, .	348	92,349	226	338
Bellingham,	Norfolk,	1,198	$91,\!445$	227	233
Lynnfield,	Essex,	766	$91,\!166$	228	291
Cummington,	Hampshire, .	. 805	91,009	229	289
Warwick,	Franklin,	662	90,528	230	304
Washington,	Berkshire,	$\frac{470}{3,872}$	89,691	$\frac{231}{232}$	$\frac{328}{95}$
Winehendon,	Norfolk,	9,196	$89,664 \\ 89,599$	232	$\frac{99}{34}$
Savov,	Berkshire,	691	88,941	234	301
Florida,	Berkshire,	487	88,737	235	326
Saugus,	Essex,	2,855	88,397	236	125
Marblehead,	Essex,	7,517	88,263	237	44
Foxborough,	Norfolk,	2,814	88,197	238	126
South Scituate, Millis.	Plymouth,	1,589	. 87,579	$\frac{239}{240}$	206
Norfolk,	Norfolk, Norfolk,	$\frac{683}{825}$	87,470 85,726	$\frac{240}{241}$	$\begin{array}{c} 302 \\ 288 \end{array}$
Plymouth,	Plymouth,	7,239	85,169	241	200 46
Dunstable,	Middlesex, .	431	84,993	243	334
Carlisle,	Middlesex, .	526	84,834	244	323
Watertown,	Middlesex, .	6,238	84,551	245	50
Freetown,	Bristol,	1,457	83,787	246	212
Nantucket,	Nantucket, .	3,142	83,501	247	111
Hanover,	Plymouth,	4,375	83,440	$\frac{248}{249}$	$\begin{array}{c} 79 \\ 173 \end{array}$
Stoughton,	Plymouth, Norfolk,	$\frac{1,966}{5,173}$	$\begin{array}{c c} 83,248 \\ 82,866 \end{array}$	$\frac{249}{250}$	$\frac{173}{62}$
Tyngsborough,	Middlesex, .	604	82,764	$\frac{250}{251}$	310
Medway,	Norfolk,	2,777	82,184	252	129
Wenham,	Essex,	871	81,861	253	277
Paxton,	Worcester, .	561	81,229	254	315

		Total	Total Value of	RELATIVE RANK		
CITIES AND TOWNS.	Counties	Population	Agricultural Products	Agricult- ure	Popula- tion	
Ashland,	. Middlesex,	. 2,633	\$80,604	255	135	
Daniel	101	. 1,924	80,577	256	176	
	. Berkshire, .	. 703	$79,\!554$	257	297	
Phillipston,		. 530	79,094	258	322	
	. Worcester,	2,205	78,451	259	156	
D-11	. Norfolk, .	. 4,380 549	78,286	260	78	
N # * 1 17 .	. Hampshire, . Essex, .	000	77,871 $77,783$	$\begin{vmatrix} 261 \\ 262 \end{vmatrix}$	$\begin{array}{c c} 317 \\ 272 \end{array}$	
/IT1' . I	TOT	.   899	77,369	263	210	
SALEM,	. Essex.	28,090	77,206	264	11	
317°1 • /	. Middlesex,	. 991	76,006	265	255	
Enfield,	. Hampshire,	. 1,010	75,118	266	253	
		.   613	$74,\!407$	267	308	
	.   Essex,	. 4,403	72,624	268	76	
3 7 1 1 17 /3 7 3	. Hampshire,	. 453	72,272	269	330	
Middlefield, Webster,		$\begin{array}{c c} 513 \\ 6,220 \end{array}$	71,675	270	324	
T)	. Worcester, Barnstable,	1,363	$71,\!385$ $71,\!159$	$\begin{vmatrix} 271 \\ 272 \end{vmatrix}$	$\frac{51}{220}$	
a 1 (1	.   Barnstable, .   Barnstable,	2,124	70,804	273	161	
N7 1	NT P - 11-	2,921	70,146	274	123	
O1	Norfolk,	1 000	70,006	275	222	
Rowe,	12	582	69,065	276	312	
	Berkshire, .	341	68,907	277	339	
Pembroke,		1,313	$68,\!659$	278	224	
Mattapoisett,			68,444	279	231	
Tyringham,			68,327	280	329	
Groveland, Clarksburg,	Essex,	2,272	68,281	281	153	
Hanson,	Berkshire, Plymouth,	708 1,227	$67,969 \\ 67,193$	$ \begin{array}{c c} 282 \\ 283 \end{array} $	$\frac{296}{230}$	
Medford,	3.7. 1.11	1 0000	66,809	$\begin{bmatrix} 283 \\ 284 \end{bmatrix}$	36	
Everett,	3 7 1 3 3 3	F 00F 1	66,076	285	56	
East Bridgewater,	Plymouth,	2,812	$65,\!956$	286	127	
Halifax,	TOT	700	65,940	287	321	
Dana,	Worcester, .	695	65,904	288	300	
Northbridge,		- /	$65,\!504$	289	98	
Norton,		1,718	65,424	290	190	
Maynard,	NT 0 - 11 -	2,703	65,171	291	134	
Cohasset,	371 333	$\begin{array}{c c} 2,216 \\ 59,658 \end{array}$	$64,\!358$ $64,\!016$	$ \begin{array}{c c} 292 \\ 293 \end{array} $	$\frac{155}{4}$	
Cambridge, Preseott,	17 1 1	1 440 1	63,992	294	$332^{-3}$	
Greenwich,	77 7 7	532	62,441	295	320	
Folland,	77 1	422	61,752	$\frac{1}{296}$	335	
Randolph,	Norfolk,	3,807 *	60,873	297	97	
Peru,	Berkshire,	368	60,161	298	337	
Melrose,		6,101	59,931	299	$\frac{52}{2}$	
LAWRENCE,		38,862	58,447	300	7	
South Abington,	Plymouth,	3,595	58,412	$\begin{array}{ c c c c c c c c c c c c c c c c c c c$	$\frac{104}{208}$	
Kingston, Goshen,		1,570 336	58,391 $57,678$	303	340	
T	17	278	57,30 <del>4</del>	304	342	
Wakefield,	311 3 31	6,060	55,544	305	53	
Dennis,	Barnstable, .	2,923	54,767	306	121	
Eastham,	Barnstable, .	638	54,098	307	306	
Plympton,	Plymouth,	600	53,734	308	311	
Malden,		16,407	52,338	309	19	
Edgartown,		1,165	50,305	310	238	
Wendell,		509	49,707	311	325	
Rockport,	Essex,	3,888	48,634	312	94 58	
Etoneham, Aver,	3.72.3.11	$\begin{array}{c c} 5,659 \\ 2,190 \end{array}$	$47,361 \\ 46,664$	313 314	$\begin{array}{c} 58 \\ 158 \end{array}$	
~i'·· ' '	D 1	412	46,522	315	336	
Abington,	Plymouth,	3,699	46,046	316	101	
	J ·	_,000	,			

			Tetal	RELATIVE RANK		
CITIES AND TOWNS.	Counties	Total Population	Value of Agricultural Products	For Agricult- ure	For Popula- tion	
Manchester	Essex	1,639	   \$45,457	317	201	
Russell	Hampden,	847	44,433	318	283	
Wellfleet	Barnstable, .	1,687	44,289	319	193	
Shutesbury,	Franklin,	485	44,145	320	327	
Merrimae	Essex,	2,378	44,084	321	144	
LYNN	Essex,	45,867	40,848	322	6	
Wareham	Plymouth,	3,254	40,490	323	109	
Wales,	Hampden	853	39,810	324	281	
Truro,	Barnstable, .	972	38,399	325	$259^{\circ}$	
Yarmouth,	Barnstable, .	1,856	34,953	326	178	
Holland,	Hampden,	229	34,867	327	343	
Holbrook,	Norfolk,	2,334	34,807	328	148	
Clinton,	Worcester, .	8,945	33,154	329	38	
New Ashford,	Berkshire,	163	32,087	330	346	
Erving,	Franklin,	873	30,589	331	275	
Winthrop,	Suffolk,	1,370	26,892	332	218	
Swampscott,	Essex,	2,471	25,809	333	142	
Hyde Park,	Norfolk,	8,376	25,314	334	40	
Monroe,	Franklin,	176	25,018	335	345	
Cottage City	Dukes,	709	23,391	336	295	
Rockland,	Plymouth,	4,785	21,779	337	67	
Mount Washington,	Berkshire,	160	21,753	338	347	
Brewster,	Barnstable, .	934	19,921	339	267	
Provincetown,	Barnstable, .	4,480	19,560	340	73	
CHELSEA,	Suffolk	25,709	18,416	341	13	
Mashpee,	Barnstable, .	311	18,250	342	341	
Chatham,	Barnstable, .	2,028	18,136	343	170	
Marion,	Plymouth,	965	17,909	344	260	
Nahant,	Essex,	637	11,690	345	307	
Gosnold,	Dukes,	122	8,932	346	348	
Gay Head,	Dukes,	186	4,801	347	344	
Hull	Plymouth,	451	4,277	348	331	

Referring again to the recapitulation on pages 576 and 577, for the State, it will be seen that the total value of cereals—this total value being \$1,855,145—is less than that of either animal products, dairy products, poultry products, wood products, fruits, berries, and nuts, hay, straw, and fodder, meats and game, or vegetables. These figures show the great changes in the character of farm work. The dairy products have risen from \$7,901,663 (in gold) in 1875 to \$13,080,526 under the present Census. The analysis of the results for the different products, and the comparison of their values with those of other years, will be made when considering the agricultural products by name.

The second recapitulation which claims attention covers pages 578–583, and shows the aggregates of farm property for each city and town, the State and county totals being given on page 583, where it is seen that the total value of agricultural property, consisting of land, buildings, machines, implements, domestic animals, and fruit trees and vines, was \$216,230,550. This sum is practically the capital which produces \$47,756,033 worth of products, which product is 22.09 per cent on the capital invested. Out of this per cent of product on capital must be

paid all the expenses of production of whatever nature, and from it must come, of course, the profit to the farmer.

The total property is divided among the counties in the following order: Middlesex first, having farm property to the value of \$42,-161,569; second, Worcester, \$39,353,725; third, Essex, \$20,894,348; fourth, Berkshire, \$20,290,569; fifth, Norfolk, \$15,295,848; sixth, Hampden, \$14,787,007; seventh, Bristol, \$14,038,628; eighth, Hampshire, \$13,790,502; ninth, Franklin, \$13,538,843; tenth, Plymouth, \$11,520,546; eleventh, Suffolk, \$5,840,385; twelfth, Barnstable, \$3,439,733; thirteenth, Dukes, \$1,020,120; fourteenth, Nantucket, \$258,727.

From the table on pages 584-586, showing the percentages of value of products of value of property, we find that the value of the total farm products of the State is equal to 22.09 per cent of the value of the total farm property. The highest figure is found in Franklin County, where the percentage is 29.10, and the lowest in Suffolk County, as might be expected, where it is 10.43 per cent. The percentages for each town in this connection are shown in the table referred to.

AGRICULTURAL PRODUCTS BY NAME (page 587) is the title of the second great table of details, and embraces 150 pages.

The recapitulations for the State are given on pages 730–735. The first recapitulation shows the facts concerning the agricultural products by name in accordance with specific details under the classified titles, as shown in the preceding table for each city and town in the Commonwealth. The recapitulation of agricultural products by name is in itself practically an analysis, and is all that demands attention at the present time.

As the value of figures relating to products is more decidedly brought out by comparison, we have placed the leading facts shown in this recapitulation beginning on page 730 in comparison with like facts, so far as it is possible to make them harmonious, for the years 1845, 1855, 1865, and 1875. This table covers the true bases of comparison; that is, quantity, average value, and, whenever it is possible to apply it, acreage. Values are chiefly interesting as indicating the average value of a specified quantity of an article at different periods. It must be remembered that in 1845, 1855, and 1885 gold was the standard, but in 1865 and 1875 all values should be reduced to a gold basis. This can be done by dividing the currency value for 1865 by 1.57, and for 1875 by 1.12.

The table which follows gives only the chief products, and principally those where, as it has been said, comparisons can be made for two or more Census years. Some products have been added for 1885, which were not shown for previous Census years.

### PRINCIPAL PRODUCTS FOR 1845, 1855, 1865, 1875, AND 1885.

[The returns in 1845 included "poultry" with eggs; in 1855, "eggs" with poultry; and in 1865, "other esculent vegetables" with beets and "tomato plants" with tomatoes.]

		GOLD	VALUES	CURRENC	VALUES	GOLD VALU
PRODUCAS.		1845	1855	1865*	1875†	1885
APPLES,	. bushels	_	_	_	3,252,957	4,545,833
Total value,		-	\$1,121,262	\$1,244,420	\$1,450,252	\$1,174,451
Value per bushel,		-	-	- 1	\$0.45	\$0.20
SPARAGUS,	. bunches	_	-	- 1	-	1,197,111
Total value,		-	-	-	-	\$100,116
Value per bunch,	, bushels	121,931	99,430	138,524	46,884	\$0.083
Total value,	. Dustiels	\$72,261	\$110,158	\$184,343	\$47,655	\$51,040
Value per bushel,		\$0.52	\$1.11	\$1.33	\$1.02	\$0.7
Aereage,		-	4,971 1/2	7,10334	1.828%	2,219
Bushels per acre,		-	20	1912	251/2	25.6
EANS,	. bushels	-	-	6,38914	41,879	51,74-
Total value,		-	-	\$22,468	\$97,052	\$96,339
Value per bushel,		_	_	\$3.52 1494	\$2.32	\$1.80
Acreage,		_	-	4234	1,354½ 31	1
Bushels per acre,	. pounds			70,825,396	12,258,542	10,668,94
Total value,	· pounds	\$225,918		\$8,188,564	\$1,068,154	718,93
Value per pound,		-	-	\$0.12	\$0.09	\$0.06
EETS,	. bushels	_	_	133,589	237,880	440,95
Total value,		1 -	-	\$117,161	\$116,091	\$157,543
Value per bushel,		-	-	\$0.88	\$0.49	\$0.3
Acreage,		-	11111111	690	974%	1
Bushels per acre,			-	1931/2	244 %	
UCKWHEAT,	. bushels	32,274	-	64,259	52,127	61,02
Total value,		\$15,099	-	\$64,621	\$46,911	\$37,34
Value per bushel,		\$0.47	-	\$1.00	\$0.90	\$0.6
Aereage,		-	-	4,60634	3,60914	4,20
Bushels per acre,		7 000 550	0.110.000	13%	1334	13.2
UTTER,	. pounds	7,688,556	8,116,009 \$1,678,558	3,745,293 \$1,360,248	7,922,431 \$2,747,878	9,685,53
Total value,		\$1,116,709 \$0.15	\$0.21		\$0.35	\$2,531,07
Value per pound,	. heads	Φ0.15	φ0.21	\$0.36	7,660,722	11,499,81
Total value.	· neads	_	_	\$184,869	\$440,691	\$556,51
Value per head,		_	_	\$104,000	\$0.06	\$0.04
ARROTS,	. bushels	_	632,117	225,015	191,646	298,49
Total value,		_	\$148,041	\$105,695	\$86,503	\$102,64
Value per bushel,		_	\$0.23	\$0.47	\$0.45	\$0.3
Acreage,		_	1,47978	62334	43914	
Bushels per acre,		-	42718	36034	436	
ELERY,	. bunches	_	- 1	- 1	627,329	2,440,95
Total value,		-	-	\$2,750	\$49,614	\$154,87
Value per bunch,	٠. : .		-	-	\$0.08	\$0.06
HARCOAL,	. bushels	775,925	2,657,212	2,301,245	1,015,073	290,77
Total value,		\$48,477	\$237,469	\$250,424	\$120,556	\$30,33
Value per bushel,	. pouuds	\$0.06 7,262,637	\$0.09	\$0.11 3,560,481	\$0.12 1,280,234	\$0.1 359,12
Total value,	. poulus	\$398,174	5,762,776 \$464,251	\$582,353	\$162,826	\$33,98
Value per pound,		\$0.05	\$0.09	\$0.16	\$0.13	\$0.09
IDER,	. gallous	φ0.00	\$0.00	271,680	5,613,846	4,865,19
Total value,	· gunous	_	_	\$21,764	\$668,809	\$350,46
Value per gallon,		_	!	\$0.08	\$0.12	\$0.07
ORN, GREEN	. bushels	_	_	_	199,496	412,56
Total value,		-	- 1		\$134,170	\$239,05
Value per bushel,		-	-	_	\$0.67	\$0.5
orn, Indian	. bushels	1,985,215	2,595,096	2,015,771	1,040,290	2,147,39
Total value,		\$1,352,677	\$2,820,109	\$2,953,067	\$1,006,384	\$1,271,34
Value per bushel,		\$0.68	\$1.09	\$1.46	\$0.97	\$0.5
Acreage,		-	91,056	70,1411/2	29,19334	48,88
Bushels per acre,		-	2812	2834	3534	43.6
ORN, POP	. bushels		-	- :	-	41,87
Total value, Value per bushel,		_	_	_	-	\$49,96 \$1.1
RANBERRIES,	. barrels	_	-	11,540	36,728	105,10
Total value,	. Darreis	_	\$135,200	\$101,538	\$288,113	\$540,90
Value per barrel,		_	φ100,200	\$8.79	\$7.83	\$5.1
Acreage,		1 -	_		\$1.00 -	2,90
Barrels per acre,		1 -	_	-	_	10.2
REAM,	. gallons	_	-	_		263,15
Total value,		-	_	-	-	\$202,70
Value per gallon,		-	-	-	-	\$0.7
UCUMBERS,	<ul> <li>bushels</li> </ul>	_	- 1	1,000	38,236	85,88
Total value,		-	- 1	-	\$43,844	\$79,38
Value per bushel,		-	- 1	<del>-</del>	\$1.15	\$0.9
UCUMBERS,	. number	-	-	2,365,000	37,414,726	12,640,75
Total value,		-	j - !	-	\$119,490	\$88,11
Value per hundred, .		_		dor cor	\$0.30	\$0.00
UCUMBERS (Aggregate value),		-	- 1	\$35,627	\$163,334	\$167,49
Total value,	. dozen	\$25,891	\$52,688	\$372,912	3,446,530 \$903,357	7,072,18 \$1,615,58

Principal Products for 1845, 1855, 1865, 1875, and 1885 — Continued.

Drangerone		Gold	VALUES	CURRENC	CY VALUES	Gold Values
Products.		1845	1855	1565*	1575†	1885
FIREWOOD,	. eords	368,554	671,910	506,101	636,059	573,990%
Total value,		\$1,010,328 \$2.74	\$2,960,915 \$4.41	\$2,189,044	\$2,400,493	\$1,832,516
Fodder, Corn	. tons	-	\$1.11	\$4.00 -	\$3.77	117,502%
Total value,		-	_	-	-	\$615,960
Value per ton,		_	-	-	-	\$5.50
Fodder, Dry	. tons		_	1	-	\$284,605
Value per ton,	: :	-	_	-		\$7.29
FODDER, OAT	. tons	-	-	-	-	32,842%
Total value,		-	-		-	\$394,432
GRAPES (ordinary),	. bushels	_		877	19,536	\$12.01 51,852
Total value,			_	-	\$32,635	\$58,650
Value per bushel, RAPES (best, including he		-	-	-	\$1.65	\$1.13
	· pounds	-	_	24,415	267,617	1,120,564
Total value,	· pounds	i -	_	21,110	\$34,624	\$58,372
Value per pound,		-	-	-	\$0.13	\$0.011
RAPES (Aggregate value),.		-	-	\$40,100	\$67,259	\$117,022
AY, CLOVER	. tons	_	-		3,443 \$51,903	\$221,822
Value per ton,	: :	-	_		\$15.07	\$13.95
Acreage,		-	_		2,959	11,850%
Tons per aere,	• • •	-	107.0441	-	1.13	1.46
Total value,	. tous	-	\$7,3441 <sub>2</sub> \$7,362,006	\$10,537,789	526,490 \$9,106,159	\$7,259,529
Value per ton,	: :	_	\$15.11	\$21.96	\$17.30	\$16.95
Acreage,		-	498,48014	507,163,4		393,08278
Tons per acre,		-	$0.98$ $129,151\frac{1}{2}$	0.94	110 011	1.07
IAY, MEADOW	. tons	_	\$1,054,743	\$1,274,956	\$1,225,456	\$1,365,411
Value per tou,	: :	-	\$8.17	\$11.04	\$10.55	810.69
Acreage,		-	-	142,1931;	130,792	137,257
Tons per aere,		1 220	-	0.80	0.88	0.92 8,0521
Total value,	. tons	1,339 \$8,476	\$5,509	_	2,418 \$41,918	\$115,379
Value per ton,	: :	\$6.33	\$ 50,005	] _	\$17.33	\$14.33
Acreage,		-	30314	-	1,619	5,3997 <sub>8</sub>
Tons per acre,		-	20 115	00.117	1.50	1.56
Total value,	. tons		32,115 \$285,568	29,147 \$339,659	22,568 \$234,832	21,440 \$198,081
Value per ton,	: :	-	\$8.89	\$11.65	\$10.46	\$9.24
Acreage,		-	-	31,477	23,519	23,00012
Tons per acre,		-	-	0.92	0.96	0.96
LAY, NOT CLASSIFIED, Total value,	. tons		-	_	_	\$456,371
Value per ton,	: :	_	_	-	_	\$10.98
Acreage,		-	-	_	-	48,1101/2
Tons per acre,	• . •	404.001	-	-	-	0.82
IAY (ALL KINDS), Total value,	. tons	604,821 \$5,222,833	648,61033 \$8,707,826	624,431 \$12,152,404	671,130 \$10,660,268	647,414°3 \$9,676,893
Value per ton,	: :	\$8.63	\$13.42	\$19.46	\$15.88	\$14.95
Acreage,			<b>V</b> 101.12	680,83338	668,183	618,709.5
Tons per aere,	• •	-		0.92	1	1.03
Total value,	. tons	-	387,100 \$639,100	650,359	8500,666	174,274 % \$217,771
Value per ton,			\$1.65	\$735,077 \$1.13	\$1.27	\$1.25
ETTUCE,	. heads		-	-	2,683,211	4,206,815
Total value,		-	- 1	-	\$96,410	\$109,569
Value per head,	M feet	-	-	_	\$0.04	\$0.026 72,3694
Total value,	· Mileet	\$921,106	\$3,664,462	_	\$175,707	\$740,102
Value per M feet,		· -	-	-	-	\$10.23
IANURE,	. eords	-	-	-	422,478	643,80034
Total value, Value per cord,			_		\$2,321,373 \$5.49	\$3,090,189 \$4.80
APLE MOLASSES,	gallons	_	-	1,039	23,015	49,361
Total value,		-	-	\$1,428	\$27,235	\$45,323
Value per gallou,			500 441	\$1.37	\$1.18	\$0.92
faple Sugar,	. pounds	573,048 \$41,443	520,441 \$52,293	\$56,823 \$99,946	1,082,202 \$123,013	792,187 \$77,175
Value per pound,	: :	\$0.07	\$0.10	\$0.18	\$0.11	\$0.097
lilk,	. gallons	2,850,412	3,300,916	10,079,180	35,698,159	72,528,628
Total value,		\$304,917	\$755,888	\$1,956,187	\$5,931,671	\$10,312,762
Value per gallon,	. pouuds	\$0.11	\$0.23	\$0.19 8,989,506	\$0.17 589,323	\$0.14 951,179
Total value,	· Politica		-	\$1,090,368	\$55,374	\$73,537
Value per pound,		-	<del>.</del>	80.12	\$0.09	\$0.077
ATS,	. bushels	1,238,159	792,982	678,779	457,710	619,66715
Total value,	•	\$405,657 \$0.33	\$563,729 \$0.71	\$587,133 \$0.86	\$314,202 \$0.60	\$273,315 \$0.44
Aereage,	: :	\$0.55	37,62314	28,610 <sup>1</sup> ;	14,61411	18,215%
Bushels per acre,	!	-	$21_{-3}$	2334	3114	33.73
NIONS,	. bushels	-	240,971	210,531	359,706	316,83214
Total value, Value per bushel,	• •	-	\$187,446 \$0.78	\$322,112 \$1.53	\$338,205 \$0.94	\$268,264 \$0,85
			GU-17	80917	1,045	1,58034
Acreage,		-	769 <sup>7</sup> 8	0.00.4	344%	174.71\$

<sup>\*</sup> Premium, 1.57. † Premium, 1.12. † Five-twelfths. § See explanatory note to "Principal Agricultural Products, with Acreage," on page 735.

PRINCIPAL PRODUCTS FOR 1845, 1855, 1865, 1875, AND 1885 — Concluded.

PRODUCTS.		Gold	VALUES	CURRENC	Y VALUES	GOLD VALU
PRODUCTS.		1845	1855	1865*	1875†	1855
Parsnips,	• bushels	_	_	_	30,377	48,975
Total value,		-	-	-	\$24,977	\$30,541
Value per bushel,		_	_	_	\$0.82	\$0.62
Bushels per acre,	: :	_		_	221,4	-
PEASE, GREEN	. bushels	-	-	-	-	113,330
Total value,		_	_	_	-	\$125,278 \$1.11
PEARS,	. bushels	_	_	_	59,259	158,578
Total value,		-	\$88,144	\$243,068	\$118,302	\$147,013
Value per bushel,	· · ·	_	_	29,440,447	\$2.00 12,786,062	\$0.96
ORK,	. pounds	_		\$4,596,433	\$1,272,409	\$1,065,180
Value per pound,		-	-	\$0.16	\$9.10	\$0.064
OTATOES,	. bushels	4,767,115 \$1,309,030	3,991,456 \$2,521,906	3,802,528	3,630,546 \$2,349,515	\$1,904,225
Total value,		\$0.27	\$0.63	\$2,499,845 \$0.65	\$0.65	\$0.5
Acreage,		_	41,9827a	42,08234	33,616	33,858
Bushels per acre,		-	9334	91	108	103.12
OULTRY,	. pounds	\$25,891	\$52,688	\$217,991	1,206,098 \$263,395	2,498,750 431,582
Value per pound,	: :	-	-	0211,001	\$0.22	\$0.17
UMPKINS,	. pounds	-	-	-	4,214,881	30,527,527
Total value,			- !	_	\$37,789 \$0.009	\$112,733
AILBOAD SLEEPERS,	. number	_	_	600	458,544	423,124
Total value,		-	-	\$280	\$204,171	\$160,560
Value of each,	. bushels	446,925	523,777	$$0.47 \\ 271,016$	\$0.44 250,113	\$0.38
Total value,	· nusnets	\$328,033	\$560,201	\$400,140	\$245,437	\$164,181
Value per bushel,		\$0.73	\$1.07	\$1.48	\$0.99	\$0.71
Acreage,		-	42,143	24,205	21,351	18,350
Bushels per acre,	. pounds	_	1212	11	28,307	12.94 53,868
Total value,		\$4,721	- 1	\$12,545	\$43,310	\$23,623
Value per pound,		-	-	-	\$1.53	\$0.44
EEDS, GRASS	. bushels	_	-	2,175 \$2,941	2,300 \$4,041	272 \$453
Value per bushel,		_	_	\$1.35	\$1.76	\$1.60
QUASHES,	• pounds	-	- 1	_	6,978,689	20,357,095
Total value,	•	_	<u>-</u> i	\$96,611	\$147,124	\$206,517 \$0.01
TRAW,	. tons	_	_	104	\$0.02 18,865	27,141
Total value,		-	- 1	\$1,420	\$267,066	\$288,574
Value per ton,	· · ·	_	-	\$13.65	\$14.16	\$10.63
Total value,	. quarts	_		\$30,728	\$214,940	\$406,895
Value per quart,		-	-	-	\$0.19	\$0.104
Acreage,		-	-	-	-	1,324
Quarts per acre,	. pounds	265,560	_	9,306,067	5,993,666	2,106.94 4,210,903
Total value,	· Pounds	\$16,686	\$57,474	\$1,577,100	\$1,032,262	\$474,929
Value per pound,	[	\$0.06	-	\$0.17	\$0.17	\$0.113
Acreage,			421	5,615?g 1,657	3,757 % 1,595	2,670 1,548.70
OMATOES,	. bushels	- [	_	1,001	230,565	322,056
Total value,		-	-	\$23,160	\$137,945	\$164,307
Value per bushel, REES, FRUIT (in nurseries),	. number	-	-	-	\$0.60	\$0.51
Total value,	. number	-	_	\$10,650	\$15,770 \$88,526	149,779 \$53,146
Value of each,		-	- 1	i - I	80.41	\$0.35
URNIPS,	. bushels	-	523,735	534,096	697,501	339,720
Total value,	: : 1	_	\$116,351 \$0.22	\$187,913 \$0.35	\$252,222 \$0.36	\$146,761 \$0.43
EAL,	. pounds	-		4,977,436	3,598,942	4,570,570
Total value,		-	-	\$562,895	\$363,517	\$391,160
Value per pound,	gallons	_	_	\$0.11	\$0.10	\$0.086
Total value,	· garrons	_				721,521 \$120,246
Value per gallon,		47.000				\$0.17
Theat,	. bushels	47,986 \$54,502	41,003	39,709	13,749	7,160 87,949
Value per bushel,	: :	\$1.14	\$73,928 \$1.82	\$79,562 \$2.00	\$23,105 \$1.68	\$1.11
Acreage,		-	2,6004	2,6677	67714	254
Bushels per acre,	· nonnda	197 050	1537	1478	2013	16.06
Tool, Merino	. pounds	487,050	188,504	236,103 \$196,198	70,927 \$30,061	27,789 \$6,548
Value per pound,	: :	- 1	_	\$0.83	\$0.42	\$0.24
OOL, SAXONY	. pounds	93,218	14,549	12,789	6,430	16,913
Total value,		- 1	-	\$6,718 \$0.53	\$2,798 \$0.44	\$4,470
OOL, OTHER KINDS OF .	. pounds	435,962	213,103	361,363	129,578	\$0.26 212,893
Total value,		′ -	-	\$262,225	\$51,704	\$50,409
Value per pound, 'oot (All Kinds),	. pounds	1,016,230	416 156	\$0.73	\$0.40	\$0.24
Total value,	· pounus	\$365,136	\$155,046	610,255 \$465,141	206,935 \$84,563	257,544 \$61,432

The study of this comparative table is most interesting. The apple erop shows an increase over 1875 of nearly 1,300,000 bushels but the value is much less. The production of butter has been increased nearly 2,000,000 pounds, while the cranberry crop ran from 36,728 barrels in 1875 to 105,106½ barrels in 1885.

The production of Indian corn has been greatly increased. In 1875 it was 1,040,290 bushels but is now more than double that, being 2,147,390 bushels. The acreage of corn in 1875 was  $29,193\frac{3}{4}$  acres; in 1885, 48,885.19 acres. The egg crop has more than doubled in quantity; ten years ago there were 3,446,530 dozen and in 1885, 7,072,187 $\frac{1}{2}$  dozen. English hay shows some decline, running from 526,490 tons in 1875 to 430,026 tons in 1885; but in the crop of meadow hay there has been an increase of over 10,000 tons.

The quantity of milk has been carried from 35,698,159 gallons in 1875 to 72,528,628 gallons in 1885. The production of oats is now 619,667½ bushels as against 457,710 bushels ten years ago.

The quantity of potatoes in 1875 was 3,630,546 bushels and in 1885 3,584,505 bushels. The wheat crop has been constantly falling since the first State Census in 1845, when it was 47,986 bushels; in 1855, 41,003 bushels; in 1865, 39,709 bushels; in 1875, 13,749 bushels; while in 1885 it fell to 7,160½ bushels, which gives  $3\frac{1}{2}$  ounces of wheat to each inhabitant in the Commonwealth for the year 1885.

The wool products, taking all kinds of wool, show an increase of 50,000 pounds in round numbers.

Many other comparisons of a general nature will readily suggest themselves to those who care to make them.

From this comparison table, however, we draw the material for a more extended comparison of the leading agricultural products for the years 1875 and 1885, the currency values for 1875 being reduced to a gold basis. The presentation for products consists of three tables. The first shows comparative values with percentages of advance or decline. The second shows comparative quantities with percentages of increase or decrease. The third table brings into comparison the percentages of advance or decline in values and of increase or decrease in quantities.

## Comparative Values of Agricultural Products—1875 and 1885. Gold Basis.

[The average premium on gold in 1875 was 12 per cent; the prices for 1875 have been reduced accordingly.]

								AVERAGE	VALUES	PERCENTA	GES OF -
		Prod	сстѕ.				Basis	1875	1885	Advance	Decline
Apples,			,				bushels	<b>\$0.40</b>	\$0.26	_	35,00
Beef, . Butter,					:	:	pounds   pounds	$0.08 \\ 0.31$	$\begin{array}{c} 0.067 \\ 0.26 \end{array}$	_	16.25 16.13
Cabbage, Cheese,					:	•	heads pounds	$0.054 \\ 0.116$	$0.048 \\ 0.095$		$\frac{11.11}{18.39}$
Cider, .	٠	•	•	•	•		gallons	0.107	0.072	- 1	32.71

Comparative Values of Agricultural Products, etc. — Concluded.

							AVERAGE	VALUES	PERCENTA	GES OF -
1	Propu	CTS.				Basis	1875	1885	Advance	Decline
Cranberries,						barrels	\$6.99	\$5.15	_	26.3 <b>2</b>
Eggs						dozen	0.232	0.228	_	1.72
Firewood, .						cords	3.37	3.19	-	5.34
Carre					- 5	bushels	1.47	1.13	_	23.13
Grapes, .	•	•	•	•	ş	pounds	0.116	0.041	_	64.66
Hay, all kinds,						tons	14.18	14.95	5.43	-
elover						tons	13.46	13.95	3.64	-
English						tons	15.45	16.95	9.71	-
$\widetilde{\mathrm{meadow}}$						tons	9.42	10.69	13.48	-
$_{ m millet}$						tons	15.47	14.33	_	7.37
salt .						tons	9.34	9.24	-	1.07
not classif	ied,					tons	_	10.98	- 1	-
Indian corn,						bushels	0.87	0.59	- 1	32.18
Manure						cords	4.90	4.80	- 1	2.04
Milk						gallons	0.152	0.14	- "	7.89
Oats,						bushels	0.62	0.44	_	29.03
Onions, .						bushels	0.84	0.85	1.19	_
Pork						pounds	0.089	0.064	_	28.09
Potatoes, .						bushels	0.58	0.53	_	8.62
Poultry, .						pounds	0.20	0.17	_	15.00
Rye						bushels	0.88	0.71	- 1	19.32
Strawberries,						quarts	0.17	0.104	_	38.82
Tobacco, .						pounds	0.152	0.113	_	25.66
Tomatoes, .						bushels	0.54	0.51	_	5.56
Veal,						pounds	0.089	0.086	_	3.37
Wheat, .			·	Ċ	·	bushels	1.50	1.11	_	26.00
Wool, all kinds	•		•	·	·	pounds	0.37	0.24	_	35.14
	, .	:	•	•	Ċ	pounds	0.38	0.24	_	36.84
Saxony	•	•	•	•	· ·	pounds	0.39	$0.2\hat{6}$	_	33.33
other kir	ds	•	•	•	·	pounds	0.36	0.24	_	33.33
other Kn.	,	•	•	•	•	1 Pounds		0		33.30

# Comparative Quantities of Agricultural Products — 1875 and 1885.

				QUAN	TITIES	PERCENTA	GES OF-
Реобис <b>т</b> я	•		Basis	1875	1885	Increase	Decrease
Cranberries, Eggs, Firewood,			bushels pounds pounds heads pounds gallous barrels dozen cords bushels pounds tons tons tons tons tons tons tons ton	3,252,957 12,258,542 7,922,431 7,660,722 1,280,234 5,613,846 36,728 3,446,530 19,836 267,617 671,130 3,443 526,490 116,211 2,418 22,568 1,040,290 422,478 35,698,159 457,710	$\frac{643,\!800^{3}_{4}}{72,\!528,\!628}$	39.74 22.25 50.11 	12.97 71.95 13.34 9.76 3.53 18.32 5.00

# Comparative Quantities of Agricultural Products, etc. — Concluded.

			QTAY	TITIES	PERCENTA	ols of—
Рвориств		Basis	1875	1585	Increase	Decrease
Onions,		bushels	359.706	316,8821	_	11.91
Pork,		pounds	12.786,062	16,546,752	29.11	_
Potatoes,		bushels	3.630,546	3,581,505	_	1.27
Poultry,		pounds	1,206,098	2,608,750	116.30	
Rye,		bushels	250.113	232,1 73	_	7.20
Strawberries, .		quarts	$1,\!156.801$	3.930,710	-239.79	_
Tobacco		pounds	5,993,666	4.210,903	_	29.74
Tomatoes,		bushels	230.565	322.0563	39.68	_
Veal,		pounds	3,598,942	4,570,870	27.01	_
Wheat,		bushels	13,749	$7,160\frac{1}{3}$	_	17.92
Wool, all kinds, .		pounds	206,935	257.5115	24.46	_
merino .		pounds	70,927	27,738	_	60.89
Saxony .		pounds	6.430	$16.913\frac{1}{6}$	163.04	_
other kinds,		pounds	$129,\!578$	212,893	64.30	_
	 	 	1			1

# Comparative Values and Quantities of Agricultural Products—1875 and 1885. Percentages.

								VAL	UES	QUAN.	TITIES
		Prod	UCTS.				Basis	PERCENTA	GES OF-	Percent.	AGES OF -
								Advance	Decline	Increase	Decrease
Apples,							bushels	_	35.00	39.74	_
Beef							pounds	_	16.25	_	12.97
Butter, .							pounds	- 1	16.13	22.25	_
Cabbage,							heads	-	11.11	50.11	_
Cheese,							pounds		18.39	-	71.95
Cider							gallons	-	32.71	_	13.34
Cranberries	3,						barrels	_	26.32	186.18	_
Eggs, .							dozen	_	1.72	105.20	_
Firewood,							cords	-	5.34	_	9.76
C						5	bushels	_	23.13	161.40	_
Grapes.	•	•	•	•	•	- <b>5</b> ,	pounds	_	64.66	430.82	_
Hay, all kir	ids,						tons	5.43	_	_	3.53
clover							tons	3.61	_	361.78	_
Englis	sh						tons	9.71	_	_	18.32
meado	W						tons	13.48	_ !	9,90	_
millet							tons	_	7.87	233.02	_
salt							tons	_	1.07		5.00
not cla	ıssifi	ed.					tons	_	_ 1	_	_
Indian corn							bushels	_	$32.18^{\pm}$	106.61	_
Manure,							cords	_	2.04	52.30	_
Milk.							gallons	_	7.89	103.17	_
Oats, .							bushels		29.03	35.38	_
Onions,						.	bushels	1.19		_	11.91
Pork, .						.	pounds	_	28.09	29.11	_
Potatoes.							bushels	_	8.62	_	1.27
Poultry,							pounds	_	15.00	116.30	
Rve							bushels	_	19.32	_	7.20
Strawberrie	s.				Ċ	. i	quarts		38.82	239.79	_
Tobacco,					·	. 1	pounds	_	25.66		29.74
Tomatoes,				·		.	bushels	_	5.56	39.65	
Veal, .			·				pounds	_	3.37	27.01	_
Wheat.				·	· ·		bushels	_	26,00		47.92
Wool, all ki	nds		•	·	•	:	pounds	_	35.14	24.46	
merir			Ċ	·	•	:	pounds	_	36.81		60.89
Saxon			·	•			pounds	_	33.33	163.04	
other		ls.	•	•			pounds		33.33	64.30	_
other	1.1110	,	•	•	•	.	Lounds	_	50.00	01.00	_

From these tables it is seen that apples have fallen off one-third in value and that the production has increased nearly 40 per cent. Cheese has declined 18.39 per cent in value and has fallen off apparently nearly three-fourths as regards quantity. This is a fact, no doubt, as regards the farm, but the statistics of Manufactures, under which heading cheese is now returned as a food preparation, will show that this decrease in quantity is due largely to a change rather from agriculture to manufactures. Cranberries have fallen off over 25 per cent in value but have increased 186.18 per cent in quantity. Grapes have declined in value but there has been a great increase in production. Indian corn has fallen off nearly one-third in value but the quantity is more than double that in 1875. Milk has declined slightly in value but the product is more than doubled. Manure shows no change in value but a gain of more than fifty per cent in quantity. Poultry has fallen off 15.00 per cent in value but the production has increased 116.30 per cent. berries show a fall of more than one-third in value but a gain in quantity of nearly 240 per cent. The other comparisons in the table are fully as salient as those cited.

For convenience of analysis, tables similar to those for products are supplied below for the leading items of property, with the same comparisons on a gold basis for the years 1875 and 1885.

Comparative Values of Agricultural Property — 1875 and 1885. Gold Basis.

[The average premium on gold in 1875 was 12 per cent; the prices for 1875 have been reduced accordingly.]

				l.	AVERA	GE VALUE	PERCENTA	GES OF -
PROPER	тт.			Basis	1875	1885	Advance	Decline
Cultivated land,				acres	\$60.75	\$63.76	4.95	-
Uncultivated land, Woodland,		•		acres acres	$\frac{18.59}{21.18}$	$16.26 \\ 18.19$	-	$12.53 \\ 14.12$
Dwelling-houses,					*_	1,009.76	-	-
Barns,			•	• • •		408.70	_	-
Bulls,	:	•		: :	$\substack{ 31.64 \\ 8.70}$	37.73 9.89	$19.25 \\ 13.68$	- -
Colts,		•			$81.66 \\ 21.23$	85.98 21.14	5.29	0.42
llens and chickens Hogs,	, .				0.51 $15.25$	$0.55 \\ 11.54$	7.84	24.33
Horses,					97.40	93.34		4.17
Milch eows, Oxen,					$\frac{42.88}{73.64}$	37.80 68.14	_	$\frac{11.85}{7.47}$
Pigs,		•		: :	$\frac{5.25}{3.74}$	3.65 3.69	-	$\frac{30.48}{1.34}$
Steers,	•	•			30.33	29.30	-	3.40
Apple trees, Peach trees,					$\frac{1.75}{1.01}$	1.98 0.69	13.14	31.68
Pear trees,			•		$\frac{2.32}{0.92}$	2.10	F 19	9.48
Grape vines, .	•	•	•		0.92	0.97	5.43	-

# Comparative Quantities of Agricultural Property - 1875 and 1885.

			 	NCM	BERS	PERCENTA	OE OF -
PROPERT	· .		 Basis	1875	1885	Increase	Decrease
Cultivated land, Uncultivated land, Woodland,		:	acres acres acres	$\begin{array}{c} 912.521 \\ 1,559.4453 \\ 930,102\frac{1}{2} \end{array}$	939,260 <u>1</u> 1,569,667 1,389,501 <sup>3</sup>	2.93 0.66 49.34	- - -
Dwelling-houses, Barns,			: :	43.620 46.848	46,109 50,274	$\frac{5.71}{7.31}$	-
Bulls, Calves, Colts, Heifers, Hens and chickens Hogs, Horses, Milch cows, Oxen, Pigs, Sheep, Steers,	, , , , , , , , , , , , , , , , , , , ,			5,312 38,099 4,254 28,057 1,012,784 42,255 53,218 126,034 16,308 41,009 58,773 10,448	6.284 98.226 4,202 36,150 1,750,592 65,749 61,004 162,847 10,433 69,680 55,140 8,246	18.30 0.31 28.84 72.87 55.60 14.65 29.21 	1.22  - - 36.03 - 6.16 21.19
Pear trees, .				$\begin{array}{c} 1,861.204 \\ 82,884 \\ 231,229 \\ 224,352 \end{array}$	2,507,538 276,846 356,991 356,976	$\begin{array}{c} 34.72 \\ 234.02 \\ 54.39 \\ 59.11 \end{array}$	- - - -

# Comparative Values and Quantities of Agricultural Property— 1875 and 1885. Percentages.

					VAL	UES	NUMI	BERS
Prop	EBTY.		Basis	9	PERCENTA	GES OF -	Percenta	GES OF -
					Advance	Decline	Increase	Decrease
Cultivated land, Uncultivated lan Woodland,	d,	•	acre acre	s	4.95	$ \begin{array}{c}  - \\ 12.53 \\ 14.12 \end{array} $	2.93 0.66 49.34	
Dwelling-houses Barns,		:			-	<u>-</u> -	5.71 7.31	-
Bulls,		 			19.25 13.68 5.29 7.84	0.42 24.33 4.17 11.85 7.47 30.48 1.34 3.40	18.30 0.31 28.84 72.87 55.60 14.65 29.21 	1.22 - - - - - - - - - - - - - - - - - -
					13.14 - - -	31.68 9.48	$\begin{array}{c} 34.72 \\ 234.02 \\ 54.39 \\ 59.11 \end{array}$	- - - -

From the third table of the presentation it is seen that cultivated land has advanced almost five per cent in value and has increased nearly three per cent in acreage. Horses show a decline of a little more than four per cent in value but they have increased very nearly 15 per cent in number. Milch cows have declined nearly 12 per cent in value but are nearly one-third more than in 1875. Pigs have fallen off 30 per cent in value but have increased nearly 70 per cent in number. Apple trees and grape vines have increased both in value and number. Many other valuable comparisons can be made from the table.

In the case, undoubtedly, of several products and articles of property some of the increase in quantity or number is not actual but is due largely to a more thorough enumeration in 1885. This statement applies particularly to cranberries, strawberries, and pear trees, and, also, to a few others of minor importance.

Reference has been made to the classified titles under which the details of products and property have been arranged. By adopting this form of classification articles of a similar or related nature have been brought together under distinctive and expressive headlines, such as, for products, "Dairy Products," "Poultry Products," "Cereals," "Hay, Straw, and Fodder," "Vegetables," etc., and, for property, such as "Land," "Buildings," etc.

With a view of showing the relative importance of these various classifications we have prepared the table which follows, in which the total value of products for 1885 is considered as 100 per cent, and the total value of property for 1885 as 100 per cent. Under these general headings, we show the classified heads and under each classified head the leading lines of detail and opposite thereto the respective values and the relative percentages.

PRODUCTS AND PROPERTY. BY PERCENTAGES.

	SIFICAT	Value	Percentages								
			\$47,756,033	100.00							
		\$3,218,444	6.74								
										3,090,189	6.47
									.	$61,\!432$	0.14
l pr	oduc	ts,							.	$66,\!823$	0.13
	Cloth	hing,	Necd	lle-wo	rk, e	tc.				\$84,141	0.18
oes.									. ]	59,153	0.12
12									.	4,427	0.01
									.	8,403	0.02
ıg, (	etc.,								.	12,158	0.03
		Dai	ry P	rodue	ts.					\$13,080,526	27.39
									.	2,531,071	5.30
	,								.	33,987	0.07
									.	202,706	0.42
									.	10,312,762	21.60
1	l pr	Clott	Anim  Anim  Clothing, noes,  ag  ng, etc.,  Dai	Animal F	Animal Products.  Clothing, Needle-wonces.  ag  ng, etc.,  Dairy Products.	l products,  Clothing, Necdie-work, et ag  ng, etc.,  Dairy Products.	Animal Products.  Clothing, Needle-work, etc.  ag  ng, etc.,  Dairy Products.	Animal Products.  Clothing, Needle-work, etc.  ag  ng, etc.,  Dairy Products.	Animal Products.  Clothing, Needle-work, etc.  ag  ng, etc.,  Dairy Products.	Animal Products.  Clothing, Needle-work, etc.  ag  ng, etc.,  Dairy Products.	Animal Products. \$3,218,444 3,090,189 61,432 61,432 66,823 Clothing, Necdle-work, etc. \$84,141 noes,

# PRODUCTS AND PROPERTY. By Percentages — Continued.

CLASSIF	ICATIO	)N OF	Pro	DUCTS .	and Pi	OPERT	Υ.			Value	Percentage
	P	rodi	uet	s — C	on.						
		Food	$P_{I}$	oduci	ts.					\$632,537	1.32
Canned fruit, .									.	133,674	0.28
Ice,							•			217,771	0.46
Maple molasses, .		•	•	•	•	•	•	•	•	$\frac{45,323}{77,175}$	$\stackrel{\perp}{=} 0.09$
Vinegar,		:	:	:	:	:	•	•		120,246	0.10
Ice,	ts.		•			•	•	•		38,348	0.08
	Gre	enho	use	Prod	lucts.					\$688,813	1.44
Flowers,									.	382.925	0.80
Plants,		•		٠		٠	•	•		305,888	0.61
Hothe	ouse	aná	He	otbed	Prod	ucts.				\$73,983	0,15
Cabbage plants, .									.	24.558	0.05
Celery plants,										12,392	0.02
Celery plants, Tomato plants, Other plants,		•	•	•	•	•		•	•	36,779	0.08
Other plants, .		•	•	•	•	•	•	•		254	_
1	iqu	ors e	and	Beve	rage	s.				\$395,173	0.83
Cider,									.	366,720	0.77
Cider, Other liquors, etc.,		•			•	:	•	٠	,	28,453	0.06
	Ni	urser	·y 1	Produ	cts.					\$138,439	0.29
Shrubs,										21,807	0.05
Trees,				:	•		•	•		102,356	0.21
vines,		•	•	•	•	•	•	•		14,276	0.03
	P	oulti	<i>y 1</i>	Produ	cts.					\$2,227,799	4.67
Eggs,     .    . Manure. hen and b			•	•	•	•	٠	•		1,638,860	3.43
Manure, nen and b Poultry, drossod	ıra	•	•	•	•	•	•	•	•	$\substack{153,836\\431.582}$	0.32 $0.91$
Poultry, dressed   . Other poultry prod	uets		:	:	:	:	:	:		3.521	0.01
omer pountry prod						·	·	•			
				oduct	s.					\$2,924.574	6.12
Ashes,			•	•	•	•	•	•	•	72.640	0.15
Charcoal, Firewood, Lumber. Railroad sleepers, Other wood produc			•	•	•		•	•		30,335 1,832,516	3.84
Lumber					·					740.102	1.55
Railroad sleepers,										$160,\!563$	0.34
Other wood produc	ets,	•	•	•	•	•	•	•		88,418	0.18
	1	Wood	len	Good	s.					\$33,948	0.07
Baskets,			•		٠	•	•			5,810	0.01
Brooms, Hoops,		•	•	٠	•	•	٠	•	.	$\begin{array}{c} 6.357 \\ 12.648 \end{array}$	$0.01 \\ 0.03$
Hoops, .     . Other wooden good		•	:		:	:	:	:		9,133	0.02
	C	Other	Pr	odu <b>ct</b>	s.					\$609,989	1.28
Carrageen,										13,741	0.03
Manure, sea									.	44.645	0.09
Seeds,										24,248	0.05
Soft soap,		•	•	•	•	•	٠	•	•	19,469	0.04
Tobacco, Other products, .		•	•	•	•	•	•	٠	•	$\substack{474,929\\32,957}$	0.07
omer products, .		•	•	•	•	•	•	•	.	02,001	0.01

PRODUCTS AND PROPERTY. BY PERCENTAGES — Continued.

CLASS	IFICA	TION C	F Pro	DUCTS.	AND P	ROPERI	Y,			Value	Percentages
		Pro	duct	s — C	on.						
			Cere	als.						\$1,855.145	3.88
Indian eorn, . Oats,									. ]	1,271,349	2.66
Oats,				•	•	•	•	•	.	273,318	0.57
Indian corn, . Oats, Rye, Other cereals,	•	•	•	•	•	•	•	•		164,181 $146,297$	$0.34 \\ 0.31$
other corous,	·			•		·	·	•	·	110,20	0.01
	Fru	its, I	Be <b>rr</b> ie	s, an	d Nu	ts.				\$2,680,804	5.61
Apples, .							•		.	1,174,451	2.46
Cranberries, Pears, Strawberries, Other fruits, etc.,	•	•	•	•	•	•	•	•		540,909	1.13
rears,	•	•	•	•	•	•	•	•	.	147,013	$\begin{array}{c} 0.31 \\ 0.85 \end{array}$
Other fruits etc.	•	•	•	•	•	•	•	•		406,895 $411,536$	0.86
Omer nais, etc.,	•	•	•	•	•	•	•	•		411,000	0.00
				and I						\$11,631,776	24.36
Hay (all kinds),										9,676.893	20.26
Straw, . Fodder (all kinds						•		•		$288,\!574$	0.61
Fodder (all kinds	;),	•	•	٠	•	•	•	•		1,666,309	3.49
		Mea	ts and	l Gar	ne.					<b>\$</b> 2,252,748	4.72
Beef,									.	718,932	1.50
Pork,							•			1,063,180	2.23
Veal, Other meats, etc.,				•					.	391,169	0.82
Other meats, etc.,	•		•		•	•	•	•		79,467	0.17
		,	7egeta	ıbles.						<b>\$</b> 5,227,194	10.95
Asparagus, .			-3							100,116	0.21
Beans,	:	:	•	•		•	•	•		186.186	0.39
Cabbage,	:			·	:	:	:	:		556,518	1.17
Carrots,										102,931	0.22
										154,879	0.32
Corn, green .				•		•	•	•		239,056	0.50
Cucumbers, .	•	•	•	•	•	•	•	•		167.499	0.35
Lettuce,	•	•	•	•	•	•	•	•	•	112,069	0.23
Onions, Pease, green .	•	•	•	•	•	•	•	•	•	269,879	0.56
Potatoes,	•	•	•	•	•	•	•	•		125.273 $1,904.225$	$0.26 \\ 3.99$
Pumpkins, .	•	•	•	:	•	•	•	•		112.735	0.24
Somushes	•	•	•	•	•	•	•	•	.	206.517	0.43
Squashes, Tomatoes, Turnips, Other vegetables,	:		:	•	:		•	•		164.442	0.34
Turnips, .			•					·		146,816	0.31
Other vegetables,										336.627	0.71
Not classified,	•	•		•	•	•	•	•		341.926	0.72
		P	rope	erty.						<b>\$216</b> ,230,550	100.00
			Lan							\$110,700,707	
Cultivated			Lun								51.19
Cultivated, . Uncultivated,	•	•	•	•	•	•	•	•	•	59,891,808 25,529,690	$\frac{27.70}{11.80}$
Woodland, .	:	:	•			:	:			25,279,209 25,279,209	11.69
			o27.2	•						<b>654 430 030</b>	04.40
D 112 1		1	Build	ings.						\$74,418,218	34.42
Dwelling-houses,	•	•	•	•	•	٠	•	•	.	46,558,956	21.53
Barns,	٠	•	•	•	•	•	•	•	•	20,547,431	9.50
Other buildings,	•	•	•	•						7,311,831	3.39

PRODUCTS AND PROPERTY. BY PERCENTAGES - Concluded.

CLASS	IFICAT	ion c	F Prop	CCTS	AND P	ROPERT	TY.			Value	Percentage
	I	Prop	perty	<u> </u>	on.						
			, Imp			tc.				\$7,397,990	3.42
Carts, wagons, ha	irnes	ses,	ete.,						.	4,896,307	2.26
Machines, .									.	1,317.182	0.61
Machines, . Implements, .				•						1,184,501	0.55
	Doi	mest	ic An	imal	s, etc.					\$17,055,153	7.89
Bulls,										237,090	0.11
Calves,									.	377,964	0.18
Colts,									.	361,305	0.17
Dogs,									. !	157,492	0.07
Heifers, .									.	764,295	0.35
Hens and ehicken	ıs,								. !	959,868	0.41
Hogs,									.	758,945	0.35
Horses									.	5,693,838	2.63
Milch cows Oxen,									.	6,156,130	2.85
Oxen,									.	$710,\!874$	0.33
Oxen, Pigs,		•							.	254,672	0.12
Sheep,							•			$203,\!577$	0.09
Steers										241,629	0.12
Other animals,	•	•		•	•		•	•		177,474	0.08
	Fri	eit I	rees o	ind	Vines					<b>\$</b> 6,658,482	3.08
Apple trees, .										4,972,896	2.30
Peach trees, .			•				•			192,346	0.09
Pear trees, .									. [	750,018	0.35
Other fruit trees,					•				.	396,303	0.18
C1										346,919	0.16

This table shows at a glance the leading products and items of property. Dairy products, 27.39 per cent, hay, straw, and fodder, 24.36 per cent, and vegetables, 10.95 per cent, represent 62.70 per cent out of the total 100 per cent, leaving but 37.30 per cent for all other kinds of products. As regards property, the land represents 51.19 per cent, the buildings 34.42 per cent, while but 14.39 per cent is left to cover all the other property upon the farms, market gardens, etc., of the Commonwealth.

By a comparison of the percentages for Products and for Property we see that although hens and chickens represent but 0.44 per cent of Property that poultry products amount to 4.67 per cent of the total value of Products. In the case of milch cows which represent but 2.85 per cent of the total value of Property the resulting dairy products cover 27.39 per cent of the total value of Products. Hay represents 20.26 per cent of the total value of Products while the value of the land used for the hay crop, as shown on page 817, represents 17.12 per cent of the total value of Property.

From the recapitulation of agricultural products by name, pages 730 to 734, we derive a table showing the average quantity of the leading articles produced by each person, that is, for each farm return. The average value for each person or for each farm return is shown in the recapitulation to which we have just referred.

AGRICULTURAL PRODUCTS. AVERAGE QUANTITY PRODUCED.

Beans, dry   string and shell   bushels   151,744\frac{3}{4}   13,357     13,667     18     16,672     18     18   147,404\frac{1}{4}   7,898   1   18   147,341   37   17,341   37   37   37   37   37   37   37   3	Pro	эвистя.				Basis	Quantity	Number of Persons making return	Average Quantity Produced
Beans, dry   string and shell   bushels   151,744\frac{3}{4}   13,357     13,667     18     16,672     18     18   147,404\frac{1}{4}   7,898   1   18   147,341   37   17,341   37   37   37   37   37   37   37   3	Apples					bushels	4.545.833	34.378	132
string and shell         bushels         103,645*         6,672         1           Beets, table         bushels         147,404‡         7,898         1           (for stock),         bushels         293,550½         2,538         11           Butter (for sale),         pounds         6,487,341         17,341         37           (for use),         pounds         3,198,198         26,635         12           Cabbage,         heads         11,499,817         9,342         1,23           Celery.         bunches         2,440,957         1,029         2,37           Cider (for sale),         gallons         2,381,552         6,319         37           (for use),         gallons         2,483,641         17,848         14           Corn, green         bushels         412,5604         9,438         4           Indian         bushels         85,885½         4,945         1           Cucumbers,         bushels         85,885½         4,945         1           Eggs,         dozen         7,072,187½         34,786         26           Firewood (for sale),         cords         284,108         26,158         1           Hay, English		Ċ				bushels			4
Beets, table (for stock),									16
$ \begin{array}{c ccccccccccccccccccccccccccccccccccc$									19
Butter (for sale),									116
(for use),		·							374
Cabbage, Celery.         heads bunches         11,499,817 2,440,957 1,029 2,37         0,342 2,37         1,23 2,37         1,029 2,37         2,37 2,37         1,029 2,37         2,381,552 6,319 37         37         2,381,552 6,319 37         37         38         44         1,48 14         14         1,48 14         14         1,48 14         14         1,48 14         14         1,48 14         14         1,48 14         14         1,48 14         14         1,48 14         1,49 14         1,78		· ·				1			120
Celery.         bunches         2,440,957         1,029         2,37           Cider (for sale),         gallons         2,381,552         6,319         37           (for use),         gallons         2,483,641         17,848         14           Corn, green         bushels         412,5604         9,438         44           Indian         bushels         2,147,390         23,063         9           Cucumbers,         bushels         85,885½         4,945         1           Eggs,         dozen         7,072,187½         34,786         26           Firewood (for sale),         cords         289,885½         6,708         4           (for use),         tons         127,719½		·							1,231
$ \begin{array}{cccccccccccccccccccccccccccccccccccc$									2,372
$ \begin{array}{c ccccccccccccccccccccccccccccccccccc$									377
$\begin{array}{cccccccccccccccccccccccccccccccccccc$		·	·						140
$ \begin{array}{c ccccccccccccccccccccccccccccccccccc$			Ċ						44
		· ·				bushels			93
$ \begin{array}{cccccccccccccccccccccccccccccccccccc$		•	•	•	. (				17
$\begin{array}{c ccccccccccccccccccccccccccccccccccc$	Cucumbers, .	•	•	•	. }				7,375
$\begin{array}{cccccccccccccccccccccccccccccccccccc$	Ecos					1 -			203
$\begin{array}{c ccccccccccccccccccccccccccccccccccc$			Ċ						43
$\begin{array}{c ccccccccccccccccccccccccccccccccccc$						cords			11
$\begin{array}{c ccccccccccccccccccccccccccccccccccc$		·	·			1	430.026		12
$\begin{array}{c ccccccccccccccccccccccccccccccccccc$		Ċ							7
$\begin{array}{c ccccccccccccccccccccccccccccccccccc$		·	·						3,658
$\begin{array}{c ccccccccccccccccccccccccccccccccccc$									17
$\begin{array}{c ccccccccccccccccccccccccccccccccccc$						0			2,065
$\begin{array}{c ccccccccccccccccccccccccccccccccccc$									77
Pork,         pounds         16,546,752 degree         25,302 degree         66           Potatoes,         bushels         3,584,505 degree         35,787 degree         10           Poultry, dressed: chickens,         pounds         2,001,269 degree         18,745 degree         10           Pumpkins.         pounds         30,527,527 degree         9,632 degree         3,10           Rye,         bushels         232,107 degree         6,829 degree         10,639 degree           Squashes,         pounds         20,357,095 degree         10,639 degree         1,93           Strawberries,         quarts         3,930,710 degree         5,303 degree         7           Tobacco,         pounds         4,210,903 degree         1,278 degree         3,29           Tomatoes,         bushels         322,056 degree         6,831 degree         6,831 degree         6           Turnips, table         bushels         330,720 degree         7,003 degree         6         6           (for stock),         bushels         606,315 degree         6,414 degree         6						bushels			79
$\begin{array}{c ccccccccccccccccccccccccccccccccccc$									654
$\begin{array}{cccccccccccccccccccccccccccccccccccc$		·							100
$\begin{array}{cccccccccccccccccccccccccccccccccccc$		hicker	ıs.						107
$\begin{array}{cccccccccccccccccccccccccccccccccccc$			•••						3.169
Squashes,       .       pounds       20,357,095 degrees       10,639 degrees       1,91 degrees         Strawberries,       .       quarts       3,930,710 degrees       5,303 degrees       7         Tobacco,       .       pounds degrees       4,210,903 degrees       1,278 degrees       3,22 degrees         Tomatoes,       .       bushels degrees       322,0564 degrees       6,831 degrees       6         Turnips, table degrees       .       bushels degrees       606,315 degrees       6,414 degrees									34
$\begin{array}{cccccccccccccccccccccccccccccccccccc$									1,913
$ \begin{array}{cccccccccccccccccccccccccccccccccccc$									741
Tomatoes, bushels $\begin{vmatrix} 322,056\frac{2}{4} \\ 339,720 \end{vmatrix} = 6,831$ Turnips, table bushels $\begin{vmatrix} 339,720 \\ 606,315\frac{1}{2} \end{vmatrix} = 6,414$		•							3,295
Turnips, table   bushels   $339,720^{\circ}$   $7,003$   6 (for stock),   bushels   $606,315\frac{1}{2}$   $6,414$   $6$		•	:						47
(for stock), bushels $606,315\frac{1}{2}$ $6,414$		•	•			, , ,	339.720		49
(201 010011), 1			•	•					95
Wool: other than merino or Saxony, pounds 212,893 2,121 10			or Sa	von∨		1	212,893	2,121	100

The principal results show a product of 132 bushels of apples to each person raising apples, 374 pounds of butter for each person making butter for sale, 12 tons of English hay for each person cutting English hay, 3,658 heads of lettuce for each person raising lettuce, 2,065 gallons of milk for each person selling milk from the farm, 100 bushels of potatoes for each person raising potatoes, and 100 pounds of wool sheared for each person. The other items can be considered as well by a reference to the table as by a repetition in text.

From the recapitulation of agricultural property by name, pages 817 and 818, we are able to prepare a table showing the average quantity of the leading articles of property owned by each person, that is, returned upon each farm schedule. This table is considered in connection with the analysis of a similar table for products, as a matter of convenience, rather than as a part of the detailed analysis of agricultural property.

AGRICULTURAL PROPERTY. AVERAGE QUANTITY OWNED.\*

Classifica	TION OF	Proper	RTY.	•		Ba	sis	Quantity	Number of Persons making return	Average Quantity Owned
	Land.									
Hay (used for), Principal crops (us Permanent pasture, Woodland: of third	ed for	), .	•	:		acı acı acı acı	es es	$\begin{array}{c} 623.521_8^1 \\ 177,210_8^7 \\ 1,259.740_8^3 \\ 992,563_4^4 \end{array}$	43,043 33,649 38,717 33,305	14.49 5.27 32.54 29.80
B	uilding	78.								
Dwelling-houses, Barns,				:				$\frac{46,109}{50,275}$	41,599 40,686	$\frac{1.11}{1.24}$
Machines	Imple	ements	s, etc.							
Cultivators, . Plows,		:	:	:	:			$28.285 \\ 62,634$	24,827 30,978	$\begin{array}{c} 1.14 \\ 2.02 \end{array}$
Domest	ie Anir	nals, e	ete.							
Hens and chickens, Horses, Milch cows, .								$\substack{1,750,592\\61,004\\162,847}$	35.430 34,281 35.325	$\begin{array}{c} 49.41 \\ 1.78 \\ 4.61 \end{array}$
Fruit I	rees an	ad Fin	1€8.							
Apple trees, . Pear trees, .		:		:	:			2,507,538 $356,991$	37,904 24,778	66.15 14.41

<sup>\*</sup> Includes land, etc., hired and worked on shares.

From this table we learn that the Massachusetts farmer, on the average, has 14.49 acres of hay land, 32.54 acres of permanent pasture land, 29.80 acres of young woodland, and only 5.27 acres devoted to the cultivation of his principal crops. There is a slight excess of dwelling-houses, barns, and cultivators over owners, and more than two plows to each person making return. Nearly 50 hens and chickens, on the average, belong to each owner, nearly two horses, and nearly five cows. The apple trees on each farm, on the average, number 66, and about  $14\frac{1}{2}$  pear trees are returned by each owner. The fractional results, above given, do not represent actual facts but must be considered as indicative averages only.

It should be remembered that the statement regarding acreage is one surrounded by considerable difficulty and for this reason it has been found necessary to omit in the town showings the acreage devoted to specific crops. The universal answer of the farmer was that the second planting of the land, and the growing of certain crops with others, made any statement or estimate as to acreages devoted to each specific crop not only deceptive but in many cases valueless, except, of course, in instances where a very large tract was planted with one product. A showing is made for the State, however, on page 735, which presents acreage for the principal agricultural products, and shows, in addition, for each of the seventeen crops specified the average yield per acre and the average value of yield per acre. In the comparison table of principal products

for 1845, 1855, 1865, 1875, and 1885, previously shown in this Analysis (pages xxx-xxxii), the results for these seventeen crops for 1885, so far as acreage and yield per acre are concerned, are brought into comparison with similar showings for 1875 and previous years. An analysis of these results as regards acreage and average yield per acre for the Census years 1875 and 1885 discloses some interesting facts.

We find that the acreage devoted to the culture of barley has increased from 1,828.37 acres in 1875 to 2,219.75 acres in 1885. The average yield per acre remains about the same, being 25.50 bushels in 1875 and 25.64 bushels in 1885. Buckwheat has also increased in total acreage, showing 4,202.21 in 1885 as compared with 3,609.25 in 1875. The average yield per acre has fallen off slightly from 13.75 bushels to 13.22 bushels. Indian corn shows a remarkable increase in acreage, advancing from 29,193.75 in 1875 to 48,885.19 in 1885. The yield of bushels per acre has also advanced from 35.75 in 1875 to 43.62 in 1885. No comparison as regards acreage is possible in the case of cranberries, as in 1875 the number of acres was not returned.

Clover hay shows an increase in acres from 2,959 in 1875 to 11,850.11 in 1885, and an increase in the yield of tons per acre from 1.13 tons to 1.46 tons. English hay shows a large falling off in acreage, there being but 393,082.85 acres in 1885 as compared with 509,294 acres in 1875. The average yield per acre shows a slight increase, being 1 ton in 1875 and 1.07 tons in 1885. Meadow hay shows a slight increase in acreage, from 130,792 in 1875 to 137,257.04 in 1885. There is also a slight increase in the yield of meadow hay, being 0.92 of a ton in 1885 as compared with 0.88 of a ton in 1875. Millet hay shows an increase in acreage from 1.619 in 1875 to 5.399.82 in 1885, and an advance in yield per acre from 1.50 tons to 1.56 tons. The returns for salt hay for the two Census years are very nearly the same, showing 23,519 acres in 1875 and 23,009.48 acres in 1885. The average yield per acre in both years was the same, being 0.96 of a ton. In the returns for 1885 we have, also, 48,110.11 acres upon which hay was raised, but the kind of hay raised thereon was not stated. If this entire acreage were added to the acreage for English hay it would still show a large falling off for English hay, so we may decide that there has been a decrease in the acreage of land devoted to the raising of English hay.

Oats show an increase in the total acreage, having advanced from 14,614.25 in 1875 to 18,235.40 in 1885. There was a slight increase in the yield per acre, being 31.25 bushels in 1875 and 33.73 bushels in 1885. The acreage devoted to onion culture has increased from 1,045 in 1875 to 1,580.44 in 1885. The average yield per acre shows a large falling off, being but 174.71 bushels in 1885 as compared with 344.25 bushels in 1875. Attention is called to the explanatory note on page 735 which gives the reasons for the comparatively small average yield per acre for onions. Potatoes seem to be a stable crop, for the acreage in 1875 was

33,616 and in 1885, 33,858.34. The average yield per acre in 1875 was 108 bushels and in 1885, 103.12 bushels. Rye shows a falling off, having declined from 21.351 acres in 1875 to 18,350.70 in 1885. The average yield per acre shows a slight increase, having advanced from 11.75 bushels in 1875 to 12.94 bushels in 1885. No comparison is possible in the case of strawberries as the acreage was not returned in 1875. Tobacco shows a decline, the acreage having fallen from 3,757.63 in 1875 to 2,673.68 in 1885. The yield per acre in pounds has also fallen off from 1,595 in 1875 to 1,548.70 in 1885. In 1875, 677.25 acres in the Commonwealth were devoted to the culture of wheat; in 1885, but 253.95 acres. The average yield in bushels per acre also declined from 20.33 to 16.06.

AGRICULTURAL PROPERTY BY NAME (page 737) is a presentation of farm property in detail by name under each of the classified titles, by counties, cities, and towns, and for the State, and occupies 80 pages.

The recapitulation of agricultural property by name, for the State, on pages 817 and 818, shows as regards each and every item of property the quantity owned, the total value, the average value, the number of cities and towns for which returns are made, the number of persons making return, and the average value of the quantity of each kind of property owned by each person making return.

This table contains some novel features concerning agricultural statistics, and brings out the individuality of ownership of all the property necessary for the farming work of the State. It must be borne in mind, however, that this property relates only to farms, and comparisons must not be made with the annual returns of assessors.

The assessors in their returns to the Secretary of the Commonwealth each year include all lands, whether farming, town, or otherwise, and all animals, whether owned on farms or by others; as, for instance, for 1885 the assessors returned 151,994 horses; these returns include all horses, while the table under discussion shows but 61,004 horses, these latter being simply the horses used and owned on farms. So, too, the assessors returned 167,817 cows, including, of course, not only the cows owned on farms but those owned by people not having farms; the number of cows owned and kept on the farms was 162,847.

To bring out the valuable lines of information in text form would require that the recapitulation be again presented here, so we shall confine the text consideration to the leading articles of property, and refer the reader to pages 817 and 818 for the complete presentation.

The total value of land used for hay is \$37,010,507, or \$59.36 per acre; 43,043 persons (every city and town in the State being represented) owned, on an average, \$859.85 worth of hay land. Considering land used for principal crops, 33,649 persons residing in 341 different cities and towns owned, on an average, \$323.37 worth. Permanent pasture land is an adjunct of nearly every farm, and 38,717 persons living in 348 cities and towns owned \$546.54 worth on an average. Woodland of thirty

years' growth or less is owned by 33,305 persons in 339 cities and towns, the average value to each being \$456.09. Of woodland having a growth of over thirty years, there is owned by 14,067 persons \$623.48 worth, on an average, to each person.

There are 46,109 dwelling-houses and 50,275 barns on the farms of the State. This number of houses is owned by 41,599 persons, the average value of each house being \$1,009.76, and the average value to each person, \$1,119.23: the barns are owned by 40,686 persons, the average value of each barn being \$408.70, and the average value to each person, \$505.02. Every city and town makes a return of dwelling-houses and barns on farms.

The leading details under "Machines, Implements, etc." are cultivators, harrows, implements, and plows. Taking each of these articles of property in order, we find that 24,827 persons, in 343 cities and towns, own, on an average, \$5.09 worth of cultivators; 25,857 persons, in 347 cities and towns, \$8.12 worth of harrows; 33,005 persons, in 348 cities and towns, \$15.91 worth of general farming implements; and 30,978 persons, in 348 cities and towns, \$10.42 worth of plows.

Domestic animals on farms include all kinds. The leading kinds are heifers, hens and chickens, hogs, horses, milch cows, oxen, and pigs. The average value of heifers, as shown by returns from 15,503 persons, living in 348 cities and towns, is \$21.14; of hens and chickens, from 35,430 persons, in 348 cities and towns, 55 cents each; of hogs, 347 cities and towns being represented by 19,316 persons, \$11.54 each; horses on farms number 61,004, are found in every city and town, are owned by 34,281 persons, and have an average value of \$93.34; milch cows are found on farms in every city and town, 162,847 being owned by 35,325 persons, with an average value of \$37.80; oxen are owned by 4,510 persons, living in 318 different cities and towns, with an average value of \$68.14; pigs are owned in 346 cities and towns by 12,522 persons, the average value being \$3.65; merino sheep are owned by 229 persons in 108 cities and towns, Saxony sheep by 114 persons, in 63 cities and towns, and other kinds of sheep by 2,591 persons in 260 cities and towns. The values range between \$3.52 and \$4.28.

Fruit trees and vines supply many items, but we will consider only apple and pear trees and grape vines. In 343 cities and towns, 37,904 persons own 2,507,538 apple trees, the average value per tree being \$1.98, and the average value of trees owned by each person \$131.20. Pear trees, 356,991 in number, are owned by 24,778 persons in 346 cities and towns. The average value per tree is \$2.10 and per person \$30.27. There are 356,976 grape vines, owned by 18,112 persons, in 337 cities and towns. The average value per vine is 97 cents, and each person owns \$19.15 worth, on an average.

All the property belonging to farms in 1885 was valued at \$216,-230,550, while in 1875, on a gold basis, the value was \$187,477,569.

Brought into totals the value of the agricultural property of the State for 1885 is distributed as follows:

	Classification of Property.												
		Tı	IE ST	rate.							\$216,230,550		
Land,											110,700,707		
Buildings											74,115.218		
Machines, implements,	etc.,										7.397.990		
Domestie animals, etc.,											17.055 153		
Fruit trees and vines,											6.658,182		

A slight departure from the classification of 1875 has been made so far as cultivated and uncultivated land is concerned. In 1875 the land was classified as cultivated land, unimproved land, unimprovable land, and woodland. In the presentations for 1885 land is divided into cultivated land, uncultivated land (including the unimproved and unimprovable), and woodland. The cultivated land embraces all land under crops, market gardens, nurseries, orchards, seed gardens, etc., and cranberry bogs; the uncultivated land includes permanent pasture land, other land which has been unimproved but which is susceptible of improvement, land which is unimprovable, and land containing mines, quarries, pits, etc. The woodland covers all on which wood is grown.

The land constituting the farms in the State by the last three Censuses is shown in the following table:

THE STATE, AND CLASSI	FICAT	LION OI	F LANI	۰.	Basis	1865	1875	1885
THE ST	ATE	2.			acres	$3,235,479\frac{8}{8}$	3,402,368%	3,898,4294
Cultivated land, .					aeres	881,402	912,521	939,2601
Unimproved land,					acres :	$1,052,374\frac{3}{1}$	$1,469,988\frac{1}{8}$	-1,479.454
Unimprovable land,					acres	282.359	89,4571	$(00,212\frac{3}{4})$
Woodland,					acres	1,019,3435	930,402‡	1.389,501

By this statement it is seen that the total amount of land in farms has increased. This result is probably due, to some extent, to a finer classification and a more thorough effort to secure completeness.

The results for cultivated land are the best indications of progress. In 1865 there were 881,402 acres; in 1875, 912,521 acres, while in 1885 the cultivated land rose to 939,260½ acres. This fact is positive proof that the number of acres cultivated increases in the State, although it is shown later on, in the tables giving the classification of the farm plant and the number of farms, that the number of farms decreases. There has been a constant decrease in the number of farms for many years. This matter, however, is referred to again under "Farm Plant."

The total value of land in 1885, as returned by 45,010 persons, was \$110,700,707, of which the cultivated land was valued at \$59,891,808, the uncultivated land at \$25,529,690, and the woodland at \$25,279,209. The average value to each person of all land was \$2,459.47.

From the tables showing "Land," under agricultural property by name, there have been drawn the three tables following, the first relating to cultivated land, the second to uncultivated land, and the third to woodland. These tables show, for the State and for each county, the distribution of land, by acreage and average value per acre, for both the cities and towns; for the towns only, excluding the cities, and for the cities by themselves. In a fourth table is shown by kinds of land the acreage and average value per acre for each city in detail.

#### CULTIVATED LAND.

			Includin	G CITIES	Excluding	CITIES	THE (	CITIES
THE STAT			Acreage	Average Value per Acre	Acreage	Average Value per Acre	Acreage	Average Value per Acre
THE STA	TE.		$939,260\frac{1}{2}$	<b>\$</b> 63 <b>.</b> 76	894,4133	\$55.05	44,8463	\$237.60
Barnstable, . Berkshire, . Bristol, . Dukes, . Essex, . Franklin, . Hampden, . Hampshire, . Middlesex, . Nantucket, . Norfolk, .			$11,519\frac{1}{2}$ $143,576\frac{7}{4}$ $54,746\frac{1}{8}$ $3,916$ $69,232\frac{3}{8}$ $81,120\frac{1}{8}$ $86,862\frac{3}{2}$ $87,450\frac{1}{4}$ $123,831\frac{1}{8}$ $1,590\frac{3}{4}$ $39,140\frac{1}{8}$	94.39 38.87 63.05 34.53 85.52 40.19 46.24 41.52 112.60 31.22 110.66	$\begin{array}{c} 11,519\frac{1}{2} \\ 143,576\frac{7}{8} \\ 49,656\frac{8}{8} \\ 3,916 \\ 61,391\frac{1}{4} \\ 81,120\frac{1}{9} \\ 80,229\frac{8}{8} \\ 82,515\frac{8}{8} \\ 117,933\frac{2}{4} \\ 1,590\frac{2}{4} \\ 39,140\frac{1}{8} \\ \end{array}$	94.39 38.87 59.75 34.53 79.95 40.19 43.11 39.32 86.29 31.22 110.66	5,090¼ 7,841½ 6,633 4,934¾ 5,897½	95.24 129.07 84.02 78.19 638.71
Plymouth, . Suffolk, . Worcester, .	•	•	$\begin{array}{c} 39,512\frac{1}{4} \\ 2,913\frac{1}{4} \\ 193,848\frac{1}{2} \end{array}$	58.41 $1,239.12$ $44.19$	$ \begin{array}{r} 37,815\frac{1}{4} \\ 951\frac{1}{2} \\ 183,057\frac{1}{2} \end{array} $	56.38 594.01 40.09	$   \begin{array}{c}     1,697 \\     1,961\frac{3}{2} \\     10,791   \end{array} $	103.52 1,551.66 113.84

#### UNCULTIVATED LAND.

		INCLUDING	CITIES	Excluding	CITIES	THE	CITIES
THE STATE,	•	Acreage	Average Value per Acre	Acreage	Average Value per Acre	Acreage	Average Value per Acre
THE STATE	1.	1,569,667	\$16.26	1,515,6707	\$15.15	53,996 <sup>1</sup> / <sub>8</sub>	\$47.63
Barnstable, Berkshire, Bristol, Dukes, Essex. Franklin, Hampden, Hampshire, Middlesex, Nantucket,		$\begin{array}{c} 25,172\frac{1}{4} \\ 210,393 \\ 69,876\frac{2}{4} \\ 26,701\frac{1}{4} \\ 98,122\frac{1}{5} \\ 154,801\frac{1}{5} \\ 155,363\frac{1}{4} \\ 148,411 \\ 6,578\frac{1}{4} \end{array}$	11.99 11.19 18.79 8.21 27.97 9.00 12.13 9.84 31.25 10.87	$\begin{array}{c} 25,172\frac{1}{4} \\ 210,393 \\ 62,992\frac{8}{8} \\ 26,791\frac{1}{4} \\ 85,985\frac{1}{4} \\ 183,893\frac{5}{8} \\ 146,529\frac{1}{8} \\ 144,497 \\ 6,578\frac{1}{8} \end{array}$	11.99 11.19 18.01 8.21 27.67 9.00 10.86 9.65 28.02 10.87	$\begin{array}{c} -\\ 6,884\frac{3}{8} \\ -\\ 12,136\frac{1}{2} \\ -\\ 8.272\frac{1}{3} \\ 5,920\frac{3}{4} \\ 3,914 \\ -\\ \end{array}$	25.98 30.05 34.64 14.43 150.42
Norfolk. Plymouth, Suffolk, Worcester,	•	$\begin{array}{c c} 57,852\frac{7}{8} \\ 62,717\frac{1}{8} \\ 1,148\frac{1}{4} \\ 368,544\frac{7}{8} \end{array}$	33.32 18.04 428.15 14.31	$\begin{array}{c c} 57,852\frac{7}{8} \\ 60,737\frac{3}{8} \\ 721 \\ 354,083\frac{5}{8} \end{array}$	33.32 17.40 83.88 13.31	$ \begin{array}{c}     1,9793 \\     427\frac{1}{4} \\     14,461 \end{array} $	37.55 1,009.10 38.85

WOODLAND.

	INCLUDING	CITIES	EXCLUDING	CITIES	THE C	1111.5
THE STATE, AND COUNTIES.	Acreage	Average Value per Acre	Acreage	Average   Value per Acre	Acreage	Average Value per Acre
THE STATE.	1,389,5013	\$18.19	1,353,1134	\$17.46	36,3883	\$45.43
Barnstable, Berkshire, Bristol, Dukes, Essex, Franklin, Hampden, Hampshire, Middlesex. Nantucket, Norfolk, Plymouth, Suffolk. Worcester.	$\begin{array}{c} 193,749\frac{1}{5}\\ 98,359\frac{2}{5}\\ 11,097\frac{1}{4}\\ 49,204\frac{2}{5}\\ 104,224\frac{7}{5}\\ 88,909\frac{3}{5}\\ 152,075\frac{5}{5}\\ 66,667\\ 149,089\frac{3}{5}\\ 65,01\\ \end{array}$	5.63 11.80 17.25 11.92 32.73 12.45 14.49 13.52 29.45 19.36 25.71 16.79 638.65 19.94	$\begin{array}{c} 47,652\frac{1}{4}\\ 193.719\frac{7}{4}\\ 88,004\frac{5}{8}\\ 11,097\frac{1}{4}\\ 46,622\frac{5}{8}\\ 142.806\frac{1}{8}\\ 99,528\frac{1}{8}\\ 84,483\frac{7}{8}\\ 149,309\\ 156\\ 66,667\\ 146,124\frac{3}{4}\\ 276,830\\ \end{array}$	5.63 11.80 17.02 11.92 32.75 12.45 13.32 13.17 28.36 19.36 25.71 16.49 29.39 19.27	10,355}4 -2,58212 -2,58212 -4,69634 -4,12521 -2,7665 -2,965 -2,965 -8,05788	19.19 32.31 39.24 20.20 88.66 

FARM LAND IN CITIES.

	CULTIV	ATED LAND	UNCULTI	VATED LAND	Woo	DLAND	Тс	TAL
CITIES.	Acreage	Average Value per Acre	Acreage	Average Value per Acre	Acreage	Average Value per Acre	Acreage	Average Value per Acre
Boston,	1.854	\$1,614.06	4081	\$1,050.40	5391	\$764.35	2,8013	\$1,368.33
Brockton,	1,697	103.52	$1,979\frac{3}{4}$	37.55	2,965	31.36	6.6413	51.64
Cambridge, .	1293	3,665.23	$18\frac{3}{4}$	154.67	-	_	1481	3,221.97
CHELSEA	1073	481.67	183	109.33	_	_	$126\frac{2}{3}$	426.48
FALL RIVER, .	1,001	147.40	$1,559\frac{7}{4}$	34.07	2,6071	8.67	$5,167\frac{3}{4}$	43.21
FITCHBURG,	3,676	85.70	6,2493	23.02	5,134	37.04	15,060	43.10
GLOUCESTER, .	$923\frac{3}{4}$	127.28	$4,905\frac{7}{3}$	12.55	997	24.18	$-6.826\frac{1}{4}$	29.77
HAVERHILL, .	3,273	97.01	3,247	31.80	940	38.34	7.460	61.24
HOLYOKE,	2,0013	113.79	$2,601\frac{1}{4}$	34.69	$1,762\frac{1}{2}$	36.88	6,3654	60.17
LAWRENCE, .	527 \$	231.31	445	69.74	1695	54.57	$1,142\tilde{i}$	142.13
Lowell,	1,4764	564.27	1,067	206.24	935	55.98	$3,478\frac{1}{4}$	\$17.80
Lynn,	3131	348.44	2301	104.93	200	22.50	744	185.38
Malden,	1751	502.85.	150	185.27	3417	102.38	6673	226.32
New Bedford, .	885 8	185.23	$719\frac{3}{4}$	61.93	$441\frac{1}{5}$	30.74	$-2,046\frac{5}{8}$	108.54
NEWBURYPORT, .	2,0393	99.36	2,160	33.98	<b>2</b> 59	33.82	$4.458\frac{3}{1}$	63.88
Newton,	$1.502\frac{2}{8}$	478.50	943	214.44	488	202.89	$2,933\frac{7}{5}$	347.78
NORTHAMPTON, .	4,934	78.19	5,9203	14.43	$4.425\frac{1}{5}$	20.20	15,281	36.69
Salem	$763\frac{1}{2}$	187.23	$1,148\frac{1}{2}$	62.07	17	46.47	1.929	111.47
Somerville, .	268	4,671.01	$20\frac{7}{4}$	1,473.48		_	$288\frac{1}{4}$	4,446.38
Springfield, .	$ 4,631\frac{1}{4} $	71.15	$5.671\frac{1}{4}$	34.62	$2,934\frac{1}{4}$	40.65	$13.236\frac{3}{4}$	48.74
TAUNTON,	3,2035	$54.07^{\circ}$	$4,605\frac{3}{8}$	17.63	$-7.306_{2.}^{1}$	22.24	$15.115\frac{1}{2}$	27.58
WALTHAM	$2,345\frac{1}{2}$	170.26	1,715	61.76	1.002	58.85	$-5,062\frac{\pi}{2}$	111.45
Worcester, .	7,1144	128.37	8,2111	$50.89 \pm$	[2,9233]	53.54	$18,249\frac{3}{8}$	81.52

From the foregoing tables the influence of cities on values is easily determined. For instance, the cultivated land including cities is worth on an average \$63.76 per acre; the cultivated land in the cities, however, is worth \$237.60, while the same class of land in the towns is valued at \$55.05 per acre.

The market gardens have shown a universal increase, not only in number and acreage, but in value; the total acreage in 1875 of the market gardens of the State was  $3.988\frac{5}{3}$ , the total gold value thereof being \$1,024,286, or an average gold value per acre of \$257. In 1885 the total acreage was  $8.861\frac{7}{3}$ , valued at \$3,088,826, or an average value per acre of \$348.

The distribution of market gardens by counties, as to acreage, value, and average value per acre, is shown in the following table:

	TH	E STA	TE, ANI	) Cots	TIES.			Total Acreage in Market Gardens	Total Value of Land in Market Gardens	Average Value per Acre
		Tı	ie St	ATE.				8,8617	<b>\$</b> 3,088,826	\$349
Barnstable,	,							471	1,700	36
Berkshire,								1845	27,987	152
Bristol,								6613	77,058	116
Dukes, .								401	3,005	75
Essex, .								1.580%	214,866	136
Franklin,			• .					 $147\frac{3}{4}$	11,325	77
Hampden,								$516\frac{1}{8}$	67,806	131
Hampshire,								3253	22,387	69
Middlesex,								$2,825\frac{7}{8}$	1,574,062	557
Nantucket,								451	2,225	49
Norfolk								$689\frac{7}{8}$	339,773	493
Plymouth,								$422\frac{1}{1}$	35,533	84
Suffolk, .								681	648,732	953
Worcester,	•	•	•	•	•	•	•	6933	62,367	90

From this table it will be seen that very nearly one-third of all the acreage in market gardens is found in Middlesex county, the next in rank being Essex county, with a little more than one-sixth of the total acreage. As regards values, the market gardens in Middlesex county represent more than one-half of the total value, and with respect to average value per acre are second in rank, the average value per acre being \$557, as against an average value of \$953 in Suffolk county, which is the highest average value returned; the average value per acre of market gardens in Norfolk county is \$493.

As shown in the recapitulation to the table giving the percentages of cultivated land, uncultivated land, and woodland, of total land, on basis of acres (pages 765-767), it is seen that in the whole State the cultivated land constitutes 24 per cent of the whole amount of land in farms; the uncultivated, 40 per cent, and the woodland, 36 per cent.

The following table shows the number of cities and towns having the specified percentages of acres of cultivated land, uncultivated land, or woodland; that is, the table shows the number of cities and towns having one per cent, two per cent, or whatever the per cent may be, of each of these three great classes, the highest per cent returned being 93 per cent for cultivated land.

Specified		CITIES AND T CIFIED PERCES		SPLOHIED		CITIES A .D T CHIED Princin	
PERCENTAGES.	Cultivated Land	Uncultivated Land	Woodland	Percentages.	Cultivated Land	Uncultivated Land	Woodlane
0 per cent, .	-	_	6	41 per cent	-1	8	7
1 per cent, .	-	_	2	45 per cent	3	8	8
2 per cent	1	_	3	46 per cent	5	G	ĩ,
5 per cent, .	1	1	2	47 per cent, .	1	11	-4
6 per cent	2	-	;}	48 per cent	2	10	-1
7 per cent.	1	1	_	49 per cent	2	15	.,
8 per cent	1	1	2	50 per cent	1	2	2 8
9 per cent	4	1	1	51 per cent	1	9	8
10 per cent,	-1	-	1	52 per cent	1	5	1
l1 per cent,	3	1	1	53 per cent	_	4	3
12 per cent,	7	2	-	54 per cent	-	2	. )
🛭 per cent,	3	1	4	55 per cent, .	_	i,	;)
l4 per cent, .	11	1	2	56 per cent, .	1	4	1
l5 per cent	6	1	3	57 per cent	1	6	()
l6 per cent	10	1	6	58 per cent	_	1	4
17 per cent	13	4	4	59 per cent.	1	4	3
l8 per cent, .	19	1	4	60 per cent, .	_	;)	3
19 per cent, .	19	3	4	61 per cent	1	2	_
20 per cent,	11	2	4	62 per cent, .	_	2	1
21 per cent, .	1.5	3	10	63 per cent, .	_	1	2
22 per cent.	16	3	13	64 per cent	_	1	1
23 per cent	16	6	9	65 per cent	1	1	2
24 per cent, .	16	4	10	66 per cent	1	_	3
25 per cent, .	17	8	6	67 per cent	_	1 1	1
26 per cent	14	6	8	68 per cent, .	1	_	1
27 per cent.	9	7	11	69 per cent, .	_	1	_
28 per cent, .	7	5	10	70 per cent	_	1	_
29 per cent	7	15	7	71 per cent	_	i	_
30 per cent, .	10	11	6	72 per cent, .	_	1	1
B1 per cent, .	10	16	15	73 per cent	1	ì	_
32 per cent, .	8	10	13	74 per cent	_	_	1
33 per cent, .	8	9	15	75 per cent, .	_	1	~
34 per cent.		12	14	77 per cent.	_	i	_
35 per cent.	9	13	5	78 per cent.	1	_	_
36 per cent, .		7	10	79 per cent.	_	1	_
37 per cent, .	$\frac{1}{2}$	11	7	81 per cent.	_		2
B8 per cent, .	$\begin{bmatrix} 2\\2\\6 \end{bmatrix}$	7	6	83 per cent.	1	_	ĩ
39 per cent, .	4	11	7	86 per cent, .	î	_ '	_
10 per cent, .	$\frac{1}{2}$	6	10	88 per cent, .	1	_	_
1 per cent, .	4	13	5	90 per cent, .		_	1
12 per cent, .	4	13	7	93 per cent, .	1		_
13 per cent, .	2	12	5	on per cerre,	1		
o por cont, .	-	1	9			4	

Summarizing the above showing in detail we have the following coneise statement of results:

SUMMARY OF SPECIFIED PERCE		Number of Cities and Towns having the Specified Percentages of —				
SCMMARI OF SPECIFIED PERCI	Cultivated Land	Uncultivated Land	Woodland			
25 per cent or less,				196 136	45 242	100 194
50 but less than 75 per cent,				11 5	58 3	$\frac{50}{4}$
Total cities and towns, .				348	348	348

Analyzing this summary table, we find for cultivated land that in 196 towns 25 per cent or less of the total farm land is cultivated; in 136 towns over 25 but less than 50 per cent is cultivated; in 11 towns 50 but less than 75 per cent is cultivated, and in 5 towns 75 per cent and over is cultivated, the highest percentage being 93 per cent. The results for uncultivated land and woodland may be similarly analyzed.

FARM LAND, CLASSIFIED BY ACREAGE (page 819), is a table which gives by towns a classification of farm land by number of acres; that is, the number of farms or detached lots in each town under one acre, one and under two acres, two and under three acres, etc., up to 1,000 acres and over.

The classification of farm land, as regards acreage, is shown for the State as follows:

Specified Acreages.	,	Number of Persons making return	Specified Acreages.	 Number of Persons making return
THE STATE.		45,010	THE STATE—Con.	
Under 1 acre,		201	90 and under 100 acres,	2,390
1 and under 2 acres,		411	100 and under 150 acres,	4,864
2 and under 3 acres,		525	150 and under 200 acres,	2,567
3 and under 5 acres,		1,095	200 and under 300 acres,	1,645
5 to 10 acres, both inclusive,		3,242	300 and under 400 acres,	424
Above 10 and under 15 acres,		2,560	400 and under 500 acres,	159
15 and under 20 acres,		2,525	500 and under 600 acres,	67
20 and under 30 acres,		4,181	600 and under 700 acres,	32
30 and under 40 acres,		3,737	700 and under 800 acres,	16
40 and under 50 acres,		3,218	800 and under 900 acres,	12
50 and under 60 acres,		2.633	900 and under 1000 acres,	9
60 and under 70 acres,		$2,200 \pm$	1000 acres and over,	16
70 and under 80 acres,		2,408	Not given,	225
80 and under 90 acres,		1,525	Detached lots,	2,123

From this table is readily seen the comparative sizes of farms, and the results need not be analyzed in detail. Of the whole number of persons making a return of farm land (45,010) but 735 have returned farms exceeding 300 acres, 424 being of 300 and under 400 acres, 159 being of 400 and under 500 acres, while 152 are from 500 to 1000 acres and over.

Owing to a difference in classification of farm land as regards acreage in 1875, any comparison with the results for 1885 is not possible, except in the following instances:—In 1875 there were 724 returns of farm land as being under 3 acres and in 1885 there were 1,137 such returns; for those from 3 to 5 acres there were 896 in 1875 and 1,095 in 1885; while for those from 5 to 10 acres, both inclusive, there were 2,694 in 1875 and 3,242 in 1885. Beyond this point the classifications differ and the comparisons cannot, therefore, be extended to cover farm lands of all the various sizes.

FARM PLANT (page 833) includes the buildings requisite for housing the family, products, and animals, and the implements, and carts, wagons,

harnesses, etc., necessary for carrying on the mechanical work of the farm.

The number of farms in the State constitutes an interesting feature of the Census and is, at the same time, a number most difficult to determine accurately. In 1865 the State Census showed that there were 47,014 farms; this number was evidently too high, as it must have included many lots of land cultivated or carried on for agricultural purposes, to be sure, but not as farms.

In 1875 the number of farms was stated to be 44,549, thus showing a slight loss as against the number in 1865. In 1875 the Census Office considered a farm to be the home of a farmer, his workshop, and his means of obtaining a subsistence; this definition included certain appliances to enable him to carry on successfully the work of the farm, such appliances or adjuncts comprising arable soil for crop land, pasture land for stock, woodland from which to obtain material for fuel, fencing, etc., and all the buildings necessary for housing family, products, and animals. Under this definition the Census of 1875 showed that there must be 44,549 farms having the necessary adjuncts; there were, however, but 43,620 dwelling-houses returned as being on farms.

In the Census of 1885, for purposes of tabulation, each schedule returned has been considered as representing a farm, although 2,123 of these schedules were for detached lots of land, many of which were carried on as farms, but without having farmers residing upon them.

The number of schedules, therefore, returned under the Census of 1885 must be taken as representing farms for purposes of comparison with 1875, but proper eliminations are made in the consideration of the table showing "Farm Plant."

In 1885 there were returned 45,010 schedules, this number representing farms proper, detached lands carried on as farms, market gardens, orchards, seed gardens, etc. The total acreage shown by these 45,010 schedules was  $3,898.429\frac{1}{4}$  acres, as already stated, showing an average of 86.61 acres, as against an average of 76 acres in 1875.

The total value of the land and buildings returned for this number of farms and detached lots in 1885 was \$185,118,925, or an average value of \$4,112.83, as against \$3,660, in gold, in 1875.

Every county in the State shows an increased average value of land and buildings on farms in 1885 over 1875. This increase is specially noticeable in the county of Nantucket, where the average value in 1885 is more than twice that of 1875. This result is due, undoubtedly, to the increased importance of Nantucket as a place of summer residence. The farm land has had its value enhanced, consequently, in the same manner as the farms in towns adjoining large cities or in the suburban parts of cities themselves.

The distribution of farm land, by total acreage, average acreage, total value, and average value, by counties is shown in the table on the succeeding page.

THE STATE, AND COU	NTIES.		Number of Farms, etc.	Total Acreage	Average Acreage	Total Value (Land and Buildings)	Average Value (Land and Buildings)
THE STATE			45,010	3,898,4294	86.61	<b>\$</b> 185,118,925	\$4,112.83
Barnstable,			1,170	84,344	72.09	3,017,749	2,579.27
Berkshire,			3,928	547,6893	139.43	17,014,403	4,331.57
Bristol,			3,300	$222,983\frac{7}{4}$	67.57	12,059,922	3,654.52
Dukes,			401	<b>41,</b> 805	104.25	860,012	2,144.67
Essex,			3,609	216,559\$	60.01	17.821.864	4.938.17
Franklin,			3,775	407,820\$	108.03	11,066,173	2,931.44
Hampden,			3,423	345,888‡	101.05	12.508.331	3.654.20
Hampshire,			3,472	331,723°	95.54	11,525,643	3,319.60
Middlesex			6,428	424,3181	66.01	36,777,923	5,721.5
Nantucket			60	8,325	138.75	214,914	3,581.90
Norfolk,			2,648	163,660	61.81	13,622,511	5.144.48
Plymouth,		·	2,779	251,3191	90.43	10,084,703	3,628.90
Suffolk.	·	Ċ	204	4,712	23.10	5,592,367	27,413.5
Worcester,	·		9,813	847,2801	86.34	32,952,410	3,358.0

From the recapitulation for the State on page 840, we see that 23,321 persons had dwelling-houses, barns, other buildings, implements, and carts, etc., on their farms. In the next class, "other buildings" only are omitted from the detail given above and 8,505 persons reported such items of farm plant. There were 2,873 persons who reported farms with no buildings.

On pages 841 and 842 appear 133 details of the classification of buildings, implements, etc. The head-note on page 841 explains the showing thoroughly and need not be repeated here. From it we learn the actual number of farms in the Commonwealth, on the Census Day, November 15, 1885, to have been 42,026. This total is secured by adding together 40,509 farms with dwelling-houses, barns, etc., as shown on page 843, 439 with barns, etc., and 1,078 outlying farms with no buildings. There were omitted from the grand total 45,010 a number amounting to 2,984, these lots of land not having the necessary adjuncts of a farm. This number, 2,984, was composed of 144 with dwelling-houses, stables, etc., 490 with dwelling-houses, other buildings, etc., 9 with stables, etc., 544 with other buildings, etc., 257 with implements, etc., 13 with earts, wagons, etc., and 1,527 with no buildings.

Farms, Market Gardens, etc.: Number Owned, Hired, and Worked on Shares (page 845). This table presents the number of farms in each city and town in the Commonwealth classified as to those that are owned by the proprietors, those hired, and those worked on shares. The number of owners returned for the whole State is 40,112; of those hiring their farms, 3,243; 683 are worked on shares, while in 972 eases out of the total number of persons carrying on farms, etc. (45,010) the enumerators made no return as to whether the farms were owned, hired, or worked on shares.

In a supplementary table, for the State, on page 852, is given a distribution of farms, etc., owned, hired, and worked on shares, according to

ANALYSIS. ly

acreage and value, together with percentages and averages of acreage and value. From this table it is seen that the 41.084 (including the 972 farms concerning which no information was returned) farms, etc., which are owned represent 3,599,770\frac{1}{4} acres, or 92.34 per cent, out of a total acreage of 3,898,429\frac{1}{4}; those hired (3,243) represent 219,396 acres, or 5.63 per cent, and those worked on shares (683) represent 79,263 acres, or 2.03 per cent. Of the total value of farm land, or \$110,700,707, the farms owned are valued at \$100,132,138, or 90.41 per cent; those hired, at \$8,747,428, or 7.94 per cent, and those worked on shares, at \$1,821,141, or 1.65 per cent of the total value. The average acreage of farms owned is 87.62, and the average value \$2,437; for farms hired the average acreage is 67.65 and the average value \$2,697; while for farms worked on shares the average acreage is 116.05 and the average value \$2,666, the average acreage for all farms, etc., being 86.61 and the average value \$2,459.

Persons Engaged in Agriculture (page 853). On examining the returns for "Farm Population" as given on the agricultural schedules, it was found that all the members of the family, whether actually engaged in the work of the farm or not, were so universally included that in consequence any tabulation of the results would be unreliable and statistically valueless. The statement of persons engaged in agriculture has been drawn, therefore, from the returns of occupations made on the population schedule and not from the returns made by the farmers themselves. By the enumeration of the occupations of the people, as shown in Volume I. (Part 2) of the Census reports, the total number of persons engaged in agriculture, including farm owners and hired farm laborers, male and female, was 77,661, these being classified as follows: farmers, 36,526; farm laborers, 35,545; other persons not included in these two classifications, 5,590. In 1875 the entire number given as engaged in agriculture was 70,945, including proprietors or owners of farms, as well as farm hands; the farm hands numbered 35,488, while the proprietors, as near as it could be ascertained, numbered 35,457. In 1865 the total number engaged in agriculture was 68,538.

Total Wages Paid in Agriculture (page 861). The total wages paid in agriculture in 1885 was \$6,390,252, while in 1875 the total wages paid for farm labor on a gold basis was \$5,000,820, but in neither year did the total amount of wages paid in any way represent the time or labor of the proprietors, nor could an average daily or monthly wage paid to farm laborers be given with certainty, because a farm hand working, perhaps, one month for one farmer and one or more months for another farmer must, of course, be reported as a person hired by each proprietor. In busy seasons many hands are hired and at the close of the season are discharged. It is impossible, therefore, to establish an average wage between two farm laborers; certainly such an average to be derived by dividing the total wages paid by the total number employed would be thoroughly misleading.

Fertilizers (page 867). The results, for the State, as to fertilizers purchased and compounded show that 18,123 persons carrying on farms purchased 31,067,607 pounds of manufactured or commercial fertilizers, the same being valued at \$576,540, while 541 farmers compounded 3,875,584 pounds of fertilizers, of the value of \$27,296.

Forestry (page 875). Chapter 55, Resolves of 1884, provided that there should be incorporated in the schedules for taking the decennial Census of 1885 such inquiries as should determine, so far as practicable, the acreage of the woodland in the Commonwealth of over and under thirty years' growth, the average age at which the forests of the Commonwealth are now cut, and such other inquiries as might be practicable in order to determine fully the facts as to the cultivation, production, and depletion of the forests throughout the Commonwealth. But little could be done under this resolve, although much discussion as to the scope of the inquiries occurred in consultation with a special committee of the Board of Agriculture. It was finally concluded that the following inquiries would cover, so far as practicable, all that was intended by the resolve, namely, to secure for the woodland the acreage and value of wood of thirty years' natural growth or less, of over thirty years' natural growth, and the value of the wood grown from seeds or transplanted seedlings; also the kinds of wood and lumber cut during the Census year, the average age of trees at the time of cutting, and the value of the timber or wood, whether growing or cut, destroyed by forest fires during the Census year.

From the recapitulation of agricultural property by name, on page 817, giving the classification of land, etc., for the State, it will be seen that of woodland having a growth of over 30 years, there were 317,297 acres, valued at \$8,770,459, being an average value per acre of \$27.64. This amount of woodland was returned by 14,067 persons, the average value of such woodland to each person being \$623.48. Of woodland having wood of 30 years' growth or less, there were 992,5631 acres, valued at \$15,189,962, being an average value per acre of \$15.30. number of persons owning this quantity of woodland was 33,305, being an average value to each person returning the same of \$456.09, much of the land in the two classifications just mentioned being detached land. The number of acres of woodland grown from seeds or transplanted seedlings was 5,913, valued at \$83,471, being an average value of \$14.12 per acre. It was impossible to classify as to the number of years' growth 73,7281 acres, valued at \$1,235,317. It is to be regretted that there are no statistics for the past with which these interesting statements can be compared.

From the recapitulation, for the State, of the "Forestry" table proper (page 927), we find that there were 31,990 euttings of wood of all kinds during the Census year. Of this number of euttings 6,591 were of beech and birch, 3,420 of chestnut, 4,957 of maple, 6,756 of oak, 5,602 of pine,

and 4,664 of all other kinds not specified by name. The distribution of these cuttings by age of trees at time of cutting is given in detail in the recapitulation referred to. In this connection it should be borne in mind that the results just mentioned apply only to the number of cuttings for the different kinds of wood cut, and do not indicate, in any sense, the number of persons cutting, as one person may have cut more than one kind of wood during the Census year, and of a different growth, so far as the age of the trees at time of cutting is concerned.

The average age of the trees at the time of cutting and by different kinds of wood is shown by the recapitulation on page 930. This recapitulation shows, for the State, that the average age of trees cut for wood and lumber during the Census year, that is, 1885, was 32.27 years; the average age of beech and birch at time of cutting being 30.40 years; of chestnut, 32.54 years; maple, 31.15 years; oak, 32.11 years; and pine, 32.50 years. Six towns and cities, namely, Marblehead, Nahant, Cambridge, Somerville, Hull, and Chelsea, had no woodland subject to inquiries, while from thirteen towns no returns were received from the enumerators relating to the kind of wood or timber cut, or the age at time of cutting. Other than these omissions the returns by towns are very complete on these points.

DESTRUCTION BY FOREST FIRES (page 931). This table gives in detail by cities and towns the value of timber or wood, whether growing or cut, destroyed by forest fires, together with the number of persons making such returns. From the recapitulation to this table, on page 934, it is seen that for the whole State there were 451 persons who reported a total loss by forest fires during the Census year of \$82,254. Of this amount \$24,347 was reported for towns in Worcester county and \$10,121 for towns in Hampden county.

Silos and Ensilage. It has been a mooted question as to the benefit derived from the use of ensilage, and an effort was made in the recent Census to collect such facts as might be available in order to determine the scientific value of this kind of food. A section of the agricultural schedule was arranged, the inquiries of which related to the number of silos in use in the State, their aggregate capacity, the materials of which constructed, and the aggregate cost of the same. The inquiries also covered the various agricultural products used for ensilage, the cost of making it from each class of products, the total value and amount of ensilage fed out as fodder during the Census year, as well as its relative food value in proportion to good English hay. This class of information, however, proved more difficult for the enumerator and the farmer than that relating to dairy products, and the answers given were so varied and in so many cases incomprehensible that, beyond the number and location of silos, the returns are practically of no value.

To secure with any degree of accuracy the information sought would require experts with a knowledge sufficient to enable them to make

calculations and to determine on the spot, in each case, the relative food value, so as to express the proportion in exact and in uniform terms.

There were 811 owners who returned 1,029 silos, these silos being distributed in the cities and towns as follows:

COUNTIES, CITIES, AND TOWNS.	Number of Owners	Number of Silos	Counties, Cities, and Towns.	Number of Owners	Number of Silos
BARNSTABLE.	7	7	Essex — Con.		
Barnstable,	1	1	Danvers,	3	3
Bourne,	ī	i	Georgetown,	8	11
Eastham,	i	1	GLOUCESTER,	$\ddot{3}$	3
TT 1 1	1	î	Hamilton,		5
Harwich,	1	1	HAVERHILL,	3	5
Sandwich,	$\begin{bmatrix} 1\\2 \end{bmatrix}$	$\frac{1}{2}$	Ipswieh,	4	8
Sandwich,		-	LAWRENCE,		8
			LYNN,	1	1
Berkshire.	41	59	Hr an	4	5
DERKSHIRE.	41	0.0	11 3 2 3 3 3 3		8
Adama	1	1	llac a	10	14
Adams,	1	1	II =	$\begin{vmatrix} 10 \\ 2 \end{vmatrix}$	2
Becket,	1	1	Middleton,	1 1	1
Clarksburg,	5	8	1 37 1 1 1	7	8
Dalton,	$\begin{vmatrix} & 3 \\ 2 & \end{vmatrix}$	$\frac{\circ}{2}$	North Andover,		8
Great Barrington,			Peabody,	6	
Hinsdale,	1	1	Rockport,	1	$\frac{1}{c}$
Lanesborough,	1	1	SALEM,	4	6
Lee,	1 7	1	Salisbury,	2	3
	7	12	Saugus,	2	3
Monterey	3	6	Swampscott,	3	4
New Marlborough,	1	1	Topsfield,	2	2
North Adams,	1	2	West Newbury	2	2
Pittsfield,	5	8		1 :	
Savoy,	1	1			
Sheffield,	3	3	Franklin.	75	80
Stockbridge,	2	2			_
Williamstown,	5	8	Bernardston,	5	5
	1		Buckland,	3	3
			Charlemont,	2	2
Bristol.	28	37	Colrain,	3	4
			Conway,	6	6
Attleborough,	1	1	Deerfield,	11	11
Berkley,	2	2	Erving,	2	2
Dartmouth,	4	4	Gill,	3	4
Dighton,	2	2	Greenfield,	3	3
Easton,	2	2	Hawley,	1	1
FALL RIVER,	2 2 2	2	Heath,	3	3
Mansfield,		4	Leverett,	3	3
New Bedford,	2	2	Montague,	2	3
Norton,	1	1	New Salem,	4	4
Raynham,	1	1	Northfield,	8	9
Rehoboth,	2	2	Orange,	3	3
Seekonk,	2	9	Shelburne,	1	1
Somerset,	1	1	Warwiek,	7	7
Swansea,	4	4	Wendell,	3	4
•			Whately,	2	2
Essex.	89	127			
			HAMPDEN.	25	42
Amesbury,	3	4			
Andover,	3	3	Chester,	2	2
Beverly,	2	5	Granville,	2	3
Boxford,	1 3	1 3	HOLYOKE	$\frac{2}{2}$	13 2

	1				
COUNTIES, CITIES, AND	Number	Number of Silos	Counties, Cities, and	Number of Owners	Number of
Towns.	Owners	Silos	Towns.	Owners	Silos
Hampden — Con.			Middlesex — Con.		
Ludlow,	2	3	WALTHAM,	2	3
Monson,	4	4	Westford,	$\frac{1}{9}$	10
Palmer,	8	10	Weston,	7	9
SPRINGFIELD,	1	1	Wilmington,	2	3
Westfield,	1	3	Winchester,	1	1
West Springfield,	1	1	Woburn,	2	2
HAMPSHIRE.	10	13	Norfolk.	65	91
TARIT CHILLS.	"		Prointres	2	9
Amherst,	1	2	Braintree,	ĺ	$\frac{2}{1}$
Granby,	1	2	Cohasset,	4	6
Huntington,	1	1	Dedham,	3	3
Middlefield,	2	2	Dover,	4	4
NORTHAMPTON,	2	$^2$	Foxborough,	2	$\tilde{3}$
South Hadley,	1	2	Franklin,	3	6
Worthington,	2	2	Holbrook,	3	4
			Medfield,	1	1
Managang	212	265	Medway,	3	4
MIDDLESEX.	212	200	Millis,	1	11
Acton,	8	14	Milton,	6	6
Arlington,	1	1	Needham,	1	5
Ashby,	6	6	Norfolk,	3	3
Ayer,	1	ĭ	Quiney,	1	1
Belmont,	î	ī	Randolph,	2	$\frac{2}{5}$
Billerica,	5	8	Sharon,	5	
Boxborough,	1	1	Stoughton,	4	4
CAMBRIDGE,	1	1	Walpole,	$\frac{1}{4}$	$\frac{1}{7}$
Carlisle,	2	3	Wellesley,	4	4
Chelmsford,	13	15	Wrentham,	7	8
Concord,	10	14	Wiemmann,	'	0
Draeut,	5	7			0.7
Dunstable,	3	3	Plymoutii.	21	26
Framingham,	22	32	411		1
Groton,	7	9	Abington,	1	1 1
Holliston	$\begin{bmatrix} 2 \\ 7 \end{bmatrix}$	$\frac{2}{8}$	Bridgewater,	1 5	$\frac{1}{7}$
Hopkinton,	5	6	Brockton,	1	1
Hudson,	10	14	Hingham,	3	5
Lexington,	10	1	Kingston,	1	1
Littleton,	5	4	Marshfield,	3	3
Lowell,	lil	2	Rockland,	ĭ	í
MALDEN,	l i l	ĩ	Scituate,	1	î
Marlborough,	6	6	South Abington,	1	î
Maynard,	3	3	South Seituate,	î	î
Medford,	$\overset{\circ}{2}$	4	West Bridgewater, .	2	3
Melrose,	1	1	,		
Natiek,	6	6		]	
NEWTON,	1	1	Suffolk.	3	6
North Reading,	2	2			•
Pepperell,	4	5	Boston,	3	6
Reading	1	1			
Sherborn,	3	3	TV	007	070
Shirley,	8	9	Worcester.	235	276
Stoneham,	$\frac{2}{9}$	4	Athol	7	9 .
Stow,	9 3	10	Athol,	5	6
Sudbury,	6	$\frac{5}{6}$	Barre,	4	4
T	12	15	Berlin,	4	4
Wakefield,	$\begin{bmatrix} 12\\2 \end{bmatrix}$	$\frac{13}{2}$	Blackstone,	1	$\hat{2}$
manufaction,	"	~		-	-
	· '		·		

Counties, Cities, and Towns.		Number of Owners	Number of Silos	Counties, Cities Towns.	Number of Owners	Number of Silos	
Worcester	Con.			Worcester-	- Co <b>n</b> .		
Bolton, Boylston, Brookfield, Charlton, Dana, Dudley, FITCHBURG, Gardner, Grafton, Hardwick, Harvard, Holden, Hubbardston, Laneaster, Leicester, Leominster, Lunenburg, Millbury,		7 9 1 5 1 2 11 9 4 1 3 3 5 5 2 8 9 8	7 9 1 5 1 4 11 10 4 1 3 5 3 6 2 3 11 4	Oakham, Oxford, Paxton, Patersham, Phillipston, Princeton, Royalston, Shrewsbury, Southborough, Southborough, Sepencer, Sterling, Sturbridge, Sutton, Templeton, Upton, Uxbridge, Westborough,		35 22 11 22 18 13 14 95 4 15 21 13	3 6 2 1 1 2 16 17 1 9 11 5 2 1 1 1 4
New Braintree, Northborough, Northbridge, North Brookfield,		5 1 2	2 5 2 2	West Boylston, Westminster, Winchendon, WORCESTER,		$\begin{array}{c} 2 \\ 3 \\ 7 \\ 21 \end{array}$	3 4 8 27

#### RECAPITULATION.

THE STATE, AND COUNTIES.										Number of Owners	Number of Silos
Тне Ѕтате.									811	1,029	
Barnstable, .										7	7
Berkshire, .									.	41	59
Bristol, .										28	37
Oukes,									. (	_	
Essex,					•				.	89	127
Franklin, .									.	75	80
lampden, .										25	42
lampshire,.									. 1	10	13
Middlesex, .										212	265
Nantueket, .			•			·		•			
Norfolk			•	:	·	•	:			65	91
Plymouth, .	:		:	•	•				- :	21	26
Suffolk,	:	:			•	•	•	•	: 1	3	
Worcester, .	:	•	•	•				•		235	276

Domestic Animals Purchased in other States and in Foreign Countries. From information returned on the agricultural schedules, relating to domestic animals purchased in other States and in foreign countries, we find, for the State, that 704 persons purchased in other States than Massachusetts 8,251 domestic animals, valued at \$215,134, while 33 persons imported 314 domestic animals, valued at \$45,490.

Mr. Robert T. Swan, chief of the division of agriculture, had charge of the enumeration of the statistics of agriculture and has also superintended the tabulation and verification of results, handling the mass of details with great ability and accuracy and bringing it into shape for presentation. The work connected with the tabular presentations and typographical arrangement has been under the general supervision of Mr. Chas. F. Pidgin, the chief clerk, and Mr. William C. Hunt, the second clerk, of the bureau.

To these three gentlemen, whose zeal and fidelity cannot be too highly commended, I am under great obligations.

C. D. W.

BUREAU OF STATISTICS OF LABOR, 20 BEACON STREET, BOSTON, December, 1887.

# ADDITIONS, CORRECTIONS, ETC.

Since the printing of the showing of "AGRICULTURAL PRODUCTS AND PROPERTY BY TOWNS," the following errors have been discovered and corrected. These are typographical, mainly, or such as were caused and discovered by the receipt and revision of supplementary returns, after that part of the volume had gone to press. The additions and corrections affect only the results given on pages 7–565, as shown in the following tabular form. In the recapitulation of city and town aggregates of products and property, pages 566–583, and all subsequent tables, the corrected figures appear.

Page	Name of Town	Description	Quantity or Value	As Printed	As Corrected
22	Truro,	$Land, \ldots$	acres	2,198	2,198
45	Lee,	TT 1	tons	3,8921	
52	New Marlborough,			196	96*
68	Stockbridge,	Principal crops (used for),	acres	123	9753
72	West Stockbridge,	Land,	acres	10,150}	$10,147\frac{3}{4}$
$7\overline{6}$	Acushnet,	Food Products,	value	\$3,124	\$1,504
	,	Sausages,	value	\$1,800	\$180
78	Acushnet,	n ,	value	\$130,277	\$128,657
		Food products,	value	\$3,124	\$1,504
167	Wenham,	T 1 / \	M feet	340	1
169	West Newbury, .		quarts	22	220
170	Ashfield,	'	cords	13,491	3,491
195	Monroe,	Domestic Animals, etc., .	value	\$9,722	\$9,861
		, ,	number	_	14
		Dogs,* {	value	_	<b>\$1</b> 39
		Property,	value	\$97,295	\$97,434
		Domestic animals, etc.,	value	\$9,722	\$9,861
217	Agawam,	Property,	value	\$1,428,208	\$1,428,206
219	Brimfield,	Apples,	bushels	2,116	21,116
281	Plainfield,	1.70	1	27	72
343	Natick,	Hay, clover	tons	6	1
386	Canton,	Poultry Products	value	\$3,635	\$4,158
	1	Poultry, dressed: chickens,*	pounds	_	2,631
		Poultry, dressed: chickens,* \	value	-	\$523
387	Canton,	Products,	value	<b>\$</b> 77,763	\$78,286
		Poultry products,	value	\$3,635	\$4,158
410	Sharon,	Shingles (sale),	M	5,000	5
		(use),	M	1,000	1
460	West Bridgewater,	For "Colts" read "Dogs,"†		-,-,-	_
465	Winthrop,	Hay, clover.	tons	70	7
495	Hardwick,	Fodder, dry	tons	1093	91


<sup>\*</sup> Line omitted in print.

<sup>†</sup> In town showing, as corrected, "colts" are included under "other animals."





# AGRICULTURAL PRODUCTS AND PROPERTY. BY TOWNS.



### AGRICULTURAL PRODUCTS AND PROPERTY.

Tabular Presentations. — The following tables present a classified showing in detail of agricultural products and property for each city and town in the State, and comprehend the agricultural products of farms, market gardens, orchards, nurseries, and seed gardens; dressed poultry and other products of poultry yards; the products of home manufacture, including "work done" on articles taken from factories and elsewhere, for the year ending November 15, 1885, and agricultural property as it existed November 15, 1885.

The returns of products and property presented in these tables do not show necessarily the aggregate quantities and values of such articles in the State, or in any one town even, but are the results as returned only by persons engaged in agriculture. For a more particular explanation of these points, see the "Analysis" of this volume.

The presentation of agricultural products and property by towns covers pages 1 to 565 inclusive, and is followed by recapitulations of the aggregates for products and property, by classified titles only, and a table showing the percentages of value of products of value of property, by counties, cities, and towns, and for the State, on pages 560 to 555 inclusive.

The principal agricultural products are presented by name on pages 587 to 729 inclusive, with a complete showing for the State of all agricultural products and articles of domestic manufacture by name on pages 730 to 734 inclusive. In this showing for the State are given not only the total quantities and values, but the average values, the number of cities and towns making return of such products, the number of persons making return, and the average values to cach person. A recapitulation of aggregate values, for the State, of agricultural products by classified titles is given on page 735, besides a showing for the State of 17 principal crops, with agreage.

A similar showing of agricultural property by name is given on pages 737 to 816 inclusive, with a complete showing for the State of all kinds of agricultural property by name on pages 817 and 818. This showing of agricultural property by name, for the State, presents for each kind of property, in addition to the total quantity and total value, the average value, the number of cities and towns making such return, the number of persons making return, and the average value to each person, and is followed by a recapitulation of aggregate values, for the State, of agricultural property by classified titles, on page 818.

 ${\it Classified\ Titles.}$  — The classified titles used in the presentation of agricultural products and property are as follows:

PRODUCTS.
Animal Products.
Clothing, Needle-work, etc.
Dairy Products.
Food Products.
Greenhouse Products.
Hethouse and Hotbed Products.
Liquors and Beverages.
Nursery Products.
Poultry Products.
Wood Products.
Wooden Goods.
Other Products.

PRODUCTS — Concluded. Cereals. Fruits, Berries, and Nuts. Hay, Straw, and Fodder. Meats and Game. Vegetables.

PROPERTY.

Land.
Buildings.
Machines, Implements, etc.
Domestic Animals, etc.
Fruit Trees and Vines.

Quantities.—In presenting quantities the following abbreviations are used: bbls., for barrels; b'nch's, for bunches; bot's, for bottles; bu., for bushels; doz., for dozen; gals., for gallons; lbs., for pounds; M, for thousand; M ft., for thousand feet; qts., for quarts; and yds., for yards. In all other cases the basis, when used, is spelled out in full. Where no basis is given number is meant, and where no basis is needed, the value being given simply, a dash is used in the column denoting quantity.

For certain agricultural products, the word "sale" or "use" follows in parenthesis the name of the article, according as the quantities and values returned were for articles sold to other parties or used by the family of the producer.

Values.—The values of products have a wide range. Products for sale have a uniform price in localities, while those for use are given according to the individual opinion of the producer. Where the value is apparently too high or too low for the products used, the quantity used is correct, however, and, for this reason, valuable. Products raised in small quantities are returned at relatively high average prices. This is conspicuously so for

such products as pumpkins, which if raised for table use are valued at several cents per pound, but if in large quantities for fodder are returned at very low prices, although the great quantity grown shows that they are considered of some value. The rule of using dollars and not cents makes some products raised in small quantities average too high. An adjustment has been made, so far as possible, in the Census Office, but single bushels or other small quantities of a product which have a value exceeding one-half but under one dollar must necessarily appear as of the value of one dollar. Unusual products or quantities, as well as extremely high or low values, have been investigated by correspondence or otherwise.

The values of property are undoubtedly too low, the farmers being inclined to undervalue, from an erroneous impression that their statement may affect taxation. To avoid giving any information which can be traced to an individual, when less than three owners of a certain kind of building, machine, or animal appear in the town, such property is not given in detail but is included as a part of the return for "other buildings," "other machines," or "other animals." The number and value of buildings, machines, and animals of each and every kind is given in the showing of agricultural property by name for the State. Cities, and towns near them, show high values for both products and property, and manufacturing towns show high values for products. Towns having many summer residents show high values for both property and products; high for property because of fine residences and blooded stock, and high for products because a retail market able and willing to pay high prices is at hand for the permanent resident farmers.

The valuation of trees has a decided effect upon the aggregate value for agricultural property in towns; apple trees have been returned in most towns at from \$1 to \$2 each, whereas in a town, where \$4 seems to have been fixed upon as the value, there is an increase in valuation of \$60,000 above what the value would have been if the trees had been returned at the usual price for other towns.

#### PRODUCTS.

Clothing, Needle-work, etc. — Under this classification the articles made for sale only are included. The value of "work done" on articles taken in from factories and shops is given, and when possible to obtain it, the number of such articles is also given. It is apparent that in some cases where no mention is made of "work done" that it must be the value of the "work done" and not the value of the whole article, as for rag carpeting the value of "work done" in the weaving only is intended, although the product is called carpeting.

Intiry Products.—The total quantity of milk produced and the total quantity of cream produced and sold or used as cream are given. The cream used for butter made on the farm, though very generally included in the returns, has been deducted. The butter made at creameries has been very generally returned as having been made on the farm, but has been deducted whenever the fact could be ascertained, the butter given in the table being that made only on the farm. In towns where large quantities of cheese are returned the amount is undoubtedly the product of factories and not farms, and to a certain extent is a duplication, which it has been impossible without great expense to justify.

Hothouse and Hothed Products. - Values in this case have a wider range than in any other, but have been verified by correspondence or otherwise.

Liquors and Bererages.—It may be fairly assumed that the returns of cider will be duplicated on the returns of cider mills in the Census volume relating to Manufactures, the farmers in most of the towns having returned as a domestic manufacture cider made for them at the cider mills. In towns showing very small quantities the return is for the cider made on the farms only.

Other Products. — This classification includes such agricultural or domestic products as are not related to and cannot be classed under any other of the headings.

Wood Products.—A division of the products which may have been returned under the general term of "lumber" has been made, to show so far as possible, logs, long lumber, box-boards, etc.; in some cases, however, where lumber is given at a very low value, logs are undoubtedly included. The products of saw mills, though often returned on farm schedules, have been deducted and will be jucluded in the volume devoted to "Manufactures."

Fruits, Berries, and Nats.—Apples were so plenty that in many cases they were not gathered or if gathered were returned as of little value. The large quantities of berries and nuts gathered by persons not connected with agriculture are not included.

Meats and Game.—Only meats dressed on the farm should have been returned by the farmer, but the cattle, sheep, and calves sold to the butcher have generally been returned at dressed weight, and will be duplicated to a certain extent by the returns of butchers made on the schedules for "Manufactures." The return of pork is undoubtedly correct as the killing of hogs is done chiefly on the farm.

Vegetables.—In some instances vegetables raised under glass have values much above the average. Under the term "Not classified" are included the vegetables raised in kitchen gardens for use, in quantities too small to give in detail.

#### PROPERTY.

Land.—Orchards are so generally mowed that in very many cases they have been returned as hay land, and not as orchards. In some towns unimprovable land will be found to have been returned as of no marketable value; in others, while a majority of such land in the town was considered valueless, a part was returned as of value; making the average value of the land, as a whole, very low. For each town in which this occurs, proper explanation is made in a foot-note. In the case of salt marsh which is mowed, while it is unimprovable for agricultural purposes, it is often assessed for its prospective value for other purposes and is returned at its assessed valuation. The value of vacant and unused pasture land, tillage land, and woodland, owned by non-residents, has been taken from the assessors' lists. In the few towns where the assessors do not classify the land, a classification has been made according to the average price of similar land returned by the farmers in the respective towns. The occasional instances of duplication by the return of the same land in towns adjoining will be offset by omissions.

In the case of farms located in more than one town, the return was made for the town in which the dwelling-house was situated.

In the showing of agricultural products and property by towns (pages 1-565) the total number of acres and total value of cultivated land, uncultivated land, and woodland are not given, but are presented in detail by towns in the tables devoted to LAND, on pages 739-764.

 ${\it Domestic Animals, etc.} {\it -} {\rm High \ priced \ dogs \ owned \ by \ fanciers, though \ kept \ on \ a \ farm, \ have not \ been \ considered \ as \ farm \ property.}$ 

Guinea fowls, pigeons, and other feathered animals are classified as domestic animals, etc., and are, by reason of the small number of persons making return, sometimes included in the designation "other animals;" in some towns, therefore, this will account for the apparently low value of "other animals."

Fruit Trees and Vines.—In a few towns no fruit trees or vines were returned, but reference is made in each town to such omission in a foot-note. In certain towns, also, no apple trees were returned by many farmers nor by other persons making returns of agricultural property. Occasional returns have been made of very large numbers of trees at a very low valuation, the trees in such cases undoubtedly being small trees in nurseries, not of bearing age.



## AGRICULTURAL PRODUCTS AND PROPERTY.

## COUNTY OF BARNSTABLE. TOWN OF BARNSTABLE.

PRODUCTS AND PROPERTY.	Quantity	Value	Propuers and Prop	ERTY.	Quantity	Value
Products.	1		Cereals - Cor	1.		
Animal Products.	1	\$11,381	Oats,	. bu.	269	\$129
Beeswax (sale), lbs.	1		Rye	. bu.	433	410
'alf skins,	30	25	II to homber	1 11 1		1
Hides,	65	261	Fruits, Berries, and			\$52,07
Honey, lbs.	10	2	Apples,	. bu.	4,245	1,73
Manure, cords	4,388	10,997	Cherries,	. bu.	100	1
Pelts,	2	1	Citron,	. bu.	100	
or Saxony, lbs.	390	93	Cranberries,	. bbls.	8,599	47,37
or racenty			Currants,	. qts.	20	11,01
Clothing, Needle-work, etc.		\$25	Grapes,	. bu. /	46	3
Boots(including "work on"), pairs	6	25		lbs. §	710	7
2000 (memana 2017)			Melons,	. bu.	688 16	5
Dairy Products.		\$36,312	Peaches,	. bu.	688	60
Butter (sale), lbs.	13,973	4,568	Raspberries,	qts.	630	14
(use), lbs.	13.631	4,131	Strawberries,	. qts.	16,040	1,94
Cheese (use), lbs.	30	5	Thimbleberries,	. qts.	50	
Cream, gals.	357	462	Quinces,	. Ես.	25	69
Milk, gals.	143,464	27,146	H C4 7.7	7 7		1
Food Products.	1	01.957	Hay, Straw, and F	odder.		\$29,80
		\$1,386	Hay, clover	. tons	18	30
Canned fruit (use , lbs.	480	70	English	. tons	850	14,96
Catsup (use)	28	5	meadow	. tons	321	3,513
Dried fruit (sale), lbs. (use), lbs.	50 40	3	millet salt	. tons	765	6,93
$(use), \dots lbs.$	1,177	1,180	not classified,	. tons	27	235
Ice-cream (sale), gals.	100	125	Straw,	. tons	22.2	333
tee cream (mare),	100	12.,	Fodder, barley	. tons	1	
Hothouse and Hothed Products,		\$11	corn	. tens	106	61
Cabbage plants,	2,024	11	dry	. tons	97	570
Cathage plants,	2,1724	11	oat	. tons	80	1,06
Liquors and Beverages.		<b>\$</b> 56	rye Beets (for stock), .	. tons	956	73 340
Cider (sale), gals.	155	17	Turnips (for stock),	. bu.	1,965	496
(use), gals.	113	17	Tuttings (for stockly)		1,0.70	1
Wine (sale), gals.	6	12	Meats and Gan	ie.		\$7,550
(use), gals.	7	10	· Beef,	. Ibs.	23,810	1,666
15 D 1 1			Mutton,	. lbs.	1,200	1,000
Nursery Products.		<b>\$</b> 455	Pork,	. lbs.	72,923	5,42
Trees, fruit	220	385	Veal,	. lbs.	4,855	38,
ornamental	10	20				
Vines,	50	50	Vegetables.			\$11,79
Poultry Products.		814,869	Asparagus,	. b'nch's	753	\ \S
	20.550		Beans,	. bu.	312	650
Eggs, doz. Mamure, hen and bird . bu.	60,578 2,010	11,961 730	string and shell	. hu.	153	22
Poultry, dressed chickens, lbs.	11,827	2,042	Beet greens,	. bu.	1	1
Poultry, dressed: geese, lbs.	64	10	Beets, table	. bu. . heads	345 4,480	155 25.
Poultry, dressed : turkeys, . lbs.	615	126	Carrots,	. heads	991	52
	1		Cauliflower,	, heads	20	.,-
Wood Products.		\$8,132	Corn, green	. bu.	279	24
Ashes (use), bu.	158	4:3	Cucumbers,	. bu. /	19	1
Fence rails (sale),	300	18		, , , ,	SHI	
Firewood (sale), cords	1,060	4,768	Lettuce,	. heads	6,150	30
(use), cords	772	3,126	Onions,	. bu.	368 50	37
Piles (sale),	200 25	140	Parsnips,	. bu.	41	5
Posts, fence (sale),	169	4 33	Pease, green	. bu.	266	:55
(1180/)	103	(10)	Peppers,	. bu.	1	
Other Products.	1.	\$170	Potatoes,	. bu.	5,452	4,02
	398	166	Pumpkins,	. lbs.	66,845	36
Manure, sea cords Soft soap (use`, bbls.	398	166	Radishes,	. b'nch's	550	-2
core coult (une ; buts.	1	4	Rhubarb,	. lbs.	633	4
Crreals.	1	\$3,206	Spinach,	. bu. . lbs.	6,500	12
	36	33	Squashes,	. 10s. . bu.	42	12
			TORRIBLE CO		't	
Barley, bu. Corn, Indian bu.	3,452	2,561	Turnips, table	. bu.	3,928	1.43

# AGRICULTURAL PRODUCTS AND PROPERTY—Continued. COUNTY OF BARNSTABLE. TOWN OF BARNSTABLE—Concluded.

PRODUCTS AND PROPERTY.	Quantity	Value	PRODUCTS AND PROPERTY.	Quantity	Value
Property.			Pomestic Animals, etc.—Con.		
Land. acres	11,096	\$231,447	Dogs,	26	8236
Cultivated:			Ducks,	86 11	49 11
Hay (used for , acres	$1,6881_4$	40,544	Guinea fowls,	2.0	21
Principal crops (used for), acres	4931,	36,553	Heifers,	105	2,155
Market gardens, acres Orchards, acres	37 221,	$\frac{1,060}{1,420}$	Hens and chickens	8,536 18I	4,048
Seed gardens, acres	1,	20	Horses,	203	3,142 $19,405$
Other cultivated, acres	212	52,802	Lambs,	28	105
Cranberry bogs, acres	$58_{-3}$	25,075	Milch cows,	338	12,890
T* 101 ( )			Pigeons,	16 12	965 5
Uncultivated: Permanent pasture, acres	3,33234	38,615	Pigs,	172	655
Other unimproved, acres	9391	6,438	Sheep	195	681
Other unimproved, acres Unimprovable, acres	781,		Steers	30 22	723 32
			Turkeys,		02
Woodland:			Fruit Trees and Vines.		\$13,163
Over 30 years' growth, acres	77913				
Of 30 years or less, acres	$3,453_{-2}$	17,686	Apple,	2,448	7,277
p. 939		2260.261	Crab-apple,	25	19
Buildings.		8290,234	Mulberry,	2	1
Dwelling-houses,	187	203,550	Peach,	300	357
Barns, . Carriage-houses,	201 51	67,290 ° 5,302	Pear,	1,756	$\frac{4,497}{11}$
Granaries,	63	1,758	Quince,	469	455
Hen-houses,	29	1,862	Grape vines,	477	543
lee-houses	7	2,300			
Outbuildings,	80 52	1,502			
Shops,:	12	2,635 1,085	Aggregates.		
Storehouses,	14	1,950			
Other buildings,	-	1,000	Products.		\$177,262
			Animal products,		11,381
Muchines, Implements, etc.		\$18,620	Clothing, needle-work, etc., .		25
Carts, wagons, harnesses, etc.,	-	11,608	Dairy products,		36,312 1,386
Cultivators,	94	585	Hothouse and hothed products,		11
Feed cutters,	11	49	Liquors and beverages,		56
Hav entters.	101 10	574 30	Nursery products,		455
Hay cutters, Hay tedders,	5	125	Poultry products,		$14,869 \\ 8,132$
Horse noes,	7	56	Other products,		170
Horse rakes,	32	535	Cereals		3,206
Implements,	39	2,404 1,482	Fruits, berries, and nuts,		52,075
Plows,	137	902	Hay, straw, and fodder,		$\frac{29,807}{7,580}$
Seed sowers,	12	67	Vegetables,	: : :	11,797
Other machines,	-	203			
			Property.		\$601,083
Domestic Animals, etc.		\$47,619	Land		231,447
Bees (swarms of),	8	75	Buildings,		290,234
Bulls	15	506	Machines, implements, etc.,		18,620
Calves	87 9	977 935	Domestic animals, etc., Fruit trees and vines,		47,619 13,163
	•		Fruit trees and vines,		10,100
County	Y OF BA	RNSTABI	E. Town of Bourne.		
Products.			Liquors and Beverages.		\$435
Animal Products.		\$1,449	Cider (sale), gals.	1,810	435
Candles (sale), lbs.	20	3	D H		01.050
Hides,	2	1 110	Poultry Products.		\$1,852
Manure, cords	411	1,440	Eggs, doz.	6,916	1,411
Dairy Products.		\$6,178	fancy doz. Feathers, lbs.	50 5	50
Butter (sale), lbs.	1,810	527	Manure, hen and bird bu.	242	119
(use), lbs.	1,650	436	Poultry, dressed : chickens, lbs.	1,195	196
Cream gals.	707	935	Poultry, dressed : other than	,	
Milk, gals.	22,147	4,280	chickens, geese, and turkeys, lbs.	500	75
Food Products.		\$190	keys,	.,,,,,,,	1.0
			Wood Products.		\$3,082
Canned fruit (sale), lbs. (use), lbs.	20 12	3 6	Ashes (sale), bu.	15	5
Catsup (use), qts.	5	1	(nse), bu.	27	9
Dried fruit (sale), lbs.	100	10	Firewood (sale), cords	700	2,268
ice, tons	268	170	(use), cords	265	793

COUNTY OF BARNSTABLE. TOWN OF BOURNE -- Concluded.

PRODUCTS AND PROPER	:17.	Quantity	Value	PRODUCTS AND PROPERTY.	Quantity	1 = =
Wood Products—Ce				Land — Con.		
Hop-poles (use)		5	\$1	Woodland :		
Posts, fence (sale),		20	3	Over 30 years' growth, acres	285	×16
use).		10	3	Of 30 years or less, acres	11,335	22,66
Other Products.			\$200			
		131		Bill dings.		÷49.32
Mamure, sea	cord-	131	233	Dwelling-houses,	37	35,95
Cerents.			8490	Barns,	4.4	9,52
Corn, Indian	bu.	624	402	Carriage-houses	15 17	1,30
	bu.	1	1	Ice-houses,	4	1296
Oats,	bu.	45	25	Outbuildings,	16	-£1 H
туе,	1111.	64	62	Sheds,	5	470
Fruits, Berries, and A	nts.		\$49,642	Other buildings	-	20
Apples,	bu.	1.982	597			
herries	bu.	1	2	Machines, Implements, etc.		\$3,70
'ranberries,	bbls.	8,094	48,564	Carts, wagons, harnesses, etc.,	_	2,26
Gooseberries,	qts. qts.	12 6	1	Cultivators,	26	13
Frapes,	bu.	3	4	Feed cutters,	4	5
Melons,	. •	335	30	Harrows,	14	6
Pears	hu.	15	36	Horse rakes,	:: 12	11
Plums,	bu. bu.	31	2 80	Implements,	-	27
Raspherries	qt	6	1	Mowing machines,	1.1	40.
Strawberries,		200	21	Plows,	35	24
Harry Street and Part				Seed sowers	4	4. 11
Hay, Straw, and Fode			\$5,333	The state of the s	_	11
	tons tons	$\frac{1}{150}$	$\frac{18}{2,961}$	Domestic Animals, etc.		\$9,79
	tons	7.4	802	Bulls,		- 6
millet	tons	1,1	4	Calves,	3 39	268
	tons	88	749	Dogs,	13	129
	tons	$\frac{5^{1}}{4}$	55	Ducks,	3	:
	tons	1 4914	15 380	lleifers,	16	24:
	tons	251	324	Hens and chickens,	1,834	53; 589
rye	tons	1,	6	Horses,	51	4.90
Beets (for stock),	bu.	91	19	Milch cows,	67	2,20.
Meats and Game.			\$968	Pigeons,	$\frac{4}{29}$	- 1 - 61
Beef	Ibs.	1.200	110	Steers,	39	9.
ork,	lbs.	12.846	839	Other auimals,	-	400
'eal,	lbs.	220	19			
Legetubles.			31 90°	Fruit Trees and Vines.		\$1.579
••	١		\$1,307	Apple,	901	1,19
Beans,	bu. bu.	46 15	86 23	Cherry,	14	4:
Beet greens,	hu.	15 15	11	Chestnut,	5	
Beets, table	bu	30	35	Crab-apple,	4 30	31
labbage,	heads	250	25	Pear,	45	140
Carrots,	bu.	10	101	Plum	4	20
orn, green	ou.	132 750	131 14	Quince,	110	160
ettuce,	heads	25	2	Grape vines,	19	-1-
Onions,		20	ă0			
Pease,	bu.	2	3			
green	hu.	700	62 503	Aggregates.		
'umpkins,	Ibs.	20,200	52			
Radishes,	b'nch's	50	2	Products.		S71,159
thubarb,	lbs.	400	14	Animal products,		1,449
quashes,	lbs.	1,100	12 42	Dairy products,		6.178
urnips, table	bu.	661	206	Food products		196
• • • • • • •				Liquors and beverages, Poultry products,		4.55
Property.				Wood products,		3,081
				Other products,		235
Land.	acres	$12,996^{\circ}_{-4}$	\$119,804	Cereals		400
Cultivated: Iay (used for),	0.49	phone 1	11 000	Fruits, berries, and nuts,		49,640
rincipal crops (used for),	acres	$\frac{2991}{641_2}$	$\frac{11,930}{2,370}$	Meats and game,		+1 4+3+3+, (445*
methor clobs (asca 101)	acres	4	180	Vegetables,		1,307
larket gardens,	acres	121.	675			
rchards,	1111111		3.570	Property.		\$184,200
Orchards,	acres	$52^{1}_{3}$				
Orchards,		$\frac{52^{1}}{270}$	67,572			110 500
Orchards,	acres			Land		
Orchards,	acres acres			Land,		49,020
Orchards, Other cultivated, Tramberry bogs, Uncultivated: Fermanent pasture, Other unimproved,	acres	270	67,572	Land,		119,804 49,320 3,709 9,790 1,579

COUNTY OF BARNSTABLE. TOWN OF BREWSTER.

Products and Property.	Quantity	Value	Products and Property.	Quantity	Value
Products.		1	Land - Con.		
Animal Products.		e 515 I	Uncultivated:	1 1	
	311	515	Permanent pasture, acres Unimprovable, acres	315 19	\$2,955
Manure, cords	911	010		19	980
Inviry Products.	,	\$1,252	Woodland: Of 30 years' growth or less, acres	1.000	10.050
Butter (use lbs.	995		Of 50 years growth of less, acres	1,323	13,356
Milk, gals.	5,020	1,004	Buildings.		\$9,025
Poultry Products.		\$460	Dwelling-houses,	9	6,700
•	2,150	430	Barns,	11	1,950
Eggs, doz. Manure, hen and bird . bu.	30	30	Carriage-nouses,	9	275 100
Prediction of the control of the con			Total and the second se	4	100
Wood Products.		\$434	Machines, Implements, etc.		\$1,919
Firewood (sale) eords	20	100	Carts, wagons, harnesses, etc.,	_	1,530
use cords	64	384	Cultivators,	13	78
Cerculs.		\$167	Harrows,	9	42 95
	195		Plows,	11	68
Corn, Indian bu. Rye, bu.	30	137 30	Other machines,		106
					5-3-000
Fruits, Berries, and Nuts.		\$15,070			\$2,093
Apples, bu.	130	62	Heifers,	11 493	200 246
Cranberries, bbls. Pears, bu.	3,000 4	15,000 S	llogs	7 7	155
rears,	4		Horses,	10	800
Hay, Straw, and Fodder.		\$1,132	Milch cows,	14	630 22
Hay, English tons	351,	660	Pigs,	-	40
meadow tons	4	40			
salt tons Fodder, rve tons	301 <sub>2</sub>	305 32	Fruit Trees and Vines.		\$500
	42	32 21	Apple,	40	500
Beets (for stock), bu. Turnips (for stock), bu.	150	74			
Meats and Game.		8320	Aggregates.		
Pork, Ibs.	3,200	320			
TOTE,	٠٠٠, ١٠١٠	320	Products.		\$19,921
Vegetables.		\$571	Animal products,		$\frac{515}{1,252}$
Beans, bn.	57	74	Poultry products,		461
Beets, table bu.	9	5	Wood products,		434
Potatoes, bu. Pumpkins,	390 10,400	194 32	Cereals,		167 15,070
Pumpkins,	10,400	11	Fruits, berries, and nuts,		1,132
Not classified,		255	Meats and game,		320
			Vegetables,		571
Property.			Property.		\$95,698
Land. acres	2,0454	\$82,161	Land,		82,161
Cultivated:	1	0.150	Buildings,		9,025
Hay (used for), acres Principal crops (used for), acres	40 481 <sub>4</sub>	$2,150 \\ 2,720$	Machines, implements, etc.,	• •	1,919 2,093
Cranberry bogs, acres	300	60,000	Domestic animals, etc.,		500
	1	,			

## COUNTY OF BARNSTABLE. TOWN OF CHATHAM.

Products.			Poultry Products.	. \$1,319
Animal Products.		\$1,165 5	Eggs, doz. Manure, hen and bird . bu. Poultry, dressed : chickens, lbs.	6,375 1,288 18 7 125 24
Manure, cords	580	1,160	Wood Products.	\$15
Dairy Products,		\$4,762	Fence rails (sale), Posts, fence (sale),	100 10 30 5
Butter (sale), lbs.  (use), lbs.	625 1,700 20,600	$\frac{176}{426}$ $\frac{4.160}{4.160}$	Cereals.	\$523
Milk, gals.	20,000		Corn, Indian hu.	710 510 1 1
Food Products.		\$1	Rye, bu.	13 12
Vinegar (use), gals.	4	1	Fruits, Berries, and Nuts.	. , \$5,003
Hothouse and Hothed Products.		\$1	Citron, lbs. Cranberries, bbls.	100 1 1,000 5,000
Temato plants,	50	1	Gooseberries, qts.	16 2

COUNTY OF BARNSTABLE. TOWN OF CHATHAM - Concluded.

PRODUCTS AND PROPERTY.	Quantity	Value	PRODUCTS AND PROPERTY.	Quantity	Value
Hay, Straw, and Fodder.		\$3,649	Buildings - Con.		
Hay, English tons	97	1,926	.   Sheds,	(9	8177
meadow tons		20	Shops,	3	200
salt tons					
Straw, tons			Machines, Implements, etc.		82,567
Fodder, oat tons	3		Carts, wagons, harnesses, etc.,		1,425
Beets (for stock), bu.	354	144	Cultivators,	11	79
Turnips (for stock), bu.	805	477	Harrows,	21	95
			Horse rakes	8	169
Meats and Game.		\$605	Implements,	_	250
Pork, lbs.	6,250	605	Mowing machines,	8	355
rork,	0,250	1000	Plows,	25	153
			Other machines,	- 1	21
Ye getables.		\$1,093		1 .	
Beans, bu.	23	48	Domestic Animals, etc.		\$7,592
string and shell . bu	29	77	Calves,	3	25
Carrots, bu.	102	60	Heifers	26	795
Cucumbers, bu.	2	2	Hens and chickens,	1,140	534
Potatoes, bu.	825	423	Hogs,	40	823
Pumpkins, lbs.	5,200	26	Horses,	31	2,650
Squashes, lbs.	200	3	Milch cows,	60	2,370
Tomatoes, , , , bu.	3	3	Pigs,	33	180
Turnips, table bu.	60	36	Steers,	6	180
Not classified,	-	415	Other animals,	- 1	35
			Fruit Trees and Vines.		<b>\$</b> 9
Property.			Apple,	10	5 4
Land. acre	в 1,1591 <sub>2</sub>	\$48,120		0	*
Cultivated:					
Hay (used for), aere	s 132 <sup>1</sup> ,	6,110	Aggregates.	,	
Principal crops (used for), acre	4 72	2,935	11881 084100.		
Seed gardens, acre	4 1	100	Products.		\$18,136
Other cultivated, acre		760	Animal products,		1.165
Cranberry bogs, acre	н 150	30,000	Dairy products,		$\frac{1,163}{4,762}$
					1
Uncultivated:		1	Hothouse and hothed products.		1
Permanent pasture, acre	s 375%	4,170	Poultry products,		1,319
Other unimproved, acre	8 921,		Wood products,		15
Unimprovable,* acre		-	Cereals,		52
•			Fruits, berries, and nuts, .		5,000
Woodland:			Hay, straw, and fodder,		3,649
Of 30 years' growth or less, acre	s 275	3,175	Meats and game,	'	605
conspense growth or tens, acre		0,110	Vegetables,		1,093
	1	\$23,324	Property.	i	\$81,589
Buildings.		(,,,,,,,,,,,,,,,,,,,,,,,,,,,,,,,,,,,,,,			
Dwelling-houses,	21	15,300	Land,		48,120
Dwelling houses,	21 27		Land,		
Dwelling-houses,	27 11	15,300 5,700 542	Buildings,		48,120 23,324 2,537
Dwelling-houses,	27	15,300 5,700	Buildings,	· · ·	23,324 2,537

## County of Barnstable. Town of Dennis.

Products.			Cerculs	8196
Animal Products.		\$1,887	Corn, Indian hu. 275	192
Manure, cords	948	1,887	Rye, bu. 5	4
			Fruits, Berries, and Nuts	5,210
Dairy Products.		\$7,035	Cranberries, bbls. 6,030 ;	35,013
Butler (sale),	3,850	981	Grapes, bu. 5	11
(use), lbs.	3,410	862	Peaches, bn. 1	2
Milk, gals.	25,730	5,192	Pears, bu. 22	24
			Strawberries, qts. 800	160
Poultry Products.		\$2,056	How Strong and E. M.	0.0
Eggs, doz.	10,000	2,000		\$5,414
Manure, hen and bird . bu.	85	23		2,600
Poultry, dressed : chickens, Ibs.	200	33	meadow tons 77	514
				1.085
Wood Products.		\$191	Straw, tons 5 Fodder, corn tons 3	15
Firewood (sale), cords	32	125	Beets (for stock), bu. 425	213
(use), cords	16	66	Turnips (for stock), bu. 1,020	612
Other Products.		\$20	Meats and Game.	8752
Manure, sea cords	10	20	Pork,	752

COUNTY OF BARNSTABLE. TOWN OF DENNIS-Concluded.

PRODUCTS AND PROPERTY.	Quantity	Value	PRODUCTS AND PROPERTY.	Quantity	Value
Vegetables.		\$2,006	Machines, Implements, etc C	on.	•
Asparagus, b'nch's		69	Horse rakes,	9	8220
Beans, string and shell , bu.	3	8	Implements	_	510
Beets, table bu.	103	52	Mowing machines,	12	613
'abbage, heads	2,000	120	Plows,	32	200
'arrots, bu.	205	111	Other machines,	, ,	3
anliflower, heads	900	90	· · · · · · · · · · · · · · · · · · ·		
'orn, green bu.	40	16			
mions bu.	25	15	Immestic Animals, etc.		$\pm 810.720$
Potatoes, bu.	1.050	523	Heifers.	36	880
Pumpkins,	300	3	Hens and chickens,	1,726	86
	10.000	60			1.05
	10,000	8	Hogs	46	
	100			37	4,233
		60	Milch cows	72	3,060
Not classified	-	850	Oxen,	õ	34
			Pigs,	61	273
Property.			Other animals,	-	10
Land. acres	2,541	\$129,413	Fruit Trees and Vines.		\$19
Cultivated:			Apple	4	1
Tay (used for), aeres	176	10,000	Crab-apple,	9	i
rincipal crops (used for), acres	15815	12,615			16
Other cultivated, acres	33 ~	1,160	Pear,	25	
Cranberry bogs, acres	400	80,000	Grape vines,	6	1
Uncultivated:					
'ermanent pasture, acres	8214	12,233	Aggregates.		
Other unimproved, acres	15	100	*		
inimprovable, acres	67	2,370	Products.		854,76
W - 11 - 1.	1	1	Animal products,		1,88
Woodland:	- 20		Dairy products,		7,03
lyer 30 years' growth, . acres	20	300	Poultry products,		2,05
of 30 years or less, acres	8501,	10,635	Wood products,		19
		1	Other products		2
	1	\$56,445	Cereals,		19
Buildings,					
Buildings.					35 91
Owelling houses,	42	37,000	Fruits, berries, and nuts,		
Owelling houses,	40	37,000 15,200	Fruits, berries, and nuts,		5,41
Owelling houses, Barns, Carriage-houses,	40 11	37,000 15,200 800	Fruits, berries, and nuts, Hay, straw, and fodder, Meats and game,		$\frac{5,41}{75}$
Owelling houses,	40	37,000 15,200	Fruits, berries, and nuts,		$\frac{5,41}{75}$
Owelling houses, Barns, Carriage-houses,	40 11	37,000 15,200 800	Fruits, berries, and nuts, Hay, straw, and fodder, Meats and game,		5,41 75 2,00
Owelling houses, Barns, 'arriage-houses, Ontbuildings, theds,	40 11 59	37,000 15,200 800 2,885 560	Fruits, berries, and nuts, Hay, straw, and fodder, Meats and game, Vegetables,  Property. Land,		5,41, 75, 2,00 \$201,82 129,413
Owelling houses, Sarius, Sarius, Sarius, Surbuildings, Sheds, Machines, Implements, etc.	40 11 59	\$7,000 15,200 800 2,885 560 \$5,046	Fruits, herries, and nuts, Hay, straw, and fodder, Meats and game, Vegetables,  Property. Land, Buildings,		5,41- 75 2,00 \$201,82: 129,41: 56,44
Owelling houses, Barns, 'arriage-houses, Ontbuildings, theds,	40 11 59	37,000 15,200 800 2,885 560	Fruits, berries, and nuts, Hay, straw, and fodder, Meats and game, Vegetables,  Property.  Land, Buildings, Machines, implements, etc		5,41 75 2,00 \$201,82 129,413 56,44 5,04
Owelling houses, Sarius, Sarius, Sarius, Surbuildings, Sheds, Machines, Implements, etc.	40 11 59	\$7,000 15,200 800 2,885 560 \$5,046	Fruits, herries, and nuts, Hay, straw, and fodder, Meats and game, Vegetables,  Property. Land, Buildings,		35,210 5,41- 75; 2,000 \$201,82; 129,41; 56,44- 5,04 10,72

## COUNTY OF BARNSTABLE. TOWN OF EASTHAM.

Products.		Poultry Products.	89,420
Animal Products.	\$4,895	Eggs, doz. Manure, hen and bird . bu.	46,080 8,407 1,375 773
Honey, lbs. Manure cords	50 1,569 1,882	Poultry, dressed ; chickens, bs. Poultry, dressed ; turkeys, bs. Poultry, dressed ; other than	730 115 31 7
Duiry Products. Butter (sale), lbs.	992 300	chickens, geese, and turkeys, lbs.	775 118
(use), gals.	3,935 1,184 30 38	Wood Products.	. 81,426
Milk, gals.	52,935 9,523	Fence rails (sale), (use),	300 24 300 45 13 78
Food Products.  Canned fruit (use), lbs.	10 \$4,009	(use), cords	
Dried fruit (sale), lbs. Ice tons	50 3 1,850 4,000	Wooden Goods.	\$1
Pickles (use), bbls.	1 <sub>2</sub> . 5	Axe handles (use),	2 1
Liquors and Beverages.	845	Other Products.	. \$S37
Cider [sale), gals. (use), gals. Wine (use), gals.	$ \begin{array}{cccc} 100 & 20 \\ 125 & 22 \\ 3 & 6 \end{array} $	Manure, sea cords Soft soap (use), bbls.	$\begin{array}{c c} 467 & 835 \\ & 1_2 & 2 \end{array}$
		Cereuls.	\$1,325
Nursery Products.	\$43	Barley, bu.	10 8
Trees, fruit	38 38 4 5	Corn, Indian bu.	$\begin{array}{ccc} 1,282 & 917 \\ 2 & 4 \end{array}$

## ${\bf AGRICULTURAL\ PRODUCTS\ AND\ PROPERTY-Continued}.$

COUNTY OF BARNSTABLE. TOWN OF EASTHAM - Concluded.

PRODUCTS AND PROPER	Τ1.	Quantity	Value	Products and Property.	Quantit)	Value
terents — Con.				Buildings.	-	808,20
	1	192	893	Dwelling-houses,	55	38,12
Oats,	bи. bu.	320	243	Barns.	61	12,49
Wheat,	hu.	150	60	Carriage-houses,	22	2,00
				Granaries,	ā.	17.
Fruits, Berries, and No	uts.		\$3,741	Ice-houses	4	92
		1,546	550	Outbuildings,	128	2,500
	bu. qt≃.	130	19	Sheds,	11	54
herries,	bu.	5	5	Other buildings,		95,
itron	Dia.	100	• )			
rab-apple-,	bu.		2	Machines, Implements, etc.		\$7,790
ranberries,	bbls.	47 1 49	2,355			
		435	963 67	Carts, wagons, harnesses, etc.,	-	5,08
Peaches,	bu.	27	3 <del>7</del>	Cultivators,	44 3	24: 59
'ears,	bu.	366	17 >	Harrows,	32	14
	htf		15	Horse rakes,	4	179
Strawberries,	qts.	476	82	Implements	-	91
				Mowing machines,	12	71
Hay, Strew, and Fodo	ler.		89,192	Plows,	55	35
Iay, clover	tons	2	40	Seed sowers		(i 14.
	tons	119	2,230	Other machines,	-	14.
meadow	ton-	57	708			
salt	tons	577	4.544	Immestic Animals, etc.		\$14.42
not classified		55	410	Bees (swarms of),	::	
Straw,	tons	12 90	146 509	Bulls,	7	17
ouder, corn	tons	11	153	CHIVES	43	35
rve.	tons	17	174	Dogs	1::	11
rye	bu.	3933	50	Ducks	73	3
Turnips (for stock),	b11.	4:10	97	Guinea fowls,	9 30	62
				Hens and chickens,	4.799	2.10
Meats and Game.			\$1,075	Hogs,	42	72
Pork,	lbs.	14,660	1,034	Horses,	68	5,44
	lha.	501	41	Milch cows,	136	4.01
			• • •	Pigeons,	22	
Legetubles.			\$7,041	Pigs	148	46
				Steers,	15 3	23-
\sparagus,	b'nch's	12,150	**4	Other animals,	9	· · · · · · · · · · · · · · · · · · ·
Beans,	bu.	200	414 613		_	,,
Beets, table	bu.	70	666	r r		
labbage	heads	1.874	158	Fruit Trees and Vines.		86.75
'arrots,	bu.	715	333	Apple	974	(3,43)
elerv	h'nch's	-111	` `	Cherry	22	ā
'orn, green	bu.	134	245	Crab-apple,	10	2
'ucumbers,	· .	1.800	15	Mulberry,	29	11
Onions,	bu.	14	9 13	Peach,	155 345	53 1 92
Pease, green	hu.	39	76	Plum,	54-> -5	1,36
'otatoes	bu.	2,022	1.402	Quince.	186	40
'umpkins	lbs.	103,200	444	Grape vines,	191	57
thubarb,	10	250	26			
quashes,		5,100	46			
	bu. bu.	5,645	2,276			
'urnips, table	ou.	17,174	2,210	Aggregates.		
Property.				Products.		\$54,00
Troperty.				Animal products,		4,80
Lund.	acres	2,8483	848,181	Dairy products,		11.04
		-, -7	. , , 1 -1	Food products,		4,00
Cultivated:	nure:	1171	6,481	Liquors and beverages,		4
Iay (used for	acres	$\frac{115^{1}}{53}$	6,481	Nursery products,		4.
	acres	.,,	25	Poultry products		9,42
	acres		1,211	Wood products,		1.40
Seed gardens	acres	1,	+6	Wooden goods, Other products,		S3
Other cultivated	acres	348%	13,988	Other products,		1,32
				Fruits, berries, and nuts,		35.74
Uncultivated:				Hay, straw, and todder,		9,19;
Permanent pasture,	acres	555	14,195	Meats and game,		1.07
Other unimproved, inimprovable,	acres	574	5,583	Vegetables,		7.04
'nimprovable. dines, quarries, pits, etc., .		2.17 7	730 90			
		'	2, ,	Property.		≈105.42
				Land,		45.15
Woodland:						
Woodland: Over 30 years' growth,	acres	5	125	Buildings,		05,233
Woodland: Over 30 years' growth, If 30 years or less,	acres	5 615	$\frac{125}{5,119}$	Buildings, Machines, implements, etc.,		7,790
Woodland:	acres			Buildings,		58,200 7,794 14,427 6,787

COUNTY OF BARNSTABLE. TOWN OF FALMOUTH.

PRODUCTS AND PROPERTY.	Quantity	Value	Products and P	ROPERTY.	Quantity	Value
Products.		1	Fruits, Berries, and	Nuts — Con.	l l	_
1 1 1		87,171	Crab-apples, .	bu.	4	85
Animal Products.			Cranberries, .	. bbls.	3,234	17,379
Talf skins,	3	3	Currants,	qts.	86 49	11 5
lides,	13 10	29	Grapes, .	qts.	36	50 50
Ioney, lbs. Manure, cords	2,860	7,120	Huckleberries, .	qts.	500	16
Pelts,	2	4	Melons,		1,200	90
Wool: other than merino			l'eaches,	bu.	7	13
or Sazony lbs.	63	13		bu.	161 13	237 47
D. Com Donalanda	1	820,907	Quinces Raspberries, .	. bu.	700	104
Dairy Products.			Strawberries, .	. qts.	6,482	967
Butter (sale), lbs. (use) lbs.	6,490	916 2,273		•		
(nse), gals.	525	1,288	Hay, Straw, and	d Fodder.		817,625
Milk, gals.	76,403	16,430	Hay, clover	tons	10	188
			English .	tons	517	10,196
Food Products.		\$2,298	meadow .	tons	34	459
'anned fruit (use), lbs.	229	53	millet	. tons	613	99
'atsup (use), qts.	10	2	salt	tons	213 18	$\frac{2,078}{302}$
Dried fruit (use) lbs.	130	11	not classified, Straw,	tons	174	476
lce, tons Pickles (use) bbls.	1,068	2,148	Fodder, barley		1,4	2
Pickles (use) bbls. Vinegar (sale) gals.	320 8	60	corn .	tons	32	281
(use), gals.	92	15	dry .	tons	4	32
			oat	tons	66	855 61
tivrenhouse Products.		\$2	rye . Beets (for stock),	tons	4,003	64 1,195
Plants, flowering and other	- 1	2	Turnips (for stock),		4,651	1,399
Hothouse and Hothed Products.		83	Meats and	trame.		84.233
Tomato plants,	50	3	Beef	lbs.	4,370	280
		0105	Mutton,	Ibs.	400	50
Liquors and Bererages.		\$167	Pork,	lbs.	46,400	3,219
('ider (sale), gals.	385	95	Veal,	lbs.	6,670	681
(use), gals. Wine (use), gals.	594	71	1'egetabl	es.		\$7,685
		40.43	Asparagus,	b'nch's	375	89
Nursery Products.		\$366	Beans,	Խս.	229	450
Shrubs,	50	25	string and she		241	121
Trees, fruit	90	300	Beets, table		$\frac{169}{6,472}$	$\frac{158}{413}$
ornamental	1,187	6 85	Cabbage, Carrots,	heads	1,671	63:
Vines,	1,1.51	- 5.5	Celery	b'neh's		10
Poultry Products.		87,202	Corn, green	bu.	281	283
Eggs, doz.	23,912	5,126	Cucumbers,	bu.	4012	
Manure, hen and bird bu.	1,085	492	Horse-radish, .	lbs.	5	4:
Poultry, dressed : chickens, lbs.	8,878	1,464	Lettuce	heads	940 152	159
Poultry, dressed : other than	1		Onions, Oyster plant, .	bu.	195	10.
chickens, geese, and tur-			Parsnips,	bu.	81	55
keys,	600	120	Pease, green	hu.	85	13:
Wood Products.		\$9,022	Peppers,	bu.	1/2	0.000
			Potatoes,	bu.	4,332	3,369 58:
Ashes (use), bu. Firewood (sale), cords	834 1,128	232 5,055	Pumpkins, Rhubarb,	lbs lbs.	74,975 1,615	4:
Firewood (sale), cords (use), cords	1,128	3,646	Spinach.	bu.	1,019	1
Lumber (sale) M ft.	1	25	Spinach Squashes,	lbs.	7,655	133
Posts, fence (sale),	200	50	Tomatoes	bu.	105	10.
(use),	79	14	Turnips, table	bu.	1,779	54 32
Wooden Goods.		83	Not classified, .		_	52.
Axe handles (use),	8	3	Proper	ty.		
Other Products.		\$233	Land	-	10,69512	\$213,74
			Cultivated:			
Manure, sea cords Oil (nsc), gals.	311	215	Hay (used for).	. acres	5533 <sub>4</sub>	34,62
Oil (use), gals. Soft soap (use), bbls.	31,	15	Principal crops (use		2963	20,15
	1 "	1	Market gardens, .	. acres	$\frac{2}{4^{1}_{2}}$	$\frac{200}{1,200}$
Cereals.	1	\$2,718	Nurseries, Orchards,	acres	25	2,84
	383	288	Other cultivated,	. aeres	134 %	15,94
Barley bu, Corn, Indian bu,	2,775	$\frac{285}{1.975}$	Cranberry bogs, .	. acres	$30^{1}_{4}$	18,46
pop bu.	10	22				
Oats, bu.	509	262	_ Uncultivated:		0.1703	12 10
Rye bu.	185	156	Permanent pasture,		2,17534	
Wheat bu.	16	15	Other unimproved, Unimprovable,	acres	931	3,48
Fruits, Berries, and Nuts.		\$20,266	Woodland:			
	9 109	1 000	Over 30 years' grow	th acres	2,056	34.78
Apples, bu.	3,403	1,336	Of 30 years or less,	111, . 110101	4,1461	

# AGRICULTURAL PRODUCTS AND PROPERTY—Continued. COUNTY OF BARNSTABLE. TOWN OF FALMOUTH—Concluded.

Property AND Property.	Quantity	Value	Propuers and Propulary.	Quantir	$V \to -V$
Baildings.		\$236,002	. Domestic Animals, etc. — Con.		
**				20	>60
Dwelling-houses,	128	167,125 52,500	Sheep, Saxony	211	,- (11)
Barus,	116	1,795			225
Carriage houses	32	1,550	Savony, Steers,	14	170
Granaties,	24	1,000	Other animals,		167
Greenhouses,			Other animals,		10
lee houses	11	2,605 ± 4,110	Fruit Trees and Yines.		<5,290
Outbuildings,	125		Fruit Tras and Tracs.		~,,,,,
sheds	43	1,560	Apple,	2,000	23.40
Shops,	. 16	2,070	Cherry,	27	24
Stables	3	1,292	Crab-apple,	10	20
Storchouses,	6		Mulberry,	- 11	
Other buildings,	-	750	Peach,	315	363
			Pear,	1,047	1,411
Machines, Implements, etc.		823,269	Plum	334	31
•			Quince,	2.18	206
Cart-, wagons, harnesses, etc.,		16,446	Grape vines,	351	295
Cultivators	7.5	402			
Feed cutters,	5	59			
Harrows,	55	487	A mmu amatas		
Hay cutters,	4	::::	Aggregates.		
Hay tedders,	8	1:11	$P_{rodact}$ .		500,901
Horse hoes	G	49	Animal products,		7,171
Horse rakes,	36	431	Dairy products,		
Implements,		2,063	Food products.		2,295
Mowing machines,	3.5	1,611	Greenhouse products,		
Plows	114	679	Hothouse and hothed products,		2
Seed sowers,	- 3	35	Liquors and beverages,		167
Other machines		574	Nursery products,		2000
			Poultry products,		
Domestic Animals, etc.		837,342	Wood products,		
pomissio Animais, ea.		COLUM	Wooden goods,		17,1722
Bees (swarms of),	3	30			
Bulls	10	415	Other products,		
Calves,	1 54	513	Cereals.		
Colts,		1 525	Fruits, berries, and nuts,		
Dogs,	29	314	Hay, straw, and fodder,		17.627
Duck	41	2.5	Meats and game,		4.23
Heifers,	46	1,435	Vegetables,		7,687
Hens and chickens,	5.845	3,184			
llogs	133	1,903	Property.		8515,65
Horses,	139	17,460	Land,		210.747
Lambs	20	52	Buildings,		
Milch cows.	223	5,760	Machines, implements, etc.,		
	20	1.415	Domestic animals, etc.,		
Oxen	166	507	Fruit trees and vines.		5,29,
	1 100				

## COUNTY OF BARNSTABLE. TOWN OF HARWICH.

Products.			Wood Products	. <0.502
Animal Products.		\$4,535	Ashes use), bu. 12	
Manure, cords			Fence rails—sale), 2,200	220
			use, 5.711	568
Dairy Products.		\$11,050	Firewood (sale),	2,570
Butter (sale), lbs.	700		D. A. Community	2,725
(use) lbs.	2,930		'use	399
Milk, gals.	49,224	10,003	1	****
Food Products.		8241	Other Products	. \$395
(2 mg 1 fourte mg) But	27	12	Harnesses (use), 10	150
Canned fruit (use),	30	100	Manure, sea cords 146	245
Pickles use), bbls.	15	129	Cereals,	.   \$1,226
			•	897
Hothouse and Hothed Products.		\$36	Corn, Indian bu. 1,251	24
Celery plants,	300	345	Oats, bu.   17	33
			Rye,	272
Nursery Products.		\$220		
Shrubs, . ',	50		Fruits, Berries, and Nats.	. 874,556
Trees, fruit.	12	41)	Apples, bu. 984	615
ornamental	75	30	Cianberries, , , bbls, 12.180	72,995
D 74 D 74		810,258	Gooseberries, qts. 55	1.1
Poultry Products			Grapes bu. / 118	170
Eggs, doz.	57,590	11,701	lbs. v 2,100	106
Manure, hen and bird . bu.	1.785	977	Melons,	95
Poultry, dressed; chickens, 1bs.	1,790	415	Peaches, bu29	49 260
Poultry, dressed: turkeys, bs.	50	10	Pears, bu. 1-5 Plums, bu. 2	250
Poultry, dressed ; other than chickens, geese, and tur-			Oninces, bu. 140	157
		155	- 12 miles - 1 - 1 - 1 - 1 - 1 - 1 - 1 - 1 - 1 -	456

Intiry Products.

Butter sale), . . . . lbs. . . . lbs.

## ${\bf AGRICULTURAL\ PRODUCTS\ AND\ PROPERTY-Continued}.$

COUNTY OF BARNSTABLE. TOWN OF HARWICH - Concluded.

Products and Property.	Quantity	Value	PRODUCTS AND PROPERTY.	Quantity	Value
Hay, Straw, and Fodder.		s11,123	Buildings - Con.	1	
Hay, clover tor		20	Shops,	29	\$5,950
English tor		4,142	Storehouses,	~	365
meadow tor		$\frac{1,657}{2,810}$	Machines, Implements, etc.		87,911
not classified tor		10			
Straw tor	18 9	119	Carts, wagons, harnesses, etc., Cultivators, .	36	6,100
Fodder, corn tor	18 111	812	Feed cutters,	5	197 28
oat tor	18 55 18 16	346 160	Harrows,	40	159
rye tor Beets (for stock) bu	. 1,350	793	Hay cutters,	4	20
Turnips (for stock), bu	. 458	254	Horse hoes,	3	27
			Implements,	62	897 348
Meats and Game.		\$1,986	Seed sowers,	7	59
Pork,		1,955	Other machines,	-	81
Veal,		7	li .		
Game, wild	. 402	24	Domestic Animals, etc.		\$19,392
Vegetables.		\$7,112	Bulls,	3	100
0	. 1.1		Calves,	12	115
Asparagus, b'n Beans, bu		5 <b>7</b> 539	Colts,	5	523 103
string and shell . bu	. 513 . 726	994	Ducks,	39	103
Beets, table , bu		299	Heifers,	23	535
Cabbage, her	$_{\rm ids} = 4.862$	382	Hens and chickens,	9,860	4,529
Carrots, bu		306	llogs,	91	1,07:
Corn. green bu, Cucumbers		733 155	Horses,	95 <b>1</b> 07	7,563 4,373
Onions, bu		51	Pigeons,	326	111
Oyster plant, bu	. 15	15		81	304
Parsnips bu		26	Turkeys,	36	37
Pease, green bu		$\frac{422}{1,577}$	v		<u> </u>
Potatoes bu. Pumpkins,	. 2,446 . 46,900	459	Fruit Trees and Vines.		\$9,247
Radishes, b'n	. 40,500 ich's 500	20	Apple,	1,078	4,750
Rhubarb,	. 230	9	Cherry,	55	231
Squashes, lbs	. 7,275	147	Chestnut,	13	1 30
Tomatoes, bu.	. 75	. 44	Fig.	1.7	2
Turnips, table bu	. 1,477	877	Mulberry,	12	56
•			Peach,	136	326
Duonontre	1		Pear,	307	1,157
Property.			Plum,	24 241	. 45 647
Land. acr	$es = 4.919^{1}_{-3}$	8272,136	Grape vines,	1,055	1,999
Cultivated: Hay used for), acr	res 224	11,610			
Hay used for), acr Orchards, acr		1,405			
Other cultivated acr	es 826	49,382	Aggregates.		
Cranberry bogs, acr		144,597	Products.		\$132,570
			Animal products,		4,535
Uncultivated: Permanent pasture, , , acr	C1=1	15 105	Dairy products,		11,050
Permanent pasture, acr Other unimproved, acr		15,105 7,115	Food products		241 36
Unimprovable, acr		6,430	Nursery products,		220
·			Poultry products,		13,258
Woodland:			Wood products,		6,502
Over 30 years' growth acr		12,120	Other products,		395 1,226
Of 30 years or less, acr From seeds or transplanted	es 1,469 ' <sub>4</sub>	22,432	Cereals		74,886
seedlings acr	es 1653,	1,940	Hay, straw, and fodder,		11,123
			Meats and game,		1,986
Baildings.		8126,550	Vegetables,		7,112
Dwelling-houses,	. 115	88,325			3.107.303
Barns	. 112	21,460	Property.		\$435,236
Carriage-houses,	. 18	1,570	Land,		272,136 126,550
Grist and saw mills,	. 4	1,800 240	Buildings,	: :	7,911
Outbuildings	. 3 . 140	4,410	Domestic animals, etc.,		19,392
Sheds	41	2,430	Fruit trees and vines,		9,247
Cott	NTY OF BAI	RNSTABI	E. TOWN OF MASHPEE.		
Products.			Duiry Products - Con.		
				50	250
Animal Products.		\$270	Cream, gals. Milk, gals.	3,440	\$50 688
Manure, cor	ds 135	270	Milk, gais.	9,7717	000
			Fined Dandusts		202

\$1,040

254

 $\frac{137}{738}$ 

Food Products.

. tons

Canned fruit (use), . . . lbs.

lce, . . . . . Vinegar (sale), .

\$68

 $\begin{array}{c} 40 \\ 27 \end{array}$ 

10

10

90

## ${\bf AGRICULTURAL\ PRODUCTS\ AND\ PROPERTY-Continued}.$

COUNTY OF BARNSTABLE. TOWN OF MASHPEE — Concluded.

PRODUCTS AND PROPERTY.	Quantity	Value	PRODUCTS AND PROPERTY.	Quantity	Value
Liquors and Beverages.	_	\$10	Land — Con.		
Cider (use), gals.	40	10	Uncultivated:		
inter (fise), gais.	-917	10	Permanent pasture, acres	941;	\$29
Poultry Products.		\$203	Other nimproved, acres	118	424
Eggs, doz.	540	104	Unimprovable, acres	1,267 %	1,51
Manure, hen and bird . bn.	6	2	Woodland:		
Poultry, dressed : chickens, 1bs.	490	49 18	Of 30 years' growth or less, acres	325	1,256
Poultry, dressed : turkeys, lbs.	124	10			.,
Wood Products.		\$500	Buildings.		\$6,400
Ashes (use), bu.	84	13	Dwelling-houses,	13	4,056
'ence rails (use),	750	75	Barns,	11	1,45
'irewood (sale), cords	46 100	128	Sheds,	3	7
(use), cords	100	310	Shope,	3	15 67
Wooden Goods.		\$11			
Axe handles (use),	48	11	Machines, Implements, etc.		\$85
			Carts, wagons, barnesses, etc.,		70.
Other Products.		\$16	Cultivators,	5	49.
oft soap (sale), bbls.	12	4	Harrows,	5	1
(use), bbls.	112	12	Implements,	-	5
Cereuls.		\$72	Plows,	4	1 2
orn, Indian bu.	102	72	· · · · · · · · · · · · · · · · · · ·		-
orn, munan	102	1.2	Domestic Animals, etc.		\$1,47
Fruits, Berries, and Nuts.		\$14,578	Calves,	5	4
pples, bu.	185	54	Dogs,	7	9
ranberries, bbls.	2,740	14,375	Ducks,	5	
'urrants, qts. rapes, bu.	20	5	Heifers,	114	4
lelons,	50	5	Hens and chickens,	12	5 18
cars, bu.	- 6	10	Horses,	10	74
Caspberries, qts.	-60	11	Milch cows,	10	28
trawberries, qts.	700	117	Pigs,	3	,
Hay, Straw, and Fodder.		\$784	Other animals,	_	1.
			Fruit Trees and Vines.		887
lay, English tons meadow tons	$\frac{103.1}{114_2}$	215 143			
salt tons	•2017	303	Apple,	217	19
traw, tons	1,2	8	Crab-apple,	25	2
oat tons	2 54g	40 65	Peach,	10	1
Beets (for stock), bu.	8	4	Pear,	55	5 1
'urnips (for stock), bu.	20	6	Onince,	51	44
Wanta and Comm		5004	Grape vines,	128	52
Meats and Game.		\$284		1	
ork, lbs.	3,850	284	A		
$\Gamma egetubles.$	1.	\$378	Aggregates.		
Beans, bn.	191,	39	Products.		\$18,250
Seets, table bn.	312	3	Animal products,		270
labbage, heads	250	25	Dairy products,		1,046
ucumbers, bu.	3	1	Liquors and beverages,		1
Onions, bn bu.	20 194	20 174	Poultry products,		20
umpkins, lbs.	2,500	17	Wood products,		53
hubarb	30	1	Wooden goods,		1
urnips, table in.  [ot classified,	84	21 77	Cereals,		7
vectacement,		• • •	Fruits, berries, and nuts,		14,57
_	1		' Hay, straw, and fodder,		25
Property.			Vegetables,		57
Land, acres	1,913	\$17,487			
Cultivated:	1,020	4 * * * * * * *	Land, Property.		827,09
lay (used for), acres	237,	432	Buildings,		6,40
rincipal crops (used for), acres	61 1	7,712	Machines, implements, etc.,		5.11
					1 (77)
rchards, acres ther cultivated, acres	19	163 5,700	Domestic animals, etc.,		1,470

## COUNTY OF BARNSTABLE. TOWN OF ORLEANS.

Products.			.1nin	mII	rodu	cts -	- Con.		
Beeswax (sale), lbs.	2	1					. 10 .	105	\$712 30
Calf skins,	15	8	Manure,				. cords	1.894	1,901

## ${\tt AGRICULTURAL\ PRODUCTS\ AND\ PROPERTY-Continued}.$

COUNTY OF BARNSTABLE. TOWN OF ORLEANS -- Continued.

PRODUCTS AND PROPERTY.						
	Quantity	Value	PRODUCTS AND PROPERT	TY.	Quantity	Value
Clothing, Needle-work, etc.		\$2,400	Hay, Straw, and Fode	ler.		\$11,73
Boots (including "work ou"), pairs	50	200	IV	tons	4	
Crocheted goods (sale)	-	1	English	tons	191	3,47
Clothing (including "work	-	2,116	meadow	tons	19	11
on''), Mats (sale), Mittens (sale), Quilts (sale), Shirts (sale),	5 65	6 49	millet	tons tons	614	1: 5,57
Mittens (sale),	5	25	Strong	4	51	47
Quilts (sale),	6	3	Fodder, corn	tons	$26^{+}_{2}$	22
Shirts (sale),		\$24,920	dry	tons	12912	
Dairy Products.			rve	tons	$\frac{43}{3^{1}_{4}}$	47
Butter (sale), lbs.	10,578 12,470	3,219 3,710	Beets (for stock).	bu.	125	
Cream, gals.	622	622	Turnips (for stock),	bu.	120	
Milk, gals.	71,122	17,369				
_		40.501	Meats and Game.			\$4,18
Food Products.		\$2,534		lbs.	26,275	1,8:
Canned fruit (use), lbs.	14,766	2,152	Pork,	lbs.	31,505 530	2,24
Dried fruit (sale), lbs. (use), lbs.	80	3 5	Game, wild	lbs.	700	,
	635	373				]
Ice, tons Vinegar (use), gals.	5	1	Vegetables.		١	\$6,83
Hothouse and Hothed Products.		\$2	Asparagus, ,	b'nch's	1,300	6
			Asparagus,	bu.	41	9
Tomato plants,	70	2	striug and shell .	bu.	22	2
Liquors and Beverages.		87	Beets, table	ou.	30 600	2 3
			Carrots.	bu.	20	l
Cider (use), gals. Wine (use), gals.	25 2	5 2	Corn, green	bu.	16	
wine (use), gaie.	-	-	Cucumbers,	bu.	17	1
Poultry Products.		\$21,493	Onions.	hn.	2,250 30	2
	88,526		Onions,	bu.	1	-
Feathers	55,525	17,108 4	l'ease, green	bu.	4	
Eggs, doz. Feathers, lbs. Manure, hen and bird . bu.	4,011	2,024	Protatoes,	bu.	2,274 106,388	1,41 45
Poultry, dressed : chickens, Ths.	18,707	2,292	Rhubarb.	lbs.	4,561	4.7
Poultry, dressed : geese, Ibs. Poultry, dressed : turkeys, Ibs.	70 750	4 55	Squashes,	lbs.	3,125	- 6
Poultry, dressed : other than	1.50	.,,,	Potatoes, Pumpkins, Rlunbarb, Squashes, Tomatoes,	bu.	$35^{1}_{e}$	1
chickens, geese, and tur- keys, lbs.	37	6	Turnips, table	ьи. •	665	4,18
	1 01 1	0 1	1			
		\$9.10¢	Proporty			
Wood Products		<b>\$3,196</b>	Property.			
Wood Products Ashes (use), bu.	15	8	1	acres	6,159 <sup>1</sup> ,	\$112,36
Wood Products Ashes (use), bu. Fence rails (sale),	1	3 10		acres	6,159 <sup>1</sup> ,	\$112,30
Wood Products Ashes (use), bu. Fence rails (sale),	15 100 265 201	3 10 28 1,075	Land. Cultivated: Hay (used for),	acres	585	16,00
Wood Products Ashes (use), bu. Fence rails (sale),	15 100 265 201 386	3 10 28 1,075 1,836	Land. Cultivated: Hay (used for), Principal crops (used for),	acres	585 3187	16,00 7,74
Wood Products Ashes (use), bu. Fence rails (sale),	15 100 265 201 386 200	3 10 28 1,075 1,836 10	Land. Cultivated: Hay (used for), Principal crops (used for),	acres	585 3187 149 h	16,00 7,74 6,60
Wood Products Ashes (use), bu. Fence rails (sale),	15 100 265 201 386	3 10 28 1,075 1,836	Land. Cultivated: Hay (used for), Principal crops (used for), Orchards, Other cultivated,	acres	585 3187	16,06 7,74 6,60
Wood Products   hu.	15 100 265 201 386 200 75	3 10 28 1,075 1,836 10 14	Land. Cultivated: Hay (used for), Principal crops (used for), Orchards, Other cultivated, Uncultivated:	acres acres acres	585 3187. 1491. 1244.	16,06 7,74 6,60 17,31
Wood Products   Sales (use),	15 100 265 201 386 200 75 1,088	3 10 28 1,075 1,836 10 14	Land. Cultivated: Hay (used for), Principal crops (used for), Orchards, Other cultivated, L'incultivated: Permanent pasture,	acres acres acres acres	585 3187. 149 : 124 : 2,495 :	16,06 7,74 6,60 17,31
Wood Products   Sale),   bu.	15 100 265 201 386 200 75 1,088	3 10 28 1,075 1,836 10 14 220	Land. Cultivated: Hay (used for), Principal crops (used for), Orchards, Other cultivated, L'incultivated: Permanent pasture,	acres acres acres acres	585 3187 <sub>8</sub> 1491 <sub>8</sub> 1241 <sub>1</sub> 2,4953 <sub>4</sub> 340	16,06 7,74 6,60 17,31 38,83 4,41
Wood Products   Ashes (use),	15 100 265 201 386 200 75 1,088	3 10 28 1,075 1,836 10 14 220 \$5	Land. Cultivated: Hay (used for), Principal crops (used for), Orchards, Other cultivated, Uncultivated:	acres acres acres acres acres acres acres	585 3187. 149 : 124 : 2,495 :	16,06 7,74 6,60 17,31 28,83 4,41
Wood Products   Sale),   bu.	15 100 265 201 386 200 75 1,088	3 10 28 1,075 1,836 10 14 220	Land. Cultivated: Hay (used for), Principal crops (used for), Orchards, Other cultivated,  L'ncultivated: Permanent pasture, Other unimproved, Unimprovable, Mines, quarries, pits, etc.,	acres acres acres acres acres acres acres	585 3187, 1493, 1243, 2,4953, 340 511,	16,06 7,74 6,60 17,31 28,83 4,41
Wood Products  Ashes (use), bu. Fence rails (sale), (use), cords (use), cords (use), cords  Hop-poles (sale), (use)  Other Products.  Soft soap (use),	15 100 265 201 386 200 75 1,088	3 10 28 1,075 1,836 10 14 220 \$5 5 \$3,579	Land. Cultivated: Hay (used for), Principal crops (used for), Orchards, Other cultivated, Uncultivated: Permanent pasture, Other unimproved, Unimprovable, Mines, quarries, pits, etc., Woodland:	acres acres acres acres acres acres acres	585 3187, 149 % 1243, 2,4953, 340 511, 2	16,00 7,74 6,60 17,31 38,83 4,41 36
Wood Products Ashes (use), bu. Fence rails (sale), (use), cords (use), cords Hop-poles (sale), (use)  Other Products.  Soft soap (use),	15 100 265 201 386 200 75 1,088	\$10 28 1,075 1,836 10 14 220 \$5 5 \$3,579 2,667	Land. Cultivated: Hay (used for), Principal crops (used for), Orchards, Other cultivated,  Uncultivated: Permanent pasture, Other unimproved, Unimprovable, Mines, quarries, pits, etc., Woodland: Over 30 years' growth, Of 30 years or less,	acres	585 3187, 1493, 1243, 2,4953, 340 511,	16,06 7,74 6,69 17,31 38,83 4,41 36 8
Wood Products   Ashes (use),	15 100 265 201 386 200 75 1,088 	\$3 10 28 1,075 1,836 10 14 220 \$5 5 \$3,579 30 2,667 74	Land. Cultivated: Hay (used for), Principal crops (used for), Orchards, Other cultivated,  Uncultivated: Permanent pasture, Other unimproved, Unimprovable, Mines, quarries, pits, etc., Woodland: Over 30 years' growth, Of 30 years or less, From seeds or transplanted	acres	585 31875 14956 12451 2,49531 340 5115 2 36334 1,46053	16,00 7,74 6,69 17,31 38,83 4,41 36 8 6,92 11,74
Wood Products   Du.	15 100 265 201 386 200 75 1,088	\$10 28 1,075 1,836 10 14 220 \$5 5 \$3,579 2,667	Land. Cultivated: Hay (used for), Principal crops (used for), Orchards, Other cultivated,  Uncultivated: Permanent pasture, Other unimproved, Unimprovable, Mines, quarries, pits, etc., Woodland: Over 30 years' growth, Of 30 years or less,	acres	585 3187 149 : 124 : 124 : 2,495 : 340 51 : 2 363 : 1,460 : 268	16,00 7,74 6,60 17,31 38,83 4,41 36 8 6,92 11,74
Wood Products   Ashes (use),	15 100 265 201 386 200 75 1,088 2 2 3,691 113 280	3 10 28 1,075 1,836 10 14 220 \$5 5 \$3,579 30 2,667 74 143	Land. Cultivated: Hay (used for), Principal crops (used for), Orchards, Other cultivated,  Uncultivated: Permanent pasture, Other unimproved, Unimprovable, Mines, quarries, pits, etc., Woodland: Over 30 years' growth, Of 30 years or less, From seeds or transplanted seedlings,  Buildings.	acres	585 3187, 1494, 1244, 340 511, 2 3634, 1,4604,	16,00 7,74 6,60 17,31 38,83 4,41 36 8 6,92 11,74 2,28 \$222,07
Wood Products   Ashes (use),	15 100 265 201 386 200 75 1.088 	3 10 28 1,075 1,836 10 14 220 85 5 5 83,579 2,667 74 143 662	Land. Cultivated: Hay (used for), Principal crops (used for), Orchards, Other cultivated,  Uncultivated: Permanent pasture, Other unimproved, Unimprovable, Mines, quarries, pits, etc., Woodland: Over 30 years' growth, Of 30 years or less, From seeds or transplanted seedlings,  Buildings.	acres	585 3187 <sub>8</sub> 1494 <sub>1</sub> 1244 <sub>1</sub> 2,4954 <sub>1</sub> 340 511 <sub>2</sub> 2 3634 <sub>1</sub> 1,4604 <sub>2</sub> 268	16,00 7,74 6,00 17,31 38,83 4,41 36 8 6,92 11,74 2,28 \$222,07
Wood Products  Ashes (use), bu. Fence rails (sale), cuse),  Firewood (sale), cords (use), cords (use), cords (use), bu.  Posts, fence (sale),  Other Products.  Soft soap (use), bu.  Cereals.  Barley, bu.  Jorn, Indian bu.  pop bu.  Asye, bu.  Fruits, Berries, and Nuts.	15 100 265 201 365 200 75 1,088 2 3,691 113 280 914 214	3 10 28 1.075 1,836 10 14 220 18 5 5 83,579 30 2,667 74 143 662 3 \$9,562	Land. Cultivated: Hay (used for), Principal crops (used for), Orchards, Other cultivated, Uncultivated: Permanent pasture, Other unimproved, Unimprovable. Mines, quarries, pits, etc., Woodland: Over 30 years' growth, Of 30 years or less, From seeds or transplanted seedlings, Baildings.  Dwelling-houses, Barns,	acres	585 3187a 149 a 124 a 2,495 a 340 511 a 268 363 a 1,460 a 268	16,00 7,74 6,000 17,31 38,83 4,41 36 8 6,92 11,74 2,28 8,222,07 165,02
Wood Products  Ashes (use), bu. Fence rails (sale), cuse), Firewood (sale), cords (use), cords  Hop-poles (sale), cords Posts, fence (sale), cuse).  Other Products.  Soft soap (use), bu.  Cereals.  Barley, bu. Corn, Indian bu. pop bu. Dats, bu. Rye, bu. Fruits, Berries, and Nuts.  Fruits, Berries, and Nuts.  Apples, duse), bu. Backberries, qts.	15 100 265 201 386 200 75 1,088 2 2 3,691 113 280 914 242	\$10 28 1,075 1,075 1,836 10 14 220 \$5 5 \$3,579 2,667 74 143 662 3	Land. Cultivated: Hay (used for), Principal crops (used for), Orchards, Other cultivated,  Uncultivated: Permanent pasture, Other unimproved, Unimprovable, Mines, quarries, pits, etc., Woodland: Over 30 years' growth, Of 30 years or less, From seeds or transplanted seedlings,  Baildings.  Dwelling-houses, Barns. Carriage-houses,	acres	585 3187 <sub>8</sub> 1494 <sub>1</sub> 1244 <sub>1</sub> 2,4954 <sub>1</sub> 340 511 <sub>2</sub> 2 3634 <sub>1</sub> 1,4604 <sub>2</sub> 268	16,00 7,74 6,000 17,31 38,83 4,41 36 8 6,92 11,74 2,28 8222,07 165,02 2,15
Wood Products   Ashes (use),   bu.	15 100 265 201 365 200 75 1,088 2 2 3,691 113 280 914 214 214 5,757 130 5	3 10 28 1.075 1,836 10 14 220 14 220 15 16 20 16 2,667 14 143 662 2 2,556 13 8	Land. Cultivated: Hay (used for), Principal crops (used for), Orchards, Other cultivated,  Uncultivated: Permanent pasture, Other unimproved, Unimprovable, Mines, quarries, pits, etc., Woodland: Over 30 years' growth, Of 30 years or less, From seeds or transplanted seedlings, Buildings.  Dwelling-houses, Barus, Carriage-houses, Granaries, Ice-houses,	acres	585 3187a 149 a 124 a 340 511 a 2,495 a 340 511 a 268 268	16,006 7,744 6,600 17,31 38,83 4,41 366 8 6,922 11,74 2,28 8222,07 165,02 2,15 21 24
Wood Products  Ashes (use), bu. Fence rails (sale), cuse), Firewood (sale), cords (use), cords  Hop-poles (sale), cords  Posts, fence (sale), cuse).  Other Products.  Soft soap (use), bu.  Cereals.  Barley, bu.  Zorn, Indian bu.  pop bu.  Age, bu.  Fruits, Berries, and Nats.  Apples, dts.  Backberries, dts.  herries, bu.  Sitron, bs.	15 100 265 201 386 200 75 1,088 2 2 3,691 113 289 914 214 5,757 130 5	3 10 28 1.075 1.836 1.075 1.836 1.0 14 220 85 5 5 83,579 2.667 74 143 662 3 89,562 2,556 13 8 1	Land. Cultivated: Hay (used for), Principal crops (used for), Orchards, Other cultivated,  Uncultivated: Permanent pasture, Other unimproved, Unimprovable, Mines, quarries, pits, etc., Woodland: Over 20 years' growth, Of 30 years or less, From seeds or transplanted seedlings,  Buildings.  Dwelling-houses, Barns, Carriage-houses, Granaries, Ice-houses, Outbuildings.	acres	585 3187 <sub>a</sub> 149 <sup>1</sup> <sub>a</sub> 124 <sup>1</sup> <sub>1</sub> 2,495 <sup>1</sup> <sub>a</sub> 340 511 <sup>1</sup> <sub>2</sub> 268 249 198 31 6 4 622	16,00 7,74 6,69 17,31 38,83 4,41 30 8 6,92 11,74 2,28 8,222,07 165,02 35,72 2,15 21 24 9,67
Wood Products  Ashes (use), bu. Fence rails (sale), cuse), Firewood (sale), cords (use), cords (use), cords (use), cords (use), both Fosts, fence (sale), cuse).  Other Products.  Soft soap (use), bu. Cereals.  Barley, bu. Corn, Indian bu. pop bu. Dats, bu. Rye, bu. Wheat, bu. Fraits, Berries, and Nuts. Apples, bu. Blackberries, qts. herries, tbu. Firon, Bu. Hos. Hos. Firon, Bu. Hos. Hos. Hos. Hos. Hos. Hos. Hos. Hos	15 100 265 201 386 200 75 1,088 2 2 3,691 113 289 914 2 <sup>1</sup> / <sub>2</sub> 5,757 130 5 100 6	3 10 28 1.075 1,856 10 14 220 14 220 15 14 14 220 15 16 16 17 17 17 18 16 16 17 17 18 18 18 18 18 18 18 18 18 18 18 18 18	Land. Cultivated: Hay (used for), Principal crops (used for), Orchards, Other cultivated, Uncultivated: Permanent pasture, Other numproved, Unimprovable. Mines, quarries, pits, etc., Woodland: Over 20 years' growth, Of 30 years or less, From seeds or transplanted seedlings, Baildings.  Dwelling-houses, Barns, Carriage-houses, Granaries, Ice-houses, Outbuildings.	acres	585 3187a 149 a 124 a 340 511 a 2,495 a 340 511 a 268 	16,00 7,74 6,60 17,31 38,83 4,41 36 8 6,92 11,74 2,28 8222,07 165,02 35,72 2,15 24 9,67 2,07
Wood Products  Ashes (use), bu. Fence rails (sale), cuse), Firewood (sale), cords (use), cords (use), cords  Hop-poles (sale), (use).  Other Products.  Soft soap (use), bu.  Cereals  Barley, bu.  Corn, Indian bu. pop bu. Dats, bu. Rye, bu. Wheat, bu.  Fruits, Berries, and Nuts.  Fruits, Berries, and Nuts.  Apples, dts. bu. Sitron, bs. Trab-apples, bu. Trab-apples, bu. Trab-apples, bs. Trab-apples, bs. Trab-apples, bs. Trab-apples, bs. Trab-apples, cuse.	15 100 265 201 386 200 75 1.088 2 2 3.691 113 289 914 214 5,757 130 6 1,067 128	3 10 28 1.075 1.556 1.075 1.556 1.075 1.07	Land. Cultivated: Hay (used for), Principal crops (used for), Orchards, Other cultivated,  Uncultivated: Permanent pasture, Other unimproved, Unimprovable, Mines, quarries, pits, etc., Woodland: Over 20 years' growth, Of 30 years or less, From seeds or transplanted seedlings,  Baildings.  Dwelling-houses, Barns, Carriage-houses, Granaries, Ice-houses, Outbuildings, Sheds, Shops,	acres	585 3187 <sub>a</sub> 149 <sup>1</sup> <sub>a</sub> 124 <sup>1</sup> <sub>1</sub> 2,495 <sup>1</sup> <sub>a</sub> 340 511 <sup>1</sup> <sub>2</sub> 268 249 198 31 6 4 622	16,000 7,74 6,600 17,31 28,83 4,41 36 8 6,92 11,74 2,28 8222,07 165,02 2,15 2,15 2,15 2,15 6,43
Wood Products	15 100 265 201 366 200 75 1,088 2 3,691 113 289 914 212 5,757 130 6 1,067 128 16432 16432	\$1,075 1,075 1,075 1,836 14 220 \$5 5 \$3,579 30 2,667 74 143 662 2,556 13 8,9,562 2,556 13 8,746 12 12 186	Land. Cultivated: Hay (used for), Principal crops (used for), Orchards, Other cultivated, Uncultivated: Permanent pasture, Other numproved, Unimprovable. Mines, quarries, pits, etc., Woodland: Over 20 years' growth, Of 30 years or less, From seeds or transplanted seedlings, Baildings.  Dwelling-houses, Barns, Carriage-houses, Granaries, Ice-houses, Outbuildings.	acres	585 3187a 149 a 124 a 340 a 511 a 2 a 363 a 1,460 a 268 a 31 a 622 a 33 a 34 a 14 a 15 a 16 a 17 a 18 a 18 a 18 a 18 a 18 a 18 a 18 a 18	16,00 7,74 6,60 17,31 38,83 4,41 36 8 6,92 11,74 2,28 8222,07 165,02 2,15 24 9,67 2,01 6,43 27
Wood Products	15 100 265 201 386 200 75 1,088 2 2 3,691 115 280 914 245 5,757 130 6 1,067 128 100 6 1,068	3 10 28 1,075 1,536 1,53	Land. Cultivated: Hay (used for), Principal crops (used for), Orchards, Other cultivated,  Uncultivated: Permanent pasture, Other unimproved, Unimprovable, Mines, quarries, pits, etc., Woodland: Over 30 years' growth, Of 30 years or less, From seeds or transplanted seedlings,  Baildings.  Dwelling-houses, Barns. Carriage-houses, Granaries, Ice-houses, Outbuildings, Sheds, Shops, Storehouses, Other buildings,	acres	585 3187a 149 a 124 a 340 511 g 2,495 a 340 511 g 268 268 249 198 31 6 4 622 33 34 34	16,00 7,74 6,99 17,31 38,83 4,41 36 8 6,92 11,74 2,28 8,222,07 165,02 2,15 21 24 9,67 2,01 6,32 27 32
Wood Products   Ashes (use),   bu.	15 100 265 201 386 200 75 1,088 2 2 3,691 113 280 914 214 5,757 130 6 1,067 128 100 6 1,067 128 161 229 20 212 212 212 212 212 212 212 212 212	\$10 10 10 10 10 10 10 10 10 10 10 10 10 1	Land. Cultivated: Hay (used for), Principal crops (used for), Orchards, Other cultivated,  Uncultivated: Permanent pasture, Other unimproved, Unimprovable, Mines, quarries, pits, etc.,  Woodland: Over 30 years' growth, Of 30 years or less, From seeds or transplanted seedlings,  Buildings.  Dwelling-houses, Garriage-houses, Garanaries, Ice-houses, Outbuildings, Sheds, Shops, Storehouses, Storehouses,	acres	585 3187a 149 a 124 a 340 511 g 2,495 a 340 511 g 268 268 249 198 31 6 4 622 33 34 34	16,00 7,74 6,99 17,31 38,83 4,41 36 8 6,92 11,74 2,28 8,222,07 165,02 2,15 21 24 9,67 2,01 6,32 27 32
Wood Products   Ashes (use),   bu.	15 100 265 201 386 200 75 1,088 2 2 3,691 115 280 914 245 5,757 130 6 1,067 128 100 6 1,068	3 10 28 1,075 1,536 1,53	Land. Cultivated: Hay (used for), Principal crops (used for), Orchards, Other cultivated,  Uncultivated: Permanent pasture, Other unimproved, Unimprovable, Mines, quarries, pits, etc., Woodland: Over 30 years' growth, Of 30 years or less, From seeds or transplanted seedlings,  Baildings.  Dwelling-houses, Barns. Carriage-houses, Granaries, Ice-houses, Outbuildings, Sheds, Shops, Storehouses, Other buildings,	acres	585 3187 149 2 124 4 340 511 2 2 363 4 1,460 4 268 249 198 31 6 4 622 33 34 3	16,000 7,74 6,600 17,31 38,83 4,41 36 6,92 11,74 2,28 8222,07 165,02 2,15 21 24 9,67 2,01 6,43 27 811,06 6,289
Wood Products	15 100 265 201 365 200 75 1,088 2 3,691 113 289 914 214 5,757 130 6 1,067 128 164 22 20 828 109 719	\$1,075 1,075 1,075 1,075 1,036 14 220 \$5 5 \$3,579 30 2,667 74 143 662 2,556 13 8,9,562 2,556 13 13 12 186 12 186 17 2 68 113 688	Land. Cultivated: Hay (used for), Principal crops (used for), Orchards, Other cultivated,  Uncultivated: Permanent pasture, Other unimproved, Unimprovable, Mines, quarries, pits, etc., Woodland: Over 20 years' growth, Of 30 years or less, From seeds or transplanted seedlings,  Baildings.  Dwelling-houses, Barns, Carriage-houses, Granaries, Ice-houses, Outbuildings, Sheds, Shops, storehouses, Other buildings, Machines, Implements, Carts, wagons, harnesses, e Cultivators,	acres	585 3187 <sub>a</sub> 149 <sup>1</sup> <sub>a</sub> 124 <sup>1</sup> <sub>1</sub> 2,495 <sup>1</sup> <sub>a</sub> 340 511 <sup>1</sup> <sub>2</sub> 268 249 198 31 6 4 622 33 34 34 510 268	16,00 7,74 6,60 17,31 38,83 4,41 36 8,92 11,74 2,28 8,222,07 165,02 2,155,02 2,155,02 2,155,02 35,72 2,155 6,43 2,77 2,01 6,43 2,77 2,01 6,43 3,72 3,73 3,
Wood Products   Ashes (use),   bu.	15 100 265 201 386 200 75 1.088 2 2 3.691 113 280 914 2 <sup>1</sup> 5 100 6 1.067 128 161½ 72 20 828 109 719 34	3 10 28 1.075 1.836 8.5 5 5 83,579 30 2.667 74 143 3 89,562 2.556 13 5,746 12 186 117 68 66 113 698 66 68 66 68 1.075 1.	Land. Cultivated: Hay (used for), Principal crops (used for), Orchards, Other cultivated,  Uncultivated: Permanent pasture, Other unimproved, Unimprovable, Mines, quarries, pits, etc., Woodland: Over 30 years' growth, Of 30 years or less, From seeds or transplanted seedlings,  Buildings.  Dwelling-houses, Garriage-houses, Granaries, Ice-houses, Outbuildings, Shops, Storehouses, Other buildings, Machines, Inplements, Carts, wagons, harnesses, e Cultivators, Feed cutters,	acres	585 5187 149 1 124 1 340 511 2 363 1 1,460 1 268 249 198 31 6 4 622 33 34 34 51 268	16,06 7,74 6,69 17,31 38,83 4,41 36 8 6,92 11,74 2,28 8222,07 165,02 35,72 2,15 24 9,67 2,01 6,43 27 32 \$11,06 6,28 344 18
Wood Products	15 100 265 201 365 200 75 1,088 2 3,691 113 289 914 214 5,757 130 6 1,067 128 164 22 20 828 109 719	\$1,075 1,075 1,075 1,075 1,036 14 220 \$5 5 \$3,579 30 2,667 74 143 662 2,556 13 8,9,562 2,556 13 13 12 186 12 186 17 2 68 113 688	Land. Cultivated: Hay (used for), Principal crops (used for), Orchards, Other cultivated,  Uncultivated: Permanent pasture, Other unimproved, Unimprovable, Mines, quarries, pits, etc., Woodland: Over 20 years' growth, Of 30 years or less, From seeds or transplanted seedlings,  Baildings.  Dwelling-houses, Barns, Carriage-houses, Granaries, Ice-houses, Outbuildings, Sheds, Shops, storehouses, Other buildings, Machines, Implements, Carts, wagons, harnesses, e Cultivators,	acres	585 3187 <sub>a</sub> 149 <sup>1</sup> <sub>a</sub> 124 <sup>1</sup> <sub>1</sub> 2,495 <sup>1</sup> <sub>a</sub> 340 511 <sup>1</sup> <sub>2</sub> 268 249 198 31 6 4 622 33 34 34 510 268	\$112,36 16,06 7,74 6,60 17,31 38,833 4,411 36,84 6,922 11,749 2,286 8222,073 165,022 2,153 216 2,40 9,677 2,011 6,438 344 18 110 6,288

## COUNTY OF BARNSTABLE. TOWN OF ORLEANS - Concluded.

PRODUCTS AND PROPERTY.	Quantity	Value	PRODUCTS AND PROPERTY.	Quantity	Vains
Machines, Implements, etc (	'on.		Fruit Trees and Times - Con.		
Implements,		82,609	Peach,	949	\$78
Mowing machines,	. 9	493	Pear,	2,614	5,108
Plows,	. 137	570	Plum.	31	3
Seed sowers,	. 5	48	Quince,	393	137
Threshing machines,		140	Grape vines,	836	1.07.
Other machines,		115			
Domestic Animals, etc.		\$34,609	Aggregates.		
Bees (swarms of),	. 20	170			
Bulls	. 10	315	Products.		\$96,10
Calves,	. 95	820	Animal products,		5,65
Dogs,	. 29	302	Ciothing, needle-work, etc.,		2,100
Ducks,	236	103	Dairy products,		24,920
	. 19	28	Food products,		2,53
	94 (	1,722	Hothouse and hothed products,		٠٠١٠٥ وت
Hens and chickens,	15,017	6,536	Liquors and beverages,		i :
Hogs	60	1,076	Poultry products,		21,49
Horses,	144	13,710	Wood products,		
Milch cows,	225	8,450	Wood products,		3,19
Pigeons,		59	Other products,		3,579
Pigs.	95	381	Cereals,		
Steers		715	Fruits, berries, and nuts,		9,563
Furkeys,	13	17	Hay, straw, and fodder,		11,73
Other animals.	. 1.7	205	Meats and game.		4.18
Author annuals.		200	Vegetables,		6,831
Fruit Trees and Vines.		\$15,617	Property.		\$395,733
Apple,	. 2,760	7,673	Land,		112,56
Apricot,		4	Buildings,		222,07
'herry,		87	Machines, implements, etc		11,06
'rab-apple,	78	108	Domestic animals, etc.,		
Mulberry,		40	Fruit trees and vines		

#### COUNTY OF BARNSTABLE. TOWN OF PROVINCETOWN.

Products.			Vegetables — Con.	
Animal Products.		8906	Lettuce, heads 125	85
Manure, , , , cords	239	906	Parsnips, bu, 3	1
manure cords	٠٠١٠١ اسد	(1110)	Pease, green bu. 35	4.1
Dairy Products.		\$5,567	Potatoes, bu. 121	50
V	1 1		Pumpkins 1,900	15
Milk, gals.	23,440	5,567	Squashes,	1-
Poultry Products.		\$446	Tomatoes, bn. 16	1
Eggs, doz.	1.975	395	The second secon	
Manure, hen and bird . bu.	1,0170	33 33	Property.	
Poultry, dressed: chickens, lbs.	100	18	Land, acres 282	824,200
roundly, dressed. emekens, ibs.	100	1.5	Cultivated:	
Wood Products.		\$60	Hay (used for) acres 11	760
		7 -	Market gardens, acres 41	
Firewood (use), , cords	10	60	Other cultivated acres 18	550
Other Products.	1		Cranberry bogs, acres 1381,	20,715
Other Products.		\$150	17. 10	
Manure, sea cords	100	150	Uncultivated:	295
			Permanent pasture, acres 8 Unimprovable, acres 84	1,290
Fruits, Berries, and Nuts.	1 '	\$8,834	Unimprovable, acres 84	1,200
Cranberries, , , bbls.	1,472	8,834	Woodland:	
			Over 30 years' growth, . acres 2	50
Hay, Straw, and Fodder.	1	\$2,875	Of 30 years or less, acres 16	350
Hay, English tons	20	415		
meadow tons	2	30	Baildings	\$5,740
salt tons	120	1,210	Dwelling-houses,	4,000
Fodder, corn tons	150	750	Barns	1,200
oat tons	88	440	Outbuildings, 10	215
Beets (for stock), bu.	155	30	Other buildings,	325
Meats and Game.		\$175	Machines, Implements, etc	\$850
Pork, lbs.	2,500		Carts, wagons, harnesses, etc.,	57ā
rork,	2,500	175	Implements,	85
Vegetables.		\$547	Other machines,	190
· ·				
Beans, bu.	. 20	30	Domestic Animals, etc	\$2,620
string and shell . bu.	105	120	Hens and chickens, 247	100
Beets, table bu.	26	23	Hogs, 6	80
Cabbage, heads	1,220	97	Horses,	550
Carrofs, bu.	6	_3	Milch cows,	1,610
Corn, green bn.	51	74	Pigs, 28 Other animals, 28	140
Cucumbers,	2,200	22	Other animals,	140

#### COUNTY OF BARNSTABLE. TOWN OF PROVINCETOWN - Concluded.

PRODUCTS AND PROPERTY		Quar	ntity	Value	PRODUCTS AND PROPERTY. Quantity Value
Aggregate	s.			210.500	Aggregates - Con.  Products - Con.
Products.  Animal products,				\$19,560 906	Meats and game,
Dairy products,				5,567	Vegetables, 547
Poultry products.				446	Property.* \$33,410
Wool products,				60	Land,
Other products,				150	Buildings, 5,740
				8,834	Machines, implements, etc.,
Hay, straw, and fodder, .				2,875	Domestic animals, etc.,

## COUNTY OF BARNSTABLE. TOWN OF SANDWICH.

Products.			Cereals.			\$1,425
Animal Products.		84,804	Barley,	bu.	20	15
	8	16	Corn, Indian	bu.	1,646	1,083
Calf skins	. 5	16 16,		bu.	50	54
Hides	1,283	4,694		bu.	350	178
Manure cords Pelts	43	30	Rye,	bu.	101	95
Wool: other than merino	40	- 00			1	
or Saxony lbs.	326	75	Fruits, Berries, and N	ut».		816,898
or cazony.			Apples,	bu.	5,030	1,926
Dairy Products.		818,961		qts.	50	6
·	1			lbs.	100	$\frac{3}{2}$
Butter (sale), lbs.	6,331	1,920		bu.	5	6
(use), lbs.	6,657	1,738		bbls.	2,389	14,334
Cream, gals.	2,390	2,975	c'urrants,	qts.	40	4
Milk, gals.	74,278	12,328	Gooseberries,	qts.	8	3
			Grapes,	bu. /	31	16
Food Products.		\$372		168. )	198	17
Canned fruit (sale), lbs.	25	5		qts.	75	- 8
(use), lbs.	81	15		bu.	60	18
Dried fruit (sale), ibs.	25	3			645	17.4
(use), lbs.	32	3		bu.	25 166	20
lee, tons	350	345		bu.	25	165 53
Pickles (use), bbls.	12	3		bu.	25 75	53 15
	~			qts.	2,063	$\frac{15}{251}$
Hothouse and Hothed Products.		<b>\$</b> 3	Strawberries,	qts.	2,005	2.) 1
Cabbage plants,	300	1	Hay, Straw, and Fode	10).		\$12,789
Tomato plants	1,	2	Hay, clover	tons	4	110
			English	tons	341	6,370
Liquors and Bererages.		8107	meadow	tons	187	1,743
Cider (sale),	520	96		tons	41412.	
(use), gals.	50	11	not classified,		24	204
(uee),	.,,			tons	6.12	68
17 D 1 4		0.77	Fodder, barley	tons	112	20
Xursery Products.		871		tons	70	456
Trees, fruit	35	70	oat	tons	2912	357
Vines	3	1		bu.	89	28 77
			Turnips (for stock),	bu.	253	4.1
Poultry Products.		\$3,501				
Eggs, doz.	14.195	2,896	Meats and Game.			\$2,947
Manure, hen and bird bu.	386	194	Beef,	lbs.	12,274	1,012
Poultry, dressed : chickens, ths.	1.851	351		lbs.	700	59
Poultry, dressed : grese, lbs.	100	20	Pork,	lbs.	24,226	1,795
Poultry, dressed : other than	1			lbs.	575	51
chickens, geese, and tur-						
keys,	275	40	$\Gamma_{egetables}.$			\$3,602
			Beans,	bu.	285	357
The state of the state of		\$5,196	string and shell .	bu.	47	51
Rood Products.				bu.	15	14
Wood Products.		. >		heads	1.696	105
Ashes (sale) bu.	10		Cabbage	till there	71 . 5 . 5	58
Ashes (sale', bu, (use), bu,	144	34	Carrots	bu.	162	
Ashes (sale) bu. (use) bu. Fence rails 'sale	144 100	7	Carrots,	bu. lu.	107	101
Ashes (sale). bu. (use). bu. Fence rails 'sale', Firewood sale', cords	144 100 651	2,898	Carrots,	bu.	107	101 20
Ashes (sale', bin. (use'), bin. Fence rails 'sale', cords (use', cords (use', cords))	144 100 651 688	2,898 2,142	Carrots	bu. lu. bu. /	197 10 800	101 20 10
Ashes (sale', bu, (use'), bu, (use'), bu, bu, Fence rails 'sale', cords (use', cords Posts, fence (sale'), cords	144 100 651 688 700	2,898 2,142 90	Carrots	bu. lu. bu./ heads	197 10 800 275	101 20 10 6
Ashes (sale', bin. (use'), bin. Fence rails 'sale', cords (use', cords (use', cords))	144 100 651 688	2,898 2,142	Carrot. Corn. green Cucumbers. Lettuce. Onjons,	bu. lu. bu. hu. heads bu.	197 10 800 275 20	101 20 10 6 19
Ashes (sale', bu, (use'), bu, bu, Fence rails 'sale', cords (use', cords Posts, fence (sale'), (use'), cords	144 100 651 688 700	2.898 2,142 90 23	Carrots, Corn, green. Cucumbers.  Lettuce. Onions, Parships.	bu. lu. bu. heads bu. heads	197 10 800 275 20 10	101 20 10 6 19
Ashes (sale', bu, (use'), bu, (use'), bu, bu, Fence rails 'sale', cords (use, cords Posts, fence (sale'), (use'), worden Goods.	144 100 051 688 700 108	2,898 2,142 90	Carrots, Corn, green	bu. lu. bu. heads bu. lu. heads bu. bu.	197 10 800 275 20 10	$ \begin{array}{r} 101 \\ 20 \\ 10 \\ 6 \\ 19 \\ 10 \\ 4 \end{array} $
Ashes (sale', bu, (use'), bu.  Fence rails 'sale', cords (use, cords (use, cords (use), washe', cords (use), Axe handles 'sale',	144 100 651 688 700 108	2,898 2,142 90 20 85 2	Carrots, Corn, green. Cucumbers. Lettuce. Onions, Parsnips. Pease. green	bu. lin. lin. heads hu. lin. tu. heads	107 10 800 275 20 10 2	101 20 10 6 19 10 4 145
Ashes (sale', bu, (use'), bu, (use'), bu, bu, Fence rails 'sale', cords (use, cords Posts, fence (sale'), (use'), worden Goods.	144 100 051 688 700 108	2.898 2,142 90 23	Carrots, Corn, green . Cucumbers .  Lettuce, Onions, Parships . Pease . green Penners .	bu. lu. hu. heads bu. lu. hu. hu. hu.	107 10 500 275 20 10 2 105	101 20 10 6 19 10 4 145
Ashes (sale', bu, (use'), bu.  Fence rails 'sale', cords (use, cords (use, cords (use), washe', cords (use), Axe handles 'sale',	144 100 651 688 700 108	2,898 2,142 90 20 85 2	Carrots, Corn, green. Cucumbers.  Lettuce, Onions, Parsups. Pease. green Peppers. Potatoes,	bu. lu. lu. lu. lu. lu. lu. lu. lu. lu. l	107 10 500 275 20 10 105 1 3,661	101 20 10 6 19 10 4 14 14 12,167
Ashes (sale', bu, (use'), bu.  Fence rails 'sale', cords (use, cords (use, cords (use), washe', cords (use), Axe handles 'sale',	144 100 651 688 700 108	7 2.898 2,142 90 20 85 2	Carrof. Corn, green Cucumbers.  Lettuce. Onions, Parsnips. Pease, Pease, Peppers. Potatocs, Pumpkins,	bu. lu. lu. hea./ heads bu. lu. bu. bu. bu. bu. hu. bu. bu.	197 10 800 275 20 10 2 105 1 3,061 11,720	101 20 10 6 19 10 4 14 14 15 12,167
Ashes (sale) but (use) but (use). but feree rails 'sale,, cords (use, cords (use, cords (use)) wooden Goods.  Axe handles (sale) cuse, cords (use, cords (use)) but feree goods.	144 100 651 688 709 108	7 2.598 2,142 90 20 85 2 5	Carrots. Corm. green. Cucumbers.  Lettuce. Onions. Parsuips. Pease. green Peppers. Potatocs, Pumpkins, Rhubarb,	bu. lu. hu. hu. hu. hu. hu. hu. hu. hu. hu. h	107 10 500 275 20 10 2 105 1 3,661 11,729 150	101 20 10 6 19 10 4 145 12,167 136 6
Ashes (sale', bu. (use'), bu.  Fence rails 'sale', cords (use, cords (use, cords (use), cords  Wooden Goods,  Axe handles (sale', use',  Other Products,  Harnesses use', bu.	144 100 651 688 700 108	2.598 2,142 900 25 85 2 85 2 85 56	Carrof. Corn. green Cucumbers.  Lettuce. Onions, Parsnips. Pease, Pease, Potators, Potators, Pumpkins, Rhubarb, S mashes.	bu. in. bu. hea. heads bu.	107 10 \$00 275 20 10 2 105 1 3,691 11,729 150 2,400	101 20 10 6 19 10 4 148 1 12,167 136 6 38
Ashes (sale) but (use) but (use). but feree rails 'sale,, cords (use, cords (use, cords (use)) wooden Goods.  Axe handles (sale) cuse, cords (use, cords (use)) but feree goods.	144 100 651 688 709 108	2.598 2,142 900 25 85 2 85 2 85 56	Carrot. Corm. green Cucumbers  Lettuce. Onions, Parships Pease. Peppers Potatocs, Pumpkins, Rhubarb, S pushes, Tomatoes.	bu. lu. hu. hu. hu. hu. hu. hu. hu. hu. hu. h	107 10 500 275 20 10 2 105 1 3,661 11,729 150	101 20 10 6 19 10 4 145 12,167 136 6

<sup>\*</sup> No "fruit trees and vines" returned for Provincetown.

COUNTY OF BARNSTABLE. TOWN OF SANDWICH — Concluded.

PRODUCTS AND PROPERTY.	Quantity	Value	PRODUCTS AND PROPERTY. Quantity	Value
			-	
Property.			Pomestic Animals, etc.—Con.	
Land, acres	18,250%	\$126,518	Hens and chickens, 3,557	\$1,58
Cultivated:	, ,		Hogs,	1.37 5.21
Hay (used for), aeres	68114	25,620	Horses,	16
Principal crops (used for), acres	227 %	6,847	Milch cows	6.5.
Nurseries, acres	1 (	30	Oxen,	(46)
Orehards, acres	29	1,975	Pigeons,	
Other cultivated acres	217 120	9,160	Pigs	35
Cramberry bogs, acres	120	39,575	Sheep: other than merino or	
Uncultivated:			Saxony,	117
'ermanent pasture, acres	1,870	16,252	Steers	19
Other unimproved, acres	3053,	2,844	Turkeys	ā
Cnimprovable acres	48	256	Other animals,	10
Mines, quarries, pits, etc., acres	1	150	F. 11 77 1 177	
			Fruit Trees and Vines	\$7,07
Woodland:			Apple, 2,454	5,55
Over 30 years' growth, acres	101	450	Cherry, 2	
Of 30 years or less, acres	14,649	25,059	Crab-apple,	- 1
n 1117		5115 150	Peach,	12
Buildings.		\$115,453		1,00
Owelling-houses,	94	81,650		15
Barns,	92	25,975	Quince,	1.
`arriage-houses,	39	2,065	Grape vines,	1.
ranaries,	45	1,133		
ce-houses	3	590		
Outbuildings,	69	1,815	Aggregates.	
heds,	11	960	D 7 4	.5=0.00
shops,	5	380	Products.	\$70,50
Other buildings	-	585	Animal products,	
Worldwin Town Largests ato		\$7,924	Dairy products,	15,00
Machines, Implements, etc.			Food products, Hothouse and hothed products,	
Carts, wagons, harnesses, etc.,		5,475	Hoth ouse and hothed products	
'ultivators,	50	262	Liquors and beverages,	10
Feed cutters,	ថ	41	Nursery products,	
larrows	59	257	Poultry products,	
lay cutters,	. 9	52	Wood products,	
Iorse rakes,	20	253	Wooden goods,	(
implements,		560	Other products,	1.4
lowing machines,	15 79	475 480	Cereals,	
Yows,			Fruits, berries, and nuts,	12.7
CCCCCCCCCCCCCCCCCCCCCCCCCCCCCCCCCCCCCC	4	44 25	Meats and game,	2,94
Other machines,	-	2.1	Vegetables,	
Domestic Animals, etc.		822,756	vegetables,	.,,.,
Bulls,	10	330	Property.	8279.71
alves,	74	550 813	Land,	126,51
bogs,	59	1.064	Buildings.	
Ducks	6	3	Machines, implements, etc.,	7.99
fuinea fowls,	3		Domestic animals, etc	27
Heifers,	21	276	Fruit trees and vines,	

#### COUNTY OF BARNSTABLE. TOWN OF TRURO.

Products.			Nursery Products.		884
Animal Products.		\$3,080	Shrubs,	16 20	16 56 18
Calf skins,	40 729	3,052	Vines,		~ ~ (m )
Dairy Products.		\$9,354	Eggs doz.	20007 25	4,100
Butter sale), lbs. (use), lbs. Milk, gals.	420 1,215 47,150	121 364 8,869	Feathers. Fos. Manure, hen and bird bu. Poultry, dressed (chickens, 16s. Poultry, dressed (turkeys, 16s.	60 583 5044 505	9- 264 410
Food Products.		£750	Wood Products.		81,041
Canned fruit (use	$ \begin{array}{r} 150 \\ 2 \\ 50 \\ 14 \\ 760 \end{array} $	18 2 5 25 730	Ashes use	85 13 141 465	100
Hothouse and Hothed Products.		\$2	Wanden Goods.		~1.5
Tomato plants	25		Brushes use	50	15

COUNTY OF BARNSTABLE. TOWN OF TRURO - Concluded.

Top   Fig.   Fig.   Fig.   From seeds of teams planted   Seed From seeds or transplanted   Seed From seeds   Seed From seeds   Seed From seed From seeds   Seed From seeds   Seed From seed From seed From seed From seed From seed From seeds   Seed From seed From seeds   Seed From seed From seeds   Seed From	57 8475 521 3,671 56 336 56 35,489 49 23,275 49 8,550 11 670 8 1,829 9 315 9 315 9 325 - 65 - 85,849 - 4,660 19 116
The content of the	\$21 \$3,674 56 \$356 \$35,489 49 \$23,275 49 \$350 11 \$670 3 \$250 80 \$1,829 9 \$725 - \$55,849 4,660 19 \$116
The content of the	\$21 \$3,674  56 \$35,489  49 \$23,275  49 \$8,550  11 \$670  \$8 \$1,829  9 \$15  9 \$725  - \$55,849  4,660  19 \$116
Profile   Prof	. \$55,489 49 23,275 49 8,550 11 3 250 80 1,839 9 315 9 725 - 65 . \$5,849 19 116
Corn. Indian	. \$55,489 49 23,275 49 8,550 11 3 250 80 1,839 9 315 9 725 - 65 . \$5,849 19 116
Pop	49 23,275 49 8,350 111 670 3 250 80 1,839 9 315 - 65 - 85,849 - 4,660 19 116
Proiss, Berries, and N   S3,727   Carriage-houses,   Apples   hou,   889   268   Carriage-houses   Carriage-houses   Doublidings   Sheeks   Hose	49 8,350 11 670 3 250 80 1,839 9 315 9 725 - 65 - 85,849 - 4,660 19 116
Truits, Berries, and No.	11 670 3 250 80 1,839 9 315 9 725 - 65 . 85,849 - 4,660 19 116
Hackberries,   q4s   50   10   Outbuildings,   Cherries,   bu.   1   3   Sheds.   Shops.   Crebapples   bu.   1   2   Shops.   Other outbuildings,   Crebapples   bu.   1   2   2,039   Crebapples   bu.   1   55   105   Me. Vices, Implements, etc.   Duckbeberries   q4s   1   0   6   Carts, wagons, harnesses, etc.,   Duckbeberries   q4s   1   0   6   Carts, wagons, harnesses, etc.,   Mel bis.   570   87   Food entires   Foo	80 1,839 9 315 9 725 - 65 . 85,849 - 4,660 19 116
Cherries	9 315 9 725 - 65 . 85,849 - 4,660 19 116
Crasbapples	- 65 . 85,849 - 4,660 19 116
Cranterries, bbls, 479 2,000 Grapes, bull 1 55 105 Menkines, Implements, etc. Grapes, bull 1 55 105 Carts, wagons, harnesses, etc., Huckleberries, qts. 1 0 6 Catis, wagons, harnesses, etc., Medons, 970 87 Feed entiers. Peaches, bull 9 52 Harneys, Peaches, bull 25 51 Hayevetes, Peaches, bull 17 27 Horse hoes, Quinces, bull 44 61 Horse hakes, Raspherries, qts. 52 5 Harneys, Strawlerties, qts. 52 5 Laptenents, Strawlerties, qts. 281 40 Mowing machines, Flows, Hay, Cheer, tons 5 55 English tons 116 2,005 Demostic Animals, etc. mandow tons 1274 Libbl bulls, millet tons 1 14 Calves, salt tons 10 550 Doss.	. \$5,849 - 4,660 19 116
Grapes.         ba. t         55         105         Min khoss, Impliments, etc.,           Huckleberries.         qbs.         1 0         6         Carts, wagons, harnesses, etc.,           Melons.         qbs.         1 0         6         Cultivators.           Pearlies.         1 0         9         52         Harn ws.           Pearlies.         0 0         51         Hay earlies.           Punns.         1 0         17         27         Horse hales.           Q dress.         1 0         44         61         Horse hales.           Raspberties.         qbs.         23         5         Laplements.           Strawlerties.         qbs.         281         49         Mowing machines.           Hay, Straw, and Fielder.         500         Other machines.           Hay, elber.         100         50         Pomestic Animals, etc.           English         100         120         Lobb         bulls,           mealow         100s         1         14         calves,           saft         100s         210         1826         Dogs.	- 19 4,660 116
Huckleberries	19 116
Mele us.   970   87   Fe of cutters.     Peaches   0 u   9   52   Harr ws     Peaches   0 u   9   52   Harr ws     Peaches   0 u   20   51   Harr ws     Pauns   0 u   17   27   Horse holes     Qalices   0 u   44   61   Horse holes     Raspherties   qts   52   5   Laplene uts     Strawlerites   qts   281   49   Mowing machines     Plant Nigrar, and Fielder   50   Sec.     Harr Nigrar, and Fielder   50   55     English   tons   3   55     English   tons   116   2   205   Drawstic Animals, etc.     mandow   tons   1274   1.551   bulls     millet   tons   1   14   Calves     saft   tons   20   \$186   Dogs     Sec.   1   186   Dogs     Sec.   1   187   1886   Dogs     Sec.   1   188   1886   Dogs     Sec.   1   18	
Pears.         on.         2e         51         H y cavers.           Prains.         bin.         17         27         Horse hots.           Q iforces.         bin.         44         61         Horse takes.           Respherities.         qts.         32         5         Laplein ats.           Strawberries.         qts.         281         49         Mowing machines.           Hay, Straw, and Fielder.         secso         Other machines.           Hay, el ver.         tons         3         55           English         tons         16         2,005         Pomestic Animals, etc.           mendow         tons         1273         1,554         bulls,           millet         tons         1         14         calves;           saft         tons         20         1,826         Dogs.	4 21
Praints	14 45 7 35
Rusplacries	7 35 3 20
Strawberlies	3 68
Hay, strow, and Fodder.   Sesse Other machines.   Hay, clover   1008   55   155   156	- 262 7 350
Hay, clover   1008   3   55   Domestic Animals, etc.	36 250
English   tons   116   2,005   Daniestic Animals, etc.   meadow   tons   174   1,554   bulls,	- 22
meadow   tons   1274   1.554   bulls,	. 812,123
Saft	5 146
	21 178 6 28
not classified, . fons 56 418 Dricks,	29 15
straw.         tons         6         91         Heifers.         250           Fodder, corn         tons         67         250         Hens and chickens.         23	$\frac{26}{510}$ $\frac{430}{1,051}$
oat tons 16 159 Hogs	55 635
	65 4,665 116 4,778
Turnips for stock bn. 150 40 Pigeons,	27 6
Meats and Game. \$1.320 Turkeys	4 20 90 168
Beef	
Pork,	. 84,394
Veal,	$\begin{array}{ccc} 537 & 2.462 \\ 2 & 10 \end{array}$
Vegetables. 87.011 Cherry	19 64
Beans bu. 133 279 Chestnut,	3 3 9 19
Protes table	6 10
Cabbage, heads 15,172 1,006 1 Carry	97 255 122 417
Carrots, bu. 517 ISI Plum,	25 74
Chemphors but 111 110 Clince.	210 567 4 S
14.510 Do Grane vines	18\$ 472
Onions, bu. 138 153	
Parsnips, bu. 221 199 Pease, green bu. 296 346 Aggregates.	
Pease green         bn.         206         346         Aggregates.           Potatoes.         bn.         1,301         892         Products.	808,309
Tunipkins,	3,080
Rhubarb,	9,854
Tomatoes, bu. 171 130 Food products,	780
Turnips, table bu. 2,310 L340 Hothouse and hothed products,	. 54
Poultry products,	. 5,001
Property. Wood products,	. 1,043
Land. acres 2.198 \$31,007 Other products,	. 27
Cultivated: Cereals, Fruits, berries, and nuts,	. 98 3,727
Principal crops (used form acres 92) 574 Hay, straw, and folder,	6,862
Nurseries acres 11 55 years and games	. 1,320
Orchards acres 215 770	
tranherry bogs, acres $18\frac{7}{4}$ 5,250	855,922
Uncultivated: Land, Buildings, Buildings,	. 31,067 . 35,489
Permanent pasture, acres 821 5.659 Machines, implements, etc.,	5,849
Other unimproved, acres   355   2,554   Domestic animals, etc.,	. 12,123
mark water a court and a construction of the c	4,394

COUNTY OF BARNSTABLE. TOWN OF WELLFLEET.

PRODUCTS AND PROPERTY.	Quantity	Value	Products and Property.	Quantity	Valne
			- vendalamana		
Products.			First, Beries, and Nuts = Con		
Animari Produc's.	1.	50,028	Grapes,	209	≥416
Calf skins.	3	1	Huckleberries,	150 15	75
Calf skins,	7.17	5,027	Melons, , , , , , ,	465	\$10
Dairy Products.		89,326	Peaches,	9.7	404
Butter sale lbs.	1,267	374	Pears. ou. Plums. ou. Quinces. ou.	34	17
Bee	1,610	1	Quinces,	111	79
Cream	571	598	Rispherries	110 274	22 72
Milk	36,394	7.871			
Found Products.	;	8707	Hay, Syre, and Folder.		
Canned fruit use lls.	175	44	Hay, English tons meadow dis	\$4 \$2	1,655
Catsup use	16 Iu		salt 18	075	11,23006
Catsup use	100	(94)	not classified.		-542
lee. Pickles sale	1,,	4	Fodder, corn	17.	10
Vincerar sale	108	.) !	Beets for stock	97	4:1
Prekles   sale	90	20	Turnips for stock bu.	101	51
tires cheaves Printing's.			Mous and Gam.		8964
			Pork	12.027 16)	877
Plants, dowering and other	•	40	Teipe,	710	14
Hardness and Hatland Products.		\$5	(Pai		(), )
Celery plants,	5(0)	.5	Vigitables.		8 (.86)
Digwas and Bererages.		8162	Asparagus binch	500	
		64	Asparagus buch Beans buch String and shell buch Beets, table buch Carbage head	173.4 520	
Cider sale	254 510	- 1	Beets, table bu.	1	126
Cider, boiled use, gus.	2	î	Carbage, Irends	2.810	225
Wine sale gals. use gals.	20	12 12	Carrots,		
G-C	**	12	Corn, green bu.	2.12	378
Nersery Products.		$\le 1.172$	Cucumbers, bu.,	47 10,850	56 117
Shrubs	110	115	Lettuce, head-		37
Trees, fruit	219	100	Onions bu.	62	102
Vines,	27 14	700	Lettuce, heads Onions, bu. Parsnips, bu. Pease, green bu. Potatoes, bu. Pumpkins, lbs. Rhubarb, lbs. Squashes, bu. Tomatoes, bu.	33 110	28 166
			Potatoes bu.	746	722
Poultry Products.	• •		Pumpkins,	16,250 932	166 29
Ergs doz. fancy doz. Manure, hen and bird . bu.	52,287 497	11,619	Squashes,	6,9 0	129
Manure, hen and bird . bu.	1,235	656	Tomatoes bu.	72	41
Poultry, dressed : chickens, lbs.	2,821	524	turnipe, tune	180	99
Poultry, dressed : geese, lbs. Poultry, dressed : turkeys lbs.	25 362	5 69	Property.		
Poultry, dressed : other than	505	0.7	Land, acres	3.3353	\$40,306
chickens, geese, and tur-					
keys	385	59	Cultivated: Hay (used for), acres Principal crops used for), acres	$\frac{1061}{77_g}$	4,235
Wood Products.		81,128	Nurseries, acres	h1,	300.5
Ashes use , bu.	62	9	Nurseries, acres Orchards, acres Seed gardens, acres Other cultivated, acres	6812	2,265
Fence raits—use	50	. 5	Seed gardens, acres	2 - 1 141 : .	7,246
Firewood sale cords use , cords	42 131	262 831	other cultivated, acres	141.5	1.21
Posts, fence use,	85	21	Uncultivated:		
		*	Permanent pasture, acres	595 626	5,971 5,691
Other Products.		825	Other unimproved, acres Unimprovable, acres	×64°,	1.922
Manure, sea cords Roots and herbs, medicinal	10	20			
and aromatic	- 1	2	Woodland: Over 50 years' growth, . acres	144	2,140
Seeds, garden, field, and			Of 30 years or less, acres	664.5	7,105
flower lbs.	2	- 33	From seeds or transplanted	25	125
Cornis.		\$169	seedlings acres		1
Corn, Indian	143	95	Buildings.		\$69,351
100	19	35	Dwelling-houses,	65(4	48,500
Outs bu.	55		Barns	64 30	12,500 2,210
Fruits, Berries, and Nuts.		80,987	Outbuildings,	**	3.445
Apples, ba.	2,901	1,555	Poultry-houses,	- 7	290 1,055
Blackberries,	\$11.1	25	Sheds,	30 14	1,051
Blueberries	4,500	45	Other buildings,	+	300
Crab-apples,	5	4	Maddings I I		\$5,402
			Machines, Implements, etc.		
Cranberries, bids.	143	850	*		1 0 -11
	143 42 75	¥.113	Carts, wagons, harnesses, etc., Cultivators,	21	4,280

## AGRICULTURAL PRODUCTS AND PROPERTY — Continued. COUNTY OF BARNSTABLE. TOWN OF WELLFLEET — Concluded.

PRODUCTS AND PROPERTY.	Quantity	Value	PRODUCTS AND PROPERTY. Quantity	Value
Machines, Implements, etc. — Con.	. [		Fruit Trees and Vines—Con.	
Feed cutters	3	\$10	Pear,	\$1,492
Harrows,	12	39	Plum, 63	159
Hay cutters,	5	21	Quince,	1,043
Horse rakes,	3	23	Grape vines, 301	1,117
Implements,	-	454		,
Mowing machines,	5	295		1
Plows,	42	151	Aggregates.	
Other machines,	-	12	8884	
			Products.	\$44,289
Domestic Animals, etc.		\$13,947	Animal products,	3.028
Bulls,	6	250	Dairy products,	9,326
Calves.	18	158	Food products,	
Dogs,	11	233	Greenhouse products,	1
Ducks,	153	76	Hothouse and hothed products,	
Guinea fowls.	4	2	Liquors and beverages,	
Heifers,	25	530	Nursery products,	1.172
Hens and chickens,	7,122	2,880	Poultry products	13,380
Hogs,	43	654	Wood products, Other products,	1,128
Horses,	54	4,790	Other products,	25
Milch cows	89	3,845	Cereals	169
Pigeons,	55	S	Frnits, berries, and nuts,	3,987
Pigs,	68	322	Hay, straw, and fodder,	,346
Turkeys,	71	97	Meats and game,	954
Other animals,	-	102	Vegetables,	3,860
Fruit Trees and Vines.		\$9,992	Property.	\$138,998
Apple,	1,183	5,395	Land,	40,306
Cherry	1,100	170	Buildings,	69,351
Cherry,	1	5	Machines, implements, etc.,	5,402
'rab-apple,	10	18	Domestic animals, etc.,	13,947
Peach,	159	593	Fruit trees and vines	9,992

## COUNTY OF BARNSTABLE. TOWN OF YARMOUTH.

Products.			Meats and Game.		\$430
i roducis.			Pork,	4,300	436
Animal Products.		\$828	15		
Manure, cords	455	828	l'egetables.		\$72
,			Beans, bn.	2	
Dairy Products.		\$4,427	Beets, table bu.	24 210	13 10
· ·	900	250	Carrots, bu.	210	3
Butter (sale), lbs. (use), lbs.	1,625	425	Potatoes, bu.	558	27
ream, gals.	26	30	Turnips, table bu.	45	2
dilk, gals.	15,560	3,722	Not classified,	~	28
Poultry Products.		\$344	Property.		A 5 00 00
Eggs, doz.	1.950	328	Land. acres	3,68034	\$160,36
danure, hen and bird . bu.	38	16	Hay (nsed for), acres	87	5,30
, ·			Principal crops (used for), acres	67.16	7,210
Wood Products.		820	Orchards, acres	4	38
	6	2	Other cultivated, acres	43	1,46
Ashes (use), bu. Firewood (use), cords	6	18	Cranberry bogs, acres	500	100,000
newood (are)	, ·		Uncultivated:		
Cereals.		8237	Permanent pasture, acres	1,147 1/2	23,27
,			Other unimproved, acres	25	100
'orn, Indian bu.	325 16	225 12	Unimprovable, acres	169	3,30:
Rye, bu.	10	1-	Woodland:		
77 14 10 10 10 1 1 10 1		825,284	Of 30 years' growth or less, acres	1,63734	19,328
Fruits, Berries, and Nuts.		25.000	Buildings.		\$56,790
'ranberries, bbls.	5,000 250	25,000	· ·		38,600
bs.	400	24	Dwelling-houses,	14 19	13.17
Strawberries, gts.	100	10	Barus,	6	1.60
crawberries, qui			Outbuildings,	28	2,27
Han, Straw, and Fodder.		\$2,654	Sheds	12	31:
			Other buildings,	_	820
Tay, English tons	68	1,400			
meadow tons	$\frac{1}{70}$	696	Machines, Implements, etc.		\$2,36
salt tons	22	220	Carts, wagons, harnesses, etc., .	-	1,32
dry tons	11	45	Cultivators	7	4-
Beets (for stock), bu.	210	121	Harrows,	16	53
Turnips (for stock), bu.	285	164	Horse rakes.	6	138

## ${\bf AGRICULTURAL\ PRODUCTS\ AND\ PROPERTY--Continued}.$

#### COUNTY OF BARNSTABLE. TOWN OF YARMOUTH -- Concluded.

PRODUCTS AND PROPERTY.	Quantity	Value	PRODUCTS AND PROPERTY.	Quanti	ty Value
Machines, Implements, etc.—Con.			Aggregates.		
Implements,	-	\$245	Products.		\$34,953
Mowing machines,	8 19	320 126	Animal products,		
Seed sowers,	3	25 57	Dairy products,		4,427
Other machines,	-		Wood products,		. 20
Domestic Animals, etc.		\$5,630	Fruits, berries, and nuts,		25,28
Calves,	3	35	Hay, straw, and fodder, Meats and game,		
Colts,	3 12	225 280	Vegetables,		
lens and chickens,	255 39	102 920	Property.*		\$225,14
lorses,	20	2,125	Land,		. 160,36;
Milch cows,	44 19	1,755	Buildings,		. 56,790 . 2,369
Other animals.	-	80	Domestic animals, etc.,		

## COUNTY OF BERKSHIRE. TOWN OF ADAMS.

Products.			Poultry Products - Con.		
Animal Products.		\$7,236	Manure, hen and bird . bu.	835	\$234
Beeswax (sale), lbs.	40	14	Poultry, dressed chickens, ibs.	4,467	792
(use), lbs.	2	i	Poultry, dressed : geese, . ibs.	30	
Calf skins.	235	148	Poultry, dressed : turkeys, . lbs.	1,450	331
Candles (use), lbs.	400	51			
Hides,	46	176	Wood Products.		\$3,300
Honey, lbs.	675	157	Ashes (usc), bu.	851	198
Pelts,	110	58	Ashes (usc), hu. Fence rails (use),	200	190
Manure, cords	1,669	6,465	Firewood (sale), cords	55	275
Wool: other than merino	1,	.,	(use), cords	620	2,577
or Saxony, lbs.	856	166	Hoop poles, (sale),	15,500	119
			Lumber (use), M ft.	2	30
Dairy Products.	1	\$49,902	Posts, fence (use),	700	99
Butter (sale), ibs.	41,995	11.969	t oats, tence (tise),	1007	33
(use), lbs.	15,938	4,273	Other Products.		878
Cheese (sale), lbs.	220	22		1.	
(use), lbs.	340	35	Soft soap (use),	30	79
Cream, gals.	241	337			
Milk, gals.	261,540	33,266	Cereals.		\$5,580
шик,	201,040	30,200	Barley, bu.	721	418
Food Products.		\$1,329	Buckwheat, , bn.	151	103
			Corn, Indian bu.	3,442	1,944
Canned fruit (sale), lbs. –	120	48	pop bu.	28	60
(use), lbs.	2,670	493	Oats, bu.	6,566	2.784
Catsup (use), qts.	10	3	Rye, bu.	330	211
Dried fruit (use), lbs.	85	9	Wheat, bu.	60	60
lce, tons	400	125			
Maple molasses (sale), gals.	120	122	Fruits, Berries, and Nuts.		\$3,426
(use), gals.	163	163	Apples, bu.		
Maple sugar (sale), gals.	36	4	Apples, bu. Blackberries, ats.	9,926	2,767
(use), gals.	515	62	Butternuts, bu.	90	
Pickles (use), bbls.	422 422	41	Cherries, bu.	21	11
Vinegar (sale), gals.	761	72	Crab-apples, , bu.	96	6 50
$(use), \ldots gals.$	101	187	Currants, qts.	564	48
Greenhouse Products.		\$10	Gooseberries, qts.	14	- 1
	1		Grapes, bu.)	14	49
Plants, flowering and other .	-	10	lbs.	575	36
			Mangoes, bu.	1, 1,1	1
Hothouse and Hothed Products,		\$23	Melons,	700 2	81
Cabbage plants,	1,000	3	Pears bu.	162	235
Celery plants, , , ,	1,000	5	Plums, bu.	62	83
Tomato plants,	355	15	Strawberries,	400	50
				4	
Liquors and Beverages		\$1,216	Hay, Straw, and Fodder.		2000
Cider (sale), gals.	10,633	719	** *		\$53,679
(use), gals.	7,371	447	Hay, clover tons	571,	1,050
Cider, boiled (sale), gals.	30	10	English tons	1,253	24,204
(use), . gals.	23	10	. meadow tons	1,219	19,656
Wine (use), gals,	30	30	millet tons	91,	158
,,			not classified, tons	25	324
Nursery Products.	1	8730	Straw, tons	193	2,116
	75	730 :	Fodder, corn tons	$4253_1$	2, (29
Frees, fruit	(1)	(()	dry tons	164	1,721
Poultry Products.		0.1.700	oat tons	55	1,281
<b>,-</b>	1 1	\$4,769	rye tons	2	20
	13,507	3,390	Beets (for stock), bn.	2,320	632
Eggs, doz.	15	15	Turnips (for stock), bu.	250	81

<sup>\*</sup> No "fruit trees and vines" returned for Yarmouth.

COUNTY OF BERKSHIRE. TOWN OF ADAMS -- Concluded.

PRODUCTS AND PROPERTY	. Quantity	Value	PRODUCTS AND PROPERTY.	Quantity	Valu
Meats and Game.		89,758	Machines, Implements, etc Con.		
Beef,	bs. 65,894	3,261	Horse hoes,	13	810
	hs. 8,990	623	Horse rakes,	53	9
ork,	hs. 50,983	3,675	Implements,	_	9
'eal,	bs. 35,552	2.199	Manure spreaders,	4	3
			Mowing machines,	53	1,8
$\Gamma egetables.$		812,978	Plows,	105	6
sparagus	inch's 275	70	Seed sowers,	3	1
leans	n. 48	62	Other machines	-	- 3
string and shell . 1		3			
leets, table	on. 172	56	Domestic Animals, etc.		\$52,8
abbage, 1	reads 21,750	1,457	Bees (swarms of),	65	4
arrot	nt. 1,025	456	Bulls,	29	1.0
elery 1	inch's 10.800	435	Calves,	161	1,5
orn, green	on.   217	159	Colts	25	1,8
ncumbers,	au. 7 25	16	Dogs,	53	.3
	6,775	41	Ducks,	10	
ettuce, , , , , l	reads 200	10	Geese,	3	
	01. 7 200	200	Heifers,	175	3.1
	nch's ( 1,000	20	Hens and chickens	3,050	1,7
ease, green !	m. 75	50	Hogs,	136	1,9
	m. 13,292	6.743	Horses,	140	14,6
umpkins, !	hs. 270,400	362	Lambs.	15	au 1
	inch's 120 bs. 2,250	3	Milch cows	611	23.4
hubarb,	bs. 2,250 bs. 6,520	39 112	Oxen	30	-1
quashes					-
	on. 48 on. 1,835	43	Pigs	1>>	7
urnips, table 1 ot classified,	111.	1,6.65	Saxony,	234	
occassined,		1,49,743	Steers	2.74	
			Turkeys.	224	
Property.			Other animals,		
	Tel (mg) :	==	Fruit Trees and Vines.		\$29,2
	igres 12,903)	, 8375,346		- · · · ·	
Cultivated:		143,664	Apple,	7,555	24,8
ay (used for) a rincipal crops (used for , . a	ieres 2,3925.	35,251	Apricot,	1	
	eres $502^{\circ}$ eres $7^{\dagger}$	523	Butternut,	114	! 2
rchards a	$cres$ $75^{\circ}$	6,647	Cherry,	91	
	icres 533	2,277	Mulberry,	"i	
	cies of	-,-,1	Nectarine,	í	
Uncultivated:			Peach,	492	4
	eres 4,311	101,742	Pear.	722	2,1
	cres $101_{\rm J}$	1,249	Plum,	290	8
	cres 178	395	Quince,	4:3	1
ines, quarries, pits, etc., a		2,400	Grape vines,	189	1 3
Woodland:			-		
ver 30 years' growth, a	cres 1.295	41,812	Aggregates.		
f 30 years or less, a	eres 3,905 ;	39,386	Products.		\$154,0
Buildings.		\$151,590	Animal products,		7,1
welling-houses	. 92	85,425			49.9
irns,	147	53,500	Food products,		1,3
rriage-houses,	. 11	2,825	Greenhouse products,		
reese-houses,	. 15	2,825 1,575	Hothouse and hothed products,		
ranaries	. 31	1,580	Liquors and beverages,		1,2
en-houses,	. 7	625	Nursery products,		- '7
-houses,	. 8	350	Poultry products,		4,7
itbuildings,	. 36	2,655	Wood products		3,3
iels,	. 14	1,075	Other products,		
ops	. 9	605	Cereals,		5,5
ables	· -	250	Fruits, berries, and nuts,		3,4
	. 4	400	Hay, straw, and fodder,		53,6
		725	Meats and game,		9,7
			Vegetables,		12,9
her buildings,	tc	\$17,563			\$626,5
her buildings,			Property.		
her buildings,	e., -	10,590	• '		375.3
ther buildings, .  Machines, Implements, ourts, wagons, harnesses, etallityators, .			Land,		375,3 151,5
ther buildings,  Machines, Implements, earts, wagons, harnesses, et flivators, ed enters,	e., <u>-</u> 62	10,590 181	Land, Buildings,		375.3 151.5 17,5
orchouses, ther buildings,  Machines, Implements, e irts, wagons, harnesses, et illivators, ed cutters, arrows, ay cutters, ay cutters,	62 5	10,590 181 35	Land,	· · · · · · · · · · · · · · · · · · ·	375,3 151,5 17,5 52,8 29,2

## COUNTY OF BERKSHIRE. TOWN OF ALFORD.

Products.	1	Animal Products - Con.	
Animal Products. Condles salet, lbs.	. \$5,792 45	Manure, cords Wool, merino lbs. Wool: other than merino	1,869 \$5,345 16 3
Hides,	3 11 530 82	or Sayony lbs.	1,357 343

COUNTY OF BERKSHIRE. TOWN OF ALFORD - Continued.

Products and Pro	PERIL.	Quantity	Value	Property and Property	. Quantity	Value
Pairy Produc	۸.		820,521	Vegetables Con.		
Butter (sale),	. ths.	32,161	7.597		rends 339	#1
Milk	. 1bs. . gals.	10,253	2,507 10,417		m. 25 m. / 8	15
		1017. 000			/ SHE	
Food Product.			8925	Onions,   Potatoes,	ar 2 on. 1.655	1,954
Canned fruit (use ,	. Ih	4,300	\$04 10	. Pumpkins,	hs. 274,600	17.
Dried fruit (Usc	. 1000	10	10		hs. 600 m. 502	1 300
Maple melasses use .	. gals.	11	12		iii. 10	11
Mapie sugar (use Pickles (use)	. gals. . bbls.	70 1,	5			
Vinegar (use),	. gals.	439	75	Property.		
Liquors and Bere	rath s.		8541	Lund.	ucres 7.7521.	×163,22
Cider (sale),		583	24	Cultivated:	1,102	- 1111112
(H*C ,	. wils.	10,528	505	Hay cused for	eres 1,409 ;	14,227
Cider, builed (use),		10 5	10	<ul> <li>Principal crops (used for), a</li> </ul>	orres 720	20,020
Wine (use),		• • • • • • • • • • • • • • • • • • • •		Nurseries,	icres 5 icres 954,	150 4,280
Proffry Peorle	15.		×4,561	Other cultivated,	ieres 161 ·	
Eggs	. doz.	16.710	9,962	Uncultivated:		
Feathers, Manure, hen and bird Pontiry, dressed chicke	. 10s.	50 1,118	13 564	Permanent pasture,	ieres 2,855	45,030
		5,238	847	Other unimproved, :	ieres 7441.	6,92
Pontry, dressed: turke	10. 110.	445	79	Unimprovable,	ieres 15	14
Wood Product	×.		83,104	Woodland:		
Ashes use	. bu.	648	296		cres 2001, icres 1,5451.	
Firewood sale),	. cords	26 749	2 101			
Lum'er sale).	. cords . M ft.	20	2,194	***************************************		\$96,270
use),	. M 1t.	7::	251	Dwelling-houses,	. 79	51.700
Posts, fence (use),		700	35	Barns	. 87 26	2<,550
Other Produc	ts.		824	Granaries,		2.00
Soft soap (use)	. bbls.	$4^{1}$ .	24	Hog-houses,	. 12	1,975
			87,098	Outbuildings,	. 17	1,230
Cervals.	1	1,098	561	Sheds,	. 41	4,220
Buckwheat	. bu.	5,510	2,355	Stables	. 13	1,175
DoD	. bu.	121,	2:2	Other buildings,	-	1,900
Oats,	. bu. . bu.	√,910 762	3,579 476	Machines, Implements, c.	œ. i	\$14,011
Wheat,	. bu.	60	105	Carts, wagons, harnesses, et		8,980
P 24 P 25 m	I V		50 (12	Cultivators,	. 63	300
Fruits, Becries, am		11 100	\$2,413		. 12	51
Apples,	. bu.	15,180	1,760	Hay cutters,	. 19	Su - Su
Cherries,	, bu.	68	173	Horse hoes,	. 23	104
Grapes,	. bu. / lbs. )	15 160	45	Horse powers,	. 37	751
		348	305	Implements,	. –	1,033
Pears,	. bu.					
Plums,	. bu.	52	55	Mowing machines,	. 42	1,473
Plums,	. bu. . bu.		55 12 10 }	Plows,		1,473 508 165
Plums,	. bu.	52	12	Plows,	. 42 94	1,473 508 165 144
Plums,	. bu. . bu. . bu. . qts.	52 \$ 5	12 10 34	Plows,	. 42 . 94 . 4 . =	1,473 508 165
Plums, Quinces, Shellbarks, Strawberries, Hay, Straw, and F	. bu. . bu. . bu. . qts.	52 5 296	12 10 34 815,572	Plows,	. 42 94 . 4 . –	1,473 508 165 144 \$29,797
Plums, Quinces, Shellbarks, Strawberries, Hog, Straw, and F	. bu. . bu. . bu. . qts. Fodder. . tons . tons	52 \$ 5	12 10 34	Plows. Threshing machines. Other machines,  Domestic Animals, etc. Bees (swarms of), Bulls.	. 42 . 94 . 4 . –	. 1,473 508 165 144 \$29,797 146 517
Plums, Quinces, Shellbarks, Strawberries, Hay, Straw, and F Hay, clover English meadow	. bu bu bu gts.  Fodder tons . tons . tons	52 5 296 	12 10 04 815,572 1,457 9,369 1,693	Plows. Threshing machines. Other machines.  Domestic Animals, etc. Bees (Swarms of), Bulls. Calyes.	. 42 94 . 4 . –	. 1,473 508 105 144 829,797 146 517 790
Plums, Quinces, Shellbarks, Strawberries, Hug, Straw, and F Hay, clover English meadow not classified,	. bu bu bu qts.  Fodder tons . tons . tons . tons	52 5 296 	12 10 34 815,572 1,457 9,369 1,693 875	Plows. Threshing machines. Other machines,  Domestic Animals, etc. Bees (swarms of), Bulls. Calves. Colts, Dogs,	. 42 94 4  . 30 . 13 . 71 . 25 . 17	\$29,797 144 \$29,797 146 517 790 1,930
Plums, Quinces, Shellbarks, Strawberries, Hay, Straw, and F Hay, clover English meadow not classified, Straw, Fodder, barley	. bu bu bu bu qts.  Fodder tons . tons . tons . tons . tons . tons	52 5 206 178 \$460 150 160 20	12 10 34 815,572 1,457 9,369 1,693 875 1,529 40	Plows. Threshing machines. Other machines.  Domestic Animals, etc. Bees (swarms of) Bulls. Calves. Colls. Dogs. Ducks.	. 42 94 4 - 4 . 00 . 10 . 71 . 25 . 17	\$29,797 146 \$29,797 146 \$17,790 1,930 124 6
Plums, Quinces, Shellbarks, Strawberries, Hay, Straw, and F Hay, clover . English meadow not classified, Straw, Fodder, barley corn	bu, bu, bu, qts.  Fodder, tons tons tons tons tons tons	52 5 206 206 178 546° 150 80 160° 20 204	12 10 34 815,572 1,457 9,369 1,693 875 1,529 40 447	Plows. Threshing machines. Other machines.  Domestic Animals, etc. Bees (swarms of ). Bulls. Calves. Colts. Dogs. Ducks. Heifers, Heis and chickens.	42 94 4 - - - - - - - - - - - - - - - - -	\$20,797 144 \$20,797 146 517 750 1,930 1,24 2,082 1,356
Plums, Quinces, Shellbarks, Strawberries,  Hay, Straw, and F Hay, clover English meadow not elassified, Straw Fodder, barley corn out Beets - for stock)	bu, bu, bu, qts,  Codder, tons tons tons tons tons tons tons tons	52 5 206 206 178 846) 150 80 160 204 5	\$15,572 1,457 9,369 1,693 875 1,529 40 437 40 12	Plows. Threshing machines. Other machines.  Domestic Animals, etc. Bees (swarms of). Bulls. Calves. Calves. Dogs. Ducks. Heifers, Heifers, Heys and chickens,	42 94 4 - - - - - - - - - - - - - - - - -	\$29,797 144 \$29,797 146 517 750 14,930 1,930 2,082 1,356 910
Plums, Quinces, Shellbarks, Strawberries,  Hay, Straw, and F Hay, clover English meadow not elassified, Straw Fodder, barley corn out Beets - for stock)	. bu bu bu qts.  Foddler tons . tons	52 5 206 206 178 546° 150 80 160° 20 204	12 10 34 \$15,572 1,457 9,369 1,693 1,529 40 437 40	Plows. Threshing machines. Other machines.  Domestic Animals, etc. Bees (swarms of ). Bulls. Calves. Colts. Dogs. Ducks. Heifers, Heis and chickens.	42 94 4 - - - - - - - - - - - - - - - - -	\$20,797 146 \$20,797 146 1,930 1,930 1,356 9,00 11,550 514
Plums, Quinces, Shellbarks, Strawberries,  Hay, Straw, and F Hay, clover English meadow not classified, Straw, Fodder, barley corn out Beets (for stock),	but. but. but. but. qts.  Coddler. tons tons tons tons tons tons tons tons	52 5 206 206 178 846) 150 80 160 204 5	\$15,572 1,457 9,369 1,693 875 1,529 40 437 40 12 120	Plows, Threshing machines, Other machines,  Domestic Animals, etc. Bees (swarms of), Bulls, Calves, Colts, Dogs, Ducks, Heifers, Heifers, Hosses, Lambs, Mich cows.	42 94 4 - - - - - - - - - - - - - - - - -	\$20,797 144 \$20,797 144 \$20,797 790 11,930 12,482 1,550 1,550 1,550 1,550 1,550 1,550 1,550
Plums, Quinces, Shellbarks, Strawberries,  Hay, Straw, and F Hay, clover English meadow not classified, Straw, Fodder, barley corn oat Beets - for stock), Turnips (for stock),  Meats and Gam.	but. but. but. but. qts.  Coddler. tons tons tons tons tons tons tons tons	52 5 206 178 \$46 <sup>3</sup> , 150 80 160 20 204 51 1,000	\$15,572 1,457 9,369 1,693 875 1,529 40 437 40 12	Plows, Threshing machines, Other machines,  Domestic Animals, etc. Bees (swarms of), Bulls, Calves, Colts, Ducks, Heifers, Hens and chickens, Horses, Lambs, Milch cows. Pigs.	42 94 4	\$20,797 146 \$20,797 146 1,930 1,930 1,356 9,00 11,550 514
Plums, Quinces, Shellbarks, Strawberries,  Hay, Straw, and F Hay, clover English nneadow not classified, Straw, corn ont Beets for stock), Turnips [for stock), Meats and Gam. Beef, Mutton,	. bu bu bu qts.  Foddler tons . hu bu.	52 5 206 175 \$461, 150 20 20 20 5 5 1,000 14,523 10,538	12 10 34 815,572 1,457 9,369 1,663 875 1,529 40 12 12 12 12 85,495 961 575	Plows. Threshing machines. Other machines.  Domestic Animals, etc. Bees (swarms of), Bulls. Calves. Colts, Dogs, Ducks. Heifers, Heis and chickens, Hogs, Lambs, Milch cows. Figs. Sheep: other than merino Savony.	42 94 4 - - - - - - - - - - - - - - - - -	\$29,797 144 \$29,797 146 \$17 124 1,933 1,233 1,356 9,00 11,570 514 8,555 309
Plums, Quinces. Shellbarks, Strawberries, Hay, Straw, and F Hay, clover . English meadow . not classified, Straw, Fodder, barley . corn . out Beets - for stock), Turnips [for stock), Meats and Gam. Beef, Mutton, Pork,	bu, bu, bu, qts, Fodder, tons tons tons tons tons tons tons tons	52 5 296 296 178 8461, 150 80 160 29 29 20 20 1,000 1,000 14,523 10,538 35,466	12 10 34 815,572 1,457 9,569 1,529 40 12 120 85,495 991 5152 2,132	Plows. Threshing machines. Other machines.  Domestic Animals, etc. Bees (swarms of ). Bulls. Calves. Colts, Dogs. Ducks. Heifers, Hens and chickens, Hogs. Lambs, Mich cows. Pigs. Sheep: other than merino Sayony. Turkeys.	42 94 4 4 4 4 4 4 4 4 4 4 4 4 4 4 4 4 4	\$29,797 144 \$29,797 146 517 709 1,930 1,930 1,550 1,550 1,550 509 1,180 2,852 1,852 1,853 1,855 1,855 1,855
Plums, Quinces, Shellbarks, Strawberries, Hay, Straw, and F Hay, clover English meadow not classified, Straw, Fodder, barley corn out Beets - for stock), Turnips (for stock), Meats and Gam Beef, Pork, Pork, Veal,	. bu bu bu qts.  Foddler tons . hu bu.	52 5 206 175 \$461, 150 20 20 20 5 5 1,000 14,523 10,538	12 10 14 815,572 1,457 9,369 1,529 40 437 40 12 120 85,495 901 575 2,132 1,887	Plows. Threshing machines. Other machines.  Domestic Animals, etc. Bees (swarms of ). Bulls. Calves. Colts, Dogs. Ducks. Heifers, Hens and chickens, Hogs. Houses, Lambs, Mich cows. Pigs. Sheep: other than merino Sayony, Turkeys. Other animals,	42 94 4 - - - - - - - - - - - - - - - - -	\$20,797 144 \$20,797 146 197 770 1,930 1,930 1,153 1,15
Plums, Quinces. Shellbarks, Strawberries, Hay, Straw, and F Hay, clover English meadow not classified, Straw, Fodder, barley corn out Beets for stock), Turnips [for stock), Meats and Gam. Beef, Mutton, Pork,	bu, bu, bu, bu, qts.  Fodder, tons tons tons tons tons tons tons tons	52 5 296 178 8461, 150 80 160 29 29 20 20 14,523 10,638 35,466 31,437	12 10 34 815,572 1,457 9,369 1,529 407 40 12 120 85,495 901 5,495 901 2,132 1,887 85,501	Plows. Threshing machines. Other machines.  Domestic Animals, etc. Bees (swarms of). Bulls. Calves. Colts. Ducks. Heifers. Hens and chickens. Houses, Lambs. Milch cows. Pigs. Sheep: other than merino Savony. Turkeys. Other animals.	42 94 4 - - - - - - - - - - - - - - - - -	1,473 108 144 820,797 146 517 700 11,933 1
Phinis, Quinces, Shellbarks, Strawberries, Hay, Straw, and F Hay, clover English ineadow not classified, Straw, Fodder, barley corn out Beets for stock), Turnips (for stock), Meats and Gam Beef, Mutton, Pork, Veal, Vegl tables, Asparagus,	bu. bu. bu. qts. Foddler. tons tons tons tons tons tons tons tons	52 5 296 178 \$46 150 29 29 20 20 5 5 1,000 14,523 10,538 35,465 31,465	12 10 10 34 815,572 1,457 9,669 1,669 40 12 120 85,495 991 575 2,182 1,827 1,8	Plows. Threshing machines. Other machines.  Domestic Animals, etc. Bees (swarms of), Bulls. Calves. Colts, Dogs. Dogs. Ducks. Heifers, Heifers, Horses, Lambs, Mich cows. Pigs. Sheep: other than merino Savony, Turkeys. Other animals.  Fruit Trees and Vines. Apple.	42 94 4 4 4 4 4 4 4 4 4 4 4 4 4 4 4 4 4	1,473 163 144 829,797 146 517 7,99 1,030 1,150 9,99 11,570 514 8,555 9,99 1,189 28 1,89 28 1,89 1,189
Plums, Quinces, Shellbarks, Strawberries, Strawberries, Hay clover English meadow not classified, Straw, Fodder, barley corn out Beets - for stock), Turnips [for stock), Meats and Gam. Beef, Mutton, Pork, Veal,	bu, bu, bu, bu, qts.  Fodder, tons tons tons tons tons tons tons tons	52 5 296 178 8461, 150 80 160 29 29 20 20 14,523 10,638 35,466 31,437	12 10 34 815,572 1,457 9,369 1,529 407 40 12 120 85,495 901 5,495 901 2,132 1,887 85,501	Plows. Threshing machines. Other machines.  Domestic Animals, etc. Bees (swarms of ). Bulls. Calves. Colts, Dogs. Ducks. Heifers, Hens and chickens, Hogs. Horses, Lambs, Mich cows. Pigs. Sheep: other than merino Sayony. Turkeys. Other animals,	42 94 4 - - - - - - - - - - - - - - - - -	1,473 108 144 820,797 146 517 700 11,933 1

COUNTY OF BERKSHIRE. TOWN OF ALFORD - Concluded.

PRODUCTS AND PROPERTY.		Quantity	Value	PRODUCTS AND PROPERTY. Quantity Value
Fruit Trees and Vines - Co	n.			Aggregates - Con.
Crab-apple,		9 15	825 40	Products - Con.
Peach		115	144	Poultry products \$4,86
Pear,		399	1,476	Wood products,
Plum,		128	386	Other products,
Juince,		97	211	Cereals
Walnut,	. 1	23	170	Fruits, berries, and nuts, 2,41
Grape vines,		136	228	Hay, straw, and fodder,
•			1	Meats and game, 5,49
				Vegetables,
Aggregates.				Property. \$326.19
Products.			868,907	
				Land 163,22
Animal products,				Buildings
Dairy products,			20.521	Machines, implements, etc., 14,01
Tood products,			925	Domestic animals, etc.,
Liquors and beverages			541	Fruit trees and vines,

## COUNTY OF BERKSHIRE. TOWN OF BECKET.

Products.			Wood Products	-Con.		
Animal Products.		\$6,763	Bark	eords	31	\$196
Candies (use), ibs.	284	27	Firewood (sale),	cords	954	3,278
	15	ši	(use),	cords	1,282	3,191
		73	Lumber (sale),	M ft.	7.4	821
	$\frac{378}{2,106}$		(use),	M ft.	26	338
Manure, eords		5,888	Posts, fence (use).		41	
Wool. Saxony lbs.	480	121	Wood (for pulp),	cords	340	1,763
Wool: other than merino	0.630	200				· ·
or Saxony, lbs.	2,816	623	· Wooden Got	ods.		\$83
Dairy Products.		\$21,917	Axe handles (sale),		100	50
			(use),		36	1.
Butter (sale), lbs.	22,490	5,293			8	16
(use), lbs.	16,490	3,517	(use),		î	1
Cheese (use), lbs.	420	36	(1186),			,
Cream, gals.	165	155				
Milk, gals.	118,515	12,616	Other Produ	cts.		\$133
Food Products.		82,144	Evergreen goods (sale		-	35
	3.00		Soft soap (use),	. bbls.	4013	101
Canned fruit (sale), lbs.	100	1:2				
(use), lbs.	914	133	Circals.			\$2,662
Catsup (use), qts.	. 8	= = = = = = = = = = = = = = = = = = = =	Distant	1	273	229
Dried fruit (use), lbs.	55	4	Barley	bu.		250
lee, tous	. 20	.25	Buckwheat, Corn, Indian	bu.	348	
Maple molasses (sale), gals.	545	472			1,264	855
(use), gals.	4:37	180		խս.	2,731	1,234
Maple sugar (sale), lbs.	6,045	627	Rye		107	70
(use), lbs.	5,935	595	Wheat,	bu.	20	20
Pickles (use), bbls.	213	21				
Sorghum molasses (use), . gals.	2	1	Fruits, Berries, a	nd Vuts.		\$4,010
Vinegar (sale), gals.	181	27	•			
(use), gals.	235	1.5	Apples	bu.	21,229	2,955
			Blackberries,		1,076	98
Hothouse and Hothed Products.		83	Blueberries,	. qts.	10,765	612
Celery plants	50	2		bu.	11	ā
Tomato plants	25	ĩ	Crab-apples,		7	3
Tomaco piante		1	Cranberries		8	54
Liquors and Bererages.		$\pm 1.016$	Currants		30	3
*			Grapes,	. bu.	3	8
'ider 'sale), gals.	9,540	392	Huckleberries	. qts.	1,239	72
(use) gals.	14,607	536	Melons,		1,200	120
Cider, boiled (sale), gals.	40	::4	Pears		20	11
(use, gals.	76	40	Plums		11	20
Wine (use), gals.	12	14	Raspherries,		100	10
			Strawberries,	. qts.	314	39
Paultry Products.		83.124				
Eggs doz.	11,480	2,214	Hoy, Straw, and	Fodder.		\$30,587
Manure, hen and bird . bu.	379	11::	Hay, clover	, tons	13	128
Poultry, dressed ; chickens.   lbs.	31,963	635	English	, tons	1,217	12,195
Poultry, dressed : geese lbs.	72	1:3			430	2,863
Poultry, dressed : turkeys lbs.	724	134	meadow	. tons	1,647	12.760
Poultry, dressed : other than					82	564
chickens, geese, and tur-			Straw,		41,	52
keys lbs.	115	15	Fodder, barley		6312	377
	•		corn			959
Wood Products.		89.784	out		164	12
			rye		104	533
Ashes (sale), bu.	698	155	Beets (for stock),		299	144
use bu.			Turnips (for stock), .			

COUNTY OF BERKSHIRE. TOWN OF BECKET - Concluded.

PRODUCTS AND PROPERTY.	Quantity	Value	PRODUCTS AND PROPERTY.	Quantity	Value
Meats and Game.		\$7,481	Machines, Implements, etc.—Con.	~	
Beef, lbs.	57,640	3,202	Mowing machines,	25	\$91:
Mutton, lbs.	8,442	421	Plows,	168	82
Perk,	45,919	3,421	Seed sowers,	3	2
Pripe	50	2	Other machines,	-	170
Veal,	4,783	395			
Game, wild lbs.	30	10	Domestic Animals, etc.		×53,17
			Bees (swarms of ),	20	90
$\Gamma egetables.$		\$8,388	Bulls,	24	539
Beans, bu.	3015	89	Calves,	259	2.08
Beets, table bu.	63	28	Colts,	38	3,09
'abbage, hea		27	Colts,	40	44
Carrots, bu.	606	236	Ducks,	62	3
'elery, b no	h's 50	5	Geese,	20	3
Jorn, green bu.	27	16	Gninea fowls,	19	0.50
'ucumbers, bu.	16	13	Heifers,	216	3,79
Lettuce,		8	Hens and chickens,	2,822 154	1,28
Onions, bu. Parsnips, bu.	111	6	Hogs,	143	1,39 12,14
Parsnips, bu. Pease, bu.	16	28	Lambs,	194	12,14
green bu.	23	20	Milch cows,	453	11,65
Potatoes, bu.	11.174	5,615	Oxen	121	7,46
Pumpkins, lbs.	80,800	155	Pigs,	203	67
thubarb, lbs.	140	5	Sheep, merino	148	46
Squashes,	6,630	80	Sheep, Saxony	19	7
l'omatoes, bu.	12	12	Sheep: other than merino or	1	
Furnips, table bu.	239	97	Saxony,	697	2,39
Not classified,	-	1,941	Steers,	176	4,89
	-		Turkeys,	55	4
Property.	1		Other animals,	_	: 5
Land. acre	a 06 9991	\$128,735	Fruit Trees and Vines.		\$7,75
Cultivated:	20,555.2	\$120,100	Apple,	6,266	7,33
Hay (used for), acre	s 4,235	39,828	Butternut,	15	3
Principal crops (used for), acre		4,857	Cherry,	11	- 1
Orchards acre	s 17	304	Crab-apple,	8	- 9
Other cultivated, acre			Peach,	3	
	1		Pear,	76	15
Uncultivated :			Plum,	. 89	12
Permanent pasture, acre	$8 - 10,759_{-2}^{+1}$	40,451	Quince,	2	
Other unimproved, acre Unimprovable, acre		2,411	Grape vines,	6	1
Inimprovable, acre	s 867	794			_
Woodland:					
Over 30 years' growth, . acre		9,975	Aggregates.		
Of 30 years or less, acre	s 7,307	30,030	B 1 4		\$98,09
Duttillings	1	201 207	Products.		
Buildings.		\$94,837	Animal products,		6,76
Owelling-houses,	140	53,942	Dairy products,		21,91
Barns,	244	33,125	Food products.		2,14
'arriage houses,	27	2,550	Hothouse and hotbed products, .		1.03
Cheese-houses,	3	200	Liquors and beverages,		1,01
Outbuildings,	19	950	Poultry products,		3,11
Sheds,	48	2,185	Wood products,		9,75
Shops,	5	205	Wooden goods,		1:
Storehouses,	3 6	125	Other products,		2,60
Sugar-houses,	0	255	Cereals,		4,0]
Other buildings,	_	1,300	Hay, straw, and fodder,		30,5
Machines, Implements, etc.		\$15,568	Meats and game,		7,4
			Vegetables,		8,39
•		11,498			
'arts, wagons, harnesses, etc.,			Property.		3300,07
'arts, wagons, harnesses, etc., 'altivators, .	33	135			
'arts, wagons, harnesses, etc., 'ultivators,	10	106	1		108 7
'arts, wagons, harnesses, etc., 'ultivators, . Fred cutters,	10 106	106 460	Land,		
'arts, wagons, harnesses, etc., 'ultivators, 'evel cutters, 'Larrows, 'lay cutters,	10 106 37	106 460 135	Land,	: :	94,5.
'arts, wagons, harnesses, etc., 'altivators.' Feed cutters. Harrows. Itay cutters.	10 106 37 5	106 460 135 24	Land,		128,78 94,83 15,56 53,17
'arts, wagons, harnesses, etc., 'ultivators, 'reed cutters, 'Harrows, 'Hay cutters,	10 106 37	106 460 135	Land,		94,87

## COUNTY OF BERKSHIRE. TOWN OF CHESHIRE.

Pro	duc	ts.				Animal P	rodu	rts —	- Con-		
Animat	Pro	plye	ts.		\$13,101					18	\$9
Beeswax (use), Cali skins,		:	. ibs.	5 306	191	Wool: other the or Saxony,			no . lbs.	1,602	324
Candles (use), Hides,		:	. lbs.	589 103	71 393	Dairg	Pro	duct:	٠.		\$47,373
Honey, Manure, .			. lbs. . cords	625 3,319	104 12,003	Butter (sale), (use),		:	. 1bs.	37,784 16,322	9,967 4,050
	_										

COUNTY OF BERKSHIRE. TOWN OF CHESHIRE - Continued.

PRODUCTS AND PROPERTY.	Quantity	Value	PRODUCTS AND PROPERTY.	Quantity	Value
Dairy Products—Con.	1		Fruits, Berries, and Nats - Con.		
Cheese (sale), lbs.	2,750	\$165	Pears, bu.	447	\$270
Cream gals.	242	210	Plums, bu.	65	106
Milk, gals.	397.557	32,956	Raspberries, qts.	215	27
		on cos	Shellbarks, bu.	1	3 2
Food Products.		\$2,605	Strawberries, qts.	6	2
Canned fruit (use) lbs.	3,236	577	Hay, Straw, and Fodder.		\$51,524
Catsup (use),	14 195	3 . 8	Hay, clover tons	9	72
Dried fruit (use) lbs. Ice tons	259	349	English tons	2,482	38,120
Maple molasses (sale), gals.	618	613	meadow tons	418	3,952
(use), gals.	468	468	millet tons	112	23
Maple sugar (sale), lbs.	100	- 6	not classified, tons	139	1,500
(use), lbs. Pickles (use), bbls.	510 2514	50 65	Straw, tons Fodder, barley tons	315	3,112 80
Vinegar (sale), gals.	530	188	corn tons	675	2,405
(use), . gals.	1,07412	281	dry tons	20212	1,161
			oat tons	46	850
Greenhouse Products.		\$100	Beets (for stock), bu.	160	51
Plants, flowering and other .	-	100	Turnips (for stock), bu.	341	198
-	1		Meats and Game.		815,744
Hothouse and Hothed Products.	1	8417	Beef, lbs.	90,603	5,568
Cabbage plants,	78,000	225	Mutton,	10,402	762
Celery plants,	300	2	Pork,	75,167	4,928
Tomato plants,	4,000	190	Veal, lbs.	72,537	4,486
			17 7.1		519.0FC
Liquors and Beverages.	• •	\$1,443	Vegetables.		\$13,878
Cider (sale), gals.	15,330	818	Beans, bu.	22	49
(use), gals.	13,834	584	string and shell . bu. Beets, table bn.	10 189	19 118
Cider, boiled (use), gals.	43	37 -4	Cabbage, heads	18,200	963
Wine (use), gals.	_	-1è		250	115
Nursery Products.		\$407	Corn. green bu. Cuenmbers, bu. Lettuce, heads Onions, bu. Pense, green bu. Potatoes, bu. Proposition	734	664
(1)	400	400	Cucumbers bu.	10	15
Vines	100	7	Onions, heads	124 237	284
		•	Pease, green bu.	110	196
Poultry Products.		\$6,117	Potatoes, bu.	16,245	7,897
Eggs, doz.	16,269	4,045	1 timpams	600,000	631
Feathers, lbs.	11	9	Squashes,	7,450	136
Manure, hen and bird . bu.	1,216	557	Tômatoes, bu.	67	53
Poultry, dressed: chickens, lbs.	6,679	1,146	Turnips, table bu.	1,420	673 2,058
Poultry, dressed: geese, lbs. Poultry, dressed: turkeys, lbs.	1,793	6 · 325	Not claremed,	_	2,000
Poultry, dressed : other than	1.1.55	020	Property.		
chickens, geese, and tur-			Land. acres	17 1913	\$256,233
keys, lbs.	158	29	Cultivated:	11,121 1	Ç2 10,200
Wood District		A# 0.30	Hay (used for), acres	3,6711	118,637
Wood Products		\$7,663	<ul> <li>Principal crops (used for), acres</li> </ul>	755°s	26,896
Ashes (use), bu.	1,047	242	Orchards, acres	111	4,062
Bark, cords Fence rails (use),	650	15 38	Other cultivated, acres	878	808
Firewood (sale), cords	812	2,351	Uncultivated:	0 - 1 - 1	00.001
(use) eords	855	4,197	Permanent pasture, acres	$\begin{array}{c c} 6,517^{1},\\ 304^{+},\end{array}$	66,381 875
Hoop poles (sale),	30,000	225	Other unimproved, acres Unimprovable, acres	447	493
Lumber (sale), M ft. (use), M ft.	20	178	Mines, quarries, pits, etc., acres	4	320
(use), M ft. Posts, fence (use),	21 2,605	$\frac{178}{239}$	Woodland:	1	
	-,000	203	Over 30 years' growth, . acres	77412	22,550
. , , , , ,		\$325	Of 30 years or less, - acres	4,52512	44,911
Other Products.		2050		1	
Other Products.	691.				
	6212	\$25 325	Buildings.	1	\$185,892
Other Products.	6212		Buildings. Dwelling-houses,	115	197,500
Other Products. Soft soap (use), bbls. Cereals.		325 \$9,471	Buildings. Dwelling-houses, Barns.	115 234	107,500 63,824
Other Products.  Soft soap (use), bbls.  Cereals.	594 63	\$9,471 427 42	Buildings.  Dwelling-houses, Barns, Carriage-houses,	115 234 6	197,500 63,824 500
Other Products.  Soft soap (use), bbls.  Cereals.  Barley, bu. Buckwheat, bu. Corn, Indian bu.	594 63 12,579	\$9,471 427 42 3,734	Buildings.  Dwelling-houses, Barns.	115 234 6 11 50	197,500 63,824 500 1,055 2,530
Other Products.  Soft soap (use) bbls.  **Creads.**  Barley bu.  Buckwheat, bu.  Corn, Indian bu.  pop bu.	594 63 12,579 19	\$25 \$9,471 427 42 3,754 53	Buildings.  Dwelling-houses, Barns. Carriage-houses, Cheese-houses, Granaries, Hen-houses,	115 234 6 11 50 20	$197,500 \\ 63,824 \\ 500 \\ 1,055 \\ 2,530 \\ 765$
Other Products.  Soft soap (use), bbls.  **Cereals.**  Barley, bu. Birckwheat, bu. Corn, Indian bu. pop bu. Oats, bu.	594 63 12,579 19 10,580	\$9,471 427 42 3,734 33 4,820	Buildings.  Dwelling-houses, Barns, Carriage-houses, Cheese-houses, Granaries, Hen-houses,	115 234 6 11 50 20 40	197,500 63,824 500 1,055 2,530 765 1,690
Other Products.  Soft soap (use) bbls.  **Creads.**  Barley bu.  Buckwheat, bu.  Corn, Indian bu.  pop bu.	594 63 12,579 19	\$25 \$9,471 427 42 3,754 53	Buildings.  Dwelling-houses, Barns. Carriage-houses, Cheese-houses, Granaries, Hen-houses, Hog-houses, Lee-houses,	115 234 6 11 50 20 40 9	197,500 63,824 500 1,055 2,530 765 1,690
Other Products.  Soft soap (use), bbls.  **Cereals.**  Barley, bu. Birckwheat, bu. Corn, Indian bu. pop bu. Oats, bu.	594 63 12,579 19 10,580	\$9,471 427 42 3,764 63 4,820 415	Buildings.  Dwelling-houses, Batns. Carriage-houses, Cheese-houses, Granaries, Hen-houses, Hog-houses, Lee-houses, Outbuildings,	115 234 6 11 50 20 40 9 11	197,500 63,824 500 1,055 2,530 765 1,690 198 1,400
Other Products.  Soft soap (use), bbls.  Cereals.  Barley, bu. Buckwheat, bu. Corn, Indian bu. pop bu. Als, bu. Rye, bu. Fruits, Berries, and Vats.	594 63 12,579 19 10,580 593	\$9,471 427 42 3,734 33 4,820 415 \$4,167	Buildings.  Dwelling-houses, Barns, Carriage-houses, Cheese-houses, Granaries, Hen-houses, Hog-houses, Iog-houses, Outbuildings, Sheds,	115 234 6 11 50 20 40 9	197,500 63,824 500 1,055 2,530 765 1,690
Other Products.  Soft soap (use),	594 63 12,579 19 10,580 593	\$9,471 427 42 3,734 33 4,820 415 \$4,167 3,624	Buildings.  Dwelling-houses, Barns, Carriage-houses, Cheese-houses, Granaries, Hen-houses, Hog-houses, Outbuildings, Sheds, Shops, Stables,	115 234 6 11 50 20 40 9 11 39 39	$\begin{array}{c} 107,500 \\ 63,824 \\ 500 \\ 1,055 \\ 2,530 \\ 765 \\ 1,690 \\ 198 \\ 1,400 \\ 3,945 \\ 755 \\ 530 \end{array}$
Other Products.  Soft soap (use), bbls.  Cereals.  Barley, bu. Buckwheat, bu. Corn, Indian bu. pop bu. kye, bu. Fruits, Berries, and Nuts. Apples, bu. Blackberries,	594 63 12,579 19 10,580 593	\$9,471 427 42 3,764 53 4,820 415 \$4,167 5,624 39 7	Buildings.  Dwelling-houses, Barns. Carriage-houses, Cheese-houses, Granaries, Hen-houses, Hog-houses, Hog-houses, Outbuildings, Sheds, Sheds, Shops. Stables, Storchouses,	115 234 6 11 50 20 40 9 11 39 39 4 8	197,500 63,824 500 1,055 2,530 765 1,690 198 1,400 3,945 530 480
Other Products.  Soft soap (use)	594 63 12,579 19 10,580 593 21,800 390 64 37	\$9,471 427 42 3,734 93 4,820 415 \$4,167 3,624 39 7	Buildings.  Dwelling-houses, Barns, Carriage-houses, Cheese-houses, Granaries, Hen-houses, Hog-houses, Outbuildings, Sheds, Shops, Stables,	115 234 6 11 50 20 40 9 11 39 39	107,500 63,824 500 1,055 2,530 765 1,690 198 1,400 3,945
Other Products.  Soft soap (use),	594 63 12,579 19 10,580 593	\$9,471 427 42 3,784 53 4,820 415 \$4,167 3,624 39 7 19 4	Buildings.  Dwelling-houses, Barns. Carriage-houses, Cheese-houses, Granaries, Hen-houses, Hog-houses, Hog-houses, Outbuildings, Shobs, Shobs, Stables, Storchouses, Other buildings,	115 234 6 11 50 20 40 9 11 39 39 4 8	197,500 63,824 500 1,055 2,530 765 1,690 198 1,400 3,945 530 480 720
Other Products.  Soft soap (use), bbls.  Cereals.  Barley, bu. Buckwheat, bu. Corn, Indian bu. Oats, bu. Oats, bu. Kye, bu. Fruits, Berries, and Nats.  Apples, qts. Blackberries, qts. Blueberries, qts. Butternuts, bu. Chestauts, bu. Cliestauts, bu. Cliestauts, bu. Cliestauts, bu. Cliestauts, bu. Cliestauts, bu. Clieston, lbs.	594 63 12,579 19 10,580 593  21,800 390 64 37 1	\$25 \$9,471 427 42 3,734 33 4,820 415 \$4,167 3,624 39 7 19 4	Buildings.  Dwelling-houses, Barns. Carriage-houses, Cheese-houses, Granaries, Hen-houses, Hog-houses, Hog-houses, Outbuildings, Sheds, Shobs. Stables, Storchouses, Other buildings,	115 234 6 11 50 20 40 9 11 39 39 4 8	197,590 63,824 500 1,055 2,530 765 1,690 198 1,400 3,945 530 480 720 \$21,952
Other Products.  Soft soap (use)	594 63 12,579 19 10,580 593	\$25 \$9,471 427 42 3,734 4,820 415 \$4,167 5,624 39 7 19 9 4 10 6	Buildings.  Dwelling-houses, Barns. Carriage-houses, Cheese-houses, Granaries, Hen-houses, Hog-houses, Lee-houses, Outbuildings, Sheds, Shops. Stables, Storehouses, Other buildings, Machines, Implements, etc. Carts, wagons, barnesses, etc.,	115 234 6 11 50 20 40 9 11 39 39 4 8	197,500 63,824 500 1,055 2,530 765 1,690 198 1,400 3,945 755 530 480 720 \$21,952
Other Products.  Soft soap (use), bbls.  Cereals.  Barley, bu. Buckwheat, bu. Corn, Indian bu. Oats, bu. Oats, bu. Kye, bu. Fruits, Berries, and Nats.  Apples, qts. Blackberries, qts. Blueberries, qts. Butternuts, bu. Chestauts, bu. Cliestauts, bu. Cliestauts, bu. Cliestauts, bu. Cliestauts, bu. Cliestauts, bu. Clieston, lbs.	594 63 12,579 19 10,580 593  21,800 390 64 37 1	\$25 \$9,471 427 42 3,734 33 4,820 415 \$4,167 3,624 39 7 19 4	Buildings.  Dwelling-houses, Barns. Carriage-houses, Cheese-houses, Granaries, Hen-houses, Hog-houses, Hog-houses, Outbuildings, Sheds, Shobs. Stables, Storchouses, Other buildings,	115 234 6 11 50 20 40 9 11 39 39 4 8	197,590 63,824 500 1,055 2,530 765 1,690 198 1,400 3,945 530 480 720 \$21,952

COUNTY OF BERKSHIRE. TOWN OF CHESHIRE—Concluded.

PRODUCTS AND PROPERTY.	Quantity	Valm	Phoblicis and Phoplaty.	quarit.	$X_{(0,1)}$
Metchines, Implements, etc. — Con.			Freit Trees and Vines - Con.		
	51	\$216	Crab-apple,	4.5	45.
Hay cutters,		115	Hickory	12	23
Horse hoes	43	218	Pears Value 1 1 1 1	578	Long
Horse rakes,	70	1,296 1,365	Duin,	209	5a1
Mowing machines	66	2,442	Shellbark.	1	
Plows,	133	758	Walnut,		
Hay tedders. Horse loces. Horse takes. Horse takes. Mowing machines. Plows. Seed sowers, Other machines.	133	23	Pear. Plum, Quince, Sheilbark, Walnut, Grape vines,	157	296
		336			
Domestic Animals, etc.  Bees swarms of ,	22	860,576 139	Aggregates.		
Bulls	28	585	Products.		<b>-174</b> ,840
Calves. Colts. Dogs. Ducks. Guese. Heffers. Hen and chickens. Heas.	, 176 99	$\frac{1,511}{2,505}$	Animal products		10,101
Dogs.	43	366	Dairy products.		47,37
Ducks,	131	162 41	Food products,		2,50
Geese	26	41	Greenhouse products,		]+H
Heifers,	150	2,945	Hothouse and hothed products,		11H 417
Hens and chickens,	3,081	1,772 1,346	Nursery products		1,44.
Hogs, Horses, Lambs,	158	17.285	Products.  Animal products, Dairy products, Food products, Greenhouse products, Hothouse and hotbed products, Liquors and beverages, Nursery products, Voudry products, Wood products, Wood products, Cereals, Fruits, berries, and nuts, Hay, straw, and fodder, Meats and game. Vegetables.	· · ·	1,44 407 6,115 7,66
Holses, Lambs, Milch cows. Oxton. Pigs. Sheep; other than merino or Sayang.	29	17,285 75 27,786	Wood products,		7,660
Milch cows	864	27,730	Other products,		112
Oxen	12	790	Cereals,		9,471 9,471 4,167
Pigs.	319	1,162	Fruits, berries, and nuts.		4,167
Sheep: other than mermo or	393	1,437	Mast- and come		51,52- 15,74-
Saxony,	21	465	Veretables.		13,87
Turkeys,	133	254			
Fruit Trees and Vines.	1	2000-960	TTO(perty).		≲575,85
		\$20.500	Land,		280,000
Apple,	7,432	17,596	Buildings		185,80
Cherry	7,432 30 16 33	10	Machines, implements, etc		21.955 60,576
CHELLY	1.1		romestic animals, etc.,		1,11,11,1
			Land, Buildings, Machines, implements, etc Domestic animals, etc., Fruit trees and vines,  Town of Clarksburg.		20,359
County			Town of Clarksburg.		
COUNTY Products.	of Ber	К8ИНЕ. - —	TOWN OF CLARKSBURG.		s1.55
Products.	of Ber	KSHIRE. 	TOWN OF CLARKSBURG.		s1.55
Products.	of Ber	KSHIRE. 	TOWN OF CLARKSBURG.		s1.55
COUNTY  Products.	of Ber	KSHIRE. 	TOWN OF CLARKSBURG.		s1.55.
Products.	of Ber	KSHIRE.  82,745	TOWN OF CLARKSBURG.		s1.55
COUNTY  Products.	of Ber	KSHIRE.  82,745	Town of Clarksburg.		s1.55
Products.  Animal Products.  Calf skins	64 66 14 664 4	\$2,745 \$2,745 \$3 50 2,649 2	Town of Clarksburg.  Poultry Products.  Eggs. doz. Feathers. los. Manure, hen and bird bu. Poultry, dressed; chickens, los. Poultry, dressed; checkens, los. Poultry, dressed; turkeys. lbs.	4,019 003 008 2,276 05 261	\$1,55. \text{vol} \text{10:} \text{10:} \text{44:} \text{41:} \text{41:}
Products.  Animal Products. Calf skins. Candles use	64 66 14 664 4	KSHIRE.  82,745	Town of Clarksburg.  Poultry Products.  Eggs. doz. Feathers hen and bird bu. Poultry, dressed ; chickens, lbs. Poultry, dressed ; gesse. lbs. Poultry, dressed ; turkeys. lbs.  Wood Products.	4.019 503 508 2.276 55 261	\$1,55, 1001 100 444 41 87,484
COUNTY  Products.  Animal Products. Calf skins. Candles use hs. Hides, cords Wool. Saxony hs. Wool; other than merino or Saxony, hs.	64 66 14 664 4	\$2,745 \$2,745 \$3 50 2,649 2	Town of Clarksburg.  Poultry Products.  Eggs. doz. Feathers hen and bird bu. Poultry, dressed ; chickens, lbs. Poultry, dressed ; gesse. lbs. Poultry, dressed ; turkeys. lbs.  Wood Products.	4.019 503 508 2.276 55 261	\$1,55, 0°1 7 10 44 7 42 87,484 149
Products.  Animal Products.  Calf skins	64 66 14 664 4	\$2,745 \$2,745 \$3 50 2,649 2	Town of Clarksburg.  Poultry Products.  Eggs. doz. Feathers hen and bird bu. Poultry, dressed ; chickens, lbs. Poultry, dressed ; gesse. lbs. Poultry, dressed ; turkeys. lbs.  Wood Products.	4.019 503 508 2.276 55 261	\$1,55, 100 444 41 \$7,485 144 15
COUNTY  Products.  Animal Products. Carliskins. Candles use lbs. Hides, cords Wool. Saxony lbs. Wool: other than merino or Saxony, lbs.  Cathing, Needle-work, etc.	64 664 4 15	\$2,745 \$2,745 \$3 50 2,649 2	Town of Clarksburg.  Poultry Products.  Eggs. doz. Feathers hen and bird bu. Poultry, dressed ; chickens, lbs. Poultry, dressed ; gesse. lbs. Poultry, dressed ; turkeys. lbs.  Wood Products.	4.019 503 508 2.276 55 261	\$1,55, (6) 100 444 42 42 42 42 42 42 42 42 42 42 42 42
COUNTY  Products.  Animal Products. Calf skins. Candles use bs. Hides, cords Wool. Saxony bs. Wool' other than merino or Saxony.  Cathing, Needle-work, etc. Carpetine, rag_sale_, yds.	64 66 14 664 2 4 15	\$2,745   93   50   2,640   2   3   857   57	Town of Clarksburg.  Poultry Products.  Eggs. doz. Feathers hen and bird bu. Poultry, dressed ; chickens, lbs. Poultry, dressed ; gesse. lbs. Poultry, dressed ; turkeys. lbs.  Wood Products.	4.019 503 508 2.276 55 261	\$1,55, (61) 101 441 42 441 441 441 441 441 144 144 144
Products.  Animal Products.  Calf skins	64 66 14 664 4 15	\$2,745 \$2,746 \$3 \$50 \$2,640 \$3 \$57 \$7 \$27,050	Town of Clarksburg.  Poultry Products.  Eggs. doz. Feathers hen and bird bu. Poultry, dressed ; chickens, lbs. Poultry, dressed ; gesse. lbs. Poultry, dressed ; turkeys. lbs.  Wood Products.	4.019 503 508 2.276 55 261	\$1,55, (67) 100 444 47 47 47 47 48 149 149 149 149 149 48
Products.  Animal Products.  Calf skins.  Candles use.  Manure.  Manure.  Mool: other than merino or Saxony.  Cothing, Needle-work, etc.  Carpetine, rag sale, yds.  Duica Products.	64 66 14 664 4 15	\$2,745 \$2,746 \$3 \$50 \$2,640 \$3 \$57 \$7 \$27,050	Town of Clarksburg.  Poultry Products.  Eggs. doz. Feathers hen and bird bu. Poultry, dressed ; chickens, lbs. Poultry, dressed ; gesse. lbs. Poultry, dressed ; turkeys. lbs.  Wood Products.	4.019 503 508 2.276 55 261	\$1,55, (6) 1 1 1 1 1 1 1 1 1 1 1 1 1 1 1 1 1 1 1
Products.  Animal Products.  Calf skins	64 66 14 664 4 15	\$2,745 \$2,746 \$3 \$50 \$2,640 \$3 \$57 \$7 \$27,050	Town of Clarksburg.  Poultry Products.  Eggs. doz. Feathers hen and bird bu. Poultry, dressed ; chickens, lbs. Poultry, dressed ; gesse. lbs. Poultry, dressed ; turkeys. lbs.  Wood Products.	4.019 503 508 2.276 55 261	\$1,55, 900 900 900 900 900 900 900 900 900 90
Products.  Animal Products.  Calf skins	64 66 14 664 4 15	\$2,745 \$2,746 \$3 \$50 \$2,640 \$3 \$57 \$7 \$27,050	Town of Clarksburg.  Poultry Products.  Eggs. doz. Feathers hen and bird bu. Poultry, dressed ; chickens, lbs. Poultry, dressed ; gesse. lbs. Poultry, dressed ; turkeys. lbs.  Wood Products.	4.019 503 508 2.276 55 261	\$1,55, (61) \$1,55, (62) \$1,55, (63) \$1,55, (64) \$1,55,
COUNTY  Products.  Animal Products. Carlf skins. Candles use lbs. Candles use lbs. Manute. cords Wool. Saxony lbs. Wool. other than merino or Saxony, lbs.  Cathing, Needle-work, etc. Carpeting rag sale, yds. Intiry Products. Butter (sale. lbs. Cream. gals. Milk, gals.	64 66 14 664 4 15	\$2,745 \$2,745 33 50 2,640 2 3 \$57 57 \$27,050 2,555 1,183 102 22,817	Town of Clarksburg.  Poultry Products.  Eggs. doz. Feathers. Bos. Manure, hen and bird bu. Poultry dressed (chicken, lbs. Poultry, dressed (gesse. lbs. Poultry, dressed (turkeys. lbs.  Wood Products.  Ashes (use), bu. Fenee rails use), cords (use), cords (use), Mft. (use), Mft. Poles, telegraph Posts, fenee sale), (use), Railroad sleepers,	4,019 53 53 2,276 55 261 571 150 541 440 50 1,465 625 5,180	\$1,55, 905
Products.  Animal Products.  Calf skins.  Candles use los.  Handles use los.  Manute.  Wool: other than merino or Saxony.  Cothing, Needlework, etc.  Carpeting, ray sale, yds.  Inity Products.  Butter (sale, los.  (use), los.  Cream. gals.  Milk, gals.	64 66 14 664 4 15	\$2,745 \$2,745 \$3 \$50 2,640 2 3 \$97 \$7 \$27,050 2,855 1,183 162 22,817 \$445	Town of Clarksburg.  Poultry Products.  Eggs. doz. Feathers. bus. Manure, hen and bird bus. Poultry, dressed ; chickens. lbs. Poultry, dressed ; turkeys. lbs. Wood Products. Ashes (use). bus. Firewood sale cords. Lumber sale Mit. Poles, telegraph buse. Posts, fence sale). Railroad sleepers, Wooden Goods.	4,019 000 008 2,275 261 571 150 041 440 00 1,465 625 5,180	\$1,55, 901, 100, 100, 100, 100, 100, 100, 100
Products.  Animal Products.  Calf skins. Candles use. lbs. Hides, cords Wool, saxony lbs. Wool; other than merino or Saxony, lbs.  Cothing, New Dework, etc. Carpeting, rag sale, yds. Indey Products. Butter (sale, lbs. (use), lbs. Cream. gals. Froat Products.  Canned fruit (use), lbs.	64 66 14 664 4 15 15 101 129,290 1,658	\$2,745 \$2,745 33 50 2,640 3 \$57,050 2,555 1,180 102 22,817 8445 247	Town of Clarksburg.  Poultry Products.  Eggs. doz. Feathers. bus. Manure, hen and bird bus. Poultry, dressed ; chickens. lbs. Poultry, dressed ; turkeys. lbs. Wood Products. Ashes (use). bus. Firewood sale cords. Lumber sale Mit. Poles, telegraph buse. Posts, fence sale). Railroad sleepers, Wooden Goods.	4,019 53 53 2,276 55 261 571 150 541 440 50 1,465 625 5,180	\$1,55, 901, 100, 100, 100, 100, 100, 100, 100
COUNTY  Products.  Animal Products. Cardiskins. Cardise use lbs. Cardise use lbs. Manue. cords Wool. Saxony lbs. Wool. other than merino of Saxony. lbs.  Cothing, Needle-vork, etc. Carpetine, rag sale, yds. Inicy Products. Butter (sale, lbs. (use), lbs. Cream. gals. Milk, sals.  Frod Products. Canned fruit (use), lbs. Catsup (use), lbs. Catsup (use), gts.	64 664 4 4 15 288 101 129,290 1,658 51	\$2,745 \$2,745 33 2,649 2,649 3 \$57 \$7 \$1,183 102 22,817 \$445 247	Town of Clarksburg.  Poultry Products.  Eggs. doz. Feathers. lbs. Manure, hen and bird bu. Poultry, dressed ; chickens, lbs. Poultry, dressed ; gesse. lbs. Poultry, dressed ; turkeys. lbs.  Wood Products.  Ashes (use), bu. Fence rails use), cords (lbs. cords (lbs. cords) (lbs.	4,019 000 008 2,275 261 571 150 041 440 00 1,465 625 5,180	\$1,550 100 100 444 445 146 147 1466 1566 157 157 157 157 157 157 157 157
Products.  Animal Products.  Calf skins.  Calf skins.  Candles use lbs.  Hides, lss.  Manue, cords  Wood: other than merino or Saxony, lbs.  Cothing, Needle-work, etc.  Carpeting, rag sale, yds.  Dairy Products.  Butter (sale, lbs.  (use), lbs.  Cream, gals.  Milk, gals.  Front Products.  Canned fruit (use), lbs.  Catsup (use), lbs.  Catsup (use), lbs.  Catsup (use), lbs.  Cothing (use), lbs.	64 66 14 664 4 15 19,656 4,683 101 129,290	\$2,745 \$2,745 \$3 \$50 \$2,649 \$2,555 \$7 \$27,050 \$27,050 \$27,050 \$245 \$445 \$445 \$445	Town of Clarksburg.  Poultry Products.  Eggs. doz. Feathers. bus. Manure, hen and bird bus. Poultry, dressed ; chickens. lbs. Poultry, dressed ; turkeys. lbs. Wood Products. Ashes (use). bus. Firewood sale cords. Lumber sale Mit. Poles, telegraph buse. Posts, fence sale). Railroad sleepers, Wooden Goods.	4,019 000 008 2,275 261 571 150 041 440 00 1,465 625 5,180	\$1,550 100 100 444 445 146 147 1466 1566 157 157 157 157 157 157 157 157
Products.  Animal Products.  Calf skins. Cardles use lbs. Hides, cords Wool, Saxony lbs. Wool's other than merino or Saxony. lbs.  Cathing, Needle-vork, etc. Carpeting, rag sale, yds.  Indey Products. Butter (sale, lbs. cuse), lbs. Gream. gals. gals. Food Products. Canned fruit (use), lbs. Catsup (use), qts. Dried fruit (use), lbs. Catsup (use), qts. Dried fruit (use), lbs. Cee, tons	64 64 66 14 664 4 15 288 101 129,290 1,658 31 80 25	\$2,745 \$2,745 93 50 2,640 2 8 \$50 2,640 1,185 1,185 1,185 1,22 22,817 8445 247 50	Town of Clarksburg.  Poultry Products.  Eggs. doz. Feathers. lbs. Manure, hen and bird bu. Poultry, dressed ; chickens, lbs. Poultry, dressed ; gesse. lbs. Poultry, dressed ; turkeys. lbs.  Wood Products.  Ashes (use), bu. Fence rails use), cords (lbs. cords (lbs. cords) (lbs.	4,019 03 038 2,276 05 261 571 150 041 440 440 1,050 1,465 625 5,180	\$1,55, 200 100 444 445 445 445 455 1457 1550 1550 1550 1550 1550 1550 1550 15
Products.  Animal Products.  Calf skins. Candles use los. Hos. Hides, los. Manute, cords Wool: other than merino or Saxony, lbs.  Conthing, Needlework, etc. Carpeting, ray sale, yds.  Inter (sale, lbs. Cream, gals, Milk, gals.  Frond Products.  Canned fruit (use), lbs. Catsup (use), qts. Dried fruit (use), lbs. Catsup (use), lbs. Ceten, lbs. Catsup (use), gts. Dried fruit (use), lbs. Ceten, lbs. Catsup (use), gts. Dried fruit (use), lbs. Ceten, lbs. Catsup (use), gts. Dried fruit (use), lbs. Ceten, lbs. Ceten, lbs. Catsup (use), gts. Dried fruit (use), lbs. Ceten,	64 64 66 14 664 4 15 288 101 129,290 1,658 31 80 25 38 200	\$2,745 \$2,745 \$3 \$50 2,640 2 3 \$57 57 \$27,050 2,555 1,105 227,517 \$445 247 4 4 5 50 35	Town of Clarksburg.  Poultry Products.  Eggs. doz. Feathers. bis. Manure, hen and bird bu. Poultry, dressed ; chickens, lis. Poultry, dressed ; gesse. lis. Poultry, dressed ; turkeys. lis. Wood Products.  Ashes (use), bu. Fence rails use), cords (use), bu. Fence rails use), With Poles, telegraph Posts, fence sale), use), Railroad sleepers, wooden Goods.  Axe handles (sale), cother Products.  Soft soap (use), bbls.	4,019 03 038 2,276 255 261 571 1,50 034 1,440 00 1,465 625 5,180	\$1,555, 2001
Products.  Animal Products.  Carlf skins. Candles use lbs.  Manue. cords Wool. saxony lbs. Wool: other than merino or Saxony. lbs.  Cathing, Needle-work, etc. Carpeting rag sale, yds.  Inviry Products.  Butter (sale. lbs.  Cream. gals. Milk, gals.  Froad Products.  Canned fruit (use), lbs. Catsup (use), qts. Dried fruit (use), lbs. Lee, tons Maple molasses (use), gals. Maple sugar (use), lbs.	64 66 14 664 4 15 288 10,656 4,683 101 129,290 1,658 31 80 25 38 200	\$2,745 \$2,745 93 50 2,640 2 8 \$50 2,640 1,185 1,185 1,185 1,22 22,817 8445 247 50	Town of Clarksburg.  Poultry Products.  Eggs doz. Feathers	4,019 03 038 2,276 255 261 571 1,50 034 1,440 00 1,465 625 5,180	\$1,555, 2001
COUNTY  Products.  Animal Products.  Call skins.  Candles use. Ibs. Hides,	64 64 66 14 664 4 15 15 10 10 12 2 10 12 2 10 12 2 10 1 1 1 1 1	\$2,745 \$2,745 33 50 2,640 2,640 57 57 57 57 57 57 544 560 22,817 544 545 247 4 560 25 20 21 21 21 21 21 21 21 21 21 21	Town of Clarksburg.  Poultry Products.  Eggs. doz. Feathers. bis. Manure, hen and bird bu. Poultry, dressed ; chickens, lis. Poultry, dressed ; gesse. lis. Poultry, dressed ; turkeys. lis. Wood Products.  Ashes (use), bu. Fence rails use), cords (use), bu. Fence rails use), With Poles, telegraph Posts, fence sale), use), Railroad sleepers, wooden Goods.  Axe handles (sale), cother Products.  Soft soap (use), bbls.	4,019 503 505 2273 55 261 571 150 541 440 40 1,050 1,465 625 5,180 200	\$1,55, 100 100 100 100 100 100 100 100 100 10
Products.  Animal Products.  Call skins. Candles use lbs. Hides, cords Wool. Saxony lbs. Wool' other than merino or Saxony.  Cothing, Needle-work, etc. Carpeting, rag sale, yds.  Puica Products. Butter (sale, lbs. Cream, gals. Milk, gals.  Frod Products.  Canned fruit (use), lbs. Catsup (use), qts. Dried fruit (use), lbs. (ce, tons Maple sugar (use), gals. Maple sugar (use), lbs. (ce, tons Maple sugar (use), lbs. Pickles sale), bbls. Vinegar (sale), bbls. Vinegar (sale), gals. Vinegar (sale), bbls. Vinegar (sale), gals.	64 66 14 664 4 15 288 101 129,290 14 18 2 2 5 2 3 200 2 5 2 2 0	\$2,745 \$2,745 33 50 2,640 2,640 2,555 1,183	Town of Clarksburg.  Poultry Products.  Eggs. doz. Feathers. bys. Manure, hen and bird bu. Poultry, dressed ; chickens, liss. Poultry, dressed ; gesse. liss. Poultry, dressed ; turkeys.  Wood Products.  Ashes (use), bu. Fence rails use), cords. Lumber sale , whit. Poles, telegraph Posts, fence sale), use; Railroad sleepers, worden Goods.  Axe handles (sale, bu. Cirial's.  Corn, Indian bu. pop bu.	4,019 000 008 2,275 255 261 571 150 041 440 00 11,255 625 5,180 200	\$1,555, 2001
COUNTY  Products.  Animal Products.  Call skins.  Candles use. Ibs. Hides,	64 64 66 14 664 4 15 15 10 10 12 2 10 12 2 10 12 2 10 1 1 1 1 1	\$2,745 \$2,745 33 50 2,640 2,640 57 57 57 57 57 57 544 560 22,817 544 545 247 4 560 25 20 21 21 21 21 21 21 21 21 21 21	Town of Clarksburg.  Poultry Products.  Eggs	4,019 53 53 2,275 55 261 571 150 541 440 50 1,465 625 5,180 200 18	\$1,55, (95) (10) (44) (44) (44) (47) (47) (47) (47) (47
Products.  Animal Products. Call skins. Candles use his. Hides, cords Wool, Saxony his. Wool: other than merino or Saxony. Cothing, Needle-work, etc. Carpetine, rag sale, yds.  Duing Products. Butter (sale, his. Cream, gals. Milk, gals.  Frond Products. Canned fruit (use), his. Catsup (use), his. Cet, tons Maple molsses (use), gals. Maple sugar (use), his. (use), hids. (use), bids. (use), gals. (use), sale, gals.	64 66 14 664 4 15 15 1658 101 129,290 14 15 20 31 15 20 319	\$2,745 03 2,649 2,649 2,649 2,649 1,183 1,183 1,183 227,817 8445 2447 4 4 50 38 38 14 24 24 4 4 4 4 4 6 6 6 6 6 6 7 8 8 8 8 8 8 8 8 8 8 8 8 8	Town of Clarksburg.  Poultry Products.  Eggs. doz. Feathers. bys. Manure, hen and bird bu. Poultry, dressed ; chickens, liss. Poultry, dressed ; gesse. liss. Poultry, dressed ; turkeys.  Wood Products.  Ashes (use), bu. Fence rails use), cords. Lumber sale , whit. Poles, telegraph Posts, fence sale), use; Railroad sleepers, worden Goods.  Axe handles (sale, bu. Cirial's.  Corn, Indian bu. pop bu.	4,019 000 008 2,275 255 261 571 150 041 440 00 11,255 625 5,180 200	\$1,55, (95) (10) (44) (44) (44) (47) (47) (47) (47) (47
Products.  Animal Products.  Calf skins. Cardles use lbs. Hides, cords Wool, Saxony lbs. Wool' other than merino or Saxony. lbs.  Cathing, Needle-vork, etc. Carpetine, rag sale, yds.  Iniey Products. Butter (sale, lbs. (use), lbs. Cream gals. Milk, gals.  Food Products. Canned fruit (use), lbs. Catsup (use), qts. Dried fruit (use), lbs. (ce, tons Maple sugar (use), gals. Milk (use), bids. Pickles sale), bids. Vinegar (use), bids. Vinegar (use), gals.	64 66 14 664 4 15 288 101 129,290 14 8 200 219	\$2,745 \$2,745 \$3 \$50 2,640 2 2 \$3 \$57 \$47 \$445 247 \$445 247 \$445 247 \$445 247 \$445 247 \$445 247 \$445 247 \$445 247 \$445 247 \$445 247 \$445 247 \$445 247 \$445 \$45 \$	Town of Clarksburg.  Poultry Products.  Eggs	4,019 53 53 2,275 55 261 571 150 541 440 50 1,465 625 5,180 200 18	\$1,55, 100 100 100 100 100 100 100 100 100 10
Products.  Animal Products.  Carlf skins.  Carlf skins.  Carlf skins.  Cardiles use liss.  Mannie.  Wool. Saxony liss.  Wool. Saxony liss.  Wool. other than merino or Saxony.  Cathing, Needle-work, etc.  Carpeting, rag sale, yds.  Iniry Products.  Butter (sale, liss.  Cream. gals.  Milk, gals.  Frond Products.  Canned fruit (use), liss.  Catsup (use), qts.  Dried fruit (use), los.  Ice, tons  Maple molasses (use), gals.  Maple sugar (use), liss.  (use), bids.  Vinegar (sale, bids.  (use), gals.  Liquors and Beterages.  Cider (sale), gals.	64 66 14 664 4 15 288 10,656 4,683 101 129,290 1.658 200 25 38 200 319 3,934	\$2,745 \$2,745 \$3 \$50 2,649 2 3 \$57 \$7 \$27,050 2,555 1,156 22,517 \$445 247 \$445 29 9 9 4 4 4 5 6 6 6 6 7 8 8 8 8 8 8 8 8 8 8 8 8 8	Town of Clarksburg.  Poultry Products.  Eggs	4,019 000 003 2,2776 05 261 571 150 041 440 00 1,405 1,405 625 5,180 200 18 524 12 558 120	\$1,55, 100 to 10
Products.  Animal Products.  Calf skins. Candles use lbs. Hides, cords Wool, Saxony lbs. Wool' other than merino or Saxony.  Cathing, Needle-work, etc. Carpetine, rag sale, yds.  Inicy Products. Butter (sale, lbs. (use), lbs. Cream gals. Milk, gals.  Cannel fruit (use), lbs. Catsup (use), qts. Dried fruit (use), lbs. (catsup (use), qts. Dried fruit (use), lbs. (catsup (use), gals. Maple sugar (use), gals. Pickles sale), bids. Vinegar (use), bids. Vinegar (use), gals.  Vinegar (use), gals.  Vinegar (use), gals.	64 66 14 664 4 15 288 101 129,290 14 8 200 219	\$2,745 \$2,745 \$3 \$50 2,640 2 2 \$3 \$57 \$47 \$445 247 \$445 247 \$445 247 \$445 247 \$445 247 \$445 247 \$445 247 \$445 247 \$445 247 \$445 247 \$445 247 \$445 247 \$445 \$45 \$	Town of Clarksburg.  Poultry Products.  Eggs	4,019 53 53 2,275 55 261 571 150 541 440 50 1,465 625 5,180 200 18	\$1,55, 901, 100, 100, 100, 100, 100, 100, 100

COUNTY OF BERKSHIRE. TOWN OF CLARKSBURG—Concluded.

PRODUCTS AND PROP	ERTY.	Quantity	Value	PRODUCTS AND PROPERTY.	Quantity	Valu
Fruits, Berries, and No	its — Con.			Buildings — Con.	1	
herries,	. bu.	1	<b>\$</b> 3 '	Granaries,	5	\$2
nerries,	. bu.	78	56	Hen-houses,	9	3
rab-apples.	. lbs.	50	90	Outbuildings,	3	- 3
rapes luckleberries	. qts.	20	2	Sheds,	5	5
	, bu.	71	68	Shops,	5	9
lums,	. hu.	25	39	Other buildings,	.,	2
aspherries	. qts.	20	2	other sundings,		_
·	•			Machines, Implements, etc.		\$8,1
Hay, Straw, and Fe	dder.		\$19,127	Carts, wagons, harnesses, etc.,	_	5,8
lay, elover	. tons	$25^{1}_{2}$	455	Cultivators,	19	
English	. tons	549	9,518	Harrows,	43	2
meadow	. tons	$427_{-2}$	6,163	Hay cutters,	16	
millet	. tons	6	120	Hay tedders,	7	2
not classified, .	. tons	27	301	llorse rakes	19	13
traw	. tons	27	287	Implements		
odder, barley	. tons	37	388	Mowing machines,	19	7
corn	. tons	$127^{4}_{2}$	600	Plows	62	1 2
dry	. tons	$59^{1}_{4}$	.578	Other machines,	-	
out	. tons	$591_4$	588	In an a dia distance to	ĺ	010
aslin,	tons	2	30	Domestic Animals, etc.		\$19,4
eets for stock),	. bu.	300	60	Bulls,	8	1
urnips (for stock), .	. bu.	180	36	Calves,	53	:
			1	Colts	10	1
Meats and Gam	r.		\$3,269	Dogs,	23	1
eef	. lbs.	22,218	1,537	Ducks,	16	
ork,	. lbs.	22,145	1,346	Heifers,	37	7
eal,	. lbs.	6,440	386	Hens and chickens,	1,671	1
				Hogs,	41	-
l'egetubles.			\$4,239	llorses,	65	6,-
eans,	, bu.	$21_{-2}$	44	Lambs,	6	
string and shell	. bu.	15	20	Milch cows,	255	8,
ect greens,	. bu.	4	4	Pigs,	59	
ects, table	. bu. /		5	Sheep: other than merino or		
	b'nch's i	200	10	Saxony,	1	
abbage,	. heads	400	20	Steers,	11	3
arrots	. bu.	30	12	Turkeys,	27	١.
orn, green	. bu.	410	229	Other animals,	_	:
ucumbers,	. bu.	24	32	Fruit Trees and Vines.	1	\$6,
orse radish,	. lbs.	25	2	Fruit Trees and Tines.		1
ettuce,	. heads	150	7	Apple,	2,011	5,
nions,	. bu.	2	.2	Cherry,	68	
ease,	. bu.	>	S	Crab-apple,	. 50	
green	. bu.	20	30	Peach,	6	
otatoes,	. bn.	5,894	2,858	Pear,	178	
umpkin≤,	. lbs.	127,100	160	Plum,	82	1 :
hubarb,	. lbs.	1,200	27	Quince,	12	1
quashes,	. Ibs.	5,560	110	Grape vines,	. 55	
omatoes,	. bu.	, 5	5			i
urnips, table	. bu.	110	47			
ot classified		-	610	Aggregates.		
Property.				Products.		\$67,
rioperty.				Animal products,		2,
Land.	acres	8,5461	\$168,752	Clothing, needle-work, etc.,		٠,,
Cultivated				Dairy products,		27,0
ay (used for), .	. acres	1,059	61,941	Food products,		,
rincipal crops (used for	r), acres	173	10,424	Liquors and beverages,		
arket gardens,	. acres	412	450	Poultry products,		1,
rehards,	. acres	ā	195	Wood products,		7,
ther cultivated, .	. acres	$45^{3}_{4}$	1,795	Wooden goods,		.,
Uncultivated:				Other products,	:	
ermanent pasture, .	. acres	1,9227	38,529	Cereals,		€
ther unimproved, –	. acres	367 1	2,25	Fruits, berries, and nuts, .		8
nimprovat le,	. acres	55	(c. ;	Hay, straw, and fodder,		19,1
Woodland:				Meats and game,		3,:
ver 30 years' growth,	. acres	74::	20,188	Vegetables,		4,2
f 30 years or less,	. acres	1,046	13,336	•		
ot classified	acres	3,1241.	19,308	Property.		÷266,8
		1		Land		165,7
Buildings.			≃n3,625	Buildings.		03,6
welling-houses, .		. 66	39,025	Machines, implements, etc.,		8,1
arns		67	21.925	Domestic animals, etc.,		19,4
	•	3	700	Fruit trees and vines,		6,
arriage-houses,						

## COUNTY OF BERKSHIRE. TOWN OF DALTON.

Products.	Animal Products — Con.	
Animal Products, Beeswax (sale), lbs, Carr skins,	. \$11,666   Candles (use), lbs. 242 Hides	\$44 351 3

COUNTY OF BERKSHIRE. TOWN OF DALTON -- Continued.

Problems and Product	١.	Quantity	Value	Property AND Property	:17	Quantity	Value
Anima' Products - Con	11.			Fruits, Rervies, and Nat	s Con,		
	cords	2,916	810,336	Melons,		200	81
Pelts,		-11	23		. hu.	121	121
Wool, mermo	lbs.	150 50	42 15	Plums,	, bu.	23	
Wool, Saxony	(1)5,	. 21.1	1.)		. qts.	5.16 Suo	4
or Saxony 1	lhs.	1.017	738	renamental	. 415.	,,,,,,,	-+
				Hay, Stran, and Foo	der.		802,02
Dairy Products.			832,405	Hay, clover	. tons	37	10
Butter (sale , )	11.~.	20,730	5,622	English	. Tous	1,643	1011
user	lbs.	10,073	2,615		. lons	121	1,20
Cresum		500 749,731	124 23,744	millet not classified, .	. tons	62	-1 57
		1.11	200177		tons	1615	1,5
Find Products.			82,380	Fodder, barley	tons	8	7
Canned fruit (sale), 1	llin.	50	20		. tons	895	4,21
11801,	ibs.	4,146	946	dry	, tons , tons	18	25
Dried fruit (use), !	lhs.	2200	31	rve.	tons	. 5	T
lce,	tons	628 27	817 27	Beets (for stock),	hu.	580	1.5
(use), . 1	gals.	191	191	Turnips (for stock), .	. bir.	845	7
Maple sugar (use), i	ih	910	9	Meats and Game.			O10.00
	bbls.	- ::	24			1	\$10,00
Vinegar (sale),	gals. gals.	700	140 175		. Ilia. . Ilia.	81,525 10,000	5,25 70
(Her. / )			14.7		. ths.	47,370	2,54
Greenhouse Products.			\$100		ths.	21,942	1, 80
lants, flowering and other		_	100	15			
				Vigetables.			\$5,13
Hothous and Hothed Prod	lurts.		\$26		b'nch's		
'abbage plants,		9,900	25		. hm.	19	-1
l'omato plants		12	1		. bu. . bu.	41	1
Liquors and Bererages			81,433	Cabbage,	. heads	7,500	25
				Carrets,	bu.	59	
'ider (sale ,	gals.	14,383 8,965	803	Corn, green	bu.	231	17
'ider, boiled (sale),	gatis.	100	451 70	Cucumbers,	. bu. /	200	
(use),	gals.	60			heads	130	
Wine (use), $\dots$	gals.	105	62		bii.	ā	
Poultry Products.			0.1 991		. hu. . hu.	3 13	-2
Eggs	Log	12,193	84,774		bu.	5,518	2,79
fanev	loz.	30		Pumpkins,		265,200	26
fancy	Dr.	45	· 40 · 25		. lbs.	6,760	13
Manure, hen and bird )	bu.	908	303		. bu. . bu.	309	16
'oultry, dressed ; chickens, 1	llis.	4,492 147	924.,	Not classified,	011.	101107	1,17
'oultry, dress d geese, . ! 'oultry, dressed : turkeys, . !	bs.	1,011	203				7,11
oultry, dressed other than		1,111	2017	-			
chickens, geese, and tur-				Property.		L	
keys,	ns.	193	34	Land.	acres	11,1225	3250.40
Wood Products.			\$10,120	Cultivated:			
	bu.	793	185		acres	1,8521	90,38
Ashes (use),	cords	25	148	Principal crops (used for),	aeres	3897 67	233,67
Gence rails (lise),		[0a	10	Orchards,	acres	11	3,31
Grewood (sale),		1,349	4,270	vaner cunivated, , ,	acres	1.	111
amber (sale),	ords Wift.	573 2902 y	2,399 2,837	Uncultivated:			
amazinett i control in a control of the control of		19%	2.8 %	Permanent pasture	acres	5,822 5	
tuset,	м п.			Other wains ward	acres		91
Hsel,	м п.	330	15	Peter diffinition of the control of		115	15
Posts, fence (use),	M II.		45	Unimprovable,	acres		-
Posts, fence (use),		330	\$136	Unimprovable, Mines, quarries, pits, etc.,		1	
Posts, fence (use), Other Products. Soft soap (use),	bbls.	241	\$136 126	Woodland:	acres	1	
Posts, fence (use), Other Products. Soft soap (use),	bbls.	330	\$136 126	Woodland: Over 30 years' growth,	aeres	7.01	
Posts, fence (use), Other Products. Soft soap (use),	bbls.	241	\$136 126 10	Mines, quarries, pits, etc.,  Woodland: Over 30 years' growth, Of 30 years or less,	aeres aeres	1	
Corrals.	bbls.	24 <sup>1</sup> 1 100	\$136 \$136 126 10 \$4,199	Mines, quarries, pits, etc., Woodland: Over 30 years' growth, Of 30 years or less, From seeds or transplanted	acres	7.01	48,45
Costs, fence (use),  Other Products,  Soft soap cuse), !  Cobacco, !  Cervals,  Barley, !  Suckwheat, !	bbls. bs. in.	247 100 171 172	\$136 126 10 84,199 125 119	Mines, quarries, pits, etc., Woodland: Over 30 years growth, Of 30 years or less, From seeds or transplanted seedlings,	aeres aeres	780 ( 4,68) ( 6 mai	48,4a 2, 6
118c)   2   2   2   2   2   2   2   2   2	bbls. bs. in.	330 241 <sub>1</sub> 100 171 172 5,098	\$136 126 10 84,199 125 119 1,648	Mines, quarries, pits, etc., Woodland: Over 30 years' growth, Of 30 years or less, From seeds or transplanted	acres	780 ( 4,68) ( 6 mai	48,4a 2, 6
Costs, fence (use),  Other Products.  Soft soap (use),	bbls. bbs. in. in. in. in.	330 - 24 <sup>1</sup> 3 100 171 172 5,098 50	\$136 126 10 84,199 125 119 1,648 64	Mines, quarries, pits, etc., Woodland! Over 30 years' growth, Of 30 years or less, From seeds or transplanted seedlings, Buildings. Dwelling-houses,	acres	7500 ( 458) ( 550) ( 550) ( 50) (	48,45 2, 6 416 022 97,66
118c),   2   20sts, fence (use),       Other Products,       Soft soap (use)         Fobacco         Cercals,       Surley,         (uck wheat,           (orn, Indian         (orn, Indian         (other Products)       (use, wheat,         (use),       (use),   (use),     (use),   (use),   (use),     (use),   (use),   (use),     (use),   (use),   (use),     (use),   (use),   (use),   (use),     (use),   (use),   (use),   (use),     (use),   (use),   (use),   (use),     (use),   (use),   (use),   (use),     (use),   (use),   (use),   (use),     (use),   (use),   (use),   (use),     (use),   (use),   (use),   (use),     (use),   (use),   (use),   (use),     (use),   (use),   (use),   (use),     (use),   (use),   (use),   (use),     (use),   (use),   (use),     (use),   (use),   (use),   (use),     (use),   (use),   (use),   (use),     (use),   (use),   (use),   (use),     (use),   (use),   (use),   (use),     (use),   (use),   (use),   (use),     (use),   (use),   (use),   (use),     (use),   (use),   (use),   (use),     (use),   (use),   (use),   (use),     (use),   (use),   (use),   (use),     (use),   (use),   (use),   (use),     (use),   (use),   (use),   (use),     (use),   (use),   (use),     (use),   (use),   (use),   (use),     (use),   (use),   (use),   (use),     (use),   (use),   (use),   (use),     (use),   (use),   (use),   (use),     (use),   (use),   (use),   (use),     (use),   (use),   (use),   (use),     (use),   (use),   (use),     (use),   (use),   (use),   (use),   (use),     (use),   (use),   (use),   (use),     (use),   (use),   (use),   (use),     (use),   (use),   (use),   (use),     (use),   (use),   (use),   (use),     (use),   (use),   (use),   (use),   (use),     (use),   (use),   (use),   (use),   (use),     (use),   (use),   (use),   (use),   (use),   (use),     (use),   (use),   (use),   (use),   (use),   (use),   (use),   (use),   (use),   (use),   (use),	bbls. dis. dis. dis. dis. dis. dis. dis. di	24 <sup>1</sup> <sub>3</sub> 100 171 172 5,098 50 4,708	\$136 126 10 84,199 125 119 1,648 64 1,956	Mines, quarries, pits, etc., Woodland: Over 30 years growth, Of 30 years or less. From seeds or transplanted seedlings, Buildings. Dwelling-houses, Barns.	acres	7867   4,687   4,687   7666   117	48,45 2, 6 316 022 97,56 42,19
(18c),	bbls. bbs. in. in. in. in.	330 - 24 <sup>1</sup> 3 100 171 172 5,098 50	\$136 126 10 84,199 125 119 1,648 64	Mines, quarries, pits, etc., Woodland: Over 30 years' growth, Of 30 years or less, From seeds or transplanted seedlings, Buildings, Dwelling-houses, Barns, Carriage-houses,	acres	750 (1505) 1505 (1505) 1505 (1505) 1505 (1505)	48,45 2, 65 816 022 97,56 42,19 2,50
(18c),	bbls. des. des. des. des. des. des. des. de	24 <sup>1</sup> <sub>3</sub> 100 171 172 5,098 50 4,708	\$136 126 10 84,199 125 119 1,648 64 1,956	Mines, quarries, pits, etc., Woodland: Over 30 years' growth, Of 30 years or less. From seeds or transplanted seedlings,  Buildings. Dwelling-houses, Garriage-houses, Granaries,	acres	7867   4,687   4,687   7666   117	48,45 2, 65 816 022 97,565 42,19 2,50 1,06
Costs, fence (use), Other Products. Soft soap (use),	bbls. da. du. du. du. du. du. du. du. du. du. du	24 <sup>1</sup> <sub>1</sub> 100 174 172 5,028 50 4,708 423	\$136 126 10 84,109 125 119 1,648 64 1,956 288	Mines, quarries, pits, etc., Woodland: Over 30 years' growth, Of 30 years or less, From seeds or transplanted seedlings, Buildings, Dwelling-houses, Barns, Carriage-houses,	acres	750 (1505) 1505 (1505) 1505 (1505) 1505 (1505)	48,45 2, 65 816 022 97,95 42,19 2,50 1,06 2,02 3 (
(18c)	bbls. bbs. bbs. bbs. bbs. bbs. bbs. bbs.	241 100 174 172 5,098 4,708 423 10,620 290	\$136 126 10 \$4,199 1,648 63 1,956 288 \$2,032 1,548 32	Mines, quarries, pits, etc., Woodland: Over 30 years growth, Of 30 years or less. From seeds or transplanted seedlings,  Buildings. Dwelling-houses, Barns. Carriage-houses, Granaries, Granaries, Granaries, Hen-houses, Hog houses,	acres	750 (1 4.85)	48,45 2, 65 816 022 97,956 42,19 2,509 1,06 2,02 300 73
Clist	bbls	244 100 171 172 5,088 50 4,708 423 10,620 290 5	\$136 126 10 \$4,199 125 119 1,648 63 4,956 288 \$2,002 1,548 32 10	Mines, quarries, pits, etc., Woodland: Over 30 years) growth, Of 30 years or less, From seeds or transplanted seedlings, Buildings, Dwelling-houses, Barns, Carriage-houses, Granaries, Grist and saw mills, Hen-houses, Hog houses, Lee houses,	acres	1 7800 1 4380 1	48, fo 2, 65 816 (22) 97,956 42,19 2,500 1,065 2,02 75 1,49
(18c)	bbls. bs.  ou.  ou.  ou.  ou.  ou.  ou.  ou.  o	241 100 174 172 5,098 4,708 423 10,620 290	\$136 126 10 \$4,199 1,648 63 1,956 288 \$2,032 1,548 32	Mines, quarries, pits, etc., Woodland: Over 30 years growth, Of 30 years or less. From seeds or transplanted seedlings,  Buildings. Dwelling-houses, Barns. Carriage-houses, Granaries, Granaries, Granaries, Hen-houses, Hog houses,	aeres aeres aeres aeres	750 (1 4.85)	22,420 48,450 2,65 816 022 97,956 42,19 2,750 1,06 2,02 7,37 1,49 2,620 622

COUNTY OF BERKSHIRE. TOWN OF DALTON—Concluded.

PRODUCTS AND PROPERTY.	Quantity	Value	PRODUCTS AND PROPERTY. Quanti	ty Value
Machines, Implements, etc.		815,161	Fruit Trees and Vines.	. \$13,420
Carts, wagons, harnesses, etc.,	_	9,598	Apple 5,814	10.641
Cultivators.	36	175	Butternut	7:
Feed cutters.	10	107	Cherry, 12	
Harrows,	54	453	Chestnut,	
Hay cutters.	98	132	Crab-apple	6
Horse hoes.	16	65	Peach. 4	
Horse rakes.	28	528	Pear. 492	
Implements,		816	Plum,	
Manure spreaders.	4	310	Grape vines,	
Mowing machines,	31	933		
Plows,	67	455		
Seed sowers.	- 1	105	A	
Other machines.		1,481	Aggregates.	
ither machines		1,111	Products.	\$118,07
			Animal products,	. 11.666
Domestic Animals, etc.		544,849		32,403
Bulls.	25	583	Food products,	. 2,380
	142	937	Greenhouse products	. 10
	31	5.020	Hothouse and hothed products,	. 20
'olts,	30	285		. 1.43
Dogs	150	125	Poultry products	4.77
Ducks,	130	63		. 10,120
teese.	96		Other products,	. 136
Icifers,		1.745	Cereals, , , , ,	4,199
Hens and chickens	2,485	1,751		2,032
Hogs,	133	2,766		. 32,92
Horses,	127	11,625	Meats and game,	. 10,39
Launles,	70	221 .		5,48
Milch cows, , , ,	350	12,123	regionales	
Exen		625	Property.	\$484,050
Pigs	1,872	3,664	7	
Sheep: other than merino or			Land.	250,403
Saxony,	423	1.486		. 160,223
Steers,	25		Machines, implements, etc.,	15,16
furkeys,	167	245		. 44,849
Other animals,	-	995	Fruit trees and vines,	. 13,42

## COUNTY OF BERKSHIRE. TOWN OF EGREMONT.

			Liquors and Beverages - Con.	1	
Animal Products.		813,322	Cider, boiled (use) gals	45	\$20
Calf skins,	1	1	Wine (use) gals.	5	5
Candles (use),	64	7	Double to Double		\$5,723
Honey,	310		Poultry Products.		- /
Manure, cords	3,433	12,616	Eggs, doz.	17,132 12	3,816
Pelts	13	14	fancy doz.	150	50
Wool, merino lbs.	218	43	Manure, hen and bird . bu.	1,477	697
Wool: other than merino or Saxony, lbs.	2.104	551	Poultry, dressed : chickens, lbs.	4,033	902
or maxing,	2,1111		Poultry, dressed geese lbs. Poultry, dressed turkeys, lbs.	175 880	26 157
Clothing, Needle-work, etc.		\$72	Poultry, dressed other than		101
Carpeting, rag (sale), . vds.	600	72	chickens, geese, and tur-		
			keys, lbs.	330	63
Dairy Products.		\$38,789			5.4.100
Butter (sale), lbs.	47,777	11,673	Wood Products.		\$4,132
(use), lbs. Cheese (use), lbs.	15,459 100	3,828	Ashes (sale), bu.	20	5 479
Milk, gals.	239,560	23,278	(larcoat (sale), bu.	1,202	98
	,		Fence rails (use),	50	5
Food Products.		\$1,958	Firewood (sale), cords	147	430
Canned fruit (use), lbs.	7,616	1,473	(use), cords	976 213	2,536 30
Catsup (use), qts.	132	16	Lumber (sale), M ft.	251	430
Dried fruit (use), lbs. Horse radish, grated (use), bot's	102	10	Posts, fence (sale),	100 ~	10
Ice, tons	140	200	(use),	540	69 40
Maple molasses (sale), . gals.	15	19 15	Railroad sleepers,	100	40
(use), . gals. Pickles (use), bbls.	15 43,	15 24	Tr. I (Yes I)		\$24
Vinegar (sale), gals.	432	78	Wooden Goods.		*
(use), gals.	651	130	Axe handles (sale),	15	15
Hothouse and Hothed Products.		82	(use),	''	
		g- 0	Other Products.	11	\$175
Tomato plants,	18	2		1	2
Liquors and Beverages.		\$817	Liniment (use), bot's Seeds, grass bu.	4	10
Cider (sale), gals.	10,850	343	Secus, grass bbls.	514	26
(use), gals.	10,168	443	Tobacco, lbs.	1,100	137

# AGRICULTURAL PRODUCTS AND PROPERTY—Continued. COUNTY OF BERKSHIRE. TOWN OF EGREMONT—Continued.

	_					
PRODUCTS AND PROPERT	ry.	Quantity	Value	Products and Property.	Quantity	Value
Cervals.	-	- :	\$16,007	 Buildings.		×190,762
Buckwheat,	bu.	1,702	889	Dwelling-houses,	111	103,250
	bu.	17,720	5,605	Barns,	1.32	60,302
	hu.	17	1.5	Carriage-houses,	49	14,100
		17,485	6,996	Granaries	T .	800
	hu.	1,058	2,497	Hen-houses,		485
Wheat,.	bu.	35	35	Hog-houses,	11	1,275 1,235
Fruits, Berries, and No	nto 1		82,798	Outbuildings,	30	1,875
				Sheds,	71	7,855
	bu.	14,034	1,727	Shops	4	1,100
	qts.	140	9 9	Stables	- 5	350
	bu.		139	Storehouses,	:3	160
	lbs.	40	1	Other buildings,	-	3,005
	bu.	12	- 41			
Currants,	qts.	306	25	Machines, Implements, etc.		829,543
Grapes,	bu, (	18	17	Carts, wagons, harnesses, etc.,	-	15,502
	lbs. )	280	23	Cultivators,	87	450
	qts.	426	44	Feed cutters	34	32)
	bn.	392   25	290 26	Harrows,	114	7:55
	bu.	6	- 8 .	Hay cutters,	16	.95
	qts.	328	33	Hay tedders,	15	470
Shellbarks,	bu.	5	6	Horse hoes	31 11	132
Strawberries,	qts.	4,312	439	Horse powers,	66	705 928
	qts.	25	3	Implements,	- 100	1,670
				Mowing machines,	7.6	2,327
Hag, Straw, and Fodd	ler.		\$35,050	Plows.	170	800
Hay, clover	tons	311	2.749	Reaping machines	10	Ton
	tons	1,675	18, 667	Seed sowers	ī	220
	tons	52115	5,806	Threshing machines,	11	602
	tons	13	10	Other machines,	-	3,265
	tons	10	90			
	tons	4161.1 9631.1	5,289 2,119	Domestic Animals, etc.		862,842
	tons	3100.1	2, (19)	Bees (swarms of),	27	97
	bu.	736	120	Bulls,	26	1,102
Turnips (for stock),	bu.	1,665		Calves,	180	2,652
		.,		Colts,	36	4,570
Meats and Game.			\$11,158	Dogs,	21	153
Beef	lbs.	37,555	2,370	Ducks,	. 9	10
	lbs.	1,050	80	Cuinea fowls.	13 26	24 11
	Dis.	73,666	4,420	Heifers,	104	2,6,45
	lbs.	66,181	4,279	liens and chickens,	3,501	1,730
				Hogs.	166	1,607
$\Gamma egetables.$			\$4,637	Horses,	379	19,454
Asparagus,	b'nch's	24	2	Lambs,	400	1,687
Beans,	bu.	66	125	Milch cows,	524	20,490
	bur.	21,	G	Oxen	16	1,230
	bu.	10	3	Pigs,	202 70	1,457   819
Cabbage,	heads	5,310	182	Sheep other than merino or	.00	010
Carrots,	bu. heads	45 10	14 1	Saxony,	644	3,166
Cauliflower,	binch's	350	21	Turkeys.	98	195
Corn, green.	bu.	9	- 1	Other animals	-	130
Cucumbers,	lan. /	3	υ .			
	١.	1,000	7	Fruit Trees and Vines.		\$32,517
	heads	200	4		0.117	
Onions,	bu.	180	193	Apple,	6,017	26,585 27
Pease, green	bu. bu.	19 8,206	25 3,589	Butternut,	40	110
		5,206 553,460 -	430	Cherry,	418	1,242
Pumpkins,	lbs.	705	13	Chestnut,	49	- 51
Tomatoes,	bu.	9	8	Crab-apple,	12	21 54
	bu.	8	2	Hickory,	23	
				Mulberry,	1	3
Property.				Peach,	277	226
Land.	acres	11,4371	\$342,357	Pear	226	2,624 650
Cultivated:				Plum,		6
Hay (used for),		2,4974	92,778	Quince,	102	332
Principal crops (used for),	acres	1.492%	54,991	Shellbark,	5	22
Orchards,	acres	118	5,300	Walnut,	27	52
Other cultivated,	acres	1,634 %	49,763	Grape vines,	229	407
Unaultivated -					1	
	weres	2,915	78,799			
Uncultivated :	acres	130	2,577	Aggregates.		
Permanent pasture,	acres		-1011			
Permanent pasture, Other unimproved,	acres acres	2291,	525	fi. 1		
Permanent pasture, Other unimproved,		$2291_2$	525	Products.		\$134,694
Permanent pasture, Other unimproved, Unimprovable,				Animal products		13,322
Permanent pasture, Other unimproved,	acres	395	21,205	Animal products		13,322
Permanent pasture, Other unimproved, Unimprovable, Woodland: Over 30 years' growth, Of 30 years or less,	acres	905	21,205 33,014	Animal products		18,822 72

COUNTY OF BERKSHIRE. TOWN OF EGREMONT - Concluded.

Products and Property.	-	man —	tity	Value	PRODUCTS AND PROPERTY. Quantity Value
Aggregates—Con. $Products$ —Con.					$\begin{array}{c} \textbf{Aggregates} + \textbf{Con}. \\ P(m/m)_{s} + \textbf{Con}. \end{array}$
Hothouse and hothed products. Liquors and beverages.				\$2 \$17 5,720	Meats and game.         \$11.15           Vegetables.         4.63
Poultry products	:		:	4.102	Property, \$663,02
Wooden goods,				.24	Land,
Other products				175	Buildings,
Cereals.				16,037	Machines, implements, etc.,
Fruits, berries, and nuts,					Domestic animals, etc., 62,84
Hay, straw, and fodder				35,050	Fruit trees and vines,

## COUNTY OF BERKSHIRE. TOWN OF FLORIDA.

Products.			Wooden troods.		
Animal Products.		\$5,879	Axe handles (sale),	2	
alf skins,	7.1	54	(nse <sub>2</sub> ,	17	
andles (use),	172	25	Baskets (sale),	25	
id	1::2	623	(1150),	4	
oney, lb	213	31			
anure, cord			O'her Products.		(8)
elts	150	τ,		8. 28	
ool: other than merino	10.		Soft soap (use), bbl	8. 25	,
or saxony lbs.	1,618	291	Cereals.		81,-
			Barley, bu.	1	Ų.,
Dairy Products.		\$22,297	Bu kwheat, bu		
utter (sale),	26,544	7,472	Corn Ludium to		
use,, 1bs.	9,137	2,352	pop bu.		
heese sale), lbs.	600	72	Oats,		
(use), lbs.	450	4×	Rye, bu		
reamgals.		420	1130,	.,,,,	
ilk gals.	143,263	11,9-6	Fruits, Berries, and Nats.		-0.1
					\$1,
Food Products.		\$2.217	Apples, bu.		1,:
anned fruit 'use; lbs.	(453	105	Blackberries, qts		
ried fruit [use lbs.		2	Blueberries, qts		
orse radish, grated (use), bot's		1 :	('herries, , , , bn.	1;	
e tons		183	Crab-apples, bu. Cranberries, bbl	89	
aple molasses sale), . gals.	709	65.1	Cranberries,	s. i ij	
(use), gals.	169	165	Grapes, bu.	1	
aple sugar (sale, , lbs.	2.725	275	Pears, bu.	2315	
(use, , lbs.	6,285	614	Plums bu.	5	
ickles (use) bbls.	11.		Quinces, bu.	815	
inegar sale, gals.		43	Ra-pherries, qts		
use), gals.		137	Raspberries, qts Strawberries, qts		
			// // // // // // // // // // // // //		A01
Greenhouse Products.		\$92	Hay, Straw, and Fodder.		
lants, flowering and other	_	92	Hay, clover ton		:
			English ton		15,
Liquors and Bererages.		8254	meadow ton		1
ider sale gals.	2,082	185	millet ton		
(use, gals.		66	not classified, ton		3,
(use,, , , gais,	711	66	Straw, ton		
Nursery Products.		*****	Fodder, barley ton	s 2	
		\$50	corn ton	711	
rees, fruit	50	59			
		1	oat ton	s 60°2	
Powitry Products.		\$1.659	Beets for stock), bu.	1.2	
ous doz	5,408	1.077	Beets 'for stock', bu.	174	
cathers	230		Turnips for stock', bu.	353	
ggs doz.	999	103	-		
oultry, dressed; chickens, Ibs.	2,569	432	Meats and Game.		\$7,
oultry, dressed gase Ibs.	23		Beef	65,945	4.
onliry, dressed; turkeys, lbs.	258	42	Mutton, lbs.		23
oultry, dressed: other than		4.5	Pork		2.
chickens, geese, and tur-			Veal,		٠,
keys,	150	25	1 cai,	1911	
			Tegetables.	٠	\$7,
Wood Products.		\$16,902	Beans, bu.		
shes (use) bu.	840	191	string and shell . bu.		
ark cords		405	Beets table bu.		
a an emile mea'		1 )	Ca bage, hea		
irewood sale), cord		11,197	Carrots, bu.		
		3,176	Corn, green bu.		
oon-poles (sale).	7,000	10	Corn, green bn. Cucumbers, bu.		
umber (sale), M ft.	1411.	1,26	,	500	
uses, M ft.		411	Lettuce, hea	ds 53	
osts, fence (sale),	200	26	Onions, hu.		
fuse).	230	2)	Parsnips, bu.		
			Pease, green bu.		

COUNTY OF BERKSHIRE. TOWN OF FLORIDA - Concluded.

Phoblers and Phopenia.	Quantity Val	Phono as and Phono by the Control A
$V p^{-2} a^{j} e^{i \zeta} e^{i \zeta} = \operatorname{Con}_{i}$		Domestic Limitis, etc.
Potatoes, bar.	9,580 84.	
Pumpkins,		10 Calves,
Rhubarb,	10.1	2 Cods, 1 2 1 1 2
Spriches,		[58] Thorse,
Touristoes, bur.		11 G v 50
Turnips, table bu. Not classified	4.708 1.	908 Hellers,
Not elessified		
		Hogs,
Pr perty.		Limites. 158 7 3
Late 1. acres	15,071 ~100.	A 1 to 1 to 1
Cultivated:	1 1,00 1 - 1000	Oven
Hay used for ; acres	2,2 8 30,	114 Pigs 155 589
Principal chaps used for a acres	221 8.	24 Sheep: other than merino or
Orchants, neres		gr Saveny, , , , , , 171 1,376
Other cultivated, aeres	171	S. Scienson
		Turkeys,
Uncultivated:		
Perminent pasture, acres	0,266 12, 251-	$F_{t} = f_{t} + ind Vors.$ (5.77)
Other is improved nores Unimprova le nores		
With s. quarties, pits, etc., acres		$a_{ij} = a_{ij} B_{ij}^{\dagger} B_{i$
THE STATE OF THE S		1.1.1.1.1.1.1.
Woo Hand		Chestrut
Over a vears' growth, acres	5, 611 , 4.6	(f) Crabappa
O Tyrars or loss, acres	8,572 ( 12,	46 Pench, 7 1 1 1 1 1 5 8
From seeds or transplanted		Pear, 89 107
secondings, acres	10	61 Plum,
		Quince
Burblings.	804.	65 Grape vines,
Dwelling-houses,	85 36,	50
Barns,	106 23,	
Carriage-houses	15 1,	(a)
le shouses		50 Products. 888.747
Outbuildings,		8) Animal products,
Shots		the state of the s
Sugar-houses.		
Other buildings		45 Li mors and beverages,
		Nursery products
Man kinns, Imple ments, etc.	811,	
que ames, papa nomes, en.	811.	Wood projects
	- 6,	
Catts, wagons, harnesses, etc.,		su Wooden goods,
Carts, wagons, harnesses, etc., Cur mators,		49 Other products
Cur ivators	505	49 Other products
Curivators,	56 15	49 Other products
Curivators,	56 15 31	49         Other products.         1 s           58         Cereals.         1.45           11         Fr fits, berries, and inits.         1,66           45         Hey, straw, and fodder.         21,67
Curivators,	56 15 3 3	49         Other products.         1 s           Cereals.         1.450           H         Fr fits berries, and nuts.         1 col           45         Hev. straw, and folder.         21.67           45         Ments and game.         7.757
Cur evators, Ha cows, Har conters, Har totalers, Har totalers, Har totalers, Harse bass,	56 15 33 55 6	49         Other products.         1 8           58         Cereals.         1.450           41         Frafits, berries, and mus.         1, 65           45         Hay, straw, and folder.         21, 67           45         Meats and game.         7,58           40         Vezetablics.         7332
Circulators, Harconters, Harconters, Harconters, Harconters, Horse hoes, Horse powers, Horse rations,	56 15 33 33 6 50	49         Other products.         1 s           58         Cereals.         1.450           41         Fr fits, berries, and inits.         1 set           45         Hev, straw, and fodder.         21.97           45         Meats and game.         7.78           46         Vezetables,         7.32
Cu. waters, Har conters, Har conters, Har to deters, Harse hees, Horse hees, Horse p exers, Harse rakes, Implements,	566 15 33 33 6 6 90	49         Other products.         1 s           51         Cereals.         1.45c           51         Fr fits berries, and mus.         1, col           45         Hev. straw, and fodder.         21, cf           46         Meats and game.         7,787           10         Vezetables,         7,327           66         Property.         2,2857
Cin exators.	56 15 31 5 6 39 	49         Other products.         1 s           51         Cereals.         1.45c           51         Fr fits berries, and mus.         1, col           45         Hev. straw, and fodder.         21, cf           46         Meats and game.         7,787           10         Vezetables,         7,327           66         Property.         2,2857
Cin exators.	56 15 3 5 6 55 	49         Other products         1 s           Cereals         1.450           H         Fr (ifs) berries, and mus.         1, 56           45         H (v. straw, and fodder.         21, 57           46         West and game.         7,787           40         Vezetables,         7,321           46         Property.         5,2285           46         Lan b.         10,329           47         Buildings.         6,605
Cu. waters, Har conters, Har conters, Har conters, Har conters, Horse hoes, Horse hoes, Horse raves, Horse raves, Maying machines, Prows	56 15 3 3 6 6 95 	49         Other products.         1 s           58         Cereals.         1.455           41         Fr fits berries and mus.         1.56           45         H ev. straw, and fodder.         21.97           46         Vezetables.         7.377           47         Vezetables.         2.2887           46         Lan l.         10.228           47         Buddings.         6.062           44         Machines, implements, etc.         11.218           49         Domestic animals, etc.         5.872
Cu. waters. Ha. cows. Ha. corners. Ha. torders. Has torders. Horse hores. Horse powers. Has experiences. Implements.	56 15 3 5 6 33 - 55 1,5 1,5 4	49 Other products. 1 5 58 Cereals. 1,45 58 Priits berries, and mus. 1,5 49 Hey straw, and folder. 21,65 40 Hey straw, and folder. 7,7 41 Wests and game. 7,7 42 Westshies, 7,3 43 Land, 7,0 44 Ruddings. 1,5 44 Machines, implements, etc. 11,21 45
Cu. waters. Has cows. Has conters. Has conters. Has conters. Has conters. Has been powers. Frows. So d sowers. Threshing machines.	56 15 3 5 6 33 - 55 1,5 1,5 4	49         Other products.         1 s           58         Cereals.         1.455           41         Fr fits berries and mus.         1.56           45         H ev. straw, and fodder.         21.97           46         Vezetables.         7.377           47         Vezetables.         2.2887           46         Lan l.         10.228           47         Buddings.         6.062           44         Machines, implements, etc.         11.218           49         Domestic animals, etc.         5.872

## COUNTY OF BERKSHERE. TOWN OF GREAT BARRINGTON.

Products.		$D(D_t + P_t - t) + \cdots$	. 575.
A die Problem.		Butter sale	8 1 7 2 25 1
Beesway mse	6 2	Cheese use	11
Cali sams,	59 50	Milk gals.	47 ft 822
Candies sale	240 20		
use lbs.	1,976 104		
Hides,	9.1 297	Final $P \cdot \phi = \epsilon_{\alpha}$	
Hote v	737 127	Cannol fruit use	1-, 71 ( 1.710)
Manuer, cords	5.841 14,4/2		1 - 1 1 1 1 1 1 1 1 1 1 1 1 1 1 1 1 1 1
Pelts,	223 112	Cate up the control of the control o	61
Wool, merino hs.	5 6 102		51
Wood: other than merino		Horse radish, grated use a large	6.243
or Saxony,	6,830 900	I have a second today	
		Maple moltisses sale vals.	1 1
Clarking, Needle-wood, etc.		Pickies use	12 25
Carpeting, rag (sale), vds.	32 9	Vinegar sale	2 b ·
Shirts sale	105 1.7	m 100 at 100 at 100 at 20 at 100 at 1	2.70

COUNTY OF BERKSHIRE. TOWN OF GREAT BARRINGTON - Continued.

PRODUCTS AND PROPERTY.	Quantity	Value	PRODUCTS AND PROPERTY.	. Quantit	y Value
Hothouse and Hothed Products.		\$204	Hay, Straw, and Fodder -	Con.	
Cabbage plants,	14,400	4:2	Hay, meadow to	ons 2,116	\$21,449
Celery plants,	3,700	130	not classified, to		
Tomato plants,	3,255	32	Straw,		4,91;
Liquors and Bererages.		81,771		ons 1,483	8,20;
Cider (sale), gals.	10,491		dry to	ons 836	5,988
cuse) gals.	27,604		oat to		$\begin{bmatrix} 1_2 & 3,717 \\ 1_3 & 45 \end{bmatrix}$
Cider, boiled (sale), gals.	2	1	Beets (for stock), b	n. 981	16
Wine (use), gals gals.	334 48	174 60	Beets (for stock), b Turnips (for stock), b		
wine (use), gais.	40				2.17.00
Nursery Products.		83	Weats and Game.	•	. \$15,260
Trees, fruit	7.5	8	Beef,		
			Mutton,		
Poultry Products.		\$9,992	Veal,		
Eggs doz.	33,572	6,717			
game doz.	55	58   10	Vegetables,		. 820,47:
Feathers,	17	6 '	Asparagus, b	'nch's 1,413	
Manure, hen and bird . bu.	2,025		Beans, b	or. 213	
Poultry, dressed; chickens, Ibs.	12,583	1,818	Beet greens, b		
Poultry, dressed geese lbs. Poultry, dressed turkeys. lbs.	206	35 575	Beets, table b	u. 385	180
Poultry, dressed : attacys. Tos. Poultry, dressed : other than	1 191144	910	Cabbage, h	eads 10,215	
chickens, geese, and tur-			Carrots, , . b	on. 1,421 ceads 665	
keys,	146	25		eads 665 'nch's 3,523	
Wood Products.		823,573	Corn, green b	u. 1,333	1,27
Ashes (use) bu.	2,160	472	Cucumbers, 1	ni. /   335	
Charcoal (sale), bn.	350	45		u. {   3,700 u. { 3	
Fence rails (use),	1,910	121	Kohl-rabi, b Leeks, b		
Firewood (sale), cords	2,852	6,445	Lettuce, h	eads 6,690	129
(use), cords Lumber (sale), M ft.	1,415 494	4,156 8,345	Okra, b	11.	
(use), M ft.	145		Onions,		
Posts, fence (sale),	306	46	Oyster plant,		
(use),	5,512	560	Parsuips, b	u. 34	
Kanroad steepers,	2,540	943	: Pease,		
Wooden Goods.		\$102	green b		
Axe handles (use),	19	5	Potatoes,		
Brushes sale),	164	41	Pumuling	hs. 1,196,900	
(usc),	197	53	Radishes, b	o'neh's 679 bs. 940	
Other Products.		81,217	Spinach	ou. 84	
Hops,	15	5	Squashes,	bs. 15,775	
Soft soap (use), bbls.	5012	241	Radishes, b Rhubarb, I Spinach, b Squashes, I Tomatoes, b	ou. 597	159 330 151 159
Tobacco,	7,300	971	Turnips, table	ou. Or.	3,86
Cereals.		\$30,166	i i i i i i i i i i i i i i i i i i i		,
Barley, bu.	6712		Property.		
Buckwheat, , , , bu,	2,5671,	1,353		eres 24,037	u <sub>2</sub> \$853,079
Corn, Indian bu.	45,060	14,076	Cultivated:	24,051	-3 Superior:
pop bu.	5912	64	Hay (used for), a	ieres 4,828	297,617
Oats, bu. Rye, bu.	24,976 7,268	10,214 4,269	Principal crops (used for), a	cres 2,257	2s 118,173
Wheat bu.	102	147	Market gardens, a Orchards,		5,780 920
			Other cultivated,		
Fruits, Berries, and Nats.		\$6,965	Uncultivated:		
Apples, bu. Blackberries, qts.	46,521	4,694	. Permanent pasture, a		90.76
Blackberries, qts. Blueberries, qts.	56 136	6 17	Other unimproved, a Unimprovable, a		10,58
	30	11	Unimprovable, a	eres 738	4,16
Butternuts,	90	252	Mines, quarries, pits, etc., . a	eres 1	-50
Butternuts, bu. Cherries, bu.		14		cres 1.49	63,76
Butternuts, bu. Cherries, bu. Chestnuts,	5			cres   1,49-	
Butternuts, fu. Cherries, bu. Chestnuts, bu. Citron, lbs.	5 369	26	Of 50 years or less		138.46
Batternuts,         fu.           Cherries,         bu.           Chestmuts,         bu.           Citron,         Ds.           Crab-apples,         bu.           Currants,         qts.	5 369 188 2,098	26 104 211		eres 6,450	
Butternuts	5 269 188 2,098 226	26 104 211 23	Of 50 years or less, a From seeds or transplanted		
Batternits	5 369 188 2,098 226 143	26 104 211 23 168	Of 50 years or less, a From seeds or transplanted seedlings, a	eres 6,450 eres 117	3,27
Butternuts	5 369 188 2,098 226 143 2,358	26 104 211 23 168 81	Of 50 years or less, a From seeds or transplanted seedlings, a	eres 6,450	3,27 \$626,57
Batternits	5 369 188 2,098 226 143	26 104 211 23 168	Of 50 years or less,	eres 6,450	5,270 . \$626,573 5 373,855
Butternuts	5 969 188 2,098 226 143 2,358 216 760 132	26 104 211 23 168 81 21 486 125	Of 30 years or less, a From seeds or transplanted seedlings, a  Buildings.  Dwelling-houses, Barns.	eres 6,450 eres 117 	5,27 \$626,57 373,85 164,00
Batternits	5 969 188 2,098 226 143 2,658 216 760 192	26 104 211 23 168 81 21 486 125 62	Of 50 years or less,	eres 6,450	3,27 \$626,57 373,85 164,00 47,48 3,17
Butternuts, funcherries, but. Cherries, but. Christmuts, but. Citron, bbs. Crab-appies, but. Currants, qts. Gooseberries, qts. Grapes, but. Huckleberries, qts. Huckleberries, qts. Pears, but. Plums, but. Quinces, but. Raspberries, qts.	5 969 188 2,098 226 143 2,358 216 760 132 33 1,165	26 104 211 23 168 81 21 486 125 62	Of a0 years or less, a From seeds or transplanted seedlings, a  Buildings.  Dwelling-houses, Barns, Carriage-houses, Granaries, Greenhouses,	cres 6,450	3,27 \$626,57 373,85 164,00 47,48 3,17 5,70
Batternuts, fu. Cherries, bu. Cherries, bu. Christnuts, bu. Citron, bs. Crab-appies, bu. Currants, qts. Grapes, bu. Huckleberries, qts. Pears, bu. Plums, bu. Quinces, bu.	5 969 188 2,098 226 143 2,658 216 760 192	26 104 211 23 168 81 21 486 125 62	Of 30 years or less, a From seeds or transplanted seedlings, a  Buildings.  Dwelling-houses, Barns, Carriage-houses, Graenhouses, Grist and saw mills,	eres 6,450 ieres 117 . 250 . 348 . 51 . 51	5,270 \$626,573 \$73,855 164,000 47,485 5,170 5,700 7,200
Batternuts, fur. Cherries, bur. Cherries, bur. Citron, bas. Citron, bbs. Carbappies, bur. Currants, qts. Gooseberries, qts. Grapes, bur. Huckleberries, qts. Huckleberries, dts. Durants, bur. Raspberries, bur. Plums, bur. Raspberries, qts.	5 969 188 2,098 226 143 2,358 216 760 132 33 1,165	26 104 211 23 168 81 21 486 125 62	Of 30 years or less, a From seeds or transplanted seedlings, a  Buildings,  Dwelling-houses, Barns, Carriage-houses, Grannes, Grannes, Grannes, Grist and saw mills, Hen-houses,	eres 6,450	5,270 \$626,579 573,859 164,000 47,485 5,700 7,200 200
Batternuts, fur. Cherries, but. Cherries, but. Clir stants, bu. Citron, bus. Crab-appies, but. Currants, qts. Gooseherries, qts. Grapes, but. Huckleberries, qts. Pears, but. Plums, but. Quinces, but. Raspberries, qts.	5 969 188 2,098 226 143 2,358 216 760 132 33 1,165	26 104 211 23 168 81 21 486 125 62 125 544 879,168	Of 30 years or less, a From seeds or transplanted seedlings, a  Buildings.  Dwelling-houses, Barns, Carriage-houses, Graenhouses, Grist and saw mills,	eres 6,450 ieres 117 . 250 . 348 . 51 . 51	5,276 \$626,573 573,855 164,000 47,485 5,700 7,200 6 2,59

# AGRICULTURAL PRODUCTS AND PROPERTY—Continued. COUNTY OF BERKSHIRE. TOWN OF GREAT BARRINGTON—Concluded.

Propuets and Property.	Quantity	Value	Propto is and Property.	Quantity	Value
Buildings - Con.			Domestic Animals, etc.—Con.		
Shops,	18	\$2,910	Steers,	70	\$1,77
Staughter-houses,	5 24	305 4,140	Turkeys,	785	1,05
Storchouses,	3	825	Fruit Trees and Vines,		\$05,93
Other buildings	_	7(10)	Apple,	14,485	31,83
			Apricot,	2	****
Machines, Implements, etc.		\$48,145	Butternut, ,	125	1.1
'arts, wagons, harnesses, etc.,	,-,	30,474	Cherry,	519 94	91 15
'ultivators,	171	720 306	Crab-apple.	114	15
larrows,	214	1,435	Hickory,	72 14	15 1
lay cutters, Lay tedders,	56 21	27.5 4:15	Peach.	208	
Iorse hoes,	60	262	Pear,	1,464	2,96
lorse powers,	11	550 2,010	Plum,	344 178	4.5 27
lorse powers,	125	2,599	Walnut,	11	- 7
Manure spreaders,	. 5	380	Grape vines,	812	1,67
Howing machines,	150 344	4,810 1,641			
teaping machines,	6	500	Aggregates.		
Seed sowers.	17	236	Products.		\$289,07
Threshing machines,		270 1,242	Animal products,		16,26
			Clothing, needle-work, etc.,		5
Domestic Animals, etc.		\$131,963	Pairy products,		78,69 5,17
Bees .swarms of),	49	201	Hothouse and hothed products,		21
Bulls,	77	5,146	Liquors and beverages		1,77
'alves,	903 47	9,6.6	Poultry products,		9,99
logs,	70	612	Wood products,		23,57 10
Geese,	40 54	55	Other products,		1,21
Heiters,	215	5,798	Cereals,		30,16
lens and chickens,	8,206	4,260	Fruits, berries, and nuts,	4 1	6,95 79,16
logs,	473 421	5,226 32,506	Meats and game,	: :	15,26
ambs,	529	1,902	Vegetables,		20,47
dilch cows, ,	1,233 62	50,717 3,475	Property.		-1,698,693
'igeCus,	105	15	Land,		\$50,070
Pigs,	556	2,196	Buildings,		626,57
Sheep: other than merino or	55	244	Machines, implements, etc.,		48,14 131,96
Saxony,	526	3,389	Fruit trees and vines,		38,93
Coun	TY OF BE	PKSIIIRI	E. TOWN OF HANCOCK.  Final Products—Con.		
			Maple sugar (sale), , lbs.	775	878
Animal Products.	•	\$5,241	use), lbs.	895	55
Beeswax (sale), lbs	14 14	$\frac{4}{39}$	Pickles (use),	40	3 10
andles (use)	201	23	(use) gals.	470	95
lides,	51 155	160 20	Greenhouse Products.		\$5
ganure, cords	1,202	3,131	Plants, flowering and other		à
'elts,	159	93	i lants, nowering and other		.,
Wool, merino lbs. Wool: other than merino	1,588	435	Hothouse and Hothed Products.		\$2
or Saxony,	5,447		Cabbage plants,	450	2
Dairy Products	•	\$18,449	Liquors and Bererages.	• • •	\$517
Butter (sale), ths. lbs.	24,011 8,970	5,287 1,952	Cider (sale), gals. (use), gals.	5,031 5,384	262 227
(use), lbs. Theese sale), lbs.	11,642	545	(use), gals	53	25
(use), lbs.	1,190	97			\$1,972
fream, gals. Milk, gals.	1.665 114,408	1,856 8,912	Poultry Products.	5 7 10	- /
			Eggs, doz. Feathers, ,	$\frac{5,742}{25}$	1,166 25
Food Products.		\$1,051	Manure, hen and bird . bu.	196	50
'anned fruit (use), lbs.	1,066	212	Poultry, dressed ; chickens, dbs. Poultry, dressed geese, dbs.	1,547	304 17
'atsup (use), qts. Dried fruit (use),	92	9	Poultry, dressed turkeys. Abs.	2,048	375
ce, tons	117	219	Poultry, dressed tother than		
Mapie melasses (sale), gals.	139	121	chickens, geese, and tur-		
use/, gals.	258	217	keys,	241	35

## ${\tt AGRICULTURAL\ PRODUCTS\ AND\ PROPERTY-Continued}.$

COUNTY OF BERKSHIRE. TOWN OF HANCOCK - Continued.

PRODUCTS AND PROPERTY.	Quantity	Vaine	Problems and Property.	, Quantity	Valme
Wood Products.		82.664	Lornol = Con.		
Ashes (sale) bn.	27	ō	Cultivated — Con.		
use bu.	450	101	Orchards acres Other cuttivated, acres	100%	84,625
Charcoal sale bu. Firewood sale cords	216	56) 56)	Other cuttivated, acres	264	4.010
Firewood sale cords (use, cords	764	1,962	Unentityated:		
	1 1		Permanent pasture, , acres	4,4053	54,858
Wooden Goods.	28	\$6	Other unimproved, acres Unimprovable, acres	374	1,580
Axe handles (use),	25 [	6	e minprovasie, acres	291 4	1,045
Other Products.		\$824	Woodland:		
Roots and herbs, medicinal and aromatic	_	700	Over 30 years' growth, acres Of 30 years or less, acres	1,9103	26,797
aromatic	2	4	Not classified, acres	1,387	11,360
Soft soap (use), bbls.	$28.1_{2}^{+}$	120		6,385	52,810
Greats.		87,735	· Buildings.	1	
Barley, bu.	65.17	379	Dwelling-houses		\$115,270
Buckwhent. bu. Corn. Indian bu. pop bu.	1,191 ° 4,295	$\frac{724}{2.420}$	Barus,	78 : 161	63,450 41,420
рор	7		Carriage-houses,	17	4,100
Oats, , , , , , bu.	8,654	4,085	Granaries,	7	1,150
Rye, bu. Wheat, bm.	190	116	lee-houses. Outbuildings.	20	785 410
, , , , , , , , , , , , , , , , , , , ,	., .,	.,	Sheds	66	2,750
Fruits, Berries, and Auts.		\$1,600	Shops,	9	630 2,280
$\Delta  ext{pples}$ , , , , bu.	6,211	1,502	Stables. Storchouses,	7	370
Blackberries qts. Blueberries qts.	12 20	1 2	Other buildings	4	300
Butternuts fm.	44			-	645
Cherries, bu.	2 1	4	Machines, Implements, etc.		15 510
Chestnuts, bu. Citron, lbs.	$\frac{2^{\pm}_{2}}{150}$	7	Carts, wagons, harnesses, etc.,		\$15,512
Crab-apples bn.	11	6	Cultivators,	65	9,836 251
Currants	80		Feed cutters,	24	83
Grapes, bu, Pears, bu,	1 68	35	Hay cutters,	66	340
Plums, bu.	1115	13	Hay tedders,	15 4	63 80
Hay, Straw, and Fodder.		\$20,800	Horse hoes,	} 33	151
		258	Implements,	55	925
Hay, clover tons English tons	281 <sub>3</sub>   260	3,247	Mowing machines,	i 61	$\frac{917}{1,867}$
meadow tons	1,070	12,414	Plows,	110	519
not classified tons Straw, tons	142 . 230	$\frac{1.540}{1.765}$	Other machines	i a	157 318
Fodder, barley tons	61,	35		_	919
corn tons	72	461	Domestic Animals, etc.		844,468
dry tons	1107. 814	\$24 111	Bulls,	56	682
Beets (for stock , bu.	333	59	Calves	158	1,751
Turnips of or stock , bu.	587	116	Colts,	28	1,900
Weeds and Game.		85,079	Ducks,	25 73	335 46
Beef 108.	24,965	1.546	Geese,	46	54
Mutton, lbs.	6,820	377	Guinea fowls,	121	$\frac{4}{2,125}$
Veal	33.043 17,805	$\frac{1,940}{1,216}$	Hens and chickens,	2,4.2	1,211
	11,3(/1)		Horse,	156	1,730
Vegetubles.		88,429	Lambs.	138 710	14 816 2,177
Beans bu, string and shell . bu.	301.	67	Milch cows,	382	11,490
Reets table but	19	11	Oxen	6 14	400
Callenna lands	485	25	Pigs	179	458
Carriots, bu, Chiccory, bs, Corn, green bu, Cueumbers, bu,	170 °.	60 510	Sh ep, merino	399	889
Corn. green bu.	- 3	1,	Sheep: other than merino of Saxony,	955	2,995
Cucumbers bu. /	- 6 50	ii 1	Steers	31	8555
Lettuce, heads	40	2	Turkeys	258	351
Onions, bu.	350	31	***************************************	_	77
Parsnips, bu. Pease, green bu.	1 3	1 4	Fruit Trees and Vines.	1.	\$6,554
Potatoes, bu.	16,303	7,490	Apple	3,427	5,459
Pumpkins,	90,140	153	Butternut	368	202
Squashes, bu.	1,136	27	Cherry,	26	56
Turnips, table bu.	42	34	Chestnut,	332 17	687 17
Proporty			Hickory,	4	1
Property.	To ment	male den	Peach,	150	6 278
Cultivated:	18,303 1	-245,150	Pear,	159 91	149
Hay used for acres	2,420	68,662	Quince,	3	2
Principal crops cused for, acres	7641	22,478	Grape vines,	25	47

COUNTY OF BERKSHIRE. TOWN OF HANCOCK - Concluded.

PRODUCTS AND PROPLETY.		Quai	ntity	Value	Риовчет аму Гиончиту. — Quantity Va
Aggregates					Aggregates - Con.
Products.				\$74,407	Produc's - Con.
Animal products, Dairy products, Food products, Greenhouse products, Hothouse and hothed products,	:	:	:	5,241 18,449 1,051	Fruits, berries, and nuts,         \$1,00           Hay, straw, and fodder,         20,00           Meats and game,         5,07           Vegetables,         8,120
Liquors and beverages, Poultry products, Wood products, Wooden goods,	:	:	:	1,972   2,664 6	Property.   \$400.28

#### COUNTY OF BERKSHIRE. TOWN OF HINSDALE.

Products.			Wood Produc	ts—Con.		
Animal Products.		\$7,770	Fence rails (use),		525	827
Calf skins,	. 28	14	Firewood (sale), (use), Lumber (sale), (use),	cords	747 965	2,524
Candles (usc),	113		Lumber (sale), .	. Mit.	161	235
Hides	13	41	u-e	M ft.	6	5.1
Manure, eords	2,64413	6,685	Posts, fence (use),		-1-1	- 3
Pelts,	2,660	691	Wooden 6	"coulu		5.1.1
Wool: other than merino	-,000	001				\$11
or Saxony, lbs.	1,286	321	Axe handles (use),		12	
			Ox-yokes (sale),		+	`
Dairy Products.		\$30,390	Other Pro	ducts.	1	8505
Butter sale ibs.	41,354	9,742				
(use , lbs. Cheese (sile), lbs.	15,128	3,427	Seeds grass	bu.	1	31 2
Cheese (sale),	2,000 380	180 35	Soit soap (sale).	. bbl	15	115
Cream, (use), lbs gals.	15	15	(use), .	bbls.	65	39 -
Milk, gals.	193,469	17,000	Evergreen goods, Seeds, grass Soft soap (sale), (use), Tobacco,	. lbs.	10	5
	1		C		1	54.50
Food Products.		\$1,540				
Canned fruit (use), lbs.	1,165	216	Barley, Buckwheat, . Corn, Indian .	l·u.	187 .	104
Catsup (use), qts. Dried fruit (use), lbs.	6	2	Corn Indian		4,223	$\frac{376}{1,426}$
Dried fruit (use), lbs.	11 10	4	non	. 511.	60	1,420
Horse radish, grated (use), hot's Ice, tous	35	31	Oats,	bu.	1.005	0.070
Maple molasses (sale), gals.	136	131	Oats,	bu.	144	104
(use), gals.	286	254	Wheat,	bu.	6	- 6
Mapie sugar sale), lbs.	3,100	325				
use), lbs. Pickles use bbls.	2,935	257	Fruit, Erries,	and Nuts.		\$2,000
Vinegar sale), gals.	47	12 8	Apples,	bu.	18,105 \$12 31 <sub>2</sub>	1,800
(use, gals.	1,170	269	Blackberries, .		552	115
(aco, i			Crab-apples		12	12
Greenhouse Products.		\$20	Pears,	· · · · · · · ·	2 .	4
Plants, ilowering and other .	-	20	Raspberries	gts.	550	60
, 5			Raspberries, . Strawberries, .	qts.	416	46
Hothouse and Hothed Products.		<b>\$</b> 3				
Cabbage plants,	354	7	Hay, Straw, an	id Fodder.		\$31.511
Celery plants,	24	1	Hav. clover	tebs	200	
			English .	. tens	63.1 →	
Liptors and Beverages.			meadow	. tens	529	4
Cider sale', gals.	8,205	361	English . meadow . not classified, Straw,	tons	1,593 177 256	1, 1
Cider, boiled (use), gals.	12,720	65.5	Earleles corn	11,112	0.56	901
Cider, boiled (use), gals.	75	17	dry.	. tons	46	250
Nursery Products.		\$25	eat	. tens	161.1 75	45.0
Trees, fruit	30	25	dry. eat Beets for stock), Turnips (for stock),		7.0	15
rees, fruit	50	20	Turmps (for stock),		11.0	
Poultry Products.		\$2,873	Mats and	Game.		\$0.157
Eggs, doz.	10,229 5	2,216	Bee:	11	85,523	1,100
Feathers, lbs.	5	5	Mutten,	11 4.	15, 55	524
Manure, hen and bird . bu.	218	69	Mutten, Pork, Veal,		41.	2.914
Poultry, dressed: chickens, lbs. Poultry, dressed: geese, . lbs.	8,360 50	521	vent,	l.s.	17,115	1,_53
Poultry, dressed: geese, 16s. Poultry, dressed: turkeys, . 16s.		10	V. 500	708.		40,294
- range dicesson rankeys, ins.					23	
		86,312	Beans,	ou.	1	
Wood Products.						
Wood Products. Ashes user, bu. Bark, cords	1,264 17	854	Beans,	bu.	12 950	21

County of Berkshire. Town of Hinsdale - Concluded.

PRODUCTS AND PROPERTY.	Quantity	Value	PRODUCTS AND PROPERTY.	Quantity	Value
Vegetables - Con.			Domestic Animals, etc.		\$51,648
Carrots, bu.	40	\$14	Bulls,	32	62
Corn, green bu.		67	Calves,	268	1,82
Cucumbers, bu.	7	9	Coks,	50	4,37
Lettuce, her	ds 300	6	Dogs	31	49
Onions, bu.	3	4	Ducks,	40	2
Parsnips, bu.	1	1	Guinea fowls,	8	
Pease, bu.	2	4		176	2,81
Onions, bu. Parsnips, bu. Pease, bu. green bu.	6	10	Hens and chickens,	2,555	1,43
100000000000000000000000000000000000000	11,404	4,674	Hogs,	91	1,25
Pumpkins, lbs	270,800	366	Horses,	163	18,53
Rhubarb, lbs	250	5 60	Milch cows,	173 524	13,20
Squashes, lbs Turnips, table bu. Not classified,	4,560 629	246	Ozen,	38	2,66
Not alresified	029	708	Pige	179	50
Not classified,	_	100	Pigs,	326	89
			Sheep: other than merino or	020	03
Property.			Saxony.	348	1,01
			Steers.	81	1,50
Land. aer	98   15,089,2	\$173,048	Turkeys	67	9
Cultivated:	es 3,143¾	70.482	Steers,	-	2
Hay (used for), acr Principal crops (used for), acr	es 430%	9,369		1	
Orchards crops (used 101), act	es 85	1,850	Fruit Trees and Vines.		\$10,33
Orchards, acr Other cultivated, acr	es 736		Apple,	7,673	10,08
other entranea, tue.	./2	1	Butternut	1	1 20,00
Uncultivated:			Crab-apple,	20	3
Permanent pasture, acr	es 7,323½	50,054	Peach,	4	
Other unimproved, acr		67	Pear,	47	10
Unimprovable, acr	es 1974		Plum,	65	9
Mines, quarries, pits, etc., . aer	es 29	415	Pear, Pear, Plum, Quince, Grape vines,	2	
***			Grape vines,	2	:
Woodland:	1 2 2401	01.000			!
Over 30 years' growth, acr			·		
Of 30 years or less, acr	es 2,46212	15,662	A		
Buildings.		\$159,895	Aggregates.		
Dwelling-houses,	105	99,200	Products.		\$104,73
Barns,	151	47,275	Animal products,		7,77
Carriage-houses	20	4,850	Dairy products,		30,39
Granaries,	4	175	Food products,		1,54
lee houses,	5	<b>6</b> 30	Greenhouse products,		2
oratoundings,	9	545	Greenhouse products,		
Sheds,	53	5,470	Lionors and beverages		1,03
Sugar-houses,	7	325	Nursery products,		2
Other buildings,	-	1,425	Pourry products,		2,87
Machines Transcourses etc.		\$20,240	Wood products,		6,34
Machines, Implements, etc.		1	Other products		1 53
Carts, wagons, harnesses, etc.	-	14,285			4,79
Cultivators,	52	234	Fruits herries and nuts		2,05
Feed cutters,	_7	37	Fruits, berries, and nuts, Hay, straw, and fodder, Meats and game, Vegetables,		31,84
Harrows,	77	490	Meats and game.		9,18
may entiers,	46	205	Vegetables,		6,29
llay tedders,	5 16	145			1
Horse hoes,	16	$\frac{76}{255}$	Property.		\$415,16
Horse powers,	55	983			173,04
Invloments	35	868	Land,		159.89
Implements,	62	1,890	Machines implements ate		20,24
nowing macmines,	136	695	Buildings, Machiues, implements, etc., Domestic animals, etc., Fruit trees and vines,		51,64
					1 01104
Plows,	100	77	Fruit trees and vines.		10,33

#### COUNTY OF BERKSHIRE. TOWN OF LANESBOROUGH.

Products.  Animal Products.  Calf skins,	28 19 19 174 20 47 168 2,955 6,672 3	Dairy Products—Con. Cheese (use), lbs. Cream, gals. Milk, gals.  Food Products.  Canned fruit (use), lbs. Dried fruit (use), lbs. lee, tons Maple molasses (sale), . gals.	1,165 1,088 283,702 	104 924 25,142 \$1,968 514 4 371 119
or Saxony, lbs.	2,835 652	Maple motasses (sate), gals.  (use), gals.  Maple sugar (sale), lbs.	359 290	350 36
Dairy Products.	\$43,576	(use), lbs.	2,805	331
Butter (sale), lbs. (use), lbs. (heese (sale), lbs.	49,329 11,501 17,709 3,941 27,888 1,964	Pickles (use), bbls. Vinegar (sale), gals. (use) gals.	234 222 819	17 48 178

# AGRICULTURAL PRODUCTS AND PROPERTY—Continued. COUNTY OF BERKSHIRE. TOWN OF LANESBOROUGH—Continued.

PRODUCTS AND PROPERTY.	Quantity	Value	PRODUCTS AND PROPERTY.	Quantity	Value
Hothouse and Hothed Products.		\$6	Meats and Game - Con.		
Cabbage plants,	1,620 25	5 1	Pork, lbs. Veal,	57,157 66,623	\$3,601 9,573
$Liquors\ and\ Beverages.$		\$1,350	Vegetables.		\$5,978
Cider (sale), gals. (use), gals.	11,080 18,554	473 847	Asparagus, b'nch's Beans, bu.	4213	3 94
Cider, hoiled (use), gals. Wine (use), gals.	11 8	$\frac{5}{25}$	string and shell bu. Beets, table bu.	813 35	29
Nursery Products.		\$37	Cabbage, heads Carrots, bu.	1,220 488	55 196
Trees, ornamental	21 125	30 7	Corn, green bu. Cucumbers, bu.	87 9 40,100	80 10 161
Poultry Products.		\$3,587	Onions, bu.	12	13
Eggs, doz.	11,514 72	2,315 72	Pease, green bu. Potatoes, bu.	9,950	13 4,769
Eggs,	2 20	2 2	Pumpkins, lbs.	89,220 200	414 10
Feathers,	672 3,498	230 593	Rhubarb, lbs. Squashes, lbs. Tomatoes, bu.	1,020 35	29 31
Poultry, dressed : geese, . lbs. Poultry, dressed : turkeys, lbs.	56 1,678	10 350	Turuips, table bu.	13232	55
Poultry, dressed: other thau chickens, geese, and tur-	1,515	.,,,,	Property.		
keys,	105	13	Land. acres	18,064%	\$356,769
Wood Products. Ashes (use), bu.	1.076	\$4,772 223	Hay (used for), acres Principal crops (used for), acres	3,965 9551 <sub>4</sub>	148,682 42,136
(the money) (myles) has	1,800	121 20	Orchards, acres Other cultivated, acres	119 46713	6,320
Charcean (sale),   Du.	303 1,052	$874 \\ 2,751$	Uncultivated:	401.3	,,,,,
Hoop poles (sale),	22,000	167	Permanent pasture, acres	6,500° <sub>1</sub> 165° <sub>5</sub>	86,377 2,070
Lumber (sale), M ft. (use), M ft. Posts, fence (use),	121 <sub>2</sub> 859	162 101	Other unimproved, acres Unimprovable, acres Mines, quarries, pits, etc., acres	30213	1,105
Wooden Goods.	0.55	\$17	Woodlaud:	1.7	
Axe handles (sale),	2	1	Over 30 years' growth, acres Of 30 years or less, acres	8 -3 4,763	22,330 38,659
(use),	14 15 2	5 10 1	Buildings.		\$170,902
Other Products.		\$195	Dwelling-houses,	131 225	97,200 61,900
Soft soap (use), bbls.	37.12		Carriage-houses,	19	2,540 515
Cercals.		\$12,909	Granaries,	28 5	1,185 165
Barley, bu.	1,344	906	lce-houses,	25	613
Buckwheat, bu. Corn, Indian bu.	1,032 9,960	549 5,554	Outbuildings,	65 37	3,157 1,245
Pop bu. Oats, bu. Rye, bu.	16½ 13,820	5,708	Shops,	10	210 751
	220	162	Sugar-houses,	7	211 1,150
Fruits, Berries, and Nuts. Apples, bu.	6,64812	\$1,910 1,589	Machines, Implements, etc.		\$24,108
Butternuts, bu.	18 50	9	Carts, wagons, harnesses, etc., Cultivators,	85	15,500 359
Crab-apples, bu.	75 10	50 1	Feed cutters,	63 90	252 458
	1 80	4 20	Hay cutters,	21	57 235
Mangoes, bu. Pears, bu. Plums, bu.	300	226	Ilay tedders,	9 36	173
Plums, bu.	10	10	Horse rakes,	70	1,231 1,483
Hay, Straw, and Fodder.		\$48,222	Mowing machines,	78 120	2,740 701
Hay, clover tons English tons	41 413	$\frac{477}{4,615}$	Other machines,	-	919
meadow tons not classified, tons	2,636 268	30,574 3,557	Pomestic Anima's, etc.		\$68,420
Straw, tons Fodder, corn tons	364½ 125½	2,572 576	Bees (swarms of),	21 38	56 1,165
dry tons	$\begin{array}{c} 125^{+}_{-2} \\ 247^{+}_{-2} \\ 19^{+}_{-2} \end{array}$	1,937	Calves,	211	2,181
Beets (for stock), bu.	267	63	Colts,	33	2,677
Turnips (for stock), bu.	593	135	Ducks,	101 207	59 3,779
Meats and Game.	25,160	\$15,809	Hens and chickens,	3,718 237	1,809 2,920
Beef, lbs.		2,058	Hogs,		

## AGRICULTURAL PRODUCTS AND PROPERTY = Continued.

County of Berkshire. Town of Lanesborough—Coucluded.

PRODUCTS AND PROPERTY.	Quantity	Value	PRODUCTS AND PROPERTY.	Quantity	Value
Domestic Animals, etc. — Con.			Aggregates.		
Lambs,	346	\$1,526	Products.		\$148,011
Milch cows,	814	26,171			
)xen,	16	1,415	Animal products,		7,675
Pigs,	200	832	Dairy products,		43,576
Sheep: other than merino or			Food products		1,968
Saxony,	561	1,678	Hothouse and hothed products, .		6
Steers,	31		Liquors and beverages,		1,350
Turkeys,	231	293	Nursery products,		37
Other animals,	201	525	Poultry products,		3,587
The minute,			Wood products. Wooden goods,		4,772
	1		Worden goods,		17
Fruit Trees and Vines.	1	\$12,999	Other products,		195
Apple,	7,056	11,436	Cereals,		1 - 12,909
Apricat	20	20	Fruits, berries, and nuts	, .	1,910
Apricot,	39	36	Hay, straw, and fodder,		45,222
Cherry,	19	22	Hay, straw, and fodder, Meats and game,		15,809
Thestnut,	15	15	Vegetables,		5,978
Crab-apple,	36	51			1
lickory,	1 1	5	Property		\$633,228
Peach.	l î	1	Land,		356,769
Pear,	651	1,027	Buildings,		170,901
lum,	213	293	Machines, implements, etc.,		
Juince,	15	22	Domestic animals, etc.,		
rape vines,	34	71	Fruit trees and vines,		12,99

#### COUNTY OF BERKSHIRE. TOWN OF LEE.

Products.			Poultry Products.		\$4,63
Animal Products.	1	\$16,191	Eggs, doz.	10,347	2,540
) (1-)	12		Feathers, lbs. Manure, hen and bird . bu.	15	
Beeswax (sale), lbs.	15	3	Poultry, dressed: chickens, lbs.	1,033	97
- 10 11	43	41	Poultry, dressed : turkeys, lbs.	4,665	· 95
Valf skins,	91	10	Poultry, dressed : turkeys, 10s.	952	14
lides,	175	683	chickens, geese, and tur-		
Ioney, lbs.	980	299	kevs, lbs.	60	1
Manure, cords	2,504	14,707	Keys,	6.0	1
Pelts,	2,004	14,101	Wood Products.	1	811.01
Wool, merino lbs.	140	32			\$11,01
Wool: other than merino	140		Ashes (sale), bu.	16	
or Saxony, lbs.	1,466	411	(use), bu.	1,016	27
or carony,	1,100		Fence rails (use),	25	
Clothing, Needle-work, etc.	1	\$10	Firewood (sale), eords	1,564	4,74
			(use) cords	863	2,68
Carpeting, rag (sale), . yds.	60	10	Lumber sales, M ft.	126	1,68
T. T. T. 1		400 000	use M ft.	78	1,30
Dairy Products.		\$39,969	Posts, fence (sale)	1,910	16
Butter (sale), lbs.	25,963	6,308	(use),	1,700	15
(use), lbs.	13,313	3,186	117		0.0
heese (use), lbs.	160	22	Wooden Goods.		\$2
Milk, gals.	247,755	30,453	Axe handles (use),	17	
		1	Ox-bows (use), pairs	6	;
Food Products.		\$2,060	Ox-yokes (use),	4	1:
Canned fruit (use), lbs.	4,770	660	Other Products.		\$27
'atsup (use) qts.	20	5			-020
Dried fruit (use), lbs.	275	29	Roots and herbs, medici-	1	
ce, tons	572	577	nal and aromatic	-	
Maple molasses (sale), gals.	. 37	46	Soft soap (sale), bbls.	1	
(use), gals.	125	126	(use), bbls.	53	26
Maple sugar (use , lbs.	740	84	~ .		4.40.10
'ickles (sale), bbls.	112		Cereals.		\$12,433
(use), bbls.	15	113	Barley, bu.	1.817	1,318
Vinegar sale), gals.	662	111	Buckwheat, bu.	735	60
(use), gals.	1,507	297	Corn, Indian bu.	12,694	4,77
Greenhouse Products.		\$5	рор	198	13
			Oats, bu.	10,683	4,530
lants, flowering and other .	-	5	Rye, bu.	1,550	1.07:
			Wheat, bu.	4	
Hothouse and Hotbed Products.		\$7	Fruits, Berries, and Nuts.		!   \$3,558
'elery plants	225	5			
Telery plants,	225 72	2	Apples, bu.	23,378	
		_	Blueberries, gts.	524	
Liquors and Beverages.		\$1,247	Butternuts, bu.	7	
· ·	1		Cherries, bu.	13	35
Cider (sale), gals.	5,695	241	Chestnuts bu.	512	
(use), gals.	27,133	5173	Citron lbs.	280	
Cider, boiled (sale), gals.	. 14	6	Crab-apples, bu.	92 63	83
(use), . gals.	19	12	Currants,		

COUNTY OF BERKSHIRE. TOWN OF LEE—Concluded.

Stope   Stop						
Grapes, bit.   794   205   514   515   516   516   517   516   516   517   517   516   517   517   516   517	PRODUCTS AND PROPERTY.	Quantity	Value	PRODUCTS AND PROPERTY.	Quantity	Ville
George   Grapes   G					-	
George Content	Fruits, Berries, and Nots - Con.			Buildings - Con.		
Pears   10	Gooseberries uts.			Sheds,		\$2,710
Pears,   bu   449   751   57		3013		Shops,		1,125 230
Plants   Du	. ,					1,200
Baspe crities   qis   151   170	Piums, bu.				-	375
Hay, Straw, and Fodds.		161	57	Marchines Jointements etc		902.007
Hay, Straw, and Footh	Strawberries,					
Hay, clover			210.050			35,117
Lugish   tons   1602   1602   1602   1602   1603   1604   1605		1		Feed cutters,		407
mesdow tons millet tons shill tons millet tons millet tons shill tons millet tons shill tons millet tons shill tons shill tons shill tons shill millet tons shill tons shill make the shil						850 223
millet	meadow tons	2 8091.	22,071			395
Straw   1008   302   4,150   1,050		212		Horse hoes,		131
Foodborn   Lone   State   St				Horse powers,		255 1,002
Corn   1.018   40.1   1.01.2	Fodder, barley tons	5	50			1,337
Tyc.   tons   S   75   Each   Free			1,979	Mowing machines,		2,097
Beets (for stock)						901 225
Beef.   Bos.   162,723   11,477   1	Beets (for stock), bu.	1,544				555
Beef.   Bes.   162,723   11,477   11,477   12,478   14,479   14,	Turnips (for stock), bu.	551	250		-	977
Beef.   Bes.   162,723   11,477   11,477   12,478   14,479   14,	Meats and Game.		\$19,353	Domestic Inimals etc		\$175,885
Mutton	Beef	162,723	11,477			418
Veal.		8,395	524		35	3,110
Vegetables   Solution   Solutio	Pork,		4,500 2.559	Calves	211	5,965
Vegetables   South		42,000	i l	Dogs.		25,156 237
Beans, string and shell   bu   189   163   163   164   164   184   165				Ducks,	59	38
String and shell   Du	Asparagus, b'nch'			Guinea fowls,		5,338
Beets, table   bu.   bu.   bu.   bu.   bu.   bu.   bu.   bu.   bu.   carrots,   carrots,   bu.   carrots,   carrots,   bu.   carrots,	string and shell bu.	15%	23			1,930
Cabbage	Beets, table bu. (	131	63	Hogs,	993	4,043
Calery						92,863 1,196
Celery						28,574
Cucumbers,   bu.   29	Celery, b'nch's			Oxen,		2,985
Lettuce					219	828
Lettuce,	Cucumbers,				248	1,020
Oyster plant,   bu.   bu.   29   13		165		Steers,		1,479
Oyster plant,   Du.   1½   1   1   1   2   1   1   2   2   1   1						92 41
Parsips   Succession   Succes	Ovster plant, bu.		1	Other animais,		
Peppers	Parsnips, bu.	29		Fruit Trees and Vines.		\$13,745
Potatoes,   bu.   9,945   5,165   1,661   Cherry,   50   2   2   2   2   2   2   2   2   2						11,049 155
Pumpins   10s   50   10s   50   10s   50   50   50   50   50   50   50	Potatoes, bu.	9,945	5,165			116
Spinach   bu   Squashes   lbs   Tomatoes   bu   93½   101   Forces   104   104   Forces   114   104   Forces   115   104   Forces   104		520,100		Chestnut,		250
Squashes						61
Park	squashes, lbs.	7,543			43	26
Property.   Land.   acres   L3,267\( \frac{1}{4} \) \$\frac{1}{3}\( \text{Hot,287} \)   \ \ \ \ \ \ \ \ \ \ \ \ \ \ \ \ \				Pear,		1,356 289
Property.   Land.   acres   Land.   acres   Land.   245   38   Chitwated:   Land.   acres   2,819   175,449   55,880   Land.   acres   31   12,200   55,880   Land.   acres   32   12,200   Animal products.   16,10   Cortained pasture,   acres   430   2,105   Chitmig, needle-work, etc.,   20,00   Chitmig products,   2,00   Chitmig products,	Turmps, table	000	100			108
Cultivated: Hay (used for), ————————————————————————————————————	Property.					331
Hay (used for),		13,2671,	\$106,287			1
Principal crops (used for), acres   S503,   55,830   Products.   S165,8		2,819	175,449	Aggregates.		
Market gardens         acres         5°2         1,250           Nursecies         acres         3°4         13         Animal products         10,1           Orchards         acres         6°3         3,947         Clothing, needle-work, etc.,         39,95           Other cultivated         acres         480°4         11,803         Clothing, needle-work, etc.,         39,95           Unenthivated:         permanent pasture         acres         4,973         91,015         Food products,         2.0           Unimprovade         acres         230°         1,125         Unimprovades,         4.6           Woodland:         over 5° years' growth         acres         3,91°         36,990         Woodlen goods.         0           Off 30 years or less         acres         119         2,410         Hay, straw, and fodder.         46.9           Not classified         acres         119         2,410         Hay, straw, and fodder.         46.9           Dwelling-houses         123         126,240         Property.         88,94           Barns         18         2,625         Land         Property.         88,94           Carraige-houses         8         15         16,0240         Buildings	Principal crops (used for), acres	850%	55,880			\$166,872
Orchards.         acres         61 kg agree         3,947 (Tothing, needle-work, etc.)         39,97 (Tothing, needle-work, etc.)         29,07 (Tothing, need	Market gardens, acres	312				16,191
Seed gardens   acres   23   250   Dany products   350	Orchards, acres	1 615				10
Chembityated   Companies   C	Seed gardens, acres	213	250	Dairy products,		39,969
Chemity active   Chemity	Other cultivated, acres	480.4	11,803	Food products,		2,1100
Other unimproved,   acres   161   2,155   1,125   2,001   1,125   4,00   2,001   2,0		1.070	01.015	Hothouse and hothed products,		
Unimprovable, Mines, quarries, pits, etc., acres         2591 / 5,950         1,123 / 5,950         Wood products, Wood p				Liquors and beverages,		1,247
Woodland:   Other products   12,   Other pr	Unimprovable, acres		1,123	Wood products,		11,018
Over 5) years' growth, acres of 531         631         16,383         Cercuits.         Cercuits		3712	5,950	Wooden goods,		273
Darris		691	16.099	Other products,		12,133
Barris, 180 31,307 Land, 406,2 Carriage-houses, 18 2,625 Land, 224,3 Buildings, 224,3	Of 30 years or less acres	3,191	36,969	Fruits, berries, and nuts,		21,555
Barris, 180 31,307 Land, 406,2 Carriage-houses, 18 2,625 Land, 224,3 Buildings, 224,3			2,410	Hay, straw, and fodder,		46,953 19,858
Darris	Puildings		2000 200	Meats at d game.		9,142
Darris	-	1		, egemente,		
Carriage-houses, 18 2,625 Land, 190,2 Land, 191,635 Raidings.		190	81,56)			100.00
Grammes,         5         445         Billiongs,         62,6           Hen-houses,         4         590         Machines, implements, etc.,         62,6           1ce-houses,         25         1,077         Domestic animals, etc.,         175,3           Outbuildings,         28         1,355         Fruit trees and vines,         13,7	Carriage-houses					219,399
lee-houses,         25         1,077         Domestic animals, etc.,         175,3           Outbuildings,         28         1,355         Fruit trees and viues,         13,7	Granaries,					62,667
Outbuildings,	lee-houses,	25	1,077	Domestic animals, etc.,		175,335
	Outbuildings,	28	1,355	Fruit trees and vines,		1.5,14.0

County of Berkshire. Town of Lenox.

PRODUCTS AND PROPERTY.	Quantity	Value	PRODUCTS AND PROI	PERTY.	Quantity	Value
Products.			Other Products —	Con.		
Animal Products.		\$12,554	Soft soap (sale),	. bbls. . bbls.	1 16	\$2
Beeswax (use), lbs.	2	1	(use),	. DUIS.	10	82
Calf skins,	21 86	17 20	Cereals.			\$12,431
Hides,	36 60	146 13	Barley,	. bu. . bu.	98 670	77 484
Manure, cords	2,9761/2	11,974	Corn, Indian	. bu. . bu.	7,897 8½	5,368 13
Manure, cords Wool, merino lbs. Wool, Saxony lbs.	$\frac{200}{112}$	52 33	Oats, pop	. bu.	12,742	5,514
Wool; other than mermo	i		Rye,	. bu.	1,346	975
or Saxony, lbs.	782	298	Fruits, Berries, and	Nuts.		\$3,642
Dairy Products.		\$43,704	Apples,	. bu. . qis.	5,847 90	1,412 18
Butter (sale), lbs. (use), lbs.	32,137 15,437	11,150 4,171	Blueberries,	· qts.	840	72
Cream, gals.	3,262	2,499	Butternuts,	. bu. . bu.	38 8! <sub>2</sub>	69 18
Milk, gals.	243,951	25,884	Chastanta	h.,,	493	$\frac{2}{29}$
Food Products.		\$4,417	Crab-apples,	. lbs. . bu.	150	63
Canned fruit (use), lbs. Catsup (use), qts.	5,233 132	901 26	Currants,	. qts. . qts.	935 140	130 23
Dried fruit (use), lbs.	110	15	Citron, Crab-apples, Currants, Gooseberries, Grapes,	. bu. }	$24^{1}_{4}$	53
Horse radish, grated (use), bot's lee, tons	40 1,338	$\frac{2}{2,765}$	Huckleberries	lbs. ) . qts.	1,042 20	186 2
Maple molasses (sale), . gals. (use), . gals.	$\frac{55}{264}$	55 264	Mangoes,	. bu.	30 70	60 8
Maple sugar (use), lbs.	250	25	Pears,	. bn.	56S	457
Pickles (use), bbls. Vinegar (sale), gals.	$\frac{201_2}{329}$	120 57	Plums,	. bu. . qts.	55½ 2,845	93 451
(use), gals.	939	187	Strawberries,	. qte.	3,214	496
Hothouse and Hothed Products.		\$135	Hay, Straw, and F	odder.		\$59,586
Cabbage plants,	8,700	17	Hay, clover	. tous	$217\frac{1}{2}$ $2,379$	2,845 35,961
Celery plants,	4,700 1,075	71 47	Euglish meadow	. tons	668	9,465
Liquors and Beverages.		\$1,211	millet not classified, .	. tous	85 41	703 656
Cider (sale), gals.	5,852	360	Straw,	. tous	832	3,692
(use), gals.	13,993	817	Fodder, barley	. tons	8 <sup>1</sup> <sub>4</sub> 1,034	75 <b>4,</b> 379
Cider, boiled (use), gals. Wine (use), gals.	57 10	27 7	oat	. tons	23	254
Nursery Products.		<b>\$</b> 650	Beets (for stock),	. tons . bu.	$\frac{1}{3,670}$	10 909
Shrubs,	500	175	Turnips (for stock), .	. bu.	1,355	631
Trees, fruit	200	50	Meats and Gam	e.		\$6,432
ornamental	69 <b>0</b> 50	400 25	Beef,	. lbs.	$\frac{44,565}{1,250}$	2,863 113
Poultry Products.		\$4,266	Pork,	. lbs.	46,372	2,847
Eggs doz.	14,214	3,379	Tripe,	. lbs. . lbs.	9,243	36 5 <b>67</b>
Manure, heu and bird . bu.	863	338	Game, wild	. lbs.	23	6
Poultry, dressed : chickens, lbs. Poultry, dressed : geese, . lbs.	2,605 100	476 12	l'egetables.			\$14,987
Poultry, dressed : turkeys, lbs. Poultry, dressed : other than	238	45	Asparagus,	. b'nch's	892	142
chickens, geese, and tur-			Beans,	. bu. . bu.	82 106	215 119
keys, lbs.	87	16	Beet greens,	. bu. . bu. /	12 263	$\frac{2}{126}$
Wood Products.		\$8,211	Beets, table	b'nch's	200	20
Ashes (use), bu. Bark, cords	722 2	162 16	Cabbage,	. heads . bu.	14,020 1,667	789 825
Fence rails (use),	100	12	Canliflower,	. heads	2,113	245
Firewood (sale), cords (use), cords	510 1,565	1,741 4,656	Celery,	. b'nch's	15	948 2
Hoop poles (sale),	29,500 19	227 345	Corn, green . Cucumbers, .	. bu. . bu./	474 131	40 <sub>+</sub> 156
(use), M ft.	2712	507		Š	200	2
Posts, fence (sale), (use),	1,275 2,690	175 370	Lettuce,	. heads	15,949 177	433 × 177
Wooden Goods.		\$24	Oyster plant,	b'nch's { . bu.	169 25	16 21
Axe handles (use),	38	11	Parsley,	. bu.	234	138
Ox-bows (use), pairs	12	6 7	Parsuips,	. bu. . bu.	34 1	13 2
Ox-yokes (use),	3		green Peppers,	. bu. . bu.	$\frac{322}{24\frac{1}{2}}$	535 29
Other Products.		\$183 42	Potatoes,	. bu.	9,047 $216,520$	5,587
TT : 1 1 /			Pumpkins,	. lbs.	210 a20 I	355
Hotbed mats (use), Seeds, Larden, field, and	30	57	Radishes,	b'nch's	1,110 1,000	62 37

County of Berkshire. Town of Lenox — Concluded.

PRODUCTS AND PROPERTY.	Quantity	Value	PRODUCTS AND PROPERTY.	Quantity	Value
Vigetables - Con.			Domestic Animals, etc Con.		
Spinach, bu.	307	\$230	Colts,	46	\$4,070
Squashes, lbs.	55,355	575	7.	72	5.5
Tomatoes, bu.	446	501	Ducks, Geese, Goats, Guinea fowls,	9.5	- i
Turnips, table bu.	424	157	Geese, .	6	
Not classified,	-	2,127	Goats,	85	6.7
		1	Guinea fowls,	15	
Property.			Heifers,	103	13,625
210 20103		i	Illens and chickens,	3,388	1,770
Land. acres	12,696%	\$417,548	11 ogs,	144	1,930
Cultivated:	1 ' '		Horses,	22S 86	26,39 27
Hay (used for), aeres	3,15234	170,601	Milabarana	569	34,29
Principal crops (used for), acres	83634	45,983	Milch cows,	21	1,21
Market gardens, acres	1712	1,449	Dies	245	96
Nurseries, acres	1314	1,657	Shan then merine or	240	3194
Orchards, acres	12212 2095	5,472	Saxony,	148	49)
Market gardens, acres Nurseries, acres Orchards, acres Other cultivated, acres	2095	12,479	Saxony, Steers,	28	55
			Turkeys	106	13
Uncultivated:	1 000	70.004	Other animals,	100	366
Permanent pasture, acres	4,063 5	78,084	Cinci animaio,	1	300
Other unimproved, acres Unimprovable, acres	63234	13,227 3,237	Fruit Trees and Vines.	1	\$17,010
Unimprovable, acres	6081/2	240		7 400	
Mines, quarries, pits, etc., . acres	10	240	Apple,	7,403	11,38
337 111 ·			Apricot,	2	7.1
Woodland:	1,204 1/2	44.991	Butternut,	60	110
Over 30 years' growth, acres Of 30 years or less, acres	1,825	40,178	Cherry,	103 36	21-
Of 50 years of less, acres	1,020	40,110	Chestnut,	215	35
Buildings.	1	\$650,836	Crab-appie,		2
•			Chestnut, Crab-apple, Hickory, Mulberry, Peach, Pear, Plum, Onince.	9 2	-
Dwelling-houses,	153	464,650	Danish	145	32
Barns,	184	129,640	Pope	1,273	3,219
Carriage-houses,	39	21,855	Plum	305	43:
Granaries,	23	1,850	Quinee	84	12.
Greenhouses,	5	3,325	Walnut	2	
Ice-houses,	55	6,041	Quince,	398	7.8
Outbuildings,	33	1,105	Grape (mes,		,
Sheds,	73	7,625		<del></del>	1
Snops,	25 20	2,665	Aggregates.		ł
Otto I		5,945	==000		
Storchouses,	4	660			\$172,43
Storehouses, Other buildings,		5,945 660 5,475	Products.		
	4	5,475	Products.		12,55
Machines, Implements, etc.		\$37,270	Products.		12,55 $43,70$
Machines, Implements, etc. Carts, wagons, harnesses, etc.,		\$37,270 21,556	Products.		$\begin{array}{c} 12,55 \\ 43,70 \\ 4,41 \end{array}$
Muchines, Implements, etc. Carts, wagons, harnesses, etc., Cultivators,		\$37,270 21,556 425	Products.		12,55 43,70 4,41 13
Muchines, Implements, etc. Carts, wagons, harnesses, etc., Cultivators,	4 -  87 22	\$37,270 21,556 425 415	Products.		12,55 43,70 4,41 15 1,21
Muchines, Implements, etc. Carts, wagons, harnesses, etc., Cultivators,	4 - - 87 22 105	\$37,270 21,556 425 415 956	Products.		12,55 43,70 4,41 15 1,21 65
Muchines, Implements, etc. Carts, wagons, harnesses, etc., Cultivators,	4 - - 87 22 105 70	\$37,270 21,556 425 415 956 495	Products.		12,55 43,70 4,41 13 1,21 65 4,26
Muchines, Implements, etc. Carts, wagons, harnesses, etc., Cultivators,	4 - 87 22 105 70 21	\$37,270 21,556 425 415 956 495 603	Products.		12,55 43,70 4,41 13 1,21 65 4,26 8,21
Muchines, Implements, etc. Carts, wagons, harnesses, etc., Cultivators,	87 22 105 70 21 19	\$37,270 \$37,270 21,556 425 415 956 495 603 95	Products.		12,55 43,70 4,41 13 1,21 65 4,26 5,21
Muchines, Implements, etc. Carts, wagons, harnesses, etc., Cultivators,	87 222 105 70 21 19 4	\$37,270 21,556 425 415 956 495 603 95 410	Products.		12,55 43,70 4,41 1,21 65 4,26 4,26 5,21 2
Muchines, Implements, etc. Carts, wagons, harnesses, etc., Cultivators,	87 22 105 70 21 19 4 69	\$37,270 \$37,270 21,556 415 956 495 603 95 410 1,300	Products.		12,55 43,70 4,41 15 1,21 65 4,26 8,21 15 12,43
Muchines, Implements, etc. Carts, wagons, harnesses, etc., Cultivators,	87 222 105 70 21 19 4 69	\$37,270 \$37,270 21,556 425 415 956 495 603 95 410 1,300 3,825	Products.		12,55 43,70 44,41 15 1,21 65 4,26 8,21 2 12,40 3,61
Machines, Implements, etc. Carts, wagons, harnesses, etc., Cultivators,	87 222 105 70 211 19 4 69 87	\$37,270 21,556 425 415 956 495 603 95 410 1,300 3,825 3,543	Products.		12,55 43,70 43,70 1,41 13 1,21 65 4,26 5,21 2 15 12,43 3,61 59,58
Machines, Implements, etc. Carts, wagons, harnesses, etc., Cultivators,	4 - - - - - - - - - - - - - - - - - - -	\$37,270 21,556 425 415 956 495 603 95 410 1,300 3,825 3,543 1,164	Products.		12,55 43,70 4,41 1,21 65 4,26 5,21 15 12,40 3,61 59,58 6,43
Machines, Implements, etc. Carts, wagons, harnesses, etc., Cultivators,	87 222 105 70 21 119 4 69 87 147	\$37,270 21,556 425 415 956 495 603 95 410 1,300 3,825 3,543 1,164	Products.  Animal products, Dairy products, Food products, Ilothouse and hotbed products, Liquors and beverages, Nursery products, Poultry products, Wood products, Wooden goods, Other products, Fruits, berries, and nuts, Ilay, straw, and fodder, Meats and game, Vegetables,		12,55 43,70 4,41 1,21 65 4,26 5,21 15 12,40 3,61 59,58 6,43
Machines, Implements, etc. Carts, wagons, harnesses, etc., Cultivators,	4	\$37,270 21,556 425 415 956 495 603 95 410 1,300 3,825 3,543 1,164 130 83	Products.  Animal products, Dairy products, Food products, Ilothouse and hotbed products, Liquors and beverages, Nursery products, Poultry products, Wood products, Wooden goods, Other products, Fruits, berries, and nuts, Ilay, straw, and fodder, Meats and game, Vegetables,		12,55 43,70 4,41 1,21 65 4,20 8,21 12,43 12,43 3,61 59,58 6,43 14,98
Machines, Implements, etc. Carts, wagons, harnesses, etc., Cultivators,	87 22 105 70 21 19 4 69 87 147 3 9 6	\$37,270 21,556 425 415 956 495 603 95 410 1,300 3,825 3,543 1,164 130 83 356	Products.  Animal products, Dairy products, Food products, Ilothouse and hotbed products, Liquors and beverages, Nursery products, Poultry products, Wood products, Wooden goods, Other products, Cereals, Fruits, berries, and nuts, Ilay, straw, and fodder, Meats and game, Vegetables,  Property.		12,55 43,70 4,41 13 1,21 65 8,21 2 18 12,40 3,61 6,40 14,98
Machines, Implements, etc. Carts, wagons, harnesses, etc., Cultivators,	4	\$37,270 21,556 425 415 956 495 603 95 410 1,300 3,825 3,543 1,164 130 83	Products.  Animal products, Dairy products, Food products, Ilothouse and hotbed products, Liquors and beverages, Nursery products, Poultry products, Wood products, Wooden goods, Other products, Cereals, Fruits, berries, and nuts, Ilay, straw, and fodder, Meats and game, Vegetables,  Property.		12,55 43,79 4,41 15 1,21 65 4,26 8,21 12,43 3,61 5,43 14,98 \$1,216,57 417,54
Machines, Implements, etc. Carts, wagons, harnesses, etc., Cultivators, Feed cutters, Harrows, Hay tedders, Horse hoes, Horse powers, Horse powers, Illorse pakkes, Implements, Mowing machines, Plows, Reaping machines, Seed sowers, Threshing machines, Other machines,	87 22 105 70 21 19 4 69 9 9 6	660 5,473 \$37,270 21,556 425 415 956 603 95 410 1,300 3,825 3,543 1,164 130 83 353 1,584	Products.  Animal products, Dairy products, Food products, Itohouse and hotbed products, Liquors and beverages, Nursery products, Poultry products, Wood products, Wooden goods, Other products, Fruits, berries, and nuts, Hay, straw, and fodder, Meats and game, Vegetables, Property.  Land, Buildings,		12,55 43,70 4,41 131 1,21 4,26 5,21 15 12,43 3,616 59,58 6,43 14,98 \$1,216,57 417,54
Machines, Implements, etc. Carts, wagons, harnesses, etc., Cultivators, Feed cutters, Hayrows, Hay tedders, Horse hoes, Horse hoes, Horse rakes, Horse rakes, Mowing machines, Plows, Reaping machines, Seed sowers, Threshing machines, Other machines, Other machines,	87 222 105 70 21 19 9 4 69 - 87 147 3 9 6	660 5,473 \$37,270 21,556 425 415 956 495 490 1,300 3,825 3,543 1,164 130 83 383 1,884 \$93,908	Products.  Animal products, Dairy products, Food products, Itohouse and hotbed products, Liquors and beverages, Nursery products, Poultry products, Wood products, Wooden goods, Other products, Fruits, berries, and nuts, Hay, straw, and fodder, Meats and game, Vegetables, Property.  Land, Buildings,		12,55 43,70 4,41 1,21 65 4,26 5,21 15 12,43 3,61 3,63 14,98 \$1,216,57 417,51 650,83 37,227
Carts, wagons, harnesses, etc., Cultivators, Feed cutters, Harrows, Hay entters, Hay tedders, Horse hoes, Horse powers, Horse rakes, Implements, Mowing machines, Plows, Reaping machines, Seed sowers, Threshing machines, Other machines,	87 22 105 70 21 19 4 69 9 9 6	660 5,473 \$37,270 21,556 425 415 956 603 95 410 1,300 3,825 3,543 1,164 130 83 353 1,584	Products.  Animal products, Dairy products, Food products, Ilothouse and hotbed products, Liquors and beverages, Nursery products, Poultry products, Wood products, Wooden goods, Other products, Cereals, Fruits, berries, and nuts, Ilay, straw, and fodder, Meats and game, Vegetables,  Property.		\$172,435 12,555 43,70 4,417 133 1,21 65 4,226 8,21 15,43 3,614 59,58 6,433 14,95 \$1,216,575 417,549 650,883 67,277 93,50 17,901 17,901

#### COUNTY OF BERKSHIRE. TOWN OF MONTEREY.

Products.		Dairy Products.	• \$25,995
Animal Products.  Beeswax (sale), lbs. Calf skins, Candles (use), lbs. Hides, Honey, lbs. Manure, cords Pelts, Wool: other than mevino or Saxony, . lbs.	6 12 325 26 2,300	Butter (sale), lbs. (use), lbs.	44,888 9,721 13,881 2,807 1,400 78 647 522 57,563 12,563 4,309 600 4 190 7

County of Berkshire. Town of Monterey — Continued.

1		Fruits, Berries, and Nuts - Con.		
139	\$13	Huckleberries, qts.	1,622	\$233
233	300		113	116
53	57		-	50" 110
8,720	S44	11.		\$27,113
	543	English tous	795	8,111
315	57	meadow tous	1,128	11,263
698	131	II mat classified tons		
	A10	Straw, tous	112	811
		dry tons	56	1,025
-	6	oat tons	241/2	155
1		Beets (for stock), bu.	307	90
	\$14	Turnips (for stock), bu.	3,081	368
	10	Meats and Game.		\$7,654
40	4	Beef, lbs.	33,277	2,327
	\$548	Mutton, lbs.		645
2,144	84	Veal, lbs.	53,447	2,760 1,928
10,717	448	Game, wild lbs.	68	27
11,2		Vegetubles.	1	\$5,681
	\$20	-	i	143
25	20	string and shell . bu.	8	1
	\$2,837	Beet greens, bu.		1:
9,108	1,873	b'nch's	48	
		Cabbage greens, bu.	1.270	6
2,061	422	Carrots, bu.	285	10
		Celery, b'uch's	100	1:
1,201	211	Cucumbers, bu.	18	15
15	5	Onions bu	1,120	88
10		Parsnips, bu.	17	17
		Pease, green bu.		113
55 763		Potatoes, bu.	8,700	4,131
531 <sub>2</sub>	165	Pumpkius, lis.	214,700	22
1,250		Squashes, lbs.	4,350	5-
433	1,352	Tomatoes, bu.		125
1,078			021	490
S0 2	8.6			
1.0	13	Property.		
153	61	Land. acres	14,825,1	\$167,967
12	30	Cultivated:		1
1	\$11		2,642%	63,408 15,181
11	3	Orchards, acres	15 4	916
9	6	Other cultivated, acres	997,4	4,558
1	2	Uncultivated:	1.05037	0.1.00
• •	\$838	[ () the annual property of the party of		
201/		Unimprovable, acres	1,36314	1,500
5,100	660	Woodland:		
	<b>61.007</b>	Over 50 years' growth, . acres	570	17,820
1 1			2,815	23,820
3.080	1,955	seedlings, acres	139	1,224
6.677	9 093	Puildings		\$120,188
535	460	-	114	71,050
	&1.550	Barns,	191	37,670
12.007		Carriage-houses,		$\frac{2,660}{205}$
5	1	Ice-houses,	12	420
		Outbuildings,		1,320 2,545
40	1	Shops,	13	1,720
10	2	Stables,	4 19	165 498
12	1	Other buildings,	1-	2,025
	53 56 8,720 5,632 315 6.8 2,144 10,717 17)2 25 	293 300 253 186 8,720 844 5,652 513 315 57 668 131  -	Plums,	Plums

COUNTY OF BERKSHIRE. TOWN OF MONTEREY - Concluded.

PRODUCTS AND PROPERTY.	Quantity	Value	PRODUCTS AND PROPERTY.	Quantity	Value
Machines, Implements, etc.		\$13,865	Fruit Trees and Vines - Con.		
Carts, wagons, harnesses, etc.,	-	8,878	Cherry,	40	\$39
Cultivators	55	186	Chestnut,	2	4.50
Feed cutters	12	149	Crab-apple,	20	22
Harrows,	88	477	Peach	20	11
Hay cutters,	40	168	Pear,	251	328
Hay tedders,	5	150	Plum,	111	73
Horse hoes	20	77	Quince,	13	15
Horse powers,	3	165	Walnut,	2	2
Horse rakes	48	754	Grape vines,	119	120
Implements,	-	834	•		
Mowing machines,	58	1,363			
Plows	161	542			
Seed sowers,	3	28	Aggregates.		
Other machines,	-	89	nggregates.		
Pomestic Animals, etc.		\$42,982	Products.		\$96,663
Bees (swarms of),	31	249	Animal products		5,659
Bulls,	20	715	Dairy products,		
'alves	165	1.887	Food products.		2,861
olts,	31	2,201	Food products, Greenhouse products, Hothouse and hotbed products,		13
Dogs,	33	166	Hothouse and hothed products		14
Ducks,	17	10	Liquors and beverages		548
Geese,	32	54	Nursery products,		20
Hens and chickens,	171	3,286	Poultry products,		2,837
Hens and chickens,	2,686	1,037	Wood products.		9,959
Hogs,	146	1,828	Wooden goods.		11
Horses,	154	14,075	Other products		838
Lambs,	117	366	Cereals,		5,967
Milch cows,	442	13,000	Fruits, berries, and nuts,		1,550
Oxen,	24	1,495	Hay, straw, and fodder		27,113
Pigs	148	370	Meats and game.		7,684
Sheep: other than merino or			Vegetables,		5,681
Saxony,	267	991	,		,
Steers,	31	785	7		\$349,070
Turkeys,	263	321	Property.		\$949,010
Other animals,	· -	143	Land,		167,967
	1		Buildings,		
Fruit Trees and Vines.		\$4,068	Machines, implements, etc.,		13,865
Apple,	3,140	3,426	Domestic animals, etc.,		42,982
$\Delta$ pricot,	25	25	Fruit trees and viues,		4,068

#### COUNTY OF BERKSHIRE. TOWN OF MOUNT WASHINGTON.

Products.			Poultry Products.		\$1,167
Animal Products.	1	\$1,513	Eggs, doz.	4,170	812
Beeswax (sale), lbs.	19	5	Manure, heu and bird . bu.	190	125
(use), lbs.	7	2	Poultry, dressed : chickens, lbs.	1,586	230
Candles (use),	75 2	9 3	Wood Products.		\$1,209
Honey, lbs.	250	34	Ashes (use), bu.	313	144
fanure, cords	484	1,455	Charcoal (sale), bu.	750	67
Wool: other than merino	1 1	-,	Firewood (sale), cords	52	156
or Saxony, lbs.	13	5	(use), cords	332	797
o			Lumber (use), M ft.	3	45
Dairy Products.		\$5,954	Zamer (acc),	-	_
Butter (sale), lbs.	6,698	1,325	Wooden Goods.		\$33
(use), lbs.	5,573	1,110	Axe handles (sale),	60	30
heese (use) lbs.	175	10	(use),	6	39
filk, gals.	37,705	3,509	(use),		,
			Other Products.		\$55
Food Products.		\$658			
atsup (use), qts.	2.146	433	Soft soap (use), bbls.	1212.	55
Oried fruit (use), lbs.	30	2	a 1.		201 7010
Iorse radish, grated (use), bot's	17	5	Cereals.		•
ec, tons	27	34	Buckwheat, bu.	1,055	557
daple molasses (sale), . gals.	28	35	Corn, Indian bu.	645	243
(use), gals.	56	67	рор	15	
daple sugar (sale) lbs.	40	4	Oats, bu.	2,038	
(nse), lbs.	15	9	Rye, bu.	172	110
Pickles (use), bbls.	2	12		1	
Vinegar (use), gals.	252	57	Fruits, Berries, and Nuts.		\$255
Hothouse and Hothed Products.		\$4	Apples, lat.	1150	100
	30	1	Blackberries, qts.	50	
Tabbage plants,	67	5	Blueberries, qts.	600	6)
omato plants,	. 94	.,	Crab-apples, bd. Cranberries, bds.	56	27
Liquors and Beverages.		\$52	Cranberries, ds.	41,	23
1			Currants,	51)	3
Cider (use), gals.	1,170	52	Huckleberries, q's.	0.2	3

# AGRICULTURAL PRODUCTS AND PROPERTY — Continued. COUNTY OF BERKSHIRE. TOWN OF MOUNT WASHINGTON — Concluded.

PRODUCTS AND PROPERTY.	Quantity	Value	PRODUCTS AND PROPERTY.	Quantity	Value
Fruits, Berries, and Nats - Con.			Buildings - Con.		
Pears, bu. Plums, bu.	15 21/2	\$9 4	Shops,	3 -	\$160 175
Strawbecries, qts.	82	11	Machines, Implements, etc.	1	\$4,958
Hay, Straw, and Fodder.		\$5,626	Carts, wagons, harnesses, etc.,	1	3,463
Hay, clover tons English tons	307	3,228	Cultivators,	10	42 31
meadow tons	56 75	560	Harrows,	19	76
not classified, tons	36	1,035 296	Horse hoes,	5 3	23 95
Fodder, barley tons	16 17	96 154	Horse rakes,	17	. 293 194
ont tons	8	64 11	Mowing machines.	16 40	510 190
Turnips (for stock), bu.	660	158	Plows,	-	41
Meats and Game.		\$1,161	Domestic Animals, etc.		\$10,769
Beef, lbs.	3,840 8,957	234 520	Bees (swarms of),	12 9	50 235
Veal, lbs.	6,875	403	Bulis,	43	310
	25	4	Dogs,	16 31	195 12
Vegetables.		\$1,936 25	Heifers,	888 888	647 379
Beans, bu.	13 15	40	llogs,	18	205
Beet greens, bu. Beets, table bu.	2 3	3	Horses,	51 4	4,780 20
Cabbage, heads	435	21	Milch cows,	101	3,230 300
Carrots,	12 90	5 9	Pigeons,	25 45	10 133
Corn, green bu. Uncumbers, bu.	5 28	10 22	Other animals,	-	263
Lettuce, heads	100	6 10	Fruit Trees and Vines.		\$1,785
Pease, green bu. Potatoes, bu.	$\frac{7}{4,152}$	1,713	Apple,	955	1,580
Pumpkins, lbs. Radishes b'nch's	40,0 io	45	Cherry,	10	į į
Khubarb, lbs.	150	5	Peach,	-1	1
Tomatoes, bu.	100 10	10	Pear,	59 26	138 40
Turnips, table bu.	13	5	Grape vines,	10	11
Property.					
Land. acres	12,344	\$78,716	Aggregates.		
Hay (used for), acres	700 1 <sub>9</sub> 307	12,120	Products.		\$21,753
Principal crops (used for), acres Orchards, acres	41:	6,466 90	Animal products,		1,518 5,954
Other cultivated, acres	79,12	1,190	Food products,		658
Uncultivated: Permanent pasture, acres	1,5361	10,584	Hothouse and hotbed products, Liquors and beverages,	· · ·	52 52
Other unimproved, acres	47	270	Poultry products,	· · ·	1,167 1,209
Unimprovable, acres	5023,	255	Wooden goods,		38 56
Woodland: Over 30 years' growth, . acres	222	4,000	Other products,	· · ·	2,130
Of 30 years or less, acres	2,4005,	20,635	Fruits, berries, and nuts,		255 5,626
Not classified, acres	6,505	23,096	Meats and game,		1,161 1,936
Buildings.		\$36,715	regetables,		1,000
Dwelling-houses, Barns	89 89	25,685 8,300	Property.		\$102,948
Carriage-houses,	7 3	1,250 85	Land,		78,716 $36,713$
lee-houses,	8	250	<ul> <li>Machines, implements, etc., .</li> </ul>	: : :	4,959
Outbuildings,	8	180	Domestic animals, etc.,	<b>.</b>	10,769 1,785

#### County of Berkshire. Town of New Ashford.

Products.			Animal Products - Con.		
Animal Products.  Hides,	4 40 420	\$2,496 11 5 1,867	Pelts, Wool, merino lbs. Wool, Saxony lbs. Wool: other than merino or Saxony, lbs.	2 26 310 1,482	\$1 62 100 450

COUNTY OF BERKSHIRE. TOWN OF NEW ASHFORD - Continued.

PRODUCTS AND PROPERTY.	Quantity	Value	PRODUCTS AND PROPERTY.	Quantity	Value
Clothing, Needlework, etc.		\$10	Vegetables.		\$2,968
Shirts (including "work on"),	300	10	Beans, bu.	93	156
Dairy Products.		\$7,222	Beaus, bu. Cabbage, heads Carrots, bu.	320 250	13
Butter (sale) lbs.	9,978	2,395	Corn, green bn. Cucumbers bu.	5	5
(use), lbs. Milk, gals.	3,875	912		200	4
	52,470	3,915	Onions, bu. Potatoes, bu. Pumpkins, lbs. Squashes, lbs. Not classified,	5,075	1)
Food Products.		\$709	Pumpkins,	15,000	2,30 <u>0</u>
Canned fruit (use), lbs. Dried fruit (use), lbs.	602 20	92 2	Squashes,	250	- 5)
Dried fruit (use), lbs. lee tons Maple molasses (sale), gals. (use), gals. Maple sugar (use), lbs. Pickles (use', bbls. Vinegar (sale'), gals. (use), gals.	7	20	Not etassined,	-	317
Maple molasses (sale), gals.	362 120	364 118	Proporter		
Maple sugar (use), lbs.	661	66	Property.		
Pickles (use), bbls.	1 115	5 24	Land. acres	7,722	\$74,210
(use), gals.	90	18	Cultivated:	1 1100	05.04*
		A=*0	Hay (used for), acres Principal crops (used for), acres Orchards	1,116% 229	25,847 5,166
Liquors and Beverages.			Orchards acres Other cultivated, acres	45%	701
(use), gals gals.	6,780 4,682	431 304	Other cultivated, acres	42	200
(use) gals. Cider, boiled (use), gals.	50	18	Uncultivated:		9
Poultry Products.		\$1,498	Permanent pasture, acres Unimprovable,* acres Mines, quarries, pits, etc., acres	2,257 45	14,561
Gras doz.	4,470	\$23	Mines, quarries, pits, etc., acres	40	290
Teathers,	5	1	Woodland:		
Poultry, dressed; chickens, 1bs.	262 740	123 124	Over 3   years' growth acres	914	8,979
'ouitry, dressed: turkeys, Ibs.	2,611	427	Of 30 years or less, acres Not classified, acres	1,425 1,578	4,915 14,550
Wood Products.		\$1,957			
Aslas (mas) Lan	0-2	15	Buildings.		\$25,700
Thereod (sale), but.  Firewood (sale), cords  use, cords  umber (sale), M 11.  (use, M it.	6.700		Dwelling-houses,	0.1	14.1 10.1
use cords	78 340	223 057	Barns, Granaries, Hog-houses, Outpuildings,	4	211
umber (sale), M it.	213	30	Hog-houses,	+	17:
osts, fence (use),	S70	84 61	Sheds	5	170
			Outouildings, Sheds. Sugar-houses. Other buildings,	4	185
Wooden Goods.		\$17	outer outlangs,		
Axe handles (sale),	36 10	14	Machines, Implements, etc.		\$5,5,5
			Carts, wagens, harnesses, etc.,	~	
Other Products.		\$60	Cultivators	18	
foft soap (use), bbls.	15,3	63	Harrows, Hay cutters, Horse rakes, Implements	23	1:02
Cereals.		\$2,440	Hay cutters,	5 20	22 420
Barley, bu.	20	- 4	Implement.	-	200
Buckwheat, bu.	319 1,935	$\frac{158}{1.154}$	Mowing machines,	23	17
100	9	15	Other machines,	-	25.6
Pats, bu.	2,952	1,112	7,		510 000
.,.,		2)			
Fruits, Berries, and Nuts.		\$896	Bulls,	6 39	120 206
Apples, bu. Pitron, lbs.	2,350	811	Colts,	15 20	1,050 413
rab-apples, bu.	100 50	4 10	Dogs,	21	12
rab-apples, bu.	5	4.5	Heliers.	1,024	
lums, bu.	14	34 24	Hens and chickens, 1logs,	0.1	19114
			Houses, Lumbs, Mileh cows,	52 72	5,185 276
		\$9,511	Milch cows,	111	4,040
Iay, clover tons English tons	4 505	40	Pigs,	59	183
meadow tons	110	6,027 1,287	Sheep, Saxony	57	202
not classified, tons	99 45	1,074	Saxony,	\$00 5	1,225 175
'odder, corn tons	49	383 160	Steers,	350	477
dry tons	49 6	460	Other animals,	- 1	473
ont tons Beets (for stock), bn.	20	70 7	Fruit Trees and Vines.		\$6,589
				2,279	5,950
Meats and Game.		\$1,551	Apple,	50	50
Seef, lbs.	4,860	295 - 210	Crab-apple	52 113	61 31.9
futton, lbs.	3,115 16,402	973	Pear,	28	110
Pork, lbs.				11	1.1

# AGRICULTURAL PRODUCTS AND PROPERTY — Continued. COUNTY OF BERKSHIRE. TOWN OF NEW ASHFORD — Concluded.

PRODUCTS AND PROPERTY.	Quant	ity	Value	PRODUCTS AND PROPERTY. Quantity Value
Aggregates.				Aggregates - Con.
Products.			\$32,087	Products—Con.
Animal products, Clothing, needle-work, etc., . Dairy products,			2,496 10 7,222 709	Hay, straw, and fodder, \$9,51     Meats and game,
Liquors and beverages, Poultry products,		•	753 1,498	Property. \$131,80
Wood products,			1,957	Land,
Other products,			$\frac{63}{2,446}$	Machines, implements, etc.,
Fruits, berries, and nuts, .		.	886	Fruit trees and vines, 6,58

#### COUNTY OF BERKSHIRE. TOWN OF NEW MARLBOROUGH.

Products.			Wood Products.		\$26,566
Animal Products.		\$14,112	Ashes (sale), bu.	10	2
Beeswax (sale), lbs.	32	8	(use), bu. Chareoal (sale), bu.	3,419	749
(man) lba	23	5	Charcoal (sale), bu.	9,800 1,317	880 108
Calf skins,	29	21	Fence rails (use), Firewood (sale), Guest, Firewood (sale), Guest, Guest	3,133	5,985
('andles (use), lbs.	962	118	(use) cords	3,023	9,105
Hides,	63	197	Hoop poles (sale),	11,300	79
Honey, lbs.	685	95 13,263	Lumber (sale), M ft.	478	5,902
Manure, cords	5,439 22	13,203	(use), M ft.	242	3,055
Wool other than merine		10	Poles, telegraph	210	216
or Saxony, lbs.	2,469	395	Posts, fence (sale),	850	113
or isuaouj,			Pailroad clospora	1,278 200	243 80
Dairy Products.		\$78,077	Poles, telegraph	14	49
Butter (sale), lbs.	76,296	16,973	Daningies (suit),	11	10
(use), lbs. Cheese (sale), lbs. (use), lbs.	31,606	6,561	Wooden Goods.		\$63
Cheese (sale), lbs.	1,150	96	Ava handles (sale)	100	50
(use), lbs.	2,856	255	Axe handles (sale), (use),	38	13
Cream, gals. Milk, gals.	3,213	2,227	(450),		, ,
Milk, gals.	643,812	51,965	Other Products.		\$11,986
Food Products.		\$5,285	Liniment (sala) hot's	108	55
	• •	1	Liniment (sale), bot's Seeds, garden, field, and	190	1
Canned fruit (use), lbs.	12,057	1,745	flower bs.	10	1
Catsup (use), qts. Dried fruit (sale), lbs.	11 150	3 15	Soft soap (sale), bbls. (use), bbls Tobacco, lbs.	51/2	27
(use), lbs.	1,342	143	(use), bbls	973%	506
Horse radish, grated (use), bot's	1,342	3	Tobacco, lbs.	80,707	11,397
Ice tons	1,708	1,035	Cercals.		\$19,541
Ice, tons Maple molasses (sale), gals.	196	96			' '
(use), gais.	388	388	Barley, bu. Buckwheat, bu. Corn, Indian bu.	70	46
Maple sugar (sale), lbs.	4,768	555	Buckwheat, bu.	4,077	1,329
(use), lbs.	5,087	544 32	Corn, Indian bu.	13,082 29	7,397 19
(use), lbs. Pickles (use), bbls. Vinegar (sale), gals.	2,179	227	Oats, bu.	16,391	7,612
(use), gals.	2,595	499	Bye bu.	1.853	3,068
(use), gais.	2,	100	pop bu. Oats, bu. Rye, bu. Wheat, bu.	70	70
Hothouse and Hothed Products.		\$15		ļ	00 510
Cabbage plants	4,100	9	Fruits, Berries, and Nuts.		\$6,540
Cabbage plants,	145	6	Apples, bu.	40,626	5,210
			Blackberries, qts.	361	33
Liquors and Beverages.		\$2,614	Blueberries, qts.	285 31	28 15
Cider (sale), gals.	16,303	575	Butternuts, bu. Cherries, bu.	76	140
(use), gals.	48,543	1,812	Chestnuts	17	47
(use), gals. Cider, boiled (use), gals.	379	185	Citron lbs.	230	10
Wine (sale), gals. (use), gals.	33	40	Citron, lbs. Crab-apples,	55	41
(use), gais.	00	40	Cramberries,	1	4
Nursery Products.	1	\$6	Currants, qts.	1,242	
*	1	6	Gooseberries, qts.	6 56	61
Trees, fruit	12	ь	Grapes, du. Grapes, bu. Hucsleberries, qts. Mclons, Pears, bu. Plums, bu.	2,063	191
Poultry Products.		\$9,286	Melons	43	5
5		1 * '	Pears bu.	4431/	
Eggs, doz.	26,820	5,252	Plums, bu.	139	112
Feathers, bu.	177 2,360	1,019	maspherries, qus.	381	39
Poultry, dressed : chickens, lbs.	15,006	2,305	Shellbarks, bu.	17	32
Poultry, dressed : geese lbs.	480	76	Strawberries, qts.	2,288	231
Poultry, dressed: geese, . lbs. Poultry, dressed: turkeys, . lbs.	3,204	529	Hay, Straw, and Fodder.		\$61,410
Poultry, dressed : other than	, , , ,			1	
chickens, geese, and tur-		45	Hay, clover tons English tons	226½ 1,537½	
keys, lbs.	310				

COUNTY OF BERKSHIRE. TOWN OF NEW MARLBOROUGH — Concluded.

	rγ.	Quantity	Value	PRODUCTS AND PROPERTY.	Quantity	Value
Hay, Straw, and Fodder-	-Con.			Machines, Implements, etc.		\$35,612
Hay, meadow		2,769	\$25,503	Carts, wagens, harnesses, etc.,	-	25,0004
	tons	63	31 471	Cultivators,	114 72	402
	tons	6511.	4,535	Feed entters,	185	902
Fodder, corn		5551,	2,897	Hay cutters,	51	200
dry	tons	$4251_2$	2,122	Huy tedders,	5	171
out	tons	22	220	Horse hoes,	57	256 551
Stover,	tons	1813	112	Horse rakes.	100	5×1 1,774 2,930 2,429
Beets (for stock),	bu.	135	42		-	21,9030
Turnips (for stock),	bu.	6,819	1.163	Mowing machines,	108	2,429
Meats and Game.			\$22,736	Plows,	553	1,090
	lbs.	100,066		Threshing machines,	5	230
	lbs.	6,527	6,170 368	Other machines,	-	4.56
Perk	lbs.	123,768	6,901			
Tripe,	lbs.	400	21	Domestic Animals, etc.		\$111,903
	lbs.	155,848 20	9,200	Bees (swarms of),	89	(1+1) (1+1)
Game, wild	TUS.	~0		Duns	61	1.455
Vegetables.			\$17,000	Callive	367	3,664 2,886
•	bu.	110		Colts,	\$2	751
string and shell .	bu.	51,	11	Ducks,	124	70
Beet greens,	bu.	1	1	Dogs. Ducks, Geese, Guinea fowls,	104	152
Beets, table	bu.	15 14,517	981	Guinea fowls,	64 230	$\frac{27}{4,676}$
Carrots.	bu.	910	380	Hens and chickens,	7,480	3,316
Celery	b'nch's	325	26	Hogs,	361	4.542
Carrots,	bu.	145	88		376	\$4,852
Cucumbers,	bii. į	$\frac{2416}{2,500}$	33 19	Lambs,	108 1,532	46,170
Lettuce	heads	1,020	4	Oxen,	56	3,655
Onions,	hu.	61	45	Pigs	340	1,128
Oyster plant,		3	5	Sheep: other than merino or	522	2,130
Potatoes,	bn.	20,727 842,450	10,271 1,305	Saxony,	17	516
Radishes,	b'neh's	12	1,500	Turkeys,	778	1,143
Rhubarb,	lbs.	60	3		1	
Squashes,	lbs.	1,315	23 20	Fruit Trees and Vines.	1	\$50,460
Turning table	bu.	1,378	331	Apple,	15,260	44,677
Turnips, table Not classified,			3,500	Butternut,	451	313
				Cherry,	198	249
Property.				Chestnut,	301 105	638 253
rioperty.				Hickory	284	634
Land.	acres	30,1294	\$ 189 798	Marthonium		
1.4714.			G4003100	minioerry,	15	
Cultivated:				Mulberry,	121	132
Cultivated: Hay (used for),	acres	4,55914	138,207	1 Cui,		$ \begin{array}{c} 8 \\ 132 \\ 2,105 \\ 551 \end{array} $
Cultivated: Hay (used for),	acres	2,0793	138,207 58,006	Peach,	121 862 327 60	132 2,105 551 84
Cultivated: Hay (used for),	acres	2,0793	138,207 58,006 125	Plum,	121 862 327 60 2	132 2,105 551 84
Cultivated: Hay (used for), Principal crops (used for), Nurseries, Orchards, Seed gardens,	acres acres acres acres	$\begin{bmatrix} 2,079^3 \\ 1^4 \\ 276^5 \\ 23^3 \end{bmatrix}$	138,207 58,006 125 10,403 385	Plum, Quince, Shellbark, Walnut,	121 862 327 60 2	132 2,105 551 84 6
Cultivated: Hay (used for), Principal crops (used for), Surseries, Orchards,	acres acres acres acres	$\frac{1}{1}$ 2,0793 $_{3}$	138,207 58,006 125 10,403 385	Plum,	121 862 327 60 2	132 2,105 551 84
Cultivated: Hay (used for), Principal crops (used for), Nurseries, Orchards, Seed gardens, Other cultivated,	acres acres acres acres	$\begin{bmatrix} 2,079^3 \\ 1^4 \\ 276^5 \\ 23^3 \end{bmatrix}$	138,207 58,006 125 10,403 385	Plum, Quince, Shellbark, Walnut,	121 862 327 60 2	132 2,105 551 84 6
Cultivated: Hay (used for), Principal crops (used for), Nurscries, Orchards, Seed gardens, Other cultivated, Permanent pasture,	acres acres acres acres acres acres	2,079 <sup>3</sup> , 1 <sup>1</sup> , 276 <sup>3</sup> , 23 <sup>3</sup> , 3,359 <sup>3</sup> ; 7,107 <sup>3</sup> ,	138,207 58,006 125 10,403 385 63,166	Plum,	121 862 327 60 2	132 2,105 551 84 6
Cultivated: Hay (used for), Principal crops (used for), Nurscries, Orchards, Seed gardens, Other cultivated, Permanent pasture,	acres acres acres acres acres acres	2,079 <sup>3</sup> , 1 <sup>1</sup> 4 276 <sup>3</sup> 6 233 <sup>4</sup> 2,559 <sup>3</sup> 6 7,107 <sup>3</sup> 4 2,608 <sup>1</sup> 4	138,207 58,006 125 10,403 385 63,166 64,287 15,841	Plum, Quince, Shellbark, Walnut,	121 862 327 60 2	132 2,105 551 84 6
Cultivated: Hay (used for), Principal crops (used for), Nurseries, Orchards, Seed gardens, Other cultivated, Uncultivated: Permanent pasture, Other unimproved, Unimprovable,	acres acres acres acres acres acres acres acres acres	2,079 <sup>3</sup> , 1 <sup>1</sup> 4 276 <sup>3</sup> 8 233 <sub>4</sub> 3,359 <sup>3</sup> 8 7,107 <sup>3</sup> 4 2,608 <sup>1</sup> 4 806 <sup>1</sup>	138,207 58,006 125 10,403 385 63,166 64,287 15,841 1,712	Plum,	121 862 327 60 2	132 2,105 554 84 6 18 702
Cultivated: Hay (used for), Principal crops (used for), Nurscries, Orchards, Seed gardens, Other cultivated, Permanent pasture,	acres acres acres acres acres acres acres acres acres	2,079 <sup>3</sup> , 1 <sup>1</sup> 4 276 <sup>3</sup> 6 233 <sup>4</sup> 2,559 <sup>3</sup> 6 7,107 <sup>3</sup> 4 2,608 <sup>1</sup> 4	138,207 58,006 125 10,403 385 63,166 64,287 15,841	Plum,	121 862 327 60 2	132 2,105 551 84 6 18 702
Cultivated: Hay (used for), Principal crops (used for), Nurseries, Orchards, Seed gardens, Other cultivated, Uncultivated: Permanent pasture, Other unimproved, Unimprovable, Mues quarries, pits, etc., Woodland:	acres	2,079 <sup>3</sup> , 1 <sup>1</sup> , 276 <sup>5</sup> s 276 <sup>3</sup> s 3,959 <sup>3</sup> g 7,107 <sup>3</sup> g 2,608 <sup>1</sup> g 806 <sup>3</sup> g 3 <sup>1</sup> g	138,207 58,006 125 10,403 385 63,166 64,287 15,841 1,712 110	Plum, Quince, Sheilbark, Walnut, Grape vines,  Aggregates.  Products.  Animal products,	121 862 327 60 2	\$275,537 \$4 6 18 702
Cultivated: Hay (used for), Principal crops (used for), Nurseries, Orchards, Seed gardens, Other cultivated, Uncultivated: Permanent pasture, Other unimproved, Unimprovable, Miues, quarries, pits, etc., Woodland: Over 30 years' growth,	acres	2,0793, 114, 2765s, 233, 3,5593g 7,10734, 2,6081, 8061, 314	138,207 58,006 125 10,403 385 63,166 64,287 15,841 1,712 110	Plum, Quince, Sheilbark, Walnut, Grape vines,  Aggregates.  Products.  Animal products, Dairy products, Evol. trackings	121 862 827 60 2 16 875	\$275,507 \$44 \$702 \$275,507 \$275,507 \$275,507 5,275
Cultivated: Hay (used for), Principal crops (used for), Nurseries, Orchards, Seed gardens, Other cultivated, Uncultivated: Permanent pasture, Other unimproved, Unimprovable, Mues quarries, pits, etc., Woodland:	acres	2,079 <sup>3</sup> , 1 <sup>1</sup> , 276 <sup>5</sup> s 276 <sup>3</sup> s 3,959 <sup>3</sup> g 7,107 <sup>3</sup> g 2,608 <sup>1</sup> g 806 <sup>3</sup> g 3 <sup>1</sup> g	138,207 58,006 125 10,403 385 63,166 64,287 15,841 1,712 110	Plum, Quince, Sheilbark, Walnut, Grape vines,  Aggregates.  Products.  Animal products, Dairy products, Food products. Hothouse and hothed products.	121 862 327 60 2 16 375	\$275,507 \$2,705 \$551 \$4 6 18 702 \$275,507 14,112 78,077 5285 15
Cultivated: Hay (used for), Principal crops (used for), Nurseries, Orchards, Seed gardens, Other cultivated, Uncultivated: Permanent pasture, Other unimproved, Unimprovable, Mines, quarries, pits, etc., Woodland: Over 30 years' growth, Of 30 years or less,	acres	2,079% 114, 2768% 2334 3,950% 7,107% 2,608% 806% 304 2,082% 7,121%	138,207 58,006 125 10,403 385 63,166 64,287 15,841 1,712 110 54,853 82,643	Plum, Quince, Sheilbark, Walnut, Grape vines,  Aggregates.  Products.  Animal products, Dairy products, Food products. Hothouse and hothed products.	121 862 327 60 2 16 375	\$275,507 \$4,112 \$275,507 \$275,507 \$275,507 5,255 15 2,014
Cultivated: Hay (used for), Principal crops (used for), Nurseries, Orchards, Seed gardens, Other cultivated, Uncultivated: Permanent pasture, Other unimproved, Unimprovable, Muess quarries, pits, etc., Woodland: Over 30 years' growth, Of 30 years or less,  Euildings.	acres	2,079% 114 2768% 2334 0,950% 7,107% 2,608% 806% 806% 314 2,082% 7,121%	138,207 58,006 125 10,403 385 63,166 64,287 15,841 1,712 110 54,853 82,643 \$390,315	Plum, Quince, Shellbark, Walnut, Grape vines,  Aggregates.  Products.  Animal products, Dairy products, Food products, Ilothouse and hotbed products. Liquors and bevenues, Nursery products, Nursery products,	121 862 227 60 2 16 375	\$275,537 \$275,537 \$275,537 \$275,537 \$2,614
Cultivated: Hay (used for), Principal crops (used for), Nurseries, Orchards, Seed gardens, Other cultivated, Uncultivated: Permanent pasture, Other unimproved, Unimprovable, Miues, quarries, pits, etc., Woodland: Over 30 years' growth, Of 30 years or less,  Baildings. Dwelling-houses,	acres	2,079 % 1 % 276 % 233 % 2,559 % 7,107 % 2,608 % 806 % 3 % 2,082 % 7,121 % 276	138,207 58,006 125 10,403 385 63,166 64,287 15,841 1,712 110 54,853 82,643 \$390,315	Plum, Quince, Shellbark, Walnut, Grape vines,  Aggregates.  Products.  Animal products, Dairy products, Food products, Ilothouse and hotbed products. Liquors and bevenues, Nursery products, Nursery products,	121 862 227 60 2 16 375	\$210,507 \$41 6 18 18 702 \$210,507 14,112 78,077 5,058 15 2,611 9,056
Cultivated: Hay (used for), Principal crops (used for), Nurseries, Orchards, Seed gardens, Other cultivated, Uncultivated: Permanent pasture, Other unimproved, Unimprovable, Mues, quarries, pits, etc., Woodland: Over 30 years' growth, Of 30 years or less,  Eaildings. Dwelling.houses, Burns.	acres	2,079% 14,276% 237% 3,059% 7,107% 2,698% 800% 514 2,082% 7,021% 	138,207 58,066 125 10,403 385 63,166 64,287 15,841 1,712 110 54,853 82,643 \$390,315 291,659 114,125	Plum, Quince, Shellbark, Walnut, Grape vines,  Aggregates.  Products.  Animal products, Dairy products, Food products, Ilothouse and hotbed products. Liquors and bevenues, Nursery products, Nursery products,	121 862 227 60 2 16 375	\$215,507 \$105 \$11 \$11 \$18 \$18 \$18 \$100 \$215,507 \$15,107 \$15,
Cultivated: Hay (used for), Principal crops (used for), Nurseries, Orchards, Seed gardens, Other cultivated, Uncultivated: Permanent pasture, Other unimproved, Unimprovable, Mues, quarries, pits, etc., Woodland: Over 30 years' growth, Of 30 years or less,  Eaildings. Dwelling.houses, Burns.	acres	2,079 % 1 % 276 % 233 % 2,559 % 7,107 % 2,608 % 806 % 3 % 2,082 % 7,121 % 276	138,207 58,006 125 10,403 385 63,166 64,287 15,841 1,712 110 54,853 82,643 \$390,315	Plum, Quince, Shellbark, Walnut, Grape vines,  Aggregates.  Products.  Animal products, Dairy products, Food products, Ilothouse and hotbed products. Liquors and bevenues, Nursery products, Nursery products,	121 862 227 60 2 16 375	\$275,507 14.112 5.05 \$275,507 14.112 5.05 15 2.06 11.05
Cultivated: Hay (used for), Principal crops (used for), Nurseries, Orchards, Seed gardens, Other cultivated; Permanent pasture, Other unimproved, Unimprovable, Miues, quarries, pits, etc., Woodland: Over 30 years' growth, Of 30 years or less, Buildings. Dwelling-houses, Burns, Carria-ga-houses, Cider taills, Granaries.	acres	2,079°, 14', 276°, 23°4' 0,550°, 7,107°4' 2,60°8', 806°2', 14' 7,221°, 2,082°4' 7,221°, 44' 55' 44' 55' 44'	138,207 58,006 125 10,403 385 63,166 64,287 15,841 1,712 110 54,853 \$2,643 \$390,315 291,659 114,125 4,859 4,859 4,859	Plum, Quince, Shellbark, Walnut, Grape vines,  Aggregates.  Products.  Animal products, Dairy products, Food products, Ilothouse and hotbed products. Liquors and bevenues, Nursery products, Nursery products,	121 862 227 60 2 16 375	\$215,537 \$215,537 \$215,537 \$216,537 \$21
Cultivated: Hay (used for), Principal crops (used for), Nurseries, Orchards, Seed gardens, Other cultivated.  Uncultivated: Permanent pasture, Other unimproved, Unimprovable, Mines, quarries, pits, etc., Woodland: Over 50 years' growth, Of 50 years or less,  Buildings. Dwelling-houses, Barns, Carriage-houses, Cider taills, Grabaaries, Grist and saw mills.	acres	2,079-5 14-12-13-4 23-4 0,350-5 7,107-3,1 2,608-1,- 50-1,- 12-13-2 1,021-1,- 14-1 2,08-2-3,1 7,221-1,- 27-6 44-4 44-1 18-1 18-1 8-1 18-1 18-1 18-1	138,207 58,006 125 10,403 385 63,166 64,287 15,841 1,712 110 54,853 82,643 \$390,315 231,659 144,125 4,853 4,543 1,215 16,225	Plum, Quince, Shellbark, Walnut, Grape vines,  Aggregates.  Products.  Animal products, Dairy products, Food products, Ilothouse and hotbed products. Liquors and bevenues, Nursery products, Nursery products,	121 862 227 60 2 16 375	\$215,507 \$215,507 \$216,507 \$216,507 \$216,507 \$216,14 \$
Cultivated: Hay (used for), Principal crops (used for), Nurseries, Orchards, Seed gardens, Other cultivated.  Uncultivated: Permanent pasture, Other unimproved, Unimprovable, Mines, quarries, pits, etc., Woodland: Over 50 years' growth, Of 50 years or less,  Buildings. Dwelling-houses, Barns, Carriage-houses, Cider taills, Grabaaries, Grist and saw mills.	acres	2,079°s 14's 276°s 23°s 3,550°s 7,107°s's 2,68°s's 806°s 30's 40's 2,082°s 7,221°s 40's 41's 55's 41's 18's 41's 18's 18's 18's 18's 18's 18's 18's 1	138,207 58,006 125 10,403 385 63,166 64,287 15,841 1,712 110 54,853 82,643 \$20,015 221,659 4,859 4,859 4,569 1,215 16,259	Plum, Quince, Shellbark, Walnut, Grape vines,  Aggregates.  Products.  Animal products, Dairy products, Food products, Ilothouse and hotbed products. Liquors and bevenues, Nursery products, Nursery products,	121 862 227 60 2 16 375	\$215,507 \$215,507 \$215,507 \$216,507 \$216,507 \$216,507 \$216,507 \$216,507 \$216,507 \$216,507 \$216,507 \$216,507 \$216,507
Cultivated: Hay (used for), Principal crops (used for), Nurseries, Orchards, Seed gardens, Other cultivated, Uncultivated: Permanent pasture, Other unimproved, Unimprovable, Mues, quarries, pits, etc., Woodland: Over 30 years' growth, Of 30 years or less,  Euildings. Dwelling houses, Barris, Carriage-houses, Cider taills, Granaries, Granaries, Granaries, Hon-houses, Les-houses, Cortestivanes, Cortestivanes	acres	2,079-5 14-12-13-4 23-4 0,350-5 7,107-3,1 2,608-1,- 50-1,- 12-13-2 1,021-1,- 14-1 2,08-2-3,1 7,221-1,- 27-6 44-4 44-1 18-1 18-1 8-1 18-1 18-1 18-1	138,207 58,006 125 10,403 385 63,166 64,287 15,841 1,712 110 54,853 82,643 \$200,315 231,659 144,125 4,859 4,859 121,659 14,125 1,215 16,209 1,215 1,215 1,215 1,215	Plum, Quince, Shellbark, Walnut, Grape vines,  Aggregates.  Products.  Animal products, Dairy products, Food products, Ilothouse and hotbed products. Liquors and bevenues, Nursery products, Nursery products,	121 862 227 60 2 16 375	\$215,507 \$215,507 \$215,507 \$216,507 \$216,507 \$216,507 \$216,507 \$216,507 \$216,507 \$216,507 \$216,507 \$216,507 \$216,507
Cultivated: Hay (used for), Principal crops (used for), Nurseries, Orchards, Seed gardens, Other cultivated, Uncultivated: Permanent pasture, Other unimproved, Unimprovable, Mues, quarries, pits, etc., Woodland: Over 30 years' growth, Of 30 years or less,  Euildings. Dwelling houses, Barris, Carriage-houses, Cider taills, Granaries, Granaries, Granaries, Hon-houses, Les-houses, Cortestivanes, Cortestivanes	acres	2,079°s 174°s 23°s 33°s 33°s 33°s 7,107°s 2,608°s 30°s 31°s 276°s 444 35°s 44 13°s 38°s 38°s 38°s 38°s 41°s 11°s 38°s 38°s 38°s 38°s 38°s 38°s 38°s 38	138,207 58,006 125 10,403 385 63,166 64,287 15,841 1,712 110 54,853 82,643 \$390,315 231,659 144,125 4,859 1,215 16,200 1,215	Plum, Quince, Shellbark, Walnut, Grape vines,   Aggregates.  Products.  Animal products, Dairy products, Food products, Hothouse and hothed products. Liquors and beverages, Nursery products, Poultry products, Woodle products, Woodle products, Woodle goods, Other products, Pruits, berries, and mits, Hay, straw, and fodder. Meats and game. Vegetables,	121 862 827 60 2 16 375	\$215,500 \$275,500 \$275,500 \$275,500 \$275,500 \$275,500 \$275,500 \$275,500 \$275,500 \$275,500
Cultivated: Hay (used for), Principal crops (used for), Nurseries, Orchards, Seed gardens, Other cultivated, Uncultivated: Permanent pasture, Other unimproved, Unimprovable, Mues, quarries, pits, etc., Woodland: Over 30 years' growth, Of 30 years or less,  Euildings. Dwelling houses, Barris, Carriage-houses, Cider taills, Granaries, Granaries, Granaries, Hon-houses, Les-houses, Cortestivanes, Cortestivanes	acres	2,079°s 14°s 23°s 23°s 2,330°s 7,107°s 2,698°s 30°s 30°s 41°s 2,082°s 7,521°s 41°s 41°s 41°s 41°s 41°s 41°s 41°s 4	138,207 58,906 125 10,403 385 63,166 64,287 15,841 1,712 110 54,853 82,643 \$290,315 231,659 114,125 4,850 4,850 1,215 16,250 1,215 1	Plum, Quince, Sheilbark, Walnut, Grape vines,  Aggregates.  Products.  Animal products, Food products, Hothouse and hothed products. Liquors and bevetages, Nursery products, Wooden goods, Other products, Wooden goods, Cereals, Fruits, berries, and mits, Hay, straw, and fodder. Meats and game. Vegetables,  Property.	121 862 827 60 2 16 375	\$275,537 \$27
Cultivated: Hay (used for), Principal crops (used for), Nurseries, Orchards, Seed gardens, Other cultivated, Uncultivated: Permanent pasture, Other unimproved, Unimprovable, Mues, quarries, pits, etc., Woodland: Over 30 years' growth, Of 30 years or less,  Euildings. Dwelling houses, Barris, Carriage-houses, Cider taills, Granaries, Granaries, Granaries, Hon-houses, Les-houses, Cortestivanes, Cortestivanes	acres	2,079°, 1°4, 276°, 23°4, 2,050°, 30°4, 2,08°4, 30°4, 30°4, 444, 45°5, 444, 48°5, 88°	138,207 58,006 125 10,403 385 63,166 64,287 15,841 1,712 110 54,853 82,643 \$200,315 221,650 4,550 4,550 4,550 4,550 1,215 16,250 1,215 1,275 1,2	Plum, Quince, Sheilbark, Walnut, Grape vines,  Aggregates.  Products.  Animal products, Food products, Hothouse and hothed products. Liquors and bevetages, Nursery products, Wooden goods, Other products, Wooden goods, Cereals, Fruits, berries, and mits, Hay, straw, and fodder. Meats and game. Vegetables,  Property.	121 862 827 60 2 16 375	\$275,537  \$275,537  \$4,112  \$275,537  14,112  \$5,000  \$1,000
Cultivated: Hay (used for), Principal crops (used for), Nurseries, Orchards, Seed gardens, Other cultivated: Permanent pasture, Other unimproved, Unimprovable, Mues, quarries, pits, etc., Woodland: Over 30 years' growth, Of 30 years or less,  Entition, Carriage-houses, Cateriage-houses, Cider taills, Granaties, Granaties, Granaties, Hen-houses, Lee-houses, Contaulidings, Shops, Storden,	acres	2,079°s 14°s 23°s 23°s 2,330°s 7,107°s 2,698°s 30°s 30°s 41°s 2,082°s 7,521°s 41°s 41°s 41°s 41°s 41°s 41°s 41°s 4	138,207 58,906 125 10,403 385 63,166 64,287 15,841 1,712 110 54,853 82,643 \$290,315 231,659 114,125 4,850 4,850 1,215 16,250 1,215 1	Plum, Quince, Sheilbark, Walnut, Grape vines,  Aggregates.  Products.  Animal products, Food products, Hothouse and hothed products. Liquors and bevetages, Nursery products, Wooden goods, Other products, Wooden goods, Cereals, Fruits, berries, and mits, Hay, straw, and fodder. Meats and game. Vegetables,  Property.	121 862 827 60 2 16 375	\$215,537 \$215,537 \$215,537 \$215,537 \$216,537 \$216,137 \$22,536 \$23,537 \$2,641 \$3,67 \$4,153,537 \$4,153,537 \$3,67 \$3,
Cultivated: Hay (used for), Principal crops (used for), Nurseries, Orchards, Seed gardens, Other cultivated, Uncultivated : Permanent pasture, Other unimproved, Unimprovable, Miues, quarries, pits, etc., Woodland: Over 30 years' growth, Of 30 years or less, Buttis, Carriage-houses, Barns, Carriage-houses, Gider taills, Granaries,	acres	2,079°s 14°4 23°4 2,33°4 2,330°4 2,608°4 2,608°4 7,221°s 444 55 4 4 18 8 8 32 31 112 20 8	138,207 58,006 125 10,403 385 63,166 64,287 15,841 1,712 110 54,853 \$2,643 \$390,315 291,659 14,125 4,859 4,859 4,859 1,215 1,215 1,215 1,215 6,671 3,605 2,625 7,700	Plum, Quince, Sheilbark, Walnut, Grape vines,  Products.  Animal products, Dairy products, Food products, Hothouse and hothed products. Liquors and beverages, Nursery products, Woodle products, Woodle products, Woodle goods, Other products, Pouity products, Woodle goods, Other products, Projects, Projects, Property.  Land, Buildings,	121 862 827 60 2 16 375	\$215,507 \$215,507 \$215,507 \$216,507 \$216,507 \$217,507 \$250,507 \$25

COUNTY OF BERKSHIRE. TOWN OF NORTH ADAMS.

PRODUCTS AND PROPERTY.	Quantity	Value	PRODUCTS AND PROPERTY.	Quantity	Value
Products.			Cereals — Con.		
Animal Products.		\$6,449	Corn, pop bu.	199	\$288
Beeswax (sale), lbs. (use), lbs.	12	1 120	Oats, bu. Rye, bu.	2,663 70	1,151 47
Calf skins	212	132			
Calf skins,	195	19	Fruits, Berries, and Nuts.		\$4,217 2,335
Honey, lbs.	2,000	133 406 5,426 96 153	Apples, bu. Butternuts, bu. Cherries, bu. Crab-apples, bu. Currants, qts. Grapes, bu. Pears, bu. Plums, bu. Raspberries, qts. Strawberries, qts.	5,158 8	2,555
Manure, cords	1,39612	5,426	Cherries, bu.	33	97
Wool, merino lbs.	550	153	Currants,	741 <sub>2</sub> 1,026	101
Wool, other than mermo	1		Grapes, bu. }	41	98
or Saxony, Ibs.	365	79	Pears, bu.	519	1,233
Pairy Products.		\$31,928	Plums, bu.	124	98 39 1,233 160 3
Butter (sale), lbs.	25,282	7,300	Raspberries, qts. Strawberries ots.	880 880	3 98
Cheese (sale) lbs.	11,315 9,800	3,110 840			i
(use), lbs. Cheese (sale), lbs. Cream, gals. Milk, gals.		840 59	Hay, Straw, and Fodder.		
Milk, gals.	198,658	20,619	Hay, clover tons	21½ 1,155	186 22,149
Food Products.		\$727 427	Hay, clover tons English tons meadow tons millet	91314	14,971
Canned fruit (use), lbs.	2,354	427	millet tons	1312	360   102
Catsup (use), qts. Dried fruit (use)	6 60	3 6	neadow tons   neadow tons   nilet tons   t	87	360 102 873 109
Ice, tons	1	2	Fodder, barley tons	102	109 1,755
Maple molasses (use), gals.	63	62	dry tons	137	1,352
(use), lbs.	212	21	Maslin oat tons	64	1,018
Pickles 'use), bbls.	559	43 121	Beets (for stock), bu.	785 2	30 207
Thegat (use), gais.	000	104	Turnips (for stock), bu.	245	76
Greenhouse Trouncts.		\$1,149	Meats and Game.	1	\$6,307
Plants, flowering and other .	-	1,149	Beef, lbs. Mutton, lbs. Pork, lbs. Veal, lbs.	27,220	1,666
Hothouse and Hothed Products.		\$236	Mutton, lbs.	4,515 46,516	298 3,123
Cabbage plants,	16,500	53	Veal, lbs.	17,102	1,220
Celery plants,	2,900 3,250	45	T7 - ( -1 ) -		\$13,101
Tomato pants,	0,=30	208	Vegetable s.  Asparagus, b'nch Beans, bu.  string and shell bu Beet greens, bu. Calbage, heads Carrets, bu. Cauliflower, heads Celery, b'nch' Corn, green bu. Cucumbers, bu. Cucumbers, bu.	10)	10
Liquors and Beverages.		\$597	Beans, bu.	69	200
Cider (sale), gals.	1,786	137	string and shell bu	40	40 5
Cider, boiled (use), gals.	4,455	93 93	Beets, table bu.	183	112
Wine (sale), gals.	25	7.0	Cabbage, heads	18,706	1,586 89
(use), gas.	10	22	Cauliflower, heads	50	5
Poultry Products.		\$4,748	Celery, b'nch'	4,700	162 801
Eggs, doz. Feathers, lbs. Manure, hen and bird bu, Poultry, dressed : chickens, lbs. Poultry, dressed : turkeys, lbs. Poultry, dressed : other than	13,258 70 772	3,279	Cucumbers, bu.)	74	83
Manure, hen and bird bu.	772	261	T attende	2,200	20 61
Poultry, dressed ; chickens, lbs.	4,485	1,044	Onions, heads	2,313	191
Poultry, dressed turkeys, 10s. Poultry, dressed tother than	752	190	Parsnips, bu.	5	338
chickens, geese, and tur- keys, lbs.	9		Pease, green bu.	10,618	6,355
		2	Pumpkins, lbs.	153,158	160
Wood Products.		\$4,994	Lettuce, heads Onions, bu. Parsnips, bu. Pense, green bu. Potatoes, bu. Pumpkins, libs. Radishes, lebent Rhut arb, lbs. Squashes, bu. Turnips, table bu. Not classified,	1,400	10 29
Ashes (use), bu.		397 103	Squashes, lbs.	68,783	1,096
Firewood (sale),	1,475 324 678	1,000 1,000	Turnips, table bu.	555	454 234
(use), cords	678	2,462	b'nch's	100	15
Lumber (sale), M It.	618 3 6 342	65	Not classified,	-	1,042
	342	230	Property.		
Posts, feuce (sale), (use),	202 955	55 191	Land. acres	9,60312	\$324,159
Railroad sleepers,	230	02	Cultivated: Hay (used for), acres	1,9495	136,924
Wooden Goods.		\$186	Principal crops (used for), acres	372	30,180
Axe handles (usc),	1 +	1	Market gardens, acres Orchards, acres	7.5% 75%	2,462 4,574
Brushes (sale),	3,600	155	Other cultivated, acres	43€	752
Other Products.		\$127	Uncultivated:	0.700	00.30-
Soft soap (use), bbls.	321/2	127	Permanent pasture, acres Other unimproved, acres	3,199 927	69,669 663
	02 2		Thimprovable, acres	211,1	349
Cereals.		\$3,463	Mines, quarries, pits, etc., acres	15	1,665
Barley, bu. Buckwheat, bu.	689 118	291 88	Woodland: Over 30 years' growth, acres	1,5651	\$5,050
	2,640	1,598	Of 30 years or less, acres	2,300%	

COUNTY OF BERKSHIRE. TOWN OF NORTH ADAMS - Concluded.

PRODUCTS AND PROPERTY.	Quantity	Value	PRODUCTS AND PROPERTY.	Quantity	Value
Buildings.		\$146,865	Domestic Animals, etc Con.		
Dwelling-houses,	82	83,325	Oxen,	14	\$1,025
Barns,	132	49,170	Pios	187	619
Carriage-houses	10	2,500	Pigs,	101	01-
Cheese-houses,	Š	935	Saxony,	171	573
Granaries,	18	1,345	Turkeys,	49	76
Greenhouses,	6	4,650	Other animals,	45	315
Hen-houses,	7	615	other minimus,	_	1 01.
Hog-houses,	10	305	Fruit Trees and Vines.		\$19,05
lce-houses,	3	95			21,000
Outbuildings,	11	825	Apple,	3,781	14,455
Sheds,	15	2,150	Butternut,	21	2:
Shops,	5	500	Cherry,	190	466
Storchouses,	3	300	Crab-apple,	54	133
Other buildings,	2	150	Peach,	63	14
· · · · · ·	_	1.00	Pear,		2,57:
Machines, Implements, etc.		\$15,864	Plum,		55
	1		Quince,	3	
Carts, wagons, harnesses, etc.,	-	10,267			
l'ultivators,	47	202			Î
Feed cutters,	24	91			
Harrows,	72	477	Aggregates.		
Hay cutters,	25	93			
Hay tedders,	10	361	Products.		\$121,460
	3	18	Animal products,		6,449
Horse rakes,	40	967	Dairy products,		31.929
Implements,	-	922	Food products,		72
Mowing machines	40	1,500	Greenhouse products,		1.149
Plows	118	594	Hothouse and Lothed products,		1,143
Seed sowers	3	23	Liquors and beverages,		25) 59
Other machines,	_	249	Poultry products,		4.74
	1		Wood products,		4,90
Domestic Animals, etc.		\$42,750	Western Councils,		4,000
,	1		Wooden goods,		
Bees (swarms of),	125	825			127
Bulls,	14	336			8,43
'alves,	150	85)	Fruits, berries, and nuts,		4,217
	: 10	770	Hay, straw, and fodder,		4.4.18
Polts,	59	205			6,397
Ducks.	13	6	Vegetables,		13,10
Jeese,	9	12			
Leiters.	76	1,375	Property.		\$543,000
Heifers, Hens and chickens,	3,020	1,550	Land		221.159
Hogs.	115	1.451	Buildings,		110.86
Horses,	107	13.515	Machines, implements, etc.,		15,86
		1,093	Domestic animals, etc.,		40.77
Lambs,		17,624	Fruit trees and vines,		15,357
MITCH CONS,	4 1 1	1 1 1 1 1 1 1 1	Frunt trees and vines,		1200

#### COUNTY OF BERKSHIRE. TOWN OF OTIS.

Products.			Ligrors and Beverages.	
Animal Products.		\$6,421	Cider (sale), gals.	9,108
Beeswax (sale), lbs. (use), lbs. Chat skins,	10 7 25	4 3 34	Cider, boiled (use', gals. Wine (use'), gals.	15,216 4 176 02
Chromes (use), lbs.	35.) 205	58 570	Nursery Products.	
Honey,	1,786 1,786	125 5,002 53	Trees, fruit	4
Wool: other than merino			Portry Products.	80,5
or Saxony, lbs.	2,983	567	Eggs, doz.	10,099 2,5 12
Dulry Products.		\$14,717	Manure, hen and bird . bu.	9.7
Butter sale), lbs. (use), lbs. Cheese (use), lbs.	10,556 16,119 865	2,763 2,763 46	Poultry, dressed relations, 11s, Poultry, dressed rut leys, 11s, Poultry, dressed retrogram	1,02
Milk, gals.	99,472	8,291	chadiens, gease, and the keys,	6 1
Food Products.		\$4,625		
Canned fruit (use), lbs.	4,6,6	8:00	Wood Products.	\$-,9
Catsup 'tise',         qts.           Dried fruit (use),         lbs.           Ice,         tons           Maple molasses (sale),         gals.           (use),         gals.           Maple sugar (sale),         lbs.           lise),         lbs.           Pickles (sale),         bbls.           Vinegar (sale),         gals.           (use),         gals.	13 5-3 63 872 257 19,766 8,770 8,770 77 70 1	4 67 80 000 251 1,007 870 25 217 77 2 9	Ashes 'sale's bin   Bark   Gsc   bin   Bark   cerds   Charcoal 'sale   bin   Fence rails use   cerds   cerds	000 10014

COUNTY OF BERKSHIRE. TOWN OF OTIS - Concluded.

PRODUCTS AND PROPERTY.	Quantity	Value	Products and Property.	Quantity	Value
Wooden Goods.		\$14	Buildings.	İ	\$97,010
Axe handles (use),	20	10	Dwelling-houses,	134	60,500
Hoops (use),	100	2	Barns,	197	26,510
Whipstocks (use),	25	2	Carriage-houses,	12	850
Other Products.		\$275	Grist and saw mills,	3 9	900
Soft soap (use), bbls.	561,		Outbuildings,	13	300 355
Whiplashes (use),	12	6	Sheds	99	4,875
		40.750	Shops,	19	955
Cereals.		\$2,159	Storehouses,	11 4	530 250
Barley, bu.	134 338	144 272	Sugar-houses	20	810
Buckwheat, bu. Corn, Indian bu.	1,324	919	Other buildings,	-	175
Oats, bu.	1,371	784	Machines, Implements, etc.		Φ14 150
Rye, bu. Wheat, bu.	10 42	8 32	Carts, wagous, harnesses, etc.,		\$14,172
Wheat, bu.	4.5	02	Cultivators,	21	8,540 84
Fruits, Berries, and Nuts.		\$3,501	Feed cutters	5	22
Apples, bu.	21,410	2,465	Harrows,	78	271
Blackberries, qts.	1,221 5,713	155	Hay cutters, Horse hocs,	43	184 26
Blueberries, qts. Chestnuts, bu.	5,713	549 3	Horse rakes,	28	443
Crab-apples, bu.	19	10	[Implements,	-	3,043
Cramberries, bbls.	18	102	Mowing machines,	21	930
Currants, qts.	44	6 2	Other machines,	128	550 79
Chestrous,	961	102		1	1
Pears bu.	28	23	Domestic Animals, etc.		\$36,575
	4	9:	Bees (swarms of),	85	617
Strawberries, qts.	639	75	Bulls,	18 144	387 1,225
Hay, Straw, and Fodder.		\$22,583	Colts,	25	2,035
Hay, clover tons	46	460	Dogs,	34	275
English tons	1,667	16,660	Ducks,	47	26
meadow tons	551 32	3,378 307	Guinea fowls	21 183	4,686
not classified, tons	58	356	Hens and chickens,	2,536	1,232
Fodder, corn tons	46	242	Hogs,	87	1,265
dry tons	13	80	Horses,	118 205	1,085 624
$\begin{array}{cccc} \text{Fodder, corn} & & & \text{tons} \\ \text{dry} & & & \text{tons} \\ \text{oat} & & & \text{tons} \\ \text{rye} & & & \text{tons} \end{array}$	56 3	$\frac{439}{21}$	Milch cows.	310	9,460
Beets (for stock), bu.	65	37	Ozen,	86	6,175
Turnips (for stock), bu.	2,377	603	Pigeons,	37 98	11 342
Meats and Game.		\$6,961	Sheep: other than merino or	90	شفت
Beef, lbs.	37,312	2,446	Saxony,	464	1,757
Mutton, lbs.	10,050	1,009	Steers,	132 134	4,723 179
Pork, lbs.	42,755	2,601	Other animals,	194	504
Veal, Ibs.	10,003	905			
Vegetables.		\$5,179	Fruit Trees and Vines.		\$8,211
Beans, bu.	45	92	Apple,	10,769	6,717
Beets, table bu.	14	17	Butternut,	$\frac{1}{23}$	5 40
Cabbage, heads Carrots, bu.	1,319 71	99 36	Crab-apple,	33	56
Corn, green bu.	101	100	Peach,	4	5
Cucumbers, bu.	179	201	Pear,	215 199	563 271
Onions, bu.	3,000 3	9 3	Quince,	17	46
Parsnips, bu.	11/6	2	Grape vines,	214	508
Pease, bu.	8	13			
green bu.	43 6,719	68 3,259	Aggregates.	1	
Potatoes, bu. Pumpkins, lbs.	120,000	204	Products.		\$79,554
Rhubarb, lbs.	225	9	Animal products,		6,421
	400	13	Dairy products,	: :	14,717
Squashes, lbs.	5	100	Food products,		4,625
Γomatoes bu.	910		Liquors and beverages,		698 5
	212	949	Ynesary products		
Fomatoes, bu. Furnips, table bu. Not classified,	212	949	Nursery products,	: :1	3,550
Comatoes, bu. Furnips, table bu. Not classified,	-		Poultry products		3,550 8,866
Comatoes, bu. Furnips, table bu. Not classified,  Property.  Land. acres	212 - 21,231 <sup>1</sup> / <sub>2</sub>		Wood products,		8,866 14
Constoes, bu. Furnips, table bu. Not classified,  Property.  Land. acres Cultivated:	21,2311	\$129,029	Wood products,		8,866 14 275
Comatoes, bu. Furnips, table bu. Not classified, bu.  Property.  Land. acres Cultivated: Iay (used for), acres rincipal crops (used for), acres	21,231 \; 2,081 \; 307 \;		Wood products,		8,866 14 275 2,159 3,501
Comatoes, bu. Curnips, table bu. Curnips, table bu. Curnips, table bu. Curnips, table considered bu. Curnips, table considered bu. Cultivated: Land acres Cultivated: Lay (used for), acres rincipal crops (used for), acres	21,231 <sup>1</sup> , 2,981 <sup>7</sup> , 337,7 <sub>8</sub> 211,7 <sub>8</sub>	\$129,029 39,908 4,653 2,139	Wood products,		8,866 14 275 2,159 3,501 22,583
Fomatoes, bu. Furnips, table bu. Not classified, bu.  Property.  Land. acres Cultivated: Iay (used for), acres Principal crops (used for), acres	21,231 \; 2,081 \; 307 \;	\$129,029 39,908 4,653	Wood products,		8,866 14 275 2,159 3,501 22,583 6,961
Comatoes, bu. Furnips, table bu. Not classified, bu.  Property.  Land. acres Cultivated: Iay (used for), acres Frincipal crops (used for), acres Seed gardens, acres Uncultivated:	2J,231 <sup>1</sup> , 2,981 <sup>7</sup> , 807;3 2117;6 1	\$129,020 39,908 4,653 2,109 20	Poutry products. Wood products, Wooden goods, Other products. Cereals. Fruits, berries, and unts, Hay, straw, and fodder, Meats and game, Vegetables.		8,866 14 275 2,159 3,501 22,583 6,961 5,179
Fomatoes, bu. Furnips, table bu. Not classified, bu.  Property.  Land. acres Cultivated: acres Grincipal crops (used for), acres Orchards, acres Seed gardens, acres Uncultivated: acres Uncultivated: acres	21,231 <sup>1</sup> , 2,981 <sup>7</sup> , 301 <sup>7</sup> ,9 211 <sup>7</sup> ,6 1 5,775	\$129,020 39,908 4,653 2,139 20 26,823	Poutry products. Wood products, Wooden goods, Other products, Cereals. Fruits, berries, and unts, Hay, straw, and fodder, Meats and game, Vegetables,  Property.		8,866 14 275 2,159 3,501 22,583 6,961 5,179 \$284,997
Fomatoes, bu. Furnips, table bu. Vot classified, bu.  Property.  Land. acres Cultivated: Iny (used for), acres Orchards, acres Seed gardens, acres Uncultivated: Permanent pasture, acres other unimproved, acres	2J,231 \( \) 2J,231 \( \) 2J,981 \( \) 2J,981 \( \) 2J,231 \( \)	\$129,020 39,908 4,653 2,109 20	Poutry products. Wood products. Wooden goods. Other products. Cerculs. Fruits, berries, and nuts, Hay, straw, and fodder, Meuts and game, Vegetables,  Property. Land,		8,866 14 275 2,159 3,501 22,583 6,961 5,179 \$284,997 129,029
Fomatoes, bu. Furnips, table bu. Not classified, bu.  Property.  Land. acres Cultivated: Iny (used for), acres Principal crops (used for), acres Prehards, acres Seed gardens, acres Uncultivated: Permanent pasture, acres Under unimproved, acres Jumprovable, acres	21,231 <sup>1</sup> , 2,981 <sup>7</sup> , 301 <sup>7</sup> ,9 211 <sup>7</sup> ,6 1 5,775	\$129,020 39,903 4,653 2,139 20 20,823 5,145	Poutry products. Wood products, Wooden goods, Other products, Cercals. Fruits, berries, and nuts, Hay, straw, and fodder, Meats and game, Vegetables.  Property. Land, Buildings,		8,866 14 275 2,159 3,501 22,583 6,961 5,179 \$284,997 129,029 97,010
Fomatoes, bu. Furnips, table bu. Vot classified, bu.  Property.  Land. acres Cultivated: Iny (used for), acres Orchards, acres Seed gardens, acres Uncultivated: Permanent pasture, acres other unimproved, acres	2J,231 \( \) 2J,231 \( \) 2J,981 \( \) 2J,981 \( \) 2J,231 \( \)	\$129,020 39,903 4,653 2,139 20 20,823 5,145	Poutry products. Wood products. Wooden goods. Other products. Cerculs. Fruits, berries, and nuts, Hay, straw, and fodder, Meuts and game, Vegetables,  Property. Land,		8,866 14 275 2,159 3,501 22,583 6,961 5,179 \$284,997 129,029

COUNTY OF BERKSHIRE. TOWN OF PERU.

				-	
PRODUCTS AND PROPERTY.	Quantity	Value	PRODUCTS AND PROPERTY.	Quantity	Value
Products.			Cereals — Con.		
		\$4,929	l'	16	\$113
			Oats bu.	2,479	979
Calf skins,	200	41	Rye, bu.	40 40	32 40
(use lbs.	13 200 342 34 34	50 139		10	41,
Hides,	2,157	13,000	Fruits, Be <b>rri</b> es, and Nats.		\$1,107
Pelts,	31 345	17 96	Apples, bu. Blackberries, qts.	10,250	753 14
Wool, Saxony lbs.	89	23	Bineberries, qts.	205	1.1
Wool: other than merino or Saxony, lbs.	2,041	622	Butternuts, bu.	4 40 299	2
	2,011		Crab-appies, bu.	299	29 29
Dairy Products.		\$16,6%	Cramberries, bbls.	7 8	
Butter (sale), lbs. (use), lbs.	22,356	5,128 2,035	Grapes, bu.	1	2
Milk, gals.	107,013	9,528	Huckleberries, qts.	180 101.	14
Fond Products.		\$1,040	Plums, bu.	1112	13
	1,888	235	Blackberries, qts, Blueberries, qts, Butternuts, bu. Cirron, lbs, Crab-appies, bu. Cranberries, bbls, Gooseberries, qts, Grapes, bu. Huckleberries, qts, Pears, bu. Plams, bu. Raspberries, qts.	20	1
Canned fruit (use), lbs. Dried fruit (use), lbs.	275	25	Hay, Straw, and Fodder.		\$18,362
Horse radish, grated (use), but's lee, tons	53 74	3 76	Hay, English tons meadow tons	1,476	13.592
Maple molasses (sale) gals.	140	130	not classified, tons	258 136	2,185 1,070
Maple sugar (sale),	225 930	221 99	Strone	93	565
Hore radial, grated (use), tons Maple molasses (sale), gals. Maple sugar (sale), lbs. Maple sugar (sale), lbs. Pickles (use), bls.	1,950	180	corn tons	5 174	40 325
Vinegar (sale gals.	4 55	3 7	Fodder, barley tons corn tons out tons Beets (for stock).	11 50	76
(use gals.	367	61	Turnips (for stock), bu.	837	32 174
Greenhouse Products.		\$39	Meats and Game.		\$3,258
Plants, flowering and other .	-	39	Beef, lbs.	15,580	1,212
Hothouse and Hothed Products.		\$7	Mutton, lbs.	1,636	101
Cabbage plants,	1,000	3	Pork, lbs. Veal, lbs.	24,710 9,559	1,461 514
Tomato plants,	33	4	Vegetables.		\$4,864
Liquors and Beverages.		\$287	Beans, bu.	36	88
Cider (sale), gals.	5,483	180	string and shell . bu.	2	4
(use), gals. Cider, boiled (use), gals.	2,526 35	S5 22	Beets, table bu. Cabbage heads	21 800	17 38
			Carrots, bu.	77	32
Poultry Products.	1.007	\$1,358	Cucumbers bu.	33 30	10 20
Eggs, doz. Feathers, lbs. Mannre, hen and bird . bn.	4,967 61	1,068 7	Onions, bu.	7	7
Mannre, hen and bird bu. Poultry, dressed: chickens, lbs.	89 1,296	26	Pease, green bu.	2 10	11
Poultry, dressed: turkeys, . lbs.	464	174 83	Potatoes, bu.	7,511 45,500	3,509 152
Wood Products.		\$5,767	Rhubarb, lbs.	55	2
Ashes (sale), bu.	9	φυ, τοι 1	Squashes,	1,670 14	32 8
(use), bu.	692	148	Turnips, table bu.	856	414
Bark, cords Fence rails (use:	300 300	31 20	Beets, table bu. Cabbage, heads Carrots, bu. Corn, green bu. Corn, green bu. Onions, bu. Parsnips, bu. Pease, green bu. Potatoes, bu. Pumpkins, lbs. Rhubarb, lbs. Squashes, lbs. Tonatoes, bu. Turnips, table bu. Not classified.	-	489
Firewood (sale), cords	262	623	Property.		
Bark, cords Fence rails (use), Firewood (sale), cords (use), cords Lumber (sale), M ft. (use), M ft. Vood (for pulp), cords	1,132 63	3,62 <b>7</b> 574	Land. acres	13,8955.	\$69,604
(use), M ft.	36% 12	391 2	Cultivated: Hay (used for), acres	2,823	25.15
Wood (for pulp), cords	150	350	Principal crops (used for), acres	2662,	2.473
Wooden Goods.		\$46	Orchards, acres Other cultivated, acres	101. 170 ·	12.5 4.50
Axe handles (sale),	12	6			
(use),	13	4	1 communicate pascure, acres	6,102 %	15,603
Barrels (use),	3 384	1 14	Other unumproved acres [	926×   227	1,028
Ox-yokes (sale), (use),	3	15 6	Unimprovable, acres Mines, quarries, pits, etc., . acres	: : : : : : : : : : : : : : : : : : :	55
	_		Woodland:		
Other Products.		\$167	Over: (years' growth, acres	1.808	14.070
Evergreen goods,	1	195	Of an years or less acres	1,500	7,211
Soft soap (use), bbls.	0.1	57	BuiNicps.		\$54,170
Tobacco, lbs.	100	4		125	32,828 18,710
Cereals.		\$2,214	Barris,	6	7.00
Barley, bu. Buckwheat, bu.	259 809		Grammeres	7	500 65
Corn, Indian bu.	676		Ico-houses	10	825

County of Berkshire. Town of Peru-Concluded.

PRODUCTS AND PROPERTY.	Quantity	Value	PRODUCTS AND PROPERTY.	Quantity	Value
Buildings - Con.			Fruit Trees and Vines.		\$2,881
Shops,	9	\$405	Apple,	4,391	2,613
Shops,	5	140	Butternut.	4,031	13
Other buildings,	_	125	Cherry,	4	4
other buildings,		120	Crab-apple,	34	44
Machines, Implements, etc.		\$9,977	Peach,	1	1
Carts, wagons, harnesses, etc.,	_	6,358	Pear,	77	85
Cultivators,	30	109	Plum,	68	82
Feed cutters	14	62	Quince,	4	13
Iarrows,	54	195	Grape vines,	31	26
Iay cutters,	21	72			1
Iorse hoes,	9	36			i
lorse powers,	7	503			
lorse rakes,	34	335	Aggregates.		
mplements,	- 1	586	night Charles.		
Mowing machines,	30	1,007			
Yows,	92	422	Products.		\$60,161
Threshing machines,	2	85	Animal products,		4.929
Other machines,	! -	257	Dairy products,		16,686
	1		Food products,		1,040
Domestic Animals, etc.		\$28,518	Greenhouse products		39
Culls,	18	357	Greenhouse products,		1
'alves,	170	1,184	Liquors and beverages,		28
Jolts.	20	1,190	Poultry products		1,358
Dogs,	19	49	Wood products		
Ducks	11	6	Wooden goods		40
Icifers,	121	1.834	Wood products, Wooden goods, Other products,		167
lens and chickens,	1,929	793	Cereals		2.214
logs,	64	740	Cereals,		1.107
Iorses,	123	8,269	Hay, straw, and fodder,		18,36;
ambs,	74	167	Meats and game,		3,288
dilch cows	317	8,620	Vegetables,		4,864
)xcn,	38	2,025			-,,,,,,
igs,	67	224	D		.7.07.77
heep, merino	70	224	Property.		₫165,150
Sheep: other than merino or			Land,		69,604
Saxony,	306	989	Buildings,		54,170
Steers	75	1,782	Machines, implements, etc.,		9,977
Curkeys,	61	69	Domestic animals, etc.,		28,518
Other animals,	-	5	Fruit trees and vines,		2,881

#### COUNTY OF BERKSHIRE. TOWN OF PITTSFIELD.

Products.  Animal Products.  Beeswax (use), lbs. C.df skins. C.ndles (use), lbs. Hides, lbs. Honey. lbs. Manure, cords Pelts.	10 129 115 147 3,550 6,913 240	\$24,769 2 151 14 576 518 22,282 104	Food Products - Con.   Icc, tons   Maple molasses (sale), gals.   Maple sugar (sale), ibs.   Maple sugar (sale), ibs.   Pickles (sale), bbls.   (use), bbls.   (use), bbls.   Vinegar (sale), gals.   (use), gals.	412 140 200 150 640 2 734 2,029 1,480	\$477 151 205 18 41 24 65 367 266
Wool, merino lbs. Wool: other than merino or Saxony, lbs.	1,453 3,050	411 711	Greenhouse Products. Plants, flowering and other		\$5,551 5,551
Clothing, Needle-work, etc. Carpeting, rag (sale), yds. Socks (sale), pairs Yarn (sale), lbs.	30 10 20	\$38 12 6 20	Hothouse and Hotbed Products. Cabbage plants, Celery plants, Tomato plants,	123,000 53,850 25,452	\$2,103 456 429 1,218
Dutry Products.           Butter (sale),	51,306 82,462 6,500 200 2,1573 441,350	\$100,344 18,921 8,288 789 24 2,048 78,288	Liquors and Bererages.  Cider (sale , gals, (use), gals.  Cider, hoiled (sale), gals.  (use), gals.  Wine (use),	19,322 19,771 97 73 3	\$2,590 1,407 1,044 80 57 2
Food Products.  Canned fruit (sale), lbs. (use), lbs. Catsup (sale), qts. (use), qts. Dried fruit (sale), lbs. (use), lbs. Horse radish grated (sale), bot's	3,309 50 51 55 265 1,200	\$2,397 24 584 10 10 6	Nursery Products.  Trees, fruit.  Poultry Products.  Eggs, doz. faney doz. Feathers, lbs. Manure, hen and bird bu. Poultry, dressed ; chickens, lbs.	200	\$400 400 \$8,606 5,919 57 3 478 1,609

# AGRICULTURAL PRODUCTS AND PROPERTY — Continued. COUNTY OF BERKSHIRE. TOWN OF PITTSFIELD — Continued.

PRODUCTS AND PROPERTY.	Quantity	Value	PRODUCTS AND PROPERTY.	Quantity	Value
Poultry Products - Con.			l'egetables.		\$29,722
Poultry, dressed : geese, . lbs.	50	\$10	Asparagus, b'nch's Beans, bu.	4,031	597
Poultry, dressed : turkeys, lbs Poultry, dressed : other than	2,070	364	Beans, bu. string and shell . bu.	200 83	417 156
chickens, geese, and tur-			Beets, table bu. /	1,360	978
keys, lbs.	513	106	Cabbage, b'nch's (	656 87,651	39 3,721
Wood Products		\$12,249	Carrots, bu. /	3,025	1,203
Ashes (sale), bu.	32	4	Cauliflower, b'neh's i	215 630	69 73
Ashes (sale), bu. (use), bu. Bark, cords Fence rails (use), Firewood (sale), cords (use), cords Lumber (sale), M ft. Posts, fence (sale), (use), M ft. Railroad sleepers.	900	156	Cetery binch's	7,825	535
Tence rails (use),	1.180	88	Corn, green hu.	4,528 129	1,778
firewood (sale), cords (use) cords	1,432 1,274	4,417 4,479	1	5,300	53
Lumber (sale), M ft.	72 99	726 1,525	Dandelions, bu. Horse radish, lbs.	1,050	28 52
Posts, fence (sale),	650	93	Lettuce, heads		590
(use),	1,131	150	Parsley, bu.	7100 314	524 125
xantroad steepers	1,200	600	Parsnips, hu.	156 12	77
Wooden Goods.		\$640	green bu.	494	12 620
Axe handles (use),	1,500	2 363	Peppers, bu.	13 29,345	13 13,673
(u-e),	24	5	Pumpkins,	6.00,910	2,543
Brushes (sale),	520	270	Radishes, b'nch's	1,200 1,580	74 68
Other Products.		\$941	Spinach, bu.	20	22
Soft soap (sale), bbls.	154	766	Squashes, lbs.	16,851 449	613 485
(use), bbls.	41 50	170	Lettuce, heads   Onions,   bu.	1,542	678
Cerculs.		\$20,419			
Barley, bu.	992	604		00 1003	\$950,504
Suckwheat,         bu.           Joern, Indian         bu.           pep         bu.           stee,         bu.           kve,         bu.           Vheat,         bu.	2,597 17,665	1,562 11,582	Cultivated:		
pop bu.	213	203	Hay (used for', acres Principal crops (used for), acres	5,640 2,658	264.130 177.575
Oats, bu.	31,159 3,674	12,595 2,605	Market market	5731	11,418
Wheat, bu.	12	18	Nurseries, acres,	e10	700 14,149
Freits, Berries, and Nots.		25.012	Nurseries, acres Orchards acres Seed gardens, acres Other cultivated, acres	210	400
Apples, bu.	27,524	\$7,018 4,810	Other cultivated, acres	3691	20,167
duiterauts, bu.	59	35	1 neultivated:	0.07.1	200 007
herries, bu. hestnuts, bu.	31/ <sub>4</sub>	\$5 5	Permanent pasture, acres Other unimproved, acres	8,012%	289,697 7,620
itron lbs.	40	1	Other unimproved, acres Unimproval le, acres	582	4,419
'rab-apples, bu.	313 508	116 107	Mines, quarries, pits, etc., acres	95%	3,501
Therries	156	9	Woodland: Over 30 years' growth, acres	1,257	40.651
irapes, bu. hbs.	2,407	\$10 75	Over 30 years' growth, acres Of 50 years or less, acres	2,0501,	
for 11 Laurian	40	1	Buildings.		agen,509
denous, teaches, bu, teaches, bu, teaches, bu, teaches, bu, thinces, bu,	1,015 231g	103	Dwelling-houses,	256	2020,000
bars bu.	5:1	489	Barns,	87.11	111,275
thekroerries, qss. busches, baches, bu, busches, bu, busches, bu, busches, bu, fames, bu, fames, qts. strawberries, qts.	172 271 <sub>6</sub>	176 55	Carriage-houses,	45	5,400 400
laspherries,	680	101	ii Cider mills.	7	4,070
trawberries, qts.	5,694	554	Gravaries,	51	0.220 8,5 0
Hay, Straw, and Fodder.		8101,425	Hen-houses,	7	421
lay, clover tons	493	6,507	Outbuildings,	51	1,555 6,475
English tons measiow tens	2,796 2,667	05,919 01,080	Sheds,	192	21,581
millet tons	0.2	1310	Shops,	20	€,350 450
not classified, tons traw tons	1837 T. 0009	143.10	( * 1 d d d d d d d d d d d d d d d d d d	16	3,470
odder, baney tons	1,009 22	S,250 Jan	Storchouses	5 3	810 210
dry tons	1,500	4,825 9,67	O her buildings,	-	1,550
oat tons	207	1.5.02	Ma Silver, Implements, etc.		851,811
Beets (for stock), bu. Purnips for stock), bu.	6,937 4,599	1,533	Carts, we gons, harnesses, etc.,	-	2.4,607
	*,1700		California	177	850 766
	1	\$20,745	Productions,	277	1,471
Meats and Game.					
Beef, 15s.	101,715	7,311	Hay cutters,	71	513
Beef, lbs. dutton, lbs. Pork, lbs.	11,370 117,599	1,243 9,706	Hay cutters,	11 49	513 259
Beef, lbs.	11,370	1,243	Hay cutters,	21	513

COUNTY OF BERKSHIRE. TOWN OF PITTSFIELD - Concluded.

PRODUCTS AND PROPERTY.	Quantity	Value	PRODUCTS AND PROPERTY. Quantity	Value
Machines, Implements, etc Con.			Fruit Trees and Vines - Con.	
		4.000		
Ianure spreaders,	8	\$680	Chestnut,	\$505
Iowing machines,	150	4,985	Crab-apple,	206
lows,	335	1,943	Peach,	58
Reaping machines,	19	1,060	Pear, 1,329	2,791
ecd sowers	24	479	Plum	426
hreshing machines,	10	1,218	Quince, 89	48
Other machines,	-	1,179	Grape vines,	833
Domestic Animals, etc.		\$162,114		
Sees (swarms of),	42	209		
Bulls	56	9,210	Aggregates.	
'alves,	361	4,057		
Colts,	86	9,050	Products.	\$351,957
logs, .	109	1,568		
nicks,	159	115	Animal products,	24,769
reese,	57	74	Clothing, needle-work, etc.,	88
duinea fowls,	73	36	Dairy products,	103,344
leifers,	293	9,884	Food products,	2,097
lens and chickens,	7,578	3,906	Greenhouse products,	5,551
logs,	369	4,219	Hothouse and bothed products,	2,103
Iorses,	487	53,165	Liquors and beverages,	2,590
ambs	226	1,082	Nursery products,	400
filch cows,	1,125	50,972	Poultry products,	8,606
Zen,	28		Wood products,	12,249
	132	$2,950 \mid 27$	Wooden goods,	640
igeons,	496		Other products,	941
	274	1,887 726	Other products,	29,419
heep, merino	274	120	Fruits, berries, and nuts,	7,018
heep: other than merino or		0.000	Hav, straw, and fodder	101,425
Saxony,	745	3,822	Meats and game,	20,745
teers,	195	5,705	Vegetables,	29,722
urkeys,	282	375		,
ther animals,	-	25	Property.	\$1,817,366
Fruit Trees and Vines.		\$26,425		
	`' I		Land,	956,504
	15,591	21,739	Buildings,	620,509
pricot,	2	5	Machines, implements, etc.,	51,814
Sutternut,	223	185	Domestic animals, etc.,	162,114
herry,	105	129	Fruit trees and vines,	26,425

#### COUNTY OF BERKSHIRE. TOWN OF RICHMOND.

Products.			Liquors and Beverages - Con.		
Animal Products.		\$7,110	Cider, boiled (use), gals.	41	\$21
Calf skins,	18	24	Wine (use), gals.	1	2
Candles (use), lbs.	152	14			1
Hides,	35	126	Poultry Products.		\$5,521
Honey, Ibs.	360	58	Eggs, doz.	20,323	3,981
Mauure, cords	2,248	4,556	Manure, heu and bird bu.	797	3,981
Pelts,	46	23	Poultry, dressed : chickens, lbs.	7.056	1,220
Wool, meriuo lbs.	250	63	Poultry, dressed : geese, . Ibs.	45	7
Wool, Saxony lbs.	7,934	2,241	Poultry, dressed: turkeys, Ibs.	632	113
Dairy Products.		\$24,579	Poultry, dressed : other than		
·		1	chickens, geese, and tur-	i	
Butter (sale), lbs.	31,298	6,864	keys, lbs.	20	3
(use) lbs.	17,648	3,815 292			
Cream, gals.	291 155,225	13,608	Wood Products.		\$5,147
strik, gais.	155,220	10,003	Ashes (use), bu.	1,173	245
Food Products.		\$1,920	Fence rails (use),	300	15
	!	1,335	Firewood (sale), eords	671	1,846
Canned fruit (use), lbs.	3,717	1,555	(use), cords	787	2,345
Catsup (use), qts. Dried fruit (use), lbs.	321	116	Lumber (sale), M ft.	1	40
Ice,	\$3	2	(use), M ft.	36	590
Maple molasses (sale gals.	20	20	Posts, fence (use),	1,035	66
(use gals.	111				
Maple sugar (use), lbs.	- 35		Other Products.		\$174
Pickles (usc), bbls.	21.	7	Harnesses (use),	3	39
Vinegar (sale), gals.	16)	- 01	Soft scap (use), bbls.	2412	135
(use), gals.	1,006	191			
Hothouse and Hothed Products.		.5.4	Cereals.	1	\$10,103
		5-1	Barley, bu.	1.002	632
Cabbage plants,	500	1	Buckwheat, bu.	2,826	1,493
Tomato plants,	14	3	Corn. Indian bu.	5,745	3,440
7 ' 73		4010	pop bu.	183	200
Liquors and Beverages.		\$8:8	Oats, bu.	16,070	6,814
Cider (sale), gals.	6,610	396	Rye, bu.	571	367
(use), gals.	10,452	519	Wheat, bu.	209	182

## ${\bf AGRICULTURAL\ PRODUCTS\ AND\ PROPERTY-Continued.}$

COUNTY OF BERKSHIRE. TOWN OF RICHMOND - Concluded.

PRODUCTS AND PROPERTY.	Quantity	Value	PRODUCTS AND PROPERTY.	Quantity	Value
Fruits, Berries, and Nuts.	1	\$3,864	Ruildings — Con.		
Apples, hu.	5,287	1,272	Sheds,	55	\$2,91
Butternuts, bu.	1	1	Shops,	6	30
Cherries, hu.	55	153	Other buildings,	-	17
Currants,	59 788	59 61			
Grapes,	5.5		Machines, Implements, etc.		\$19,11
lbs. (	50	5	Carts, wagons, harnesses, etc.,		12,53
Pears, bu.	600	576 55	Cultivators,	77 47	22 21
Plums, bu. Quinces, bu.	441/2 3	9	Harrows,	100	61
Raspberries, qts.	6,048	840	llay cutters,	13	6
Strawberries, qts.	6,768	817	Hay tedders,	6	111
Hay, Straw, and Fodder.		\$38,969	Horse hoes,	24	14 29
•	40	618	Horse rakes,	62	93
Hay, clover tons English tons	325	4,516	Implements,		92
meadow tons	1,804	27,683	Plows,	61 122	1,60 65
millet tous	2	25	Seed sowers,	3	10
not elassified, tons	45 352	516 2,926	Threshing machines,	4	85
Fodder, corn tous	8514	663	Other machines,	-	19
dry tous	135%	1,096	Thurs and a factor of a		A10.00
oat tons	36	306	Domestic Animals, etc.		\$48,80
ryetous Beets (for stock),bu.	998	16 245	Bees (swarms of),	9	30
Purnips (for stock), hu.	1,537	359	Calves,	151	1,40
-			Colts,	23	1,62
Meats and Game.		\$11,393	Dogs,	33	18
Beef, Ibs.	28,525	1,766	Ducks,	11 52	2 5
Mutton, lbs.	30,050 56,846	2,651 3,361	Heifers,	113	2,14
Veal,	36,426	3,615	Hens and chickens,	4,506	1,90
			Hogs,	296 178	1,90 18,02
Vegetables.		\$6,582	Lambs,	353	1,06
Beans, bu.	13912		Milch cows,	371	12,42
string and shell . but. Beet greens, but.	14	12	Oxen,	8	750
Beets, table bu.	6512	38	Pigs,	\$1 150	74 42
l'abbage, heads	7,410	381	Sheep: other than merino or	1000	1
Carrots, bu.	100	194	Saxony,	1,318	4,88
Celery, b'nch's Corn, green bu.	472	5 362	Steers,	22 190	60
Jucumbers, bu. /	27	25	Turkeys, Other animals,	130	27
,	50	1			
Lettuce, heads Omons, bu.	20 29	1 27	Fruit Trees and Vines.		\$9,59
Pease, green hu.	25	27	Apple,	5,553	7,25
Potatoes, bu.	9,938	4,841	Butternut,	3	1
Pumpkins, lbs. Squashes, lbs.	177,000 4,203	214	Cherry,	128	23
Squashes,	69	76 39	Crab-apple,	460	49
l'urnips, table bu.	20	4	Pear,	650	1,21
•			Plum,	127	19
Property.			Quince,	34	3
Froperty.			Shellbark,	92	12
Land. acres	11,578½	\$300,185		1	
Cultivated: Hay (used for), acres	2,53634	105,605	Aggregates.		
Principal crops (used for), acres Nurseries, acres	98334	42,285 250			
Orchards, acres	5134		Products.		\$119,24
Other cultivated, acres	88	3,550	Animal products,		7,110
F7 101 4 3			Dairy products,		24,579
Uncultivated: Permauent pasture, acres	4,247	73,775	Food products,		1,920
	647	16,850	Liquors and beverages,		819
Other unimproved, acres Unimprovable, acres	267	955			5,52
Mines, quarries, pits, etc., acres	1012	300	Wood products,		5,14
Woodland:			Cereals.		13,13
Over 30 years' growth, . aeres	317	8,250	Fruits, berries, and nuts,		3,86
Of 30 years or less, acres	1,568	27,425	Hay, straw, and fodder,		38,969
Not classified, acres	853	18,000	Poultry products, Wood products, Other products, Cereals, Fruits, berries, and nuts, Hay, straw, and fodder, Meats and game, Vegetables,		11,890 6,581
Buildings.		<b>\$153,</b> 095	regenions,		
Dwelling-houses,	131	90,130	Property.		\$530,79
Barns,	188	48,120	Land,		300,18
Carriago housas	19	7,850	Buildings,		153,093
Carriage-nouses,		675	Machines, implements, etc.,		19,111
Granaries,	8		Machines, implements, etc.,		48.80
Carriage-nouses,	8 3 75	100 2,835	Domestic animals, etc., Fruit trees and vines,	: :	48,800 9,500

COUNTY OF BERKSHIRE. TOWN OF SANDISFIELD.

PRODUCTS AND PROPERTY.	Quantity	Value	PRODUCTS AND PROPERTY.	Quantity	Value
Products.	i i	<u> </u>	Wooden Goods - Con.		
Animal Products.		\$10,510	Ox-yokes (sale),	18	\$102
Beeswax (sale), lbs	1434	5	Whipstocks (use),	10	1
Candles (sale), lbs	35 45	38	Other Products.	1	\$539
Becswax (saie), lbs Calf skins, lbs Candles (sale), lbs Hides, lbs Honey, lbs Manure, cor Pelts, Wool other than merino	891 70	126 239	Hops, lbs.	5	2
Honey, lbs	1,025	196	Liniment (sale), bot's (use), bot's (use), bot's (use), bot's (whiplashes (sale),	25 10	5 3
Manure, cor	is 3,171	9,452	Soft soap (use), bbls.	128	489
TOOL STACE THEE MOTION			Whiplashes (sale),	60	40
or Saxony, lbs	2,650	448	Cereals.		\$5,066
Clothing, Needle-work, etc.		\$40	Barley, bu. Buckwheat, bu. Corn, Indian bu. pop bu.	196	161
Carpeting, rag (sale), . yd	. 32	16	Buckwheat, bu.	536	431
Mittens (sale), pai Socks (sale), pai	rs 15 rs 17	9 15	Corn, Indian bu.	4,041	2,024 15
			Outs, bu.	4,182	2,119
Dairy Products.		1	Rye, bu.	310 100	238
Butter (sale), lbs.	53,403 21.436	12,365 $4,626$			
Cheese (sale), lbs.	7,285	779	Fruits, Berries, and Nuts.		\$6,909
Cream,	2,849	287 65	Apples, bu. Blackberries, qts.	44,577 1,391	5,018 153
Milk, gal		21,565	Blueberries, qts. Butternuts, bu.	2,591	245
Food Products.		\$10,341	Butternuts, bu.	3 1934	2 36
Canned fruit (sale), lbs	36	11	Citron, lbs.	219	5
(use), lbs	8,898	1,594	Crab-apples, bu.	108 40	50 248
(use), lbs Catsup (use), qts Dried fruit (use), lbs	1,314	1144	Cherries, bu. Citron, lbs. Crab-apples, bu. Cranberties, Lbls. Currants, qts. Grapes, bu.	65	6
Horse radish, grated (use), bot	8   18	5	Grapes, bu. ths.	1212	22
lee, ton Maple molasses (sale), gala		254 496	Hyaldahamia sta	20 5,294	482
juse), gal	41713	413	Relative   Relative	20	2
Maple sugar (sale), lbs	54,264 10,001	5,402 1,098	Plums, bu.	35234 18	28
Pickles (usc) bbl	4. 49	353	Quinces, bn.	212	5
Vinegar (sale), gal (use), gal	1,294	193 369	Shellbarks, bu.	34	4 4
	-,_,1		Strawberries, qts.	901	160
Greenhouse Products.	1	\$3 3	Hay, Straw, and Fodder.		\$41,347
Plants, flowering and other .	_	3	Hay, clover tons	993,	1,026
Hothouse and Hothed Produc	i	\$15	English tons	2,672	28,041
Celery plants,	500	15	English tons meadow tons millet tons	70413	5,084 22
Liquors and Beverages.		\$1,756	not elegified tone	35912	3,449
Cider (sale), gal	14.139		Straw, tons Fodder, coru tons dry tons oat tons Beets (for stock), bu.	168 23034	1,255 1,216
Cider, boiled (sale), gal.	23,858 5 218	881	dry tons	15	98
(use), gal	218		oat tous Beets (for stock), bu.	32 216	303 63
(use), gal  Cider, boiled (sale), gal  Wive (sale), gal  (use), gal  (use), gal	65	97 12	Turnips (for stock), bu.	2,611	790
			Meats and Game.		\$10,436
Poultry Products.	. 12,489	\$4,386 2,895	Beef lbs.	34,681	2,150
Eggs, doz Feathers, lbs. Manure, hen and bird . bu.	12,455	2,535	Muttou Ibs.	8,675 71,522	880
Manure, hen and bird . bu. Poultry, dressed:chickens, lbs.	1,504 6,954	535 839	Veal lbs.	36,850	4,399 2,998
Poultry, dressed: turkeys, Ibs.	618	108	Gaine, wild lbs.	38	9
Poultry, dressed: other than chickens, geese, and tur-			Vegetables.		\$10,427
keys, lbs.	9	2	Beans, bu.	50	28
Wood Products.		\$16,258	string and shell bu. Beets, table bu.	6	6
Ashes (use), bu.	2,240	709	Cabbage, heads	1,822	133
Bark, cor	ls 7234	328	Carrots, bu. Celery, b'nch's	634 172	253 10
Charcoal (sale), bu. Fence rails (use),	480 50	44 5	Corn, green bu.	44	45
Firewood (sale), cor	ls 555	1,133	Cucumbers, bu. Lettuce, heads	23 171	21 13
Lumber (sale), eor		6,825 5,910	Pease, bu.	15	30
(use), M f	t. 118	1,294	green bu.	13 1	17 2
Posts, fence (use),	130	10	Potatoes, bu.	13,138	6,730
Wooden Goods.		\$126	Pumpkins, lbs. Rhubarb, lbs.	590,300 610	740 26
Axe handles (sale),	16	7	Squashes, lbs.	900	24
Baskets (sale),	5 20	3 10	Tomatocs, bu. Turnips, table bu.	37 480	$\frac{11}{204}$
Ox-bows (use), pai		3	Not classified,	-	2,132
		1	I	1	

### ${\bf AGRICULTURAL\ PRODUCTS\ AND\ PROPERTY-Continued}.$

COUNTY OF BERKSHIRE. TOWN OF SANDISFIELD - Concluded.

PRODUCTS AND PROPERTY.	Quantity	Value	PRODUCTS AND PROPERTY.	Quantity	Value
Property.			Domestic Animals, etc Con.		
Land. acr	og   21 J201	\$231,620	Geese,	18	3:
Cultivated:	01,102,2	1	Gumea fowls,	9	
Hay (used for), acre	es 4,5851,	70,757	Heifers,	244	4,53
Principal crops (used for), acre	es 6161 <sub>e</sub>	10,596	Hens and chickens,	3,416	1,6
Orchards, acrost acros	es 2591,	4,723	llogs	106	1.4
Ither cultivated acre	es 2021/2	1,306		192	17.0
			Lambs, Milch cows,	125 715	21,6
Uncultivated:			Oxen,	107	9.57
Permanent pasture, acre	es 10,740 %	52,365	Pigs,	124	2,
ther unimproved, acre	es 3,5761 <sub>2</sub>	9,596	Sheep: other than merino or	124	4.0
'nimprovalde, acre		334	Saxony,	393	1.50
Mines, quarries, pits, etc., aer	es 5	20	Steers,	139	5,07
			Turkeys,	45	
Woodland:			Turkeys,	40	
Over 30 years' growth, aere		42,143	Trait Trees and Vines.		821,94
Of 30 years or less, acre	es 6,6255 <sub>8</sub>	33,650		1	
From seeds or transplanted		000	Apple,	15,415	15,50
seedlings, acre	10	300	Apricot,	2	
D 11.71		1-377 FOC	Butternut,	46	
Buildings.		\$211,730	Cherry,	74	22
) weiling-houses,		180.125	Chestnut	55	1
Barns	361	61,525	Crab-apple	6)	11
darriage-houses	40	4,170	Hickory.	73	7.1
Theese-houses	5	475			11
lider mills,	3	250	Pear,	574	
Françaries,	5	135	Plum,	171	8
len-houses,	14	475	Shellbark,		
log-houses,	8	245	Walnut,	1 2	1
ce-limises	16	485	Grape vines,	198	61
dutbuildings,	68	1.740	diapevines,	103	111
Sheds,	147	7,680			
Shops	23	1,910	1		
Rubes	-1	120	Aggregates.		
ngar houses	11 47	585 1,685	Products.		\$157,54
Other buildings,	41	1,755			
An or buildings,	_	120	Animal products,		1
Machines, Imp'ements, etc.		\$20,158	Clothing, needle-work, etc., .		20. S
			Dairy products,		
larts, wagons, harnesses, etc.,		15,020	Food products,		I
Jultivators	33	144	H thouse and notice products.		*
Peed cutters,	S 107	- 50	Liquors and beverages.		1.77
larrows,	197	555	Pointry products,		4. 0
Lay cutters	15	265	W and recolumns		15.5
lorse rules.	13 61	53 1.019	Worden goods		A' '
	61		Wooden goo is, Other products, Cerents Fruits, berries, and nurs, Hay, straw, and fodder,		12
mplements,		5.5 (3 2,130	Commis		5.77
lows,	20-	2,150 952	Fruits, Lerries, and nots.		6, 0
eed sowers,	3	15	Hay, straw, and fodder, .		414
Ther machines,	0	310	Ments and game,		1.:
······································	_	519	Vegetables,		1 .4.
Promestic Animais, etc.		872,850			
	1 71	5.02	Property.		\$507.00
Bees swarms of					
Bulis,	46	1444	Land.		27,72
alves,	324	3,215	Buildings,		217.
oits,	51	3,485	Machines, implements, etc., . Domestic animals, etc., .		201. 7\$5
Dogs,	42 26	352 65	Domestic animals, etc., Fruit trees and vines,		.17
Ducks,	20	6.0	erun trees and vines,		21,016

#### COUNTY OF BERKSHIRE. TOWN OF SAVOY.

Products.			Dairy Products.	\$24,224
Animal Products.  Beeswax (sale), lbs. Calf skins, Candles (use), lbs. Hides, Honey, lbs. Manure, cords	2 87 45 457 125 1,145	\$5,615 1 46 7 1,829 23 3,301	Dutter (sale),	39.8 of \$ 126 14.7.21 3,150 9.00 90 \$ 5.75 92 125,552 12,751
Wool, Saxony lbs. Wool: other than merino	611	120	Canned fruit (sale), lbs. (u-e), lbs.	80 20 1,207 359
or Saxony, lbs.  Clothing, Needle-work, etc.  Carpeting, rag (sale), yds.	1,452	258 \$125 125	Catsup (use),	$\begin{array}{c ccccccccccccccccccccccccccccccccccc$

County of Berkshire. Town of Savoy -- Continued.

PRODUCTS AND PROPERTY.	Quantity	Value	PRODUCTS AND PROPERTY.	Quantity	Value
Food Products - Con.		1	Hay, Strow, and Fodder - Con.	<u>                                     </u>	<u> </u>
Maple sugar (sale), lbs.	575	\$49	1	51/2	044
(use), lbs.	8,850	709	Fodder, barley tons	1981/2	
Pickles (use), bbls.	95	5 20	dry tons	5	49
Vinegar (sale), gals. (use), gals.	989	187	oat tons	1251/2	1,059 10
Hothouse and Hothed Products.		\$60	Beets (for stock), bu. Turnips (for stock), bu.	3 2 53	13
Tomato plants,	100	60	Meats and Game.		\$7,962
Liquors and Beverages.		\$505	Beef, lbs.	39,143	2,703
Cider (sale), gals.	2,390	130	Mutton, lbs.	9,529	832
(use), gals. Cider, boiled (use), gals.	5,869	320	Pork,	53,946 50	3,322 3
Cider, boiled (use), gals. Wine (use), gals.	67 2	54	Tripe, lbs. Veal, lbs. Game, wild lbs.	16,164	1,082
wine (use); gais.	-		Game, wild lbs.	125	20
Poultry Products.		\$3,310	Vegetables.		\$8,585
Eggs, doz.  Manure, hen and bird . bu.  Poultry, dressed : chickens. lbs.	12,372 679	2,499 300	Beans, bu.	14	73
	2,556	431	string and shell . bu.	6 1041/2	12
Poultry, dressed: geese, . lbs.	50 204	10	Beets, table bu. Cabbage, heads	520	63 29
Poultry, dressed: turkeys,. lbs.	204	70	Cabbage, heads Carrots, bu.	197	70
Wood Products.		\$8,064	Corn, green bu. Cucumbers, bu.	28 44	17 36
Ashes (sale), bu.	300	150	,	2,100	23 2
Bark,	1,334 5,4	257 21	Dandelions, bu. Onions, bu. Parsnips, bu. Pease, green bu. Potatoes, bu. Pumpkins, lbs. Squashes, lbs. Tomatoes, bu. Turnips, table	3 1	2
Bark, cords  Fence rails (sale), (use),  Firewood (sale), cords (use), cords (use), cords (loop poles (sale), liop poles (sale),  Lumber (sale), Mft.  Posts, fence (sale),	200	10	Parsnips, bu.	812	12
Firewood (sale)	500 885	25 1.480	Pease, green bu. Potatoes, bu.	16,436	6,853
(use), cords	1,396	2,799	Pumpkins, lbs.	26,500	71
Hop poles (sale),	4,500 8,000	33 40	Squashes, lbs. Tomatoes, bu.	3,300	115 4
Lumber (sale), M ft.	2951/	2,795	Turnips, table bu.	364	135
(use), M ft.	40	439	Not classified,	-	1,067
Posts, fence (sale),	50 100	7 8	Property.		
Wooden Goods.		\$550	Land. acres	21,235%	499 955
Axe handles (use),	29	8	Cultivated :		
Brushes (sale),	25 990	12 61	Hay (used for), acres	3,3151/2	23,652
Hoops (sale),	65,000	460	Principal crops (used for), acres Nurseries, acres	285 2	2,644 20
Ox-yokes (sale),	4	9	Nurseries, acres Orchards, acres Other cultivated, . acres	46	465
Other Products.		\$924	Other cultivated, acres	9134	368
Harnesses,	6	110	Uncultivated:		11 100
Oil (sale), gals.	308	366	Permanent pasture, acres Other unimproved, acres	4,779 540	15,122 1,450
Soft soap (use), bbls.	75	348	Other unimproved, acres Unimprovable, acres	77814	840
Cereals.		\$1,041	Woodland:		
Barley, bu.	208	178	Over 30 years' growth, acres	2,186%	14,457
Buckwheat, bu. Corn, Indian bu.	196 784	110 412	Of 30 years or less, acres	9,21134	29,837
pop bu.	2	2	Buildings.		\$53,406
Oats, bu. Rye, bu.	760 10	330 9	Dwelling-houses,	147	27,975
		4000	Barns,	197 16	20,996 1,100
Fruits, Berries, and Nuts.		\$893	Cheese-houses,	6	180
Apples, bu. Blackberries, qts.	10,116 350	788 22	Grist and saw mills,	4 8	800 157
Blueberries ots.	182	12		5	90
Butternuts, bu. Cherries, bu. Crab-apples, bu.	2	1 2	Outbuildings, Sheds,	17 63	390 1,045
Crab-apples, bu.	45	17	Shops,	16	935
Cranberries, bbls. Currants, qts.	2½ 88	22 9	Sugar-houses,	16	438 200
Grapes, lbs.	25	1			
Huckleberries, qts. Pears, bu.	30 4	3	Machines, Implements, etc.		\$14,623
Plums, bu.	41/2	4	Carts, wagons, harnesses, etc., Cultivators,	45	10,156 138
Strawberries, qts. Thimbleberries, qts.	82 10	8	Foed cutters,	6	14
	10		Harrows,	63 6	333 16
Hay, Straw, and Fodder.		\$25,001	Horse hoes,	4	19
Hay, clover tons English tons	19	219 19,273	Horse powers,	3	140 812
	1,890 117	1,075	Horse rakes,	60	759
meadow tons				56	1,553
millet tons	100	1 909	Mowing machines,		0.70
	1 129 33	1,863 297	Plows, Other machines,	97	378 305

COUNTY OF BERKSHIRE. TOWN OF SAVOY - Concluded.

PRODUCTS AND PROPERTY.	Quantity	Value	PRODUCTS AND PROPERTY.	Quantity	Value
Immestic Animals, etc.		\$32,454	Fruit Trus and Vines - Con.		
Bees (swarms of),	43 27 144	209 562 762	Quince,	17	\$1 18
Colts,	26 85	1,735 117	Aggregates.		
Heifers,	3,151 94	2.114 ( 1.573   1.201	Products, Animal products,		
Horses,	156 8±	9,110 ±02	Clothing, needle-work, etc., Dairy products, Food products,		24,224
Milch cows,	576 33 180	11,235 1,625 355	Hothouse and hothed products, Liquors and beverages,		505 505 1,310
Sheep, Saxony Sheep: other than merino or	92	518 584	Poultry products,		5,004 5,004
Savony,	27 80	715 63	Other products, Cercals. Fruits, berries, and nuts,		824 1,041 890
Other animals,	-	84	Hay, straw, and fodder,		25,001 7,962
Fruit Trees and Vines.		\$3,550	Vegetables,		5,555
Apple,	4,748 12	8,283 12	Property.		\$192,888
Cherry,	25 24 2	22 23 2	Land,		
Peach,	147 27	155 84	Domestic animals, etc., Fruit trees and vines,		82,454

#### COUNTY OF BERKSHIRE. TOWN OF SHEFFIELD.

Products.			Hothouse and Hothed Products.		↓ 141
Anima! Products.		\$12,628	Cabbage plants,	4,675	409
Beeswax (sale), lbs.	4 17	1 10	Tomato plants,	524 850	25
Candles (use), lbs. Hides,	448 16	48 41	Liquors and Bererages.		\$1,940
Honey, lbs. Manure, cords	4,555 4,561 8	491 11,393 6	Cider (sale`, gals gals.	9,755 15,830	269 604
Wool: other than merino or Saxony, lbs.	2,798	638	Cider, boiled (sale) gals. (use), gals.	8 45	6 57
Clothing, Needle-work, etc.		\$53	Nursery Products.		\$18
Carpeting, rag (sale), yds. Quints (sale),	56 3	30 12	Vines,	6	15
Rugs (sale), pairs	3 3	9 2	Poultry Products.		\$7,720 5,533
Dairy Products.		\$70,517	fancy doz. Feathers, lbs.	27,648 100 145	100
Butter (sale), lbs.	53,242 27,563	11,232 6,011	Manure, hen and bird bu. Poultry, dressed : chickens, lbs.	2,659 5,625	772 842
Cheese (sale), ibs. (use), lbs. Cream gals.	1,100 450 2,617	10 ) 48 1,095	Poultry, dressed : geese, lbs.   Poultry, dressed : turkeys, lbs.	1,522	12 3.24
Milk, gars.	568,086	52,051	Poultry, dressed : other than chickens, geese, and turkeys, lbs.	620	124
Food Products.		\$3,013	Leys,		
Canned fruit (sale), lbs. (use), lbs.	240 4,629	80 676	Wood Products.		\$10,794
Catsup (sale), qts qts.	6	1	Ashes (sale), bu.	2,572 2,572 2.0	15 548 20
Dried fruit (sale), lbs. (usc), lbs.	165 235	10 17	Charcoal (sale), bu. Fence rails (use),	2,430	272
Horse radish, grated (use), bot's Ice, tons	1,023	1,295	(use cords Hoop poles (sale),	2.771 9,011	5,741 43
Maple molasses (sale), gals. (use), gals. Maple sugar (sale), lbs.	169 169	13 150 18	Lumber sale , M ft.	75 96	1,573
(use), bbls.  Pickles (sale), bbls.	70	s	Poles, telegraph	6 O 2,009	100 53 536
(use), bbls. Vinegar (sale), gals.	1,643	153 317	Railroad sleepers,	100	
(use), gals.	1,553	295	Wooden Goods.		\$16
Greenhouse Products.		\$5	Axe handles (use),	12	6 10
Plants, flowering and other .	-	5	Barrels (saie), · · ·	10	10

COUNTY OF BERKSHIRE. TOWN OF SHEFFIELD - Continued.

PRODUCTS AND PROPERTY.	Quantity	Value	PRODUCTS AND PROPERTY.	Quantity	Value
Other Products.		\$12,696	Property.	1	
Seeds, grass bu. Soft soap (use), bbls.	S 49	14 132	Land. acres	28,995 $%$	\$674,639
Tobacco, lbs.	94,680	12,550	Cultivated: Hay (used for), acres	5,108%	199,825
Cereuls.		\$30,604	Principal crops (used for), acres	3,2521,	117,059
Barley, bu.	150	118	Market gardens, acres Nurseries, acres	11 <sub>2</sub>	550 100
Buckwheat, bu. Corn, Indian bu.	6,528	3,313	Orchards, acres	33514	20,045
pop bu.	$\frac{22,417}{31}$	11,411 32	Seed gardens, acres Other cultivated, acres	3,261	300 68,097
Dats, bu. Rye, bu. Wheat, bu.	24,868	10,107		0,201	0.,001
Wheat, bu.	9,361 35	5,588 35	Uncultivated: Permanent pasture, acres	5,3793,	79,404
			Other unimproved, acres	2,0103,	29,210
Fruits, Berries, and Nats. Apples, bu.	44,835	\$7,576	Unimprovable, acres	1,203.4	4,585
Apricots, bu.	1	5,750	Woodland:		
Blackberries, qts.	105	11	Over 30 years' growth, acres Of 30 years or less, acres	1,225	40,266
Blueberries, qts. Butternuts, bu.	62 97 13	5 46		7,20034	114,848
herries, bu.	971g 401g	77	seedlings, acres	5	350
Trab-apples bu.	225 87	46	Buildings.		\$391,124
Shideberries   qts.	987	101	Dwelling-houses,	255	239,156
iooseherries, qts.	30 771 <sub>2</sub>	. 3	Barns,	378	108,069
105.)	4,511	124	Carriage-houses,	45 4	9,020 400
Huckleberries, qts.	30	3	Granaries,	16	1,385
Melons, bu.	1,641 490	103 417	Ice-houses,	55	1,685 5,684
?lnms, bu.	71	99	Sheds,	70 140	5,684 11,985
Princes, bu.	17 105	29 11	Shops,	13	920
Raspberries, qts. Shellbarks, bu	7	11	Stables,	27 8	1,125 1,325
Strawberries, qts.	5,220	659	Tobacco barns,	23	9,135
Hay, Straw, and Fodder.		864,287	Other buildings,	-	1,235
Iav, clover tons	350±,		Muchines, Implements, etc.		\$34,847
English tons meadow tons	$\frac{1.625^{4}}{3.185}$	17.206 $31.752$	Carts, wagons, harnesses, etc.,	-	20,788
not classified tons	207	2.158	Cultivators	155	543
Straw, tons	747	6,395	Feed cutters	46 206	395 1,164
dry tons	4221 <sub>2</sub> 315 · .	2,213 1,618	Hay cutters,	71	368
Straw, tons Fodder.corn tons dry tons oat tons	11.7	209	Hay tedders,	76	S0 327
rye tons rye tons Beets (for stock),	199	53	Horse powers,	16	753
Turnips (for stock), bu.	$\frac{432}{4.465}$	470	Horse rakes,	140	2,113 1,427
Meats and Game.	1	\$17.281	Mowing machines,	148	4,049
Beef,	80,136	5,342	Plows	340 7	1,285 470
Mutton, lbs.	7.523	528	Seed sowers,	8	67
Pork, lbs.	56,150 122,898	4,010 7,399	Threshing machines,	15	537
Veal, lbs.	10	2	Other machines,	-	451
Vegetables.		\$15,232	Domestic Animals, etc.		\$112,314
		11	Bees swarms of),	173	655 1,651
Beans, bu.	143	240	Bulls	368	3,519
Asparagus, b'net Beans, bu. String and shell bu. Beet greens, bu. Sabbage, bu. Sabbage, head- Sarrots, bu. Corn, green bu. Cucumbers, bu.	21 15		Colts,	40	2,600
Beets, table bu.	79	45	Dogs,	58 70	519 36
Cabbage, head:	15,635	1,041 118	treese	51	55
elery, b'ncl	's 524	25	Guinea fowls,	13 301	$\frac{6}{4.016}$
orn, green bu.	346	199	Hens and chickens,	7,922	3,400
Jucumbers,	741, 4,900	52 33	Hogs,	603	6,256
Dandelions bu.	2	3	Horses,	400 184	32,115 587
Torse radisb, lbs. Lettnee, head:	$\frac{46}{2,500}$	3	Milch cows,	1,484	45,567
mions, bu.	1,547	933	Oxen	54 62	3,645 8
Dyster plant, bu.	3 15	3 12	Pigs,	545	1,426
Parsnips, bu. Pease, green bu.	126	162	Sheep: other than meriuo or	584	2,485
'eppers, bu.	2	4	Saxony,	118	2,690
Potatoes, bu. Pumpkins, lbs.	22,059 183,310	10,216 138	Turkeys,	871	1,037
Radishes, b'ncl	`s 5	1	Other animals,	_	11
Rhubarb, lbs.	45	3 78	Fruit Trees and Vines.		\$32,240
Squashes, lbs. Fomatoes, bu.	4,100 47	52	Apple,	13,908	24,721
		70	Apricot,	6	12
Turnips, table bu. Not classified,	211	1,704	Butternut,	150	252

## ${\bf AGRICULTURAL\ PRODUCTS\ AND\ PROPERTY-Continued}.$

COUNTY OF BERKSHIRE. TOWN OF SHEFFIELD - Concluded.

PRODUCTS	AND	Pror	ERTY		Quantity	Value	PRODUCTS AND PROPERTY. Quantity V
Fruit Trees	and	Vines	- C	on.			Aggregates - Con.
Cherry, Chestuut, Crab-apple, Hickory, Mulberry, Peach, Pear, Plum, Quince, Shellbark, Walnut, Grape vines,					025 274 72 161 1 246 1,465 498 297 8 63 576	\$619 666 123 251 212 3,584 485 289 27 86 911	Products - Con.   St.
	Agg	rega	ites	3.	ŀ		Vegetables,
Animal produc Clothing, needl Dairy products Food products,	ts, .	k, et	c., .	:	: :	\$253.927 12,628 53 70,517 3,013	Property.         \$1,245,164           Land.         674,653           Buildings.         591,124           Machines, implements, etc.,         34,847           Domestic animals, etc.,         112,314           Fruit trees and vines,         32,240

#### COUNTY OF BERKSHIRE. TOWN OF STOCKBRIDGE.

Products.		!	Wood Products - Con.		
Animal Products.		\$16,930	Posts, fence (use),	430	\$38
Calf skins,	18	. 17	Railroad sleepers,	283	110
Candles nse), lbs.	20	6	Wooden Goods.		2.00
Hides,	6	19			\$60
Honey, lbs.	225	32	Axe handles sale',	300	6.
Manure, cords Wool: other than merino	6,073	16,523	Ox-yokes (use),	3	
or Saxony, lbs.	1,472	888	Other Products.		8104
Indry Products.		\$57,075	Seeds, grass bu. Soft soap (use') bbls.	16 15	27
Butter 'sale' lbs.	20,093	6,367	correctly trace,	2.01.2	- ' '
use, lbs.	19.444	4.692	Peren's.		814,549
Cheese (use), lbs.	155	28	Barley, bu.	895	204
Milk, gals.	35 <b>6</b> ,090	45,988	Buckwheat, bu.	1,308	527
Food Products.		84,256	Corn. Indian bu.	14,946	6,534
			pop bu.	84	0.
Canned fruit (use), lbs.	2,077	382	Oats, bu.	15.547	6,025
Catsup use	$\frac{6}{1.564}$	3,368	Rye bu.	1,845	1.451
Ice, bbls.	1		Frui's, Berries, and Nuts.		83.400
Vinegar sale), gals.	571	116		1000	
(use , gals.	1,394	374	Apples, bu.	13,300	2,249
			Cherries, bn.	121,	67
Hothouse and Hothed Products.		€19 ·	Chestnuts,	1 1	
Cabbage plants,	160	1	Crab-apples, bu.	48	32 67
Celery plants,	600		Currants,	640	67
Tomato plants,	30	3	Gooseberries, qts.	16	50
Liquors and Becerages.		8612	Grapes, bu. /	1,390	27
*			Melons,	1,530	- 1
Cider sale), gals.	$\frac{2.159}{7.320}$	S7 1	Pears, bu.	452	700
user,	100	448 75	Plums, bu.	11	200
use , gals.	5	13	Quinces, bu.	1975	47
(1121 ) 1 2 2 2 2 2 2 2 2 2 2 2 2 2 2 2 2	1	-	Raspberries, qts.	1.5 %	96
Paultry Products.		85,843	Strawberries qts.	1, 5	117
Eggs doz. Manure, hen and bird . bu.	15,651 586	4.104	Hay, Straw, and Fodder.		857,403
Poultry, dressed chickens, lbs.	4.681	1,925	Hay, clover tons	26)	0,016
Poultry, dressed : geese, . 1bs.	600	125	English tons	1,387	20,015
Poultry, dressed: turkeys, . lbs.	545	123	me, dow tons not classified, tons	1,803	23,191
Poultry, dressed : other than	1		Straw, tons	500	5,151
chickens, geese, and tur-	122		43 33	956	3.082
keys lbs.	420	105	out tors	691,	643
Wood Products.		\$5,046	Beets (for stock) bu.	15 t <sub>2</sub>     803	195 157
Ashes (use), bu.	334	82	Turnips for stock), bu.	7,095	1,609
Firewood (sale), cords	303	1,008			
use cords	755	2.525	Meats and Game.		89,445
Lumber (sale), M ft.	60 27	1,025		39.286	2.547
(use), M ft. Posts, fence (sale ,	27 75	252	Beef, lbs.	4,229	390
rocce, reduce (earle ,	10	0	шиноп, 108.	**************************************	030

COUNTY OF BERKSHIRE. TOWN OF STOCKBRIDGE - Concluded.

PRODUCTS AND PROPERTY.	Quantity	Value	PRODUCTS AND PROPERTY.	Quantity	Valu
Meats and Game - Con.			Muchines, Implements, etc Con.		
Pork, lbs.	43,915	\$3,319	Horse rakes,	68	\$1,1
Yeal, lbs.	51,701	3,174	Implements,	- 03	1,5
lame, wild lbs.	25	15	Mowing machines,	72	2,4
Vegetables.		\$6,936	Plows,	163	9
b a		1	R aping machines,	5 7	2
asparagus, b'nch's		96	Threshing machines,	4	3
Beans, bu. string and shell . bu.	161	113 9	Other machines,	-	3
Seets, table bu	116	49			1
abbage, heads	3,930	316	Domestic Animals, $\epsilon tc.$		\$95,0
arrots bu.	860	297	Bulls,	31	2,0
auliflower, heads elery, b'nch's	1,900	226	Calves,	218	2,8
orn green bu.	126	74	Colts,	27 57	1,7
ucumbers, bu.	S	11	Ducks,	13	"
etince, heads	700	45	Grese,	14	
nions bu.	30	22	Gninea fowls	9	
yster plant, bu. arsnips, bu.	5 28	15	Heifers,	168	3,8
ease, bu.	24	25	Hens and chickens,	4,194 796	2,0 6,3
green bu.	36	59	Horses,	263	31,2
otatoes, lu.	9,601	4,612	Lambs	71	$\epsilon$
unpkins, lbs.	344,200	729	Milch cows,	736	37,1
hubarb, lbs. binach, bu.	30 6	6 8	Oxen,	12 34	, ,
quashes, lbs.	2,120	55	Pigs.	234	8
omatoes, bu.	560	178	Sheep: other than merino or	201	
urnips, table bu.	16	7	Saxony	346	1,3
			Steers,	72	2,0
Property.			Turkeys	179	3 9
Land. acres	10 110	\$515,665	Fruit Trees and Vines.	_	
Cultivated:	12,112	Ç1,19,009			\$18,9
ay (used for), acres	3,618%	514,455	Apple	9,272	14,3
rincipal crops (used for), acres	123	1 15,510	Butternnt,	37	
rchards acres	2951,	53,495	Cherry,	167	2
ther cultivated, acres	77	11,860	Chestuut,	514	5
Uncultivated :			Crab-apple,	54	
ermanent pasture, acres	3,902%	193,905	Hickory,	187 143	2
ther unimproved, acres	207	8,250	Pear,	1,071	1,9
nimprovable acres	9013	425	Plum,	289	4
ines, quarries, pits, etc., . acres	9,1,2	1,775	Quince,	139	1
Woodland:			Walnut, Grape vines,	4 486	s
ver 30 years' growth, . acres	53713	23,215	Grape vines,	430	١
f 30 years or less, acres	3,297,3	99,386			i ———
Buildings.		\$655,740	Aggregates.		
welling-houses,	171	463,620	Products.		\$182,0
arns.	210	143,400	Animal products,		16,9
arriage-nouses,	15	3,625	Dairy products,		57,0
ranaries	15	1,795	Food products		4,2
reenhouses,	5	14,975	Hothouse and hothed products, .		G
rist and saw mills,	3 47	6,300 4,705	Liquors and beverages, Poultry products,		5,5
athuildings,	36	3,460	Wood products,		5,0
reds,	44	5,605	Wooden goods,		
10ps,	7	6.10	Other products,		1
ables,	7	6,550	Cereals,		14,8 3,4
her buildings,	-	3,035	Hay, straw, and fodder,		57,4
Machines, Implements, etc.		\$21,541	Meats and game,		9,4
uts, wagons, harnesses, etc.,	1	10,932	Vegetables,		6,9
altivators,	94	450			1 000
eed cutters,	58	433	Property.		1,606,9
arrows,	113	791	Land		815,6
ay cutters,	27	192	Buildings,		655,7
ay tedders,	19 22	522 1:.1	Machines, implements, etc.,		21.5 $95.0$
and a land		1	170mestic animais, etc.,		
orse hoes		855	Fruit trees and vines,		18,9

#### COUNTY OF BERKSHIRE. TOWN OF TYRINGHAM.

Products.			Animal Products - Con.	1	
Animal Products. Calf skins,	 5 15	\$3,906 2 2	Candles (use), lbs. Hides, Honcy, lbs. Manure, cords	236 38 260 1,062	\$26 132 41 3,402

COUNTY OF BERKSHIRE. TOWN OF TYRINGHAM — Continued.

	Quantity	Value	PRODUCTS AND PROPERTY.	Quantity	Value
Animal Products - Con.			Fruits, Berries, and Nuts - Cor		
Pelts, Wool, Saxony lbs.	6 150	\$3 46	Pears, bu. Plums, bu.	244 25	\$125 25
Wool: other than merino			Plums, bu. Strawberries, qts.	2,070	226
or Saxony, lbs.	958	292	Hay, Straw, and Fodder.		\$15,295
Dairy Products.		\$16,348		Q()1,	189 7,465
Butter (sale), lbs. (use), lbs.	28,108 9,267	5,854 1,964	Hay, clover tons English tons not classified, tous	654 S	7,465 6,034
Cheese sale),	9.050	273	Straw, tons Fodder, corn tons	61	-151
Cream	500 505	52 283	fodder, corn tons	85 %	478 855
Milk, gals.	126,040	7,920	dry tons out tons Beets (for stock , bu. Turnips (for stock), bu.	22 112	206 43
Food Products.		\$2,072	Turnips (for stock), bu.	420	43
Canned fruit (use), lbs.	3,440	452	Mouts and Game.		₹5,5 <b>%</b> 9
Catsup use), qts. Dried fruit (use), lbs. Ice,	170	1⊀	Beef, lbs.	43,519	2,053
Maple molasses (sale), gals.	378 135	366 130	Mutton, lbs. Pork, lbs. Veal, lbs.	6,995	376 2,342
(use), gals. Maple sugar (sale), lbs.	256 3,201	262 361	Veal, lbs.	13,941	518
(use), lbs.	2,875	301			\$5,191
Pickles (sale , bbls. Viuegar sale), gals.	226	6 40	Beans, bu. string and shell . bu.	89 6	169 9
(use), gals.	728	135	Poets table by	111	4
Hothouse and Hothod Products.		\$19	Carbage	10,500	472 6
Cabbage plants	2,000	5	Celery, b'nch	s 300 21	15 15
Celery plants,	950 180	10 4	Cucumbers bu.)	8	5
				600 111	81
Liquors and Beverages. Cider (sale), gals.	1	\$\$70 259	Onions, bu. Pease, green bu. Potatoes, bu. Pumpkins, lbs. Squashes, lbs. Tomatoes, bu. Turnivs table bu	5,806	3,174
(use) gals.	14.458	482	Pumpkins, lbs.	15,500	191
Cider, boiled (sale', gals. (use), gals.	75 53	80 49	Squashes, bu.	710 24	11 19
•		\$2,028	Turnips, table bu. Not classified,	169	90 905
	5,502	1,143	Tot classified,		
Mauure, hen and bird . bu.	329 3,116	164 463	Property.		
Poultry, dressed : chickens, lbs. Poultry, dressed : turkeys, . lbs.	1,506	258	Land. acres	11,285	\$165,895
Wood Products.		\$5,997	Cultivated:	1.9451	69.402
Ashes (sale), bu.	10	2	Hay (used for), acres	3404	12,502
Ashes (sale), bu. (use), bu.		153 72	Hay (used for), acres	3404	12,502 2,575 80
Ashes (sale), bu.  [use], bu.  Bark cords  Firewood (sale), cords		158 72 1,571	· Hay (used for), acres	3404	12.502 2,575
Ashes (sale), bu. (use, bu. Bark, cords Firewood (sale), cords (use), cords	. 10 778 17 527 901 52	$   \begin{array}{r}     2 \\     158 \\     72 \\     1,571 \\     2.690 \\     654   \end{array} $	Hay (used for), acres Principal crops (used for), acres Orchards, acres Seed gardens, acres Other cultivated, acres Unenitivated:	340 <sup>4</sup> 3 58 1 1934	12.502 2,575 80 601
Ashes (sale), bu. (use,, bu. Bark, cords Firewood (sale), cords (use), cords Lumber (sale), M ft. (use), M ft.		$\begin{array}{c} 2\\158\\72\\1,571\\2,690\end{array}$	Hay (used for), acres Principal crops (used for), acres Orchards, acres Seed gardens, acres Other cultivated, acres Unentityated: Permanent pasture, acres	5,0431 <sub>3</sub> 5,0431 <sub>3</sub>	12.802 2,875 30 651 35,700 4,759
Ashes (sale), bu.  [use., bu.]  Bark. cords  Firewood (sale), cords  Lumber (sale), cords  Lumber (sale), M it.  [use], M ft.  Posts, fence (sale),	10 778 17 527 901 52 59 40 200	158 72 1,571 2,690 651 763 5	Hay (used for), acres Principal crops (used for), acres Orchards, acres Seel gardens, acres Other cultivated, acres Uncultivated; Permanent pasture, acres	5,0431 5,0431	12.802 2,875 30 651
Ashes 'sale', bu.  [use, bu. Bark, cords Firewood (sale), cords (use'), cords Lumber (sale', M ft. Posts, fence (sale', Railroad sleepers,	10 778 17 527 901 52 59 40 200 100	158 72 1,571 2,690 650 763 5 19 43	Hay (used for), acres Principal crops (used for), acres Orchards, acres Seed gardens, acres Other cultivated; Permanent pasture, acres Other unimproved, acres Unimprovable, acres Woodland:	549% 53 1 19% 5,043% 800% 723%	12,802 2,775 80 601 25,766 4,759 1,230
Ashes 'sale', bu.  (use, bu.  Bark, cords  Firewood (sale), cords  (use'), cords  Lumber (sale'), M ft.  Posts, fence (sale', (use), (u	10 778 17 527 901 52 59 40 200 100	2 188 72 1,571 2,690 65.) 763 5 19 43	Hay (used for), acres Principal crops (used for), acres Orchards, acres Seed gardens, acres Other cultivated, acres Unentityated: Pernanent pasture, acres Other unimproved, acres Unimprovable, acres	549% 58 1 19% 5,043% 720% 720%	12.802 2,875 30 651 35,700 4,759
Ashes (sale), bu.  [use], bu.  Bark. cords  Firewood (sale), cords  (use), cords  Lumber (sale), M ft.  Posts, fence (sale), M ft.  Railroad sleepers,    Woo len Goods.  Axe handles (sale, tuse), tuse,	10 778 17 527 901 52 59 40 200 100	2 188 72 1,571 2,690 65.) 763 5 19 43	Hay (used for), acres Principal crops (used for), acres Orchards, acres Seed gardens, acres Other cultivated; Permanent pasture, acres Unimprovable, acres Woodland: Over 30 years' growth acres Of 30 years or less, acres	549°5 58 1 19°4 5,043°5 890°5 723°4 5,07 1,036	12.802 2,875 80 681 85,766 4,759 1,230
Ashes (sale), bu. (use., bu. Bark. cords Firewood (sale), cords (use), cords (use), cords Lumber (sale), M ft. Posts, fence (sale), M ft. Railroad sleepers,  Woo len Goods.  Axe handles (sale Bashets (sale	10 778 17 527 901 52 59 40 290 100	2 188 72 1,571 2,690 650 763 5 19 40 846 8	Hay (used for), acres Principal crops (used for), neres Orchards acres Seed gardens, acres Other cultivated, acres Unentivated: Permanent pasture, acres Unimprovable, acres Woodland: Over 50 years' growth acres Of 30 years or less, acres Baildings.	549% 58 1 19% 5,043% 890% 723% 5,07 1,000	12,802 2,875 80 651 25,766 4,759 1,230 18,6 0 1,580 \$116,575 65,570
Ashes (sale), but (use), but. Bark. cords Firewood (sale), cords (use), cords Lumber (sale), M ft. Posts, fence (sale), M ft. Railroad sleepers, Railroad sleepers, Who len Goods.  Axe handles (sale, Brushes (sale, Brushes (sale, Brushes (sale, Brushes (use, Brushes (sale, Brushes (use, Brushes (	10 778 17 527 901 52 59 40 20 100 15 4 13 150	2 188 72 1,571 2,690 650 763 5 19 43 43 846 8	Hay (used for), acres Principal crops (used for), acres Orchards, acres Seed gardens, acres Other cultivated; Permanent pasture, acres Unimprovable, acres Unimprovable, acres Woodland; Over 50 years' growth acres Of 30 years or less, acres  Bailalings. Dwelling-houses, Earns,	549°5 58 1 1934 5,043°2 800°2 723°4 597 1,656	12,802 2,875 30 601 25,700 4,759 1,200 18,600 1,500 \$116,575 65,570 41,650
Ashes (sale), bu. (use., bu. Bark. cords Firewood (sale), cords (uso), cords (uso), cords Lumber (sale), M ft. Posts, fence (sale), M ft.  Posts, fence (sale), M ft.  Woo len Goods.  Axe handles (sale  Bashots (sale  Other Products.	10 778 17 527 901 52 50 40 220 100 100	2 188 72 1,571 2,600 651 763 5 10 43 846 8 8 17 50 85,811	Hay (used for), acres Principal crops (used for), acres Orchards, acres Seed gardens, acres Other cultivated; Permanent pasture, acres Unentitivated; Permanent pasture, acres Unimprovable, acres Woodland; Over 30 years' growtb, acres Of 30 years or less, acres  Buildings.  Liwelling-houses, Carriage-houses, Live-hoases, Live-hoa	5,0431 <sub>2</sub> 58 1 1934 5,0431 <sub>2</sub> 8,001 <sub>2</sub> 7231 <sub>4</sub> 5,07 1,056 1,05 1,05 1,05 1,05 1,05	12,802 2,575 30 661 25,700 4,750 1,230 18,60 1,500 18,60 1,500 11,600 11,600 11,600
Ashes (sale), but (use), but. Bark. cords Firewood (sale), cords (use), cords Lumber (sale), M ft. Posts, fence (sale), M ft. Railroad sleepers, Railroad sleepers, Who len Goods.  Axe handles (sale, Brushes (sale, Brushes (sale, Brushes (sale, Brushes (use, Brushes (sale, Brushes (use, Brushes (	10 778 177 527 901 52 50 40 290 100 15 4 13 13 150	2 188 72 1,571 2,690 650 763 5 19 43 43 846 8	Hay (used for), acres Principal crops (used for), acres Orchards, acres Seed gardens, acres Other cultivated, acres Unentivated: Permanent pasture, acres Unimprovable, acres Unimprovable, acres Woodland: Over 50 years' growth, acres Acres Baildings, acres Baildings, acres Liwelling-houses, Carriage-houses, Carriage-houses, Outbuildings, Outbuildings,	5,0401 <sub>3</sub> 58,0401 <sub>3</sub> 5,0401 <sub>3</sub> 8901 <sub>2</sub> 7231 <sub>4</sub> 5,07 1,036 	12,802 2,875 30 631 35,703 4,759 1,230 18,6 0 1,550 8116,555 (5,555 (6),555 (6),555
Ashes (sale), bu.  Bark. (use), bu.  Bark. cords Firewood (sale), cords (uso), cords Lumber (sale), M ft.  Posts, fence (sale), M ft.  Railroad sleepers,  Woo len Goods.  Axe handles (sale , Bashes (sale , Brushes , use, Other Products.  Soft soap (use), bbls.	10 778 177 527 901 52 50 40 290 100 15 4 13 13 150	2 188 72 1,571 2,690 65) 769 5 19 40 846 8 1 7 30 85,611	Hay (used for), acres Principal crops (used for), acres Orchards, acres Seed gardens, acres Other cultivated; Permanent pasture, acres Unimprovable, acres Unimprovable, acres Woodland: Over 30 years' growth acres Buildings.  Diwelling-houses, Earns, Carriage-houses, Live-houses, Live-houses, Outbuildings, Sheds, Sheds, Sheds, Sheds, Sheps.	5,0431 <sub>2</sub> 53 1 19% 5,0431 <sub>2</sub> 8,0042 7231 <sub>4</sub> 5,07 1,056	12,802 2,875 30 631 25,700 4,759 1,230 18,600 1,500 8116,575 65,579 1,650 4,70
Ashes (sale), bu.  Bark. cords Firewood (sale), cords (use), cords (use), cords Lumber (sale), M ft.  Posts, fence (sale), M ft.  Railroad sleepers,  Woo len Goods.  Axe handles (sale Bashets (sale  Other Products.  Soft soap (use), bbls. Tobacco, lbs.  Circals.  Barley. bu.	10 778 17 527 901 52 50 40 20 100	2 158 72 1,571 2,600 65.1 763 5 19 43 846 8 8 1,7 7 30 85,911 140 85,462 83,000 80,000 20	Hay (used for), acres Principal crops (used for), acres Orchards, acres Seed gardens, acres Seed gardens, acres Other cultivated; Permanent pasture, acres Unenlitivated; Permanent pasture, acres Unimprovable, acres Unimprovable, acres Woodland; Over 50 years' growth acres of 30 years or less, acres  Baildings.  Dwelling-houses, Larns, Carriage-houses, Loe-hoases, Outbuildings, Sheds, Sheds, Sheds, Sugar-houses,	5,0403 <sub>2</sub> 53 1 19% 5,0403 <sub>2</sub> 8904 <sub>2</sub> 7234 <sub>4</sub> 567 1,056 1,2 12 5,5 9,5 1,2 115	12,802 2,875 30 661 25,700 4,759 1,230 18,60 1,580 \$110,575 48,10
Ashes (sale), bu.  Bark. (use), bu.  Bark. cords Firewood (sale), cords (use), cords Lumber (sale), M ft. (use), M ft.  Posts, fence (sale) (use), Railroad sleepers,  Woolen Goods.  Axe handles (sale use, Bashets (sale use, Brushes (use), blls. Tobacco, Certals.  Barley. bu. Buckwhent. bu. Buks (use), bu. Buckwhent.	10 778 177 527 901 109 290 100 15 4 4 13 150	2 153 72 1,571 2,660 653 763 65 10 46 846 846 85,611 140 5,162 83,003 20 1,450	Hay (used for), acres Principal crops (used for), acres Orchards, acres Seed gardens, acres Seed gardens, acres Other cultivated; Permanent pasture, acres Unentitivated: Permanent pasture, acres Unimprovable, acres Woodland: Over 30 years' growth, acres Of 30 years or less, acres  Baildings.  Lowelling-houses, Larns, Carriage-houses, Loc hoases, Outbuildings, Shels, Shels, Shels, Shels, Shels, Shels, Other buildings, Other buildings,	5,0431 <sub>2</sub> 5,0431 <sub>3</sub> 8901 <sub>2</sub> 7231 <sub>4</sub> 5,07 1,636 1.2 5,5 0.5 1.2 1.2	12,802 2,875 30 661 25,700 4,759 1,230 18,600 1,580 (65,500 41,050 (67) 2, 20 1,000
Ashes (sale), bu.  Bark. cords Firewood (sale), cords (use), cords (use), cords Lumber (sale), M ft.  Posts, fence (sale), M ft.  Railroad sleepers,  Woo len Goods.  Axe handles (sale use,  Bashets (sale use,  Other Products.  Soft soap (use), bbls. Tobacco. lbs.  Cercals.  Barley. bu.  Barley. bu.  Barley. bu.  Corn, indian bu.  Cord, findian bu.  Cord (use), bu.  Corn, indian bu.	10 778 17 527 901 52 50 40 200 100  15 4 13 13 150  25'3 40,215	2 188 72 1,571 2,690 650 703 703 43 846 846 8 8 1 7 7 30 85,311 140 5,162 83,303 20 173 145 21 145 21 145 21 145 21 21 21 21 21 21 21 21 21 21 21 21 21	Hay (used for), acres Principal crops (used for), acres Orchards, acres Seed gardens, acres Seed gardens, acres Other cultivated; Permanent pasture, acres Unenlitivated; Permanent pasture, acres Unimprovable, acres Unimprovable, acres Woodland; Over 50 years' growtb, acres of 30 years or less, acres  Baildings, Dwelling-houses, Larns, Carriage-houses, Loc-hoases, Ontbrildings, Sheds, Sheds, Sheds, Sugar-houses, Sugar-houses, Carriage-houses, Loc-hoases, Ontbrildings, Sheds,	5,0431 <sub>2</sub> 5,0431 <sub>2</sub> 8901 <sub>2</sub> 7231 <sub>4</sub> 5,0431 <sub>3</sub> 8901 <sub>2</sub> 7231 <sub>4</sub> 5,07 1,056	12,802 2,875 50 601 05,700 4,750 1,200 18,600 1,800 8110,575 60,600 16,0
Ashes (sale), bu.  Bark. cords Firewood (sale), cords (use), cords (use), cords Lumber (sale), M ft.  Posts, fence (sale), M ft.  Railroad sleepers,  Woo len Goods.  Axe handles (sale grade), buse,  Bashets (sale grade), blis.  Cortals.  Barley. bu.  Barley. bu.  Barkwhent. bu. Corn, Indian bu. Oats, bus. Bu. Bye. bu. Rye, bu.	10 778 17 527 901 100 200 100 15 4 13 150 40,215 40,225 2,728 2,728 20 2,728 326	2 1888 72 1,571 2,600 653 763 5 19 40 846 8 1 7 7 50 8 1,62 1 7 7 8 1,62 1 7 8 1,62 1 1 1 1 1 1 1 1 1 1 1 1 1 1 1 1 1 1 1	Hay (used for), acres Principal crops (used for), acres Orchards, acres Seed gardens, acres Seed gardens, acres Other cultivated; Permanent pasture, acres Other unimproved, acres Unimprovable, acres Unimprovable, acres Woodland: Over 30 years' growth acres Of 30 years or less, acres  Baildings.  Dwelling-houses, Larns, Carriage-houses, lochoases, Ontuilldings, Sheds, Sheds, Sheds, Sheds, Sheds, Other buildings, Auchines, Implements, etc. Carts, wagons, harmsses, etc., Cr. Jivatess,	5,0431 <sub>2</sub> 5,0431 <sub>3</sub> 8901 <sub>2</sub> 7231 <sub>4</sub> 5,07 1,636 1.2 5,5 0.5 1.2 1.2	12,802 2,875 30 661 25,700 4,750 1,250 1,500 1,500 48,00 1,500 48,
Ashes (sale), bu.  Bark. (use.), bu.  Bark. cords Firewood (sale), cords Lumber (sale), Mri.  Posts, fence (sale) (use.), Railroad sleepers,  Woo len Goods.  Axe handles (sale Bashets (sale Bushes (use.), Bushes (use.), bushes Cercals.  Barley. bu. Barley. bu. Barley. bu. Corn, Indian bu. pop bu. Outs, bus.	10 778 177 527 901 52 50 40 290 100	2 1888 72 1,571 2,660 653 763 653 10 46 846 8 8 1 7 50 5 5,611 140 5,162 80,003 20 1,70 1,70 21 1,20 21 22 1,20 20 20 20 20 20 20 20 20 20 20 20 20 2	Hay (used for), acres Principal crops (used for), acres Orchards, acres Seed gardens, acres Other cultivated; Permanent pasture, acres Unimprovable, acres Unimprovable, acres Woodland: Over 30 years' growth acres Buildings.  Buildings. Liwelling-houses, Earns, Carriage-houses, Lice-houses, Outbuildings, Sheds, Sugar-houses, Tobeco berns, Other buildings, Faderiters, Faderiters, Faderiters, Faderiters, Faderiters, Faderiters, Faderiters, Faderiters,	\$49°; 58 1 19°; 4 5,043°; 800°; 723°; 4 507 1,656 \$50 1.2 12 2 35 15 12 45 15 15 15 15 15 15 15 15 15 15 15 15 15	12,802   2,875   50   601   05,700   4,759   1,250   1,500   4,759   1,250   1,500   4,759   4,759   1,050   4,759
Ashes (sale), bu.  (use), bu.  Bark. cords Firewood (sale), cords (use), cords  Lumber (sale), M ft.  Posts, fence (sale) (use), Mft.  Posts, fence (sale) (use), Mft.  Railroad sleepers, Duo len Goods  Axe handles (sale buse, bu	10 778 17 527 901 100 290 100 15 4 13 150 40,215 40,215 2,725 29 2,725 20 20	2 1888 72 1,571 2,600 653 763 5 19 40 846 8 1 7 7 50 1 85,611 20 1,702 85,003 20 1,704 20 1,704 20 1,704 20 1,704 20 20 20 20 20 20 20 20 20 20 20 20 20	Hay (used for), acres Principal crops (used for), acres Orchards, acres Seed gardens, acres Seed gardens, acres Other cultivated; Permanent pasture, acres Unenlitivated; Permanent pasture, acres Unimprovable, acres Unimprovable, acres Woodland; Over 50 years' growth, acres of 30 years or less, acres  Baildings, Dwelling-houses, Low-houses, Low-houses, Low-houses, Carriage-houses, Low-houses, Sugar-houses,	\$40°; 58 1 19% 5,040°; 890°; 723°; 1,050 1.2 1.2 1.5 1.5 1.5 1.5 1.5 1.5 1.5 1.5 1.5 1.5	12,802
Ashes (sale), bu.  Bark. (use), bu.  Bark. cords Firewood (sale), cords Lumber (sale), Mri. (use), Mri. (use), Railroad sleepers,  Woo len Goods.  Axe handles (sale brushes sale brushes use, bushes lebs.  Barley. Barley. bu. Barley. bu. Barley. bu. Barley. bu. Frails, Berries, and Vols. Apples. bu. Frails, Berries, and Vols. Apples.	10 778 17 527 901 10 20 100 100 15 40 40 41 13 150 40,215 40,215 40,225 2,725 396 20 20 100	2 188 179 1,571 2,600 650 763 763 846 846 846 85,011 140 5,162 80,000 20 170 1,450 276 276 276 276 276 276 276 276 276 276	Hay (used for), acres Principal crops (used for), acres Orchards. acres Seed gardens, acres Other cultivated, acres Unentivated: Permanent pasture, acres Unimprovable, acres Unimprovable, acres Woodland: Over 50 years' growth. acres Other unimprovable, acres Woodland: Over 50 years' growth. acres Baildings. Liwelling-houses, acres Baildings. Liwelling-houses, belowes, belowes, acres Unimprovable, acres Baildings.  Inwelling-houses, acres Baildings, acres Carriage-houses, acres Dataulidings, Shels, shops, acres Sugar-houses, acres Tobacco berns, acres Chert buildings, acres  Matchines, Implements, etc., acres Carts, wagons, harmsses, etc., acres Larrows, Hay conters, thy tedders, acres	\$40'; 58 1 109% \$6,043'; 890'; 723'4 5,043' 1,056 1.2 5,05 1.2 12 5,05 1.3 12	12,802   2,875   50   601
Ashes (sale), bu.  (use), bu.  Bark. cords Firewood (sale), cords (use), cords  Lumber (sale), M ft.  Posts, fence (sale) (use), Mft.  Posts, fence (sale) (use), Mft.  Railroad sleepers, Duo len Goods  Axe handles (sale buse, bu	10 778 17 527 901 100 290 100 15 4 13 150 40,215 40,215 2,725 29 2,725 20 20	2 1888 72 1,571 2,600 653 763 5 19 40 846 8 1 7 7 50 1 85,611 20 1,702 85,003 20 1,704 20 1,704 20 1,704 20 1,704 20 20 20 20 20 20 20 20 20 20 20 20 20	Hay (used for), acres Principal crops (used for), acres Orchards, acres Seed gardens, acres Other cultivated; Permanent pasture, acres Unimprovable, acres Unimprovable, acres Woodland: Over 30 years' growth, acres Other unimprovable, acres Woodland: Over 30 years' growth, acres Of 30 years or less, acres Baillings, Liwelling-houses, Larna, Carriage-houses, Lachouses, Lochouses, Sugar-houses, Tobacco bettns, Other buildings, Machines, Implements, etc., Carly wagons, harnesses, etc., Cri ivaters, E ad cartiers, Harrows, Hay cutters, Hay tedders,	\$40'; 53 1 19% 5,943'; 890'; 723'; 5,043'; 107 1,056 1.2 1.2 1.3 1.2 1.3 1.2 1.3 1.3 1.2 1.3 1.3 1.3 1.3 1.3 1.3 1.3 1.3 1.3 1.3	12.802   2.875   50   601

COUNTY OF BERKSHIRE. TOWN OF TYRINGHAM - Concluded.

PRODUCTS AND PROPERTY.	Quantity	Value	PRODUCTS AND PROPERTY. Quant	ity Value
Matchines, Implements, etc Con.		1	Fruit Trees and Vines - Con.	
Mowing machines, Piows. Other machines,  Flonestic Animals, etc. Bees swarms of i.	57 55 -	\$1,123 403 69 \$08,625	Peach,       1         Pear,       37         Plum,       16         Quince,       2         Grape vines,       19	398 3 130 27
Bulls	21 152 21	1,459 1,156	Aggregates.	
Dogs. Ducks. Heffers. Heffers. Hens and chickens, Hegs. Holses. Lambs. Milch cows, Oxen. Pies. Sheep: other than merino or Saxony. Steers. Turkeys. Other animals.	39 44 1771 1,690 119 109 107 35 118 316 38 137	446 28 3.116 716 1.526 15.030 492 10.109 2.820 334 1.065 1.270 257 202	Hothouse and bothed products, Liquors and beverages, Positry products, Wood products. Wood n goods, Other products, Cercais. Fruits, berries, and nuts, Hay, straw, and fodder, Meats and game,	\$70 2.028 5.597 46 5.011 3,908 2.052 15,295 5,789
Fruit Trees and Vines.			Vegetables,	. 5,191 \$355,938
Apple	4,078 30 63 22 2	3,704 33	Land	. 165,895 . 116,575 . 10,385 . 38,625 . 4,508

#### COUNTY OF BERKSHIRE. TOWN OF WASHINGTON.

Products.						
Animal Products			Wood Product	ts.		\$12,579
AIRCHAUL I TOTACES.		\$4,903	Ashes (sale), (use),	. bu.	24 308	3 52
Candles (use`, lbs.  Manure, cords  Pelts,  Wool, merino lbs.  Wool: other than merino	37 1,625 15 74	4,312 11 21	Bark,	. cords . cords . M ft.	2,540 874 100 32	60 8,582 2,199 500 400
or Saxony, lbs.	2,145	558	(use),		21	283
Duiry Products.		\$18,602	Other Product	ts.		\$\$6
Butter (sale), lbs. use, lbs. Cream, gals.	21,373 $11,720$ $75$	5.046 2,746 60	Evergreen goods, . Soft soap (use),	. bbls.	141 <sub>2</sub>	34 52
Milk, gals.	120,612	10,750	Cereals.			\$1,703
		\$460	Barley,		$\frac{267}{1,061}$	223 659
Canned fruit (use), lbs. Dried fruit (use), lbs.	295 50 15	108 10 10	Corn, Indian	. bu.	1,565 60 5,588	1,041 40 2,655
Maple molasses (sale', gals.	90 60	90	Oats, Rye, Wheat,	. bu.	55 10	-,655 70
Maple sugar (sale), lbs. (use), lbs.	350 1,015	35 106	Fruits, Berries, and			\$938
Pickles (use), bbls. Vinegar use,, gals.	170	32	Apples Blackberries	. qts.	7,997 365	869 87
Liquors and Beverages.		\$541	Blueberries, Huckleberries,		100 100	10 10
Cider (sale), gals.  (use) gals.  Cider, boiled (use), gals.	3,444 10,356 5	127 411 3	Pears,		7 5	4 8
	0		Hoy, Straw, and F	odder.		\$32,095
v l		\$2,400	Ilay, clover		4	_ 32
Eggs, doz. Feathers lbs.	8,022 10	1,738		. tons	$\frac{422}{1,059}$	$\frac{4,7}{9,881}$
Manure, hen and bird bu. Poultry, dressed; chickens, lbs.	$\frac{186}{2,626}$	90 445	not classified, Straw,	. tons	1,682 82	15,875 595
Poultry, dressed: turkeys, . 1bs. Poultry, dressed: other than	535	114	Fodder, barley coru		1 55	$\frac{12}{466}$
chickens, geese, and turkeys,	50	10	Turnips (for stock), .		34 200	365 74

## ${\tt AGRICULTURAL\ PRODUCTS\ AND\ PROPERTY-Continued}.$

COUNTY OF BERKSHIRE. TOWN OF WASHINGTON - Concluded.

PRODUCTS AND PROPERTY.	Quaritity	Value	Phoducas and Pholymry.	quantity	$\nabla_{\alpha\alpha} \tau_{\alpha\beta}$
Motts and Game.		\$1,757	Martin Ingit men's, c' Con.		
Berg	29.150	1,985	Plows,	120	500
Martin	2,950	215	Other machines,	1=9	2.0
Personal and a light	25,001	2,167			
Ve,	4,500	570	Dimest's Antancis, it.		\$11.50
To a college		87.842	Bulls	16	20.0
			Calves,	226	1,475
Beans, ber. Beats, table	. 2 .	20	Colts,	47	0.817
Cabbaze, ads	575	:, :	Ducas,	3.5 44	250
Carro's	4.1	21	Hartons	203	2.
Celery ach's			Hens and chickens,	2,235	1.15.
l'attors.	12,457	6,221	Hogs, a control of the control of th	72	.171
Pumpkins,	7,000 500	20	Horses, Lunius,	115	12.70
Rhe, ar i.	500 500	10	Lun	152	4 > 7
Tota fors.	3 2	1	Milch cows.	354 40	9,687 2,667
Turnines, table	143	121	Pozs.	74	2,666
Not classified	-	1,027	Sheep: other than merino or	1.2	-0-
			Sazony,	535	1,685
Property.		t	Stears	157	4,155
z p y -			Turkey-	59	65
Lund. acres	24,125	\$107,005	Other animals,	- 1	+-
Constated:		1	Frot Tonson I Vins.		81.703
Hay used for , acres	3,005	210,012	Apple	1,359	1,457
Principal crops insed for a cres	414	5,173	Butternut,	1,000	±e±e±e
Orchards acres Other cultivated, acres	1 8	20 170	Chestnut,		3
other churated, acres		1.0	Pear,	12	15
Uneultivated:			Plum	57	4.5
Permanent pasture, acres	6,983	25,473	Quince	1	1
Other unimproved, acres	526	(j.)2	Grape vines	4	ij
Unimprovable, acres	5-13	729			
Woodland:			Aggregates.		
Over 30 years' growth, acres	1.147	16,862	Poulue's.		
Of 30 years or less, acres	11,205	55.264	T'untures.		\$59,691
	1				
Buildings.		861,650	Animal products,		
Buildings.		\$61,650	Dairy products,	· ·	15.602
Dwelling-houses,	97	33,650	Dairy products	: :	15.002
Dwelling-houses,	97 164 9	1 1	Dairy products		15.002 460 541
Dwelling-houses, Barns, Carrage-houses, Outbuildings,	164 9 7	33,650 25,030	Dairy products, Food products, Liquors and beverages, Poultry products, Wood products,		15.002 460 541
Dwelling-houses, Baras, Carriage-houses, Outbuildings, Sheds	164 9 7 33	50,650 25,000 600 555 1,560	Dairy products, Food products, Liquors and beverages, Poultry products, Wood products, Other products,		~15
Dwelling-houses,	164 9 7	38,650 25,650 600 555	Dairy products, Food products, Liquors and beverages, Poultry products, Wood products, Other products, Cereals,		15.602 467 541 2,400 12,879 76 4,705
Dwelling-houses, Barns, Barns, Outbuildings, Sheds, Other buildings,	164 9 7 33	33,650 25,650 600 555 1,560 485	Dairy products. Food products. Liquors and beverages, Poultry products, Wood products, Other products, Cereals. Fruits, berries, and nuts,		15.602 461 541 2,400 12,579 4,705 9.5
Dwelling-houses, Barns, Carrage-houses, Outbuildings, Sheds. Other buildings,  Machines, Implements, etc.	164 9 7 33	\$3,650 25,650 600 555 1,560 485 \$18,871	Dairy products, Food products, Liquors and beverages, Poultry products, Wood products, Other products, Cereals, Fruits, berries, and nuts, Hay, straw, and fodder,		18.602 460 541 2,400 12,579 4,705 9.8 52,095
Dwelling-houses, Barns, Carriage-houses, Outbuildings, Sheds Other buildings,  Machines, Implements, etc. Carts, wagons, harnesses, etc.,	104 9 7 33 -	\$3,650 25,650 600 555 1,560 485 \$13,871 8,849	Dairy products. Food products. Liquors and beverages, Poultry products, Wood products, Other products, Cereals. Fruits, berries, and nuts,		15.602 461 541 2,400 12,579 4,705 9.5
Dwelling-houses, Barns, Carriage-houses, Outbuildings, Sheds, Other buildings,  Mochines, Implements, etc. Carts, wagons, harnesses, etc., Cultivators.	104 9 7 33 -	\$3,650 25,650 600 555 1,560 485 \$13,871 8,849 134	Dairy products. Food products. Liquors and beverages, Pourtry products, Wood products, Other products, Cereals. Fruits, berries, and nuts, Hay, straw, and fodder, Meats and game, Vegetables.		18.602 460 541 2,400 12,379 4,707 9.8 32,095 4,737 7,842
Dwelling-houses, Barns, Carriage-houses, Outbuildings, Sheds. Other buildings,  Mochines, Implements, etc. Carts, wagons, harnesses, etc., Cuntators. Feed cutters.	164 9 7 33 -	\$3,650 25,650 600 555 1,560 485 \$13,871 8,849	Dairy products, Food products, Liquors and beverages, Poultry products, Wood products, Other products, Cereals, Fruits, berries, and nuts, Hay, straw, and fodder, Meats and game,		18.602 46) 541 2,400 12,579 4,705 9.8 52,095 4,737
Dwelling houses, Barns, Carriage-houses, Outbuildings, Sheds, Other buildings,  Machines, Implements, etc. Carts, wagons, harnesses, etc., Cutivators. Feed cauters, Harrows,	104 9 7 33 -	\$18,371 \$,849 \$134 \$28	Dairy products, Food products, Liquors and beverages, Poultry products, Wood products, Other products, Cereals, Fruits, berries, and nuts, Hay, straw, and fodder, Meats and game, Vegetables.  Property, Land,		15.602 45.7 541 2,400 12,379 4,705 9.8 92,095 4,737 7,842 \$215,601 1,7,005
Dwelling-houses, Barns, Carriage-houses, Outbuildings, Sheds, Other buildings,  Machines, Implements, etc. Carts, wagons, harnesses, etc., Cuntautors, Feed cutters, Harrows, Hay cutters, Horse hoes.	104 9 7 33 - 27 4 13 29 5	\$18,871 8,849 134 23 \$18,871 8,849 134 23 309 99 26	Dairy products. Food products. Liquors and beverages, Pourtry products, Wood products, Other products, Cereals. Fruits, berries, and nuts, Hay, straw, and fodder, Meats and game, Vegetables.  Property. Land, Buildings,		15.692 450 541 2,490 12.679 9.8 92,995 4,757 7,542 275,691 1 7,005 -61,650
Dwelling-houses, Barns, Carriage-houses, Outbuildings, Sheds, Other buildings,  Machines, Implements, etc. Carts, wagons, harnesses, etc., Cudatators, Feed cutters, Harrows, Hay cutters, Horse hoes, Horse hoes,	164 9 7 99 7 99 - 27 4 73 29 5 48	\$3,650 25,650 500 555 1,550 4\$5 \$13,371 8,849 134 28 309 99 26 837	Dairy products, Food products, Liquors and beverages, Poultry products, Wood products, Other products, Cereals, Fruits, berries, and nuts, Hay, straw, and fodder, Meats and game, Vegetables,  Property, Land, Buildings, Machines, implements, etc.,		15,002 46) 541 2,400 12,379 4,705 02,005 4,707 7,542 \$215,001 1 7,005 4,650 10,671
Dwelling-houses, Barns, Carriage-houses, Outbuildings, Sheds, Other buildings,  Machines, Implements, etc. Carts, wagons, harnesses, etc., Cuntautors, Feed cutters, Harrows, Hay cutters, Horse hoes.	104 9 7 33 - 27 4 13 29 5	\$18,871 8,849 134 23 \$18,871 8,849 134 23 309 99 26	Dairy products. Food products. Liquors and beverages, Pourtry products, Wood products, Other products, Cereals. Fruits, berries, and nuts, Hay, straw, and fodder, Meats and game, Vegetables.  Property. Land, Buildings,		15,002 460 541 2,200 12,879 4,705 9,8 92,995 4,787 7,842 \$25,691 1,7005 31,650

#### COUNTY OF BERKSHIRE. TOWN OF WEST STOCKBRIDGE.

Products.			Dairy Products.	23,006	\$34,579 5,743
Animal Products.		\$9,586	Butter (sale ,	20,447	5,121
Becswax (use), lbs. Call skins,	3 4 25	1 3 4	Cheese (use , lbs. Cream gals. Milk, gals.	25 538 194,923	452 24,281
Hides,	$\frac{11}{400}$	30 70	Food Products.		\$2,765
Manure cords	2,995	9,004	Canned fruit—sale , lbs.	- 75	. 15
Pelts,	1,450	413	Use ,	7,500 60 61	2,911 11 7
or saxony, lbs.	1,416	213	Maple molasses—use , tons—gals.	1.45 1.4	269
Corbing, Needle-work, etc.		\$150	Maple sugar use lbs. Pickles use	50	6 17
Carpeting, rag (sale), yd4. Crocheted goods (sale),	1,040	140 10	Vinegar (sale ) gale. use , gale.	1,091	20 405

County of Berkshire. Town of West Stockbridge — Continued.

PRODUCTS AND PROPERTY.	Quantity	Value	PRODUCTS AND PROPERTY.	Quantity	Value
Greenhouse Products.		\$5	Vegetables - Con.		
Plants, flowering and other .	-	5	Celery, b'nch's Corn, green bu.	1,950 167	\$133 91
Hothouse and Hothed Products.		\$75	Cucumbers, bu.	3	4
Cabbage plants,	30,600	72	Onions, bu. Parsnips, bu.	50	45 1
Celery plants,	75	3	Pease, green bu.	6	10
Liquors and Beverages.		\$1,340	Potatoes, bu. Pumpkins, lbs.	11,237 226,000	5,924 437
Cider (sale), gals.	1,621 $22,574$	97 1,233	Squashes, lbs.	900	23
(use), gals. Cider, boiled (sale), gals.	10	10	Tomatoes, bu.	13	9
Poultry Products.		\$5,981	Property.		
Eggs, doz. Feathers, lbs.	20,757	5,293	Land. acres Cultivated:	10,1501	\$397,110
Feathers, bu.	25 421	387	Hay (used for), aeres	2,398	171,220
Poultry, dressed : chickens, lbs.	616	145	Principal crops (used for), acres Orchards, acres	1,048 423	78,814 4,968
Poultry, dressed: turkeys, lbs.	620	155	Orchards, acres Other cultivated, acres	4112	3,200
Wood Products.		\$1,718	Uncultivated:		
Ashes (sale), bu. (use), bu.	18 382	3 70	Permanent pasture, acres Other unimproved, acres	3,61412	93,095 1,240
Fence rails (sale)	100	17	Other unimproved, acres Unimprovable, acres	2058	450
(use), cords (use), cords	37 75 <b>7</b>	2,180	Woodland:		
(use), cords	740	2,164	Over 30 years' growth, acres	365%	6,655
Lumber (sale),	6 8	93 174	Of 30 years or less, acres	2,538	37,468
Posts, fence (use),	140	13	Buildings.		\$245,750
Other Products.		\$135	Dwelling-houses,	131	152,350
Soft soap (nse), bbls.	4512	135	Barns,	165 5	80,600 850
Cereals.		\$15,592	Granaries,	5	270
Buckwheat, bu.	1,360	707	Ice-houses,	8 33	785 3,020
Corn, Indian bu.	12,289	6,684	Sheds,	46 9	3,845 740
Oats, pop bu.	88 13,304	7,026	Shops,	12	975
Rye, bu.	1,845	1,071	Other buildings,	-	2,315
Fruits, Berries, and Nuts.		\$4,582	Machines, Implements, etc.		\$14,838
Apples, bu. Butternuts, bu.	20,179 21	3,275 6	Carts, wagons, harnesses, etc.,	76	7,384
Cherries, bu.	62	140	Cultivators,	53	357 321
Chestnuts bu. Citrou, lbs.	2 50	4 2	Harrows,	84	687
Crab-apples, bu.	27	22	Hay cutters,	25 3	156 80
Currants, qts. Gooseberries qts.	168 32	22 3	Horse noes,	37	192 220
Grapes, bu. /	491/2	80	Horse powers,	62	934
Pears bu.	575 538	25 835	implements,	72	986 2,397
Pluins, bu. Quinces, bu.	20	85	Mowing machines,	143	778
Plums, bu. Quinces, bu. Raspberries,	6½ 224	$\frac{11}{25}$	Other machines,	-	346
Shellbarks, bu.	5	6	Domestic Animals, etc.		\$54,741
Strawberries, qts.	724	91	Bees (swarms of),	39	103
Hay, Straw, and Fodder.		\$39,713	Bulls,	18 88	720 732
Hay, clover tons English tons	1484 1,0594	2,074 17,743	Colts,	31 34	$\frac{2,060}{148}$
meadow tons	984	14,063	Dogs,	23	16
millet tons not classified, tons	8 41	95 317	Calves, Colts, Dogs, Ducks, Geese, Heifers,	17 89	$\frac{40}{2,779}$
Straw, tons	873	3,958	Heas and chickens.	3,749	1,989
Fodder, corn tons oat tons	$\frac{146}{42^{1}_{2}}$	$\frac{747}{217}$	Hogs,	157 164	$\frac{1,879}{21,795}$
rye tons	$7^{1}_{2}$	(h)	Lambs,	81	36⊬
Beets (for stock), bu. Turnips (for stock), bu.	181 1,449	49 354	Milch cows	368 12	18,075 940
Meuts and Game.		\$7,083	Pigs,	116	395
Beef, lbs.	20,187	1,213	Sheep, merino	127	605
Mutton, lbs.	1,000	(50)	Savony.	411	1,664
Pork, lbs. Tripe, lbs.	60,757 400	8,723 24	Turkeys, Other animals,	221	$\frac{323}{109}$
Veal, lbs.	21,628	2,053	· ·		\$22,471
Vegetables.		\$7,077	Fruit Trees and Vines.	9,896	19,990
Asparagus, b'nch's	20	2	Apple	25	25
	2614	36	Cherry,	123	$\frac{174}{200}$
Beans, bu.		4	Chartnut		
Beans, bu. string and shell . bu. Beets, table bu.	2 4 7,145	4 2 . 356	Chestnut,	400 23 65	92 85

COUNTY OF BERKSHIRE. TOWN OF WEST STOCKBRIDGE - Concluded.

PRODUCTS AND PROPERTY.	Quantity	Value	PRODUCTS AND PROPERTY.	Quantity	Value
Fruit Trees and Vines — Con			Aggregates - Con.		
Peach,	3 661 35 20 112	\$3 1,554 95 30 223	Products — Con. Poultry products,		15,59
Aggregates.		<b>\$1</b> 33,681	Fruits, berries, and nuts, Hay, straw, and fodder, Meats and game, Vegetables,	: :	39,71 7,05
Animal products, Clothing, needle-work, etc., Pairy products, Food products, Greenhouse products, Hothouse and hotbed products, Liquors and beverages,		9,886 150 34,579 2,765 5 75 1,340	Property.  Land, Buildings, Machines, implements, etc., Domestic animals, etc., Fruit trees and vines,		\$784,91 897,11 245,75 14,88 54,74 22,47

#### COUNTY OF BERKSHIRE. TOWN OF WILLIAMSTOWN.

Products.			Poultry Products	- Con.	İ	
Animal Products.		\$15,596	Poultry, dressed : geese		90	\$14
Beeswax (sale), lbs.	49	14	Poultry, dressed : turke		9,773	1,720
Calf skins	80	45	Poultry, dressed: other chickens, geese, and			
Candles (use), lbs.	20	2	keys,		190	36
Hides	56	227	Reys,	. 105.	130	100
Honey, lbs.	789	150	Wood Produc	ts.		\$20,210
Manure, eords	3,350	12,206			1 507	
Pelts,	23	19	Ashes (use),		1,537	305
Wool, merino lbs. Wool, Saxony lbs.	4,514	922	Fence rails (sale), .		250	31
Wool, Saxony ibs.	350	90	Firewood (sale),	. cords	1,386	4,801 4,409
Wool: other than merino	7,452	1,921	Lumber (sale),	. cords	1,626 380	7,317
or Saxony, lbs.	1,400	1,921	(use),		28	415
Pairy Products.		\$84,585	Poles, staging		112	85
•	104,846	29,125	Posts, fence (sale), .		4,050	404
Butter (sale), lbs. (use), lbs.	28,490	7,291	(use),		4,870	395
	5,000	500	Railroad sleepers, .		5,100	2,020
Cheese (sale), lbs. (usc., lbs.	1,470	146	Railroad sleepers, . Shingles (use),	. M	8	28
Cream, gals.	716	652			]	
Milk, gals.	505,975	46,871	Wooden Good			\$246
Food Products.		\$3,788	Axe handles (use), .		58 450	$\frac{21}{225}$
			Baskets (sale),		430	0.00
Canned fruit (use), lbs.	4,709	923	Other Produce	to		\$366
Catsup (use), qts.	18 20	3 2				
Dried fruit (use), lbs. Ice,	693	1,548	Soft soap (use),	. bbls.	9012	366
Ice, tons Maple molasses (sale), gals.	430	430	~ .			AXE BOO
(use), gals.	315	315	Cereals.			\$15,790
Maple sugar (sale), lbs.	560	60	Barley,	. bu.	2,935	1,603
(use), lbs.	1,000	106	Buckwheat, Corn, Indian	. bu.	1,339	715
Piekles (sale), bbls.	6	55	Corn, Indian	. bu.	9,753	5,451
(use), bbls.	8	36	рор	. bu.	102	143
Vinegar (sale), gals.	810	127	Oats,	. bu.	18,491	7,426
(use), gals.	894	183	Rye,	. bu.	569	408
` ''			Wheat,	. bu.	41	36
Greenhouse $Products$ .		\$20				247 020
Plants, flowering and other .	_	20	Fruits, Berries, an	d Nuts.		
,			Apples,	. ou.	33,774	14,529
Hothouse and Hothed Products.		\$127	Butternuts,		107	
Cabbage plants,	11,000	30	Cherries,		1	- ô
Celery plants,	3,050	35	Chestnuts,		21 <sub>3</sub>	12
Tomato plants,	1,210	62	Citron,	. lbs.	375	10
Tomaco panice,	-,-:-	1	Crab apples,	. bu.	262 85	217
Liquors and Beverages.		\$2,461	Currants, Grapes,	, q14.	85	7
Cider (sale), gala.	17,553	1,140	Grapes,	. bit. /	27	28 43
(use), gals.	21,759	1,513		108.	90	4 1
Cider, boiled (use), gals.	12	5	Melons,	. bu.	822	459
order, conten (use), gais.	1.2	, ,	Pears,	. bu.	822	171
Nursery Products.		\$242	Plums,		245	37
Shrubs	300	37	Strawberries,	. qts.	- 117	01
Trees, fruit.	820	105	Hay, Straw, and F	Sulder		\$90,100
Vines,	100	100				
	100	100	Hay, clover	. tons	561,	781
· inco, · · · · · ·		\$9,626	English		4,065	65,789
			meadow		581	8,263
Poultry Products.						
Poultry Products.	22,991	5.493		. tone	13	150
Poultry Products.	22,991 100	5,493 10	millet not classified, .	. tons	294	3,358
Poultry Products.	22,991	5,493 10		tons tons tons		

## ${\tt AGRICULTURAL\ PRODUCTS\ AND\ PROPERTY-Continued}.$

County of Berkshire. Town of Williamstown — Concluded.

PRODUCTS AND PROPER	TY.	Quantity	Value	PRODUCTS AND PROPERTY.	Quantity	Value
Hig, Syaw, and Fodder	Con.			Machines, Implements, etc.		\$42,052
	tons	5	\$65	Carts, wayons, harnesses, etc.,	-	28,600
	tons	1,600	2,540	Cultivators,	154	606
	tons	307 200	3,050 2,052	Feed cutter-,	155	273 1,229
rye		2	25	Hay cutters,	30	139
	bu.	1,015	2::7	Hay tedders,	18	ວໍ່ບໍ5
Turnips (for stock),	bu.	525	114	Horse hoes	9	65
1			510 C to	Horse powers,	12	995
Meats and Game.			\$12,840	Horse rakes,	123	2,141 1,152
Beef,	lbs.	69,048	4,29	Implements, Manure spreaders,	4	875
Mutton	lbs.	8,030 133,560	7.75	Mowing machines,	128	0,511
	lbs.	1,200	1(0)	Plons.	196	1,314
	lbs.	50	10	Seed sowers.	11	102
			810,244	Threshing machines, Other machines,	6	380 477
Vegetables.	h'ngh's		\$10,244			
Lispanagus,	bu.	50 270	511	Dono stic Animals, etc.		\$116,449
string and shell .	bu.	66	7.4	Bees swarms of ,	119	395
Beets, table	bu.	852	215	Bulis	35	4,223
Cabbage,	heads	17,650	1,013	Calves,	244 83	8,005 8,040
'arrots,	hu.	1,785	453	Colts,	100	1,892
Celerc.	h'nah's	1,425	144	Ducks	98	56
Corn. green.	bu.	670	460	Heiters	221	4,888
Asparagus, Beans, Sring and shell Beets, table, tabbage, Carrots, Caulidower, Celery, Corn, green Cueumbers,	bu. /	120	100	Hens and chickens,	6,273	8,064
	, , ,	16,150	92	Hogs	732 346	4,976
induct,	heads bu.	2.500		Horses,	452	37,785 2,057
	bu.	379	945	Milch cows,	1,099	33,110
Parsley	hn.	4	1 2	Oxen	18	1,265
Parsley,	bu. bu. bu.	135		Pigs,	391	1,106
Fease, green	hu.	249	315	Sheep, merino	490	3,690
l'eppers,	bu.	25 <sup>1</sup> 2 12,057	26	Sheep: other than merino or	1,339	3,909
	bu.	447,200	5,037 955	Saxony,	16	385
	lbs.	400	12	Turkeys.	1,235	1,775
Spinach,	bu.	13		Other animals,	-	290
Sauashes,	lbs.	00 050	461			
Tomatoes,	bu.	325	305			\$43,412
	bu.	808	310	Apple	11,003	36,540
Not classified,	•	_		Dutternut,	63	149
				Cherry.	102	162 115
Property.				Crab-apple,	. 32	53
Land.	acres	26,581		Hickory,	15	1.5
Cultivated:	Ca Ca Ca	-0,001		Peach,	87	9,000
Hay (used for),		5,897	321,742	Pear,	1,153 1,896	3,236 1,831
Principal crops (used for),		1,426	75,781	Plum	20	35
Market gardens,	acres	351 <sub>2</sub>	4,155 75	Shellbark,	4	10
Nurseries,	acres acres	2051.	7,582	Walnut,	1	5
	acres	211,	1,163	Grape vines,	719	944
		*				
77 1.1						
Uncultivated:	acres	8,92337	156,915	2	I	
Permanent pasture,	acres	8,9233 <sub>4</sub> 144	156,915 930	Aggregates.		
Permanent pasture, Other unimproved, Unimprovable,*	acres acres	144 3244,	930	Aggregates.  Products.		\$285,469
Permanent pasture, Other unimproved, Unimprovable,*	acres acres	144		Products.		
Permanent pasture, Other unimproved, Unimprovable,* Mines, quarries, pits, etc.,	acres acres	144 3244,	930	Products.		15.596
Permanent pasture, Other unimproved, Unimprovable,* Mine-, quarries, pits, etc., Woodland:	acres acres	144 3241 <sub>3</sub> 71 <sub>4</sub>	930	Products. Animal products,		15,596 84,585 3,788
Permanent pasture, Other unimproved, Unimprovable,* Mine~. quarries, pits, etc., Woodland: Over 50 years' growth,	acres acres acres	144 3244,	930 870 46,410 23,720	Products. Animal products, Dairy products, Food products, Greenbouse products,		15,596 84,555 3,785 20
Permanent pasture, Other unimproved, Unimprovable,* Mines, quarries, pits, etc., Woodland: Over 50 years' growth, Ot 50 years or less,	acres acres acres	144 3241 <sub>3</sub> 71 <sub>4</sub> 4,0031 <sub>4</sub>	930 870	Products.  Animal products, Dairy products, Food products. Grenbouse products, Hothouse and hotbed products,		15,596 84,585 3,788 20 127
Permanent pasture, Other unimproved, Unimprovable,* Mines, quarries, pits, etc., Woodland: Over 30 years' growth, Ot 30 years or less, Not classified,	acres acres acres acres	144 324 <sup>1</sup> <sub>2</sub> 7 <sup>1</sup> <sub>4</sub> 4,003 <sup>1</sup> <sub>4</sub> 3,190 2,401	930 870 46,410 23,729 16,700	Products. Animal products, Dairy products, Food products, Greenhouse products, Hothouse and hothed products, Liquors and beverages,		15,596 84,585 3,788 20 127 2,461
Permanent pasture, Other unimproved, Unimprovable,* Mines, quarries, pits, etc., Woodland: Over 30 years' growth, Ot 30 years or less, Not classified, Euildings.	acres acres acres acres	144 324 <sup>1</sup> , 71 <sub>4</sub> 4,003 <sup>1</sup> , 3,190 2,401	930 870 46,410 20,720 16,700 \$318,030	Products. Animal products, Dairy products, Food products, Greenhouse products, Hothouse and hotbed products, Liquors and beverages, Nursery products.	: :	15,596 84,555 3,788 20 127 2,461 242
Permanent pasture, Other unimproved, Unimprovable,* Mines, quarries, pits, etc., Woodland: Over 30 years' growth, Ot 30 years or less, Not classified,  Buildings. Dwelling-houses,	acres acres acres acres	144 3241 <sub>2</sub> 71 <sub>4</sub> 4,0031 <sub>4</sub> 3,190 2,401	930 370 46,410 23,720 16,700 \$318,030 IS1,530	Products. Animal products, Dairy products, Food products. Greenhouse products, Hothouse and hotbed products, Liquors and beverages, Nursery products. Poultry products, Wood products,		15,596 84,585 3,788 20 127 2,461 242 9,626 20,210
Permanent pasture, Other unimproved, Unimprovable,* Mines, quarries, pits, etc., Woodland: Over 30 years' growth, Ot 30 years or less, Not classified, Buildings. Dwelling-houses, Barns.	acres acres acres acres acres acres	144 324½ 7½ 4,003¼ 3,190 2,401 	930 370 46,410 23,720 16,700 \$318,030 IS1,530	Products. Animal products, Dairy products, Food products. Greenhouse products, Hothouse and hotbed products, Liquors and beverages, Nursery products. Poultry products, Wood products,		15,596 84,585 3,788 20 127 2,461 242 9,626 20,210 246
Permanent pasture, Other unimproved, Unimprovable,* Mines, quarries, pits, etc., Woodland: Over 30 years' growth, Ot 39 years' or less, Not classified,  Buildings. Dwelling-houses, Barns. Carriage-houses,	acres acres acres acres acres acres	144 324½ 7½ 4,003¼ 3,190 2,401 	930 370 46,410 23,720 16,700 \$318,030 IS1,530	Products. Animal products, Dairy products, Food products. Greenhouse products, Hothouse and hotbed products, Liquors and beverages, Nursery products. Poultry products, Wood products,		15,596 84,585 3,788 20 127 2,461 242 9,626 20,210 246
Permanent pasture, other unimproved, Unimprovable,* Mines, quarries, pits, etc., Woodland: Over 30 years' growth, Ot 30 years or less, Not classified,  Buildings. Dwelling-houses, Earns. Carriage-houses, Cheese-houses,	acres acres acres acres acres acres	144 324½ 7½ 4,003¼ 3,190 2,401 	930 370 46,410 23,720 16,700 \$318,030 IS1,530	Products. Animal products, Dairy products, Food products. Greenhouse products, Hothouse and hotbed products, Liquors and beverages, Nursery products. Poultry products, Wood products,		15,596 84,555 3,788 20 127 2,451 242 9,626 20,210 246 566 15,790
Permanent pasture, Other unimproved, Unimprovable,* Mines, quarries, pits, etc., Woodland: Over 30 years' growth, Ot 30 years' or less, Not classified,  Buildings. Dweiling-houses, Barns. Carriage-houses, Cheese-houses, Cider mills,	acres acres acres acres acres acres	144 324 <sup>1</sup> <sub>2</sub> 7 <sup>1</sup> <sub>4</sub> 4,003 <sup>1</sup> <sub>4</sub> 3,190 2,401  198 355 75 15 6 34	930 370 46,410 23,720 16,700 \$318,030 IS1,530	Products. Animal products, Dairy products, Food products. Greenhouse products, Hothouse and hotbed products, Liquors and beverages, Nursery products. Poultry products, Wood products,		15,596 84,585 3,788 29 127 2,461 242 9,626 20,210 246 15,790 15,919
Permanent pasture, Other unimproved, Unimprovable,* Mines, quarries, pits, etc., Woodland: Over 30 years' growth, Ot 30 years' or less, Not classified,  Buildings. Dwelling-houses, Barns. Carriage-houses, Cheese-houses, Cider mills, Granaries, United the services of the	acres acres acres acres acres acres	144 324 <sup>1</sup> <sub>3</sub> 7 <sup>1</sup> <sub>4</sub> 4,003 <sup>1</sup> <sub>4</sub> 3,190 2,401  198 355 15 6 34 16	930 370 46,410 23,720 16,700 \$318,030 IS1,530	Products. Animal products, Dairy products, Food products. Greenhouse products, Hothouse and hotbed products, Liquors and beverages, Nursery products. Poultry products, Wood products,		15,596 84,585 3,788 20 127 2,461 242 9,626 20,210 246 066 15,790 15,919 90,409
Permanent pasture, Other unimproved, Unimprovable,* Mines, quarries, pits, etc., Woodland: Over 30 years' growth, Ot 30 years' or less, Not classified,  Buildings. Dwelling-houses, Barns. Carriage-houses, Cheese-houses, Cider mills, Granaries, United the services of the	acres acres acres acres acres acres	144 324 <sup>1</sup> 3 7 <sup>1</sup> 4 4,003 <sup>1</sup> 4 3,190 2,401	930 370 46,410 23,720 16,700 \$318,030 IS1,530	Products.  Animal products, Dairy products, Food products. Greenhouse products, Hothouse and hotbed products, Liquors and beverages, Nursery products. Poultry products, Wood products,		15,596 84,585 3,788 200 127 2,461 242 9,626 20,210 246 566 15,790 15,919 90,409
Permanent pasture, Other unimproved, Unimprovable,* Mines, quarries, pits, etc., Woodland: Over 30 years' growth, Ot 30 years' or less, Not classified,  Buildings. Dwelling-houses, Barns. Carriage-houses, Cheese-houses, Cider mills, Granaries, United the services of the	acres acres acres acres acres acres	144 324 <sup>1</sup> / <sub>2</sub> 7 <sup>2</sup> / <sub>4</sub> 4,003 <sup>1</sup> / <sub>4</sub> 3,100 2,401  198 355 75 15 6 34 16 29 24	930 370 46,410 23,720 16,700 \$318,030 IS1,530	Products.  Animal products. Dairy products. Food products. Greenhouse products, Hothouse and hotbed products, Liquors and beverages, Nursery products. Poultry products. Wood products, Wooden goods, Other products, Fuits. berries, and nuts, Hay, straw, and fodder, Meats and game, Vegetables,		15,596 84,585 3,788 20 127 2,4661 242 9,626 20,210 15,790 15,919 10,409 12,840 13,244
Permanent pasture, Other unimproved, Unimprovable,* Mines, quarries, pits, etc., Woodland: Over 30 years' growth, Ot 30 years' or less, Not classified,  Buildings. Dwelling-houses, Barns. Carriage-houses, Cheese-houses, Cider mills, Granaries, United the services of the	acres acres acres acres acres acres	144 324 <sup>1</sup> / <sub>2</sub> 7 <sup>1</sup> / <sub>4</sub> 4,003 <sup>1</sup> / <sub>4</sub> 3,190 2,401  198 355 75 6 6 34 16 23 24 79	46,410 23,720 16,700 \$318,030 11,910 2,159 530 1,850 815 1,645 1,267 4,340	Products.  Animal products, Dairy products, Food products, Greenhouse products, Hothouse and hothed products, Liquors and beverages, Nursery products. Poultry products, Wood products, Wood products, Wooden goods, Other products, Cereals, Fruits, berries, and nuts, Hay, straw, and fodder, Meats and game, Vegetables, Property.		15,596 84,585 8,785 20 127 2,461 2462 9,626 20,210 246 15,790 15,919 10,409 12,840 13,244 81,175,436
Permanent pasture, Other unimproved, Unimprovable,* Mines, quarries, pits, etc., Woodland: Over 30 years' growth, Ot 30 years' or less, Not classified,  Buildings. Dwelling-houses, Barns. Carriage-houses, Cheese-houses, Cider mills, Granaries, United the services of the	acres acres acres acres acres acres	144 324 <sup>1</sup> / <sub>2</sub> 7 <sup>2</sup> / <sub>4</sub> 4,003 <sup>1</sup> / <sub>4</sub> 3,100 2,401  198 355 75 15 6 34 16 29 24	950 970 46,410 20,720 16,700 8318,030 11,910 2,150 530 1,850 1,850 1,850 1,850 1,850 1,850 4,340 4,740	Products.  Animal products, Dairy products, Food products, Greenhouse products, Hothouse and hothed products, Liquors and beverages, Nursery products. Poultry products, Wood products, Wooden goods, Other products, Lercals, Fruits, berries, and nuts, Hay, straw, and fodder, Wegetables, Property.		15,596 84,555 3,788 29 127 2,441 9,626 20,210 246 366 15,799 19,400 12,840 81,175,436 655,493
Permanent pasture, Other unimproved, Unimproved, Unimprovable,* Mines, quarries, pits, etc., Woodland; Over 30 years' growth, Ot 30 years' or less, Not classified, Buildings.  Dwelling-houses, Barns, Carriage-houses, Cider mills, Granaries, Hen-houses, Hog-houses, Ice-houses, Outbuildings, Sheds, Sheds, Sheds,	acres acres acres acres acres acres	144 324 3 4 4 6 6 3 4 4 6 6 3 4 6 6 6 7 6 6 7 6 7 6 7 6 7 6 7 6 7 6 7	930 970 46,410 23,729 16,700 \$318,030 181,530 99,350 11,910 2,159 815 1,645 1,267 4,340 4,791 2,335 425	Products.  Animal products, Dairy products, Food products, Greenhouse products, Hothouse and hotbed products, Liquors and beverages, Nursery products. Voultry products, Wood products, Wood products, Wooden goods, Other products, Fruits, berries, and nuts, Hay, straw, and fodder, Wegetables, Property.  Land. Boildines		2,461 242 9,626 20,210 246 366 15,799 15,919 90,409 12,840 13,244 \$1,175,436 655,493 318,030
Permanent pasture, Other unimproved, Unimprovable,* Mines, quarries, pits, etc., Woodland: Over 30 years' growth, Ot 30 years or less, Not classified,  Entidings. Dwelling-houses, Barns. Carriage-houses, Carriage-houses, Cider mills, Gramaries, Hen-houses, Hog-houses, Stables, Slaughter-houses, Slaughter-houses, Stables,	acres acres acres acres acres acres acres	144 324 <sup>1</sup> / <sub>3</sub> 4,003 <sup>1</sup> / <sub>4</sub> 3,190 2,401  198 355 75 66 34 16 23 24 79 57 57 57 57 57 57 57 57 57 57	950 46,410 23,720 16,700 \$318,030 99,350 11,910 2,150 530 1,850 1,850 1,645 1,267 4,340 4,790 2,335 4,790 2,335 4,790 2,335	Products.  Animal products, Dairy products, Food products, Greenhouse products, Hothouse and hotbed products, Liquors and beverages, Nursery products. Voultry products, Wood products, Wood products, Wooden goods, Other products, Fruits, berries, and nuts, Hay, straw, and fodder, Wegetables, Property.  Land. Boildines		15,596 84,555 3,788 20 127 2,441 242 26,626 20,210 246 15,799 12,840 13,244 655,493 318,030
Permanent pasture, Other unimproved, Unimprovable,* Mines, quarries, pits, etc., Woodland; Over 30 years' growth, Ot 30 years' growth, Euildings. Dwelling-houses, Barns. Carriage-houses, Cider mills, Granaries, Hen-houses, Heg-houses, Lee-houses, Outbuildings, Sheds, Sheds,	acres acres acres acres acres acres acres	144 324 3 4 4 6 6 3 4 4 6 6 3 4 6 6 6 7 6 6 7 6 7 6 7 6 7 6 7 6 7 6 7	930 970 46,410 23,729 16,700 \$318,030 181,530 99,350 11,910 2,159 815 1,645 1,267 4,340 4,791 2,335 425	Products.  Animal products, Dairy products, Food products, Food products, Greenhouse products, Hothouse and hotbed products, Liquors and beverages, Nursery products, Poultry products, Wooden goods, Other products, Wooden goods, Cercals, Fruits, berries, and nuts, Hay, straw, and fodder, Meats and game, Vegetables, Property. Land.		15,596 84,555 3,788 20 127 2441 242 9,626 20,210 246 15,799 15,919 10,409 12,840 81,175,436 655,493 318,030

COUNTY OF BERKSHIRE. TOWN OF WINDSOR.

PROPUCTS AND PROPERTY.	Quantity	Value	Products and Prope	RTY.	Quan.	V., .
Products.			Crew.			
2. Sand Produces.		85,200	Barley,	. h.u.	1,284	, i
California,	53	11.1 El m	Corn, Indian	. bu.	2,074	(° 1)
Canara sale	111	12	Oats, 100P : : :	. bu.	5,541 117,6	2,547
Hildes,	14	5.7		. 14.	1	1,
Hon y	140	7.755	Fraits, Berry . a. 1.	V 4.		81.47
Wiene the rido	700	157		. 1 1.	14,921	1, 77
We are for than merino	1,120	213	11. reklastrios	. 4, 8.	7)	.,,,,,
	-,			. 9'e. . 11.	111	11
A. Niedle-work, etc.		\$20	Cranberries,	. 1 bls.	1.	1)
Carl Conag sale , yes, Socias see	19 9	11	Huckleberries	. Pvs.	1	1
Storatings sale ,	8	.15	Mangres,	. da.	1	
Profession		805,446	Plum	. 1 1	11	i
Bu such a land	49,974		Rasporties,	- 478+		.4
	1 16,177	8,551	straw cerries,	. 41	41)	911
Cheese sale	25,024	1,025	Hay. Stear, and For	17.7.		- 17,054
Community of the state of the s	5.01		Hay, clover	. tous		
	25,102	13,475	meadow	. tous	1.50	- (1/1 <sub>1</sub> )
Famt Pen C .		\$2,450	not classified, .	. 1 00%	2,542	21 5.0
Cambod in it use ,	956	169	Straw	. tous	170	1.120
Important pisc,	181	10	dry	. tous	61	027
Mapo in lasses sale gus.	217	279	Fodder, corn dry cat	. tobs	25.5	172 66
Map gar sale ,	556 5,726	452 402	Turnips for stock,	. bu.	4.5)	Ü
user l.s.	5.102	500	Mouts and Game			\$0,002
Vinegar sale, $gas$ $gas$ .	1:.6 1,744	14 324	Beef	. Dis.	65.514	4.3%
Hollor se and Harbid Products.		86	Mutton,	. il s.	5,083 50,276	100
Tionate points,	025	50	T1		18,5000	1,776
	020		Game, wild	. 11 =	12	2
Liggers and Beveruges.		÷915	Vegetubles.			5377
Cider side gals.	2,609 15,555	116 759	Beans,	. bu.	10	24
tiden,	10	4	Beets table	. bu.	141,	
Wihe use , gals.	11	6 5	Cabbage,	. heads	52	
			Corn. green	. bu.	249 19	7
Partra Products.	11	\$4,188	Cabbage, Carrots. Corn. green	. hu./	3	;
Eggs doz. fancy doz. Feathers lbs. Manu.e, Len and bird	15,200 :a)	3,114 16		. lbs.	1,000	1 باق
Feathers,		1	Lettinee,	. beads	1)	1
Pou, ry, aressed ; chickens, lbs.	508 4,525	241 702	Onions	. bu. . bu.	6	6
Pourry dressed : geese, . lbs.	540	:::3	Potatoes,	. bn.	11,758	5,035 95
Pontry, dressed furkeys, his. Pontry, dressed fother than	855	66	Pumpkins, squashes,	. lb . lbs.	7.3.500 1,550	95
chickens, geese, and tur-			1 Ollia Oces,	. bu.	6 .	4
heys	87	15	Turnips, table Not classified,	. bu.	1.244	450 5 U
Wood Products.		\$8,552				
Ashra see, bu.	1,855	476	Property.		1	
Bara cords	414	181 1,322	Letter. Cultivated:			
Firewest sale), cords		4,702	Hay used for	. acres	4,078%	0.4826
use,, cords	1,713					- (+ )
use,, cords Hop tones sale,,	1,713 12,900 241	1,054	. Principal crops used for	110 Tr 4	15- 4	14110
use,, cords Help pores sale,,	1,713 12,900 241 1511 <sub>2</sub>	1,054 956	Nurseries	. neres . neres	15 1 36%	\$55
use,, cords  Hop poes sale,,	1,713 12,900 241	1,054 986 9 5	Nurseries	110 Tr 4	10-4 20-4 32-4 32-4	20
use,, cords  Hep toors sale,, Mit. Lumber sale, Mit. Posts, tence sale), Shingles sale, M	1.743 12,000 241 1511 <sub>2</sub> 150 102	1,054 986 9 5 24	Principal crops—used for Nurseries, Orchards, Other cultivated,	ners 4 ners 4 ners 5	100 to 10	\$25
use, , cords   Hop pores sale, ,	1.743 12,005 241 151) <sub>2</sub> 150 102 2	1,054 986 9 5 24	Principal crops—used for Nurseries. Orchards. Other cultivated. Uncultivated:	ners, ners, ners, ners, ners, ners, ners,	10/180 10/180	\$55 \$55 47,219
Hep poor sale, cords Lumi er sale,	1.743 12,000 241 151) <sub>2</sub> 150 192	1,054 986 9 5 24 6 8320	Principal crops—used for Nurseries, Orchards, Other cultivated, Uncultivated: Permanent pasture, Other unimproved,	ners 4 ners 4 ners 5	100 to 10	\$25
use, , cords	1.743 12,000 241 151) <sub>2</sub> 150 102 2	77 1,054 986 9 5 24 6 8520	Principal crops—used for Nurseries. Orchards. Other cultivated. Uncultivated: Permanent pasture, Other ununproved, Ununprovable,	ners, ners,	10/189 1 10/189 257 257	47,21a 21 )
Use,, cords Hoppores sale,, M ft. Lumber sale, M ft. Posts, lonce sale), use, M ft. Posts, lonce sale, M use, M use, M Wooden Goods.  Axe handles 'use , Brushes sale	1.743 12,000 241 151) <sub>2</sub> 150 192	1,054 986 9 5 24 6 8320	Principal crops—used for Nurseries—Orchards, Other cultivated, Uncultivated : Permanent passure, Other unmiproved, Unmiprovable, Woodland: Over Joyeans' growth,	neres neres neres neres neres neres neres	10,180 014 415	47,210 47,210 55 47,944
Use, , cords Hep tours sale, , M ft. Lumber sale, , M ft. Pests, tence sale), , M ft. Shings s sale, , M mse, , M Wooden Goods.  Axe handles 'use , Brushes sale , Heeps, barrel 'sale), , M	12,000 241 151)2 150 102 8 2 5,427 4,000	77 1,054 98 9 5 24 6 8020 0 27 27 27	Principal crops—used for Nurseries. Orchards, Other cultivated. Uncultivated: Permanent pasture, Other unimproved, Unimprovable, Woodlan I: Over 3 years growth, Of 20 years of jess.	terns terns terns terns terns terns terns terns terns terns	10/189 10/189 10/189	47,219 210 65
Use,	1.713 12,000 241 1517; 150 102 8 2 5,427 4,000	7,446 9 5 4 6 9 6 9 5 5 6 8 6 8 6 8 6 8 6 8 6 8 6 8 6 8 6 8	Principal crops—used for Nurseries—Orchards, Other cultivated, Uncultivated; Permanent pasture, Other unimproved, Unimprovable, Woodlan I; Over 3 years 2 growth, Of 50 years of iess. From so ds or transplanted.	terns terns terns terns terns terns terns terns terns terns	10,180 014 415	47,210 47,210 55 47,944
Use,	12,000 241 1513 150 102 8 2 2 5,427 4,000	\$620 \$620 \$63 \$63 \$63 \$63 \$63 \$63 \$63 \$63 \$63 \$63	Principal crops—used for Nurseries. Orchards, Other cultivated. Uncultivated: Permanent pasture, Other unimproved, Unimprovable, Woodlan 1: Over 20 years of growth, Of 20 years of less. From seeds or transplantee seedlings.	tueres tueres tueres tueres tueres tueres tueres tueres	10,150 014 413 0,815 413 2,815 417 J	47,210 47,210 210 65 47,044 27,062 200
Help (ones sale), Mrt. Lumber sale), Mrt. Pests, tence sale), use, Mrt. Shangles sale, Mrt. Wooden Goods. Axe handles (use), Brishes sale, Helps, barrel (sale), cother Products. Evergreen goods.	12,713 12,000 241 15(1) 150 102 8 2 2 5,427 4,000	\$7 1,054 986 9 55 24 6 8020 3 289 25 \$863 154	Principal crops—used for Nurseries—Orchards,—Other cultivated,—Uncultivated;—Permanent pasture,—Other unmaproved,—Unmprovable,—Woodlan I;—Over 3 years 2 growth,—Of 50 years or less.—From so ds or transplanted.	nerses nerses nerses nerses nerses nerses nerses nerses nerses	10,150 014 413 0,815 413 2,815 417 J	47,219 21 ) 65 47,044 27,052

County of Berkshire. Town of Windson — Concluded.

PRODUCTS AND PROPERTY.	Quantity	Value	PRODUCTS AND PROPERTY. Quantity	Value
Buildings - Con.			Domestic Animals, etc Con.	
Carriage-houses,	21	\$1,595		\$1,562
Granaries,	31	\$1,595		126
Grist and saw mills,	5	3,900	Turkeys,	61
lce-houses,	3	5,500	Other annuals,	01
Outbuildings,	20	725	Fruit Trees and Vines	\$7,167
Sheds,	35	2,550		1 " '
Shops,	10	935	Apple, 12,166	6,994
Storehouses,	3	175	Butternut, 14	23
Sugar houses,	23	877	Cherry, 17	12
Other buildings,	20	325	Chestnut, 3	2
other bundings,	_	929	Crab-apple, 8	13
Machines, Implements, etc.		\$22,438	Hickory, 2	1
Machines, Implements, etc.	• •	\$22,400	Pear, 59	45
Carts, wagons, harnesses, etc.,	-	14,479	Plum, 34	47
Cultivators,	56	271	Quince,       . </td <td>12</td>	12
Feed cutters,	9	34	Grape vines,	18
Harrows,	98	726		
lay eutters,	39	172		1
Horse hoes	16	64		
Horse powers,	7	635	Aggregates.	
Horse rakes,	81	1,226	11851080000	
Implements,	-	879	Products.	\$121,271
Mowing machines,	80	2,278		0.000
Plows,	149	824	Animal products,	25
Other machines,	-	850	Dairy products,	35,446
			Food products,	2,488
Domestic Animals, etc.		\$51,758	Hothouse and hothed products,	2,400
Palle	35	591	Liquors and beverages,	918
Bulls,	245	1,674	Poultry products,	4,188
olts,	27	1,450	Wood products,	8,852
Dogs,	1 58	336	Wooden goods	320
Ducks,	70	38	Wooden goods,	868
Geese,	24	39	Cereals,	4,639
Heifers,	256	5,161	Fruits, berries, and nuts,	1 1/12
Hens and chickens,	3,186	1,613	Fruits, berries, and nuts,	37.08
llogs,	92	1,162	Mouta and game	6,00
Horses,	191	16,049	Meats and game,	6,707
Lambs,	62	239	regetables,	0,10
Milch cows,	556	17,613		
Oxen,	30	1,985	Property.	\$403,078
Pigeons,	8	1,505	Land,	191.473
Pigs,	171	1,003	Buildings,	191,473
Sheep, merino	105	213	Machines, implements, etc.,	22,438
Sheep: other than merino or	100	213		51,758
	240	840	Fruit trees and vines.	7,167
Saxony,	240	0.4()	Fruit trees and vines,	1 ,,10

#### County of Bristol. Town of Acushnet.

Products.			Hothouse and Hothed Products.		\$115
Animal Products.		\$11,585	Cabbage plants,	7,000 4,512	16 99
Calf skins,	3,401	5 1 11,579 \$28,302	Liquors and Beverages.  Cider (sale), gals. (use), gals. Cider, boiled (use), gals.	9,088 1,755 15	\$1,710 1,409 253 12
Butter (sale), lbs. (use), lbs. Cheese (use), lbs.	8,562 5,934 30	2,796 1,782	Wine (use), gais.  Nursery Products.	35	36 \$300
Cream, gals. Milk, gals.	1,144 150,462	1,487 22,564	Trees, fruit	50	300 \$9,418
Food Products.  Canned fruit (sale), lbs.  (use), lbs.	119 473	\$3,124 16 60	Eggs, doz. fancy doz. game doz.	31,800 20 15	6,532 14 9
Catsup (use), qts. Dried fruit (use), lbs. Horse radish, graced (use), bot's	53 372 4		Feathers, lbs. Manure, hen and bird . bu. Poultry, dressed : chickens, lbs.	91 2,097 8,980	5 1,030 1,646
fce, tons Lard (sale), lbs. Pickles (use), bbls.	210 2,000 3	200 IS	Poultry, dressed turkeys, Ibs. Poultry, dressed tother than chickens, geese, and tur-	197 792	52 130
Sausages (sale), lbs. Vinegar (sale), gals. (use), gals.	1,500 3,816 484	630	keys, Ibs.  Wood Products.		\$14,475
Greenhouse Products. Plants, flowering and other .		\$25 25	Ashes (sale), bu. (use), bu. Fence rails (use),	50 1,176 3,400	10 3S2 131

COUNTY OF BRISTOL. TOWN OF ACUSINET - Continued.

PRODUCTS AND PROPERTY.	Quantity	Value	PRODUCTS AND PROPERTY.	Quantity	Value
Wood Products - Con.			Vegetables — Con.		
Firewood (sale) cords	1,879	\$5,663	Beets, table hu. /	212	\$121
(use), cords Logs (sale), M ft. Lumber (sale), M ft. Posts, fence (sale),	791	2,540	b'nch's (	1,400	5
Logs (sale), Mit.	325 355	2,575 3,140	Cabbage greens, bu.	11,967	766
Posts, fence (sale),	200	20	Carrots, heads	495	197
(use),	100	1.4	Caulidower, heads Corn, green bu. Cucumbers, bu.	25	3
Wooden Goods.		\$19	Corn, green bu.	913 235	490 183
			Cucumbers,	1,850	19
Axe handles (sale), (nse),	36 18	6 5	Dandelions,	11	11
Barrels (use),	15	$\frac{\circ}{2}$	Lettuce, heads	415	613
Barrels (use),	6	3	Parsnips bu.	656 4	5 5
Brooms (use),	8	3	Dandelions	564	521
Other Products.		\$60	Peppers, bu.	5	5 000
Harnesses (use),	2	20	Pumpkins	10,749 61,640	5,660 400
Hops, lbs. Manure, sea cords	5	1	Radishes, b'uch's	200	10
Manure, sea cords	15	5	Rhubarb, lbs.	1,970	49
Seeds, garden, field, and	10	8	Sourshes.	6,890	20 169
flower lbs. Soft soap (use), bbls.	5	26	Tomatoes, bu.	. 394	239
		40.00	Turnips, table bu.	1,943	896
Cereals.		\$3,395	Not classified,	-	4,261
Barley, bu.	85	75 11	Property.		
Buckwheat, bu. Corn, Indian bu. pop bu.	3,811	2,642			
рор	81	89	Land. aeres	8,945	\$274,430
Oats bil.	57814	195 365	Cultivated: Hay (used for), acres	1,802%	81,897
Rye bu. Wheat, bu.	512 18	18	Principal crops (used for), acres	507	36,569
Whether.	10		Market gardens, acres	567 6 4	620
Fruits, Berries, and Nuts.		\$9,431	Orchards acres Other cultivated, acres	152 g 470	17,157
Apples, bn.	11,512	5,030	Other cultivated, acres	410	17,382
Blackberries, qts. Blueberries, qts.	97	10 180	Uncultivated:		
	2,820	3	Permanent pasture, acres	1,203 5	
Cherries, bu.	124	43	Other unimproved, acres Unimprovable, acres	170 L 415	1,838 5,127
Citron, lbs.	100	4	Mines, quarries, pits, etc., . acres	82	1,640
Butternuts, bu. Cherries, bu. Citron. lbs. Crab-apples, bu. Cranberries, bhls. Currants, qts. Gooseberries, qts. Grapes, bu. Huckleberries, qts. Mabroes, bu. Melons, Peaches, bu.	24 62 <sub>3</sub>	14 33	AVI a c Marcolla		
Currants, qts.	1,362	134	Woodland: Over 30 years' growth, acres	451	12,190
Gooseberries, qts.	65	4	Of 30 years or less, acres	4,1245	80,215
Grapes, bu. (	629 2,745	217 122			150
Huckleberries, qts.	1,223	156	Buildings.	7.10	8265,159
Mangoes, bu.	55	112	Dwelling-houses,	148 151	164,100 71,550
Meions,	2,105	15	Carriage-houses,	52	9,265
Pears, bu.	111	503	Cider mills,	3	205
Plums, bu.	71/2	13	Han houses	29 50	1,965 2,460
Pears, bu. Plams, bu. Plams, bu. Quinces, bn. Raspberries, qts. Strawberries, qts.	12 296	44 43	Outbuildings,	86	4,866
Strawberries,	29,122	2,746	Sheds,	68	5,163
		!	Shops,	14	3,000 500
Hay, $Straw$ , and $Fodder$ .		\$28,690	Carriage-houses, Cider mills, Granaries, Hen-houses, Ontbuildings, Sheds, Shops, Slaughter-houses, Other buildings,	- 0	2,085
Hay, clover tons	224	353	11		
English tons meadow tons	1,09612	19,730 432	Machines, Implements, etc.		\$24,700
millet tons	651/2	759	Carts, wagons, harnesses, etc.,	94	16,680 435
	57	547	Cultivators,	17	96
not classified, tons	121 <sub>2</sub> 61	137 774	Harrows,	88	551
Straw, tons Fodder, barley tons	13	156	Hay cutters,	12	43 542
corn tons dry tons	203	2,031	Hay tedders,	17	43
dry tons	76 209	934 2,208	Horse rakes,	53	\$13
rye tons	209	223	Implements,	-	1,988
Beets (for stock), hu.	896	236	Mowing machines,	54 176	2,265 963
Turnips (for stock), bu.	980	170	Seed sowers.	9	87
Meats and Game.		\$3,772	Other machines,	-	203
Beef, lbs.	5,715	370	Domestic Animals, etc.	١	\$44,224
Mutton, lbs.	400	20	Bees (swarms of),	52	139
Pork, lbs.	52,978	3,022	Bulls,	16	618
Veal, lbs.	4,875	360	Calves,	65	535
Vegetubles.		\$15,826	Colts,	6 38	673
Asparagus b'nch's		181	Dogs,	29	16
Beans, bu.	195	364	Guinea fowls,	18	9
Deans,					
string and shell bu. Beet greens, bu.	582 30	519 19	Heifers,	67 9,766	1,272 4,997

#### COUNTY OF BRISTOL. TOWN OF ACUSINET - Concluded.

PRODUCTS AND PROPERTY.	Quantity	Value	PRODUCTS AND PROPERTY.	Quantity	Value
Domestic Animals, etc Con.	1		Aggregates.		
Hogs	161	81,955	Products.		\$130,277
Horses,	193	21,660	Animal and dusta		11,585
dilch cows,	295	10,932	Animal products,		
Oxen,	6	300	Party products,		25,332
Pigeons,	25	7	Food products,		3,124 25
Pigs	110	445			
Turkeys.	19	40	Hothouse and hotbed products,		1,710
Other animals,	_	51	Liquors and beverages,		1,710
, , , , , , , , , , , , , , , , , , , ,			Poultry products,		
			Wood products,		
Fruit Trees and Vines.		\$16,617	Wooden goods,		19,413
			Other products,		60
Apple,	9,437	13,208	Cereals.		
Butternut,	7	10	Fruits, berries, and nuts,		9,431
herry	248	203	Hay straw and fodder		28,690
hestnut	2	2	Hay, straw, and fodder,		3,772
'rab-apple,	29	37	Vegetables,		15,826
lickory,	6	6	vegetables,		10,020
Julberry,	6	37	Property.		\$625,139
Peach,	706	273			
Pear,	1,005	1,313	Land,		274,430
'lum,	39	37	Buildings,		265,159
Quince,	177	152	Machines, implements, etc.,		24,709
Valnut,	18	9	Domestic animals, etc.,		44,224
Frape vines,	1,469	1,380	Fruit trees and vines,		16,617

#### COUNTY OF BRISTOL. TOWN OF ATTLEBOROUGH.

Products.			Poultry Products.		\$24,606
Animal Products.		\$18,032	Eggs, doz.	79,480	19.331
Animai Frouncis.	1		lancy doz.	807	435
Calf skin-,	35	32	Feathers lbs.	162	. 57
Hides	24	87	Manure, hen and bird . bu.	1,830	735
Honey, lbs.	90	15	Poultry, dressed : chickens, 1b	23,843	4.041
Manure, cords	3,034	17,898	Poultry, dressed: turkeys, lbs. Poultry, dressed: other than	50	10
Dairy Products.	1.	8107,751	chickens, geese, and tur-		
	9,629	3,054	keys, lbs.	105	17
Butter (sale), lbs.	10,815	3,269			
'heese 'sale', lbs.	10	1	Wood Produc's.		832,584
(use), lbs.	40	6	Ashes 'use), bn.	623	149
'ream, gals.	74	93	Charcoal (sale), bu.	1,000	150
Milk, gals.	487,135	101,328	Fence rails (sale).	200	10
			Use),	1,250	141
Food Products.		\$3,032	Firewood sale cords	4,085	21.500
Canned fruit (sale), lbs.	so	20	(u-e) cords	1,422	4.689
'use),	2,139	344	Hoop poles (sale),	3,000	15
Latsup (sale ,	5,105	1	Logs, box-board (sale), . cords	200	1.041
(use), qts.	64	13	Lumber (sale), M ft.	46	690
Dried fruit sale	50	5		21	815
(use ,	70	Š	Posts, fence (sale), M ft.	1,825	241
Horse radish, grated (use), bot's	2	ĺ	(use),	4,132	495
lee, tons	1.860	1.640	Railroad sleepers,	4,155	2.516
Pickles (use), bbls.	514	31	Shingles (sale), M	10	30
Vinegar 'sale', gals.	2,221	606	,,,		
(use), gals.	2,044	363	Wooden Goods.	l	8474
* **					*
Greenhouse Products.		\$250	Axe handles (sale),	15	4
Flowers, leaves, and vines, cut.	_	250	Başkets (sale),	1,236	465
riowers, leaves, and vines, cut :		200	Daskets (sale),	1,200	30.
Hothouse and Hothed Products.		8508	Other Products.		8576
Cabbage plauts,	7,200	27	Hops, lbs.	10	1
Celery plants.	2,031	20	Hothed mats (use),	50	
Tomato plants,	40,556	821	Jewelry chains,	18,000	450
_			Seeds, garden, field, and	15,000	300
Liquors and Beverages.		\$4,038	flower lbs.	500	25
Cider (sale), gals.	10,657	1,610		1	
(use), gals.	9,738	1,189		1	
Cider, boiled (use), gals.	10	6	Cereals.		\$7,25
Wine (sale), gals.	600	1,200	Barley, bu.	30	27
(use), gals.	22	33	Buckwheat bu.	16	1.
•			Buckwheat, bu. Corn, Indian bu.	9,724	
Nursery Products.		\$150	pop bu.	16115	
Shrubs,	20	10	Oats, bu.	154	60
Trees, fruit	160	130	Rye, bu.	617	538
			Wheat, bu.	40	16

1,771

133

607

# AGRICULTURAL PRODUCTS AND PROPERTY - Continued. County of Bristol. Town of Aftleborough -- Continued.

Quantity Value PRODUCTS AND PROPERTY. PRODUCTS AND PROPERTY. Quantity Vaine . \$17,409 Fruits, Berries, and Nuts. Land - Con. 3,584 Uncultivated:
101 Permanent pasture, acres
Other unimproved, acres
C Unimprovable, acres 11,550 Apples. . bu. 3,983 \$89,499 1,077<sup>1</sup>\$\(\frac{24}{24}\),505 244 \$1,520 3\frac{2}{2}\) 1,925 Blackberries, 810 . ats. Blueberries, Butternuts, 483 qts. ъu.  $15^{7\frac{1}{2}}$ Unimprovable, . . . acres Mines, quarries, pits, etc., acres 27 Cherries, . hu 1,600 15 lbs. itron. 24 1,893 Crab-apples, 30 bu. Woodland:
Over 39 years' growth, acres
Of 30 years or less, acres
From seeds or transplanted 9,713 243. bbls. Cranberries, Currants, 1,433 44,627 . ats. 1,693 6,166 107,308 152 17 . qts. Grapes, . bu. / lbs. ( 453 435 seedlings, . . acres . 57 178 955 Huckleberries. . qts. Melons. . . . Peaches, . . . 2,662 66 Buildings. . \$532,250 . bu. 3 
 Pears
 bu

 Plums
 bu

 Quinces
 bu

 Raspherries
 qts

 Shellbarks
 bu

 Strawberries
 qts

 Strawberries
 qts

 Thimbleberries
 qts
 Pears, . 309 349,400  $23\frac{1}{2}$ 276 132,635  $\frac{29}{70}$ 9 9.915 Cider mills, . . 675 1,675 6 Granaries, . 29,544 2,390 Greenhouses 2,300 Hen-houses, Ice-houses, 18 3,280 45 Ice-houses,
Outbuildings,
Sheds,
Shops,
Storchouses,
Other buildings, 1,125 91 142 5,640 9,915 Hay, Straw, and Fodder. . \$54,250 Sheds, . . . Shops, . . Storehouses, 4612 894 Hay, clover . . . . tons English . . . tons 1,593 709 English . . . meadow . . . miller 33,357 16 3,965 . tons 7,378 1,489 9 000 millet . . . . not classified, . . tons 84 . tons . > . > not classified, tons
Straw, tons
Fodder, barley tons
corn tons
dry tons
oat tons
rye tons
Beets for stock), bu.
Turnips for stock), bu. . \$52,307 Machines, Implements, etc. 40% 673 $21^{4}z$ 341 Carts, wagons, harnesses, etc., 36.116 2,963344  $\begin{array}{c|c}
 544 \\
 1804 \\
 207
 \end{array}$ Cultivators, . . . 207 879 174 1.759 Feed cutters, 25 3,334 1,040 Harrows,
Hay cutters,
Hay tedders,
Horse hors,
Horse powers,
Horse rakes,
Implements. 196 85 Harrows, 100 450 629112 567 19 5×2 1,857 142 24  $\frac{264}{1,545}$ 99  $^{-1} \pm 10,091$ Ments and Game. Implements,  $\frac{7}{107}$  

 Beef,
 .
 . lbs.

 Mutton,
 . lbs.

 Pork,
 .
 . lbs.

 Veal.
 .
 . lbs.

 60,198 + 4,087 50 + 6 60,048 + 4,744 9,543 + 954 Manure spreaders. 4,744 Mowing macannes,
Plows,
Seed sowers,
Other machines, 8.957 405 12 954 813 . 827,968 Vegetables. 78 | Domestic Animals, et Bees (swarms of), Bulls. Asparagus, . . . b'nch's 658 Domestic Animals, etc. \$99,180 Beans, . . . string and shell . bu. 25 17 138 Bees (swarms of),
Bulls,
Calves,
Colts,
Dogs,
Ducks,
Reifers,
Hens and chickens, . bu. string and shell Beets, table . . . . Cabbage, . . . 515 bu. 1,358 . heads Colts.
Dogs.
Ducks, 14 117 Carrots, bu. 689 20 225 2,792 641 221 33 1.124 heads Cauliflower,
Celery,
Corn, green
Cucumbers, 138 14,018 163 b'neh's 2,410 7,957 . bu. diago 21,000 399 45,042 Dandelions, . . . Lettuce, . . . Onions . . . .  $\frac{2}{12,250}$ Lambs,
Milch cows,
Oxen,
Pigeons, 16 . heads 450 850 36,934 Onions. (for setting out), . bu. 925 115 1-24 400 bu. 1,065 12,365 903 125 700 . bu. 11 1.006 064 bu. 972 Pease, green
Potatoes,
Pumpkins,
Rhubarb,
Spinach,
Squashes,
Tempatous bu. Bis. 18,360 Saxony. . . . . Other animals, . . . 20 120.525167 - | lbs. 3,460 bu. 200 . Ibs. 72,260 Fruit Trees and Vines. \$40,681 1,391 12,247 2 29 115 129 36 6 336 1,122 273 1,091 29 112 1,468 Tomatoes. 458 1,133 . bu. 611 2,387 Apple, . . . . 30.647 . bu. Apricot, . Butternut, . 4,881 Cherry, . Chestnut, . 352 525 185 Property. Crab-apple, . Mulberry, . 11 16,808 \$508,760 Peach, . 305 5,276 Cultivated: Pear, . Plum, . Hay (used for), . . . acres Principal crops (used for), acres 132,638 666

. acres

. aeres

Market gardens. . . aeres
Orehards, . . aeres
Other cultivated, . acres

2 296

9803

1014

14

66,971

856 955

38,556

Quince, Shellbark, Walnut, Grape vines,

# AGRICULTURAL PRODUCTS AND PROPERTY — Continued. COUNTY OF BRISTOL. TOWN OF ATTLEBOROUGH — Concluded.

PRODUCTS AND PROPERTY.	Quantity	Value	PRODUCTS AND PROPERTY. Quantit	Value
Aggregates.		\$309,881	Aggregates - Con.	
Products.  Animal products, Dairy products, Food products, Greenhouse products, Hothouse and hothed products, Liquors and beverages, Nursery products,		18,032 107,751 3,032 250	Products - Con. Fruits, berries, and nuts, Hay, straw, and fodder, Meats aud game, Vegetables,  Property.	\$17,409 54,250 10,091 27,963 \$1,233,187
Poultry products, Wood products, Wooden goods,	: :	24,696	Machines, implements, etc.,  Domestic animals, etc.,	508,760 532,250 52,307 99,189 40,681

# COUNTY OF BRISTOL. TOWN OF BERKLEY.

•					
Products.			Wood Products - Con.		
Animal Products.		\$7,116	Firewood (sale), cords	220	\$799
Beeswaz (sale), lbs.	15	6	(use), cords Logs, box-board (sale), . cords	841 15	3,456 60
(use), lbs.	3	1	Lumber (sale), M ft.	26	355
Cali skins,	24	22	(use), M ft.	13	209
Hides,	13	46	Posts, fence (sale),	390	54
Honey, lbs. Manure, cords	1,266	6,890	(use),	320	30
Manure, cords Wool: other than merino	1,200	6,590	Railroad sleepers,	200	100
or Saxony, lbs.	598	136	Wooden Goods.		\$965
o. Luiony,				110,000	770
Clothing, Needle-work, etc.		\$75	Baskets (sale),	6,000	42
Carneting, rag (sale), . yds.	600	75	Hoops (sale),	16,000	48
	1		Hoops, nail keg (sale),	::0,000	105
Dairy Products.		\$31,401			
Butter (sale), lbs.	9,032	2,701	Other Products.		\$21
(use), lbs.	7,365	2,011	Manure, sea cords	14	21
Cheese (use), llis.	80	10	α ,		40.00
Cream, gals. Milk, gals.	136,609	184 26,495	Cereals.		\$2,987
MHE,	130,003	20,490	Barley, bu.	10	10
Food Products.	1	\$960	Buckwheat, bu.	5	5
Canned fruit (use), lbs.	383	42	Corn, Indian bu.	3,809 125	2,374 140
Catsup (use), qts.	9	2	Oats, bu.	50	12
Dried fruit (sale), lbs.	165	21	Rye, bu.	482	446
(use), lbs.	85	9			
Ice, tons	135	270	Fruits, Berries, and Nuts.		\$8,781
Pickles (sale), bbls. (use), bbls.	11½ 10¾		Apples, , , , bu,	17,382	3,487
Vinegar (sale), gals.	1,206	183	Blackberries, gts.	39	5
(use), gals.	2,050	391	Blueberries, qts.	25	2
			Cherries, bu.	8	11
Greenhouse Products.		\$76	Citron, lbs. Crab-apples, bu.	8,850 11/2	74 3
Plants, flowering and other .	_	76	Cranberries, bbls.	145	608
			Currants, qts.	215	20
Hothouse and Hothed Products.		\$377	Currants, qts. Gooseberries, qts.	32	3
Cabbage plants,	33,350	149	Grapes, bu. (	1231/2	135
Celery plants,	2,700 5,800	68	Huckleberries,	630 1,780	24 166
Tomato plants,	5,800	169	Mangoes, bu.	10	3
Liquors and Beverages.		\$1,176	Melons,	718	75
			Peaches, bu.	312	5
Cider (sale , gals. (use) ,	3,030 10,739	280 876	Pears, bu.	21412	175
(use), gals. Cider, boiled (sale), gals.	20	20	Plums, bu. Quinces, bu.	3 4½	5 9
cider, boned (sale), gais.	~ ~		Shellbarks, bu.	12	24
Poultry Products.		\$16,829	Strawberries, qts.	37,660	3,947
Eggs doz.	61,221	14,955	_		
Eggs, doz. faucy doz. Manure, hen and bird . bu.	30	15	Huy, Straw, and Fodder.		\$24,906
Manure, hen and bird . bu.	2,407	850	Hay, clover tons	712	117
Poultry, dressed : chickens, lbs.	5,993	976	English tons	877 2	16,373
Poultry, dressed : geese, lbs. Poultry, dressed : other than	75	15	meadow tous	2241/2	3,254
chickens, goese, and tur-			millet tons	28	458
keys, lbs.	100	18	salt tons not classified, tons	133½ 23	$\frac{1,148}{326}$
			Straw, tons	26	420
Wood Products.		\$5,506	Fodder, barley tons	1	10
Ashes (use), bu.	1.346	402	corn tons	206	1,512
Fence rails (use),	550	41	dry tons	37	279

COUNTY OF BRISTOL. TOWN OF BERKLEY - Concluded.

PRODUCTS AND PROPERT	Υ. (	Quantity	Value	PRODUCTS AND PROPERTY.	Quantity	Value
Hay, Straw, and Fodder—	- Con			Machines Inplements of Co		
-		1017	4,000	Machines, Implements, etc Con.	_	
	tons	$rac{491_2}{161_2}$		Feed cutters,	78	\$12 41
	bu.	180	43	Hay cutters,	30	14
Turnips (for stock),	bu.	475	107	Hay tedders,	6	24
Meats and Game.			\$3,789	Horse hoes,	6	133
	,, ,	0.450		Horse rakes,	4 49	340 821
	lbs.	$8,450 \\ 626$	558 62	Implements,	_	2,93
		42,501	2,795	Mowing machines,	55	1,74
	lbs.	3,155	374	Plows,	202 19	1,12
Vegetables.			\$11,244	Other machines,	-	44
•	b'nch's	197	21	Descritic to to all side		544.00
Beans,	bu.	109	206	Domestic Animals, etc.		\$44,92
string and shell . I	bu.	266	272	Bees (swarms of),	16	7
Beet greens,	bu.	105	53	Calves,	17 78	65 91
Beets, table	heads	$\frac{327}{7,440}$	254 231	Colts,	3	10
Carrots		117	47	Dogs,	55	73
etery,	b'nch's	6,800	545	Ducks,	104 54	5
	bu.	1,187	1,064	Guinea fowls,	35	i
Cucumbers, !	bu.	169 5,400	292 44	Heifers,	108	1,90
Dandelions,	hu.	15	15	Hens and chickeus,	10,938	5,54
	108.	5	1	Hogs,	170 181	2,54 18,92
	heads	7,050	152	Lambs,	16	10,02
Onions,	bu.	303 1	304 1	Milch cows,	295	11,73
Parsnips,	lu.	$1\hat{5}$	15	Oxen,	8	47
Pease, green	l.n.	374	381	Pigeons,	67 176	1 53
	bu.	$\frac{11\frac{1}{2}}{7,346}$	3,891	Sheep: other than merino or	1.0	
Pumpkins,		55,730	287	_Saxony,	146	52
Radishes, l	b'nch's	260	39	Turkeys,	30	4
	lbs.	650	12			
Squashes,	bu. Ibs.	350 $32,400$	142 315	Fruit Trees and Vines.		\$16,05
Tomatoes,	bu.	148	87	Apple,	7,823	15,94
Turnips, table	bu.	2,138	1,054	Apricot,	2	
Not classified,		-	1,506	Butternut,	40 157	50 170
				Chestnut,	3	111
Property.				Crab-apple,	43	75
Land.	acres	7.7587/	\$207,997	Mulberry,	1 6	;
Cultivated:				Peach,	213 989	169 86-
Hay (used for), Principal crops (used for), :	acres	1,378 5	70,945 21,850	Plum,	60	4-
Market gardens, :		34313 3018	2,585	Quince,	179	201
Orchards,	acres	1443	S,910	Shellbark,	37 13	50
Other cultivated, :	acres	5013	2,885	Grape vines,	633	476
Uncultivated: Permanent pasture, :		2,1781/3	25,185			
Other unimproved, : Unimprovable, :		9031	28,715			
Unimprovable,	arres	60%	660	Aggregates.		
dines, quarries, pits, etc., a	acres	15%	350			5.11.2 (1.10
						\$116,209
Woodland:			0.0=-	Products.		
)ver 30 years' growth, a	acres	302	6,875	Animal products,		7,110
Over 30 years' growth, and a second are as a second are a		302 2,552	6,875 99,037	Animal products, Clothing, needle-work, etc., Dairy products,		7,110
Over 30 years' growth, a Of 30 years or less,	acres			Animal products, Clothing, needle-work, etc., Dairy products, Food products,		7,110 77 31,401
Over 30 years' growth, a price of 50 years or less, a from seeds or transplanted seedlings.	acres	2,332 151,	59,037 500	Animal products, Clothing, needle-work, etc., Dairy products, Food products, Greenhouse products,		7,116 75 31,401 960
Over 30 years' growth, a bit 30 years or less, brom seeds or transplanted seedlings.	acres	2,332 151,	39,037	Animal products, Clothing, needle-work, etc., Dairy products, Food products, Greenhouse products, Hothouse and hotbed products,		7,110 $77$ $31,401$ $930$ $77$ $31,401$
Over 30 years of less, a 5 from seeds or transplanted seedlings. a Buildings.	acres	2,552 151, 	\$9,037 500 \$250,828 184,800	Animal products, Clothing, needle-work, etc., Dairy products, Food products, Greenhouse products, Hothouse and hotbed products, Liquors and beverages, Poultry products,		7,110 51,401 960 70 875 1,170 16,829
Over 30 years' growth, a pf 30 years or less, a prom seeds or transplanted seedlings.  Buildings.  Owelling-houses, arms,	acres	2,552 15 <sup>+</sup> , 	\$9,037 500 \$280,828 184,800 78,200	Animal products, Clothing, needle-work, etc., Dairy products, Food products, Greenhouse products, Hothouse and hotbed products, Liquors and beverages, Poultry products, Wood products,		7,110 31,40° 966 75 877 1,170 10,829 5,500
Over 30 years' growth, a pt 30 years or less, a From seeds or transplanted seedlings.  Buildings.  Owelling-houses, arriage-houses.	acres	2,552 151, 184 183 74	\$9,037 500 \$280,828 184,800 78,200 6,320	Animal products, Clothing, needle-work, etc., Dairy products, Food products, Greenhouse products, Hothouse and hotbed products, Liquors and beverages, Poultry products, Wood products,		7,110 57 61,401 966 70 675 1,170 16,829 5,500 905
Deer 30 years' growth, a price of the years or less, a room seeds or transplanted seedlings.  Baildings.  Dwelling-houses, larriage-houses, larriage-houses, lider mills, figuraries.	acres	2,552 15 <sup>+</sup> , 	\$9,037 500 \$280,828 184,800 70,200 6,320 1,220	Animal products, Clothing, needle-work, etc., Dairy products, Food products, Greenhouse products, Hothouse and hotbed products, Liquors and beverages, Poultry products, Wood products, Wooden goods, Other products.		7,110 31,401 96c 70 975 1,170 16,829 5,500 905 21
Dver 30 years' growth, a pt 30 years or less, a room seeds or transplanted seedlings.  Buildings.  Owelling-houses, darns, tarriage-houses, ider mills, idea mills, idea mills, idea miles, len-houses,	acres	2,352 151, 184 183 74 4 27 25	\$280,828 184,800 75,200 6,320 1,220 1,545 1,005	Animal products, Clothing, needle-work, etc., Dairy products, Food products, Greenhouse products, Hothouse and hotbed products, Liquors and beverages, Poultry products, Wood products, Wooden goods, Other products.		7,116 01,401 966 77 1,170 16,829 5,500 905 21 2,877
Over 30 years' growth, a pt 50 years or less, a from seeds or transplanted seedlings.  Buildings.  Buildings.  Owelling-houses, Earniage-houses, ider mills. ignamies. Ien-houses, Ien-houses, Ien-houses,	acres	2,552 151, 184 183 74 4 27 25 6	\$280,828 184,800 75,200 6,320 1,545 1,095 250	Animal products, Clothing, needle-work, etc., Dairy products, Food products, Greenhouse products, Hothouse and hotbed products, Liquors and beverages, Poultry products, Wood products, Wooden goods, Other products.		7,116 90 90 77 1,170 10,829 5,500 905 21 2,987 8,781 24,990
Dver 30 years' growth, a pt 30 years or less, a from seeds or transplanted seedlings.  Buildings.  Owelling-houses, farms, farms, farms, farms, farms, farms, farms, farms, farms, farmings, or houses, co-houses, co-houses, foundatings, for the farmings, far	acres	2,552 151, 184 183 74 4 27 25 6 251	\$250,825 184,800 73,200 6,320 1,545 1,005 250 5,230 5,230	Animal products, Clothing, needle-work, etc., Dairy products, Food products, Greenhouse products, Hothouse and hotbed products, Liquors and beverages, Poultry products, Wood products, Wooden goods, Other products, Cereals, Fruits, berries, and nuts, Hay, straw, and fodder, Meats and game.		7,119 7; 31,401 960 7; 11,176 16,829 5,500 955 21,208 21,208 21,208 3,500 21,208 21,208 3,500 21,208 21,208 3,500 21,208
Over 30 years' growth, a pt 30 years or less, a from seeds or transplanted seedlings.  Buildings.  Owelling-houses, farms, farms, farmage-houses, farms, farmaries, feather mills, framaries, ten-houses, ce-houses, butbuildings, fineds.	acres	2,552 151, 184 183 74 4 27 25 6	\$289,828 184,800 78,200 6,320 1,245 1,095 250 5,290 1,873	Animal products, Clothing, needle-work, etc., Dairy products, Food products, Greenhouse products, Hothouse and hotbed products, Liquors and beverages, Poultry products, Wood products, Wooden goods, Other products.		7,119 7; 31,401 960 7; 11,176 16,829 5,500 955 21,208 21,208 21,208 3,500 21,208 21,208 3,500 21,208 21,208 3,500 21,208
Over 30 years' growth, a pt 50 years or less, a room seeds or transplanted seedlings.  Buildings.  Buildings.  Owelling-houses, tarns.  tarriage-houses, darns.  ider mills.  ichanaries.  len-houses, co-houses, co-houses, theis.  theis.	acres	2,552 151, 184 183 74 4 27 25 6 251 56	\$280,828 184,800 73,200 6,320 1,545 1,095 250 5,290 1,873 2,825 460	Animal products, Clothing, needle-work, etc., Dairy products, Food products, Greenhouse products, Hothouse and hotbed products, Liquors and beverages, Poultry products, Wooden goods, Other products, Cereats, Finits, berries, and nuts, Hay, straw, and fodder, Meats and game, Vegetables.		7,110 531,400 (660 777 1,176 16,829 5,500 (603 21 2,087 8,784 24,208 11,244
Over 30 years' growth, a pt 50 years or less, a room seeds or transplanted seedlings.  Buildings.  Buildings.  Owelling-houses, tarns.  tarriage-houses, darns.  ider mills.  ichanaries.  len-houses, co-houses, co-houses, theis.  theis.	acres	2,992 151, 184 183 74 27 25 6 281 56	\$250,828 \$250,828 \$4,800 75,200 6,520 1,545 1,995 250 5,290 1,873 2,825	Animal products, Clothing, needle-work, etc., Dairy products, Food products, Greenhouse products, Hothouse and hotbed products, Liquors and beverages, Poultry products, Wood products, Wooden goods, Other products, Cereals, Fruits, berries, and nuts, Hay, straw, and fodder, Meats and game, Vegetables.  Property.		7,110 77 31,401 96 77 1,170 10,822 5,500 955 21,200 11,243
Over 30 years' growth, a pot 50 years or less, a From seeds or transplanted seedlings.  Buildings.  Buildings.  Owelling-houses, Carriage-houses, Carriage-hous	acres	2,002 151, 184 183 74 27 25 6 6 201 56 8	99,037 500 8280,828 184,800 70,200 1,220 1,015 250 5,200 5,200 1,515 460 1,050	Animal products, Clothing, needle-work, etc., Dairy products, Food products, Greenhouse products, Hothouse and hotbed products, Liquors and beverages, Poultry products, Wooden goods, Other products, Cereals, Fruits, berries, and nuts, Hay, straw, and fodder, Meats and game, Vegetables,  Propurty, Land, Buildings,		7,110 01,400 90 07 11,176 16,829 5,500 90 2,087 8,781 24,09 11,244 580,00 5
Over 30 years' growth, a port 30 years or less, a From seeds or transplanted seedlings.  Buildings.  Dwelling-houses, same arriage-houses, ider mills, iden mills,	acres acres te.	2,932 151, 184 183 74 4 27 6 281 56 50 8	\$280,828 184,800 73,200 6,220 1,240 1,240 5,230 1,745 250 5,230 1,855 460 1,850 861,102	Animal products, Clothing, needle-work, etc., Dairy products, Food products, Greenhouse products, Hothouse and hotbed products, Liquors and beverages, Poultry products, Wood products, Wooden goods, Other products, Fruits, berries, and nuts, Hay, straw, and fodder, Meats and game, Vegetables.  Property. Land, Buildings, Moddings in planning atte		7,116 77 31,401 96,60 76,76 1,176 10,829 5,506 21,20,7 2,754 24,0,6 0,780 11,24 28,0,0,5 207,007 280,828 41,108
Dver 30 years' growth, a pt 50 years or less, a from seeds or transplanted seedlings.  Buildings.  Buildings.  Owelling-houses, darriage-houses, fider mills, framaries, len-houses, ce-houses, len-houses, choises, buther buildings, torchouses, buther buildings, buther buther buther buther buther buther buther buther buther buther buther buther buther buther buther buther	te.	2,002 151, 184 183 74 27 25 6 6 201 56 8	99,037 500 8280,828 184,800 70,200 1,220 1,015 250 5,200 5,200 1,515 460 1,050	Animal products, Clothing, needle-work, etc., Dairy products, Food products, Greenhouse products, Hothouse and hotbed products, Liquors and beverages, Poultry products, Wooden goods, Other products, Cereals, Fruits, berries, and nuts, Hay, straw, and fodder, Meats and game, Vegetables,  Propurty, Land, Buildings,		7,110 73 31,401 966,60 76 11,176 16,529 5,560 965 2,057 8,781 24,06 6,07,90 11,24 5,07,00 7,20 2,07,00

COUNTY OF BRISTOL. TOWN OF DARTMOUTH.

PRODUCTS AND PROPERTY.	Quantity	Value	PRODUCTS AND PROPERTY.	Quantity	Value
TRODUCTS AND TROTAGE	-		THOUGHT AND THOUGHT.	1	Tartie
Products.			Other Products.		\$2,966
Animal Products.		\$31,446	Manure, sea cords Seeds, garden, field, and	1,572	2,161
Beeswax (sale), lbs.	13	6	flower lbs.	1,060	776
(use), lbs.	2 16	10	Soft soap (use), bbls.	61/2	29
Calf skins,	13	47	Cereals.		\$15,027
Manure, cords	509 6,797	$\frac{121}{31,215}$	Barley, bu.	1,468	1,098
Wool: other than merino	215	46		10 12,241	10 11,288
or Saxony, lbs.	210	40	Corn, Indian bu. pop bu. Oats, bu. Ryc, bu. Wheat, bu.	309	386
Dairy Products.		\$92,815	Oats, bu.	3,654 507	1,780 430
Butter (sale), lbs.	17,532	5,782	Wheat, bu.	30	35
(use), lbs. Cream gals. Milk, gals.	9,531 435	2,814 451		1	
Milk, gals.	561,426	83,768	Fruits, Berries, and Nuts.	10.000	\$8,728
The A. Deer Leads		05.075	Apples, bu. Blackberries qts.	19,289 12	5,730 2
Food Products.  Canned fruit (use), lbs.	628	\$5,675	Blueberries qts.	6,907 13.13	352 19
Canned fruit (use), lbs. Dried fruit (sale,, lbs. $(use)$ , lbs.	24	3	Cherries, bn. Citron,	50	1
(use), lbs.	324 5,630	5,150	Citron	8 106	$\frac{11}{402}$
Pickles (sale), bbls.	2	8	Currants, qts.	1,269	124
Ice, tons Pickles (sale), bbls. (use), bbls. Vinegar (sale), gals. (use), gals.	1,110	18 206	Grapes, bu. dibs.	31 574	48 54
(use), gals.	728	165	Huckleberries, qts.	1,494	138
Greenhouse Products.		\$272	Melons, bu.	1,314 147	99 101
Flowers, leaves, and vines, cut .		10	Pears, bu. Plums, bu.	528 6	549 9
Plants, flowering and other .	_	262	Quinces, bu.	4	12
			Peaches         00.           Pears         bu.           Plums         bu.           Quinces         bu.           Raspherries         qts.           Strawberries         qts.	1,395 8,210	151 926
Hothouse and Hothed Products.		\$79		,,,,,,,,,,,,,,,,,,,,,,,,,,,,,,,,,,,,,,,	
Cabbage plants,	6,200	14	Hay, Straw, and Fodder.		<b>\$93,4</b> 00
Celery plants,	1,820	34	Hay, clover tons English tons	68 3,927	1,149 65,589
Liquors and Beverages.		\$1,297	meadow tons	187	1,987
Cider (sale) gals	6,676	631	millet tons	123 239	2,032 1,868
(use), gals.	6,747	621	not classified tons	23	271
Wine (use), gals.	30	45	Straw, tons Fodder, barley tons	143 221 <sub>0</sub>	1,673 216
Nursery Products.		\$92	corn tons	1,0091	6,332 127
Trees, fruit	125	85	com tons dry tons oat tons rye tons	18 483	6,957
Vines,	4 3	4 3	rye tons Beets (for stock bu. Turnips (for stock), bu.	28 11,251	404 2,801
vines,	, ,	0	Turnips (for stock), bu.	11,643	1,964
Poultry Products.		\$33,867	N / 1.0		<b>#10.55</b>
Eggs, doz. fancy doz. Feathers, lbs. Manure, hen and bird	132,177	26,989	Meats and Game. Beef, lbs.	96,392	\$10,772 4,478
Feathers, lbs.	765 648	845 60	Beef, lbs.	90,635	5,587
Manure, hen and bird . bu. Poultry, dressed : chickens, lbs.	6,045 11,126	3,336 1,598	Pork, lbs. Veal, lbs.	12,142	707
Poultry, dressed : geese, . lbs.	1,196	212	Vegetables.		\$47,635
Poultry, dressed: turkeys. lbs. Poultry, dressed: other than	881	199		1 !	161
chickens, geese, and tur-	1 505	90.5	Beans, bu.	598	1,202
keys, lbs.	1,727	328	string and shell . bu. Beet greens, bu.	2,138	1,757 2
Wood Products.		\$18,325	Beets, table bu. Cabbage, heads Carrots, bu.	$1,048 \\ 160,261$	613 6,204
Ashes (use), bu.	2,223	577	Carrots, bu.	3,435	1,322
Fence rails (sale	200 1,200	8 45	Cauliflower, heads Celery, b'nch's	800 1,350	55 47
Firewood (sale cords	2,397	7,490	Corn, green bu.	3,615	3,423 97
(use)	2,217 456	5,479 4,361	Cucumbers, bu.	236 25,951	187
(use), M ft.	12 80	124 140	Horse radish lbs.	435 225	45 8
Piles (sale),	600	101	Onions, bu.	1,764	1,905
			Parsnips, bu. Pease, bu.	491 76	379 95
Wooden Goods.	[· [·]	\$11	green bu.	2,354	2,080
Axe handles (sale), $\dots$ (use), $\dots$	2 5	$\frac{1}{2}$	Peppers, bu. Potatoes, bu.	39,326	$\frac{3}{20,386}$
Ox-yokes (sale),	12	6	Pumpkins, lbs.	521,913	2,913 47
(use),	1 11	1	Rhubarb lbs. Spinach, bu.	3,850 58	65
		4 11	epilach,		

COUNTY OF BRISTOL. TOWN OF DARTMOUTH - Concluded.

PRODUCTS AND PROPERTY.	Quantity	Value	PRODUCTS AND PROPERTY. Quantity	Value
Vegetables — Con.			Domestic Animals, etc. — Con.	
Squashes, lbs.	101,055	\$1,224	Calves	\$1,00
Tomatees bu.	905	531	Colts,	370
Turnips, table bu.	7,349	2,612	Dogs,	95
Not classified,	-	272	Ducks	25
			Geose,	29.
Property.	!			
Property.			Guinea fowls,   14	2,61
Land. acres	28.08113	\$785,366	llens and chickens	13,50
Cultivated:	20,001,2	<b>\$</b> ,00,000	llogs,	4,85
Hay (used for), acres	3,9751/2	286,380	Horses,	51,53
Principal crops (used for), acres	1,35732	98,943	Milch cows	42,24
Market gardens, acres	156	13,100	Oxen,	8,92
Orchards, acres	203	14,298		1
Seed gardens, acres Other cultivated, acres	11/2		Pigs,	1,42
Julei cultivated, acres	556	19,521	Sheep: other than merino or Saxony. 134	299
UnenItivated:		1	Saxony,	69
Permanent pasture, acres	5,91912	130,135	Turkeys,	89
Other unimproved acres	1,815	17,307	Other animals,	41
Unimprovable, acres	51812	4,245		
Mines, quarries, pits, etc., acres	412	680		
			Fruit Trees and Vines	\$23,24
Woodland:			Apple, 9,877	16,47
Over 30 years' growth, acres of 30 years or less, acres	2,627	62,636	Butternut. 2	1
71 50 years or less, acres	10,80732	133,003	Cherry,	36
From seeds or transplanted seedlings, acres	113	5,055	Chestnut,	1
recentings, acres	110	0,000	Crab-apple	10
	į		Hickory, 5	
Buildings.		\$606,631	Mulberry,	1
Dwelling-houses,	432	393,125	Peach,	4,44
Barns,	414	152,410	Plum,	15.
Carriage-houses,	186	16,165		98
Granaries,	188	8,555	Quince,	
Arcenhouses,	5 15	575 6,750	Grape vines, 1,246	58.
ce-houses,	31	5,950		
Outbuildings	546	10,581		
Sheds,	193	8,165		
Shops,	59	3,510	Aggregates.	
Stables,	3	85		
Storehouses,	5	460	Products.	\$362,40
Other buildings,	-	300	Animal products,	31,44
			Dairy products,	92,81
Machines, Implements, etc.		\$63,708	Food products,	5,67
Carts, wagons, harnesses, etc.,	_	45,267	Greenhouse products,	27
Cultivators,	290	960	Hothouse and bothed products,	1,29
Feed cutters,	36	214	Liquors and beverages,	9:
Iarrows,	263	1,569	Poultry products	33,56
lay cutters,	36	103	Wood products.	18,32
lay tedders,	45	1,123	Wood products, Wooden goods, Other products,	1
lorse hoes,	28	196	Other products,	2,96
Iorse powers,	3	275	(Cercais,	15,02
lorse rakes,	172	2,173	Fruits, berries, and nuts	8,72
fanure spreaders,	4	2,756 255	Hay, straw, and fodder,	93,40
dowing machines	164	5,016	Meats and game,	10,77
Plows,	510	2,672	Vegetables,	47,63
	33	306	. D.,t	1 610 00
eed sowers,	-	793		1,610,20
eed sowers,	1 -		Lond	785,36
Seed sowers,			Land,	
Seed sowers,		\$131.256	Buildings,	
Seed sowers, Other machines,  Domestic Animals, etc.		\$131,256	Buildings, Machines, implements, etc.,	63,709
Seed sowers,		\$131,256 316 637	Land, Buildings, Machines, implements, etc Domestic animals, etc Fruit trees and vines,	606,63: 63,709 131,256 23,243

#### COUNTY OF BRISTOL. TOWN OF DIGHTON.

Products.  Animal Products.		\$6,472	Clothing, N Hats (including Mittens (sale),	" work	on''), .	800	\$53 50 3
Candles (use), lbs.  Hides,  Honey, lbs.  Manure, cords  Wool: other than merino  or Saxony, lbs.	75 3 410 1,131	9 103 6,326 25	Butter (sale), (use), Cheese (sale), (use),	Production	. lbs lbs lbs lbs lbs.	6,915 8,734 100 170	\$21,412 2,046 2,393 16 25

# AGRICULTURAL PRODUCTS AND PROPERTY—Continued. COUNTY OF BRISTOL. TOWN OF DIGHTON—Continued.

PRODUCTS AND PROPERTY.	Quantity	Value	PRODUCTS AND PROPERTY.	Quantity	Value
Dairy Products - Con.			Fruits, Berries, and Nuts.		\$54,936
Cream, gals. Milk, gals.	93,796	847 16,885	Apples, bu. Blackberries, qts.	10,764 12,067	2,537 1,199
	05,700		Butternuts, bu.	8	7
Food Products. Canned fruit (use), lbs.	831	\$3,585 120	Cherries, bu. Citron, lbs. Crab-apples, bu.	24 300	36 5
Catsup (use), qts.	12	2 7	Crab-apples, bu. Cranberries, bbls.	18 24	10 118
Dried fruit (sale), lbs. (use), lbs.	125 251	17	Currants, qts. Grapes, bu.	1,048 152	100 193
Ice, tons Pickles (sale), bbls.	1,625	2,869 5	lbs.	4,305	108
use), bbls.	2,171	14 351	Huckleberries, qts.	580 893	52 24
Vinegar (sale), gals. (use), gals.	1,048	200	Peaches, bu. Pears bu.	318	20 333
Greenhouse Products.		\$755	Plums bu.	3 2014	6
Plants, flowering and other .	-	755	Raspberries,	13,576	1,633
Hothouse and Hothed Products.		\$1,184	Quinces, bu. Raspberries, qts. Shelibarks, bu. Strawberries, qts.	538,053	48,450
Cabbage plants	146,800	583			
Celery plants,	4,000 37,017	12 589	Hay, Straw, and Fodder.		
		\$1,010	Hay, clover tons English tons	1,073	95 20.343
Liquors and Beverages. Cider (sale), gals.	2,623	244	meadow tons	$\begin{array}{c c} 244\frac{1}{2} \\ 21\frac{1}{4} \end{array}$	2,472 349
(use), gals. Wine (use <sub>j</sub> , gals.	9,066	756	salt tons not classified, tons	100 21	973 34 <b>6</b>
	5	10	Straw, tons	1712	363
Nursery Products.	500	\$1,500 125	Fodder, barley tous corn tons dry tons	5 174	64 1,174
Trees, fruit	200	500	dry tons	931 <sub>4</sub> 501 <sub>2</sub>	645 697
ornamental	200 200	825 . 50	rye tons Beets (for stock), bu.	1,317	26 309
Poultry Products.		\$18,695	Turnips (for stock), bu.	328	565
	66,567	15,703	Meats and Game.		\$5,341
Eggs doz. Manure, hen and bird bu. Poultry, dressed: chickens, lbs.	4,126 9,202	1,317 1,633	Beef lbs.	16,450	743
Poultry, dressed: turkeys, 1bs.	90	18.	Pork, lbs. Veal, lbs. Game, wild lbs.	66,900 1,756	4,358 190
Poultry, dressed : other than chickens, geese, and tnr-			Game, wild lbs.	150	50
keys, lbs.	125	24	$\Gamma$ egetables.		\$22,492
Wood Products. Ashes (use), bu.	1 125	\$7.172	Asparagus, b'nch		690
Charcoal sale'. bn	1,417 1,800	442 220	Beans, bu. string and shell . bu.	155 136	304 125
Fence rails [use],	100 822	3,001	Beet greens, bu. Beets, table bu.	30 199	15 117
Fence rails (use), Firewood sale), cords use, cords Hoop poles sale), Hop poles sale	789 36,500	2,764 74	Cahbage heads	97,512 188	3,826 52
Hop poles sale',	2,000	D D	Carrots, bu. Cauliflower, heads Celery, b'nch Corn. green bu. Cucumbers, bu. /	400 s 660	40
Lumber sale , M ft.	10 6 2	40 140	Celery bu.	510	41 479
Posts, fence sale), M ft.	1,407	40 171	Cucumbers, bu./	33 1,250	33 13
use,	132 544	17	Dandelions, bu. Lettuce, heads	764	475 58
Wooden tinods.			Onious, bu. Parsnips, bu.	2.871 80	2,35 <u>2</u> 56
Axe handles use	50	13 -	Pease, green bu.	245	269
Baskets sale	100 000	700	Peppers, bu. Potatoes, bu.	14.352	8,680
Hoops sale'	5,000 1,500	40	Pumpkins lbs. Rhubarb, lbs.	31,200 150	166 5
Hoops, nail keg (sale),	225,100	915	Spinach, bu.	3 84,050	3 \$30
other Products.		86:	Squashes bu.	1,676	857
Hope	2n 25	:;7	Turnips, table bu.  Not classified,	1,779	$\frac{518}{2,482}$
Manure, sea cords- sords, garden, field, and	4	16			
flower lbs.	8	11	Property.		
Soft soap sale,bbls.	1	1	Land. acres	9,09314	\$290,536
Cerea's.		\$3,420	Cultivated: Hay used for acres	1,5431	91,580
Barley bu.	40	35	Principal crops used for), acres	592 24	41,257 3,058
Com Indian bu.	4,441 194	2,853 163	Market gardens acres Nurseries, acres Orchards acres	6	900
Duts bu.	273 242	137 232	Orchards acres Other cultivated, acres	887 861 <sub>4</sub>	$\frac{6.160}{3,010}$
Live,	-4-	202	Office countraced,	60.4	01010

COUNTY OF BRISTOL. TOWN OF DIGHTON — Concluded.

PRODUCTS AND PROPERTY.	Quantity	Value	PRODUCTS AND PROPERTY.	Quantity	Value
Land - Con.			Domestic Animals, etc Con.		
Uncultivated:			Milch cows,	231	87,773
Permanent pasture, acre	s 2,1951	\$37,509	Oxen,	15	1,540
Other unimproved, acre Unimprovable, acre	774°s 21°s	32,116 230	Pigs,	189	716
Mines, quarries, pits, etc., . acre	s 14	300	Saxony,	27	71
			Other animals,	_	150
- Woodland : Over 3 ( years' growth, acre	5994,	23,190	Fruit Trees and Vines.		\$16,437
M 30 years or less, acre	3,131%	50.971	Apple	6,067	10,656
From seeds or transplanted	, eei		Butternut,	29	41
seedling acre	s , 661 <sub>2</sub>	250	Cherry.	146	160
Bui'dings.	1	$\pm 326,120$	Crab-apple.	3.5	0.5
Owelling-houses,	151	195,250	Mulberry,	1 2	2,465 1,616
Barns,	195	195,250 \$2,760	Peach.	5,203	2,461
Carriage-houses	90 5	10,925	Pear, Plum.	1,146	1.515
'ider mills,	79	500 5,670	Quince,	653	391
ircenhouses,	11	3.150	Shellbark,	66	164
Frist and saw mills,	4	2,250	Walnut,	4	1 345
Ien-houses,	23 10	1,890	Grape vines,	950	240
Outbuildings,	431	13,165			-
sheds,	44	2,500			
Shops	50	5,550 1,500	Aggregates.		
Aner bundings,			Products.		\$179.150
Monchines, Implements, etc.		\$32,812	Animal products		6,471
arts, wagons, harnesses, etc.,		24,595	Clothing needle-work etc.	· · ·	5.
Aultivators	155 14	641	Dairy products,		21,411
Iarrows,	100	443	Food products		อเลรา 730
Iay cutters,	18	. 71	Pairy products, Food products, Greenhouse products, Hothouse and hotbed products,		1.1
Iny tedders,	1	78	Liquors and beverages		1.010
Horse rakes	5 50	35 521	Liquors and boverages.  Nursery products.  Poultry products.  Wood products.  Wooden goods.  Other pr. ducts.		1,500
Iorse rakes	1 _	2,969	Word products,		18,697
Mowing machines,	41	1,338	Wooden goods,		2,668
Plows,	269 19	1,205 135	Other products,		61
Other machines,	-	408	Cereals,		3,429 54,930
			Cereals, Fruits, berries, and nuts, Hay, straw, and fodder, Meats and game, Vegetables,		28,421
Domestic Animals, etc.		\$44,002	Meats and game,		5,341
Bees [swarms of],	30	151	Vegetables,		22,493
Bulls,	6 51	155 466			
Dogs	54	991	Property.		57I0.50
duinea fowls.	18	5	Land		290,500 326,120
Heifers,	$\frac{26}{13,152}$	591 7,574	Machines, implements, etc., .		82.51:
Hens and chickens,	269	3,203	Domestic animals, etc., Fruit trees and vines,		4+1141
Horses	297	21,656	Fruit trees and vines,		10.457
Cc	OUNTY OF	Вкі-тоі	Town of Easton.		
Products.			Dried fruit 'use' lbs.	70 635	- 4 315
Anima' Products.		\$7,505	Pickles inse bbls.	000 11.	1-
Talf skins		1	Vinegar sale gals. use gals.	21.052 517	65
Calf skins,	2	5	[use gala.	517	54
Honey,	150	30	Hothouse and Hothed Products.		5
Manure, eord	ls 1,5621,	7,832	Cabbage plants,	Son	
Cathing, Needle-work, etc.		\$63	Tomato plants,	45	
lat- including " work on " , .	500	35	1		~ 5(1)
}uilts sale ,	2	4	Liepon's and Bererage		
Rugs sale	12	24	Cider sale gals.	7,977	1 7.0
Initial Products.		\$33,357	Cider sale gals gals	3	
Butter sale , lbs.	8,260	2,376			
use , lbs.	7,218	1,971	Part Products.		×10.04
Theese sale lbs.	40	3	Eggs doz.	26,023	6,95
use	170 202	17	tancy	17	6.7
Cream, gals Milk, gals		E 28,815	Manuer han and bird . Dit.	1,167	427
	1		Poultry, dressed ; chickens, lbs.	8,156	827
Food Products.		\$1,056	Poultry, dressed : other than		
Canned fruit (use), lbs	193 14	13	chickens, geese, and tur- keys, lbs.	8,659	1,79-
Catsup (use), qts.	14	* 1	BU 75, 1	0,00	1
					_

County of Bristol. Town of Easton - Continued.

PRODUCTS AND PROPERTY.	Quantity	Value	PRODUCTS AND PROPERTY.	Quantity	Value
Wood Products.		\$25,739	Vegetables - Con.		
Asbes (sale), bu.	6	2	Beet greens, bu.	514	\$5
(nse), bu. Fence rails (sale),	133 15,500	933 933	Beets, table bu. Cabbage, beads	199 7,211	168 422
(use)	50	3	Carrots, bu.	232	73
Firewood (sale), cords	2,647	9,741	Corn, green bu.	494	546
(use), cords	966 2,000	2,887 100	Cucumbers, bu.	75 1,600	61
Hoop poles (sale),	263	4,215	Lettuce, heads	300	19
(use), M ft.	16	245	Onions, bu.	174	174
Posts, fence (sale), (use),	13,857 76	2,527	Parsnips, bu. Pease, bu.	12 34	13 33
Railroad sleepers,	8,700	4,345	green bu.	193	254
Shingles (sale), M	230	690	Peppers, bu. Potatoes, hu.	3	4 070
Wooden Goods.		\$137	Dumphine	7,594 64,500	4,873 386
			Rhubarb, lbs. Spinach, bu. Squashes, lbs. Tomatoes, bu. Turnips, table bu. Not observable	710	22
Axe handles (sale),	5 50	1 13	Spinach, bu.	300	200
Hoops (sale),	20,000	120	Tomatoes, bn.	9,810 142	156 112
Ox-yokes (sale),	1	3	Turnips, table bu.	1,457	690
			Not classified,	-	627
Other Products.		\$902	Property.		
Hops, lbs. Horse powders, lbs.	5,000 300	600 225	Land. acres	11,909	\$302,520
Liniment (sale), bot's	75	75	Cultivated:		
Liniment (sale), bot's Soft soap (use), bbls.	1/2	2	Hay (used for), acres	1,6421	81,893
~ ,			Principal crops (used for), acres Market gardens, acres	293 714	17,565 365
Cereals.		\$2,486	Nurseries, acres	1	100
Barley, bu. Buckwheat, bu.	26 23	20 25	Nurseries, acres Orchards,	19	1,565
Corn. Indian bn.	3,286	2,020	Other cultivated, acres	332	14,740
pop bu.	161	223	Uncultivated:		
Oats, bu. Rye, bu.	40 216	20 178	Permanent pasture, acres	2,5274	45,745
itye, bu.	210	110	Other unimproved, acres Unimprovable, acres	932 323	11,235 6,285
Fruits, Berries, and Nuts.		\$8,245	Mines, quarries, pits, etc., . acres	10	50
Apples, bu.	3,946	1,541			
Barberries, bu. Blackberries, qts.	31 <sub>4</sub> 315	4 41	Woodland: Over 30 years' growth, acres	864	33,967
Blueberries, qts.	414	37	Of 30 years or less, acres	4,944	88,260
Cherries, bu.	615	17	From seeds or transplanted		
Barberries   bit.	7 1/2	2 7	seedlings, acres	15	750
Cranberries, bbls.	363	2,083	Buildings.		\$212,127
Currants, qts.	731	77	Dwelling-houses,	139	132,025
Gooseberries, qts. Grapes, bn.)	160 144	22 205	Barns,	136	54,800
lbs.	1,560	1,972	Carriage-houses,	48 29	7,135 1,793
Huckleberries, qts.	738	64	Grist and saw mills,	4	4,300
Melons, bu.	3,305 2	388 6	Hen-houses,	49	2,241
Pears, bn.	128	153	Ice-houses,	$\frac{7}{24}$	1,360 650
Plums, bu.	3	6	Sheds,	40	2,013
Quinces, bu. Raspberries, qts.	7 142	6 19	Shops,	28	2,430
Shellbarks, bu.	2	4	Slaughter-houses,	5	595 1,300
Strawberries, qts.	12,739	1,591	Other buildings,	-	1,485
Hay, Straw, and Fodder.		\$33,198	Machines Implements sta	ļ	\$13,163
Hay, clover tons	16	307	Machines, Implements, etc. Carts, wagons, harnesses, etc.,	•	6,214
English tons	1,08914	21,762	Cultivators,	73 7	326
meadow tons millet tons	519 49½	5,386 835	Feed cutters,		60
not classified, tons	2	35	Harrows,	62	441 134
Straw, tons	11	199	Hay tedders,	22 7	185
Fodder, barley tons	19314	109	Horse hoes,	17	125
dry tons	15	1,922   214	Horse powers,	3 35	$\frac{115}{552}$
oat tons	6812	1,076	Implements,	-	1,585
rye tons Beets (for stock), bu.	15 1,714	176 409	Manure spreaders,	3	230
Turnips (for stock), bu.	2,339	768	Mowing machines,	40 204	1,650 1,044
			Seed sowers,	11	72
Meats and Game.	1,	\$3,563	Other machines,	-	430
Beef, lbs. Pork, lbs.	15,715 34,071	1,195 2,218	Domestic Animals, etc.		\$42,903
Veal, lbs.	1,480	150	Bees (swarms of),	9	45
			Bulls,	16	467
**		\$9,529			547
Vegetables.			Calves,	58	
Vegetables. Asparagus, b'uch's Beans, bu.	260 264	27 349	Dogs,	47 290	759 378

COUNTY OF BRISTOL. TOWN OF EASTON—Concluded.

Propre	fs A	ND :	Pro	PERTY		Quantity	Value	PRODUCTS AND PROPERTY.		Quan	tity	Value
Pomestic :	1nin	ials	, et		Con.			Aggregates.				
Heifers, .						143	\$1,788					
Hens and chic	ekei	18,				5,361	3,558	Products.				~137,11
Hogs,						106	1,480	Animal products,				7.86
Horses, .						2,166	15,336	Clothing, needle-work, etc.,	•			6
Milch cows, .						1,529	14,187	Dairy products,				38,35
Ozen,						34	2,530	Food products,	•			1,08
Pigeons, .						99	25	Hothouse and hothed products,				1,00
Pigs,						109	377	Liquors and beverages,	•			89
Steers,						12	555	Poultry products,	•			10.04
Other animals	8,					-	859	Wood products	•			25.73
								Wood products,				13
$Frait\ T$	rees	an	dV	ines.			\$19,369	Other products,				90
Apple,						4,137	15,268	Cereals,				2,45
Butternut, .						5	16	Fruits, berries, and nuts,				8,24
Cherry, .						44	131	Hay, straw, and fodder,			Ċ	33, 19
Cherry, . Chestnut, .						27	27	Meats and game,				3,56
Prab-apple, .						28	36	Vegetables,				9,52
Mulberry, .						1	2	,				.,
Peach,						143	375	Dogwood				2500.00
Pear,						518	2,205	Property.				₹590,08
Plum,						26	66	Land,				502,52
Juince, .						30	66	Buildings				212,12
Shellbark, .						18	110	Machines, implements, etc., .				13,16
Walnut, .						10	10	Domestic animals, etc.,				42,90
drape vines,						424	1,057	Fruit trees and vines,				19,36

# COUNTY OF BRISTOL. TOWN OF FAIRHAVEN.

Products	4 23
Beeswax (sale),   Ibs.   3   4   5   5   6   12,500	\$2,384 2 10 32 \$2,899 4 23 1,191 634
Calf skins,	\$2,899 \$2,899 4 23 1,191 634
Hides,	\$2,899 \$2,899 4 23 1,191 634
Honey,   Post   Poultry, dressed other than   Poultry, dressed other han   Poultry, dressed other han   Poultry, dressed other han   Poultry, dressed other han   Reys, lbs.   Poultry, dressed other han   Poultry, dressed other han   Poultry, dressed other han   Reys, lbs.   Poultry, dressed other han   Reys, lbs.   Poultry, dressed other han   Reys, lbs.   Poultry, dressed other han   Reys,   Poultry, dressed other   Reys,   Poultry, dressed other han   Reys,   Poultry, dressed other   Reys,   Poult	\$2,899 4 23 1,191 634
Manufre,   cords   2,162   9,946   Carcaches, geese, and the keys,   lbs.   20   20   20   20   20   20   20   2	\$2,899  4 23 1,191 634
Noof: other than merino or Saxony,   1bs.   30   5   1   1   1   1   1   1   1   1   1	\$2,899  4 23 1,191 634
Carpeting, rag (sale), yds.  Dairy Froducts.  Butter (sale), bbs. Cream, bbs. Wilk, base (sale), bbs.	4 23 1,191 634
Carpeting, rag (sale), yds. 800 400   400   400   Firewood (sale), cords 25   21   25   25   25   25   25   25	23 1,191 634
$\begin{array}{c ccccccccccccccccccccccccccccccccccc$	1,191 634
Dairy Froducts.	634
Darry Products.   S29,005   Lumber (sale),	
Butter (sale), lbs.   4,675   1,473	''
Cream,         cals.         693   147,234   25,351           Manure, sea.         cords Seeds, garden, field, and flower.         1,07           Food Products.         \$3,430   95   13           Same of the control of the cont	
Milk, gals.   147,234   25,351   Seeds, garden, field, and flower lbs. grass bu.   Soft soap (use),	\$1,250
Seeds, garden, neid, and flower lbs. grass	1,240
Food Products.	
Canned fruit (sale), lbs. 70 7 millet bu. Soft soap (use), bbls. 95 13 Soft soap (use), bbls. 13 Soft soap (use), bbls. 14 Ice, tous 2,440 3,265 Cereals.	1 3
Oamed Trut (ase), . lbs. 95 13 Soft soap (use), . bbls. Dried fruit (use), . lbs. 50 4 16c, tons 2,440 3,265 Cereals.	3
Dried fruit (use), lbs. 50 4 1cc, tous 2,440 3,265 Cereals.	4
Ice, tons 2,440 3,265 Cereals.	
	\$4,058
Pickles (use),	83
Vinegar (sale), gals. 140 His Buckwheat, bu.	2
(use), gals. 108 23 Corn, Indian bu. 4,316	3,049
Greenhouse Products	297
D	307 320
Plants, flowering and other - 500 Kye,	320
Hothouse and Hothed Products \$60 Fruits, Berries, and Nuts	\$4,976
Cabbage plants, 10,050 60 Apples, bu. 6,425	2,641
Bideberries, dts. 104	10 23
$Liquors~and~Beverages.$ . $$1,215$ Cherries, bn. $\epsilon$ Citron, bs. $226$	23
Cider (sale), gals. 11,417 1,173 Crab apples,	2 7
(use), gals, 131 1,113 Cranberries, bbls. 26	161
Currants,	55
Nursery Products. \$192 Gooseberries,	1 80
diapes,	57
Trees, fruit   130   180   Huckleberries,   1,000   756	65
Mangoes, ba. 50	15
Poultry Products \$14,459   Melons	554
1 caches,	5 464
Eggs, doz. 51,300   10,500   Pears	
Feathers, lbs. 250 27 Quinces	24

COUNTY OF BRISTOL. TOWN OF FAIRHAVEN - Concluded.

PRODUCTS AND PROPERTY.	Quantity	Value	PRODUCTS AND PROPERTY.	Quantity	Value
Fruits, Berries, and Nuts - Cor			Buildings - Con.		
Raspberries, qts.	275	\$39	Ice-houses,	5	\$1,600
Shellbarks, bu. Strawberries, qts.	7,146	709	Outbuildings, Sheds,	136 26	5,055 1,745
Hay, Straw, and Fodder.		\$23,990	Shops,	7	565 2,150
Hay, clover tons	13	167	Marking Trans.		1
English tons meadow tons	947½ 21	16,931 219	Machines, Implements, etc. Carts, wagons, harnesses, etc.,		\$16,003
millet tons	1914	141	Cultivators,	85	10,440 310
salt tons not classified, tons	146 3	1,292 28	Harrows,	77 12	369 31
Straw	29	350	Hay tedders,	6	113
Fodder, barley tons corn tons	6 139	1,124	Horse hoes,	11 47	727 727
oat tons	129	1,903	Implements,	-	1.264
rye tons Beets (for stock	18	209 469	Mowing machines,	47 133	1,535
Turnips (for stock , bu.	4,450	1,074	Seed sowers. Other machines,	13	67
Meuts and Game.	1	\$3,619	Other machines,	_	127
Beef, lbs.	11,550	730	Pomestic Animals, etc.		\$37,854
Pork,	47,112	2,812	Bees (swarms of),	38	220
Veal, lbs. Game, wild lbs.	821 60	65	Bulls,	65	211 605
			Colts,	8	1,945
Vegetables.		\$17,151	Dogs,	34 97	283 59
Asparagus, b'nch Beans, bu.	s 6,751 195	659 389	Guinea fowls,	19 20	19
string and shell . bu.	284	286	lleifers,	46	9 517
Beets, table bu. Cabbage, beads	3081/2 7.026	213 539	Hens and chickens,	9,739	5,242 1,903
Carrots, bu.	3,228	838	Horses,	140 133	12,160
C'elery, b'nch' C'orn, grec bu.	s 2,400 932	510 848	Milch cow:	243 32	$\frac{11,510}{2,170}$
Cncumber bu.	1331;	94	Pigs,	140	517
Lettuce, heads	3,420 100	83 4	Other animals,	-	224
Onions, bu. Parsnips, bu.	1,259	1,256	Fruit Trees and Vines.		\$23,295
Pease, bu.	116 17	67 19	Apple,	3,192	15,046
Peppers, bu.	493	488	Butternut	3	10
Potatoes bu	12,268	$\frac{40}{6,122}$	Cherry, Crab-apple.	177 10	602 26
Pumpkin: b'nch'	150,600 s 50	1,071	Peach,	473 894	1,065 4,066
Rhubarb, lbs.	1,481	49	Pear,	147	316
Spinach, bu. Squashes, bs.	105 38,765	79 970	Quince,	306 5	656 15
Tomatoes, bu.	171	97	Grape vines,	555	1,490
Turnips, table bu.	5,695	2,455			
Property.					
Land. acres	4,319°s	\$201.296	Aggregates.		
Cultivated: Hay (used for), acres	678 %	78,975	Products.		\$117,414
Principal crops (nsed for), acres	574	31,585	Animal products,		10,120
Market gardens acres Orchards, acres	44 <sup>1</sup> <sub>4</sub> 31	4,325 2,475	Clothing, needle-work, etc		400 29,065
Other cultivated acres	22512	23,010	Food products, Greenhouse products, Hothouse and hothed products.		3,430 500
Uncultivated:			Hothouse and hothed products,		67.1
Permanent pasture acres Other unimproved acres	618 4	18,490	Liquors and beverages,		1,215
Other unimproved, acres Inimprovable, acres	10112	3,555	Poultry products		14,459
Mines, quarries, pits, etc., . acres	1	50	Wood products	: :	$\frac{2,899}{1.250}$
Woodland:	0.40	F 03:	Cereals,		4,055
Over 30 years' growth, acres Of 30 years or less, acres	340 1,3101,	$\frac{7,660}{21,491}$	Fruits, berries, and nu's,	: :	$\frac{4.976}{23,990}$
From seeds or transplanted seedlings, acres	35	3,100	Meats and game		3,619 17,151
Buildings.	1	\$175.550	Property.	1	\$457,358
Dwelling-houses,	106 113	$\frac{123,250}{40,350}$	Land		201.296 $178,850$
Parriage-houses	28 14	3,040 945	Machines, implements, etc.,		16,033 37,884
Grahames,	14	150	Fruit trees and vines,	: :	23,295
				•	

COUNTY OF BRISTOL. CITY OF FALL RIVER.

PRODUCTS AND PROPERTY.	Quantity	Value	PRODUCTS AND PROPERTY.	Quantity	Value
Products.			Meats and Game - Con.		
Anion Products.			Pork lbs. Veal, lbs.	29,704	\$1,585 34
Calf skins,	2	3	vear,	0.00	04
Hides, lbs. Horey, lbs. Minure, cords	4 50 930	10	Vegetables.		\$15,821
Manure cords	930	4,425	Asparagus, b'nch's Beans, bu.	1,000	150
Wool: other than merino or Saxony, lbs.		i			84 5.27
			Beet greens, bu.	4	1
Dairy Printacts.			Beets, table bu. Cabbage, heads Carrots hu	57,500	5551 1,750
Butter sale il-s.	2,165	746 875	Carrots, bu. Celery. binch's	430	175
Cream	2,165 2,957 50	50	Celery binch's	8,000	500 510
use lle- Cream gals.	166.251	36,375	Carrots, but Celery, binch's Corn, green but Cucumbers, but land	8,000 827 250	270
Found Products.		\$167	, ,	11,000	21-1
Cannal fenit usa) Die	255	55	Lettuce, heads Onions, bu.	24,070 822	$\frac{761}{1,115}$
Canned fruit use'. Res. Catsup use	- 3	1	Parsnips bu.	3I+	295
Tried fruit use	150	13	Pease, green bu bu bu.	4.33	5,444
Vinegar sale , gais, use gais.	10	2	Pumpkins	Communication of the Communica	250
			Radishes, b'nch's	5,000	
Hothorse and Hothed Products.		\$152	Rhubarb, bs.	550 104	77
Cabbage plants	50 \$ 100	1 151	Spinach, bu. Squashes,	20,600	÷11"
Tomato plants	6,100	101	Lettuce, heads Onions, bn. Parsuips, bn. Pease green bu. Potatoes, bu. Pumpkins, lbs. Radishes, b-neh's Rhubarb, lbs. Spinach, bn. Squashes, lbs. Tomatoes, bu. Turnips, table bu. Not cassified,	916 3,060	1.12
Liquors and Beverages.		\$1,188	Not classified,	- 5,000	1,007
Cider same gals	7.742	802 856	,		
	3,542		Property.		
Poultry Products.		\$3,781	Land. acres	5,1673,	\$223,500
Eggs doz. Manure, hen and bird . bu.	15,548	3,453 194		5551 <sub>4</sub>	67,677
Poultry, dressed : chickens, lbs.	694 810	134	Hay (used for), acres Principal crops (used for), acres	27.534	46,205
			Market gardens acres		3,550
Wood Products.	204	\$5,889 61	Nurseries, acres Orchards acres Scod gardens, acres Other cultivated, acres	5 <sup>2</sup> <sub>2</sub> 1 <sub>3</sub>	$\frac{15}{5,479}$
Ashes 'use', bu. Firewood (sale), cords			Seed gardens, acres	¥1.1	1,40.
Firewood (sale), cords (use), cords	254	1.046	Other cultivated, acres	1074	22,525
Lumber use', M ft. Posts, fence (sale)	200	10 30	Uncultivated:		
(use),	20	2	Permanent pasture acres	\$90	39,947
		50 (20	Other unimproved, acres Unimprovable, acres	2591 <sub>4</sub> 226	10.99
Cereals. Barley, bu.	216	\$2,452 171	Mines, quarries, pits, etc., . acres	154	770
Corn, Indian bu.	2,552 722	1,907	Woodland:		
Dats, bu.	722 123	250	Over 30 years' growth, acres	453 1	
Rye bu	125	55	Of 50 years or less, acres	2,153%	19,225
Fruits, Berries, and Nuts.			Buildings.		\$107.595
Apples bu.	4,466	1,765	· ·	91	93,600
Cherries bu. Cranberries bbls.	2	6	Barns,	75 10	
Currant qts.	20	3	Carriage-houses,	16 S	2.0an 170
Granes la la	25	8.	Granaries	31 (	1.710
Grapes,	15	5	Hen-houses.	0 105	2.74
Huckleberries ats.	350 a	153 21 153 2	Hen-houses. Outbuildings, Sheds.	25	1571
Peaches, bu. Pears bu. Quinces, bu.	171	153	stables.	3	654
Quinces, bu.		2	Other buildings	_	955
Raspberries, qts.	215	43	Machines, Implements, etc.		<11,+**
Hay, Straw, and Fodder.		\$26,548		-	5.145
Hay, clover tons	10		Cultivator4,	68	
English tons meadow tons	600 . 17 i	12,284	Harrows,	45	D+1
millet tous	3	6.1	Hay cutters,	ā,	24
salt tons	5 4	50 100	Hay tedders,	S 4	
not classified, tons Straw, tons	16	218	Horse rakes,	28	
Fodder, corn tons	1.657	9,915	Implements,	23	113
dry tons	152 %	473 2,339	Plows,	115	4 > 4
rye tous		105	Seed sowers,	4	1.7
Beets for stock, bu.	1,400	350 5≈5	Other machines	-	1 - 6
Turnips [for stock] bu.	940	272	Domestic Animals, etc.		\$. 7.20
Meats and Game.			Bulls,	6	145
	1,700	114	Calves	14	127
Beef, lbs. Mutton, lbs.	305	43	Colts,	5	J10

COUNTY OF BRISTOL. CITY OF FALL RIVER — Concluded.

PRODUCTS AND PROPERTY.	Quantity	Value	PRODUCTS AND PROPERTY.	Quantity	Value
Domestic Animals, etc Con.			Aggregates.		
Dogs,	28 16	\$182 10	Products.		\$102,260
Ducks,	34	515			
Hens and chickens,			Auimal products,		4,453
mens and entekens,	3,543	2,008	Dairy products,		38,01
Horses,	33	434	Food products,		16
Horses,	123	14,018	Hothouse and hothed products, .		15
Milch cows,	289	13,761	Liquors and beverages, Poultry products,		1,18
Oxen,	16	1,000	L'oultry products,		3,78
Pigs,	126	729	Wood products,		5,88
Other animals,	- 1	61	Cereals,		2,45
** 4.00	1		Fruits, berries, and nuts, Hay, straw, aud fodder, Meats and game, Vegetables,		2,02
Fruit Trees and Vines.	1	\$5,384	Hay, straw, and fodder,		26,54
Apple,	3,937	3,738	Meats and game,		1,77
Butternut,	3	6	Vegetables,		15,82
Cherry.	39	61			
Cherry,	1	î			1
Mulberry,	5	$\hat{2}$	Property.		\$410,80
Peach,	75	$\tilde{49}$	Land,		223,30
Pear.	728	$1,3\overline{27}$	Buildings.		137.39
Pear,	8	9	Machines, implements, etc.	•	11,40
Quince,	21	15	Machines, implements, etc.,		33,32
Grape vines,	153	176	Fruit trees and vines,		5,38

## COUNTY OF BRISTOL. TOWN OF FREETOWN.

Products.			Wood Products.		\$13,549
Animal Products.		\$7,106	Ashes (sale), bu.	23	7
Beeswax (sale), lbs.	20	8	(use), bu. Charcoal (sale), bu.	703 8,576	229 804
Hides,	3	9	Fence rails (use),	402	18
Honey,	875	165	Firewood (sale), cords	1,570	4,932
Mauure, cords Pelts,	1,422	6,916 8	(use)cords	556	2,083
1010,	10	"	Hop poles (sale),	900	5
Clothing, Needle-work, etc.		\$10	Logs, box-board (sale), . cords Lumber (sale), M ft.	6 487½	120 4,717
Hats (including "work ou"), .	187	10	(use), M ft.	14	258
,			Poles, telephoue (sale),	25	18
Dairy Products.		\$17,275	Posts, fence (sale),	450	45 38
Butter (sale), lbs.	6,609	1,993	(use),	375 440	220
(use), lbs.	5,401	1,799	Shingles (sale), M	151/2	55
Cream, gals. Milk, gals.	537 69,007	587 12,896			
	'	'	Wooden Goods.		\$11
Food Products.		\$343	Axe haudles (use),	30	11
Canned fruit (sale), lbs. (use), lbs.	75 54	5 10	Other Products.		\$95
Catsup (use), qts.	21	6	Hops, lbs.	5	2
Dried fruit (use), lbs.	220	19	Manure, sea cords Seeds, garden, field, and	18	• 60
Pickles (use), bbls. Vinegar (sale), gals.	1,044	9 124	Seeds, garden, field, and		
(use), gals.	900	170	flower lbs.	10 14	4 14
` ''			Soft soap (use), bbls.	21/2	15
Hothouse and Hotbed Products.		\$30			
Cabbage plants,	7,600	21	Cereals.	• •	\$1,742
Celery plants,	368	8	Barley, bu.	5	8
Tomato pianto,	000		Buckwheat, bu. Corn, Indian bu.	61	45 992
Liquors and Beverages.		\$2,789	Corn, Indian bu.	2,006 588	624
Cider (sale), gals.	11,926	1,951	Rye, bu.	96	73
(use), gals.	1,692	238		i	
Wine (sale), gals.	400	600	Fruits, Berries, and Nuts.	•	\$9,895
Nursery Products.		\$166	Apples, bu. Blueberries, qts.	6,990 50	2,707 5
Trees, truit	25	100	Blueberries, qts. Cherries, bu.	14	40
ornamental	100 56	50	Citron, lbs.	550	4
Vines,	96	16	Crab-apples, bu.	81/2	9
Poultry Products.		\$7,456	Cranberries, bbls. Currants, qts.	154 146	963 13
Eggs, doz.	24,433	5,067	Gooseberries, qts.	10	1
Eggs, doz. Feathers,	54	26	Grapes, bu. (	676	1,495
Manure, hen and bird . bu. Poultry, dressed : chickens, lbs.	1,049 8,924	$\frac{470}{1.575}$	Huckleberries, gts.	976 2,034	32 106
Poultry, dressed : geese, . lbs.	575	1,575	Mangoes, bu.	50	20
Poultry, dressed: geese, lbs.	746	170	Melons,	3,740	587
Poultry, dressed : other than			Peaches, bu.	17732	193 136
chickens, geese, and tur-	330	36	Pears, bu. Plums, bu.	176 1/2 61/2	156
keys, lbs.	550	90	Trume,	0,2	10

COUNTY OF BRISTOL. TOWN OF FREETOWN - Concluded.

PRODUCTS AND PROPERTY.	Quantity	Value	PRODUCTS AND PROPERTY.	Quantity	Value
Fruits, Berries, and Nuts-Co	n.	<u> </u>	Buildings - Con.		
Quinces, bu.	9	\$32	Granaries,	18	\$1,570
Raspberries, qts.	25	4	Grist and saw mills,	4	1,480
Strawberries, qts.	40,908	3,533	llen-houses,	40	1,310
Hay, Straw, and Fodder.		\$11,423	Outbuildings,	65 52	$\frac{4,075}{2,875}$
Hay, elover tons	12	175	Shops	6	700
English tons	4343		Other buildings	-	1,050
meadow . one	56	600	Machines, Implements, etc.		\$17,027
millet		364 863	Carts, wagons, harnesses, etc.,		10,990
not classified,		163	Cultivators,	59	299
Straw		126	Feed cutters,	6	47
Fodder, barley		10 496	Harrows,	46 14	249 67
dry tom		654		6	4:
oat tom	3213	334	Horse rakes, Implements, Mowing machines, Plows, Seed sowers,	22	297
Beets (for stock), bu.	$\frac{14^{12}}{27}$	146 15	Implements,	20	2,547
Turnips (for stock), bu.	440	136	Plows.	96	1,510 520
			Seed sowers,	1 7	52
Meats and Game.		\$2,380	Other machines,	-	402
Beef, lbs.		377	Domestic Animals, etc.		\$25,747
Mutton, lbs. Pork, lbs.	940 26,242	80			
Pork, lbs. Tripe, lbs.	10	1,495	Bees (swarms of),	43	251 60
Veal, lbs.	4,767	427	Calves,	38	276
T* 1.7			Dogs,	33	257
Vegetables.		\$9,517	Ducks,	29 50	13 110
Asparagus, b'ne Beans, bu.	h's 126 176	12 279	Holford	44	849
string and shell . bu.	270	218	Hens and chickens,	6,949	3,490
	10	1	Horses,	73 118	826 11,710
Beets, table bu.	113	69	Milch cows,	164	6,600
Cabbage, hea Carrots, bu.	$\frac{1}{161}$	743 97	Oxen,	10	520
Cauliflower, hea	ls   30	3	Pigeons,	16	3
Celery, b'ne		16	Pigs,	79	306 225
Corn, green bu. Cucumbers, bu.	917 881 <sub>8</sub>	655 78	Turkeys,	48	84
	14,718	224	Other animals,	-	168
Dandelions, bu.	502	115	Fruit Trees and Vines.	1	\$11,730
Lettuce, hea Onions, bn.	is 1,200 261½	33 256	II .		
Onions, bu. Parsley, bu. Parsnips, bu. Pease, bu.	5	3	Apple,	5,735 174	6,887 210
Parsnips, bu.	18	23	Chestnut,	1	2
Pease, bu. green bu.	29	26	Crab-apple,	18	16
Peppers. , , , bu.	40612	342	Peach,	2,448	20 1,104
Potatoes, bu.	3,678	1,900	Pear,	704	680
1'umpkins	47,720	263	Plum,	52	80
Radishes, b'no Rhubarb, lbs.	h's 1,200 1,795	41 39	Quince,	125 153	167 115
Spinach, bu.	45	30	Grape vines,	3,947	2,149
Radishes, b'no Rhubarb, lbs. Spinach, bu. Squashes, lbs.	12,215	231		1	
Tomatoes, bu. Turnips, table bu.	107 628	66 300			
Not classified,	-	3,447	Aggregates.		
			Products.	i	\$80,787
Property.			li	,	7,106
Land. acre	8 10.15337	\$194,477	Animal products,		100
Cultivated:		φ.το1,111	Dairy products,		17,275
Hay (used for), aere		45,545	Food products,		313
Principal crops (used for), acre Market gardens, acre	8 32614	21,398 775	Hothouse and hothed products, .		2,759
Orchards, aere	8 9½ 8 135½	12,920	Liquors and beverages, Nursery products,		166
Other cultivated, acre	s 77413	19,190	Poultry products,		7,156
Unaultimated:		1	Wood products,		13,549 11
Uncultivated : Permanent pasture, acre	s 1,3731/2	22,652	Wooden goods, Other products,		95
Other unimproved, acre	s 3621 <sub>4</sub>	4,520	Cereals,		1,742
Unimprovable, acre	8 260½	515	Cereals, Fruits, berries, and nuts, Hay, straw, and fodder, Meats and come.		9,895
Woodland:			May, straw, and fodder,		11,423 2,380
Over 30 years' growth, acre		15,395	Vegetables,		9,517
Of 30 years or less, acre		51,767			
Buildings.		\$190 trs	Property.		<431,126
-	1	\$182,445	Land,		194,477
Dwelling-houses,	98	117,059 44,530	Buildings,		182,445 17,927 25,747 11,730
Barns					a + 9"/
Barns,	100 37 3	7,780 275	Domestic animals, etc., Fruit trees and vines,		25,747

COUNTY OF BRISTOL. TOWN OF MANSFIELD.

PRODUCTS AND PROPERTY.	Quantity	Value	PRODUCTS AND PROPERTY.	Quantity	Value
Products.			Fruits, Berries, and Nuts.		\$5.817
Animal Products.		\$12,522	Apples, bu.	2,830	1,733
Beeswax (sale), lbs.	5	2	Barberries, bu.	2	3
Candles (use), lbs.	80	11	Blueberrie:	454 91 <sub>3</sub>	30 7
lloney, ibs.	750	162	Chernes, bu.	2812	69
Manure, cords	1,806	12,347	Chestnuts, qts.	6	27
Irairy Products.		\$22,466	Cherries, bu. Chestnuts, qts. Crab-apple bu. Crauberries bbls. Currants, qts. Grapes, bu. bu. bu. bu. bu. bu. bu. bu. bu. bu.	$\frac{14}{170}$	11 926
Butter (sale), lbs.	7,589	2,273	Currants,	568	80
(use), lbs.	9,317	2,749	Grapes, bu. /	7.5	70
Cheese (use) lbs.	80 1,616	5 500	lbs. (	3,040	1,273
Cream, gals. Milk, gals.	83,680	\$23 16,613	Huckleberries, qts.	1,250 $425$	105 40
aria,	00,000	10,010	Peaches (hothouse), doz.	75	200
Food Products.		\$1,584	Pears, bu.	156 101 <sub>2</sub>	224 10
Canned fruit (use), lbs.	1,614	221	Plums, bu. Raspberries, qts.	10 2	10
Catsup (use),	90 10	14	Strawberries, qts.	5,5\$5	1,008
(nse ths.	224	18			
Ice, tons Pickles (sale), bbls.	40	310	Hay, Straw, and Fodder.	1	838,413
Pickles (sale), bbls.	108	12	Hay, clover tons	4	70
(use), bbls. Vinegar (sale), gals.	653	647 122	English tons	73015	13,212
(use), gals.	1,275	239	meadow tons	219	2,420
			millet tons	1,5171	$145 \\ 15,224$
Greenhouse Products.		\$714	Straw, tons	81.	149
Flowers, leaves and vines, cut .	-	355	Fodder, barley tons	2	20
Plants, flowering and other .	-	359	dry tons	123 192 <sub>3</sub>	1,590 $184$
Hothouse and Hothed Products.		\$68	oat tons	49 4	648
Cabbage plants,	100	1	rye tons	71012	4,322
Tomato plants,	386	67	Beets (for stock), bu. Turnips (for stock), bu.	14	8 42 <b>1</b>
7 1. 7		0.01	Turnips (for stock), bu.	1,339	4.51
Liquors and Beverages.		\$881	Meats and Game.	1	\$2,947
Cider (sale), gals. (use), gals.	720 3,857	108 651		0.07-	
(use), gals. Cider, boiled (use), gals.	2,001	1	Beef, lbs. Pork, lbs.	\$.015 \$5,962	$\begin{array}{c} -559 \\ -2,239 \end{array}$
Wine (use), gals.	158	121	Veal,	1,900	149
Nursery Products.		0561			
		\$864	$\Gamma egetables.$		\$7,366
Shrubs,	1,575 371	240 149	Beaus, lu.	12334	248
ornamental	3,000	400	string and shell . bu.	82	86
Vines,	400	75	Beets, table bu. Cabbage, heads	91 4,155	58 216
D Ita D Iveto		69 ( 150 )	Carrots, bu.	67	
Poultry Products.		\$34,452	Celery b'nch'	s 150	12
Eggs, doz. fancy doz. Manure, hen and bird . bu.	16,656 292	4,271 104	Celery b'nch' Corn. green bu. Cucumbers, bu. /	402 11 <sub>2</sub>	151
Manure, hen and bird . bu.	839	379	Cucumbers,	425	. 8
Poultry, dressed : cmckens, lbs.	106,876	9,645	Lettuce, heads	56	8 3 5
Poultry, dressed: geese, lbs.	160,000	20,000	Onions, bu. Pease, bu.	6	5
Poultry, dressed : other than chickens, geese, and tur-			Pease, bu.	28 9914	29 78
keys, lbs.	400	50	Onions,         bu.           Pense,         bu.           green         bu.           Potatoes,         bu.           Pumpkins         bs.           Rhubarb         lbs.           Squashes         lbs.	4,984	3,375
Wood Products.		89,910	Pumpkins lbs.	39,050	395
		.,	Rhubarb,	16,235	202
Ashes (use), bu. Charcoal (sale), bu.	682 2,400	283 396	Squashes, lbs. Tomatoes, bu.	126	217
Charcoal (sale), bu. Fence rails (sale),	350	19	hothouse, . 108.	200	135
Firewood 'sale' cords	1,203	4.607	Turnips, table bu.	225	120 1,966
ruse), rords	521	2.939 755	Not classified,	_	1,500
Lumber (sale), M ft M ft.	39	75			
Posts, fence (sale).	1,540	240	Property.	1	
(use),	20	2			5700.100
Railroad sleeperš,	1,435	594	Land. acres	7,594	\$190,456
Wooden Goods.		\$375	Cumvated.	1,423	73,978
Baskets (sale),	780	375	Hay (used for), acres Principal crops (used for), acres	276	15,822
			Market gardens acres	1,	100
Other Products.		\$200	Nurseries, acres	6	1.500 2,992
Straw braid, yds.	16,625	230	Orchards, acres Seed gardens, acres	32,	2,002
Cereuls.		\$1,657	Other cultivated, acres	671.1	3,029
Barley, bu.	20	20			
Buckwheat, bu.	25	15	Uncultivated:	1 017	10.35
Corn, Indian bu.	2,212	1,448		$1,917^{1}_{-3}$ $229^{1}_{-4}$	43,174
рор bu.	9 20	11 8	Other unimproved, acres	9601	2.774
	-17	, 0		2001	0.0
Oats, bu.	151	155	Mines, quarries, pits, etc., acres	221	250

COUNTY OF BRISTOL. TOWN OF MANSFIELD - Concluded.

Quantity	Value	PRODUCTS AND PROPERTY.	Quantity	Value
		Domestic Animals, etc Con.		
		Pigs	131	\$529
9951	44 900	Other animals		109
3 037	35 121	Other adminis,	_	19,
0,001	07,121	Fruit Trees and Vines.	1	\$8,04
3	50		1	
				5,06
				1:
	2006 150	Charmer,		12
1		Cherry,		21
133	132,350			10:
119	38,525			10:
		Mulborry,		1
		Naturino		30
				15
				1.11
				1,11
				21
		Shallbark		3
				5:
-	150	Grape vines		73
	\$16,245			
1	10.605			
		Aggregates.		!
				1
		Products.		\$140,26
		Animal products		12,52
		Dairy products		22,46
<u> </u>		Food products		1,58
		Greenhouse products		71
		Hothonse and hotbed products		6
31		Liquors and beverages,		88
129	637	Nursery products,		86
4	46	Poultry products		34,45
-	270	Wood products,		9,91
		Wooden goeds,		37
	\$29,800	Other products,		230
50	600	Cereals,		1,65
		Fruits, berries, and nuts,		5,81
		Hay, straw, and fodder,		
		Meats and game,		2.94
		Vegetables,		7,36
		Property.		\$450,72
		Land		190.48
911		Buildings		206,150
		Machines, implements, etc.		16,24
		Domestic animals, etc		
11	695	Fruit trees and vines.		8,04
	20554 3,057 3 61°3 119 31 4 13 6 71 49 95 14 13 6 8 21 21 24 4 129 4 4 129 4 4 13 5 6 6 6 6 6 6 6 6 6 6 6 6 6	2354 \$4,930 35,121 3 614 850  . \$206,150 1103 132,350 119 38,825 31 2,810 4 175 13 7,900 6 33,430 49 2,155 55 17,450 14 570 - 150 - 10,605 68 297 21 190 21 150 24 349 21 150 24 349 21 150 24 349 21 150 24 440 24 349 25 657 27 60 24 4 349 24 349 25 657 27 500 26 690 4 129 4 120 4 4 120 4 4 120 4 4 120 4 4 120 4 4 120 4 4 120 6 57 6 57 6 10,635 6 57 6 6 120 6 6 7 6 6 120 6 6 7 7 5 8 6 6 6 6 6 6 6 6 6 6 6 6 6 6 6 6 6 6	Domestic Animals, etc. — Con.   Pigs,   Other animals,   Sapple.   Apple.   Domestic Animals, etc.—Con.   Pigs,   Other animals,   Caption   Construction   Construction   Construction   Construction   Caption	
## COUNTY OF BRISTOL. CITY OF NEW BEDFORD.

Products.			Hothouse and Hothed Products \$2,844
Animal Products.		\$5,702	Cabbage plants,
Calf skins,	12 1,686- ,		Tomato plants,
Peits	15	27	Liquors and Bererages \$1,559
Dairy Products.		835,471	Cider (sale), gals. 276 23
Butter sale', lbs lbs	1,048 1,401 160	283 ; 380 234	Wine 'sale
Milk, gats.	156,67.	34,574	Vorsery Products \$300
Food Products.		\$9.183	
Canned fruit use ,	25 5 5 5 4	85	Shrubs.         . </td
lce tons	5,000	9,000	$P_{x} \circ g_{x} \circ P_{x} \circ h \circ g_{x}$ . \$6.156
Pickles sale	$\frac{1}{600}$	5 4 97 2	Eggs. doz. 25.875 5.479 Manure, hen and bird bu. 93 100 Poultry, dressed chickens, lbs. 5,000 577
Granhouse Products.	, .	\$19,860	Wand Products \$2,013
Flowers, leaves, and vines, cut . Plants, flowering and other .		12,480 7,380	Ashes [use], bu $\frac{9}{1,057}$ $\frac{4}{67}$

COUNTY OF BRISTOL. CITY OF NEW BEDFORD - Continued.

PRODUCTS AND PROPERTY.	Quantity	Value	PRODUCTS AND PROPERTY.	Quantity	Value
Wood Products - Con.			Vegetables - Con.		
Firewood (sale), cords (use, cords		\$883 55	Tomatoes, bu.	1,132	\$960
Lumber (sale), M ft.	129	819	Turnips, table bu.	47	23
(use), M ft.	2	24			1
Posts, fence (sale),	337 88	29 132	Property.		
Cereals,	1	\$2,161	Land. acres Cultivated:	2,046%	\$222,145
		1	Hay (used for), acres	56878	104,165
Barley, bu. Corn, Indian bu.	2,021	1,856	Principal crops (used for), acres Market gardens, acres	148% 47%	26,035 12,780
pop bu.	334	3	Nurseries, acres	1/2	1,000
Oats, bu. Rye, bu.	400 109	170	Orchards, acres	1612	2,240
•	109	92	Seed gardens, acres Other eultivated, acres	101	200 17,580
Fruits, Berries, and Nuts.		\$5,733	Uncultivated:	E 002	05.055
Apples, bu.	4,017	1,768	Permanent pasture, acres Other unimproved acres	56834 119	35,075 8,650
Blackberries, qts. Cherries, bu.	200	30	Other unimproved, acres Unimprovable, acres	27	750
Crab-apples, bu.	1	2	Mines, quarries, pits, etc., acres	5	100
Currauts, qts.	170	18	Woodland:		
Grapes, bu. lbs. {	3,400	740 1,875	Over 30 years' growth, . acres	20	700
Huckleberries qts.	55	1,515	Of 30 years or less, acres	4211/2	12,870
Melons,	1,000	75	70. 22.22		
Peaches bu. Pears, bu.	3 3101/2	5 328	Buildings.		\$176,525
Quinces, bu.	3	10	Dwelling-houses,	67	110,570
Raspherries, qts.	600	85	Barns,	71	39,290
Strawberries, qts.	6,921	786	Carriage-houses	15 27	3,500 11,300
Hay, Straw, and Fodder.		\$21,875	Outbuildings,	43	6,305
			Sheds,	5 3	650 600
Hay, clover tous English tons	891	90 17,162	Other buildings,	-	4,310
meadow tons	5	54			,
millet tons	50	870	Machines, Implements, etc.		\$14,452
salt tons not classified tons	19	90 260	Carts, wagons, harnesses, etc.,	1	8,380
Straw, tons	22	374	Cultivators,	50	182
Fodder, barlev , tons	18	290	Feed cutters,	10	117
coru tons	6812	823 12	Harrows,	50	329 39
oat tons	551/2	836	Hay tedders,	25	760
rye tons	111/2	155	Horse hoes,	4	50
Beets (for stock), bu. Turnips (for stock), bu.	900 1,200	337 522	Horse rakes,	33	516 1,840
ramps (for stock), ou.	1,200		Manure spreaders,	4	360
Meats and Game.		\$3,029	Mowing machines,	29 96	1,177
Beef, lbs.	8 007		Seed sowers,	11	494 <b>7</b> 3
Beef, lbs. Pork, lbs.	8,907 39,850	618 2,411	Other machines,	-	<b>1</b> 35
Vegetables.		\$12,058	Domestic Animals, etc.		\$32,153
Asparagus b'nch'	s 2,200	260	Bull.	6	235
Beaus, bu.	7734	168	Calves	28	276 <b>7</b> 65
string and shell . bu.	326 2	343	Dogs	35	154
Beets, table bu.	271	193	Ducks	61	31
b'nch's	4,000	120	Guinea fowls,	26 22	35 <b>12</b>
Cabbage, heads Carrots, bu.	14,650 444	726 210	Heifers,	15	390
Cauliflower, heads	925	145	Hens aud chickens,	4,684 204	$\frac{2,110}{2,760}$
Celery, b'nch'		2,898 745	Horses,	105	$\frac{2,760}{12,150}$
Corn, green bu. Cucumbers, bu. /	761 608	745 599	Milch cows	276	11,510
(	17,000	120	Oxen,	14 173	$\frac{1,100}{556}$
Dandelions, bu.	10 100	12	Other animals,	1.0	75
Lettuce, heads Inions, bu.	10,120 459	$\frac{281}{412}$			
Parsley, bu.	40	31	Fruit Trees and Vines.		\$16,750
Parsnips, bu.	39 223	$\frac{39}{223}$	Apple,	1,756	8,634
Peppers, bu.	1	2	Cherry,	43	128
otatoes, bu.	4,098	2,553	Crab-apple	10	18
Pumpkins, lbs. Radishes, b'nch'	60,100 s 1,000	229 20	Peach,	273 1,549	$\frac{276}{6,116}$
thubarb, lbs.	11,715	297	Plum,	14	35
Spinach, bu.	630	315 132	Quince,	113 1,123	243 1,300
Squashes, lbs.	13,610	132	Grape vines,	1,120	1,000

COUNTY OF BRISTOL. CITY OF NEW BEDFORD — Concluded.

PRODUCTS AND PROPERTY.	Quai	ntity	Value	PRODUCTS AND PROPERTY.	Quantity	Value
Aggregates.				Aggregates - Con.		
Products.			\$127,944	Products — Con.		
Animal products,			5,702	Hay, straw, and fodder,		\$21,87
Dairy products,			35,471	Meats and game,		3,029
Food products,			9,183	Vegetables,		12,05
Freenhouse products,			19,860			
Hothouse and hotbed products.			2,844	Diamenti		5 (00
Liquors and beverages,			1,559	Property.		\$462,02
Nursery products,			300	Land,		222,14
Poultry products,			6,156	Buildings,		176.52
Wood products,			2,013	Machines, implements, etc.,		14,45
Tereals			2,161	Domestic animals, etc.,		32,15
Fruits, berries, and nuts,			5,733	Fruit trees and vines,		16,75

#### COUNTY OF BRISTOL. TOWN OF NORTON.

Products.			Cereals.		\$1,393
Animal Products.			Buckwheat, bu. Corn, Indian bu.	1,994	1,272
Calf skins	2	100	pop bu.	1,974	1,2,2
Honey, lbs.	400 628	100	Oats, bu.	74	27
Mauure, cords	628	4,211	Oats, bu. Rye, bu.	13 74 76	60
Dairy Products.		\$18,211	F 44 D 4 7 7 7 7 7 7 7 7 7 7 7 7 7 7 7 7		
Butter (sale , lbs. (use / , lbs. Cheese (use lbs.	12,756	4,423 1,220	Fruits, Berries, and Nuts.		
(use), lbs.	4,025	1,229	Apples, bu.	2,613	1,127
Cheese (use lbs.	50 366	5 258	Cranberries bbls. Currauts,	171	899
Cream, gals. Milk, gals.	63,277	12,296	Currants, qts. Grapes, bu.		9 47
mink, gais.	05,211	12,290	lbs.	1,140	2.2
Food Products.		\$1,967	Huckleberries, qts.	1,560	160
			Melons,		23
(nac) the	2 553 34 164 1,583	67	Peaches, bu.	2	. 0
Catsup (use)	34	7	Pears, bu.	21	50
Catsup (use),	164	14	Pagalagaiga	10	2
lee, tons	1,583	1.643	Started and	0.300	2 2 394
lee, tons Pickles 'use' bbls. Vinegar (sale	2	8	istan berries, qui	-,10-	004
Vinegar (sale	110	5 21 206	Hay, Straw, and Fodder.		\$13,666
us., gals.	1,142	200	Hav. English tons	456	
Liquors and Beverages.		\$896	meadow tons	0.03	43 77 1
					177
Cider (sale), gals. (use), gals.	5,287	12 836	millet tons not classified tons	18	202
Cider, boiled (use , gals.	42	000		434	89
Wine (use), gals.	20	8 40	Fodder, corn tons	69 12	904
(4.57)		1	dry tons	1512	123
Nursery Products.		\$11	eat tons	93	683
Trees, fruit	11	11	Beets (for stock) bu	153	
,		\$3,230	Straw,         tons           Fodder, corn         tons           dry         tons           oat         tons           rye         tons           Beets (for stock)         bu           Turnips (for stock)         bu	864	171
Poultry Products.					
Eggs, doz. Manure, hen and bird . bu.	9,167	2,557 228 320	Meats and Game.		
Poultry, dressed : chickens, lbs.	1,890	320	Beef, lbs.	29,003	1,817
Poultry, dressed : other than	1,500	020	Pork, lbs. Veal, lbs.	22,896	1,483
chickens, geese, and tur-				4,005	
keys, lbs.	520	95			
Wood Products.		410.004	Vegetables.   Asparagus		\$4,083
		\$10,634	Asparagus, b'uch	's 75	12
Ashes (use), bu.	401	171 450	Beans, bu.	9012	179
Charcoal (sale bu.	3,700 1,010	450	string and shell . bu.	30	37
Fence rails (sale	1,010	4,640 1,732 3,390	Poets tol	1:20	1
(use) cords	546	1.732	Cabbage beads	1.890	186
Lumber (sale), M ft.	92.1	3,390	Carrots bu.	671,	35
(use), M ft.	1/2	7	Celery, b'nch	's 3(H)	30
Lumber (sale),	640	69	Corn, green bu.	192	×6
(use-,	258	28	Cucumbers bu. j	20	20
Railroad sleepers,	225	92	To a 1-21	300	3 1
Wooden Goods.	1	\$597	Lattuce head,	55	6
	1		Dandelions, bu. Lettuce, heads Onions, bu. Parsnips, bu. Pages bu	20 300 1 55 108 2012 4	98
Baskets (sale	928	596	Parsnips, bu.	00117	9.1
(use,	0	1	Pease, bu.	4	5
Other Products.		\$75	Pease, bu. green bu. Potatoes, bu. Pumpkins, lbs.	82	72
	605	60	Potatoes, bu.	2,333	1,807
			LITHER DEIDS	1 24,625	241
Hops, lbs. Soft soap (use, bbls.	3	15	Rhubarb, lbs.	800	57

COUNTY OF BRISTOL. TOWN OF NORTON — Concluded.

PRODUCTS AND PROPERTY.	Quantity	Value	PRODUCTS AND PROPERTY.	Quantity	Value
Vegetables — Con.			Pomestic Animals, etc.		\$20,540
Squashes, lbs.	11,230	\$118	Bulls,	7	365
l'omatoes, bu.	S S	6	Calves,	35	305
l'urnips, table bu.	563	206	Dogs,	17	157
Not classified,	_	774	Ducks,	76	50
,			Heifers,	35	839
Description		1	Heifers,	2,795	2,150
Property.		1	Hogs,	42	69
Land. acres	7,41734	\$137,290	Horses,	92	7,21
Cultivated:			Milch cows,	160	6,74
Hay (used for), acres	86314	26,241	Oxen,	48	1,30
Principal crops (used for), acres	23514	6,019	Pigs,	78	31,
Market gardens, acres	2	75	Other animals,	-	390
Nurseries, acres	14	10			
Orchards, aeres	214	\$10	Fruit Trees and Vines.	1	\$2,88
Orchards, acres Other cultivated, acres	268	4,959	Apple	1,540	2,04
		1	Butternut,	1,540	±,04.
Uncultivated:			Charry	2	1
Permanent pasture, acres	2,17014	36,765	Cherry,	500	200
Other unimproved, acres	54712	9,624	Crab-apple,	6	1
Unimprovable, acres	5341/4	7,527		200	5
Mines, quarries, pits, etc., . acres	8	395	Hickory,	284	79
			Pear.	173	25
Woodland:				6	23
Over 30 years' growth, . acres	292	7,455	Plum,	18	2
Of 30 years or less, acres	2,47314	37,230	Shellbark,	6	1
From seeds or transplanted			Walnut,	1	1
seedlings, acres	233	150	Walnut,	189	18
Buildings.		\$95,897	orașe vines,	1	
•	1	1 -			
Dwelling-houses,	60	65,800			
Barns,	61	25,050 1,820	·		
Carriage-houses,	10	1,820	Products.		\$65,42
Granaries,			la de la colonia		1.01
Hen-houses,	6		Animal products,		4,31
Ice-nouses,	6	275	Dairy products,		
Outbuildings,	18	955	Food products,		1,96
Sheds,	28 14	1,157	Liquors and beverages,		89
enops,		1,135	Nursery products,		9 99
Storehouses,	6	575	Poultry products,		3,23
Other buildings,	_	1,300	Wood products,		10,63
Martines Tourston and		011.011	wooden goods,		98
Machines, Implements, etc.			Other products, Cereals, Fruits, berries, and nuts, Hay, straw, and fodder, Meats and game, Vegetables,		1 00
Carts, wagons, harnesses, etc.,	i -	7,622	Cereals,		1,39
Cultivators,	40	304	r runts, berries, and nuts,		19.00
Feed cutters	15	125	may, straw, and fodder,		13,66
Harrows,	11	307	Meats and game,		3,61
Harrows,	7	53	vegetables,		4,05
Hay tedders,	10	153			
	6	53	Property.		3270,95
Horse hoes	26	310	Land,		: 137,29
Horse hoes			Buildings,		95,89
Horse hoes,		i) 14			
Horse hoes,	-	574 1.245	Vachines, implements, etc.		$\pm$ 11.34
Horse hoes,	28	1,245	Machines, implements, etc.,		11,34
Horse hoes,	-		Machines, implements, etc.,		11,34 20,54 2,88

# COUNTY OF BRISTOL. TOWN OF RAYNHAM.

221000000000000000000000000000000000000		\$7,477	Food Products — Con.  Dried fruit (sale), lbs. (use), lbs.	10 10	\$1 1
Calf skins,	1 110 1,273½	3 21 7,445	Ice, tons Vinegar (sale), gals. (use), gals.	175 322 260	150 48 28
or saxony, lbs.	36	6	Greenhouse Products.		\$150
Clothing, Needle-work, etc.		\$350	Plants, flowering and other .	-	150
Gaiters (sale), pairs	200	350	Hothouse and Hothed Products.		\$66
Dairy Products.  Butter sale), lbs. (use),	2,288 5,350 11715	\$34,865 685 1,442 120 32,618	Cabbage plants	1,000 120 1,500	10 20 36
Milk, gals.	182,014	0.,010	Liquors and Beverages.		\$875
Food Products. Canned fruit (use), lbs. Catsup (use), qts.	45 5	12	Cider (sale) gals. (use), gals. Cider, boiled (use), gals.	699 8,348 15	66 801 8

COUNTY OF BRISTOL. TOWN OF RAYNHAM — Continued.

PRODUCTS AND PROPERTY.	Quantity	Value	PRODUCTS AND PROPERTY.	Quantity	Value
Nursery Products.		\$50	Vegetables — Con.		
Trees, fruit	40	50	Beets, table bu.	3514	\$33
rices, iidir · · · · · ·	10		Cabbage, heads	5,250	202
Poultry Products.		\$7,356		76	30
Eggs doz.	26,163	6,490	Carrots, to. Corn, green bu. Cucumbers, bu.	206	213
Eggs, doz. fancy doz.	205	138	Cucumbers, bu.	35 200	1 333
Manure, hen and bird . bu.	585	197	Onions, hu.	111	130
country, dressed conchens, tos.	2,591	484	Onions, bu. Pease, bu. green ba. Potatoes, bu.	35	40
Poultry, dressed : geese, . lbs.	400 24	42 5	green bu.	125%	117
'oultry, dressed:turkeys,. lbs.	~ 1	,,	Potatoes, bu.	7,579	4,425
Wood Products.		\$18,492	[] I umpkins, 108.	49,660	431
	1.		Rhubarb, lbs. Spinach, bu. Squashes, lbs.	16	11
Ashes juse, bu.	187 3,500	42 53	Squashes, lbs.	18,400	168
Gran poles (sale),	10,950	861	Tôniatoes, bu.	0.1	71
use),	400	24	Turnips, table bu.	1,292	765
Cence rails (sale), Cence rails (sale), (use), Cirewood (sale), (use), Cord	2,345	6,859	Not elassified,	-	921
	3 770	2,164		i	
logs, box-board (sale), . cord	45	368 40	Property.		
Lumber (sale),	3 744 %	7,349			
logs, shingle (sale), cord	112	53	Land. acres	9,10434	\$260,490
Posts, fence (sale),	1,810	261	Cultivated:		
Posts, fence (sale),	129	435	Hay (used for), acres	1,37314	63,206
			Principal erops (used for), acres	30514	19,273
Wooden Goods.		\$25	Market gardens, acres	141:	1.110
Axe handles (sale),	4	1	Nurseries, neres	21, 251 <sub>2</sub>	9 (10)3
loops (sale),	7,000	24	Seed gardens, neres	1,	25
	'		Orchards, acres Seed gardens, acres Other cultivated, acres	1651	5,252
Cereals.		\$1,638			
Sarley, bu.	1	5	Uncultivated:	1.500	07.070
	1,624	1,020	Other unimproved	1,798 277	37,079 2,942
pop bu.	219	293	Other unimproved, acres Unimprovable, acres	49	3.14
lats, bu.	150	73	Mines, quarries, pits, etc., acres	282	5,520
tye, bu.	332	250			
			Woodland:	1	
Fruits, Berries, and Nuts.		\$5,644	Over 30 years' growth, acres Of 30 years or less, acres	1,449	46,098
Apples, bu.	5,581	2,145	Of 30 years or less, acres From seeds or transplanted	3,362	70,908
Hackberries, gts.	50	4	seedlings, acres	1	40
Butternuts, bu.	8	9			
ranberries, bbla.		345	Buildings.	1	\$187,225
'urrants ots.	1,754	159			122,625
iooseberries, qts.	670	55	Dwelling-houses,	122 128	54,270
drapes, bu	239	270	Carriage-houses,	29	2,425
Ilia.		114	Granaries,	28	1,250
randerries, bbla. furrants, qts. fuoseberries, qts. fus, fus, fus, fus, fus, fus, fus, fus, fus,	2,040	3 243	Hen-houses.	23	500
Peaches. bu	5	15	Outbuildings,	13	375
Pears, bu.	11443	137	Sheds,	21	1,050
Pears, bu. Plums, bu. Raspberries, qts. Shellbarks, bu.	812	20	Shops,	11	4,075
Raspberries, qts.	225	17	Other buildings,	10	200
Shellbarks, bu.	2	4	other minings,		
Strawberries, qts.	19,540	2,100	Machines, Implements, etc.		\$13,555
Have Street and Poddon		500.077	· ·		
Hay, Straw, and Fodder.		\$29,077	Carts, wagons, harnesses, etc.,	72	7,518 246
Hay, English tons	1,058	21,990	Cultivators,	9	59
meadow tons	273	2,655	Harrows,	60	443
millet tons	4314	678	Hav outtors	14	5.
not classified, tons Straw, tons	5 1012	55 140	Hay tedders,	10	25
Fodder, barley tons	6	42	Horse noes,	.7 '	40
eorn tons	204	1,460	Horse rakes,	45	601
dry tons	1013	84		58	1,211
	75%	1,150	Mowing machines,	116	1,800
oat tons	133	158	Plows,	110	131
Beets (for stock), bu. Furnips (for stock), bu.	120	608	Seed sowers,	Š	41
idinips for stock), Dil.	2,652	008	Other machines,	-	130
Meats and Game.		\$1,985			
			Domestic Animals, etc.		\$40,264
Beef,	2,690 27,439	163 1,682	Bees (swarms of),	19	85
Pork,	1,350	1,682	Bulls,	12	307
	1,550	140	Calves,	51	4:30
Vegetables.		\$8,212	Dogs,	48	351
i eyetuotes.			Ducks,	31	28
Asparagus, b'ne	1's 4,347	350	Heifers,	106	1,275 4,390
Beans, bu. string and shell . bu.	87 86	167 100	Hens and chickens,	5,969	1,054
ourne and onen . Ott.			Hogs,		
Beet greens, bu.	18	13	Horses,	159	15,841

COUNTY OF BRISTOL. TOWN OF RAYNHAM — Concluded.

PRODUCTS AND PROPERTY.	Quantity	Value	PRODUCTS AND PROPERTY.	Quantity	Value
Immestic Animals, etc Con.			Aggregates.  Products.		\$116,533
Milch cows,	366	\$13,861	Animal products,		7,477
)xen	28	1,975	Clothing, needle-work, etc., .		350
Pigs	51	226	Dairy products,		34,863
Pigs	18	SO	Dairy products,		241
Steers	6	185	Greenhouse products,		150
Other animals,	-	176	Hothouse and hothed products,		60
			Liquors and beverages,		87:
	1		Nursery products,		5
Fruit Trees and Vines.		\$19,918	Poultry products		7,35
Frant Trees and Fines.	1	\$19,910	Wood products		18,492
	0.400	34.055	Wooden goods, Cereals, Fruits, berries, and nuts,		23
Apple,	3,439	14,075	Cereals,		1,63
Cherry,	12	61	Fruits, berries, and nuts, .		5,64
Chestnut,	6	12 17	Hay, straw, and fodder,		29,07
Crab-apple,	1 7		Hay, straw, and fodder, Meats and game,		1,98
lickory,	10	20	Vegetables,		8,24
Mulberry,	3	12	Property.		\$521,45
Peach,	881	1,635	170pi7iy.		
Pear,	648	1,877	Land,		260,49
lum,	45	112	Buildings,	· · ·	
mince.	134	90	Machines, implements, etc., . Domestic animals, etc., .		
shellbark,	14	46	Domestic animals, etc.,		40,26
Grape vines,	2,352	1,961	Fruit trees and vines,		19,91

## COUNTY OF BRISTOL. TOWN OF REHOBOTH.

Products.			Poultry Products.		\$29,500
Animal Products.		\$21,124	Eggs, doz.	96,533	21,855
Beeswax (sale), lbs.	5	1	fancy doz.	2	2
Calf skins	18	18	Feathers, lbs. Manure, hen and bird . bu.	129 6,713	21 1,834
Candles (sale), lbs.	12	1	Poultry dressed : chickens, lbs.	29,021	4,946
Hides,	6	13	Poultry, dressed : geese, . lbs.	100	18
Honey lbs.	360 3,432½	20,981	Poultry, dressed: turkeys, . lbs.	744	179
Manure, cords Pelts,	3	20,981	Poultry, dressed : other than		
Wool: other than merino		1	chickens, geese, and tur-	5.061	645
or Saxony, lbs.	110	24	keys, lbs.	9,051	043
Clothing, Needle-work, etc.		\$139	Wood Products.		\$21,558
Carpeting, rag (sale), . yds.	600	84	Ashes (sale), bu.	21	5
Crocheted goods (sale),	-	5	(use), bu.	3,164	872
Rugs (sale),	19	38	Charcoal (sale) bu.	38,165 2,200	4,252 86
Stockings (sale), pairs	20	12	Fence rails (sale,	2,226	359
			Firewood (sale) cords	2,406	8,377
Dairy Products.		\$70,932	(use), eords	2,029	5,676
Butter (sale), lbs.	12,502	3,923	Hoop poles (sale ,	14,600	57
(use), lbs.	8,413	2,404	Hop poles (sale) M ft.	6,540 35	49 242
Cheese (use),	302 68	36 72	Lumber (sale), M ft. (use), M ft.	80	614
Milk, gals.	491,927	64,497	Poies, telegraph	200	153
Idila, i i good	,		Posts, fence (sale),	4,107	645
Food Products.		\$3,548	(use),	535	84
Canned fruit (sale), lbs.	20	2	Railroad sleepers	194	87
(use), lbs.	2,980	760			40.000
Catsup (use), qts.	65	15	ll'ooden Goods.		\$2,029
Dried fruit (sale) lbs.	197	48	Axe handles (sale),	144	36
Ice, (use), lbs tons	270 978	24 2,269	(use),	6	_2
Pickles (use), bbls.	314	18	Baskets (sale),	100 120	75 10
\ megar (sale), gals.	1,984	315	Hammer handles (sale),	42,000	82
(use), gals.	518	97	Hoops (sale),	545,500	1,794
, , ,			Whipstocks (sale),	180	30
Greenhouse Products.	· ·	\$5			
Plants, flowering and other .	-	5	Other Products.		\$50 35
Hothouse and Hothed Products.		\$29	Evergreeu goods (sale), bu.	10	15
Cabbage plants,	10,900	24			
Tomato plants,	429	5	Cereals.	• •	\$9,732
Liquors and Beverages.		\$2,576	Barley, bu. Buckwheat, bu.	20	8 13
Cider (sale), gals.	12,398	1,078	Corn, Indian bu.	14,745	8,184
(use), gals.	16,518	1,491	рор	12112	148
Cider, boiled (use), gals.	8 2	5	Oats, bu.	$\frac{675}{1,402}$	331 1,048
Wine (use), gals.	1 2	1 2 1	Rye, bu.	1,400	1,040

COUNTY OF BRISTOL. TOWN OF REHOBOTH — Continued.

PRODUCTS AND PROPERTY.	Quantity	Value	PRODUCTS AND PROPERTY.	Quantity	Value
Fruits, Berries, and Nuts.		\$35,917	Land - Con.		
Apples, bu.	21,120	5,896	Uncultivated:		
Barberries, bu.	5	á	Permanent pasture, acres	6.255	505,004
Blackberries, qts.	1,388	126	Other unimproved, acres Unimprovable, acres	2,177	82,674
Blueberries, qts. Butternuts, bu.	718	50 4	Mines, quarries, pits, etc., acres	400	4,112
Cherries, bu.	7	16	mines, quarries, pits, etc., acres	*	
Citron, lbs.	1,400	54	Woodland:		
Crab-apples, bu.	8	8	Over 30 years' growth, . acres	1,820	32,565
Crauberlies, bbls.	139	700	Of 30 years or less, acres	6,655	96,600
currants, qts.	217	20	From seeds or transplanted		200
Gooseberries, qts Grapes, bu. /	177	140	seedlings, acres   Not classified, acres	3,381	51,180
lbs.	1,165	42	Trot classificity acres	0,051	
Huckleberries, qts.	14,647	1,137	Buildings.		\$400,901
Mangoes, bu.	5	2	Dwelling-houses,	869	264,175
Melons,	1,030	66	Barns,	872	122,195
Peaches, bu. Pears, bu.	1,457	1,190	Carriage-houses,	143	13,385
Plums, bu.	21,	4,1.50	Cider mills,		200
Quinces, bu.	51	15	Granaries	112	4.410
Raspherries,	794	93	Hen-houses,	62 1-1	1.045 1.045
Shellbacks, bu.	313	6	1ce-houses,	159	4.508
Strawberries, qts.	314,452	26,325	Sheds,	151	6.447
			Shops,	44	2,150
Hay, Straw, and Fodder.		\$62,346	Slaughter-houses,	4	300)
Hay, clover tons	10	153	Other buildings,	-	1,345
English tons	2,3054	41,014			
meadow tens	90614	9,109	Machines, Implements, etc.		\$18,504
millet tous	70 t <sub>e</sub>	815	Carts, wagons, harnesses, etc.,	_	54,781
salt tons	13	139	Cultivators,	271	540
not classified, tons Straw, tons	20 56	189 883	Feed cutters,	40	182
Fodder, barley tons	912		Harrows,	203	1,100
corn tons	682	3,491	Ilay entters,	57	2.0
dry tous	360%	3,034	Hay tedders,	14	420
oat tons	2031	2,610	Horse hoes,	114	1,754
rye tons	35	347	Implements,	11.7	5,55
Beets (for stock), bu.	180	48	Manure spreaders,	3	
Turnips (for stock,, bu.	1,620	414	Mowing machines,	108	25,000
16to 1		.50.051	Plows,	491	2,1,5
Meats and Game.		\$8,051	Seed sowers,	10	1 4
Beef, lbs.	6,350	445	Other machines	-	- 7 1
Mutton, lbs.	125	12	the die televido ata	i	\$100,223
Pork,	115,315	7,122	Domestic Animals, etc.		
Veal, , , lbs. Game, wild lbs.	4,680 55	454 18	Bees (swarms of),	117	. 179
danie, wid ibs.	,,,	15	Bulls,	140	1,186
Vegetables.		\$33,829	Calves,	9	345
	20	2	Dogs,	169	804
Asparagus, b'nch's Beans, bu.	23514	424	Ducks,	293	177
string and shell . bu.	184	168	Geese,	16	51
Beets, table bu.	326	196	Goats,	- 3	9
Cabbage, heads	86,435	3,177	Guinea fowls,	61	24
Carrots, bu.	230	44	Heifers,	183	3,503 11,977
Celery, b'nch's	120	10	Hens and chickens,	23,798	4,408
orn, green bu.	1,409	1,191	Horses,	478	35,315
Cucumbers, bu.	93 4,514	60 24	Lambs,	38	114
Lettuce, heads	150	4	Milch cows,	1,054	42,522
Duions, bu.	264	210	Oxen,	86	2,634
Parsnips, bu.	17	13	Pigeons,	88	13 882
Pease, bu.	79	74	Pigs,	258	9.52
green bu.	1,030	1,000	Sheep: other than merino or	43	154
Peppers, bu. Potatoes, bu.	33,162	$\frac{1}{19,128}$	Saxony,	15	665
Cotatoes, bu.	87,154	19,128	Turkeys,	80	152
Chubarb, Ibs.	1,095	1,101	1	1	
equashes, lbs.	61,297	685	Fruit Trees and Vines.		\$15,052
l'omatoes, bu.	407	214	1	7,720	11,116
Turnips, table bu.	3,769	1,567	Apple,	16	16
Not classified,	-	4,483	Cherry,	84	153
			Chestnut,	9	26
Property.			Crab-apple,	23	50 9
rroberny.			Hickory,	9 5	3
Land. acres	26,3463	\$519,762	Mulberry,	539	173
Cultivated:	,	- /	Peach,	1,959	2,957
Hay (used for), acres	4,299 %	159,704	Pear,	47	56
Principal crops (used for), acres	1.298 5/1	56,598	Quince,	111	84
				10	10
	1134	611	Shellbark,		
Market gardens,	1,298 % 1134 10234 324	$\begin{array}{c} 611 \\ 5,612 \\ 10,574 \end{array}$	Walnut,	305	1 333

# COUNTY OF BRISTOL. TOWN OF REHOBOTH — Concluded.

PRODUCTS AND PROPERTY.	Quantit	y Value	PRODUCTS AND PROPERTY. Quantity Value
Aggregates.			Aggregates - Con.
Products.		\$301,365	Products — Con.
Animal products, Ciothing, needle-work, etc., Dairy products, Food products, Greenhouse products,		159 70,932 3,548 5	Fruits, berries, and nuts,       \$35,91         Hay, straw, and fodder,       62,34         Meats and game,       8,05         Vegetables,       33,82
Hothouse and hothed products, Liquors and beverages, .			Property. \$1,116,74
Poultry products,	· · ·	29,500 21,558 2,029	Land.         519.76           Buildings.         423,90           Machines, implements, etc.,         48,80           Domestic animals, etc.,         109.22           Fruit trees and vines.         15,05

## County of Bristol. Town of Seekonk.

Products.			Wood Products - C	on.		
Animal Products.		\$14,194	Posts, fence (sale), . (u-e), .		2,820	\$524 108
Calf skins,	12		Railroad sleepers, .		1,040	475
Hides,	12 29 175	105 44	Other Products			\$118
Middline, cords	2,069	14,021	Evergreen goods (sale).		-	30
Honey, lbs. Manage, cords Polys. Wool; other than merino	1	2 .	Hotbed mats (sale), (use),		10	8 4
or Saxony, 1bs.	25	8	<ul> <li>Roots and herbs, medicina</li> </ul>	u)	4	± 21
Dairy Products.		\$08,080	and aromatic Seeds, garden, field, an	d	_	
Butter (sale),	4,559 4,685	1,578 1,223	flower Soft soap (use),	. 108.	70 1	50 5
Cream	126	136	Cereals.			\$7,842
				. bu.	16	
Food Products.  Canned fruit (use), ths. Cats in (use), qts. Dried fruit (use), bs. lee, tons I'i kles (use), bbls. Vinegar sale, gals. (use), cals.		\$2,435	Corn, Indian	. 91.	8,864 976½	5,931 1.022
Canned fruit (use), 'bs.	2,122	312	Oats. Pop : : :	. bu.	281	
Dried fruit (use), bs.	115	14	Ry2,	. bu.	97432	750
Ice, tons	1,610	1,405	Fruits, Berries, and .	Nuts.		\$12,448
Vinegar sale), gals.	2,007	343	Apples,	. hu.	11,226	3,036
(use),	1,619	0.10	Blac.herries,	. Dn.	250	1 25
Greenhouse Products.		\$485	Blueberries,	. qts.	5.142	50
Plants, flowering and other .		435	Butternuts,	. bu.	4 3	4 7
			Citron	. Ibs.	1,000 10	12 13 593
Hothouse and Hothed Products.		\$1,229	Crab-apples, Cranberries,	. hu.	10 133	13 593
Cabbage plants,	230,500		Currents	. 018.	808	7.0
Tomato plants,	58,750	608	Grapes,	lbs.	139 6,795	243 150
Liquors and Beverages.		\$1,970	Huckleberries,	. qts.	3,064	286
Cider (sale), gals.	5.211	\$1,872 582	Mangoes,	. bu.	135	27 1,059
(use , gals.			l'eaches,	. bu.	15,917 5	Ś
Perry use,, gals.	80	10		. bu.	1,0621 <sub>2</sub> 13	280 27
Nursery Products.		\$25	Quinces,	. bu.	316	13
Vines,	50	25	Raspberries,	. qts.	2,019	388 10
Paultra Products.		\$14,297	Strawberries,	. qte.	69,376	6,136
Eggs, doz.	42,117		Thimbleberries,	. 418.	40	10
Feathers	90	8	Hay, Straw, and Foo	lder.		
Manure, hen and bird . bu. Poultry, dressed: chickens, lbs.	2,788 15,935	1,059 3,154	Hay, clover	. tons	19.12	$\frac{269}{32,453}$
Poultry, dressed : other than	10,000	, ,,,,,,	English meadow	. tons	1,630 445 <sup>1</sup> 4	5 247
chickens, geese, and tur- keys, lbs.	1,728	176	millet	. tous	111 211 <sub>4</sub>	1,849 260
				. tons	33	349
Wood Products.		\$11,104	Ctuore	. tens	33 85 9121	1,212
Ashes (sale), bu. (use), bu.	1,455	413	Fodder, barley corn	. tons	930	7,147
Fence rails (use),	25	6,381	dry	. tons	25 220	196 2,945
Firewood (sale), cords (use), cords	1,360 758	2.797	rve	. tons	7714	654
Lumber (sale), M ft.	1/2	15	Roots (for stock)	. bu.	1,111 945	212 200
(use), M ft.	19	387	Turnips (for stock),	. 011.	945	200

COUNTY OF BRISTOL. TOWN OF SEEKONK - Concluded.

PRODUCTS AND PROPER	RTY.	Quantity	Value	PRODUCTS AND PROPERTY.	Quantity	Vidue
Meats and Game.			\$6,241	Machines, Implements, etc Con.	1	
Beef,	lbs.	15,499	975	Harrows,	125	\$1,05
Mutton	lbs.	3,958	542	Hay entters.	64	4.
Pork,	lbs.	71,145	4,393	Hay tedders	1 21	. 61
Yeal,	lbs.	3,575	531	Horse hoes,	54	
				Horse rakes,	71	1.5
Vegetables.			\$45,158	Implements,	1 -	21.10
				Manure spreaders,	4	- 2
	b'nch's			Mowing machine-,	65	2.1
seaue,	bu.	266	454		311	1.6
string and shell .	liu.	1,518	1,156	Plows,	26	1.
Beet greens,	bu.	384	129	Other machines,	-	3
Beets, table	bu heads	1,934 155,895	1,450			
'abl age,	bu.	1,532	7,121 310	Domestic Animals, etc.		201,9
arrots,	heads	1,552	310		38	2
aumnower,	b'nch's	3,225	214	Bees (swarms of),	11	4
elery	bu.	12,156	6 901	Calves	81	4
orn, green	bu.	12,150 SI	6,321 70	Carres.	31	
ucumbers	. bu. /	26,855	203	Colts,	93	. 5. 2,9
Dandelions	. bu.	20,757	8	Ducks.	£0	
Dandelions Lettuce,	heads	1,750	48	Goats	1 4	
	bu	176	100	Guinea fowls.	1 64	
	bu.	5.3	50	Heifers,	05	2,2
	bu.	55	55	Hens and chickens,	10,907	5.6
Pease,	bu.	2,02513	2,241	Hogs.	15,501	2,5
eppers,	bu.	1.1	20	Horses,	259	17,6
otatoes,	bu.	25,568	15,585	Mileh cows	692	26,6
Potatoes,	lbs.	96,200	491	Ozen,	25	1.5
Radishes	b'nch's	150	4	Pigeons,	1 80	
Rhubarb,	Ibs.	11,733	212	Pigs	155	-
pinach,	ten.	1,418	418	Turkeys,	1 1	7
quashes,	los.	104,100	1,017	Other animals,	_	1
Comatoes,	bu.	8.162	1,801			
Curnips, table	bu.	6,001	2,769	Fruit Trees and Vines.	1.	\$22,4
Not classified,		-	953			
, , , , , , , , , , , , , , , , , , , ,				Apple,	5,410	12,9
Property.				Butternut	149	. 2
Land.	acres	10,954%	\$498,097	Chestnut,	2	
Land. Cultivated:				Chestnut,	34	
Land. Cultivated: Hav used for),	acres	9.0511		Chesthut, Crab-apple, Hickory,	34 2	
Land. Cultivated: Hay tused for), Principal crops (used for),	acres acres	2,05118		Chestnut, Crab-apple, Hickory, Mulberry,	34 2 5	
Land. Cultivated: Hay used for), Principal crops (used for), Mark t mardens.	acres acres	2,0511 <sub>8</sub> 8162 2001	163,211 72,775	Chestnut, Crab-apple, Hickory, Mulberry, Peach.	34 2 5 899	7
Land. Cultivated: Hay (used for), Principal crops (used for), Jarkot trandens.	acres acres acres	2,05118 81678 20018	163,211 72,705 22,103 40	Chestnut, Crab-apple, Hickory, Mulberry, Peach.	34 2 5 899 1,719	7 5,0
Land. Cultivated: Isy (used for), Principal crops (used for), Mark t gardens. Unseries, Drehards.	acres acres acres acres acres	2,051 <sup>1</sup> <sub>8</sub> S 67, 200 <sup>1</sup> <sub>6</sub>	163,211 72,705 22,103 40 10,004	Chestint, Crab-apple, Hickory, Mulberry, Peach, Pear, Pium.	2 34 2 5 899 1,719 128	7 5,0 0
Land. Cultivated: Hay (used for), Principal crops (used for), Mark t gardens. Surseries, Orchards. Other cultivated,	acres acres acres	2,05118 81678 20018	163,211 72,7°5 22,103 40 10,004	Chestiut, Crab-apple, Hickory, Mulberry, Peach, Pear, Pium, Quince,	34 2 5 800 1,710 128 0.6	7. 5.0.
Land. Cultivated: Hay used for), Principal crops (used for), Mark t garden. Nurseries. Orchards. Other cultivated, Unputtivated:	acres acres acres acres acres acres	2,051 18 8167, 2001; 1061, 3703,	163,211 72,7°5 22,103 40 10,004 20,407	Chestiut, Crab-apple, Hickory, Mulberry, Peach Pear, Pinn. Quince, Shellbark,	2 34 2 5 800 1,710 128 7.6	
Land. Cultivated: Hay (used for), Principal crops (used for), Mark t gardens. Nurseries, Dreinrds. Ungultivated, Ungultivated. Permanent pasture.	acres acres acres acres acres acres acres acres	2,05118 81678 20018 1061 37048	163,211 72,775 22,103 40 10,904 20,407	Chesthut, Crab-apple, Hickory, Mulberry, Peach, Pear, Plum, Quince, Shellbark, Walnett,	34 2 5 800 1,719 128 7.5 9	7 5,0 2 2
Land. Cultivated: Hay used for), Principal crops (used for), Jark t gardens. Surseries, Prehards. Other cultivated, Unpultivated: Command passure.	acres acres acres acres acres acres	2,05118 81678 20018 1061 37048	163,211 72,775 22,103 40 10,904 20,407	Chestiut, Crab-apple, Hickory, Mulberry, Peach Pear, Pinn. Quince, Shellbark,	2 34 2 5 800 1,710 128 7.6	7 5,0 0
Land. Cultivated: Hay used for), Principal crops (used for), Jark t gardens. Surseries, Prehards. Other cultivated, Unpultivated: Command passure.	acres acres acres acres acres acres acres acres	2,051 18 8167, 2001; 1061, 3703,	163,211 72,775 22,103 40 10,904 20,407	Chesthut, Crab-apple, Hickory, Mulberry, Peach, Pear, Plum, Quince, Shellbark, Walnett,	34 2 5 800 1,719 128 7.5 9	5,0 2 2
Land. Cultivated: Any used for), Principal crops (used for), Mark t gardens. Virseries, Ordands, Other cultivated, Unsultivated: Permanent pasture, Other unimproved, Limprovable.	acres acres acres acres acres acres acres acres acres	2,05118 81678 20018 1061 37048	163,211 72,775 22,103 40 10,904 20,407	Chestiut, Crab-apple, Hickory, Mulberry, Peach, Pear, Pium, Quince, Shellbark, Walnet, Grape vines,	34 2 5 800 1,719 128 7.5 9	5,0 2 2
Land. Cultivated: Tay used for), Thicipal crops (used for), Taket gardens. Tarket gardens. Thicipal crops (used for), Tarket gardens. Thicipal crops (used for), Thicipal crops (used f	acres acres acres acres acres acres acres acres acres acres	2,051 s \$165, 200 s 1661, 370 s 1,545 s 1,410 s 100 s	163,211 72,775 22,103 40 10,404 20,407 153,54 82,078 1,320	Chestinut, Crab-apple, Hickory, Mulberry, Peach, Pear, Pinn, Quince, Shellbark, Walnet, Grape vines,  Aggregates.	34 2 5 800 1,719 128 7.5 9	5,0 2,8
Land. Cultivated: Iny used for), rincipal crops (used for), fark t gardens urseries, retherds. ther cultivated, Cunultivated; cernament pasture, ther cultivated, Inimprovable. Woodland: Duen's growth.	acres acres acres acres acres acres acres acres acres acres acres	2,05118 S 67, 20018 1061 3705, 1,54514 1,41014 40114 2,2161	163,211 72,775 22,103 40 10,404 20,407 153,54 82,078 1,320	Chestiut, Crab-apple, Hickory, Mulierry, Peach Pear, Pium. Quince, Shellbark, Walnet, Grape vines,  Aggregates. Products.	34 2 5 800 1,719 128 7.5 9	5,0 2 2,8
Land. Cultivated: Inv used for), Principal crops (used for), Ark t gurdens. Unrecries. Prelards. Unsultivated. Uns	acres acres acres acres acres acres acres acres acres acres acres acres	2,05118 S 67, 20018 1061 3705, 1,54514 1,41014 40114 2,2161	163,211 72,775 22,103 40 10,404 20,407 (53,54 82,218 1,320 22,055 53,800	Chesthut, Crab-apple, Hickory, Mulberry, Peach, Pear, Pium, Quince, Shellbark, Walnet, Grape vines,  Aggregates.  Products.	34 2 5 800 1,719 128 7.5 9	2 <sub>1</sub> 8 2 <sub>2</sub> 8 \$22×,5
Land. Cultivated: Inv used for), Principal crops (used for), dark t gardens turseries, prehards, Other cultivated, Cunultivated; ermanent pasture, Other unimproved, Improvable. Woodland: Over 00 years' growth, 1120 years or less.	acres acres acres acres acres acres acres acres acres acres acres	2,051 s \$165, 200 s 1661, 370 s 1,545 s 1,410 s 100 s	163,211 72,775 22,103 40 10,404 20,407 753,54 32,218 1,520 22,655 53,800 34,440	Chestiut, Crab-apple, Hickory, Mulberry, Peach, Pear, Pium, Quince, Shellbark, Walnet, Grape vines,  Aggregates.  Products, Dairy products,	34 2 5 800 1,719 128 7.5 9	2 <sub>1</sub> 8 \$205,5 18.7 55,7
Land. Cultivated: Inv used for), Principal crops (used for), dark t gardens turseries, prehards, Other cultivated, Cunultivated; ermanent pasture, Other unimproved, Improvable. Woodland: Over 00 years' growth, 1120 years or less.	acres acres acres acres acres acres acres acres acres acres acres acres	2,05118 S 67, 20018 1061 3705, 1,54514 1,41014 40114 2,2161	163,211 72,775 22,103 40 10,404 20,407 (53,54 82,218 1,320 22,055 53,800	Chestiut, Crab-apple, Hickory, Mulberry, Peach, Pear, Plum. Quince, Shellbark, Walnet, Grape vines,  Aggregates.  Products. Animal products, Party products, Party products, Peach are vines.	34 2 5 800 1,719 128 7.5 9	\$225,5 \$225,5 183 544
Land. Cultivated: Iny used for), Principal crops (used for), Interpolation (used for), Interpola	acres acres acres acres acres acres acres acres acres acres acres acres	2,051 18 S 67, 200 18 1661 27,051 18 1661 17,055 17,055 17,001 4 17,001 4 401 12 2,2 101 17,0 12	163,211 72,775 22,103 40 10,004 20,407 75,654 32,278 1,320 22,655 53,730 34,440 \$075,702	Chesthut, Crab-apple, Hickory, Mulberry, Peach, Pear, Pinn, Quince, Shellbark, Walnet, Grape vines,  Aggregates.  Products, Dairy products, Food products, Grapeducts,	34 2 5 800 1,719 128 7.5 9	\$2.5 \$22.5 \$22.5 \$22.5 \$54.6 \$4.6
Land. Cultivated: Iny Jused for), Principal crops (used for), Iny Jused for), Inviseries, Prelands. Unrectivated: Permanent pasture, Under cultivated, Limprovable. Woodland: Over 50 years' growth, If 10 years or less. Sot classified,  Entitlings. Dwelling-houses.	acres acres acres acres acres acres acres acres acres acres acres acres	2,051 kg C C C C C C C C C C C C C C C C C C	163,211 72,775 22,103 40 10,404 20,407 753,54 82,278 1,320 22,655 53,859 34,440 \$275,702	Chestiut, Crab-apple, Hickory, Mulicrry, Peach, Pear, Pinm. Quince, Shelbark, Walnet, Grape vines,  Augregates.  Products, Dairy products, Groundouse and factord products, Hethouse products, Hethouse and factord products,	34 2 5 800 1,719 128 7.5 9	\$2.5 \$22.5 \$22.5 \$22.5 \$54.6 \$4.6
Land.  Cultivated: Iny used for), Principal crops (used for), Interpolation of the control of the cultivated of the cultivated.  Unsultivated: Cusultivated:	acres acres acres acres acres acres acres acres acres acres acres acres	2,051	163,211 72,775 22,103 22,103 10,004 20,407 752,547 752,547 22,655 53,850 34,440 8075,752 220,555 1,525	Chesthut, Crab-apple, Hickory, Mulberry, Peach, Pear, Poun, Quince, Shellbark, Walnet, Grape vines,  Aggregates.  Products, Dairy products, Food products, Greenhouse preducts, Hethouse and hotbod products, Liamors and beveraces.	34 2 5 800 1,719 128 7 5 9	\$25.5 \$22.5 \$22.5 \$22.5 \$24.5 \$24.6
Land.  Cultivated: Iny used for), Principal crops (used for), Arks t gardens. urseries. Prelards. Urselfivated. Ur	acres acres acres acres acres acres acres acres acres acres acres acres	2,051 t <sub>0</sub> 8° 6°, 200 t <sub>8</sub> 200 t <sub>8</sub> 200 t <sub>8</sub> 1061 370 t <sub>9</sub> 1,845 t <sub>4</sub> 1,410 t <sub>4</sub> 100 t <sub>4</sub> 401 t <sub>5</sub> 2,2 9 t <sub>7</sub> 1,612 1,615 75	160,211 72,705 22,103 10,404 20,407 753,54 32,25 50,800 34,440 8075,702 220,55 50,800 1,60,55 20,000	Chestiut, Crab-apple, Hickory, Mulierry, Peach, Pear, Pinm. Quince, Shelbark, Walnet, Grape vines,  Augregates.  Products, Dairy products, Greenhouse products, Hedrouse and hothed products, Liquers and beverages.  Virsew products, Virsew products, Street virsules, Virsew products, Street virsules, Virsew products, Street virsules, Virsew products, Street virsules, Street virsul	34 2 5 800 1,719 128 7 5 9	\$200,5 5,0 2 2,8 2,8 11.3 55,0 2,4 1,0 1,0
Land.  Cultivated: Iny jused for), rincipal crops (used for), farks t gardens, urrearies, prelands, ther entitivated, Ununtivated; termanent pasture, ther uninproved, Inimprovable. Woodland: Woodland: Wort 10 years' growth, of 10 years or less. Yot classified,  Entitlings. Dwelling-houses, farriage-houses, ider mills.	acres acres acres acres acres acres acres acres acres acres acres acres	2,051 to 8° 65°, 200 to 8° 65°, 200 to 105°, 370 to 105°, 370 to 100°, 4 to 1	163,211 72,775 22,103 10,404 20,407 755,54 82,54 82,54 1,321 22,055 56,820 34,440 220,55 1,522 1,523 1	Chestiut, Crab-apple, Hickory, Mulberry, Peach, Pear, Pium. Quince, Shellbark, Walnet, Grape vines,  Animal products, Dairy products, Food products, Greenhouse products, Hathouse and hothed products. Liquors and beverares Nursery products Poultry products	34 2 5 800 1,719 128 7 5 9	\$200,5 \$200,5 \$200,5 \$40,4 \$1,0
Land.  Cultivated: Iny used for), Principal crops (used for), Inscipal crop	acres acres acres acres acres acres acres acres acres acres acres acres	2,051 t <sub>8</sub> 8° 6°, 200 t <sub>8</sub> 8° 6°, 200 t <sub>8</sub> 1061 t <sub>8</sub> 1061 t <sub>8</sub> 1061 t <sub>1</sub> 1100 t <sub>4</sub> 1,410°, 401 t <sub>8</sub> 2,2 6°, 1,60° 2,5 6°, 215 7°, 8 215 7°, 8 68	163,211 72,705 22,103 10,404 20,407 750,407 1,521 22,655 53,850 34,440 2075,752 29,050 1,050 2,050 3,050 3,050 3,050 3,050 3,050	Chesthut, Crab-apple, Hickory, Mulberry, Peach, Pear, Pour, Pour, Pour, Walnet, Grape vines,  Aggregates.  Products, Dairy products, Food products, Greenhouse prefucts, Hethouse and hotbod products. Liquors and beverages. Nursery products, Poultry products, Poultry products, Wood products Wood products.	34 2 5 800 1,719 128 7 5 9	\$228,5 \$228,5 113,3 58,6 2,4 1,0 11,1
Land.  Cultivated: Iny Jused for), Principal crops (used for), Interpolated crops (used for), Interpolated crops (used for), Interpolated crops There unitivated, Limitivated; Permanent pasture, there uninproved, Inimprovable. Woodland: Woodland: Wors To years or less. You classified,  Entildings. Dwelling-houses. Interpolated crops Treenhouses, Treenhouses,	acres acres acres acres acres acres acres acres acres acres acres acres	2,051 to 8 of 6 control of 6 co	160,211 72,775 22,105 40 10,404 20,407 150,45 432,278 1,02) 22,055 50,800 34,440 8975,752 99,050 1,050 3,500	Chestiut, Crab-apple, Hickory, Multerry, Peach, Pear, Pina. Quince, Shelbark, Walnet, Grape vines,  Animal products, Liquors and better developments, Liquors and beverages, Nar-cry products, Poultry products, Greenhouse products, Liquors and beverages, Nar-cry products, Vool products, Wool products, Other products, Other products, Other products, Other products, Other products, Other products,	34 2 5 800 1,719 128 7 5 9	\$250,5 14.0 55,6 2,4 1,0 14.0 11.1
Land.  Cultivated: lay used for), rincipal crops (used for), larks transless, relands, ther cultivated, Unantivated, termment pasture, ther uninproved, nimprovable. Woodland: wer 50 years' growth, of 50 years or less. lot classified, Entitletings, larringe-houses, larringe-houses, lider mills, rimentes, rimentes, transless, less,  acres acres acres acres acres acres acres acres acres acres acres acres	2,051 t <sub>8</sub> 8° 6°, 200 t <sub>8</sub> 8° 6°, 200 t <sub>8</sub> 1061 t <sub>8</sub> 1061 t <sub>8</sub> 170 t <sub>8</sub> 1,410°, 4,10°, 4,10°, 4,10°, 1,0°, 2,2° 6°, 1,0°, 2° 5°, 68 5°, 10°	160,211 72,755 22,103 10,004 20,407 750,407 750,407 1,020 22,055 53,800 34,440 22,055 1,050 1,050 1,050 1,050 2,400 1,515	Chestiut, Crab-apple, Hickory, Mulberry, Peach, Pear, Pium. Quince, Shellbark, Walnet, Grape vines,  Aggregates.  Products.  Animal products, Pood products, Food products, Hethouse and hotted products, Liquers and beverares. Xirsery products, Poultry products, Poultry products, Other products, Other products, Other products, Other products, Other products, Other products, Other products, Other products, Other products,	34 2 5 800 1,719 128 7 5 9	\$225,5 14.3 5,0 2,2 2,8 2,4 1,0 1,0 14.4 11,3 1	
Land.  Cultivated: Iny jused for), rincipal crops (used for), farks t gardens. urseries, richards. ther entityated, Ununtivated; termanent pasture, ther uninproved, Inimprovable. Woodland: Over 10 years or less. Yot classified, Entitlings. Dwelling-houses. Barriage-houses. Ider mills. Franaries,	acres acres acres acres acres acres acres acres acres acres acres acres	2,051 t <sub>0</sub>	160,211 72,755 22,103 10,004 20,407 750,407 750,407 1,020 22,055 53,800 34,440 22,055 1,050 1,050 1,050 1,050 2,400 1,515	Chestaut, Crab-apple, Hickory, Mulberry, Peach Pear, Pinm. Quince, Shelbark, Walnet, Grape vines,  Augregates.  Products, Lajures and beverages, Liques and beverages, Nursery products, Poultry products, Liques and beverages, Nursery products, Poultry products, Poultry products, Other products, Other products, Other products, Ceteds, Fraits, berries, and nuts,	2 34 4 25 5 850 1,710 1 02 6 1,000	\$228,5 \$228,5 \$18.7 \$5.6 \$1.0 \$1.0 \$1.7 \$1.7 \$1.7 \$1.7 \$1.7 \$1.7 \$1.7 \$1.7
Land.  Cultivated: Iny used for), Principal crops (used for), Iark t gardens urseries, Principal crops (used for), Iark t gardens urseries, Principal Unultivated, Unultivated, Unultivated; Permanent pasture, ther unimproved, Inimprovable, Woodland: Woodland: Wore 10 years' growth, If it years or less, Vot classified,  Buildings, Owelling-houses, Iarriage-houses, Iarriage-houses, Irriamries, Irreamhouses, Irreamhouses, Irreamhouses, Irreamhouses, Internation, Irreamhouses, Irreamhouses, Internation, Irreamhouses, Internation, Irreamhouses, Irreamhouses, Irreamhouses, Internation, Irreamhouses, Irre	acres acres acres acres acres acres acres acres acres acres acres acres	2,051 kg S 6 5, 200 kg S 6 5, 200 kg S 6 5, 200 kg S 7 6 5, 200 kg S 7 8 6 6 8 6 5 10 195 977	160,211 72,775 22,100 10,404 20,407 750,407 750,407 1,020 22,055 50,800 34,440 8975,750 1,0,50 1,	Chestaut, Crab-apple, Hickory, Mulberry, Peach, Pear, Plum, Quince, Shellbark, Walnet, Grape vines,  Aggregates, Products, Poof products, Food products, Greenhouse products, Hethouse and forbed products, Liquors and beverares, Nursery products, Poultry products Wood products, Other products, Fully products Wood products, Hothouse and folder, Ceredas, Fruits, berries, and nots, Hav, straw, and folder,	34 2 5 800 1,719 128 7 5 9	\$200,5 \$200,5 \$200,5 \$50,6 \$2,6 \$1,0 \$11,1 \$7,5 \$12,4 \$50,6
Land.  Cultivated: Iny jused for), Principal crops (used for), Arks t gardens investres, Prehards, Other cultivated. Cunditivated: Cunnitivated: Cunnitivated: Cunnitivated. Cunnitivate	acres acres acres acres acres acres acres acres acres acres acres acres	2,051 % S 6°, 200	160,211 72,755 22,103 10,404 20,407 750,407 750,407 1,321 22,055 53,850 34,440 2,575 220,055 1,550 1,5	Chestaut, Crabapple, Hickory, Mulberry, Peach Pear, Pinm. Quince, Shellbark, Walnut, Grape vines,  Aggregates.  Products.  Animal products, Pood products, Food products, Grape house and bothed products, Liquers and beverares. Nursery products, Poultry products, Poultry products, Other products, Other products, Cereis, Priits, berries, and nuts, Hay, straw, and fodder, Meats and Izame,	2 34 4 25 5 850 1,710 1 02 6 1,000	\$225,5 14.0 14.0 11.3 12.4 50.6 6.2
Land.  Cultivated: Iny used for), rincipal crops (used for), dark t gardens. Urreries, Drehards. Urreries, Dither entitivated, Unpultivated; ermanent pasture, ther unimproved, Inimprovable. Woodland: Over 50 years' growth, of 50 years or less. Sot classified, Entitling-houses. Barris, Jarriage-houses. Jarriage-houses-houses. Jarriage-houses-houses-houses-houses-houses-houses-houses-houses-houses-house-houses-house-houses-house-hou	acres acres acres acres acres acres acres acres acres acres acres acres	2,051 to 8 to 6 to 7 to 7 to 7 to 7 to 7 to 7 to 7	160,211 72,775 22,100 10,004 20,407 (56,54 32,278 1,02) 22,055 53,800 34,440 290,050 1,050 3,800	Chestaut, Crab-apple, Hickory, Mulberry, Peach, Pear, Plum, Quince, Shellbark, Walnet, Grape vines,  Aggregates, Products, Poof products, Food products, Greenhouse products, Hethouse and forbed products, Liquors and beverares, Nursery products, Poultry products Wood products, Other products, Fully products Wood products, Hothouse and folder, Ceredas, Fruits, berries, and nots, Hav, straw, and folder,	2 34 4 25 5 850 1,710 1 02 6 1,000	\$225,5 14.0 14.0 11.3 12.4 50.6 6.2
Land.  Cultivated: Iny used for), Principal crops (used for), Interpolated to guident for), Interpolated to guident for), Interpolated to guident for Interpolated to guid	acres acres acres acres acres acres acres acres acres acres acres acres	2,051 % S 6°, 200	160,211 72,705 22,103 10,904 20,407 75,44 82,54 1,02) 22,055 53,890 34,440 \$075,702 270,955 1,005 1,005 2,400 1,515 8,500 7,470 2,602 605 805 805 805 805 805 805 805 8	Chesthut, Crab-apple, Hickory, Mulberry, Peach, Pear, Pium. Quince, Shellbark, Walnet, Grape vines,  Aggregates.  Products.  Animal products, Pood products, Food products, Hethouse and hotted products. Liquers and beverares. Xirsery products. Poultry products. Voiler products. Finits, berries, and nuts, Hay, straw, and fodder, Meats and fame. Vegetables,	2 34 4 25 5 850 1,710 1 02 6 1,000	\$225,55 14.0 14.0 14.0 14.0 14.0 15.3 16.3 16.3 16.4 16.4 16.4 16.4 16.4 16.4 16.4 16.4
Land.  Cultivated: Iny used for), Principal crops (used for), Interpolated to guident for), Interpolated to guident for), Interpolated to guident for Interpolated to guid	acres acres acres acres acres acres acres acres acres acres acres acres	2,051 to 8 to 6 to 7 to 7 to 7 to 7 to 7 to 7 to 7	160,211 72,775 22,100 10,004 20,407 (56,54 32,278 1,02) 22,055 53,800 34,440 290,050 1,050 3,800	Chestaut, Crabapple, Hickory, Mulierry, Peach Pear, Pinm. Quince, Shelbark, Walnet, Grape vines,  Augregates. Products. Animal products, bairy products, food products, Greenhouse products. Liquers and beverares. Nursery products, Poultry products, Poultry products, Poultry products, Cereals. Fruits, berries, and nuts, Hay, straw, and fodder, Meats an I game, Vegetables,  Property.	2 34 4 25 5 850 1,710 1 02 6 1,000	\$22 \$50 \$50 \$50 \$11.0 \$11.1 \$50.0 \$50.0 \$45.1 \$50.0 \$5
Land.  Cultivated: Iny used for), Principal crops (used for), Inchipal crops (used for), Inimprovable, Woodland: Woodland: Woodland: Worr 10 years' growth, If 10 years or less, Yot classified, Duildings, Owelling houses, Inringe houses, Inringe houses, Inringe houses, Inringe houses, Inchipal crops (used for), Inchip	acres acres acres acres acres acres acres acres acres acres acres acres acres	2,051 to 8 to 6 to 7 to 7 to 7 to 7 to 7 to 7 to 7	160,211 72,775 22,103 20,407 75,44 82,275 1,02) 22,055 50,800 34,440 8015,750 1,05	Chestaut, Crab-apple, Hickory, Mulberry, Peach, Pear, Pinn. Quince, Shellbark, Walnot, Grape vines,  Animal products, Dairy products, Food products, Greenhouse products, Hothouse and fiothed products. Liquors and beverares. Nursery products, Poultry products, Wood products, Other products, Cereals, Fraits, berries, and nuts, Hay, straw, and fodder, Meas an I game, Vegetables,  Property. Land.	2 34 4 25 5 850 1,710 1 02 6 1,000	\$200 \$500 \$500 \$11.0 \$11.1 \$50.00 \$45.1 \$50.00 \$45.00 \$50.
Land. Cultivated: Any used for), Principal crops (used for), Ark it gardens. Mirseries. Other cultivated. Curnitivated. Curnitivated. Curnitivated. Curnitivated. Curnitivated. Woodland: Woodland: Diver Do years' growth, Diver Do years' growth, Diver Do years' growth, Diver Do years' growth, Cover Do years' growth, Diver Do years' growth, Diver Do years' growth, Diver Diversified, Frankling-houses. Sarris. Carriage-houses. Carriage-houses. Charles. Frankling-houses, Out dildings, Sheds. Shops, tor, houses, Win I mills. Other buildings. Machines, Implements	acres acres	2,051 to 8 to 6 to 100	160,211 72,705 22,103 10,404 20,407 (55,44 32,27 1,02) 22,055 53,800 34,440 \$075,702 270,050 1,515 8,500 1,515 8,500 1,515 8,500 1,515 8,500 9	Chestaut, Crab-apple, Hickory, Mulberry, Peach, Pear, Pinn. Quince, Shellbark, Walnot, Grape vines,  Animal products, Dairy products, Food products, Greenhouse products, Hothouse and fiothed products. Liquors and beverares. Nursery products, Poultry products, Wood products, Other products, Cereals, Fraits, berries, and nuts, Hay, straw, and fodder, Meas an I game, Vegetables,  Property. Land.	2 34 22 5 5 5 5 5 5 5 5 5 5 5 5 5 5 5 5 5 5	\$200 \$500 \$500 \$11.0 \$11.1 \$50.00 \$45.1 \$50.00 \$45.00 \$50.
Land. Cultivated: Hay Jused for). Principal crops (used for). Mark t gardens. Surseries. Drinards. Duther cultivated. Permanent pasture, Other uninproved, Lnimprovable. Woodland: Over 50 years' growth, Of 50 years or less. Not classified, Entitleting. Dwelling-houses. Sarria. Carriage chouses. Cider mill. Framaries. Free houses, Cechouses, Continuing. Shels. Shops. Storn houses, Win I mills. Other buildings.  Machines, Implements Carts, wazons, harnesses, Carts, wazons, harnesses,	acres acres	2,051 to 8 of 6 of 7 of 7 of 7 of 7 of 7 of 7 of 7	160,211 72,775 22,100 10,004 20,407 (50,407 40,407	Chestaut, Crab-apple, Hickory, Mulberry, Peach, Pear, Pina. Quince, Shelbark, Walnet, Grape vines,  Aggregates.  Products. Animal products, Food products, Grandhouse products, Hethouse and forthed products. Liquors and beverages. Nursery products, Vone products, Ceredis, Fruits, berries, and nots, Hay, straw, and fodder, Meats an I game, Vegetables,  Property. Land, Buildings, Machines, haplements, etc.	2 34 4 25 5 850 1,710 1 02 6 1,000	\$28.55 \$22.55 \$22.55 \$2.4 \$1.0 \$2.4 \$1.5 \$1.5 \$2.6 \$2.6 \$2.6 \$2.6 \$2.6 \$2.6 \$2.6 \$2.6
Land. Cultivated: Hay used for). Principal crops (used for). Mark it gardens. Nurseries. Dither cultivated. Cunnitivated. Cermanent pasture. Other unimproved. Limingrovable. Woodland: Over 50 years' growth, Of 50 years or less. Not classified. Duildings. Daviling-houses. Barns. Larriage-houses. Lider nills. Frankries. Frankries. Frankries. Frankries. Shops. Lother buildings. Other buildings. Dither buildings.	acres acres	2,051 to 8 to 6 to 100	160,211 72,705 22,103 10,404 20,407 753,40 22,655 53,800 34,440 \$075,702 270,650 1 56,850 1 56,850 2,400 1,515 8,550 1,515 8,550 1,515 8,550 1,515 8,550 1,515 8,550 1,515 8,550 8,500 8,5	Chestaut, Crab-apple, Hickory, Mulberry, Peach, Pear, Pinn. Quince, Shellbark, Walnot, Grape vines,  Animal products, Dairy products, Food products, Greenhouse products, Hothouse and fiothed products. Liquors and beverares. Nursery products, Poultry products, Wood products, Other products, Cereals, Fraits, berries, and nuts, Hay, straw, and fodder, Meas an I game, Vegetables,  Property. Land.	2 34 22 5 5 5 5 5 5 5 5 5 5 5 5 5 5 5 5 5 5	5,0 2 2

#### COUNTY OF BRISTOL. TOWN OF SOMERSET.

Products.			1	Dairg	Prola	18.		\$1.0,502
Animal Products.  Honey,	lbs. cords	100	\$5,829 10 5,817 2	Butter (sale', [use], Cheese (sale', (use).		. lbs. . lbs. . lbs. . lbs.	1,489 2,036 48 93	411 5 5 5 9

COUNTY OF BRISTOL. TOWN OF SOMERSET - Continued.

PRODUCTS AND PROPERTY.	Quantity	Value	PRODUCTS AND PROPERTY.	Quantity	Value
Dairy Products - Con.			Hay, Straw, and Fodder - Con.		
Cream, gals. Milk gals.	96 167,510	\$119 29,151	Beets (for stock), bu. Turnips (for stock), bu.	1,005 1,985	\$228 452
Food Products.		\$434	Meats and Game.		\$3,794
Canned fruit (use), lbs.	295	71	Beef, lbs.	20,316	1,373
Catsup (use), qts. Dried fruit (use), lbs.	34 75	9 5	Mutton, lbs. Pork, lbs. Veal, lbs.	200 29,471	2,392
Ice, tons	40 3½	100 17	Veal, lbs.	195	13
$ \begin{array}{cccccccccccccccccccccccccccccccccccc$	1,020	109	Fegetables.		\$21,446
(use), gals.	358	63	Asparagns, b'nch' Beans bu.	s 5,550	574
Greenhouse Products.		\$75	string and shall by	1 91	127 35
Plants, flowering and other .	-	75	Beets, table bu. Cabbage, heads Carrots, bu. Celery, b'nch' Corn, green bu. Cucumbers, bu. }	291 49,782	173 1,769
Hothouse and Hothed Products.			Carrots, bu.	357 185	95 18
Cabbage plants,	27,300 3,905		Corn, green bu.	4541/2	259
	3,000		Cucumbers, bu.	135½ 6,130	105
Liquors and Beverages.	3,017	\$539 323	Lettuce, heads Onions, bu.	3,800	123 759
Cider (sale), gals. (use), gals.	2,086	216	Parsnips, bu.	83512	2
Nursery Products.			Lettuce, heads Onions, bu. Parsnips, bu. Pease, bu. green bu. Potatoes, bu. Pumpkins, lbs. Rhnbarb, bus. Spinach, bu. Squashes, bu. Tomatoes, bu. Turnips, table bu. Not classified,	10 81	12 84
Trees, fruit	125	50	Potatoes, bu. Pumpkins, lbs.	22,989 68,300	11,962 445
Poultry Products.		\$7,637	Rhnbarb, lbs.	4,600	52
	25,799		Spinach, bu.	26,575	28 511
Eggs, doz. fancy doz. Manure, hen and bird . bu.	$\frac{327}{1,45742}$	387 568	Tomatoes, bu. Turnips, table bu.	1,979	2,756 771
Poultry, dressed : chickens, lbs.	4,816		Not classified,	-	720
Wood Products.		\$535	Property.		
Ashes (use), bu.	58	19		1.00-14	3045 800
Ashes (use), bu. Firewood sale), cords (use), cords	10 109	40 476	Cultivated:	1	\$845,620
Other Products.		\$29	Hay (used for), acres Principal crops (used for), acres	1,267¾ 595	149,271 66,991
	11	26	Market gardens acres	16 <sup>1</sup> 4 6 <sup>3</sup> 4	4,405
Manure, sea cords Soft soap (use), bbls.	1	3	Orchards, acres	1 55	1 5.63.1
Cereals.		\$8,449	Nurseries, acres Orchards, acres Seed gardens, acres Other cultivated, acres	149	20 18,547
Barley, bu.	255	185	Uncultivated:		
Corn, Indian bn. pop bu.	8,576 18	5,546 17	Permanent pasture, acres	1,31134	65,950
Oats, bu. Rye, bu.	4,967 469	2,354 347	Other unimproved, acres Unimprovable, acres	13714 6214	11,340 2,261
Fruits, Berries, and Nuts.		\$29,449	Woodland:		
1 hrs	5,457	1,822	Over 30 years' growth, . acres	24	780 19,641
Blackberries, qts.	5,457 270 24	22 58	Of 30 years or less, acres	771%	
Citron, lbs.	195	13	Buildings.	1	\$243,319 133,975
Appies   Dit.   Appies   Dit.   Appies   Qts.   Cherrics   Lis.   Citron   Lis.   Crab-apples   bu.   Currants   Qts.   Gooseberries   Qts.   Grapes   bu.   Ibs.	10 4,696	10 352	Dwelling-houses,	130 134	86,265
Gooseberries, qts.	515	52 138	Carriage-houses,	48 64	6,880 4,450
lbs. {	1,005	61	Greenhouses	180	980 4,809
Peaches, bu.	192	15	Outhuildings,	62	2,465
Pears, bu. Plums, bu.	$743\frac{1}{2}$ $27\frac{1}{2}$	542 57	Shops,	13 7	1,330 1,650
Quinces, bu.	1912	53	Stables, Storehouses,	9	65 450
Raspberries, qts. Strawberries, qts.	1,711 234,384	196 26,042	Other buildings,	-	
Thimbleberries, qts.	77	11	Machines, Implements, etc.		\$18,240 11,836
Hay, Straw, and Fodder.		\$30,262	Carts, wagons, harnesses, etc., Cultivators, .	114	551
Hay, clover tons English tons	7314 1,20534	1,410 23,537	Feed cutters,	18 77	108 557
meadow tons	341/2	452 133	Hay entters,	6 21	30 472
millet tons	14 47	490	Horse hoes,	10	51
	99	1,312 10	Horse rakes,	57	806 1,211
Straw, tons	1				1 7 700
Straw, tons Fodder, barley tons corn tons	481/2	463	Mowing machines,	188	
Straw, tons Fodder, barlev tons			Mowing machines, Plows	188 3	1,563 919 13 123

County of Bristol. Town of Somerset - Concluded.

PRODUCTS AND PROPERTY.	Quant.ty	Value	PRODUCTS AND PROPERTY.	Quantity	Value
Do nestic Animals, etc.		\$41,049	Frait Transand Vines - Con.		
Bees swarms of ',	17 6 42 5	81 170 693 699	Shellbark	1 559	\$2 7×3
Dogs,	37 119 8	460 56 5	Aggregates.		
Heifers.	aî.	826	ProJnets.		\$109,441
Hers and chickens, Hogss. Horses. Mich cows. Oxen. Pigeons. Pigs. Steers. Other animals,	7,149 98 135 324 34 47 95	3,822 1,203 15,610 14,857 2,595 508 325 23	Animal products. Dairy products. Food products. Greenhouse products. Hothouse and hothed products, Liquors and beverages. Nursery products. Poultry products. Wood products. Other products.		30,500 434 75 411
F wit Trees and Vines.		\$11,006	Cercals,		9,440
Apple. Apricot Butternut, Cherry. Crab apple, Mulberry. Nectarine, Peach, Pear.	3,476 2 3 88 19 4 4 514 1,419	6,188 2 17 153 29 8 8 221 3,111	Fruits, berries, and nuts, Hay, straw, and fodder, Meats and game, Vegetables,  Property, Land, Buildings, Meats implements and		5,794 5,794 21,446   \$659,594 45,626 243,819
Pear. Plum	103 398	192 287	Machines, implements, etc., Domestic animals. etc., Fruit trees and vines,		18,249 41,349 11,006

#### COUNTY OF BRISTOL. TOWN OF SWANSEA.

Products.		Poultry Products.		9,85
Animal Products.	. \$12,903	Eggs, doz.	75,316 15	5,55
Calf skins.          Candles (use),          Hides.          Honey.          Manure.          Wool, merino          Wool, Saxony          Wool or Saxony          Ibs.	25 2: 50 23 7 10 2.12642 12,733 227 20 3: 100 2:	fancy dez. Feathers, iss. Manure, hen and bird bu. Poultry, dressed chickens, lbs. Poultry, dressed iturkeys, Poultry, dressed iturkeys, Poultry, dressed iturkeys, Content and chickens, geese, and tur-	62 4,7031 <u>2</u> 1	1,82 1,82 1,82 1,82 11
• '		TIT 7. Thus. To 4.		) d
Dairy Products.   Butter   saie	\$56,876 14,327 9,859 337 343,333 48,956 2,743 20 420 209 42 209 44 209 42 300 700 1214 3,297 540	Ashes (nse), bu. Fence rails (use), Firewood (sale), cords (use), cords Hoop poles (sale), Pites - sale Poles telephone. Posts, fence (sale), (use), Railroad sleepers,  Wooden Goods. Axe handles (use), Baskus (sale)	1,248 750 1,042 (925 23,000 1,872 1,872 367 515	3,079 3,033 103 51 270 233 \$155
Greenhouse Products. Plants, flowering and other .	\$159 - 159	H Hoops, han keg sale),	16,000 12	56 1
Hothouse and Hotbed Products. Cabbage plants,	300,500 + 1,366 43,200 + 252 18,110 514	Manure, sea cords Seeds, garden, field, and		\$251 227 40
Liquors and Beverages.	\$2,029	flower Soft soap (use),	4	14
Cider (sale), cals. (use), gals. Wine sale), gals. use), gals.  **Yursery Products.**  Viues.	7,229 784 13,223 1,180 50 50 15 15 200 25	Barley, bar, Buckwheat, bar, Corn, Indian bar, pop bar, bar, Cars, bar, bar, bar, bar, bar, bar, bar, bar	4,618   2,	49

COUNTY OF BRISTOL. TOWN OF SWANSEA - Continued.

PRODUCTS AND PROPER	RTY.	Quantity	Value	PRODUCTS AND PROPERTY.	Quantity	Value
Fruits, Berries, and 1	Tuts.		\$19,107	Land - Con.		
	bu.	18,389	4,266	Uncultivated:		
Blackberries,	qts.	225	19	Permanent pasture, acres	3,1361/2	\$75,126
Blueberries,	qts.	960	60	Other unimproved, acres Unimprovable, acres	2631/2	3,708
Butternuts,	bu.	5 65	7 76	Unimprovable, acres	860	10,233
Cherries,	lhe.	4,200	87	Mines, quarries, pits, etc., acres	5	35
Citron, Crab-apples, Crauberries, Currants, Gooseberries, Grapes,	bu.	612		Woodland:		
Crauberries,	bbls.	57	324	Over 50 years' growth, . acres	160	4,155
Currants,	qts.	679	68	Of 30 years or less, acres	3,074	41,336
Gooseberries,	qts.	50	4	From seeds or transplanted	1	1
Grapes,	bu. }	24514		seedling, aeres Not classified, acres	1	40
	106. )	600	63	Not classified, acres	1,232	20,675
Huckleberries,	qts.	732 2,878	$\frac{44}{240}$	D!!4!		5071 004
Melons,	hu.	1334	22	Buildings.		\$351,384
		787	652	Dwelling-houses,	225	225,010
Plums,	bu.	7	15	Barns, Carriage-houses, Cider mills, Granaries,	242 95	85,030
Quinces,	bu.	6	16	Cider mills.	4	10,325 450
Raspberries,	qts.	173	16	Granaries,	96	5,125
Strawberries,	qts.	146,795	12,878	Greenhouses,	6	2,500
Plums, Quinces, Raspberries, Strawberries, Thimbleberries,	qts.	10	2	Grist and saw mills,	4	10,200
	_		\$55,018	Ice-houses,	5	575
Hay, Straw, and Fode				Outpulldings,	285	7,522
Hay, clover	tons	56 1,814	909	Shows	47	2,430
meadow -	tons	240	34,382 2,801	Storehouses.	19 7	811 611
millet	tons	301/	475	Granaries, Greenhouses, Grist and saw mills, Ice-houses, Outbuildings, Sheds, Shops, Storchouses, Other buildings,	'	795
millet salt not classified,	tons	10912	1,034			
not classified,	tons	17	154	Machines, Implements, etc.		\$40,509
Straw	tons	1434	2,019	Carts, wagons, harnesses, etc.,	_	27,950
Fodder, barley	tons	5612	849	Cultivators,	205	753
corn dry dry	tons	48812	4,167	Feed cutters,	47	288
ary	tons	$\frac{4163\tilde{4}}{155}$	$3,070 \\ 2,176$	Harrows,	190	1,324
	tons	58,14	889	Hay eutters,	21	83
Beets (for stock)	bu.	3,376	742	Harea loos	28 26	494
Turnips (for stock),	bu.	5,827	1,351	Horse powers	7	151 381
	1			Horse rakes	92	1,446
Meats and Game.			\$10,517	Feed cutters Harrows, Hay cutters, Hay tedders, Horse locs. Horse powers, Horse rakes, Implements, Manure spreaders, Mowing machines, Piows		1,842
Beef,	lbs.	61,943	4,288	Manure spreaders,	4	255
Pork,	lbs.	85,261	4,836	Mowing machines,	98	2,994
Veal,	lbs.	13,825	1,393	Piows,	332	1,727
Vegetables.			\$45,541		20	175
Asparagns,		0.200		Threshing machines, Other machines,	3	270 376
Asparagus,	p'ncn's	2,230	225 635	other machines,	-	510
string and shell	bu.	$\begin{array}{c} 289 \frac{1}{4} \\ 303 \frac{1}{2} \end{array}$	265	Domestic Animals, etc.		\$85,324
Beets, table	bu.	2,865	895	Bees (swarms of),	23	122
1	o'nch's	2,510		Bulls,	23	1,177
Cabbage greens	bu.	1	1	Calves,		
Cabbage,	heads	243,529		i Carres	121	1,623
			6,780	Colts	12	1,623 1,125
Carrots,	bu.	1,894	640	Colts. Dogs,	12 101	1,125 871
Carrots,	heads	1,894 2,000	640 80	Colts.  Dogs, Ducks,	12 101 365	1,125 871 199
Cauliflower, Celery,	heads b'nch's	1,894 2,000 23,122	640 80 1,817	Coltes Dogs Ducks, Geese, Grives for h	12 101 365 55	1,125 871 199 75
Cauliflower, Celery,	heads b'nch's bu.	1,894 2,000 23,122 2,719	640 80 1,817 1,635	Colts. Pogs. Ducks, Geose. Guinea fowls,	12 101 365 55 37	1,125 871 199 75 15
Cauliflower, Celery, Corn, green Cucumbers,	heads b'nch's	1,894 2,000 23,122 2,719 8514	640 80 1,817 1,635 64	Colts. Dogs, Ducks, Geese, Guinea fowls, Heifers,	12 101 365 55 37 118	1,125 871 199 75 15 2,607
Cauliflower, Celery, Corn, green Cucumbers,	heads b'nch's bu.	1,894 2,000 23,122 2,719 8515 5,820 6,737	640 80 1,817 1,635 64 51 179	Hens and chickens,	12 101 365 55 37 118 20,014 242	1,125 871 199 75 15 2,607 10,664 3,824
Cauliflower, Celery, Corn, green Cucumbers,	heads b'nch's bu. bu. heads bu.	1,894 2,000 23,122 2,719 85 5 5,820 6,737 2,023	640 80 1,817 1,635 64 51 179 2,030	Hens and chickens,	12 101 365 55 37 118 20,014	1,125 871 199 75 15 2,607 10,664 3,324 29,820
Cauliflower, Celery, Corn, green Cucumbers,	heads b'nch's bu. bu. heads bu. bu.	1,894 2,000 23,122 2,719 85 5 5,820 6,737 2,023	640 80 1,817 1,635 64 51 179 2,030	Hens and chickens,	12 101 365 55 37 118 20,014 242 320 651	1,125 871 199 75 15 2,607 10,664 3,324 29,820 29,761
Cauliflower, Celery, Corn, green Cucumbers,	heads b'nch's bu. bu. heads bu. bu. bu.	1,894 2,000 23,122 2,719 85 5 5,820 6,737 2,023 2 691	640 80 1,817 1,635 64 51 179 2,030 4 574	Hens and chickens,	12 101 365 55 37 118 20,014 242 320 651 20	1,125 871 199 75 15 2,607 10,664 3,324 20,324 20,761 1,625
Cauliflower, Celery, Corn, green Cucumbers,	heads b'nch's bu. bu. heads bu. bu. bu.	1,894 2,000 23,122 2,719 8515 5,820 6,767 2,023 2 691 7	640 80 1,817 1,635 64 51 179 2,030 4 574 9	Hens and chickens, Hogs, Horses, Milch cows, Oxen, Pigeons,	12 101 365 55 37 118 20,014 242 320 651 20 95	1,125 871 199 75 15 2,607 10,664 3,324 29,920 29,761 1,625
Cauliflower, Celery, Corn, green Cucumbers,	heads b'nch's bu. bu. heads bu. bu. bu. bu. bu. bu. bu.	1,894 2,000 23,122 2,719 85 5 5,820 6,787 2,023 2 691 7	640 80 1,817 1,635 64 51 179 2,030 4 574 9 637	Hens and chickens, Hogs, Horses, Milch cows, Oxen, Pigeons,	12 101 365 55 37 118 20,014 242 320 651 20 95	1,125 871 199 75 15 2,607 10,664 3,324 20,820 29,761 1,025 973
Cauliflower, Celery, Corn, green Cucumbers,	heads b'nch's bu. bu. heads bu. bu. bu. bu.	1,894 2,000 23,122 2,719 85'5 5,820 6,737 2,023 2 691 7	640 80 1,817 1,635 64 51 179 2,030 4 574 9 637 22,525	Hens and chickens, Hors, Horses, Milch cows, Oxen, Pigeons, Pigs, Sheep, merino	12 101 365 55 37 118 20,014 242 320 651 20 95 255 63	1,125 871 199 75 15 2,607 10,664 3,324 20,720 29,761 1,025 973 219
Cauliflower, Celery, Corn, green Cucumbers,	heads b'nch's bu. bu. heads bu. bu. bu. bu. bu. lu. bu.	1,894 2,000 23,122 2,719 8515 5,820 6,737 2,023 2 691 7 713 46,086 163,020	640 80 1,817 1,635 64 51 179 2,030 4 574 9 637 22,525 794	Hens and chickens, Horses. Horses. Mileh cows. Oxen. Pigeons. Pigs. Sheep, merino	12 101 365 55 37 118 20,014 242 320 651 20 95 255 63 17	1,125 871 199 75 15 2,607 10,664 3,824 29,761 1,625 15 973 219 416
Cauliflower, Cedery, Corn, green Cneumbers, Lettuce, Onions, Parsley, Parsley, Parsnips, Pease, Potatoes, Pumpkins, Radishes,	heads b'nch's bu. bu. heads bu. bu. bu. bu. bu. bu. bu. bu. bu. bu.	1,894 2,000 23,122 2,719 851 5,820 6,737 2,023 2 691 7 713 46,086 163,020 800	640 80 1,817 1,635 64 51 179 2,030 4 574 9 637 22,525 794 22	Hens and chickens, Horse, Horse S. Milch cows, Oxen, Pigeons, Pigs, Sheep, merino Steers, Turkeys,	12 101 365 55 37 118 20,014 242 320 651 20 95 255 63 17	1,125 871 199 75 15 2,607 10,664 3,324 20,720 29,761 1,025 973 219
Cauliflower, Celery, Corn, green. Cueumbers.  Lettuce, Onions, Parsley, Parsups, Pease, green Potatoos. Pumpkins,	heads b'nch's bu. bu. heads bu. bu. bu. bu. bu. bu. bu. bu. bu. bu.	1,894 2,000 23,122 2,719 85,520 5,520 6,737 2,023 2 691 7 713 46,086 163,020 800 3,340	640 80 1,817 1,635 64 51 179 2,030 4 574 9 637 22,525 794 22,49	Hens and chickens, Horses. Horses. Mileh cows. Oxen. Pigeons. Pigs. Sheep, merino	12 101 365 55 37 118 20,014 242 320 651 20 95 255 63 17	1,125 871 199 75 15 2,607 10,664 8,324 20,920 29,761 1,025 973 219 416 81 612
Cauliflower, Colery, Corn, green Corn, green Cheumbers, Lettuce, Onions, Parskey, Parshley, Perse, Perse, Potatoes, Pumpkins, Radishes, Rhubarb, Spinach, Squashes,	heads b'nch's bu. bu. heads bu. bu. bu. bu. bu. bu. bu. bu. bu. bu.	1,894 2,000 23,122 2,719 85 5,820 6,737 2,023 2 691 7 7 713 46,086 163,020 800 3,340 291,827	640 80 1,817 1,635 64 51 179 2,030 4 574 9 637 22,525 794 22 49 3 2,007	Hens and chickens, Horse, Horse S. Milch cows, Oxen, Pigeons, Pigs, Sheep, merino Steers, Turkeys,	12 101 365 55 37 118 20,014 242 320 651 20 95 255 63 17	1,125 871 199 75 15 2,607 10,664 3,324 29,820 29,761 1,025 15 973 219 416 81
Cauliflower, Celery, Corn, green Cueumbers, Lettuce, Onions, Parsky, Parships, Perse, green Potatoes, Pumpkins, Radishes, Radishes, Rhubarh, Spinach, Squashes, Tomatoes,	heads b'nch's bu. bu. bu. heads bu. bu. bu. bu. bu. bu. bu. bu. bu. bu.	1,894 23,122 23,122 2,719 85 5,820 6,767 2,023 691 7 7 713 46,086 163,020 800 3,340 7 291,827 1,879	640 80 1,817 1,635 64 51 179 2,030 4 574 574 22,525 794 22,525 49 3 3 2,007 1,343	Hens and chickens, Horses, Horses, Milch cows, Oxen, Pigeons, Pigs, Sheep, merino Steers, Turkeys, Other animals,	12 101 365 55 37 118 20,014 242 320 651 20 95 255 63 17	1,125 871 199 75 1,55 2,607 10,664 20,20 29,761 1,625 973 219 416 81 612 \$28,682
Cauliflower, Coclery, Corn, green Cneumbers, Lettuce, Dnions, Parsley Parshey, Parshey, Pease, Potatoes Pumpkins, Radishes, Rhubarh, Spinach, Squashes, Fomatoes, Furnips, table	heads b'nch's bu. bu. heads bu. bu. bu. bu. bu. bu. bu. bu. bu. bu.	1,894 2,000 23,122 2,719 85 5,820 6,737 2,023 2 691 7 7 713 46,086 163,020 800 3,340 291,827	640 800 1,817 1,635 64 51 179 2,030 4 574 9 657 22,523 794 22,930 49 22,030 1,741 1,741	Hens and chickens, Horse, Horse, Milch cows, Oxen, Pigeons, Pige, Sheep, merino Steers, Turkeys, Other animals,  Fruit Trees and Vines, Apple, Apple,	12 101 365 55 37 118 20,014 242 320 651 20 95 63 17 57 	1,125 871 199 75 1,55 2,607 10,664 20,920 29,761 1,025 973 2199 416 81 612 \$28,682 20,993 3
Cauliflower, Colery, Corn, green Cheumbers, Lettuce, Dnions, Barsley, Barshey, Parshey, Potatoes, Potatoes, Pumpkins, Radishes, Rhubarb, Spinach, Squashes, Fomatoes, Pornips, table	heads b'nch's bu. bu. bu. heads bu. bu. bu. bu. bu. bu. bu. bu. bu. bu.	1,894 23,122 23,122 2,719 85 5,820 6,767 2,023 691 7 7 713 46,086 163,020 800 3,340 7 291,827 1,879	640 80 1,817 1,635 64 51 179 2,030 4 574 574 22,525 794 22,525 49 3 3 2,007 1,343	Hens and chickens, Hors, Hors, Milch cows, Oxen, Pigeons, Pigeons, Piges, Sheep, merino Steers, Turkeys, Other animals.  Fruit Trees and Vines, Apple, Apricet, Butternut.	12 101 365 55 37 118 20,014 242 320 651 20 55 255 63 17 57	1,125 87.1 199 75 155 2,607 10,664 29,761 1,025 97.3 219 416 81 612 \$28,682 20,993 3
Auliflower, Calliflower, Colery, Corn, green Decumbers Lettuce, Dinions, Parskey, Parsnips, Pease, Green Potatoes Pumpkins, Radishes, Rhibarb, Spinach, Spinach, Comatoes Purnips, table Not classified	heads b'nch's bu. bu. bu. heads bu. bu. bu. bu. bu. bu. bu. bu. bu. bu.	1,894 23,122 23,122 2,719 85 5,820 6,767 2,023 691 7 7 713 46,086 163,020 800 3,340 7 291,827 1,879	640 800 1,817 1,635 64 51 179 2,030 4 574 9 657 22,523 794 22,930 49 22,030 1,741 1,741	Hens and chickens, Horst s. Milch cows, Oxen, Pigeons, Pigs, Sheep, merino Steers, Turkeys, Other animals.  Fruit Trees and Vines. Apple, Apricot, Butternut, Cherry,	12 101 365 55 37 118 20,014 242 320 651 20 95 63 17 57 -	1,125 871 199 75 2,607 10,664 3,324 29,761 1,025 973 219 416 81 612 20,933 3 43 410
Cauliflower, Calcing, Colery, Corn, green Cheumbers, Lettuce, Dnions, Parskey, Parships, Pease, Potatoes, Pumpkins, Radishes, Rhubarh, Spinach, Squashes, Pomatoes, Po	heads b'nch's bu. heads bu. bu. bu. bu. bu. bu. bu. bu. bu. bu.	1,894 2,000 23,122 2,719 85 5 5,820 6,767 7 713 46,086 163,020 8,240 7 221,827 1,879 7,909	640 80 1,817 1,635 651 1179 2,030 4 574 9 637 22,525 704 22,525 49 9 3 2,007 1,343 1,744 2,78	Hens and chickens, Horse, Horse, Milch cows, Oxen, Pigeons, Pigs, Sheep, merino Steers, Turkeys, Other animals.  Fruit Trees and Vines. Apple, Apricot, Butternut, Cherry, Chestnut,	12 101 365 55 37 18 20,014 242 320 651 295 255 631 7,683 3 24 242 242 242 242	1,125 871 199 75 2,607 19,604 29,320 29,761 1,025 19 416 81 81 612 \$28,682 20,993 3 3 43 43 410
Cauliflower, Colery, Corn, green Cheumbers, Lettuce, Dnions, Parsley, Parslips, Perse, Prense, Prense, Potatoes, Pumpkins, Radishes, Rhubarb, Spimach, Squashes, Tomatoes, Purnips, table Not classified.  Property. Land.	heads b'nch's bu. bu. bu. heads bu. bu. bu. bu. bu. bu. bu. bu. bu. bu.	1,894 23,122 23,122 2,719 85 5,820 6,767 2,023 691 7 7 713 46,086 163,020 800 3,340 7 291,827 1,879	640 800 1,817 1,635 64 51 179 2,030 4 574 9 657 22,523 794 22,930 49 22,030 1,741 1,741	Hens and chickens, Hors, Hors, Milch cows, Oxen, Pigeons, Pigs, Sheep, merino Steers, Turkeys, Other animals.  Fruit Trees and Vines, Appics, Apricot, Butternut, Cherry, Chestnut, Crab-appic, Crab-appic,	12 101 365 55 37 118 20,014 242 320 651 20 95 255 63 17 57 - - - - - - - - - - - - - - - - - -	1,125 871 199 75 2,607 10,664 3,324 29,761 1,625 973 219 416 612 20,963 3 3 43 410 22,568
Cultivated:  Callindower,  Callery,  Corn, green  Cheumbers,  Lettuce,  Dinions,  Parskey,  Parskey,  Parships,  Pease,  Potatoes  Pompkins,  Radishes,  Rhubarb,  Spinach,  Squashes,  Formatoes  Pornips, table  Not classified  Property.  Land.  Cultivated:	heads b'nch's bu. bu. heads bu. bu. bu. bu. bu. bu. bu. bu. bu. bu.	1,894 2,000 23,122 2,719 85 5,820 6,767 7 713 46,086 163,020 800 3,340 7 221,827 7,509 7	640 80 1,817 1,635 651 119 2,030 4 4 574 9 637 22,525 704 22 49 3 2,007 1,744 278	Hens and chickens, Horse, Horse, Milch cows, Oxen, Pigeons, Piges, Sheep, merino Steers, Turkeys, Other animals,  Fruit Trees and Vines, Apple, Apricot, Butternut, Cherry, Chestnut, Crab-apple, Hickory,	12 101 365 55 37 18 20,014 242 320 651 295 255 631 7,683 3 24 242 242 242 242	1,125 871 199 75 1,664 3,324 29,920 29,761 1,625 15 973 219 416 81 612 \$28,682 20,993 43 410 2 56 26 26 26 26 26 27 27 27 28 29 29 29 29 29 29 29 29 29 29 29 29 29
Cauliflower, Calcing, Colery, Corn, green Cheumbers, Lettuce, Dnions, Parsky, Parshy, Pease, Potatoes, Pumpkins, Radishes, Rhubarh, Spinach, Squashes, Tomatoes, Turnips, table Not classified.  Property, Land. Cultivated: Hay (used for),	heads b'nch's bu. heads bu. bu. bu. bu. bu. bu. bu. bu. bu. bu.	1.894 2.000 23,122 2.719 855 5.820 6.737 2.023 46,086 163,020 800 3.340 291,827 1,879 7,909	640 80 1,817 1,635 64 1179 2,030 4 574 574 22,523 49 3 3 2,007 1,343 1,744 278	Hens and chickens, Hors, Hors, Milch cows, Oxen, Pigeons, Pigeons, Piges, Sheep, merino Steers, Turkeys, Other animals.  Fruit Trees and Vines. Apple, Apricot, Butternut, Cherry, Chestnut, Crab-apple, Hickory, Mulberry,	12 101 365 55 37 118 20,014 242 320 95 651 20 95 633 17 57 - 7,683 3 24 242 24 242 242 25 57	1,125 871 199 75 2,607 10,664 3,324 29,761 1,625 973 219 416 612 20,963 3 3 43 410 22,568
Cauliflower, Calciry, Corn, green Cheumbers, Lettuce, Dnions, Parshey, Parships, Pease, Potatoes, Pumpkins, Radishes, Rhubarb, Spinach, Squashes, Tomatoes, Turnips, table Not classified.  Property, Land, Cultivated: Hay (used for), Principal crops (used for), Market gardens.	heads b'nch's bu. heads bu. bu. bu. bu. bu. bu. bu. bu. bu. bu.	1,894 2,000 23,122 2,719 85 5,820 6,767 7 713 46,086 163,020 800 3,340 7 221,827 7,509 7	640 80 1,817 1,635 61 179 2,030 4 574 9 637 794 42 22,525 794 49 3,2,007 1,343 2,185 2,185 4,185 2,185 4,185 2,185 4,1	Hens and chickens, Horse, Horse, Milch cows, Oxen, Pigeons, Piges, Sheep, merino Steers, Turkeys, Other animals,  Fruit Trees and Vines, Apple, Apricot, Butternut, Cherry, Chestnut, Crab-apple, Hickory,	12 101 365 55 37 118 20,014 242 320 95 651 20 95 63 17 57 - - - - - - - - - - - - - - - - - -	1,125 8711 199 75 2,607 10,664 3,324 29,761 1,025 973 219 416 81 612 20,993 3 43 410 2 2,566 26 26 26 26 26 21,107
Cauliflower, Cedery, Corn, green Cneumbers, Lettuce, Onions, Parskey, Parskey, Pense, Potatoes, Pumpkins, Radishes, Rhubarh, Spinach, Squashes, Tomatoes, Turnips, table Not classified.  Property. Lund. Cultivated: Hay (used for), Principal crops (used for), Market gardens.	heads b'nch's bu. bu. heads bu. bu. bu. bu. bu. bu. bu. bu. bu. bu.	1,894 2,000 23,122 2,719 85,520 6,757 7713 46,086 163,020 800 3,340 7291,827 1,879 1,879 1,879 1,879 1,879 1,879 1,879 1,979 1	640 80 1,817 1,635 61 179 2,030 4 574 9 637 704 22,525 704 22,525 49 3 2,007 1,343 1,741 278 \$454,679 133,246 100,345 3,450 3,450	Hens and chickens, Horse, Horse, Milch cows, Milch cows, Oxen, Pigeons, Pigeons, Piges, Sheep, merino Steers, Turkeys, Other animals,  Fruit Trees and Vines, Apple, Apricet, Butternut, Cherry, Chestnut, Crab-apple, Hickory, Mulberry, Mulberry, Peach	12 101 365 55 37 118 20,014 242 320 651 20 95 255 63 17 57 - - - - - - - - - - - - - - - - - -	1,125 871 199 75 2,607 10,664 3,324 20,920 29,761 1,025 973 219 416 81 612 \$28,682 20,993 43 410 2 566 26 11 1,078 3,721 145
Cauliflower, Cedery, Corn, green Concumbers, Lettuce, Onions, Parsley, Parsley, Parsley, Pease, Potatoes, Pumpkins, Radishes, Radishes, Rhubarh, Spinach, Squashes, Tomatoes, Turnips, table Not classified.  Property. Lund. Cultivated: Hay (used for), Principal crops (used for), Market gardens, Nurseries, Orchards,	heads bynch's bu. bu. bu. bu. bu. bu. bu. bu. bu. bu.	1.894 2.000 23,122 2.719 85 5 5.820 6.767 7 7 73 46,086 163,020 8.200 8.200 8.201 7 7 7,579 7,509 13,265 1,927 1,879 7,909	640 890 1,817 1,635 651 179 2,030 4 574 9 637 722,525 704 222 49 3 2,007 1,744 278 \$454,679 133,246 100,345 3,450 50 50 50 50 50 50 50 50 50	Hens and chickens, Horse, Horse, Milch cows, Oxen, Pigeons, Pigeons, Pigs, Sheep, merino Steers, Turkeys, Other animals,  Fruit Trees and Vines, Apple, Apple, Apricot, Butternut, Cherry, Chestnut, Crab-apple, Hickory, Mulberry, Mulberry, Peach, Pear, Plum, Quince,	12 101 365 55 37 118 20,014 242 320 651 205 95 255 63 17 57 - 7,683 3 24 242 22 27 25 1,249 1,851 130 398	1,125 871 199 75 2,607 19,604 29,*20 29,761 1,025 197 416 81 612 \$28,682 20,993 3 43 410 2 2 56 6 11 1,078 8 1,072 19 19 19 19 10 10 10 10 10 10 10 10 10 10 10 10 10
Caulifower, Cedery, Corn, green Corn, green Coulibers, Lettuce, Onions, Parsley, Parsnips, Pease, Potatoes, Pumpkins, Radishes, Rhubarh, Spinach, Squashes, Tomatoes, Turnips, table Not classified.  Property, Land. Cultivated: Hay (used for), Principal crops (used for), Market gardens, Nurseries, Orchards, Seed gardens, Seed gardens,	heads b'nch's bu. bu. heads bu. bu. bu. bu. bu. bu. bu. bu. bu. bu.	1,894 2,000 23,122 2,719 85,520 6,757 7713 46,086 163,020 800 3,340 7291,827 1,879 1,879 1,879 1,879 1,879 1,879 1,879 1,979 1	640 80 1,817 1,635 61 179 2,030 4 574 9 637 704 22,525 704 22,525 49 3 2,007 1,343 1,741 278 \$454,679 133,246 100,345 3,450 3,450	Hens and chickens, Hors, Hors, Milch cows, Oxen, Pigeons, Pigeons, Pigs, Sheep, merino Steers, Turkeys, Other animals.  Fruit Trees and Vines. Apple, Apricet, Butternut, Cherry, Chestnut, Crab-apple, Hickory, Mulberry, Peach, Pear, Pear,	12 101 365 55 37 118 20,014 242 320 651 20 95 255 63 17 57 - - - - - - - - - - - - - - - - - -	1,125 871 199 75 2,607 10,664 3,324 20,920 29,761 1,025 973 219 416 81 612 \$28,682 20,993 43 410 2 566 26 11 1,078 3,721 145

COUNTY OF BRISTOL. TOWN OF SWANSEA -- Concluded.

PRODUCTS AND PROPERTY.	Quantity	Value	PRODUCTS AND PROPERTY. Quantity Value
Aggregates.			Aggregates — Con.
Products.		\$248,526	Products — Con.
Animal products, Dairy products, Food products, Greenhouse products. Hothouse and hotled products, Liquors and beverages, Nursery products,		12,905 56,875 2,009 159 2,132 2,029 25	Fruits, berries, and nuts, \$19,107 Hay, straw, and fodder. 55,018 Meats and game, 10,517 Vegetables, 45,511  **Property. \$960,578
Nursery products, Poultry products, Wood products, Wooden goods, Other products, Cereals,		19,858	Land,   454,679     Buildings   351,584     Machines, implements, etc.,   40,509     Domestic animals, etc.,   85,624     Fruit trees and vines,   28,652

#### COUNTY OF BRISTOL. CITY OF TAUNTON.

Products.			Wood Products.			\$20,741
Animal Products.		\$11,122	Ashes (sale),	bu.	6	3
Beeswax (sale), lbs.	5		(use),	bu.	1,658	427
Calf skins	115	110	Charcoal (sale),	bu.	100	
Calf skins,	25	3	Fence rails (sale,,	•	925	4()
Hides	96	469	Firewood (sale',		1,790	102
Honey, lbs. Manure, cords Pelts,	172	29	(nse	cords	1 611	8,609 33:14
Manure cords	1,94812	10,417	Lumber (sale	M ft.	545	6.384
Pelts,	6	3	Lumber (sale	M ft.	66	591
Wool: other than merino	420	89	L'OSIS, Tence (Sale)		819	123
or Saxouy, lbs.	420	05	(use), .		392	47
Dairy Products.		\$50,141	(use), Railroad sleepers, Shingles (sale),		937	426
v	8,430	2,552	Shingles (sale),	M	20	60
Butter (sale), lbs.	10,153	2,932	Wooden Goods.			001
(usc), lbs. Cheese (sale), lbs.	371	50				\$24
(use,, lbs.	651	85	Axe handles (sale),		5	1
Cream, gals.	1,015	1,405	Whinstocks (sale:		150	1 22
Cream, gals. Milk, gals.	319,903	43,117	windstocks (sale),	•	100	22
			Other Products.		;	\$304
Food Products.		\$6,551				255
Canned fruit (use), lbs.	706	104	Evergreen goods (sale), . Seeds, garden, field, and	•	- !	20.7
Catsup (use), qts.	-4	2	flower	lbs.	160	4
Dried fruit (sale , lbs.	120	8	Seeds, garden, field, and flower Soft soap (sale).	bbls.	10	40
(use lbs.	218	18	(use	bbls.	1 ,	õ
Ice, tons	3,620	5,270 2				
Pickles (sale), bbls. (use), bbls.	5	26	Cereals.			\$2,837
Vinegar (sale), gals.	3,285	979		bu.	3,316	2,313
(use), gals.	663	142		bu.	171 4	191
			Oats,	bu.	171	29
$Greenhouse\ Products.$		\$20	Rye,	bu.	3501 <sub>2</sub> 12	289 10
Plants, flowering and other .		20	Wheat,	Uu.	1	1
	ĺ		Fruits, Berries, and A	uts.		\$9,075
Hothouse and Hothed Products.		\$29			37 3	
Cabbage plants,	10,125	26		bu.	2,000 2,000 16 297 668	النابر بن
Tomato plants,	225	3		bu.	5 1	6
			Citron,	lbs.	2,000	22
Liquors and Beverages.		\$2,140	Crab-apples	bu.	16	15
Cider (sale), gals.	11,864	967	Cranberrie-,	bbls.	207	951
(uso) gale	14,149	1,158	Currants,	qts.	605	73
Cider, boiled (use , gals.	1	1	Currants,	qts.	98	6 56
Wine (use), gals.	15	14	Grapes,	bu. / !	1.200	62
		\$354		qts.	0.404	254
Nursery Products.			Melons,		58 40 1,300 2,424 1,325	134
Shrubs,	50	5	Peaches	bu.	1.12	
Trees, fruit	180 40	275		bu.	16.1	166
Vines	66	50 24		bu.		. 5
Vines,	00	24		bu. qts.	104	46
Poultry Products.		\$35,256		bu.	164 174 20	44
•			Strawberries,	gts.	29,032	8,535
Eggs, doz.	46,203 32	10,491		qts.	32	2
fancy doz. Feathers bs.	2,045	806			1	
Manure, hen and bird . bu.	2,388	934	Hay, Straw, and Fode	ler.		
Poultry, dressed : chickens, lbs.	6,264	933	Hay, clover	tons	410	73
Poultry, dressed : geese, . lbs.	88,000	16,000	English	tons	1,618 4 500 1 <sub>2</sub>	31,548
Poultry, dressed: turkeys, lbs.	120	24	mondos	tons	ā0051 <sub>2</sub>	5,796
Poultry, dressed : other than				LOUIS	29 (2)	449
chickens, geese, and tur-	20,020	0.000	salt	tons	~	87
keys, lbs.	32,230	6,036	not classified,	10118	00	608
	1					

COUNTY OF BRISTOL. CITY OF TAUNTON - Concluded.

PRODUCTS AND PROPER	гү.	Quantity	Valne	PRODUCTS AND PROPERTY.	Quantity	Value
Hay, Straw, and Fodder	-Con.			Machines, Implements, etc.		\$34,826
	tons	39	\$485	Carts, wagons, harnesses, etc.,		22,897
	tons tons	121/2	163	Cultivators,	143 12	409 39
dry	tons	248 50½	2,343 415	Feed cutters,	141	739
oat	tons	104 1/2	1,410	Hay cutters.	36	144
rye	tons	29.1%	298	Hay cutters,	24	648
3	bu.	197	58	Horse hoes,	9	43
Furnips (for stock),	bu.	820	197	Horse rakes,	98	$\frac{1,510}{3,286}$
Meats and Game.			\$5,263	Implements,	4	218
	lbs.	0.000	561	Manure spreaders, Mowing machines,	108	3,465
	lbs.	9,236 30	2	Plows,	318	1,300
Pork,		68,050	$3,81\overline{2}$	Seed sowers,	7	67
Tripe	lbs.	340	34	Other machines,	-	61
Zeal,	lbs.	8,533	832		1	i
dame, wild	lbs.	80	22	Domestic Animals, elc.		\$72,810
Vegetables.			\$13,511	Bees (swarms of),	23	114
Asparagus,	h'nch's	1,284	151	Bulls,	11	461
Geans,	bu.	150	305	Calves,	84 65	694 782
string and shell .	bu.	14234	157	Ducks.	845	343
Beet greens,	bu.	7	4	Dogs,	11	4
Beets, table	bu.	273	182		94	1,737
annage,	hu	14,293 140	1,283 45	Hens and chickens,	11,017	5,888
Cauliflower,	heads	322	28	Hogs,	343 275	4,903 24,860
Selery,	b'nch's	300	43	Horses,	39	128
caets, table	bu.	471	316	Lambs,	597	21,31
Sucumbers,	սս. ∤	83	72	Uzen	32	2,18
	bu.	4,000 50	15 22	Pigeons,	100	719
Lettuce,	heads	1,144	49	Pigs,	192	713
Onions,	bu.	157	184	Saxony,	38	133
Parsley,	bu.	1	1	Other animals,	_	8,543
	bu.	16	11		1	
'ease,	bu.	145	218 248	Fruit Trees and Vines.		\$13,970
Penners	bu.	194 1½	248		8,717	11,347
	bu.	12,478	6,565	Apple,	8,717	41
Jumpkins,	lbs.	179,715	356	Butternut,	1	3
Rhubarb,	lbs.	7,780	105	Cherry,	97	146
pinach,	bu.	66	33	Chestnut,	151	138
	lbs. bu.	14,050 313	233 177	Crab-apple,	24	39
l'omatoes,	bu.	1,688	S09	Hickory,	21 2	21
Not classified,			1,897	Nectarine,	545	130
,			,	Pear,	1,020	1,438
Property.				Plum,	91	168
Land.	acres	15,1151/2	\$416,899	Quince,	139	99
Cultivated:				Shellbark,	74	109 20
Hay (used for),	acres	2,412	134,649	Walnut,	26 359	270
Principal crops (used for),		545 26½	$27,610 \\ 1,423$	Grape vines,	000	1 -11
Market gardens,	acres	417	310			
Nurseries,	acres	4 1/2 103 1/2	4,649	1		l
Other cultivated,	acres	11218	4,567	Aggregates.		
				II		
Uncultivated: Permanent pasture,	acres	3,85234	69,591	Products.		\$201,90
)ther unimproved.		587%	9,844	Animal products,		11,122
Other unimproved,	acres	16312	1,703	Dairy products,	: :	50,14
Mines, quarries, pits, etc.,	acres	11/2	50	Food products,		6,55
				Greenhouse products,		20
Woodland: Over 30 years' growth, .	aarca	1,614	60,467	Hothouse and hothed products		2,140 2,140
	acres	5,68212		Liquors and beverages,		35
From seeds or transplanted	30100	i		Poultry products	: :	35,25
seedlings,	acres	10	245	Wood products,		20,74
		1	*0== 00=	Wooden goods,		2.
Buildings.		1	\$377,995	Other products,		304 2,83
Dwelling-houses,		214	246,947	Nursery products,  Vood products,  Wooden goods, Other products, Cereals, Fruits, berries, and nuts, Hay, straw, and fodder, Meats and game, Vegetables,	: :	9,37
Sarus,	•	229 104	95,330 10,524	Hav. straw, and fodder.		44,233
Jarriage-nouses,	•	8	2.260	Meats and game,		5,26
Frangries.	:	76	$2,260 \\ 2,950$	Vegetables,		13,511
	:	31	970			
Hen-houses,		8	1,065	Property.		\$916,50
Hen-houses,		180	4,629	Lond		416,899
Hen-houses,				D 1800		410,000
Hen-houses,	:	145	4,800	Ruildings		377.99
Hen-houses, fee-houses, Outbuildings, Sheds, Shops, Stables	:	35	2,635	Buildings,	: :	34,826
Dwelling-houses, Barns, Carriage-houses, Cider mills, Cider mills, Cranaries, Hen-houses, tee-houses, Outbuildings, Sheds, Shops, Stables, Storehouses, Other buildings,	:			Land, Buildings, Machines, implements, etc., Domestic animals, etc., Fruit trees and vines,	: :	377,995 34,826 72,810 13,970

COUNTY OF BRISTOL. TOWN OF WESTPORT.

PRODUCTS AND PROPERTY.	Quantity	Value	PRODUCTS AND PROPERTY.	Quantity	V
Products.			Other Products - Con.		
Animal Products.		\$13,413	Manure, sea cords	2,937	\$7,08
Calf skins,	4	4		(	
One Handrey That	0.50	\$3	seeds, garden, neid, and flower lbs. Soft soap (use), bbls.	59 6	4 29
Hides,	39 702	118 159	, sit roup (are), t		_
Hides Hides Honey, lbs. Honey, lbs. Manure cords Pelts Wool, Saxony lbs.	2,761	12,914	Circals.		\$25,847
Pelts,	1	2 15	Barley, bu.	2,200	
Wool; Saxony 198. Wool: other than merino	65	13	Corn, Indian bu.	21,036 121	FS,539
or Saxony, lbs.	528	118	Oats, bu.	12,601	
Dairy Products.		\$65,653	Rye, bu.	167	16
Butter sale], lbs	25,479	7,755			
use, lbs.	13,432	3,972	Fruits, Berries, and Nuts.		\$12,54
Theese (use), lbs.	75 312	386 386	Apples, bu.	19,097	7,15
Tream, gals.	345,583	53,529	Blueberries, qts. Cherries,	$1,651$ $15^{1}_{2}$	13
· ,			Citron,	575	
Food Products.		\$1,090	Crab-apples, bu.	10	
Canned fruit (use), lbs.	694 8	112	Cirron.         lbs.           Crab-apples.         bu.           Cranberries.         bbls.           Currants.         qts.           Gooseberries.         qts.           Grapes.         bu. bu. bu. bu. bu. bu. bu. bu. bu. bu.	377 370	2,80 4
use),	25	6	Gooseberries, qts.	50	
Catsup (sale), use), use), use), use), use), use       qts.         Dried fruit (sale), use), use), use       lbs.	196	15	Grapes bu.	30 270	1
(use), lbs. Horse radish, grated (use), bot's	523 10	28	Huckleberries, qts.	580	1 4
ce, tons	550	652	Melons	277	2
ce,	31;	9	Peaches, bu. Pears, bu.	112 603	15 59
Vinegar sale), gals.	1,117	15 206	Plums, bu.	5	1
use), gals.	245	11	. Quinces, ou.	96	1
$Greenhouse\ Products.$		\$5	Raspberries, qts. Strawberries qts.	12,523	1,42
Plants, flowering and other .		5			\$72,51
		400	Hay, Straw, and Fodder.		
Hothouse and Hothed Products.		\$32	Hay, clover tons English tons	35	50,43
Cabbage plants,	3,925 3,000	17 9	English tons	2,929 50	72
Celery plants,	358	6	millet tons	2614 8413	33
		1	salt tons not classified, tons	8413 10	110
Liquors and Beverages.		\$1,913	Straw, tons	27214	3,00
Cider (sale), gals. (use), gals.	3,797 14,659	389 1,522	Fodder, barley tons	S	6 47
Wine (use), gals.	2	1,022	eorn tons	591 <sub>2</sub> 5251 <sub>3</sub>	4,24
		210	oat tons	321/3	3,55
Nursery Products.		\$58	rye tons Beets (for stock), bu.	3,118	12 75
Trees. fruit	117	58	Turnips (for stock), bu.	6,038	1.41
Poultry Products.		\$51,218			
Eggs, doz.	171,765	40,894	Meats and Game.		\$21,80
Feathers,	450	92	Beef, lbs.	95,245	6,63
Manure, hen and bird . bu. Poultry, dressed : chickens, lbs.	8,676 28,159	3,148 5,185	Mutton, lbs.	2,753	9,15
Poultry, dressed : geese, . lbs.	2,630	516	Mutton, lbs. Pork, lbs. Tripe, lbs. Veal, lbs. Game, wild lbs.	149,648 295	30
Poultry, dressed : turkeys, lbs. Poultry, dressed : other than	506	186	Veal, lbs.	54,674	5,71 1.
chickens, geese, and tur-			Game, wild lbs.	125	1.
keys, lbs.	6,899	1,197			\$45,45
Wood Products.	1.	\$19,482	Vegetables.	156	03.93.
Ashes (use), bu.	3,154	1,067	Beans, bu. string and shell . bu.	969	- 91
Fence rails (sale)	100	5	Beets, bu.	62512	31
$(use), \dots $ Firewood $(sale), \dots $ cords	215 2,759	11,198	Cabbage, heads Carrots, bu.	101,270	6,10
(use), cords	1,765 6713	6,741 363	Cauliflower, heads	2.7	1,59
Lumber (sale), M ft. (use), M ft.	1,	7	Corn. green bu.	602	42
Posts, fence (sale),	650	80	Cucumbers, bu.	2,900	0
(use),	106	11	Lettuce, heads	4.150	- 4
Wooden Goods.		\$19	Onions bu.	1.005	1,84
Axe handles (sale),	12	3	Parsnips bu.	1 102 954	9 85
(use),	14	1	Potatoes bu.	41,502	20,036
Ox-bows (use), pairs Ox-yokes (use),	5 5	1 8	Pumpkins,	245.115	92
			Rhubarb, lbs lbs lbs.	5,725 95,647	1 4
Other Products.		\$7,493	Tomatoes, bu.	177	1∈
Liniment (sale), bot's	150	37	Turnips, table bu.	19,447	5,59 2,59
use), bot's	12	3	Not classified.	_	-930

County of Bristol. Town of Westport - Concluded.

PRODUCTS AND PROPERTY.	Quantity	Value	Products and Property. Quantity	Value
Property.			Domestic Animals, etc. — Con.	
Land. acres	94 50534	\$436,749	Guinea fowls, 19	
Cultivated:	24,000/4	\$400,145	Heifers,	2,17
Hay (used for), acres	3,2113,	132,480	Hens and chickens,	16,64
Principal group (used for), agres	1,348%	55,780	Hogs 560	4,36
Market gardens, acres Drehards, acres Seed gardens, acres Other cultivated, acres	1534	772	Horses, 433   Lambs, 59   Milch cows. 860   Oxen. 189	34,39
Orehards acres	200	8,082	Lambs, 59	28
Seed gardens acres	1	75	Milch cows	32,98
Other cultivated acres	82512		Oxen	12,63
			Pigeons, 91	1.2,00
Uncultivated:			Pigs	1,29
Permanent pasture acres	6,0714	68,411	Sheep: other than merino or	1
Other primproved seres	1,0781	8,072	Saxony,       157         Steers.       24         Turkeys,       107	61
Other unimproved, acres Unimprovable, acres	998	3,033	Steers	94
Mines, quarries, pits, etc., acres	20	200	Turkeys, 107	20
armes, quarries, pits, etc., acres		200	Turkeys, 107 Other animals,	8
TY7 11 - 1 -				
Woodland:	1,507	29,583	Fruit Trees and Vines	\$26,90
Over 30 years' growth, . acres Of 30 years or less, acres	9,2274	90,318	Apple,	20,45
From seeds or transplanted	8,221.4	50,515	Apricot,	20,40
seedlings, acres	1	70	Butternut 4	
seedings, acres	1 *	.0	Cherry	56
		107 505	Cherry,	1
Buildings.		\$435,795	Crab-apple, 30	
Dwelling-houses,	342	271,340	Fig 2	
Barns,	345	121,535	Mulberry,	3
larriage-houses	175	13,540	Peach.       2,038         Pear,       2,037         Plum.       111	1,65
Proposion	214	12,640	Pear,	2,48
Hen-houses.	53	560	Plum	149
Hen-houses, .ce-houses, Dutbuildings,	7	335	Quince,       346         Walnut,       5         Grape vines,       543	41.
Outbuildings	132	3,431	Walnut 5	1
Sheds	153	7,372	Grape vines, 543	1.06
Shon-	33	3,122		
Slaughter-houses.	3	1,525		<u> </u>
Stables,	6	160		
Stables,	9	235	Aggregates.	
Machines, Implements, etc.		\$83,608	Products.	\$338,55
			Animal products,	13,41
Carts, wagons, harnesses, etc.,	277	18,413	Dairy products,	65,65
Cultivators,	34	977	Food products,	1,09
reed cutters,		193	Greenhouse products,	3
Feed cutters, Harrows, Hay cutters, Hay tedders,	223	1,451 57	Animal products, Dairy products, Food products, Greenhouse products, Hothouse and hotbed products, Liquors and beverages, Nursery products, Poultry products, Wooden goods, Other products, Cereals,	3
Hay cutters,	17	46	Liquors and beverages,	1,91
Hay tedders,	21	176	Nursery products	5
Horse rules	127	2,014	Poultry products	51,21
Horse rakes,	127	4,203	Wood products,	19,48
Maging machine	111	3,727	Wooden goods,	1
Mowing machines,	411	2,900	Other products,	7,49
FIOWS,	411	84	Cereals,	25,84
dorse rakes, implements, Mowing machines, Plows, Seed sowers, Other machines,	,	267	Wooder goods, Wooden goods, Other products, Cereals, Fruits, berries, and nuts.	12,54
Junet machines,	_	201		72,51
			Ments and game,	21,51
Domestic Animals, etc.		\$113,499	Vegetables,	45,45
Becs (swarms of),	75	265	Property.	\$1,046,55
Bulls,	16	398	1 0	
Talves	139	1,477	Land,	436,74
	7	560	Buildings,	435,79
Colts,			lar at the table to the table to the table to the table to the table to the table to the table to tabl	33,60
Colts,	85	539	Machines, implements, etc.,	
Colts,	85 962 1,802	539 650 2,952	Buildings, Machines, implements, etc., Domestic animals, etc., Fruit trees and vines,	113,49 26,90

# COUNTY OF DUKES. TOWN OF CHILMARK.

Products.			Clothing, Needle-work, etc Con.
Animal Products.           Candles (sale),	63 12 734 333	\$5,789 1 7 39 2,324 150	Mittens (including "work on"), pairs of 56 \$100 Socks (sale), pairs 13 Yarn (sale),
Wool, merino lbs. Wool: other than merino	30	7	Dairy Products \$8,696
or Saxony lbs.  Clothing, Needle-work, etc.	13,840	3,261 \$210	Butter (sale), lbs. 2,585 777 (use), lbs. 5,427 1,580 Cheese (use), lbs. 10
Crocheted goods (sale) Mats (sale),	14	62 14	Cream, gals. 375 286 Milk, gals. 35,077 6,055

COUNTY OF DUKES. TOWN OF CHILMARK - Continued.

PRODUCTS AND PROPERTY.	Quantity	Value	PRODUCTS AND PROPERTY.	Quantity	Value
Food Products.		\$233	Meats and Game.		\$4,474
Canned fruit (use), lbs. Dried fruit (use), lbs. Pickles (sale),	1,222	185	Beef,	24,697	1,631
Dried fruit (use), lbs.	310	31	Mutton, 10s. Pork, 10s. Veal, 10s.	1,239	1.053
Pickles (sale), bbls.	2 2	3	Veal.	22,290 944	1,514
(use), bbls. Vinegar (use), gals.	$ \begin{array}{c} 1,222 \\ 310 \\ 2 \\ 27 \end{array} $	5	Veal,	1,627	202
Liquors and Beverages.		\$107			\$3,411
Cider (sale), gals. (use), gals. Wine (use), gals.	5	1	Beans,	8654	208
Wine (use), gals.	223 19	42 64	Beets, table	7 9	9 4
			Cabbage, heads	800	60
Narsery Products.		\$25	Carrots,	65 38	
Trees, fruit	16	25	Cucumbers, bu. )	21	9
			Carrots,   60.   Corn, green   60.   Corn, green   60.   6	325 8	4 8
Poultry Products.		\$3,520	Potatoes, bit.	5,764	2.695
Eggs, doz. Feathers, lbs. Manure, hen and bird bu.	14,638	2,676	Rhubarb, lbs.	10	1
Manura has and hird bu	976	397	Tomatoes	3,825	1 - 59
Poultry, dressed : chickens, Ibs.	1.200	205	Turnips, table bu.	98	42
Poultry, dressed : geese, . lbs.	30 392	6 78	Not classified,	-	240
Poultry, dressed : turkeys, Ibs. Poultry, dressed : other than	892	12			
chickens, geese, and tur- keys, lbs.	751	96	Property.		
		50.500	Land. acres	10,725%	\$128,706
Wood Products.	8	\$2,780	Cultivated: Hay used for), acres	91712	31,457
Ashes (sale), bu. (use), bu. Fence rails (use), Firewood (sale), cords (use), cords Posts, fence (use),	817 50 19 533	$\frac{2}{240}$	Principal crops (used for), acres	22114	5,904
Fence rails (use),	50	8	Principal crops (used for), acres Orchards, ares Other cultivated, acres	9213	1,1.11
Firewood (sale), cords	508	83. 2,311	Other cultivated,	4978	710
Posts, fence (use),	626	136	Uncultivated:		
			Permanent pasture, acres	6,574	68,253
Other Products.		\$1,584	Other unimproved,	1,364 <sup>1</sup> ,7 25	3,256 40
Manure, sea       . eords         Oil (sale),	899 1/2	1,517	Mines, quarries, pits, etc., acres	89	978
Oil (sale), gals.	115	56			
Soft soap (use) bbls.	6 · · · · · · · · · · · · · · · · · · ·	4	. Woodland:		
, , , , , , , , , , , , , , , , , , ,			Over 30 years' growth, acres Of 30 years or less, acres	76 1,322	2,100 <b>1</b> 4,123
Cereals.		\$2,263	From seeds or transplanted		
Barley, bu. Corn, Indian bu. pop bu. Oats, bu. Rye, bu.	264	22	seedlings, acres	11	164
Corn, Indian bu.	2.326	1,768	Buildings.		\$50,464
Oats, bu.	3 709 88½	386	Dwelling-honses,	110	55,671
Rye, bu.	881/2	80	Barns,	127	19.700
			Carriage-houses,	35 57	1,864 823
Fruits, Berries, and Nuts.		\$S55	Granaries,	•209	2,064 700
Apples, bu.	1,998	490	Sheds,	35 34	730
Cherries, bu.	1,000	2 10	Shops,	34	1,425 352
Crab-apples, bu.	3 81½,	3	Storehouses,	13	620
Cranberries, bbls.	31½, 11½	100 12	Other buildings,	-	215
Apples         bu.           Cherries         bu.           Citron         lbs.           Crab-apples         bu.           Cranberries         bbls.           Grapes         bu. }           Melana         lbs. }	55	3	Machines, Implements, etc.		er 191
Melons,         .           Peaches,         .           Pears,         .           Quinces,         .           Raspberries,         .           Strawberries,         .           qts.	245	20			4,752
Pears	10712	3 88	Carts, wagons, harnesses, etc., Cultivators,	48	151
Quinces, bu.	19	27	Feed cutters,	6	17
Raspberries qts.	815	1 96	Harrows,	, 63	174 18
	019	90	Hay cutters,	9	68
Strawberries, qts.	. 1	\$12,575	Horse rakes,	43	221 422
	11		Implements,		957
Hay, Straw, and Fodder.	1111		Mowing machines	32	
Hay, Straw, and Fodder.	1434 4831;	219	Mowing machines,	69	343
Hay, Straw, and Fodder.  Hay, clover tons	4831 <sub>2</sub> 2341 <sub>2</sub>	219 7,376 2,611			343 31
Hay, Straw, and Fodder.  Hay, clover tons English tons meadow . tons millet tons	48312 23412 1	$\begin{array}{c} 219 \\ 7,376 \\ 2,611 \\ 15 \end{array}$	Plows,	- 09	31
Hay, Straw, and Fodder.  Hay, clover tons English tons meadow tons millet tons salt tons not classified, tons	48312 23412 1 54 2612	$\begin{array}{c} 219 \\ 7,376 \\ 2,611 \\ 15 \\ 386 \\ 263 \end{array}$	Plows,		\$1 \$26,473
Hay, Straw, and Fodder.  Hay, clover tons     English tons     meadow tons     millet tons     salt tons     not classified, tons Straw,	48312 23412 1 54 2612 25	$\begin{array}{c} 219 \\ 7,376 \\ 2,611 \\ 15 \\ 386 \\ 263 \\ 207 \end{array}$	Plows, Other machines,  Domestic Animals, etc. Bulls,	- d9 - 4	\$26,473 57
Hay, Straw, and Fodder.	48312 23412 1 54 2612 25 917	$\begin{array}{c} 219 \\ 7,376 \\ 2,611 \\ 15 \\ 386 \\ 263 \end{array}$	Plows, Other machines,  Domestic Animals, etc. Bulls, Calves,	69 - 	\$26,478 \$26,478 57 555 550
Hay, Straw, and Fodder.  Hay, clover	4831; 2341; 1 54 261; 25 91; 741; 313;	219 7,376 2,611 15 386 263 207 85 613 422	Plows, Other machines,  Domestic Animals, etc.  Bulls, Calves, Colts, Dogs,	69 - 	\$26,473 \$26,473 57 555 550 368
Hay, Straw, and Fodder.	$\begin{array}{c c} 483^{1} \vdots \\ 234^{1} \xi \\ 1 \\ 54 \\ 26^{1} \xi \\ 25 \\ 9^{1} \xi \\ 74^{1} \xi \end{array}$	219 7,376 2,611 15 386 263 207 85 613	Plows. Other machines,  Domestic Animals, etc. Bulls, Calves, Colts,	69 - 	\$26,478 \$26,478 57 555 550

COUNTY OF DUKES. TOWN OF CHILMARK - Concluded.

PRODUCTS AND PROPERTY.	Quantity	Value	PRODUCTS AND PROPERTY.	Quantity	Value
Domestic Animals, etc Con.			Aggregates.		
Hens and chickens,	3,482	\$1,429	Products.		\$46,522
Hogs,	68	731	Animal products,		
Horses,	88	7,247	Clothing, needle-work, etc.,		5,789
Lambs,	783	1,045	Dairy products,		210
Milch cows	128	3,858	Food products,		8,696 233
Oxen,	32	1,795	Liquors and beverages,		107
Pigeons,	19	3	Nursery products,		
Pigs,	13	54	Poultry products,		3,520
Sheep; other than merino or			Wood products,		2,780
Saxony,	3,195	6,361	Other products,		1,584
Steers,	66	1,345	Cercals,		2,263
Turkeys,	85	121	Fruits, berries, and nuts,		855
			Hay, straw, and fodder,		
			Meats and game,		4,474
Fruit Trees and Vines.		\$3,902	Vegetables,		3,411
Apple	1,598	2,905			
Cherry,	47	27	Property.		\$252,729
Crab-apple,	30	26	Land,		128,706
Peach,	70	93	Buildings,		
Pear,	308	638	Machines, implements, etc.,		7,184
Quince,	221	155	Domestic animals, etc.,		26,473
Grape vines,	54	58	Fruit trees and vines,		3,902

## COUNTY OF DUKES. TOWN OF COTTAGE CITY.

Products.			Other Products.		\$238
Animal Products.		\$1,297	Hops, lbs.	5	
Calf skins,	8	2	Manure, sea cords	243	233
Manure, eords	434	1,292	Soft soap (use), bbls.	36	4
Pelts,	5	3	Cereals.		\$236
Clothing, Needle-work, etc.		\$66	Corn, Indian bu.	301	210
Crocheted goods (sale),	-	66	Rye bu.	$\frac{12\frac{1}{2}}{11\frac{1}{2}}$	10
Dairy Products.		\$8,358	Wheat, bu.	3	3
Butter (sale), lbs.	933	314	Fruits, Berries, and Nuts.		\$438
(use), lbs.	752	200	Apples, bu.	243	
Cream, gals.	1	4	Blueberries gts.	680	68
Milk, gals.	36,984	7,840	Citron lbs.	1,650	8
			Crab-apples bu.	1	1
Fund Products.		\$613	Cranberries bbls.	10	
Canned fruit (use), lbs.	517	78	Gooseberries, qts.	48	5
Dried fruit (use), lbs.	100	7	Grapes, bu.	962 962	12 93
Ice, tons	500	500	Huckleberries qts.	120	7
Pickles (use), bbls.	2	28	Peaches, bu.	236	3
			Pears, bu.	2312	34
Greenhouse Products.		\$1,963	Strawberries, qts.	425	63
Plants, flowering and other .	-	1,963	Hay, Straw, and Fodder.		\$3,207
Hothouse and Hothed Products.		\$42	Hay, English tons meadow tons	8214 2416	$\frac{1,411}{365}$
Cabbage plants,	2,000	12	meadow tons	36	369
Tomato plants,	1,000	30	not classified, tons	1	5
			Straw, tons	34	7
Liquors and Beverages.		\$2	Fodder, corn tons	15	141
Wine (use), gals.	2	2	dry tons	201≦	172
wine (use), gais.		-	oat tons	1813	273 30
Poultry Products.	1	\$2,031	Beets (for stock), bu.	1,123	296
U	3,613	784	Turnips (for stock), bu.	525	138
Eggs, doz.	350	300	Tuthips (for stock), bu.	00	100
Feathers lbs.	5	2	Meats and Game.		\$936
Feathers, lbs. Mauure, hen and bird . bu.	489	182		1	
Poultry, dressed : chickens, lbs.	3,468	717	Beef, lbs.	950 10,612	68 665
Poultry, dressed : geese, . lbs.	50	6		2,231	193
Poultry, dressed : other than			Veal, lbs. Game, wild lbs.	100	10
chickens, geese, and tur- keys.	100	40	Canac, with	100	, ,
keys, lbs.	100	40	Vegetables.	1	\$2,829
Wood Products.		\$1,135	Asparagus, b'nch		
Ashes (use) bu.	492	84	Beans, bu.	46	101
Firewood (sale), cords	65	343	string and shell . bu.	8112	
(use), cords	12312	620	Beet greens, bu.	19	16 128
Posts, fence (use),	505	88	Beets, bu.	175	

#### COUNTY OF DUKES. TOWN OF COTTAGE CITY - Concluded.

PRODUCTS AND PROPERTY.	Quantity	Value	PRODUCTS AND PROPERTY.	Quantity	Value
Vegetables - Con.			Machines, Implements, etc.—Con	. 1	
Cabbage, , heads	895	\$53	Harrows,	1 21	8.7
Carrots, bu.		184	Hay cutters.	- 11	
Celery, b'nch		20	Implements,	-	222
Corn, green bu.	440	429	Mowing machines,	8	2.1
Cucumbers bu.	911/2	88	Plows, Other machines,	22	14
Lettuce, heads	2,550	44	Other machines,	-	7
Onions, bu.	32	36			
Parsley b'nch	's 180	9	Domestic Animals, etc.		₹6,50
Parsnips, bu.	16	9	Calves	07	16
Pease, green bu.	9314		Calves. Dogs, Reifers, Hens and chickens, Hogs, Horses,	1	3.5
Potatoes, bu.	1,572	1,162	Haifars	5	7
Pumpkins, lbs.	14,100	26	Hons and chickons	1.154	57
Radishes, b'uch		5	Hors	1,104	20
Rhubarb, lbs.	152	7	Horeng	35	3,22
Squashes, lbs.	8,200	124	Horses,	79	2,23
Tomatoes, bu.	32	21	Piers	42	15
Turnips, table bu.	375	151	Pigs,	_	4
Duamanter			Fruit Trees and Vines.		\$1,59
Property.			Apple,	367	62
Land. acres	1,965%	\$32,515	Cherry,	7	
Cultivated:			Crab-apple,	24	9
Hay (used for), acres			Peach,	172	28
Principal crops (used for), acres	3934	1,849	Pear.	128	4.1
Market gardens acres	838	1,292	Plum	5	
Orchards, acres		398	Onince.	8	1
Seed gardens, acres		213	Quince,	67	119
Other cultivated, acres	314	2,826			
Uncultivated: Permanent pasture, acres	86417	12,016	Aggregates.		
Other unimproved acres		1.031	1166.084005.		
Unimprovable, acres	147 %	968	Products.		\$23,39
•	~		Animal products,		1,29
Woodland:			Clothing, needle-work, etc.,		6
Over 30 years' growth, . acres		1,232	Dairy products,		5,355
Of 30 years or less, acres	489	3,859	Food products.		617
From seeds or transplanted	1		Greenhouse products,		1,000
seedlings, aeres	2215	375	Hothouse and hothed products,		4:
D. 17.72		500.500	Greenhouse products, Hothouse and hothed products, Liquors and beverages,		:
Buildings.		\$23,500	l'oultry products,		2,00
Dwelling-houses,	30	24,300	Poultry products,		1,133
Barns,	21	3,125	Other products		233
'arriage-houses,	5	845	Cereals,		236
Granaries	7	180	Fruits, berries, and nuts,		435
Hen-houses	6	285	Hay, straw, and fodder		3,20
Outbuildings,	27	705	Meats and game,		930
sheds,	9	240	Vegetables,		2,520
Shops,	4	700			
Stables,	5	1,470	Property.		\$78,19
Other buildings,	_	2,150	Land,		32,51
*			Buildings,		33,500
		\$3,787	Machines, implements, etc.,		3,757
Machines, Implements, etc.					
			Domostic unimals ate		
Machines, Implements, etc. Carts, wagons, harnesses, etc., Cultivators.	20	3,003 56	Domestic animals, etc.,		6,809 1,590

## County of Dukes. Town of Edgartown.

Products.  Animal Products.  Calf skins,	28	\$4,461 16 17	Dairy Products - Con.   Cheese (sale), lbs. (use), lbs.   Cream	30 \$4 155 29 309 450 63,404 12,100
Manure, cords Pelts, Wool: other than merino or Saxony, lbs.	1,068 139 3,771	3,588 40 800	Food Products. Canned fruit (use), lbs.	\$973 1,143 195
Clothing, Needle-work, etc. Crocheted goods (sale),		\$213 178	Dried fruit (use) lbs. Ice, tous Pickles (use), bbls.	$ \begin{array}{c cccc}  & 72 & 4 \\  & 380 & 740 \\  & 3^{2} & 34 \end{array} $
Knit goods (sale), pairs Leggings (sale), pairs Mittens (sale), pairs Yarn (sale), lbs.	70 36 8	2 11 19 3	Greenhouse Products. Plants, flowering and other	- \$19
Dairy Products.  Butter (sale), lbs. (nse), lbs.	3,465 2,508	\$14,566 1,060 929	Hothouse and Hothed Products. Cabbage plants Tomato plants,	600 1 50 1

COUNTY OF DUKES. TOWN OF EDGARTOWN — Continued.

PRODUCTS AND PROPERTY.	Quantity	Value	PRODUCTS AND PROPERTY.	Quantity	Value
Liquors and Beverages.		\$7	Vegetables - Con.		
Wine (use), gals.	8	7	Beets, table bu.	109	\$11
Nursery Products.		\$3	Carots, heads	1,914 731	12 22
Trees, ornamental	6	3	Corn, green bu. Cueumbers, bu.	1,1061/2	75
		\$4,483		1,250	7: 1:
Poultry Products.	13,240	2,859	Lettuce, heads Onious, bu. Parsnips, bu. Pease, green bu. Potatocs, bu. Pumpkins, lbs. Rhubarb, lbs. Squashes, lbs. Tomatocs, bu. Turnips, table bu. Not classified,	500 36	1 3
Eggs, doz. Peathers, lbs. Janure, hen and bird . bu.	14	4	Parsnips, bu.	4	
Janure, hen and bird . bu. Poultry, dressed : chickens, lbs.	995 5,134	562 994	Pease, green bu. Potatocs, bu.	3,062	15 1,66
Poultry, dressed : geese, . lbs.	70	17	Pumpkins, lbs.	73,900	16
Coultry, dressed: turkeys,. lbs.	210	42	Squashes, lbs.	135 14,191	27
chickens, geese, and tur-	30	5	Tomatoes, bu.	68 1,084	47
keys, lbs.	1 1		Not classified,	1,004	i
Wood Products.		\$2,947			
Ashes (use), bu.	908	241	Property.		
Firewood (sale), cords	79	428	Land. acres	8,44314	\$66,79
Pence rails (use),	302 215	1,992 12	Cultivated: Hay (used for), acres	54114	16,36
Posts, fence (use),	1,405	270	Principal crops (used for), acres	171½ 934	4,62
Other Products.		\$507	Market gardens, acres	934	35 59
fanure, sea cords oft soap (use), bbls.	42015	480	Orchards,	14734	4,2
soft soap (use), bbls.	5	27	Uncultivated:		
Cereals.		\$1,677	Permanent pasture, acres	4,347 <sup>1</sup> 4 601 <sup>1</sup> 4	28,0- 1.6
Barley, bu bu.	53 2,031	44 1,503	Other unimproved, acres Unimprovable, acres Mines, quarries, pits, etc., acres	892	1,1
100 hu.	2,031 16 122	22	Mines, quarries, pits, etc., acres	51	
Dats, bu.	122 58	56 52	Woodland:	100	0.11
tyc,		02	Over 30 years' growth, acres Of 30 years or less, acres	193 1,430 K	2,13 7,03
Fruits, Berries, and Nuts.		\$1,692	From seeds or transplanted acres	43,17	63
Fruits, Berries, and Nuts. Apples, bu. Blackberries, qrs. Blucherries, qrs. Herries, bu. Litron, lbs. Crab-apples, bu. Franberries, bbls. Currants, qrs. Grapes, bu. Huckleberries, qrs. Melous, Pears, bu. Pears, bu. Quinuces, bu. Raspberries, qrs.	3S9 437	182 75			
Blueberries, qts.	1,698	189	Buildings.		\$63,93
itron	6,400	8 25	Dwelling-houses,	75 83	37,83 12,70
Trab-apples, bu.	3	248 248 218 35 35 548	Carriage-houses,	13	3° 5
ranberries,	10	248	Greenhouses,	30	4
Grapes, bu.	13	18	Ice-houses,	119	1,00 7,40
Melons, qts.	3,895	548	Sheds,	15	29
Peaches, bu.	9 7434	19 66	Dwelling-houses, Barns. Carriage-houses, Granaries, Greenhouses, Iuc-houses, Outbuildings, Sheds, Shops, Stables, Storchouses,	14	2,50 2,50
Plums bu.	1	. 1			1
Quiuces, bu. Raspherries	$\frac{15^{1}2}{250}$	41 40	Other buildings,	_	30
Strawberries, qts.	1,295	198	Machines, Implements, etc.		\$9,1
Hay, Straw, and Fodder.		\$10,766	Carts, wagons, harnesses, etc.,	44	6,7 1:
-	5	87	Cintrators, Feed cutters, Ilarrows, Ilay cutters, Ilorse hoes, Ilorse rakes, Implements,	S	
English tons	27514 12014	4,714	Hav cutters.	67	4
Hay, clover tons English tons mendow tons millet tons salt tons	7134	1,073 5	Horse hoes,	8	1
salt tons	71¼ 40½	550 309	Inorse rakes,	13	5
sult tons not classified, tons Straw, tous Fodder, corn tons	11	86	Mowing machines,	16 61	4
Fodder, corn tons	451/2 711/4	404 577	Plows,	3	:
oat tons		1,100	Other machines,	_	1
rye tons Beets (for stock), bu.	2,398	44 591	Domestic Animals, etc.		\$19,7
Beets (for stock), bu. Lurnips (for stock), bu.	3,774	1,220	Bulls,	7 89	1: 5-
Meats and Game.		\$3,366	Calves,	3	11
Reef lbs.	7,967	492	Dogs,	16 38	1:
Mutton,       . 10s.         Pork,       . 10s.         Veal,       . 10s.         Game, wild       . 10s.	5,751	532	Heifers,	52	7.
Yeal, Ibs.	25,036 6,480	1,768 510	Hens and chickens,	2,864	1,3 9
Game, wild lbs.	841	64	Horses,	64	5,0
Vegetables.		\$4,623	Lambs,	292 211	6,0
Beans, bu.	148	324	Milch cows,	22 52	9; 29
string and shell . bu.	87	114	Pigs,	0.5	- ا

## ${\tt AGRICULTURAL\ PRODUCTS\ AND\ PROPERTY-Continued}.$

COUNTY OF DUKES. TOWN OF EDGARTOWN - Concluded.

PRODUCTS AND PROPERTY.	Quantity	Value	PRODUCTS AND PROPERTY. Qua	antity Value
Domestic Animals, etc.—Con. Sheep: other than merino or Saxony, Steers, Turkeys, Other animals, Cherry, Crab-apple, Peach, Peach, Pear, Plum, Quince, Grape vines,	1,102 29 19 - 703 11 23 99 241 12 106 243	\$2,225 574 16 114 \$2,067 1,203 11 12 116 404 9 103 209	Aggregates — Con.  Products — Con.  Dairy products, Food products, Greenhouse products, Itothouse and hotbed products, Liquors and beverages, Nursery products, Pontry products, Pontry products, Other products, Cereals, Fruits, berries, and nuts, Hay, straw, and fodder, Meats and game, Vegetables,	97: 10 4,48: 2,947 507 1,67: 10,76: 2,36:
Aggregates.  Products.  Animal products,		\$50,305 4,461 213	Property.  Land. Buildings, Machines, implements, etc., Domestic animals, etc., Fruit trees and vines,	9,140 19,756

## COUNTY OF DUKES. TOWN OF GAY HEAD.

\$2		Fruits, Berries, and Nuts.			Products.
2	25	Melons,	\$236		Animal Products.
802	55	Hay, Straw, and Fodder. Hay, English tons	$\begin{array}{c}4\\221\\2\end{array}$	80 5975 8	Candles (use), lbs. Manure, eords Pelts,
230 7 10	20 1 1	meadow tons salt tons not classified, tons	9	40	Wool: other than merino or Saxony, lbs.
17	$\frac{2^{34}_{-4}}{1^{12}_{-2}}$	Straw, tons Fodder, eorn tons dry tons	\$7 7	50	Clothing, Needle-work, etc. Mittens (sale), pairs
113 30	8 65	out tons Turnips (for stock), bu.	\$1,073		Dairy Products.
\$338		Meats and Game.	6	20	Butter (sale), lbs.
84 21	1,400 200	Beef, lbs. Mutton, lbs.	177 890	605 4,045	Milk, lbs.
233	3,154	Pork, lbs.	\$16		Food Products.
\$535 12 1	 5 75	Vegetubtes. Beans, bu.	14 2	110 27	Canned fruit (use), lbs. Dried fruit (use), lbs.
3	3	Cucumbers, bu. Onions, bu. Potatoes, bu.	\$180		Poultry Products.
430 29 7 32	781 6,100 525 67	Potatoes, bu. Pumpkins, lbs. Squashes, lbs. Turnips, table bu.	137 22	646 60	Eggs, doz. Manure, hen and bird bu. Poultry, dressed: other than chickens, geese, and tur-
21	-	Not classified,	21	160	keys, Ibs.
		Property.	\$485		Wood Products.
	1,047/2	Land. acres	2 52 10	10 308 100	Ashes (sale), bu. (nse), bu. Fence rails (use),
637 18	107% 537 1%	Hay (used for), acres Principal crops (used for), acres Orchards, acres Other cultivated, acres	416	76 50	Firewood (use), cords Posts, fence
56	812	Other eultivated, acres	\$14		Wooden Goods.
	618 ½ 91 ½	Uneultivated: Permanent pasture, acres Other unimproved, acres	12	2 2	Ox-bows (use), pairs Ox-yokes (use),
45	15 3437	Unimprovable, acres Mines, quarries, pits, etc., acres	\$205		Other Products.
	116/3	Woodland:	203 2	$\frac{105}{12}$	Manure, sea cords Oil (use), gals.
,	~	Of 30 years' growth or less, acres	\$420		Cereals.
		Buildings.	6	6	Barley, bu.
8,693 1,338	27 19	Dwelling-houses,	397 17	469 17	Corn, Indian bu. Rve, bu.

COUNTY OF DUKES. TOWN OF GAY HEAD - Concluded.

PRODUCTS AND PROPERTY.	Quantity	Value	PRODUCTS AND PROPERTY. Quantity	Value
Buildings — Con.  Granaries,	9 33 4 -	\$94 233 41 65	Fruit Trees and Vines.         Apple,       82         Pear,       8         Quince,       3	\$100 91 6 3
Machines, Implements, etc. Carts, wagons, harnesses, etc., Cutitivators. Harrows, Implements, Plows, Other machines,  Domestic Animals, etc. Calves, Dogs, Heifers, Hens and chickens, Hogs, Horses, Milch cows, Oxen, Saxony, Steers,	7 11 -7 11 -13 -7 17 5 11 292 9 13 25 28	\$820 570 32 21 89 93 15 \$3,807 92 13 167 95 650 1,380 25 183	Aggregates.  Products.  Animal products, Clothing, needle-work, etc., Dairy products, Food products, Poultry products, Wood products, Wooden goods, Other products, Cereals, Fruits, berries, and nuts, Hay, straw, and fodder, Meats and game, Vegetables,  Property.  Land, Buildings, Machines, implements, etc., Jomestic animals, etc.,	\$4,801 236 7 1,073 180 485 14 205 420 2 1,290 338 535 \$23,407 8,226 10,454 820 3,807

#### COUNTY OF DUKES. TOWN OF GOSNOLD.

Products.			Hay, Straw, and Fodder - Con.		
Animal Products.		\$2,942	Fodder, barley tons	2	\$24
	3	14	corn tons	11	104
Hides,	185	320	oat tons Turnips (for stock), bu.	21 100	317 40
Pelts,	144	93	Turnips (for stock), bu.	100	40
Wool: other than merino	9,613	2,515	Meats and Game.		\$411
or Saxony, lbs.	9,015	2,010	Mutton, lbs.	2,830	203
D D		\$1,152	Pork, lbs.	2,900	184
Dairy Products.			Veal, lbs.	240	24
Butter (sale), lbs. (use), lbs.	300 600	75 170	Vegetables.	l	\$542
Cream, gals.	90	144			5
Milk, gals.	4,680	763	Beans, string and shell . bu. Beets, table bu.	5 5	3
			Carrots, bu.	2	1
Poultry Products.		\$463	Pease, bu.	3	10
Eggs, doz.	750	175	Potatoes, bu.	850 7,500	440 77
Mauure, hen and bird . bu.	111	37	Pumpkins, lbs.	300	16
Poultry, dressed : chickens, lbs.	438 200	43 40	Equasics, 1 1 1 1001		_
Poultry, dressed : geese, lbs. Poultry, dressed : turkeys, lbs.	750	168	Property.		
1 ountry, dressed . turkeys, . 15s.	100	100	Property.		
Wood Products.		\$50	Land. acres	8,381	\$117,897
Ashes (use), bu.	80	34	Cultivated:	128	4,010
Firewood (use), eords	8	16	Hay (used for), acres Principal crops (used for), acres	191/2	
	i		Other cultivated, acres	27	1,190
Wooden Goods.		\$3	TT 147 4 3 .		
Axe handles (use),	12	3	Uncultivated: Permanent pasture, acres	4,0881/	48,248
Ale nandles (dse),	144	,	Other unimproved, acres	670	1,660
Other Products.		<b>\$295</b>		i	·
***************************************	198	295	Woodland: Over 30 years' growth, acres	3,448	62,064
Manure, sea cords	130	293	Over 50 years growth, . acres	3,440	02,004
Cereals.	1	\$199	Buildings.		\$19,930
Corn, Indian bu.	260	198	Dwelling-houses,	8	6,100 10,100
pop bu.	1	1	Barns,	7 4	1,600
			Other buildings,		2,130
Hay, Straw, and Fodder.		\$2,875	<u> </u>		
Hay, English tons	95	1,750	Machines, Implements, etc.		\$869
meadow tons	30	400	Carts, wagons, harnesses, etc.,	-	415
salt tons	20	240	Cultivators,	4	21

COUNTY OF DUKES. TOWN OF GOSNOLD - Concluded.

PRODUCTS AND PROPERTY.	Quantity	Value	PRODUCTS AND PROPERTY. Quantity	Value
Muchines, Implements, etc. — Co Harrows, Mowing machines, Plows, Other machines,  Domestic Animals, etc. Bulls, Calves, Plogs, Heifers, Hens and chickens, Horses, Lumba	1. 4 4 4 11 - 5 11 6 14 415 9 8 850	\$34 165 80 124 \$13,420 165 98 65 240 255 125 1,000	Animal products, Dairy products, Poultry products, Wood products, Wooden goods, Other products, Cereals, Hay, straw, and fodder, Meats and game, Vegetables,	\$8,902 2,942 1,152 463 50 3 205 190 2,873 411 542
Lambs, Milch cows. Sheep: other than merino or Saxony, Turkeys, Other animals,	2,920 62	1,395 8,140 120 922	Land, Buildings, Machines, Implements, etc.,	52,116 17,897 19,936 869 13,420

#### COUNTY OF DUKES. TOWN OF TISBURY.

Products.			Poultry Products - Con.		
Animal Products.		\$6,807	Manure, hen and bird . bu.	1,125	\$389
Calf skins,	4	8	Poultry, dressed : chickens, lbs.	10,830	1,343
Candles (use), lbs.	50	4	Poultry, dressed : geese, . lbs.	105	18
Hides,	16	46	Poultry, dressed : turkeys, . Ibs.	2,286	119
Manure, eords	1,435	4,456	Poultry, dressed : other than	1 1	
Pelts,	193	79	chickens, geese, and tur-		
Wool, merino lbs.	128	34	keys, lbs.	12	2
Wool: other than merino					
or Saxony, lbs.	6,642	2,180	Wood Products.		\$3,852
			Ashes (use), bu.	1,523	410
Clothing, Needle-work, etc.		\$126	Fence rails (use),	135	19
Kuit goods (sale),	_	4	Firewood (sale), cords	11816	592
Mittens (sale), pairs	461	75	(use) eords	617	2,701
Socks (sale), pairs	166	39	Piles (sale),	34	49
Stockings (sale), pairs	6	8	Posts, fence (sale),	4	1
•			(use),	856	81
Dairy Products.		\$17,622		1	
Butter (sale), lbs.	5,479	1,560	Wooden Goods.	•	\$14
(use), lbs.	4,962	1,335	Axe handles (use),	9	2
Cheese (use), lbs.	120	18	Ox-yokes (use),	1 1	12
Cream, gals.	392	278	, , (231), 1	-	
Milk, gals.	72,031	14,431	Other Products.	1	\$1,926
Food Products.		\$1,303	Manure, sea eords	2,013	1,911
			Soft soap (use), bbls.	234	1,511
Canned fruit (use), lbs.	4,564	575	cont soup (use), bois.	~.4	10
Catsup (use),	166	22	~ .		
Dried fruit (sale),	400	25	Cereals.	• •	\$1,709
(use), lbs.	1,630	95	Corn, Indian bn.	1.815	1,388
lce, tons Pickles (use), bbls.	130	470 25	pop bu.	24	34
Vinegar (sale), gals.	160	25 29	Oats, bn.	375	183
(use), gals.	260	62	Rye, bu.	102	98
(usc), gais.	200	02	Wheat, bu.	2	6
Greenhouse Products.		\$296			
Plants, flowering and other .	Í -	296	Fruits, Berries, and Nuts.		\$8,786
			Apples, bu.	7,301	2,753
Hothouse and Hothed Products.		\$3	Blackberries, qts.	690	85
Cabbage plants,	200	2	Blueberries, qts.	145	13
Tomato plants,	100	ĩ	Cherries, bu.	1/2	3
romato plants,	100		Citron, lbs.	140	2
Liquors and Beverages.		\$194	Crab-apples, bu. Cranberries, bbls.	22	19
			Cranberries, bbls.	833	3,651
Cider (sale), gals.	130	19	Currants, qts.	58	8 12
(use), gals.	913	179	Gooseberries, qts.	124	130
Wine (use), gals.	5	5	Grapes, bu.)	85 3,025	156
Nursery Products.		\$62	Huckleberries, qts.	6,065	654
		•	Melons,	1.890	145
Trees, fruit	56	56	Pears bu.	16545	213
vines,	75	6	Plums, bu.	5	9
D 14 D 1		Ac 000	Quinces, bu.	255	277
Poultry Products.		\$6,869	Raspberries, qts.	118	19
Egga, doz. Feathers, lbs.	26,800	4,645	Shellbarks, bu.	4,030	56

<sup>\*</sup> No "fruit trees and vines" returned for Gosnold.

COUNTY OF DUKES. TOWN OF TISBURY - Concluded.

PRODUCTS AND PROPERTY	. Quantity	Value	PRODUCTS AND PROPERTY.	Quantity	Value
Hay, Straw, and Fodder		\$14,274	Buildings - Con.		
Hay, elover to		241	Stables,	9	\$4,350
English to		8,338	Storehouses,	27	2,775
meadow to		1,086	Other buildings,	-	410
salt to		951	Markings formlowed at		A10 000
not elassified, to		87	Machines, Implements, etc.		\$16,066
Straw, to	ons 144	95	Carts, wagous, harnesses, etc.,		12,238
Fodder, corn to		436	Cultivators,	74 4	266
dry to		802 1,035	Harrows,	98	19 283
rye to		87	llay cutters,	16	42
	u. 1,809	490	llorse hoes,	15	113
Curnips (for stock), b	u. 2,472	622	Horse rakes,	31	295
15t d. C		A= 00=	Implements,	43	826 1,260
Meats and Game.	1	\$5,937	Plows,	107	529
Beef, lb	s. 22,295	1,449	Seed sowers,	4	21
	os. 15,376 os. 37,069	1,389 2,410	Other machines,	-	174
	os. 37,069 os. 5,524	474			
Jame, wild		265	Pomestic Animals, etc.		\$31,812
	-/ -		Bulls,	6	412
Vegetables.	• •	\$7,539	Calves,	68	448
Asparagus, b'	neh's 35	5	Colts,	4	275
Beans, bi	u. 137	294	Dogs,	27	188
string and shell . bu		272	Ducks,	76 16	34 27
Beets, table bu	n. 203	173	Heifers,	70	1,131
Cabbage, he Carrots, bu	eads 4,021 u. 695	237 212	Hens and chickens,	5,875	2,401
delery, b'	neh's 110	13	Hogs,	74	1,037
Corn, green bu	u. 66312	677	Horses,	140	12,345
ueumbers, bu	u.) 327	326	Lambs,	544 201	764
	12,035	125	Milch cows,	201	7,267 1,100
	eads 922	23	Pigeons,	27	4
Onions, b	u. 89 ch's 150	109 7	Pigs	59	294
Parsley, b	10	5	Sheep: other than merino or		
Parsnips, bu		16	Saxony,	1,759	3,059
case, bi	n. 10	25	Steers,	28	675
green bi	u. 408	466	Turkeys,	220	335 16
Potatoes, bi	5,388	3,046	Other adminals,	_	10
Pumpkins,	neh's 86,500	265 2	Fruit Trees and Vines.		\$12,530
Radishes, b' Rhubarb, lb		16			
equashes, lb		196	Apple,	4,947	8,729
Tomatoes, b		47	Cherry,	31 70	34 70
Curnips, table bu	u. 2,113	982	Crab-apple,	25	10
			Peach,	531	459
Duonants			Pear,	714	1,368
Property.			Plum,	24	26
Land. ac	eres   11,24214	\$133,287	Quince,	1,003	1,161
Cultivated:		1	Waluut	3 546	672
Hay (used for), ac		29,109	Grape vines,	040	012
Principal crops (used for), ac	cres 151½	5,385		·	·
Iarket gardens, ac		1,362 25	A		
Vurseries, ac Orchards, ac	cres   131%	4.101	Aggregates.		
Seed gardens, ac	eres 134	95	Products.		\$77,369
Other cultivated, ac	eres 1883	7,808			
			Animal products,		6,807
Uncultivated:	2000 20002	38,572	Clothing, needle-work, etc.,		126 $17,622$
Permanent pasture, ac Other unimproved, ac		8,462	Dairy products,		1,303
Jnimprovable, ac	res 275%	757	Greenhouse products,		296
fines, quarries, pits, etc., . ac			Hothouse and hotbed products, .		3
-		1	Liquors and beverages,		194
Woodland:		11 000	Nursery products,		6,869
	eres 9084 eres 2,5114	11,036	Wood products,		3,852
Of 30 years or less, ac From seeds or transplanted	eres 2,5111 <sub>2</sub>	20,794	Wooden goods,		14
seedlings, ac	eres 26	405	Other products		1,926
	cres 432	4,944	Cereals		1,709
			Fruits, berries, and nuts,		8,786
Buildings.		\$158,282	llay, straw, and fodder,		14,274
Owelling-houses,	. 171	120,970	Meats and game,		5,987 7,539
Barns,	. 157	22,945	Vegetables,		1,088
Jarriage-houses,	. 24	670	Property.		\$351,977
Granaries,	. 45	809			
Hen-houses,	. 18	490	Land,		133,287
lce-houses,	. 6	345	Buildings,	• •	158,282 16,066
Outbuildings,	. 192	2,411 847	Domestic animals, etc.,	: :	31,812
			Therete to a send wines	•	12,530
Shops,	.   20	1,260	Fruit trees and vines,		12,000

COUNTY OF ESSEX. TOWN OF AMESBURY.

PRODUCTS AND PROPERTY.	Quantity	Value	PRODUCTS AND PROPI	ETY.	Quantity	V.1
Products.			For ts. Berries, and N			
Anima: Products.		\$5,591	Cherries	. bu.	7	- 1
Talf skins	1	1	Crab-apples,	. hu.	15	1:
andles (use lbs.	24	6		. bods.	20	100
danure cords	1,0211,	5,545	Currants.	. ui	277	27
Pelts,	5	2		. 41ts. . 141.7	149	1-1
Wool; other than merino			mapes,	11	5,441	210
or Saxony, lbs.	192	37	Huckleherries	qt	80	11
Cothing, Needle work, etc.	1	\$175	Mangoes,	. Int.	139	
•		1,1117	Melons,		4,275	: 41
hoes including "work on", pairs	1,450	175		. log.	216 s	27
on pairs	1,200	(1.7		. bu.	15	2
Dairy Products.		\$15,363		. qts.	61	-
Butter sale), lbs.	5,220	1,545	Sheilbarks	. bu.	57	15.
use), lbs.	4,790	1,342	Strawberries,	. qts.	44.025	4.44
Theese sale), lbs.	63-1	10	Hoys, Strace, and Fool			\$19.70
use) lbs.	40	6				
ream gais.	70	(1)		. tons	1 .	20
dilk gals.	\$4,805	15,400		. ton-	\$07.5	15,277
Food Products.		\$1,099		. ton-	155 f.	1.400
				. 1005	188	7.7
Canned fruit (use), ibs.	425	63	not classified	tons	1 2	h
Catsup use),	14	280	Straw,	. ton-	4	-41
cickles sale), bils.	46		, Fodder, barley 🔒 🗀	tons	4:,	a di
use bbis.	60	300		1001-	2201,	1.08
Vinegar sale', ga's.	1.742	269		. tons	251 <sub>4</sub> 89	27 47
บระ ยนไร.	199	4.5		. tons	- 11	11.
7) 1				. bu.	140	4
Greenhouse Products.		\$250		. bu.	401	- 11
Flowers, leaves, and vines, cut.	_	150				
Plants, flowering and other .	-	100	Mouts and Game.		•	50,55
				. Ibs.	12.611	1,00
Hothous, and Hothed Products.		81		. Ilis.	400	-
Fomato plants,	20	1		. 1bs.	30,821	2.01
			Veal	. 105.	7,782	51
Liquors and Beverages.		8406	Tegetables.			48,20
Cider (sale) gals.	1,884	221		. b'nch's	645	6
nec gale.	000	197		. bu.	274%	54
Cider, boded (use), gals.	30 16	81		. bu.	40	4
Wine use, gals.	10	+>		. bu.	- 27	
Narsery Products.		850		. bu.	75	4
,	100	50		. heads	19.50%	Ç111
Shrule,	100	.17		. bu. . b'nch's	1.55.	50 1.
Por ten Products.		83,602		. bu.	815	20
Eggs doz.	14,005	2,503		. bu./	15	1
Feathers,	60	10		4	3,673	11
Manure, hen and bird . bu.	983	523		. bu.	S.50	79
Poultry, dressed : chickens, 11c.	2,385	496		. bu.	100	-
				· bu.	601	39
Wood Produc's.		\$1,317		. bu.	176	10
Ashes use' hu.	28	7		. bu.	8,262	0.
Firewood (sale) cords	8	46	Pumpkins,	. lbs.	15.400	
	70	276 750	Rhubarb	. lbs.	260	7
Lumber 'sale M ft.	50		Squashes	. lbs.	6,800	1
use , M ft.	8	91		. bu.	161	
Posts, fence (sale),	\$00 60	140		. but.	1.645	11
	1	,	Not charitied,		_	
Other Products.		\$31	Property.			
Поле	5	1			1.155	215
Seeds, garden, field, and	. "		Cultivated:	arres	4,149 4	-12 .14
flower lbs.	15	30		. acres	1,035	1.30
			Principal crops used for			3 -
Circuls.		\$1,964	Orchards	. acres	182	1,40
Barley bu.	112	8.5	Other caltivated	. acres	182	× .
Corn. Indian bu.	5,183	1,648	** . 1.*			
pop bu.	115	1.32	I'ncultivated:	1411111111	1,688	11,6
Oats, bn.	97	45	Permanent pasture	. acres	43	1.1
Rye, bu.	25	2.1	Other unimproved	. Acres	Şi)	
7 T			Mines, quarries, pits, etc.,		7	4
Fruits, Berries, and Nuts.		\$7,555			1	
	6,1221		Woodland:		210	15."
Apples, bu.						
B'ackberries, qts.	285	32	Over 30 years' growth,	acres		
	285 60 551	33	Over 50 years growth, Of 50 years or less, Not classified,	. acres	495 47	18.41

COUNTY OF ESSEX. TOWN OF AMESBURY - Concluded.

PRODUCTS AND PROPERTY.	Quantity	Value	PRODUCTS AND PROPERTY.	Quantity	Value
Buildings.		\$134,624	Domestic Animals, etc Con.		
) welling-houses,	92	93,000	Steers,	6	\$204
Barns.	87 25	31,600 2,177	Other animais,	1	
Carriage-houses,	4	1,235	Fruit Trees and Vines.		\$12,034
franaries,	22	825	Apple,	4,635	8,575
ce-houses,		405	Butternut,	7.4	150
Outbuildings,		2,247	Cherry,	78	108
Sheds	. 17	680	Chestnut.	17	18
Shops	. 19	1,750	Crab-apple,	27	31
Other buildings,		615	Peach.	406	284
			Pear,	766	1,240
Machines, Implements, etc	.	\$13,546	Plnm, .	58	81
machines, implements, coo		1 1	Quince,	77	82 280
Carts, wagons, harnesses, etc.		8,520	Shellbark,	114	250 1 97
Cultivators		357 19	Walnut,	734	1.088
Feed cutters, · · ·	. 4 86	582	Grape vines,	194	1,000
Harrows,		61		1	
Hay cutters	10	375			
Hay tedders	. 8	71	Aggregates.		
Horse hoes,		581	Products.		\$72,624
Implements,	.   -	604	Animal products,		5,591
Manure spreaders,	. 4	265	Clothing, needle-work, etc.,		175
Mowing machines,	. 37	1,226	Dairy products,		18,363
Plows.	. 116	639	Food products.		1,099
Seed sowers,	. 11	106	Food products, Greenhouse products,		250
Other machines,	.   -	140	Hothouse and hothed products,		1
			Lionors and beverages,		406
Domestic Animals, etc.		\$26,906	Nursery products,		50
Intellegite Intelletts, coo.	. 10	225	Poultry products,		3,600 1,317
Bulis	. 10	422	Wood products		1,01
Calves	. 50	\$75	Other products,		1,93
Colts,	. 18	214	Cereals.		7,85
	44	829	Fruits, berries, and nuts,		19.76
Heifers		1,510	Hay, straw, and fodder, Meats and game,		3,88
Hogs,	. 88	1,194	Vegetables,		8,29
Horses,	103	10,675	vegetables,		1 0,21
Lambs,	. 13	43	Property.		\$376,55
Milch cows,	206	8,805			189,44
Oxen,	. 26	1,900	Land, · · ·		134,62
Pigeons, · · ·	.   135	21	Buildings,		
Pigs	. 63	326	Machines, implements, etc.,		26.90
Sheep: other than merino of	or	7.0	Domestic animals, etc., Fruit trees and vines,		
Saxony	. 42	148	Fruit trees and vines,		12,00

## COUNTY OF ESSEX. TOWN OF ANDOVER.

Products.  Animal Products.  Candles (use), lbs. Honey lbs.	3 251 3,296	\$22,359 1 58 22,220	Hothouse and Hotbed Products. Cabbage plants, Celery plants, Tomato plants,	5,100 85 2,148	\$77 22 6 49
Manure. cords Wood: other than merino or Saxony, lbs.  Clothing, Needle-work, etc. Shoes (including "work on"), pairs	400	\$0 \$218	Liquors and Bererages.         Cider (sale),	12,009 13,206 50 190 138	\$3,471 1,237 1,577 22 380 255
Initing Products	9,726 10,291 1,310 486,471	3,633 2,820 591 71,437 \$2,781 1,694	Nursery Products. Shrubs, Trees, fruit. ornamental Vines,	500 300 1,300 296	\$527 200 200 32 95
Catsup (use). qts. Dried fruit (use), lbs. Horse radish, grated (use), bot's Ice, tons Pickles (sale), bbls. Vinegar (sale), gals. (use), gals. Greenhouse Products.  Plants, flowering and other	255 61 5 245 10 2 2,227 1,645	42 6 1 310 25 7 413 288 \$215	Poultry, dressed : chickens, lbs. Poultry, dressed : other than chickens, geese, and tur-	34,078 25 5 2,159 9,089	8,342 75 1

COUNTY OF ESSEX. TOWN OF ANDOYER - Continued.

PRODUCTS AND PROPERTY.	Quantity	Value	PRODUCTS AND PROPERTY.	Quantity	Valae
Wood Products.		\$21,643	$\Gamma getables = Con.$		
Ashes sale), bu.  Fence rails (use), bu.  Firewood (sale), cords (use), cords  Hop poles (use), tumber (sale), Mft.  Posts, fence (sale), (use), (use),	::8	10	Cabbage, heads	812,196	\$15,655
Rongo mily (upp)	1,639	551	Carrots, bu.		1,205
Firewood sale) cords	1.650	6.246	Celery	25 510	313
(use), cords	1,235	7,278	Corn, green bu.	2,634	1,551
Hop poles .use),	25	1	Cucumbers,	1,0855	571
(use', M ft.	1,235 25 615 44 500 290	978	Dandelions bu	7.10	1 1/1
Posts, fence (sale),	500	100	Lettuce, neads	4,7.0	173
(use),	290	68	Caulillower, heads Celery, binel's Corn, green bu, Cucumbers, an, Dandelions, bu, Lettuce, neads Onions, bu, Parsnips, bu, Parsnips, bu,	1,741	1,554
Wooden Goods.		\$4	Parsning but	7,000	342
Axe handles (use),	8	4.	Pease, bu.	105	177
Axe nancies (use),	5		green bu.	1,417	2,619
other Products.		\$88	Pet toes	02 500	216 16,567
Corn, broom lbs.	275	23	Pumpkins,	25,000	241
Evergreen goods, lbs. Seeds, garden, field, and	-	7	Radishes, b'nch's	2,(1,1)	4.5
Hops,	5	3	Khubarb,	1 100	382
flower lbs.	4 9	14	Squashes	1,128 111,580 4,081 5,210	1,406
flower lbs. Soft soap (use), bbls.	9	41	Tomatoes, bu.	4,081	1,843
Cereals.			Turnipa, table bu.	5,210	1,856 1,047
Barley, bu.				_	1.031
C'arn Indian bu	160 15,309	145 6,130	I i		
Dep bu. Oats, bu. Rye, bu. Wheat, bu.	136 665 517	144	Troperty.		
Oats, bu.	665		Land. acres	16,8025.	\$726,581
Kye, bu.	517 16	441	Cultivated:		
wheat, bu.	10	9	Hay (used for), acres Principal crops (used for), acres	2,773	1 210.084
France, Berries, and Nuts.		\$15.938	Market gardens, acres	1 61	
Anules bu	20,865 1,895 7,819	8 111	Nurseries, acres Orchards, acres Other cultivated, acres	41.	4,710 1,700 7,155
Blackberries, qts.	1,505	232	Orchards, acres	1001;	7,155
Blueberries, qts.	1,595 7,819	722		1.445	111, 1-4
Charries bu.	13	9	Uncultivated:		
Chestnuts, bu.	3	9	Permanent pasture, acres	4,963 4	159.845
Citron, lbs.	20	i	Other unimproved, acres Unimprovable, acres	967 201	21.342 2,737
Crab-apples, bu.	13 40 <sup>1</sup> 2 20 27 627 971 80	29	Mines, quarries, pits, etc., acres	14	2,101
Currants	97 I	2,418			
Gooseberries, 4ts.	80	7	Woodland: Over 30 years' growth, acres	700	52,575
	47313	4.50	Of 30 years or less, acres	0.04837	109,254
Unal-lolomina so	2,646 1,310	111 101	Not classified, acres	1,454	30,575
Melous, Pears bu. Plums bu. Raspherries, qts. Shellbarks bu. Strawberries, qts. Thimbleberries, qts.	0 = 0 =	570	D.:///		\$115.10A
Pears bu.	5,100 4421/2 91/2	392			228,875
Pums, bu. Pasaberries	440 440	29 75	Dwelling-houses,	0.05	1.17 (050)
Shellbarks bu.	8	15	Carriage-houses.	43	9,696
Strawberries, qts.	11,365	1,461	Carriage-houses,	6	1.680
Thimbleberries, qts.	15	1	Granaries	14	2.050
Hay, Straw, and Fodder.		521 171	Greenhouses,	27	1,285 2,080 1,285 2,080 1,820
-		\$71,471	Ice-houses,	9	700
Hay, clover tons English tons	57 2,377	966 47,178	Outbuildings,	119	2,790 10,940
	671	8,611	Sheds,	.56	2.575
millet tons	7337	1,123	Shughter-bouses,	3	au9
not classified, tons	66 52	1,074	Stables,	7	$\frac{2,700}{1,600}$
millet tons millet tons not classified, tons Straw, tons corn tons dry, tons out tons rye tons Beets (for stock),	90	780 323	Other buildings,	-	
corn tons	630	3,230 1,093	Machines, Implements, etc.		\$50,085
dry tons	87	1,093			34.743
rve tons	281 2613	4,035 241	Carts, wagons, harnesses, etc., Cultivators,	174	SUP
	3,417	1,175	Feed entters,	-9	1,669
l'urnips (for stock), bu.	4,615	1,639	Harrows,	287 92	347
Words and Commi			Hay tedders,	21	703
Meats and Game.		\$13,910	Horse hoes,	85	$\frac{310}{1,409}$
Beef, lbs.	97,294 67,776	7,996 4,499	Horse rakes,	88	4,254
l'ripe, Ibs.	765	80	Implements, Manure sprewlers,	8	$\frac{4,254}{695}$
Zeal, lbs.	5,063	1,425	Mowing machines,	103	3,230
Togotoliles			Plows,	465 34	2,758 220
Vegetables.		\$52,110	Seed sowers,	- 04	1,555
l and a second s	2,518	242	Star machine,		\$100,29 <b>8</b>
Asparagus, b'nch's	10111				
Beans, bu. string and shell . bu.	4641; 1,257	549 934	Domes lie Animais, etc.		
Beans, bu.		9.14 100 866	Domestic Animais, etc.  Bees (swarms of),	48 34	164 1,351

COUNTY OF ESSEX. TOWN OF ANDOVER - Concluded.

PRODUCTS AND PROPERTY.	Quantity	Value	PRODUCTS AND PROPERTY.	Quantity	Value
Domestic Animals, etc Con.			Fruit Trees and Tines - Con.		-
Calves,	165	\$2,357	Walnut,	9	81:
Colts,	8	1,400	Grape vines,	1,744	1,60
Dogs,	108	912		7	-,
Ducks,	90	95			
Guinea towls,	10	8	Aggregates.		
Heifers,	161	4,620			
Hens and chickens,	8,497	4,707	Products.		\$300,95
Hogs,	514	4,382	Animal products,		22,35
Horses,	311	34,001	Clothing, needle-work, etc.,		21
Milch cows,	964	41,357	Dairy products,		78,48
Oxen,	82	6,200	Food products,		2,78
Pigeons,	168	53	Greenhouse products,		21
Pigs,	344	1,200	Hothouse and hotbed products, .		
Sheep: other than merino or		353	Liquors and beverages,		3,47
Saxony,	40	256	Nursery products,		52
Steers,	6	235	Poultry products,		11,14
F		*******	Wood products,		21,64
Fruit Trees and Vines.		\$37,612	Wooden goods,		
Apple,	18,100	31,485	Other products,		_ 8
Apricot,	6	6	Cereals,		7,18
Butternut,	49	7.	Fruits, berries, and nuts,		15,23
Therry,	491	756	Hay, straw, and fodder,		71,47
Chestnut.	160	183	Meats and game,		13,91
Trab-apple,	201	367	Vegetables,		52,14
Hickory,	40	55			
Mulberry,	8	S	Property.		\$1,335,76
Peach,	536	471	Land,		726,58
Pear	1,643	2,301	Buildings,		415.19
Plum,	157	163	Machines, implements, etc.,		53,08
Quince,	80	105	Domestic animals, etc.,		103,29
Shellbark,	1	15	Fruit trees and vines,		37,61

## COUNTY OF ESSEX. TOWN OF BEVERLY.

\$27		Narsery Products.	1		Products.
2	2	Trees, fruit	\$13,076		Animal Products.
25	100	ornamental	1	5	Beeswax (nse , lbs.
	1		8	10	Calf skins,
\$12,291		Poultry Products.	14	9	Hides,
9,115	37,209	Eggs, doz.	12,955	371 1,671 %	
400	400	fancy doz.	12,053	1,671 °g	Manure, cords Pelts
1	1.4	Feathers, lbs.			Pelts,
607	1,697	Manure, hen and bird . bn.	\$7,513	1	Clothing, Needle-work, etc.
2,143	8,841	Poultry, dressed : chickens, lbs. Poultry, dressed : other than			Boots (including "work
		chickens, geese, and tur-	3,612	9,070	on"), pairs
22	95	keys, lbs.	5	-	Crocheted goods (sale),
		Neje,	1	2	Mats (sale),
\$2,930		Wood Products.	5	15	Mittens (sale) pairs
	1			0.050	Shoes (including "work
5 209	20 431	Ashes (sale), bu.	3,887	9,950	on"), pairs
1,106	214	(use), bu. Firewood (sale), cords	857,729		Dairy Products.
1,559	325	(use), cords		1	•
2,000	200	Hoop poles (use).	999 910	2,665	Butter (sale), lbs.
30	2	Lumber (use), M ft.	910	2,476	(use), lbs. Cheese (use), lbs.
15	25	Posts, fence (sale ,	934	332	Cheese (use), lbs. Cream gals.
4	40	(use),	54,882	303,719	Milk, gals.
					-
86		Wooden Goods.	\$2,888		Food Products.
-1	14	Axe handles (use),	8	50	Canned fruit (sale), lbs.
2	1	Ox-yokes (use),	8	49	(use), lbs.
	1		2,500	500	Ice, tons
\$951	1	Other Products.	330	1,530	Pickles (use), bbls. Vinegar (sale), gals.
1	5	Hops, lbs.	37	175	(use), gals.
6	6	Hotbed mats (sale),	131		(1367)
95	90	(nse),	\$3,900		Greenhouse Products.
790	37013	Manure, sea cords	700	_	Flowers, leaves, and vines, cut .
		Seeds, garden, field, and	3,200		Plants, flowering and other .
59	62	flower lbs.	0,200		I hades, nowering that other
42.012			\$435		Hothouse and Hothed Products.
\$2,046		Cereals.	191	31,400	Cabbage plants,
72	87	Barley bu.	244	733	Tomato plants,
1,510	2,502	Corn, Indian bu.		1	
305	22915	рор	\$854		$Liquors\ and\ Beverages.$
83	127	Oats, bu.	406	3,848	Cider (sale), gals.
76	96	Rve, bu.	448	4,017	(use), gals.

COUNTY OF ESSEX. TOWN OF BEVERLY - Continued.

Quinices	PRODUCTS AND PROPE	RTY.	Quantity	Value	Products and Property.	quantity	1.
Apples	Fruits, Berries, and	Nuts.	1	\$6,164	Land — Con.		
Earberries	apples,	. Bu.	7,401	2,314	Nurseries, acres	1	~1.1
Blueberries	arberries,	, hu,	11.	- 3	Orchards, aeres	99	15. 10
Cherrics, bn. 122 23   Funchtivated: Corron.   18.5			1,139	174	Other cultivated, acres		17.485
Huckbeberies	ducherries,	qts.	3,390	295	Translation to 1		
Huckbeberies	itron	The	150	15	Parmament resture	1.551	107,093
Huckbeberies	rab-apples.	. bu.	-	1.1	Other unimproved agree	.101	57,444
Huckbeberies	ranberries,	. bbls.	521,	225	Unimprovable, acres		2,700
Huckbeberies	urrants,	. qts.	916	57	Mines, quarries, pits, etc., . acres		
Huckbeberies	rapes,	. ha. /	4812	64			
Melons			2,025	487	Woodland:	19.50	
Peaches   bot   5					Of 30 years growth, acres	005	32,000 \$3,655
Plums		, bu.	5	7	or so years or less, acres	1 221	20,000
Plums	cars,	. bu.	77213	658	Post Divine		
Hay, clover	lums,	. bu.	3	.5			8000,500
Hay, clover	uinces,	. bu.		35			100.850
Hay, clover	halltanka	. qts.					1.4.2.7
Hay, clover	trawherries.	· ou					9,087
Hay, clover	man deliter,	· qua-	254(1)	1,1/12	Greenhouses.		720
Hay, clover   tones   24   15   15   16   15   16   15   16   16	Han. Strang and Fac	der.	1	833 757	Hen-houses.		4.011
Hay, cover   Colors   English   Colors   Light   Colors   English   Colors   Light   Colors   English					Outbuildings,		3.105
meadow   1008   1321   1,1300   1500	lay, clover				Sheds,	65	6,765
millet tons salt salt salt salt salt salt salt sal	meadow				- Snops		4.1.55
Salt	millet .				. Garages.		5,645
Straw   Stra			431;				1,555
Straw   Corn   Cons   Corn	not classified, .	<ul> <li>tons</li> </ul>	4		vener oundings,	-	255
Corn	traw	. tons	4	82		1	
Carts, wazons, harnesses, etc., order of the property   Carts, wazons, harnesses, etc., order of the property   Carts, wazons, harnesses, etc., order of the property   Carts, wazons, harnesses, etc., order of the property   Carts, wazons, harnesses, etc., order order of the property   Carts, wazons, harnesses, etc., order orde	odder, barley	. 10us			Machines, Implements, etc.		805,470
Oat   tons   122   4   1,115   Feed entres   2.2   1,115   Feed contres   2.2   1,115   Feed entres   2.2   1,11	corn	. tons			Carts, wagons, harnesses, etc.,	-	26,100
Property   Property	dry	. tons			Cultivators,		545
Reets (for stock)   bu   2,052   451   Hay enders   12   Hay redders   12   Horse swarms   12   Horse swarms   12   Horse swarms   12   Horse swarms   13   Horse swarms   13   Hay redders   14   How redders   14   How redders   14   How redders   14   How redders   14   How redders   14   How redders   14   How redders   14   How redders   14   How redders   14   How redders   14   How redders   14   How re	oat	tons	131	1,110	reed cutters,		179
Turnips (for stock),   bu.   1,693   443   Hay tedders,   12   12   12   12   12   12   12   1	cets (for stock).	. bu.	2.052				1.125
Came, wild   10s.   1	urnips (for stock), .	. bu.			Hay cutters,		267
Came, wild   Dis.   Dis.   Tegetables   Dis.   D					Horeo boo		-14
Came, wild   Dis.   Dis.   Tegetables   Dis.   D		,		\$3,603	Horse nowers.		220
Came, wild   Dis.   Dis.   Tegetables   Dis.   D	ecf	. Ths.	\$ 395	617	Horse rakes.		5115
Came, wild   Dis.   Dis.   Tegetables   Dis.   Di	ork				Implements,	_	1.674
Came, wild   Capitables   Ca	eal	. lbs.			Manure spreaders	4 1	225
Seed sowers	ame, wild	. lbs.			Mowing machines,	57	1.5(20)
Asparagus, b'nch's bu. 166 bu. 566 beet greens, bu. 25 bu. 25 bu. 26 bu. 27 bu. 25 bu. 379,680 cets. bu. 4,100 bu. 366 bu. 366 beets. bu. 4,500 bu. 25 bu. 379,680 cets. bu. 566 bu. 367 bu. 4 bu. 4 bu. 4 bu. 4 bu. 4 bu. 566 bu. 560 bu. 566 bu. 5 b	17 . 17				Plows		14-11
Asparagus,				\$57,947		20	164
Beets. bu. 1,530	sparagus,	b'nch's	4,130	471			13111
Beets. bu. 1,530	eatis	. bu.	166		The state of the s		
Beets. bu. 1,530	string and shell .	, bu.			Pomestic Anima's, etc.		800,510
Cabbage greens	eet greens,	hu.			Bees swarms of `	31	205
Carbosze, beads 5,79,680 3,79,680 1,122 1 10gs, 64 1,122 1 10gs, 10gs, 10s 111 111 111 111 111 111 111 111 111	abbage greens.	. bu.					505
Carrots, bu. 5,672   1,122   1	abbage, ,	heads			Calves,	34	445
Cauliflower,	irrots,	. bu.	3,672		Dogs,		4 7.1
Celery	auliflower,	. heads	560	116			,
Dandelions   Du	elery	b'nch's				115	1,05,6
Dandelions   Dan	orn, green	. bu.	4,382			9,174	7.014
Dandellons   Dan	acampers,					131	1.858
Lettuce, heads 1,904 137 Mitch cows. 351 250 1000 1000 1000 1000 1000 1000 100	andelions.	. bu.			Horses,	250 0	25,595
Dulous   D	effuce,						26,239
Parships   bu.   293   297   Parships   bu.   293   297   Parships   bu.   293   297   Parships   bu.   293   297   Parships   bu.   266   72   Other animals   bu.   21,351   11,364   Potatoes   bu.   21,351   11,364   Potatoes   bu.   21,351   29   Apple   Ap	nions,	bu.	3,959				750
Perse, bu. 66 72 Turkeys. 12  Peppers bu. 726 684  Poppers, bu. 21351 11364  Pumpkins, lbs. 5,400 29  Radishes, binch's 100 4 Apricot. 11  Rindarb, lbs. 590 40  Spinach, bu. 336 83  Fumiles, lbs. 437,920 4.681  Fumiles, table bu. 964 4.45  Fumiles, table bu. 964 4.681  Fumiles table bu. 964 4.681  Fumiles table bu. 964 4.681  Fumiles table bu. 964 4.681  Fumiles table bu. 964 4.681  Fumiles table bu. 964 4.681  Fumiles table bu. 964 4.681  Fumiles table bu. 964 4.681  Fumiles table bu. 964 9.681  Fumiles table bu. 964 9.6	ar-lev.	bu.	0=	37			1.7
reac bu. 66 72 other animals,  green bu. 726 684 Other animals,  Peppers, bu. 30 14  Pontatoes, bu. 21,351 11.364 Fruit Trees and Vines.  Pumpkins, bs. 5,400 29 Apple. 4,865  Radishes, brinchs 100 4 Apricot. 1  Spinach, bu. 336 85 Butternut. 6  Squashes, bu. 437,929 4,681 Cherry. 136  Fumips table bu. 964 445 Fig. 11  Not classified,	r-nips,	. hu.	293	207	Turkers		
Peppers   Data	ease,	bu.	66		Other animais.	-	× 16
Potatoes	green	. UII.				1	
Pumpkins         lbs.         5,400         29         Apple         4,865           Radishes         b'nch's         100         4         Apricot         1           Rhubarb         lbs.         590         40         Butternut         6           spinach         but         336         83         Cherry         136           squashes         bu.         437,929         4,681         Cherry         136           formatoes         bu.         964         445         Chestuat         2           furnips         table         bu         964         445         Fig.         11           Not classified         mulbe         4         459         459           Property         Peach         2,040           Land         acres         5,5127s         \$585,391         Plum         102					E		526,2 s
Radishes,   b'inch's   100		1.1				1	
$\begin{array}{c ccccccccccccccccccccccccccccccccccc$	adishes.						16,000
Date   Date	limbarb,						
$ \begin{array}{c ccccccccccccccccccccccccccccccccccc$	oimach,	. bu.	386				47 639
$\begin{array}{c ccccccccccccccccccccccccccccccccccc$	juashes,		437,920				6
$ \begin{array}{c ccccccccccccccccccccccccccccccccccc$	omatoes,						116
Property. 150  Property. 450  Land. acres 5,5127 \$585,991 Plum. 102		. 1)11.	964				140
Property.         Peach.         459           Land.         acres         5,5127, \$585,991         Plum.         102	or crassified,		-	3,384			141
Land. acres 5,5127 \$585,991 Plum	-				Mulberta	4	4
Land. acres 5,5127 \$585,091 Plum	Property.						49 -
	77	11/12/00	E 5107	2000 1111			0,(64
	Cultivated:	астев	5,5127 <sub>8</sub>	\$485,091			252 350
Hay (used for), acres 1,40514 199,635   Shellbark,	ay (used for)	acres	1.4051/	199 695			5
Principal crops (used for), acres 413 <sup>1</sup> / <sub>2</sub> 57,189 Walnut.	rincipal crops (used for)	acres	4132				23
Market gardens, acres 2267 32,365 Grape vines,	arket gardens,	acres	2267	32,365			9618

COUNTY OF ESSEX. TOWN OF BEVERLY-Concluded.

PRODUCTS AND PROPERTY.	Quan	tity	Value	PRODUCTS AND PROPERTY. Quantity Value
Aggregates. Products.			\$206,111	Aggregates — Con.  Products — Con.
Auimal products, Clothing, needle-work, etc., Dairy products, Food products, Greenhouse products, Hothouse and hotbed products, Liquors and beverages, Nursery products, Poultry products, Wood products, Wooden goods, Other products,	· · · · · · · · · · · · · · · · · · ·		7,513	Cereals, Fruits, berries, and nuts, Ilay, straw, and fodder, 35,751         6,164           Hay, straw, and fodder, 35,751         35,751           Meats and game, 57,947         \$1,278,060           Land, 555,991         503,866           Buildings, Machines, implements, etc., 35,477         35,477           Domestic animals, etc., 66,516         66,516           Fruit trees and vines, 26,208         26,208

## COUNTY OF ESSEX. TOWN OF BOXFORD.

Products.			Wood Products.		\$6,907
to al Duadante		\$10.001	Ashes (sale), bu.	172	41
		3	(use), bu.	1,379 1,046½	347 3,043
Calf skins,	157	28	Firewood (sale), cords (use), cords	79212	2,578
Manure, cords	1,7711/2	9,490	Lumber (sale), M ft.	66	767
Wool, merino lbs. Wool, Saxony lbs.	600	120	(use), M ft. Posts, fence (sale),	200	$\frac{111}{20}$
Wool, Saxony Ibs. Wool: other than merino	15	3	Fosts, fence (safe),	200	
or Saxony, lbs.	1,735	357	Other Products.		\$33
or conseq,			Hotbed mats (use),	5	11
Clothing, Needle-work, etc.		\$300	Seeds, grass bu.	10	15 7
Shoes including "work			Soft soap (use), bbls.	2	'
он', pairs	2,500	300	Cereals.		\$3,491
		005 001	Barley, bu.	90	77
Dairy Products.		\$25,684	Buckwheat, bu. Corn, Iudian bu.	8	0.000
Butter (sale), lbs.	9,6 <del>14</del> 7,153	2,807 2,062	Corn, Indian bu.	3,905 53	2,880 69
(use), lbs. Cheese (use), lbs.	25	3,002	Oats, bu.	683	372
Cream, gals.	-X-X	3 24	Rye bu.	89	76
Cream, gals. Milk, gals.	153,517	20,788	Wheat, bu.	10	12
Food Products.		\$1,779	Fruits, Berries, and Nuts.		\$9,412
Canned fruit (use), lbs.	3,582	392	Apples, bu.	20,021	6,000
Cataup (use),	31 150	14	Barberries, bu.	18½ 205	18 21
Dried fruit (sale), lbs.	31 150 219 315 834	25 24 742	Blackberries, qts. Blueberries, qts.	563	82
(use), ins.	219 315	742	Butternuts, bu.	4414	33
Pickles (sale), bbls.	834 6	49	Cherries bu.	20/2	69
(430);	0	90	Citron lbs.	950 21½	
Vinegar (sale), gals.	2,288 598	383 117	Citron lbs. Crab-apples, bu. Crauberries, bbls.	366	1,707
use), gals.	990	111	Currants, qts.	340	33
Greenhouse Products.		\$27	Currants, qts. Goseberries, qts. Grapes, bu.	32 201	194
Plants, flowering and other .	_	27	Grapes,	40	72
5			Huckleberries, qts.	736	72
Hothouse and Hothed Products.		\$226	Mangoes, bu.	35 1,490	
Cabbage plants,	151,000	158	Melons, bu.	1,490	
Tomato plants,	1,961	68	Poore . htt.	25716	219
	}	A1 F04	Plums, bu.	132	9
Liquors and Beverages.	1	\$1,704	Raspberries, qts. Shellbarks, bu.	18	18
Cider (sale), gals.	10,583 4,984	1,080 528	Strawberries, qts.	7,005	716
(use), gals. Wine (sale), gals.	4,904		Thimbleberries, qts.	5	1
(use), gals.	50 33	36	Hay, Straw, and Fodder.		\$28,014
3* D 7 4		\$87	Hay, clover tons	3314	1 - 1
Nursery Products.		\$ 501	English tons	88732	16,855
Trees, fruit	240 21	78 9	meadow tons	609	4,696 226
Vines,			met alassified tone	17 134	1,290
Poultry Products.		\$5,216	Straw, tons	25	276
Eggs, doz.	13,730	3,422	Fodder harley	21	248
Feathers lbs. Manure, hen and bird . bu.	132	26	corn tons	149 111	1,498 951
Manure, hen and bird . bu.	1,545	822 899	dry tons	801	
Poultry, dressed : chickens, lbs. Poultry, dressed : other than	5,106	099	rve tons	814	93
chickens, geese, and tur-			Beets (for stock), bu. Turnips (for stock), bu.	97	43
keys, lbs.	291	47	Turnips (for stock), bu.	656	273
	1	<u> </u>	11		<u></u>

County of Essex. Town of Boxford - Concluded.

Animal Products.

Calf skins, .

Hides, . Manure,

PRODUCTS AND PROPER	IY.	Quantity	Value	PRODUCTS AND PROPERTY.	quantity	Valu
M. a. and Game.	,		\$7,167	Machines, Luple wats, et Con.		
Beef	Ibs.	26,450		Horse hoes,	5	÷
Mutton	lls.	0.4.0	354	Horse powers,	4	4
	lbs. Rs.	41,417	2,504 2,235	Horse raties,	46	1 6
car	108.	23,756	وروشوسا	Manure strenders.	6	1,6
Progetubles.			\$14,647	Implements, Manure sprenders, Mowing machines, Plows	57	1,5
Beans,	lan.	251%		Mowing machines. Plows. Send sowers. Thresbing machines.	198	1.0
s ring and shell .	bu.	530	455	Seed s wers,	14	,
	14.	7.1	63	Other machines,	5	3
Seets, tade : lathage, larrocs, ladlifower, lefery . Sorn, green . Sucumbers, .	bu.	395		Other machines,	-	-
lannois	heads let.	27,171 207 69	1,093	Domestic Animals, etc.		\$50,2
aulidower,	Litada	62	5			. 1
'elery'	heads binch's	1,750	117	Dulla	35	2,5
Corn. green	bu. bu.,	994	568	Calves,	78	. 5
Sucumbers,		7512	55	Colts,	4	, 6
	bu.	10,000	115	Dogs,	74	0
ettuce,	heads	52 616 690	76	Ducks,	101 124	2,1
ettuce,	bu	690	658	Hens and chickens.	3,400	2,5
arsuips	bu.	44	81	Calves, Colts, Dogs, Ducks, Heifers, Hens and chickens, Horses,	180	0.0
'case	bu.	14	14	Horses,	190	17,0
green	bu. bu.	652 2		Lambs.	45	, I
'otato s	bu.	11.685	6,451 141	Oyen	532 47	16,0
um, kilas,	los.	13,650	141	Pigeons.	\$5	0,:
tadishes,	b'nch's	10		Landes   Milch cows   Oxen   Oxen   Pigeons   Pigs   Oxen   Pigs   Oxen   Oxe	254	9
Chumarle,	lbs.	420	5	Sheep: other than merino or	1	
pinacl	bu. Ibs.	80 82,125		12.17.001)	347	1,6
Cometraes.	bn.	1.102	564	Steers,	14	1
	bu.	\$54	435	Contracting in the second		1
fot cassified		-	1,718	Fruit Trees and Vines.		\$22,0
Property.				Apple,	9,002	19,9
Land.	0.0000	10.000.00	5011 500	Butteraut	100 128	
Cultivated:	ACTOR	12,950%	\$004,100	Cherry,	1 1 1	
lay (used for),	acres	2,4023/	87,143	Crab-apple,	75	1
rincipal crops [used for),	acres	37112	17,136	Hickory,	j ő	
darket gardens	acres	29 ° 2	2,625	Mulberry	3	
Orchards	acres		3,120 3,123	Peach,	023 611	1,2
	40165	63 4	ن⊷ند ا <sub>و</sub> ن	Pluin,	93	175
Uncultivated:	0.070.0	1.50017	92.951	Quince, , ,	12	-
ermanent pasture,	30TES	4,100°-2 444°-2	6,559	Shellbark,	108	1
ther unenproved, nimprovalle,	acres	4612	279	Walnut.	32	
lines, quarries, pits, etc.,	acres	212	115	Grape vines,	561	, (
Woodland:				Aggregates.		
ver by years' growth,	acres	1,47114	72,540	Po 7 4		21110
)(S) years or less,	acres	3,851%	68,997			\$114,0
rom seeds or transplanted seedlings,		19	150	Animal products,		10,0
	MC1 CB	13	19	Atimal products, Clothing, needle work, etc., Pairy products, Food products, Greenhouse products.		25,6
Buildings.			\$193,915	Food products.		1,7
weiling-houses,		113	102,000	Greenhouse products		2,
larns		121	61,400	Hothouse and hotbed products, .		1
arriage-houses		47	9,465	Liquors and hevelopes		1,7
ider mills,		6 17	1,750 575	Nursery products, Poutry products, Wood preducts. Other products.		5,:
len-houses	•	1,	640	Wood products,		0,5
ce-houses,		4	190	Other products		
Outbuildings,		25	805	Cereas,		3,5
heds,		41	1,769	Fruits, berries, and buts,		25.0
hops	•	27	1,510 3,990	Hay, straw, and codder,		25.0
	•	_	0,000	Meats and game,		14,
Machines, Implements,	etc.		\$26,080			
arts, wagons, harnesses,		-	17,418	Property.		\$01.10
'ultiva'ors,		88	391	Land		054,7
'erd cutters,		18	126	Buildings,		18.4
larrows		95 43	661 207	Machines, implements, etc.,		24.0 53.2
lay tedders,		13	509	Fruit trees and vines,		22,0
	0					
	Coun	TY OF ]	ESSEX.	Town of Bradford.	1	
Products.				Animal Products - Con.		

. Ibs.

. lbs.

310

\$6,172

34 167 5,550

33 54 1,567

. cords

COUNTY OF ESSEX. TOWN OF BRADFORD - Continued.

PRODUCTS AND PROPERTY.	Quantity	Value	PRODUCTS AND PROPERTY.	Quantity	Value
Clothing, Needle-work, etc.		\$1,325	Fruits, Berries, and Nuts - Con.	Ì	
Boots (including "work	1		Raspberries, qts.	312	\$3.
on"), pairs Shoes (including "work	2,750	700	Shellbarks bn. Strawberries, qts.	3,705	91 398
on"), pairs	3,600	625	onawberries, qus.	0,103	080
		00.000	Hay, Strair, and Fodder.		\$25,190
Dairy Products.		£30,712	Hay, clover tons	26	
Butter (sale), lbs. (use), lbs.	2,151	702 1,472	English tons meadow tons	1,098 g 175	18,560 1,696
(use), lbs. Cheese (use), lbs.	4,968 50	1,4.2	not classified, tons	. 2712	358
ream, gals.	118	69	Straw, tons	16 22	230
Milk, gals.	170,834	28,461	Fodder, barley tons	375	176 $1,293$
Food Products.	1	<b>\$1,340</b>	corn tons	955	753
anned fruit (sale), lbs.	560	53	oat tons	106.	1,368
(use), lbs.	5,593	446	rye tons Beets (for stock), bu.	12 174	55
latsup (nse), qts.	309 20	83 2	Turnips (for stock), bu.	1,023	25
Oried fruit (use), lbs.	30	ວັ	36 mt		- 5≛ 0.44
Pickles (use), bbls.	714	118	Meats and Game.		\$5,043
Vinegar (sale), gals. (use), gals.	2,945 794	$\frac{496}{162}$	Beef, lbs. Mutton, lbs.	33.140	2,10
(use), gals.	134	102	Pork, lbs.	28,525	1,550
Greenhouse Products.		\$500	Tripe, lbs.	5(0)	30
lants, flowering and other .	-	500	Veal, lbs.	12,289	1,04
			Vegetables.		813,54
Hothouse and Hothed Products.		\$357	Asparagus, b'nch Beans, bu.		117
abbage plants,	25,400	137	Beans, bu.	1,1551	314 850
Telery plants,	$\frac{2,560}{4,591}$	27 193	Beet greeus, bu.	13	5.11
i omato piante,	4,031	150	Beets, table hu.	268	147
Liquors and Beverages.		\$2,118	Cabbage, heads Carrots, bu. Celery, b'nch	12,144	606 646
lider (sale), gals.	16.259	1,689	Celery b'nch'	8 2,450	169
(use), gals. Wine (sale), gals.	2,138	217 60	Corn, green bu.	1,500	\$20
(use), gals.	115	152	Cucumbers, bu./	135 8,730	140 110
.,			Dandelions bu.	100	130
Nursery Products.		\$1,260	Lettuce, heads Onions, bu.	13,750 103	237 93
Frees, fruit	1,100	610 500	Parsnips, bu.	146	120
ornamental	1,000	150	l'ease,	97	119
	-,	* 4 5 * 0	green bu. Peppers, bu.	1,135 21	$\frac{1.372}{35}$
Poultry Products.		\$4,558	Potatoes bu.	8.456	4,801
Eggs, doz. Manure, hen and bird . bu.	14,758 769	3,365 378	Pumpkins, lbs.	55,100	189 71
Poultry dressed : chickens, lbs.	5,104	1,115	Rhubarb, lbs. Spinach, bu. Squashes. lbs. Tomatoes. bu.	4,850 151	91
		03.021	Squashes 1bs.	54,275	576
Wood Products.		\$2,961	Tomatoes bu. Turnips, table bu.	1,349 51	817 16
Ashes (use), bu. Firewood (sale), cords	776 224	217 974	Turnips, table bu. Not classified,	-	944
(use), cords	389	1,613			
Lumber 'sale', M ft.	112	$\frac{45}{112}$	Property.		
(use), M ft.	9	112	Land. acres	4,433~	\$313,211
Other Products.		\$20	Cultivated:		
Hops, lbs.	76	29	Hay used for), acres	1,2253	146,980 36,950
( handa		\$4,311	Principal crops (used for), acres Market gardens, acres	3241 <sub>4</sub> 17	1,690
Cereals.		3,444	Nurseries, acres	1	300
Jorn, Indian bu.	5,097 320	490	Orchards, aeres	95 15° <sub>3</sub>	16,08 5,400
Dats, bu.	794	3264	Other cultivated acres	1.0%	0,40
Rye, bu.	70	51	Uncultivated:		F7 01
1 1 1 1 1 1 1 1 1 1 1 1 1 1 1 1 1 1 1		A0 588	Permanent pasture, acres Other unimproved, acres	2,058 \{ 98 \}	75.918 1,693
Fruits, Berries, and Nuts.		\$8,577	Other unimproved, acres Unimprovable, acres	17 "	12
Apples, bu. Blackberries, qts.	15,328 144	5,933 12	0 4444-1	1	
Butternuts, bu.	49	31	Woodland: Over 39 years' growth, . acres	6314	8,230
Therries, bu.	21	51	Of 50 years or less, acres	51514	21,84
Citron, lbs.	100	1 33			2070 00
Trab-apples, bu. ranberries, bbls.	6	100		, ,,,	8258,88
'mrrants, qts.	1,092	110	Dwelling-houses,	119 122	175,90 55,15
iooseberries, qts. irapes, bu.	330	350 350	Barns,	42	5,50
Grapes, bu. Huckleberries, qts.	250	25	Granaries	87	1,56
	1,755		Hen-houses,	14	61 35
				( *	
Melons, bu. Pears, bu. Plums, bu.	$\frac{1,092}{22^{1}_{2}}$	1,180	Outbuildings,	14	$\begin{array}{c c} 1,74 \\ 3,40 \end{array}$

County of Essex. Town of Bradford - Concluded.

PRODUCTS AND PROPERTY.	Quantity	Value	PRODUCTS AND PROPERTY.	Quantity	Value
Buildings - Con.			Fruit Trees and Vines.		\$51,146
Shops,	32	\$1.665	Apple,	9,021	08,002
Stables,	+	8,7(n)	Butternut,	46	112
Other buildings.	_	4,300	Cherry,	191	297
out out out		,	Chestnut,	71	102
			Crab-apple,	643	99
Machines, Implements, etc.		\$16,879	llickory,	8	26
2.44444			Peach,	5(c)	247
Carts, wagons, harnesses, etc.,	-	10,958	Pear,	3,470	9,974
Cultivators		304	Plum,	151	354
Feed cutters,	. 12	61	Quince,	244	417
Harrows,		458	Quince,	194	428
	. 28	102	Walnut,	0.0	40
Hav tedders,	. 5	160	Walnut, Grape vines,	855	
Horse rakes,	36	571			
Implements,	.   -	1,495			
M.anure spreaders,	. 6	400	Ammamataa		
Mowing machine.	54	1,005	Aggregates.		
	155	748	Products.		\$104.234
Seed sowers	10	114	Animal products,		6,172
Other machines,	_	473	Clothing, needle-work, etc.,		1,325
Other machines,			Clothing, needle, work, etc., .		30,712
Pomestic Animals, etc.		\$44,444	Dairy products,		
		4,	Foo I products,		1,340
Bees swarms of),	. 8	40	Greenhouse products,		357
Bulls,	. 13	374	Hothouse and hothed products,		
Calves	4.2	442	Liquors and beverages,		
Colts	20	220	Nursery products,		
Dogs,	49	561	Poultry products,		
Ducks,	32	24	Wood products,		2,961
Heifers	85	2,430	Utner products		20
Hens and chickens	4,849	3,765	Cereals. Fruits, berries, and nuts,		4,311
Hogs,	126	1,533	Fruits, berries, and nuts,		8,577
Horses.	171	20,480	Hay, straw, and lodder,		25,193
Lambs,		139	Meats and game,		5,043
Milch cows	389	13,008	Vegetables,		10.547
Oxen,	15	375			
Pigeons,	111	43	Property.		\$631 200
Pigs,	264	806	Land,		313,211
Sheep: other than merino or			Buildings,		258,883
Saxony,	23	99	Machines, implements, etc.,		1 57
Turkeys.	9	21	Domestic animals, etc., .		
Other animals,		54	Fruit trees and vines,		
Other animals,	_	04	rium nees and tines,		01,44

#### COUNTY OF ESSEX. TOWN OF DANVERS.

Products.		!	Liquors and Bererages.		\$1,281
Animal Products.		\$14,943	Cider (sale), gals.	8,158	850
Calf skins,	8	9	(use), gals. Cider, boiled (use), gals.	3,597	376 1
Hides,	10	40 20	Wine (nse), gals.	29	54
Manure,	2,2074	14,500	(= 1/)		
Pelts,	4	4	Nursery Products.		\$528
Wool: other than merino	200	30	Trees, fruit	30	103
or Saxony, lbs.	200	50	ornamental	550	400
Dairy Products.		\$76,662	Vines,	500	25
Butter (sale), lbs.	2,008	562	Poultry Products.		\$9,015
(use), lbs. Cream, gals.	7,5×1 1,007	2,564 1,260	Eggs, doz.	24,104	5,871
Milk, gals.	394,501	72,276	fancy doz.	4	4
			Feathers,	1.178	18 380
Food Products.		\$1,530	Poultry, dressed; chickens, lbs.	15,445	2,699
Canned fruit (use), lbs.	670 54	102	Poultry, dressed tother than		
Catsup (use), qts. Dried fruit (use), lbs.	25	10	chickens, geese, and tur- keys, lbs.	285	43
Ice, tons	675	675	10,5,	230	40
Pickles (sale), bbls.	1712	55 10	Wood Products.		\$2,792
(use), bbls. Vinegar (sale), gals.	3.041	547	Ashes (use), bu.	679	182
(use), gals.	858	128	Firewood (sale), cords	351	1,224
Greenhouse Products.		<b>\$</b> 913	Posts, fence (sale), cords	205 627	1,195
			Posts, fence (sale),	100	15
Flowers, leaves, and vines, cut. Plants, flowering and other .	-	350 563	(),		
riante, nowering and other		000	Other Products.		\$1,869
Hothouse and Hothed Products.		\$1,129	Hops lbs.	50	25
Cabbage plants,	121,900	389	: Hotbe I mats (use),	50	100
Caulinower plants,	2,000 37,300	20 174	Manure, sea cords Roots and herbs, medicinal	131	5.54
Celery plants,	24,141	546	and aromatic	_	980

County of Essex. Town of Danvers - Continued.

PRODUCTS AND PROPERTY.	Quantity	Value	PRODUCTS AND PROPERTY.	Quantity	Value
Other Products - Con.			Vegetables — Con.		
eeds, garden, field, and	-   -		Squashes, lbs.	292,641	\$3,109
flower lbs.	310	\$205 5	Tomatoes, bu	2,959	1,273 77
oft soap (use), bbls.	1 1	3	Turnips, table bu. Not classified,	2,223	1,80
Cereals.	• •	\$2,260			1,00
Sarley, bu.	20	20	Property.		
lorn, Indian bu.	3,306 222	1,826 221	Land. acres	6,53812	\$427,34
	300	120	Cultivated:		
ats, bu.	100	73	Hay (used for), acres	1,8711/2	162,92 64,30
		\$9,045	Principal crops (used for), acres Market gardens, acres	570 2661 <sub>2</sub>	35,12
Fruits, Berries, and Nuts.	15,151	6,395	Nurseries, acres	11/2 613/4	18
pples, bu. arberries, bu.	10,151	9	Orchards, acres Other cultivated, acres	6134 324½	6,49 $31,22$
	470	81	Other cultivated, acres	024/2	01,22
lueberries, qts. utternuts, bu.	2,783	188 4	Uncultivated:	2 - 10	05.01
herries, bu.	114	3	Permanent pasture, acres	2,513 389	85,61 9,66
hestnuts, bu.	31/2	6	Other unimproved, acres Unimprovable, acres	4114	2,69
lackberries   qts   qts   utternuts   bu   herries   bu   hestants   bu   hestants   bu   rab-apples   bu   ranberries   bbls   urrants   qts   cooseberries   qts   rapes   bu   los   2 147	1 460	Mines, quarries, pits, etc., acres	14	1,10	
urrants,	654	102	Woodland:		
ooseberries, qts.	226	22	Over 30 years' growth, acres	911/2	9,36
rapes, bu.	69½ 470	137 19	Of 30 years or less, acres	391	18,65
elons.	1,150	113	Buildings.	1	\$376,76
ears, bu.	4761/2	404	_	167	242.43
lums, bu.	1 2	3 12	Dwelling-houses,	168	103,4
uinces, bu. aspberries, qts. hellbarks, bu. trawberries, qts. himbleberries, qts.	350		Carriage-houses,	46	6,5
helibarks, bu.	14	27	d	10	81
trawberries, qts.	8,189	1,011	Hen-houses.	9 8	1,03
nimuleberries, qts.	80	11	Ice-houses,	8	2,43
Пау, Straw, and Fodder.		\$47,624	Outbuildings,	53 65	4,28
ay, clover tons	341/2	600	Greenhouses, Hen-houses, Ice-houses, Outbuildings, Sheds, Shops, Storehouses,	17	6,87
English tons	1,67834	33,394	Storehouses,	5	1,43
meadow tons	315½ 36½	3,010 491	Other buildings,	-	1,5
millet tons	5114	568	Machines, Implements, etc.	• •	\$37,93
not classified, tons	i 59	919	Carts, wagons, harnesses, etc.,	700	25,38 71
traw, tons odder, barley tons	$\frac{22}{1024}$	371 1,247	Cultivators,	136 22	13
corn tons	62612		Harrows,	147	1,36
corn tons dry tons oat tons	6	57	Harrows,	50	20
oat · · · tons	9634 85½	1,667 1,118	Harsa hoes	29 32	2:
rye tons eets (for stock), bu.	4,905	1,082	Horse hoes,	61	1,2:
urnips (for stock), bu.	2,256	472	Implements,	12	2,20
Meats and Game.		\$8,063	Manure spreaders,	61	2,29
	57,820	3,973	Plows,	288	1,6
futton lbs.	350	31	Plows,	61	43 28
ork, lbs.	48,862	3,372	Other machines,	1 -	1
real, lbs.	10,084	687	Domestic Animals, etc.	1	\$68,1
Vegetables.		\$99,005	Bees (swarms of), · · ·	11	3
snaragus h'ne	h's 7.095	731	Bulls,	9 53	6
sparagus, b'nc eans, bu.	11512	262	Calves,	8	5
		1,131		45 971	3
sering and shelf deet greens, bu. deets, table bu. labbage greens, bu. labbage, head arrots, bu.	5.188	2 150	Ducks, Guinea fowls, Heifers,	271	1
abbage greens, bu.	20	5	Heifers,	76	1,5
abbage, head	8 387,102	15,050	Hens and chickens,	7,087 398	4,1 3,1
larrots, bu. lauliflower, head	s 600	66	Horses	263	25,6
Celery, b'nc	1's 19,726	1,354	Horses,	717	27,5
oru, green bu.	3,529 150	2,021 214	Oxen,	28	2,8
ucumbers, bu.	251,725	371	Pigs, Sheep: other than merino or	204	1 °
andelions, bu.	2,987	1,302	Sazony,	53	2
ettuce, head		613	Other animals,	-	1
Onions, bu.	30,603 2,407	24,304 1,576	Fruit Trees and Vines.	1	\$26,9
Pease, bu.	304	241		7,720	20,9
green bu.	1,755	1,687	Apple,	7,720	
Peppers, bu. Potatoes, bu.	38,577	21,624	Cherry,	55	1
Pumpkins, lbs.	13,610	110	Chestnut,	41	
Radishes, b'nc	h's 500 19,000	25 229	Crab-apple,	33 1	
Rhubarb, lbs.					

COUNTY OF ESSEX. TOWN OF DANVERS - Concluded.

PRODUCTS AND PROPERTY.	Quantity	Value	PRODUCTS AND PROPERTY. Quantity	Value
Fruit Trees and Vines - Con.			Aggregates - Con.	
Peach, Pear, Pear, Plum, Quince, Shellbark, Walnut, Grape vines,	716 1,368 46 38 46 164 628	\$582 3,258 113 56 863 216 762	Products Con.  Nursery products, Poultry products, Wood products, Other products, Cereals, Fruits, berries, and nuts, Hay, straw, and folder,	\$529 9,015 2,791 1,869 2,260 9,043 47,624
Aggregates.			Meats and game, Vegetables,	8,060
Products.  Animal products, Dairy products, Food products, Greenhouse products, Hothouse and hothed products, Liquors and beverages,		\$266,049 14,943 76,662 1,500 913 1,129 1,281	Property.  Land, Buildings, Machines, implements, etc., Domestic animals, etc., Fruit trees and vines,	\$937,207 427,344 376,768 37,964 69,172 26,989

## County of Essex. Town of Essex.

Products.			Wood Products - Con.		•
Calf skins,	20 50 1,03614	15 12	Firewood (sale), cords (use), cords (use),	47612 496 3213 5 6 100	2,836 615 92 31
Clothing, Needle-work, etc.		\$537	(use),	30	33 6
Boots (including "work on"), pairs Crocheted goods (sale),	400	520 17	Wooden Goods. Anchor stocks (sale), (use),	57 6	\$41 35 1
Dairy Products.			Ox-bows (use), pairs Ox-yokes (use),	1 1	1
Butter (sale), lbs. (use), lbs. Cream, gals. Milk, gals.	\$45 2,953 80 179,758	229 865 69 27,603	Other Products.		\$266
,			Manure, sea cords Seeds, garden, field, and		16
Food Products. Canned fruit (use), lbs.	858	\$2,133 181	flower	-	250
Catsup (use), qts.	32 100	10	Cereuls.		\$1,036
Dried fruit (nse), lbs. lce,	1,600 1	1,600 5	Barley, bu. Corn, Indian bu. pop bu. Oats, bu.	294 805 36 55	255 667 48
(use), bbls. Vinegar (sale), gals. (use), gals.	1,060 430	214 107	Oats, bu. Rye, bu. Fruits, Berries, and Nuts.	47	45 45
Greenhouse Products.		\$75	Apples bu.	3,714	\$6,905 1,988
Flowers, leaves, and vines, cut . Plants, flowering and other .	=	50 25	Barberries, bu. Blueberries, qts. Crab-apples, bu.	1,770 5	1,555 165 4
Hothouse and Hothed Products.		\$575	Cranberries, bbls. Currants, qts.	63 75	297 7
Cabbage plants,	22,800 25,125	170 405	Grapes, bu. } Melons,	42 1,240 300	80 52 35
Liquors and Beverages.		\$534	Peaches, bu.	2	5
Cider (sale), gals. (use), gals. Cider, boiled (use), gals.	2,721 2,391 4	274 256 4	Pears, bu. Plums, bu. Quinces, bu. Raspberries, qts.	257 2 4 32	245 7 16 8
Poultry Products.		\$4,835	Shellbarks, bu.	87	90
Eggs, doz. Feathers, lbs.	16,317 15	3,884 1	Strawberries, qts.  Hay, Straw, and Fodder.	41,300	3,904 \$35,497
Manure, hen and bird bu. Poultry, dressed: chickens, lbs. Poultry, dressed: turkeys, lbs. Poultry, dressed: other than	304 3,262 300	91 783 72	Hay, English tons meadow tons millet tous	90414 2314 11	13,470 273 195
chickens, geese, and tur- keys, lbs.	16	4	salt tons not classified, tons Straw,	1,157 117.1 13	12,510 1,132 220
Wood Products.		\$6,001	Fodder, barley tons	14 1951	$\frac{162}{1.414}$
Δshes (sale), bu. (use), bu.	50 <b>35</b>	13 16	dry tons	712 912	60 108

COUNTY OF ESSEX. TOWN OF ESSEX - Concluded.

PRODUCTS AND PROPERTY.	Quantity	Value	PRODUCTS AND PROPERTY.	Quantity	Value
Hay, Straw, and Fodder - Con.			Machines, Implements, etc.—Con.		
	51/2	<b>\$</b> 131	Feed cutters,	5	\$18
odder, rye tons Beets (for stock), bu.	2,570	534	Harrows,	60	616
'urnips (for stock), bu.	960	183	Hay cutters,	8 18	35 <b>5</b> 23
		*0.01	Hay tedders,	12	96
Meats and Game.	1	\$3,045	Horse hoes,	42	882
Seef, lbs.	3,100	168	Implements,	-	2,192
Pork, lbs.	35,365 9,437	2,155 679	Mowing machines,	133	1,720 893
Yeal,	20	10	Plows,	9	57
initially with a second			Seed sowers,		441
$\Gamma_{egetables}.$	1	\$15,781			
Asparagus, b'nch's	5,535	511	Domestic Animals, etc.		\$38,110
Beans, bu	95	206	Bulls,	13	239
string and shell bu.	300 242	328 93	Calves,	40	289 250
Beets, table bu. Cabbage, heads		5,110	Colts, · · · ·	19	123
larrots bu.	63	17	Dogs,	27	18
Corn, green bu.	1,420	903	Guinea fowls,	9	3
Cucumbers, bu.	35 3,750	42 33	Heifers,	89	1,413
Dandelions, bu.	21	26	Hens and chickens,	3,160 95	1,700 1,55
nions bu.	220	199	Hogs,	117	13,10
Parsuips, bu.	24	23	Milch cows,	387	14,36
Pease, bu.	14 171	19	Oxen,	53	4,11 35
green bu.	65	227	Pigs.	87	35 45
	6,609	4,164	Steers,	38	6
Pumpkins lbs.	5,202	33	Other animals,	_	5
Spinach, bu. Squashes, lbs.	2	1			*01.44
Squashes, lbs.	106,440 1,278	984	Fruit Trees and Vines.		\$31,44
Tomatoes, bu. Turnips, table bu.	1,839	754 758	Apple,	3,022	21,24
Not classified,		1,208	Cherry, · · · ·	5 14	5
.,,	1		Crab-apple,	130	45
Property.			Hickory, · · · · · · · · · · · · · · · · · · ·	427	1,69
7/			Pear,	919	4,13
Land. acres	5,1903	\$237,905	Pium,	58 61	19
Cultivated:	8271/2	92,100	Quince, · · · ·	210	2,20
Hay (used for), acres Principal crops (used for), acres	214 3g	24,940	Shellbark,	125	54
Market gardens, acres	261/2	3,305	Grape vines,	249	76
Nurseries, acres	11	1,100	•		<u> </u>
Orchards, acres	2834	3,375			
Seed gardens, acres Other cultivated, acres	5334	400 4,315	A mmno mo to 5		
Other cultivated, acres	00/4	1,010	Aggregates.		
Uncultivated:			Products.		\$112,43
Permanent pasture, . acres	1,44234	35,520	Animal products,		6,4:
Other unimproved, acres	158 1,245	3,960 32,250	Clothing, needle-work, etc.,		5
Unimprovable, acres	1,240	0=,=00	Dairy products,		29,7
Woodland:			Il Food products, • • •		2,1
Over 30 years' growth, . acres	293	16,650	Greenhouse products, Hothouse and hothed products,		5
Of 30 years or less, acres	88712	19,990	Liquors and beverages,		5
Buildings.		\$101,640	Poultry products,		4.8
		30,050	Wood products,		6,∪
Dwelling-houses,	78 91	57 845	Wooden goods,		2
Barns,	31	57,845 4,735	Other products,		1,0
Granaries,	11	530	Fruits, berries, and nuts, .		6,9
Hen-houses,	28	800	Hay, straw, and fodder,		35,4 3,0
	8 35	340 1,630	Meats and game,		15,7
Hog-nouses,	35	1,870	vegetables,		1
Hog-houses,		2,010	Property.		\$408,
Hog-houses, Outbuildings,	27	2,010			1 207 6
Hog-houses,		1,770	· · · · · · · · · · · · · · · · · · ·		2013
Hog-houses, Outbuildings, Sheds, Shops,		1,770	Land,	: : :	101,€
Hog-houses, Outbuildings, Sheds, Shops,		1,770 \$29,471	Land.   Buildings,   Machines, implements, etc.,	: : :	237,9 101,6 29,4
Hog.houses, Outbuildings, Sheds, Shops, Other buildings,	27	1,770	Land.   Buildings,   Machines, implements, etc.,		101,6

## COUNTY OF ESSEX. TOWN OF GEORGETOWN.

Products.	Animal Products - Cou.	
Animal Products.  Beeswax (sale), lbs. Honey, lbs.		8 936½ \$5,171 359 91

# ${\tt AGRICULTURAL\ PRODUCTS\ AND\ PROPERTY-Continued}.$

County of Essex. Town of Georgetown—Continued.

PRODUCTS AND PROPERTY.	Quantit	y Value	PRODUCTS AND PROPE	RTY.	Quantity	Value
Clothin 7. Needle-work, etc.	1.	\$2,053	Creats - Con.			
Boots (including "work on"), pairs Clothing (including "work on"),			Oats,			
on"), pairs	8,828	956	111	. bu.	93	\$4
on"),		55				, ,
on"), Shoes (including "work on"), pairs		0,	1 1			\$8,90
on "), pairs	7,735	1,040		. bu.	17,668	4,80
Inici Products.		\$17,575		. gts.	770	2 7
Butter saic'	11,006				19,609	1,40
(use, lbs.	7,208	1,920	Cherries.	. bu.	2417	1
Cream	42	5	Citron, .	. 1bs.	12 t <sub>1</sub> 360	2
Milk, gals.	103,S24	12,672	Crab-apples,	· bn.	8	
	,,	12,012	Currants,	. bbls.	254 456	1,149
Fund Products.		\$1,088	Gooseberries,	qts.	128	7
Canned fruit (use), lbs.	4,015	482	Grapes,	. bu. ) lbs. }	100	91
Catsup (sale),, 118.  Catsup (sale),, 118.  Dried fruit sale),, 1bs.  Horse radials grated (sale)	120	12	Huckleherries	. qts.	9,464 1,543	259
Dried fruit sale), lbs.	150	15	H Malana		233	1:
Horse radish, grated (use), bot's	125	12	Plums.	. bu.	6.29	448
Ice, tons	5 110	1 147	Quinces,	. bu.	10 91/2	25 28
Pickles Sale, bbls.	37	26	Kaspberries,	. qts.	147	7
Vinegar sale)	1,428	79 238	Strawberries,	. bu. . gis.	1,703	117 264
lee, 'tons Pickles sale', bbls. Vinegar sale', gads. Vinegar sale', gads.	312	68		qts.	85	264
Gre nicouse Products.		0707				
Plants, flowering and other .		\$765	Huy, Straw, and Fod			\$21,114
	-	765	Hay, clover	ons ons	381,	607
Hothouse and Hothed Products.		\$8	meadow .	tons	6871 <sub>4</sub> 238	18,009 2,253
Cabbage plants,	2,140	2	millet	1	2	52
Celery plants,	60	6		tons	43	410
Liq ors and Beverages.		\$1,944	Straw, Fodder, barley corn dry oat rye .	TOUS	49 <sup>1</sup> 4 10 <sup>1</sup> 3	598 142
Cider (sale),	12,923	1,296	Fodder, barley	tons	6:,	7.0
(use),	4,613	481	dry	tons	3901; 1403 <sub>4</sub>	2,358 1,020
Vine (sale),	66 52	28	oat	tons	2514	355
Wine (sale), use, use, use,	5	137 2	Beets for stock)	lens	4.12	65
Narscry Products.				bu.	340 390	79 81
	- 1	\$29	Meats and Game.			20.107
hrubs, Tees, fruit	40 55	4 25		lbs.		\$6,497
Pou'try Products.			Mutton	11 -	34,562 516	2,324 41
Today Trooners.		\$6,303	Pork,	lbs.	44.018	2,751
eathers	22,159 54	3,773	Game, wild	lbs.	13,630 110	1,355 26
ggs, doz. eathers lbs. tanure, hen and bird . bu.	1,296	556			110	_')
oultry, dressed: chickens, lbs. oultry, dressed: turkeys, lbs	12,243	1,952	Vegetables.			\$11,727
i i	00	16	Asparagus,	b'nch's	250	30
Wood Products.		\$9,156	string and shall	bu.	319 216 G	585 291
shes sale , hu. (use) . hu. ence rails (use) . hu.	95	27			3 1	2
ence rails (use).	1,744 100	541 15	beets, table	bu. uch's	2394 200	196 5
	1,036	3,670	Cabbage,	heads	13,139	537
(use), cords umber (sale), Mft.	700 19436	2,615	Cabbage, Carrots. Cauliflower, Celery. Corn. green. Cucumbers,	bu.	836 50	259
(use, M ft.	4	2,205	Celery,	b'nch's	356	5 35
osts, fence 'sale'),	100	20	Corn, green	hu.	900	449
**	30	3	-	···· /	10,203	40
Wooden Goods.		\$8	Dandelions,	u.	12	10
xe handles sale),	20	4		bs.	250	27
x-bows (use), pairs	9 1	2	Martynias,	hu.	2	2
hipstocks (use),	4	1		m.	2071.	203
Other Products.	1	- 1	Pease,	u.	28.2	51 52
		\$95	green .		256	337
	53	83	Peppers,		9,247	38 4,913
eds, garden, field, and	ļ	99	Pumpkins,	bs.	40,280	4,913 52
flower lbs.	10	1		nch's	25	1
Cereals.		\$9.055	Spinach,	113.	1,050	18 2
rley, bu	53	G=1001	Squashes,	hs.	12,850	225
rn, Indian bu.	2,971		Tomatoes,		153 3,458	93 1,366
pop bu.	3312					

# ${\tt AGRICULTURAL\ PRODUCTS\ AND\ PROPERTY-Continued}.$

# County of Essex. Town of Georgetown — Concluded.

PRODUCTS AND PROPERTY.	Quantity	Value	PRODUCTS AND PROPERTY.	Quantity	Value
Property.			Domestic Animals, etc Con.		
	0.0091	\$217,392	Hogs,	105	\$1,414
Land. acres	0,200;2	\$211,002	Horses,	136	11,775
Cultivated:	1.031	60.854	Lambs,	21	108
ay (used for,, acres	24434	15,574	3.613 3	256	10,528
incipal crops (used for), acres arket gardens. acres	10	1.102	Oxen, . · · · ·	24	1,600 64
rket garden	6217	6.679	Pigeon .	119 119	492
chards, acres her cultivated, acres	10334	7,091	Oxen, Pigeons. Pheep: other than merino or	119	45.
ner cultivated,				.10	200
Uncultivated:			Sazony,	3	300 207 24
acres soctore	2,05412	48,301	Steers. Other animals,	-	24
her unimproved, acres	359	7,346	Otner animais,		
improvable, acres	5234		Fruit Trees and Vines.		\$39,07
ines, quarries, pits, etc., acres	1/2	225		10,466	30.44
	1		Apple	19,490	
Woodland:	60316	26,935	Butternut	96	. 17
er 30 years' growth, acres	1,6811/2		Cherry, Chestnut,	5	10
30 years or less, acres	1,00172	01,110	Carl apple	57	
		\$229,102	Ulabory	57 31	11
Buildings.			Mulherry.	56	4
welling-houses,	164	164,140	Hickory, Mulberry, Peach	1 270	1.
arms	154	48.210	Pear · · ·	1,734 84	5,65
arriage-houses	24	2,720	Dinna	84	20
	14	450	Ouince, · · · ·	56	10
og-houses, · · ·	5 45	115 1,310	Quince, Shellbark, Walnut.	122	47
oultry-houses,	35	1,035	Walnut. · · ·		
utbuildings	71	3.920	Grape viues.	1,156	1,47
ranaries. og.houses, oultry-houses, utbuildings. heds. hops,	37	2,502			
nops,	5	1,930			1
tables,	7	1,040	Aggregates.		
tables, torebouses. other building	_	1,700	Products.		894,7
ther bunding			Animal products, Clothing, needle-work, etc. Dairy products, Food products, Greenhouse products, Hothouse and hothed products. Liquors and beverages. Nursery products. Poultry products.		5 5 4
Machines, Implements, etc.		\$14,313	Animal products,		2.0
Machines, Implements,		9,556	Clothing, needle-work, etc		17.5
arts, wagons, harnesses, etc.,	62		Dairy products,	•	1.0
ultivators	5		Food products.		
'eed cutters,	66		The area and bothed products.		
111.10	45	187	Lioners and heverages.		1,9
lay cutters.	10	56	Versory to odnets.		
Iorse notes	26	209	Pontry products		6.0
roulements.	-	2,217	Wood products,		9,1
foreing machines.	24		Weoden goods,		-
lay cutters.  forse hoses.  forse rakes,  mplements,  fowing machines.  lows,  lows,	146		Hothouse and horsed products. Liquors and beverages. Nursery products. Poultry products. Wood products, Wooden goods, Other products, Cereals. Fruits, berries, and huts,		1 00
	7		Cereals.		2,1
other machines	-	146			
	1		Hay, straw, and fodder		6.
Domestic Animals, etc.	١.	. + \$33,243	Hay, straw, and fodder  Meats and game, Vegetables,		11.
	39		\ egetables,		,
Sees (swarms of),	19	41.5	Property.		\$533,
Bulls	56		Froperty.		01=
Calve-,	37	5.011	Land, · · · ·		. 21
Jogs, · · · ·	47	33	Buildings,		رائيست. 11
Dogs, Ducks, Guinea fowls, Heifers, Hens and chickens,	5	4	Land. Buildings, Machines, implements, etc.,	•	99 99
orumea rowie,	71	1,449	Machines, implements, etc.,  I omestic animals, etc., Fruit trees and vines,		. 20.
	5,005				. 009

# COUNTY OF ESSEX. CITY OF GLOUCESTER.

Products.  Animal Products.  Beeswax (use\ lbs. Cair skins, Hides Honey Manure, cords	. 5 13 9 250 935	\$4,590 3 6 103 62 4,716	Food Products.  Canned fruit (use), lbs. Catsup (use), tons Ice, bbls. Pickles (use), bbls. Vinegar (sale) gals. (use, gals.	159 20 3,000 1-3 1,630 370	\$3,064 21 2 3,000 10 255 76
Clothing, Needle-work, etc.  Shoes (including "work on"), pairs	1,000	\$100 100	Greenhouse Products. Flowers, leaves, and vines, cut. Plants, flowering and other	= 1	\$6,950 2,000 4,950
Dairy Products.  Butter (sale), lbs. (use), lbs. Cheese (use), lbs. Milk, gals.	300 1,500 40 218,395	\$46,983 100 513 4 46,366	Hothouse and Hotbed Products.  Cabbage plants.  Celery plants,  Tomato plants,	50,000 1,000 18,300	\$682 300 10 372

COUNTY OF ESSEX. CITY OF GLOUCESTER — Continued.

PRODUCTS AND PROPE	ETY.	Quantity	Value	PRODUCTS AND PROPERTY.	Quantity	7. :
Liquers and Berera	o.,		\$1,185	Vertitalis - Con.		
Cider 'sale',	. 2al	7.254	\$23	Beans, string and shell . bu.	7 /	5752 17
test	. 2000	2,418	852	Beet greens	\$7.5	17 44_
$P_{t} = r \cdot P_{T} \cdot dr$ .			\$5,442	b'min's y	7 5 03	V
Eggs,	. il. /.	25,525	0,000	Cabbage, heads	414	2567 <del>-</del> 146
fancy	dez.	50 40	25 10	Carrots, bu. Caulidower hads	111	141
Manure, Is n and bir i	. 103.	506	151	Celery,	1	1.00
		6,435 560	1,475	Corn, green bu. Cucumbers, i i. /	-	I,6
Poutrh dress digess. Poutry, dressed other tha	1. ~. (1)	960	100	1	21.	1.54
- chickens, geese, and tur		7 405		Dandelions hads	1.251	211
keys.	. 108.	1,465	816	Onion-,		115
Wood Products.			84,244	Parsley binch's v	1	7
A-heale	. bu.	5	0	Parsnips, bei.	1_1	
Firewood -ale,	. bu. . cords	12 258	1.895	l'ease, bu.	1	
u-e	. cords	879	2,278	Peppers bu.	1 -	
Piles sale		5	64	Petators bu.	7,4	4
Wooden Gents.			357	Pumpkins, b'nch's	17.	
Incher stocks (sale),		50	7.5	Rhusarb,	0,-11	100
Breons - sac ,		144	12		140 150,400	91.
err Products.			\$1,657	Tomatoes,	7-14	441
			11	Turnips, table bu. Not classified,	70.1	2.7
l vergreen goods, Nature, sea	cords	2,133	1,621	Trot chastiled,	-	1 -
Loots and herbs, medicina and aromatic	.1		10	Brononter		
reds. garden, field, and flower	1	5	15	Property.  Land. acres	6.500	\$200,00 T
				Cultivated	,	
Cereals.	,		\$348	Hay (used for neres Principal crops used for), acres Market garden acres Orchards acres Other cultivated, acres		76,⊆ ∈
	. bu. . bu.	66 510	64 215	Yrmeipal crops (used for), acres	133	17,762
TiON	. bu.	61.	0	Orchard acres	ī.	4,821
	. bu.	1m ~ 28	40 20	Other cultivated acres	41 .	4. ~ -
	Tuto			Uncultivated	0.1:	(2
Fruits, Berries, and 1		2.00	\$10,175	Permanent pasture, acres	0.71	41.4
	. bu.	6,627	0,497 1	Other unimproved, a res Unimprovable, teres	I7	18.11
Bluelerries,	. qt	3,050	281	Mines, quarries, pits, etc., a res	5.0	4.1
Cherries, Crab-apples,	. bu. . bu.	10 10	40 15	. Woodland		
Cranberries,	. bbls.	174	1.216	Over 5 years growth, acres	10.5	0.040
Currants,	. qts. . bu. /	625 55	103 129	Of 30 years or less, acres	`.·_	29.779
	Ibs. (	855	515	Buildings.		\$134.10
Melons,	ha.	1,342	256	Dwelliuz-houses,	4,7	115.7
Prims	. bu.	972 21	365 61	Barn	1.4	51. 2
Juinees,	. bu.	\$ \$00	11	Carriage houses	r1 6	7.7
	qts. qts.	31,120	62 3,500	Hetal, cises.	71	
				Moz-Louses, Outwildings,	10	
H. a. Straw, and Fod			\$25,654	Shops.	25	2,55
Hay, English	. tons	834	15,026 62	Shops	21	1,5
millet	. tons	80%	412	Other buildings,		4.7
	. tons	700 8113	7,676 413			
Straw	. tous	14	500			
rodder, barley	. tons	7 1	8.4	Carts, wagous, harnesses, etc., Cultivators	32	12,64
	. tons	1583/ 51/2	774 80	Feed cutters,	4	
oat	. tous	251 <sub>2</sub>	870	Harrows,	5 t To	4 (
	. tons . bu.		59 117	Hay tedders,	6	110
	bu.	722	122	Horse rakes,	18	65 427
Turnips (for stock),			\$4,152	Implements	- 1	2,475
Turnips (for stock), .			Carren -	Mowing machines,	20	915 868
Turnips (for stock),		1=1.00	1.040			
Furnips (for stock), .  Meats and Game.  Beef,  Pork,	. ibs. . lbs.	17,190 35,198	$\frac{1,240}{2,691}$	Plows	128 16	
Furnips (for stock), .  Meats and Game.  Buef,  Pork, .	. ibs.	17,100 35,119 3,375	2,691		126 16	12 257
Furnips (for stock),  Meats and Game.  Buef,  Pork,  Veal,	. ibs. . lhs.	35,113	2,691 221	Seed sowers,	16	12.1 25.1
Furnips (for stock),  Meats and Game.  Bucf, Pork, Veal,  Vegetables.	. ibs. . lhs.	35,1:3 3,375	2,691	Seed sowers	16	12.1

# ${\tt AGRICULTURAL\ PRODUCTS\ AND\ PROPERTY-Continued}.$

County of Essex. City of Gloucester — Concluded.

PRODUCTS AND PROPERTY.	Quantity	Value	PRODUCTS AND PROPERTY. Quantity	Value
Pomestic Animals, etc.—Con.	42	\$365	Aggregates.  Products.	\$134,951
Calves.  Oolts, Dogs, Ducks, Heifers, Hens and chickens, Horses, Mich cows, Oxen, Figeons, Pirs, Other animals,	4 40 356 56 4,338 151 153 381 24 54 158	325 509 242 1,025 2,238 2,322 15,251 14,905 1,810 20 564 407	Animal products, Clothing, needle-work, etc., Dairy products, Pood products, Greenhouse products, Hothouse and horbed products, Liquors and beverages, Poultry products, Wood products, Wooden goods, Other products, Cereals, Fruits, berries, and nuts, Hay, straw, and fodder, Meats and game, Vegetables,	4,89 10 46,98 3,33 6,95 68
Fruit Trees and Vines.		\$33,581	Fruits, berries, and nuts, Hay, straw, and fodder, Meats and yame.	25,65 4,15
Apple, Cherry, Crab-apple, Peach, Pear, Plum, Quince, Walnut, Grape vines,	3,047 44 6 190 642 88 54 10 245	29,169 225 14 413 2,498 272 82 50 858	Property.  Land, Buildings, Machines, implements, etc., Domestic animals, etc.,	\$498,05

## COUNTY OF ESSEX. TOWN OF GROVELAND.

Products.			Poultry Products - Con.		
		\$4,078	Poultry, dressed: turkeys, lbs.	18	\$4
Animal Products.			Poultry, dressed: other than chickens, geese, and thr-	i	
Candles (use), lbs.	10	1 4	keys, lbs.	136	23
Hides, cords	74112	4,033			40.003
Wool, merino lbs.	4	1	1100/11/06/1000		\$3,666
Wool: other than merino or Saxony, lbs.	186	39	Ashes (sale), bu.	51 62	13 15
or Saxony,			(use), bu. Firewood (sale), cords	512	1,983
Iniry Products.		\$19,066	(use), cords	3141/2	1,358
Butter (sale) lbs.	6,532	1,814	Lumber (sale), M ft.	3	45 248
(use) lbs.	4,476 250	1,243	(use), M ft. Posts, fence (sale),	12	2
Cheese (sale), lbs lbs.	80	9	(use), · · ·	12	2
Cream. gals.	15	12			\$2
Milk, gals.	87,398	15,958	Other Products.	• •	Φ4
** 1 D I I		\$572	Roots and herbs, medicinal	_	1
Food Products.	1	104	and aromatic . Seeds, garden, field, and	1 1	-
Canned fruit (use), lbs. Pickles (use), bbls.	671	15	flower lbs.	1/2	1
Vinegar (sale),	2,150	362			\$2,244
(use), gals.	527	91	Cereals.		
Greenhouse Products.		\$15	Barley, bu.	56 10	52 7
Plants, flowering and other .	_	15	Buckwheat, bu. Corn, Indian bu.	2,715	1,934
Trants, nowering and other			pop . bu.	611/2	67 67
Hothouse and Hothed Products.		\$11	Oats, bu. Rye, bu.	149 114	104
Cabbage plants,	10,000	10	Rye, bu.	11	13
Tomato plants,	100	1	Tr Beach		1
Liquors and Beverages.		\$1,227	Fruits, Berries, and Nuts.		
,	6,946	730	Apples, bu.	7,6211/2	2,282
Cider (sale), gals. (use), gals.	4,275	439	Blackberries, qts.	25 658	3 55
Cider, boiled (sale), gals.	4	3 44	Blueberries, bu.	31	20
Wine (sale), gals.	14 12	11	Cherries, bu.	13	25 22
(use), gals.	1-		Chestnuts, bu.	4 25	1 1
Nursery Products.		\$115	Citron, bu.	13	11
Trees, fruit	1,048	115	Crauberries, bbls.	117	577 39
		\$4,890	Currants, qts.	400 31	3
Poultry Products.	13,409	3,082		1541	215
Eggs, doz.	13,409	12	lbs. )	1,850	84
	7	1		20 130	2
Manure, hen and bird . Dil.	702 8,085	328 1,440	in ions,	3483	
Poultry, dressed: chickens, lbs.	0,000	1,110			

County of Essex. Town of Groveland — Concluded.

PRODUCTS AND PROPERTY.	Quantity	Value	Projects and Property.	Quantity	V
Fruits, Berries, and Nuts-Con.			B-Fdiags — Con.		
Plums, bu.	8	\$26	Carriage-houses,	25	80.00
Quinces, bu.	3	S	Cider mills,		5
Quinces, bu. Shellbarks, bu. Strawberries, qts.	3,109	5 406	Outbuildings.	77	
1	.,		Sheds,	27 (	1,50
Hay, Straw, and Fodder.		\$16,896	Caterage-powes, Cider mills, Granames, Outbuildings, Sheds, Shops, Other buildings,	82	9,020 285
Hay, clover tons	311/2	491			_ 10
Hay, clover tons English tons meadow tons millet tons salt tons not classified, tons Straw. tons Gorn tons dry tons out tons rye tons  Prote feartenable by	612 194	10,914	Machines, Implements, etc.		\$5,275
millet tons	4	1,835		_	5,404
salt tons	61	610	Carts, wagons, harnesses, etc., Cultivators, Harrows, Hay cutters, Horse loes, Horse rakes, Implements, Mowing machines. Plows, Seed sowers, Other machines	54	206
not classified, tons	25½ 14	200	Harrows,	51 27	167
Fodder, barley tons	10%	143	Horse hoes,	9	44
corn tons	59	576	Horse rakes,	f (2)	279
Fodder, barley tons corn tens dry tons out tons rye tons Beets (for stock), bu. Turnips (for stock), bu.	61 4212	657	Moving machines	2	951 595
rye tons Beets (for stock) bu.	814	93	Plows,	115	4.65
Beets (for stock), bu.	(600)	240	Seed sowers,	4	23 17
Turnips (for stock), bu.	600	207	Other machines,	-	11
Meats and Game.		\$3,507	, It mustic Animals, etc.		\$21,014
Beef, lbs.	11,797	877	Dulls, Caives, Pogs, Pogs, Heifers, Heifers, Hous and chickens, Hous, House, Milch cows.	9	1
Pork, lbs. Veal, lbs.	23,132 6,987	1,941 689	Dogs.	: : :::	257 276
	0,251	0.02	Ducks,	11	10
Vegetables.		\$7,807	Heifers,	57	0.54
Asparagus, b'nch's	112	13	Hogs,	3,505	2,681 1,265
Deans,	97	250	Horses,	59	6 (18)5
string and shell . bu.	10012 44	96 81	Milch cows	204	7,811 1,465
Beets, table bu. Cabbage greens bu. Cabbage , heads	7	3	Milch cows Oxen Piacons Pigs.	46	11
Cabbage heads Carrots bu. Celery b'nch's Coin green bu. Cucumbers, bu.	8,601	440	Pigs.	62	214
Carrots, bu. Celery, b'nch's	109 150	49	Sheep: other than merino or Saxony,	37	151
Cornigreen bu.	597	612	Other animals,	-	2.0
Cucumbers, bu.	10812	106 - 124			
Horse radish,	625	25	Fruit Trees and Vines.		\$14,756
Lettuce, heads	1,300	25	Apple,	5,5,5	19,171
Onions bu. Oyster plant bu.	117 1	100	Cherry	125	15,
Parships, bu.	3 2	3	Cherry	17,1	1.7
Pease, bu.	2		Crab-apple	100	<u> </u>
Peppers, bu.	26413 7	321 13	Mulberry,	10.7	13
Petatoes, bu.	6,643	3,954	Pear,	1,152 1.33	20,710
Pumpinis,	13,071 180	80 7	Pear	1.53	-47
Rhubarb, lbs.	2,525	46	Quince, Shellbark, Grape vines,	51	1 3
Rhubarb,	12,110	159	Grape vines,	650	1777
Turnips, table bu.	71 146	4n 65		1	
Not classified,	-	1,254			
D			Aggregates.		
Property.			Products.		\$65.051
Land. acres	4,70413	\$151,202	Animal products,		4, 475
Cultivated: Hay used for), acres	938	46,505	Pairy products,		1.1.23
Principal crops (used for), acres	2773 <sub>2</sub>		Greenhouse products,		115
Market gardens, acres Nurseries, acres	1	100	Pairy products, Food products, Greenhouse products, Hothouse and hatbed products, Liquors and beverages,		11
Nurseries, acres Orchards, neres	11 <sub>4</sub> 432	124 2,547	Liquors and beverages,		1.227
Other cultivated, acres	22S/j	9,165	Poultry products,		4,500
			Wood products,		5,60
Uncultivated:	1 5042		Other products,		2.214
Permanent pasture, acres Other unimproved, acres	1,534% 206%	35,731 4,693	Fruits, berries, and retts,		1,114
Unimprovable, acres	8	145	Hay, straw, and fodder,		1.556
YY*. 11 1.			Vegetables.		7.5.7
Woodland: Over Syears' growth, acres	39317	15,307			-
Of 30 years or less, acres	1,101	20,121	Property.	•	67 UT12
			Land,		111,5 G 105,165
Dutt.1* > ac		\$165,165			100,100 S 275
Building s.					
Dwelling-houses,	165 106	110,750 41,040	Pomestic animals, etc.,		21,14 24,756

# ${\tt AGRICULTURAL\ PRODUCTS\ AND\ PROPERTY-Continued}.$

COUNTY OF ESSEX. TOWN OF HAMILTON.

PRODUCTS AND PROPERTY.	Quantity	Value	PRODUCTS AND PROPERTY.	Quantity	Value
Products.			Hay, Straw, and Fodder - Con.		
Animal Products.		\$8,958	Straw, tous	2314 22	\$441 320
alf skins,	5	6	Fodder, barley tons corn tons	4281/2	3,114
ides.	20	70	dry tons out tons out tons rye tons Beets (for stock), bu. Turuips (for stock), bu.	3	36
ides cords	1,474	8,854	oat tons	52½ 19	739 184
ool: other than merino or Saxouy, lbs.	125	23	Beets (for stock), bu.	625	175
		\$27,888	Turuips (for stock), bu.	1,480	551
Dairy Products.		- 1	Meats and Game.	1	\$2,219
utter (sale), lbs.	9,335 7,304	3,524 2,183	Beef lbs.	2,750	19
heese (use)	170	20	Pork, lbs. Veal, lbs.	28,262	1,85
utter (\$310), 108. (use , 1bs. heese (use), 1bs. gals. ilk, gals.	445 137,833	430 21,731	Veal, lbs.	2,337	17
ilk, gais.	101,000	21,101	Vegetables.	1	\$9,81
Food Products.		\$414	Boung bu.	158	27
anned fruit (use), lbs.	224 35	88	string and shell . ou.	147 ½ 23	16 1
ried fruit (use), tous	110	160	Beets, table bu. Cabbage, heads	24,075	1,00
ickles (sale), bbls.	914	49 10	Carrots bu.	605	20
(u-e), bbis.	134 460	94	Cucumbers, bu.	279 16	23 1
ickles (sale), bbls. (a-e), bbls. inegar (s.de), gals.	50	10		1,475	1
		811	Dandelions, bu. Onions, bu. Pease, bu. green bn. Peppers, bu.	3 156	14
Hothouse and Hothed Products.	2,300	9	Pease bu.	15	1
abbage plants,	266	2	green bn.	151	17
		\$1,166	Peppers, bu. Potatoes, bu. Pumpkins, lbs. Radishes, b'nch' Squashes, lbs. Tomatoes, bu. Turnips, table bu. Not classified,	11,711	6,90
Liquors and Beverages.	1.007	51,100	Pumpkins, lbs.	2,800	1
ider (sale), gals.	4,065 7,349	401 744 6	Radishes, b'nch	s 20 11,975	10
$\begin{array}{cccc} \text{ider (sale',} & & \text{gals.} \\ & \text{(u-e)} & & \text{gals.} \\ \text{ider, boiled (use),} & & \text{gals.} \\ \text{Wine (use),} & & \text{gals.} \end{array}$	6	6	Tomatoes bu.	35	:
Vine (use), gals.	10	15	Turnips, table bu.	638	37
Poultry Products.		\$6,248	Not classified,		
Eggs, doz.	20,393	4,561			
Manure, heu and bird bu. Poultry, dressed : chickens, lbs.	1,165 5,876	380 1,188	Property.		
Doultry dressed geese 108.	110	22	Land. acres	8,346¾	\$254,90
Poultry, dressed: turkeys, . lbs.	424	97	Cultivated:	7.0501/	96,3
Wood Products.		\$4,720	Hay (used for), acres Principal crops (used for), acres	1,950½ 429	27,0
hu.	519	190			1
Fence rails (use), Firewood (sale), cords	55	1,346	Nurseries, acres	1 191/2	1,5
Firewood (sale), cords	270 630	3,144	Market gardens, acres Nurseries, acres Orchards, acres Other cultivated, acres	143	6,2
Ashes use', Fence rails (use), Firewood (sale'), (use), Lumber (use), Mft. Posts, fence (use),	1	25			
l'osts, fence (use), · · ·	50	10	Uncultivated: Permanent pasture, acres	3,50712	71,9
Cereals.		\$3,282	Other unimproved, acres	3,507½ 385½	5,0
Barley bu.	80	73	Unimprovable, acres Mines, quarries, pits, etc., . acres	61½ 12¼	i
Buckwheat, bu.	25 3,749	12 2,641			
Barley bu. Buckwheat, bu. Corn, Indiau bu. pop bu.	3,145	118	Woodland:	588	18,8
Cais	157	100 338			27,4
Rye, bu.	500	903			8244,8
Finits, Berries, and Nuts.			11	107	133.5
Apples, bu.	8,590		Barns	114	72.
Blackberries, bu. Blackberries, qts. Blueberries, qts. Crab-apples, bu.	230	21	Carriage-houses,	70	13,
Blueberries,	2,724	201	Granaries,	Ś	13,
Crab-apples bu bbls.	. 78	10 366	Ice-houses,	69	1, 2,
Cranberries,	S	1	Sheds,	34	
Grapes, bu.	31 2,180		Il Stables,	3	2,
Huckleberries, qts.	130	10	Other buildings,	-	1,
Melons,	14				\$20,
Pears, bu. Plums, bu.	221 4	16	Carts, wagons, harnesses, etc.,	-	13,
Shellbarks, bu.	4	- 4	Cultivators,	78 12	
Strawberries, qts.	7,215		Harrows	83	
Hay, Straw, and Fodder.		. \$36,639	Nay cutters,	34 5	
Hay clover tons			Hay tedders	17	
English tons			Ilorse powers,	6	
meadow tons	31	40	7   Horse rakes,	47	1,
salt tons	416			56	î,
not classified, tons					1

## COUNTY OF ESSEX. TOWN OF HAMILTON - Concluded.

Photicus and Property.	Quantity	Value	Products and Property. Quantity	V.(1)
Machines, Lagrements, etc Con-			Fruit Trees and Vines - Con.	
Plows	180	\$957	Peach,	\$125
Seed sowers,	11	65	Peur,	1.539
Other machines,	_	557	Ploui	10,
,			Onince,	-
Dear Sie Animals, etc.		\$48,919	Shellbark,	2
		1,325	Walnut, 100	10
Bulls,	20	2,073	Grape vines,	20-
Calves,	145		1	1
Colts,	35	400 611		
Dogs,	31	16	Aggregates.	
Ducks, .			11551054005.	
Geese,	21	25 8	Products.	\$106,12
Guinea fowls,	6			1 "
Heifers,	121	2,840 2,404	Animal products,	
Hens and chickens,	4,555	2,404	Dairy products,	
flogs,	169	2,010	Food products,	41-
Horses,	161	16,490	Hothouse and hothed products,	
Milch cows,	382	15,750	Liquors and beverages,	
Oxen,	48	8,370	Poultry products,	6,24
Pigeons,	110	18	Wood products,	4,720
Pigs.	139	364	+ Cereals,	
Sheep other than merino or	2.0		Fruits, berries, and nuts,	4,76
Saxony,	20	100	Hay, straw, and fodder,	36,653
Turkeys	47	75	Meats and game,	
Other animals,	-	745	Vegetables,	9,81:
Fruit Trees and Vines.		\$17,808	Property.	\$586,649
1	5,334	. ,		
Apple,			Land,	
Bhiteraut	15	10 91	Buildings,	241.74
Therry	54		Machines, implements, etc.,	20,47
Chestnut,	1	2	Domestic animals, etc.,	45,910
Crab-appie,	18	25	Fruit trees and vines,	17,80

#### COUNTY OF ESSEX. CITY OF HAVERHILL.

Products.			Liquors and Beverages.		\$2,509
Asima Products.		,	Cider (sale), gals.	14,746 6,728	1,685
Calf skins,	61	66 2 3	(use), gals. Cider, boiled (sale), gals. (use), gals.	10 821	685 6 22
Honey,	2,30213 2		Wine (sale), gals. (use), gals.	85 49	85 56
Wool: other than merino or Saxony, lbs.	263	39	Nursery Products. Trees, fruit	4,110	\$261 261
Cuthing, Neidle-work, etc.		\$390			
Shoes 'including "work			Poultry Products.		\$7,344
on", pairs	3,400	390	Eggs, doz. fancy doz. Feathers, lbs.	23,113 149 15	5,510 149 3
Da'ry Products.		\$49,828	Manure, hen and bird . bu.	1,273	530
Butter sale ,	14,008	4,334	Poultry, dressed : chickens, ibs. Poultry, dressed : geese, . Ibs.	310	825 44
Cheese 'sale',	S,087	2,271 23	Poultry, dressed : turkeys, . lbs.	47	12
use,	197	23	Poultry, dressed; other than chickens, geese, and tur-		
Cream,	413 297,658	360 42,817	keys,	1,516	271
Food Products.		51 105	Wood Products.		\$2,018
Canned fruit sale), lbs.	140	\$1,435	Ashes (use) bu.	275	64
use), lbs.	1,401	140	Firewood (sale cords	270	1,095
Catsup sale),	5 44	17	Lumber (-ale),	1	20 50
Dried fruit (use), lbs.	80	6	(use), M ft.	12	1
Pickles sale',	9512	3×2 64			2.7.2
Vinegar sale),	4,507	726	Wooden Guals.		\$12
use,	632	115	Ox-yokes (use),	2	12
Gr - thouse Products.		\$1,000	Other Products.		\$56
Flowers, leaves, and vines, cut .		1,000	Liniment (sale), bot's	100	50
Prowers, leaves, and vines, ent .		1,000	Soft soap (use), bbls.	1 2	б
Hothouse and Hothed Products.		\$112	Cerea's.		\$5,446
Cabbage plants,	3,700	13	Barley, bu.	221	225 Los
Tomato plants,	3,700	90	Buckwheat, bu.	143	105

COUNTY OF ESSEX. CITY OF HAVERHILL - Continued.

PRODUCTS AND PROPERTY.	Quantity	Value	PRODUCTS AND PROPERTY.	Quantity	Value
Cereals — Con.			Property.		
Corn, Indian bu.	7,1061	\$4,139	Land. acres	7,460	\$456,827
pop bu.	255	818	Cunivated:		1
Oats, bu. Rye, bu.	1,242 160	548 111	Hay (used for), acres Principal crops (used for), acres	2,6271,	245,050 35,024
1130,	100	***	Market gardens, acres	0.1	1.605
Fruits, Berries, and Nuts.		\$12,801	Market gardens, acres Orchards, acres Other cultivated, acres	501 <sub>4</sub> 1671 <sub>4</sub>	7,665 25,195
Apples, bn. Barberries bu.	21,501	6,775			
Barberries bu.	607	70	Uncultivated: Permanent pasture, acres	3.0431	94,868
Blackberries, qts. Blueberries, qts.	515	51	Other unimproved, acres Unimprovable, acres	3,0431, 1671 <sub>2</sub>	7,895
Butternuts bu.	25 123⁄2		Unimprovable, acres	34 2	400 100
Cherries, bu.	12½ 322	34 21	Mines, quarries, pits, etc., acres	-	100
Crab-apples, bu.	60	52	Woodland:		0.810
Cranberries, bbls.	17 2,409	92 204	Over 30 years' growth, acres Of 30 years or less, acres		9,710
Gooseberries	2,409	6			
Butternuts du Cherries, qts. Butternuts bu. Cherries, bu. Citron, lbs. Crab.apples, bu. Crab.apples, bu. Crab.apples, gts. Gooseberries, qts. Gooseberries, qts. Grapes, bu. Huckboarries	189	186	Buildings.		\$415,263
Huckleberries, qts.	1,895 83	62 8	Dwelling-houses,	176 183	271,250 111,890
	030	23	Carriage-houses	49	8,475
Melons, bu. Pears, bu. Plums bu.	2,848	2,128	Granaries,	26	1,265
Clums Du. Duinces he.	671; 11	180 39	Outbuildings,	3 52	1,150 3,130
Quinces bu. Raspberries qts. Shellbarks bu. Strawberries, qts. Thimbleberries, qts.	9,302	1,858	Outbuildings, Sheds, Shops, Slughter-houses,	77	5,518
Shellbarks, bu.	85 12,432	147 1,888	Shops,	31	2,095 60J
Thimbleberries, qts.	35,405	4	Stables, Wind mills.	13	8,000
			Wind mills	3	1,100
Hay, Straw, and Fodder.		\$50,390	Other Luildings,	1	790
Hay, clover tons	98	1,585	Machines, Implements, etc.		\$28,907
English tons meadow tons	2,15I 269 <sup>1</sup> 4	28,542 2,586	Carts, wagons, harnesses, etc., Cultivators.	152	18,154 538
mittet tons	11	145	Feed cutters,	13	
mittet tons not classified, tons	151	1,656	Harrows,	162	1,052
Straw, tons	13 <sup>1</sup> 4 32 <sup>1</sup> 4	353	Hay tedders.	13	410
Straw, tons Fodder, barley tons corn tons	548	2,207	Horse hoes,	15	
dry tons oat tons	47.12 90	1.005	Horse rakes,	7.7	1,308 1,308 1,762
rve tons	2033	251	Manure spreaders	-	
rye tons Beets (for stock), bu. Furnips (for stock), bu.	873	215	Mowing machines	74	2,750 1,524
Furnips (for stock), bu.	3,210	693	Cunvators. Feed cetters, Harrows. Hay cutters, Hay tedders, Horse hoes. Horse rakes, Implements, Manne spreaders. Mowing machines. Plows. Seed sowers,	805 11	1,024
Meats and Game.		\$7,014	Other machines,		245
Beef, lbs.	22,532	1,576	Domestic Animals, etc.		\$67,332
Mutton, lbs.	2,500	151	Bulls,	13	553
Mutton, lbs. Pork, lbs. Veal, lbs.	68,021 5,569	4,605 674	Calves. Calt. Dogs, Ducks. Heifers,	92 4	760 325
Game, wild lbs.	40	8	Dogs,	61	536
,			Ducks	53	25
Vegetables.		\$20,233	Hens and chickens.	175 7,101	3,356 3,820
Asparagus b'uch's	3,510	351	Hogs,	580	5,453
Beans, bu.	373	736	Ducks. Heifers, Hens and chickens, Hogs, Horses, Lambs, Mich cows.	242	24,947 15
Asparagus b'nch's Beans, bu.  string and shell bu.  Beets trees, bu. Cabbage, heads Carrots bu. Callidower heads Celery, be'nch's Corn, green bu.	350 94	245 10	Lambs, Milch cows, Oxer, Pigs,	618	23,767
Beets, table bu.	24 609 24,476 785 295 85 1,595	330	Oxer,	26	1,690
Cabbage, heads	24,476	957 321	Sheep: other than merino or	430	1,692
Cauliflower heads	189 235	13	Saxony,	25	113
Celery, b'nch's	85	5	Steers,	9	255 19
Torn, green bu. Cucumbers bu.)	1,595 870	949 234			
Succession .	118,100	44.)	Fruit Trees and Vines.		\$34,775
Horse radish	150 200	9 7	Apple,	16,498	25,704 113
Lettuce, heads Onions, bu.	569	471	Cherry,	201	351
Parsnips, bu.	1884	124	Chestnut	3	5
Pease, bu.	102 692	576	Crab-appl	104	224 2
Peppers, bu.	3	2	Hickory	101	064
Potatoes, bu.	13,042	8,920	Mulberry	1,461	969
Pumpkins lbs. Rhubarb, lbs.	52,775 9,155	355   166	Peach,	3,105	4,740
	380	128	Pear,	268	436
Spinach, bu.					
Spinach, bu. Squashes, lbs.	41,910	540	Quince,	116	107 237
Spinach, bu.		540 251 775	Quince, Shellbark. Walnut, Grape vines,	137 144 1,089	237 424 1,087

COUNTY OF ESSEX. CITY OF HAVERHILL — Concluded.

PRODUCTS AND PROPERTY.	Quantity	Value	PRODUCTS AND PROPERTY.	Quantity	Value
Aggregates.  Products.		\$173,973	Aggregates - Con.  Products - Con.		
Animal products, Clothing, needle-work, etc., Pairy products, Food products, Greeuhense products, Hothouse and hothed products, Liquors and beverages, Nursery products, Poultry products, Wood products, Wood products, Other products,		12,794 390 49,828 1,435 1,000 112 2,539 261 7,344 2,318 12 56	Cereals, Fruits, berries, and nuts, Hay, straw, and fodder. Meats and game, Vegetables,  Property. Land, Buildings, Machines, implements, etc., Domestic animals, etc., Fruit trees and vines,		50,390 7,01 20,230 1,000,13 450,827 415,267 28,937 67,332

## COUNTY OF ESSEX. TOWN OF IPSWICH.

Products.			Wood Products.	. \$6,8
Animal Products.		\$17,223		8
Calf skins,	4	2	(use), bu.	302 40
Candles (use), lbs.	30	3 4	Fence rails (use	622 2.0
Hides,	1 420	145	(use), cords	794 3,5
Honey, lbs. Manure, cords Pelts,	3,282	16,905		100
Pelts,	1	1	Lumber (sale), M ft.	$\frac{1}{23}$
wool: other than merino		1	(USC), M. II.	120
or Saxony, lbs.	772	163	Lumber (sale),	261
Clothing, Needle-work, etc.	1	\$200	Wooden Goods.	\$5
Clothing (including "work on"),	_	200	Anchor stocks (sale),	40
Dairy Products.		\$65,202	Axe handles (use),	500 5
Butter (sale), lbs.	25,567	8,606		*./
(use), lbs.	14,024	4,236		\$6
Cheese (use), lbs.	20 299	283	Buttresses, lightning rod	
Cream, gals. Milk, gals.	321,070	52,075	(sale),	400 2 8,000 3
MIIA,	021,010	02,010	Manura sea cords	3
Food Products.		\$3,145	Seeds, garden, field, and	
	506	209	flower lbs.	70
Canned fruit (use), lbs. Catsup (use), qts.	53	11		0-0
Oried fruit (sale), lbs.	8		Cereals.	\$7,0
(use), lbs.	24	1 3	Barley, bu. Buckwheat, bu.	50.7 4
ce, tons	1,890		Buckwheat, bu. Corn, Indian bu.	9.989 6,7
Pickles (use), bbls. Vinegar (sale), gals.	1,682	6 296	bob bu.	182+, 2
Vinegar (sale), gals. (use), gals.	293	69	Oats, bu.	216 . 1
			Rye, bu.	555 4
Greenhouse Products.		\$1,050	Fruits, Berries, and Nuts.	. \$12,0
Flowers, leaves, and vines, cut.	-	250		11 700 6.1
Plants, flowering and other .	-	800	Blackberries ofs.	14.750 6,1
Hothouse and Hothed Products.		\$53	Blueberries, qts.	3,134
Cabbage plants	8,900	23	Butternuts, bu.	8
Fomato plants,	1,000	23	Cherries, bu.	16 <sup>1</sup> <sub>2</sub> 5,150
Zomato plante,	1,500	80	Citron,	16461
Liquors and Beverages.		\$1,380	Crab-apples, bu. Cranberries, bbls. Currants, qts.	$ \begin{array}{c c} 16^{4} & \\ 614 & \\ 456 & \\ \end{array} $
Cider (sale), gals.	5,758	589	Currants, qts.	456
(use), gals.	6,513	688	Gooseberries, qts.	23 262 1,500
Cider, boiled (sale), gais.	3	2	Grapes, bu. /	1,500 ·
Wine (use), gals gals.	112 40	54 67	Huckleberries qts.	250
Wine (use), gals.	40	01	Melons,	1,920
Nurscry Products.		\$140	Peaches, bu.	13
Trees, fruit	22	110	Pears, bu.	1,444) 99 1002
ornamental	1,500	30	Plums, bu. Quinces, bu.	5413
	.,			110
Poul'ry Products.		\$15,974	Sheilbarks, bu.	611;
Eggs, doz.	54,695	12,453	Strawberries, qts.	5,000 6
Tancy doz.	75 210	83		
Feathers	2.507	23 808	Hay, Straw, and Fodder.	. 855,48
Poultry, dressed: chickens, lbs.	12.884	2,409	Hay, clover tons	18 30 2,761 54,01
Poultry, dressed : geese, . 1bs.	162	41	English tons	2.70% ( 54,0)
Poultry, dressed: turkerslbs.	291	79	meadow tons	369 3 8,30 12 1 1,787 16,88
Poultry, dressed : other than			millet tons	1.757 16.80
chickens, geese, and tur- keys, lbs.	398	78	salt tons not classified, tons	3814 2,50
	000	10	and our mined) . I toll	

COUNTY OF ESSEX. TOWN OF IPSWICH -- Concluded.

PRODUCTS AND PROPER						
	TY.	Quantity	Value	PRODUCTS AND PROPERTY.	Quantity	Value
Hay, Straw, and Fodder	-Con.			Machines, Implements, etc.	<u> </u>	\$48,513
	tons	4516	\$678	Carts, wagons, harnesses, etc.,	_	33,880
Fodder, barley	tons	161á	202	Cultivators	157	857
coru	tons	69913 <b>1</b> 3614	3,994 1,066	Feed cutters,	26 178	211 1,571
dry	tons	114	1,446	Hay cutters,	54	388
rye	tons	1	45	Hay tedders,	19	562
Beets (for stock), Turnips for stock),	bu.	1,155 1,330	433 259	Horse hoes,	29 5	253 330
raimpe for ecoda,,	04.	1,000	1	Horse rakes,	97	1,667
Meats and Game.			\$5,900	Implements, Manure spreaders,	-	2,193
	lbs.	5,000	396	Manure spreaders,	107	225 3,739
Mutton,	lbs.	60	7	Plows,	301	2,000
Pork,	lbs.	74,166	5,307	Seed sowers,	27	201
Veal,	ibs.	2,750	190	Other machines,	-	427
Vegetables.			\$20,648	Domestic Animals, etc.		\$105,738
Asparagus,	h'uah'a	Į.	44	Bees (swarms of),	23	120
Beans,	bu.	26033	5115	Bulls,	36	3,522
string and shell .	bu.	221	193	Calves,	164	7,565 803
Beet greens,	bu.	10 326	171	Dogs,	90	1,163
Beets, table	b'neh's	100		Ducks,	155	87
Cabbage greens,	bu. ·	30	6	Guinea fowls,	24 157	7,768
Cabbage,	neads	49,942 831	3,188 346	Hens and chickens,	11,469	6,028
Cauliflower,	heads	100	10		311	4,205
Cauliflower,	b'neh's	594	57	Horses,	308 57	33,384 275
Corn. green	bu.	633 76½	382 38	Milch cows,	844	30,703
	5	3,191	21	Oxen,	98 229	7,270 60
Dandelions,		12	18	Pigs,	242	1,003
Lettuce		1,450 1,645	30 1,547	Sheep: other than merino or		
Parsnips	bu.	98	78	Saxony,	121	60 <b>1</b> 518
Pease,	bu.	5 225	5	Turkeys,	51	79
Peppers,	bu.	23	258 23	Other animals,	-	269
Potatoes,	bu.	20,815	10,815	Fruit Trees and Vines.	i	\$51,656
Pumpkins,	lbs.	17,200 1,695	80 29	Apple,	14,987	35,039
Spinach,	bu.	1,093	1	Apricot,	3	3
Squashes,	lbs.	37,867	539	Butternut,	1	12 199
Turnips, table	b <b>ս.</b> b <b>ս.</b>	189 1,757	142 733	Cherry,	93 2	3
Not classified,	•	-	1,370	Crab-apple,	106	182
				Fig,	$\frac{1}{24}$	3 99
Property.				Mulberry,	1	2
				Peach,	1,800	1,249
Land.	acres	14,620%	\$569,646	Pear,	6,017 244	12,192 298
Cultivated: Hay (used for),	acres	5.05117	297,996	Quince,	339	530
Principal crops (used for),		$5,271\frac{3}{2}$ $355$	65,247	Shellbark,	18 479	24 892
Market gardens	acres	1734	1,266	Grape vines,	727	929
Aurseries,	acres acres	1 49½	1,400 5,545			
Nurseries,	acres	2	180	Aggregates.		1
Other cultivated,	aeres	50914	31,712	Products.		\$243,905
Uncultivated:	i					17,223
Permanent pasture,	aeres	4,813%	107,165	Animal products, Clothing, needle-work, etc.,	: :	200
Other unimproved,	acres	858 $1,41334$	12,117 13,859	Dairy products, Food products, Greenhouse products,		65,202
Mines, quarries, pits, etc., .	acres	20	795	Food products,		3,145 1,050
*** 11 1	1			Hothouse and hotbed products, .		53
	20700	383	11,563			1,380
Woodland: Over 30 years' growth.		9315%	20,501	Nursery products,	: :	140 15,974
Over 30 years' growth,	acres	001,8				
Over 30 years' growth, Of 30 years or less,			1	Wood products,		6,332
Over 30 years' growth, Of 30 years or less,	acres		\$486,262	Wood products,		524
Over 30 years' growth, Of 30 years or less,	acres	219	302,000	Wood products, Wooden goods, Other products,		524 622
Over 30 years' growth, Of 30 years or less,	acres	219 278	302,000 141,435	Wood products, Wooden goods, Other products, Cereals. Fruits, berries, and nuts,		524 622 7,993 12,068
Over 30 years' growth, Of 30 years or less,	acres	219	302,000 141,435	Wood products, Wooden goods, Other products, Cereals, Fruits, berries, and nuts, Hay, stray, and fodder,		524 622 7,993 12,068 85,451
Over 30 years' growth, Of 30 years or less,	acres	219 278 60 4 107	302,000 141,425 13,840 775 4,872	Wood products, Wooden goods, Other products, Cereals, Fruits, berries, and nuts, Hay, straw, and fodder, Meats and game, Vergtables		524 622 7,993 12,068 85,451 5,900
Over 30 years' growth, Of 30 years or less,	acres	219 278 69 4 107 5	302,000 141,425 13,840 775 4,872 1,500	Liquors and beverages, Nursery products, Poultry products, Wood products, Wooden goods, Other products, Cereals. Fruits, berries, and nuts, Hay. straw, and fodder, Meats and game, Vegetables,		524 622 7,993 12,068 85,451 5,900 20,648
Over 30 years' growth, Of 30 years or less,	acres	219 278 60 4 107	302,000 141,425 13,840 775 4,872 1,500 2,675	Property.		524 622 7,993 12,068 85,451 5,900 20,648 \$1,261,815
Over 30 years' growth, Of 30 years or less,	acres	219 278 69 4 107 5 14 77	302,000 141,425 13,840 775 4,872 1,500 2,675 2,466 5,634	Property.		524 622 7,993 12,068 85,451 5,900 20,648 \$1,261,915
Over 30 years' growth, Of 30 years or less,	acres	. 219 278 69 4 107 5 14 77 79 61	302,000 141,425 13,840 775 4,872 1,500 2,675 2,466 5,634 5,475	Property.		524 622 7,993 12,068 85,451 5,900 20,648 \$1,261,815 569,646 486,262
Over 30 years' growth, Of 30 years or less,	acres	219 278 69 4 107 5 14 77	302,000 141,425 12,840 775 4,872 1,500 2,675 2,466 5,634 5,475 8,900 305	Property.		524 622 7,993 12,068 85,451 5,900 20,648 \$1,261,815 569,646 496,262 48,513 103,788
Over 30 years' growth, Of 30 years or less,	acres	. 219 278 69 4 107 5 14 77 79 61 9	302,000 141,425 13,840 775 4,872 1,500 2,675 2,466 5,634 5,475 3,900			524 622 7,993 12,068 85,451 5,900 20,648 \$1,261,915

COUNTY OF ESSEX. CITY OF LAWRENCE.

Projects and Property.	Quantity	Value	PRODUCTS AND PROPERTY.	Quantity	Value
Products.			Hay, Strar, and Fodder - Con.		
za. wa Products.		\$2,755	Fodder, oat tons	2913	\$475
Houey lbs.	25	5	Beets for stock bn.	1,055	250 251
Manure, cords	497	2,750	Beets for stock', bu. Turnips for stock', bu.	180	50
Ittley Products.			Meats and Game.		\$1,213
Butter sale', lbs.	200 2,391	50 629	Beef, lbs.	1,600	96
Milk, gals.	68,967	11,648	Pork, lbs. Veal, lbs.	16,020 \$30	1,034
Food Products.		\$902	Vegetables.		\$7,096
Canned fruit (use), lbs.	520	64		28	
Catsup (use), qts. Ice tons	100	200	string and shell bu.	260	173
Ice, tous Pickles 'sale', bbls. use), bbls.	105	660	Beet greens, bu. Beets bu.	68 261	22 187
use), Obis.	.1.2	ī	Cabbage, heads	17,650 316	857 158
Gerechouse Products.		\$11,721	Caulidower, heads	25	3
Flowers, leaves, and vines, cut.	-	4,700	Celery, b'nch's	1,90) 1,001	166 502
Plants, dowering and other .	-	7,021	Carrots, bu. Caulidower, heads Ceiery, b'nch' Con, green, bu. Cucumbers, bu.	78	43
Hothe or and Hothed Products.		802	Horse radish, lbs.	14,000	1
	500	3	Lettuce, heads bu.	1,504	46 597
Cabbage plants,	800 700	- 6 23	Parsnips, bu.	142	113
Tomato pante,	100		rease	18 155	20 160
Liquors and Beverages.		\$229	Potatoes, , , , bu.	4,090	2,299
Cider sale), gals	730		Pumpkins, lbs. Rhubarb, lbs.	300 12,050	3 528
use, gus.	1,634	156	Spinach, bu.	12.520	20 109
Norsery Products.		\$3,500	Squashes, lbs. Tomatoes, bu. Turnips, table bu.	585	292
Trees, fruit	6,000	1,200	Turnips, table bu. Not elassified,	518	321 560
Vines	20,000	1,700 1,000	2.00 cm samed,		000
Partery Products.		\$1,640	Property.		
T'	5,384	1,452	Land. acres	1,1421	\$162,330
Manure, hen and bird . bu.	156	52	_Cultivated:	845%	66,403
Poultry, dressed: ehickens, lbs.	652	136	Principal crops (used for), acres	106%	28,475
Wood Products.		\$339	Market gardens, acres	16 3	4,650 1,500
Firewood sale), cords	8	32	Nurseries, acres Orchards, acres Other cultivated, acres	14.4	11.280
us., cords	90	307		1178	9,703
Cereals.		\$823	Uncultivated: Permanent pasture, acres	286	20,534
Corn, Indian bu.	1,280	730	Other unimproved, acres	102 57	5,800 1,700
Oats, pop bu.	30 120	85 53		3,	1,700
Oats, bu. Rye, bu.	6	5	Woodland: Over 30 years' growth, acres	23	2.950
Frac' . Berries, and Nuts.		\$2,520	Or 30 years or less, acres	146"	6,000
Apples bu.	1,417	545	Buildings.		÷111,500
Blackberries, qts. Chestants bu.	235	92	Dwelling-houses,	34	61.000
Crab-appies bu.	100	. 5 10	Darns	1 50	34,770 2,000
	180	1.1	Greenhorses,	17	9,000
Currants,	4.1			3	900
Currants, qts. Granes, bu. ) Bb. ) Peaches	6,075	2.0	Ontbuildings.		1.450
Blackberries   qts   Chistiats   bu   Crabappies   bu   Currants   qts   charpes   bu   charpes   bu   lbs   lbs   Peaches   bu   Pears   bu   lbs   6,075 10 792	2 0 10 514	Sheds,	12	1.450 2,400	
Pears, bu. Quinces, bu.	6,075 10	2 0	Sheds, Other leviblings,		2,100
Pears, bu. Quinces, bu.	6,075 10 792 2	2 0 10 514 6	Sheds, Other boildings,		
Pears, bu. Quinces, bu. Raspberries, qts. Strawberries, qts.	6,075 10 792 2 705 8,008	2 0 10 514 6 169 982	Sheds, Other hardings,.  Machines, Implements, etc., Casts, wagons, harnesses, etc., [Cultivators.]	12	2,400 \$6,558 4,190 106
Pears, bu. Quinces, bu. Raspberries, qts.	6,075 10 792 2 705	2 0 19 514 6 130	Shois, Other heiblings,  Machines, Implements, etc., Carts, wagons, harnesses, etc.,	12 29 6 35	2,400 \$6,558 4,190 186 50 237
Pears, bu. Quinces, bu. Raspberries, qts. Strawberries, qts.  ###################################	6,075 10 792 2 705 8,008	2 0 10 514 6 100 982 \$12,614 2,14 8,185	Sheds, Other heldings,  Machines, Implements, cts. Casts, wagons, harnesses, etc., Cultivators Feed cutters Harrows Hay cutters.	12   29   6   35   17	2,400 \$6,558 4,190 136 50 507 171
Pears, bu. Quinces, bu. Raspberries, qts. Strawberries, qts. Hay, straw, and Folder. Hay, clover tons English tons mendow tons millet tons	6,075 10 702 2 705 8,008 	2.0 10 514 -6 100 982 \$12,614 2.44 8.125 526 271	Sheds, Other belidings,  Machines, Implements, etc., Carts, wagons, harnesses, etc., Cultivators. Feed cutters, Harrows, Hay enters, Hay belders, Horse rakes,	12 29 6 35 17 4 10	2,490 \$6,558 4,190 136 50 707 171 160 140
Pears, bu. Quinces, bu. Raspberries, qts. Strawberries, qts.  Hay, strow, and Fodder.  Hay, clover tons mendow tons millet tons not classified tons	6,075 10 792 2 705 8,008 1812 420 4215 1512	2.0 10 514 6 100 982 \$12,614 2.44 8.185 526 271 136	Sheds, Other heiblings,  Machines, Impliments, etc. Casts, wagons, harnesses, etc., Cultivators, Hacoutters, Hay cutters, Hay telders, Hay telders, Inplements,	12 29 6 35 17 4 10	2,490 \$6,558 4,190 186 50 207 171 160 140 368 330
Pears, bu. Quinces, bu. Raspberries, qts. Strawberries, qts. Hay, straw, and Folder. Hay, clover tons English tons mendow tons millet tons	6,075 10 702 2 705 8,008 	2.0 10 514 -6 100 982 \$12,614 2.44 8.125 526 271	Sheds, Other belidings,  Machines, Implements, etc., Carts, wagons, harnesses, etc., Cultivators. Feed cutters, Harrows, Hay enters, Hay belders, Horse rakes,	12 29 6 35 17 4 10	2,400 \$6,558 4,190 136 50 507 171 160 140 368

## COUNTY OF ESSEX. CITY OF LAWRENCE — Concluded.

PRODUCTS AND PROPERTY.	Quantity	Value	PRODUCTS AND PROPERTY.	Quantity	Value
Domestic Animals, etc.		\$15,697	Aggregates.		
Bulls, Calves, Dogs, Heiters, Heus and chickens, Horse, Horses, Mich cows, Oxen, Pigs, Other animals,	15 18 11 1,381 11,381 51 114 6 666	250 282 194 452 800 880 6,090 5,605 485 329 330	Products.  Animal products, Dairy products, Food products, Greenhouse products, Hothouse and hotbed products, Liquors and beverages, Nursery products, Poultry products, Wood products, Cereals.		932 11,721 32 229 3,900 1,640
Fruit Trees and Vines.  Apple, Cherry, Crab-apple, Peach, Pear, Plum, Quince, Walnut, Grape vines,	1,743 37 24 51 1,807 22 42 4 772	\$11,685 5,511 109 59 151 4,805 62 39 40 909	Fruits, berries, and nuts, Hav, straw, and fodder, Meats and game, Vegetables,  Property.  Land. Buildings, Machines, implements, etc., Domestic animals, etc., Fruit trees and vines,		2,526 12,614 1,213 7,396 \$307,800 162,330 111,530 6,559 15,695

#### COUNTY OF ESSEX. CITY OF LYNN.

Products.			Cereals.		\$167
Animal Products.		\$2,121	Corn, Indian bu.	210	157
Honey, lbs.	1,462		Rye, bu.	10	10
Manure, cords	336	1,829	Fruits, Berries, and Nuts.		\$1,226
Dairy Products.		\$15,567	Apples, bu.	591	153 37
Butter (sale), lbs.	50	12	Currants, qts.	354 1115	99
Milk, gals.	75,904	15,555	lbs. (	1.375	59
			Pears, bu. Quinces, bu.	530	949 6
Food Products.				-	· ·
Vinegar (sale), gals. (use), gals.	80 80	20 20	Hay, Straw, and Fodder.		\$6,723
			Hay, clover tons	18	360
Greenhouse Products.		\$3,713	English tons	196	4,013 30
Flowers, leaves, and vines, cut .	-	117	meadow tons	17	877
Plants, flowering and other .	_	3,596	not classified tons	3	18
			Straw, tons Fodder, barley tons	6	76 80
Hothouse and Hothed Products.		\$68	Fodder, barley tons	17416	875
Cubbage plants,	4,000	44	dry tons	1	5
Celery plants,	3,500 2,000	20	oat tons	22	199 60
Tomato prints,	2,000	_0	Beets (for stock), bu	320	ລັກ້
Liquors and Beverages.		\$35	Turuips (for stock), bu.	420	7.4
Cider (use), gals.	44	5	Meats and Game.		\$660
Wine (use), gals.	20	30	Pork, lbs.	11,400	666
Nursery Products.		\$30	Vegetables.		\$8,677
Trees, fruit	3,300	20	Beans, bu.	6	12
oruamental	1	10	string and shell bu.	115 600	123 275
D 11 D 1 1		A1 700	Cabbage, heads	43,050	1,852
Poultry Products.		\$1,768	Carrots, bu.	560	150
Eggs, doz.	2,070	470 50	Celery, b'nch's	5,900 1,797	$\frac{500}{1.041}$
Feathers, lbs. Manure, hen and bird bu.	53	7.1	Cucumi) ers bu 1	125	115
Poultry, dressed : chickens, lbs.	5,190	1,232		15,040	75
			Onions	1,435	1,291
Wood Products.		\$27	Parsnips, bu. Pease, green bu.	200 325	100 37 <b>3</b>
Firewood (sale), cords	4	. 13	Potatoes, bu.	2,550	1,755
(use), cords	3	15	Rhubarb,	4,300	50 628
		1	Squashes, bu.	82,200 395	
Other Products.			Turnips, table bu.	235	75
Manure, sea cords	10	20	Not classified,	-	133

County of Essex. City of Lynn-Concluded.

PRODUCTS AND PROPERTY.	Quantity	Value	PRODUCTS AND PROPERTY.	Quantity	V., ·
Property.		-	Domestic Animals, etc Con.		!
Land, acres	744	\$107,924	Heifers,	3	\$50
Cultivated .	172	\$101,02x	Hens and chickens,	671	1.43
Hay cused for , acres	2011	42,00)	Hogs.	52	600
Principal crops (used for), acres	69		Horses,	42	4.10
Market gardens, acres			Milch cows,		5,050
Nur-cries acres			Pigs,	76	1 498
trehards acres		14,975	Other animals,	_	1 407
Other cultivated, acres			other unitially,		
Uneuitivated:			Fruit Trees and Vines.		\$5,69
Permanent pasture, acres	183	20,500	Apple.	170	
ther unimproved, acres					1,54
nimprovable aeres	3	300	Cherry,		1
lines, quarries, pits, etc., acres		100	Peach.	2	1
, , , , , , , , , , , , , , , , , , , ,			Pear.		14,71
Woodland:		1		3,34,0	***
Mer bivears' growth, acres	22	1,100		376	::5
O: 30 years or less, acres		3,400	Grape vines,	910	110
Deildings.		\$\$5,630	Aggregates.		
Dwelling-houses,	32	58,400	Aggregates.		
Barns,	99	11,225	Products.		\$40,54
'arriageshouses,	-6	725			
ireenhouses,	32	12,500	Animal products,		2,12
Entemblings,	15		Dairy products,		15,56
Sheds,	- 8	740	Food products		4
Other tuildings,	-	900	Greenhouse products		
J		200	Hothouse and hothed products,		6
Machines, Implements, etc.		\$4,602	Liquors and beverages,		
* * *		• / -	Nursery products,		
facts, wagons, harnesses, etc.,	-	2,885	Poultry products		
Tuttivators,	12	54			2
Feed cutters,	3	72	Other products,		
	15	111	Cereals,		16
lay curters,	6	28			
Hay tedders.	3	130	Hay, straw, and fodder,		
lorse rakes,	4	100	Meats and game,		66
Implements,		619	Vegetables,		8,67
lowing machines,	6	240			
lows	32	155			1
ged sowers	7	95	Property.		\$245,4
Other machines,	-	143	Land		107,92
Th	1		Buildings,		
Domestic Animals, etc.		\$11,570			
Bulls,	3	75	Domestic animais, etc		
	5	260	Fruit trees and vines.		
Dogs,					

## COUNTY OF ESSEX. TOWN OF LYNNFIELD.

Products.		- 11	Wood Pro	ducts.			\$7,598
Anima' Products. Manure, cords	934	201.1.	Ashes (use), Fence rails (use), Firewood (sale).		. bu.	10 50 1,019	6,145 912
Dairy Products.           Butter         sa.e.         lbs.           use         lbs.         lbs.           Cream         gals.         Mik         gals.	4,500 1,159 28	40,685 1,445 307 22 08,911	(use), . Lumber (sale), . Posts, fence (sale), (use),	:	. cords . M ft.	248 27 800 20	912 425 110 3
Fund Products.  Canned fruit (use,	150	\$278	Barley,		. bu. . bu. . bu.	3 1,592 55 63	7 781 148 60
Vinegar sale), gals. use, , gals.	295 <sup>2</sup> 159	71 35	Fruits, Berries Apples,		. bu	3,202	\$3,457 1,146
Liquors and Beverages.  Cider (sale), gals.  (use), gals.	250 1,510	38 182	Cherries, Crab-apples, Cranberries, Currants,	:	. bu bus dts dts bu. /	5 140 95 26	1 5 706 10 47
Poultry Products.			Melons,		Ibs. (	137	7 25
Eggs, doz. Manure, hen and bird bu. Poultry, dressed: chickens, lbs.	17,404 837 665	458	Pears, Shellbarks, Strawberries,		. bu. . bu. . qt	102 1 10,600	52 2 1,456

COUNTY OF ESSEX. TOWN OF LYNNFIELD — Concluded.

PRODUCTS AND PROPERTY.	Quantity	Value	PRODUCTS AND PROPERTY.	Quantity	Value
Hay, Straw, and Fodder.		\$19,019	Buildings - Con.	· · · · · · · · · · · · · · · · · · ·	
Hay, clover tons	2	36	Shops,	10	0.0
English tons	429	8,963	Other buildings,	10	\$9
	27234	2,492	Other buildings,	-	1
meadow tons millet tons millet tons salt tons not classified tons Straw, tons Corn tons dry tons oat tons Curnips (for stock), bu.	16	250	Machines, Implements, etc.		\$12,34
salt tons	2316	336			1
not elassified, tons	732	114	Carts, wagons, harnesses, etc.,		8,71
Straw, tons	2	36	Cultivators,	38	23
Fodder, barley tons	18	225	Harrows,	15	3:
corn tous	831	5,134	Hay cutters,	16	39
dry tons	61	556	Hay tedders,	5	1
oat tons	4234	529	Horse hoes,	9	1.6
rye tons	2812		Horse rakes,	16	28
lurnips (for stock), bu.	340	53	Implements,	1.5	5
		2000	Mowing machines,	17	7.
Meats and Game.		\$996	Plows,	99	58
Beef, lbs.	2,500	155	Seed sowers,	13	1 8
Pork, lbs.	12,520	841	Other machines,	_	17
Feastables.		A0 107			
Vegetables.		\$8,407	Domestic Animals, etc.		\$27,64
Beans, bu.	5412	190	Bulls,	4	11
string and shell . bu.	367	420	Calves,	9	4
Beets, table bu.	287	201	Colts,	4	50
Cabbage, head		904	Dogs,	19	24
Carrots, bu. Corn, green bu.	115	60	Heifers,	24	43
Corn, green bu. Cucumbers, bu.	1,334	906	Hens and chickens,	3,778	2,20
dedinoers, bu.	500	5 5	Hogs	48	61
Onions, bu.	960	884	Horses,	76	8,82
Onions, bu. Parsnips, bu.	20	20	Milch cows,	345	14,46
Pease, green bu.	479	651	Pigs,	45	17
Onions, bu. Parsnips, bu. Pease, green bu. Potatoes, bu.	3,869	2,354	Other auimals,	-	2
Potatoes, bu. Pumpkins, lbs. Rhubarb, lbs.	4,380	26	Fruit Trees and Vines.		\$11,61
thubarb, lbs.	150	6			1
Sninach bu.	50	20	Apple,	2,116	9,40
Squashes, lbs.	7,330	67	Apricot,	12	1
Fomatoes bu.	510	245	Cherry,	50	14
l'urnips, table bu. Not classified,	1,048	490	Crah-apple,	50	11
Not classified,	-	953	Mulberry,	3	
			Peach,	12	3
Property.			Pear,	432	1,32
rioperty.			Plum,	24	14
Land. acres	3.88517	\$157,150	Quince	12	85
Cultivated:	0,500/2	\$101,100	Pear,	143	0.0
Hay (used for), aeres	644	41.695			i
Principal crops (used for), acres	2003/	00 005	A		
farket gardens, acres	114	150	Aggregates.		
Orchards, acres	10	1,050	Products.		\$91,16
Uncultivated:	1		Animal products,		4,49
'ermanent pasture, aeres	952	25,610	Inirg products		40,68
other unimproved, acres		5,380	Dairy products,		27
Other unimproved, acres Unimprovable, acres	18	270	Liquors and beverages		- 00
	10	210	Poultry products		5,01
Woodland:			Wood products		7,50
bear 30 years' growth garag	315	22,200	Cereals,		99
of 30 years or less, acres		23,870	Fruits, berries, and nuts,		3,45
Not classified, acres			Hay, straw, and fodder,		19,01
			Meats and game,		99
Buildings.		\$95,565	Food products, Liquors and beverages, Poultry products, Wood products, Cercals, Fruits, berries, and nuts, Hay, straw, and fodder, Meats and game, Vegetables,  Property. Land, Buildings,		8,40
Owelling-houses,	47	61,300	Propertu.		\$304,32
Barns,	51	26,675	Troperty.		
arriage-houses,	26	4,160	Land,		157,15
Franaries,	4	315	Buildings,		95,50
Hen-houses,	11	425	Machines, implements, etc.,		12,34
Jutbuildings,	11 25	290 1,380	Domestic animals, etc., Fruit trees and vines,		27,64 11,61
Sheds,					

## COUNTY OF ESSEX. TOWN OF MANCHESTER.

Products.  Animal Products.  Honey, lbs. Manurc, cords	100 288	\$2,122 25 2,097	Dairy Products.  Butter (use), lbs. Cream gals. Milk, gals.	$\begin{array}{c} \cdot & \cdot & \$10,399 \\ 555 & 170 \\ 2^{12} & 4 \\ 59,982 & 10,225 \end{array}$
Clothing, Needle-work, $\epsilon tc.$		\$74	Food Products.	\$171
Shoes (including "work on"), pairs	96	74	Vinegar (sale), gals. (use), gals.	1,170 180 180 135

COUNTY OF ESSEX. TOWN OF MANCHESTER - Continued.

PRODUCTS AND PROPERTY.	Quantity	Value	PRODUCTS AND PROPERTY.	Quantit,:	Value
Hothouse and Hothed Products.		\$25	Vegetables - Con.	1	
Cabbage plants,	9,000	25	Lettuce, , heads	1,012	÷17
* -	'	0-05	Onions, bu.	454% 25	425 ()
Liquors and Beverages.	4,204	\$565	Parsley, hu. Parsnips, hu. Pease, hu. green hu.	57	0.4
Cider (sale), gals. (use), gals.	1,315	420 ± 145 ±	Pease, bu.	24 197	08 257
, , ,		A0.700	Peppers, bu.	2	1
Poultry Products.	- 000	\$2,726	Potatoes,	0,638	2,247
Eggs, doz. fancy doz. Manure, hen and bird . bu.	7,983 8	1,947	Pumpkins, lbs. Rhubarb, lbs.	500	5
Manure, hen and bird bu.	302	159	Squashes, 1bs.	70,500	618
Poultry, dressed : chickens, Ibs. Poultry, dressed : geese, Ibs.	2,292 27	567 5	Tomatoes, bu. Turnips, table bu.	258	2::5 1::4
Poultry, dressed: turkeys, . lbs.	39	10	Not classified,	-	1,545
Wood Products.		\$2,758		į	
Ashes (use), bu.	145	40	Property.		
Firewood (sale), eords (use), cords	384 101½	2,108   550	Land. acres	1,712%	\$222,450
Lumber (use),	2	50	Cultivated:	3421	59,594
Posts, fence (sale,,	40	10	Hay (used for), acres Principal crops (used for), acres	43%	7,40
Other Products.		\$1,626	Market gardens acres	59% 23%	9,541 4,655
Manure, sea cords	205	475	Orchards, acres Seed gardens, acres Other cultivated, . acres	25	5,000
Seeds, garden, field, and	0.015		Other cultivated, acres	5%	927
flower lbs.	2,245	1,151	Uncultivated:		
Cereals.		\$155	Permanent pasture, acres	27.3 1461 <sub>4</sub>	29,150 19,550
Corn, Indian bu.	40	30	Other unimproved, acres Unimprovable, acres	14 4	2.481
Oats, bu.	34	72	Mines, quarries, pits, etc., acres	1	10
Rye, bu.	58	$5\hat{2}$	Woodland:		
Fruits, Berries, and Nuts.		\$4,096	Over 30 years' growth, acres	3554	32,573
Apples, bu.	4,427	1,081	Of 30 years or less, acres	423	51,480
Blackberries qts.	1.090	49	Buildings.		\$200,596
Blueberriës, qts. Cherries, bu.	250 13 <sub>2</sub>	26 <sup>†</sup>	Dwelling-houses,	64	164,500
Luron	2,040	104	Barns,	60 6	50,830 8,57
Cranberries	94 702	576 103	Carriage-houses,	- 0	1 000
Grapes, bu. /	31	51	Hen-houses,	92 0	1.14.
105. \	520 600	312 60	Hog-houses	3 09	1,405
Melons,	355	326	Sheds,	20	3,45
Pears, bu.	1 0.1	26	Shops,	5 4	1.10
Quinces, bu. Raspberries, dts.	2,046	410	Storehouses,	6	2,2
Strawberries, qts.	6,229	965	Other buildings,	_	j.
Hay, Straw, and Fodder.		\$9,821	Machines, Implements, etc.		\$9,000
Hay, clover tons	16	895	Carts, wagons, harnesses, etc.,	21	6,641 107
English tons	42474 1622	8,491 197	Cultivators	3	
millet tons	6	75	Harrows,	24	257
salt tons Straw, tons	2014	199 110	Hay cutters,	10 6	55 18
Fodder, corn tons	37.1%	165	1 Transaction	16	25
oattons	9 31 <sub>4</sub>	91 58	Implements. Mowing machines.	12	611 421
Beets (for stock), bu.	1,200	102	Plows,	65	852
Turnips (for stock), bu.	65	28	Seed sowers,	6	4.1
Meats and Game.		\$1,001	Other machines,		
Beef,	513	59	Domestic Animals, etc.		\$10,951
Pork,	12,678	873 69	Bulls,	10	
		40.612	Calves,	17	10 74
Vegetables. Asparagus, b'nch's	500	\$9,918 53	Guinea fowls,	13	ā
Beans, bu.	77	54	Heifers,	1,501	1,015
string and shell . bu. Beets, table bu.	202 550	208 291	Hogs,	37	515
Cabbage, heads	52,291	2,257	Horses,	53 102	6,130 5,100
Carrots, bu.	341 700	139	Pigs,	29	124
Cauliflower, heads Celery, b'neh's		110 853	Other animals,	_	176
Corn, green bu.	269 7	306 6	Fruit Trees and Vines.		\$9,760
		- 6		1	
Cucumbers, bu.	538	5	Apple,	1,49.5 25	6,437 74

County of Essex. Town of Manchester — Concluded.

PRODUCTS AND PROPERTY.	Quantity	Value	PRODUCTS AND PROPERTY.	Quantity	Value
Fruit Trees and Vines — Con. Crab-apple,	1 69 652 31 52 124	\$1 71 2,723 82 70 309	Aggregates — Con.  Products — Con.  Poultry products, Wood products, Other products, Cereals, Fruits, berries, and nuts, Hay, straw, and fodder, Meats and game, Vegetables,		2,758 1,626 155 4,096 9,821
Animal products,		2,122 74 10,399 171	Property.  Land, Buildings, Machines, implements, etc., Domestic animals, etc., Fruit trees and vines,	: :	233,396 9,096

#### COUNTY OF ESSEX. TOWN OF MARBLEHEAD.

Products.			Fruits, Berries, and	Nuts.	١	\$1,359
Animal Products.		\$3,573	Apples,	. bu.	1.860	923
Mauure, cords	828	3,573	Barberries,	. bu.	4	5
manne,	020	0,570	Blackberries,	. qts.	30	7
Dairy Products.		\$24,424	Crab-apples,	. bu. . bbis.	5 1	5 3
•	1		Grapes,	. bu.	4	6
Butter (sale), lbs. (use), lbs.	75 375	24 100	Melons,		900	85
Cream, gals.	280	812	rears	. bu.	391	288
Milk, gals.	104,174	23,488	Raspberries, Strawberries,	. qts.	50	12
			Strawberries,	. qts.	100	25
Food Products.		\$2,311				
Ice tons	3,600	2,225	Hay, Straw, and Fo	dder.		\$15,653
Ice, tons Sorghum molasses (use), . gals.	50	20	Hay, clover	. tons	21/2	50
Vinegar (saie), gais.	370	61	English	. tons	553	10,712
(use), gals.	26	5	mendow millet	. tons	834	116 15
			salt		3	36
Greenhouse Products.		\$155	not classified, .	. tons	141/	302
Plants, flowering and other .	-	155	Straw,	. tous	231/2	437
			Fodder, barley corn	tons tons	3 418	28
Hothouse and Hothed Products.		\$5	dry	. tons	321/	$\frac{1,911}{227}$
Cabbage plants,	2,000	5	oat	. tons	4012	522
			rye	. tons	7	135
Liquors and Beverages.		\$231	Beets (for stock), Turnips (for stock),	. bn. . bu.	1,990 1,675	501 661
Cider (sale), gals.	1,068	164	runna (nor stock), .	. ou.	1,073	901
(use), gals.	603	67	Meats and Gam	a		\$1,251
Nursery Products.		\$72	Beef,	. lbs.	2,700 13,649	210 928
Shrubs	50	10	Veal,	. lbs.	1,328	113
Trees, ornamental	250	62			-,	-10
			l'egetables.			\$31,997
Poultry Products.		\$2,358	Asparagus,	. b'nch's		5
Eggs, doz.	6,844	1,846	Beans,	. bu.	69	101
Eggs, doz. Feathers, lbs.	10	1	string and shell		148	128
Manure, hen and bird . bu.	362	173	Beet greens, Beets, table	. հա. . հա.	$\frac{5}{812}$	3 341
Poultry, dressed : chickens, lbs. Poultry, dressed : other than	996	319	Cabbage,	. bu. . heads		6,707
chickens, geese, and tur-			Carrots,	. bu.	4,763	1,350
keys, lbs.	90	19	Cauliflower,	. heads	1,000	160
			Celery,	. b'nch's	2,200 939	187
Other Products.		\$4,470	Corn, greeu Cucumbers,	. bu.,	959	661 4
Manure, sea cords	599	1,460	Cucumsers,		28,850	144
Seeds, garden, field, and			Onious,	. bu.	1,780	1,577
flower lbs.	2,130	3,007	Parsnips,	. bu.	240 6	133
Soft soap (use), bbls.	1	3	Pease, green	. bu.	229	327
Cereals.	1	\$404	Potatoes,	. bu.	15,269	9,822
*********			Spinach,	. bu.	8312	46
Barley, bu. Corn, Indian bu.	8 160	5 98	Squashes,	. lbs.	981,200	8,806
Oats, bu.	180	180	Tomatoes,	. bu.	498 492	$\frac{405}{201}$
Rye, bu.	166	121	Not classified,	. ou.	402	881
•	[	1				

COUNTY OF ESSEX. TOWN OF MARBLEHEAD -- Concluded.

PRODUCTS AND PROPERTY.	Quantity	Vaine	PRODUCTS AND PROPERTY.	Quantity	Value
Property.			Domestic Animais, etc Con		
Lund, acres	1,265%	8294,223	Ducks,	599	84
Cultivated:	-,,-,	.,	Heifers,		51
Hay (used for , acres	43610	122,272	Hens and chickens,		1.21
Principal crops (used for), acres	255		Hogs,	31	53
Market gardens, acres	1114	3.378	Horses,	107	12,11
	1	45	Milch cows,		5,90
Nurseties, acres Orchards, acres	111.1.1	11.758	Pigs,		15
Seed gardens acres	1212	2,930	Other animals,		59
Other cultivated acres	NI :	24,958			93
		21,00			
Uncuitivated:			Fruit Trees and Vines.		\$19,83
Permanent pasture acres	2693,	45,323	Apple	0,067	16.61
Other unimproved, acres	25	2,0:63	Cherry,		12
Unimprovable, acres	31	7,895	Crab-apple,		6
Mines, quarries, pits, etc., acres	· .	1,250	Mulberry,	2	
		,	Pear, .	783	2,94
Buildings.		\$120,605	Mulberry, Pear, Plum, Quince,	2	-,
**	1 45	69.225	Ouince,	21	. 4
Dwelling-houses,	67	38,320	Grape vines,	8	1
Barns,					
Carriage-houses,	14	5,933			
fee-houses.	6	2,300			
Outbuildings	30	1,047	Aggregates.		
Sheds,	27	2,595	Aggregates.		
Shops,	ō	635	Products.		2000 00
Other buildings,	-	550			\$58,20
11 1: 1 - 1 - 1 - 1 - 1 - 1 - 1 - 1 - 1	,	117 110	· Animal products,		3,57
· Machines. Implements, etc.		£17.416	Dairy products,		24,42
Carts, wagons, harnesses, etc.,	-	11,345	Food products,		2.31
Cultivators	264	281	Greenhouse products,		15
Feed cutters,	13 1	242	Hothouse and hothed products,		
Harrows,	55	406	Liquors and beverages,		23
Hay cutters.	20	110	Nursery products,		7
Hay tedders,	17	435	Poultry products,		2.85
Horse hoes,	20	147	Other products,		4.47
Horse rakes	20	518	Cereals,		40
Implements		677	Fruits, berries, and nuts,		1.35
Manure spreaders,	4	845	Hay, straw, and fodder,		15,65
Mowing machines,	24	1.010	Meats and game,		1,25
Plows.	123	706	Vegetables,		31,59
Seed sowers.	32	150			'
Other machines	~	934	Property.		8478,04
· · · · · · · · · · · · · · · · · · ·		5.4			1 1
Donastic Animals, etc.		\$25,970	Land,		294,22
			Buildings,		120,60.
Bulls,	9	270	Machines, implements, etc., .		17.41
Palves,	16	110	Domestic animals, etc.,		
Dogs,	40	1.188	Fruit trees and vines,		19.80

## County of Essex. Town of Merrimac.

\$689		Liquors and Beverages.		Products.
307	3,120	Cider (sale), gals.	83,569	Asimal Products.
296	3,374	(use), gals.	6041, 3,556	Manure, cords
10 76	25 38	Cider, boiled (use), gals. Wine (use), gals.		Wool: other than merino
100	.,	title (dse), gais.	50 13	or Saxony, lbs.
\$1,422		Poultry Products	\$965	Clothing, Needle-work, etc.
1,059	5,392	Eggs, doz.		Shoes (including "work
3	10	Feathers	8,900 . 965	on" pairs
113	250	Manure, hen and bird . bu.	1	
151	1,175	Poultry, dressed : chickens, Ibs. Poultry, dressed : other than	. \$11,242	Dairy Products.
		ehickens, geese, and tur-	3.310 904	Butter sale lbs.
66	370	keys, lbs.	2,735 831	use , lbs.
		•	4 + 6	'ream, gals.
\$4,096		Wood Products.	66,023 9,501	Milk, gals.
1	4	Ashes (use), bu.	\$1,316	Food Products.
1,000 85	600	Firewood (sale) cords	640 136	
3,060	305	Lumber (sale), cords	20 5	Canned fruit (use), lbs. 'atsup (use,, qts.
5,000	57.0	number (sate),	1.500 1.000	Ice, tons
\$1,465		Cercals.	1,040 160	Vinegar (sale), gals.
77	112	Barley, bu.	100 15	(use), gals.
1,185	1,906	Corn, Indian bu.	1	
86	\$5	pop bu.	\$4	Hothouse and Hothed Products.
53	108	Oats, bu.	300 2	'abbage plants,
64	104	Rye, bu.	48   2	Tomato plants,

COUNTY OF ESSEX. TOWN OF MERRIMAC - Concluded.

PRODUCTS AND PROPERTY.	Quantity	Value	PRODUCTS AND PROPERTY.	Quantity	Value
Fruits, Berries, and Nuts.		\$2,001	Baildings - Con.		
Apples, bu.	6,404	1,545	Cider mills,	3 7	\$425
Blueberries qts. Trab-apples bu.	500 61 <sub>2</sub>	40	Granaries,	23	540 588
ranberries bbls.	221	96	Sheds,	14	7.4
urrants, qts.	52	5	Shops,	11	1,455 850
Grapes, bu. )	45 100	45 5	Other buildings,	_	300
Melons,	1,054	150	16 11		00 ==0
Pears, bu. Plums, bu.	9812	99 4	Machines, Implements, etc.		\$6,773
Shellbarks, bu.	1	8	Carts, wagons, harnesses, etc.,   Cultivators,	41	3,555 161
			Harrows,	52	275
Hay, Straw, and Fodder.		\$12,066	Hay cutters	15 3	42 16
Hay, clover tons	17	240	Horse rakes,	19	368
English tons meadow tons	504 148	8,155 1,500	Implements,	26	635 847
salt tons	3613	352	Plows,	80	344
not classified, tons	4912	489	Seed sowers	3	27
Straw, tons Fodder, barley tons	1 816	12 107	Other machines	_	208
corn tons	22	161			A1# 010
dry tons	241 <sub>2</sub> 50	145 728	Domestic Animals, etc.		\$17,352
rye tons	1	12	Bulls	8	170
Beets (for stock), bu. Turnips (for stock, bu.	75 350	15 120 +	Calve	33	229 575
Tuthips (tot stock), bu.	0.00	120	Dogs,	7	46
Meats and Game.		\$1,348	Heifers,	2,108	520 1,005
	00.00=		Hogs,	63	594
Pork, lbs.	20,287	1,348	Horses,	74 167	6,650 5,810
T** 1 77		An out	Oxen,	19	905
Vegetables.		\$3,901	Pigs, Sheep: other than merino or	42	154
Beans, bn. string and shell bu.	621; 24	78 28	Saxony,	64	246
Beets, table bu.	80	40	Steers	14	435
Cabbage, heads Carrots, bu.	3,500 205	\$11 711	Other animals,	_	10
Celery, b'nch'		- 6			
Corn, green bu. Cucumbers, bu.	45 16	45	Fruit Trees and Vines.		\$9,543
Lettuce, heads	100	ā	7p) e,	4,716 5	8,401
Onious, bu. Parsnips, bu.	190	1. )	Hut whut.	31	4
Parsnips bu. Pease, green bu.	37	- 11	Crab-apple	14	
Petatoes, bu.	4,8±1 5,2±0	2,449	Mullia Ay,	104	
Pumpkins,	240	1.5	Pear	468	76
Sama-hes,	1,205	142	Plam,	9	1
Tomatoes bu. Turnips, table bn.	90 40	48 20	Shellbark,	17	50
Not classified	-	621	Walnut,	14 182	15
			Grape vince,	10-	
Property.					
Land. acres	3,67114	\$109,713	Aggregates.		
Cultivated: Hay (used for), acres	1,06712	45,670	Products.		\$44.08
Principal crops (used for), acres	1001	4, 17	Animal products,		3,560
Market gardens acres Orchards, acres	63 <sub>4</sub>	1.110	Clathing, needle-work, etc., . Heary products,		11,24
Other cultivated, acres	15,12		Food products.		1,31
			· Hothouse and hothed products, Liquors and beverages,		68
Uncultivated: Permanent pasture, acres	1,607	30,951	Poultry products,		1,42 4,00
Other unimproved, acres	59	1,102	Wood products,	<i>.</i>	1,46
Unimprovable, acres	15	100	Fruits, berries, and nuts,		2,00
Woodland:			Hay, straw, and todder, Meats and game,		12,06 1,34
Over 30 years' growth, acres	462	15,760	Vegetables,		3,90
	229 95	5,795 3,203			
Of 30 years or less, acres		0,_00	Property.		\$225,58
		1			
Of 30 years or less, acres Not classified, acres		\$82.197	Land,		
Of 30 years or less, acres Not classified, acres Buildings.		\$82,197 54,600	Land,		109.713 82,19 6,778
Of 30 years or less, acres Not classified, acres		\$82,197 54,600 21,750 1,465	Land,		82,19

COUNTY OF ESSEX. TOWN OF METHUEN.

PRODUCTS AND PROPERTY.	Quantity	Value	PRODUCTS AND PROP	ERTY.	Quantity	Value
Products.			Fraits, Berries, and N	ats — Con.		
Animal Products.  Candles (use), Hos. Hiddes, Hosey, Hos. Manure, cords Petts, West; other than merino or Saxony, Hos.		\$15,084	Currants,	. qt	1, 600 12 5 372 3,561 20	\$112
Candles (use), lbs.	9	1	Guoseberries,	. gts.	12.	405
Hides,	120	6	Giapes,	Il s. v	3,561	14.2
Manure	2.7231	14.898	Huckleberries, Melous, Peurs, Plums, Quinces, Raspherries, Shellbarks, Strawberries,	. qts.	20	- 2
Pelts,	4	4	Melous,	· hu	8,75	681
Wood: other than merino	95	20	Plums,	. bu.	1 .	3
or Saxony, 108.	50	80	Quinces,	. bu.		14
Inity Products.		\$87,615	Shellbarks	. qts.	47-1	25
Privy Products   Butter (sale),   10s   1bs   1bs   1bs   1ccese   sale)   1 lbs   1ds	9,122	2,262 3,244	Strawberries,	. qts.	7,652	1,046
(use), lbs.	11,976	3,244 40				
Milk gals.	599,619	\$2,000	1 22/2// 2/2/2/2/2/2/2/2/2/2/2/2/2/2/2/2	alter.	2.1053	\$ 19,000
			llay, clover	. torrs	1.4	545
Food Products.		\$1,107	English	10115	2.1	47,304
Canned fruit (use), lbs.	707	66	millet	. tons	9	108
Dried fruit use)	95	ა ი	not classified,	. tons	25,61-2	3,053
less tons	245	465	Fodder, barley	. tons	21.1	217
Pickles juse bbls.	712	20	eorn .	. tons	1.5.6	6,670
Food Products. Canned fruit (use), ths. Catsup (use), qts. Dried fruit use), lbs. Lee, tous Pricide state, bbls. Lee, gals. (use', gals.	3,154	10	dry	. tens	Lin 1	1,457
(,		7.5	oat	. tons	111	1.1
Cal hage plants,	49,000	259	Turnips (for stock), .	. bu.	5,543	800
Hothouse evil Hothed Products. Cabbage plants, Celery plants, Tomato plants, Liquors and Beverages, Cider (sale),	9.524	369	Meats and Gam	٠.		\$5,209
	.,	001	Beef.	. 1117.	6.700	405
Liquors and Beverages.		\$2,617	Pork, .	15-	76.7	4,719
Cider 'sale'), gals.	14,775	1,216	Veal,	. lbs.	1.	155
(nse), , , gals.	15,449	1,267	Teapty!			Soft Till
Cider, belied sale), . gas.	14	105	Asparainis	hin.his		
Wine use), gals.	2	3	Beans,	. ha.	11.68	6,5
D ******* D T #		Add Total	string and shell	1.1.	21	183
To ary Tronucts.		\$1125	Beets table	. lu.	(px)	627
Eggs doz.	37,149	9,102	20000	l'nch's	Len	40
Feathers,	14	4	Calibare greens	. hu.	15 .	2
Manure, hen and bird . bu.	1.924	\$51	Cappage,	. it aus	1470	0,221
Porter, dressed chickens, ibs.	5,093	1,691		b'n h's	7.11	20
Poutry, dressed turkeys, He.	1 55	12	Celery, .	. b'acb'-	10 . ±	1.022
71: 7.73 7.4			Celery, Corn, green Cucumbers,	. bu. / . bu. / . bu.		504
B of Trouves.		\$3,591		\		\$0.6
Ashes sale', tu. tiee , bu. Firewood sale', conds	413	111	Dandelions,	. bu. . heads		02
Firewood sale' cords	1.060	4.078	I druce	1.00	9	1 11.7
use , gods	1.1/94	5,794		1.1000 -1	1.778 6,1_5	122
Lumber sair, Mft.	1000-2	1,175	Oyster plant			S (**)
Use ,	4	1	Oyster plant. Parsnips. Pease. Peppers, Patato S. Punto Jas. R. del s.	1.41	100	105
			green	. 14.	721	571
Hops,		\$656	Peppers,	. bu.	- 13 - 20 515 T	11.515
Hops lbs.	3	1	Punar dia-	bu. ths. birch's tus. bu.	11,5 0	76
Sools, garden, field, and	1 50	1.10	Rouslos, Rholash	. bitch's	7,400	206
Soods, garden, field, and the wer lbs.	1,006	502	Rh. a.b.	lan.	32.125	S25
Cereals.		25-05-0	Spinach, Squashes,	1	108,200 (72 1,623	1,272
		\$5,200	I Tomators	ha.	172	645
Barrey	35 17	10	Yurnlys, table Not classified,	: 11.	1,023	700 3,310
Corn, Indian bu.	7,292	4.30 3				04030
pop lu.	7,092 173	258				
Oats, bu. Rye bu.	411	188	Property.			
			Lend.	active.	10,6.4%	3518,781
E. Ps, Berries, and Nats.		\$13,475	Cultivated:			
Apples bu.	27,006	8,491	Hay (used for	2000	2,414	213,485
Barberries,	4 975	136	Principal crops (used fo Market gardens, .		\$553 <sub>4</sub> 64	77,707 0,425
Bineberries, qts.	2,240	188	Orchards,	. neres	5.3	-4,605
	15	9	Other cultivated,	. acres	151,	4,008
Busternuts, bu.						
Cherries, bu.	147	135	Finenttiested:			
Cherries, bu. Chestnuts, bn. Citron	147 1 702	6 8	Uncultivated: Permanent pasture, .	. acres	G,ānd	109,400
Cherries, bu. Chestnuts, bu.	1	6		. acres	8,550 613 55	109,490 16,493 856

County of Essex. Town of Methuen — Concluded.

PRODUCTS AND PROPERTY.	Quantity	Value	PRODUCTS AND PROPERTY.	Quantity	Value
Lund - Con.			Domestic Animals, etc Con.		
Woodland:			Oxen,	24	\$1,76
ver 30 years' growth, aeres	253	\$12,535	Pigeons,	251	Q.2,1,2
of 30 years or less acres	2,2271/2	53,590		235	97
ot classified acres	537	23,000	Pigs,		
		, , , , , ,	Saxony,	39	14
Buildings.		\$353,840	Other animals,	-	35
welling houses	202	208,375	Fruit Trees and Vines.		\$33,47
arns,	202	116,155			
arriage-houses,	48	7,225		15,373	26,13
ranaries,	15	875	Apricot,	3	
reenhouses,	2	400	Butternut,	19	_3
len-houses,	46	1,850	Cherry,	382	74
ce-houses,	5	275	Chestnut,	48	13
outhuildings	So	6,800	Crab-apple,	189	26
heds,	110	8,425	Hickory,	9	1
hops,	13	760	Peach.	484	32
ther buildings,	_	2,700	Pear,	2,045	4,09
			Plun	71	10
Machines, Implements, etc.		\$44,569	Quince,	37	3
			Shellbark,	39	7
arts, wagons, harnesses, etc.,	-	29,531	Walnut,	36	13
ultivators,	168	702	Grape vines,	1,530	1,39
eed cutters	27	443			
arrows,	258	1,800			
lay cutters	113	394			
lay tedders,	21	610	Aggregates.		
forse hoes	21	203			
orse rakes	82	1,371	Products.		\$259,24
inplements, langre spreaders,	-	2,373	Animal products,		15.08
launre spreaders,	11	920	Dairy products,		87,61
lowing machines,	96	3,013	Food products		1,13
	350	2,176	Hothouse and hothed products, .	•	69
lows,			i i i i i i i i i i i i i i i i i i i		2.61
eed sowers	27	156	Lianors and beverages		
lows,	27	. S47	Liquors and beverages,		
eed sowers			Poultry products,		11,72
eed sowers,	-	847	Poultry products,	: :	11,72 9,59
eed sowers,	-	\$47 \$91,542	Poultry products,	: :	11,7: 9,59 63
eed sowers, wher machines,  **Promostic Animals, etc. **Green swarms of ),	28	\$47 \$91,542 172	Poultry products, Wood products, Other products, Cerculs,		11,7: 9,59 66 5,28
eed sowers, wher machines,  **Pomestic Animals, etc. **gees swarms of), **guils.**	28 25	\$47 \$91,542 172 772	Poultry products,		11,75 9,59 65 5,28 13,47
eed sowers, ther machines,  Domestic Animals, etc. ices swarms of), talls.	28 25 118	\$91,542 \$91,542 172 772 1,963	Poiltry products, Wood products, Other products, Cercals, Fruits, berries, and nuts, Hay, straw, and fodder,		11,75 9,59 65 5,26 13,47 69,38
eed sowers, ther machines,  **Pomestic Animals, etc.  dees swarms of), talks.  olt.	28 25 118 16	\$47 \$91,542 172 772 1,963 \$80	Poultry products, Wood products, Other products, Cereals, Fruits, berries, and nuts, Hay, straw, and fodder, Meats and game,		11,71 9,58 65 5,26 13,47 69,38 5,20
eed sowers, wher machines,  Pomestic Animals, etc. iees swarms of), inlis, ialves, iolit, iolits, iolits, iolits,	28 25 118 16 72	\$47 \$91,542 172 772 1,963 889 616	Poiltry products, Wood products, Other products, Cercals, Fruits, berries, and nuts, Hay, straw, and fodder,		11,71 9,58 65 5,26 13,47 69,38 5,20
eed sowers, ther machines,  Domestic Animals, etc. lees swarms of), talks, lees swarms of), talks, lous, lous, lous, lous,	28 25 118 16 72 17	\$47 \$91,542 172 772 1,963 880 646 17	Poiltry products, Wood products, Other products, Cercals, Fruits, berries, and nuts, Hay, straw, and fodder, Meats and game, Vegetables,		11,7: 9,59 6: 5,2: 13,47 69,3: 5,29 36,7:
eed sowers, wher machines,  Domestic Animals, etc. ices swarms of), uils. alves. iolis. logs, locks, ircese,	28 25 118 16 72 17	\$91,542 172 172 1,963 880 616 17 1 34	Poiltry products, Wood products, Other products, Cercals, Fruits, berries, and nuts, Hay, straw, and fodder, Meats and game, Vegetables,  Property.		11,7: 9,58 6: 5,2: 13,4: 69,3: 5,2: 36,7: \$1,042,2:
eed sowers, ther machines,  **Pinnestic Animals, etc.** iees swarms of), fulls. folts. folts. foles. foles. foles. foles. foles. foles. foles. foles.	28 25 25 118 16 72 17 17	\$91,542 172 772 1,963 \$80 616 17 34 2,756	Pointry products, Wood products, Other products, Cercals, Fruits, berries, and nuts, Hay, straw, and fodder, Meats and game, Vegetables,  Property. Land.		11,7: 9,58 6: 5,2: 13,4: 69,3: 5,2: 36,7: \$1,042,2: 518,7:
eed sowers, ther machines,  Domestic Animals, etc. dees swarms of), talls. dols. dols. dols. dols. dols. dees e. leifers, leifers, leitens and chickens,	28 25 25 118 16 72 17 17 173 9,558	\$91,542 172 172 1,063 880 616 17 34 2,756 5,871	Poiltry products, Wood products, Other products, Cercals, Fruits, berries, and nuts, Hay, straw, and fodder, Meats and game, Vegetables,  Property. Land. Buildings,		11,7: 9,58 6: 5,2: 13,41 69,3: 5,2: 36,7: \$1,042,2: 518,7: 353,8-
eed sowers, wher machines,  Domestic Animals, etc.  ins swarms of), insls, lalves, loits, loues, loues, loues, leese, leifers, lens and chickens, lous,	28 25 25 118 16 72 17 17 173 9,558 215	\$91,542 172 772 1,963 \$80 616 17 2,756 2,756 2,454	Pointry products, Wood products, Other products, Cercals, Fruits, berries, and nuts, Hay, straw, and fodder, Meats and game, Vegetables,  Property. Land, Buildings, Machines, implements, etc.,		11,72 9,59 63 5,26 13,47 69,35 5,29 36,75 \$1,042,21 518,78 353,84
eed sowers, ther machines,  Domestic Animals, etc. dees swarms of), talls. dols. dols. dols. dols. dols. dees e. leifers, leifers, leitens and chickens,	28 25 25 118 16 72 17 17 173 9,558	\$91,542 172 172 1,063 880 616 17 34 2,756 5,871	Poiltry products, Wood products, Other products, Cercals, Fruits, berries, and nuts, Hay, straw, and fodder, Meats and game, Vegetables,  Property. Land. Buildings,		11,72 9,59 63 5,25 13,47 69,35 5,29 36,75 \$1,042,21 518,78 353,84 44,56 91,54 33,47

## COUNTY OF ESSEX. TOWN OF MIDDLETON.

Products.			Liquors and Beverages.		\$143
Animal Products.		\$3,039	Cider (sale), gals.	1,410	137
Manure, cords	669	3,039	(use), gals. Cider, boiled (use), gals.	42 4	4 2
Clothing, Needle-work, etc.		\$825			
Crocheted goods (sale),	_	9	Nursery Products.	• •	\$200
Shoes including "work pairs	21,480	816	Trees, fruit	50	200
Dairy Products.		\$22,465	Poultry Products.		\$3,539
Butter sales,	1,351	857	Eggs, doz.	10,754½	$\frac{2.531}{12}$
Milk, gals.	2,323 148,801	574 21,534	Manure, hen and bird bu. Poultry, dressed; chickens, lbs.	623 3,043	175 581
Food Products.		\$198	Poultry, dressed : other than chickens, geese, and tur-		
Catsup (use),	70 890	10 167	keys lbs.	200	40
tuse), gals.	103	21	Wood Products.		\$4,025
tireenhouse Products.		\$24	Ashes (nse), bu.	370	88
Plants, flowering and other .	-	24	Firewood (sale) cords (use), cords	422 476	$\frac{1,543}{1,527}$
Hothouse and Hothed Products.		\$1	Lumber (sale), M ft. Posts, fence (sale),	75 500	800 65
Tomato plants,	18	1	(use),	10	2

COUNTY OF ESSEX. TOWN OF MIDDLETON — Concluded.

	TY.	Quantity	Value	PRODUCTS AND PROPERTY.	Quantity	Value
Other Products.			\$3,194	Land - Con.		
Seeds, garden, field, and				Woodland:		
flower	lbs.	13,120	3,194	Over 30 years' growth, acres	96	84,421
			31.013	Of 30 years or less, acres Not classified acres	1,622	33,018
Cereals.			\$1,316	Not classified acres	1-0-11	17.150
	bu.	47	45	Baildings.		801.15
	bu.	1,380 212	\$35 373	Dwelling-houses,	7.5	54, 71
Oats, Pop	bu.	30	45	Barus,	72	25,900
	bu.	23	18	Carriage-houses	24	4,555
				H. in bourse	14	475
Fruits, Berries, and N	uts.		\$3,456	Outbuildings,	24	9.6
	bu.	6,882	2,069	Sheds	26	1,765
	bu.	11/2	4	Shops	16	565
	qts. bu.	96 4	8 2	Other buildings	_	7,110
	bu.	14	ĩ	Matchines, Implements, etc.	1	88,007
	bu.	- 3	3	Carts, wagons, harnesses, etc.,	_	5,200
	bbis.	2981/	985	Cultivators	51	236
	qts.	152	14	Feed cutters	12	51
	bu.	21	39	Harrows,	53	:164
Mangoes,	bu.	160 37	53 4	Hay cutters	14	44
	bu.	821,	91	Hay tedders	4 10	132 73
	bu.	21,	G	Horse rakes,	111	230
Shellbarks,	bu	2	4	Impenents.	1 -	594
Strawberries,	qts.	1,695	20.5	Mowing machines,	18	582
U Ctu 2 77 77			511 511	Plows,	111	522
Hay, Straw, and Fodd			845.211	Seed sowers	13	6.
	tons	1743	260	Other machines,	-	505
	tons	47611 350	9,193 3,146	Domestic Animals, etc.	1	\$21,707
	tons	16 <sup>1</sup> ;	256	Bees (swarms of),	21	97
	tons	5	47	Bulls,	1	10
	tons	12	27	Calves	32	258
	tons	25	340	Dogs	22	1.22
	tons	253	1,451	Heifets,	46	504
	tons	26 435	317	Hens and chickens,	3,470 78	1,774 827
	bu.	83	103 32	Horses.	83	7,005
runnis (tor stock),	1744	(6)	•,-	Milch cows,	264	8,758
Meats and Game.			82,684	Oxen,	17	1.715
Beef,	Dos.	9,505	610	Pigs,	1.8	141
	lbs.	21,185	1,485	Other animals,	_	14.
	lbs.	6,095	559	Fruit Trees and Vines.		\$10,504
Y* 4 - 1 1 .			A17 200	Apple,	3,694	9.131
Vegetables.			\$17,633	Butternut	11	19
	bu.	11014	179	Cherry.	26	::2
	bu.	190 221	161 84	Crab-apple	20	45 98
	heads	45,145	2,016	Hickory,	51	32
	bu.	914	245	Pear.	267	599
Celery	b'nch's	100	10	Pear, Plum,	333	40
	bu.	843	529	Quince,	4	7
Cucumbers,	bu./	107	128	Shellbark,	ñ	27
Martynias,	bu.	110,050 30	111 30	Walnut,		25 479
	bu.	7,290	6,115	Grape vines,	202	418
Onions, Parseips,	bu.	70	35			
Onions,	bu.	1213	10	Aggregates.		
Onions,	bu.	$\frac{12^{4}}{199}$	10 229	Aggregates.  Products.		877.75
Onions,	bu. bu. bu.	121 <sub>3</sub> 199 9,725	$\frac{10}{229}$ $4.927$	Products.		
Onions, Parsoips, Pease, green Potatoes, Pumpkins,	bu. bu. bu. lbs.	$\begin{array}{c} 12^{4} \\ 199 \\ 9,725 \\ 2,000 \end{array}$	$\begin{array}{c} 10 \\ 229 \\ 4.927 \\ 10 \end{array}$		•	01,009 825
Onions, Parsoips, Pease, green Potatoes, Pumpkins, Rhubarb,	bu. bu. bu.	121 <sub>3</sub> 199 9,725	$\begin{array}{c} 10 \\ 229 \\ 4.927 \\ 10 \\ \overline{9} \end{array}$	Products. Animal products. Clothing, needle-work, etc., Dairy products,	·	0,009 825 22,4%
Onions, Parsaips, Parsaips, Pease, green  Potatoces, Pumpkins, Rhubarb, Squashes, Tomatocs,	bu. bu. bu. lbs. lbs. lbs. bu.	$\begin{array}{c} 12^{4},\\ 199\\ 9,725\\ 2,000\\ 400\\ 43,200\\ 818 \end{array}$	$\begin{array}{c} 10 \\ 229 \\ 4.927 \\ 10 \end{array}$	Products.  Animal products. Clothing, needle work, etc., Dairy products, Food products.	:	22,475 E/S
Onions, Parsnips, Pease, green Potatoes, Pumpkins, Rhubarb, Squashes, Tomatoes, Turnips, table	bu. bu. bu. lbs. lbs. lbs.	$12^{4}$ , 199 9,725 2,000 400 43,200	$\begin{array}{c} 10 \\ 229 \\ 4.927 \\ 10 \\ 9 \\ 2,229 \\ 312 \\ 150 \end{array}$	Animal products.  Animal products. Clothing, needle-work, etc., Dairy products, Food products. Greenhouse products.	• • •	######################################
Onions, Parsnips, Pease, green Potatoes, Pumpkins, Rhubarb, Squashes, Tomatoes, Turnips, table	bu. bu. bu. lbs. lbs. lbs. bu.	$\begin{array}{c} 12^{4},\\ 199\\ 9,725\\ 2,000\\ 400\\ 43,200\\ 818 \end{array}$	$ \begin{array}{r} 10 \\ \underline{229} \\ 4.927 \\ 10 \\ \underline{9} \\ 2.229 \\ 312 \end{array} $	Animal products.  Animal products. Clothing, needle-work, etc., Dairy products, Food products. Greenhouse products.	• • •	#,609 825 22,465 165 24 1
Onions, Parsnips, Pease, green Potatoes, Pumpkins, Rhubarh, Squashes, Tomatoes, Turnips, table Not classified,	bu. bu. bu. lbs. lbs. lbs. bu.	$\begin{array}{c} 12^{4},\\ 199\\ 9,725\\ 2,000\\ 400\\ 43,200\\ 818 \end{array}$	$\begin{array}{c} 10 \\ 229 \\ 4.927 \\ 10 \\ 9 \\ 2,229 \\ 312 \\ 150 \end{array}$	Animal products.  Animal products. Clothing, needle-work, etc., Dairy products, Food products. Greenhouse products.	• • •	#,009 825 22,445 198 24 1 143 200
Onions, Parsnips, Pease, Potatoes, Pompkins, Rhubarb, Squashes, Tomatoes, Turnips, table	bu. bu. bu. lbs. lbs. lbs. bu.	$\begin{array}{c} 12^{4},\\ 199\\ 9,725\\ 2,000\\ 400\\ 43,200\\ 818 \end{array}$	$\begin{array}{c} 10 \\ 229 \\ 4.927 \\ 10 \\ 9 \\ 2,229 \\ 312 \\ 150 \end{array}$	Animal products.  Animal products. Clothing, needle-work, etc., Dairy products, Food products. Greenhouse products.	• • •	#,009 825 20,465 108 24 1 143 200 8,889
Onions, Parsnips, Pease, Potatoes, Pounpkins, Rhubarb, Squashes, Tomatoes, Turnips, table Not classified,  Property. Land.	bu. bu. bu. lbs. lbs. lbs. bu.	121, 199 9,725 2,000 400 43,200 \$18 410	$\begin{array}{c} 10 \\ 229 \\ 4.927 \\ 10 \\ 9 \\ 2,229 \\ 312 \\ 150 \end{array}$	Animal products.  Animal products. Clothing, needle-work, etc., Dairy products, Food products. Greenhouse products.	• • •	#,009 \$25,465 \$29,465 \$4 \$1 \$14,6 \$200 \$1,000 \$4,025
Onions, Parsuips, Pease, green Potatocs, Pumpkins, Rhubarb, Squashes, Tomatoes, Turnips, table Not classified,  Property. Land. Cultivated:	bu. bu. bu. lbs. lbs. lbs. bu.	121, 199 9,725 2,000 400 43,200 818 410 5,1341,	10 229 4,927 10 9 2,229 312 150 114 \$143,518	Animal products.  Animal products. Clothing, needle-work, etc., Dairy products, Food products. Greenhouse products.	• • •	0,009 825,465 29,465 198 24 1 143 200 0,009 4,025
Onions, Parsaips, Pease, Potatoes, Pounplains, Rhubarb, Squashes, Tomatoes, Turnips, table Not classified,  Property. Land. Cultivated: Hay (used for).	bu. bu. bu. bu. lbs. lbs. bu. bu. acres	121, 199 9,725 2,000 400 43,200 818 410 5,1343,	10 229 4,927 10 9 2,229 312 150 114 \$143,518	Animal products.  Animal products. Clothing, needle-work, etc., Dairy products, Food products. Greenhouse products.	• • •	20.009 825 20.465 198 24 1 143 200 4.025 3.194 1.16
Onions, Parsnips, Pease, green Potatoes, Pumpkins, Rhubarb, Squashes, Tomatoes, Turnips, table Not classified,  Property. Land. Cultivated: Hav (used for) Principal crops (used for),	bu. bu. bu. bu. lbs. lbs. lbs. bu. acres acres	121, 199 9,725 2,000 400 43,200 818 410 5,1343, 9081, 2231,	10 229 4.927 10 9 2,229 312 150 114 \$143,518 30,285 13,871	Animal products.  Animal products. Clothing, needle-work, etc., Dairy products, Food products. Greenhouse products.	• • •	20.009 825 20.465 198 24 1 143 200 4.025 3.194 1.16
Onions, Parsaips, Pease, Potatoes, Pumpkins, Rhubarb, Squashes, Turnips, table Not classified,  Property. Land. Cultivated: Hay 'used for', Principal crops (used for), Market gardens,	bu, bu, bu, lbs, lbs, lbs, lbs, bu, bu,	121, 199 9,725 2,000 400 43,200 818 410 5,1043, 2081, 2012 2014	10 229 4,927 10 9 2,229 312 150 114 \$143,518 30,285 13,871 1,368	Animal products.  Animal products. Clothing, needle-work, etc., Dairy products, Food products, Greenhouse products, Hothouse and hotbed products. Liquors and heverages. Nursery products, Pontry products, Wood products, Other products, Other products, Fruits becries, and nuts, Hay straw, and fodder.		0,000 825 22,465 108 24 1 143 200 8,009 4,025 8,104 13,156 0,186
Onions, Parsnips, Pease, Posse, Poundsins, Rhubarb, Squashes, Tomatoes, Turnips, table Not classified,  Property. Land. Cultivated: Hay (used for), Principal crops (used for), Market gardens, Nurseries,	bu. bu. bu. bu. lbs. lbs. lbs. bu. acres acres acres acres acres acres	123, 199 9,725 2,000 43,200 818 410 5,1343, 9083, 223,44 203,4 203	10 229 4,927 10 9 2,229 112 150 114 \$143,518 30,285 13,871 1,368 275	Animal products.  Animal products. Clothing, needle-work, etc., Dairy products, Food products, Greenhouse products, Hothouse and hotbed products. Liquors and heverages. Nursery products, Pontry products, Wood products, Other products, Other products, Fruits becries, and nuts, Hay straw, and fodder.		0,009 825 22,405 198 14.1 14.2 200 0,009 4,025 8,194 12,16 0,486 15,211 2,684
Onions, Parsnips, Pease, Potatoes, Pumpkins, Rhubarb, Squashes, Tomatoes, Turnips, table Not classified,  Property.  Cultivated: Hay fused for), Principal crops (used for), Market gardens, Nurseries, Orchards, Seed gardens,	bu. bu. bu. bu. bu. lbs. lbs. lbs. bu. acres acres acres acres acres acres acres	1213 199 9,725 2,000 400 43,200 43,200 43,200 5,10433 2012 2015 2012 2013 27 75	\$143,518 \$2,925 \$12,225 \$143,518 \$143,518 \$2,55 \$14,518 \$14,518 \$2,55 \$2,55 \$2,187 \$4,43,518	Products.  Animal products. Clothing, needle-work, etc., Dairy products. Food products. Greenhouse products. Hothouse and hotbed products. Liquors and beverages. Nursery products, Poultry products, Wood products, Other products, Cercals. Fruits, berries, and nuts, Ifay, straw, and fodder, Weats and game, Vegetables,		0,000 \$25,000 198 22,000 198 143 200 0,000 4,025 3,194 4,746 0,186 15,244 12,664 17,663
Oniois, Parseips, Pease, Pease, Potatoes, Pumpkins, Rhubarb, Squashes, Tomatoes, Turnips, table Not classified,  Property. Land. Cultivated: Hay 'used for', Principal crops (used for), Market gardens, Nurseries, Orchards, Seed gardens,	bu. bu. bu. bu. bu. lbs. lbs. lbs. bu. acres acres acres acres acres acres acres	123, 199 9,725 2,000 43,200 818 410 5,1343, 9083, 223,44 203,4 203	\$143,518 \$2,925 \$12,225 \$143,518 \$143,518 \$2,55 \$14,518 \$14,518 \$2,55 \$2,55 \$2,187 \$4,43,518	Products.  Animal products. Clothing, needle-work, etc., Dairy products. Food products. Greenhouse products. Hothouse and hotbed products. Liquors amb beverages. Nursery products, Poultry products, Poultry products, Other products, Other products, Cereals, Fruits, begries, and nuts, IIay, straw, and fodder, Meats and game, Vegetables,		0,000 825 22,400 124 1 143 200 0,000 4,025 3,194 4,186 15,211 2,644 17,643 8278,611
Onions, Parsaips, Pease, Pease, Potatoes, Pumpkins, Rhubarb, Squashes, Turnips, table Not classified,  Property. Land. Cultivated: Hay 'used for') Principal crops (used for), Market gardens, Nurseries, Orchards, Seed gardens, Other cultivated,	bu. bu. bu. bu. bu. lbs. lbs. lbs. bu. acres acres acres acres acres acres acres	1213 199 9,725 2,000 400 43,200 43,200 43,200 5,10433 2012 2015 2012 2013 27 75	\$143,518 \$2,925 \$12,225 \$143,518 \$143,518 \$2,55 \$14,518 \$14,518 \$2,55 \$2,55 \$2,187 \$4,43,518	Products.  Animal products. Clothing, needle-work, etc., Dairy products, Food products, Greenhouse products. Hothouse and hotbed products. Liquors and beyerages. Nursery products, Pontry products, Wood products, Other products, Fruits, berries, and nuts, Ifay, straw, and fodder. Meats and game, Vegetables,  Property. Land.		0,000 \$25,000 22,000 24 1 143,200 0,000 4,025 3,194 1,2,16 0,186 17,24 17,64 17,64 143,518
Onions, Parsnips, Pease, Pease, Potatoes, Pompkins, Rhubarb, Squashes, Tomatoes, Turnips, table Not classified,  Property. Land. Cultivated: Hay (used for), Principal crops (used for), Market gardens, Varseries, Orchards, Seed gardens, Other cultivated: Uncultivated:	bu. bu. bu. bu. lbs. lbs. lbs. lbs. bu. acres acres acres acres acres acres acres acres acres acres acres	121, 199 9,725 2,000 400 43,290 818 410 5,1041; 200; 200; 3 27 75 1083; 4	\$143,518 \$2143,518 \$10,285 \$12,225 \$12,155 \$144,518 \$143,518 \$16,871 \$16,867 \$21,877 \$1,868 \$1,871 \$1,868 \$1,871 \$1,868 \$1,871 \$1,868 \$1,871 \$1,868 \$1,871 \$1,868 \$1,871 \$1,868 \$1,871 \$1,868 \$1,871 \$	Products.  Animal products. Clothing, needle-work, etc., Dairy products. Food products. Greenhouse products. Hothouse and hotbed products. Liquors and beverages. Nursery products, Poultry products, Wood products, Other products, Cercals. Fruits, berries, and nuts, Ifay, straw, and fodder, Meats and game, Vegetables, Property. Land, Buildings,		0,000 825 22,405 108 24 1 143 200 8,000 4,025 8,194 15,241 2,684 17,631 143,548 94,185
Onions, Parsnips, Pease, Pease, Potatoes, Pumpkins, Rhubarb, Squashes, Tomatoes, Turnips, table Not classified,  Property. Land. Cultivated: Hay (used for), Principal crops (used for), Market gardens, Nurseries, Orchards, Seed gardens, Other cultivated,	bu, bu, bu, lbs, lbs, lbs, bu, bu, acres acres acres acres acres acres acres	1213 199 9,725 2,000 400 43,200 43,200 43,200 5,10433 2012 2015 2012 2013 27 75	\$143,518 \$143,518 \$143,518 \$143,518 \$275 \$2443,518 \$275 \$2443,518 \$275 \$2443,518	Products.  Animal products. Clothing, needle-work, etc., Dairy products, Food products, Greenhouse products. Hothouse and hotbed products. Liquors and beyerages. Nursery products, Pontry products, Wood products, Other products, Fruits, berries, and nuts, Ifay, straw, and fodder. Meats and game, Vegetables,  Property. Land.		0,000 \$25,000 22,000 24 1 143,200 0,000 4,025 3,194 1,2,16 0,186 17,24 17,64 17,64 143,518

County of Essex. Town of Nahant.

PRODUCTS AND PROPERTY.	Quantity	Value	PRODUCTS AND PROPERTY.	Quantity	Value
Products.			Buildings.		\$15,650
Animal Products.	1	\$812	Dwelling-houses,	6	9,300
Manure, cords	9214	812	Barns,	6	3,400 2,950
Dairy Products.		\$7,787			
Butter (use), lbs.	300	90	Machines, Implements, etc.		\$1,160
Milk, gals.	24,648	7,697	Carts, wagons, harnesses, etc.,	-	925
Greenhouse Products.		\$2,500	Implements,	3	57 135
Flowers, leaves, and vines, cut. Plants, flowering and other.	_	1,500 1,000	Other machines,	-	43
D Harry Dread			Domestic Animals, etc.		\$3,124
Poultry Products.		\$55	Dogs,	7	52
Eggs, doz.	220	55	Horses,	9 47	1,100 1,785
Hay, $S^*raw$ , and Fodder.		\$320	Other animals,	+1	157
Hay, English tons	13	260			
Fodder, oat tons	6	60			
Vegetables.		\$216	Aggregates.		
Not elassified,	- !	216	Products.		\$11,690
			Animal products,		812
Property.			Dairy products,		7,787
Land. acres	77!4	\$44,450	Greenhouse products		2,500 55
Cultivated:	11.4	φ <b>44,4</b> 50	Hay, straw, and fodder,		320
Hay (used for), acres	27	26,000	Vegetables,		216
Principal crops (used for), acres	614	5,600	Property.*		\$64,384
Other cultivated, acres	1	4,350			44,450
Uncultivated:			Buildings,		15,650
Permanent pasture, acres	41	6,900	Machines, implements, etc.,		1,160
Other unimproved, acres	2	1,600	Domestic animals, etc.,		3,124

<sup>\*</sup> No "fruit trees and vines" returned for Nahant.

#### County of Essex. Town of Newbury.

Products.			Poultry Products.		\$17,050
Inimal Products.	1	\$18,984	Eggs, doz.	67,237	13,509
Honey, lbs.	225	51	Feathers, lbs.	115	14
Manure, cords	3,580	18,602	Manure, hen and bird . bu.	633	30-
l'elts,	5	2	Poultry, dressed: chickens, lbs.	13,998	3,153
Wool, Saxony lbs.	7	4	Poultry, dressed: geese, . ibs.	200 45	10
Wool: other than merino			Poultry, dressed : turkeys, lbs. Poultry, dressed : other than	40	1
or Saxony, lbs.	583	325	chickens, geese, and tur-		1
Pairy Products.		\$53,710	keys, lbs.	105	21
Butter (sale), lbs.	9,258	2,642	Wood Products.		\$6,599
use), lbs.	6,547	1,886		5	-
Cheese (sale), lbs.	225 340	29 54	Ashes (sale), bu.	91	27 27
Cream, gals.	41	82	Firewood (sale), cords	600	2,728
Milk, gals.	329,952	49,017	(use), cords	407	1,722
	020,032	40,011	Lumber (sale), M ft.	175	2,100
Food Products.		\$7,843	Posts, fence (use),	50	20
Canned fruit (use), lbs. Dried fruit (use), lbs.	380 15	43	Other Products.		\$1,493
Ice, tons	4,303	7,443	Поря, lbs.	50	3
Vinegar (sale), gals.	2,210	338	Manure, sea cords	100	300
(use), gals.	50	12	Seeds, garden, field, and		
` ''			flower lbs.	638	1.190
Greenhouse Products.		\$460			50.0≅0
Flowers, leaves, and vines, cut .	-	10	Cereals.		\$6,378
Plants, flowering and other .	-	450	Barley, bu.	681	485
7777 777 77		212	Corn, Indian . bu.	8,421	5,560
Hothouse and Hothed Products.		\$46	pop bu.	111	149
Cabbage plants,	12,200	32	Oats, bu.	210 73	96 49
Pepper plants,	2,000	7	Rye, bn.	42	39
Tomato plants,	402	7	wheat, bu.	4.2	. 05
Liquors and Beverages.		\$2,785	Fruits, Berries, and Nuts.		\$27,043
Cider (sale), gals.	20,789	1.546	Apples, bu.	70,316	17,115
(usc), gals.	7,776	1,121	Blackberries, qts.	570	79
Wine (use), gals.	78	118	Blueberries, qts.	181	14

County of Essex. Town or Newbury — Continued.

itrou, irab-apples, 'ranierries, 'tranierries, 'tranies, Gooseberries, frapes, Velous, teaches, teaches, tears, 'lums, 'lums, 'lums, 'lums, 'lumes, 'lums, 'strawberries, 'shefibarks, 'strawberries, 'Hoy, Straw, and Fodd 'Iay, clover, English meadow millet sait not classified, 'straw, 'Fodder, barley corn dry, oat rye Geets for stock), 'Furnips (for stock), 'Furnips (for stock), 'Meats and Game. Beef, Mutton, 'Ork, 'Pripe,	but, ibs., but, but, star, but, star, but, but, but, but, but, but, but, but	\$\\\\\\\\\\\\\\\\\\\\\\\\\\\\\\\\\\\\\	5 55 884 59 9 726 720 300 12 1,106 74 30 292 109 5,443	Other undindroved, acres Unimprovable, acres Unimprovable, acres Mines, quarries, pits, etc., acres Woodland:  Over Bo years' growth, acres Of 30 years or less, acres From seeds or transplanted seedlings, acres Buildings.  Dwelling-houses, Carriage-houses, Carriage-houses, Carriage-houses, Ontbuildings, Sheds, Shops, Sheds, Shops,	414 1,004	19,475 27,252 129 5092,740 1,075 1,062 2,944 1,729 5,025 5,025 5,035
Therries, itrou, itrou, rath-apples, rath-apples, rath-berries, rath-apples, rath-berries, rath-pos, George, George, Plants, Raspherries, Raspherrie	but, ibs., len, len, len, len, len, len, len, len	500 555½ 159 686 60 296 14,4760 4,750 12 1,138 30 144 55,436 61 207 27 27 3,49 113 19 163 19 164 164 164 164 164 164 164 164	5 5 5 5 5 5 5 5 5 5 5 5 5 5 5 5 5 5 5	Uncultivated: Permanent pasture, deres Other undinbroved, deres Unimprovable, deres Unimprovable, deres Mines, quarries, pits, etc., deres Woodland: Over 20 years' growth, deres Of 30 years' growth, deres From seeds or transplanted seedlings. deres  Buildings. Dwelling-houses, Barns, Carriage-houses, Carriage-houses, Order mins, Germaneles, Iechouses, Outbuildings, Shops, Shops, Stables,	545 4,710 414 1,001 0 211 24.0 60 47 10 75 88 32	17,010 100,106 1,200 19,475 27,252 120 200,275 1,002 2,040 1,725 1,662 2,040 1,725 3,025 3,025 3,023
Tirrou, Trab-apples, Trab-apples, Trab-apples, Trab-apples, Trab-apples, Trab-apples, Trapes, Melons, teaches, teaches, teaches, tears, Plams, Plams, Plams, Plams, Strawberries, Strawberries, Strawberries, Melly, Strawe, and Fodd Hay, clover. English meadow millet sait not classified, Straw, Fodder, barley corn dry oat rye Geets for stock), Furnips (for stock), Furnips (for stock) Meats and Game. Beef, Mutton, Fork, Fripe,	ibs. bu. bbls. qts. qts. bu. bu. bu. bu. bu. bu. bu. bu. bu. bu	500 555½ 159 686 60 296 14,4760 4,750 12 1,138 30 14 55,436 61 207 27 27 3,49 113 19 163 19 164 164 164 164 164 164 164 164	5 5 5 5 5 5 5 5 5 5 5 5 5 5 5 5 5 5 5	Permanent pasture, acres Other undintroved, acres Unimprovable, acres Mines, quarri s, pits, etc., acres Woodland: Over 50 years' growth, acres of 50 years' or less, acres From seeds or transplanted seedlings, acres  Buildings, Dwelling-houses, Barns, Cautage-houses, Cautage-houses, Granaries, Ice-houses, Outbuildings, Shops, Shops, Stables,	545 4,710 414 1,001 0 211 24.0 60 47 10 75 88 32	17,010 100,106 1,200 19,475 27,252 120 200,275 1,002 2,040 1,725 1,662 2,040 1,725 3,025 3,025 3,023
rab-apples, traniberries, turrants, Gooseberries, trapes, Welons, teaches, tears, Plums, painces, taspberries, Sheilbarks, trawberries, Hay, Strave, and Fodd Hay, clover English meadow millet salt not classified, Straw, Codder, barley corn dry, corn dry, Greets for stock), Turnips (for stock),  Meats and Game. Beef, Mutton, Tripe,	but, buls, qus. qus. qus. qus. qus. qus. pls. pls. but, but, but, but, but, but, but, but,	55½ 599 686 60 296 14,410 4,750 30 12 1,159 44 55,436  612 1,602 297 2,7 3,449 113 19 1612 164 1624 1624	\$58 \$59 9 725 720 200 201 21,106 74 30 202 202 203 25,706 4,400 \$72,071 28,706 20,706	Other undinitroved, acres Unimprovable, acres Mines, quarries, pits, etc., acres Woodland: Over 20 years' growth, acres of 50 years or less, from seeds or transplanted seedlings.  Buildings. Dwelling-houses. Barns, Cartiage-houses, Cader miles, Granaries, Icchouses, Outbuildings, Shobs, Shobs, Stables.	545 4,710 414 1,001 0 211 24.0 60 47 10 75 88 32	17,050 100,106 1,200 19,473 27,252 120 5092,740 2 00,275 1,062 2,040 1,529 3,025 5,025 3,013
Tranherries, Currants, Gooseberries, Eurants, Gooseberries, Etrapes, Velons, Peaches, Pears, Plums, Luinces, Laspberries, Strawberries, Hoy, Strave, and Fodd Hay, clover. English meadow millet suit not classified, Straw, Podder, barley corn dry out rye Geets for stock), Furnips (for stock),  Meats and Game. Beef, Mutton, Pork, Pripe,	bbls.  qts.  qts.  bu.  bu.  bu.  bu.  bu.  bu.  bu.  cta  qts.  cons  tons	159 656 60 296 14,410 4,750 12 1,138 30 12 1,88 30 12 1,84 55,436	50 0 0 0 0 0 0 0 0 0 0 0 0 0 0 0 0 0 0	Mines, quarries, pits, etc., acres  Woodland: Over 30 years' growth, acres of 30 years or loss, acres From seeds or transplanted seedlings, acres  Buildings.  Dwelling-houses, Barns, Cartiage-houses, Cartiage-houses, Order mins, Germaries, Icchouses, Outbuildings, Shops, Shops, Stables,	414 1,004 0 211 243 60 47 10 75 88 32	19,475 27,250 129 5092,740 2 9,275 1,062 2,940 1,525 3,025 5,933 3,175
Gooscherries, Frapes, Welons, Peaches,	bu. bu. bu. bu. bu. bu. bu. bu. bu. bu.	60 296 14,410 4,750 12 1,138 30 12 1,859 1,849 55,436 1,002 27 3,449 113 19 16 <sup>1</sup> / <sub>2</sub> 1,64 1,64 1,64 1,64 1,64 1,64 1,64 1,64	9 726 720 300 112 1,106 74 74 74 74 74 74 74 74 74 74 74 74 74	Mines, quarries, pits, etc., acres  Woodland: Over 30 years' growth, acres of 30 years or loss, acres From seeds or transplanted seedlings, acres  Buildings.  Dwelling-houses, Barns, Cartiage-houses, Cartiage-houses, Order mins, Germaries, Icchouses, Outbuildings, Shops, Shops, Stables,	414 1,004 0 211 243 60 47 10 75 88 32	19,475 27,252 129 5092,740 1,075 1,062 2,944 1,729 5,025 5,025 5,035
Arapes, Melons, Peaches, Peaches, Pears, Plams, Plams, Plams, Raspherries, Shellbarks, Strawberries, May, Strave, and Fodd Hay, Clover. English meadow millet sait not classified, Straw, Podder, barley corn dry oat rye Bects for stock), Furnips (for stock), Furnips (for stock), Meats and Game. Beef, Mutton, Porky, Pripe,	bu.   Bu.   bu.	296 14,410 4,750 12 1,138 30 10 1,889 44 55,436  612 1,002 207 27 3,49 113 19 1612 1612 1614 1614	725 720 12 1,106 74 30 202 100 5,440 872,071 103 28,720 207 20,313 985 220 155	Over 20 years or less, acres Of 30 years or less, acres From seeds or transplanted seedlings, acres  Buildings.  Dwelling-houses, Carriage-houses, Carriage-houses, Granaries, Ice-houses, Outbuildings, Shois, Shops, Stables,	1,001 3 	\$092,740 2 00,475 1,0,400 11,655 1,662 2,940 1,520 5,933 3,175
Melons, leaches, lears, lears, lears, lumes, lumes, lumes, lumes, lumes, laspherries, Sheilbarks, strawberries,  Llay, Strave, and Fodd Ilay, clover English meadow millet salt not classified, Straw, loader, barley corn dry, out rye Beets for stock), lumips (for stock), lumips (for stock),  Meats and Game. Beef, Mutton, lears, lea	bu. bu. bu. bu. bu. bu. bu. bu. bu. bu.	14,410 4,750 12 1,138 30 12 1,889 44 55,436 1,602 297 27 3,449 113 19 16 <sup>3</sup> <sub>2</sub> 1,64 16 <sup>3</sup> <sub>2</sub>	720 300 12 1,106 74 30 202 100 5,440 872,071 103 28,706 4,090 207 20,313 20,313 220 135	Over 20 years or less, acres Of 30 years or less, acres From seeds or transplanted seedlings, acres  Buildings.  Dwelling-houses, Carriage-houses, Carriage-houses, Granaries, Ice-houses, Outbuildings, Shois, Shops, Stables,	1,001 3 	\$002,740 2 00,275 1.00,205 1.00,205 1,602 2,946 1,520 3,025 5,933 3,175
Welons, leants, leants, leants, leants, leants, leants, leants, leants, laspberries, shelibarks, Strawberries, Hely, Strawe, and Fodd Hay, clover. English meadow millet sait not classified, Straw, Fodder, barley corn dry oat rye Geets for stock), Furnips (for stock),  Meats and Game. Beef, Mutton, Fork, Fripe,	bu. bu. bu. bu. bu. bu. cyla. bu. cy	4,750 1,138 30 12 1,889 44 55,436 1,602 207 27 3,499 103 104 104 104 104 104	\$72,071 \$74 \$0 \$202 \$100 \$5,440 \$72,071 \$72,070 \$4,009 \$20,700 \$4,009 \$20,700 \$4,009 \$20,700 \$4,009 \$20,700 \$4,009 \$20,000 \$4,000 \$	Of 30 years or less, acres From seeds or transplanted seedlings, acres  Buildings.  Dwelling-houses. Carriage-houses. Cader mins. Granaries, Rechouses. Outbuildings, Sheds, Shops, Stables.	1,001 3 	\$002,740 2 00,275 1.00,205 1.00,205 1,602 2,946 1,520 3,025 5,933 3,175
Paches, Pears, Plans, Quinces, Plans, Quinces, Laspberries, Plans, Strawberries, Planks, Strawberries, Planks, Strawberries, Planks, Strawberries, Planks May Cover English meadow millet salt not classified, Straw, Corn dry, corn dry, corn dry, corn frye, Packs (for stock), Purnips (for stock), Purnips (for stock), Purnips (for stock), Pripe, Pripe, Cover, Pripe, Cover, C	but, but, but, but, but, but, but, but,	12 1,138 30 12 1,589 5,436 5,436 1,602 397 27 3,499 113 19 164 164 164 164 164	1,106 74 30 292 100 5,443  \$72,071 103 28,796 4,099 4,099 207 20,343 985 229 157	From seeds or transplanted seedlings. acres  Buildings.  Dwelling-houses. Barns. Carriage-houses. Cade mins. Granaries. Ice-houses. Outbuildings. Shops. Shops. Stables.	211 243 60 6 47 10 75 88 32	\$322,740 2 30,275 1.00,205 1,602 2,940 1,520 3,025 5,933 3,175
Cars, Plums, quinces, laspherries, Sheilbarks, strawberries,  Hay, Strave, and Fodd Hay, clover English meadow millet salt not classified, Straw, Codder, barley corn dry, oat rye Beets for stock), Furnips (for stock),  Meats and Game. Beef, Mutton, Pork, Pripe,	but, but, but, but, but, but, but, but,	30 12 1,859 44 55,436 1,602 1,602 27 3,409 113 10 164 1624 1624	\$72,071 103 29,796 5,443 \$72,071 103 28,796 4,099 4,099 108,5 229 157	Buildings.  Dwelling-houses. Barns. Carriage-houses. Cranaries. Granaries. Ice-houses. Outbuildings. Sheds. Shops. Shops.	211 243 69 6 47 10 75 88 32	2,940 1,520 3,025 5,933 3,175
nuinces, Aaspherries, Sheilbarks, Strawberries,  Hay, Strawc, and Fodd Hay, clover English meadow millet salt not classified, Straw , cord dry cord dry cord dry out rye Beets for stock), Furnips (for stock),  Meats and Game. Beef, Mutton, Pork, Pripe,	to, apra. Long tons tons tons tons tons tons tons tons	12 1,850 44 55,436 1,602 207 27 3,499 113 19 16 <sup>3</sup> 2 194 16 <sup>2</sup> 2	\$72,071 103 28,796 4,009 20,746 4,009 20,746 20,343 985 229 157	Buildings.  Dwelling-houses.  Barns. Cartinge-houses. Crder mins. Granaries. Granaries. Outbuildings, Sheis. Shops. Stables.	211 245 60 6 47 10 75 88 32	2 :0,275 10,209 1 :285 1,662 2.940 1,529 3,025 5,933 5,175
Hay, Strave, and Fodd  Ilay, clover . English meadow millet . sait not classified,  Straw, Podder, barley corn dry oat rye Bects for stock),  Furnips (for stock),  Meats and Game.  Beef, Mutton, Pork, Pripe,	tons tons tons tons tons tons tons tons	1,889 44 55,436 1,602 207 27 3,440 113 19 164 1624 1624	202 109 5,443 \$72,071 103 28,796 4,009 207 30,343 985 229 157	Dwelling-houses, Barns, Carriage-houses, Cade mins, Granaries, Ice-houses, Outbuildings, Sheis, Shops, Stables,	211 243 60 6 47 10 75 88 32	2 :0,175 10,100 1 : 285 1,662 2,940 1,529 3,025 5,933 5,175
Hay, Strave, and Fodd  Ilay, clover . English meadow millet . sait not classified,  Straw, Podder, barley corn dry oat rye Bects for stock),  Furnips (for stock),  Meats and Game.  Beef, Mutton, Pork, Pripe,	tons tons tons tons tons tons tons tons	44 55,436 1,602 297 27 3,449 113 19 16 <sup>3</sup> 2 194 16 <sup>2</sup> 3	\$72,071 \$72,071 103 28,796 4,099 207 30,343 985 229 157	Dwelling-houses, Barns, Carriage-houses, Cuder mins, Granaries, Ice-houses, Outbuildings, Sheds, Shops, Stables.	211 243 60 6 47 10 75 88 32	2 :0,175 10,100 1 : 285 1,662 2,940 1,529 3,025 5,933 5,175
Hay, Strave, and Fodd  Ilay, clover . English meadow millet . sait not classified,  Straw, Podder, barley corn dry oat rye Bects for stock),  Furnips (for stock),  Meats and Game.  Beef, Mutton, Pork, Pripe,	tons tons tons tons tons tons tons tons	612 1,602 097 27 3,449 113 19 164 164 1624	\$72,071 103 28,796 4,009 207 30,343 985 220 157	Barns, Carriage-houses, Cuder mins, Granaries, Ice-houses, Outbuildings, Sheds, Shops, Stables.	24.3 60 6 47 10 75 88 32	1.0,109 10,285 1,662 2,940 1,529 3,025 5,933 3,175
Hay, Strave, and Fodd  Ilay, clover . English meadow millet . sait not classified,  Straw, Podder, barley corn dry oat rye Bects for stock),  Furnips (for stock),  Meats and Game.  Beef, Mutton, Pork, Pripe,	tons tons tons tons tons tons tons tons	61; 1,602 207 27 3,409 113 19 161; 194 1624;	103 28,796 4,009 207 30,343 985 229 157	Carriage-houses, Cuder mins, Granaries, Ice-houses, Outbuildings, Sheis, Shops, Stables.	69 6 47 10 75 88 32	10,285 1,662 2,940 1,520 3,025 5,933 3,175
Hay, clover English meadow millet salt not classified, Straw, Fodder, barley corn dry, oat rye.  Rects for stock), Furnips (for stock),  Meats and Game.  Beef, Mutton, Pork, Pripe,	tons tons tons tons tons tons tons tons	61; 1,602 207 27 3,409 113 19 161; 194 1624;	103 28,796 4,009 207 30,343 985 229 157	Cuder mins, Granaries, Ice-houses, Outbuildings, Sheds, Shops, Stables,	6 47 10 75 83 32	2,940 1,520 3,025 5,933 3,175
Hay, clover English meadow millet salt not classified, Straw, Fodder, barley corn dry, oat rye.  Rects for stock), Furnips (for stock),  Meats and Game.  Beef, Mutton, Pork, Pripe,	tons tons tons tons tons tons tons tons	61; 1,602 207 27 3,409 113 19 161; 194 1624;	103 28,796 4,009 207 30,343 985 229 157	lee-houses, Outbuildings, Sheds, Shops, Stables,	10 75 88 32	1,520 3,925 5,933 5,175
English meadow millet salt not classified.  Straw, Fodder, barley corn dry. oat rye Geets for stock), Furnips (for stock),  Meats and Game.  Beef, Mutton, Fork, Fripe,	tons tons tons tons tons tons tons tons	1,602 297 27 3,409 113 19 161 <sub>2</sub> 194 162 <sup>4</sup> 5	28,796 4,009 207 20,343 985 229 157	Outbuildings, Sheds, Shops, Stables,	75 88 32	3,025 3,933 3,175
meadow millet sait not classified.  Straw, Fodder, barley corn dry oat rye flects for stock),  Meats and Game.  Beef, Mutton, Pork, Pripe,	tons tons tons tons tons tons tons tons	27 27 3,4-9 113 19 161 <sub>2</sub> 194 16243	4,099 207 20,343 985 229 157	Shops,	88 32	3,933 3,175
millet salt not classified,	tons tons tons tons tons tons tons tons	27 3,409 113 19 161 <sub>2</sub> 194 16215	207 30,343 985 229 157	Shops,	32	3,175
sait not classified, Straw, Fodder, barley corn dry oat ry oat rye for stock), Furnips (for stock),  Meats and Game. Beef, Mutton, Fork, Fripe,	tons tons tons tons tons tons tons tons	3,4-9 113 19 16 <sup>1</sup> <sub>2</sub> 194 1624;	985 229 157	Stables,		
not classified, straw, Fodder, barley corn dry, oat rye Gects (for stock), Furnips (for stock),  Meats and Game. Beef, Mutton, Fork, Fripe,	tons tons tons tons tons tons tons tons	113 19 16 <sup>1</sup> <sub>2</sub> 194 1623	229 157		-	1,325
Codder, barley corn dry oat ry oat ry e Rects for stock),  Turnips (for stock),  Meats and Game.  Beef, Mutton, Ork, Pripe,	tons tons tons tons tons tons tons	161 <sub>2</sub> 194 1624	157			3,500
corn dry	tons tons tons tons tons	194 1623				
oat repersion of the control of the	tons tons tons	16233	1.41274	Machines, Implements, etc.		\$40,510
oat repersion of the control of the	ions ions bu.	1 - 2	1,367			27,715
Purnips (for stock),  Meats and Game.  Beef, Mutton, Pork, Pripe,	bu.	100%	625	Carts, wagons, harnesses, etc., Cultivators,	144	- 33
Purnips (for stock),  Meats and Game.  Beef, Mutton, Pork, Pripe,		100 1	49	Feed cutters,	139	156
Meats and Game. Beef, Unition, Pripe,	bu. I	17,154	2,970	Harrows,	150	1,309
Beef,		2,505	538	Hay cutters,	24	106
Beef,				Hay tedders,	6	230
Mutton,		l	\$11,703	Horse hoes,	10	162
Mutton,	lbs.	63,472	4,962	Horse powers,	60	1,007
l'ork,	lbs.	2,143	212	Implements,	-	13,835
Ггіре,	lbs.	41,408	4,620	Mowing machines	64	2,230
Veal,	lbs.	200	20	Plows,	258	1,648
	lbs.	32,680	1,889	Seed sowers,	40	786
				Other machines,		1.00
Vegetables.			\$50,703	The section of the section of		\$93,854
Asparagus,	b'nch's	785	68	Domestic Animals, etc.		
Beans,	bn.	75732	1,532	Bees (swarms of),	24	133
string and shell .	bu.	336	372	Bulls.	195	1,055 1,721
Beet greens,	bu.	57 1,083	20 523	Calves,	26	2,670
nects, table	'nch's	2.200	65	Dogs	53	315
labhage.	heads	58,501	2,736	Ducks,	131	196
arrots,	bu.	8,052	1,782	Geese,	11	21
elery,	b nch's	10	1	Guinea fowls,	15 305	5,665
orn, green	lan.	861	\$28 276	Heifers.	9,050	5,190
dedimbers,	bn.	536 52,556	219	Hore	297	2,592
Dandelions	hu.	195	147	Horses,	317	30,519
mions	1-11.	31,169	25,968	Lainos,	2.3	104
'arsnips,	1d1.	428	298	Milch cows.	944	33,252
'case,	htt.	44	59	Oxen,	745	6,430
green	bu.	410 119	601 95	Pigeous,	515	1,002
otatoes,	u.	21.985	12,904	Sheep: other than merino or		
Pumpkins	ibe.	19,900	92	Saxony,	-1	4 10
thubarb,	lbs.	965	21	Steers,	7.3	2,310
pinach,	bu.	200	85	Turkeys,	103	109
squasnes,	lbs.	181,000	1,073 505			
	bu.	855 876	375	Fruit Trees and Vines.		\$45,729
		910	0,0	Apple,	19,275	39,850
				Apricot,	2	2
Property.	ļ		1	Batternut,	8 76	13 57
				Cherry,	25	42
Land.	acres	15,693	\$597,290	Crab-apple,	196	273
Cultivated:			!	Mulberry,	20	20
Hay (used for),	acres	1,909	174,653	Peach,	594	527
'rincipal crops (used for),	HOLOS	161:	2.143	Pear	2,0.0	5,008
	acres	157%	17,020	Plum	238	677 267
	neres	8 115	1,700	Quin e,	45	117
	actes	115 84	1,680	Walnut,	192	367
Other cultivated,	acres j	76212	71,750	Grape vines,	047	

# COUNTY OF ESSEX. TOWN OF NEWBURY-Concluded.

PRODUCTS AND PROPERTY.	Quantity	Value	PRODUCTS AND PROPERTY. Quantity Value
Aggregates.			Aggregates - Con.
Products.		\$276,868	Products — Con.
Animal products, Dairy products, Food products, Greenhouse products, Hothouse and hotbed products, Liquors and beverages,	: :	18.984 53,710 7,843 469 46 2,785	Hay, straw, and fodder,
Poultry products, Wood products, Other products, Cereals, Fruits, berries, and nuts,	: :	17,050 6,599 1,493 6,378 27,043	Land.         597,290           Buildings.         392,740           Machines implements, etc.,         40,510           Domestic annuals, etc.,         93,554           Fruit trees and vines,         45,729

# COUNTY OF ESSEX. CITY OF NEWBURYPORT.

Products.		,	Cereuls.			\$3,092
Animal Products.		\$6,578	Barley,	. bn.	245	188
YY 11	330	71	Corn, Indian	bu.	3,662	2,603
Honey, lbs.	1,296	C 405			70	117
Manure, cords Wool, merino lbs.	40	6,495	Oats, Pop	. bu.	258	119
Wool: other than merino	40	1 0	Rye,		87	65
	20					
or Saxony, lbs.	20	4	Fruits, Berries, a	nd Nuts.		\$9,629
Dairy Products.		\$27,292	Apples,	. bu.	12,125	4,755
		. ,	Blackberries		80	13
Butter (sale), lbs.	6,228	2,020	Butternuts,		S	4
(use), lbs.	4,290	1,232	Cherries,		6	12
Milk, gals.	154,415	24,040	Citron		600	6
Y2 7 Y			Crab-apples,	. bu.	10	13
Food Products.		\$104	Cranberries.	, bbls.	59	344
Canned fruit (use), lbs.	540	100	Currants,	. ats.	1,324	116
Pickles (use), bbls.	14	-1	Gooseberries,	. qts.	200	10
	1		Grapes	. bu.	311	782
Greenhouse Products.		\$2,911	Huckleberries,	. qts.	100	8
Flowers, leaves, and vines, cut .		195	Melon		4,101	410
Plants, flowering and other .		2,716	Melons	. bn.	5	5
. man, nowering and other	_	2,110	Pears,	. bu.	2,353	2,086
Hothouse and Hothed Products.		\$192	Qиівсек,		23	63
		V	l' Raspberries		120	. 17
Cabbage plants,	37.000	77	Shellbarks,		ä	10
Celery plants,	1,500	15	Strawberries,	. qts.	9.715	975
Tomato plants,	2,500	100	Hay, Strar, and	Postdon		831,182
Liquors and Beverages.		\$1,504	• •			
			Hay, clover	. tons	2	
Cider (sale), gals.	1,400	218	English		1,234	21,959
(use), gals.	4,547	682	meadow .		110	1.263
Cider, boiled (use), gals.	20	4	millet salt	. tons	~	22
Wine (sale), gals.	300	600	not classified.	. tons	505 23	3,597 214
Nursery Products.	1	\$917	Straw,		-3	114
•			Fodder barler	tone	14	175
Shrubs,	100	25	corn	. tons	154	1,132
Trees, fruit	2,000	667	dry.	. tons	01,	
ornamental	600	125	oat	. tons	80	1,093
Vines,	1,000	100	Beets (for stock)	. bu.	5,350	990
Poultry Products.		077 750	oat	. bu.	2,253	477
•		\$17,153				
Eggs, doz.	53,495	10,879	Meats and Ga	me.		\$3,468
fancy doz.	370	520	Beef	. lbs.	5,980	430
game doz.	171	256	Mutton,		285	23
Feathers, lbs.	125	13	Pork,	. Ibs.	40,628	2,491
Feathers,	1,422	$\frac{441}{3.286}$	Veal,		5,250	524
Poultry, dressed : chickens, lbs.	18,382	9,250			1	
Poultry, dressed: geese, lbs. Poultry, dressed: turkeys, lbs.	720 7.140	131 1.584	1 Tegetables			\$20,793
Poultry, dressed : other than	7,140	1.054	Asparagus	h'nch's	1,725	211
chickens, geese, and tur-			Beans.	bn.	304	610
keys, lbs.	205	43	string and shell	. bu.	657	701
			Beet greens	. bu.	40	12
Wood Products.		\$943	Beets, table	. bu.	825	362
Ashes (use), bu.	10	9	Cabbage,	. heads	33,350	1,608
Firewood (sale), cords	60	270	Carrots,	. bu.	1,755	418
(use), cords	155	671	Cauliflower	. heads	150	32
(a.o.,, · · · · · · · · · · · · · · · · · ·	100	0.1	Celery,	b'nch's	1,150	128
Other Products.		\$4	Corn. green	. bu.	2,263	1,986
	•	W. I	Cucumbers	. bu.	235 391	221 261
Seeds, garden, field, and			Dandelions,	. bu.	4.000	194
flower lbs.	2	4	Lettuce,	. heads .	*,000	10%
	!					

COUNTY OF ESSEX. CITY OF NEWBURYPORT — Concluded.

PRODUCTS AND PROPERTY.	Quantity	Value	PRODUCTS AND PROPERTY.	Quantity	Value
Vegetables - Con.			Domestic Animals, etc.		8.00
Onions bu.	4,071	\$3,832	Bees (swarms of),	24	1
Parsley, bu.	1	1	Bulls,	9	2+
Parsnips. bu.	285	196	Calves,	50	1114
Pease, bu.	3	5	Colts,	9	777
green bu.	948	1,301	Dogs,	25	105
Peppers. bu.	61	- 55	Pucks,	54	- 5
Potatoes, bu.	11,561	6,522	Heifers,	6,963	4.05
Pumpkins, lbs.	29,100	290	Hens and chickens,	96	1.58.
Radishes, b'nch's		12	llogs,	133	15.55
Rhubarb,	3,500	58 70	Milch cows.	540	14.55
Spinach, bu. Squashes, lbs.	59,800	598	Oxen.	10	- 11
	1,322	845	Pigeons.	253	4
	832	284	l'igs,	10%	
Turnips, table bu.	0.,_	- 34	Turkeys,	54	150
Proporty	1		Other animals,	1 1	1
Property.					
Land. acres	4,458%	\$281,830			
Cultivated:			Fruit Trees and Vines.	1	\$16,15
Hay (used for), acres	1,27513				
Principal crops (used for), acres	7	400	Apple,	5,740	11,55
Market gardens, acres	3481;	35,680	11,000,	2	4
Nurseries, acres	101	6,865	Cherry,	38	
Orchards, acres Seed gardens, acres Other cultivated, acres	82 1351,	8,280 5,280	Chestnut,	0	1
Seed gardens, acres	901	3,510	Crab-apple,	11	
Other cuttivated, acres	90.4	0,010	Nectariue,	128	21
Uncultivated:	1		Peach,	2,166	
Permanent pasture, acres	1,8361	62,505	Pear	51	145
Other unimproved, acres	123 1	4,750	Quince,	45	1.4
Unimprovable, acres	192	3,935	Walnut.	15	1
Mines, quarries, pits, etc., acres	8	2,210	Grape vines,	1,287	7.8
annes, quarter, par, ever, arres		-,	drape times,	1,,21,	
Woodland:					
Over 30 years' growth. acres	-14	1,790			
Of 30 years or less, acres	215	6,970	Aggregates.		
Buildings.		\$265,614			
Dwelling-houses,	135	175.050	Products.		\$125,7%
Barns,	141	73,600	Animal products,		6,775
Carriage-houses.	111	3,250	Dairy products.		27,09
Granaries,	21	1,105	Food products,		10:
Greenhouses.	7	7,550	Greenhouse products		2,011
	31	967	Hothouse and hothed products, .		19.
		1,592	Lionors and beverages		1,500
Outbuildings,	54	1.094			1/17
Outbuildings,	54 25	915	Nursery products,		1 3 - 10:
Outbuildings,	54 25	915	Nursery products,		
Outbuildings,	25		Nursery products, Poultry products,	: :	
Outbuildings,	25	915	Nursery products, Poultry products,		943
Outbuildings, Sheds, Shops, Other buildings,  Machines, Implements, etc.	25	915 1,585 \$17,565	Nursery products, Poultry products. Wood products, Other products, Cereals,		940 4 8,0%
Outbuildings, Sheds, Shops, Other buildings,  Machines, Implements, etc. Carts, wagons, harnesses, etc.,	25	\$17,565 1,227	Nursery products, Poultry products, Wood products, Other products, Cereals, Fruits, berries, and nuts,		94: 4 5,0% 9,62:
Outbuildings, Sheds, Shops, Other buildings,  Machines, Implements, etc. Carts, wagons, harnesses, etc., Callivators.	25	\$17,565 1,237 485	Nursery products.  Poultry products.  Wood products. Other products, Cereals.  Fraits, berries, and nuts, Hay, straw, and fodder.		940 3,090 9,620 \$1,18
Outbuildings, Sheds, Shops, Other buildings,  Muchines, Implements, etc. Carts, wagons, harnesses, etc., Cultivators, Feed cutters,	25 	915 1,585 \$17,565 12,287 485 14	Nursery products.  Poultry products.  Wood products. Other products, Cereals.  Fraits, berries, and nuts, Hay, straw, and fodder.		943 8,0% 9,625 \$1,18,
Outbuildings, Sheds, Shops, Other buildings,  Machines, Implements, etc. Carts, wagons, harnesses, etc., Cultivators.	25 	\$17,565 1,585 \$17,565 12,237 485 14 394	Nursery products, Poultry products, Wood products, Other products, Cereals, Fruits, berries, and nuts,		943 8,0% 9,625 \$1,18,
Outbuildings, Shops, Other buildings,  Metchines, Implements, etc. Carts, wagons, harnesses, etc., Cultivators, Feel cutters, Harrows, Hay cutters,	89 4 71 18	915 1,585 \$17,565 12,237 485 14 394 82	Nursery products.  Poultry products.  Wood products. Other products, Cereals.  Fraits, berries, and nuts, Hay, straw, and fodder.		943 8,0% 9,625 \$1,18,
Outbuildings, Sheds, Shops, Other buildings,  Machines, Implements, etc. Carts, wagons, harnesses, etc., Caltivators, Feed cutters, Harrows, Hay entiers, Hay telders,	25 	\$17,565 12,237 485 14 394 82 172	Nursery products, Poultry products, Wood products, Other products, Cereals, Fruits, berries, and nuts, Hay, straw, and fodder, Meats and game. Vegetables.		943 8,0% 9,623 \$1,1% 8,4% 20,7%
Outbuildings, Shops, Other buildings,  Machines, Implements, etc. Carts, wagons, harnesses, etc., Cultivators, Feed cutters, Harrows, Hay teiders, Hay teiders, Horse hoes,	25 89 4 71 18 6 4	\$17,565 \$17,565 \$12,237 485 14 394 82 172 26	Nursery products.  Poultry products.  Wood products. Other products, Cereals.  Fraits, berries, and nuts, Hay, straw, and fodder.		943 8,0% 9,623 \$1,1% 8,4% 20,7%
Outbuildings, Sheds, Shops, Other buildings,  Muchines, Implements, etc. Carts, wagons, harnesses, etc., Cultivators, Feed cutters, Harrows, Hary cutters, Hay telders, Horse hoes, Horse rakes,	25 - - - - - - - - - - - - - - - - - - -	\$17,565 \$17,565 \$12,237 \$485 \$14 \$394 \$2 \$172 \$26 611	Nursery products, Poultry products, Wood products, Other products, Cereals, Pruits, berries, and nuts, Hay, straw, and fodder, Meats and game, Vegetables.  Property.		943 8,0% 9,623 81,185 8,4% 20,73 8624,047
Outbuildings, Sheds, Shops, Other buildings, Machines, Implements, etc. Carts, wagons, harnesses, etc., Cultivators. Feed cutters, Harrows, Hay cutters, Hay teiders, Horse hoes, Horse rakes, Implements,	25 - - - - - - - - - - - - - - - - - - -	915 1,585 \$17,565 12,287 485 14 394 82 172 26 611 1,394	Nursery products, Poultry products, Wood products, Other products, Cereals, Pruits, berries, and nuts, Hay, straw, and fodder, Meats and game, Vegetables.  Property.		9,000 9,020 \$1,18, 3,455 20,70 \$624,047
Outbuildings, Shops, Other buildings,  Metchines, Implements, etc. Carts, wagons, harnesses, etc., Cultivators, Feel cutters, Harrows, Hay teilders, Hoyse hoes, Horse hoes, Morse rakes, Implements, Mowing machines,	25 - - - - - - - - - - - - - - - - - - -	915 1,585 \$17,565 12,237 485 14 394 392 26 611 1,394 1,185	Nursery products, Poultry products, Wood products, Other products, Cereals, Fruits, berries, and nuts, Hay, straw, and fodder, Meats and game. Vegetables,  Property. Land, Buildings,		17,150 943 8,000 9,020 01,150 3,408 20,504 284,804 285,614
Outbuildings, Sheds, Shops, Other buildings,  Machines, Implements, etc. Carts, wagons, harnesses, etc., Cultivators, Feed cutters, Harrows, Harrows, Hay tettlers, Hay tettlers, Horse hoes, Horse rakes, Implements, Mowing machines, Plows,	25 - - - - - - - - - - - - - - - - - - -	915 1,585 \$17,565 12,287 485 14 394 82 172 26 611 1,394 1,185 686	Nursery products, Poultry products, Wood products, Other products, Cereals, Fraits, berries, and nuts, Hay, straw, and fodder, Meats and game, Vegetables.  Property. Land, Buildings, Machines, implements, etc.,		943 3,000 9,500 01,15 3,455 20,70 \$624,047 284,840 265,614
Outbuildings, Shops, Other buildings, Mechines, Implements, etc. Carts, wagons, harnesses, etc., Cultivators, Feel cutters, Harrows, Hay teiders, Hoyse hoes, Horse hoes, Morse rakes, Implements, Mowing machines,	25 - - - - - - - - - - - - - - - - - - -	915 1,585 \$17,565 12,237 485 14 394 392 26 611 1,394 1,185	Nursery products, Poultry products, Wood products, Other products, Cereals, Fruits, berries, and nuts, Hay, straw, and fodder, Meats and game. Vegetables,  Property. Land, Buildings,		94 8,0% 9,62 81,15 20,55 \$624,045 284,80

# COUNTY OF ESSEX. TOWN OF NORTH ANDOVER.

Products.	1		Dairy Prod	nets.		\$55,070
Animal Products.  Honey lbs. Manure, cords		\$14,836 34 14,770	Butter (use), (u		9,537 8,239 470 375,655	2,527 2,266 459 49,834
Wool, merino lbs. Wool; other than merino or Saxony, lbs.	25 120	6 26	Food Prod Canned fruit (use), Catsup (use), Dried fruit (use),	lbs.	1,893 78 12	\$2,600 509 15
Clothing, Needle-work, etc. Shoes (including "work		\$85	lice,	. tons . bbls gals.	2,740 3 5,705	1,430 27 766
on"), pairs	5,589	85	(use)	. gals.	5.52	572

County of Essex. Town of North Andover - Continued.

PRODUCTS AND PROPERTY.	Quantity	Value	PRODUCTS AND PROPERTY.	Quantity	Value
Greekouse Products.		\$50	Hay, Straw, and Fodder - Con.		
Flowers, leaves, and vines, cut.	_	30	Straw, tons	59%	\$87
Plants, flowering and other .	-	20	Fodder, barley tons	83	72
Hothouse and Hothed Products.		\$82	corn tons	754	3,50
		1		30 118	1,67
Celery plants,	800 1,579	25 57	out tons	5	3
romato pante,	1,013	01	rye tons Beets (for stock), bu. Turnips (for stock), bu.	1,153	23
Lipurs and Beverages.		\$3,637	Turnips (for stock), bu.	1,776	39
Cider sale , gals.	29,725	2,875	Meats and Game.		50.01
Cider, boiled (use), gals.	14,596	1,248			\$8,24
Cider, booled (use), . gals. Wine 'u, gals.	5 12	12 12	Beef, lbs.	53,680 52,778	4,09 2,81
	1.2		Tripe, lbs.	600	-,51
Narsery Products.		\$125	Veal, lbs.	9,940	1,28
Trees, fruit	125	125			
Poultry Products.		A# 111	Vegetables.		\$20,00
		\$7,115	Asparagus, b'neh's		18
Eggs, doz. Feathers, lbs.	23,416	5,850 1	Beans, bu. string and shell . bu.	326 457	51 40
Feathers,	461	170	Root gruens hu	16	4.0
Outtry, diensed, entekens, ibe.	5,017	1,075	Beets, table bu.	247	17
Poultry, dressed: other than chickens, geese, and tur-			Beets, table bu. Cabbage, heads	58,017 532	2,80 72
keys, lbs.	65	10	Carrots, bu. Cauliflower, heads Celery, b'nch's Corn, green bu. Cueumbers, bu. }	105	'ī
			Celery, b'nch's	3,432	27
Wood Products.		\$11,175	Corn, green bu.	1,695	80
Ashes sale), bu.	40	10	Cueumoers, ou.	73 15,315	17
Firewood sale), bu.	81 2,154	17 7,275	Lettuce, heads	8,856	10
use), cords	987	2,950	Onions, bu.	1,544	1,49
Hoop poles (use),	60	2	Parsley, bu.	5 219	15
Lumber sale), M ft.	54 101 <sub>2</sub>	626 122	Pease, green bu.	782	75
Posts, fence (sale),	1,050	158	Parsnips,	48	4
(use),	60	15	Potatoes, bu. Pumpkins, lbs.	13,816 4,630	8,09- 2
Other Products.		\$38	Rhubarb, lbs.	400	'
			Spinach, bn.	57	2
Hotbed mats (nse), gals.	6 25	15	Squashes, lbs.	32,525 1,540	27 879
Seeds, garden, field, and	-0	3	Tomatoes, bu. Turnips, table	376	24
flower, lbs.	75	20	b'nch's (	1,000	30
Cereals.		\$4,401	Not classified,	-	1,69
Barley, bu.	217	153		1	
Buckwheat bu.	11	155	Property.	1	
Buckwheat, bu. Corn, Indian bn.	5,951	3,237	Land. acres	13,257%	\$503.20
pop bu.	308	341	Cultivated:	10,00178	\$500,20
Oats, bu. Rye, bu.	1,342 142	542 119	Hay (used for), acres	3,148	192,300
	1		Principal crops (used for), acres	5381 <sub>2</sub> 241 <sub>2</sub>	32,70
Fi Berries, and Nuts.		\$10,092	Market gardens, acres Orchards, acres	241 <sub>2</sub> 64	1,99 6,82
Apples bu.	18,320	7,172	Orchards, acres Other cultivated,	5012	4,15
Barberries, bu. Blackberries,	687	3 102		/2	-,
Dlace Control	541	71	Uncultivated: Permanent pasture, acres	0.5011/	122,80
Butternuts,	1	1	Other unimproved, aeres	3,791½ 613½	16,659
Cherries, bu.	19 20	20 12	Other unimproved, aeres Unimprovable, aeres	67	630
Cranberries	425	1,624	Mines, quarries, pits, etc., . acres	207	3,25
Currants, gts.	396	69	Woodland:		
Granes	8 177	1 2	Over 50 years' growth, . acres	94512	40,84
Grapes, bu.	510	167 19	Of to years or less, acres	3,8021	80,55
Huckleberries, qts.	670	50	From seeds or transplanted seedlings, acres	5	150
Melon-,	1,450	174		,	
Pears, bu. Plums, bu.	357	353	Buildings.		\$273,72
Quinces, bu.	6	14	Dwelling-houses,	124	160,840
Raspberries, qts.	173	37	Barns,	147	89,181
Shellbarks, bu. Strawberries, qts.	14 1,100	23 167	Carriage-houses,	45	7,423
Thimbleberries,	68	7	Cider mills,	5 13	1,050 1,050
			Ilen-houses,	5	45
Hay, Straw, and Fodder.		\$59,241	lce-houses,	10	1,828
	86	1,066	Outbuildings,	25 72	2,001 4,415
Hay, clover tons	0 550				4.410
English tons	2,552 734	41,448 7,053			
English tons meadow tons millet tons	734 52	7,053 497	Shops,	15 4	$\frac{750}{4,100}$
English tons meadow tons	734	7,053	Shops,	15	780

# AGRICULTURAL PRODUCTS AND PROPERTY—Continued. COUNTY OF ESSEX. TOWN OF NORTH ANDOVER—Concluded.

P. ODUÇTS AND PROPERTY.	Quantity	Value	PRODUCTS AND PROPERTY Qua	ntity Value
Maria , Implements, etc.	1	\$30,502	Freit Trees and Wors - Con.	
Carts, wagons, harnesses, etc.,	-	20,624	Hickory,	1 - 1
Cuitivators.	112		Peach,	2.00
Feed cutters.	14	202	Pear	116 1,47
Harron s	111	960	Plum.	44
lay currers.	56	151	Quince,	24 00
llay tedders,	22	595	Shelibark,	25
Horse hoes.	28	193	Walnut.	22 2
Horse powers	5	350	Grape vines,	696
Horse rakes,	75	1,2.00		
implements	-	1,644		
Mowing machines,	90	2,480	A	
lows,	273	1,410	Aggregates.	
Seed sowers,	20	103	Proder's.	\$197,09
Other machines,	-	226	Trong v.	
			Animal products,	14,50
It is die Animals, etc.		\$83,823	Clothing, needle-work, etc.,	6
Bees sworms of),	38	150	Dairy products,	
Bulls	30	1.479	Food products,	2,69
Jalves,	173	3,313	Greenhouse products	5
'olts.	13	1.440	Hothouse and hotbed products,	
Dogs	64	6:19	Liquors and beverages,	5,61
ininea : wis.	43	42	Nursery products,	
leifers	121	4,052	Pourtry products.	
leas and chickens,	5,809	3,148	Wood products,	. 11,17
logs	173	2,586	Other products	
Iorana,	232	21,704	Cereais.	4,4)
filch c ws	775	37,000	Fruits, berries, and nuts,	
Exen	61	4,475	Hay. straw, and fodder	
ius,	135	522	Mears and game,	
ther animals,	-	238	Vegetables,	. 20,00
Fruit Trees and Vines.		\$29,132	Property.	#920,41
	16,424		Land,	. 500,20
Apple	10,424	ا تائشون مان	Buildings,	
Junernut,	31 127	378	Machines, implements, etc.,	
	31	313	Domestic animals, clc.,	
hestnut,	34 34	40		
Crab-appie,	+ i-±	49	Fruit trees and vines,	. 20,10

#### COUNTY OF ESSEX. TOWN OF PEABODY.

Products.			Wood Products \$	,03
Animal Products.		\$8,996	Ashes (use), bu. 23	
Talf skins,	1,438	S,993		1,57 1,57
Duiry Products.		\$62,563	(use),	1
Butte: sale', lbs.	5,070		(use , 337	4
ter Ins.	4,075	1,15		
'ream, gals.	240		O'her Products	2,27
Milk, gals.	000,507	57,647	Mauure, sea cords   2	
Food Products.		\$1,055	Roots and herbs, medicinal	1,07
'anned fruit (use), lbs.	849	103	Seeds, garden, field, and	
'atsup use', qts. Pickles sale), bbls.	29 10	5 50	flower lbs. 1,150	1,20
Vinegar 'sale'), gals.	6,693	876	Cercals.	3,79
(use), gals.	95	21		
(410)			Dariev.	9 2,65
Grenhouse Products.		\$300	Corn, Indian	2,00 64
Plants, flowering and other .	-	S.10		40
Hother wand Hothed Products.	٠.		Fruits, Berries, and Nuts.	2,28
labbage plants,	Fig. 11()	13	Apples, bu. 18,797 1	1,54
Comato plants,	4,162	61	Blackberries	
Limors and Beverage		\$4,241	Cherries, in Inta	2
	38,960		Crab-apples, bbls, 91	21
Cider sale' gal-	3,494			10
ase , gals.	->,-1:1-1	450	Christian,	10
P - try Products.		\$12,709	Goosebernes,	11
	43,166	10.96	Grapes, bu. 1012	10
Eggs, doz. fancy doz.	113	10,000	Huckleberries, qts. 400	3
Feathers,	5	1	Melons. 3,095	2.7
Manure, hen and bird . bu.	2,167		Pears, bu. 808	٠.
Poultry, dressed : chickens, ibs.	3,989	869	Plums, bu. 13	ũ
Poultry, dressed : other than	1		Quinces, in. 1	0.0
chickens, geese, and tur-			Raspherries,	5,75
kevs, lbs.	150	20	Strawberries, qts. 49,070	,,,,

COUNTY OF ESSEX. TOWN OF PEABODY - Concluded.

PRODUCTS AND PROPE	RTY.	Quantity	Value	PRODUCTS AND PROPERTY.	Quantity	Valu
Hay, Straw, and Fod	der.		\$45,751	Evildings - Con.		
Hay, elover	. tons	6	120	Hog-houses,	3	813
English .	. tons	1,428½ 426½	28,736	lce-houses	9	4
	. tons	12612	3,199	Ontbuildings,	69	9-
	tons tons	45 25	682 291	Sheds,	98	5,6
	tons.	7613	1,557	Slaughter-houses,	5	2,30
	tons	50	336	Storehouses,	23	3,2
	. tons	193	787	Other buildings,	-	3,9:
	. tons	1,354	6,009			
	tons tons	164 66	967 443	Machines, Implements, etc.		\$42,4
	tons.	3814	437	Carts, wagons, harnesses, etc.,	_	31,5
Beets (for stock),	. bu.	8,950	1,883	Cultivators,	153	7
Furnips (for stock), .	. bu.	739	304	Feed cutters,	39	49
16 to 7 Com.			A0.000	Harrows,	131	1,0
Meats and Game.			\$2,398	llay tedders,	22	1 5:
	lbs.	4,950	297	Horse hoes,	24	
	lbs.	29,716	1,997	Horse rakes,	50	1.0-
	lbs.	1,090 53	99 5	Implements,	=	1,26
	100.	90	,	Manure spreaders,	7	5
Vegetubles.			\$65,003	Mowing machines,	59 278	2,1 $1,4$
-	b'nch's	1,700	194	Seed sowers,	69	3.
Seans,	bu.	136	225	Other machines,	-	9
string and shell	bu.	893	950	1		
eet greens	bu.	10	30	Domestic Animals, etc.		861.4
	bu.	3,087	1,247	Bees (swarms of),	7	*
	heads bu.	227,770 27,198	10,123 5,492	Bulls,	13	4
	heads	1,575	189	Calves,	51	6
	b'nch's	4,290	461	Dogs	68	1,1
orn, green	bu,	3,631	1.850	Ducks	46	
ucumbers,	bu. /	321	333	Heifers,	8,341	1,4
	, ,	306,650	1,043	Hogs,	155	$^{4,8}_{2,5}$
	bu.	2,234	959	Horses.	200	22,5
	heads lbs.	4,400 150	350 250	Milch cows	587	26,0
Onions,	bu.	19,612	14,755	Oxen	10	8:
Parsley,	bu.	25	37	Pigeons,	92	
	bu.	2,832	1,150	Pigs.	150	5
ease,	bu.	59	61	Other animals,	-	3
	bu.	806	955	7 1 7 17		0.05.0
	bu.	16 24,935	12 14,762	Fruit Trees and Vines.		\$27,S
	bu. Ibs.	2,300	14,102	Apple	7.699	20.00
	b'nch's		200	Apricot,	1	
	lbs.	1,050	17	Cherry,	223	4 2
pinach,	bu.	1,555	323	Cratt-apple	52	ĩ
quashes,	lbs.	292,935	8,059	Mulberry	2	
	bu.	3,926	1,406	Peach,	2,091	1,6
urnips, table	bu.	4,264	1,629 2,886	Pear,	1.550	3,8
of classified,	•	-	2,030	Plum,	123	1
D		1		Quince,	123	1
Property.				Shellbark,	1 10	
	acres	7,2201/2	\$490,090	Grape vines,	475	1.0
Cultivated:		1 0101	101 01-			-10
ay (used for	acres	1,6121 <sub>4</sub> 7211 <sub>4</sub>	181,615   118,970			
arket gardens		50,5	8,930	Aggregates.	į	
urseries,	terres	2	100	Products.		\$228,3
rchards	acres	7414	11.305			
	ueres	ä	910	Animal products,		8,9
ther cultivated	acres	18	1,160	Dairy products,		62,3
Uncultivated:				Greenhouse products,		3,0
ermanent pasture,	acres	1,782	72,445	Hothouse and hothed products, .		
ther unimproved,	acres	2367	11.495	Liquors and beverages,		4,2
nimprovable	acres	8513	2.5(0)	Poultry products,		12,73
ines, quarries, pits, etc.,	acres	53	3,325	Wood products,		7,0
W. Handa				Other products,		3,7
Woodland: ver 30 years' growth,	20200	505	29,290	Fruits, berries, and nuts.	: :	12,2
	acres	1,630%	34,805	Fruits, berries, and nuts,	: :	45,7
	acres	442	13,300			2,39
ocomomon,				Vegetables,		65,0
Buildings.			\$337,388			
welling-houses,		142	210,850	Property.	1	\$959,2
arus,	:	150	85,810	Land,		490,08
arriage-houses,		80	14,505	Buildings		337.39
Franaries,		8	905	Machines, implements, etc.,		42,49
		7	4.250	Domestic animals, etc.,		61,40
recahouses,		33	2,897	Fruit trees and vines,		27.86

# ${\tt AGRICULTURAL\ PRODUCTS\ AND\ PROPERTY--Continued}.$

COUNTY OF ESSEX. TOWN OF ROCKPORT.

PROPERTY AND PROPERTY	. Quantity	Value	Products and Property.	Quantity	V ()/(=
Products.				1	
P. Dads.			Onions. bu. Parsnips, bu. Pease, green bu.	496	
Calf seins,		•)	Parsnips, bu. Pease, green bu.	66 5701 <u>2</u>	42 559
Manure,	ords 261	1,120	Penners bu	7.0	1 11
			Potatoes, bu.	10.852	5.562
Pairy Products.		\$14,707	Pumpkins, lbs.	1,200	7
Butter (use.,	08. 910	$\frac{286}{14,421}$	Radishes, b'neh	1 510	4 16
MHE,	.0,104	14,4-1	Spinach.	130	(40)
Food Products.		\$148	Squashes,	212,150	1,927
Canned fruit 'use'	os. 250 bls. 2	.) ,	Pease, green bu. Peppers, bu. Peppers, bu. Pumpkins, bu. Radishes, bine Rhubarb, bus Spinach, bu. Squashes, bu. Turnips, table bu. Not classified,	500	1169
Canned fruit [use], b Pickles use b Vinegar sale], g	bls. 2	15	Not classified,	1,005	505 205
Vinegar sale], g	al<. 540	108			
Li ors and Bererages.		\$243	D		
Cider sale ,	als. 1,490	120	Land. acres	1,173	\$104,314
			Cultiva:ed:		
$Po \wedge {}^{n}rg \ Products.$		\$1,820	Hay (used for acres	2527	
Eggs d	oz. 6,082	1,520	Principal crops (used for , acres	1541	29,725
Eggs d fancy d Manure, hen and bird . b	oz. 50 u. 34	25	Market gardens, acres Orchards acres	2017	5,200 4,250
Manure, hen and bird b Poultry, dressed : chickens, ll	u. 54 58. 972	244	Orchards acres Other cultivated	īd.	3,500
Poultry, dred : other than	!				
chickens, geese, and tur-			Uncultivated:	368	~ 100
keys	is. 36	9	Permanent pasture acres Other unimproved acres		7,140 240
Wood Prod ets.		8655	Unimprovable aeres		1,120
Firewood sale)		115		4	1
use,,			Woodland: Over 50 years' growth, . acres	138	2,355
			From smal- or transplanted	10	=,
with r Products.		\$255	seedlings, acres	45	209
Manure. sea	ords 192	249			
Soft soup use), b	hls. 3	6			\$55,052
Cereals.		\$106	Dwelling-houses	39	10,400
		68	Barns,	1 39	19,630 910
Barley b Oats, b				25	462
	5.7	0.3		4	462 70
Freis, Berries, and Not			Outbuildings,	13	1,365
Apples,	u. 2,295 bls. 2051;	1,192	Sheds	4	1,005
Cranberries b Grapes, b	bls. 2053g	1,297	Storchouses.	10	1.595
Grapes, b	u. / 76	184 45	Other buildings	-	8,850
11	18. 1		Washing I do		010.333
l'ear b Strawberrie q	ts. 1,150		Machines, Implements, etc.	1	
			Carts, wagons, harnesses, etc.,	22	7,550 166
Hay, Straw, and Fodder		89,017	Cultivators	28	155
Hay, English to	ons 3551,	6,659		5	18
meadow . to millet	ons S	117	Horse powers.	12	50
millet			Horse rakes,	7	163
Sant	-ma 001/	528	Mowing machines,	7	335
Straw	ons 115	151	Plow-,	68	45:
Straw. to Fodder, larley to orn to dry to Beets for stock', b Turnips for stock', b	ons 614	90	Seed sowers,	6	135
ern	ons 122 ons 5	$\frac{405}{52}$	Other machines	-	247
unt	ons 23 ¼	256	Domestic Animals, etc.		815,017
Beets (for -tock),	u. 1,016	306	Bulls,		
Turnips for stock' b	n. 2,244	230	Calves,	17	30
Mouts and Game.	1	\$836	Dogs.	14 12	
		15	Ducks,		
Beef	s.   10,255	15 771	Heifers, Hens and chickens,	1 129	22H 622
Veal,	10,200	50	Hogs.	29	435
			Horses,	56	7,555
$V_{e} getables$ .		\$16,704	Milch cows,	116	5,540
Beans,		60	Oxen,	16	455
string and shell . b		755	Other animals,	-	15
Beet greens, b Beets, table b		712			
	eads   62,750	3,039	Fruit Trees and Vines.		\$17,000
Carrots b	a. 2,520	779	Apple,	2,305	10,150
Cauliflower, h	eads 74	15	Cherry,	93	5.3:
	u. 1,232	690 199	Peach,	14 488	2,155
				133	1
	u. / 137 \ 26,200		Plum,		
Cucumbers b		147 8 5	Plum,	28 1 3,119	50 5 1,353

COUNTY OF ESSEX. TOWN OF ROCKPORT - Concluded.

Products and Property.	Quantity	Value	PRODUCTS AND PROPERTY.	Quantity	Value
Aggregates.			Aggregates.		
Products.		\$48,634	Products - Con.		
Animal products,		145	Meats and game, Vegetables,	: :	\$836 16,704
Liquors and beverages, Poultry products,		243 1,826	Property.		\$205,128
Wood products,		655	Land,		104,314
Other products,		255			88,052
Cereals,		106	Machines, implements, etc.,		10,111
Fruits, berries, and nuts,			Domestic animals, etc.,		15,315
Hay, straw, and fodder,		9,017	Fruit trees and vines,		17,336

# COUNTY OF ESSEX. TOWN OF ROWLEY.

Products.			Poultry Products - Con.		
Animal Products.		\$5,951	Poultry, dressed : chickens, lbs.	6,271	\$1,064
	70		Poultry, dressed : turkeys, lbs.	33	8
Honey, lbs. Manure, cords	1,1531	15 5,873	Poultry, dressed : other than	1	
Manure, cords Wool: other than merino	1,100/2	0,513	chickens, geese, and tur-		
or Saxony, lbs.	326	63	keys, lbs.	64	11
or saxony,	020	0.5	Wood Products.		\$7,970
67 - 17 - 27 - 21 - 4		A 1 10 13		66	16
Clothing, Needle-work, etc.		\$1,741	Ashes (sale), bu.	420	97
Boots (including "work	1		(use), bu.	70	7
on''), pairs Mittens (sale), pairs	1,356	652	Fence rails (use),	1,460	3,176
Mittens (sale), pairs	8	3	(use), cords	1,120	2,277
Shoes (including "work	6,770	1.085	Logs (sale), M ft.	30	54
Shoes (including "work on"), pairs Stockings (sale), pairs	1	1,000	Logs (sale),	131	1,752
stockings (saie), pairs	1		(use), M ft.	21	312
72 1 70 7 1		A00.00=	Posts, tence (sale),	1,200 230	200 16
Dairy Products.			Shingles (sale,, M	280	63
Butter (sale), lbs.	24,325	7,275	eningles (sale),	113	00
(use), lbs.	12,118	3,524			011
Cheese (use),	664	72	Wooden Goods.		
Milk, gals.	138,429	21,424	Axe handles (use),	9	
			Baskets (use), pairs Ox-yokes (use),	21 22	1
Food Products.		\$1,127	Oz-bows (use), pairs	2	1 5
Canned fruit (sale), lbs.	180	36	Ox-yokes (use),	2	9
(use), lbs.	3,846	558			
Catsup (use), qts.	155	87	Other Products.		\$15
Dried fruit (use), lbs.	70	7	Seeds, garden, field, and		
Horse radish, grated (use), bot's	203	187	flower	10	5
Ice, tons Maple molasses (use), gals.	203	1	Soft soap (use), bbls.	2	10
Pickles (use), bbls.	5<	7			
Vinegar (sale). gals.	997 58	204	Cereals.		\$2,626
Vinegar (sale), gals. (use), gals.	422	89	Barley hu	3,160 86	26
			Barley, bu.	3,160	2,195
Greenhouse Products.		\$175	рор	86	144
			Oats, bu. Rye, bu.	43	10
Plants, flowering and other .	-	175	Rye, bu.	314	243
	1	A 35W	Fruits, Berries, and Nuts.		\$14,227
Hothouse and Hotbed Products.		\$257	Apples, bu.	33,559	
Cabbage plants,	12,000	75	Barberries, bu.	1/	1
Celery plants,	600	6	Blackberries qts.	40 2,926	5
Tomato plants,	12,050	176		2,926	290
	}		Butternuts, bu.	2 21 <sub>2</sub>	3
		\$2,001	Cherries, bu.	0.900	6 12
Limore and Reverages.	1	846	Citron,	2,300	9
Liquors and Beverages.			Crao-appres,	5813	253
Cider (sale), gals.	8,299		d Cranberries . bbls.		
Cider (sale), gals.	0.508	950	Cranberries,	1.916	
Cider (sale), gals. (use), gals. Cider, boiled (use), gals.	9,508 64		Cranberries, bbls. Currants, qts. Gooseberries, qts.	1,916 4,000	250
Cider (sale), gals.	0.508	950 46	Cramberries, bbls. Currants, qts. Gooseberries, qts. Grapes, bu. {	1,916 4,000 120	250 145
Cider (sale), (use), (gals.       . gals.         Cider, boiled (use), gals.       . gals.         Wine (use), gals.       . gals.	9,508 64 93	950 46 <b>1</b> 59	Crab-apples, but. Crauberries, bbls. Craurants, qts. Gooscherries, qts. Grapes, but. lbs.	1,916 4,000 120 270	250 145 3
Cider (sale), gals. (use), gals. Cider, boiled (use), gals.	9,508 64	950 46	Huckleberries, qts.	1,916 4,000 120 270 1,228	250 145 3 106
Cider (sale), gals. (use), gals. Cider, boiled (use), gals. Wine (use), gals.	9,508 64 93	950 46 <b>1</b> 59	Huckleberries, qts.	1,916 4,000 120 270 1,228 763	250 145 3 106 84
Cider (sale), gals. (use), gals. Cider, boiled (use), gals. Wine (use), gals.	9,508 64 93	950 46 159 \$150	Huckleberries, qts. Melons, bu.	1,916 4,000 120 270 1,228 763 1,171	250 145 3 106
Cider (sale), (use), gals.         (use), gals.         Cider, boiled (use), gals.         Wine (use), gals.         Varsery Products.         Trees, fruit	9,508 64 93	950 46 159 \$150 <b>15</b> 0	Huckleberries, qts. Melons,	1,916 4,000 120 270 1,228 763	250 145 3 106 84 477 105 72
Cider (sale), gals. (use), gals. Cider, boiled (use), gals. Wine (use), gals.	9,508 64 93	950 46 159 \$150	Huckleberries, qts. Melons,	1,916 4,000 120 270 1,228 763 1,171 351/2 32 512	250 145 8 106 84 477 105 72 122
Cider (sale),	9,508 64 93	950 46 159 \$150 <b>15</b> 0	Huckleberries, qts. Melons, bu.	1,916 4,000 120 270 1,228 763 1,171 351/2	250 145 8 106 84 477 105 72

COUNTY OF ESSEX. TOWN OF ROWLEY -- Concluded.

PRODUCTS AND PROPERTY.	Quantity	Value	PRODUCTS AND PROPERTY.	Quantity	V.: ae
Hoy, Straw, and Fodder.		\$27,109	Buildings Con.		
Hay, clover ton English ton		216 14,723	Storehouses,	*	\$1,155
meadow ton	8 22744	1.914	Other billings,		\$90
millet ton		208 7,859	Machines, Implements, etc.		\$13,090
not classified ton	9	0.1	Carts, wagons, harnesses, etc.,	_	12,023
Straw, ton		282 49	Cultivators,	70	545 55
Fodder, barley ton corn ton	s   1135	627	Harrows,	77	405
dry ton	8 7814	598	Hay cutters.	1111	123
oat ton			Hay tedders	1.0	110 109
Beets (for stock), bu.	156	37	Horse rakes,	31	407
Turnips (for stock), bu.	851	111	Implements,	31	1,361 965
Meats and Game.		\$3,399	Plows,	146	745
Pork, lbs	t t	3,337	Seed sowers	6	158 281
Veal, lbs		62			
Vegetables.		\$10,299	Domestic Animals, etc. Bees (swarms of),	8	\$37,06 <b>4</b> 40
Asparagus, b'r	ch's 25	2	Bulls,	1.5	281
Beans, bu. string and shell . bu.	1931g 951g	381 97	Calves	92 10	560 1,099
Bects, table bu.	180	88	Dogs	50	999
Cabbage, hes Carrots, bu.	ds 7,636	415 139	Ducks	18 99	1,955
Cauliflower, hen	ds 10	1	Hens and chickens,	4,611	2,084
Celery, b'n	ch's 2,200 302	205 150	Hogs,	156 142	2,119 12,788
Corn, green bu. Cucumbers, bu.	1 10	7	Lambs,	18	69
Dandelions, bu.	7,100	197 95	Milch cows,	879 25	13,022
Lettuce, hea	ds 500	20	l'igs,	125	.961
Onions, bu. Parsnips, bu.		772	Sheep: other than merino or Saxony,	51	920
Parsnips, bu. Pease, bu.		5	Other animals,	,,,	117)
green bu.		156			
Peppers, bu. Potatoes, bu.		4,660	Fruit Trees and Vines.		\$15,265
Pumpkins, 1bs	18,000	114	Apple,	10,867	4 5478
Rhubarb, Ibs Spinach, bu.		101	Butternut,	59	116
Equashes, lbs	32,050	340	Crab-apple,	59	108 50
Pomatoes, bu. Purnips, table bu.		125 91	Hickory,	100	- 1
Not classified,		2,087	Peach,	410	265
			Pear,	1,847	9,711 2.6
Property.			Quince,	555	2 12 5 5
	10.0117	5000.000	Shellbark,   Grape vines,	14 398	120 545
Land. acr Cultivated:	es [10,211],	\$230,021		<u> </u>	
Hay (used for), aer Principal crops (used for), acr	es 2,2287, es 2961,	72,791 14,769	Aggregates.		
Nurseries, acr Orchards, acr Other cultivated, . acr	es 1253				
Orchards, aer Other cultivated acr	es 125% es 45	5,627 1,144	Products.		\$114,440
		.,	Animal products,		5,951 1,741
Uncultivated: Permanent pasture, acr	og 3.45932	55,136	Clothing, needle-work, con. Dairy products,	: :	32,415
Other unimproved, acr Unimprovable, acr	es 3,45234 es 25313 es 1,17456	3,131	Food products,		1,127
Unimprovable, acr Mines, quarries, pits, etc., acr	es 1,174% es 18	16,250 1,380	Hothouse and hothed products,		217
armes, quarties, pies, etc., acr		1,55	Liquors and beverages,		2,001
Woodland:	es 31647	12,512	Nursery products,		5,200
Over 30 years' growth, acr Of 30 years or less, acr		24,708	Wood products,		73.70
Not classified, aer	9831 <sub>4</sub>	22,517	Wooden goods,		11
			Cereals,		2,656 14,227
Buildings.		\$182,252	Fruits, bervies, and nuts,		27,100
Dwelling-houses,		124,250	Cereals, Fruits, berries, and nuts, Hay, straw, and fodder, Meats and game, Vegetables,		14,099
Barns,		44,425 3,920	Vegetables,		10,209
Oider mills,	В	495	Property.		\$514,200
		1,075	H .		200,021
C	11	700	H 15HHU		
C	8	700 345	Buildings,		182,252
Granaries,	8 83				182,252 18,090 97,668 43,263

COUNTY OF ESSEX. CITY OF SALEM.

Califskins,   Cords   Side   August   Califskins,   Cords   Side   August   Califskins,   Califski	PRODUCTS AND PROPERTY.	Quantity	Value	PRODUCTS AND PROPERTY.	Quantity	Value
Call skins,   Call skins,	Products					
Call skins,	Animal Products.		\$4,#02	Beets (for stock), bu.		\$763 139
Duting Products   Section   Sectio		0	6			
Batter sale)			\$26.458			\$3,266 54
Mill.   Final Products.   S198   S198   Final Products.   S198   Final Products.   S198   Final Products.   S198   Final Products.   S2,520   Final Products.   Final Products.   S2,520   Final Products.   Final Products.   Final Products.   S2,520   Final Products.   Final Produc	Butter sale' lbs.	100	38	Pork, lbs.	39,854	3,182
Final Products	use), lbs.	1,340	600	Veal, lbs.	420	30
Camed fruit (use)				Vegetables.		\$13,014
				Asparagus, b nch s	2,450	252
President   180	Canned fruit (use),	89	187	Beans, bu.	145	132
Tomato plants   10,000   200   200   Liquors and Beverages   10,000   200   Cider side   201   Cider side	Pickles (use), bbls.	1/2	-1			10 218
Tomato plants   10,000	Greenhouse Products.		\$5,885	Cabbage, heads	25,800	1,161
Tomato plants		-		Carrots, bu.	1,925 5,730	411 555
Tomato plants   10,000	rants, nowering and other .	-	2,640	Corn, green bu.	4,451	2,637
Eggs	Hothouse and Hothed Products.		\$200	- Cucumoers,	20,000	45 40
Eggs	Tomato plants,	10,000	200	Dituce, heads		258 2,280
Eggs	Liquors and Beverages.			Parsnips, bu.	311	153
Eggs	Cider (sale) gals.	025	37	Potatoes, bu.	3,548	525 2,283
Eggs	Cider, boiled (use), gals.	397	75	Pumpkins,		5 50
Eggs				Spinach, bu.	25	10
Eggs				Tomatoes, bu.		584 785
Eggs				Turnips, table bu.		186 426
Poultry, dressed chickens, lbs.   1,025   416				Trop classified,		720
Poultry, dressed chickens, lbs.   1,025   416	fancy doz.	150	150	Property.		
Poutry dressed other than chickens, goese, and turkeys   100   22   114   144   144   145   156   157   156   157   15	Manure, hen and bird bu. Poultry, dressed; chickens, 1bs.	545 1.925	183 416	Land sores	1.020	2015 001
Reys   100   22   113	Poutry, dressed; other than	,		Cultivated:	1,020	@210,021
Wood Products.   S87	keys,	100	22	Hay (used for), acres	5563g	94,013 33,716
Firewood (sale), cords use'), cords (6) 26	Wood Products.		887	Market gardens acres	94	2,050
190		6		Orchards, acres Other cultivated, acres	26% 5%	10,150 3,013
Other Products   SSS   Manure, sea   cords   24   SSS   Manure, sea   cords   cover 30   Manure, sea   cover 30	Posts femes (sala)	0				ĺ
Manure, sea				Permanent pasture, acres		
Strawberries   Corpuls				Unimprovable, acres	1043	19,212
Straw   Stra		24				
Corn, Indian		1		Over 30 years' growth, . acres		360
Oats, bu. 170 160 170 170 170 170 170 170 170 170 170 17	Corn, Indian	1.200		Of 30 years or less, acres	8	430
Frails, Berries, and Nats.   St.914   Barns   St.92   Garding-houses	pop bu.	27		Buildings.		\$109,914
Apples, bu. 2,307 1,113 Carriage-houses, 9 1. Apricots, bu. 11 2 1 Carriage-houses, 9 1. Apricots, bu. 11 2 1 Carriares, 112 8, Carriage-houses, 9 1. Apricots, bu. 11 2 1 1 1 1 1 1 1 1 1 1 1 1 1 1 1 1 1					25	63,700
Apricots, bu. Apricots, bu. Apricots, bu. Apricots, bu. 11 29 Cherries, bu. 11 29 Cherries, bu. 188 16 Cooseberries, qts. 188 16 1 1 Coursants, bu. 188 17 Coursants, bu. 188 18 Coursants, bu. 188 18 Coursants, bu. 20 1 Cours						27,900 1,100
Currants,		2,307		Greenhouses,		8,425
Grapes,         bn. l         9         18         Sheds,         9         2           Melons,         1bs. l         50         32         Shops,         6         2           Melons,         1,100         11         Storchouses,         3         11           Pears,         bu.         800         535         Other buildings,         -         1           Plms,         bu.         3         9         Machines, Implements, etc.         -         11           Quinces,         bu.         2         8         Machines, Implements, etc.         85.           Strawberries,         qts.         630         68         Carts, wagons, harnesses, etc.,         -         5.           Callivators,         10         Callivators,         28         10         14           Hay, English         tons         602½         13,146         14         14         14           meadow         tons         7         100         14         14         15           millet         tons         29         204         16         14         15           sat         tons         45         570         16         16         15 <td>Cherries, bu.</td> <td>188</td> <td>29</td> <td>Ice-houses,</td> <td>3</td> <td>815 625</td>	Cherries, bu.	188	29	Ice-houses,	3	815 625
Melous,   108.   30	Gooseberries,	16		Outbuildings,		1,375 109
Melons,   1,100   112	106.	9	18	Shops,	- 6	2,615
Plums	Melons,				-	1,500 1,750
Strawberries	Plums, bu.	3	9			
Hay, Strawe, and Fodder.   S17,886   Callivators.   28   Callivators.   34   Callivators.   34   Callivators.   34   Callivators.   34   Callivators.   34   Callivators.   35   Callivators.   36   Callivators.   36   Callivators.   36   Callivators.   37   Callivators.   38   Callivators.   38   Callivators.   39   Callivators.   39   Callivators.   39   Callivators.   30   Calliva						\$8,536
$ \begin{array}{c ccccccccccccccccccccccccccccccccccc$	•					5,435 146
meadow         tons         5         75         Hay cutters,         15           millet         tons         7         100         Hay tedders,         9           salt         tons         29         264         Horse loes,         5           not classified,         tons         45         570         Horse rakes,         15           Straw,         tons         1613         325         Implements,         -		6091/		Feed cutters,		170 340
salt     tons     29     264     Horse hoes,     5       not classified,     tons     45     570     Horse rakes,     15       Straw,     tons     1633     325     Implements,     -	meadow tons	5	75	Hay cutters,	15	110
not classified, tons 45 570   Horse rakes, 15   Straw, tons 1645 325   Implements,				Horse hoes,		258 28
Fodder, corn tons 29713 1,700 Mowing machines,	not classified, tons	45	570	Horse rakes,		262
		29712	1,700	Mowing machines,		3\$5 645
dry tons   180   575   Plows, 63	dry tons	180	575	Plows,		$\frac{441}{117}$
						199

COUNTY OF ESSEX. CITY OF SALEM—Concluded.

PRODUCTS AND PROPERTY.	Quantity	Value	Products and Property,	dunitity	Value
Domestic Animals, etc.  Bulls, Calves, Dogs, Heifers, Heins and chickens, Horses, Mich cows, Oxen, Pigeons, Pigs, Other animals,	7 25 17 15 2,191 100 54 202 10 107 98	\$22,779  825  820  694  277  1,685  1,193  7,655  9,000  795  94  95	Aggregates.  Products.  Animal products, Dairy products, Food products, Greenhouse products, Hothouse and hothed products, Liquous and beverages, Nursery products, Poultry products, Wood products, Wood products,		\$77,206 4,402 26,1 8 198 5,885 200 110 2,7,7 87
Apple. Apple. Apricot, Cherry. Crab-apple, Hickory. Nectarine, Peach. Pear, Plum, Quince. Grape vines,	1,720 3 26 5 50 20 1,210 11 11 40	\$6,550 4,195 8 112 20 100 2 20 1,930 1,930 23	Other products. Cereals, Fruits, berries, and mus, Hay, straw, and fodder, Meats and game, Vegetables,  Property. Land, Buildings, Machines, implements, etc., Domestic animals, etc.,		\$8 865 1,914 17.886

#### COUNTY OF ESSEX. TOWN OF SALISBURY.

Products.			Poultry Products - Con.		
Animal Products.		\$6,291	Poultry, dressed : turkeys, lbs.	769	\$166
Manure, cords	1,372	6,224	Poultry, dressed : other tuan chickens, geese, and tur-		
Pelts,	2	1	kevs, lbs.	160	27
Wool, merino lbs. Wool, Saxony lbs.	93 46	17 8			
Wool: other than merino			Wood Products.		\$3,241
or Saxony, Ibs.	215	41	Ashes (use), bu.	80	23
			Firewood (sale), cords	29	148
Clothing, Needle-work, etc.		\$2,157	Lumber 'sale'), M :t.	412	1,156
Boots (including "work	0.100	400	(use), M ft.	3	1,564
en"), pairs Shoes (including "work	2,400	400	, , ,		
on"), pairs	12,860	1,757	Wooden Goods.		\$24
			Axe handles (use),	3	1
Dairy Products.		\$27,560	Ox-bows (sale) pairs	3	2
Butter (sale), lbs.	7,096	1,919	Ox-yokes (sale),	6	18
(use), lbs. Cheese (use) lbs.	5,611	1,502	(use),	1	٥
Cheese (nsc), lbs. Milk gals.	150,318	24,098	Other Products.		\$103
,	1				
Food Products.		\$441	Manure, sea cords	55)	103
Dried fruit (use), lbs.	12	1	Cereuls.		\$1,900
Ice, tous	75 850	208	Barley, bu.	109	\$7,00
Vinegar (sale), gals. (use), gals.	224	102	Corn, Indian bu.	0,565	1,506
(1112)			pop lu.	1.00	1.47
Hathouse and Hathed Products.		\$1	Oats, bu.	183	90 65
	400	1	Wheat, bu.	25	25
Cabbage plants,	400	1			
Liquors and Boverages.		\$904	Fruits, Berries, and Nuts.		\$6,166
Cider (sale), gals.	5,199	702	Apples bu.	13,580	4,446
(use), gals.	1,834	202	Blueberries, qts. Butternuts, bu.	12	3
Wine (use), gals.	10	10	Cramberries bbls.	95	449
			Currants,	Inn	9
Poultry Products.		\$5,470	Gooseherries, qrs.   Grapes, bu. t	128	10
Eggs, doz.	22,000	4,332	lbs.	1,225	54
fancy doz.	50	75	Melons,	1 2	25
Feathers,	1,149	332		37	549 40
Manure, hen and bird . bu.	3,313	530	Quinces,	25	40
Poultry, dressed : chickens, lbs. Poultry, dressed : geese, lbs.	60	7	Strawberries,	8,500	680

COUNTY OF ESSEX. TOWN OF SALISBURY - Concluded.

PRODUCTS AND PROPERTY.	Quantity	Value	PRODUCTS AND PROPERTY.	Quantity	Value
Hay, Straw, and Fodder.		<b>\$</b> 34,135	Machines, Implements, etc.		\$18,396
Hay, clover	2) 1,575 150 <sup>1</sup> 2 17 1,115 <sup>3</sup> 4 23 <sup>1</sup> 4 247 <sup>1</sup> 2 5 30 5 255 210	212 1 Joo	Carts, wagons, harnesses, etc Cultivators. Feed cutters, Harrows. Hay cutters, Hay cutters, Hay tedders, Horse bowers, Horse powers, Horse rakes, Inplements, Yowing machines, Prows, Seed sowers, Other machines,	70 4 87 20 4 4 4 3 51 -58 123 7	12,381 474 28 503 107 130 31 204 541 985 1,609 803 733
Meats and Game.		\$6,058	Domestic Animals, etc.		\$39,201
Beef, lbs. Mutten, lbs. Pork, lbs. Veal, lbs.	36,110 1,030 26,973 9,208	2,673 113 2,412 860	Bulls, Calves, Coits, Dogs, Heiters, Heas and chickens,	13 79 5 10 101 5,1,3	278 553 540 570 1,776 2,558
Vegetables.  Asparagus, b'nch Beans bu. string and shell . bu. Best streats, bu. Best streats	418 9 2 95	\$8,656 10 801 15 1 98	Hegs. Hers.s. Milch cows,. Oxen. Pigeous, Pigs, Sheep, Saxony	95 19 372 81 41 91 6	1.426 10,975 10,782 5,632 511 25
Call are, heads Call are, bu. Call are bu. Coll, given bu. Cucumors, bu. Onions bu. Persnips bu.	16,074 355 146 13 3,000 66 10	704 100 128 10 72 64 8	Sheep: other than merino or Saxony, Steeps	47 16 26 -	155 500 84 19
Pease, bu. green bu. Potatocs. bu. Pumphins, lbs. Rhubari lbs. Squashes. lbs. Tomatocs. bu. Turnips, table bu. Not classified,	1 37 12,251 14,450 1,500 171,100 31 710	1 46 4,967 68 51 1,195 18	Fruit Trees and Vines.  Apple. Butternut, Cherry, Chesthut, Crab-apple, History, Mul'erry, Peach,	8,393 1 8 7 21 39 5 275	\$16,306 14,320 1 11 7 38 57 57
Property.			Plum, Quince,	883 29 232	1,135 28 202 2
Land. acres	6,209,12	\$269,057	Shellbark,	1 140 191	139 184
Cultivated: Hay used for), acres Principal crops (used for), acres Orchards acres Other cultivated, acres	1,369 <sup>1</sup> , 285 105 <sup>1</sup> , 339 <sup>1</sup> ,	17,996 6,457	Aggregates.	107	
Uncultivated: Permanent pasture, acres Other unimproved, acres Unimprovable, acres Mines, quarries, pits, etc., . acres	2,50234 18934 31 <sup>1</sup> 4 234	3,214 817	Animal products. Clothing, needle-work, etc., Dairy products, Food products, Indhouse and hothed products,		\$103,176 6,291 2,157 27,569 441 1
Woodland: Over 20 years' growth, acres Of 20 years or less, acres Not classified, acres	477 559 878	21,159 15,687 12,342	Liquors and beverages, Poultry products, Wood products. Wooden goods. Gher products. Cercals,		934 5,470 3,241 24 103 1,930
Buildings.  Dwelling-houses, Carriage-houses,	101 110 23	\$146,700 97,950 88,400 2,205			6,166 34,135 6,058 8,656
Cadernalls. Granaries, Ice-houses, Outbuildings, Sheds, Shops, Other buildings,	16 5 116 119 25	1,500 570 161 2,117 640 1,900 1,110	Property.  Land. Buildings, Machines, implements, etc., Domestic animals, etc., Fruit trees and vines,		\$489,663 269,657 146,703 18,396 39,201 16,306

COUNTY OF ESSEX. TOWN OF SAUGUS.

PRODUCTS AND PROPERTY.	Quantity	Value	Рьофест∗ амр Га оркия	TT.	Quanti,	
Products.			Hij, See and Faller -	- Con.		
Antació Projects		\$4,015	Deets for stor',	11.	1,117	\$1.5
			Beets fer steel,	1/II.	1.570	117
Honey,	SIO	4,040	Monty and Games			-155
$Ihtir_{\mathcal{F}}P_{i}^{-1}$ .		809,200	Beef,		7	114
inter usel, Pos.	256	7	Pork,			: 70
rutter usely Pes. Mill.,	215,225	0.4,177				
T Cranicas		\$2.7	Vi gradics.			\$127.10
Carne I frair cuse)	600	11.3	Beans,	hii.	103	217
lce, t Ls	90 22	15.		hel.		
lee,	76	17		lon is	55.0	
			Carrets.	1.11.	12.13	
$(K^{(n)})_{n} = e^{-it} K(t) e^{-it} C(t)$ with.		\$221	(' ! - '	birchis bu.		1.1.3
Cat bare places	40,000	12 -		hu.	2.2 5	1,1 -2
	200	1		· (11.	12.	9.3
The world ruging			Let, ee, and a contract	loads	1.4.	- E
Cider gals.	150 968	15 11+	(1), 1214.		7 .	2.1.2
fast, , , , , , , gale.	955		Pease	1 11.	1.	2.1.1 1 5 75
Narstry Products.		\$21	green	1 .1.	\$16	
Vit. 15	2 :	2)	Por S	1.1.	<u></u>	4.
The continues		\$2,004		1		70
Ec.s doz.	8,601	2,257	Spinach,	]:1. : •.	14	1.11
fancy doz.	86	42	Tomators, Tomators, Turnips, ti	11.	1.5	411
Manue, h had been a fill.	1. 13	134 184	Not chastile it	tu.	1,425	741 611
Eg.s., doz. faney. doz. Manue, fi næ 151. fu. P. v.a. esselveline t.s. f.s. Po. fi ves ditti 15. Po. fu esselveline than charges, pers. a if tur-	1. 13	S	The children of			
			Property.		i	
keya,	4.5	9			1	
Worl I roducts.		\$5,2.4	Lo. J.	80.	2,4441	-147,030
Pinomoul (solo) on da	1 0 8	4.113		Di Dia	6000	17, 47
Tunnil a strong and the strong and t	04	4.0	Principal reps used for),	Ł .	1/3	25, 15
Lumber sale M ft.	73	10.1	Hay (used for), Principal to ps. used for), Market gar at 3, Orehat is.	AC -	15	2, 1 2, 1 1, 12
Posts, fence 's the',	525 525	25 81	Orchards	1.71-	17	47.5
	0.20		Uncultivated		1	
Other Position		\$10	Permatental care,	0.1098	42"	17,525
Manure, sea cords	1	\$10 × 2	Permanent of stare, On the form of weed,	antes antes	427	17,525
Manure, sea cords	35)	-	Permanent to some, On a contract to eved,	a thes a thes a tres acres	255	77,525 6.57 4,745 1,149
Manure, sea cords seems, garden, field, and hower the.		118	Permitted to tare, One of interest. Uning two de. Mines quarries, pits, th.,	nores nores nores	2.5	17,525 6.5 6 4,745 1,149
Manure, sea cords seems, garden, field, and the flower. the Cereals.	35)	118 \$162	Permitted the time, One of the seed. Union to the seed. Mines quarries, pits, the, Woodbooks	acres	68% 4°;	
Manure, sea cords seems, garden, field, and lbs.  Cereals.  Corn, pop bu.	35)	118 \$162	Permitted to tare, One of interest. Uning two de. Mines quarries, pits, th.,	nores	355 683, 473	
Manure, sea cords seas, gaiden, field, and lbs.  Cereals.  Corn, pop bu. Rye, bu.	35) 10 2.0	\$162 175	Permittent to are, On the most end, Union, to add. Mines, quarries, pits, to, Woodhard to Over any area growth, Of ony cars or ress,	nores	355 683, 473	
Manure, sea cords Secus, smiden, field, and flower lbs.  Cereals.  Corn, pop bu. bu. Rye, bu.	35) 	\$162 \$162 \$163 \$1,780	Pernantant to are, On the many the season of the Mines, quarries, pits, inc.  We allowed by arst growth, Of ony cars or ress.  Buildings.	nores	355 683, 473	
Manure, sea cords Secus, gaiden, field, and fibs.  Cereals.  Corn, pop	35) 	\$162 \$162 \$162 \$1,750 \$1,750	Permanent to are, Orange and the second of t	nores	355 683, 473	
Manure, sea cords Second studen, field, and flower lbs.  Cereals.  Corn, pop bu.  Rye, bu.  Arples, bu.  Arples, bu.	35) 	\$162 175 \$1,780 \$1,780 \$5	Permanent to are, On the moved. Union to the de. Mines, quarries, pits, in, Wee limit Over any arst growth, Of ony cars or rese, Buttelings. Dwelling shouses, Earley, Carriage houses.	nores	355 683, 473	
Manure, sea cords seas, maden, field, and flower lbs.  Cereals.  Corn, pop bu. Rye, bu.  Fruits, Berries, and bu. At plas, bu. Canthagles, bu. Canthagles, bu. Canthagles, bu. Canthagles, bu. Canthagles, bu. Canthagles, bu.	35) 10 205 677 1 5	\$162 \$162 \$162 \$1,750 \$1,750 \$1,750	Permitted to are, On our moved, Uning tende, Mines quarries, pits, tra, Woolland: Over any arst growth, Of ony cars or ress, Buildings, Dawlingshouses, Bans, Carriagshouses, Hen houses,	nores	12.5 683. 473 123 671 4	
Manure, sea cords  Sease, garden, field, and flower lbs.  Cereals.  Corn, pop. bu. Rye, bu.  Fruits, Estrics, and bu.  At ples, bu. Conduction, bu. Conduction, bu. Conduction, bu. Conduction, bu. Generations, bu. Generations, bu. Generations, discontinuous, discontinuo	35) 	\$1.50 \$1.750 \$1.750 \$1.750 \$1.750	Permitted to the Control of Contr	nores	12.5 683. 473 123 671 4	
Manure, sea cords secus, garden, field, and flower lbs.  Cereals.  Corn, pop	35)  16 2.65  677 1 5 83 62 122 100	\$162 \$162 \$1,750	Permittent to are, One has more red, Union, touche, Mines, quarries, pits, tra, Woo Hand to Over any areal grounds, Of ony cars or res, Editology, Banns, Carriage-houses, Hen houses, Hen	nores	12.5 683. 473 123 671 4	
Manure, sea cords  Sease, garden, field, and flower lbs.  Cereals.  Corn, pop. bu. Rye, bu.  Fruits, Estrics, and bu.  At ples, bu. Conduction, bu. Conduction, bu. Conduction, bu. Conduction, bu. Generations, bu. Generations, bu. Generations, discontinuous, discontinuo	35)  10 2 00  677 1 5 00 02 12	\$1.50 \$1.750 \$1.750 \$1.750 \$1.750	Permitted to the Control of Contr	nores	12.5 683. 473 123 671 4	
Manure, sea cords  Sec. standen, field, and flower libs.  Cereals.  Corn, pop bn.  Rye, bn.  Fruits, Estrics, and bn.  At ples, bn. Carticles, bn. Carticles, bn. Carticles, bn. Cinitals, bn. Cinital	85)  10 2.65  671 1 5 31 62 12 12 100 100	\$162 \$162 \$1,750	Permittent to are, One has more and, Union, to ade. Mines, quarries, pits, tra. Woo Hand to Over any area growth, Of ony cars or res.  Enthelingshouses, Batts, Carriage-houses, Hen houses, Hen houses, Shops, Out and res. Shops, Other buildings.	nores	12.5 683. 473 123 671 4	\$ 17.5 \$ 17.8 2.10 2.10 1.10 1.10 1.10 1.10 1.10 1.10
Manure, sea cords Secus, maden, field, and flower lbs.  Cereals.  Cern, pop. bu. Rye, bu.  Fruits, Estrics, and bu.  Culturities bu. Culturiti	350 19 2.0 671 1 5 03 12 12 145 12.044	\$162 \$162 \$1,750	Permittent to are, On the minet care, Union, to ade.  Union, to ade.  Mines, quarries, pits, tra.  Weelland to Over any areal growth, Of ony care or res.  Buildings.  Dwellingshouses, Bailes, Carriage-houses, Onthing lings, Ships, Other buildings.	nores to res nores	2.65 (6%) 47; 47; 47; 671; 671; 671; 671; 671; 671; 671; 67	5 7 5 7 5 7 5 7 5 7 5 7 5 7 5 7 5 7 5 7
Manure, sea cords  See as, graden, field, and flower lbs.  Cereals.  Corn, pop bu.  Rye, bu.  Fruits, Eerries, and bu.  At plast, bu.  Conducty less bu.  Conducty less bu.  Conducty less bu.  Generalies, gis.  Gase est less gis.  Gase est less gis.  Hay, Straw, and Faller.	850 19 2 · 6 677 1 5 5 67 62 12 14 15 14 15 14 14 14 14 14 14 14 14 14 14	\$162 \$162 \$1750 \$1,	Permittent to are, One has more read, Union, to ade. Mines, quarries, pits, tra.  Woo fland? Over any area grounds, Of ony cars or read, Entlying choices, Bants, Carriage choices, Hen houses, Hen houses, Heach read, Ships, Other buildings, Ships, Other buildings, Carris, we console there exists Carris, we console the recesses. Carris, we console there exists	nores  A res acres	12.5 683. 473 123 671 4	\$ 100 S 100
Manure, sea cords  Secus, miden, field, and flower like.  Cereals.  Corn, pop bu.  Rye, bu.  Fruits, Berries, and bu.  At ples, bu.  Cadenins, bu.  Cadenins, bu.  Cinciples, gis, bu.  Cinciples, gis, bu.  Bu.  Help, Straw, and Tellier.  Lyelish bu.	850 19 2.6 677 1 5 63 62 12 145 12,44	\$162 \$162 \$1750 \$1,	Permittent to are, One has more red, Union, to ade, Mines, quarries, pits, tra, Weedland to Over any area promite, Of ony cars or ress, Dwelling houses, Butter, Carriage houses, Hen houses, Lechores, Onthind rigs, Ships, Other buildings, Ships, Other buildings, Early,	nores  A res acres	2.6 ( 68). ( 10)	\$ 10 5 \$ 10 5
Manure, sea Secas, gaiden, field, and flower  Cereals.  Corn, pop bu. Rye, bu.  Fruits, Berries, and bu.  At ples, bu. Candangles, bu. Candangles, bu. Candangles, bu. History bu. History bu. History bu. History bu. Straw of the season of the bu. Straw of the season of the bu. Straw of the season of the bu. Straw of the season of the bu. Straw of the season of the bu. Straw of the season of the bu. Straw of the season of the bu. Line of the season of the bu. Straw of the season of the bu. Straw of the season of the bu. Straw of the season of the bu. Straw of the season of the bu. Straw of the season of the bu. Straw of the season of the bu. Straw of the season of the bu. Straw of the season of the bu. Straw of the season of the bu. Straw of the season of the bu. Straw of the season of the bu. Straw of the season of the bu. Straw of the season of the bu. Straw of the season of the bu. Straw of the season of the bu. Straw of the season of the bu. Straw of the season of the bu. Straw of the season of the bu. Straw of the season of the season of the bu. Straw of the season of the	35) 10 2.65 675 675 62 12 160 12.44 15.55 63.0	\$162 \$162 \$163 \$1,550 \$1,750 \$1,750 \$1,750 \$1,750 \$1,150 \$1,150 \$1,150 \$1,150 \$1,150 \$1,150 \$1,50 \$	Permitted to are, One of more end, Union, to ade. Mines, quarries, pits, tra. Woo lland: Oyer acytans or ress, Buildings. Dwellingshouses, Baths, Carriage-houses, Hen houses, Hendories, Shois, Onthildings, Shois, Other buildings.  More acytans or ress, Carriage-houses, Hendories, Carriage-houses, Hendories, Carriage-houses, Hendories, Carriage-houses, Shois, Other buildings, Shois, Charlage-houses, Fellowites, Fellowites, Hendories, Fellowites, Hendories,	nores  A res acres	2.6 (68). (7) (68). (7) (7) (7) (7) (7) (7) (7) (7) (7) (7)	\$ 17.5 \$
Manure, sea cords Secus, saiden, field, and flower lbs.  Cereals.  Corn, pop. bu. Rye, bu.  Fruits, Eerries, and bu.  At ples, bu. Condenses, bu. Condenses, bu. Condenses, bu. Condenses, bu. Condenses, bu. Condenses, bu. Educates, dis. His. Generaties, dis. His. His. His. Straw s. bu. Straw and Follor. Tay, citer, this his. his. his. his. his. his. his. h	350 19 2 · 6 677 1 5 67 12 12 145 12, 344 145 518 50 145 145 145 147 147 148 148 148 148 148 148 148 148	\$162 \$162 \$1,50 \$1,70 \$1	Permittent to are, On our more end, Uning to ade. Uning to ade. Minest quarries, pits, tra, Woodland: Over a system growth, Of orygans or ress, Butlelings, Dwellingshouses, Buttes, Carriage-houses, Hen houses, Irechories,	nores A res acres	2.6 (68). (7) (8) (8) (8) (8) (8) (8) (8) (8) (8) (8	5 T 15 T 5 T 15 T 5 T 15 T 15 T 15 T 15
Manure, sea Secas, maden, field, and flower  Cereals.  Corn, pop	35)  10 2.6  671 1 5 03 02 12 12 145 12.044 53 0.0 14,5 0.0 14,5 0.0 15,0 16,0 17,0 18,0 18,0 18,0 18,0 19,0 19,0 19,0 19,0 19,0 19,0 19,0 19	\$162 \$162 \$175 \$175 \$175 \$175 \$175 \$175 \$175 \$175	Permittent to are, One by more read, Union, to ade. Mines, quarries, pits, tra. Woo Hand's Over any ares' growth, Of ony cars or ress.  Bathey, Carriage-houses, Hen houses, Hen houses, Ships, Out tidal res, Ships, Other buildings.  I have buildings.  Cars, we ress, houseses, Cars, we rest, Fell catters, Hay others, H	nores  in res no	2.6 ( 6%) 47; 47; 67; 67; 67; 67; 67; 67; 67; 67; 67; 6	\$ 17.5 \$
Manure, sea Secon, garden, field, and flower  Cereals.  Corn, pop bu. Rye, bu.  Fruits, Berries, and bu.  At plas, bu. Canthard les bu. Challengles bu. His. Challengles bu. His. Challengles bu. Strawberdes, qis. Strawberdes, qis. Ling. Strawberdes, qis. Ling. Ling. Straw and Fellor. Lay, challengles bu. Strawberdes, tass Income the season of th	35) 10 2 · 6 11 5 · 6 12 12 14 · 7 15 12 14 · 7 15 12 14 · 7 15 15 12 14 · 7 15 15 15 15 15 16 16 17 17 18 18 18 18 18 18 18 18 18 18 18 18 18	\$1.59 \$1.759	Permittent to are, One between each, Union, to ade. Mines, quarries, pits, tra. Woo lland? Over any arest growth, Of only cars or rest.  Baths, Carriage-houses, Hen houses, Hen houses, Hen house, Out hid large, Shares, Other buildings.  If the of plants Carriage-houses, Hen house, Hen houses, Hen house, Hen house, Hen house, Hen house, Hen house, Hen was, Hill was	nores A res acres	2.65 (	\$ 17.00 \$ 17.0
Manure, sea cords Secus, maiden, field, and flower like.    Corn, pop	850 19 2.6 677 1 1 03 03 12 145 12.044       	\$1.59 \$1.759	Permittent to are, Other to more end, Union, to ade, Mines, quarries, pits, tra, Woo fland to Over any areal growth, Of ony cars or rese, Ballelings, Dwellingshouses, Banns, Carriage-houses, Hen houses, Hen houses, Shops, Oth thail lings, Shops, Other bail lings, Feel enters, Han was Hay enters, Hay to allow, Henry there, Hay to allow, Henry thail	nores A res acres	2.6 (68). (7) (68). (7) (7) (7) (7) (7) (7) (7) (7) (7) (7)	# 17. 00 Fig. 17.
Manure, sea Secon, garden, field, and flower  Cereals.  Corn, pop bu. Rye, bu.  Fruits, Berries, and bu.  At plas, bu. Canthard les bu. Challengles bu. His. Challengles bu. His. Challengles bu. Strawberdes, qis. Strawberdes, qis. Ling. Strawberdes, qis. Ling. Ling. Straw and Fellor. Lay, challengles bu. Strawberdes, tass Income the season of th	35) 10 2 · 6 11 5 · 6 12 12 14 · 7 15 12 14 · 7 15 12 14 · 7 15 15 12 14 · 7 15 15 15 15 15 16 16 17 17 18 18 18 18 18 18 18 18 18 18 18 18 18	\$162 \$162 \$175	Permittent to are, One between each, Union, to ade. Mines, quarries, pits, tra. Woo lland? Over any arest growth, Of only cars or rest.  Baths, Carriage-houses, Hen houses, Hen houses, Hen house, Out hid large, Shares, Other buildings.  If the of plants Carriage-houses, Hen house, Hen houses, Hen house, Hen house, Hen house, Hen house, Hen house, Hen was, Hill was	nores A res acres	2.65 (	\$,718 1,149 2, 77 17, 33 \$ 1,138 1, 1, 1, 1, 1, 1, 1, 1, 1, 1, 1, 1, 1, 1

County of Essex. Town of Saugus - Concluded.

PRODUCTS AND PROPERTY.	Quantity	Value	PRODUCTS AND PROPERTY. Quanti	ty Value
Domestic Animals, etc.		\$28,084	Aggregates.	
Bulls, Calves, Dogs, Ducks, Ducks, Heifers, Hens and chickens, Horse, Hlorses, Milch cows, Pfgs, Other animals,	6 13 15 28 19 1,909 31 73 333 53	240 182 109 28 485 1,204 404 9,715 15,440 186 69	Hothouse and hothed products,	\$88,397 4,048 39,243 227 128 128 2,634 5,294 129
Fruit Trees and Vines.		\$5,111	Cereals, Fruits, berries, and nuts,	. 162 1.789
Apple,	1,043 1 16 24	4,290 1 23 24	Hay, straw, and fodder, Moats and game, Vegetables,	. 16,668 488 17,556
Mulherry. Peach, Pear, Plum, Quince, Walnut, Grape vines,	2 66 325 15 7 10 35	2 39 662 8 7 10 45	Property.  Land, Buildings, Machines, implements, etc., Domestic antimals, etc., Fruit trees and vines,	\$279,977 . 147,686 . 85,528 . 10,568 . 28,084 . 5,111

# COUNTY OF ESSEX. TOWN OF SWAMPSCOTT.

Products.			Vegetables.		\$9,014
Animal Products.		\$910	Beans, string and shell bu.	75	68
Manure, cords	200	910	Beets, table bu. Cabbage, heads	250 62,000	141 3,917
Intiry Products.		\$7,434	Carrots, bu. Corn, green bn.	1,075	814 250
Butter (use), lbs.	375	146	Cucumbers, bu.	10	22
Milk, gals.	30,044	7,288	Onions, bu.	1,750 1,450	23 1,235
Food Products.		\$115	Parsnips, bu.	24	6
Vinegar (sale), gals.	765	115	Pense, green bu. Potatoes, bu.	100 2,325	207 1,524
Nersery Products.		\$410	Squashes, lbs.	128,000	1,000
Shrubs,	100	10	Tomatoes, bu. Turnips, table bu.	100	50
Trees, ornamental	2,000	400	Not classified,	-	135
Poultry Products.		\$420			
Eggs, doz. Manure, hen and bird . bu.	1,262	308	Property.		
Mannre, hen and bird . bu. Poultry, dressed : chickens, lbs.	94 450	27 85	Land. acres	5313,	\$195,933
* * * * * * * * * * * * * * * * * * * *	}		Cultivated: Hay (used for), acres	157	108,354
Wood Products.		\$71	Principal crops (used for), acres	79 1443	31,156 9,947
Firewood (use), cords Posts, fence (sale),	100	24 50	Market gardens acres Orchards, acres	31,	1,100
,		Acuta	S. ed gardens, acres Other cultivated, acres	6	325 3,251
O'her Products.  Manure, sea cords	26	\$946 46			.,,201
Seeds, garden, field, and			Uncultivated: Permanent pasture, acres	2511.	39,025
flower lbs.	450	900	Other unimproved, acres	712	1,100
Fruits, Berries, and Nuts.		\$456	Unimprovable, acres Mines, quarries, pits, etc., acres	112	
Apples, bu.	599	428			,
Pears, bu. Strawberries, qts.	15 75	13 15	Woodland: Over 30 years' growth, . acres	10	1,000
		05.056	Buildings.		\$43,280
Hay, Straw, and Fodder.	203	\$5,956 4,230	Dwelling-houses,	13	26,400
Hay, English tons meadow tons	12	140	Barns,	16	15,050
Straw tons	20	400	Carrage-houses,	5	820
Fodder, barley tons	1	10 900	Sheds,	5	700 310
corn tons	300 8	45	Other buildings,	_	510
out tons	14	107	Machines, Implements, etc.		\$5,118
rye tons	5	25	Carts, wagons, harnesses, etc.,	_	3,645
Beets (for stock), bu. Turnips (for stock), bu.	250 260	60 39	Cultivators,	17	99
Turmps (for stock), ou.	200		Harrows,	18	142 27
Meats and Game.		\$74	Hay tedders,	5	145
Pork, lbs.	1,125	74	Horse hoes,	8	40

COUNTY OF ESSEX. TOWN OF SWIMPSCOTT - Concluded.

PRODUCTS AND PROPERTY.	Quantity	Value	PRODUCTS AND PROPERTY. Quantity V. ne
More in s, Implements, etc Con.	1		Aggregates.
lorse rakes,	D	\$110 213	Products. \$25,899
Mowing machines,	7 39	29.1	A jimal produces,
Mows,	533	21.1	$\left\{ P \text{ day products, } \cdot \cdot \cdot \cdot \cdot \cdot \cdot \cdot \cdot \cdot \cdot \cdot \cdot \cdot \cdot \cdot \cdot \cdot $
Seed sowers,		110	1 Food products,
Amerima miner,		1 111	Nursery products,
71 41 4 1 7 7			We diprefacts,
Paraestic Animae's, etc.		89,157	Offer packages.
Tolls	4	57.0	Fruite le l'esterai ruts,
Joges,	11	4 - 5	Hay, some ama fodger,
lens and chickens,	440	2005	Meats and game,
logs,	16	321	! Vegetal les, 9,014
lotses,	30	4.51.0	
filch cows,	49	2,055	Property. \$257,210
Other anima's,	- :	340	Land 1 636
			Theil Brigs,
Fruit Trees and $\Gamma$ is $\alpha$ .		\$0,723	Maclanes, implements, etc., 5,118
\pple,	363	2,570	Denestic aramals, etc., 9,157
ear.	153	1,158	Fruit trees and vines,

#### COUNTY OF ESSEX. TOWN OF TOPSFIELD.

		$Po^{-\alpha}r_{\alpha}^{\alpha}Prodimts$ — Con.			Products.
\$6	39	Pontary, reseal : geose, . ths.	\$10,115		Animal Products.
		Poultry, dress drother than	1	1	Calf skins,
119	465	chickens, wese, and tur- keys,	1	5	Honey
11;	400	T(12)	10,005	1,619	Martire, cords
\$0,07		Wood Products.	2	6	Peds
1:	46	Ashes (sale), bu.	- 1	0	Wood: other than merino
293	1,008	(use), bu.	44	215	or Sazony, Ibs.
131	270	Fence rails Tasey,			* *
674	205 708	Firewood (sale), cords	<b>\$</b> 5		Clothing, Needle-work, etc.
2,190	3	(use), cords Lumber (sale , M ft.			Shoes (including "work
13:	11	use', Mft.	5	43	on"), pairs
11	55	Posts, fence (use),			
			\$40,812		Dairy Products.
\$6		Cetter Products.	2,235	.064	Butter (sale), Pis.
		Seeds, garden, field, and	1,977	7,734	(use), lis.
-	3	flower Ibs.	1.0	305	Cream gals.
\$1,040		Cereals.	26,491	200,546	Miik, gals.
150	212		\$2,001		Food Products.
3,023	4.710	Barley, bu. Forn, Indian bu.	141	1,505	Canned fruit (use), lbs.
20	100	pop hu.	6	50	Dried fruit (use',
109	660	bats,	1,280	828	Ice tons
230	255	tye, bu.	4	1	Pickles (sale), lols.
\$8,590		Fraits, Berries, and Nuts.	17 845	318	(use), bids. Vinegar (sale), gals.
			508	1,0×5 2,365	Vinegar (sale), gals. (nse), gals.
5,763	17,697	Apples, bu.		2,000	(1110),
10	95	thetheries, ots.	\$256		Greenhouse Products.
219	3,124	Blueberries,	256	_	Plants, flowering and other .
11	14	Cotternuts,	0	_	tiants, nowering and other
114	4.6 %	herries, bu.	\$1		Hothouse and Hothed Products.
1.9	13	'nabapples, bu.	1		
1,393	0.2	ranberries, bbls.	1	70	Cabbage plants,
42	414	urrants qts.	\$1,400		Liquors and Beverages.
48 56	800 72	iooseberries,			
3	50	Frapes,	514   875	6,036 8,717	Cider (sale), gals.
86	525	luckleberries,	313	11	lider, boiled (use) gals.
140	1,075	lelons,	7	8	Wine (use), gals.
200	345 30	'ears, bu.			
16	50 51,	lums, bu.	\$150		Nursery Products.
41	415	Laspberries,	150	245	Frees, fruit
59	6.1	heilbarks, bu.			
96	860	trawberries, qts.	\$9,118		Poultry Products.
500,104		Han, Straw, and Fodder.	5,547	25,293	Eggs, doz.
556	80	*	111	131 150	fancy doz. Feathers, lbs.
	1,117	lay, clover tons English tons	903	1,796	Manure, hen and bird bu.
20,528				393.777	

COUNTY OF ESSEX. TOWN OF TOPSFIELD — Concluded.

	RTY.	Quantity	Value	PRODUCTS AND PROPERTY.	Quantity	Value
Hoji, Struet, and Fodder	Con.			Michines, Implements, etcCon.		
Hay, millet	tons	4	\$61	Feed cutters,	11	\$90
	tons	340	1,757	Harrows,	71	556
	tons	57	605	Hay entters,	43	257
	tons tons	834 23037	433 2,345	Hay tedders,	12 8	3::5 64
	tons	180 %	1,573	Horse powers,	3	190
	tons	29	34.0	Horse rakes,	35	541
1)e	tons	3	51	Implements,	-	1,256
	bu.	11,466	4,558	Manure spreaders,	3	240
Turnips (for stock),	bu.	816	335	Mowing machines,	39 167	1,473
Meats and Game.			\$6,230	Send sowers,	7	45
	lbs.	27,765	1,800	Other machines,		560
Mutton,	Tos.	945	95			
Pork,	lbs.	37,726	2,730	Domestic Animals, etc.		\$46,942
	lbs.	17,232	1,649	Bees (swarms of),	15	54
				Bulls,	20	715
Vigehibles.			\$15,694	Calves	87	931
Beans,	bu,	336	605	Colts,	8	750
string and shell .	bu.	196	195	Dags	47	430
	bu.	259	106	Ducks	53	30
	heads	16,931 497	800 195	Heifers,	79 5,729	1,474 3,196
	bu. b'nch's	250	100 25	Hogs,	152	2,347
Corn, green	bu.	828	488	Horses,	114	11,655
Cucombers,	bu. /	\$3 g	60	Lambs,	111	16
	5	25,100	316	Milch cows,	449	15,003
	heads	850	13 -	Onen,	155	5,1-55
Onious,	bu.	777	862	Pigeons	71	14
	bu.	18 8	12	Sheep: other than merino or	196	947
	bu.	160	150	Saxony,	377	1,859
	bu.	7	5	Steers,	3	150
	bu.	12,321	7,929	Turkeys,	15	16
Pumplins	lbs.	61,579	2.47	Other animals,	-	10
	b'nch's	3(1)	25			
	lbs.	1,020	16	Fruit Trees and Vines.		\$23,799
	bu. lbs.	10 33,280	20 419		11,977	20,066
	bn.	150	50	Apple	19	31
	bu.	2,200	007	Cherry,	113	283
Not classified,			2,224	Chestnut,	3	3
·				Crab-apple,	56	134
				Hickory,	31	62
Property.				Mul'erry,	5 124	184
Land,	acres	8 7001.	\$252,683	Peach,	750	1,516
	CLO I CLI	. 91		Plum,	100	572
Cultivated:	acres	2,7563;	110,525	Pomegratate	2	. 7
		4,000	15,517	: Chince,		109
		2061.			115	
Principal creps (used for),	астев	30014 937		Shedbark,	197	334
Principal crops (used for), Market gardens,		3001 <sub>4</sub> 937 8047	4,195	Shedbark,	197 53	334 116
Principal creps (used for), Market gardens,	acres acres	937	álid	Shedbark,	197	334
Principal crops (used for), Market gardens, Orchards, Other cultivated,	acres acres acres	937 8017	á60 4,195	Shedbark,	197 53	334 116
Principal crops (used for), Market gardens, Orchards, Other cultivated, Uncultivated:	acres acres acres	934 804 65	5,00 4,105 5,089	Shedbark,	197 53	334 116
Principal crops (used for), Market gardens, Orchards, Other cultivated, Uncultivated; Permanent pasture,	acres acres acres acres	937 804 65 4,067	5,050 4,105 5,089 87,556	Shedbark,	197 53	334 116
Principal oreps (used for), Market gardens, Orchards, Other cultivated, Uncultivated; Uncultivated pasture, Other unimproved,	acres acres acres acres acres	934 804 65	5,00 4,105 5,089	Shellark, Walnut, Grape vines, Aggregates.	197 53 231	534 116 544
Principal crops (used for), Market gardens, Orchards, Other cultivated,  Uncultivated: Permanent pasture, Other uninproved, Unimprovable,	acres acres acres acres acres acres acres	937 8042 65 4,067 104	5,00 4,195 5,089 87,556 708	Shellark, Walnut, Grape vines,  Aggregates.  Products.	197 53 231	\$140,551
Principal creps (used for), Market gardens, Orchards, Other cultivated, Uncultivated : Permanent pasture, Other uninproved, Unimprovable, Mines, quarries, pite, etc.,	acres acres acres acres acres acres acres	937 804 65 4,067 104 49	4,195 3,089 87,556 708 252	Shellark, Walnut, Grape vines,  Aggregates.  Products.  Animal products,	197 53 231	\$140,551 10,115
Principal oreps (used for), Market gardens, Other eultivated, Uncultivated; Uncultivated permanent pasture, Other unimproved, Unimprovatele, Mines, quarries, pits, etc., Woodland;	acres acres acres acres acres acres acres acres	934 8012 65 4,067 104 49 114	560 4,185 8,389 87,556 708 252 76	She, Bark, Walnut, Grape vines,  Aggregates.  Products. Animal products, Clothing, needle-work, etc	197 53 231	\$140,551 10,115
Principal crops (used for), Market gardens, Orchards, Other cultivated, Uncultivated; Permanent pasture, Other unimproved, Unimprovable, Mines, quarries, pite, etc., Woodland; Over 20 years' growth,	acres acres acres acres acres acres acres acres	934 8015 65 4,067 104 49 112 2651	560 4,165 8,589 87,556 708 252 76	She, lark, Walnut, Grape vines,  Aggregates.  Products.  Animal products, Clothing, needle-work, etc Dairy products,	197 53 231	\$140,551 10,115 40,512
Principal crops (used for), Market gardens, Orchards, Other cultivated, Uneultivated : Permanent pasture, Other unimproved, Unimprovable, Mines, quarries, pite, etc., Woodland: Over 20 years' growth,	acres acres acres acres acres acres acres acres	934 8012 65 4,067 104 49 114	560 4,185 8,389 87,556 708 252 76	She, Bark, Wainut, Grape vines,  Aggrogates.  Products.  Animal products, Clothing, needle-work, etc. Dairy products, Food products,	197 53 231	\$140,551 10,115 40,512 2,501
Principal oreps (used for), Market gardens, Other gardens, Other cultivated, Uncultivated; Uncultivated Permanent pasture, Other unimproved, Cuimprovable, Mines, quarries, pir, etc., Woodland; Over Try and growth, Of 50 years or less,	acres acres acres acres acres acres acres acres	$ \begin{array}{c} 937 \\ 8015 \\ 65 \end{array} $ $ \begin{array}{c} 4,067 \\ 104 \\ 49 \\ 112 \\ 2651 \\ 934 \end{array} $	560 4,195 8,389 87,556 708 252 76 10,465 19,137	She, lark, Walnut, Grape vines,  Aggregates.  Products. Animal products, Clothing, needle-work, etc Dairy products, Food products, Greenhouse products, Greenhouse products,	197 53 231	\$140,551 10,115 40,512
Principal oreps (used for), Market gardens, Other gardens, Other cultivated, Uncultivated; Permanent pasture, Other unimproved, Unimprovable, Mines, quarries, pite, etc., Woodland; Ove 21 years' growth, Of 50 years or less, Buildings.	acres acres acres acres acres acres acres acres	934 8017 65 4,067 104 49 114 2651 954	\$104,064	She, bark, Walnut, Grape vines,  Aggregates.  Products.  Animal products, Clothing, needle-work, etc. Dairy products, Food products. Greenhouse products, Hodiouse and hothed products,	197 53 231	\$140,551 10,115 540,512 2,801 256
Principal creps (used for), Market gardens, Orchards, Other cultivated, Uncultivated; Uncultivated; Cher uninproved, Unimprovable, Mines, quarries, pite, etc., Woodland; Over Toy and growth, Of 50 years or less,  Buildings, Dwelling-houses,	acres acres acres acres acres acres acres acres acres acres acres acres	934 8015 65 4,067 104 49 114 2651 904	\$194,064 113,055	She, lark, Walnut, Grape vines,  Products.  Animal products, Clothing, needle,work, etc., Dairy products, Food products, Greenhouse products, Hothouse and hotbed products, Liquors and be crages, Nursery products,	197 53 231	\$140,551 10,115 5 40,512 2,301 11,400 150
Principal oreps (used for), Market gardens, Other gardens, Other cultivated, Uncultivated; Uncultivated (Permanent pasture, Other unimproved, Cuimprovable, Mines, quarries, pir, etc., Woodland; Ove (1) y ans' growth, Of 50 years or less, Baillings, Dwelling-houses, Barns,	acres acres acres acres acres acres acres acres acres	934 8012 65 4,067 104 49 132 2653 904	\$194,064 118,055 10,055 10,055 10,055 118,055 14,525	She, Bark, Walnut, Grape vines,  Aggrogatos.  Products.  Animal products, Clothing, needle-work, etc. Dairy products, Food products, Greenhouse products, Hothouse and hothed products, Liquors and by crages, Nursery products, Pordly products, Pordly products, Pordly products,	197 53 231	\$140,551 10,115 5 40,512 2,301 256 1 1,400 1,500 8,118
Principal crops (used for), Market gardens, Orchards, Other cultivated, Uneultivated   Permanent pasture, Other unimproved, Unimprovable, Mines, quarries, pite, etc., Woodland: Over Try arrs' growth, Of 50 years or less,  Barns, Carriage-houses, Barns, Carriage-houses,	acres acres acres acres acres acres acres acres acres	937 8013 65 4,067 104 49 114 2651 934 	87,556 708 252 76 10,365 19,107 8194,064 118,005 6,650	She, bark, Walnut, Grape vines,  Products.  Animal products, Clothing, needle-work, etc. Dairy products, Food products, Greenhouse products, Hothouse and hothed products, Liquors and be verages, Nursery products, Poultry products, Wood nothers, Wood nothers, Wood nothers,	197 53 231	\$140,551 10,115 5 40,812 2,301 1,400 150 8,118 3,376
Principal creps (used for), Market gardens, Orchards, Other cultivated, Uncultivated; Permanent pasture, Other unimproved, Unimprovable, Mines, quarries, pits, etc., Woodland; Ovec 219 ans growth, Of 50 years or less, Buildings, Barns, Carriage-houses, Gider mills,	acres acres acres acres acres acres acres acres acres	934 8012 65 4,067 104 49 132 2653 904	8104,064 1105 8,089 87,556 708 252 76 10,365 19,187 8194,064 113,065 54,525 6,650 255 1,050	She, bark, Walnut, Grape vines,  Products.  Animal products, Clothing, needle-work, etc. Dairy products, Food products, Greenhouse products, Hothouse and hothed products, Liquors and be verages, Nursery products, Poultry products, Wood nothers, Wood nothers, Wood nothers,	197 53 231	\$140,551 10,115 40,512 2,301 256 1 1,400 1,50 8,118 3,376
Principal creps (used for), Market gardens, Orchards, Other cultivated, Uncultivated, Uncultivated ; Permanent pasture, Other uninproved, Unimprovable, Mines, quarries, pite, etc., Woodland; Over 219 ans' growth, Of 50 years or less,  Baillings, Dwelling-houses, Barns, Carriage-houses, Gider mills, Granaries, Granaries, Granaries, Granaries, Grand saw mids.	acres acres acres acres acres acres acres acres acres acres acres acres acres acres	9 1; 801; 801; 65; 65; 65; 66; 66; 66; 66; 66; 66; 66	560 4,255 8,389 87,556 708 252 76 10,365 10,107 8104,064 113,065 54,525 6,650 255 1,050	She, bark, Walnut, Grape vines,  Products.  Animal products, Clothing, needle-work, etc. Dairy products, Food products, Greenhouse products, Hothouse and hothed products, Liquors and be verages, Nursery products, Poultry products, Wood nothers, Wood nothers, Wood nothers,	197 53 231	\$140,551 \$140,551 10,115 5 40,512 2,301 256 150 150 8,118 3,376 6 4,640
Principal oreps (used for), Market gardens, Other gardens, Other cultivated, Uncultivated, Uncultivated   Permanent pasture, Other unimproved, Cuimprovable, Mines, quarries, pir, etc., Woodland; Ove Try ans growth, Of 50 years or less, Baillings, Dwelling-houses, Barns, Curriage-houses, Cider mills, Granames, Grief and saw mirs. Hen-houses,	acres acres acres acres acres acres acres acres acres acres acres	9 14 80 15 65 4,067 104 49 114 265 12 954 2 8 8 6 90 39 3 14 3 3 15	8104,064 113,059 87,556 708 252 76 10,465 113,055 54,525 6,650 255 1,050 1,300 725	She, bark, Walnut, Grape vines,  Products.  Animal products, Clothing, needle-work, etc. Dairy products, Food products, Greenhouse products, Hothouse and hothed products, Liquors and be verages, Nursery products, Poultry products, Wood nothers, Wood nothers, Wood nothers,	197 53 231	\$140,551 10,115 40,512 2,301 256 1 1,400 1,50 8,118 3,376
Principal creps (used for), Market gardens, Orchards, Orchards, Other cultivated, Uncultivated   Permanent pasture, Other unimproved, Unimprovable, Mines, quarries, pite, etc., Woodland: Over Toy cars' growth, Of 50 years or less,  Barns, Carriage-houses, Carriage-houses, Cider mills, Granaries,	acres acres acres acres acres acres acres acres acres acres acres acres	9 14 8015 65 4,067 104 49 112 2651 2 66 90 3 3 14 3 15 9	87,556 708 87,556 708 252 76 19,137 \$194,064 113,055 54,555 6,555 1,056 1,000 1,200 1,200	She, hark, Wahut, Grape vines,  Aggregates.  Products.  Animal products, Clothing, needle-work, etc. Dairy products, Food products, Greenhouse products, Hothouse and hothed products, Liquors and be verages, Nursery products, Poultry products, Wood products, Other products, Cercals, Frails, berries, and nuts, Hay, straw, and fodder,	197 53 231	\$140,551 10,115 40,512 2,301 150 150 8,118 8,376 6 4,649 8,590 30,494 6,283
Principal oreps (used for), Market gardens, Other gardens, Other cultivated, Uncultivated, Uncultivated   Permanent pasture, Other unimproved, Chimprovable, Mines, quarries, pite, etc., Woodland; Ove 21 y ans growth, Of 50 years or less, Buildings, Dwelling-houses, Barns, Carriage-houses, Circi and saw mids, Hen-houses, Hen-houses, Hen-houses, Hen-houses, Hen-houses, Coutouldings,	acres acres acres acres acres acres acres acres acres acres acres acres acres	9 14 80 15 65 4,067 104 49 11/2 265 2 86 90 33 14 3 15 9 48	\$104,064 \$1,050 \$7,556 708 \$252 76 10,205 19,107 \$194,064 113,055 \$4,525 1,050 1,050 1,050 725 1,050 1,050 725 1,050	She, bark, Walnut, Grape vines,  Products.  Animal products, Clothing, needle-work, etc. Dairy products, Food products, Greenhouse products, Hothouse and hothed products, Liquors and be verages, Nursery products, Poultry products, Wood nothers, Wood nothers, Wood nothers,	197 53 231	\$140,551 10,115 540 40,512 2,501 150 150 8,178 3,376 4,640 8,590 30,404
Principal crops (used for), Market gardens, Other cultivated, Uncultivated, Uncultivated, Permanent pasture, Other uninproved, Cuimprovable, Mines, quarries, pite, etc., Woodland: Over 11 years growth, Of 50 years or less, Ealldings, Dwelling-houses, Barns, Carriage-houses, Gider mills, Granaries, Granaries, Granaries, Gerhouses, Gechouses, Other houses, Stechouses, Other houses, Gechouses, Other houses,	acres acres acres acres acres acres acres acres acres acres acres acres acres	9 14 80 15 65 4,067 104 49 11/2 265) 2 934 3 14 3 15 9 48 38	87,556 708 87,556 708 252 76 10,167 19,167 \$194,064 113,065 54,525 6,650 1,050 1,050 1,050 1,050 1,050 1,050 2,550 1,050 1,050 2,550 1,050 2,550 1,050	She, hark, Walnut, Grape vines,  Products.  Animal products, Clothing, needle-work, etc. Dairy products, Frood products, Gree nhouse products, Hothouse and hothed products, Linnors and be verages, Nursery products, Wood products, Other products, Other products, Fraits, berries, and nuts, Hay, straw, and fodder, Ments and game, Vegetables,	197 58 231	\$140,551 10,115 5 40,812 2,301 1 256 1 1,400 8,188 8,188 6 4,040 8,590 30,494 6,283 15,694
Principal oreps (used for), Market gardens, Dither gardens, Dither cultivated, Uncultivated, Uneultivated ( Permanent pasture, Other unimproved, Unimprovated, Mines, quarries, pite, etc., Woodland: Ove (1) y and growth, Of (5) years or less, Barles, Carriage-houses, Barns, Carriage-houses, Granames, Granames, Granames, Granames, Hen-houses, Lec-houses, Outbuildings, Sheds, Shoos,	acres acres acres acres acres acres acres acres acres acres acres acres acres	9 14 80 15 65 4,067 104 49 11/2 265 2 86 90 33 14 3 15 9 48	810 4,105 8,350 87,556 708 252 76 10,365 19,107 8104,064 113,055 6,650 725 1,050 1,500 725 5,000 2,225 3,079 3,079	She, hark, Walnut, Grape vines,  Products.  Animal products, Clothing, needle-work, etc Dairy products, Food products, Greenhouse products, Hodionse and hotbed products, Liquors and be verages, Nursery products, Porliry products, Wood products, Other products, Other products, Fruits, herries, and nuts, Hay, straw, and fodder. Meats and game,	197 58 231	\$140,551 10,115 40,512 2,301 150 150 8,118 8,376 6 4,640 8,590 30,404 6,283
Principal oreps (used for), Market gardens, Other gardens, Other cultivated, Uncultivated, Uncultivated   Permanent pasture, Other unimproved, Chimprovable, Mines, quarries, pite, etc., Woodland; Ove 21 y ans growth, Of 50 years or less, Buildings, Dwelling-houses, Barns, Carriage-houses, Circi and saw mids, Hen-houses, Hen-houses, Hen-houses, Hen-houses, Hen-houses, Coutouldings,	acres acres acres acres acres acres acres acres acres acres acres acres acres	9 14 8015 65 4,067 104 49 11/2 2657 3 90 3 114 3 15 9 48 3 3 29	87,556 708 87,556 708 252 76 10,167 19,167 \$194,064 113,065 54,525 6,650 1,050 1,050 1,050 1,050 1,050 1,050 2,550 1,050 1,050 2,550 1,050 2,550 1,050	She, hark, Walnut, Grape vines,  Aggregates.  Products.  Animal products, Clothing, needle-work, etc. Dairy products, Food products, Food products, Hothouse and hotbed products, Liquors and be verages, Nursery products, Poultry products, Wood products, Other products, Other products, Fraits, berries, and nuts, Hay, straw, and fodder, Ments and game, Vegetables,	197 58 231	\$140,551 10,115 5 40,812 2,301 150 8,118 3,376 6 4,040 8,590 30,404 6,283 15,094 \$538,683 252,683
Principal crops (used for), Market gardens, Other gardens, Other cultivated, Uncultivated, Uncultivated   Permanent pasture, Other unimproved, Cuimprovable, Mines, quarries, pite, etc., Woodland; Over Try ars' growth, Of 50 years or less, Buildings, Barns, Carriage-houses, Bider mills, Grandenses, Gider mills, Grandenses, Grief and saw mids, Hendhouses, Lec-houses, Outbrilldings, Shops, Other buildings,	acres acres acres acres acres acres acres acres acres acres acres acres acres acres	9 14 80 15 65 4,067 104 49 114 49 114 265 2 954 2 954 2 95 4 8 38 29 -	8104,064 10,055 10,056 10,167	She, hark, Wahut, Grape vines,   Aggregates.  Products.  Animal products, Clothing, needle-work, etc. Dairy products, Frood products, Greenhouse products, Hodionse and hotbed products, Hodionse and hotbed products, Hodionse and hotbed products, Ciquors and be verages, Nursery products, Other products, Other products, Other products, Fraits, berries, and nuts, Hay, straw, and fodder, Meats and game, Vegetables,  Property. Land, Buildings,	197 58 231	\$140,551 10,115 540,812 2,301 10,115 5 40,812 2,301 150 8,118 8,138 8,138 6,4,040 8,590 30,404 6,283 15,094 \$528,083 252,683
Principal crops (used for), Market gardens, Orther gardens, Orther cultivated, Uneultivated; Permanent pasture, Other unimproved, Unimprovable, Mines, quarries, pite, etc., Woodland; Ove Try ars' growth, Of 50 years or less, Barns, Carriage-houses, Barns, Grief and saw mids, Hen-houses, Grief and saw mids, Hen-houses, Carriage-houses, Outbuildings, Shops, Other buildings,	acres acres	9 14 8015 65 4,067 104 49 11/2 2657 3 90 3 114 3 15 9 48 3 3 29	\$1,055 \$1,050 \$7,556 \$1,050 \$19,107 \$194,064 \$113,055 \$4,555 \$4,555 \$1,050 \$1,0	She, hark, Walnut, Grape vines,  Products.  Animal products, Clothing, needle-work, etc Dairy products, Food products, Hodionse and hotbed products, Hodionse and hotbed products, Liquors and ho verages, Nursery products, Porliry products, Other products, Other products, Other products, Fruits, herries, and nuts, Hay, straw, and fodder, Meats and game, Vegetables,  Property. Land, Buildings, Machines, implements, etc.,	197 58 231	\$140,551 10,115 40,512 2,301 150 150 8,118 3,376 4,404 6,283 15,094 \$538,683 252,683 191,094 21,195
Principal oreps (used for), Market gardens, Other gardens, Other cultivated, Uncultivated, Uneultivated, Permanent pasture, Other uninproved, Cuimprovable, Mines, quarries, pite, etc., Woodland; Over Try ars' growth, Of 50 years or less, Buildings, Burns, Carriage-houses, Bider mills, Grandenses, Gider mills, Grandenses, Grief and saw mid- Hen-houses, Lec-houses, Outbriddings, Shops, Other buildings,	acres acres acres acres acres acres acres acres acres acres acres acres acres acres acres acres acres acres	9 14 80 15 65 4,067 104 49 114 49 114 265 2 954 2 954 2 95 4 8 38 29 -	8104,064 10,055 10,056 10,167	She, hark, Wahut, Grape vines,   Aggregates.  Products.  Animal products, Clothing, needle-work, etc. Dairy products, Frood products, Greenhouse products, Hodionse and hotbed products, Hodionse and hotbed products, Hodionse and hotbed products, Wood products, Other products, Other products, Other products, Fraits, berries, and nuts, Hay, straw, and fodder, Meats and game, Vegetables,  Property. Land, Buildings,	197 58 231	\$140,551 10,115 540,512 2,301 10,115 5 40,512 2,301 150 150 8,118 8,118 8,136 6,283 15,694 \$538,683 252,683 191,064

COUNTY OF ESSEX. TOWN OF WENHAM.

PRODUCTS AND PROPERTY.	Quantity	Value	PRODUCTS AND PROPERTY.	Quantity	V., 5,6
Products.			Fruits, Berries, and Nats - C	on.	
And rat Products.		\$6,050	Hucklebe ries, qt		\$1
		5,974	Melons, bu	294	31.5
Mature, cords Wood, Saxony	122	28	. Proms	. 11.	214
Wool: other than thermo			Quinces bu		
or Saxony, lbs.	180	48	Quinces, bu Raspherries, qts Strawberries, qts		4.5
$C^{*}\mathcal{A}^{*}\cap \mathcal{A}^{*}$ , $N_{i}: U = 0$ , $i$		\$219	settis octives,		
Quilts sale).	23	60.4	Hay, S. av, and Fod her.		520.004
Shoes (including "work pairs	1		- 11ay, c' - ver tor	19 2	5.1
on'' pairs	1,200	189			12,2.7
Latin, Prod. S.	ì	\$21,455	meadow to:		2,045 1 2,08
	1,316	416	salt to	is 1550	135.6
Butter (sale),	2,905	710	not classific ' to:		N3 167
Cream, gals.	212	504	Straw tor Fodder, borley	18 13	17.7
Milk, gals.	125,085	19,825	corn tor	is 5071,	1.71.6
Fond Products.		\$2,149	diy . tor		7.7
Canned fruit (use), lbs.	934		rve tor		7.5
Catamord Inter (use),	4	1	rye tor Beets for stock bu	1,750	510
Cutsup (use),	18	1	Turnips for stock, but	.   430	16
lee, tons Pickles sale), bbls.	2,000	2,000	Meats and Game.		\$2,055
	445	75		5,65	200
(use), gals.	20		Beef,	27.5	1,526
	ì		Veal,	2,032	150
Hothwase and Hothed Products.		\$66	Tr. delite		7.1
Cabbage plants,	3,000	63 -	Tegetables.		\$10,617
Tomato piants,	125	3	Asparagus, b'i Beans, bu		1.4
L' pors and Bererages.		8754	string and shel' bu	175	178
Cider sale) gals.	4,100	197	Beets, table bu	. 456	175
Cider (sale), gals. (use), gals.	5,008		Cabbage, he   Carrots, bu		2,150
Cider, boiled (usc), gals.	2	1	Can blower, he		30
Nursery Products.		\$620	Can.idower, he Celeny, b'i		160
Trees, fruit	140	62)	Corn. green bu Cucumbers, bu		4:3
Trees, ituit	1.40			4,500	12
Poultry Products.		\$5,875	Dandelions, bu		50
Eggs, doz. Feathers, lbs. Manure, hen and bird lu.	28,452	4,470	Onions, bu Parsnips, bu		19
Feathers,	10	1 414		.   `	3
Poultry, dressed ; chickens, lbs.	4,8.7		li cere co		25.3
Poultry, dressed, goese, . Ibs.	50	12	Potatoes, bu Pumpkins,		5,144
Poultry, dressed : other than lbs.			Rhylarb, lb-		-2
chickens, geese, and tur- keys, Ibs.	24	5	Samashes,		244
			Tomatoes bu Turnips, table bu		116 313
Wood Products.		\$2,455	Not classified,	: 1	235
Ashes use), bu.	2.70	110			
Fence tails (sale),	1115	1 486	Property.		
use), cords	5.75	1,770	Property.		
Lumber (sale), M it.	1		Land. ac	гев 4,750	\$191,382
Posts, fence (sale)	\$40 50	13	Cultivated:		
(use,	87	26	Hay used for', ac Principal crops (used for), ac	res 1,070 <sup>1</sup> 4 res 549	1 74,050 2×,025
Railroad sleepers,	17	8	Market g.,, dens ac	res Du	2,480
Cerest's.		\$3,837	Nurseries, ac O chards, ac	tes 3	0.70
	5,566	0,505	Other cu'tivated, ac	res 221; res 2055	
Corn, Indian bu.	1	5	i Other en uvated, ac	200 2	1 ,,,,,
Oats, bu.	-111	109	Uncultivated:		10 103
Rye, bu.	203 19	146	Permatient pasture, ac Other untimproved, ac	res 1,730 res 73	40,490 1,710
Wheat, . , bu.	13	12	Primper varies ac:	ses 15	250
Fruits, Berries, and Nuts.		\$4,745	Mines, quarries, pits, etc., ac		50
Apples, bu.	7,797	2,561	Woodland:		
Barberries, bu.	-	1	Woodland:   Over 50 years' growth, ae		11.0-7
Blackberries, qts. Blueberries, qts.	3,769	344	Of 50 years or less, ac	res   8501,	16,515
Cherries, bu.	4	8	Buildings.		£192,190
Citron,	200	0	Dwelling-houses,	. 80	91,150
Crab-apples, bu. Cranberries, bbls.	196	793	Barns,	. 87	86,800
	226	07	Carriage-houses,	. 45	6,855
Currants, qts.		60	Granaties.	. 12	1,040
Grapes,	54 530	16	Outbuildings,	. 23	1,415

COUNTY OF ESSEX. TOWN OF WENHAM - Concluded.

PRODUCTS AND PROPERTY.	Quantity	Value	PRODUCTS AND PROPERTY.	Quantity	Value
Buildings - Con.			Fruit Trees and Vines - Con.	İ	
Sheds	28	\$2,780	Chestnut,	7	\$10
Shops,	12	1.350	Crab-apple,	12	38
Other buildings,	1~	800	Mulberry,	2	6
g-,-			Peach,	85	238
Machines, Implements, etc.		\$17,009	l'ear,	901	2,062
Carts, wagons, harnesses, etc.,	_	12,511	Plum,	54	66
Cultivators,	70	848	Quince	67	53
Feed cutters,	12	58	Shellbark,	6	20
larrows,	61	458	Walnut,	100	192
Hay cutters,	25	142	Grape vines,	100	192
lay tedders,	3	108			
Iorse hoes,	11	129			
forse rakes,	28	463	Aggregates.		i
mplements,		677			*** ***
Mowing machines,	34 120	1,175 721	Products.		\$81,861
ced sowers.	120	19	Animal products,		6,050
Other machines.	3	200	Clothing, needle-work, etc.,		249
yeller machines,	_	-00	Dairy products,		21,455
Domestic Animals, etc.		\$30,259	Food pro lucts,		2,149
	6	210	Hothouse and hothed products,		66 784
Bulls,	84	344	Liquors and beverages,		620
larves,	26	544	Poultry products,		5.875
leifers,	52	1.300	Wood products,		2,455
Iens and chickens,	4,195	2,595	Cercals,		3,537
logs,	73	941	Frints, berries, and nuts,		4.745
Iorses,	114	10,405	Hay, straw, and fodder,		20,604
dilch cows,	274	11,415	Meats and game,		2,355
)xen,	21	I,580	Vegetables,		10,617
igs,	41	142			1
Other animals,	-	783	Property.		\$444,631
n ::	1	N10 W0-	Land,		191,382
Fruit Trees and Vines.		\$13,791			192,190
Apple,	4,451	11,073	Machines, implements, etc.,		17,009
Sutternut,	, 2	1	Domestic animals, etc.,		30,259
Cherry,	11	23	Fruit trees and vines,		13,791

#### COUNTY OF ESSEX. TOWN OF WEST NEWBURY.

3 6	\$16,708	Flowers, leaves, and vines, cut. Plants, flowering and other.	_	
		Frants, nowering and other .	-	195 910
10 159	1 6 9 41	Hothouse and Hothed Products. Cabbage plants,	1,000 21	\$15 10 5
212	41	Liquors and Beverages. Cider (sale), gals. (use), gals.	17,758 5,301	\$2,359 1,646 593
	\$4,286	Wine (sale), gals.	18	2 46 72
5,500 5 18,826	1,450 10 2,826	Nursery Products. Shrubs, Trees, fruit	5,100 5,450	\$10,790 510 7,500
	\$41,611	Vines,	5,000	2,530 250
15,695 10,426 2,025 100 555 273,874	4,257 2,705 405 20 265 33,959	Poultry Products.  Eggs, doz. Feathers, lbs. Manure, hen and bird . bu. Poultry, dressed : chickens, lbs. Poultry, dressed : checkens, lbs. Poultry, dressed : urrkeys, . lbs. Poultry, dressed : other than	28,494 300 1,479 9,124 138 120	\$8,531 6,187 37 432 1,699 33 22
2,186	\$961 417	chickens, geese, and tur- keys, lbs.	629	121
36 400 35	16 35 100	Wood Products. Ashes (use), bu.	190	\$1,561 47
16 11/2 1,681	24 7 299	Firewood (sale), cords (use), cords Lumber (sale), M ft.	82 282 27	420 814 270 10
	2,620 212 5,500 5 18,826 	2,620	2,620	2,620

COUNTY OF ESSEX. TOWN OF WEST NEWBURY -- Continued.

PRODUCTS AND PROPERTY.	Quantity	Value	PRODUCTS AND PROPERTY.	Quantity	Value
Other Products.		\$184	Vegetables - Con.		
Roots and herbs, medicinal		1.17	Squashes, lbs.	12,255	\$232
and aromatic	-	147	Tomatoes, bu. Turnips, table bu.	620	96 375
tlower bbs	8	10	Not classified,		385
Soft soap (use),	5	27	Proporty		
Cereuls.		\$6,550	Property.		
Barley, bu.	570	633	Cultivated:	7,846	\$514,632
Buckwheat, bu. Corn, Indian bu.	8,083	5,162	Hay (used for), acres	2,5703	104,509
pop bu. Oats, bu.	19	14	Principal crops (used for), acres	511 17	82,657
Oats, bu.	1,134 308	498 231	Market gardens, acres	12%	1.21:
Wheat, bn.	7	7	Nurseries, acres Orchards, acres Other cultivated, . acres	4.1	3,093
			Other cultivated, acres	41.54	2,940
Fruits, Berries, and Nuts.		\$21,901	Uncultivated:		
Apples, bu. Barberries, bu.	31,125	9,558	Permanent pasture, acres Other unimproved, acres	4,155 220%	128,109
137 11 1	780	101	Other unimproved, acres Unimprovable, acres	51%	4,217 79:
Blueberries, qts.	425	28			
Cherries, bu.	3 3 1√2	3 6	Woodland: Over 30 years' growth, . acres	185	6,594
Chestnuts, bu.	11/2	9	Of 30 years or less, acres	249%	5,95
Blackberries, qts. Blueberries, qts. Butternuts, bu. Cherries, bu. Citron. bs. Citron. bs. Crab-apples, bu. Crab-apples, bbl. Cranbarries, bbls. Go scherries, qts. Grapes, bu. Brackberries, gts. Grapes, bl. Brackberries	550 7	11 8	Buildings.	1.	\$270,029
Tranberries, bbls.	3001/3	1,085	Dwelling-houses,	166	171,88
Consolveries	464 116	41 11	Barns.	179	74.833
Grapes,	513	341	Carriage houses,	57 3	7,626 356
FT 111 *	1,700	80	Cider mills, Granaries, Greenhouses, Hen-houses, Outbuildings, Sheds, Stables, Other buildings	65	3,89
Huckleberries, qts.	22 310	11 22	Greenhouses,	6 4	1,55
Peaches, bu.	5	10	Outbuildings,	105	5,16
Pears, bu. Plums bu.	801 25	1,116 67	Sheds,	28	1.62
Quinces, bu.	8	22	Shops,	34 5	4,14; 2,40
Raspberries, qts. Shellbarks, bu.	3,069 42	380 89	Other buildings,	-	35
Huckteberries, qts. Medons, Peaches, bu. Pears, bu. Plums, bu. Quinces, bu. Raspherries, qts. Shellbarks, bu. Strawberries, qts. Thimbleberries, qts.	78,943	8,896	Machines, Implements, etc.	1	digo 40:
Thimbleberries, qts.	35	5			\$30,08
Harris Marian and Francisco		A1" 000	Carts, wagous, harnesses, etc., Cultivators,	114	51
Hay, Straw, and Fodder.		\$45,686	Feed cutters,	20	9.
Hay, clover tons English tons	2,000	353 34,240	Harrows,	126 39	Su:
meadow tons	47037	4,879	Hay cutters, Hay tedders, Horse hoes,	5	14
millet tons not classified, tons	211 <sub>2</sub> 641 <sub>2</sub>	339 727	Horse hoes,	17 81	1.39 1.39
Straw, tons	60	796	Implements,	-	1.88
Fodder, barley tons	35 <sup>1</sup> <sub>4</sub> 163 <sup>1</sup> <sub>4</sub>	527	Mowing machines,	70 209	2,16 1,23
dry tons	68	1,275 599	Plows,	20	14
oat tons	9814	1,006	Other machines,	-	588
Beets (for stock), bu.	$\frac{20^{4} \text{i}}{893}$	258 258	Domestic Animals, etc.		\$62,27
Straw,	1,496	429	Bees (swarms of),	22	13:
Meats and Game.		\$8,276	Bulls,	4.5	1,12
Beef, lbs.	26,674	1,983	Calves,	176 15	1,47 94
Mutton, lbs.	230	3.5	Dogs,	29	220
Pork, !bs. Veal, !bs.	56,439 26,662	3,264 3,044	Ducks,	59 17	5: 0:
,			Gumea fowls,	16	
Vegetables.	1	\$13,460	Heifers,	149 7,900	2,550 4,31
Asparagus, b'neh	s 1,839	180	Hogs,	177	2,79
Beans, bu.  string and shell . bu.  Beets, table	405	619 49	llorses,	312	19,19
0.11	115	67	Lambs,	35 660	23,65
Cabbage, heads Carrots, bu.	29,210 1,237	1,413 453	Oxen,	67	4,54
Cauliflower, beads	24	2	Pigeons,	124 178	62
Corn, green bu. l	175 30	91 31	Sheep: other than merlno or	i	
1	1,400	5	Saxony,	81	34
Onions, bu.	3,040	2,885	Steers	9	11
Parsnips, bu. Pease, bu.	81	42 33			
green bu.	74	91	Fruit Trees and Vines.		\$38,20
Peppers, bu. Potatoes, bu.	12,152	6,232	Apple,	15,427 12	34,58
Pumpkins,	5,900	28	Cherry,	28	6
	4,850	140	Chestnut,	56	63

County of Essex. Town of West Newbury - Concluded.

PRODUCTS AN	D Propi	ERTY		Quantity	Value	PRODUCTS AND PROPERTY. Quant	ty Value
Hickory, Mulberry Peach, Pear,				5 2 1 848 1,253 87	\$7 10 2 110 2,253	Nursery products,	. 10,790
Plem. Quince, Shellbark, Walnut, Grape vines,	:	:		52 131 24 568	121 72 158 71 646	Poultry products,   Wood products,   Other products,   Cereals,   Fruits, berries, and nuts,   Hay, straw, and fodder,   Meats and game,	. 8,551 1,561 184 6,550 21,901 45,686 8,276
Aş	grege	tes	١.			Vegetables,	13,460
	Product	8.			\$183,984	Property.	\$718,220
Animal products, Clothing, needlest Dairy products, Food products, Greenhouse products	vork, etc	e., .	:		16,708 4,286 41,611 961 1,105	Land, Buildings, Machines, implements, etc., Domestic animals, etc., Fruit trees and vines,	314,602 273,028 30,085 62,271 38,204

#### COUNTY OF FRANKLIN. TOWN OF ASHFIELD.

Products.		}	Liquors and Beverages - Con.		
Animal Products.		\$16,533	Cider, boiled (sale), gals. (use), gals.	54 1115	\$40 11
Beeswax (sale), lbs.	8	2	Wine (use), (use), gals.	5	5
(use), lbs.	6 2	2 3			
Candles (sale), lbs.	47	6	Poultry Products.		\$5,1±4
Hides,	130	15 34	Eggs, doz. Manure, hen and bird . bu.	17,117 1,243	3,430 456
Honey, lbs.	1,150	215	Poultry, dressed : chickens, lbs.	6,349	1,001
Manure, cords	13,491	15,341	Poultry, dressed : turkeys, . lbs.	1,612	257
Wool, merino lbs. Wool: other than merino	2,298	439			440.00
or Sazony, lbs.	2,410	476	Wood Products.		\$19,885
			Ashes (sale), bu. (use), bu.	25 2,405	1,048
Clothing, Needle-work, etc.		\$284	Bark cords	83	296
Carpeting, rag (sale), yds.	460	230	Fence rails (use), cords	100 566	2.291
Mittens (sale), pairs Shirts (sale),	21 4	10	(use), cords	1,812	8.214
Skirts (sale),	4	10	Lumber (sale), Mft.	6761/2 130	6,208
Socks (sale), pairs Stockings (sale), pairs	35 6	23 3	(use), M ft.	620	1,467 $32$
Yarn (sale), lbs.	5	5	(usc)	130	13
			Railroad sleepers,	250 40½	112 244
Dairy Products.		\$93,122	and the purpy,	1	
Butter (sale), lbs.	143,941	36,866	Wooden Goods.		\$205
(use), lbs. Cheese (use), lbs.	24,642	6,278	Axe handles (sale),	50	20
Milk, gals.	70 468,027	49,970	Basket rims (sale), Ox-yokes (use),	4,700	179 6
			Ox-youes (use),	1	
Food Products.		\$4,765	Other Products.		\$446
Canned fruit (sale), lbs.	15	2	Soft soap (sale), bbls.	212	9 207
(use), lbs. Dried fruit (sale), lbs.	1,525 1,675	212	Tobacco, bbls.	2,000	200
(use), lbs.	290	8			* 4 0 20
Ice, tons Maple molasses (sale`, . gals.	405 884	311 641	Cereals.		\$4,923
(use), gals.	809	433	Barley, bn. Buckwheat, bu.	454 30	$\frac{340}{22}$
Maple sugar (sale), lbs. (use), lbs.	13,779 18,540	1,304 1,674	Corn, Indian bu.	6,661	3,816
Pickles (use), bbls.	1	2	Pop bu.	19 881	19 379
Vinegar (sale), gals. (use), gals.	293 303	35 42	Rye, bu.	36112	347
(use), gals.	303	42			
Hothouse and Hothed Products.		\$75	Fruits, Berries, and Nuts.		\$8,364
Tomato plants,	2,000	75	Apples, bu. Blackberries, qts.	38,917 150	7,431 9
Tomato plants,	2,000	19	Blackberries, qts. Blueberries, qts.	400	33
Liquors and Beverages.	1	\$814	Butternuts, bu.	262	91
Cider (sale), gals.	6,793	314	Cherries, bu. Crab-apples, bu.	26	5 18
(use), gals.	12,437	444	Cranberries, bbls.	12	74

COUNTY OF FRANKLIN. TOWN OF ASHFIELD - Concluded.

PRODUCTS AND PROPERTY	Quantity	Value	PRODUCTS AND PROPERTY.	Quantity	Vario
Fruits, Berries, and Na's-	Con.		Matchine: Implements, etc.		\$000,013K
	u. ( 45½		Carts, wagons, harnesses, etc.,	-	20,14
	hs. ( 150	205	Cultivators,	105	411
Pears, b	11. 2237	49	Harrovs.	103	. 1_6
Outness, b	n 1 1 1 1 1 1 1 1 1 1 1 1 1 1 1 1 1 1 1	170	Hay cutters	115	727
Shellbark, b		0.1	Harrows,	21	61.4
Strawberries, q	ts. 2,048	201	Horse powers,	3 9	200
Harris Street and Early		355 COT	Horse rakes, Implements,	53	1,240
Hoy, Strave, and Fodder	_	\$55,621	(Implements,	-	2,3,10
	ons 5 ons 2,9631,		Mowing machines,	118	0,025 8.04
nieadow t		2,555	Seed FOWERS,	3	35
millet t		40	Other machines	~	345
not classified, t	ons 4721; ons 43	5,169 871			
Straw, t Fodder, barley	ons 9:.		Domestic Animals, etc.		\$50,000
eorn t	ons 152	1,167	Bees (swarms of),	61	248
dry t	ons 175	1.055 2,012	Hulls	33	9.0
ent t	ons 1744 ons 475	407	Calves,	394	2.189
rye t Beets (for stock) b	100	23	Coits	22 49	1,5-65
Turnips (for stock), b	011. 220	27	Ducks	31	16
		,	Ducks,	315	4,71E
Meats and Game.		\$13,857	Here and chickens	4.290	1,017
Beef,	ba. 55,899	3.844	Hogs,	362 212	21,000
Mutton, Pork,	bs. 1,615 bs. 141,565	8,997	Lamites,	403	1,299
Pork,	bs. 9,218	710	Milch cows,	872	\$4,679
Game, wild 1		213	Piers.	34 484	2,550 1,756
			Oxen,	257	8.1
Vegetubles.		\$7,856	Sheep: other than merino or		
Beans,		50	Saxony,	495 83	1,745 2,658
string and shell . 1 Beets, table		1 3	Steers	52	58
Cabbage,		21	Other unimals,	-	12
Carrots, 1	etc. 153	57		i	
Corn, green	ш. 2	2	Fruit Trees and Vines.		\$20,609
Cucumbers, t Onious,	ou. 4	16	Apple,	1,168	20,091
Polytons	or. 10.252	4,503	Batternut,	3335	1.1
Pumpkins, I Squashes	bs. \$2,130	165	Cherry,	107	123
Squashes	bs. 3,000 511. 5	53	Chestiant	112 50	30 52
Turnips, table	n. 399	129	Hickory,	1	1
Not classified,	. –	2,842	Mulberry,	1	1
			Peach, Pear,	7×4 6:00	3.221
Property.			Plum,	211	1 2 7
			Quince	662	2-7 707
	teres 24,8031.	\$251,152	Shellbark,	8	18 510
Cultivated:			Cirajo vines,	GUG	910
Hay cused for		92,664 13,665			·
Orchards,		4 15			
			Aggregatos.		
Uncultivated:			Products.		\$201,894
Permanent pasture,	ieres 13,4151 <sub>3</sub>	86,711 814			16,533
Other unimproved, : Unimprovable, :	ieres 554	352	Clothing, needle-work, etc.,		1.81
			Dairy products,		93,122
Woodland:			Animal products, Clothing, needle-work, etc., Dairy products, Food products, Hothouse and hothed products.		4.7 5
Over . ) years' growth :	ures 3,900	39,312	Liquors and beverages,		514
Of 50 years or less,	ures 2,445	15,446	Hothouse and hothed products, Liquors and beverages, Postrey products.		5,141
	acres 113	1,250	Wood products, Wooden goeds, Other products, Cereals		19,855
			Other products,		446
Baildi		\$221,691	Cereals		4.923
Dwelling-houses,	. 230	127,425	Cercals, Frants, berries, and nuts. Frants, berries, and folder, Hay, straw, and fodder, Meats and game, Vogetaties.		5,064 55,001
Barus	. 279	80,557	Meats and game.		13,857
Carriage Louses	. 12	1,320 310	Vegetables		
Granaries,	. 5	4.625			
Hen-houses,	. 1	559	Property.		\$610,773
ICC-HOUSES	. 11	1.382	, ,		251,152
		240			224,691
Outbuildings,	. 78	1 41.4.11			
Sheds,	. 78 22	2,565	Machines, implements, etc., .		100,028
Outbuildings, Sheds, Shops, Sugar-houses, Other buildings,			Machines, implements, etc., bomestic animals, etc., bruit trees and vines,		50,028 80,063 20,639

COUNTY OF FRANKLIN. TOWN OF BERNARDSTON.

PRODUCTS AND PROPERTY.	Quantity	Value	PRODUCTS AND PROPERTY.	Quantity	Value
Products.			Wooden Goods.		\$35
Animal Products.		\$11,198	Aze handles (use),	6	2
Beeswax (sale), lbs.	5	2	Hoops (sale), pairs	12 2	1 2
Calf skins,	1	1	Mop sticks (sale), pars	24	30
Candles (sale), lbs. (use), lbs.	20 50S	£ 52	Last series (essey)		
Hides.	23	96	Other Products.		\$935
Honey, 1bs.	320	67	Hops, lbs.	1,054	816
Manure, cords	2,458 15	10,523 9	Linimeut (use), bot's	6	2
Pelts, Wool, merino lbs.	32	7	Soft soap (use), bbls.	241/2	117
Wool, Saxony lbs.	80	20			
Wool: other than merino	1 000	440	Cereuls.		\$9,455
or Saxony, lbs.	1,833	419	Buckwheat, bu.	35	26
17 17 17 17 18 14 14 14 14 14 14 14 14 14 14 14 14 14		40.00	Corn, Indian bu.	11,772 85	7,077 $43$
Clothing, Needle-work, etc.		\$366		3,476	1,513
Carpeting. rag (sale), . yds. Clothing (including "work	50	30	Oats, bu. Rye, bu.	1,243	796
Clothing (mending " work	_	275		ŀ	
on"), Gloves (sale), Hats including "work on"), Stockings (sale), pairs	2	1	Fruits, Berries, and Nuts.		\$4,298
Hats including "work on"),	380	39	Apples, bu.	23,121	3,511
Stockings (sale), pairs	37	21	Blackberries, qts.	153	13
			Blueberries, qts. Butternuts, bu.	694 163	53 70
Dairy Products.	1.	\$30,555	Cherries, bu.	1 1	2
Butter (sale), lbs.	45,899	10,572	Chestnuts, bu.	2312	70
(use), lbs. Cheese (use), lbs.	14,186 30	3,191 3	Citron,	400 20	17
Cheese (use), lbs. Cream, gals.	6712	67	Butternuts, bu. Cherrices, bu. Chestnuts, bu. Chestnuts, bu. Cirab-apples, bu. Crab-apples, bu. Cranberries, bbls. Grapes, bu. Huckleberries, qts. Melons, Pears, bu. Plums, Raspberries, qts.	123	11
Milk, gals.	173,507	16,722	Currants, qts.	185	17
			Grapes, bu.	38	40
Food Products.		\$2,095	Hinckleberries, qts.	453 105	41 11
Canned fruit (use), lbs.	3,012	302	Pears, bu.	152	135
Dried fruit (sale), lbs.	25	2	Piums, bu.	17	38
(use), lbs.	463 24	32 5		694 22	73 30
Horse radish, grated (use), bot's Ice. tons	278	339	Shelibarks, bu. Strawberries, qts.	1,312	162
Maple molasses (sale), gals.	416	372	Strawnerries, quar	1,012	
(use), gals.	148	133	Hay, Straw, and Fodder.		\$39,886
Maple sugar (sale), lbs. (use), lbs.	3,790 2,935	332 257	Hay, clover tons	7812	926
(use), lbs. Pickles (use), bbls.	2,553	61	English tone	1,451	26,009
Vinegar (sale), gals.	246	48	meadow tous	205	2,473
(vse), gals.	1,558	212	millet tons not classified, tons	51 % 174 1 <sub>2</sub>	163 1,748
			Straw, tons	1.1.1.1	1.101
Liquors and Beverages.		\$1,153	Fodder, barley tons	1,	3
Cider (sale), gals.	13,145	608	coru tons	5555	1,461 557
(use), gals. Cider, boiled (sale), gals.	10,439 12	414	dry tons	$\frac{110^{4} \pm 527}{527}$	5,006
(use), gals.	187	87	rye tons	2312	125
Wine (use), gals.	121/2	7	Beets (for stock), bu.	90	32
			Turnips (for stock), bu.	1,259	282
Nursery Products.		\$8	36 . 4		011 CO I
Trees, fruit	20	8	Meats and Game.		\$11,694
,			Beef, lbs.	86,083 11,302	5,594 640
Poultry Products.		\$4,816	Mutton, lbs.	64,614	4,862
Egys, doz.	17,790	3,621	Veal, 10s.	9,499	587
fancy doz.	110	195	Game, wild lbs.	80	11
Manure, hen and bird . bu.	710	252			A0 100
Poultry, dressed : chickens, lbs. Poultry, dressed : geese, . lbs.	5,229 45	751 7	Vegetables.		\$8,198
Poultry, dressed: turkeys, Ibs.	310	57	Artichokes, bu.	30	8
Poultry, dressed : other than			Asparagus, b'ne Beans, bu.		
chickens, geese, and tur- keys lbs.	158	23	Beans, bu. string and shell . bu.	42	31
keys, lbs.	100	-0	Beets, table bu.	1512	9
Wood Products.		\$8,289	Cabbage, head	s 360 3612	19 19
	73	18	Carrots, bu.	1's 225	25
Ashes (sale), bu. (use), bu.	1,374	362	Corn, green bu.	174	106
Bark, eords	6	42	Cucumbers, bu.	619	395
Fence rails (use),	1,450	151	Lettuce, head	8 225 73	50
Firewood (sale), cords	1 203	843	Onions, bu. Parsnips, bu.	73	1
(use), cords Lumber, (sale),	1,230 19	3,388 517	Pease, bu.	97	102
(use), M ft.	6812	826	green bu.	2	5 500
Posts, fence (sale),	650	45	Potatoes, bu. Pumpkins, lbs.	10,802 56,100	5,529 238
(use), Railroad sleepers,	575 4,778	51 2,024	Pumpkins, lbs.	60	3
Shingles (sale), M	4,113	12	Squashes, lbs.	13,075	171
	1	i			1

# ${\bf AGRICULTURAL\ PRODUCTS\ AND\ PROPERTY-Continued}.$

County of Franklin. Town of Bernardston - Concluded.

PRODUCTS AND PROPERTY.	Quantity	Value	PRODUCTS AND PROPERTY.	Quantity	V di
Yenetables — Con.			Domestic Animals, etc. — Con.		
	26	\$13	Colts,	0.0	\$1,3
Tomatoes, bu. Turnips table bu. Not elassified,	152	35	Dogs,	1 45	210
Turnips, more ou.	1.02	1,247	Ducks	46	
Not classified,	_	1,	Guinea fowls,	200	-
			Hartens	155	2,5
Duanonte			Hericus. Hens and chickens, Hogs.	4,200	20
Property.			Hoos	164	1
Land. acres	12 6571	\$223,872	Horses,	170	15.
	10,000	,, 220, 54 A	Lambs.	177	
Cultivated:	1 000	74,050	Mileh cows.	887	14.
Hay (used for), acres	1,8281	25,531	Milch cows, Oxen,	89	2,
Principal crops (used for), acres		- 39 71.14 g	Property	12	1
Market gardens, acres	812		Pigeous,	225	
Nurseries, acres	112	S(30)	Sheep: other than merino or		
Nurseries, acres Orchards, acres Other cultivated, acres	173		Saxony,	474	1,5
Other cultivated, acres	10414	2,515	Stures	51	1,
77 11 11			Steers,	27	٨,
Uncultivated:	1	02.003	Other animals,	21	
Permaneui pasture, acres	5,9004	60,832	Other animals,	_	
Other unimproved, acres	335	2,567	Fruit Trees and Vines.		\$11.
Unimprovator, acres	150%	2,002	rran trees and vines.	1	
Mines, quarries, pits, etc., acres	2	20	Apple,	7,803	11,5
			Butternut,	117	
Woodland:			Cherry,	12	1
Over 30 years' growth, . acres	76237	15,291	Chestnut,	826	
Of 30 years or less, acres	3,826%	36,199	Crab-apple,	32	
			Hickory,	6	
Buildings.		\$206,366	Peach	52	
Dwelling-houses,	152	126,975	Popr	387	1 1
Barns,	154	61,985	Plum,	51	i
		4,390	Quince,	12	
Carriage-houses,	36	700	Snellbark,	102	
Cider mids,	4	1,490	Walnut,	2	
Granaries,	24	350	Grape vines,	209	1
Hen-houses, Ice-houses,	21	465	Grape vines,	2.0	1 .
Ice-non-e-	12	565			
Onthuildings,			A		i
Sheds,	86	5,755	Aggregates.		
Shops,	12	1,261	D - I - 1		5200
Sugar-houses,	14	635	Products.		\$132,9
Tobacco barns,	7	925	Animal products,		11.
Other buildings,	-	870	Clothing, needle-work, etc		1 ;
			Dairy readucts.		200
Machines, Implements, etc.		\$28,374	Clothing, needle-work, etc., Dairy products, Food products,		2,
Carts, wagons, harnesses, etc.,	-	20,590	Food products,		Ĩ.
Cultivators,	95	596	Nursery products,		,
Feed cutters.	40	256	Poultry products,		4.
Harrows,	98	558	Wood products		8.
Hav pettors	39	150	Wood products,		
Hay cutters,	10	207	Other products		
Horse hoes,	12	123	County County		9.
Horse rakes,	55	763	Cereals, Fruits, berries, and muts, Hay, straw, and fodder,		4,
Implements,	99	1,779	Har strong and folder		39,
Mowing machines,	69	2,226	Mosts and come		11.
	164	891			11.
Plows,		891	vegetables,		1
Seed sowers,	7	208	Property.		\$525,
Other machines,	1 -	208			
The second of the form the second	1	050 500	Land,		220.
Domestic Animals, etc.		\$52,590	Buildings,		1 2 16.
Bees (swarms of),	23	95	Machines, implements, etc.,		28.
Bulls,	25	698	Domestic animals, etc.,		52,
Calves,	170	1,559	Fruit trees and vines,		14,

#### COUNTY OF FRANKLIN. TOWN OF BUCKLAND.

Products.  Animal Products.  Calf skins, Candles (use\),   lbs. Hides,   lbs. Honey,   lbs. Manure,   cords Felts,   Wool; other than merino or Saxony,   lbs.		\$10,341 4 1 78 118 9,322 54 70 694 \$43,940	Dairy Products — Cen. Cheese (use),	200 1,270 201,004 	\$20 \$02 21,123 \$2,663 96 3 1 153 755
Butter (sale), lbs. (use), lbs.	61,071 15,578	\$43,940 15,111 3,584	Maple sugar (sale),	2(a) 8,661 3,785	268 871 343

# ${\tt AGRICULTURAL\ PRODUCTS\ AND\ PROPERTY--Continued.}$

COUNTY OF FRANKLIN. TOWN OF BUCKLAND — Continued.

PRODUCTS AND PROPERTY.	Quantity	Value	PRODUCTS AND PROPERT	Υ.	Quantity	Value
Food Products - Con.			Fruits. Berries, and Nuts.	- Con.		
Pickles (sale), bbls.	2	\$30	l'lums,	bu.	1614	\$36
(use), bbls.	$\frac{2}{141}$	4	Quinces,	bu.	147	257
Vinegar (sale), gals. $(use)$ , gals.	268	2:2 51		qte. qts.	171 1,145	19 155
Hothouse and Hothed Products.		\$15	Havi, Straw, and Foda	-		\$35,294
Cabbage plauts,	2,060	5		tons	941;	1,405
Celery plants,	500	4	English	tons	1.6771	23,615
Tomato plants,	74	6	millut	tons	12 16	$\frac{146}{255}$
Li mors and Beverages.		\$1,159*		tons	591	4,562
Cider (sale), gals.	12,304	658	Straw,	tons tons tons	2014	219 72
(use), gals.	9,148	447	corn	tons	5 1 447	1,912
ider, boiled (sale), gals. (use), gals.	14	8 46	dry	tons	26212	1,631
			OL	tons tons	127 4 20	1,04:
Nursery Products.		\$100	Beets (for stock),	bu.	130	44
Trees, fruit	100	100	Turnips (for stock),	bu.	621	93
Poultry Products.		\$3,128				\$13,297
Eggs, doz.	10,272	2,000		lbs. lbs.	51,237 20,195	3,616 4,058
damure, hen and bird . bu. 'outry, dressed:chickens, lbs.	361 5,694	141 752	Pork,	Ibs.	S1,571	4,915
Conitry, dressed : geese, . Ibs.	34	6	Veal,	Ibs.	9,493	708
		40010	Vegetables.			\$6,450
Wood Products.		\$5,846 2	Asparagus,	b'nch's	100 86	10
Ashes (sale), bu.	1,259	306	Beaus,	bu.	86	16-
Bark,	24	159	Bects, table	bu.	19 24	1:
	860 603	63	Beets, table	heads	5,475	223
(use) cords	691 1,095	3,570	Celery,	b'nch's	750 67	39
Lumber (sale), M ft.	174	595	Cucumbers,	bu. /	89	31
Fence rails (use),  Firewood (sale), cords (use), cords Lumber (sale), M ft. (use), Mst.	79 114	929	Ontony	1.77	1,000	20
Posts, fence (use),	50	14	Parstips,	bu.	3 2	j
		4.0	Onions, Parscips, Pease, green Potatoes, Pumpkins, Rhubarth, Spinach, Squashes, Tomatoes,	bu.	36 5,712	3,526
Wooden Goods.		₹93	Pumpkins,	lbs.	139,100	247
Axe handles (sale),	36 6	9.	Rhubarb,	lbs.	50	3
Ox-bows (sale), pairs	25	20	Spinach.	bu. lbs.	25,300	4 270
(use), pairs	4 2	4 6			2212	38
(use), pairs Ox-bows (sale), pairs Ox-yokes (sale), (use), (use), (use), (use), (use), (use)	3	10	Not classified,	•	-	1,751
Whipstocks (use),	13	2	Property.			
Other Froducts.		\$162	Land.	acres	11,747%	\$180,041
Seeds, garden, field, and			Cultivated:			
flower lbs.	5	2	Hay (used for)	acres	1,50334	76,217
3 Cr (1) 13.1a		5	Dulm dand anana (man ! for	0.0311	9.10	1.1 5.04
Soft soap (sale), bbls.	1 131	5 74		acres	349	
Soft soap (sale), bbls. (use), bbls. Tobacco, lbs.	13 <sup>1</sup> 2 1,000	74 80	: Market gardens,	acres	349 21 <sub>4</sub> 48	90f 990
Seft soap (sale), bbls. (use), bbls. Tobacco, lbs. Whiplashes (use),	1312	74	Principal crops (used for , Market gardens, Orchards, Other cultivated,	acres	349 21 <sub>4</sub>	990 990
Seft soap (sale), bbls.  Pobacco, bbls.  Whiplashes (use), bbls.  Cereals.	13 <sup>1</sup> 2 1,000	74 80 1 \$5,136	Market gardens, Orchards, Other cultivated, Uncluded:	acres acres	349 214 49 2634	990 990 1,125
Tobacco, (use), bbls.  Robacco, Bs.  Whiphishes (use),  Cereals.	1,000 10 104	74 80 1 \$5,136	Market gardens, Orchards, Other cultivated, Uncluded:	acres acres	349 214 48 2634 5,580 84634	50,98 50,98 4,03
Tobacco, (use), bbls. Tobacco, lbs. Whiplashes (use), Cereals.	1,000 10 10 104 30	\$5,136 \$5,2	Market gardens, Orchards, Other cultivated, Uncultivated: Permanent pasture, Other unimproved, Unimproved,	acres acres acres acres	5,590 84634	50,98; 4,00; 30
Tobacco, (use), bbls. Whiplashes (use), Bs.	13 <sup>1</sup> 2′ 1,000 10 	\$5,136 \$5,136 \$2 4,095 91	Market gardens, Orchards, Other cultivated,	acres acres acres acres	349 214 48 2634 5,580 84634	50,983 4,031 831
Tobacco, (use), bbls. Tobacco, lbs. Whiplashes (use), Cereals.	$\begin{bmatrix} 13^{1}z'\\ 1,000\\ 10 \end{bmatrix}$ $\vdots$ $\vdots$ $\vdots$ $\vdots$ $\vdots$ $\vdots$ $\vdots$ $\vdots$ $\vdots$ $\vdots$	\$5,136 \$5,136 78 \$2 4,006 91 224	Market gardens, Orchards, Other cultivated, Uncultivated: Permanent pasture, Other unimproved, Unimprovable, Mines, quarries, pits, etc., Woodland:	acres acres acres acres acres acres acres	349 214 48 26,34 5,580 84634 45972	50,988 4,033 333 140
(use), bblz. Pabacco, lbs. Whiplashes (use),	1312 1,000 10 	\$5,136 \$5,136 78 \$22 4,006 91 924 143	Market gardens, Orchards, Orther cultivated, Uncultivated: Permanent pasture, Other unimproved, Unimprovable, Mines, quarries, pits, etc., Woodland: Over 50 years' growth,	acres acres acres acres acres acres acres	349 214 48 2634 5,580 84634 45972 1,1004.	50,883 4,033 331 140
(use), bbls. Pobacco, lbs. Whiplashes (use), Cereals.  Barley, bu. Burkwheat, bu. Lorn, Indian bu. Lorn, Indian bu. Lore, bu. Lye, bu. Wheat, bu.	$\begin{bmatrix} 13^{1}z'\\ 1,000\\ 10 \end{bmatrix}$ $\vdots$ $\vdots$ $\vdots$ $\vdots$ $\vdots$ $\vdots$ $\vdots$ $\vdots$ $\vdots$ $\vdots$	\$5,136 \$5,136 \$2 4,006 91 224 143 472	Market gardens, Orchards, Orchards, Other cultivated, Uncultivated: Permanent pasture, Other unimproved, Unimprovable, Mines, quarries, pits, etc., Woodland: Over 10 years' growth, Of 30 years or less,	acres acres acres acres acres acres acres	349 214 48 26,34 5,580 84634 45972	50,933 4,033 4,033 140 15,944 15,533
(use), bbls. Tobacco, lbs. Whiplashes (use),  **Cereals.** Barley, bu. Buckwheat, bu. Corn, Indian bu. pop bu. Ryc, bu. Ryc, bu. Wheat, bu. **Fruits, Eerries, and Nats.	1312 1,000 10 	\$5,136 \$5,136 78 \$22 4,096 91 224 14:3 472 \$13,087	Market gardens, Orchards, Orchards, Other cultivated, Uncultivated: Permanent pasture, Other unimproved, Unimprovable, Mines, quarries, pits, etc., Woodland: Over 50 years' growth, Of 50 years or less, Not classified,	acres acres acres acres acres acres acres acres	349 214 48 26,34 5,580 84674 459 2 1,10014 1,4751 <sub>2</sub> 25	4,000 881 140 15.944
(use), bbls. Fobacco, Rbs. Whiplashes (use), Cereals.  Barley, bu. Breawheat, bu. Breawheat, bu. Breawheat, bu. Breawheat, bu. Breawheat, bu. Breawheat, bu. Fraits, Berries, and Nats. Apples, bu.	1312 1,000 10 10 104 30 7,052 4612 521 189 202	\$5,136 \$5,136 \$8,22 4,000 143 472 \$13,087 11,861	Market gardens, Orchards, Orchards, Other cultivated, Uncultivated: Permanent pasture, Other unimproved, Unimprovable, Mines, quarries, pits, etc., Woodland: Ot 50 years of ress,	acres acres acres acres acres acres acres acres	5,550 846°; 450°; 450°; 1,100°; 1,475°; 25	50,583 4,633 144 15,94 15,535 72 8145,97 92,56
(use), bbls. Pobacco, lbs. Whiplashes (use),  **Cereals.  Barley, bu. Buckwheat, bu. Corn, Indian bu. Oats, bu. Oats, bu. Styc, bu. Wheat, bu.  **Fruits, Berries, and Nuts.*  Apples, bu. Blackberries, qts. Batternuts, bu.	1314 1,000 10 10 104 30 7,052 4614 521 189 292 44,484 1,500 306	\$5,136 \$5,136 78 82 4,095 91 224 143 472 \$13,087 11,861 106 86	Market gardens, Orchards, Orchards, Other cultivated,  Uncultivated: Permanent pasture, Other unimproved, Unimprovable, Mines, quarries, pits, etc.,  Woodland: Over 50 years' growth, Of 50 years or less, Not classified,  Buildings. Dwelling-houses, Barns.	acres acres acres acres acres acres acres acres	5,550 846% 459% 1,100% 1,475% 25	500 600 1,12: 50,88: 4,03: 140 15,94 15,53: 720 8145,97: 92,56: 43,650
(use), bbls. Fobacco, Ros. Whiplashes (use), Cereals.  Barley, bu. Buckwheat, bu. Jorn, Indian bu. pop bu. hats, bu. Vyc, bu. Wheat, bu. Fraits, Eerries, and Nats. Apples, gts. Backberries, gts. Batkberries, bu. Herries, bu.	1334 1,000 10 104 30 7,052 464 521 189 202 44,484 1,500 806	\$5,136 \$5,136 78 \$22 4,096 91 224 143 472 \$13,087 11,861 136 56	Market gardens, Orchards, Orchards, Other cultivated, Uncultivated; Permanent pasture, Other unimproved, Unimprovable, Mines, quarries, pits, etc., Woodland: Over 50 years' growth, Of 50 years or less, Not classified, Buildings. Dwelling-houses, Barns. Carriage-houses,	acres acres acres acres acres acres acres acres acres	349 214 48 2614 5,580 84617 450 2 1 1,1004 1,4754 25	50,98, 4,03,98, 4,03,140 15,94,15,53; 72,56,45,95; 92,56,45,56; 2,18;
(use), bbls. Pobacco, lbs. Whiplashes (use),  Cereals. Barley, bu. Buckwheat, bu. Dorn, Indian bu. Pop bu. Nye, bu. Wheat, bu. Fruits, Berries, and Nats. Apples, bu. Blackberries, qts. Internuts, bu. Therries, bu. Therries, bu.	1314 1,000 10 10 104 30 7,052 4614 521 189 292 44,484 1,500 306	74 80 1 \$5,136 78 22 4,000 91 224 143 472 \$13,087 11,661 130 66 24 14	Market gardens, Orchards, Orchards, Other cultivated,  Uncultivated: Permanent pasture, Other unimproved, Unimprovable, Mines, quarries, pits, etc.,  Woodland: Over 50 years' growth, Of 50 years or less, Not classified,  Baildings. Dwelling-houses, Barns, Carriago-houses, Cader mills, Granaries,	acres acres acres acres acres acres acres acres acres	\$\begin{array}{c} 349 \\ 244 \\ 48 \\ 265 \\ 4\\ \\ 265 \\ \\ \\ \\ \\ \\ \\ \\ \\ \\ \\ \\ \\	500 900 1,12 50,88 4,03 33 144 15,93 72( 8145,97 92,56 45,65( 2,18) 96 40,64 40,65(
(use), bbls. Tobacco, lbs. Whiplashes (use),  Cereals. Barley, bu. Buckwheat, bu. Corn, Indian bu. Pop bu. Buck, bu. Bye, bu. Bye, bu. Bye, bu. Bye, bu. Blackberries, and Nats. Apples, bu. Blackberries, qts. Butternuts, bu. Cherines, bu.	1334 1,000 10 104 30 7,052 4632 521 189 202 44,484 1,500 806 8	74 80 1 \$5,136 78 82 4,096 91 1224 143 472 \$13,087 11,861 126 86 24 4	Market gardens, Orchards, Orchards, Other cultivated, Uncultivated: Permanent pasture, Other unimproved, Unimprovable, Mines, quarries, pits, etc., Woodland: Over 50 years' growth, Of 50 years or less, Not classified, Baildings. Dwelling-houses, Barns, Carriage-houses, Clider mills, Granaries, Hen-houses,	acres acres acres acres acres acres acres acres acres acres	349 244 48 2674 5,580 84674 450-2 1,1004 1,4757-2 25 157 177 27 6 10 8	50,88,4,03 50,88,4,03 33 140 15,94 15,53 720 8145,97 92,56 45,650 2,18 36 40 88
(use), bblz. Tebacco. lbs. Whiplashes (use),  Cereals.  Barley. bu. Buckwheat, bu. Corn, Indian bu. Oats, bu. Nyo, bu. Wheat, bu.  Fruits, Berries, and Nuts.  Apples, bu. Blackberries, qts. Butternuts, bu. Chervies, bu. Chervies, bu. Chervies, bu. Cherales, bu. Crasapples, bu. Crasapples, bu. Cramberries, bbls.	1334 1,000 10 104 30 7,052 463 521 189 202 44,484 1,500 806 80 325 133 63 63	74 80 1 \$5,136 78 82 4,000 91 224 145 472 \$13,087 11,861 126 86 86 86 86 88	Market gardens, Orchards, Orchards, Other cultivated, Uncultivated: Permanent pasture, Other unimproved, Unimprovable, Mines, quarries, pits, etc., Woodland: Over 50 years' growth, Of 50 years or less, Not classified, Buildings. Dwelling-houses, Barns, Carriago-houses, Carriago-houses, Cider mills, Granaries, Hen-houses, Iee-houses, Iee-houses,	acres acres acres acres acres acres acres acres acres	349 244 48 2674 5,580 84674 45072 1,14751 <sub>2</sub> 25 157 177 27 6 10 8 9 7	50,88; 4,03; 4,03; 14,04; 15,94; 15,53; 72,56; 45,65; 2,18; 30,40; 40,65; 15,65
(use), bbls. Tobacco, lbs. Whiplashes (use),  **Cereals.**  Barley, bu. Barkwheat, bu. Corn, Indian bu. pop bu. Ryc, bu. Ryc, bu. Ryc, bu. Straits, Berries, and Nats.  Apples, bu. Blackberries, qts. Butternuts, bu. Chesinuts, bu. Chesinuts, bu. Chesinuts, bu. Circus, considerates, bu. Circus, considerates, bu. Circus, considerates, considerates, dis.	1334 1,000 10 	74 85,136 78 82 4,005 91 224 113 472 \$13,087 11,861 126 84 24 4 8 8 42 32 9	Market gardens, Orchards, Orchards, Other cultivated, Uncultivated: Permanent pasture, Other unimproved, Unimprovable, Mines, quarries, pits, etc., Woodland: Over 50 years' growth, Of 50 years or less, Not classified,  Buildings. Dwelling-houses, Carriags-houses, Cider mills, Granaries, Hen-houses, Lee-houses, Outbuildings, Sheds.	acres acres acres acres acres acres acres acres acres acres	349 214 48 2074 5,580 84674 450°2 1 1,1004 1,47572 25 157 177 27 6 6 6 9 9	50,885 4,033 140 15,944 15,53 720 8145,978 92,563 45,65 2,188 360 407 883 150 151 170 170 170 170 170 170 170 170 170 17
(use), bbls. Tobacco, lbs. Whiplashes (use),  **Cereals.**  Barley, bu. Buckwheat, bu. Corn, Indian bu. Oats, bu. Nyc, bu. Wheat, bu.  **Frails, Berries, and Nuts.*  Apples, bu. Blackberries, qts. Blackberries, bu. Chesinuts, bu. Chesinuts, bu. Crabapples, canberries, dts. Goaseberries, qts. Goaseberries, qts. Goaseberries, qts. Goaseberries, qts. Grapes, bu. l	1334 1,000 10 104 30 7,052 4614 521 189 202 44,484 1,500 896 812 325 138 613 319 94 88	74 80 1 \$5,136 78 22 4,006 124 143 472 \$13,057 11,561 136 56 66 24 1 4 88 42 22 9 114	Market gardens, Orchards, Orchards, Orther cultivated, Uncultivated; Permanent pasture, Other unimproved, Unimprovable, Mines, quarries, pits, etc., Woodland: Over 50 years' growth, Of 50 years or less, Not classified, Baildings. Dwelling-houses, Barns. Carriago-houses, Cader mills, Granaries, Hen-houses, Outbuildings, Sheds, Shops,	acres acres acres acres acres acres acres acres acres acres	\$\frac{49}{24}\$ \$\frac{2}{48}\$ \$\frac{2}{6}\$ \$\frac{1}{4}\$ \$\frac{5}{5}\$ \$\frac{5}{5}\$ \$\frac{5}{6}\$ \$\frac{1}{1}\$	50,585 4,035 4,035 146 15,944 15,335 720
(use), bbls. Tobacco. lbs. Whiplashes (use),  **Cereals.**  Barley. bu. Barkwheat, bu. Corn, Indian bu. pop bu. Ryc, bu. Ryc, bu. Ryc, bu. Stackberries, and Nuts. Apples, bu. Blackberries, gts. Blackberries, bu. Cherius, bu. Cherius, bu. Cherius, bu. Crabapples, gts. Gooseberries, gts.	1334 1,000 10 	74 85,136 78 82 4,005 91 224 113 472 \$13,087 11,861 126 84 24 4 8 8 42 32 9	Market gardens, Orchards, Orchards, Other cultivated, Uncultivated: Permanent pasture, Other unimproved, Unimprovable, Mines, quarries, pits, etc., Woodland: Over 50 years' growth, Of 50 years or less, Not classified,  Buildings. Dwelling-houses, Carriags-houses, Cider mills, Granaries, Hen-houses, Lee-houses, Outbuildings, Sheds.	acres acres acres acres acres acres acres acres acres acres	349 214 48 2074 5,580 84674 450°2 1 1,1004 1,47572 25 157 177 27 6 6 6 9 9	50,88; 4,03; 4,03; 146 15,944 15,53; 729 8145,97; 92,56; 45,053 45,053 45,053 15,04; 16,04; 1

COUNTY OF FRANKLIN. TOWN OF BUCKLAND - Concluded.

PRODUCTS AND PROPERTY.	Quantity	Value	Phoblets and Phoperty.	Quantity	V., 10
Machines, Implements, etc.	, .	\$20,149	$T_{i} = T + solit Vines - Con.$		
Carts, wagons, harnesses, etc.,	_	10,501	Chestnut,	14+	
Cultivators,	£6	213	Charaptile,	(0)	
Feed cutters,	53	287	Hickory,	7.3	201
Harriws	95	405	Peach,	1.5	177
Hay cutters,	4	15	Pear,	I. 45	1,275
Hal redders,	15	490	Plum,	1.15	218
Horsel wers,	.4	210	Quince,	115	1,47
Haserokes,	48	7.0	Washit,		
Landements,	_	1,245	Grape vines,	570	501
Mowing machines,	70 142	2,165 779			
S. Leowers,	142	32			
Other machines,	-	216	Aggregates.		
			Products.		\$14,671
Domestic Animals, et .	1.4	\$47,927			
Bees (swarms of)	41	175	Animal products,		
Bi.ll-,	13	855	Dairy produces,		45, 49
Caives,	179	1,107	Food products, Hothouse and hatbed products,		2. 3
Colts,	15	1,240	Liquors and beverages,		1.159
Dogs,	27	205	Nurs rv products,		1,110
Heifers,	124	2,406	Pon ry products,		
Hens and chickens	3,172	1,470	Wood probers,		
11028.	113	1.4/5	Wooden goods,		53
Herses,	114	14,008	Other products,		162
Lambs.	140	452	Constant		
Milch cows	465	16,545	Finits, berries, and nuts,		1.17
Oxen	92	0,475	Hay, stray, and fodder,		85,274
	281	802	Meats and game,		13,237
Shoop: other than merino or	1 = 51	20.5	Veg tables,		6,450
Saxony,	749	2,508			
Steers.	20	760	Property.		\$400,000
Other animals,		168			,
,		1.00	Land,		
Thuit Trees and Vines.		\$24,767	Buildings,		
Apple,	16,203	21,029	Mackinos, implements, etc.,		
Cherry.	232	250	Domestic animals, etc., Fruit trees and vines,		
	202	2.00	irun uces and vines,		-1,191

# COUNTY OF FRANKLIN. TOWN OF CHARLEMONT.

Products.			Food Products - Con.	1	
A simal Products.		\$11,463	Maple sugar (sale), lbs.	205	\$20
Beeswax (use), lbs. Calf slins,	10 13 10 213	3 6 2 23	Pickles (use)	5,503 101 <sub>2</sub> 311 202	400 14 44 35
Hides, Hosey, Bis, Manage, cords P. Ps.	78 873 2,4651; 43	252 175 9,877 19	Greenhouse Products. Plants, flowering and other .		\$13 18
Wood, merino Bs. Wood: other than merino or Saxony, Bs.	5,159	36 1,067	Hothouse and Hothed Products. Tomato plants,		\$1 1
Corning, Needlever Prete.		\$11	Liquors and Erro 1918.		5701
Mats (sale). Mittens (sale). Mittens (sale). Pairs Stocklings sale, Pair (sale).  Dairn Products.	16 68 2 12	4 25 2 13 \$35,635	Cider (sale),	7,500 6,000 14 111 4 4	551 274 7 78 6 8
Butter (sale)	10,206 16,024 60 200 862 192,302	11,099 3,704 22 996 19,779	P.   G   Pr dre's.	13,575 Io 10 455	2,505 20 1 176
Food Products.		\$1,392	Poultry dress of teliabers. Hes. Poultry dressed that eye, a los.	4,59%	1.77 60
Canned fruit (sale), lbs. (use, lbs. (use), qts. (Dried fruit sale), lbs. (use', lbs. (use', tons. Maple molasses (sale) gale. (use), gale.	300 960 13 59 95 802 126 213	39 119 2 5 9 306 102 204	Wood Products.   Sur.   1,211 105 849°2 1,65°3	\$1-,905 6 283 567 6,292 5,602	

COUNTY OF FRANKLIN. TOWN OF CHARLEMONT - Continued.

PRODUCTS AND PROPERTY.	Quantity	Value	PRODUCTS AND PROPERTY.	Quantity	Value
Wood Products - Con.			Vegetables Con.	İ	
Hop poles (use),	. 100	\$2	Pease, green bu.	1	\$1
Lumber (sale), M		4,635	Potatoes, bu.	6,995	3,265
Posts, fence (use), M	ft. 136½ . 150	1,315 10	Pumpkins, lbs. Squashes, lbs.	100,950 16,550	224 202
Railroad sleepers,	. 580	192	Tomatoes, bu.	5	2
Wasalan Carlo		4001	Turnips, table bu.	902	196
Wooden Goods.		\$384	Not classified,	_	1,519
Axe handles (use),	. 25	50			
Barrels, half (sale),	175	210	Property.		
Barrels (sale), Barrels, half (sale), Baskets (sale),	. 200	100	Land, acres	15 1913.	\$223,356
(use),	450	20	Cultivated:	10,101/4	, 220,000
Picture frames (sale), .	6	1	Hay (used for), acres	2,206	99,622
041 - 10 - 1 - 1		****	Principal crops (used for), acres	442 613g	21,231
Other Products.		\$369	Orchards, acres Other cultivated, acres	81/2	841 618
Hops, lbs Soft scap (use), bb		62		1	010
Tobacco,		300	Uncultivated:	£ 0003/	10 =00
Whiplashes (sale),	,	5	Permanent pasture, aeres Other unimproved, acres	5,9893 <sub>4</sub> 1,0611 <sub>2</sub>	48,732 4,529
Camanin		\$# 00°	Unimprovable, acres	624	1,014
Cereals.		\$7,227			
Barley, bu Buckwheat, bu	64 63	47 47	Woodland: Over 50 years' growth, aeres	2,5313	25,580
Corn, Indian bu	10,896	6,456	Of 30 years or less, acres	1,96918	18,589
pop bu	. 27	31	Not classified, aeres	600	2,600
Oats, bu Rye, bu	1,190	489 120	Buildings.		\$154,108
Rye, bu Wheat, bu		7		146	89,658
	1		Dwelling-houses,	160	51,610
Fruits, Berries, and Nuts.	1	\$10,522	Carriage-houses,	20	3,280
Apples, bu		9,542	Granaries,	28	1,340
Blackberries, qts Blueberries, qts		28 28	Hen-houses, Ice-houses, Outbuildings, Sheds, Shops,	13	680 280
Butternuts, bu	215	59	Outbuildings,	7	500
Chestnuts bu	3	7	Sheds,	25	1,560
Citron,	. 502 123	12 109	Sugar-houses,	11 20	1,270 655
Cranberries, bbl	s. 1	7	Tobacco barns,	6	550
Currents, qts	. 96	9	Other buildings,	-	2,725
Citron, bus Crab-apples, bu Crab-apples, bu Craberries, bbl Currants, qte Gooseberries, qte Gooseberries, qte	. 10	1 145	Machines, Implements, etc.		\$25,181
Grapes, bu	1 1 2	S5	-	1	15,832
Melons,	110	17	Carts, wagons, harnesses, etc., Cultivators,	81	10,502
Pears, bu		210 150	Feed cutters,	59	274
Plums, bu Quinces, bu	4612	74	Harrows,	106	738 14
Sbellbarks, bu	4	6	Hay cutters,	23	713
Strawberries, qts	. 265	30	Horse hoes, Horse rakes,	5	57
Hay. Straw, and Fodder.	1	\$41,459	Horse rakes,	64	1,169 1,722
Hay, clover tor	1		Implements,	4	400
English ton	a 1,880°	30,405	Mowing machines,	78	2,717
meadow tor	8 80	966	Piows,	149	586 202
millet tor not classified, tor	8 101/2 8 333	155 3,471	Other machines,	1	40.2
Straw, tor	is 2734	288	Lomestic Animals, etc.		\$59,108
	8 4	47	Bees (swarms of),	73	209
router, barrey tor corn tor dry tor out tor rye tor Beets (for stock), bu Turnips (for stock), bu	8 207 8 40534	820 2,172	Bulls,	33	794
out tor	8 125 G	1,422	Calves,	182 18	1,369 1,745
rye tor	в 153 <sub>4</sub>	120	Dogs,	29	295
Beets (for stock), bu Turnips (for stock), bu		51 104	Heiters,	143	2,772
rannips (for stock), bu	.   '10	1	Hens and chickens,	3,952 162	1,952 2,229
Meats and Game.		\$15,223	Hogs,	158	18,470
Beef, Ibe		5,883	Lambs,	359	1,166
Mutton, lbs	. 28,137	4,319	Milch eows,	412 54	15,595 3,855
Pork, lbs Veal, lbs		4,273 748	Pigs,	300	945
	20,020		Sheep: other than merino or		
Vegetables.	• •	\$5,512	Saxony,	1,117 84	5,023 2,486
Beans, string and shell . bu		5	Steers,	47	2,450
Beets, table bu	ds 265	7 14	Other animals,	-	140
Caldenge		14	×-		005 D0 4
Cabbage, hes	.   14		Fruit Trees and Vines.		\$25,084
Carrots bu Corn, green bu	. 86	54		1	
Carrots, bu Corn green bu Cucumbers, bu	86	8	Apple,	1,542	21,453
Carrots bu Corb. green bu Cucumbers bu Lettuce, hea	86 9 100	8 5	Apricot,	1,542 2 309	21,453 $2$ $252$
Carrots, bu Corn green bu Cucumbers, bu	86 9 ads 100 2	8		2	2

COUNTY OF FRANKLIN. TOWN OF CHARLEMONT - Concluded.

PROPERTY.	Quantity	Value	PRODUCTS AND PROPERTY.	Quantity	Value
Fruit Trees and Vines - Con.			Aggregates Con.		
Chestnut	122 99	\$428 98	$Produc's \rightarrow Con.$		
Hickory,	72	105 2	Greenhouse products, Hothouse and horized products,		\$18
Nectarine,	S65	2 : 443	Poultry products		724 3,549
Pear,	730 231	99 <u>2</u> 430	Wood products,		351
Quince,	12	381 15	Other products,		5.69 7.227
Walnut,	704	4 423	Hay, straw, and fodder,		10,522 41,439
			Meats and game, Vegetables.		$\frac{15,223}{5,512}$
Aggregates.			Property.		5486,857
Products. Animal products,		\$147,400   11,463	Land, Buildings,		223,356 154,108
lothing, medle-work, etc.,		35,608			25,181
Food products.		1,592	Fruit trees and vines.		25,054

# COUNTY OF FRANKLIN. TOWN OF COLRAIN.

Products.			Liquors and Lectrages - Con.		
Animal Products.		\$14,467		73	\$23
Beeswax sale) !bs.	20	9	(use), gals.	249 25	81
Calf skins,	5	ů.	Wine (use), gals.	2.0	95
Candles (sale), ibs.	27	2			
nse, lbs.	552	68	Narsery Products.		\$500
Hides,	- 65	224 277	Trees, fruit	∴06	50;
Honey	1,545	12,420			
Manure, cord Pelts,	5,275 27	12,420	Poultra Products.		\$4,19
Wool, merino lbs	::95	77		13,192	
Wool, Saxony		101	Eggs, doz.	15, 192	
Wool: other than merino	411		Feathers lbs.	185	2:
or Saxony, lbs.	5,707	1,270	Manure, hen and bird bu.	302	194
011420177	.,,,,,,	-,	Poultry, dressed; chickens, lbs.	8,372	1,121
Ciothing, Needle-work, etc.		\$12	Poultry, dressed; geose, . ibs.	29.21.2	1,121
. ,			Poultry, dressed; turkeys, ibs.	1,105	195
Hats including "work on"),		70	Poultry, dressed : other than		
≻ocks (sale), pair	- 4	2	chickens, geese, and tur-		
			keys lis.	101	10
Dairy Products.		845,560			
Butter 'sale'),	01.150	13,483	Wood Products.		\$12,19
use]	23,297	5,017		::7	
Cheese sale'		1 15	Ashes [sale],		
11-0 bs.	150 230	15 32	Bark,	1,793 1 25 U	
Cream, zals.	1,722	1,344	Firewood (sale), cords	134	1,964
Milk,		25,966	(use), ords	1,596	5,603
			Lumber (sale), V ft.	1514	2,560
Food Products.		87,150	(use), M ft.	71	1,199
Canned fruit sale) lbs.	50	5	Posts, fence (use),	(3)	12
	4,467	737	Railroad sleepers,	1,500	497
u-e),	10	3			
Dried fruit sale , ibs.	40	2	Wooden Goods.		\$151
use; lbs.	133	16	Ama langella (mala)		100
Horse radish, grated (use), bot's	10	1	Axe handles (sale),		
lce, tons	11	20	Clothes dryers.	1	ĩ
Maple molasses (sale), . gals.	2,005	1,678	Ox-bows 'sale) pairs	50	37
(use), gals.		1,121	Picture frames (sale),	11	
Maple sugar (sale), lbs.	12,325	1,897	Whipstocks (sale),	100	
(use), lbs.	17,999	1,539			
Pickles sale , bbls.		57	Other Products.	1	8546
Vinegar sale bbls.		245 40			
		259	Hops,	70	
(use), gals.	21,040	- 757	Boft soap (sale), bbls.	1 1	5 513
Hothouse and Hothed Products		\$28	Whiplashes (use), bbls.	14212	1
Cabbage plants,	5,625	19	,		•
Tomato plants,	408		Cereals.		\$10,440
romato piants,	400	3			
Liquors and Bererages.		\$1,442	Barley, bu.	1,359	799
1			Buckwheat, bu.	110	
Cider sale gals.		459 841	Corn, Indian	15,621	9,859
use gals.	21,179	047	pop bu.	2)	ا ک

COUNTY OF FRANKLIN. TOWN OF COLRAIN — Continued.

Products and Property.	Quantity	Value	PRODUCTS AND PROPERTY.	Quantity	Value
Cereals — Con.			Land-Con.	İ	
Oats, bu.	4,696	\$1,811	Uncultivated:		
Rye, bu.	426	285	Permanent pasture, acres	11,598½ 3,078¼	\$90,288
Wheat, bu.	54	80	Other unimproved, acres Unimprovable, acres	3,07814	13,685 1,560
Fruits, Berries, and Nuts.		\$17,825	Chaptovable, acres	1,012/2	1,500
Apples, bu.	67,287	16,969	Weedland		
Rhackbarries ate	1,211	10,903	Woodland: Over 30 years' growth, acres	93614	14,134
Blueberries, qts.	40	4	Of 30 years or less, acres	3,00612	
	549 1	157			
Chestnuts, bu.	10	30	Buildings.		\$168,687
Crab-apples, bu.	35	33	_		
Cranberries, bbls. Currants, qts.	30 3	3 3	Dwelling-houses,	171 207	107,525 47,805
Grapes, bu.	79	83	Carriage-houses	27	2,420
108.	15	1	H Cider milis	.7	475
Mangoes, bu.	40 160	12	Granaries,	51	2,075 254
Melons,         .           Pears,         .           Plums,         .           Quinces,         .           Raspberries,         .           Shollbarks         .	217	122	Ontbuildings,	14	281
Plums, bu.	171/2		Sheds,	58	3,535
Quinces, bu. Raspberries, qts.	5814 358	100	Shops,	8 8	575 450
chemoarks, bu.	. 5	7	Sugar-houses,	62	2,842
Strawberries, qts.	1,034	114	Other buildings,	-	450
Hay Staye and Folder		A45 550			
Hay, Straw, and Fodder. Hay, clover tons	107	\$45,553	Machines, Implements, etc.		\$30,798
	127 2,145	1,452 27,310	Carts, wagons, harnesses, etc.,	_	20,245
meadow tons	449	2,933	Cultivators,	106	402
not classified, tons	760	8,111 1,239	Feed cutters,	29 146	181
Straw, tons Fodder, barley tons	159 18½	180	Harrows,	15	852 55
Straw,	174	863	Hay cutters, Hay tedders, Horse hoes, Horse powers. Horse rakes, Implements, Mowing machines,	8	202
dry tons	6161/2	2,595 478	Horse hoes,	9 8	115 557
	25	248	Horse rakes,	93	1,492
Beets (for stock), bu. Turnips (for stock), bu.	4412	100	Implements,	110	1,953
Turmps (for stock), bu.	584	138	Plows,	113 206	3,414 $1,126$
Meats and Game.	1	\$16,822	Seed sowers,	3	18
Beef, lbs.	123,610	8,382	Other machines,	-	186
Mutton lbs.	16,754	1,587			
Pork, lbs. Veal, lbs.	104,489 14,275	5,968 868	Domestic Animals, etc.		\$85,981
Game, wild lbs.	107	17	Bees (swarms of),	52	306
			Bulls,	23	768
Vegetables.		\$8,090	Calves, Colts, Dogs, Ducks, Geese, Heifers, Hens and chickens,	327 86	2,928 6,290
Asparagus, b'nch'		23	Dogs	36	222
Beans, bu. string and shell . bu.	57	110	Ducks,	19	11
Beet greens, bu.	35 3	$\frac{34}{2}$	Heifers	$\frac{10}{263}$	19 4,701
Beets, table bu.	49	29	Hens and chickens,	4,085	2,008
Cabbage, heads Carrots, bu.	2,460 27	153 9		337 250	2.737
Clabour h'nah'		10	Lambs.	386	22,361 967
Corn, green bu.	254	182	Milch cows	598	21,030
Cerery, bu. Cucumbers. bu. Cucumbers. bu. Onions, bu. Parsnips, bu. Pease, bu. green bu.	79 11½	59 10	Horses, Lambs, Milch cows.	142 158	9,345 509
Parsuips, bu.	4	2	Pigs, Sheep, merino Sheep, Saxony	46	168
Pease, bu.	6	8	Sheep, Saxony	69	233
green bu. Potatoes, bu.	26 10,803	31 5,286	Sheep: other than merino or Saxony.	1,735	5,527
Pumpkins lbs.	58,200	491	Steers,	206	5,781
Radishes, b'uch'	8 200	10	Turkeys,	51	75
Rhubarb, lbs. Spinach, bu.	600 1	12 1			
Squashes, lbs.	8,600	133	Fruit Trees and Vines.		\$35,474
Tomatoes, bu. Turnips, table bu.	52 242	28 166	Apple,	29,961	31,896
Not classified,	-	1,301	Butternut,	830	636
•	İ		Cherry,	26 301	31 381
	1 .		Crab-apple,	41	29
Property	1		Hickory,	12	6
Property.			Peach,	725	607
Land. acres	24,06432	\$264,129	Pone	6.19	900
Land. acres	1	\$264,129 84,692	Pear,	649 143	956 262
Land. acres Cultivated: Hay (used for), acres Principal crops (used for), acres	3,658½ 634	84,692 16,321	Pear,	143 395	$\frac{262}{379}$
Land. acres Cultivated: Hay (used for), acres Principal crops (used for), acres Market gardens, acres	3,658½ 634 2½	84,692 16,321 85	Quince,	143 395 35	262 379 45
Land. acres Cultivated: Hay (used for), acres Principal crops (used for), acres	3,658½ 634	84,692 16,321	Quince,	143 395	$\frac{262}{379}$

COUNTY OF FRANKLIN. TOWN OF COLRAIN - Concluded.

PRODUCTS AND PROPERTY.	Quanti	ty Value	PRODUCTS AND PROPERTY. Quantity Value
Aggregates.			Aggregates — Con.
Products.		\$187,282	Products - Con.
Animal products, Clothing, needle-work, etc., Dairy products, Food products, Hothouse and hotbed products, Liquors and beverages,		. 14,467 . 12 . 45,860 . 7,150 . 28 . 1,442	Fruits, berries, and nuts,   \$17,82     Hay, straw, and fodder.   45,55     Meats and game,   16,82     Vegetables,   8,99
Nursery products,		. 502 4.194	Property. \$555,06
Wood products,		. 12,198	Buildings, 168,68
Wooden goods,		. 151 546	Machines, implements, etc.,
Cereals,		. 12,442	Fruit trees and vines,

#### COUNTY OF FRANKLIN. TOWN OF CONWAY.

Products.	-		Nursery Products.		\$1,025
Animal Products.		\$17,094	Trees, fruit	150 12	1,000 25
Calf skins,	14 297 36 2,640 2,863	9 36 131 362 16,527	Pouttry Products.  Eggs, doz. fancy doz.	10,906	\$2,756 2,349
Pelts,	57	29	Manure, hen and bird bu.	10 69	2 35
Clothing, Needle-work, etc.		\$268	Poultry, dressed : chickens, lbs. Poultry, dressed : other than	2,286	558
Carpeting, rag (sale), yds. Mittens (sale), pairs Rngs (sale), pairs Socks (sale), pairs	257 7 3 2	257 5 4 2	chickens, geese, and turkeys, lbs.	16	2
			Wood Products.		\$10,904
Dairy Products.		\$107,367	Ashes (sale), bu. (use), bu.	20 1,154	295
Butter (sale), lbs. (use), lbs. Cheese (use), lbs. Cream gals.	124,085 21,198 190 5,385	32,309 5,237 20 5,340	Bark, cords Firewood (sale) cords (use), cords	661 1,466	2,533 5,655
Cream, gals. Milk, gals.	383,776	64,461	Lumber (sale), M ft. (use), M ft. Posts, fence (sale).	75 62 12	1,278 769 2
Food Products.  Canned fruit (sale), lbs.	12	\$4,610		203 100 16	132 40 117
Catsup (sale), qts. $(use)$ , qts.	4,330 4 24	883 1 9	1		
Dried fruit (sale), lbs. (use), lbs.	600 165 8	35 16 1	Axe handles (sale)	60	24 2
Horse radish, grated (use), bot's Ice, tous Maple molasses (sale), gals. (use) gals. Maple sugar (sale), lbs.	209 264 357 8,974	399 256 334 988	Barrels (sale), Brooms (sale), Ox-bows (use), Ox-yokes (use),	5 1 1	1 1
(use), lbs. Pickles (sale), bbls.	12,147 113 7	1,361 11	Other Products.		
(use),       . <td>7 947 1,064</td> <td>22 144 147</td> <td>  Harnesses (use),</td> <td>.1</td> <td>50 1 2</td>	7 947 1,064	22 144 147	Harnesses (use),	.1	50 1 2
Greenhouse Products.		\$303	Soft soap (sale), bbls.	16	65
Flowers, leaves, and vines, cut. Plants, flowering and other.	-	100 203	Oil, gals, Seeds, grass bu. Soft soap (sale), bbls. Tobacco, lbs.	\$3,900	11,319
Hothouse and Hothed Products.		\$19	Cerculs.		\$11,154
Cabbage plants,	500 250	4 12	Barley, bu. Buckwheat, bn. Corn, Indian bu.	374 6 14,686	8,900
-	90	\$1,878	pop	2,618 403 488	1,127
Liquors and Bererages.  Cider (sale), gals. (use), gals.	21,658 9,562	1,254 462	Wheat, bu.	11/1	973
Cider, boiled (sale), gals.	62 1281/3	37	Fruits, Berries, and Nuts.  Apples, bu.	30.081	88,878 6,949
Wine (sale), gals. (use), gals.	15 <sup>*</sup> 5	5	Blackberries, qts. Blueberries, qts.	818 5,750	77 863

# ${\tt AGRICULTURAL\ PRODUCTS\ AND\ PROPERTY--Continued}.$

County of Franklin. Town of Conway — Continued.

PRODUCTS AND PROPERTY.	Quantit	y Value	PRODUCTS AND PROPERTY.	Quantity	Value
Fruits, Berries, and Nats -	Con.		Land - Con.		
Butternuts, bt Chestuuts, bt Citron, lb Citron, bt Crab-apples, bt Cranberries, bt Currauts, qt Grapes, bt Malons	. 4	15 2 14 55	Uncultivated: Permanent pasture, acres Other unimproved, acres Unimprovable, acres Mines, quarries, pits, etc., acres	15,40834 316 97058 25	\$126,857 2,870 1,780 185
меюць,	.   500	15 29 166	Woodland: Over 30 years' growth, acres Of 30 years or less, acres From seeds or transplanted	1,205! <sub>4</sub> 2,277	22,548 29,778
Pears, bu Plums, bu Qniuces, bu Raspberries, qt Shellbarks, bu Strawberries, qt Thimbleburries qt	. 11 84 8. 110	£ 128	seedlings, acres	1	10
Shellbarks, bu Strawberries qu Thimbleberries, qu	3,190 3,190	55 299 15	Buildings.  Dwelling-houses,	166 201	\$241,440 133,325 82,240
Hay, Straw, and Fodder.		\$57,431	Carriage-houses,	28 4 18	3,600 625 935
Hay, clover tol English tol meadow tol millet tol not classified, tol	18 3,163 18 144 18 41 18 527	1,488 66 7,106	Grist and saw mills, Ice-houses, Outbuildings, Sheds, Shops, Sugar-houses,	3 25 8 40 16 54	3,700 815 855 2,388 2,930 2,780
Straw, tor Fouder, barley tor corn tor dry tor	ns 3 ns 1751	32 1,712	Tobacco barns, Other buildings.	31	6,455 792
oat tor rye tu Beets (for stock) bu	18 107	990 106	1		\$25,609
Turnips for sto bu	959	215	Carts, wagons, harnesses, etc., Cultivators. Feed cutters, Harrows, Hay cutters,	97 25 106 30	15,566 427 183 935 135
Mea's and Game.  Beef, lbs	. (283,494	\$25,074	Hay tedders,	25 19	785 283
Mutton,       . Ibs         Pork,       . Ibs         Tripe,       . Ibs         Veal,       . Ibs         Game, wild       . Ibs	. 115.569 500	281 6,787 25 1,318	Horse powers, Horse rakes, Implements, Manure spreaders,	3 86 - 3	135 1,297 1,353 155
Game, wild	. 12	\$6,748	Mowing machines, Plows. Seed sowers, Other machines,	100 168 4	3,151 1,082 17 105
Asparagus, b'n	ch's 125	6	Domestic Animals, etc.		\$85,820
Beans, bu. string and shell bu. Beets, table bu. labbage, hec. Larrots, bu. lefery, b'n orn, green bu. Lucumbers, bu.	ads 2,933 S2 160	28	Bees (swarms of), Bulls, Calves. Colts, Dogs, Ducks, Heifers,	56 35 359 33 55 10 325	282 1,362 5,370 2,530 521 5 6,384
Horse radish, lbs .ettuce, hea brions bu. Parsley. bu.	ds 775 25	1 1 17 21 1	Heus and chickens, Hogs, Horses, Lambs, Milch cows,	3,302 047 233 368 1,007	1,608 3,473 22,042 967 30,389
Parsnips	14 10 29	9 18	Oxen, Pigs, Sheep, merino Sheep: other than merino or	80 426 192	$\substack{6,245 \\ 1,757 \\ 801}$
Pumpkins,lbsChubarb,lbsEquashes,lbsComatoes.bu.	350 7,910	459 4 106 17	Saxony,	572 59 55	2,376 1,624 84
Turnips, table bu. Not classified,	660	116 712	Fruit Trees and Vines.	10.550	\$20,913 16,435
Property.			Apple, Butternut, Cherry, Chestnut,	13,552 202 78 499	199 122 691
Land. aere Cultivated:		\$315,549	Crah-apple,	29 138 768	$\begin{array}{c} 25 \\ 83 \\ 472 \end{array}$
Lay (used for), acre Principal crops (used for), acre Larket gardens, acre Surseries, acre	es 5301/3 es 1/2 es 2	99,537 21,774 20 100	Pear,	547 131 550 93	980 144 857 71
Prchards, aero Other cultivated, aero	s 423	5,985 4,105	Walnut,	208 1,900	104 730

# ${\bf AGRICULTURAL\ PRODUCTS\ AND\ PROPERTY-Continued}.$

# COUNTY OF FRANKLIN. TOWN OF CONWAY - Concluded.

PRODUCTS AND PROPERTY.		Quan	tity	Value	PRODUCTS AND PROPERTY. Quantity V:
Aggregates			_		Aggregates - Con.
Products.				\$266,556	Products - Con.
Animal products, Clothing, needle-work, etc., Dairy products, Food products, Greenhouse products, Hothonse and hetbed products	:		:	300	Cereals.         \$11.1           Fruits, berries, and nuts,         \$5.3           Hay, straw, and fodder,         57.4           Meats and game,         25.0           Vegetables,         6.7
Liquors and beverages, Nursery products,					Property, \$689.5 Land
Poultry products,				2,756	Buildings. 141.4 Machines, implements, etc. 25,6
				37 j	Domestic annuals, etc.,

#### COUNTY OF FRANKLIN. TOWN OF DEERFIELD.

Products.			Poultry Products - Con.		
Animal Products.		\$50,425	Feathers		84
Beeswax (sale), lbs.	5	2	Manure, hen and bird . bu. Poultry, dressed ; chickens, lbs.		2,549
(use), lbs.	15	5	Poultary, dressed tenericus, ins.		2, 949
Calf skins,	30	16	11 - 1 - 1		99
Candles (use) lbs.	299	1.081	Poultry, dressed; other than	4.70	1
Hides,	735	1,081	chickens, geese, and tur-		
Honey, lbs.	5,978	33,923	keys lbs.	130	00
Polts	751	734			
Manure, cords Pelts, Wool, Saxony lbs.	135	26	Wood Products.		\$14.455
Wool; other than merino			Ashes sale bu.		5
or Saxony, lbs.	2,435	460	(use, bu.		710
			Firewood sale' core		2.125
Cothing, Needle-work, etc.		\$31	Tamalan ( 1st		7.15
Knit goods (sale),	-	25	Lumber (sale) M ft	111	1.976
Mittens (sale) pairs Stockings (sale), pairs	4	2	Posts, fence (use, ,		227
Stockings (sale), pairs	10	-1	Railroad sleepers,		502
Dairy Products.		\$94,120	li i		
Butter (sale), lbs.	108,551	25,960	Wooden Goods.		\$16
(use), lbs.	57.857	8.704	Axe handles (sale ,	4	! 2
Cheese (use), lbs.	210	29	Brooms (sale),	1150	
Cream, gals.	418	416	Brushes sale	40	4
Milk, gals.	_DP6,665	59,011	Clothes dryers (use,	-	2
Food Products.		\$4,090	Other Products.		\$62,001
Cauned fruit (use), lbs.	12,494	1,755	Corn, broom lbs.	675	32
Catsup (use), qts. Dried fruit (sale), lbs.	24	5	Seeds, garden, field, and		
Dried fruit (sale), lbs.	50	.,		36 1,	217
101801	105	10	grass bu. Soft soap (use bbls	. 177 .	1,515
Horse radish, grated (use), but's	6	1	Tobacco, lbs.	482,000	01.2
Ice, tous	879	877	1	4 5 40 0	1.2
Maple molasses (sale), gals. (use), gals.	47 219	56 269	Cerent.		805,595
Maple sugar (sale)	1,500	185	Barley, bu.		1:
(use lbs.	1.450	193	Buckwheat, bu.	277	- :::
Pickles (sale), bbls.	20	160	Corn, Indian bu.	50,011	14.8
(u-e), bbls.	16	111	pop bu.	123	- 1
Vinegar (sale), gals.	504	115	Oats, bu.	12,947	
(use), gals.	4,605	817	d Rye, bu,	£1,(H) ·	0,240
Greenhouse Products.		€50	Wheat, bu.	1,022	1 111
Plants, flowering and other .	· _ ·	50	Fruits, Berries, and No. 5.		- 12-2
, ,			Apples, lar.	50,654	11
Hothouse and Hothed Products.		\$78	Butternuts ba:	1.29	1.2
Cabbage plants,	3,200	7	Cherries, bu.	7	- 1
Celery plants,	1,970	61	Chestnuts,	121,	
Celery plants,	112	2	Citron,	[00]	1
		43.55	Crab-apples, , , bu,	24.)	2.3
Liquors and Beverages.		\$2,752	Cranberries, bbls Currants,		1+4
Cider (sale), gals.	8,693	551	Gooscherries	11.	12
(use), gals. Cider, boiled (sale) gals	29,159	1,759	Grapes, bu		4: 1
Cider, boiled (sale) gals	6	4	lbs.		17.1
Wine (cale) (use), gals.	207	102 140	Melons,	1,800	7 - 2
Wine (sale), gala. (use), gala.	249	216	Pears, bu.	1,054	622
(480),	243	210	Plums, bu.	92	1 -
Poultry Products.		\$8,707	Quinces, bu. Raspherries qts. Shellbarks, bu.	50.3	17
· ·	26,815	5,298	Raspherries bu.	1212	31 17
Eggs, doz.	26,815	5,295	Strawberries,	4,964	

County of Franklin. Town of Deerfield -- Concluded.

PRODUCTS AND PROPER	TY.	Quantity	Value	PRODUCTS AND PROPERTY.	Quantity	Value
Hay, Straw, and Fode			\$99,381			\$61,314
	tons	281	3,652	Machines, Implements, etc. Carts, wagons, harnesses, etc.,		38,908
English	tons	3,268	48,557	Cultivators,	235	1,087
meadow	tons	2,101	29,176	Feed cutters,	159	948
	tons	91/2	142	Harrows,	264	1,603
not classified, Straw,	tons tons	239 403	$\frac{2,541}{3,849}$	Hay cutters,	37 48	1,088
	tons	703	3,235	Horse hoes,	74	1,018
dry	tons	1,123	6,224	Horse powers,	10	53
	tons	88	974	Horse rakes,	142	2,869
rye Beets (for stock),	tons bu.	65½ 770	475 273	Implements,	5	2,958 368
	bu.	1,350	283	Mowing machines,	163	5,93
, (, ,, ,		, , , , ,		Plows,	301	2,251
Meats and Game.		1!	\$41,935	Reaping machines,	3	68 21-
	lbs.	248,202	20,321	Seed sowers,	32 6	230
	lbs.	57,015	4,355	Other machines,		1,03
Pork,	lbs.	197,183	15,701			
	lbs.	12,221	1,383	Domestic Animals, etc.		\$126,669
Game, wild	lbs.	425	175	Bees (swarms of),	64	363
TT4 1. 1			507 115	Bulls,	40	2,066
Vegetables.			\$21,445	Calves,	336 41	3,000 3,270
	b'nch's		34	Dogs,	82	622
	bu. bu.	1,371 26	1,556 31	Ducks,	147	110
Beets, table	bu.	18	10	Goats,	3	
Cabbage,	heads	17,725	660	Guinea fowls,	305	6,29
	bu.	217	82	Heners,	8,361	3,879
Celery,	b'uch's	1,260 880	81 280	Hogs,	503	6,17
	bu. )	994	872	Horses,	457	41,43
	}	114,000	117	Lambs,	206 1,146	44.25
	bu.	7	7	Milch cows,	40	3,37
	heads bu.	20 224	268	Pigs,	667	3,00
	bu.	476	291	Sheep: other than merino or	100	2.11
rease,	bu.	10	11	Saxony,	490 168	5,72
green	bu.	72	91	Turkeys,	114	163
Peppers,	bu. bu.	$\frac{2}{25,032}$	$\frac{2}{12,247}$	Other animals,	-	70
Pumpkins,	lbs.	61,960	368	7. 11. 77. 1. 77.		050 50
Radishes,	b'nch's	100	3	Fruit Trees and Vines.		\$58,763
Rhubarb,	lbs.	1,385	18	Apple,	13,056	49,013
Rhubarb,	lbs. bu.	108,240	1,177	Butternut,	392 79	68
Turnips, table		62 254	106	Chestnut,	82	12'
Not classified,		-	3,084	Crab-apple,	144	488
· ·				Hickory,	30	18'
Droports				Peach,	233 1,211	193 3,93
Property.				Pear,	247	679
	acres	18,652	\$827,286	Ouines		
Land.	acres	10,000		Quince,	776	817
	acres	13,002		Shellbark,	776 36	817 95
Cultivated: Hay (used for),	acres			Shellbark,	776 36 108	817 95 416
Cultivated: Hay (used for), . Principal crops (used for),	acres	3,641½ 2,584%	317,491 208,166	Shellbark,	776 36	817 95 416
Cultivated: Hay (used for), Principal crops (used for), Market gardens,	acres acres	3,641 <sup>1</sup> ½ 2,584 <sup>5</sup> % 10 <sup>1</sup> ½	317,491 208,166 750	Shellbark,	776 36 108	817 95 416
Cultivated: Hay (used for), Principal crops (used for), Market gardens, Orchards,	acres acres acres	3,641½ 2,584% 10½ 156 1½	317,491 208,166	Shellbark,	776 36 108	817 95 416
Cultivated: Hay (used for), Principal crops (used for), Market gardens, Orchards, Seed gardens,	acres acres	3,641 <sup>1</sup> ½ 2,584 <sup>5</sup> % 10 <sup>1</sup> ½	317,491 208,166 750 11,930	Shellbark,	776 36 108	817 95 416
Cultivated: Hay (used for), Principal crops (used for), Market gardens, Orchards, Seed gardens, Other cultivated,	acres acres acres acres	3,641½ 2,584% 10½ 156 1½	317,491 208,166 750 11,930 23	Shellbark,	776 36 108	817 98 416 1,950
Cultivated: Hay (used for), Principal crops (used for), Market gardens, Orchards, Seed gardens, Other enitivated, Uncultivated:	acres acres acres acres acres acres	3,64112 2,58456 1013 156 132 732	317,491 208,166 750 11,930 23 33,177	Shellbark,	776 36 108	\$17 96 416 1,956
Cultivated: Hay (used for), Principal crops (used for), Market gardens, Orchards, Seed gardens, Other cultivated: Permanent pasture,	acres acres acres acres acres acres acres	3,641 <sup>1</sup> / <sub>2</sub> 2,584 % 10 <sup>1</sup> / <sub>2</sub> 156 13/ <sub>2</sub> 732 6,662 <sup>1</sup> / <sub>2</sub> 1,492 <sup>1</sup> / <sub>4</sub>	317,491 208,166 750 11,930 23 33,177 126,049 18,087	Shellbark, Waluut, Grape vines,  Aggregates.  Products. Animal products,	776 36 108	\$17 95 414 1,956 \$428,38 36,423
Cultivated: Hay (used for), Principal crops (used for), Market gardens, Orchards. Seed gardens, Other entitivated, Uncultivated: Permanent pasture, Other unimproved, Unimprovable,	acres acres acres acres acres acres acres acres acres	3,641 <sup>1</sup> / <sub>2</sub> ,584 <sup>5</sup> / <sub>8</sub> 2,584 <sup>5</sup> / <sub>8</sub> 10 <sup>1</sup> / <sub>2</sub> 156 1 <sup>1</sup> / <sub>2</sub> 732 6,662 <sup>1</sup> / <sub>8</sub> 1,492 <sup>1</sup> / <sub>4</sub> 119 <sup>1</sup> / <sub>4</sub>	317,491 208,166 750 11,930 33,177 126,049 18,087 551	Shellbark,	776 36 108	\$17 94 411 1,956 \$428,383 36,423 94,120
Cultivated: Hay (used for), Principal crops (used for), Market gardens, Orchards, Seed gardens, Other entitvated, Uncultivated: Permanent pasture, Other unimproved, Unimprovable,	acres acres acres acres acres acres acres acres acres	3,641 <sup>1</sup> / <sub>2</sub> 2,584 % 10 <sup>1</sup> / <sub>2</sub> 156 13/ <sub>2</sub> 732 6,662 <sup>1</sup> / <sub>2</sub> 1,492 <sup>1</sup> / <sub>4</sub>	317,491 208,166 750 11,930 23 33,177 126,049 18,087	Shellbark, Waluut, Grape vines,  Aggregates.  Products.  Animal products, Clothing, needle-work, etc., Dairy products, Food products,	776 36 108 1,295	\$1' 9: 411 1,950 \$428,38: 36,42: 3 94,12: 4,09(
Cultivated: Hay (used for), Principal crops (used for), Market gardens, Orchards. Seed gardens, Other entitivated, Uncultivated: Permanent pasture, Other unimproved, Unimprovable, Mines, quarries, pits. etc., Woodland	acres acres acres acres acres acres acres acres acres acres acres acres	3,641 <sup>1</sup> 4 2,534 <i>9</i> 8 10 <sup>1</sup> 3 156 134 732 6,662 <sup>1</sup> 4 1,492 <sup>1</sup> 4 119 <sup>1</sup> 4 5 <sup>1</sup> 4	317,491 208,166 750 11,930 23 33,177 126,049 18,987 551 240	Aggregates.  Products.  Animal products, Clothing, needle-work, etc., Dairy products, Food products, Grownbare, roducts	776 36 108 1,295	\$1' 91' 11,950 \$428,38: 36,42: 94,12: 4,090 56
Cultivated: Hay (used for), Principal crops (used for), Market gardens, Orchards. Seed gardens, Other cultivated, Uncultivated: Permanent pasture, Other unimproved, Unimprovable, Mines, quarries, pits. etc., Woodland: Over 30 years' growth,	acres acres acres acres acres acres acres acres acres acres acres acres acres	3,6411 <sub>2</sub> 2,58458 1012 156 11 <sub>2</sub> 732 6,6621 <sub>2</sub> 1,4921 <sub>4</sub> 1191 <sub>4</sub> 51 <sub>4</sub>	317,491 208,166 750 11,930 23 33,177 126,049 18,087 551 240 50,828	Aggregates.  Products.  Animal products, Clothing, needle-work, etc., Dairy products, Food products, Grownbare, roducts	776 36 108 1,295	\$1' 94' 41' 1,950 \$428,38' 36,42' 3 94,12' 4,09' 56' 2,75'
Cultivated: Hay (used for), Principal crops (used for), Market gardens, Orchards. Seed gardens, Other cultivated, Uncultivated: Permanent pasture, Other unimproved, Unimprovable, Mines, quarries, pits. etc., Woodland: Over 30 years' growth,	acres acres acres acres acres acres acres acres acres acres acres acres acres	3,641 <sup>1</sup> 4 2,534 <i>9</i> 8 10 <sup>1</sup> 3 156 134 732 6,662 <sup>1</sup> 4 1,492 <sup>1</sup> 4 119 <sup>1</sup> 4 5 <sup>1</sup> 4	317,491 208,166 750 11,930 23 33,177 126,049 18,087 551 240 50,828	Shellbark, Waluut, Grape vines,  Aggregates.  Products.  Animal products, Clothing, needle-work, etc., Dairy products, Food products, Greenhouse products, Ilothouse and hothed products, Liquors and beverages,	776 36 108 1,295	\$17 94 414 1,950 \$428,383 36,423 37 94,124 4,090 77 2,755 8,700
Cultivated: Hay (used for), Principal crops (used for), Market gardens, Orchards. Seed gardens, Other cultivated, Uncultivated: Permanent pasture, Other unimproved, Unimprovable, Mines, quarries, pits. etc., Woodland: Over 30 years' growth,	acres acres acres acres acres acres acres acres acres acres acres acres acres	3,6411 <sub>2</sub> 2,58458 1012 156 11 <sub>2</sub> 732 6,6621 <sub>2</sub> 1,4921 <sub>4</sub> 1191 <sub>4</sub> 51 <sub>4</sub>	317,491 208,166 750 11,930 23 33,177 126,049 18,987 551 240 50,828 59,994	Shellbark, Waluut, Grape vines,  Aggregates.  Products.  Animal products, Clothing, needle-work, etc., Dairy products, Food products, Greenhouse products, Ilothouse and hothed products, Liquors and beverages,	776 36 108 1,295	\$12 98 411 1,950 \$428,383 36,422 3 94,122 4,090 56 77 2,752 8,700 14,482
Cultivated: Hay (used for), Principal crops (used for), Market gardens, Orchards. Seed gardens, Other cultivated,  Uncultivated: Permanent pasture, Other unimproved, Unimprovable, Mines, quarries, pits. etc., Woodland: Over 30 years' growth, Of 30 years or less,	acres acres acres acres acres acres acres acres acres acres acres acres acres acres acres	3,6411 <sub>2</sub> 2,58458 1012 156 11 <sub>2</sub> 732 6,6621 <sub>2</sub> 1,4921 <sub>4</sub> 1191 <sub>4</sub> 51 <sub>4</sub>	317,491 208,166 750 11,930 23 33,177 126,049 18,087 551 240 50,828	Shellbark, Waluut, Grape vines,  Aggregates.  Products.  Animal products, Clothing, needle-work, etc., Dairy products, Food products, Greenhouse products, Ilothouse and hothed products, Liquors and beverages,	776 36 108 1,295	\$12 96 411 1,950 \$428,383 36,423 94,122 4,090 77 2,755 8,700 14,483
Cultivated: Hay (used for), Principal crops (used for), Market gardens, Orchards. Seed gardens, Other cultivated,  Uncultivated: Permanent pasture, Other unimproved, Unimprovable, Mines, quarries, pits. etc., Woodland: Over 30 years' growth, Of 30 years or less,	acres acres acres acres acres acres acres acres acres acres acres acres acres acres acres	3,641/2 2,554/2 10/2 15/6 11/2 732 6,6621/2 1,492/4 5/4 5/4 	317,491 208,166 750 11,930 33,177 126,049 18,087 551 240 50,828 50,994 \$527,893 293,940	Shellbark, Waluut, Grape vines,  Aggregates.  Products.  Animal products, Clothing, needle-work, etc., Dairy products, Food products, Greenhouse products, Ilothouse and hothed products, Liquors and beverages,	776 36 108 1,295	\$12 91 411 1,956 \$428,383 36,423 39,412 4,099 56 2,753 8,707 14,488 14,488 14,488
Cultivated: Hay (used for), Principal crops (used for), Market gardens, Orchards. Seed gardens, Other entitvated, Uncultivated: Permanent pasture, Other unimproved, Unimprovable, Mines, quarries, pits. etc., Woodland: Over 30 years' growth, Of 30 years or less,	acres acres acres acres acres acres acres acres acres acres acres acres acres acres acres	3,641½ 2,554½ 10½ 156 6,662½ 1,492½ 119½ 770½ 2,476½	317,491 208,166 750 11,930 33,177 126,049 18,087 551 240 50,828 50,994 \$527,893 283,940 157,105	Shellbark, Waluut, Grape vines,  Aggregates.  Products.  Animal products, Clothing, needle-work, etc., Dairy products, Food products, Greenhouse products, Ilothouse and hothed products, Liquors and beverages,	776 36 108 1,295	\$17 9: 411 1,956 \$428,383 36,422 4,099 56,757 14,488 35,599 6,288
Cultivated: Hay (used for), Principal crops (used for), Market gardens, Orchards. Seed gardens, Other entitvated, Uncultivated: Permanent pasture, Other unimproved, Unimprovable, Mines, quarries, pits. etc., Woodland: Over 30 years' growth, Of 30 years or less,	acres acres acres acres acres acres acres acres acres acres acres acres acres acres acres	3,641/ <sub>3</sub> 2,554/ <sub>3</sub> 10/ <sub>3</sub> 15/ <sub>6</sub> 6,1/ <sub>2</sub> 732 6,662/ <sub>4</sub> 119/ <sub>4</sub> 119/ <sub>4</sub> 5/ <sub>4</sub> 770/ <sub>5</sub> 2,476/ <sub>5</sub> 314 309 37	317,491 208,166 750 11,930 33,177 126,049 18,087 240 50,828 50,994 \$527,893 293,940 157,105 5,875	Shellbark, Waluut, Grape vines,  Aggregates.  Products.  Animal products, Clothing, needle-work, etc., Dairy products, Food products, Greenhouse products, Ilothouse and hothed products, Liquors and beverages,	776 36 108 1,295	\$12 96 411 1,956 \$428,383 36,422 3 94,122 4,009 55 75 8,707 14,488 16 62,99,385 92,385
Cultivated: Hay (used for), Principal crops (used for), Market gardens, Orchards. Seed gardens, Other cultivated,  Uncultivated: Permanent pasture, Other unimproved, Unimprovable, Mines, quarries, pits. etc., Woodland: Over 30 years' growth, Of 30 years or less,	acres acres acres acres acres acres acres acres acres acres acres acres acres acres acres	3,641½ 2,554½ 10½ 156 6,662½ 1,492¼ 119½ 770½ 2,476½ 314 309 37 4	317,491 208,166 750 11,930 33,177 126,049 18,087 551,994 \$527,893 293,940 157,105 5,875	Shellbark, Waluut, Grape vines,  Aggregates.  Products.  Animal products, Clothing, needle-work, etc., Dairy products, Food products, Greenhouse products, Ilothouse and hothed products, Liquors and beverages,	776 36 108 1,295	\$428,383 \$428,383 \$4,424 4,099 5,75; 8,70° 14,48; 162,99,35 41,93; 99,38
Cultivated: Hay (used for), Principal crops (used for), Market gardens, Orchards. Seed gardens, Other cultivated,  Uncultivated: Permanent pasture, Other unimproved, Unimprovable, Mines, quarries, pits. etc., Woodland: Over 30 years' growth, Of 30 years or less,	acres acres acres acres acres acres acres acres acres acres acres acres acres acres acres	3,641/2 2,554/2 10/2 15/6 11/2 732 6,662/2 1,492/4 5/4 5/4 2,476/3 309 37 4 72 2,88	317,491 208,166 750 11,930 33,177 126,049 18,087 551 240 50,828 50,994 \$527,893 293,940 157,105 5,875 500 6,880 1,663	Aggregates.  Products.  Animal products, Clothing, needle-work, etc., Dairy products, Food products, Grownbase products, Grownbase products	776 36 108 1,295	\$17 9.1 1,95 \$428,38 36,42 4,099 7.7 2,75 8,700 14,48 1,48 1,62,99 35,599 6,288 99,38
Cultivated: Hay (used for), Principal crops (used for), Market gardens, Orchards. Seed gardens, Other cultivated,  Uncultivated: Permanent pasture, Other unimproved, Unimprovable, Mines, quarries, pits. etc., Woodland: Over 30 years' growth, Of 30 years or less,	acres acres acres acres acres acres acres acres acres acres acres acres acres acres acres	3,64112 2,55432 1012 156 6,66212 1,4021 11914 514 2,47613 1014 309 37 4 4 4 72 38 26	317,491 208,166 750 11,930 33,177 126,049 18,087 551 240 50,828 50,994 \$527,893 293,940 157,105 5,875 500 6,880 1,063	Shellbark, Waluut, Grape vines,   Aggregates.  Products.  Animal products, Clothing, needle-work, etc., Dairy products, Food products, Itothouse and hotbed products, Itothouse and beverages, Poultry products, Wood products, Wooden goods, Other products, Fruits, berries, and nuts, Itay, straw, and fodder, Meats and game. Vegetables,	776 36 108 1,295	\$428,38 \$428,38 36,42 4,099 5,70 2,75 8,70 14,48 11,48 1
Cultivated: Hay (used for), Principal crops (used for), Market gardens, Orchards. Seed gardens, Other cultivated,  Uncultivated: Permanent pasture, Other unimproved, Unimprovable, Mines, quarries, pits. etc., Woodland: Over 30 years' growth, Of 30 years or less,	acres acres acres acres acres acres acres acres acres acres acres acres acres acres acres	3,641/ <sub>2</sub> 2,554/ <sub>2</sub> 10/ <sub>2</sub> 156 11/ <sub>2</sub> 732 6,662/ <sub>2</sub> 119/ <sub>3</sub> 119/ <sub>4</sub> 5/ <sub>4</sub> 770/ <sub>5</sub> 2,476/ <sub>5</sub> 314 309 4 72 38 26 94	317,491 208,166 750 11,930 33,177 126,049 18,087 240 50,828 50,994 \$527,893 293,940 157,105 5,875 5,075 6,880 1,063 1,995 7,200	Shellbark, Waluut, Grape vines,  Products.  Animal products, Clothing, needle-work, etc., Dairy products, Food products, Greenhouse products, If othouse and hotbed products, Liquors and beverages, Poultry products, Wooden goods, Other products, Wooden goods, Christ, berries, and nuts, Hay, straw, and fodder, Meats and game, Vegetables,  Property.	776 36 108 1,295	\$17 91 91 1,956 \$428,383 30,422 4,099 2,753 8,707 14,483 90,383 41,933 21,444 \$1,601,92
Cultivated: Hay (used for), Principal crops (used for), Market gardens, Orchards. Seed gardens, Other entitvated, Uncultivated: Permanent pasture, Other unimproved, Unimprovable, Mines, quarries, pits. etc., Woodland: Over 30 years' growth, Of 30 years or loss,	acres acres acres acres acres acres acres acres acres acres acres acres acres acres acres	3,641½ 2,554½ 10½ 156 6,662½ 1,492¼ 119½ 770½ 2,476½ 314 309 37 4 72 38 26 94	317,491 208,166 750 11,930 33,177 126,049 18,087 551,994 \$527,893 293,940 137,105 5,875 500 6,880 1,965 7,200 2,005	Shellbark, Waluut, Grape vines,  Products.  Animal products, Clothing, needle-work, etc., Dairy products, Food products, Greenhouse products, If othouse and hotbed products, Liquors and beverages, Poultry products, Wooden goods, Other products, Wooden goods, Christ, berries, and nuts, Hay, straw, and fodder, Meats and game, Vegetables,  Property.	776 36 108 1,295	\$17 94 414 1,956 \$428,383 94,122 4,099 56 8,700 14,483 16,299 35,599 6,288 99,383 41,933 21,444 \$1,601,923
Cultivated: Hay (used for), Principal crops (used for), Market gardens, Orchards. Seed gardens, Other entivated, Uncultivated: Permanent pasture, Other unimproved, Unimprovable, Mines, quarries, pits. etc., Woodland: Over 30 years' growth, Of 30 years or less,	acres acres acres acres acres acres acres acres acres acres acres acres acres acres acres	3,641/3 2,5543/2 10/3 15/6 11/2 732 6,662/3 11/9/3 5/4 770/3 2,476/3 314 300 37 4 72 38 26 94 29 5	317,491 208,166 750 11,930 33,177 126,049 18,087 551 240 50,828 50,994 \$527,893 293,940 157,106 5,875 500 6,880 1,965 7,200 2,005	Shellbark, Waluut, Grape vines,  Products.  Animal products, Clothing, needle-work, etc., Dairy products, Food products, Greenhouse products, If othouse and hotbed products, Liquors and beverages, Poultry products, Wooden goods, Other products, Wooden goods, Christ, berries, and nuts, Hay, straw, and fodder, Meats and game, Vegetables,  Property.	776 36 108 1,295	\$17 96 410 1,950 \$428,381 94,122 4,099 55 8,707 14,483 16,299 35,593 6,288 99,381 41,933 21,446
Cultivated: Hay (used for), Principal crops (used for), Market gardens, Orchards. Seed gardens, Other cultivated, Uncultivated: Permanent pasture, Other unimproved, L'nimprovable, Mines, quarries, pits. etc., Woodland: Over 30 years' growth, Of 30 years or less,	acres acres acres acres acres acres acres acres acres acres acres acres acres acres acres	3,641½ 2,554½ 10½ 156 6,662½ 1,492¼ 119½ 770½ 2,476½ 314 309 37 4 72 38 26 94	317,491 208,166 750 11,930 33,177 126,049 18,087 551,994 \$527,893 293,940 137,105 5,875 500 6,880 1,965 7,200 2,005	Shellbark, Waluut, Grape vines,   Aggregates.  Products.  Animal products, Clothing, needle-work, etc., Dairy products, Food products, Itothouse and hotbed products, Itothouse and beverages, Poultry products, Wood products, Wooden goods, Other products, Fruits, berries, and nuts, Itay, straw, and fodder, Meats and game. Vegetables,	776 36 108 1,295	\$17 96 410 1,950 \$428,381 94,122 4,099 55 8,707 14,483 16,299 35,593 6,288 99,381 41,933 21,446

COUNTY OF FRANKLIN. TOWN OF ERVING.

PRODUCTS AND PROPERTY.	Quantity	Value	PRODUCTS AND PROPERTY.	Quantity	Value
Products.			Fruits, Berries, and Nats - Con.		
Animal Products.		\$1,980	Currants, qts. Grapes, bu.	40	\$4
Beeswax (sale), lbs.	212	1		91 <u>/</u> 335	8 4
Calf skins,	27	1 4	Hugh laborries ats	85	18
Candles (use), lbs. Hides. Honey, lbs. Manure, cords Pelts, two cords Wool: other than merino	14	44	Melons, Pears, bu. Plums, bu. Strawberries, qts.	300 36	17 15
Honey,	250 313	48 1,785	Plums, bu.	25	72
Pelts,	6	2	Strawberries,	170	18
wool: other than mermo or Saxony, lbs.	140	95	Hay, Straw, and Folder.		<b>\$6,72</b> 5
Dairy Products.		\$7,641	Hay, clover tons English	11	128
Butter (sale), lbs.	7,692	1,907	meadow tons	325 12	5,081 97
(use), lbs. Cheese (sale), lbs. Cream,	5,111	1,194	not classified, tons	66	926
Cream, gals.	125	125	Fodder, corn tons	19 15	204 94
MHE, gais.	35,497	4,408	oat tons	5½ 8	61
Food Products.		\$35S	Straw,	15 5½ 8 160	91 43
Canned fruit (use),	421 14	54 4	Meats and Game.		\$2,205
Dried truit (sale), lbs.	25	2	Beef lbs.	11,508	787
lce,	25	70	Mutton, ibs.	1,280	70
Maple molasses (sale), gals.	51	51	Mutton, ibs. Pork, bs. Veal, ibs.	14,060 7,290	842 506
Maple sugar (sale), lbs.	40	5	Vegetables.	1	21 800
Pickles (sale) lbs.	295	54 4 2 2 70 51 39 5 6 17 39 40	Asparagus, b'neh's Beans, bu. string and shell bu. Deets, table bu. Cabbage, heads Carrots, bu. Colery, o'nch's Corn. green bu. Lettuee, heads Parsnips, bu. Potatoes, bu. Potatoes, bu. Squashes, bu. Turnips, table bu. Turnips, table bu.	20	\$1,603 2
(use) bbls.	112	17	Beans, bu.	41	85
Vinegar (sale), gals.	170	39	String and shell . bu.	2	6
idee,, gate.	102	40	Cabbage, heads	720	34
Liquors and Beverages.	2,669 5,297 19 30	\$514	Carrots, bu.	100	8 10
Cider (sale), gals.	2,669	149	Corn. green bu.	53	21
(use), gals. Cider, boiled (sale), gals. (use), gals.	19	38	Lettuce, heads	75	1 1
(use), . gals.	30	50	Parsnips, bu.	2	1
Poultry Products.		\$793	Pease, green bu. Potatoes, bu.	2,552	1,295
Eggs doz.	3,111	652	Pumpkins,	11,400	39
Eggs doz. Feathers, lbs. Manure, hen and bird . bu.	25	39	Tomatoes, bu. Turnips, table bu.	5	73 4
Poultry, dressed: chickens, lbs. Poultry, dressed: turkeys, lbs.	559 50	90	Turnips, table bu.	51	13
			Danasta		
Wood Products.	338	\$4,950			
Ashes (use), bu. Fence rails (use),	1,000	95	Land. acres	0.0001.	
Firewood (sale) aneda		100	Cultivated:	8,3391	\$148,044
(nea) cords	428	100 1,295	Cultivated: Hay (used for), acres	434	11,177
(use), cords Lumber (sale), M ft.	428 408 100	100 1,295 1,110 1,000	Hay (used for), acres Principal crops (used for), acres	434 1413,	11,177 3,612
(use),	428 408 100 7	100 1,295 1,110 1,000 80	Hay (used for), acres	434	11,177 3,612
(use), cords Lumber (sale), M ft. (use), Mft. Posts, fence (use), Railroad sleepers,	428 408 100 7 240 2,925	100 1,295 1,110 1,000	Hay (used for) acres Principal crops (used for), acres Orchards, acres Other cultivated, acres Uncultivated:	434 14134 413 176	11,177 3,612 225 2,845
	1	100 1,295 1,110 1,000 80 29 1,241	Hay (used for) acres Principal crops (used for), acres Orchards, acres Other cultivated, acres  Uncultivated: Permanent pasture acres	434 14134 412 176	11,177 3,612 225 2,845
Other Products. Seeds, garden, field, and		100 1,295 1,110 1,000 80 29	Hay (used for), acres Principal crops (used for), acres Orchards, acres Other cultivated, acres Uncultivated: Permanent pasture, acres Other unimproved, acres Unimprovable, acres	434 141% 41°2 176 1,634°2 418°4 25	11,177 3,612 225 2,545 14,738 1,059 826
Other Products. Seeds, garden, field, and		100 1,295 1,110 1,000 80 29 1,241 \$19	Hay (used for) acres Principal crops (used for), acres Orchards, acres Other cultivated, acres  Uncultivated: Permanent pasture acres	434 141% 41°2 176 1,634°2 418°4 25	11,177 3,612 225 2,545 14,738 1,059
Other Products. Seeds, garden, field, and		100 1,295 1,110 1,000 80 29 1,241 \$19	Hay (used for), acres Principal crops (used for), acres Orchards, acres Other cultivated, acres Uncultivated: Permanent pasture, acres Other unimproved, acres Unimproved, acres Unimproved, acres Unimproved, acres Unimproved, acres Woodland:	1,604 <sup>1</sup> / <sub>2</sub> 410 <sup>1</sup> / <sub>4</sub> 176 1,604 <sup>1</sup> / <sub>2</sub> 410 <sup>1</sup> / <sub>4</sub> 11	11,177 3,612 225 2,845 14,738 1,059 826 120
Other Products. Seeds, garden, field, and flower lbs. Soft soap (use), bbls.  Cereals.	2 312	100 1,295 1,110 1,000 80 29 1,241 \$19	Hay (used for), acres Principal crops (used for), acres Orchards, acres Other cultivated, acres Uncultivated: Permanent pasture, acres Other unimproved, acres Unimproved, acres Unimproved, acres Unimproved, acres Unimproved, acres Woodland:	1,604 <sup>1</sup> / <sub>2</sub> 410 <sup>1</sup> / <sub>4</sub> 176 1,604 <sup>1</sup> / <sub>2</sub> 410 <sup>1</sup> / <sub>4</sub> 11	11,177 3,612 225 2,845 14,738 1,059 826 120
Other Products. Seeds, garden, field, and flower lbs. Soft soap (use), bbls. Cereals. Buckwheat, bu.	2 3½ 	100 1,295 1,110 1,000 80 29 1,241 \$19 2 17 \$1,290 95	Hay (used for), acres Principal crops (used for), acres Orchards, acres Other cultivated, acres Uncultivated: Permanent pasture, acres Other unimproved, acres Unimprovable acres Mines, quarries, pits, etc., acres Woodland: Over 30 years' growth, acres Of 50 years or less, acres	434 14174 4176 1,6047 <sub>2</sub> 4135 <sub>4</sub> 28 11 3,1187 2,0777 <sub>4</sub>	11,177 3,612 225 2,545 14,738 1,059 826 120 65,616 20,026
Other Products. Seeds, garden, field, and flower. Ibs. Soft soap (use), bbls.  Cereals. Buckwheat, bn. Corn, Indian bu.	2 3½ 	100 1,295 1,110 1,000 80 1,241 \$19 2 17 \$1,290 95 697 51	Hay (used for), acres Principal crops (used for), acres Orchards, acres Other cultivated, acres Uncultivated: Permanent pasture, acres Other unimproved, acres Unimprovable, acres Mines, quarries, pits, etc., acres Woodland: Over 30 years' growth, acres Of 30 years or less, acres Buildings.	404 14124 412 176 1,6042 41034 28 11 3,1187 2,0773	11,177 3,612 225 2,845 14,738 1,059 826 120 65,616 20,026 \$40,608
Other Products. Seeds, garden, field, and flower lbs. Soft soap (use), bbls.  Cereals. Buckwheat,	2 3½	1,205 1,110 1,000 80 29 1,241 \$19 2 17 \$1,290 95 697 51	Hay (used for), acres Principal crops (used for), acres Orchards, acres Other cultivated, acres Uncultivated: Permanent pasture, acres Other unimproved, acres Unimprovable, acres Woodland: Over 30 years' growth, acres Of 30 years or less, acres Buildings. Dwelling-houses. Barns.	404 14124 412 176 1,60412 41314 25 11 3,1187 2,67774	11,177 8,612 225 2,545 14,738 1,059 826 120 65,616 20,526 \$40,608 25,625 11,175
Other Products. Seeds, garden, field, and flower lbs. Soft soap (use), bbls.  Cereals. Buckwheat,	2 3½ 	100 1,295 1,110 1,000 80 1,241 \$19 2 17 \$1,290 95 697 51	Hay (used for), acres Principal crops (used for), acres Orchards, acres Other cultivated, acres Other cultivated: Permanent pasture, acres Other unimproved, acres Unimprovable, acres Unimprovable, acres Woodland: Over 30 years' growth, acres Of 30 years or less, acres  Buildings. Dwelling-houses. Barns. Carriage-houses.	1,604% 41314 176 1,604% 4134 28 11 3,1187 2,677% 39	11,177 3,612 225 2,345 14,738 1,059 826 120 65,616 20,526 \$40,608 25,925 11,175
Other Products.  Seeds, garden, field, and flower lbs. Soft soap (use) bbls.  Cereals.  Buckwheat,	33/4 31/4 11/5 1,628 48/4 405 240 44	100 1,295 1,110 1,000 80 29 1,241 \$19 217 \$1,290 95 697 51 1201 124 52	Hay (used for), acres Principal crops (used for), acres Orchards, acres Other cultivated, acres Uncultivated: Permanent pasture, acres Other unimproved, acres Unimprovable, acres Mines, quarries, pits, etc., acres Woodland: Over 30 years' growth, acres Of 30 years or less, acres Buildings.  Dwelling-houses. Barns. Carriage-houses. Granaries, Ice-houses,	434 14174 4472 1766 1,664972 41614 25 11 3,1187 2,67774 4 4 4 11 7	11,177 3,612 225 2,345 14,738 1,059 86,616 20,326 \$40,608 25,925 111,175 160 455
Other Products.  Seeds, garden, field, and flower lbs. Soft soap (use) bbls.  Cereals.  Buckwheat,	2 3) <sub>2</sub> 113 1,228 481 <sub>2</sub> 405 240 44	100 1,295 1,110 1,000 29 1,241 \$19 2 17 \$1,290 95 667 51 201 124 52 \$2,511	Hay (used for), acres Principal crops (used for), acres Orchards, acres Other cultivated, acres Uncultivated: Permanent pasture, acres Other unimproved, acres Unimprovable, acres Unimprovable, acres Mines, quarries, pits, etc., acres Woodland: Over 30 years' growth, acres Of 30 years or less, acres  Baildings. Dwelling-houses. Barns. Carriage-houses. Granaries, Ice-houses, Outbuildings,	404 14124 412 176 1,60412 41314 28 11 3,1187 2,97774	11,177 3,612 225 2,845 14,738 1,059 826 120 65,616 22,326 \$40,608 25,925 111,75 160 455 108
Other Products.  Seeds, garden, field, and flower lbs. Soft soap (use) bbls.  Cereals.  Buckwheat,	2 3/2 113 1,228 44812 405 249 44 9,978 25	100 1,295 1,110 1,000 29 1,241 \$19 21 1,241 \$19 45 2,2511 2,206 \$2,511 2,206 2 2	Hay (used for), acres Principal crops (used for), acres Orchards, acres Orchards, acres Other cultivated, acres Uncultivated: Permanent pasture, acres Other unimproved, acres Unimprovable, acres Unimprovable, acres Mines, quarries, pits, etc., acres Woodland: Over 30 years' growth, acres Of 30 years or less, acres  Baildings. Dwelling-houses. Barns. Carriage-houses. Granaries, Ite-houses, Outbuildings, Other buildings,	434 14134 442 176 1,6042 28 11 3,1187 2,0773 4 4 11 7 8	11,177 3,612 225 2,845 14,738 1,059 826 120 65,616 20,326 \$40,608 25,925 11,175 160 455 108 283 2,500
Other Products.  Seeds, garden, field, and flower lbs. Soft soap (use), bbls.  Cereals.  Buckwheat, bn. Corn, Indian bn. pop bn. Qats, bn. Rye, bn. Wheat, bn.  Fruits, Ecrries, and Xuts.  Apples. bu. Blackberries, qts. Bueberries, qts.	2 31/2 113 1,228 481/2 405 249 44  9,978 25 40	100 1,295 1,110 1,000 80 29 1,241 \$19 27 17 \$1,290 95 69 7 51 201 124 52 2,511 2,295 2	Hay (used for), acres Principal crops (used for), acres Orchards, acres Other cultivated, acres Uncultivated: Permanent pasture, acres Other unimproved, acres Unimprovable, acres Unimprovable, acres Woodland: Over 30 years' growth, acres Of 30 years or less, acres Buildings. Dwelling-houses. Granaries, Ice-houses, Outbuildings, Other buildings,  Machines, Implements, etc.	434 14174 412 176 1,60112 41314 28 11 3,1187 2,57774 4 4 11 7 8	11,177 3,612 225 2,845 14,738 1,059 826 120 65,616 22,326 \$40,608 25,925 11,175 100 455 108 284 2,500
Other Products.  Serds, garden, field, and flower lbs.  Soft soap (use) bbls.  Cereals.  Buckwheat, bn. Corn, Indian bn. pop bn. Rye, bn. Wheat, bn.  Fruits, Eerries, and Xuts.  Apples bu. Blackberries, qts. Blueberries, qts. Buternuts, bn. Corn, Indian bn. pop thu. pop th	2 3/2 113 1,228 481/2 405 240 44  9,978 25 40 25	100 1,295 1,110 1,000 829 1,241 \$19 217 \$1,290 95 51 201 1,244 52 \$2,511 2,293 12 2	Hay (used for), acres Principal crops (used for), acres Orchards, acres Other cultivated, acres Uncultivated: Permanent pasture, acres Other unimproved, acres Other unimproved, acres Unimprovable, acres Woodland: Over 30 years' growth, acres Of 30 years' growth, acres Buildings. Dwelling-houses. Barns. Carriage-houses. Icarnage-houses. Icarnage-houses, other buildings, Other buildings, Other buildings, Other buildings, Other buildings, Other buildings, Other buildings, Other buildings, Other buildings, Other buildings, Other buildings, Machines, Implements, etc. Carts, wagons, harnesses, etc.	434 14134 442 176 1,6042 28 11 3,1187 2,0773 4 4 11 7 8	11,177 3,612 225 2,845 14,738 1,059 826 120 65,616 20,326 \$40,608 25,925 11,175 160 455 108 285 285 2,850
Seeds, garden, field, and alower	2 312 113 1,228 4813 490 249 44 	100 1,295 1,110 1,000 80 99 1,241 \$19 27 77 \$1,290 955 697 51 201 124 52 225 225 12 225 17 7	Hay (used for), acres Principal crops (used for), acres Orchards, acres Other cultivated, acres Uncultivated: Permanent pasture, acres Other unimproved, acres Unimprovable, acres Unimprovable, acres Woodland: Over 30 years' growth, acres Of 30 years' growth, acres Of 30 years less, acres  Buildings. Dwelling-houses. Granaries, Ice-houses, Outbuildings, Other buildings, Other buildings,  Machines, Implements, etc. Carts, wagous, harnesses, etc., Cultivators, Feed cutters,	434 14124 412 176 1,60412 41314 25 11 3,1187 2,97774	11,177 3,612 225 2,845 14,738 1,059 826 62,326 240,608 25,616 20,526 11,175 109 45,516 45,516
Other Products.  Serds, garden, field, and flower	2 3/2 113 1,228 481/2 405 240 44  9,978 25 40 25	100 1,295 1,110 1,000 829 1,241 \$19 217 \$1,290 95 51 201 1,244 52 \$2,511 2,293 12 2	Hay (used for), acres Principal crops (used for), acres Orchards, oneres Orchards, acres Other cultivated, acres Uncultivated: Permanent pasture, acres Other unimproved, acres Unimprovable, acres Unimprovable, acres Mines, quarries, pits, etc., acres Woodland: Over 30 years' growth, acres Of 30 years or less, acres Buildings. Dwelling-houses. Barns. Carriage-houses. Granaries, Ice-houses, Outbuildings, Other buildings, Machines, Implements, etc. Carts, wagous, harnesses, ctc., Cultivators,	434 14174 412 176 1,60192 28 11 3,1187 2,57774 4 4 11 7 8 9	11,177 3,612 225 2,845 1,059 120 65,616 29,326 \$40,608 25,925 11,175 160 455 108 25,025 11,75 25,025 108 25,025 11,75 11,75 11,7

County of Franklin. Town of Erving — Concluded.

PRODUCTS AND PROPERTY.	Quantity	Value	PRODUCTS AND PROPERTY. Quantity Value
Machines, Implements, etc Con.			Fruit Trues and Vines - Con.
Implements, Mowing machines. Plows, Other machines.  Pomestic Animals, e'	13 48 -	\$78 520 235 186 \$10,528	Pear,         200         \$288           Plum,         100         126           Quince.         40         57           Shellbark,         6         75           Grape vines,         39         57
Bees (swarms of),	23 9	182 211	Aggregates.
Calves, Dogs, Heifers, Hens and chickens. Horses, Lambs, Mich cows, Oxen, Pigs, Sheep: other than merino or Saxony, Other animals,	29 18 23 849 60 37 25 96 18 51	267 275 405 421 523 2,075 96 8,071 1,419 102 256 375	Products.         \$30,589           Animal products,         1,980           Dairy products,         7,641           Food products,         358           Liquors and beverages,         514           Poultry products,         793           Wood products,         49,59           Other products,         19           Cereals,         1,290           Fruits, berries, and nuts,         2,511           Hay, straw, and fodder,         6,725           Meats and game,         2,205           Vegetables,         1,663
Fruit Trees and Vincs.  Apple,	3,046 47 20 69 90 56	\$4,191 3,162 135 26 124 124 37	Property.   \$188,226     Land.   129,544     Buildings.   40,638     Machines, implements, etc.   3,355     Domestic animals, etc.   10,528     Fruit trees and vines   4,101

# COUNTY OF FRANKLIN. TOWN OF GILL.

Products.			Liquors and Bererages.		\$1.190
Animal Products.	1	\$11,181	Cider sale ,	10,751	กับย 504
Beeswax (sale), lbs.	16	6	Cider, boiled (sale) gals.	28	21
Calf skins,	3		(us gals.	105	71
Candles (sale), lbs.	20	2 .	Wine (use), gals.	5	
(use), lbs.	180	31	•		
Tides,	25	59	Nursery Products.	1.	\$28
Ioney, lbs.	596 2,54013	129 10,577		1	2:
Manure, cords Wool: other than merino	2,040/2	10,511	Trees, fruit	20	2.
or Saxony, lbs.	508	75			
• •			Poultry Products.		80,749
Clothing, Needle-work, etc.		\$58	· ·	26,443	5,328
'reclicted goods (sale),	_	8	Eggs, doz.	20,443	4(
Hats (including "work on"),	650	28	Feathers,	55	30
dittens (sale), pairs	16	22	Manure, hen and tird . bu.	1,::63	
•			Poultry, dressed : chickens, lbs.	5,640	881
Dairy Products.		\$37,435	Poultry, dressed: turkeys lbs.	172	3:
Butter (sale), lbs.	47,200	10,931			
(use), lbs.	13,316	3,013	Wood Products.		812,260
Tream, gals.	33	113		1,485	85
Milk, gals.	205,169	23,458	Ashes (use), bu. Fence rails (use),	220	15
		44.000	Firewood (sale , cords	410	7.5
Food Products.		\$1,268	use cords	1,684	3,600
Canned fruit (use), lbs.	2,651	262	Lumber (sale , M ft.	35	36,
'atsup (use),	42	9	(use), M ft.	103 5	1,48
Dried fruit (sale), lbs.	20 430	2 30	Posts, fence (sale	2,050	70.
(use , lbs. Horse radish, grated (use), bot's	26		Railroad sleepers,	20,930	5,420
lce, tons	25014		Ranfoad siecpers,	2	0,12
Maple molasses (use). gals.	35	35			
Pickles (sale), bbls.	3	15	Other $P_l$ oducts.		847
(use), bbls.	2417	152	Hops, lbs.	1,516	159
Vinegar (sale), gals.	407		Seeds, garden, field, and	1	
(use), gals.	1,564	230	llower lts.	5	32
0 1 1 1		851	Tobacco, lbs.	4,000	() Zi
Greenhouse Products.		•			
Plants, flowering and other .	-	51	Cereuls.		<b>\$10,43</b>
			Barley, bu.	7	1
Hothouse and Hothed Products.		\$183	Buckwheat bu.	50	
Cabbage plants,	10,300	109	Corn, Indian bu.	11,444	
Celery plants,	1,550	74	pop bu.	50	7

COUNTY OF FRANKLIN. TOWN OF GILL - Continued.

PRODUCTS AND PROPER	Quant	ity Value	PRODUCTS AND PROPERTY.	Quantity	14.
Cereals - Con.		1	Land — Con.		
	bu. 4,43	2 \$2,013			
Rye,	bu. 3,19	914 1,018	Permanent pasture, acres	4,2521	. 481,070
Wheat,	bn. Is	0 150	Other unimproved, acres Unimprovable, acres	162	1,654
Fruits, Berries, and No		. \$6,645	Mines, quarries, pits, etc., acres	192 12	1,812
		- /		1-	200
Apples,	bu. 24,88 qts.   23	7 4,580	Woodland		
Blueberries		0 95	Over 30 years' growth, . acres	9374	36,367
Butternuts	bu. 17-		Of 30 years or less, acres	1,144	22,404
'hestnuts,	bu. 13				
itron,	bu. 4		Buildings.		\$154,090
'rab-apples, 'ramberries, 'urrants, 'trapes,	bbls.	7 53			
Qurrants,	qts. 11:		Dwelling-houses,	115 129	\$3,625
rapes,	hu. 1 4:		Barus,	34	50,712 3,680
Inckleberries	ats. 4	6 5	Cider mills,	4	47
delons,	11,21	1,087	Granaries	31	2.260
ears,	bu. 129		Hen-houses	9 21	( 696) ( 508)
Duinces.	bu. 1- bu. 1:		Ontbuildings	9	86.1
Plums, Quinces, Laspberries, Shelibarks, Strawberries,	qts. 170		Sheds	82	4,200
hellbarks,	bu. 13	) 171	Shops,	12	1,110
Strawberries,	qts. 4,633	505	Tobacco barns,	21	0,005 635
Hay, Straw, and Fodd	r.	. \$34,525	Just offidings,	_	
	1				
	tons 16- tons 1,500		Machines, Implements, etc.		\$22,500
meadow	tons 13	1 1,272	Carts, wagons, harnesses, etc.,	_	14,7.2
	tons	2 26	Cultivators,	96	4
not classified			Feed entters,	95	1.20
Straw,	tons 20		Harrows	90	1 12
corn	tons 30	034 1,451	Hay cutters	27 21	1 55
dry	tons   15:	2 9.7	Horse hoes,	11	15.
oat	tons 3	112 474	Horse rakes	51	921
Reets (for stock).	tons stons bu. S1		Implements,	-	1,263
Beets (for stock), Furnips (for stock),	bu. 990		Implements, Mowing machines. Plows,	68 164	2,016
			Seed sowers,	1.7.1	20
Meats and Game.			Other machines,	_	299
	lbs. 50,790	3,452			
Iutten,	lbs. 956	81	Domestic Animals, etc.		\$45,055
Pork	lbs. 57,896 lbs. 306	5   3,847	Pom and intimited, etc.		
Veal,	lbs. 22,45	5 1,474	Bees swarms of),	32	158
			Bulls	25 132	910
Vegetables.		\$9,376	Colts,	18	] 1, 29 ] 1, 70
Geans,	bu. 225	21, 418	Colts,	37	297
Seans,	bu. 22	113 148	Ducks,	12	5
		35   35   794	Guinea fowls,	165	2,045
'arrors.	heads 20,356 bn. 129 heads 100 b'neh's 1,23 bu. ( 2,59)		Hens and chickens,	5,190	1 2,468
'authlower,	heads 100	10	Hegs,	236	1.0 80
lelery,	b'nch's 1,23:		Horses,	151	14,500
Tarrots, lathlower, letery, Jonn, green Jucumber-	bu. / 2,59	3   193   7   1,515	Lambs,	464	17,52
Sucummers	2,400	5 1,515	Milch cows.	26	2,250
Dandelion	bu.		Oxen,	237	\$1.5
	heads 150		Sleep; other than merino or	4.00	
	bu. 149		Saxony,	108	2,057
Parsnips,	bu. 2:		Steers,	13	1 71
green		014 63	Other animals,	-	120
Potatoes,	bu. 8.08	2 3,907		1	İ
	lbs. 50,40 lbs. 35	0 185 5 13	Positi T I Tit		0.70 0.00
	lbs. 21,94		Fruit Trees and Vines.		\$10,528
Fomatoes,	bu. 12	4 70	Apple,	5,950	11,700
rurnips, table	bu. 28		Briternut,	150	211
Not classified,	•	- 1,019	Cherry,	205	1 304
			Chestnut,	53	- 4
Property.			Hickory,	23	25
T	0.10	91 2071 613	Mulherry,	271	85
Land.	acres 9,10	3), \$271,041	Peach,	251	635
	acres 1,55	82,025	' Plum,	57	**
Principal crops (used for),	acres 60	931 89,626	Quince,	200	157
Market gardens,	acres 1	9   1,082	Shellbark,	176	857
	acres 4 acres 8		Walnut,	198	2 0
				100	

COUNTY OF FRANKLIN. TOWN OF GILL — Concluded.

PRODUCTS AND PROPERTY.	Quant	ity	Value	PRODUCTS AND PROPERTY.		Quar	itity	Value
Aggregates.				Aggregates - C	on.			
Products.			\$140,733	Products - Con.				
Animal products, Clothing, needle-work, etc., Dairy products, Food products, Greenhouse products,	:		11,181 58 37,435 1,268 51	Fruits, berries, and nuts, Hay, straw, and fodder, Meats and game,	:		:	\$6,645 34,525 8,872 9,376
Hothouse and hotbed products, . Liquors and beverages,			183 1,193	Property.				\$511,086
Nursery products, Poultry products, Wood products, Other products, Cereals,	:	:	$ \begin{array}{c c} 25 \\ 6,748 \\ 12,260 \end{array} $	Land, Buildings, Machines, implements, etc., Domestic animals, etc., Fruit trees and vines,	:	:		271,041 154,990 22,539 48,688 13,828

## COUNTY OF FRANKLIN. TOWN OF GREENFIELD.

Calif skins,	Products.			Wood Products - Con.		
Candide (use),   lbs.   doc   doc   doc   lbs.   doc	Animat Products.		\$18,681	Firewood (sale), cords		
Hides,	Calf skins,			(use), cords		
Or Saxony,   Ibs.	Candles (use), lbs.			(use), M ft.	127	1,790
Or Saxony,   Ibs.	Honey, lbs.	200	40	Posts, fence (sale),		160
Or Saxony,   Ibs.	Manure, cords		18,009	Railroad sleepers.		
Or Saxony,   Ibs.	Wool, Saxony lbs.		31		,,,,,,,,,,,,,,,,,,,,,,,,,,,,,,,,,,,,,,,	
Dairy Products.	Wool. other than merino					1 -
Butter (sale),	or Saxony, lbs.	713	148	Brooms (sale),		
Butter (sale),	Dairy Products.		\$69,125	Brushes (sale),		
Checse (use),   bbs.   300   45   45   Corn, broom   lbs.   60   2	Butter (sale), lbs.	62,913				<b>⊅6.001</b>
Milk	(use), lbs.	17,285	4,333		1	
Food Products	Milk gals.			Hons lbs.		
Catsup (use),		· ·		Seeds, grass bu.	2	3
Catsup (use),				Soft soap (use), bbls.		
Dried fruit (sale)	Canned fruit (use), lbs.	4,435			1	0,041
Barley	Dried fruit (sale), lbs.	200	30			<b>\$13,8</b> 03
Raple molasses (sale)   gals   115   108   pop   bu   4,904   2,128   108   pop   bu   4,904   2,128   108   pop   bu   4,904   2,128   108   pop   bu   4,904   2,128   108   pop   bu   4,904   2,128   pop   bu   4,904   2,128   pop   bu   4,904   2,128   pop   bu   4,904   2,128   pop   bu   4,904   2,128   pop   bu   4,904   2,128   pop   bu   4,904   2,128   pop   bu   4,904   2,128   pop   bu   4,904   2,128   pop   bu   4,904   2,128   pop   bu   4,904   2,128   pop   bu   4,904   2,128   pop   bu   bu   4,904   2,128   pop   bu   bu   4,904   2,128   pop   bu   bu   4,904   2,128   pop   bu   bu   4,904   2,128   pop   bu   bu   4,904   2,128   pop   bu   bu   4,904   2,128   pop   bu   bu   4,904   2,128   pop   bu   bu   4,904   2,128   pop   bu   bu   4,904   2,128   pop   bu   bu   bu   4,904   2,128   pop   bu   bu   bu   4,904   2,128   pop   bu   bu   bu   bu   bu   bu   bu   b	(use), lbs.			Barley, bu.		
Maple sngar (use),   bls.   300   26   Ryee,   bu.   1,356   925   Pickles (use),   bls.   35   164   Wheat,   bu.   221   231   Wheat,   bu.   221   231   Wheat,   bu.   bu.   221   231   Wheat,   bu.   bu.   221   231   Wheat,   bu.   b	Itee. tops			Corn Indian bu.		
Maple sngar (use),   bls.   300   26   Ryee,   bu.   1,356   925   Pickles (use),   bls.   35   164   Wheat,   bu.   221   231   Wheat,   bu.   221   231   Wheat,   bu.   bu.   221   231   Wheat,   bu.   bu.   221   231   Wheat,   bu.   b	Maple molasses (sale), . gals.	115	108	pop bu.	6314	103
Pickles (use), (use), gals.         bbls. (use), gals.         35 (use), gals.         464 (use), gals.         Wheat, bu. (use), gals.         221 (use), gals.         231 (use), gals.         4,197 (use), gals.         1,197 (use), gals.         4,	(use), gais.			Oats, bu.		
Vinegar (sale),	Pickles (use), bbls.			Wheat, bu.		
Apples	Vinegar (sale), gals.					***
Blackberries   Style   Blackberries   Style   Blackberries   Style   Strawberries   S	(use), gais.	1,197	117			• /
Flowers, leaves, and vines, cut	$Greenhouse\ Products.$		\$1,700			
Tomato plants,   2,012   45   Melons,   1,846   178   248   Liquors and Beverages.   \$3,183   Plums,   bu.   4½   11   20   20   20   20   20   20   20	Flowers, leaves, and vines, cut .			Don't comment	236	76
Tomato plants,   2,012   45   Melons,   1,846   178   248   Liquors and Beverages.   \$3,183   Plums,   bu.   4½   11   20   20   20   20   20   20   20	Plants, flowering and other .	-	1,200	Chestrute bu	1 2	
Tomato plants,   2,012   45   Melons,   1,846   178   248   Liquors and Beverages.   \$3,183   Plums,   bu.   4½   11   20   20   20   20   20   20   20	Hathanes and Hathad Products		6111	Crab-apples, bu.	1001/	110
Tomato plants,   2,012   45   Melons,   1,846   178   248   Liquors and Beverages.   \$3,183   Plums,   bu.   4½   11   20   20   20   20   20   20   20	•	75.000		Cranberries, bbls.	1 156	6
Tomato plants,   2,012   45   Melons,   1,846   178   248   Liquors and Beverages.   \$3,183   Plums,   bu.   4½   11   20   20   20   20   20   20   20	Celery plants,			Grapes, dis.		
Liquors and Beverages	Tobacco plants,	15,000		lbs.		
Cider (sale)	Tomato plants,	2,012	49	Melons,	1,846	
Cider, Sate,   Sals,   17,974   577   10   10   1314   17   1315   25   10   10   10   10   10   10   10   1	Liquors and Beverages.		\$3,183	Plums, bu.	41/2	11
Cue-ch   Gale	Cider (sale), gals.	12,240		Quinces, bu.		
Wine (use), (use), gals.         3,733 (21)         1,913 (27)         Strawberries, gals.         415 (48)         629           Wine (use), gals.         21         27         Hay, Straw, and Fodder.         \$65,244           Poultry Products.         .         \$5,056         Hay, clover.         tons         12012         1,885           Eggs, .         .         doz.         15,432         2,965         Euglish.         tons         2,800         43,730           Feathers, .         .         1bs.         40         4         millet.         tons         44         61           Manure, hen and bird.         bu.         6115         1,043         not classified,         tons         18912         2,898           Poultry, dressed : chickens, lbs.         3,000         570         570         Straw, .         tons         20232         1,734           Poultry, dressed : trivkeys, lbs.         3,000         570	(115tr) gale	11,091		Shellbarks, bu.		25
Mine (use),	(use), gals.	3,733		Strawberries, qts.		629
$ \begin{array}{c ccccccccccccccccccccccccccccccccccc$	Wine (use), gals.	21		Hay, Straw, and Fodder.		\$65,244
Eggs,         doz.         15,432         2,965         Euglish meadow         tons         2,800         43,730           Feathers,         lbs.         40         4         meadow         tons         441         5,986           Manure, hen and bird         bu.         921         469         millet         tons         461         61           Poultry, dressed: chickens, lbs.         3,000         570         1,048         570         Straw.         tons         202°3         1,734           Straw.         tons         401         238         238         607         4,767         4,767           Ashes (use)         bu.         1,221         347         347         500	Poultry Products.		\$5,056		, ,	
$ \begin{array}{c ccccccccccccccccccccccccccccccccccc$	· ·	15.432	9.065	Euglish tons	2,800	43,730
$ \begin{array}{c ccccccccccccccccccccccccccccccccccc$	Feathers, lbs.	40	4	millet tons		
Poultry, dressed :turkeys, lbs.         3,000         570         Straw,		921	409	not classified tons	1891	2,839
Wood Products \$16,646   Grr . tons 173 4,707   Ashes (use), . bu. 1,221 347   oat . tons 66 670	Poultry, dressed: turkeys, lbs.			Straw, tons		
Ashes (use), bu. 1,221 347 oat tons 66 670	Wood Products		Ø16 616		703	4,767
Fence rails (use),				dry tons		2,587
					/2	

## ${\bf AGRICULTURAL\ PRODUCTS\ AND\ PROPERTY-Continued}.$

COUNTY OF FRANKLIN. TOWN OF GREENFIELD - Concluded.

PRODUCTS AND PROPER	TY.	Quantity	Value	PRODUCTS AND PROPERTY.	Quantity	Val
Hay, Straw, and Fodder-	- Con.			Machines, Implements, etc Con.		
Beets (for stock), Turnips (for stock),	bu.	533	\$166	Feed cutters,	79	\$
Turnips (for stock),	bu.	1,434	407	Harrows,	126	ı
				Hay cutters,	28 26	
Meats and Game.			\$31,703	Horse hoes,	17	
	lbs.	332,520	24,563	Horse powers,	7	
	lbs. Ibs.	6,940	804	Horse rakes,	92	1.
	lbs.	77,242 53	4,514 10	Implements,	3	1
Veal,	lbs.	30,172	1,812	Mowing machines,	98	3
				Plows,	192	1
Vegetables.			\$10,967	Reaping machines,	5 13	
Asparagus,	b'neh's	497	61	Threshing machines,	3	
Beans,	bu.	175%	370	Other machines,	-	
	bu. bu.	166 7	243 8			
Beets, table	bn.	222	187	Domestic Animals, etc.		\$79
Cabbage,	heads	14,705	699	Bees (swarms of),	10	1
Carrots,	bu.	218	118	Bulls,	25	
Caulillower,	h'ngh'a	37 6 5 5 1	340	Calves,	241 12	1
Corn. green	bit.	$6,581 \\ 651$	543	Dogs,	49	
Corn. green	bu. }	149	192	Ducks,	47	
	5	600	6	Heifers,	191	5
	bu. heads	1 600	1 22	Hens and chickens,	4,055 293	2
	bu.	\$1313	214	Hogs,	197	20
Oyster plant,	bu.	2	1	Lambs,	212	1
	bu.	35	24	Milch cows,	665	29
	bu.	197	238	Oxen,	83 289	6
	bu.	2	1	Sheep, Saxony	19	
Potatoes	bu.	11,958	5,809	Sheep: other than merino or	i	
	lbs.	165,525	336	Saxony,	197	1
radishes,	b'nch's lbs.	50 750	2 32	Steers,	167 117	5
	bu.	1	2	Other animals,	111	1
Squashes,	lbs.	26,032	276			
Tomatoes,	bu.	222	213	Fruit Trees and Vines.		Ø 17
Furnips, table	ъп.	287	121 900			\$47
not classified,		_	300	Apple,	9,475 143	42
Property.				Cherry,	33	
	acres	11 9961	\$493,804	Chestuut,	58 97	1
Cultivated:	acres	11,200,2	Q 100,301	Hickory,	23	
	acres	2,454	224,383	Pear,	648	1
Principal erops (used for),	acres	989	67,515	Pear,	87	
Market gardens,	acres	22 74	2,416	Quince,	\$9	
Orchards,	acres	54 35	6,690 2,680	Shellbark,	110	
react cultivated;	acres	50	2,000	Grape vines,	340	
Uncultivated:						
Permanent pasture,	acres	4,5441 <sub>2</sub> 591	99,572 9,024			
Other unimproved,	acres	15014	2,353	Aggregates.		
Mines. quarries, pits, etc.,	acres	1	1,000	11551054105.		1
Woodland:	i			Products.		+253
	acres	8021;	40,625	Animal products		13
Of 30 years or less,	acres	1,593	34,346	Dairy products, Food products, Greenhouse products.		69
Not classified,	acres	30	3,200	Food products,		4
				Unthouse and bott of products		1
Buildings.			8226,728	Hothouse and hotbed products, Liquors and beverages, Poultry products,		3
Dwelling houses,		115	122,400	Poultry products,		5
Barns,		138	71,805			16
Carriage-houses,	•	30 65	4,450 5.213	Other products		G
Granaries,	:	25	5,213 1,210	Cereals,		1::
Outbuildings, Sheds, Shops, Stables, Storchouses,		128	5,955	Woods products, Wooden goods, Other products, Cereals, Fruits, berries, and nuts, Hay, straw, and fodder, Woots and come		- 6
Sheds,		43	2,265	Hay, straw, and fodder,		65
enops,		17 7	900 1,500			31 I0
Stables	:	3	875		•	10
Lobacco barns,		28	8,725	Property.		\$992
Oalong borildings		-	1,930			400
other buildings,				Land, Buildings,		493 226
Other buildings,						0
Machines, Implements,	etc.		\$35,367	Machines, implements, etc., .		35
	ete.,		\$35,367 22,144 577	Buildings, Machines, implements, etc., Domestic animals, etc., Fruit trees and vines,		35 79 47

COUNTY OF FRANKLIN. TOWN OF HAWLEY.

PRODUCTS AND PROPERTY.	Quantity	Value	PRODUCTS AND PROPE	ERTY.	Quantity	Value
Products.			Cereals.			\$3,618
Animal Products.	• •	\$8,634	Barley,	. bu.	219	151
Calf skins,	6	3	Buckwheat, Corn, Iudiau	. bu. . bu.	104 5,384	7.5 2,754
Candles (use), lbs.	47 16	5 23	pop	. bu.	112	2
Honey, lbs.	525	122	Oats,	. bu.	1,467 12	597 9
Hides	1,67233	7,290 15	10,00		1-	3
Pelts,	245	67	Fruits, Berries, and	Nuts.		\$5,042
Wool, Saxony lbs.	50	12	Apples,	bu.	28,893	
Wool: other than merino or Saxony, lbs.	2,295	1,097	Apricots	. bu. . qts.	1,624	1 93
,	,		Blueberries,	. qts.	220	20
Clothing, Needle-work, etc.		\$90		. bu. . lbs.	41 100	14
Carpeting, rag (sale), . yds.	50	15	Crab-apples.	. bu.	9	3
Hats (including "work on"),	1,000 12	50 6	Crauberries,	. bbls.	41/3	36
Hats (including "work on"), Socks (sale), Stockings (sale), pairs	34	19	Grapes,	. bu. / lbs. (	19 <sup>1</sup> <sub>2</sub> \$50	29 13
, , , , , , , , , , , , , , , , , , ,			Huckleherries,	. qts.	200	18
Dairy Products.		\$29,964	Melous,	. bu.	19 80	1 52
Butter (sale), lbs.	45,838	10,823	Pears, Plums, Quinces,	. bu.	31	45
(use), lbs. Cheese (use), lbs.	13,419 120	3,074 14	Quinces,	. bu.	67	112
Milk, gals.	173,139	16,053	Raspberries, Strawberries,	. qts.	175 2,110	20 282
				. 4	-,	-0-
Food Products.		\$3,262	Hay. Straw, and Fo	ddir.		
Canned fruit (sale), lbs. (use), lbs.	325 969	184 184	Hay, clover	. tons	28	389
Dried fruit (sale , lbs.	52	2	English meadow	. tons	1,499 260	$\frac{16,478}{2,252}$
(use), lbs.	98	38	not classified, .	. tons	21115.	2.137
Ice, tons Maple molasses (sale), gals.	40 604	538	Straw,	. tons	$\frac{26}{3^{1/2}}$	158 32
(use). gals.	405	376	Fodder, barley coru	. tons	1401	516
Maple sugar (sale), lbs. (use), lbs.	10,110 11,285	1,028 933	dry	. tons	118	660
Pickles (use), bbls.	2	15		tons tons	102½ 1½	959 13
Vinegar (sale), gals. (use), gals.	156 476	25 71	Turnips (for stock), .	. bu.	1,115	204
(450),	2,10		Meats and Game	,		\$7,069
Greenhouse Products.		\$20	Beef,	. lbs.	38,645	2,571
Plants, flowering and other .	-	20	Mutton	. Ibs.	2,200 60,750	140
I ' 7 D		\$409	Pork,	. Ibs. . Ibs.	60,759 6,700	3,631 416
Liquors and Bererages.	0.000	162	Pork,	. Ibs.	75	11
Cider (sale), gals. (use), gals.	3,69 <b>S</b> 5,916	219				
Cider, boiled (salc) gals.	5	4	Vegetubles.			\$5,443
Wine (use), gals gals.	17 6	9 15	Beaus,	. bu.	1	6 1
in the (use), gate.	,		string and shell Beets, table	. bu.	11	1
Poultry Products.		\$2,726	Cabbage	. heads	14	11
Eggs doz.	10,728	2,142	Carrots,	. bu. . bu.	35 2	11 1
Manure, hen and bird . bu. Poultry, dressed: chickens, lbs.	635 2,257	251 263	Cucumbers	. bu.	4	3
Poultry, dressed turkeys, Ibs.	218	40	Pease, green	. bu. . bu.	- S	5 2
			Potatoes	. bu.	9,765	4,058
Wood Products.			Pumpkius,	. Ibs. . Ibs.	31,460 52	170 2
Ashes (sale), bu.	6 1,265	1 285	Rhubarb,	. lbs.	3,320	48
Bark eords	(19	386	Tomatoes.	. bu.	4	4
Firewood (sale), cords	910	3,206	Turnips, table Not classified,	. bu.	151	1,075
Hoop poles (sale)	1,267 $103,300$	3,895 454				,
Lumber (sale), M ft.	970	2,697	Property.			
(use), M ft. Posts, fence (use),	721 <sub>2</sub> 20	195			10.000	51.10 10=
Railroad sleepers,	200	77	Land.	acres	19,00212	\$109,167
Wood (for pulp., cords	100	403	Hav used for),	. acres	2,20315	29,976
Wooden Goods.		\$34	Principal crops (used for Orchards,	), acres	3251; 51,	5,298 180
Axe handles (sale),	42	15	Orenards,	. acres	0.2	100
(use),	10	-1	Uncultivated:	0.00001	9.105	37,296
Baskets (sale),	13 1	13 2	Permanent pasture, . Other unimproved, .	. acres	8,405 210	31,296 3S5
Ox-yokes (use),	1	-	Unimprovable,	. acres	1,43615	372
					1	
Other Products.		\$297	Woodland:			
Other Products.  Oil (sale), gals.  Soft soap (use), bbls.	638 35½	148	Woodland: Over 30 years' growth, Of 30 years or less,	. acres	3,462 2,9541 <sub>2</sub>	23,853 11,807

COUNTY OF FRANKLIN. TOWN OF HAWLEY - Concluded.

PROTECTS AND PROPERTY.	Quantity	Value	PRODUCTS AND PROPERTY.	Quantity	Value
Evildings.		\$81,835	Pomestic Anima's, etc Con.		
I'w. ling-houses,	115	46,510	Turkeys,	110	\$17
Barns,	141	28,065	Other animals,	-	131
arriage-houses,	5	375			
Granaries,	3	135	Fruit Trees and Vines.		\$7,20
Frist and saw mills,	7 24	3,750 \$20	Apple .	6,920	6,46
Sheds	5	1.180	Apricot,	1	
sugar-houses.	2)	7,752	Butternnt,	29	4
Ther didings,	_	248	Cherry.	19	1
			Crab-apple,	24	1
Machines, Implements, etc.		\$18,621	Peach,	233	290
'arts, wagons, harnesses, etc.,		12,674	Plum,	124	140
'ullivators,	69	220	Quince,	255	22
Feed cutters.	18	65 -	Grape vines.	1 123	10.
Larrow-,	7.5	431			
Hay enters,	11	7.0			
lay tedders	8	240			
Horse rakes,	55	577	Aggregates.		
Implements	- 1	1,924			
Mowing machines,	68	1.855	Products.		\$102,609
'low	112	\$23	Animal products,		8,63
Other machines,	-	330	Clothing, needle-work, etc.,		9,95
			Dairy products,		29.95
Domestic Animals, etc.		\$40,545	Food products		3,26
Bees swarms of),	25	176	Greenhouse products		20
Bulls,	24	549	Liquors and beverages,		403
'alves,	152	777	Poultry products		
"olts,	15	1,140	Wood products		
Dog	30	250	Wooden goods,		3
Ducks,	51	16	Other products.		29
reese.	8	16	Cercals		3,61
ruinea towls,	15 149	2.441	Fruits, berries, and nuts, Hay, straw, and fodder,		5,04: 23.79
leifers,	2.886	1.160	Meats and game,		7,069
logs.	119	1,654	Vegetables,		5,44
Horses,	130	11.125	• egetaores, • • • •		0,33
Lambs.	114	424	D		5055 10
Milch cows	362	11,990	Property.		\$257,46
)xen,	58	3,930	Land		109,16
Pigs	288	1,084	Buildings,		\$1,83
Sheep: other than merino or			Machines, implements, etc., .		18,62
Suxony,	460	1,564	Domestic animals, etc.,		40,54
Steers	79	1.937	Fruit trees and vines,		7,297

## COUNTY OF FRANKLIN. TOWN OF HEATH.

Products Inimal Products.  Becswax use, lbs. Calfisairs. lbs. Candies (use), lbs. Hides. lbs. Mature, cords Pelts.	10 36 226 29 315 2,016 <sup>1</sup> 5	\$5,174 4 16 29 \$2 63 7,586 6	Food Products - Con.   Ice	20 993 591 8,088 13,531 14 80 980	\$20 744 621 844 1,306 11 21 118
Wool Saxony lbs. Wool other than merino or Saxony, lbs.	279 1,817	60 328	Hothouse and Hothed Products. Cabbage plants,	100	\$4 1 3
" wiki ag, Needle-work, etc.  Hats including "work on"),  Knit goods 'sale',  Mittens 'sale',  Quilts 'sale',	1,831	\$76 60 3 3 10	•	3,170 9,196 16712 314	\$501 121 310 57 13
Dairy Products.	51,487 14,534 280 100 218,379	\$32,252 11,301 3,029 36 13 17,873			\$2,162 1,740 12 48 249 113
Food Products.  Canned fruit (use), lbs. Dried fruit (sale), lbs. (use), lbs.	3,960 100 302	\$4,614 894 7 28	Wood Products.  Ashes (sale), bu. (use), bu. Bark, cords		\$6,783 4 217 212

COUNTY OF FRANKLIN. TOWN OF HEATH - Continued.

PRODUCTS AND PROPERTY.	Quantity	Value	PRODUCTS AND PROPERTY.	Quantity	Value
Wood Products - Con.			Property.		
Fence rails (use),	. 725	\$32	Land. acres	15 7401/	\$127,980
Firewood (sale),	rds 421½	1,426	11	10,14074	φ121,900
(use), co Lumber (sale), M	rds 1,212 ft. 1263/2	2,674 1,169	Cultivated: Hay (used for), acres	2,35514	34,693
Lumber (sale), $M$ (use), $M$		1,049	Principal crops (used for), acres	37844	6.815
` ''			Orchards, acres	37 1/2	390
Wooden Goods.		\$16	Other cultivated, acres	104%	757
Axe handles (sale), (use),	24 26	5			
			Uncultivated: Permanent pasture, acres	7,79312	42,607
Other Products.	. 4	\$352 1	Other unimproved, acres Unimprovable, acres	27934 1,31234	815 6,394
Hops, bt			Ontmprovable, acres	1,512 4	0,054
Cereals.		\$5,777	Woodland:	0.0102/	00.040
Barley, bu	1	502	Over 30 years' growth, acres Of 30 years or less, acres	2,246¾ 1,232	28,240 7,269
Buckwheat, bu	. 203	154	J. 50 Junio V. Ress, ucres		',200
Corn, Indian bu			D		0115 110
Oats, bu		1,462	Buildings.		\$115,140
Oats, bu	. 60	43	Dwelling-houses,	139	63,950
Wheat, bu		20	Barns,	131 25	$ \begin{array}{c c} 34,275 \\ 2,325 \end{array} $
	1		Granaries,	25	2,325
Fruits, Berries, and Nuts	.	\$3,667	Grist and saw mills,	4	2,600
Apples, bu		3,316	Hen-houses,	10	155 450
Blackberries, qt		72 83	Outbuildings,	44	2,035
Blueberries, qt Butternuts, bu		19	Shops,	14	1,505
Cherries, bu	. 1	2	Stables,	19	2,025
Citron, lbs	350	14	Storehouses,	6 62	235 2,645
Crab-apples, bu Cranberries, bt	. 44 ls. 4	16 18	Other buildings,	-	615
Currants, qt	16	2	,		
Grapes, bu	. 5	4	Marking for the state of a		\$19,968
Pears, bu		40	Machines, Implements, etc.		φ10,000
Plums, br Quinces, bu		31	Carts, wagons, harnesses, etc.,	-	12,873
Quinces, bu Strawberries, qt		48	Cultivators,	63	221 51
•	1		Feed cutters,	12 97	34:1
Hay, Straw, and Fodder.		\$31,280	Hay cutters,	23	70
Hay, clover to	ns 47	669	Hay tedders,	5	210
English to	ns 1,32914	18,687	Horse rakes,	67	977 1,297
meadow to	ns 15	156	Implements,	79	2,314
millet to not classified, to		808 6,494	l'lows,	135	732
Straw, to	ns 123%		Seed sowers,	ā	27 854
Fodder, barley to	as 2	16	Other machines,	-	0.04
corn to		1,013			
dry to	$\begin{array}{c ccccccccccccccccccccccccccccccccccc$	1,290 1,010	Domestic Animals, etc.		\$49,514
rve· to	19 2	30	Bulls,	23	600
Beets (for stock), bu		37	Calves,	217	1,773
Turnips (for stock), bu	. 371	123	Colts,	29 21	2,165
		\$6,752	Heifers,	183	4,101
Meats and Game.	01.407		Hens and chickens,	2,529	1,160
Beef, lb		1,664 191	Hogs,	90	1,124
Mutton, lb Pork, lb		4,834	Horses,	136 199	13,410
Tripe, lb	3. 25	3	Milch cows,	385	14,854
Veâl,´ lb	820	60	Milch cows,	44	3,060
77 . 11		67 900	Pigs,	180	701
Vegetables.		\$7,869	Saxony,	272	1,061
Beans, bu		206	Steers,	140	4,509
string and shell by Beets, table		55	Turkeys, .	25	27 101
Cabbage, he	ads 3,959	219	Other animals,	-	101
Carrots, br	. 514	206			
Corn, green bt		27 66	Fruit Trees and Vines.		\$16,440
Cucumbers, bu		42	Apple,	8,383	15,175
Pease, bu	. 13	27	Bûtternut,	21	48
green bt	. 251/2	17	Cherry,	13 5	33 10
Potatoes, bu		5,397 437	Chestnut,	63	111
Pumpkins, lb Rhubarb, lb	40	1	Peach,	21	53
Squashes, lb	18,385	342	Pear,	196	527
Tomatoes, bu	. 17	11		108 38	214 57
Turnips, table bu	1	132 681	Quince,	167	212
Not classified,					

#### COUNTY OF FRANKLIN. TOWN OF HEATH - Concluded.

	Quai	atlty	Value	PRODUCTS AND PROPERTY Quantity Value
				Aggregates — Con.
			\$110,279	Products — Con.
:	:	:	8,174 76 32,252 4,614	Fruits, berries, and nuts,   \$3,60   Hay, straw, and fodder,   31,28   Meats and game,   6,75   Vegetables,   7,86
:		:	591	Property. \$329,049
:	:		2,162 6,783 16 352	Land,   127,08    Buildings,   115,118    Machines, implements, etc.,   19,96    Domestic animals, etc.,   49,51    Fruit trees and vines,   16,44
				\$110,279

## COUNTY OF FRANKLIN. TOWN OF LEVERETT.

Products.			Wood Products - Con.		1
Animal Products.		\$6,370	Posts, fence (use)	118	\$1:
Calf skins,	2	3	Railroad sleepers,	6,174	1,959
Calf skins,	10	2	Shingles (sale), M	29	1
Hides,	66 100	73 19	Wooden Goods.	1	   \$165
Vanure cords	1,2611/2				1
Wool: other than merino	1,201,2	0,220	Axe-handles (sale),	48	1-
or Saxony, lbs.	240	44	Baskets (sale),	300	148
Clothing, Needle-work, etc.		\$67	Other Products.		\$1,189
Carpeting, rag (sale), . yds.	50	38			. ,
Hats (including" work on "), .	270	29	Soft soap (use), bbls. Tobacco, lbs.	10,850	1,176
Dairy Products.		\$27,996			
Butter (sale), lbs.	42,214	9,985	Cereuls.		\$6,694
(use), lbs.	11,875	2,820	Barley, bu.	12	8
Cream, gals.	160	128	Buckwheat, bu. Corn, Indian bu.	18	11
Milk, gals.	137,553	15,063	Corn, Indian bu.	8,237 13	5,668
Food Products.		\$2,772	Oats, bu.	741	21 396
Canned fruit (nse), lbs.	2,949		Rye, bu.	910%	649
Catsup (use),	2,349	461 1	Wheat, bu.	41	31
Catsup (use), qts. Dried fruit (sale), lbs.	328	20			
(nga) lhe	1,212	99	Fruits, Berries, and Nuts.	1	\$6,140
lee, tons	219	445	, , , , , , , , , , , , , , , , , , , ,	19,132	5.17:
Maple molasses (sale). gals.	178	177	Apples, bu. Blueberries gts.	2,569	196
(use), gals. Maple sugar (sale), lbs.	165 7,846	161 932	Butternuts, bu.	17	100
(uso) the	3,642	952 416		15	10
Pickles (sale), bbls.	3,042	10	Crab-apples, bu. Craberries, bbls.	5114	201
Vinegar (sale), gals.	168	25	Grapes, bu. (	912	
(use), gals.	174	25	Huckleberries, qts.	20 1,700	127
			Huckleberries, qts.	850	69
Liquors and Beverages.		\$2,251	Pears, bu.	356	199
Cider (sale), gals.	16,203	1,875	Plums, bu. Quinces, bu.	23	50
(use), gals.	6,865	301	Quinces, bu.	21	38
Cider boiled (sale), gals.	6	4	Raspberries, qts.	142	14
(use), gals.	95	68	Strawberries, qts.	470	49
Poultry Products.		\$4,127	Hay, Straw, and Fodder.		\$23,956
Eggs doz.	15,769	3,048	Hay, elover tons	461	686
Feathers, lbs.	10,103	1	English tons	1,156	16,238
Manure, hen and bird . bu.	826	309	meadow tons	305	1,505
Poultry, dressed : chickens, lbs.	4,802	755	millet tons not classified, tons	21/2	. 35
Poultry, dressed: turkeys, . lbs.	40	12	not classified, tons	68	944 555
Poultry, dressed : other than		- 1	Straw, tons Fodder, eorn tons	200	728
chickens, geese, and turkeys, lbs.	8	2	dry tons	233	1,421
keys, 108.	°	- 4	dry tons	110	1,327
Wood Products.	}	\$13,679	rve tons	512	59
			Beets (for stock), bu.	165	56
Ashes (sale), bu.	26	7	Turnips (for stock), bu.	399	99
(use), bn. Fence rails (sale),	1,727 300	480			
(uno)	1,505	77	Meats and Game.	1	\$6,727
(use), cords	857	1,521	Beef, lbs,	28,818	1,561
(use), cords	1,073	3,191	Mutton, lbs.	1,487	100
		5 450	Long to the second second		
Lumber (sale), M ft. (use), M ft.	458½ 74	5,478 871	Pork, lbs.	63,923	3,727

COUNTY OF FRANKLIN. TOWN OF LEVERETT - Concluded.

PRODUCTS AND PROPERTY.	Quantity	Value	PRODUCTS AND PROPERTY.	Quantity	Value
Vegetables.		\$6,441	Machines, Implements, etc Con.		
Beans, bu.	15636		Mowing machines,	57	\$1,350
string and shell . bn.	10	7	Plows,	185	826
Beets, table bu.	24	15	Other machines,	-	53
Cabbage, heads	3,200	282 22		1	
Carrots, bu. Corn, green	150	130	Domestic Animals, etc.		\$40,561
Jucumbers, bu.	9	5	Bulls,	14	275
Lettuce, heads	1,750	55	Calves,	118	929
Onions, bu.	345	262	Colts,	15	1,070
Pease, bu.	68	65	Dogs,	43 77	379
green bu.	6,479	3,199	Ducks,	24	1:
'umpkins, lbs.	89,862	244	lleifers,	90	1,60:
Squashes, lbs.	4,614	71	Hens and chickens,	2,537	1,628
l'omatoes, bu.	81	72	Hogs,	236	1,778
l'urnips, table bu.	115	1,619	Horses,	170 32	13,625
Not classified,	-	1,019	Milch cows,	353	12,386
D	1		Oxen,	57	3,827
Property.	1		Pigs,	231	737
Land. acres	12,658	\$182,544	Sheep: other than merino or	32	197
Cultivated:		· /	Saxony,	46	1,439
lay (used for), acres	1,6181/2	54,023	Other animals,	-	528
Principal crops (used for), acres	585 6	17,655	,		
Market gardens, acres Prehards, acres	10	.250	Fruit Trees and Vines.		\$11,689
Other cultivated, acres	3981/	7,499		5,162	10,259
,	"	1	Apple,	78	110,235
Uncultivated:	2 24424	20.022	Cherry,	25	41
Permanent pasture, acres ther unimproved, acres	2,644% 19314		Chestnut,	42	50
Unimprovable, acres	170	410	Crab-apple,	45	156 173
			Peach,	143 281	451
Woodland:			Pear,	52	Sc
ever 30 years' growth, . acres	838.5%		Quince,	120	129
of 50 years or less, acres From seeds or transplanted	4,4534	33,831	Shellbark,	53	97
seedlings, acres	10	150	Walnut,	8 114	21 123
Not classified, acres	1,73012	14,020	Grape vines,	11.4	120
Buildings.		\$130,510	Aggregates.		
) welling-houses,	148 145	75,975 38,825	nggregates.		
Barns,	28	2,565	Products.		\$108,573
'ider mills,	3	150	Animal products,		6,370
iranaries,	39	1,505	Clothing, needle-work, etc.,		67
	8	4,500	Dairy products,		27,996
Frist and saw mills,		440	Food products,	• •	2,779 2,251
Frist and saw mills,		175			4,127
Frist and saw mills,	õ	175 2.395	Liquors and beverages		
Frist and saw mills,	5 45 14	2,395 965	Poultry products,	•	13,679
trist and saw mills, ce-houses, Outbuildings, Sheds, Hops, Ugar-houses,	5 45 14 31	2,395 965 1,115	Poultry products,		13,679 165
Frist and saw mills, cc-houses, out-buildings, Sheds, Shops, Sugar-houses, Tobacco barns,	5 45 14	2,395 965 1,115 1,825	Ponltry products,	· · · · · · · · · · · · · · · · · · ·	13,679 165 1,188
Frist and saw mills, cc-houses, out-buildings, Sheds, Shops, Sugar-houses, Tobacco barns,	5 45 14 31	2,395 965 1,115	Ponltry products,		13,679 165 1,188 6,694
First and saw mills, ce-houses, out-buildings, heds, Shops, ugar-houses, Tobacco barns, Other buildings,	5 45 14 31	2,395 965 1,115 1,825	Ponltry products,		13,679 165 1,188 6,694 6,140 23,956
First and saw mills, ce-houses, out-buildings, sheds, Shops, ugar-houses, Pobacco barns, other buildings, Machines, Implements, etc.	5 45 14 31 8	2,395 965 1,115 1,825 75 \$17,083	Poiltry products, Wood products, Wooden goods, Other products, Cereals, Fruits, berries, and nuts, Hay, straw, and fodder, Meats and game,		13,679 163 1,188 6,694 6,140 23,956 6,727
trist and saw mills, cechonses, butbuildings, sheds, thops. Sigar-houses, fobaceo barns, other buildings,  Machines, Implements, etc.  Tarts, wagons, harnesses, etc.	5 45 14 31 8	2,395 965 1,115 1,825 75 \$17,083 11,952	Poiltry products, Wood products, Wooden goods, Other products, Cereals, Fruits, berries, and nuts, Hay, straw, and fodder,		13,679 165 1,188 6,694 6,140 23,956
trist and saw mills, cee-houses, butbuildings, sheds, shops, sugar-houses, coheec barns, other buildings, Machines, Implements, etc. carts, wagons, harnesses, etc., sultivaiors,	5 45 14 31 8 -	2,395 965 1,115 1,825 75 \$17,083	Poiltry products, Wood products, Wooden goods, Other products, Cereals, Fruits, berries, and nuts, Hay, straw, and fodder, Meats and game, Vegetables,		13,679 165 1,188 6,694 6,140 23,956 6,727 6,441
trist and saw mills, ice-houses, butbuildings, sheds, thops. Sugar-houses, l'obacco barns, Dither buildings,  Machines, Implements, etc. Parts, wagons, harnesses, etc., Entirators, Seed cutters, Itarrows,	5 45 14 31 8 - 	2,395 965 1,115 1,825 75 \$17,083 11,952 356 109 550	Politry products, Wood products, Wooden goods, Other products, Cercals, Fruits, berries, and nuts, Hay, straw, and fodder, Meats and game, Vegetables,  Property.		13,679 165 1,188 6,699 6,140 23,956 6,727 6,441 \$382,387
trist and saw mills, cechonses, Duthuildings, Sheds, Shods, Shops, ugar-houses, Cobacco barns, Other buildings, Machines, Implements, etc. Paris, wagons, harnesses, etc., Saltivators, Ceed cutters, Larrows, Lay cntters, Lay cutters, >45 14 31 8 - 96 29 110 27	2,395 965 1,115 1,825 75 \$17,083 11,952 356 109 550 85	Poiltry products, Wood products, Wooden goods, Other products, Cereals, Fruits, berries, and nuts, II ay, straw, and fodder, Meats and game, Vegetables,  Property. Land,		13,679 165 1,188 6,694 6,146 23,956 6,727 6,441 \$382,357	
Grist and saw mills, tee-houses, Dathuildings, Sheds, Shops, Sugar-houses, Tobacco barns, Other buildings, Machines, Implements, etc. Carts, wagons, harnesses, etc., Calitivators, Feed cutters, Harrows, Hay entiers, Hay tedders,	5 45 14 31 8 - 96 29 110 27 5	2,395 965 1,115 1,825 75 \$17,083 11,952 356 109 550 85 152	Poiltry products, Wooden goods, Other products, Cereals, Fruits, berries, and nuts, Hay, straw, and fodder, Meats and game, Vegetables,  Property. Land, Buildings,		13,679 165 1,188 6,694 6,146 23,956 6,727 6,441 \$382,387 182,544 130,516
trist and saw mills, tee-houses, Duthuildings, bleds, Shops, Usgar-houses, Tobacco barns, Dither buildings, Machines, Implements, etc.  Parts, wagons, harnesses, etc., Cultivators, Feed cutters, Harrows, Hay cutters, Hay cutters,	5 45 14 31 8 - 96 29 110 27	2,395 965 1,115 1,825 75 \$17,083 11,952 356 109 550 85	Poiltry products, Wood products, Wooden goods, Other products, Cereals, Fruits, berries, and nuts, II ay, straw, and fodder, Meats and game, Vegetables,  Property. Land,		13,679 165 1,188 6,694 6,146 23,956 6,727 6,441 \$382,357

## COUNTY OF FRANKLIN. TOWN OF LEYDEN.

		Clothing, Needle-work, etc.		\$55
	\$7,760	Stockings (sale), pairs	75	49
2	2	Yarn (sale), lbs.	4	6
	36			
		Dairy Products.		\$22,855
1,718	7,210	ů		
60	36			8,953 2,372
1,601	348			11,530
	321 26 215 1,718 60	2 2 321 36 26 79 215 49 1,718 7,210 60 36	Stockings (sale),	Stockings (sale),

COUNTY OF FRANKLIN. TOWN OF LEYDEN - Continued.

PRODUCTS AND PROPERTY.	Quantity	Value	PRODUCTS AND PROPERTY.	Quantity	Value
Food Products.		\$2,613	Fruits, Berries, and Nuts - Con.		
Canned fruit (use), lbs.	2,261	439	Melons,	175	\$19
Dried fruit (sale), lbs.	222	11	Pears, bu.	303	283
	• 282 903	20 885	Plums, bu. Quinces, bu.	13 51	30 95
Maple molasses (sale), gals. (use), gals.	333	280	Quinces, bu. Shellbarks, bu.	7	11
Maple sugar (sale), lbs.	1,502	152	Strawberries, qts.	577	72
(use), lbs. Pickles (use), bbls.	7,435 6	709 31	Hay, Straw, and Fodder.		\$22,342
Vinegar (sale), gals.	185	22	1	5914	710
(use), gals.	332	64	Hay, clover tons English tons	1,325	16,774
Greenhouse Products.	1	\$10	meadow tons	1471/2	1,444
Plants, flowering and other .		10	millet tons not classified, tons	$\frac{2}{62^{1}2}$	16 472
			Straw, tons	803,	695
Hothouse and Hothed Products.	•	\$2	Fodder, barley tons	11 121	568
Tomato plants,	26	2	corn tons dry tons	1711	967
Liquors and Beverages.		\$724	oat tons	4012	413
Cider (sale), gals.	5,338	307	rye tons Beets (for stock), bu.	143 <sub>4</sub> 48	130 18
(use), gals.	6,619	348	Turnips (for stock), bu.	287	75
Cider, boiled (sale), gais.	26	17			219 500
Wine (use), gals gals.	80	49 3	Meats and Game.		\$13,502
	"		Beef, lbs. Mutton, lbs.	100,441 12,723	7,883 1,084
Nursery Products.	•	\$373	Pork	63,025	3,908
Trees, fruit	150	350	Veal, lbs.	9,367	623
Vines,	375	23	Game, wild lbs.	25	1
Poultry Products.	1	\$2,685	Vegetables.		\$6,068
Eggs, doz.	8,772	1,701	Asparagus, b'nch's	65	s
Mauure, heu aud bird . bu.	358	173	Beans, bu.	1164	216
Poultry, dressed : chickens, lbs.	3,932	621 : 13	striug and shell bu. Beet greens, bu.	$\frac{58^{1}}{2}$	85 1
Poultry, dressed: geese, lbs. Poultry, dressed: turkeys, lbs.	723	164	Beets, table bu.	110	76
Poultry, dressed: other than			Beets, table bu. Cabbage, heads	1,940	102 77
chickens, geese, and tur- keys, lbs.	85	13	Carrots, bu. Celery, b'nch's	115 50	3
			Corn, green bn.	33134	243
Wood Products.		\$6,561	Cucumbers, bu.	129 271 <sub>2</sub>	74 23
Ashes (sale), bu.	20	7.7	Onious, bu. Parsnips, bu.	6	3
Bark, bu.	723	197 82	Pease, bu.	5	5
Fence rails (sale),	75	3	green bu. Potatoes, bu.	39½ 7,454	50 3,543
(use),	200	20   2,022	Pumpkins, lbs.	89,350	386
Firewood (sale), eords (use), cords	507 801	2,673	Squashes, lbs.	10,950	112
Lumber (sale), M ft.	7212	972	Pumpkins, lbs. Squashes, lbs. Tomatoes, bu. Turnips, table bu.	20 200	18 84
(use), M ft. Posts, fence (use),	46 345	485 36	Not classified,		959
Railroad sleepers,	300	61			
W			Property.		
Wooden Goods.	• • •	\$26	Land. acres	11,91034	\$165,812
Axe handles (sale),	11 78	4 20	Cultivated:		
Whipstocks (sale),	12	20	Hay (used for), acres Principal crops (used for), acres	2,09334 43112	51,255 13,091
Th. 1.	ł	*	Orchards, aeres Other cultivated, aeres	512 313,	210
Other Products.		\$35	Other cultivated, acres	34%,	756
Oil (use), gals. Tobacco, lbs.	10 295	2 33	Uncultivated:		
1004000,	293	90	Permanent pasture, acres	6,17513	57,835
Cereals.		\$5,729	Other unimproved, acres Unimprovable, acres	936 221 \( \)	5,833
Barley, bu.	2771/2	163	Mines, quarries, pits, etc., acres	2 2	176 20
Buckwheat, bu. Corn, Indiau bu.	70	63		_	
Corn, Indiau bu. pop bu.	6,511 14	3,815 19	Woodland: Over 30 years' growth, acres	1,05942	24,485
Oats, bu.	3,091	1,302	Over 30 years' growth, acres Of 30 years or less, acres	91012	11,636
Rye, bu. Wheat, bu.	430	287	Not classified, acres	40	465
mieat,	62	80	Puildings		\$84,429
Fruits, Berries, and Nuts.		\$3,515	Buildings.	90	48,700
Apples, bu.	12,52012	2,887	Dwelling-houses,	110	26,955
Blackberries, qts.	250	22	Carriage-houses,	17	1,220
Butternuts, bu. Cherries, bu.	1871	01	Granaries,	36	1,462 60
Chestnuts, bu.	4	11	Outbuildings,	28	845
	9	7	Sheds,	38	1,825
Crab-apples, bu.					
Crab-apples, bu. Cranberries, bbls.	3/2	18	Shops,	21	715 1.272
Crab-apples, bu.		4 18 43	Shops,	a <u>i</u>	1.272 1,375

COUNTY OF FRANKLIN. TOWN OF LEYDEN — Concluded.

PRODUCTS AND PROPERTY.	Quantity	Value	PRODUCTS AND PROPERTY. Que	antity	Value
Machines, Implements, etc. Carts, wagons, harnesses, etc., Cultivators, Feed cutters, Harrows, Hay cutters, Hay tedders, Hore rakes, Implements, Mowing machines, Plows, Other machines,	59 33 75 9 9 48 - 54 111	\$14,774 8,931 217 219 370 27 310 771 1,180 1,703 674 372	Pear, Plum, Quince, Shellbarl. Walnut, Grape vines,	20 3 131 508 70 210 26 2 118	\$25 3 88 1,273 127 471 155 1 185
Domestic Animals, etc. Bees (swarms of), Bulls, Calves. Colts, Dogs, Geese, Guinea fowls, Heifers, Hens and chickens, Hosses, Lambs, Milch cows, Oxen, Pigs, Sheep: other than merino or Saxony, Steers, Turkeys,	14 17 113 20 19 32 135 2,589 128 104 189 325 56 164 500 101 88	\$33,483 51 424 913 1,497 192 27 12 2,623 1,265 1,411 19,252 615 10,162 4,002 4,002 4,002 1,869 3,386 1,22	Aggregates.  Products.  Animal products, Clothing, needle-work, etc., Dairy products, Food products, Greenhouse products, Hothouse and hotbed products, Liquors and heverages, Nursery products. Ponitry products, Wooden goods, Other products, Weoden goods, Cereals, Fruits, herries, and nuts, Hay, straw, and fodder, Meats and game, Vegetables,		\$94,855 7,760 22,855 2,613 10 2 724 373 2,685 6,561 26 35 5,729 3,515 22,342 13,502 6,068
Fruit Trees and Vines.  Apple, . Butternut,	6,770 157 25 34 37	\$26,800 23,930 300 68 82 92	Property.  Land, Buildings, Machines, implements, etc., Domestic animals, etc., Fruit trees and vines,		\$330,298 165,812 84,429 14,774 38,483 26,800

## COUNTY OF FRANKLIN. TOWN OF MONROE.

Products.	1		Food Products - Con.		
Animal Products.	1	\$1,610	Maple sugar (sale), lbs.	1,390	\$139
	15	11	(use), lbs.	2,200	209 116
Calf skins,	57	10	Vinegar (sale), gals. (use), gals.	287	110 54
Iides,	9	14	(use), gais.	-31	9.4
Ioney, lbs.	100	18	Greenhouse Products.		2.17
Janure, cords	374	1,451			\$15
Pelts,	34	12	Plants, flowering and other .	- 1	15
Vool, Saxony lbs.	375	69			
Vool: other than merino			Liquors and Beverages.		\$359
or Saxony, lbs.	62	25	Cider (sale), gals.	2,584	103
		1	(use), gals.	3,530	171
Co. 41 to - Voodle month ofe	1	\$4	Cider, boiled (use), gals.	96	60
Clothing, Needle-work, etc.	1	⊕.4	Wine (use), gals.	7	25
Knit goods (sale),	- 1	2			
dittens (sale), pairs	3	2	Poultry Products.		\$532
	1		Eggs, doz.	2,181	456
Dairy Products.		\$6,160	Manure, hen and bird . bu.	30	16
Tairy Troducts.	• •	\$0,100	Poultry, dressed : chickens, lbs.	835	60
Sntter (sale), lbs.	5,715	1,364			
(use), lbs.	4,022	1,007	Wood Products.	1	\$3,610
ream, gals.	200	200		232	45
dilk, gals.	20,784	3,589	Ashes (use), bu. Bark, cords	361/	161
			Firewood (sale), cords	87	362
Food Products.		\$865	(use), cords	383	767
rood Products.	• •	ಥಾರರ	Lumber (sale), M ft.	1923/	1,983
Canned fruit (use), lbs.	430	105	(use), M ft.	35	292
Catsup (use), qts.	20	6		1	
Oried fruit (nse), lbs.	436	29	Other Products.	ll	\$92
ce, tons	2	5			
Maple molasses (sale), gals.	122	116	Soft soap (sale), bbls.	25	10 82
(use), gals.	89	86	(use), bbls.	25	82

COUNTY OF FRANKLIN. TOWN OF MONROE - Concluded.

PRODUCTS AND PROPERTY.	Quantity	Value	PRODUCTS AND PROPERTY.	Quantity	Value
Cereals.		\$533	Land - Con.		
Barley, bu. Buckwheat, bu. Corn, Indian bu. pop bu.	135	107	Woodland:		
Buckwheat, bu. Corn, Indian bu.	126 255	170	Over 30 years' growth, acres Of 30 years or less, acres	2,657 5	\$25,150 6,050
pop bu.	12	12	Of 30 years or less, acres	1,251	0,00
oans, on.	388	178	Buildings.	1	\$21,47
Rye, bu.	10	4	Dwelling-houses,		13,31
			Barns,	44	8,32
Fruits, Berries, and Nuts.	1	\$1,056	Barns,	-4	22
	2012		Grist and saw mills,		1,100
Apples, bu. Blackberries, qts.	2,846 1,780	830 145	Outbuildings,	9 8	58 48
Blueberries, qts.	30	3	Sheds,	1 ::	14
Butternuts, bn.	40	19	Sugar-houses,	lì.	22
therries, bu.	1	2 3	Other buildings,	-	7
'rab-apples, bu.	6 9	16			
rapes, bu. bars, bu. bars, bu. burs, bu. lums, bu. strawberries, qts. Strawberries, qts.	36	30	Machines, Implements, etc.		\$4,60
Hums, bu.	1	2	Carts, wagons, harnesses, etc.,	i	3,32
Raspherries, qts.	50	5	Cultivators,	10 25	3
strawbernes, qts.	10	1	Horse rakes, Implements, Mowing machines,	14	27
			Implements,	-	33
Hay, Straw, and Fodder.		\$6,556	Mowing machines,	9	37
lay, clover tons	2	24	Plows, Other machines,	31	14
English tons	355	3,951	l limited in the second		ند
not classified tons	221	1,943	Domestic Animals, etc.		\$9,72
Straw, tons Fodder, corn tons dry tons	29	184	Bulls,	6	6
dry, tons	9½ 6½	69 41	Calves,	42	26
oat tons	1716	171	Colts,	5	42
rye tons	4	40	Heifers,	48	79
rye tons Beets (for stock), bu. Purnips (for stock), bu.	105 490	27	Hogs,	811	32 55
turing, (for stock), bu.	450	106	Horses,	32	2,51
			Horses, Lambs, Milch cows, Oxen, Pics.	75	22
Meats and Game.		\$1,200	Over	89 21	2,24° 1,059
Beef, lbs.	3,950	248	Pigs,	33	9:
Mutton, lbs.	846	67	Pigs, Sheep, Saxony	76	257
Pork, lbs. Veal, lbs.	13,360	819	Sheep: other than merino or		26
(cai,	1,007	75	Saxony,	84 26	53
			Other animals,		12
Vegetubles.		\$2,417			
Beans, bu.	281	56	Fruit Trees and Vines.		\$5,02
string and shell . bu.	42	50	Apple,	3,327	4,53
Beet greens, bu. Beets, table bu.	4	4	Butternut,	122 20	17-
Beets, table hu. Jabbage, head	ls 5,335	58 226	Cherry, Crab-apple,	7	ī
Carrots, , , , bu.	185	72	Pear,	85	21
'orn, green bu.	132	125	Plum,	3	
'ucumbers, bu.		7	Quince,	2 36	6
Lettuce, head	$\frac{1,800}{1,500}$	18 15	Grape viacs,	30	· ·
Onions, bu.		1			
Parsnips, bu.	2	1			
Pease, green bn. Potatoes, bu.	3,089	69 1,492	Aggregates.		
Pumpking Ba	28,000	43	Products.		005.01
Radishes, b'nc	h's 200	5			\$25,01
Rhubarb, lbs. Squashes,		5	Animal products,		1,61
Comatoes, bn.	2,570 13	48 13	Dairy products,		6,16
furnips, table bn.	236	103	Food products,		86
Not classified,	-	15	Greenhouse products,		1.
	1		Liquors and beverages, Poultry products,		359 535
Property.			Wood products,	: :	3,610
2			Other products,		9:
Land. acre	в 6,8471,	\$53,476	Cereals,		533
Cultivated:	' '	' '	Fruits, berries, and nuts,	: :	1,056 6,556
Hay (used for), acre	s 965½		Meats and game,		1,20
rincipal crops (used for), acre		2,534	Vegetables,		2,41
Orchards, acre Other cultivated, acre		75			
other cultivated, aere	s 1	10	Property.		\$97,29
	1		Land,		53,47
Uncultivated: Permanent pasture, acre			Buildings,		24,470
Permanent pasture, acre	1,685%	8,289 311	Machines, implements, etc.,		4,600 9,725
Other unimproved					
Other unimproved, acre Unimprovable,* acre		911	Domestic animals, etc., Fruit trees and vines,	: : : !	5,02

<sup>\*</sup> Of no marketable value.

COUNTY OF FRANKLIN. TOWN OF MONTAGUE.

PRODUCTS AND PROPERTY.	Quantity	Value	PRODUCTS AND PROPERTY.	Quantity	Value
Products.	$-\dagger$		Wood Products.		\$16,443
		\$11,699	Ashes (sale), bu.	25 1,647	7 478
21/11/11/11	7	7	Bark, bu.	20	60
alf skins,	20	2	Fence rails (sale),	158 225	12 20
ides	22	65 46	(use), cords	600	1,314
oney,	210 2,200	11,518	(use), cords	1,270	3,565
anure,	4	2	Hoop poles (sale),	75 7891 <sub>2</sub>	$\frac{3}{7,149}$
elts,	300	59	(use), M ft.	27	319
or Saxony, lbs.	500	93	Posts, fence (use),	125	3,202
Clothing, Necdle-work, etc.		\$146	Posts, fence (use), Railroad sleepers,	9,040	98
			(use), M	5	13
oots (including "work	10	25	Wood (for pulp), cords	28	196
on"), pairs arpeting, rag (sale), . yds.	299	57			\$13
lothing (including "work	_	10	Wooden Goods.		
on"), rocheted goods (sale),	- 1	3	Axe handles (use),	38 500	100
lote (including "WOLK OH")	497	44	Brooms (sale),	200	2
hoes (including "work	5	7	Brushes (sale), · · ·		
on"), pairs	"		Other Products.	1	\$4,74
Dairy Products.	ll	\$47,998		550	3
11 a	45,130	11,199	Corn, broom lbs.	8	
(use) lbs.	18,160	4,438	Hops, lbs. Hotbed mats (use),	100	7
The last the	335	35 362		_	
tream, gais.	438 215,596	31,964	and aromatic Seeds, garden, field, and	l l	
filk, gars.	220,000	,	flower 108.	2	5
Food Products.		\$3,208	millet bu.	260 1933	
Canned fruit (use), lbs.	9,869	841	Soft soap (use), bbis. Tobacco, lbs.	41,298	4,47
	64	14	1000000,		
Catsup (use),	150 352	12 37	Cereals.		\$10,47
(use), tons	2851/2	663	Barley, bu.	12	1
Japle molasses (sale), gals.	811/2	91 293	Buckwheat, bu.	246 13,653	7,86
(use), · gais·	286 4,013	398	Corn, Indian bu.	202	22
Maple sugar (sale), lbs. (use), lbs.	3,965	462	Oats. bu.	2,353	1,03
Pickles (sale), · · · · · · · · · · · · · · · · · · ·	512 314	45 14	Rye,	1,918 80	1,0
(use), bbls. Vinegar (sale), gals.	1,261	170	Wheat,		
Vinegar (sale), gais. (use), gals.	1,180	168	Fruits, Berries, and Nuts.	1	\$10,4
		A1 100	line.	27,380	6,4
Greenhouse Products.		\$1,128	Apples,	100	
Flowers, leaves, and vines, cut	_	1,103	Blueberries, qts.	4,862 168	4
Plants, flowering and other .		2,	Butternuts, bu. Cherries, bu.	3	
Hothouse and Hothed Products.		\$512	Chestuuts bu.	11	
	51,560	130	Citron	200 163	
Cabbage plants,	3,000	18	Crab-apples, bu. Cranberries, bbls	. 11	
Tomato plants,	15,424	364	Currants, qts.	784 102	
		\$1,437	Gooseberries, qts.	110	1
Liquors and Beverages.		402	lbs	1,247	
Cider (sale), gals.	8,171 18,474	784	Huckleberries, qts.	352 30	
Cider, hoiled (sale), gals.	55	33	Melons.	3,810	
(use), · · gais.	173	129 30	Pears. Du.	449 63	12
Wine (sale), gals.	10 443	1	Plums, bu.	39	2
(use), gats.	/		Raspherries, qts.	310	
Nursery Products.	1	\$2,786	Shellbarks,	36 12,391	1,
Shrubs, · · · ·	25,000	250			
Trees, fruit	24,800	1,736 600			
ornamental	6,000 5,000				. \$39,
Vines,	0,000		11	134	1,
Poultry Products.		. \$4,303	English ton	1,844	1/2 28,
dan	14,090	2,957	meadow ton		1/2 2,
Names her and bird bu.	769	352	millet	s 117	1,
Doultry dressed : Chickens, 108.	5,913 150		Straw ton	s 196	
Poultry, dressed: geese, . Ibs. Poultry, dressed: turkeys, Ibs.	84		Fodder, corn ton		16 1.
Poultry, dressed . other than			oat ton	s 57	34
chickens, geese, and tur-	225	40		s 2	,
keys,		1	11	1	1

COUNTY OF FRANKLIN. TOWN OF MONTAGUE - Concluded.

		1	1			
PRODUCTS AND PROPE	RTY.	Quantity	Value	PRODUCTS AND PROPERTY.	Quantity	Value
Hay, Straw, and Fodder	- Con.			Machines, Implements, etc Con.		
•	bu.	369	\$98	Feed cutters,	43	\$208
	. bu.	566	127	Harrows,	133	717
26:-4: 1.0			A10.40*	Hay cutters,	21 11	83 317
Meats and Game.			\$12,405	Horse hoes,	25	335
	lbs.	93,587 1,145	7,135 83	Horse powers,	5 62	250 1,018
Pork,	lbs.	74,084	4,565	Implements,	- 1	1,167
Veal,	lbs.	10,344	622	Mowing machines,	87 220	2,559 1,358
Vegetables.			\$14,025	Seed sowers,	17	177
•	b'nch's	640	74	Threshing machines, Other machines,	3 -	245 477
Beans,	bu.	21212	431	Centr machines,	_	411
	bu. bu.	70 45	60	Domestic Animale to		<b>₫51.00</b> #
Beets, table	bu.	233	125	Domestic Animals, etc.		\$51,007
Cabbage greens,	bu.	2	1	Bees (swarms of),	33 21	148 564
	heads bu.	20,091 448	834 213	Calves	176	1,503
Cauliflower,	heads	200	20	Colts,	10 53	910 606
Celery,	b'nch's	1,420	110 521	Ducks,	78	44
	bu. /	10712	65	Heifers,	168	2,933
Horso rudish	D. a	700	4	Hogs,	4,326 196	$\frac{2,158}{2,582}$
	lbs. heads	25 2,000	2 57	Horses,	190	17,555
Onions,	bu.	3,281.4	2,271	Lambs,	14 469	$\frac{48}{17,421}$
	bu. bu.	86 10	54 12	Oxen,	23	1,705
green	bu.	105	125	Pigs,	304	890
Potatoes,	bu. lbs.	14,512 104,360	7,100 330	Saxony,	68	278
Radishes,	b'nch's	1,100	33	Steers,	38	1,615
	lbs.	665	83	Turkeys,	12	15 32
	bu. Ibs.	45,130	8 470	, , ,		02
Tomatoes,	bu.	239	157	Fruit Trees and Vines.		016 578
Turnips, table Not classified,	bu.	1,290	511 385	Apple,	8,966	\$16,876
	•	_	200	Butternut,	203	258
Buononter		1		Cherry,	65	104
Property.				Chestnut,	104 115	119 113
Land.	acres	15,20934	\$309,786	Hickory,	21	39
Cultivated:		1.00114	0.001	Mulberry,	11 433	10 218
	acres	1,821 <sup>1</sup> 4 951 <sup>1</sup> 4	97,031 42,165	Pear,		1,611
Principal crops (used for).					572	
Principal crops (used for), Market gardens,	acres	16	450	Plum,	216	350
Market gardens, Nurseries,	acres acres	16 14	450 550	Plum,	$\frac{216}{445}$	326
Market gardens,	acres	16	450 550 <b>3,</b> 973 5	Plum, Qumce, Shellbark, Walnut,	216 445 58 57	826 87 72
Market gardens,	acres acres acres	16 14 57	450 550 <b>3,</b> 973	Plum,	216 445 58	826 87
Market gardens,	acres acres acres acres acres	16 14 57 1,0965	450 550 <b>3,</b> 973 5 25,766	Plum, Qumce, Shellbark, Walnut,	216 445 58 57	826 87 72
Market gardens, Nurseries, Orchards, Seed gardens, Other cultivated, Uncultivated : Permanent pasture, Other unimproved,	acres acres acres acres acres acres	16 14 57 1,096% 3,7451% 2,639%	450 550 3,973 5 25,766 49,788 16,644	Plum, Qumce, Shellbark, Walnut,	216 445 58 57	826 87 72
Market gardens, Nurseries, Orchards, Seed gardens, Other cultivated, Uncultivated : Permanent pasture, Other unimproved,	acres acres acres acres acres acres acres acres acres	16 14 57 1,0965	450 550 3,973 5 25,766	Plum, Quince, Shellbark, Walnut, Grape vines,	216 445 58 57 458	826 87 72
Market gardens, . Nurseries, Orchards, Seed gardens, Other cultivated, Uncultivated : Permanent pasture, Other unimproved, Unimprovable, Mines, quarries, pits, etc.,	acres acres acres acres acres acres acres acres acres	16 14 57 1,096% 3,745% 2,639% 150%	450 550 3,973 5 25,766 49,788 16,644 906	Plum, Quince, Shellbark, Walnut, Grape vines,  Aggregates.  Products. Animal products,	216 445 58 57 458	\$26 \$7 72 591 \$181,637 11,699
Market gardens, Nurseries, Orchards, Seed gardens, Other cultivated, Uncultivated: Permanent pasture, Other unimproved, Unimprovable, Mines, quarries, pits, etc., Woodland: Over 30 years' growth,	acres acres acres acres acres acres acres acres acres	16 14 57 1,096% 3,745% 2,639% 150%	450 550 3,973 5 25,766 49,788 16,644 906	Plum, Quince, Shellbark, Walnut, Grape vines,  Aggregates.  Products.  Animal products, Clothing, needle-work, etc.,	216 445 58 57 458	\$26 \$7 72 591 \$181,637 11,699 146
Market gardens, Nurseries, Orchards, Seed gardens, Other cultivated, Uncultivated: Permanent pasture, Other unimproved, Unimprovable, Mines, quarries, pits, etc., Woodland: Over 30 years' growth,	acres acres acres acres acres acres acres acres acres	16 14 57 1,096% 3,745½ 2,639¾ 150⅓ 3	450 550 3,973 5 25,766 49,788 16,644 906 16	Plum, Quince, Shellbark, Walnut, Grape vines,  Aggregates.  Products.  Animal products, Clothing, needle-work, etc., Dairy products, Food products,	216 445 58 57 458	\$181,637 11,699
Market gardens, . Nurseries, . Orchards, . Seed gardens, . Otther cultivated, . Uncultivated : Permanent pasture, . Other unimproved, . Unimprovale, . Mines, quarries, pits, etc., . Woodland: Over 30 years' growth, . Of 30 years or less, .	acres acres acres acres acres acres acres acres acres	16 14 57 1,096% 2,639% 2,639% 150% 3	450 550 3,973 5 25,766 49,788 16,644 906 16	Plum, Quince, Shellbark, Walnut, Grape vines,  Aggregates.  Products.  Animal products, Clothing, needle-work, etc., Dairy products, Food products,	216 445 58 57 458	\$181,637 11,699 146 47,998 3,298 1,125
Market gardens, . Nurseries, . Orchards, . Seed gardens, . Other cultivated, . Uncultivated : Permanent pasture, . Other unimproved, . Unimprovale, . Mines, quarries, pits, etc., . Woodland : Over 30 years' growth, . Of 30 years or less, . Buildings.	acres acres acres acres acres acres acres acres acres acres acres acres acres	16 14 57 1,096% 3,745% 2,639% 150% 3 1,398 3,316%	450 550 3,973 5 25,766 49,788 16,644 906 16 36,308 36,094 \$205,100	Plum, Quince, Shellbark, Walnut, Grape vines,  Aggregates.  Products.  Animal products, Clothing, needle-work, etc., Pairy products, Food products, Greenhouse products, Hothouse and hothed products.	216 445 58 57 458	\$181,637 11,699 146 47,998 3,208 1,128 512
Market gardens, Nurseries, Orchards, Seed gardens, Other cultivated, Uncultivated: Permanent pasture, Other unimproved, Unimprovable, Mines, quarries, pits, etc., Woodland: Over 30 years' growth, Of 30 years or less,  Buildings. Dwelling-houses,	acres acres acres acres acres acres acres acres acres acres acres acres acres	16 14 57 1,096% 2,63934 150% 3 1,398 3,316%	450 550 3,973 5 25,766 49,788 16,644 906 16 36,308 36,094 \$205,100 124,320	Plum, Quince, Shellbark, Walnut, Grape vines,   Aggregates.  Products.  Animal products, Clothing, needle-work, etc., Dairy products, Frood products, Greenhouse products, Hothouse and hotbed products, Liquors and beverages,	216 445 58 57 458	\$26 \$7 72 591 \$181,637 11,699 47,998 3,208 3,208 3,128 512 1,437 2,786
Market gardens, Nurseries, Orchards, Seed gardens, Orchards, Seed gardens, Other cultivated, Permanent pasture, Other unimproved, Unimprovable, Mines, quarries, pits, etc., Woodland: Over 30 years or less,  Buildings. Dwelling-houses, Barus, Carriage-houses,	acres acres acres acres acres acres acres acres acres acres acres acres acres	16 14 57 1,096% 3,745% 2,639% 150% 3,316% 1,3% 3,316%	450 550 3,973 5 25,766 49,788 16,644 906 16 36,398 36,094 \$205,100 124,220 63,533 5,523	Plum, Quince, Shellbark, Walnut, Grape vines,   Aggregates.  Products.  Animal products, Clothing, needle-work, etc., Dairy products, Frood products, Greenhouse products, Hothouse and hotbed products, Liquors and beverages,	216 445 58 57 458	\$181,687 11,699 146 47,998 3,298 1,125 512 1,487 2,786 4,303
Market gardens, Nurseries, Orchards, Seed gardens, Other cultivated, Uncultivated: Permanent pasture, Other unimproved, Unimprovale, Mines, quarries, pits, etc., Woodland: Over 30 years' growth, Of 30 years or less,  Buildings. Dwelling-houses, Barus, Carriage-houses, Cider mills,	acres acres acres acres acres acres acres acres acres acres acres acres	16 14 57 1,096 % 3,745 / 6 2,639 % 150 / 3 1,208 3,316 / 6 155 157 46 4	450 550 3,973 5 25,766 49,788 16,644 906 16 36,094 \$205,100 124,220 63,525 3,520 323	Plum, Quince, Shellbark, Walnut, Grape vines,   Aggregates.  Products.  Animal products, Clothing, needle-work, etc., Dairy products, Frood products, Greenhouse products, Hothouse and hotbed products, Liquors and beverages,	216 445 58 57 458	\$181,637 11,699 47,998 3,298 1,128 512 1,437 2,786 4,303 16,443
Market gardens, Nurseries, Orchards, Seed gardens, Other cultivated, Uncultivated: Permanent pasture, Other unimproved, Unimprovable, Mines, quarries, pits, etc., Woodland: Over 30 years growth, Of 30 years or less, Buildings. Dwelling-houses, Barus, Carriage-houses, Cider mills, Granavias	acres acres acres acres acres acres acres acres acres acres acres acres acres	16 14 57 1,096% 3,745% 2,639% 150% 3,316% 1,3% 3,316%	450 550 3,973 5 25,766 49,788 16,644 906 16 36,095 36,094 \$205,100 124,220 63,535 5,820 5,820 2,425 2,425	Plum, Quince, Shellbark, Walnut, Grape vines,   Aggregates.  Products.  Animal products, Clothing, needle-work, etc., Dairy products, Frood products, Greenhouse products, Hothouse and hotbed products, Liquors and beverages,	216 445 58 57 458	\$26 \$77 591 \$181,637 11,699 146 47,998 3,298 1,128 2,786 4,303 10,443 10,443 131 4,742
Market gardens, Nurseries, Orchards, Seed gardens, Other cultivated, Uncultivated: Permanent pasture, Other unimproved, Unimprovable, Mines, quarries, pits, etc., Woodland: Over 30 years growth, Of 30 years or less, Buildings. Dwelling-houses, Barus, Carriage-houses, Cider mills, Granavias	acres acres acres acres acres acres acres acres acres acres acres acres acres	16 14 57 1,096% 3,745% 2,039% 150% 3,316% 1,278 3,316% 46 4 4 28 4 4 28	\$205,100 \$205,200 \$205,766 \$49,788 \$49,788 \$16,644 \$906,644 \$205,100 \$205,100 \$205,100 \$205,100 \$2,	Plum, Quince, Shellbark, Walnut, Grape vines,   Aggregates.  Products.  Animal products, Clothing, needle-work, etc., Dairy products, Frood products, Greenhouse products, Hothouse and hotbed products, Liquors and beverages,	216 445 55 57 455	\$181,637 71,639 146 47,908 3,208 1,128 512 1,437 4,303 16,443 4,742 1,437 10,472
Market gardens, Nurseries, Orchards, Seed gardens, Other cultivated, Uncultivated: Permanent pasture, Other unimproved, Unimprovable, Mines, quarries, pits, etc., Woodland: Over 30 years growth, Of 30 years or less, Buildings. Dwelling-houses, Barus, Carriage-houses, Cider mills, Granavias	acres acres acres acres acres acres acres acres acres acres acres acres acres	16 14 57 16 1,096% 3,74516 2,639% 15017 3 1,298 3,31636 4 4 26 4 26	\$205,706 \$973 \$973 \$25,766 \$25,766 \$49,788 \$16,644 906 \$6,398 \$6,094 \$205,100 \$124,320 \$3,525 \$3,525 \$3,525 \$2,425 \$960 \$6,644 \$1,644 \$205,100 \$1,645 \$1,64	Plum, Quince, Shellbark, Walnut, Grape vines,   Aggregates.  Products.  Animal products, Clothing, needle-work, etc., Dairy products, Frood products, Greenhouse products, Hothouse and hotbed products, Liquors and beverages,	216 445 58 57 458	\$181,637 11,699 146 47,998 3,298 1,128 1,437 2,786 4,303 16,443 10,472 10,472 10,430 39,772
Market gardens, Nurseries, Orchards, Seed gardens, Other cultivated, Uncultivated: Permanent pasture, Other unimproved, Unimprovable, Mines, quarries, pits, etc., Woodland: Over 30 years' growth, Of 30 years or less, Euildings. Dwelling-houses, Barus, Carriage-houses, ider mills, Granaries, Hen-houses, tee-houses, Outbuildings, Sheds,	acres acres acres acres acres acres acres acres acres acres acres acres acres	16 14 57 1,006% 1,006% 2,039% 1509% 1,398 3,31634 4 4 38 4 4 26 23 53 28	\$25,766 49,788 16,644 906 16 36,098 36,094 \$205,100 124,220 52,520 5,520 5,520 1,520 1,610 2,603 2,423 1,603 2,423 2,603 2,423 2,603 2,423 2,603 2,423	Plum, Quince, Shellbark, Walnut, Grape vines,   Aggregates.  Products.  Animal products, Clothing, needle-work, etc., Dairy products, Frood products, Greenhouse products, Hothouse and hotbed products, Liquors and beverages,	216 445 58 57 458	\$181,637 11,699 146 47,998 3,298 1,128 512 1,437 2,786 4,306 16,443 19,472 10,472 10,473 39,772 12,465
Market gardens, Nurseries, Orchards, Seed gardens, Other cultivated, Uncultivated: Permanent pasture, Other unimproved, Unimprovable, Mines, quarries, pits, etc., Woodland: Over 30 years' growth, Of 30 years or less, Euildings. Dwelling-houses, Barus, Carriage-houses, ider mills, Granaries, Hen-houses, tee-houses, Outbuildings, Sheds,	acres acres acres acres acres acres acres acres acres acres acres acres acres	16 14 57 1,096% 1,096% 3,74516 2,639% 150,150,16 3,31636 1,298 3,31636 44 26 23 35 28 16	\$205,100 124,220 \$205,100 124,220 \$205,100 124,220 \$205,100 124,220 \$205,100 124,220 \$2,425 1,820 960 1,610 2,605 2,430 625	Plum, Quince, Shellbark, Walnut, Grape vines,  Aggregates.  Products.  Animal products, Clothing, needle-work, etc., Pairy products, Food products, Greenhouse products, Hothouse and hothed products.	216 445 58 57 458	\$181,637 11,699 146 47,098 3,208 1,128 512 1,437 2,786 4,303 16,443 16,443 10,472 10,472
Market gardens, Nurseries, Orchards, Seed gardens, Other cultivated, Uncultivated: Permanent pasture, Other unimproved, Unimprovable, Mines, quarries, pits, etc., Woodland: Over 30 years' growth, Of 30 years or less, Euildings. Dwelling-houses, Barus, Carriage-houses, ider mills, Granaries, Hen-houses, tee-houses, Outbuildings, Sheds,	acres acres acres acres acres acres acres acres acres acres acres acres acres	16 14 57 1,006% 1,006% 2,039% 1509% 1,398 3,31634 4 4 38 4 4 26 23 53 28	\$205,100 \$20	Plum, Qunnee, Shellbark, Walnut, Grape vines,   Aggregates.  Products.  Animal products, Clothing, needle-work, etc., Dairy products, Greenhouse products, Hothouse and hotbed products, Liquors and beverages, Nursery products, Wooden products, Wood products, Wooden goods, Other products, Fruits, berries, and nuts, Hay, straw, and fodder, Meats and game, Vegetables,  Property.	216 445 58 57 458 1	\$26 \$7 772 591 \$181,637 11,699 146 47,098 3,298 1,128 512 1,437 2,786 4,303 16,443 4,742 10,430 39,772 12,465 14,025 \$610,371
Market gardens, Nurseries, Orchards, Seed gardens, Other cultivated, Uncultivated: Permanent pasture, Other unimproved, Unimprovable, Mines, quarries, pits, etc., Woodland: Over 30 years growth, Of 30 years or less, Buildings. Dwelling-houses, Barus, Carriage-houses, Cider mills, Granavias	acres acres acres acres acres acres acres acres acres acres acres acres acres	16 14 57 1,096% 3,74514 2,039% 1501/3 3 1,218 3,31614 46 4 4 38 4 4 26 23 53 28 16 29	\$205,100 124,220 \$205,100 124,220 63,525 3,520 1,420 62,55 83,50 1,610 62,603 1,610 1,61	Plum, Qunnee, Shellbark, Walnut, Grape vines,  Products.  Animal products, Clothing, needle-work, etc., Dairy products, Food products, Greenhouse products, Hothouse and hotbed products, Hothouse and betwerages, Nursery products, Poultry products, Wood products, Wooden goods, Other products, Wooden goods, Cereals, Fruits, berries, and nuts, Hay, straw, and fodder, Meats and game, Vegetables,  Property. Land	216 445 58 57 458	\$181,697 11,699 146 47,998 3,298 1,128 4,309 16,443 16,442 10,472 10,472 10,472 114,073 114,07
Market gardens, Nurseries, Orchards, Seed gardens, Other cultivated, Uncultivated: Permanent pasture, Other unimproved, Unimprovable, Mines, quarries, pits, etc., Woodland: Over 30 years' growth, Or 30 years or less, Buildings. Dwelling-houses, Barus, Carriage-houses, Carriage-houses, Carriage-houses, Sider mills, Granaries, Hen-houses, tee-houses, Other buildings, Other buildings, Machines, Implements, Order of the properties	acres acres acres acres acres acres acres acres acres acres acres acres acres acres acres acres acres acres acres acres	16 14 57 1,096% 3,74514 2,039% 1501/3 3 1,218 3,31614 46 4 4 38 4 4 26 23 53 28 16 29	\$205,100 \$20	Plum, Qunnee, Shellbark, Walnut, Grape vines,  Products.  Animal products, Clothing, needle-work, etc., Dairy products, Food products, Greenhouse products, Hothouse and hotbed products, Hothouse and betwerages, Nursery products, Poultry products, Wood products, Wooden goods, Other products, Wooden goods, Cereals, Fruits, berries, and nuts, Hay, straw, and fodder, Meats and game, Vegetables,  Property. Land	216 445 58 57 458	\$181,637 11,699 146 47,998 5,122 1,437 2,208 1,437 4,742 10,472 10,472 10,472 12,465 14,025 \$610,371 309,758 \$600,371 309,758
Market gardens, Nurseries, Orchards, Seed gardens, Other cultivated, Uncultivated; Permanent pasture, Other unimproved, Unimprovable, Mines, quarries, pits, etc., Woodland: Over 30 years' growth, Of 30 years or less, Euildings. Dwelling-houses, Barus, Carriage-houses, 'ider mills, Granaries, Hen-houses, tee-houses, Outhorlidings, Sheds, Sheds, Sigar-houses, Tobacco barns, Other buildings,	acres acres	16 14 57 1,006 % 3,745 1/6 2,639 3/7 150 1/3 3,316 1/2 1,378 3,316 1/2 4 26 23 44 26 23 28 16 29	\$205,100 124,220 \$205,100 124,220 63,525 3,520 1,420 62,55 83,50 1,610 62,603 1,610 1,61	Plum, Qunnee, Shellbark, Walnut, Grape vines,   Aggregates.  Products.  Animal products, Clothing, needle-work, etc., Dairy products, Greenhouse products, Hothouse and hotbed products, Liquors and beverages, Nursery products, Wooden products, Wood products, Wooden goods, Other products, Fruits, berries, and nuts, Hay, straw, and fodder, Meats and game, Vegetables,  Property.	216 445 58 57 458	\$181,697 11,699 146 47,998 3,298 1,128 4,309 16,443 16,442 10,472 10,472 10,472 114,073 114,07

COUNTY OF FRANKLIN. TOWN OF NEW SALEM.

PRODUCTS AND PROPERTY.	Quantity	Value i	PRODUCTS AND PROPERTY.	Quantity	Value
Products			Other Products.		\$183
Animal Products.		\$6,006	Evergreen goods,	9	6 2
Calf skins,	172	20	Oil (use), gals. Soft soap (use), bbls.	44	175
Hides,	3	10	Cereals.		\$4,111
Honey, lbs.	310 1,249½	48 5,740	Barley, bu.	273	239
Candles (use), lbs. Hides. Honey. lbs. Manure, cords Pelts. Wool: other than merino	2	1	Buckwheat bu. Corn, ludiau bu.	1521/2	122
Wool: other than merino	1,059		Corn, ludiau bu.	$\frac{3,679}{301_{2}^{1}}$	3,038 46
or Saxony, Ibs.	1,059	185	Oats, bu.	754	368
Clothing, Needle-work, etc.		\$944	Ryc, bu. Wheat, bu.	386 6	286 12
Carpeting, rag (sale), . yds.	18	14			
Hats including "work on"), Mats   sale/,.	11,827 5	900 4	Fruits, Berries, and Nuts.	22,363	\$6,049
Rugs (sale),	16	26	Apples, bu. Barberries, bu.	1	$\frac{4,125}{3}$
Dairy Products.		\$23,671	Appes, bu. Barberries, bu. Blackberries, qts. Blueberries, qts. Butteruuts, bu. Cherries, bu. Chestnuts, bu. Citron. lbs.	205	19
Butter (sale), lbs.	22,373	5,503	Butternuts bu.	5,005 106½	385 57
(use), lbs.	14,171	3,339	Cherries, bu.	3,12	57 7
Cheese (sale), lbs.	1,308 1,674	132 168	Citron	1 120	2
Cream, lbs.	563	283	Citron, lbs. Crab-apples, bu. Cranberries, bbls.	341/2	23
Milk, gals.	110,009	14,246	Cranberries, bbls. Currants, qts.	83 702	347 56
Food Products.		\$1,776	Gooseberries, qts. Grapes, bu. !	6	1
Canned fruit (sale), lbs.	200	10	Grapes, bu. lbs. (	245½ 260	246 15
(use), lbs. Catsup 'nse', qts. Dried fruit (sale), lbs. (use), lbs.	8,228 35	610 7	Huckleberries, qts.	88	9
Dried fruit (sale), lbs.	555	43	Mangoes, bu.	2 333	1 19
(use), lbs. Horse radish, grated (sale), bot's	1,050 10		Melons, bu. Pears, bu. Plums, bu. Quinces, bu.	1803	188
Ice, , , , , tons	36	48	Plums, bu.	8 <sup>1</sup> 4	15 7
Maple molasses (sale), gals. (use), gals.	29 312		Raspberries, qts.	40	3
Maple sugar (sale), lbs.	130	15	Raspberries, qts. Shellbarks, bu. Strawberries, qts.	5,121	512
Maple sugar (sale), lbs. (use), lbs. Pickles (sale), bbls. (use), bbls.	342	42	Strawbernes, qts.	0,121	912
(use), bbls.	714	2 53	Hay, Straw, and $Fodd\epsilon r$ .		\$27,373
Vinegar (sale), gals.	887	162	Hay, clover tons English tons	24% 1,465	363 21,619
(use), gals.	1,753,12	333	meadow tons	21214	1,951
Hothouse and Hothed Products.		\$15	millet tons not classified, tons	38	27 380
Cabbage plants,	115	4	Straw, tons	$29\frac{1}{4}$	316
Tomato plants,	208	11	Fodder, barley tons	95	33 516
Liquors and Beverages.		\$937	dry tons	193	1,219
Cider (sale), gals.	10.474	347	oat tons	$\frac{56^{1}2}{6^{1}2}$	681 87
(use), gals.	9,642	412	Beets (for stock), bu.	107	35
Cider, boiled (sale), gals.	40	31 123	Turnips (for stock), bu.	494	146
Wine (use), gals gals.	175 15	24	Meats and Game.		\$5,654
			Beef, lbs.	18,826	1,272
Poultry Products.		\$7,318	Mutton,       lbs.         Pork,       lbs.         Veal,       lbs.         Game, wild       lbs.	2,680 62,908	3,961
Eggs, doz. Feathers, lbs.	28,049 19	5,683 6	Veal, lbs.	2,050	182
Feathers lbs. Manure, hen and bird . bu. Poultry, dr. ssed : chickens, lbs.	1,070	835	Game, wild lbs.	237	69
Poultry, dr. ssed : chickens, lbs. Poultry, dressed : other than	5,021	791	Vegetables.		\$5,983
chickens, geese, and tur-	1		Beans, bu. string and shell . bu.	49 181 <sub>2</sub>	92 27
keys lbs.	25	3	Beet greeus bu.	1	1
Wood Products.		\$12,155	Beets, table bu. Cabbage, heads	51½ 500	29 30
Ashes sale), bu.	30	5	Carrots, bu.	115	51
(use), bu.	1,977	479	Cauliflower, heads	s • 20	$\frac{1}{2}$
Firewood (sale), cords (use), cords	46114 2,04514	1,396 6,545	Celery, b'uch Corn, green bu.	77	53
Lumber (sale), M ft.	456	2,733	Cucumbers, bu.	52	43 5
(use), M ft. Posts, fence (sale),	7112 300	664 22	Dandelious, bu.	530 10	10
(use),	25	3	Lettuce, heads	25 64	2 49
Railroad sleepers,	755	308	Onions, bu. Parsnips, bu.	4	2
Wooden Goods.		\$65	Pease, bu.	54 54	80 59
Axe handles (sale),	165	49	Potatoes, bu.	6,630	3,244
	51	12	Pumpkins, lbs.	163,250	329
(use),		-		A-O/A	
Brooms (use),	3	1 2		420 10,615	34 169 59

# AGRICULTURAL PRODUCTS AND PROPERTY—Continued. COUNTY OF FRANKLIN. TOWN OF NEW SALEM—Concluded.

PRODUCTS AND PROPERTY.	Quantity	Value	PRODUCTS AND PROPERTY.	Quantity	Value
Vegetables — Con.			Domestic Animals, etc Con.		
l'urnips, table bu.	301	\$97	Ducks,	7	\$4
Not classified,	_	1,515	lav.se	75	1.35
, , , , , , , , , , , , , , , , , , , ,			Hens and chickens,	6,013	2,840
Property.			Hous.	149	1,84
rioperty.		1	Horses, Lambs, Milch cows,	167	13,661
Land, acres	19,688	\$193,062	Lambs,	35	157
Cultivated:	10,000	, , , , , , , ,	Milch cows, Oxen,	329	10,879
Hay used for), acres	2,64334	40,112	( 'ACH,	3S 26	2,570
Principal crops (used for), acres	405%	8,125	Pigeons,	188	703
Market gardens, acres	1	20	Sheep: other than merino or	155	10.
Orchards acres	2812	935 ⊥	Saxony,	177	547
Other cultivated, acres	12	260	Steers,	28	893
77			Other animals,		20
Uncultivated:	4,68016	30,264	,	!	
Permanent pasture, acres	96634		Fruit Trees and Vines.	1	\$9.88
Other unimproved, acres Unimprovable, acres	21	1,090	Apple	6,398	7.30:
miniprovable, acres	21		Butternut,	152	137
Woodland:			Cherry,	129	100
Over 30 years' growth, . acres	2,5801.	58,079	Chestnut,	91	si
of 50 years or less, acres	5,348/2		Crab-apple,	72	118
,,			Hickory,	5	1
Buildings.		\$127,012	Peach,	1,183	439
Dwelling-houses,	211	78,905	Pear,	700	1,020
Barns.	219	34,210	Plum,	158	197
'arriage-houses,	34	9.000	Quince,	139	75
'ider mills,	3	225	Shellbark,	19	23
Francies,	31	1.025	Walnut,	33	11
len-houses,	13	1,605	Grape vines,	634	368
ce-houses.	4	35			
outbuildings,	7	225			
sheds,	134	4,797	Aggregates.		
shops,	24	1,410	Dun Junto		5100.046
torchouses	3	1,000	Products.		\$102,240
ugar-houses.	7	135	Animal products,		6,006
Other buildings,	-	1,440	Clothing, needle-work, etc.,		944
Machines, Implements, etc.		\$19,318	Dairy products,		23,671
•			Food products.		1,776
'arts, wagons, harnesses, etc.,	_	13,131	Hothouse and hotbed products,		15 987
'ultivators	73	291	Liquors and beverages, Poultry products,		7,319
feed cutters,	13	29	Wood products		12,155
larrows,	24	33S 73	Wooden goods.	• •	1, 1
lorse powers,	5	83	Wooden goods, Other products, Cereals, Fruits, berries, and nuts, Hay, straw, and fodder,		189
Iorse rakes,	34	650	Cereals.		4.111
mplements.	-	2,055	Fruits, berries, and nuts,		6,049
mplements,	39	1.391	Hay, straw, and fodder,		27,373
Plows	189	807	Meats and game,		5,654
Other machines,	-	420	Vegetables,		5,988
Pomestie Animals, etc.		\$38,252	Property.		838 <b>7,</b> 530
Sees (swarms of),	10		Land,		193,062
Bulls,	10	389	Ruildings		193,062 $127.012$
alves,	127	1,077	Buildings,		19,318
			Domestic animals, etc.,		38,252
Colts	13	1,030	Domestic animals, etc., .		

## COUNTY OF FRANKLIN. TOWN OF NORTHFIELD.

Products.			Clothing, Needle-work, etc Con.	
Animal Products.		\$19,017	Socks (sale), pairs 4	\$3
Calf skins,	10	11	Stockings (sale), pairs 4	3
Candles (use), lbs.	201 71	50 256	Dairy Products.	\$55,419
Honey, lbs.	860	67	Butter (sale), lbs.   62,753	16,596
Manure, cords	3,406	17,890	(use), lbs.   31,751	7,850
Pelts	102	55	Cheese (sale), ibs. 575	57
Wool, meriuo lbs.	80	20	(use), lbs. 672	73
Wool, Saxony Ibs.	900	234	Cream,	433
Wool: other than merino			Milk, gals. 252,576	30,405
or Saxony, lbs.	2,262	454		
• •	1		Food Products	\$2,078
Clothing, Needle-work, etc.		\$42	Canned fruit (use), lbs. 5,416	651
Clothing (including "work	}	. '	Catsup (use), qts. 38	11
on"	-	10	Dried fruit (use), lbs 215	22
Hats 'including " work on ", .	500	23	Horse radish, grated (use), bot's 27	4
Knit goods (sale),	-	3	Ice, tons 224	301
		,		

## ${\tt AGRICULTURAL\ PRODUCTS\ AND\ PROPERTY-Continued.}$

COUNTY OF FRANKLIN. TOWN OF NORTHFIELD — Continued.

PRODUCTS AND PROPERTY.	Quantity	Value	PRODUCTS AND PROPER	RTY.	Quantity	Value
Food Products—Con.			Fruits, Berries, and Nuts	- Con.		
Maple molasses (sale), . gals.	224	\$224	Blueberries,	qts.	1,165	\$8
(use), gals.	93	93	Butternuts,	би <b>.</b>	296	10
Maple sugar (sale), lbs.	226 420	23 42		bu.	36	7.0
(use), lbs. Pickles (sale), bbls.	420	42	Chestnuts,	bu. lbs.	50	10
(use), bbls.	1434	69		bu.	95	4
(use), bbls. Vinegar (sale), gals.	501	92	Crauberries,	bbls.	10	6
(use), gals.	2,799	542	Currants,	qts. bu. ∤	280 126	10-
Hothouse and Hothed Products.		\$76		lbs. }	175 40	1.
Cabbage plants,	4,300	11	M	bu.	300	10
Celery plants,	500	2	Melons,		508	5
Tomato plants,	4,092	63		bu.	536	24
7.2		00.101	Quinces,	bu. bu.	7.1 <sub>2</sub> 2	2
- Liquors and Beverages.		\$2,101	Raspberries,	qts.	20	
Cider (sale), gals. (use), gals.	8,581 26,814	521 1,496	, cachounte,	bu.	1212	2
Cider, boiled (sale), gals.	14	1,490		qts. qts.	694 25	8
(use), gals.	119	65	Thintoic octification.	q.s.		,
Wine (use), gals.	3	6	Hay, Straw, and Fode	ler.		\$53,046
Nursery Products.		\$780	Hay, clover	tons	29834	3,22-
Trees, fruit	146	171	English	tons	2,70314	38,369
ornamental	600	600		tons tons	184 20	2,077 250
Vines,	150	9		tons	339	3,96
	l		Straw,	tons	2621	2,58
Poultry Products.		\$6,000	Fodder, barley	tons	4	5
Eggs, doz.	21,903	4,441	eorn dry	tons	299 11½	1,23 7
Feathers, lbs.	33 708	3	oat	tons	80	86
Manure, hen and bird . bu. Poultry, dressed: chickens, lbs.	6,903	374 1,129	rye	tons	22	17-
Poultry, dressed: turkeys, . lbs.	250	46		bu. bu.	500 188	160 40
Poultry, dressed: other than			Turnips (for stock),	bu.	100	4.
chickens, geese, and turkeys, lbs.	75	7	Meats and Game.			\$22,017
keys, 108.	10	'		lbs.	159,211	10,881
Wood Products.		\$12,577		lbs.	6,355	471
Ashes (sale), bu.	15	4	Pork,	lbs.	<b>1</b> 36,239	8,357
(use), bu.	2,824	821	Veal,	lbs.	37,439	2,225
Firewood (sale), cords	510	1,409	Game, wild	lbs.	575	88
(use), cords Lumber (sale), M ft.	2,103 258½	5,848 1,822	Transtables			610 170
(use), M ft.	63	607	Vegetables.			\$16,179
Posts, fence (sale)	200	17		b'neh's bu.	290 3921 <sub>2</sub>	32 869
(use), Railroad sleepers,	825 6,271	54 1,995		bu.	142	126
namoad sicepers,	0,211	1,990	Beet greens,	bu.	3	2
Wooden Goods.		\$1,111		bu. heads	28112	$\frac{267}{355}$
Axe handles (use),	15	5		bu.	7,174 81	42
Brooms (sale),	3,744	1,000	Cauliflower,	heads	1,300	150
(use),	5	100		b'neh's	300	43
Brushes (sale),	396 3	100		bu.	3,0851 <sub>3</sub> 7,780	1,278 4,286
Hammer handles (sale),	24	4	Horse radish,	lbs.	8	2
		40.050	Onions,	bu.	475	433
Other Products.	• •	\$3,979		bu.	13 33	61
Chairs, cane seating	1 000	14 60	green	bu.	47	46
Corn, broom lbs.	1,000 252	26	Peppers,	bu.	1	1
Hops,	150	75	l'otatoes,	bu.	13,470	6,675
				lbs. lbs.	42,132 160	556 4
flower lbs. Soft soap (sale) bbls.	20	1 2		bu.	5	ā
(use bbls.	2214	112	Squashes,	lbs.	34,400	309
Tobacco, lbs.	35,800	3,689	Tomatoes,	bu.	632 291	513 115
Cereals.		\$14,313				
Barley, bu.	165	125	Property.			
Buckwheat, bu.	119	78			10.0000	A 124 00 .
Corn, Indian bu.	19,780 9712	7,714 142	Land.	acres	19,0083	\$451,604
Pop bu.	8,474	3,894	Cultivated:	0.0110.3	0.7571/	150.090
Rye, bu.	2,506	1,837	Hay (used for),	acres	2,757 1/2 1,392 5/8	152,930 87,810
Wheat, bu.	462	523	Market gardens,	acres	1118	880
				aeres	3	100
Fruits, Rerries and Nuts		\$9,932				
Fruits, Berries, and Nuts. Apples, bu.	39,226½	\$9,232 8,091	Orehards,	acres aeres	801/2	1.943 30

COUNTY OF FRANKLIN. TOWN OF NORTHFIELD — Concluded.

PRODUCTS AND PROPERTY.	Quantity	Value	PRODUCTS AND PROPERTY.	Quantity	Value
Land — Con.			Domestic Animals, etc Con.		
Uncultivated:			Hens and chickens,	6,650	\$3,34:
Permanent pasture, acres	5,95614	\$67,041	llogs,	379	3,59.
Other unimproved, aeres		7,104		318	30,185
Unimprovable, aeres	255	1,348	Horses,	200	519
Mines, quarries, pits, etc., . acres		300	Milch cows	662	25,485
, , , , , , , , , , , , , , , , , , , ,			Milch cows. Oxen, Pigs,	54	4,135
Woodland:			Pigs,	342	1,177
Over 30 years' growth, . acres	2,5761	59,960	Sheep: other than merino or		
Of 30 years or less, acres	4,2071	53,701	Saxony,	390	
•			Steers,	50)	1,944
Buildings.		\$372,836	Steers,	-	495
Dwelling-houses,	243	226,800	Fruit Trees and Vines.	1	\$30,789
Barns,	285 51	106,335 6,490	Apple,	10,841	23,560
Cider mills,	6	720	Butternut,	359	1.114
Granarias	41	3,281		114	140
Granaries	5	2,945	Cherry,	460	1.549
Hen-houses,	3	125	Crab-apple.	91	1,343
Ice-houses,	23	635	Mulberry,	.,	101
Outbuildings,	42	2,940	Peach	115	145
Sheds.	82	4,790	Pear,	805	1,890
Shops, Slaughter-houses, Stables,	22	2,105	Plum,	102	164
Slaughter-houses	3	650	Quinee.	137	109
Stables	5	760	Quinee,	161	564
Storehouses,	12	1.325	Walnut,	13	31
Sugar-houses,	4	360	Grape vines,	1,043	1,329
Tobacco barns,	49	12,575	1		<u> </u>
Machines, Implements, etc.		\$25,806	A		
Carts, wagons, harnesses, etc.,	_	14,085	Aggregates.		
Cultivators,	237	1,171	Products.		\$217,967
Feed cutters,	46	288			
Harrows,	209	877	Animal products,		19,017
Iay eutters,	57	254	Clothing, needle-work, etc.,		4:2
Hay tedders,	18	515	Dairy products,		55,419
Horse hoes,	24	241	Food products, Hothouse and hotbed products,		2,078 76
Iorse rakes,	102	1,517	Hothouse and noticed products,		2,101
mplements,	-	366	Liquois and beverages		780
Mauure spreaders,	3	325	Nursery products,		6,000
Mowing machines,	122	3,828	Wood products,		12,577
Plows,	311	1,672	Wooden goods		1,111
Reaping machines,	3	175	Wooden goods, Other products,		3,979
Seed sowers,	8	98	Cereals,		14.313
i freshing machines,	4	235	Ernits berries and nuts.		9,232
Amer machines,	-	159	Fruits, berries, and nuts, Hay, straw, and fodder,		53,046
	1	000 110	Meats and game.		22,017
Domestic Animals, etc.		\$82,142	Vegetables,		16,179
Bees (swarms of)	42	198			
Bulls,	42	890	Property.		\$963,176
alves,	246	1,932			1
Colts,	27		Land,		451,604
Dogs,	61	694	Buildings,		372,836
Oueks,	52	34	Machines, implements, etc., .		25,806
Guinea fowls	7	13	Domestic animals, etc.,		82,142 30,788
Heifers,	228		Fruit trees and vines,		

## COUNTY OF FRANKLIN. TOWN OF ORANGE.

Products.			Dairy Products - Con.		
Animal Products.		\$17,200	Cheese (sale), lbs.	50	\$5
Calf skins,	52	56	(use) lbs.	1,130	112 62
Caudles (sale), lbs.	15	3	Cream, gals.	261,636	52,718
(use), lbs.	171	31	arrik, gars.	201,000	0,
Hides,	3,884	16,957			
Pelts,	7	10,557	Food Products.		\$4,167
Wool, Saxony lbs.	50	10	Canned fruit (nse) lbs.	7,696	1.957
Wool: other than merino			Canned fruit (use), lbs. Catsup (use), qts.	43	9
or Saxony, lbs.	599	131	Dried fruit (sale),	15	2
Clothing, Needle-work, etc.		\$337	(use), lbs.	833	91
			Ice, tons	242	325
Hats (including "work on"), Mittens (sale), pairs	4,012 25	309 25	Maple molasses (sale, gals.	479 501	596 515
Stockings (sale), pairs	3	3	(use). gals. Maple sugar (sale), . lbs.	240	43
- · · · · ·	_		(use), lbs.	2,752	281
Dairy Products.		\$65,579	Pickles (use) bbls.	10.0	78
Butter (sale), lbs.	33,111	8,157	Vinegar (sale), gals.	3116	75
(use), lbs.	18,061	4,525	(use), gals.	1,445	255

COUNTY OF FRANKLIN. TOWN OF ORANGE - Continued.

PRODUCTS AND PROPERTY.	Quantity	Value	Products and Property.	Quantity	Value
Greenhouse Products.		\$906	Hay, Straw, and Fodder.		\$46,844
Flowers, leaves, and vines, cut.	-	600	Hay, clover tons	19	380
Plants, flowering and other .	- 1	206	English tons meadow tons	1,6051/2	33,850
Hothwase and Hothed Products.		\$3	millet tons	413 221/2	4,263 358
Cabbage plants,	100	1	not classified tons	6	90
Tomato plants,	32	2	Straw, tons Fodder, barley tons corn tons	8 21/2	85 88
L'angua and Penenuggo	1	01 771	corn tons	32632	3,722
Liquors and Beverages.	8,605	\$1,771 363	ury toms	801/2	1,208
Cider sale), gals gals	21,517	1,024	oat tons	119 <sup>1</sup> 4 15	1,787 217
Cider, boiled (sale), gals.	171	98	Beets (for stock), bu.	3281/6	288
Cider, boiled (sale), gals. (use), gals. Wine (use), gals.	318 111 <sub>2</sub>	252 34	Turnips (for stock), bu.	988	558
Nursery Products.		\$57	Meats and Game.		\$7,013
	70		Beef, lbs.	7,050	506
Trees, fruit	25	25	Mutton, lbs.	2,388 64,892	175 5,037
Vines	2.5	25	Veal, lbs.	15,097	1,295
Poultry Products.		\$7,552	Vegetables.	1	\$13,622
Eggs doz.	22,466	5,549	Asparagus, b'nch's Beans, bu.	47	4
Feathers, lbs. Manure, heu and bird . bu.	60	14	Beans, bu.	19212	70€
Manure, heu and bird . bu. Poultry, dressed : chickens, Bs.	890 6,149	361 1,618	string and shell bu.	139	206
Poultry, dressed : turkeys, . 1bs.	50	10	Beets, table bu.	1381/2	130
Wood Products.	;	\$17,265	Cabbage greens, bu.	35 3,546	9 599
	52	11	Beet greens, bu. Beets, table bu. Cabbage greens, bu. Cabbage, heads Carrots, bu. Celery, b'uch's Corn, green bu. Cucumters, bu. }	3031/2	302
Ashes sale), bu. use , bu.	1,986	435	Celery, b'uch's	50	5
Bark cords Firewood sale) cords (use) cords	32	214	Cucumbers bu	391 43	465 58
Firewood sale), cords (use), cords	389 2,321	1,376 4,884		1,000	4
	636	6,824	Lettuce, heads	85 24 ½	23
Posts, fence (use), Railrand signers.	333 370	3,404 37	Onions	12	9
Railroad sleepers,	202	80	Pease, bu.	601/2	103
			green bu. Potatoes, bu.	133 7,885	138 4,278
Wooden Goods.		\$13	Pumpkins, lbs.	123,400	3,522
Axe handles (use),	10	1	Rhubarb, lbs.	7,975	14 219
Ox-bows (use), pairs Ox-yokes (use),	5	5	Squashes, bu.	631/2	93
Whip-tocks (use),	18	3	Turnips, table bu.	56932	386 2,338
$Other\ Products.$		\$85	Not classified,		,500
Chairs, cane seating	9	15 3	Property.		
Seeds garden, field, and	9	9	Land. acres	16 9701/	\$510,656
flower lbs. Soft soap (use), bbls.	10	3	Cultivated:	10,010/8	\$510,000
Soft soap juse), bbis.	16	64	Hay (used for) acres	2,873	161,880
Cereals.		\$5,207	Principal crops (used for), acres Market gardens, acres	10	160 50
Barley bu.	134	123	Nurseries, acres	67	50
Buckwheat, bu Corn, Indian bu. pop bu.	16	2 (5)	Nurseries, acres Orchards, acres Other cultivated, acres	67 689½	4,505 39,733
pop bu.	3,276 96	3,972 150	Other cultivated, acres	03072	00,100
Oats, bu.	955	755	Uncultivated:	6 000	69,110
Onts, bu. Rye, bu. Wheat, bu.	189 30	160 30	Permanent pasture, acres	6,223 9633	
	00		Other unimproved, acres Unimprovable, acres	589	20,151
Fruits, Berries, and Nuts.		\$6,340	Mines, quarries, pits, etc., acres	31	880
Apples, bu.	39,729	3,092 5	Woodland:	1	
Barberries, bu. Blackberries, qts.	227	27	Over 30 years' growth, . acres	1,039 4,374	53,230 137,400
Blueberries, qts.	5,734	644	Of 30 years or less, acres From seeds or transplanted		
Butternuts, bu. Cherries,	83	85   16	seedlings, acres	10	1,000
Citron lbs:	300	7	Buildings.		\$276,189
Crab-apples, bu.	115	109		202	193,825
Cranberries, bbls. Currants, qts.	8½ 165	72 11	Dwelling-houses,	220	64,957
Gooseberries, qts.	8	1	Carriage-houses,	23	2,265
Grapes, bu. )	184	401	Cider mills,	12	350 620
	175	18	Grist and saw mills,	5	4,700
		1	Hen-houses,	17 14	1,015
Melons, bu.	1			1.4	470
Mclons, bu. Peaches, bu. Pears, bu.	10915		Ice-houses,	5	105
Melons, Peaches, Pears, Penns, Pinns, bu.			Ontbuildings,	5 69	3,280
Mclons, bu. Peaches, bu. Pears, bu.	10915	19	Outbuildings, Sheds, Shops, Slaughter-houses,	5	105 3,280 2,600 450

COUNTY OF FRANKLIN. TOWN OF ORANGE -- Concluded.

PRODUCTS AND PROPERTY.	Quantity	Value	PRODUCTS AND PROPERTY. Qu	antity	Value
Buildings - Con.			Fruit Trees and Vines - Con.		
Sugar-houses,	25	\$1,402	Cherry,	134	\$310
Other buildings	_	150	Chestnut,	558	1,56
Machines, Implements, etc.	1	\$35,625	Crab-apple,	86 30	14:
Carts, wagons, harnesses, etc.,	_	26,322	Mulberry,	. 3	
Cultivators	95	424		1,004	933
Feed cutters	8	50	Pear,	536	1,05
Harroys,	117	556	Plum.	75	11.
Hay cutters.	37	116	Quince,	25	2]
Hay tedders,	4	57	Shellbark,	1.5	15:
Horse hoes	5	28	Walnut,	602	
Horse powers	1 3	140	Grape vines,	602	1,20
Horse takes	64	1.006			
Implements,	-	3,050			ŧ
Mowing machines,	66	2,579			
Piows.	248	1.051	Aggregates.		
Other machines,	- 1	246	Products.		5300.00
					\$193,86
$lmmestic\ Animals,\ etc.$		\$55,447	Animal products,		
Bulls	23	434	Clothing, needle-work, etc.,		•303
Calves	149	1.150			
Colta	16	1,188	Food products		
Dogs	44	545	Greenhouse products		
Ducks	11	12	Hothouse and hothed products, .		:
Guinea fowls	1.4	11	Liquors and beverages,		1,77
Heifers	156	3,047	Sursery products,		5
Hens and chickens,	5,398	2.25	Poultry products,		4 4 (10)
Hogs	234	2,520	Wood products,		17,200
llorses,	205	20,438	Wooden goods,		
Lambs.	34	104	Other products,		·
Mileh cows	461	19,529	Cereals,		
Ozen,	32	2,390			
Pigs,	150	554	Hay, straw, and fodder,		
Sheep: other than merino or			Ments and game,		7.013
Saxony,	131	542	Vegetables,		13,62
Steers	27	635			
Turkevs	8	17	Property.		\$901,000
Other animals,		44			
	1		Laud		510,650
Fruit Trees and Vines.		\$23,416	Buildings.		276,189
	17,316	. ,	Machines, implements, etc.,		30,62
Apple		17,605	Domestic animals, etc., Fruit trees and vines,		55,447
Butternut,	89	343	Fruit trees and vines.		23,416

## COUNTY OF FRANKLIN. TOWN OF ROWE.

Products.	1		Food Products - Con.		
Animal Products.		\$4,515	Maple molasses [sale], . gals.	844	8818
Beeswax (use), lbs. Calf skins	12 141	1 8 34	Maple sugar sale` lbs lbs.	12,805 10,968	432 1,330 1,033
Hides	27 250 1,227	76 62 3,837	Vinegar sale', gals.	11.1 50	10 5
Pelts	10	5 ,	use , gais.	369	42
Wool, merino lbs. Wool: other than merino	174	98	Greenhouse Products.		<b>\$</b> 16
or Saxony, 11.s.	1,999	394	Plants, flowering and other .	-	16
Cothing, Needle-work, etc.	1	816	Hothoux and Hathed Products.		\$5
Hats including "work on "), .	150	2	Cabbage plants,	25 79	1
Mats sale), pairs	. 2	5	Tomato plants,	70	4
Socks sale), pairs	12	5	Liquors and Bererages.		\$1,519
Dairy Products.		1	Cider (sale), gals. (use), gals.	12,456	599 795
Butter (sale), lbs. (use), lbs lbs	$17,430 \\ 11,664 \\ 36$	3,997 2,580	Cider, boiled (use), gals. Wine (use), gals.	148 12	82 43
Cheese sale), lbs.	120	17	Poultry Products.		\$1,742
Milk gals.	95,776	9,927	Eggs, doz.	6,404	1,302
Food Products.		\$4,501	fancy doz. Feathers	12	12
Canned fruit (use), lbs.	10,517	741	Manure, hen and bird . bu.	291	163
Catsup use', qts. Dried fruit (sale), lbs.	12 512	3 41	Poultry, dressed : chickens, lbs. Poultry, dressed : turkeys, lbs.	1,290	201 27
(use, lbs.	422	85	Poultry, dressed : other than	120	
Horse radish, grated (use), bot's Ice, tons	62	2 47	chickens, geese, and tur- keys	50	5

COUNTY OF FRANKLIN. TOWN OF ROWE - Continued.

PRODUCTS AND PROPERTY.	Quantity	Value	PRODUCTS AND PROPERTY.	Quantity	Value
Wood Products.	1	\$4,885	Property.		
Ashes (use) bu.	903	193	Land. acres	21,71212	\$103,887
Bark, cord	3 20	89 795	Cultimated:		
Firewood (sale), cord (use), cord	1.036	2,179	Hay (used for), acres	2,255	28,216 $4,262$
Lumber (sale),	119	1,007 435	Principal crops (used for), acres Orchards, acres	27134 63 ½	960
(use), M. II Railroad sleepers,	614	187	Other cultivated, acres	141/2	225
-	1 1	\$73	*** *** *** *** *** *** *** *** *** **		
Wooden Goods.	133	41	Uncultivated: Permanent pasture, acres	4,937	24,977
Axe handles (sale), (use),	1 0 1	1	Other unimproved, acres Unimprovable, acres	1,017	6,778
Hammer handles	4	$\frac{1}{12}$	Unimprovable, acres Mines, quarries, pits, etc., acres	3531/2	50
Ox-bows (sale), pair	3   12   5	7	mines, quarres, pies, ever, acres		
Ox-yokes (sale),	9	8	Woodland:		07 000
Other Products.	1	\$140	Over 30 years' growth, acres Of 30 years or less, acres	11,07434 1,71715	
	5	2	From seeds or transplanted	1	
Hops, bbls. Soft soap (use), bbls		138	seedlings, acres	1	80
Cereals.	1	\$2,046	Buildings.		\$82,270
Parloy bu.	363	222	Dwelling-houses, · · ·	107	50,790
Buckwheat, bu.	87	67	Barns,	125	25,400
Buckwheat, bu. Corn, Indian bu. pop bu.	1,825 25	992 55	Counto de houges	16	1,300
Oats, bu.	1,236	601	Granaries, Ice-houses, Outbuildings, Sheds, Shops, Shops, Other buildings,	3	5
Oats, bu. Rye, bu. Wheat bu.	50 45	45 64	Outbuildings,	13 16	30
Wheat, bu.	10		Sheas,	10	43
Fruits, Berries, and Nuts.	1	\$3,049	Sugar-houses,	41	2,08
Apples, bu.	10,990	2,855	Other buildings,		00
Blackberries, qts.		21 11	To all and an and a sta	1	\$14,63
Blueberries, qts. Butternuts, bu.	128 33	12	Machines, Implements, etc.		8,96
Crab-apples, bu.	1832	28	Carts, wagons, harnesses, etc.,	42	16
Butternuts, bu. Crab-apples, bu. Cranberries, bbl. Grapes, bu.	5. 7	48	Feed cutters,	6 75	32
Grapes, bu.	148	7	Harrows,	12	5
Pears, bu.	26	18 21	Hay tedders,	ž	18
Plums, bu. Raspberries, qts		19	Horse powers,	54 54	43 85
	1		Hay cutters, Hay tedders, Horse powers, Horse rakes, Implements,	_	98
Hay, Straw, and Fodder.	• •	\$20,513	Mowing machines,	49 83	1,70
Ilay, clover ton	8 8 877	96 8,884	Plows,	3	2
English ton	8 24	240	Other machines,	-	40
not classified, ton	1 050	8,998 491			\$32,13
Straw, ton	8 83½ 8 3	16	Domestic Animals, etc.	20	10
corn ton	s 59½	478	Bees (swarms of),	18	43
dry tor	8 64 8 693	376 741	Calves,	137	99
Beets (for stock), bu	80	25	Colts,	15 22	18
not classified, ton Straw, ton Fodder, barley ton corn tor dry tor oat tor Beets (for stock), bu Turnips (for stock), bu	570	168	Dogs,	11	1 10
Meats and Game.		\$4,129	Hens and chickens,	98 1,969	1,8
Beef lbs	. 14,963	1,038	Illogs,	103	1,20
Mutton, lbs	1,560 41,745	138 2,692	llorses,	99 187	8,5
Tripe	. 10	1	Lambs, Milch cows,	226	7,2
Veal, lbs		260	II (vicely)	120	4,1
Vegetables.		\$5,200	Pigs. Sheep, merino	242	5
Beans, bu	. 25,1	<sub>2</sub> 51	Sheep: other than mermo or	360	1,1
string and shell . bu	. 3	4 12	Saxony,	106	2,9
Beets, table bu	ads 765	4.1	Turkeys, .	29	
Carrots, bu	. 135	61	Other animals, · · ·	-	
Corn, green bu		12 13		١.	. \$14,0
Lettuce, he	ads 65	3	Trutt Trees and Times	7,367	12,7
Onions, bu	. 1	1 2		60	1
Pease, bu		3	Cherry, · · ·	8 55	
Potatoes, br	7,953	4,247	Crab-apple,	5	i
Pumpkins, lb	83,300 5,950	179 96		201	
Tomatoes bt	. 22	11	Plum,	89 32	
Turnips, table bu	. 107	62 399		99	
Not classified,	.   -	000		į.	1

## ${\tt AGRICULTURAL\ PRODUCTS\ AND\ PROPERTY--Continued}.$

## COUNTY OF FRANKLIN. TOWN OF ROWE - Concluded.

PRODUCTS AND PROPERTY.	Qua	ntity	Value	PRODUCTS AND PROPERTY.	Quantity	Value
Aggregates				Aggregates - Con.		
Products.			\$69,065	Products - Con.		
Animal products, Clothing, needle-work, etc., Dairy products, Food products, Greenhouse products,		:	4,515 16 16,326 4,591 16	Fruits, berries, and nuts, Hay, straw, and fodder, Meats and game, Vegetables,		\$3,049 20,513 4,129 5,200
Hothouse and hotbed products, Liquors and beverages,			5 1,819	Property.		\$246,99
Wood products,			1,742 4,885 73 140 2,046	Laud, Buildings, Machines, implements, etc., Domestic animals, etc., Fruit trees and vines,		103,887 82,270 14,633 32,133 14,074

## COUNTY OF FRANKLIN. TOWN OF SHELBURNE.

Products.			Poultry Products - Con.		
Animal Products.		\$16,709	Poultry, dressed : chickens, lbs.	7,978	\$1,398
Calf skins	. 152	212	Poultry, dressed : geese, . lbs.	62	10
Candles (use), lbs		63	Poultry, dressed: turkeys,. lbs.	569	129
		450	Wood Products.		\$8,675
Hides,	. 105	11			
Manure, co:	ds 3,870	14,080	Ashes (sale), bu.	30	8
Pelts	. 1.011	758	(use), bu.	1,035	248
Wool, merino lbs Wool, Saxouy lbs	1,400	280	Fence rails (use),	412	17
Wool, Saxony lbs	. 335	111	Firewood (sale), cords	245	889
Wool: other than merino	3.506	744	(use), cords	1,051 40	3,559
or Saxony, lbs	. 3,500	144	Lumber (sale), M ft.	163	$\frac{1}{2,684}$
Clothing, Needle-work, etc.	+	\$58	(use), M ft.	83	827
•			Posts, fence (use),	150	18
Hats (including "work on"),		48	Railroad sleepers,	955	424
Mittens (sale), pa Socks (sale), pa	rs 2	2 8	,		
Socks (sale), pa	irs 8	8	Wooden Goods.		<b>\$</b> 3
Dairy Products.	1.	\$58,823	Hammer handles (use),	2	1
	00.001		Ox-yokes (use),	1	2
Butter (sale), lbs		20,113 3,581	, , , , ,	1	
Cream, (use), lbs		4,532	Other Products.		\$153
Milk, gal		30,597	Hops, lbs.	15	2
шлы,	2.0,200	00,000	Hops, lbs.   Soft soap (use), bbls.	3936	151
Food Products.		\$2,538			
Canned fruit (use), lbs	. 1,837	251	Cereals.		\$11,741
Dried fruit (sale), lbs		14	Barley, bu.	407	358
(use), lbs	. 140	12	Buckwheat bu.	38	34
Ice, tor	s 12	48	Corn. Indian bu.	14,404	8,628
Maple molasses (sale), . gal		653	pop bu.	99	53
(use), gal	s. 566	563	Oats, bu.	5,072	2,205
Maple sugar (sale), lbs	. 1,352	150	1 Kye, bu.	419	326
(use), lbs Pickles (sale), bb		415	Wheat, bu.	130	137
Pickles (sale), bb	8. 712	70	F 1. 7 1 1. 7. 7. 7. 7. 7. 7. 7. 7. 7. 7. 7. 7. 7.		****
(use), bb		17	Fruits, Berries, and Nuts.		\$6,989
Vinegar (sale), gal		167 178	Apples, bu.	24,320	6,050
(use), gal	8. 000	110	Blackberries, qts.	75	5
		450	Butternuts, bu.	9314	
Mothouse and Hotbed Produc	1	\$76	Cherries, bu. Chestnuts, bu.	6	11
Cabbage plants,	6,300	26	Citron	200	5 2
Celery plants,	. 3,200	30	Citron, lbs.	1351 <sub>4</sub>	104
Tomato plants,	. 436	20	Crab-apples, bu. Currants,	341	31
7.1.	1	A=0=	Gooseberries, qts.	8	î
Liquors and Beverages.		\$787	Grapes, bu.	4512	
Cider (sale), gal	s. 4,841	286	lbs. (	400	40
(use), gal Cider, boiled (sale), gal Wine (sale),	s. 6,531	321	Melons.	125	11
Cider, boiled (sale), gal	s. 89	44	Pears, bu. Plums, bu.	389	231
(use), gal	s. 129	82	Plums,	11	20
wine (saie), gai	8. 2	4	Quinces, bu.	351/2	62
(use), gai	8. 44	50	Raspberries, qts.	87	13
Nursery Products.		\$1,341	Shellbarks, bu Strawberries, qts.	24 2,596	33 291
Trees, fruit	. 163	61	1		
Vines,	3,840	1,280	Hay, Straw, and Fodder.		\$45,909
Poultry Products.		\$4,247	Hay, clover tous	87	1,177
			English tons	2,12212	28,848
	10,997	2,362	meadow tons	334	4,317
Eggs, do:					
Eggs, do: Feathers, lbs Manure, hen and bird . bu	. 40	4 344	millet tons	$\frac{3^{1}3}{423}$	49 5,478

COUNTY OF FRANKLIN. TOWN OF SHELBURNE - Concluded.

PRODUCTS AND PROPERTY.	Quantity	Value	PRODUCTS AND PROPERTY.	Quantity	Value
Hay, Straw, and Fodder - Con.			Machines, Implements, etc.—Con.		
Straw,         tons           Fodder, corn         tons           dry         tons           oat         tons           rye         tons           Beets (for stock)         bu           Truning (for stock)         bu	148½ 347 401 48½ 60	1,609 2,208 473 504	Harrows, Hay cutters, Hay tedders, Horse hoes, Horse rakes,	97 28 21 6 64	\$1,036 331 665 77 1,173
Zamps (for stoca),	25 60	10 15	Horse trakes, Implements, Manure spreaders, Mowing machines, Plows,	8 82 136	1,526 536 2,650 921
Meats and Game. Beef, lbs.	183,485	\$25,681	Seed sowers,	5 <del>-</del>	30 138
Mntton, lbs. Pork, lbs. Veal, lbs.	43,541 98,339 21,202	4,642 5,793 1,786	Domestic Animals, etc.		\$95,466
	-1,202		Bees (swarms of), Bulls,	8 34	51 1,895
Vegetables. Asparagus, b'nch's Beans, bu. string and shell . bu.	$\begin{array}{c c} \cdot & \cdot & \cdot & \\ & 90 & \\ & 49\frac{1}{2} & \\ & 24\frac{1}{2} & 2 & \end{array}$	\$6,570 8 83 32	Calves, Colts, Dogs, Ducks, Geose, Heifers,	296 55 43 19 13	2,852 5,035 304 9
Beet greens,         bn.           Beets, table         bu.           Jabbage,         heads           Parrots,         bu.           Delery,         b'nch's	6,024 155 500	52 313 67 50	Hens and chickens	257 4,435 298 177 924	6,556 2,027 3,048 21,165
Corn, green	73 18 700 800 232	54 18 4 38 151	Horses, Lambs, Milch cows, Oxen, Pigs, Sheep, merino	661 93 310 180	2,780 28,955 8,290 1,112 813
Dhons	24 17 21 9,212 55,350 700	19 16 22 4,428 167 28	Sheep: other than merino or Saxony,	1,067 230 78	3,710 6,428 139 274
iquashes, lbs. Comatoes, bu. Furnips, table bu. Not classified,	7,243 41 246	116 30 95 773	Fruit Trees and Vines.  Apple,	10,385 284 81 452	\$19,626 14,162 335 116
Property.			Chestnut,	37 1,136	612 44 1,138
Land. acres	14,61734	\$308,344	Peach, Pear,	380 664	259 1,184
Cultivated: Lay (used for), acres Principal crops (used for), acres darket gardens, acres Drehards, acres Other enltivated, acres	2,537 44014 5.14 58 37932	95,989 19,320 155 1,907 7,378	Crab-apple,	100 312 21 254 661	225 353 21 435 742
Uncultivated:	7,85914	115,473	Aggregates.	i	
Other unimproved, acres Jumprovable, acres dines, quarries, pits, etc., acres	386½ 201 36	1,745 784 900	Products.		\$190,000
Woodland: Over 30 years' growth, acres of 30 years or less, acres	642 2,073	16,631 48,062	Animal products, Clothing, needle-work, etc., Dairy products, Food products, Hothouse and hothed products,		16,709 58 58,823 2,538 76
Buildings.	97	\$170,888 103,450	Liquors and heverages, Nursery products, Pouttry products, Wood products,	: :	787 1,341 4,247 8,675
arms, arriage-houses, iranaries, ec-houses, uthnidings, heds, hops,	122 32 22 9 71 41 8 28	55,384 3,510 1,085 135 1,210 3,083 540 986	Wooden goods, Other products, Cereals, Fruits, berries, and nuts, Hay, straw, and fodder, Meats and game, Vegetables,		3 153 11,741 6,989 45,909 25,681 6,570
Sugar-houses,	-	1,505	Property.		\$621,642
Machines, Implements, etc.		\$27,318 16,827	Land, Buildings, Machines, implements, etc.,	: :	308,344 170,888 27,318

COUNTY OF FRANKLIN. TOWN OF SHUTESBURY.

PRODUCTS AND PROPERTY.	Quantity	Value	PRODUCTS AND PROPERTY.	Quantity	Value
Products.			Fruits, Berries, and Nuts - Con.		
Animal Products.		\$1,933	Cranberries, bbls.	28	\$150
	1	1	Currants, qts.	168	1:
Calf skins,	33	4	Grapes, bu.	1	
Hides,	2	4	Huckleberries, qts.	3,463 71	201 35
Hides,	500	1,875	Grapes         bu.           Huckleberries         qts.           Pears         bu.           Plums         bu.           Quinces         bu.           Raspberries         qts.           Strawberries         qts.           Thimbleberries         qts.	7	11
Wool: other than merino or Saxony, lbs.	264	49	Quinces, bu.	2	ŧ
or bazony, ibs.	201	40	Raspberries, qts.	25	
Clothing, Needle-work, etc.		\$432	Thimbleherries ats	800 20	1
Hats (including "work on"), .	6,626	429	Thin sectives, qui		
Mats (sale),	2	1	Hay, Straw, and Fodder.		\$10,61;
Rugs (sale),	1	2	llay, clover tons	6	71
Dairy Products.		\$8,112	English tons meadow tons	68071	8,97
Butter (sale), lbs.	5,657	1,342		81 24	549 21
(use),	7,401	1,705	Straw, tons	3	30
Cheese (use), ibs.	470	47	Fodder, corn tons	14	73
'ream, gals.	87	49	dry tons	6412	
Milk, gals.	36,021	4,969	ont tous	1812	24: 4:
Food Products.		\$748	Straw, tous Fodder, corn tons dry tous out tous rye tons Geets (for stock), . bu. Turnips (for stock), . bu.	50	10
Canned fruit (use)	2,726	160	Turnips (for stock), bu.	50	20
Catsup (use),	3,720	2			Acres 1
Oried fruit (sale), lbs.	270	17	Meats and Game.		\$5,58.
(use), lbs.	520	55	Beef,	8,523	611
Janle molusses (nee) gold	25 75	25 75	Pork. 1bs.	720 31,776	1,599
Catsup (use),	200	20	Mutton, lbs. Pork, lbs. Tripe, lbs. Veal, lbs. Game, wild lbs.	150	
	13	128	Veal, lbs.	12,384	775
Vinegar (sale), gals.	80	9	Game, wild lbs.	202	50
(use), gals.	1,291	257	Vegelables.		\$4,083
Liquors and Beverages.		\$840	Beans, bu.	191,	31
Cider (sale) gals.	11,668	462	string aud shell bu.	1	1
Cider (sale), gals. (use), gals.	8,577	300	Beets, table hp.	157 8	i
(use), gals. Cider, boiled (use), gals. Wine (use), gals.	10212	73	Carrots, bu.	157	51
Wine (use), gals.	7	5	Carrots, bu. Corn, green bu. Cucumbers bu.	8,1	34
Poultry Products.		\$2,248	Cucumbers bu.	651 <sub>3</sub> 700	
	9,630	1,926	Dandelious bu.	2	3
Eggs, doz. fancy doz. Manure, hen and bird . bu.	9,050	1,926	Peppers bu.	313	
Manure, hen and bird . bu.	178	$15\tilde{4}$	Providing D.	5,363	2,449 137
Coultry, dressed : chickens, lbs.	742	110	Squashes	102,100 11,725	155
Poultry, dressed: turkeys,. lbs.	280	56	Tomatoes, bu.	38	20
Wood Products.		\$7,889	Dandelious bu. Peppers bu. Potatoes bu. Pumpkins bs. Squashes, bs. Tomatoes, bu. Turnips, table bu. Not classified,	111	54
Ashes (sale), bu.	14	3	Not elassinea,	-	1,130
	1,139	286		1	
(use),         bu.           Firewood (sale),         cords           (use),         cords           Lumber (sale),         Mft.           Posts, fence (sale),         Mft.           Railroad sleepers,	133	340	Property.		
(umber (sale) Vi ft	1,333 294	3,603	Land. acres	14,071	\$95,260
(use), M ft.	7	2,604 78	Cultivated:	14,011	<i>ರ್ಷ-೧೯೯೦</i> ೦
Posts, fence (sale),	116	5	Hay (used for), acres	1,4934	20,140
Railroad sleepers,	3,002	970	Principal crops (used for), acres	17 1%	3,549
Wooden Goods.		\$349	Orchards, acres	5	200
Axe handles (sale),	26		Uncultivated:		
(use),	3	8	Permanent pasture, acres	2,15034	12,270
Baskets (sale),	750	315	Other unimproved, acres Unimprovable, acres	1,73934	2,535
l'icture framés (sale),	50	25	Unimprovable, acres	10	1.
Other Partuets		A0=	Woodland:		
Other Products.		\$87	Over 30 years' growth, . acres	1,077%	
Soft soap (use), bbls.	121/2	87	Of 30 years or less, aeres	7,42014	40,239
Cereals.	1.	\$885	Buildings.		\$45,250
Barley, bu.	28	13	Dwelling-houses,	129	28,810
Corn, Indian bu.	1,148	668	Barns,	119	12,70
pop bu.	12	9	Carriage-houses,	12	61.
Oats, bu.	252	123	Cider mills,	3	21.
Rye, bu.	92	72	Granaries,	6	16:
Fruits, Berries, and Nuts.	1	\$2,543	Outbuildings,	4	96
Apples, bu.	11,786	1,264	Sheds,	62	2,04
Blackberries,	374	28	Shops,	10	366
Blueberries, qts.	10,883	716	Other buildings,	-	17.
Butternuts, bu.	33	16	Machines, Implements, elc.		\$8,066
Cherries, bu. Chestnuts, bu.	1 4	2 5	Carts, wagons, harnesses, etc.,	_	6,24
Crab-apples, bu.	81/2	5	Cultivators,	36	101

# AGRICULTURAL PRODUCTS AND PROPERTY—Continued. COUNTY OF FRANKLIN. TOWN OF SHUTESBURY—Concluded.

PRODUCTS AND PROPERTY.	Quantity	Value	PRODUCTS AND PROPERTY.	Quantity	Value
Machines, Implements, etc.—Co	n.		Fruit Trees and Vines - Con.		
		0.5		20	
Feed cutters,	3	\$5	Chestnut,	20	\$24
Harrows,	54	130	Crab-apple,	18	18
Ilay cutters,	15	40	Pear,	174	156
llorse rakes,	15	192	Plum,	53	40
Implements,		898	Quince,	126	69
Mowing machines,	12	390	Shellbark,	4	5
Plow-,	97	366	Walnut,	1	3
			Grape vines,	37	46
Pomestic Animals, etc.		\$14,769		l	
Bees (swarms of),	5	23	Aggregates.		
Bulls,	11	185	Aggregates.		
Calves,	18	141	Products.		A 1 1 7 15
Colts,	3	135			\$44,145
Dogs,	30	271	Animal products,		1,933
Ducks,	17	10	Clothing, needle-work, etc.,		432
Guinea fowls,	5	4	Dairy products,		8,112
Heifers	32	577	Food products,		748
Hens and chickens	2,193	994	Liquors and beverages,		840
llogs,	38	457	Poultry products,		2,248
Horses,	90	5,695	Wood products,		7,889
Lambs,	8	23	Wooden goods,		349
Milch cows,	134	4,052	Other products,		87
Oxen,	25	1,518	Cereals,	: :	885
Pigeons,	12	1,013	Fruits, berries, and nuts,	: :	2,543
Pigs.	89	257	Hay, straw, and fodder,		10,612
	09	201	Meats and game,		3,382
Sheep: other than merino or	55	100	Vegetables,		4,085
Saxony,	8	166 230	regetables,		4,000
Steers,	8		D .		
Other animals,	-	26	Property.		\$167,907
Ford Torre and There		01.057	Land,		95,260
Fruit Trees and Vines.		\$4,257	Buildings,		
Apple,	5,186	3,827	Machines, implements, etc.,	: :	0.000
Butternut,	25	41	Domestic animals, etc.,	: :	
Cherry,	36	28	Fruit trees and vines.		4,257
cucity,	1 30	20	Fruit trees and villes,		4,201

## COUNTY OF FRANKLIN. TOWN OF SUNDERLAND.

Products.  Animal Products.		<b>\$16</b> 900	Hothouse and Hothed Products.		\$31
			Cabbage plants,	7,000	8 18
Beeswax (use), lbs.	3	1	Tomato plants,	200	5
Candles (use), lbs.	243	22			A
Hides	20	74	Liquors and Beverages.		\$540
Honey, lbs. Manure, cords	20 2,988½	16,649	Cider (sale), gals. (use), gals.	643 8,641	37 443
Wool: other than merino	2,00072	10,049	Cider, boiled (use), gals.	83	38
or Saxony, lbs.	320	55	Wine (use), gals.	29	22
Clothing, Needle-work, etc.		\$304	Nursery Products.		<b>\$</b> 30
Clothing (including "work			Vines,	500	30
on"), Hats (including "work on"),	765	225 79	Poultry Products.	1	\$4,913
Trate (mending work on ), .	100	13	Eggs, doz.	15,222	3,445
Dairy Products.		\$39,016	Feathers, lbs. Manure, hen and bird . bu.	14 694	1 225
Butter sale), lbs.	59,684	12,511	Poultry, dressed : chickens, lbs.	7,171	1,186
(use), lbs. Cheese (use), lbs.	16,161 235	3,670 29	Poultry, dressed : turkeys, . lbs.	52	12
Milk, gals.	196,529	22,806	Poultry, dressed : other than chickens, geese, and tur-		
Food Products.		\$3,347	keys, lbs.	225	44
Canned fruit (use), lbs.	10.649	1,058	Wood Products.		\$5,908
Catsup (use), qts.	90	16	Ashes (use), bu.	1,677	448
Dried fruit (use), lbs.	211	19	Fence rails (sale)	100	15
Horse radish, grated (use), bot's	20 450	2 474	(use),	400 35	34 112
lce, tons Maple molasses (sale), . gals.	212	216	(use), cords	872	2,549
(use), gals.	290	301 654	Lumber (sale), M ft.	41	412
Maple sugar (sale), lbs. (use), lbs.	4,830 2,627	310	(use), M ft. Posts, fence (sale),	93½ 50	544 5
Pickles (sale), bbls.	1	4	(use),	325	36
(use), bbls. Vinegar (sale), gals.	21½ 212	100 37	Railroad sleepers,	4,698	1,713
Vinegar (sale), gals. (use), gals.	1,131	156	Sbingles (use), M	16	40
	,		Wooden Goods.		\$17
		\$107	Axe handles (sale),	24	7
Plants, flowering and other .	-	107	Brooms (use),	50	10

# AGRICULTURAL PRODUCTS AND PROPERTY—Continued. •County of Franklin. Town of Sunderland—Continued.

PRODUCTS AND PROPERTY.	Quantity	Value	PRODUCTS AND PROPERTY.	Quantity	Value
Other Products.		\$22,884	Property.		
Corn, broom lbs.	3,475	164	Land, acres	5,105	8282,909
Hops,	4	I	Cultivated: Hav (used for', acres	1,308	111,506
flower	5,386	97	Principal crops 'used for , acres	1.981	1 82,668
Soft soap (use),	11 .	57	Market gardens, acres	19 .	8,315
Tobacco, lbs.	182,430	22,565	Orchards, acres Other cultivated, acres	65 421	3.211 10,863
Cercals.		\$13,953	Uncultivated:	1	1,.,,,,,,,,
Buckwheat, bu.	7	1	Permanent pasture, acres	1,6401.	23,915
Corn, Indian bu.	15,939 496	11,683	Other unimproved, acres Unimprovable, acres	2951.	
Oats, bu.	2,072	856 851	Unimprovable, acres   Mines, quarries, pits, etc., acres	1551.	550 70
Rye,	1,494	811	Woodland:		10
Wheat, bu.	143	155	Over 5) years' growth, acres	587	16,210
Truits, Berries, and Nuts.		\$7,646	Of 30 years or less, acres	2,254	21,525
Apples, bu.	17,792	5,211	From seeds or transplanted seedlings, acres	2251	1,5 -8
Blackberries, qts.	545	47	securings, acres		1,
Blueberries, qts. Butternuts, bn.	200 103	18 35	Buildings.		\$194,570
Cherries, bu.	1113	50	Dwelling-houses,	139	108,650
Chestnuts, bu.	4	1-1	Barns,	147	52,419 1,625
Citron	1,000	30	Carriage-houses,	40	3,525
Cranterries bbls.	36 6	14 27	Greenhouses,	-1	240
Grapes, bu. !	122	113	Hen-houses,	6 9	200 250
Ibs. §	5,200	205	lee-houses,	6	593
Hucklebergies, qts. Mangoes, bu,	50 140	5 35	Sheds	129	9,939
	7,928	716	Shops,	8 7	1,015
Plums, bu.	3501,	416	Storehouses,	26	1,640
Plums, bu. Quinces, bu.	67 81 5	90 141	Tobacco larus,	66	14,440
Quinces, bu. Shellbarks, bu.	415	7	Other buildings,	-	250
Strawberries, qts.	5,052	517	Machines, Implements, etc.	١	\$22,033
Hay, Straw, and Fodder.		\$38,637	Carts, wagons, harnesses, etc.,	-	12,716
Hay, clover tons	208	2,438	Cultivators	114	477
English tons	1,916	25,613	Feed cutters,	13 146	9.6
meadow tons	27	232 8	Hay cutters,	71	293
not classified, tons	47 113 L	607	Hay tedders,	17	350
Straw, tons	113%	977	Herse hoes,	20 5	210 85
Fodder, corn tons	1701 <sub>2</sub> 6061 <sub>4</sub>	709 8,5 O	Horse rakes,	64	824
oat tons	82	651			2,171
rye tous	612	57	Mowing machines,	74 153	2,175 846
Bects (for stock), bu. Turnips (for stock), bu.	2,437 1,976	568 228	Plows,	27	110
	1,510		Threshing machines,	3	32
Meats and Game.		\$11,073	Other machines,	-	652
Beef, lbs. Mutton, lbs.	43,440 1,400	2,721	Domestic Animals, etc.		\$58,893
Pork,	100,769	$\frac{97}{6,0.2}$	Bulls,	28	661
Tripe,	25	2	Calves	143	\$33
Veal,	37,8⊍1	2,245	Colts,	23	1,520
Vegetables.	1	\$32,186	Heifers,	117	2.004
Asparagus, , b'nch'		123	Hens and chickens,	3,253	1,607
Beans, bu.	152	296	Hogs,	302 192	2,757 20,760
string and sheli . bu. Beet greens bu.	18‡ 52	216 52	Lambs,	16	53
Beets, table bu.	258	162	Milch cows	70.1	24,451
Cabbage, heads Carrots, bu.	34,100	1.692	Pigs,	1:96	1,101
Carrots, bu. Celery, b'heh'	5,188 1,675	2,770 109	Sayony,	49	209
	400	S	Steers,	26	\$20
Corr. green bu.	938	217	Turkeys, Other animals,	45	99 1,027
Cucumbers, bu.	3,000	108 .			
Lettuce, beads	1,527	55	Fruit Trees and Vines.		\$11,033
Onions, hu.	32,952	19,871	Apple,	3,63)	7,771
Parsnips, bu. Pease, green bu.	35 279	85 , 821 (	Butternut,	27 27	45
Potatoes, bu.	6,72312	3,154	Chestnut,	8	28
Pumpkins,	11,150	54 ,	Crab-apple,	18	2.3 7.7
Radishes, b'nch' Rhubarb,	s 198 2,050	8 32	Hickory,	683	206
	2,050	60 60	Pear,	522	1,402
Spinach, bu				210	258
Spinach, bu. Squashes, lbs.	43,095	383	Plum,		
Squashes bu.	877	604	Quince,	483	670
Squashes, , , , , lbs.					

COUNTY OF FRANKLIN. TOWN OF SUNDERLAND - Concluded.

PRODUCTS AND PROPERTY.	Quantit	Value	Products and Property.	Quantity	Value
Aggregates.			Aggregates - Con.		
Products.		\$197,398	Products - Con.		
Animal products, Clothing, needle-work, etc., Dairy products, Food products, Greenhouse products, Hothouse and hotbed products, Liquors and beverages, Nursery products, Poultry products, Wood products, Wooden goods, Other products,		30,4 30,016 3,347 107 31 540 30 4,913 5,908	Cereals, Fruits, berries, and nuts, Hay, straw, and fodder, Meats and game, Vegetables,  Property. Land, Buildings, Machines, implements, etc., Domestic animals, etc., Fruit trees and vines,		38,637 11,073 32,186 \$569,861 282,969 194,570 22,036

## COUNTY OF FRANKLIN. TOWN OF WARWICK.

Poultry Products - Con.		
\$5,602 Manure, hen and bird . bu.	438	\$198
16 Poultry, dressed : chickens, lbs.	4,080	693
75 8 Poultry, dressed : geese, . ibs. Poultry, dressed : turkeys, lbs.	20 125	3 15
	120	10
ds 1.151 5.105 chickens, geese, and tur-		
16 8 655,	40	8
875 174 105 1000 1100 1100 1100 1100 1100 1100		17,128
Ashes (use), bu.	1,238	784
	2	10
Second   S	1,173	2,370
\$226 (use), cords 3,475 220 Hop poles (sale),	1,357	3,938
3,475 220   Hop poles (sale), Lumber (sale), M ft.	937	8,312
(use), M ft.	59	573
• •   @22,000   1 Obto, reduce (sale); • • • •	825 52	81 28
17,893 4,472 Railroad sleepers,	2,988	1,030
13,477   3,150   Ramond steepers,     13,477   610   68	_,,	-,
8. 885 423 moonen doods.		\$14
s. $[88,979 \mid 14,825 \mid ]$ Axe handles (use),	8	3
Baskets (use),	10 2	5 4
White dealer (min)	12	2
2.050   256		_
28 6 Other Products.		\$104
28   6   Other Products.     130   5   Hotbed mats (use),     24   Liniment (sale), bot's	10	10
$\begin{array}{c ccccccccccccccccccccccccccccccccccc$	6 2	2
s 156 197 Seeds, garden, field, and	2	1
515   510   flower the	6	8
5.   316   309   Soft soap (sale) bbls.	10	40
500 48 144 (use), bbls.	734	43
		\$3,029
8. $\begin{vmatrix} 1 \frac{1}{2} & 16 \\ 2 \frac{1}{2} & 27 \\ 4 \frac{1}{2} & 71 \end{vmatrix}$ Barley, bu.	117	98
8. 423 71 Barky, bu. 1,135 227 Buckwheat, bu. Corn, Indian bu. Pop bu. 110 Oats, bu. Rye, bu.	13	11
Corn, Indian bu.	2,953 27	1,897 35
\$110 Oats	1,759	798
- 110 Rye, bu.	156	174
Wheat, bu.	16	16
17 1/ 17 17 1	8	3,456
1,000   6   Fraits, Berries, and Nuts.   Apples, bu.		2,476
2,168 48 Blackberries,	1,364	93
Blueberries, qts.	7,495	500
• •   \$1,136   Butternuts, bu.	8	5
s. 5,361 340 Cherries, bu.	2 550	5 7
3. 7,557 544   Citron, lbs	31	- 11
8, 6,361 340 Chernes,	20	125
s.   255   202   Cranberries,   Currants,   Currants,   buls.   Crapes,   bul.	409 221/	25 27
\$230 lbs. (	110	5
240 330 Melous,	212	19
rears,	54	83
\$3,602 Plums, bu. Raspberries, gts.	$\frac{6^{1}2}{15}$	13 2
\$3,692   Raspberries, qts. 12,689   2,765   Strawberries, qts.	385	$5\overline{6}$
	128	4

COUNTY OF FRANKLIN. TOWN OF WARWICK-Concluded.

PRODUCTS AND PROPERTY.	Quantity	Value	PRODUCTS AND PROPERTY.	Quantity	Value
Hay, Straw, and Fodder.		\$19,355	Machines, Implements, etc.		\$12,760
Hay, clover tor	s 18	262	Carts, wagons, harnesses, etc	- 1	7,135
English tor	s 841	13,318	Cultivators,	45	214
meadow tor		2,107	Feed cutters,	11	58 874
millet tor		140 543	Harrows,	86 20	252
	a 1 5.11/	168	Hay tedders,	3	95
Straw, to Fodder, barley to		55	Horse powers,	3	200
corn tor	s   212	1,184	Horse rakes,	31	514
dry tor	s 3713	234	Implements,	0.7	1,512
oat tor		551 289	Mowing machines, Plows,	31 149	1,050 1,080
rye tor Beets (for stock) bu		58	Seed sowers,	4	81
Furnips (for stock), bu		146	Other machines,	-	195
Meats and Game.		\$4,175	Domestic Animals, etc.		\$26,585
Beef, lbs		1,035	· ·		
Mutton, lbs		37	Bees (swarms of),	14	74 212
Pork, lbs Veal, lbs		2,462 600	Bulls,	96	596
Game, wild lbs		41	Colts,	3	275
dillie, wild i			Dogs,	29	346
Vegetables.		\$7,321	Ducks	28	24
Asparagus, b'i	ch's 200	16	Guinea fowls,	30	12
Beans, bu		375	Heifers	85 3,458	1,234 1,564
string and shell . bu	53	55	Hogs.	140	1.619
Beet greens, bu	5	2	Horses,	109	7,856
Beets, table bu Cabbage, he	ds 4,226	113 246	Lambs,	82	213
Cabbage, he Carrots, bu		77	Lambs, Mileh cows, Oxen,	270	8,095
Celery, b'i		157		34	2,405 507
Corn, green bu		93	Pigs,	189	301
Cucumbers, bu	$\frac{35}{10000}$	31	Saxony,	98	439
Dandelious, bu	1,800	8 21	Steers,	21	391
Dandehous, bu Lettuce, he		60	Turkeys,	38	49
Onions, bu		31	Other animals,	-	344
Parsnips, bu	67	48			
Pease, bu		1 4	Fruit Trees and Vines.	1	\$8,611
green bu		107	ll	6,683	(
Peppers, bu Potatoes, bu		3,547	Apple,	68	6,455 73
Pumpking the		772	Cherry,	74	53
Radishes, b' Rhubarb, lb Spinach, bu Squashes, lb Tomatoes, bu	ch's 100	2	Chestnut,	265	582
Rhubarb, lb		6	Crab-apple,	31	36
Spinach, bu		12	Hickory,	1 1 1 2 2	508
Squashes, !bi Tomatoes, bu		620 126	Peach,	1,155 334	567
Turnips, table bu		299	Plum,	100	113
Not classified,	.   '-	481	Quince,	38	34
			Walnut,	2 233	188
Property.  Land. ac	91 5191	\$179,502			1
_Cultivated:					
Hay (used for), ac		21,975 4,398	Aggregates.		
Principal erops (used for), ac Market gardens, ac		120			
		700	Products.		\$90,528
Orchards, ae			170000000		
Orchards, ae		5,782	Animal products,		
Orchards, ac Other cultivated, ac			Animal products,	: :	226
Orchards, ae Other cultivated, ae Uncultivated:	res 504	5,782	Animal products, Clothing, needle-work, etc.,	: :	226 22,938
Orchards, ae Other cultivated, ae Uncultivated: Permanent pasture, ae	res 504 res 4,109 <sup>1</sup> 4	5,782	Animal products, Clothing, needle-work, etc.,	: :	226 22,938 1,853
Orchards, ae Other cultivated, ae Uncultivated: Permanent pasture, ae	res 504 res 4,109 <sup>1</sup> 4	5,782	Animal products, Clothing, needle-work, etc., Dairy products, Food products, Greenhouse products,		226 22,938 1,853
Orchards, ae Other cultivated, . ae Uncultivated: Permanent pasture, . ae Other unimproved, . ae Unimprovable, . ae	res 504 res 4,109¼ res 1,780¼ 407	5,782 21,351 7,481	Animal products, Clothing, needle-work, etc., Dairy products, Food products, Greenhouse products, Hothouse and hothed products,		226 22,938 1,953 110
Orchards, ae Other cultivated, ae Uncultivated: Permanent pasture, ae Other unimproved, ac Unimprovable, ac Mines, quarries, pits, etc., ae	res 504 res 4,109¼ res 1,780¼ 407	5,782 21,351 7,481 753	Animal products, Clothing, needle-work, etc., Dairy products, Food products, Greenhouse products, Hothouse and hothed products, Liquors and beverages, Nursery products,		1,853 110 59 1,136 330
Orchards, ac Other cultivated : Permanent pasture, ac Other unimproved, ac Unimprovable, ac Mines, quarries, pits, etc., ac Woodland:	res 504 res 4,109!4 res 1,780!4 res 407 res 1	5,782 21,351 7,481 753 50	Animal products, Clothing, needle-work, etc., Dairy products, Food products, Greenhouse products, Hothouse and bothed products. Liquors and beverages, Nursery products, Poultry products,		226 22,938 1,853 110 59 1,136 330 3,692
Orchards, ae Other cultivated, ae Uncultivated: Permanent pasture, ae Other unimproved, ae Unimprovable, ae Mines, quarries, pits, etc., ae Woodland: Over 30 years' growth, . ae	res   504 res   4,109!4 1,780!4 1,780!4 100   407 1   1   1   1   1   1   1   1   1   1	5,782 21,351 7,481 753 50 64,371	Animal products, Clothing, needle-work, etc., Dairy products, Food products, Greenhouse products, Hothouse and hothed products, Liquors and heverages, Nursery products, Poultry products, Wood products,		226 22,938 1,853 110 59 1,136 330 3,692 17,128
Orchards, ac Other cultivated, ac Uncultivated: Permanent pasture, ac Other unimproved, ac Mines, quarries, pits, etc., ac Woodland: Over 30 years' growth, . ac	res   504 res   4,109!4 res   1,780!4 1,780!4 100   407 1   1   1   1   1   1   1   1   1   1	5,782 21,351 7,481 753 50	Animal products, Clothing, needle-work, etc., Dairy products, Food products, Greenhouse products, Hothouse and bothed products, Liquors and beverages, Nursery products, Poultry products, Wood products, Wooden goods,		226 22,938 1,853 110 59 1,136 330 3,692 17,128
Orchards, ac Other cultivated, ac Uncultivated: Permanent pasture, ac Other unimproved, ac Mines, quarries, pits, etc., ac Woodland: Over 30 years' growth, . ac	res   504 res   4,109!4 1,780!4 1,780!4 100   407 1   1   1   1   1   1   1   1   1   1	5,782 21,351 7,481 753 50 64,371	Animal products, Clothing, needle-work, etc., Dairy products, Food products, Greenhouse products, Hothouse and hothed products, Liquors and beverages, Nursery products, Poultry products, Wood products, Wooden goods, Other products,		226 22,938 1,853 110 59 1,136 330 3,692 17,128 14 104
Orchards, ac Other cultivated, ac Uncultivated: Permanent pasture, ac Other unimproved, ac Unimprovable, ac Mines, quarries, pits, etc., ac Woodland: Over 30 years' growth, . ac Ot 30 years or less, ac  Euildings. Dwelling-houses,	res   504 res   4,109!4 1,780!4 1,780!4 100   407 1   1   1   1   1   1   1   1   1   1	5,782 21,351 7,481 753 50 64,071 52,521	Animal products, Clothing, needle-work, etc., Dairy products, Food products, Greenhouse products, Hothouse and hothed products. Liquors and beverages, Nursery products, Poultry products, Wood products, Wooden goods, Other products, Cereals, Fruits, berries, and nuts,		226 22,938 1,853 1100 59 1,136 330 3,692 17,128 14 104 3,029 3,456
Orchards, ac ac Other cultivated; ac Uncultivated: Permanent pasture, ac Other unimproved, ac Unimprovable, ac Mines, quarries, pits, etc., ac Woodland: Over 30 years' growth, ac Of 30 years or less, ac Buildings. Dwelling-houses, Barns, ac ac Brans, ac ac Ac ac ac ac ac ac ac ac ac ac ac ac ac ac	res   504   504   504   504   504   505   504   505	5,782 21,351 7,481 753 50 64,571 52,521 \$\$1,283 47,549 23,679	Animal products, Clothing, needle-work, etc., Dairy products, Food products, Greenhouse products, Ilothouse and hothed products, Liquors and beverages, Nursery products, Poultry products, Wood products, Wooden goods, Other products, Cereals, Fruits, berries, and nuts, Ilay, straw, and fodder,		226 22,938 1,853 110 59 1,136 330 3,692 17,128 14 104 3,029 3,456 19,355
Orchards, ac Other cultivated :  Uncultivated : Permanent pasture, ac Other unimproved, ac Unimprovable, ac Mines, quarries, pits, etc., ac Woodland : Over 30 years or less, ac Buildings. Dwelling-houses,	res   504   1,10914   1,10	5,782 21,351 7,481 753 50 64,071 52,521 \$81,283 47,549 23,679 1,005	Animal products, Clothing, needle-work, etc., Dairy products, Food products, Greenhouse products, Hothouse and hothed products, Liquors and heverages, Nursery products, Poultry products, Wood products, Wooden goods, Other products, Fruits, berries, and nuts, Hay, straw, and fodder,		226 22,938 1,853 110 59 1,136 330 3,692 17,128 14 104 8,029 3,450 19,555 4,175
Orchards, ae Other cultivated; ae Other cultivated: Permanent pasture, ae Other unimproved, ac Unimprovable, ac Mines, quarries, pits, etc., ae Woodland: Over 30 years' growth, . ae Of 30 years or less, ae  Buildings. Dwelling-houses, Barns,	res   504   1,109½   1,750½	5,782 21,351 7,451 753 50 64,071 52,521 \$81,283 47,549 23,679 1,905 350	Animal products, Clothing, needle-work, etc., Dairy products, Food products, Greenhouse products, Ilothouse and hothed products, Liquors and beverages, Nursery products, Poultry products, Wood products, Wooden goods, Other products, Cereals, Fruits, berries, and nuts, Ilay, straw, and fodder,		226 22,938 1,853 110 59 1,136 330 3,692 17,128 14 104 3,029 3,456 19,355
Orchards, ac other cultivated; Permanent pasture, ac Other unimproved, ac Unimprovable, ac Unimprovable, ac Mines, quarries, pits, etc., ac Woodland: Over 30 years' growth, ac Other ac other a	res   504   504   504   504   504   504   504   505	5,782 21,351 7,481 7,481 753 50 64,071 52,521 \$\$1,283 47,549 23,679 1,905 350 3905	Animal products, Clothing, needle-work, etc., Dairy products, Food products, Greenhouse products, Ilothouse and hothed products, Liquors and beverages, Nursery products, Poultry products, Wood products, Wooden goods, Other products, Cercals, Fruits, berries, and nuts, Ilay, straw, and fodder, Meats and game, Vegetables,		226 22,938 1,553 1100 59 1,136 330 3,692 17,128 14 104 8,029 3,456 19,355 4,175 7,321
Orchards, ac ac Other cultivated; ac Uncultivated; Permanent pasture, ac Other unimproved, ac Unimprovable, ac Mines, quarries, pits, etc., ac Woodland; Over 30 years' growth, ac Ot 30 years or less, ac Euildings.  Dwelling-houses, Barns, Carriage-houses, Gider mills, Grist and saw mills,	res   504   4,109 <sup>1</sup> / <sub>4</sub>   4,109 <sup>1</sup> / <sub>4</sub>   4,109 <sup>1</sup> / <sub>4</sub>   4,109 <sup>1</sup> / <sub>4</sub>   4,109 <sup>1</sup> / <sub>4</sub>   4,109 <sup>1</sup> / <sub>4</sub>   4,109 <sup>1</sup> / <sub>4</sub>   4,109 <sup>1</sup> / <sub>4</sub>   4,109 <sup>1</sup> / <sub>4</sub>   4,109 <sup>1</sup> / <sub>4</sub>   4,109 <sup>1</sup> / <sub>4</sub>   4,109 <sup>1</sup> / <sub>4</sub>   4,109 <sup>1</sup> / <sub>4</sub>   4,109 <sup>1</sup> / <sub>4</sub>   4,109 <sup>1</sup> / <sub>4</sub>   4,109 <sup>1</sup> / <sub>4</sub>   4,109 <sup>1</sup> / <sub>4</sub>   4,109 <sup>1</sup> / <sub>4</sub>   4,109 <sup>1</sup> / <sub>4</sub>   4,109 <sup>1</sup> / <sub>4</sub>   4,109 <sup>1</sup> / <sub>4</sub>   4,109 <sup>1</sup> / <sub>4</sub>   4,109 <sup>1</sup> / <sub>4</sub>   4,109 <sup>1</sup> / <sub>4</sub>   4,109 <sup>1</sup> / <sub>4</sub>   4,109 <sup>1</sup> / <sub>4</sub>   4,109 <sup>1</sup> / <sub>4</sub>   4,109 <sup>1</sup> / <sub>4</sub>   4,109 <sup>1</sup> / <sub>4</sub>   4,109 <sup>1</sup> / <sub>4</sub>   4,109 <sup>1</sup> / <sub>4</sub>   4,109 <sup>1</sup> / <sub>4</sub>   4,109 <sup>1</sup> / <sub>4</sub>   4,109 <sup>1</sup> / <sub>4</sub>   4,109 <sup>1</sup> / <sub>4</sub>   4,109 <sup>1</sup> / <sub>4</sub>   4,109 <sup>1</sup> / <sub>4</sub>   4,109 <sup>1</sup> / <sub>4</sub>   4,109 <sup>1</sup> / <sub>4</sub>   4,109 <sup>1</sup> / <sub>4</sub>   4,109 <sup>1</sup> / <sub>4</sub>   4,109 <sup>1</sup> / <sub>4</sub>   4,109 <sup>1</sup> / <sub>4</sub>   4,109 <sup>1</sup> / <sub>4</sub>   4,109 <sup>1</sup> / <sub>4</sub>   4,109 <sup>1</sup> / <sub>4</sub>   4,109 <sup>1</sup> / <sub>4</sub>   4,109 <sup>1</sup> / <sub>4</sub>   4,109 <sup>1</sup> / <sub>4</sub>   4,109 <sup>1</sup> / <sub>4</sub>   4,109 <sup>1</sup> / <sub>4</sub>   4,109 <sup>1</sup> / <sub>4</sub>   4,109 <sup>1</sup> / <sub>4</sub>   4,109 <sup>1</sup> / <sub>4</sub>   4,109 <sup>1</sup> / <sub>4</sub>   4,109 <sup>1</sup> / <sub>4</sub>   4,109 <sup>1</sup> / <sub>4</sub>   4,109 <sup>1</sup> / <sub>4</sub>   4,109 <sup>1</sup> / <sub>4</sub>   4,109 <sup>1</sup> / <sub>4</sub>   4,109 <sup>1</sup> / <sub>4</sub>   4,109 <sup>1</sup> / <sub>4</sub>   4,109 <sup>1</sup> / <sub>4</sub>   4,109 <sup>1</sup> / <sub>4</sub>   4,109 <sup>1</sup> / <sub>4</sub>   4,109 <sup>1</sup> / <sub>4</sub>   4,109 <sup>1</sup> / <sub>4</sub>   4,109 <sup>1</sup> / <sub>4</sub>   4,109 <sup>1</sup> / <sub>4</sub>   4,109 <sup>1</sup> / <sub>4</sub>   4,109 <sup>1</sup> / <sub>4</sub>   4,109 <sup>1</sup> / <sub>4</sub>   4,109 <sup>1</sup> / <sub>4</sub>   4,109 <sup>1</sup> / <sub>4</sub>   4,109 <sup>1</sup> / <sub>4</sub>   4,109 <sup>1</sup> / <sub>4</sub>   4,109 <sup>1</sup> / <sub>4</sub>   4,109 <sup>1</sup> / <sub>4</sub>   4,109 <sup>1</sup> / <sub>4</sub>   4,109 <sup>1</sup> / <sub>4</sub>   4,109 <sup>1</sup> / <sub>4</sub>   4,109 <sup>1</sup> / <sub>4</sub>   4,109 <sup>1</sup> / <sub>4</sub>   4,109 <sup>1</sup> / <sub>4</sub>   4,109 <sup>1</sup> / <sub>4</sub>   4,109 <sup>1</sup> / <sub>4</sub>   4,109 <sup>1</sup> / <sub>4</sub>   4,109 <sup>1</sup> / <sub>4</sub>   4,109 <sup>1</sup> / <sub>4</sub>   4,109 <sup>1</sup> / <sub>4</sub>   4,109 <sup>1</sup> / <sub>4</sub>   4,109 <sup>1</sup> / <sub>4</sub>   4,109 <sup>1</sup> / <sub>4</sub>   4,109 <sup>1</sup> / <sub>4</sub>   4,109 <sup>1</sup> / <sub>4</sub>   4,109 <sup>1</sup> / <sub>4</sub>   4,109 <sup>1</sup> / <sub>4</sub>   4,109 <sup>1</sup> / <sub>4</sub>   4,109 <sup>1</sup> / <sub>4</sub>   4,109 <sup>1</sup> / <sub>4</sub>   4,109 <sup>1</sup> / <sub>4</sub>   4,109 <sup>1</sup> / <sub>4</sub>   4,109 <sup>1</sup> / <sub>4</sub>   4,109 <sup>1</sup> / <sub>4</sub>   4,109 <sup>1</sup> / <sub>4</sub>   4,109 <sup>1</sup> / <sub>4</sub>   4,109 <sup>1</sup> / <sub>4</sub>   4,109 <sup>1</sup> / <sub>4</sub>   4,109 <sup>1</sup> / <sub>4</sub>   4,109 <sup>1</sup> / <sub>4</sub>   4,109 <sup>1</sup> / <sub>4</sub>   4,109 <sup>1</sup> / <sub>4</sub>   4,109 <sup>1</sup> / <sub>4</sub>   4,109 <sup>1</sup> / <sub>4</sub>   4,109 <sup>1</sup> / <sub>4</sub>   4,109 <sup>1</sup> / <sub>4</sub>   4,109 <sup>1</sup> / <sub>4</sub>   4,109 <sup>1</sup> / <sub>4</sub>   4,109 <sup>1</sup> / <sub>4</sub>   4,109 <sup>1</sup> / <sub>4</sub>   4,109 <sup>1</sup> / <sub>4</sub>   4,109 <sup>1</sup> / <sub>4</sub>   4,109 <sup>1</sup> / <sub>4</sub>   4,109 <sup>1</sup> / <sub>4</sub>   4,109 <sup>1</sup> / <sub>4</sub>   4,109 <sup>1</sup> / <sub>4</sub>   4,109 <sup>1</sup> / <sub>4</sub>   4,109 <sup>1</sup> / <sub>4</sub>   4,109 <sup>1</sup> / <sub>4</sub>   4,109 <sup>1</sup> / <sub>4</sub>   4,109 <sup>1</sup> / <sub>4</sub>   4,109 <sup>1</sup> / <sub>4</sub>   4,109 <sup>1</sup> / <sub>4</sub>   4,109 <sup>1</sup> / <sub>4</sub>   4,109 <sup>1</sup> / <sub>4</sub>   4,109 <sup>1</sup> /	5,782 21,351 7,481 753 50 64,071 52,521 \$81,283 47,549 20,679 1,005 350 305 1,975	Animal products, Clothing, needle-work, etc., Dairy products, Food products, Greenhouse products, Hothouse and hothed products, Liquors and heverages, Nursery products, Poultry products, Wood products, Wooden goods, Other products, Fruits, berries, and nuts, Hay, straw, and fodder,		226 22,938 1,553 1100 59 1,136 330 3,692 17,128 14 104 8,029 3,456 19,355 4,175 7,321
Orchards, ac ac Other cultivated; ac Cher cultivated; Permanent pasture, ac Other unimproved, ac Unimprovable, ac Mines, quarries, pits, etc., ac Mines, quarries, pits, etc., ac Euldings.  Over 30 years' growth, ac Of 50 years or less, ac Euldings.  Dwelling-houses, Barns, Carriage-houses, Carriage-houses, Cider mills, Granaries, Grist and saw mills, Ecchouses, Lechouses,	res   504   504   504   504   504   504   504   505	5,782 21,351 7,481 7,481 753 50 64,071 52,521 \$\$1,283 47,549 23,679 1,905 350 3905	Animal products, Clothing, needle-work, etc., Dairy products, Food products, Greenhouse products, Ilothouse and hothed products, Liquors and beverages, Nursery products, Poultry products, Wood products, Wooden goods, Other products, Cercals, Fruits, berries, and nuts, Ilay, straw, and fodder, Meats and game, Vegetables,  Property.		22,038 1,533 1,533 1,1336 330 3,602 17,128 14 104 3,029 3,456 4,175 7,321 308,741 179,502
Orchards, ac ac Other cultivated; ac Cother cultivated; Permanent pasture, ac Other unimproved, ac Unimprovable, ac Mines, quarries, pits, etc., ac Mines, quarries, pits, etc., ac Moodland; Over 30 years' growth, ac Of 30 years or less, ac Buildings.  Dwelling-houses, Barns, Carriage-houses, Carriage-houses, Granaries, Granaries, Grist and saw mills, Ice-houses, Ontbuildings, Sheds,	res   504   504   504   504   504   505   504   505	5,782 21,351 7,481 753 50 64,371 52,521 \$\$1,283 47,549 23,679 1,905 350 395 1,975 496 520 2,214	Animal products, Clothing, needle-work, etc., Dairy products, Food products, Greenhouse products, Hothouse and hothed products, Liquors and beverages, Nursery products, Poultry products, Wood products, Wooden goods, Other products, Cereals, Fruits, berries, and nuts, Hay, straw, and fodder, Meats and game, Vegetables,  Property.  Land, Buildings,		229,038 1,853 1,853 1100 599 1,136 3,300 3,602 17,128 1,416 1,416 1,4175 1,4175 7,321 308,741 179,502 81,253
Orchards, ac ac Other cultivated; ac Uncultivated: Permanent pasture, ac Other unimproved, ac Unimprovable, ac Unimprovable, ac Mines, quarries, pits, etc., ac Woodland: Over 30 years' growth, ac Of 50 years or less, ac Buildings. Dwelling-houses, Barns, Carriage-houses, Gider mills, Granaries, Grist and saw mills, Lec-houses, Ontbuildings, Sheds, Shops.	res   504   504   504   504   504   504   504   505	5,782 21,351 7,481 753 50 61,371 52,521 \$81,283 47,519 23,679 20,579 496 520 2,214 1,471	Animal products, Clothing, needle-work, etc., Clothing, needle-work, etc., Dairy products, Food products, Greenhouse products, Hothouse and bothed products, Liquors and beverages, Nursery products, Poultry products, Wood products, Wooden goods, Other products, Cercals, Fruits, berries, and nuts, Hay, straw, and fodder, Meats and game, Vegetables,  Property. Land, Buildings, Machines, implements, etc.,		223,938 1,853 1,853 1,1536 59 1,1366 330 8,692 17,128 14 104 8,029 3,456 19,355 4,175 7,321 308,741 179,502 81,283 12,760
Orchards, ac ac Other cultivated; ac Cother cultivated; Permanent pasture, ac Other unimproved, ac Unimprovable, ac Mines, quarries, pits, etc., ac Mines, quarries, pits, etc., ac Moodland; Over 30 years' growth, ac Of 30 years or less, ac Buildings.  Dwelling-houses, Barns, Carriage-houses, Carriage-houses, Granaries, Granaries, Grist and saw mills, Ice-houses, Ontbuildings, Sheds,	res   504   504   504   504   504   505   504   505	5,782 21,351 7,481 753 50 64,371 52,521 \$\$1,283 47,549 23,679 1,905 350 395 1,975 496 520 2,214	Animal products, Clothing, needle-work, etc., Clothing, needle-work, etc., Dairy products, Food products, Greenhouse products, Hothouse and hothed products, Lignors and beverages, Nursery products, Poultry products, Wood products, Wooden goods, Other products, Cercals, Fruits, berries, and nuts, Hay, straw, and fodder, Meats and game, Vegetables,  Property. Land, Buildings, Machines, implements, etc.,		229,038 1,853 1,853 1100 599 1,136 3,300 3,602 17,128 1,416 1,416 1,4175 1,4175 7,321 308,741 179,502 81,253

COUNTY OF FRANKLIN. TOWN OF WENDELL.

PRODUCTS AND PROPERTY.	Quantity	Value	PRODUCTS AND PROPERTY.	Quantity	Value
Products.			Fruits, Berries, and Nuts - Con.	ļ	
Animal Products.		\$3,235	Butternuts, bu.	27	822
Calf skins,	4	3	Cherries, bu.	2 200	15
Candles (use),	151 58	14 10	Citron lbs. Crab-apples bu.	2,300 11	18
Honey, lbs. Manure, cords Wool, merino lbs.	718	3,191	Cramberries, bbls.	193	1 5
Wood, merino lbs.	3	1	Granes	20 391	45
Wool: other than merino or Saxony, lbs.	96	16	Huckleberries qts.	200	1:2
• •			Crab-apples bu. Crab-apples bu. Cramberries, bbls. Currants. qts. Grapes, bu. Huckleberries qts. Mangoes, bu. Pears. bu. Pluna bu.	7.9	20 47
Cothing, Needle-work, etc.		\$196		48 3	8
Carpeting, rag (sale) yds.	25	.12	Quinces bu.	1	35
Hats including work on "), . Stockings (sale), pairs	3,256 17	177 7	Strawberries, qts.	312	35
			Hay, Straw, and Fodder.		\$12,081
Leavy Products.		\$15,280	Hay, clover tons	11	162
Butter sale', lbs.	10,956	2,722	Linglish tons	67834	9,153
Cheese use	8,730 250	2,109 84	meadow tons	98	773
Cream, gals.	222	169	not classified tons	3713	447
Milk, gals.	63,008	8,246	Straw tous	1 6	1 19
Food Products.		\$1,238	Fodder, barley tons corn tons	125	619
Canned fruit (sale) Ibs.	25	3	dry tone	11	79
use), lbs.	2,132	306	ont tons rye tons Beets (for stock) but	561 <sub>3</sub> 51 <sub>4</sub>	606 64
Dried fruit (sale), lbs. (use , lbs.	155 652	12 63	Beets (for stock)	106	36
Ire, tons	15	45	Turnips (for stock) bu.	330	71
Maple molasses (sale), . gals.	177	173	Meats and Game.		\$2,474
(use), gals. Maple sugar (sale),	$\frac{214}{1,120}$	206   139	Beef, lbs.	12,400	\$117
cuse', lbs.	630	(8)	Pork, lbs.	24,105	1,480
Pickles user, bbls.	3	15	Veal, lbs.	2,701	175
Vinegar (sale) gals. (use) gals.	808 407	135 L 78	Vegetables.		\$3,354
			D	11937	000
Liquors and Beverages,		\$705	string and shell . bu.	1,	1
Cider (sale), gals.	6,574	324	Beets, table bu.	2291,	100
(use), gals. Cider, boiled (use), gals.	7,405 132	348 30	Calbage, heads Carrots, bu. Corn, green bu. Cucumbers, bu.	751 330	34 194
Wine (sale), gals. $(use)$ , gals.	3	2	Corn, green bu.	11	6
(use), gals.	1	1	Cucumbers hu.	33 20	20
Poultry Products.		\$2,249	Lettuce, heads Onions, bu.	20 5	3 1
	8,570	1,622	Parsnips, bu.	1	1
Eggs, doz. fancy doz. Feathers, lbs.	112	7.5	Pease, green bu. Potatoes, bu.	$\frac{2}{4,161}$	$\frac{2}{2,052}$
Feathers	10 397	1 159 ±	Pumpkins,	80,260	319
Poultry, dressed: chickens, lbs.	2,347	392	Rhubarb, lbs.	110	2 2
11" . 7 12 . 7 . 1		6= 440	Carrots, bu. Corn, green bu. Corn, green bu. Cucumbers. bu. Lettuce, heads Onions. bu. Perase, green bu. Potatoos, bu. Phinpkins, lbs. Rhubarb, lbs. Rhubarb, bu. Spinach, bu. Squashes, lbs. Tonatoes, bu.	14,155	149
Wood Products.		\$7,019	Tomatoes bu.	20	15
Ashes (use bu. Bark, cords	972 3	309   5	Turnips, table bu. Not classified,	287	123 196
Firewood sale cords	392	728	2.00 chicenter,	-	150
(use, cords	1,005	2,326 2,303	Proposts		
Lumber (sale),	3,831	$\frac{2,303}{1,211}$	Property.		
Shingles (sale), M	77	192	Land. aeres	17,577	\$123,370
(use), M	18	45	Cultivated:		
Wroden Goods.		\$17	Hay (used for), acres Principal crops (used for), acres	1,1853 <sub>4</sub> 185	$\frac{17,364}{5,221}$
Axe handles (use)	42	12	Nurseries acres Orchards, acres	3 (	15
Ox-bows (sale) pairs Ox-yokes (sale),	2 3	2	Orchards, acres	S 3.	130
oz-yokes (safe),	3	3	Seed gardens, acres Other cultivated acres	802	65 7,312
Other Products.		\$31			,
Hops, lbs.	5	1	Uncultivated: Permanent pasture, acres	4,625	22,954
Soft soap (use,, bbls.	6	30	Other unimproved, acres	438	1,423
Cereals.		\$1,137	Unimprovable, acres	17314	279
Barley, bu.	16	12	Woodland:		
Corn, Indian bu.	1,644	994	Over 30 years' growth, . acres	2,360	24,780
pop bu.	2013	18	Of 30 years or less, acres	6,406	34,777
Dats, bu. Ryc, bn.	90 105	40 73	Not classified, acres	1,389	11,050
• /	100		, Baildings.		\$61,453
		\$2,711	Dwelling-houses	110	38,940
Fruits, Berries, and Nuts.					
Apples, bu.	11,237	1,723	Barns,	114	17,650
	976 976 9,765	1,723 69 598	Barns,	114 21 4	17,650 1,600 250

## $AGRICULTURAL\ \ PRODUCTS\ \ AND\ \ PROPERTY \longrightarrow Continued.$

COUNTY OF FRANKLIN. TOWN OF WENDELL - Concluded.

PRODUCTS AND PROPERTY.	Quantity	Value	PRODUCTS AND PROPERTY.	Quantity '	Value
Lidings - Con.			Fruit Trees and Vines.		\$7,245
Hen-houses,	10	\$560	Apple,	6,685	6,234
Outbuildings,	11	255	Butternut,	7.1	675
Sheds	51	2,000	Cherry,	51	69
Shops,	+1	240	Chestnut,	16	::1
Sugar-houses	ti	270	Crab-apple,	19	50
Other buildings,	-	258	Hickory,	1	1
			Peach,	215	224
Machines, Implements, etc.		88,525	Pear,	219	583
		5.952	Plum,	25	32
Carts, wagons, harnesses, etc.,	50	211	Quince,	28	250
Cultivators	17	65	Shellbark,	2	2
Feed cutters,	60	166	Grape vines,	110	135
Harrows,	17	72	·		
Hay cutters,					
Horse hoes	4	18			
Horse rakes,	14	229	Aggregates.		
implement,	_	586	Aggregates.		
Mowing machines,	21	758			
l'lows,	106	460	$P_{rod,cts}$ .		\$49.7 (7
Other machines,	- 1	45	Animal products,		3,255
			Clothing, Leedle-work, etc.		196
Innustic Animals, $\epsilon tc.$		\$19,501	Dairy products,		13.280
Dees 'swarms of)	12	7.5	Food products.		1.238
	11	629	Liquors and beverages,		705
Bulls	$\frac{11}{71}$	567	Poultry products,		2.249
Calves,	5	425	Wood products,		7,019
Colts,	33	274	Wooden goods.		17
Dogs	15	18	Other products,		- 51
Ducks,	15	15	Cerenis.		1.137
Gumea fowls,		509	Fruits, berries, and nuts,		2.711
Heifers	54				12.081
Hens and chickens,	2,941	1.495			2.474
Hous	70	793	Meats and game,		3,334
Horses,	93	6.815	Vegetables,	•	
Lambs,	9	27			
Milch cows,	167	5,376	Property.		8220,094
Oxen,	19	1,265			128,370
Pigs,	155	4-9			
Sheep: other than merino or	1				61,453
Saxony,	16	49	Machines, implements, etc.,		8,525
Steers,	9	255	Domestic animals, etc.,		19,501
Other animals,	_	5	Fruit trees and vines,		7.245

## COUNTY OF FRANKLIN. TOWN OF WHATELY.

Products.		1	Food Products - Con.		
Animal Products.		\$15,110	Maple sugar (sale), lbs.	201	\$93 224
Calf skins,	3 209 15 450 2,549	29 41 75 14,857	(use),       . lbs.         Pickles (sale),       . bbls.         (use),       . cals.         Vinegar (sale),       . cals.         (use),       . rals.	2,170 1 221/3 3,262 1,369	204 20 187 309 170
Pelts,	228	14,551 41	Greenhouse Products.		\$1.9
Wool: other than merino or Saxony, lbs.	343	61	Plants, flowering and other .	-	129
Cuthing, Needle-work, etc.		\$168	Hothouse and Hothed Products.		\$130
Clothing (including "work	_	105	Celery plants,	20,500	130
Hats 'including" work on '), Socks (sale', pairs	$\frac{700}{12}$	28 5	Liquors and Beverages.		\$2,231
Skirts (sale),	50	30	Cider (sale), cals. (use	11,566 33,433	1,574
Duiry Products.		\$51,042	Cider, boiled (use),	974	97
Butter (sale), lbs. (use), lbs.	64.974 20,530	16.825 4,679	Wine (use), gals.	24	22
Cheese (use), lbs. Milk, gals.	540 251,148	24 29,514	Nursery Products.		\$42
Food Products.		\$2,814	Vines,	600	42
Canned fruit (use), lbs. Catsup (sale), qts.	9,407	916 14	Poultry Products.		84,517
(use), qts.  Dried fruit (use), lbs.	166 50	* 30	Eggs, doz. Feathers,	16,501 60	0,367 4
Ice tons Maple molasses (sale),	736 140 58	626 119 74	Manure, hen and bird .   u. Poultry, dressed : chickens,   lbs.   Poultry, dressed : turkeys,   lbs.	520 6,407 165	164 947 35

COUNTY OF FRANKLIN. TOWN OF WHATELY - Continued.

PRODUCTS AND PROPERT	Y.	Quantity	Value	PRODUCTS AND PROPERTY.	Quantity	Value
Wood Products.			\$6,066	Vegetables - Con.		
Ashes (use),	bu.	1,927	469	Corn, green bu.	177	\$175
	cords cords	101	400	Cucumbers bu. Lettuce, heads	800	3 24
(use), Lumber (sale),	M ft.	1,108 25	4,152 296	Onions, bu.	604	373
(use),	M ft.	52	654	Parsley, bu.	8	4
Posts, fence (sale), (use),		400 330	28 25	Parsnips, bu. Peppers, bu.	6 77	$\frac{3}{74}$
Railroad sleepers,		100	42	Potatoes, bu.	11,111	5,502
				Pumpkins, lbs. Squashes, lbs.	20,300 22,100	67 121
Wooden Goods.			\$406	Tomatoes, bu.	13	8
Baskets (use), Brooms (sale),	:	6 2,500	400	Turnips, table bu. Not classified,	134	$\frac{49}{2,278}$
Other Products.			\$28,795	Property.		
	lbs.	250	13	l 110porty.		
Seeds, garden, field, and	lbs.	760	12	Land. acres	11,967%	\$312,819
	bu.	7	14	Cultivated:		
Soft soap (use)	bbls.	36	179	Hay (used for), acres	2,080½ 998¾	115,990
Tobacco,	lbs.	279,603	28,577	Principal crops (used for), acres Market gardens, acres	1246	55,315 1,162
<u>.</u> -				Orchards, acres	12518	5,015
Cereals.			\$11,437	Other cultivated, acres	871	13,062
	bu.	15	15	Uncultivated:	1	
	bu. bu.	53 15,534	9,372	Permanent pasture acres	4,63814	68,684
pop	bu.	257	204	Other unimproved, acres Unimprovable, acres	197½ 236¾	1,375 33 <b>7</b>
Oats,	bu.	1,250	544	Chimpiovable, acres	200/4	00,
	bu.	1,859 97	1,152   117	Woodland:	677	01.050
		"		Over 30 years' growth, acres Of 30 years or less, acres	577 1,677	24,650 $22,341$
Fruits, Berries, and N	uts.		\$11,141	From seeds or transplanted		
· ·	bu.	91 157		seedlings, acres	553	4,888
Blackberries,	qts.	34,157 $100$	9,547 5			İ
Blueberries,	qts.	1,200	80	Buildings.		\$228,432
Butternuts,	bu.	225 9	59 7	Dwelling-houses,	175	123,425
Chestnuts,	bu.	1	3	Barns,	175	64,840 665
Crab-apples,	bu.	10	2	Carriage-houses,	4	450
Cranbêrries,	bu.	6 77	43 82	Granaries,	33	1,492
Huckleberries,	gts.	200	18	Hen-houses,	7 8	335 205
Pears,	bu.	412	202	Outbuildings,	9	705
	bu. bu.	31 181	46 333	Sheds,	119	7,545
Raspberries.	qts.	35	3	Shops,	14 3	675
	bu.	71.2	100	Stables,	5	175
Strawberries,	qts.	7,511	611	Storehouses,	6	1,170
				Sugar-houses,	97	265 $25,315$
Hay, Straw, and Fodo	ler.		\$44,136	Other buildings,	"-	570
	tons	5514	640	_		
	tons tons	2,2581 <sub>4</sub> 499	33,296 4,524	Machines, Implements, etc.	1	\$25,23
millet	tons	111/2	121	Carts, wagons, harnesses, etc.,	' _'	14,92
not classified,	tons tons	25 141	316 1,217	Cultivators,	119	40-
Straw,	tons	65	372	Feed cutters,	140	98
dry	tons	55314	3,110	Hay cutters,	56	25
oat	tons tons	$\frac{2734}{2}$	319 20	Hay tedders,	15	28
rye Beets (for stock),		321	72	Horse boes,	11 57	123 699
Turnips (for stock),	bu.	600	129	Horse rakes,	91	3,78
		1		Manure spréaders,	3	3,787 250
Meats and Game.			\$9,853	Mowing machines,	76 161	2,006
Beef	lbs.	27,092	1,853	Plows,	5	20
Mutton	lbs.	150	12	Other machines,	-	498
	lbs. lbs.	119,918	7,121 859			
Veal,	lbs.	13,937 4	8	Domestic Animals, etc.		\$60,398
	•			Bees (swarms of)	31	103
Vegetables.			\$10,942	Bulls,	38	1,03
	bu.	212	380	Calves	214	1,51
string and shell .	bu.	1	1	Colts,	49	33
Cabbage,	heads	8,725	394	Ducks	14	1 '
Carrots,	bu. b'nch's	200	51 1,435	Heifers,	225 4,125	4,18 1,81

COUNTY OF FRANKLIN. TOWN OF WHATELY - Concluded.

PRODUCTS AND PROPERTY.	Quantity	Value	Products and Property. Qu	antity	Value
Domestic Animals, etc Con.			Aggregates.		
Hogs,	218 200 32 654 38	\$2,598 16,917 115 22,619 2,710	Products.  Animal products,		\$198,959 15,110 168 51,042
Pigs. Sheep: other than merino or Saxony, Steers. Turkeys. Other animals,	73 150 29	256 4,036 52 526	Dairy products, Food products, Greenhouse products, Hothouse and hothed products, Liquors and beverages, Nursery products, Poultry products, Wood products,	· · · · · · · · · · · · · · · · · · ·	2,514 129 130 2,231 42 4,517 6,066
Fruit Trees and Vines. Apple, Butternut, Cherry, Chestnut, Crab-apple,	6,906 137 45 6	\$14,040 10,728 143 85 17 10	Wooden goods, Other products, Cereals, Fruits, berries, and nuts, Hay, straw, and fodder, Meats and game, Vegetables,	 	406 28,795 11,437 11,141 44,136 9,853 10,942
Hickory, Peach, Pear, Plum, Quince, Waluut, Grape viues,	113 324 498 80 592 2	306 83 1,092 149 1,142 6 279	Property.  Land, Buildings, Machines, implements, etc., Domestic animals, etc., Fruit trees and vines,	: :	228,432

## COUNTY OF HAMPDEN. TOWN OF AGAWAM.

Products.			Liquors and Beverages.		\$3,401
Animat Products.	1	\$34,433	Cider (sale), gals.	22,221	1,498
Calf skins,	67	78	(use), gals. Cider, boiled (sale), gals.	21,087	1,766 7
Hides,	6	6	(use), gals.	16	41
Honey, lbs. Manure, cords	833 4,547	$\frac{144}{33,449}$	(use), gals. Wine (sale), gals. (use), gals.	2	4
Pelts	7	5	(use), gals.	63	82
Wool, merino lbs.	40	8	Nursery Products.	١	\$14
Wool, Saxony lbs. Wool: other than merino	323	225	Vines,	8	14
or Saxony, lbs.	2,970	518			
		4.50	Poultry Products.		
Clothing, Needle-work, etc.	• •	\$59	Eggs, doz.	38,912	9,178
Carpeting, rag (sale), yds.	110 26	45 : 11	fancy doz. Feathers, lbs.	15 30	8 6
Mats (sale), pairs	10	3	Manure, hen and bird bu.	3,00814	1,203
· · · · ·			Poultry, dressed : chickens, lbs.	18,979	
Dairy Products.		1	Poultry, dressed: geese, . lbs. Poultry, dressed: turkeys, . lbs.	50 170	9 36
Butter (sale), lbs.	29,626	8,341	Poultry, dressed: turkeys, . 108.	1.0	- 00
(use), lbs. Cheese (sale), lbs.	13,092 185	3,559 15	chickens, geese, and tur-		
(use), lbs.	50	4	keys, lbs.	19	3
Cream, gals.	1,843	1,744	W 10 11		\$7,148
Milk, gals.	624,257	75,893	Wood Products.		\$1,143
Food Products.		\$3,287	Ashes (sale), bu. (use), bu.	2,130	670
Canned fruit (use), lbs.	3,927	809	Fence rails (use),	1,150	S5
Catsup (use), gts.	46	13	Fence rails (use),	1,078	744 3,386
Dried fruit (sale), lbs. (use), lbs.	22 206	3 18	(use), cords Lumber (sale), M ft.	6416	921
Horse radish, grated (use), bot's	6	1	(use), M ft. Posts, fence (sale),	15	240
Ice, tons	1,201	1,306	Posts, fence (sale),	630	157 227
Maple molasses (use), gals. Pickles (sale), bbls.	6 151%	128	Railroad sleepers,	1,195 1,790	715
(use), bbls.	12	118	itamoad sicepcis,	1,	,
Sorghum molasses (sale), gals.	56	36	Wooden Goods.		\$9
Vinegar (sale), gals.	90 2,423	51 477	Axe handles (sale),	24	6
(use), gals.	1,118	291	(use),	4	1
	, '	407	Baskets (sale),	5	2
Greenhouse Products.		\$67			507 719
Plants, flowering and other .	-	67	Other Froducts.		
Hothouse and Hotbed Products.		\$166	Hops, lbs. Roots and herbs, medicinal	7	2
Cabbage plants,	28,865	63	and aromatic	-	4
Celery plants,	40,024 2,508	46 57	Seeds, garden, field, and flower lbs.	2,450	155
Tomato plants,	2,003	91	nower	2,300	1

COUNTY OF HAMPDEN. TOWN OF AGAWAM -- Continued.

PRODUCTS AND PROF	ERTY.	Quantity	Value	PRODUCTS AND PROPERTY.	Quantity	Value
Other Products —	Con.			Vegetables - Con.		
Tobacco,	. lbs.	233,930	\$27,522	Pease, bu.	35	\$38
Whiplashes (braiding),		2,500	30	green bu. Peppers, bu.	7191;	
			201.011	Peppers, bu. Potatoes, bu.	38,247	18,219
Cereals.			\$24,214	Potatoes, hu. Pumpkins, lbs. Radishes, b'nch's	165,600	630
Barley,	. bu.	$\frac{60}{437}$ 12	45 336	Radishes, b'nch's Rhubarb,	120 3,316	8 128
Buckwheat, Corn, Indian pep Oats,	. bu.	36,397 3	20.141	Rhubarb, lbs. Squashes lbs. Tomatoes bu. Turnips, table bu.	167,563	1,867
рер •	. bu.	121	124	Tomatoes, bu.	1,684	952
Oats,	. bu.	$\frac{1,402}{4,129}$	654 $2,910$	Turmps, table bu.	3,231	895
Wheat,	. bu.	4	4			
				Property.	ì	
Fruits, Berries, and			\$20,527	Land. acres	15,3885 <sub>ε</sub>	\$719,763
Apples,	. bu. . qts.	45,736 1,727	9,702 $158$	Cultivated:	2,67314	000.017
		20	2	Hay (used for), acres Principal crops (used for), acres	2,0493	232,047 144,615
Butternuts,	. bu.	12812	63	Market gardens, acres	633 g	9,605
Cherries,	. bn.	96 56	125 143	Nurseries, acres	3 167	350
Citron,	. lbs.	1,525	20	Orchards, acres Secd gardens, acres	101	12,440 920
Crab-apples,	. bu.	303	167	Other cultivated, acres	2,09434	\$8,193
Hubberries, Butternuts, Cherries, Chestnuts, Ciron, Crab-apples, Cranberries, Cranberries, Gooseberries, Grapes,	. ats.	2,013	13 226	Uncultivated:		
Gooseberries,	. qts.	141	13	Permanent pasture, acres	3.43326	106,433
Grapes,	. qts. . bu. { lbs. {	4621g	4:15 72	Other unimproved, acres	1,500 a	33,873
Huckleberries	. qts.	763 100	1 8	Unimprovable, acres	20618	3,490
Melons,		15,725	1,312	Woodland:		
Peaches, Pears,	. bu. . bu.	1,209	1 834	Over 30 years' growth, . acres Of 30 years or less, acres	2,243 4	31,445 56,352
Plums,	. hu.	691g	73	Of 30 years or less, acres	4,000	00,00
Quinces,	. bu.	145	299 242	Buildings.		\$485,461
Kaspberries,	. qts. . bu.	2,596 $65$	124	Dwelling-houses,	211	287,510
Strawberries,	. qts.	63,126	6,492	Barns,	524	125,815
				Carriage-houses,	79	9,930 555
Hay, Straw, and Fe	dder.		\$76,012	Granaries,	61	3,223
Hay, clover	. tons	8837	1,400	Hen-houses,	15	1,263
English	. tons	2,3921/2	43,119	Outbuildings,	62 123	2,585 3,235
meadow millet	. tons	696 ¼ 26 ⅔	8,563 328	Sheds,	208	11,957
not classified	. tons	251	4,142	Shops,	19 23	1,673
Straw	. tons	285	3,982	Stables,	8	$\frac{3,135}{2,120}$
Fodder, barley	tons	1,041	92 5,032	Tobacco barns	106	28,385
corn dry	. tons	682	4,713	Other buildings,	-	4,075
oat	. tons	194½ 82½	1,794 433	Westings bankements etc		\$59,061
rye Beets (for stock),	. bu.	1,168	319	Machines, Implements, etc.		40,565
Turnips (for stock), .	. bu.	16,048	2,295	Carts, wagons, harnesses, etc.,	234	1,170
				Feed cutters,	76	355
Meats and Gam	e		\$13,956	Harrows,	252 133	1,627 760
Beef	. lbs.	47.764	3,324	Hay cutters, Hay tedders, Horse hoes, Horse powers, Horse rakes,	46	1,161
Mutton	. lbs.	400	24	Horse hoes,	47	635
Pork,	. lbs.	131,614 20,010	7,250 3,309	Horse rakes.	3 116	300 1.552
Game, wild		90	19	Implements,	-	1,977
				Manure spreaders,	121	$\frac{250}{4,200}$
Vegetables.			\$31,094	Plows,	366	2,281
Asparagus,	. b'nch's	4,537	257	Resping machines,	3	90 287
Beans,	. bu.	542	387 566	Seed sowers,	21 3	138
Beet greens,	. bu.	20	13	Other machines,	-	713
Beets, table	. bu.	314 42,773	257 1,825		İ	
Cabbage,	. heads . bu.	41114	1,523	Pomestic Animals, etc.		\$111,324
Cauliflower,	. heads	6	1	Bees (swarms of),	62	276
Celery,	. b'nch's	749 3,4691/2	$\frac{70}{2,815}$	Buils,	33 227	1,067 2,054
Corn, green	. bu. /	576	577	Colts,	26	1.700
	Š	13,930	114	Dogs	85 78	806 ::8
Dandelions, Horse radish,	. bu. . lbs.	82 20	43 2	Oninea fowls,	30	15
Lettuce,	. heads	1,156	65	Heifers,	168	3,256
Onions	. bu. . bu.	297	246 1	Hens and chickens,	11,741 $442$	6,565 4.155
Ore town plant				Hogs	TT.	
Oyster plant,	bu.	ı î	î	llorses,	420 17	41,028 $52$

COUNTY OF HAMPDEN. TOWN OF AGAWAM - Concluded.

PRODUCTS AND PROPERTY.	Quantity	Value	PRODUCTS AND PROPERTY.	Quantity	Value
Immestic Animals, etc Con.			Aggregates.		
Milch cows,	1,115	\$45,443			\$345,294
Oxen,	39	2,420			
Pigeons	103	24	Animal products,		84,485
Pigs.	303	1,065	Clothing, needle-work, etc., .		59
Sheep: other than merino or		2.12	Dairy products,		89,556
Savony,	55	2.12	Food products		
Turkeys	27	40	Greenhouse products,		
Other animals,	-	1,052	Hothouse and hothed products,		166
			Liquors and beverages,		3,401
	1		Nursery products,		14
Fruit Trees and Vines.		\$53.597	Poultry products		10,608
Apple,	13,520	39,473	Wood products,		7,148
Apricot.	6	0.0	Wooden goods,		9
Butternut,	143	455	Other products,		27.713
Cherry,	393		Cereals		24,214
Chestnut,	669	1,402	Fruits, berries, and nuts,		20,527
	216	413	Hay, straw, and fodder,		76,012
Crab-apple,	51	413	Meats and game,		13,956
Hickory,			Vegetables,		31,994
Mulberry,	4	4	, , , , , , , , , , , , , , , , , , , ,		1
Peach,	89.1	888	Property.		\$1,428,208
Pear	1,554	4,563			
Plum.	282	520			
Quince,	727	1,333	Buildings,		485,461
Shellbark,	321	910			. 58,061
Walnut,	58	108	Domestic animals, etc.,		
Grape vines,	1,344	2,381	Fruit trees and vines		53,597

## COUNTY OF HAMPDEN. TOWN OF BLANDFORD.

\$4,815			Poultry Products			Products.
2,934	13,010	doz	Eggs,	\$9,040		Animal Products.
2,004	25	lbs.	Feathers,	1	4	
516	1,002	bu.		106	96	Beeswax (sale), lbs.
1,317	7.9 5		Poultry, dressed : chickens,	208	918	Candles (use), lbs.
14 32	169		Poultry, dressed : geese, Poultry, dressed : turkeys	220	71	Hides,
612	105	108.	Touris, dressed . turkeys,.	76	451	Honey, lbs.
\$18,760	l		Wood Products.	7,935	1,617 23	Manute, cords
	1			21	2.5	Wool: other than meriuo
445 979	1,629	bu.	Ashes [use], Bark,	470	2,616	or Saxony, lbs.
69	1.214	cords				• ′
3.249	1,545		Firewood sale	\$13		Clothing, Needle-work, etc.
5.969	2,160	cords	(use),	13	14	Yarn sale', lbs.
4, 7	558	M ft.		10	11	11111 (2010 ) 103.
1,080	2057 <sub>2</sub> 24	M ft.		\$49,479		Pairy Products.
4	24				1	·
1,491	3.622		Railroad sleepers,	14.610 5.531	64,682 24,127	Butter (sale), lbs.
-,21	.,			100,00	9,371	Cheese sale), lbs.
860	l		Wooden Goods.	152	1,558	(usc), lbs.
				28,252	264,668	Milk, gals.
3	12		Axe handles sale', (use),		1	
2			Ox-bows (use),	\$6,970		Frad Products.
31	2 8		Ox-yokes (sale),	1.058	9.026	Canned fruit (use), lbs.
20	7		(use),	21	235	Dried fruit (use), lbs.
	1 !			2	24	llorse radish, grated (use), bot's
\$265	·       ·		Other Products.	341	393	lce, tons Maple molasses (sale), gals.
6	30	lbs.	Hops,	653 355	689 899	maple molasses (sale), . gals. (use), . gals.
259	6513	bbls.	Soft soap (use),	2,223	23,635	Maple sugar (sale), ibs.
				1,136	11,855	(use) lbs.
\$3,731			Cereals.	6/1	7513	Pickles sale), bbls.
504	1.109	bu.	Barley	132	937	use), bbls.
124	16013	bu.		263 182	2,094	Vinegar (sale), gals. (use), gals.
2,148	3,358	bu.		172	I,3271g	(use), gals.
	2	bu.		Aca.		Greenhouse Products.
549 93	1,206	bu.		\$81		
10	16	bu.		81	-	Plants, flowering and other .
			,	\$1,260		Liquors and Beverages.
\$3,168		rts.	Fruits, Berries, and N	456	10,338	Cider (sale), gals.
1,833	18,424	bn.			15,568	(use), gals.
31	367	qts.	Blackberries,	27	51	Cider, boiled (sale), gals.
769 2	10,673	qts.			62	Wine (use), gals gals.
	1	bu.	Chestnuts,	7	914	Wine (use), gals.

County of Hampden. Town of Blandford — Concluded.

PRODUCTS AND PROPERT	ry.	Quantity	Value	PRODUCTS AND PROPERTY.	Quantity	Value
Fruits, Berries, and Nuts	-Con.			Buildings — Con.		
	bu.	4	\$2	Shops,	15	\$93
	bbls.	141/2	82	Slaughter-houses,	3	40
Grapes,	bu.   lbs.	451/2	22	Storehouses,	3	12
	qts.	$\frac{105}{32}$	6	Sugar-houses,	20	S0:
Melons,	que.	100	6	Other buildings,	_	150
Pears,	bu.	214	119	Machines, Implements, etc.		\$32,86
Plums,	ou.	811/2	81	Carts, wagons, harnesses, etc.,	_	20,110
Quinces,		2334	36	Cultivators,	70	379
	qts.	55 1,460	5 170	Feed cutters,	12	5
Strawberries,	qus.	1,400	110	Harrows,	136	79
11 C4 4 Fo 44	,		A10 F17	Hay eutters,	63 5	22: 150
Hay, Straw, and Fodd	i		\$40,747	Hay tedders,	111	69
	tons	19	212	Horse powers,	5	20
	tons tons	$\frac{236}{351}$	$\frac{2,714}{2,101}$	Horse rakes,	84	1,44
millet	tons	1	11	Implements,		2,31
not classified,	tons	3,216	31,600	Plows	74 245	2,16 1,10
Straw,	tons	54	508	Plows,	7	3
Fodder, barley	tons	1063	85	Other machines,	-	3,822
dry	tons	$\frac{10634}{133}$	445 661	i i		
oat	tons	9013/	2.012	Domestic Animals, etc.		\$72,28
rye	tons	3/2	5	Bees (swarms of),	51	18-
Beets (for stock),	bu.	72	61	Bulls,	36	889
Turnips (for stock),	bn.	2,042	378	Calves,	260 46	2,81: 3,44
36 1 7 7	ļ			Dogs,	38	25
Meats and Game.			\$9,195	Guinea fowls,	8	1.
	lbs.	36,032	2,255		215	3,93
	lbs.	1,780	235	Heifers,	4,328	1,78
	lbs.	70,846 8,255	5,871 834	Horses	$\frac{204}{211}$	2,53 18,03
vear,	100.	0,200	00-1	Horses,	185	51
L'agatables			A0 170	Milch cows,	751	20,46
Vegetables.	.	•	\$8,472	Lambs,	135	9,64
Beans,	bu.	36	65	1 1 16",	215	59
string and shell . Cabbage,	bu. heads	$\begin{array}{c} 1 \\ 225 \end{array}$	2 10	Sheep: other than merino or Saxony,	627	1,918
	bu.	375	153	Steers,	146	5,146
Town gwoon	has 1	61	25	Turkeys,	67	108
Jucumbers,	bu.	237	237	Other animals,	-	15
Onions, Green	bu.	61	61	Florid Torres and Vines		\$10.97°
Potatoes,	Du.	13,949 210,600	5,447 382	Fruit Trees and Vines.		\$10,87
Sauashes	lbs.	5,540	66	Apple,	7,226	9,46
Fomatoes,	bn.	9	7	Butternut,	3 12	3
Turnips, table Not classified,	bu.	448	169	Crab-apple,	27	2
Not classified,	.	-	1,848	Peach,	112	4
				Pear,	481	84
Property.				Plum,	345 210	23° 100
	1			Quince,	122	118
	acres	30,245¾	\$217,737	Grape vines,	122	
Cultivated: Hay (used for),	acres	4,71414	61,643			1
Principal crops (used for),	aeres	498	6,744	A		1
Other cultivated,		60	242	Aggregates.		
				Products.		\$156,05
Uncultivated:	naros	12,0661/2	63,869	Animal products,		9,046
Permanent pasture, Other unimproved,	acres	2,691 1	7,869	Clothing, needle-work, etc.,		13,04
Unimprovable,	acres	239	100	Dairy products,		49,47
Mines, quarries, pits, ctc.,		2	16	Food products,		6,97
	1			Greenhouse products,		1 06
Woodlaud:	namas	5 4001	45,753			1,26 4,81
	acres	5,426 <sup>1</sup> 4 4,543 <sup>1</sup> 4	31,426	Wood products,		18,76
From seeds or transplanted	30105	1,010.4	01,120	Wooden goods .		6
seedlings,	acres	5	75	Wooden goods,		26
				Cereals,	• •	3,73
Buildings.	1		\$161,432	Fruits, berries, and nuts,		3,16 40,74
Dwelling-houses,		187	98,325	Other products, Cereals, Fruits, berries, and nuts, Hay, straw, and fodder, Meats and game, Vegetables,		9,19
Barns,	:	279	47,372	Vegetables,		8,47
	I	25	1,620	,		
		3	60	Property.		\$495,18
Cheese-houses,		8	563 135	1		217,73
Cheese-houses,	· 1			Land,		211,10.
Cheese-houses,		6 8	0 105	Ruildings		161.13
Cheese-houses,		6	2,425	Buildings,		161,433 32,863
Carriage-nouses,			2,425 540 1,120	Buildings, . Machines, implements, etc., . Domestic animals, etc., . Fruit trees and vines,		00.00

COUNTY OF HAMPDEN. TOWN OF BRIMFIELD.

Products							
Animated Products.  Call sking.  Bas. 1710 Hislors.  Bas. 1720 Hislors.  Bas. 1720 Hislors.  Bas. 1720 Hislors.  Bas. 1720 Hislors.  Bas. 1720 Hislors.  Bas. 1720 Hislors.  Bas. 1720 Hislors.  Bas. 1720 Hislors.  Bas. 1720 Hislors.  Bas. 1720 Hislors.  Bas. 1720 Hislors.  Bas. 1720 Hislors.  Bas. 1720 Hislors.  Bas. 1720 Hislors.  Bas. 1720 Hislors.  Bas. 1720 Hislors.  Wool, Saxony.  Bas. 1820 Hislors.  Cotthing, Needle-corek, etc.  Booots (including "work on"), pairs of Carpeting, rag (sale), yes. 24 Garpeting, rag (sale), yes. 24 Bas. 1720 Hats (sale), pairs 15 Bas. 114,500 Holler, sale), pairs 15 Bas. 114,500 Holler, sale), pairs 15 Bas. 114,500 Holler, sale), pairs 15 Bas. 114,500 Hislors.  Bas. 114,500 Hislors.  Bas. 114,500 Hislors.  Bas. 114,500 Hislors.  Food Products.  Food Products.  Food Products.  Canned fruit (sale), bas. 6,575 Gasta (use), pairs 12,400 Hislors.  Canned fruit (sale), bbs. 6,575 Gasta (use), pairs 12,400 Hislors.  Canned fruit (sale), bbs. 6,575 Holler (sale), gals. 12,300 Hislors.  Canned fruit (sale), bbs. 6,575 Holler (sale), gals. 12,300 Hislors.  Food Products.  Canned fruit (sale), bbs. 6,575 Holler (sale), bbls. 12,479 Holler (sale), bbls. 12,479 Hislors.  Canned fruit (sale), bbs. 6,575 Holler (sale), gals. 12,300 Hislors.  Greenhouse Products.  Canned fruit (sale), gals. 2,833 Holler (sale), gals. 2,834 Holler (sale), gals. 2,834 Holler (sale), gals. 2,834 Holler	PRODUCTS AND PROPERTY.	Quantity	Value	PRODUCTS AND PROPERT	ry.	Quantity	Value
Animated Products.  Call sking.  Bas. 1710 Hislors.  Bas. 1720 Hislors.  Bas. 1720 Hislors.  Bas. 1720 Hislors.  Bas. 1720 Hislors.  Bas. 1720 Hislors.  Bas. 1720 Hislors.  Bas. 1720 Hislors.  Bas. 1720 Hislors.  Bas. 1720 Hislors.  Bas. 1720 Hislors.  Bas. 1720 Hislors.  Bas. 1720 Hislors.  Bas. 1720 Hislors.  Bas. 1720 Hislors.  Bas. 1720 Hislors.  Bas. 1720 Hislors.  Wool, Saxony.  Bas. 1820 Hislors.  Cotthing, Needle-corek, etc.  Booots (including "work on"), pairs of Carpeting, rag (sale), yes. 24 Garpeting, rag (sale), yes. 24 Bas. 1720 Hats (sale), pairs 15 Bas. 114,500 Holler, sale), pairs 15 Bas. 114,500 Holler, sale), pairs 15 Bas. 114,500 Holler, sale), pairs 15 Bas. 114,500 Hislors.  Bas. 114,500 Hislors.  Bas. 114,500 Hislors.  Bas. 114,500 Hislors.  Food Products.  Food Products.  Food Products.  Canned fruit (sale), bas. 6,575 Gasta (use), pairs 12,400 Hislors.  Canned fruit (sale), bbs. 6,575 Gasta (use), pairs 12,400 Hislors.  Canned fruit (sale), bbs. 6,575 Holler (sale), gals. 12,300 Hislors.  Canned fruit (sale), bbs. 6,575 Holler (sale), gals. 12,300 Hislors.  Food Products.  Canned fruit (sale), bbs. 6,575 Holler (sale), bbls. 12,479 Holler (sale), bbls. 12,479 Hislors.  Canned fruit (sale), bbs. 6,575 Holler (sale), gals. 12,300 Hislors.  Greenhouse Products.  Canned fruit (sale), gals. 2,833 Holler (sale), gals. 2,834 Holler (sale), gals. 2,834 Holler (sale), gals. 2,834 Holler	Dura director			Ward Durchester Co			
Call skins. Camilies (nsc).   1bs.   710   72   72   73   74   74   74   74   75   74   75   74   75   75		Į.	Ø10 165		11.	055	ಕ್ಷಣ
Cambing (use).   lbs.		1	1 ' '	(use),		330	27
Bindex					м.		2,538
Manure,   cords   2,818   9,140   31   32   33   54   34   35   35   35   35   35	Hides,			Smugies (use),	м	11	33
Petts   Section   Products	Manure cords			Wooden Goods.			\$34
Wool   Saxony   Ibs	Pelts,						9
Wood: other than merino or Saxony.   Dis.   760   180     Other Products.   \$ \$ \$ \$ \$ \$ \$ \$ \$ \$ \$ \$ \$ \$ \$ \$ \$ \$							7 17
Cotaling, Needleswork, etc.   \$909	Wool: other than merino	700	100			4	1
Cotoling   Work   South   Cotoling   Work   South   Cotoling   Work   South   Cotoling   Cotoling   Work   South   Cotoling   Coto	or Saxony, Ibs.	760	150	Other Products.			\$771
Doors (including "work on"), pairs of 0,200 on"), pairs of 12 in Mittens (sale), yds. 24 in Mittens (sale), pairs 5 in 1 in Mittens (sale), pairs 5 in 1 in Mittens (sale), pairs 6 in 1 in Mittens (sale), pairs 6 in 1 in Mittens (sale), pairs 6 in 1 in Mittens (sale), pairs 7 in 1 in Mittens (sale), pairs 8 in 1 in Mittens (sale), pairs 1 in 1 in Mittens (sale), pairs 1 in 1 in Mittens (sale), pairs 6 in Mittens (sale), pairs 1 in 1 in Mittens (sale), pairs 1 in 1 in Mittens (sale), pairs 1 in 1 in Mittens (sale), pairs 1 in Mi	Clothing, Needle-work, etc.		\$930			3	75
Onity   Pairs   6,500   904   Street, agarden, field, and loss   Street, agarden, field, agarden,	· ·			(use),			24
Mait (sale)	on''), pairs			Seeds, garden, field, and	108.	8	3
Mittens (sale)         pairs         5         1         Soutist (sale)         0         16         3         Shrist (sale)         0         16         3         Shrist (sale)         0         16         3         Shrist (sale)         0         16         3         3         Stockings (sale)         0         41         0         3 <th< td=""><td></td><td></td><td></td><td>flower</td><td>lbs.</td><td></td><td>619</td></th<>				flower	lbs.		619
Shirts (sale)	Mittens (sale), pairs			Soit soap (use),	bbis.	114	50
Stockings (sale)				Cereals.			\$10,191
Dutry Products		13	6				408
Butter (sale),   Ibs.   41,680   3,791   Cheese (sale),   Ibs.   14,680   3,791   Cheese (sale),   Ibs.   14,680   3,791   Cheese (sale),   Ibs.   12,590   1,070   Cheese (sale),   Ibs.   1,259   1,070   Cheese (sale),   Ibs.   1,259   1,070   Cheese (sale),   Ibs.   1,259   1,070   Cheese (sale),   Ibs.   1,259   1,070   Cheese (sale),   Ibs.   1,259   1,070   Cheese (sale),   Ibs.   1,259   1,070   Cheese (sale),   Ibs.   1,259   1,070   Cheese (sale),   Ibs.   1,259   1,070   Cheese (sale),   Ibs.   1,259   1,070   Cheese (sale),   Ibs.   1,259   Cheese (sale),	Dalme Products		Ø12.916			231 10 714 %	186 7,212
(use),   1bs.   14,680   3,701   10,000	· · · · · · · · · · · · · · · · · · ·	11.016		pop	bu.	4012	69
Cheese (sale)	(use), lbs.	14,680		Oats,			1,587 716
Cream, gals, gals, gals, gals, gals, gals, less gals, gals	Cheese (sale), lbs.	12,379		Wheat,			13
Milk,		1,289		Fruite Permise and V	Tute		\$5,010
Canned fruit (sale)	Milk, gals.	252,247	27,619			2 116	1
Canned fruit (sale),   lbs.   40	Food Products		\$2.015	Barberries		2	2
(use), lbs. Catsup (use), los. Hos. Pried fruit (use), lbs. Hos. Horse radish, grated (use), bot's 5 1 1 (cherries, but. 33 1 1 1 4 (cherries), lbs. Horse radish, grated (use), bot's 5 1 1 (cherries), lbs. Los. Horse radish, grated (use), bot's 5 1 1 (cherries), lbs. Los. Horse radish, grated (use), bot's 5 1 1 (cherries), lbs. Los. Carba-apples, but. 1,408 2 2 1 (cran-berries), lbs. Los. Carba-apples, but. 1,408 2 2 1 (cran-berries), lbs. Los. Carba-apples, but. 1,408 2 2 1 (cran-berries), lbs. Los. Carba-apples, but. 1,408 2 2 1 (cran-berries), lbs. Los. Carba-apples, but. 1,408 2 2 1 (cran-berries), lbs. Los. Carba-apples, but. 1,408 2 2 1 (cran-berries), lbs. Los. Carba-apples, but. 1,408 2 2 1 (cran-berries), lbs. Los. Carba-apples, but. 1,408 2 2 1 (cran-berries), lbs. Los. Carba-apples, but. 1,408 2 2 1 (cran-berries), lbs. Los. Carba-apples, but. 1,408 2 2 1 (cran-berries), lbs. Los. Los. Los. Los. Los. Los. Los. Lo		10					18 57
Catsup (use),			673	Butternuts,		22	11
Horse radish, grated (use), bot's   1c, c	Catsup (use), qts.			Cherries,			10 3
Maple molasses (sale), gals. (use), gals. (use), gals. (bls. 25 and price of the products. (use), bbls. (25 and price of the products. (use), gals. (683 and price of the pr	Horse radish, grated (use), bot's	5	1	Citron,	lbs.	1,408	21
Maple sugar (use),   blos.   25   3   37   Courrants,   qts.   16   6   Pickles (sale),   bblos.   25   37   Grapes,   bu.   187	Ice, tons						15 132
Maple sugar (use)   10s   25   3   6   16   16   16   16   17   14   16   16   16   16   16   16   16	(use), gals.	9012					23
Vinegar (sale), gals, gals, gals, (use), gals, e83   101   101   101   102   101   101   102   101	Maple sugar (use), lbs.	25	3				117
Vinegar (sale),	(use), bbls.					575	82
Creenhouse Products	Vinegar (sale), gals.				lui.		71 200
Plants, flowering and other   -   17	(use), gars.	055	101			25%	69
Plants, flowering and other	Greenhouse Products.		\$17				16 22
Cabbage plants,	Plants, flowering and other .	_	17			20	::0
Cabbage plants,	Hothouse and Hothed Products		\$100				35 51
Tomato plants,		30,000		Thimbleberries,	qus.	510	31
Cider (sale),				Hay, Straw, and Fode	der.		\$47,365
Cider (sale), (use),	Liquors and Reverages	1	\$2.095			12014	1,673
(use),	-	8 393				621	5,109
Wine (use),   gals   71   105   Straw,   tons   1374   1,22   Fodder, barley   tons   1705   55   55   55   55   55   55   55	(use), gals.	21,584	1,258			31/2	51
Nursery Products	Wine (use), gals.			Straw,		1374	1,227
Vines		' '		Fodder, barley			98 550
Poultry Products.						291	2,171
Poultry Products	Vines,	320	40			127	1,715
fancy   doz.   16   15	Poultry Products.		\$4,848			128	44
Tanky   102   15   15   16   17   17   18   19   19   19   19   19   19   19	Eggs, doz.	13,245	3,051		bu.	787	184
Manure, hen and bird   hu.   867   479   Beef,   lbs.   25,781   1,32   Nutton,   lbs.   lbs.   3,182   33   Nutton,   lbs.   lbs.   by-indity, dressed : geese,   lbs.   l64   41   Pork,   lbs.   lbs.   by-indity, dressed : turkeys,   lbs.   574   122   Tripe,   lbs.   bs.   bs.   590   80   Nutton,   lbs.   lbs.   by-indity, dressed : turkeys,   lbs.   574   122   Tripe,   lbs.   bs.   bs.   590   80   Nutton,   lbs.   lbs.   by-indity, dressed : turkeys,   lbs.   lbs.   by-indity, dressed : turkeys,   lbs.   lbs.   by-indity, dressed : turkeys,   lbs.	rancy doz.	16	15	Meats and Game.			\$9,924
Poultry, dressed : geese, bls.   164   1122   Tripe,	Manure, hen and bird . hu.	867	479			25,781	1,522
Poultry, dressed : turkeys,   lbs.					lbs.		8,006
Wood Products	Poultry, dressed : turkeys, lbs.			Tripe,	lbs.	500	5
Ashes (use),			\$13 1ec	Veal,			34 18
Charcoal (sale),		1	1		100.	01	
Fence rails (use),	Charcoal (sale), bu.	500	80				\$10,534
(use), cords   1,703   4,070   string and shell . bu.   14   2   Lumber (sale), M ft.   144   1,686   Beets, table bu.   62   5	Fence rails (use),	110	5				219
Lumber (sale), M ft.   144   1,686   Beets, table bu.   62   5	(use), cords	1,703	4,070		bu.		348 22
(use), M. 16.   40%   452   Cabbage, neads   6,037   31	Lumber (sale), M ft.	144	1,686	Beets, table	bu.	62	51
	(use), MIL.	40/3	482	Cabbage,	neads	0,057	314

COUNTY OF HAMPDEN. TOWN OF BRIMFIELD - Concluded.

PRODUCTS AND PROPERTY.	Quantity	Value	PRODUCTS AND PROPERTY.	Quantity	Value
Vegetables - Con.			Pomestic Animals, etc.		\$66,555
Carrots, bi		\$34	Bees (swarms of),	18	96
	uch's 85	9	Bulls	38	895
orn, green bi			Calves,	201	1,841
Jucumbers, b Lettuce, h		120	Colts,	12 46	900
Driver La			Dogs	20	346 12
Parsnips.		5	Geese.	92	33
Pease, bi	1. 4	3	Guinea fowls,	-6	3
green bi	1. 53	76	, Heifers,	151	2,498
'eppers, h	1. 7	4	Hens and chickens,	5,907	2,979
Potatoes, bi	1. 14,275 4. 275,200	6,558	Hogs,	319 222	3,987 $17,470$
Chubarb,	s. 15	523	Lambs,	46	180
squashes		295	Milch cows,	797	24,535
l'omatoes, bu	1. 8815	89	Oxen,	110	7,587
furnips, table bi	1. 111	47	Pags,	357	1,012
Not classified,	-   -	1,245	Sheep: other than merino or	700	799
			Sazony,	193 38	1,241
Property.			Turkeys,	97	1,241
	res 21,9784	\$259,023	Other animals,	-	32
Cultivated:					
Hay insed for), ac		86,145	Fruit Trees and Vines.		\$17,900
rincipal crops (used for), acdarket gardens, ac			Apple,	9,526	14,538
Orchards ac	res 41	1.171	Butternut,	107	11.
Other cultivated, ac			Cherry,	96 535	143 550
		į i	Chestnut,	51	73
Uncultivated:		0= 100	Hickory,	50	100
Permanent pasture, ac Other unimproved, ac		87,460 2,284	Peach,	69	56
Unimprovable, ac			Pear,	765	1,373
improvious,	1.05	1,55	Plum,	357	265
Woodland:			Pomegranate,	5 90	97
)ver b) years growth, ac		25,682	Shellbark,	94	140
Of 30 years or less, ac From seeds or transplanted	eres   3,499	34,959	Waluut,	4	9
seedlings, ac	eres 1,827	16,905	Grape vines,	303	440
Buildings.		\$323,998		·	
Dwelling-houses,	. 195	196,351	Aggregates.		
Barns,	. 213	103,747			
Carriage-houses,	. 22	3,225	Products.		\$161,30
Cider mills	26	600 1,475	Animal products,		10,16
Grist and saw mills,	.   -7	12,200	Clothing, needle-work, etc.,		930
Hen-houses,	. 9	435	Dairy products,		43,84
lee-houses	. 26	1,700	Food products,		2,04
Outbuildings,	27 30	1,090 1.099	Hothouse and hotbed products, .	: :	100
Sheds,	. 13	1,099	Lionors and beverages		2,09
		825	Nursery products,		40
	_		Paultus products		4.84
	.   -		Touting products,		
	.	\$27,504	Wood products,		
	c	\$27,504	Nursery products, Poultry products, Wood products, Wooden goods, Other products	: :	13,150
Other buildings, .  Machines, Implements, etc. Carts, wagons, harnesses, etc. Cultivators.	e	\$27,504 17,266 360	Wood products, Wooden goods, Other products, Cereals,		3- 77: 10,19:
Other buildings,  Metchines, Implements, etc.  Parts, wagons, harnesses, etc. Indivators.  Food cutters.	c	\$27,504 17,266 360 80	Other products, Cereals, Fruits, berries, and nuts,		3- 77: 10,19 5,21:
Other buildings,  Machines, Implements, etc. Carts, wagons, harnesses, etc. Cultivators, Food cutters. Harrows,	c	\$27,504 17,266 360 80 626	Other products. Cereals, Fruits, berries, and nuts, Ilay, straw, and fodder,		3. 77: 10,19 5,21: 47,36
Other buildings,  Matchines, Implements, etc. Introductions, harnesses, etc. Introductions, Harrows, Lay cutters.	c	\$27,504 17,266 360 80 626 301	Other products. Cereals, Fruits, berries, and nuts, Hay, straw, and fodder, Meats and game,		3.77 10,19 5,21: 47,36 9,92
Other buildings,  Machines, Implements, etc. Carts, wagons, harnesses, etc. fultivators. Feed cutters. Harrows, Hay entters. Hay tedders,	c	\$27,504 17,266 360 80 626 301 185	Other products. Cereals, Fruits, berries, and nuts, Ilay, straw, and fodder,		3.77 10,19 5,21: 47,36 9,92
Other buildings,  Machines, Implements, etc.  larts, wagons, harnesses, etc. lartows, larrows, lay entters.	c	\$27,504 17,266 360 80 626 301 185 159 1,028	Other products. Cereals, Fruits, berries, and nuts, Ilay, straw, and fodder, Meats and game, Vegetables,		3 77 10,19 5,21: 47,36 9,92 10,53
Other buildings,  Machines, Implements, etc. Carts, wagons, harnesses, etc. Caltivators, Freed cutters, Harrows, Hay entters, Hay tedders, Horse hoes, Horse rakes, Implements,	c	\$27,504 17,266 360 80 626 301 185 159 1,028 3,444	Other products. Cereals, Fruits, berries, and nuts, Ilay, straw, and fodder, Meats and game, Vegetables,  Property.		3- 77: 10,19: 5,21: 47,36: 9,92: 10,53-
Other buildings,  Machines, Implements, etc. Carts, wagons, harnesses, etc. Caltivators, Freed cutters, Harrows, Hay entters, Hay tedders, Horse hoes, Horse rakes, Implements,	c	\$27,504 17,266 360 80 626 501 185 159 1,028 3,444 210	Other products. Cereals, Fruits, berries, and nuts, Hay, straw, and fodder, Meats and game, Vegetables,  Property. Land,		3- 77: 10,19: 5,215 47,36: 9,92- 10,53- 8725,010 289,02:
Other buildings,  Machines, Implements, etc. Carts, wagons, harnesses, etc. caltivators. Feed cutters. Harrows, Hay entters. Hay tedders, Horse hoes. Horse hoes. Inoplements. Manure spreaders, Moving machines.	c	\$27,504 17,266 360 80 626 501 185 159 1,028 3,444 210 2,416	Other products. Cercals, Fruits, berries, and nuts, Hay, straw, and fodder, Meats and game, Vegetables,  Property.  Land, Buildings,		3-77-70-10-19-6-71-70-70-70-70-70-70-70-70-70-70-70-70-70-
Other buildings,  Machines, Implements, etc. Carts, wagons, harnesses, etc. Caltivators, Freed cutters, Harrows, Hay entters, Hay tedders, Horse hoes, Horse rakes, Implements,	c	\$27,504 17,266 360 80 626 501 185 159 1,028 3,444 210	Other products. Cereals, Fruits, berries, and nuts, Ilay, straw, and fodder, Meats and game, Vegetables,  Property. Land. Buildings, Machines, implements, etc.,		3-77-70-10-19-5-219-5-219-5-3-10-5-3-8725-016-289-022

## COUNTY OF HAMPDEN. TOWN OF CHESTER.

Products.  !nimal Products.  Beeswax (sale) lbs. Calf skins,	10 26	\$6,254 3 31	Animal Products — Con. Pelts,	44 341 141	\$24 86 25
Candles (use), lbs. Hides, lbs. Honey, lbs. Manure, cords	710 115 300 1,162	50 382 55 5,568	Duiry Products.  Butter (sale), lbs. (use), lbs.	25,385 14,856	\$23,130 5,976 3,289

COUNTY OF HAMPDEN. TOWN OF CHESTER - Continued.

PRODUCTS AND PROPE	RTY.	Quantity	Value	PRODUCTS AND PROPER	TY.	quantity :	Valu
- Pairy Products - C	on.			First's, B raies, and Nets	Con.		
Cheese 'sale'	. lbs.	650 15 t	\$40	Plums	her.	7512	<u> </u>
Milk,	. 11	15+   125,549	13,781	Quinas	bu bu.	42	1.0
		1 = 0 = 1 = 1				*	
Fant Products.		5 000 /	\$5,555	Hoty, Straw, and Find	tons	25.	52A215 5.5
Canned fruit use	. 10s.	5,968 4	1		ton-	404	5,87
Denoi fruit use	. lbs.	4 59	5	mealow	tons	3 3	2,021 24
ce. Laple molasses sale .	. tone	2°9°, 46 t	41.1	mi let not classified	tons tons		18,107
1150 .		555	850	Straw	tions	56	320
Imple sugar sale),	. lbs.	10.005	2,342	Fodder, barley	tons tons	57	24 3,6
lickles use	labla	1314	211	dry	tons	97 .	526
inegar sale'	. g.ds.	557 9901g	106	rve	tons	66 ;	28
				Fodder, barley  corn dry oat rye  Beets for stock	bu.	55	26
Grandon v Produc			Ç.U.		bu.	1,122	249
'lants, flowering and othe	r.	-	91	garren and Grante.			\$7.584
Liquors and Berera	J. S.		\$1.050		lbs.	57,700 1,995	3,626 21.1
lider sa'e`,		12,220	519	Pork,	I's.	52.7%	3.451
ider, balled use), .	. gals. . gals.	10,573 54	4:)6 30	V. and	Ibs.	2.0-2	254
Vine use,	. gals.	90	30 \$1				\$5,473
Partry Products			\$3,489	Beaus, string and shell Beets, table . Cabbage,	bu.	101	193
logs. Janure, hen and bird	200	16,645	2,470	string and shell .	1-17	1 - 7	
Ianure, hen and bird	. lu.	623	504	Carbage,	heads	0.871	106
'oultry, dressed ; chickens 'oultry, dressed ; geese.		3,0 <u>&gt;1</u> 72	12	Carrols	1.11	41.2 54.3	173 216
Poultry, dressed sturkeys.	. Ils.	72 404	127	Corn. green	bu.)	27.3	31
Wood Products.			\$15,999	Orions	bu.	14.511	84 25
Ashes use		1,459	323		bu.	81	19
Barl.,	. corda	43 950	25.	Peppers	. bu. . bu.	5.870	9,077
Firewood sale	. cords	1,65513	4.442	Pampkins,	. 11	74.7 0	154
Iop poles use .		8	1	l'ampkins,	. les. . bu.	1,30	15 6
Iop poles use	. M it.	565 12	6,685 142		bu.	408	221
fosts, believe sale,		20	3	Not classified,		-	803
to tod sleepers,		1,504	759 456				
				Property.			
Wonder Goods.		186	\$1.41 60	L.tml.	acres	21,7834	\$174,004
Axe handles sale', . (use',	: :	37	9	Cultivated:	nores	2.010	50.555
Baskets sale		60	50 2	Hay used for Principal crops [used for]	, neres	254	5.445
Ox bows anse	. pans	6	15	Orchards, Other cultivated,	. neres	115	22
use		3	3			110	1
Oliver Products			\$320	Uncultivated: Permanent pasture, .	. acres	i i = 9,405 h	54,143
Evergreeu goods, .		-	50	Other unimproved, . Unimprovable, .	. acres	2,641	0.4
Hops,	. Ilis.	10 1	1 2	Unimprovable,	acres acres	4\7	155
nse).	. libils.	7413	260		,		1
Tobacco, use),	. Ilis.	75	7	Woodland : Over 50 y ars' growth,	neres	2,7.15	25,520
Cereals.			\$2,856	Of 50 years or less	. acres		
Barley	. bu.	482	850	Bui'dings.			\$104,725
Buckwheat,	. bu.	1.6 2,6 m	104 1,838	Dwelling-houses, .			\$5,000
pop	. 1-u.	16	27	1714111			56,790
Oats,	. bu.	1,255 71	507 53	Carriage-houses,		15	1,675
Wheat,	. bu.	5	.,5	lec-houses		26	07.7
Fruits, Berries, and	Virts	1	\$4,121	Onti-uildings Sheds		25	970 9,925
Apples,	bu.	24,616	3,490	Shop		7	6.5
Barberries	. bu.	- 3	.5	Sugar-houses Other buildings		37	1,220
Blackberries Blueberries	. qts. . qts.	264 1,370	20 98	-	•		
Butternuts	. bu.	15	4	Machines, Laplements			\$20,707
Crah-apples,	. bu. . bbls.	10 S	10 49	Carts, wagons, harnesses, Cultivators.	etc.,	48	12.816 175
Grapes,	. bu. /	99	75	Feed cutters		21	56
	2.3	160	9	Harrows,		7.5	258
Pears,	lbs. ( . bu.	296	296	Hay cutters,		29	109

COUNTY OF HAMPDEN. TOWN OF CHESTER - Concluded.

PRODUCTS AND PROPERTY.	Quantity	Value	Products and Property.	Quantity	Value
Machines, Implements, etc.—Con. Horse hoes, Horse rakes, Implements, Mowing machines, Plows, Other machines, Other machines, Bees (swarms of), Bulls, Calves, Coits, Dogs, Ducks, Heifers, Hens and chickens, Horses, Lambs, Milch cows,	3 46 	\$24 773 3,953 1,592 638 213 \$45,460 80 495 1,398 2,590 291 1,324 2,022 9,905 536 10,008	Products.  Animal products, Dairy products, Food products, Greenhouse products, Liquors and beverages, Poultry products,		91 1,056 3,489
Oxen, Pigs, Pigs, Sheep, merino Sheep, Saxony Sheep, other than merino or Saxony, Steers. Turkeys, Other animals,  Fruit Trees and Vines. Apple, Butternut, Cherry, Chestnut,	89 140 63 35 521 172 66 - 8,478 14 6	6,455 473 104 129 1,705 5,405 80 13 \$9,842 8,540 8	Wood products, Wooden goods, Other products, Cereals, Fruits, berries, and nuts, Hay, straw, and fodder, Meats and game, Vegetables,  Property. Land, Buildings, Machines, implements, etc., Domestic animals, etc., Fruit trees and vines,		15,999 131 320 2,886 4,121 29,215 7,584 5,473 \$380,763 174,004 130,720 20,737 45,460

#### COUNTY OF HAMPDEN. TOWN OF CHICOPEE.

Products.  Animal Products.  Calf skins,	21 12 9 541	\$12,816 16 2 31 63	Hothouse and Hothed Products. Cabbage plants, Celery plants, Tomato plants, Liquors and Beverages.	204,200 17,000 2,400	\$907 540 85 282 \$1,563
Manure, cords Pelts,	2,268 2 21	12,698 1 5	Cider (sale), gals. (use), gals.   Cider, boiled (use), gals.   Wine (use), gals.	12,608 7,445 92 41	937 529 26 71
C'othing, Needle-work, etc. Blankets (sale), pairs Rugs (sale),	· · · · · · · · · · · · · · · · · · ·	\$14 4 10	Nursery Products. Shrubs,	1,070 100	\$115 90 25
Dairy Products.         Butter (sale),	13,799 9,799 595 260,481 	\$53,559 3,707 2,455 652 46,745 \$2,854 4 914	Poultry Products.  Eggs, doz. fancy doz. Feathers, lbs. Manure, heu and bird . bu. Poultry, dressed : chickens, lbs. Poultry, dressed : turkeys, . lbs. Poultry, dressed : other than chickens, geese, and tur-	24,113 62 50 1,939 7,207 40 20	\$8,460 6,034 62 7 805 1,538 8
Catsup (sale), qts. (use), qts. Dried fruit (use), lbs.	3 136 164	1 22 18	keys, lbs.  Wood Products.		1 \$8,957
Horse radish, grated (sale), bot's Ice,	3,400 217 5 30 15 277 700	\$1,305 1,305 4 18 9 67 149 \$1,988 580 1,408	Ashes (sale), bu. (use), bu. Fence rails (sale), (use), cords (use), cords (use), wf. Lumber (sale), Mft. (use), Mft. (use), (use), (use), Sale, Mft. Railroad sleepers,	10 502 200 125 996 <sup>1</sup> / <sub>2</sub> 726 91 18 <sup>1</sup> / <sub>2</sub> 955 318 3,716	2 120 10 12 3,240 2,114 1,523 319 158 72 1,387

COUNTY OF HAMPDEN. TOWN OF CHICOPEE - Continued.

PRODUCTS AND PROPERTY.	Quantity	Value	PRODUCTS AND PROPERTY.	Quantity	Value
Other Products.		\$59	Vegetables — Con.		
Roots and herbs, medicinal			Pease, green bu.	416	\$491
and aromatic	_	1	Peppers, bu.	164	57
Seed-, garden, field, and		10	Potatoes, bu.	24,231	12,285
tlower lbs. grass bu.	32	46 10	Pumpkins, lbs. Radishes, b'nch's	198,290 560	826 11
grass bu. millet bu.	2	2	Rhubarb, lbs.	10,110	259
mmet	_	-	Il Spinach bu.	100	50
	ŀ		Squashes, lbs.	77.019	1,007
Cereals.		\$16,145	Tomatoes, bu.	1.843	1,374
Barley, bn.	25	19	Turnips, table bu. Not classified,	1,150	423 1,836
Buckwheat, bu.	225	186	Not classified,		1,550
Corn, Indian bu.	14,831	10,958		ļ	
pop bu.	177	193	Property.	i	
Oats, bu. Rve bu.	1,942 5,485	858 3,905	7 ,	11 500 37	h (70 -00
Rye, bu. Wheat, bu.	20	26	Land. acres	11,520 %	\$470,766
macat,			Cultivated:		
			Hay 'used for), acres	1.1907	127,665
Fruits, Berries, and Nuts.	1	\$7,464	Principal crops (used for), acres	1,580 % 152 %	123,104 3,576
Apples, bu.	17,521	3,609	Market gardens, acres Nurseries, acres	1.4	125
Blackberries, qts.	2,970	321	Orchards, acres	120 %	9,641
Blueberries, qts.	100	10	Other cultivated, acres	772	35,270
Butternuts, bu.	73	51			
Cherries, bu.	33	95	Uncultivated:		1
Citron lbs	17	25 2	Permanent pasture, acres	9525%	51,222
Citron lbs. Crab-apples, bu.	183	84	Other unimproved, acres Unimprovable, acres	4.39 13,	64.165
Cranberries, bbls.	6	35	Unimprovable, acres	4881 <sub>2</sub> 29	668 655
Currants, qts.	2,240	195	Mines, quarries, pits, etc., acres	-9	033
Gooseberries, qts.	80	8	Woodland:	i	
Grapes, bu.	3571/2	272 42	Woodland: Over 30 years' growth, acres	459%	18,647
Melons,	1,005 2,693	106	Of 30 years or less, acres	1,330	35,213
Pears, bu.	581	567	From seeds or transplanted	1	
Plums, bu.	19	42	seedlings, acres	601/2	815
Oninces bu.	52	126			1
Raspherries,	1,380	83	Buildings.		\$319,757
Shenbarks, ou.	10	32	Dwelling-houses,	179	209,800
Strawberries, qts. Thimbleberries, qts.	18,136 20	1,754 2	Barns,	169	93,225
I minute dellies, qts.	20	_	Carriage-houses,	24	2,555
	1		Cider mills,	5	1,088
Hay, Straw, and Fodder.	1	\$42,229	Granaries	22	2,165
	44	936	Greenhouses,	10 13	3,700 282
Hay, clover tons English tons	1,2541/2	23,948	Ontbuildings,	77	2,687
meadow tons	24514	3,000	Sheds,	51	2,185
millet tons	5114	891	Shops,	6	255
not classified, tons	2816	446	Stables,	4	140
Straw, tons	37812	4,312	Tobacco barns,	6	625
Fodder, corn tons dry tons	47514	2,069	Other buildings,	_	1,050
oat tons	48112	3,909 744	16-12 Tourism to 1	1	001 501
rye tons	321/2	184	Machines, Implements, etc.		\$31,564
Beets (for stock), bu.	1,444	316	Carts, wagons, harnesses, etc.,		20,623
Turnips (for stock), bu.	9,187	1,634	Cultivators,	134	647
	1		Feed cutters,	56 140	436 988
Meats and Game.	1.	\$5,640	Harrows,	79	467
	07.705		Hay tedders,	19	475
Beef, lbs. Mutton, lbs.	27,765 150	1,501 19	Horse hoes,	16	167
Mutton,	59,178	3,569	Horse powers,	4	292
Veal,	7,710	55I	Ilorse rakes,	47	793
,	1		Implements,	56	1,889 1,931
			Mowing machines,	216	1,951 1,269
Vegetables.		\$30,553	Reaping machines,	8	565
Asparagus, b'uch'	3,510	297	Seed sowers,	23	137
Beans, bu.	8012	168	Threshing machines,	3	181
string and shell . bu.	285	352	Other machines,	- 1	704
Beet greens, bu.	85 405	37 222		1	
Beets, table hu. Cabbage, heads	106,899	5,657	Domestic Animals, etc.		\$58,558
Cappage, neads	1,35214	578	Bees (swarms of),	23	140
Celery, b'nch'	9,701	685	Bulls,	23	735
Corn. green bu.	1,632	1,073	Calves,	82	727
Cucumbers, bu.	386	343	Colts,	14	3,342
Dandallana (	13,200	110	Dogs,	54	452
Dandelious, hu. Horse radish, lbs.	13	13	Ducks,	53 28	30 38
	1,500	120	Geese,	89	1,729
	1 19 000				
Lettuce, heads	12,900 2,16714	575 1,571			3,628
	12,900 2,167½ 355	1,571 98	Hens and chickens,	6,386 189	

COUNTY OF HAMPDEN. TOWN OF CHICOPEE -- Concluded.

PRODUCTS AND PROPERTY.	Quantity	Value	PRODUCTS AND PROPERTY. Quan	tity Value
Domestic Animals, etc Con			Aggregates.	
Horses, Milch cows, Milch cows, Pigeons, Pigs. Turkeys. Other animals,	212 442 6 189 293 8	\$20,213 23,225 560 26 994 16 165	Products. Animal products, Clothing, needle-work, etc., Dairy products, Food products, Greenhouse products, Il othouse and hothed products.	. 53,556 2,85-
Fruit Trees and Vines.  Apple, Apricot, Butternut, Cherry, Chestnut, Crab-apple, Hickory, Mulberry, Peach. Pear, Plum, Quince, Shellbark,	8,367 2 80 186 619 150 19 2 147 852 86 373	\$31,082 22,610 4 327 605 1,803 42 44 127 2,657 133 801 240	Liquors and beverages,  Nursery products,  Poultry products,  Wood products,  Other products,  Cereals,  Fruits berries and puts	7.46 42,22 5.64 30,55 \$911,72 470,76 319,75
Walnut	30 965	1,418	Domestic animals, etc.,	. 58,55

#### COUNTY OF HAMPDEN. TOWN OF GRANVILLE.

	1	l .			
Products.			Food Products — Con.		
Animal Products.		\$10,418	Sorghum molasses (sale), . gals.	15	\$6
	48	43	Vinegar (sale) gals.	1,871	279
Calf skins,	70	5	(use), gals.	2,227	348
Candles (sale), lbs.	514	57	•		
(use), lbs.	27	88	Hothouse and Hothed Products.		\$40
Hides,	370	74			*
Honey,	2,466	9,613	Cabbage plants,	9,260	40
Dale	2,400	5,510			
Pelts,	10	<u> </u>	I to a second and I Born and a		\$2,394
Wool; other than merino		_	Liquors and Beverages.		
or Saxony lbs.	775	531	Cider (sale), gals.	21,419	1,110
Or istability i		1	(use), gals.	26,658	1,144
27 11	1	\$112	Cider, boiled (sale), gals.	28	23
Clothing, Needle-work, etc.		\$117	Wine (use), gals gals.	180	80
Boots (including "work			Wine (use), gals.	180 36	37
on''), pairs	8	48			
Carpeting, rag (sale), yds.	150	24	Nursery Products.		\$643
Mats (sale), pairs	3	1	•		,
Mitteus (sale), pairs	2	1	Trees, fruit	1,006	515
Quilts (sale), Shoes (including "work	14	12	ornamental	30 100	28 106
Shoes (including "work	5	15	Vines,	100	106
on"), pairs Shirts (sale),	12	6			
Shirts (sale),	14	0	Poultry Products.		\$4,005
Skirts (sale), Yarn (sale), : : : : : : : : : : : : : : : : : : :	4	2 3		Į.	
Yarn (saic),	*		Eggs, doz.	12,951	2,898 13
			Feathers, lbs.	48 893	262
Dairy Products.		\$36,037	Manure, hen and bird . bu.	7,876	1,053
Butter (sale), lbs.	39,554	9,501	Poultry dressed : chickens, lbs. Poultry, dressed : geese, . lbs.	217	37
(use), lbs.	21,751	5,054	Poultry, dressed : turkeys, . lbs.	370	69
Cheese (sale), lbs.	3,312	350	Poultry, dressed : other than	0.0	00
. lbs.	1,288	130	chickens, geese, and tur-		
Milk, gals.	205,971	20,999	keys, Ibs.	184	33
,			Acj.,		
Food Products.	1	\$4,002			
	80	3	Wood Products.		
Canned fruit (sale), lbs. (use), lbs.	8,591	1.072		37	7
	12	1,012	(use), bu.	2,132	446
	40	111	Bark, cords	2815	110
(use), qts. Dried fruit (sale), lbs.	225	18	Fence rails (sale),	2,000	200
(use), . lbs.	440	32	(use),	4,600	136
Horse radish, grated (use), bot's	9	2	Firewood (sale), cords	42415	
Ice, tons	317	309	(use), cords	2,464	5,665
Maple molasses (sale), gals.	92	92	Logs (sale), M ft.	12	. 72
(use), gals.	238	201	Lumber (sale), M ft.	29712	3,117
Maple sugar (sale), lbs.	10,700	997	(use), M ft.	5912	
(use), lbs.	5,452	495	Posts, fence (sale).	20 235	1 23
Pickles (sale), bbls.	2	10	(usc), · · ·	17,573	6,315
(use), bbls.	1714	126	Railroad sleepers,	11,010	0,515
(use), bbls.	1,14	126	trantoad sieepers,	11,010	0,01

COUNTY OF HAMPDEN. TOWN OF GRANVILLE - Continued.

PRODUCTS AND PROPERTY.	Quantity	Value	PRODUCTS AND PROPERTY.	Quantity	Value
Wooden Goods.		\$18	Vegetables - Con.		1
Axe handles (sale),	6	1	Carrots,	50	\$24
(use), palrs	15	1 1	Celery, b'nch'	8 240 16	17 13
Ox-yokes (sale),	5	6	Cucumbers, bu.	25912	294
(use),	3 12	5 1	1	27,800 20	40 1
,,	-		Onions, bu.	8	8
Other Products.		\$2,541	Peppers, bu.	20	2 15
Hops, lbs.	28	3	Potatoes, hu.	12,505 178,520	6,107 304
Hops, lbs. Oil (sale), gals. Seeds, garden, field, aud	3	3	Rhubarb, lbs.	210	4
	51	5	Squashes, lbs.	6,290	77
grass bu. Soft soap (use), bbls.	51/2 481/2	3 243	Turnips, table bu.	498	159
Tobacco, lbs. Whiplashes (sale),	23,350	2,282	Not classified,	-	2,814
minastes (sale),	, ,	-	Property.		
Cereals.		\$4,466			
Barley bu.	92	61	Land. acres	25,550 %	\$193,211
Buckwheat, bu.	53914	391	Cultivated: Hay (used for), acres	3,690%	85,558
Corn. Iudian bu.	4,545 53	2,785 56	Principal crops (used for), acres	59512	15,274
Oats, bu.	1,070 760	563 551	Market gardens acres Nurseries, acres	2 2	62 200
Rye, bu. Wheat, bu.	64	59	Nurseries, acres Seed gardens,	5 131 <sup>1</sup> 4	500
				101.1	355
Fruits, Berries, and Nuts.		\$13,924	Uncultivated: Permanent pasture, acres	9,57278	39.342
Apples, bu.	45,202	10,279	Other unimproved, acres	1,554 1,403%	3,255
Blackberries, qts. Blueberries, qts.	263 8,697	20 728	Unimprovable, acres	1,400%	14
Butternuts, bu.	58 471 <sub>2</sub>	20 75	Woodland:		
Chestnuts, bu.	139	257	Over 30 years' growth, acres Of 30 years or less, acres	4,3323/	28,244 20,407
Citron, lbs.	150 4015	3 21	or so years or ress,	29440,4	20,401
Butternuts, bu. Cherries, bn. Chesmuts, bu. Ciron, lbs. Crab-apples, bu. Cranbapples, bu. Cranberries, bbls. Currants, qts. Googeneries, als.	55	842	Buildings.		\$202,139
Currants,	466 20	86 2	Dwelling-houses	221	124,645
Criapes, ou. (	237	326	Earns,	825 24	62,110
Huckleberries, qts.	11,438 2,353	256 199	Cider mills,	14	2,560 1,415
Melons, Pears, bu.	1,049	1	lce-houses,	18	550 925
Plums bu.	55	640 94	theds	105	4,626
Quinces, bu. Raspberries, qts.	50 532	95 50	Shops,	25 3	1,445 560
Shellbarks bu.	4612	69	Shops, Storehouses, Sugar-houses, Tobacco barns,	14	123
Strawberries, qts.	3,876	407	Other buildings,	9	1,315 1,765
Hay, Straw, and Fodder.		<b>∆07 000</b>			,
·		\$37,298	Machines, Implements, etc.		\$25,757
Hay, clover tons English tous	1,585	485 21,246	Carts, wagons, harnesses, etc.,	-	18,644
meadow tous	44812	3,669	Cultivators,	45 63	163 246
not classified tons	21 784 1 <sub>3</sub>	235 7,605	Harrows,	122	361
Straw, tons Fodder, barley tons corn tons	8013 2	771	Hay cutters,	21	70 130
corn tons dry tons	65	13 404	Horse noes,	3	45 777
dry tons	153 1093	1,058 877		60	2,819
rye tons	512	57	Implements, Mowing machines, Plows,	47 244	1.434 947
Beets (for stock), bu. Turnips (for stock), bu.	6 4,615	847	Sed sowers	-44	16
-7, 7	-,,,,	C I I	Other machines,	-	105
Meats and Game.		\$11,661	Thom suffice defined		A-20
Beef, lbs.	65,407	4,054	Domestic Animals, etc. Bees (swarms of).		\$68,442
Mutton, lbs. Pork, lbs.	4,638 \$4,893	426 4,718	Bulls,	27 225 225	92 1,549
Veal, lbs.	30,897	2,460	Calves,	225 24	2,173 2,482
Game, wild lbs.	13	3	Dogs,	61	602
I aget - I I ag		*10.010	Oncks,	53 18	41 8
Vegetables.		\$10,313	Heifers, Hens and chickens, Hogs,	194	3,873
Reans h-				4,114	2,069
Beans, bu. Beets, table bu. Cabbage, heads	79 15 3,495	175 7 243	Hogs,	164	1,974

# AGRICULTURAL PRODUCTS AND PROPERTY—Continued. COUNTY OF HAMPDEN. TOWN OF GRANVILLE—Concluded.

PRODUCTS AND PROPERTY.	Quantity	Value	PRODUCTS AND PROPERTY.	Quantity	Value
Domestic Animals, etc Con.			Aggregates.		
Lambs,	49 601	\$189 17,904			\$155,999
Oxen,	147	9,446	Animal products,		10.418
Pigeons,	32	8	Clothing, needle-work, etc.,	: :	112
Pigs,	258	1,034	Dairy products,		36.037
Sheep: other than merino or	1	ĺ	Food products,		4,002
Saxony,	143	533	Hothouse and hothed products, .		40
Steers,	139	4,996	Liquors and beverages,		2,394
Turkeys,	36	45	Nursery products,		643
Other animals,	-	24	Poultry products,		4,365
		401.00	Wood products,		17,767
Fruit Trees and Vines.		\$24,067	Wooden goods,		18
Apple,	21,233	20,131	Other products		2,541
Bûtternut,	84	58	Cereals,		4,466
Cherry,	218	251	Fruits, berries, and nuts,		13,924
Chestnut,	1,626	874	Hay, straw, and fodder, Meats and game,		37,298 11,661
Crab-apple,	50	63	Vegetables,		10,313
Hickory,	83	86	regetables,		10,510
Peach,	627	269	Property.		\$513,616
Pear,	845	977			
Plum,	442	480	Land,		193,211
Quince,	257	179 145	Buildings,		202,139
Shellbark,	159	145	Machines, implements, etc.,		
Walnut,	598	552	Domestic animals, etc.,		68,442 24,067
Grape vines,	993	552	Frnit trees and vines,		24,001

#### COUNTY OF HAMPDEN. TOWN OF HAMPDEN.

Products.			Poultry Products.		\$4,322
Animal Products.		\$7,564	Eggs, doz.	12,468	2,902
Bceswax (sale), lbs.	10	3	Feathers, lbs. Manure, hen and bird . bu.	1,070	6 384
(use), lbs.	3	1	Manure, hen and bird . bu. Poultry, dressed : chickens, lbs.	6,177	939
Calf skins	18	22	Poultry, dressed : turkeys, . lbs.	457	91
Candles (use), lbs.	118	7	1 outery, dressed . turkeys, . 10s.	401	31
Hides,	35	112	Wood Products.		\$8,673
Honey, lbs.	535	89		1 :	. ,
Manure, cord	1,445	7,261	Ashes (sale), bu.	12 1.613	3 383
Pelts,	11	11	(use), bu. Charcoal (sale), bu.	18,127	1.431
Wool: other than merino	315	58	Fence rails (use).	1.000	75
or Saxony, lbs.	219	93	Firewood (sale) cords	330	811
			(use) cords	1,283	3,027
Clothing, Needle-work, etc.		\$95	Firewood (sale), cords (use), cords Hoop poles (sale).	12,000	42
Carpeting, rag (sale), . yds.	525	95	Lumber (sale), M ft.	93	1,278
	1		(use), M ft.	43	616
Dutmy Products	1	\$34,315	Posts, fence (use),	56	8
Dairy Products.			Railroad sleepers,	3,392	999
Butter (sale), lbs.	50,075	12,805			4.00
(use), lbs. Cheese (use), lbs.	11,815	3,011	Other Products.		\$61
Cheese (use), lbs.	125	14	Hops, lbs.	30	3
Cream gals.	395 161.457	18,015	Roots and herbs, medicinal	1 1	
Milk, gals.	101,457	15,015	and aromatic		1
	1		Seeds, garden, field, and	1	
Food $Product$ .		\$1,754	flower lbs. Soft soap (use), bbls.	50	50
Canned fruit (sale), lbs.	60	6	Soft soap (use), bbls.	114	7
(use), lbs.	4,169	413	Cercals.	1	\$7,444
Catsup (use), qts.	20	5		• •	. ,
Dried fruit (use), lbs.	119	11	Barley, bu.	34	26
Horse radish, grated (sale), bot's	404	31	Buckwheat, bu.	216	149
Ice, tons	704	697	Corn, Indian bu.	7,754	5,343
Maple molasses (sale). gals.	1	1	pop bu.	$\frac{6^{1}2}{2.249}$	904
(use). gals.	33 15	44	Oats, bu.	1,248	1.010
Pickles (use), bbls. Vinegar (sale), gals.	3,449	84 379	reye,	1,243	1,010
(use) gals.	659	83			
(use) gais.	000	00	Fruits, Berries, and Nuts.		\$9,548
	1	!	Apples, bu.	46,168	8,204
Hothouse and Hothed Products	ŧ	\$7	Blackberries, qts.	89	10
Cabbage plants,	1,100	5	Blueberries qts.	106	6
Cabbage plants,	49	2	Butternuts bu.	33	12
•			Cherries, bu.	33	60
Liquors and Beverages.		\$2,831	Chestnuts, bu.	21/2	8 3
	36,326	1,728	Citron, lbs. Crab-apples, bu.	90 7916	3 46
Cider (sale), gals.	36,326 14,955	755	Cranberries, bbls.	223	19
(use), gals.	500	250	Currants,	115	9
Cider, boiled (sale), gals. (use), gals.	266	92	Grapes, bu.	121	109
Wine (use), gals gals.	200	6	Huckleberries,	242	13
11 mc (use), gais.	. ~	ı ° I	,	1	

COUNTY OF HAMPDEN. TOWN OF HAMPDEN - Concluded.

PRODUCTS AND PROPERTY.	Quantity	Value	PRODUCTS AND PROPERTY.	Quantity	Value
Fruits, Berries, and Nuts - Con				1	
Melons,	310	\$31	Sheds,	27	\$1,195
Pears, bu. Plums, bu.	177	172 123	Shops,	>	890 425
Oninces bu.	531/		Other bandings,	-	72-7
Raspberries, qts. Shelibarks, bu.	111	10	Metchines, Implements, etc.	1	\$15,660
Shellbarks, bu. Strawberries,	40	77	Carts, wagons, harnesses, etc.,	-	10,930
strawberries, qts.	5,149	523	Cultivators,	79	3.1
Hay, Straw, and Fodder.		\$27,024	Feed cutters,	7.1	505 491
· ·	271.	334	Hav cutters,	25	100
Hay clover tons English tons			Hay tedders,	9	225
meadow tons	013 °2	2,798	Horse hoes	3	\$5 330
millet tons	11	90	Horse powers,	40	
not classified tons Straw, tons	8313	988	Horse rakes,	-	1.665
Fooder, barley tons	8313	68	Mowing machines,	45 183	1,425 1,215
coru tons	119	666	Plows,	1 20	202
dry tons	18316 3416	1,3:17	ether machines,		
rve tons	51,	55	Domestic Animals, etc.		\$44,392
rye tons Beets (for stock), bu.	36112	89	Bees (swarms of),	41	180
Turnipe (for stock), bu.	2,138	313	Bulls,	111	417
Meats and Game.		\$6,040	Calves,	168 12	1,853 950
Beef, Ibs.	18.211	1,120	Dogs,	39	350
Pork, lbs.	53,177	3,195	Ducks,	14	13
Veal, lbs.	17,384	1,725	Guinea fowls,	12	4
			Heifers,	4,307	2,040 2,009
Vegetables.		\$8,511	Hogs,	174	2,154
Beans, bu.	76	148	Horses,	150	14,550
string and shell bu.	28	24 1	Milch cows.	394	15,595 1,310
Reet greens, bu. Beets, table bu. Cabbage, heads Carrots, bu.	33	23	Pigs,	179	797
Cabbage, heads	2,431	131	Sheep: other than merino or		
Carrots, bu.	119	45 94	Saxony,	75 45	243 1,355
Cucumbers bu.	159	75	Steers, Turkeys.	83	1,5) I45
Cucumbers, bu. Dantelions bu.	1	1	Other animals,	-	67
Lettuce, heads					
Onions, bu. Parsnips, bu.	5914	45 1	Fruit Trees and Vines.		\$25,654
Pease, bu.	2 4	6	Apple,	10.634	21.611
green bu.	1.1	13		120	162 27
Peppers, bu.	5	4		160	131
Potatoes bu. Pumpkins bes	15,951	0,121	Crab-apple	51	115
Madialies. http://	- 10	1	Hickory.	5 880	11 699
Rhubarb, lbs	34	2	Pear,	492	937
Rhubarb, bs Squashes, liss. Tomatoes, bu.	14,260	174	Plum,	111	326
Turnips, table bu.	44	12	Quince,	276	342
Not classified,	-	1,351	Sheilbark,	2 (T 27	728 31
			Walnut,	201	
Property.					
Cultivated: Land. acres	12,62414	\$242,780	Aggregates.		
Hay 'used for' acres	1,525::	74,179	Aggregates.		
Principal crops (used for), acres	721%	01 -10	Products.		8118,159
Hay 'used for', acres Principal crops (used for), acres Market gardens, acres	07 1	100	Animal products,		7,564
Orchards, acres Other cultivated, acres	95914	1.260	Clothing, needle-work, etc		1.5
rener cultivated,	202.4	14,565	Dairy products,		34,515 1,754
Uncultivate 1:			Hothouse and hothed products,		1.111
Permanent pasture, acres			Liquors and beverages,		2.841
Other unimproved acres- Unimprovable, acres	9012	1,490	Poultry products,		4,022
			Wood products		61
Woodland:			Cereals,		7,441
Over 30 years' growth, acres Of 30 years or less, acres	74713 4,724%	18,755	Fruits, berries, and nuts,		9,548
of 30 years or less, acres	*,12* 4	55,909	Hay, straw, and fodder,		
Buildings.		\$194,122	Meats and game,		5.511
Dwelling-houses,	165	133,879	regetables,		
Barns,	157	51,663	Property.		9525,608
Carriage-houses,	1 3	1,305			242,780
Vidor mill	4	650	Land.		194,122
Cider mills		250	Buildings		
Cider mills,	7 3	350 3,000	Machines, implements, etc.,		15,550
Cider mills	7				

# AGRICULTURAL PRODUCTS AND PROPERTY — Continued. COUNTY OF HAMPDEN. TOWN OF HOLLAND.

	Quantity	Value	PRODUCTS AND PROPER	TY.	Quantity	Value
Products.			Fruits, Berries, and 1	Vuts.		\$1,072
Animal Products.		\$2,085	Apples,	bu.	4,021	482
Beeswax (sale), lbs.	6	3	Blackberries,	qts.	50	5
Cali skins,	6	7		. qts. . bu.	245 33	23 19
Candles (use' lbs. Hides,	159	19 23	Cherries,	bu.	216 6312	5
Honey, lbs.	140	28	Cranberries,	bbls.	6312	306
Manure eords	518	1,885	Currants,	. qts.	130 55	13 40
Pelts,	23	12		. bu. } lbs. }	1,145	20
or Saxony, lbs.	433	108	Melons,	qts.	110 211	11 21
Clothing, Needle-work, etc.	1	\$6	Pears,	bu. bu.	43	44 2
Quilts (sale),	2	6	Quinces,	bu.	3/4	9
Daine Bundusta		50 ST0		. bu.	814	13
Dairy Products.		\$6,870	Straw berries,	qts.	387	59
Butter (sale), lbs. (use), lbs.	5,453 3,305	1,356 828	Hay, Straw, and Fod	der.		<b>\$</b> 9,999
Cheese (sale) 158.	49 774	6		tons	16	233
Milk, (use), lbs. gals.	774 37,439	$\frac{74}{4,606}$	Hay, clover	tons	364	6,175
milk, gais-	01,403	4,000	meadow	tons	1651/2	1,380
Food Products.		\$479	not classified,	tons tons	51 59¼	450 450
Canned fruit (use), lbs.	1,058	126	Straw,	tons tons tons	2	16
Catsup (use), qts. Dried fruit (sale), lbs.	58 200	9 20	dry oat	tons tons	361,	$\frac{237}{374}$
Ice, tons	45	70	oat .	tons	51% 34%	510
Maple molasses (use), gals.	20	24	rye	tons	112	16
Maple sugar (use), 10s. Pickles (sale) hbls.	20	$\frac{1}{27}$	Turnips (for stock),	bu. bu.	33 480	$\frac{16}{142}$
(use), bbls.	21/2 21/4	12	i di dipo (foi btock); .		100	112
lec, tons Maple molasses (use), gals. Maple sugar (use), lbs. Pickles (sale), bbls. Vinegar (sale), gals. (use), gals.	1,062 177	159 31	Meats and Game.			\$2,241
		0.550	Beef,	lbs.	4,900	296
Liquors and Beverages.	l • • i	\$550	Muttou,	lbs.	894 22,357	$\frac{49}{1,556}$
Cider (sale), gals.	2,478 5,940	162 361	Veal,	lbs.	4,427	337
(use), gals. Cider, boiled (use), gals.	18	11	Game, wild	lbs.	12	3
Wine 'sale', gals. (use), gals.	2 8	$\frac{4}{12}$	Vegetables.			\$3,245
Nursery Products.		<b>\$</b> 42	Asparagus	b'nch's	40	4
Trees, fruit	150	42	Beans,	bu.	93	180 7
	150	42	Beets, table	Du.	$\frac{3!_2}{11!_2}$	9
Poultry Products.	• •	\$1,307	Cabbage, Carrots.	heads	759	35
Eggs, doz. Manure, hen and bird . bu.	4,339	962	Corn, green	bu.	30 136	15 91
Manure, hen and bird . bu. Poultry, dressed: chickens, lbs.	315 761	160   167	Cuemabers,	bu. (	75	68
Poultry, dressed: turkeys, . lbs.	75	15	177	١	3,850 10	44 1
Poultry, dressed : other than			Horse radish,	lbs. bu.	98	94
chickens, geese, and turkeys, lbs.	15	3	Parsnips,	ou.	2	.1
	10		Pease, green	bu.	36 113	47 2
Wood Products.		\$4,381	Peppers,	bu.	4,823	2,216
Ashes (sale), bu.	36	6 102	Pumpkins,	lbs.	177,150 250	232 4
(use), bu. Firewood (sale) cords	556 6731 <sub>4</sub>	1,839	Squashes.	lbs.	5,204	57
(use), cords	650	1,200		bu.	19	19
Hoop poles (sale),	15	835	Turnips, table	bu.	41	14 105
Lumber (sale),	73	10	100 Classified,	•	_	100
Railroad sleepers,	1,014	355	Property.			
Wooden Goods.		\$3		acres	6.852%	\$62,594
Axe handles (use),	11	3	Cultivated:			
Other $Products$ .	• •	\$91	Hay (used for),	acres	955 5g	13,011 3,991
Hops, lbs.	1	1	Nurseries,		$\frac{227}{134}$	25
Seeds, garden, field, and flower lbs.	4	1	Orchards,	acres	2217	314
grass bu. Soft soap (use), bbls.	11 18½	$\frac{15}{74}$		acres	$12\frac{2}{12}$	20 150
			_ Uncultivated:			
Cereals. Barley, bu.	106	\$2,496   97		acres acres	2,837 ½ 302%	$21,735 \\ 864$
Buckwheat, bu.	17232	149		acres	205	114
Corn, Indian bu.	2,065	1,436				
		38 1	Woodland:		,	
pop bu.	19 1,026	489		acres	50714	7,677

# AGRICULTURAL PRODUCTS AND PROPERTY — Continued. COUNTY OF HAMPDEN. TOWN OF HOLLAND — Concluded.

PRODUCTS AND PROPERTY.	Quantity	Value	PRODUCTS AND PROPERTY.	Quantity	Value
Buildings.		\$48,888	Domestic Animals, etc Con.		
Dwelling-houses,	58	28,475	Steers,	19	857
Barns	68	17,050	Other animals,	-	-
Carriage-houses,	9	295			
Granaries,	6	150	Fruit Trees and Vines.		\$3.91
Ice-houses	3	60	Apple,	2,983	0.00
Outbuildings,	13	823	Butternut,	67	6
Sheds,	16 6	540 280	Cherry,	81	4
Sheps			Chestnut,	3	
Other buildings,	-	1,215	Hickory,	10	
			Peach,	170	3
Machines, Implements, etc.		\$6,868	Pear,	132	26
indentales, ineprements, etc.	1		Plum,	3	
Carts, wagons, harnesses, etc.,	-	4,347	Quince,	53	3
Cultivators,	26	109	Shellbark,	34	4
Feed cutters,	10	27	Grape vines,	57	1
Harrows,	31	112		1	
Ilay cutters,	19	58			
Horse hoes,	5	47 209	Aggregates.		
Horse rakes,	20	771	Products.		\$34,56
Implements,	20	579 L	Animal products,		2.05
Plows,	S3	. 838	Clothing, needle-work, etc.,		2,05
Other machines	0.5	271	Dairy products,		6.87
Other machines,	_	-11	Food products,		47
	1		Liquors and beverages,		55
Domestic Animals, etc.	1	\$13,880	Nursery products,		4
			Poultry products,		1.30
Bees (swarms of),	19	92 125	Wood products,		4.38
Bulls,	50	379	Wooden goods,		
Calves	50	220	Other products,		9
Dogs	19	92	Cereals,		2,49
Ducks,	1 18	13	Fruits, berries, and nuts,		1.97
Heifers.	48	762	Hay, straw, and fodder,		9,99
Hens and chickens,	1,292	562	Meats and game,		2.24
Hogs,	58	757	Vegetables,		0,24
Horses,	45	3,275	70 /		510314
Lambs,	9	33	Property.		\$136,14
Milch cows,	127	4,032	Land,		
$o_{x \cdot n}$ ,	39	2,310	Buildings,		45,55
Pigs,	90	263	Machines, implements, etc.,		
Sheep: other than merino or			Domestic animals, etc.,		
Saxony,	107	381	Fruit trees and vines		3.91

#### COUNTY OF HAMPDEN. CITY OF HOLYOKE.

Products.		Food Products - Con.		
Animal Products.	\$7,421	Pickles (use), bbls.	1	\$56
	1 5	Vinegar (sale), gals.	693	114
Beeswax (sale), lbs. Calf skins,	40 27	(use), gals.	298	62
Candles (use), lbs.	15 2	Greenhouse Products.		\$36
Hides,	7 30 175 30	Plants, flowering and other .		36
Manure, cords	1,425 7,314	l lants, nowering and other .	- 1	
Pelts,	10 5	Hothouse and Hothed Products.		36
Wool: other than merino or Saxony, lbs.	40 8	Cabbage plants,	1,200	б
or caxony, roe.	40	Liquors and Beverages.		57.402
Clothing, Needle-work, etc	. \$173	•		* /
Crocheted goods (sale),	- 6	Cider (sale), gals. (use), gals.	15,257 5,176	$\frac{1.012}{473}$
Knit goods (sale),	- 3	Cider, boiled (use), gals.	58	11
Mats (sale),	5 4	Wine (use), gals.	3	2
Socks (sale), pairs	150 60 200 100			550
Stockings (sale), pairs	200 100	Nursery Products.		<b>\$73</b>
Dairy Products	. \$49,0S2	Shrubs,	36 36	35 35
v		371	3	3.7
	19,4 <b>02</b> 6,782 6,086 <b>1</b> ,814	,		
Cream, gals.	244 243			\$3,181
	47,966 40,223	Eggs, doz.	8,713	2,288
		fancy doz.	1 40	2 3
Food Products	\$1,080	Manure, hen and bird . bu.	838	264
	1,546 260	Poultry, dressed : chickens, 1bs.	2,313	501
Ice, tons	408 584 3 3	Poultry, dressed : other than		
Maple molasses (use), gals. Maple sugar (use), lbs.	4 1	chickens, geese, and tur- keys, lbs.	736	123

COUNTY OF HAMPDEN. CITY OF HOLYOKE — Continued.

PRODUCTS AND PRO	PERTY.	Quantity	Value	PRODUCTS AND PROPERTY.	Quantity	Value
Wood Product	!8.		\$2,999	Vegetables — Con.		
Ashes (use),	. bu.	517	226	Cucumbers, bu.	78	\$58
Fence rails (use), Firewood (sale),	. cords	10 327	1,115	Dandelions, bu.	850 21	19
(use),	. cords	451	1,587	Lettuce, beads	200	11
Lumber (use),	. M ft.	2 75	28 9	Ouions, bu.	7 40	20
Posts, fence (use), . Railroad sleepers, .	: :	74	31	Pease, green bu.	113	113
				Peppers, bu.	1 1	1 1
Other Product	ts.		\$425	Onions	9,457 $25,007$	4,833 165
Harnesses (use),		9	200	Rhubarb, lbs.	1,860	26
Hops,	. lbs.	24	9	Tomatoes bu.	19,580 252	181 126
Soft soup (use),		3½ 1,500	16 200	Turnips, table bu.	847	390
		2,000		Not classified,	-	280
Cereals.			\$7,319	Property.		
Buckwheat,	. bu. . bu.	106 7,415½	5,656	7	£ 005 1	\$000 A1"
pop	bu.	78	103	Land. acres	0,3651/2	\$383,015
Oats,	. bu. . bu.	895 1,513	421 1,059	Cultivated: Hay (used for), acres	99814	127,102
	. 174.	2,010	T,099	Principal crops (used for), acres	70834	66,768
Farita Pounica	d Waste		69.040	Market gardens, acres Orchards, acres	31/2	$2,000 \\ 11,035$
Fruits, Berries, and			\$3,940	Other cultivated, acres	252	20,880
Apples,	. bu. . qts.	9,707 934	1,914 93			
Blueherries,	. qts.	495	51	Uncultivated:	1	
Butternuts,		54 17	33 48	Permanent pasture, acres	2,00934 533½	74,458 13,454
Charatanata	L	6	18	Other unimproved, acres Unimprovable, acres	5	420
Citrou,	. lbs.	100 14	18	Mines, quarries, pits, etc., acres	53	1,895
Chron, Crab-apples, Crab-apples, Cranberries, Currants, Gooseberries, Grapes,	. bbls.	1,3	10			ļ
Currants,	. qts.	381	36	Woodland:	307	27.005
Grapes,	. qts.	70 30	7 47	Over 50 years' growth, acres Of 30 years or less, acres	1,23414	37,985 $24,013$
N. 1.	lbs. }	540	30	Not classified, acres	221	3,005
Melons,	· hn	260 119	22 113	•		
Plums,	. bu.	23	47	Buildings.		\$292,483
Quinces, Raspberries,	. bu.	5 1,545	15 128	Dwelling-houses,	83	168,435
Shellbarks,	. bu.	1533	31	Barns,	92 16	104,525 2,205
Strawberries,	. qts.	12,780 20	1,254	Cider mills,	4	2,300
Thimbleberries,	. qts.	20	2	Granaries,	10	1,030 265
Harris Marrier and I	7 7		A01 011	Hen-houses,	16	1,613
Hay, Straw, and F			\$31,944	Outbuildings,	10 49	1,960
Hay, clover English	. tons	44% 870	714 $15,593$	Sheds,	43	6,090 710
meadow	. tous	203	2,801	Shops,	5	1,300
millet not classified, .	. tous	$\frac{41}{153}$	780 2,332	Tobacco barns, Other buildings,	3 -	550 1,500
Straw,	. tons	73	1,255	other bandings, v		-,
Fodder, bariey	tons	25 81817	250 2,096	Machines, Implements, etc.		\$20,700
dry.	. tons	28414	2,065	Carts, wagons, haruesses, etc.,		14,115
oat	. tons	127 281 <sub>2</sub>	1,452 181	Cultivators,	74	388
dry. oat. rye. Beets (for stock),	. bu.	3,352	1,085	Fred cutters,	45 80	384 677
Turnips (for stock), .	. bu.	7,490	1,290	Harrows,	20	111
				Hay tedders,	7	170
Meats and Gan	re.		\$4,886	Horse hoes,	$\frac{5}{34}$	63 485
Beef,	. lbs.	19,589	1,620	Implements,	_	974
Mutton	. lbs. . lbs.	30,700	2,798	Manure spreaders,	5 38	485 1,486
Veal,	lbs.	6,649	432	Plows,	128	825
				Seed sowers,	7	51 486
J'egetables.	,, ,,		\$8,581			
Asparagus,	. b'nch's	2,075 4735	166 80	Domestic Animals, etc.		\$66,030
string and shell	. bu.	42	62	Bees (swarms of),	16	107
Beet greens,	. bu.	2	1	Bulls,	21 106	$\frac{4,672}{3,701}$
Beets, table Cabbage,	. bu. . heads	109 27,802	55 1,188	Calves	17	3,110
Carrots	. bu.	702	277	Dogs,	54	501
Celery, Corn, greeu	. b'nch's	350 757	22 495	Ducks,	56 79	$\frac{31}{2,926}$
competent	. Du.	101	700	,	,.	_,,-

COUNTY OF HAMPDEN. CITY OF HOLYOKE - Concluded.

PRODUCTS AND PROPERTY.	Quantity	Value	PRODUCTS AND PROPERTY. Quantity	Value
Pomestic Animals, etc Con.			Aggregates.	
Hens and chickens, Hogs. Horses. Milch cows, Pigs. Other animals,	3,205 146 153 483 89	\$1,842 1,710 18,908 28,020 341 101	Products.  Animal products, Clothing, needle-work, etc., Dairy products, Foed products, Greenhouse products, Ilothouse and hotbed products,	173 49,082 1,080 36 6
Apple	7,888 4 197 252 149 256 19	14,016 6 281 416 453 249 71	Liquors and beverages, Nursery products, Poultry products, Wood products, Other products, Cereals, Fruits, berries, and nuts, Hay, straw, and fodder, Meats and game, Vegetables,	1,498 73 3,181 2,999 425 7,319 3,940 31,844 4,86 8,581
Peach, Pear. Plum. Quince. Shellbark, Walnut. Grape vines,	417 869 522 119 63 13 437	133 1,569 754 125 208 64 672	Property.  Land. Buildings, Machines, implements, etc., Domestic animals, etc., Fruit trees and vines,	20,700

#### COUNTY OF HAMPDEN. TOWN OF LONGMEADOW.

Products.			Liquors and Beverages - Con.		
Inimal Products.		\$17,403	Cider, boiled (sale), gals.		\$§ 55
Beeswax (sale', lbs. Calf skins,	8 676 44	878 10	Wine (use), gals.		
Hides,	$\frac{96}{714}$	348 117 16,004 25	Nursery Products. Trees, fruit	12	\$36 36
Wool: other than merino or Saxony, lbs.	100	18	Pou'try Products.		\$7,270
Cothing, Needlework, etc. Crocheted goods (sale),	-	\$15 15	Eggs, doz. fancy doz. Feathers lbs. Manure, hen and bird bu. Poultry, dressed i chickens, lbs. Poultry, dressed i geese, lbs.	21,242 57 43 992 7,084 51	5,379 25 6 395 1,244 12
Irairy Products.		\$61,386	Poultry, dressed : turkeys, lbs. Poultry, dressed : other than	904	206
Butter sale),	$\begin{array}{c c} 24,476 \\ 13,767 \\ 230 \\ 1,589 \end{array}$	1,307	chickens, geese, and tur- keys, lbs.	23	3
Milk, gals.	410,808	49,810	Wood Products.		\$6,125
Food Products.		\$1,564	Ashes (side), bu.	1,150	304
canned fruit (use)	3,589 13 20 188 889 1 4 520 1,979	507 3 2 18 671 1 2 30 94 236	Fence rails sale  "tise".  Firewood sale cord  use cord  Lumber sale Mit.  gue Mit.  Pests, fence sale,  Railroad sleepers,	500 1,150 495 \$13 7	30 81 1,799 3,045 128 359 4 169 235
Greenhouse Product*.		\$5	Other Products.		\$6,001
Plants, flowering and other .	-	. 5	Soft soap (use bbls. Tobacco, lbs.	56,400 11 <sub>2</sub>	5,995
Hothouse and Hothed Products.		\$3			
Cabbage plants,	300 45	1 2	Creals.  Buckwheat bu. Corn. Indian bu.	502 14,995	\$13,568 382 9,765
Liquors and Beverages.		\$1,923	Oats, bu.	25 3,185	30 1.287
Cider (sale), gals. (use), gals.	13,293 22,754	699 1,121	Rye. bu.	3,332	2,080 24

COUNTY OF HAMPDEN. TOWN OF LONGMEADOW - Continued.

PRODUCTS AND PROPER	RTY.	Quantity	Value	PRODUCTS AND PROPERTY.	Quantity	Value
Fruits, Berries, and N	Tuts.		\$6,332	Land-Con.		
	bu.	30,044	5,606	Uncultivated:		
Blackberries,	qts.	80	8	Permanent pasture, acres	3,219	\$104,89
	bu.	1912	9	Other unimproved, acres Unimprovable, acres	913	20,41
Cherries,	bu.	11	19	Unimprovable, acres	135%	Sã
Chestnuts,	bu.	.3	9	Mines, quarries, pits, etc., acres	26	4,00
Crab-apples	bu. bbls.	75	41			
Cranberries	qts.	5½ 454	82 35	Woodland:		
Currants,		97	67	Over 30 years' growth, acres	1,07834	48,68
grapes,	bu. { lbs. }	900	35	Of 30 years or less, . acres	2,84114	55.54
Tuekleberries	qts.	12	1 1	Not classified, acres	162	3,75
delons,		650	43			
rears,	bu.	67	78	Buildings.		\$231,09
Plums	bu.	16	28			
Quinces,	bu.	9	20	Dwelling-houses,	163	208,60
	qts.	214	23	Barns,	210	96,37
hellbarks,	bu.	4	S	Carriage-houses,	29	6,2,
Strawberries,	qts.	2,752	270	Hen-houses,	21	1,5
	1			Ice-houses,	23	1,59
Thus Stunes and End	7		050 550	Shede	43	3,3
Hay, Straw, and Fode	xc/.		\$50,550	Shops.	16	1.9
Hay, clover	tons	27	404	Stables,	5	1,40
English	tons	2,594	33,852	Outbuildings. Sheds, Shops. Stables, Storehouses, Tobacco barns	4	1,00
meadow	tons	3411/2	3,285	, roomee marke,	23	7,9
millet	tons	10	126	Other buildings,	-	1,1
not classified,	tons	297	4,084			
traw,	tons	1791/2	2,103	16 11 7 1		6010
traw,	tons	47012	2,074	Machines, Implements, etc.		\$31,3
dry	tons	2921	2,175	Carts, wagons, harnesses, etc.,	-	19,7
	tons tons	99¼ 13	1,144	Cultivators,	128	5
	bu.	52	56 11	Feed cutters,	103	4
	bu.	7,490	1,176	Harrows,	140	
dimps (for stock),	·	1,430	1,110	Hay cutters,	25	1
	1		1	Hay tedders,	31	8
Meats and Game.	}		\$9,700	Horse hoes,	32	3,
	-		40,100	Hay tedders, Horse hoes, Horse rakes, Implements, Manure spreaders, Mowing machines,	90	1,2 1,7
	lbs.	43,945	3,521	Implements,	3	1,1
	Ibs.	2,000	100	Manuare spreaders,	98	3,20
	lbs.	55,961	4,878	Plows	263	1,51
	lbs.	17,294	1,480	Seed sowers,	15	17
Game, wild	lbs.	692	221	Other machines,	10	27
TT						
Vegetables.			\$11,848	Domestic Animals, etc.		\$72.8-
	b'nch's	65	1.0	Bees [swarms of),	35	17
Beans,	bu.	621/2	149	Bulls,	20	1,1
	bu.	26	25	Calves	127	1,5
Beet greens,		$\frac{5}{72}$	41 41	Colts,	16	2,2
'ahlaga	heada	19,965	931	Dogs,	49	49
Cabbage,	bu.	341	157	Cuinco ford	28 23	
Cauliflower,	heads	10	i	Guinea fowls,	164	3,5
Delery,	b'nch's	530	28	Hens and ehickens,	6,016	3,1
orn, green	ou.	586	350	Hogs,	180	2,6
ucumbers,	bu. (	52	43	Horses,	259	28,0
	, [ ]	5,750	31	Milch cows,	707	28,4
	heads	120	7	Oxen,	6	3,
Onions,	bu.	81	68	Pigs,	157	S:
	bu.	10	100	Sheep: other than merino or		_
	bu. bu.	166	183	Saxony,	77	20
Peppers,	bu.	$\frac{7}{17,125}$	7,860	Steers,	21 65	51
umpkins,	lbs.	98,900	219	Turkeys	65	
Chubarb,	lbs.	500	23	Other animals,	_	
pinach,	bu.	3	4		1	
quashes,	lbs.	26,933	302	Fruit Trees and Vines.	1.	\$17,58
Comatoes,	bu.	48	28		1	
'urnips, table	bu.	974	256	Apple.	6,834	15,73
ot classified,		-	1,112	Apricot,	1 13	
				Butternut,	48	1
<u>.</u>				Cherry,	43	1
Property.				Crab-apple,	40	10
				Hickory,	7	1
Land.	acres	12,381%	\$472,944	Mulberry,	5	
Cultivated:				Peach,	49	:
	acres	2,2331/2	153,128		288	7
Iav (used for)	acres	1,3181	64,697	Plum,	99	20
Hay (used for),			07.0	Quince,	67	13
Hay (used for), . Principal crops (used for), Market gardens.	acres	3	216	Quince,		
Hay (used for),	acres acres	3	100	Shellbark,	13	5
Surseries,		3 65 385½	100 4,405	Shellbark,		

COUNTY OF HAMPDEN. TOWN OF LONGMEADOW - Concluded.

PRODUCTS AND PROPERTY.	Quantity	Value	PRODUCTS AND PROPERTY.	Quantity	Valle, -
Aggregates.			Aggregates - Con.		
Products.		\$193,729	Products - Con.		
Animal products, Clothing, heedle-work, cie., Dairy products, Food praducts, Greethouse products. Hothouse and hothed products, Liquors and beverages,		61,380 1,564 5	Fruits, berries, and nuts, Hay, straw, and todder, Meats and game, Vegetables,  Property.		59,759 9,709
Nursery products, Poultry products, Wood products Other products, Cereals,		7,270 6,125	Domestic animals, etc.,		5,41,095 31,328

#### COUNTY OF HAMPDEN. TOWN OF LUDLOW.

Products.			Wood Pro	Tucts.		\$15,11.
Animal Products.		\$8,000	Ashes 'sale), .		6	1
Beeswax (sale), lbs.	10 16	3 15	Fence rails (use).	bu.	1,690 690	8.5
Candles use', lbs.	25	3	Firewood sale),.	eords	3.473	7,006 3,075
Hides	6	17	Lumber (sale),	eords	1,458	3,771
Honey, lbs. Manure, cords Pelts,	1,535 1,458	204 7,569	(use), .	M ft.	1 503	401
Pelts,	4	2	Posts, fence (sale), (use),		2,300	805 30
Wool: other than merino	553	106			7,417	2,73
or Sazouy, lbs.	993	106			.,	_,,,,
Dairy Products.		\$52,594	Wooden $Ge$	oods.		÷.
Butter (sale), lbs.	55,653 16,688	14,993	Aze baudles (use),		13	j
(use), lbs.		4,148				
Cheese (use), lbs. Cream, gals.	55 893	5 728	Other Prod	ucts.		\$380
Milk, gals.	268,574	32,520	Evergreen goods,		_	90
			Seeds, garden, field			
Food Products.		\$2,175	flower Soft soap 'sale)	Ibs.	5 60	24:
Canned fruit (use), lbs.	7,020	881	(use , .		724	4-3
Catsup (use), qts. Dried fruit (sale), lbs.	69 100	8 9				
(nse) !!	979	74	Cereals Buckwheat Corn, Indian			\$19,047
Horse radish, grated (sale, , bot's	950	55	Buckwheat,	bu.	1.041	597
Ice tons Maple molasses (sale), gals.	1,957	896 ; 16	Corn, Indian		18,577	10.815
(use), gals.	17	20 .	Oats, pop		356 2,185	31d 1,064
Maple sugar (sale), lbs.	10 30	1 3	Rye,		6,449	4,460
Pickles sale), bbls.	2	20				
(use), bbls.	273/3	113 32	Fruits, Berries,	and Nuts.		€4,752
Vinegar (sale), gals. (use), gals.	25S 309	32 45	Apples,	bu.	39,861	
			Dischale and a	ota	200	6,258 33
Hothouse and Hothed Products.		\$12	. Blueberries,	. qts.	1,187	1.72
Cabbage plants,	8,400	12		bu.	97	46 250
			Chestnuts,	bu.	93	1
Liquors and Bererages.		\$3,129	Citron	. lbs.	2.200	42 116
Cider (sale), gals.	28,580		Cranberries, .	. bbls.	2791/2 15	71
(use), gals.	20,895	1,254	Currants		1.004	07
Cider, boiled (sale), gals.	30 161	39 92	Grapes,	. bu. /	1.260	93 65
Wine (use), gals.	4	5	Huckleberries	qts.	2,251	207
			Melons, Peaches,		2,590	
Poultry Products.		\$7.550	Pears	bu.	271	285 285
Eggs, doz.	19 924	4,178	riums,	. bu.	8115	190
fancy doz.	50	25	Quinces, Ruspberries,	. bu.	12% 316	24 84
Feathers, lbs.	16	.)	Shellbarks,	bu.	144	252
Manure, hen and bird bu. Poultry, dressed: chickens, lbs.	1,639 11,797 45 874	832 2,383	Strawberries,	. qts.	4,821	5/13
Poultry, dressed: geese, . lbs.	45	7				
Poultry dressed : turkeys, lbs. Poultry, dressed : other than	874	111	Hay, Straw, and	l Fodder.		\$55,277
chickens, geese, and tur-			Hay, clover	tons	1.629 \	195
keys, lbs.	129	21		tons	1,6293	34,544

County of Hampden. Town of Ludlow — Concluded.

PRODUCTS AND PROPERTY.	Quantity	Value	PRODUCTS AND PROPERTY.	Quantity	Value
Hay, Straw, and Fodder—Cor	n.		Buildings - Con.		
Hay, meadow tons	47415	\$3,806	Shops,	16	\$89
millet tons not classified, tons	15¾ 18	231 240	Other buildings,	-	35
Straw, tons	290	4,142	Machines, Imptements, etc.		\$35,87
Fodder, barley tons	1 0963/	5 120	Carts, wagons, harnesses, etc.,	-	26,16
corn tons	1,08634 343	5,430 3,172	Cultivators,	161	60
oat tons	3514	494	Harrows,	157	82 82
rye tons Beets (for stock), bu.	170	97 30	Hay cutters,	99	44
Curnips (for stock), bu.	3,020	520	Hay tedders,	28 16	53 18
			Horse rakes,	67	98
Meats and Game.	1	\$14,159	Implements,	82	2,14
Secf, lbs.	87,268	5,070	Mowing machines,	309	2,12 $1,28$
Mutton, lbs.	3,641	471	Seed sowers,	8	4
York, lbs.	71,960 42,556	4,426 4,190	Other machines,	-	45
Yeal, lbs.	15	4,150	Pomestic Animals, etc.		\$54,07
			Bees (swarms of),	63	32
Vegetables.		\$15,900	Bulls,	31	75
	n's 16	φ10,000	Calves,	124 16	80
Asparagus, b'nc Beans, bu.	202	403	Dogs,	71	47
string and shell . bu.	181	187	Ducks,	28	
Beet greens, bu. Beets, table bu.	$\frac{6}{325}$	154	Guinea fowls,	33 136	2,39
'abbage, head	s 8,240	399	Hens and chickens,	5,128	2,80 2,3
'arrots, bu.	274	122 764	Hogs,	239 260	$\frac{2,3}{11,4}$
'om, green bu. 'ucumbers, bu.	854 311	175	Lambs,	22	
	1,100	4	Milch cows,	836	27,9
Dandelions, bu. lbs.	950	1 55	Oxen,	26 292	1,S
lorse radish, lbs. Lettuce, head		9	Sheep: other than merino or		
mions bu.	374	289	Saxony,	134	57
Pease, bu.	55 53	23 55	Steers,	19 55	49
green bu.	279	271	Other animals,	-	1
Peppers, bu.	2	4	Fruit Trees and Vines.		\$15,68
Potatoes, bu. Pumpkins, lbs.	18,926 249,250	9,380 636		0.100	
Radishes, b'nc	h's 60	3	Apple,	8,420 164	10,09
Radishes, b'nc Rhubarb, lbs. Squashes, lbs. Fomatoes, bu.	933	29 294	Cherry,	229	98
Tomatoes, bu.	16,705 274	130	Chestnut,	9 129	2
Turmps, table bu.	871	220	Crab-apple,	9	-
Not classified,	-	2,289	Peach,	706	68
			Pear,	803 233	1,29
Property.			Quince,	136	1
rroperey.			Shellbark,	401	1,83
Land. acre	8 17.4111	\$374,683	Walnut,	47 262	21
Cultivated:		*,			
Hay (used for), acre	s 1,859%	95,799			
Principal crops (used 10r), acre		42,256 200	Aggregates.		
Market gardens, acre Orchards, acre	8 41	2,350			
Other cultivated, acre	s 3,695%		Products.		\$200,00
Uncultivated:			Animal products,		8,00 52,59
Permanent pasture, acre	s 2,6321;	61,945	Dairy products,		2,1
Other unimproved, acre	s 1,236	22,465	Hothouse and hothed products,		
Unimprovable, acre Mines, quarries, pits, etc., acre	8 1 EUU*a	200	Liquors and beverages,		3,1: 7,5:
					18,1
Woodland: Over 30 years' growth, acre	s 7933.	24,688	Wood products,		3
of 30 years or less, acre	s 4,8435		Other products,		19,0
•			Fruits, berries, and nuts,		8.7
Buildings.		\$212,919	Other products, Cereals, Fruits, berries, and nuts, Hay, straw, and fodder, Meats and game, Vagatables		53,2 14,1
-	172	134,825	Meats and game,		14,1
Dwelling-houses,	184	68,149	, egetables,		10,0
Carriage-houses,	20	1,415	Properly.		\$693.2
Granaries,	17	875 1,950	Land,		374.6
Barns, Carriage-houses, Grandnes, Grist and saw mills, Hen-houses, tee-houses,	6	175	Enildings		212,9
	44	1,215	Machines, implements, etc., . Domestic animals, etc., . Fruit trees and vines, .		212,9 35,5 54,0
Ontbuildings,	66	105 2,965	Ernit trees and vines		15,6
Shods					

COUNTY OF HAMPDEN. TOWN OF MONSON.

PRODUCTS AND PROPERTY.	Quantity	Value	PRODUCTS AND PROPERTY.	Quantity	Value
Products.			Wood Products - Con.		
Animal Products.		\$11,708	Charcoal (sale), bu.	13,900	\$850
Beeswax (sale), lbs.	9	3	Firewood (sale), cords	1,323	3,858
Calf skins,	55	60	Lumber (sale), cords M ft.	2,087 70	5,727 $1,025$
Candles (sale), lbs. (use), lbs.	400 73	40 8	(use), M II.	32	402
Hides	33	85	Posts, fence (sale), (use),	250 170	29 24
Honey lbs.	125 3,307	33 11,284	Railroad sleepers,	7,463	2,558
Manure, cords Pelts,	3	11,204			
Wool: other than merino		100	Wooden Goods.	1	\$98
or Saxony, lbs.	758	193	Axe handles (sale),	14	4
Clothing, Needle-work, etc.		\$130	(nse),	34	11
	20.0	-	Barrels (use),	4 25	1 20
Carpeting, rag (sale), yds. Knit goods (sale), · · ·	236	115 4	(1186)	6	7
Martin ( mlm)	5	10	Brushes (sale),	50 50	10 10
Mittens (sale), pairs	4	1	Brushes (sale),	12	10
During During		\$59,478	(use., .	4	1
Dairy Products.			Hoops (use),	20 20	1
Butter (sale), lbs. (use), lbs.	55,569 18,806	14,421 4,506	Ox-bows (sale), pairs	5	3
Cheese (sale), lbs.	1,190	130	Ox-bows (sale), pairs (use), pairs Ox-yokes (use),	7 18	$\frac{3}{22}$
(use), lbs.	1,068 715	118 466	Whipstocks (use),	15	3
Cream gals. Milk, gals.	275,949	39,832			
,	i '		Other Products.		\$37
Food Products.		\$3,242	Seeds, garden, field, and		
Canned fruit (sale), lbs.	200	40	flower lbs.	10	1
(use), lbs.	6,349	1,165	Soft soap (use), bbls. Tobacco, lbs.	8½ 10	35 1
Catsup (sale), qts. (use), qts.	3 12	$\frac{1}{2}$	Tonacco, Ibs.	10	
Dried fruit (sale), lbs.	100	5			A0 100
(use), Ibs.	389	38 3	Cereals.	1014	\$9,423
Horse radish, grated (use), bot's lee, tons	17 405	1,182	Barley, bu. Buckwheat bu.	$\frac{40^{1}2}{662}$	37 524
Maple molasses (sale), . gals.	5	7	Buckwheat bu. Corn, Indian bu.	15,263	6,067
(use), gals. Maple sugar (sale), lbs.	22 10	26 1	pop bu.	3,380	$\frac{168}{1.463}$
(use), lbs.	10	1	Oats, bu. Rye, bn.	1,740	1,164
Pickles (sale), bbls. (use), bbls.	1 8	5 55			
(use), bbls. Vinegar sale), gals.	2,275	415	Fruits, Berries, and Nats.		\$8,441
use), gals.	1,556	293	Apples, bu.	37,515	6,195
		000	Blackberries ats.	545	48
Greenhouse Products.		\$82	Blueberries, qts. Butternuts, bu.	893 31	31 21
Plants, flowering and other .	-	82	Butternuts, bu. Cherries, bu.	7.14	19
			Chestnuts, bu.	120	5 4
Hothouse and Hothed Products.		\$94	Citron, lbs. Crab-apples, bu.	55	25
Cabbage plants,	10,475	65	Cranberries, bbls.	5	35
Tomato plants,	1,316	29	Currants, qts. Grapes, bu. /	618	44 72
Liquors and Beverages.		\$4,131	lbs. y	485	25
			Huckleberries, qts.	2,618 2,200	$\frac{242}{726}$
Cider (sale), gals gals gals.	47,791 23,006	2,519 1,199	Mangoes, bu.	835	91
Cider, boiled (sale, gals.	971/2	69	Pears, bu.	231	200
(1190) (11)	3781	225	Plums, bu.	59 13	129 26
Wine (sale), gals. (use), gals.	36 58	44 75	Raspberries, ats.	177	21
(4,0),			Shellbarks, bu.	3,335	12
Poultry Products.		\$4,942	Strawberries, qts. Thimbteberries, qts.	25	466 4
Eggs doz.	13,120	3,087	1		
gaine doz.	50	130	Hay, Straw, and Folder.	1.	\$57,160
Feathers,	38 715	16 319	Hay, clover tons	43	541
Poultry, dressed : chiekens, lbs.	8,567	1,269	English tons	2,508	48,557
Poultry, dressed : geese, lbs. Poultry, dressed : turkeys, lbs.	114 1,027	20 193	meadow tons millet tons	712 24	6,271 250
Poultry, dressed : other than	1,021	135	not classified, tons	9412	1,124
chickens, geese, and tur-	*0		Straw, tons	131	1,440
keys lbs.	50	8	Fodder, barley tons eorn tous	214	20 1,735
Wood Products.		\$14,673	oat tons	14613	1,409
Ashes (sale), bu.	55	14	rye tons	1412	179
(use), bu.	1,004	186	Beets (for stock), bu. Turnips (for stock), bu.	302 2,959	94 540
					0.10

COUNTY OF HAMPDEN. TOWN OF MONSON — Concluded.

PRODUCTS AND PROPERTY	Y. Q	uantity	Value	PRODUCTS AND PROPERTY.	Quantity	Value
Meats and Game.			\$14,248	Machines, Implements, etc Con.		
		2,412	5,079	Horse hoes,	12	\$94
		1,535 6,419	6 152	Horse powers,	3	51 1,057
	lbs.	12	6,172	Horse rakes,	81	2,722
		6,785	2,784	Manure spreaders,	5	305
Game, wild l	lbs.	405	97	Mowing machines,	90 272	2,742 1,227
	1			Seed sowers,	8	79
Vegetables.			\$12,972	Other machines,	-	64
	b'nch's	580	58			
	bu.	226 226	393 250	Domestic Animals, etc.		\$71,899
Beet greens, 1	bu.	1	1	Bees (swarms of),	17	84
Beets, table	bu.	$591\frac{1}{2}$ $4.487$	414	Bulls,	40	1,290
Cabbage,	heads 1 bu.	804	892 411	Calves,	251	1,871
Cauliflower, 1	heads	37	4	Colts,	22 98	1,605
	b'nch's	80	8	Ducks,	9	14
Corn. green	bu.	1,370 155	439 177	Geese,	30	66
	5	1,250	14	Guinea fowls,	50 277	23 4,106
Dandelions,	bu.	2	1	Hens and chickens,	5,520	2,576
	heads bu.	$\frac{665}{291}$	25 287	Hogs,	255	3,049
Parsnips,	bu.	73	88	Horses,	233 81	17,470 284
rease,	bu.	84	46	Milch cows,	851	25,534
	bu.	129 38	176 81	Oxen,	126	8,346
Potatoes,		6,789	7,692	Pigs,	339	1,548
Pumpkins, l	lbs.   22	1,650	473	Saxony,	175	709
Radishes,	b'nch's	100	5 <b>1</b> 52	Steers,	94	2,397
	bu.	1,615 22	18	Turkeys,	70	112
Squashes,	lbs. 2	4,585	441	Other animals,	_	6
	bu.	228	140 286			
Turuips, table 1	bu.	991	280	Fruit Trees and Vines.		\$19,274
				Apple	12,214	15,101
Property.				Apricot,	25 225	25 198
Land		0.0003/	3010 001	Cherry,	155	259
	acres 2	2,926%	\$319,384	Chestnut,	397	1,179
Cultivated: Hay (used for),	acres	3,3743 <sub>8</sub>	103,174	Crab-apple,	57	171
Principal crops (used for),	acres	7713	23,587	Hickory,	25	50
Market gardens,	acres	16% 142%	1,945	Mulberry,	4	7
	acres acres	340 %	4,061 8,052	Peach,	1,279 717	312 1.148
other cultivated,	neres	040,8	0,002	Pear,	130	187
				Quince,	142	134
Uncultivated:	0.0700	0.6713/	91,153	Shellbark,	16 61	33 131
Permanent pasture,	acres acres	9,67434 95234	5,949	Walnut,	270	338
Unimprovable,	acres	$-461_{-8}^{1}$	423		]	
Mines, quarries, pits, etc., a	acres	10	580			
				Aggregates.		
Woodland:		61.1	10.110	22881080000		
	acres acres	$\frac{614}{6,567}$	16,149 64,061	Products.		\$200,554
, , , , , , , , , , , , , , , , , , ,		-,,		Animal products,		11,708
Post1 7:00 00			5100 759	Clothing, needle-work, etc.,		130
Buildings.			\$186,153	Dairy products,		59,473 3,242
Dwelling-houses,	.	$\frac{210}{246}$	109,148	Greenhouse products, Hothouse and hotbed products, Liquors and beverages,		82
Carriage-houses.	:	36	66,225 2,873	Hothouse and hotbed products, .		94 4,131
Cider mills,	.	12	1,504	Poultry products,	: .	4,131 4,942
Granaries,	.	18 3	645 950	Wood products,	: :	14,673
Grist and saw mills, Ice-houses,	:	36	950 773	Wooden goods,		98
Sheds,	.	37	1,670			9,423
Shops,		15 10	1,130 305	Fruits, berries, and nuts,		8,441
Other buildings,	:	-	880	Cereals, Fruits, berries, and nuts, Hay, straw, and fodder, Meats and game, Vegetables	: :	57,160 14,248
			300.010	Vegetables,	: :	12,972
	etc	•	\$29,343	Property.		\$626,053
Machines, Implements, e			19,138			
Carts, wagons, harnesses, et		100		Land		
Carts, wagons, harnesses, et Cultivators,		100 44	345 202	Land,	: :	319,384 186,153
Carts, wagons, harnesses, et Cultivators, Feed cutters.		44 140	345 202 786	Buildings,	: :	186,153 29,343
Carts, wagons, harnesses, et Cultivators,	te.,	44	345 202	Buildings,		186,153

COUNTY OF HAMPDEN. TOWN OF MONTGOMERY.

PRODUCTS AND PROPERTY.	Quantity	Value	PRODUCTS AND PROPERTY.	Quantity	Value
Products.			Cereals - Con.		
Animal Products.		\$3,292	Corn, Indian bu.	2,119	\$1,411
Calfiskins,	209	261	Oats, bu.	8 950	11 415
Candles (use), lbs.	236 30	25 105	Rye, bu.	405	310
Honey, lbs.	50	12	Fruits, Berries, and Nuts.		\$2,235
Manure, cords	619 36	2,828 36	Apples, bu.	11,230	1,691
Wool, Saxony lbs.	21	4	Blackberries qts.	62	10
Wool: other thau merino	101	21	Blueberries, qts. Butternuts, bu.	720 94	72 26
or saxony, lbs.	101	-11	Cherries, bu.	11	16
Pairy Products.		\$18,714	Chestuuts, bu.	61;	11
Butter (sale),	19,815	5,237 1,903	Crab-apples, bu. Currauts, gts.	6 146	6
Cream	7,705 1,933	1,903	Currauts, qts. Grapes, bu. }	45	46
Milk, gals.	73,083	9,650	Huckleberries, qts.	25 716	- <del>1</del>
Food Products.		\$853	Melons	100	2
Canned fruit (use), lbs.	1,610	301	Plums, bu.	61 4715	62 105
Catsup usel,	15	11	Quinces bu.	1	9
Dried runt (use)	55 52	61	Shellbarks, bu. Strawberries, qts.	3 770	3 88
Maule molasses (use)	331/2	33		110	
Maple sngar (use), 1bs.	400 °	40 67	Hay, Straw, and Fodder.		\$11,580
Pickles (use), bbls. Vinegar (sale), gals.	1,784	247	Hay, clover tous English tons	221g 5341g	241 7,093
(use), gals.	6∪6	87	English tons meadow tons	1491/	1,003
Greenhouse Products.		\$10	millet tons	4	55
Plants, flowering and other .	_	10	not classified, tons Straw, tons	135 100	1,621 618
= = = = = = = = = = = = = = = = = = = =			Fodder, barley tous	2	20
Hothowse and Hothed Products.		\$6	corn tons	32 24	195 256
Cabbage plants,	300	3	rye tons	21,7	23
Tomato plants,	64	3	Stover tons Thrnips (for stock), bu.	329	16 76
Liquors and Beverages.				020	
Cider (sale), gals.	12,315	733	Meats and Game.		\$5,888
Cider, beiled (sale), gals.	9,228	553	Beef, lbs. Mutton lbs.	25,020 640	1,964 64
(use), gals.	112	44	Pork lbs.	20,848	1,597
Nursery Products.		\$50	Pork lbs. Veal, lbs. Game, wild lbs.	13,853 561	1,680 78
Trees, truit	200	50	Vegetables.	001	\$3,900
Poultry Products.		\$1,979	Beans, bu.	18	32
Eggs, doz.	6,161	1,374	string and shell . bu.	18	17
Manure, hen and bird . bu.	341	146 456	Beet greens, bu. Beets, table bu.	1312	10
Poultry, dressed : chickens, lbs. Poultry, dressed : geese, . lbs.	2,634 15	3	Cabbage, heads	510	24
		1	Corn. green bu.	153	127
Wood Products.		\$5,498	Corn, green bu.	24	24
Ashes (use), bu. Bark, cords	699	148	Dandelions, bu.	500	4
rence rans (sale),	300	15	Onions, bu.	11	9
Firewool (sale cords	750 413	31 1,065	Parsnips, bu.	2 59	24 4 2 9 2 71
fuse , cords	872	1,942	Potatoes, bu.	5,057	2,602
Lumber sales, M ft. use', M ft.	47 2212	507 300	Pumpkius, lbs.	22,850 s 100	2,602 76 3
Posts, fence sale)	885	173	Spinach, bu.	15	15
(use),	3,250	18 1,289	Squashes, lbs.	1,700	22
	0,200		Potatoes, bu. Pumpkins, bs. Radishes, b'nch' Spinach, bu. Squashes, lbs. Tomatoes, bu. Turnips, table bu.	31 25I	31 89
Wooden Goods.		\$27	Not classified,	-	S24
Axe bandles (use). Hoops asci,	100	5 8			
Hoops disc), pairs	3	2	Property.		
Ox-yokes (sale),	2 3	7 5	Land. acres	8,34112	\$74,908
Other Products.			Cultivated:	97912	
Seeds, garden, field, and		\$50	Hay (used for), acres Principal crops (used for), acres	225	23,343 4,740
	2	2	Orchards, acres	26星	929
41		48	Other cultivated, acres	55	290
	9	10			
flower lbs.	9		Uncultivated:	0.710	20.3
flower Ibs. Sort soap (use), bbls.		\$2,273	Uncultivated: Permanent pasture, acres Other unimproved, acres	2,74015 7461 <sub>3</sub>	20,109 1,614

# ${\tt AGRICULTURAL\ PRODUCTS\ AND\ PROPERTY-Continued}.$

COUNTY OF HAMPDEN. TOWN OF MONTGOMERY — Concluded.

PRODUCTS AND PROPERTY.	Quantity	Value	PRODUCTS AND PROPERTY. Quan	tity	<b>V</b> alue
Land - Con.			Domestic Animals, etc. — Con.	-	
Woodland: Over 30 years' growth, . acres Of 30 years or less, acres	495 2,879¾	\$7,508 16,355	Other animals,	40	\$1,690 68
,			Fruit Trees and Vines		\$6,626
Buildings.		\$59,905	Apple, 5,0		5,385
Dwelling-houses,	68	35,623	Butternut, 1	06	66
Barns,	85	19,825		46	$\frac{47}{149}$
Carriage houses.	6	425	Chestian,	37 19	24
Cider mills,	5	425	Hickory,	5	5
Ice-houses,	5	90		61	156
Outbuildings,	16	642	Pear,	68	396
Sheds,	38	1,465		30	232
Shops,	7	220	Onince,	49	48
Other buildings,	-	1,190	Shellbark,	32	36
	1		Walnut,	3	3
Machines, Implements, etc.	• •	\$9,082	Walnut,	81	79
Carts, wagons, harnesses, etc.,	-	7,033		1	
Cultivators,	22	71			
Feed cutters,	5	17	Aggregates.		
Harrows,	41	89			
Hay cutters,	22	74	Products.	1 8	\$57,304
Horse hoes,	4	. 21	Animal products,	. 1	3,292
Horse rakes,	14	254 480	Dairy products,		18,714
Implements,	17	592	Food products,	.	853
Plows,	95	390	Greenhouse products,		10
Other machines,	90	61	Hothouse and hotbed products,		6
Other machines,	_	01	Liquors and beverages,	.	1,364
Domestic Animals, etc.	1	\$23,118	Nursery products,		50 1,979
,			Wood products,		5,498
Bees (swarms of),	6	30	Wooden goods,	.	27
Bulls,	9	250	Other products,		50
Calves,	68	659	Cereals,	: 1	2,273
Colts,	9	810	Fruits, berries, and nuts,		2,235
Dogs,	19 19	267 12	Hay, straw, and fodder,	.	11,580
	44	1,032	Meats and game,		5,383
Heifers,	1,487	744	Vegetables,	.	3,990
Hogs,	81	1.055	_	1.	
Horses,	67	6,415	Property.	9	\$173,639
Milch cows	206	7,513	Land,	.	74,908
Oxen,	28	2,215	Buildings		59,905
Pige	96	237	Machines, implements, etc.,	. }	9,082
Sheep: other than merino or		1	Domestic animals, etc.,		23,118
Saxony,	32	121	Fruit trees and vines,		6,626

#### COUNTY OF HAMPDEN. TOWN OF PALMER.

Products.			Food Products - Con.		
Animal Products.			Pickles (sale), bbls. (use), bbls.	2 8	\$24 27
Calf skins,	26 27 420	22 84 90	Vinegar (sale), gals. (use), gals.	1,040 922	161 154
Manure, cords	2,62714		Greenhouse Products.		\$5
Wool: other than merino			Plants, flowering and other .	-	5
or Saxony, lbs.	864	402	Hothouse and Hothed Products.		\$87
Dairy Products.		\$49,249	Cabbage plants,	20,100 358	70 17
$\begin{array}{cccc} \text{Butter (sale),} & . & . & . \text{lbs.} \\ \text{(use),} & . & . & . \text{lbs.} \\ \text{Cheese (sale),} & . & . & . \text{lbs.} \end{array}$	36,429 15,574 4,265	9,622 3,950 480	Tomato plants,		\$2,855
(use), lbs. Cream, gals. Milk, gals.	850 526 210,029	100 522 34,575	Cider (sale), gals. (use), gals. Cider, boiled (sale), gals.	20,667 22,524 20 150	1,089 1,563 8 72
Food Products.		\$1,047	Wine (use), gals.	74	123
Canned fruit (use) lbs.	1,637	247	Nursery Products.		\$75
Catsup (sale), qts.	60	11 7	Trees, fruit	15	75
Chow chow (sale), gals. Dried fruit (use), lbs.	100 572	75 53	Poultry Products.		\$5,795
Horse radish, grated (use), bot's	10	3	Eggs, doz.	17,212 74	3,940 37
Maple molasses (sale), gals.	315 4	265 6	fancy doz. Feathers, lbs.	95	15
(use), gals.	141/2	14	Manure, hen and bird . bu.	1,036	363

COUNTY OF HAMPDEN. TOWN OF PALMER — Continued.

PRODUCTS AND PROPERTY.	Quantity	Value	PRODUCTS AND PROPERTY.	Quantity	Value
Poultry Products - Con.			Meats and Game - Con.		
Poultry, dressed: chickens, lbs.	6,369	\$1,161	Veal, lbs.	1,000	\$100
Poultry, dressed: geese, . lbs. Poultry, dressed: turkeys, lbs.	175	33	Veal, lbs. Game, wild lbs.	50	12
Poultry, dressed : turkeys, 168. Poultry, dressed : other than	1,005	226	Vegetables.		\$12,084
chickens, geese, and tur-			-		130
keys, lbs.	100	20	1 7)	1737	:48
Wood Products.		\$10,775	string and shell bu.	4112	43
Ashes (sale), bu.	20	3	Beet greens, bu. Beets, table   bu.	2591g	158
(use), hu.	1,494	260	Cabbage, heads	23,511	1,916
Fence rails (use).	250 1,081	20	Carrots, bu.	85	27
Firewood (sale), cords (use), cords	1,683	3,597 4,836	Celery, heads	50 700	64
Lumber (sale), M It.	61	905	Chiccory, 1bs.	40	3
(use), M II.	58 940	741 118	Corn, green bu.	125	103
Posts, fence (sale),	1,228	136	Cucumbers,	78½ 1,100	7
Railroad sleepers,	660	159	Dandelions bu.	1	1
Wanday Coods		\$45	Lettuce, beads	1,870	59
Wooden Goods.	15		Onious, bu. Parsley, bu.	284	215
Axe handles (sale),	15 47	6	Parsnips, bu.	10	8
Baskets (sale),	36	27	Pease, bu.	8 99	100
Whipstocks (use),	5	1	l Peppers bu.	141,	
Other Products.		\$14	Peppers, bu. Potatoes, bu. Pumpkins, lbs.	13,653	7,040
Liniment (use) bot's	2	2	Pumpkins, lbs. Radishes, b'nch's	115,660 375	295 17
Soft soap (use) bbls.	11/3	7	Rhubarb,	1,635	55
Tobacco, lbs.	50	5	Squashes, lbs.	19,795	358
Cereals.		\$11,823	Tomatoes, bu. Turnips, table bu.	243 530	150 390
			Potatoes, bu.   Pumpkins, lbs.   Radishes, b'neh's   Rhubarb, lbs.   Squashes, lbs.   Tomatoes, bu.   Turnips, table bu.   Not classified,	550	1,424
Barley. bu. Buckwheat. bu. Corn, Indian bu. pop bu. Oats, bu.	45 3571/2	37 255	<u> </u>		
Corn, Indian bu.	12,772	7,995	Property.		
pop bu.	166	124	Land. acres	16,605	\$312,521
Oats, bu. Rye, bu.	3,270 2,345%	1,656 1,756	Cultivated:		
	2,010,3		Hay (used for), aeres Principal crops (used for), acres	2,222 1,1381,	76,405 40,572
Fruits, Berries, and Nuts.		\$5,375	Market gardens acres	2114	3,140
Apples, bu.	$27,632\frac{1}{2}$	4,155	Orchards, acres	11313	
Blackberries, qts. Blueberries qts.	691 629	61 62	Seed gardens, acres Other cultivated acres	39412	25 7,015
Butternuts bu.	40	23	Where cultivated	004 2	1,010
Cherries, bu.	512	16	Uncultivated :		22.4
Chestnuts, bu.	840 840	8 8	Permanent pasture, acres Other unimproved, acres	5,938 1,019 <sup>±</sup> ,	68,422 9,140
Crab-apples bu.	65	37	Unimprovable, acres	773	
Cherries.         bu.           Chestnuts.         bu.           Citron.         lbs.           Crab-apples.         bu.           Cranberries.         bbls.           Currants.         qts.           Grapes.         bu.	1712	85			
Currants,	407 60	38 63	Woodland: Over 30 years' growth, . acres	907	36,870
108. )	92	3	Of 30 years or less, acres	3,660	55,889
Huckleberries qts.	1,191	100	Not classified, acres	417	4,965
Meions,	505 104	71 128	Buildings.		\$249,025
Plums, bu.	25	56	TO 111 )	160	152,500
Quinces, bu.	112	2 8	Barns,	187	77,850
Shellbarks, bu.	45 26	43	Carriage-houses,	34	3,995
Pears, bu. Plans, bu. Quinces, bu. Raspherries, qts. Shellbarks, bu. Strawberries, qts. Thimbleberries, qts.	3,135	394	Cider mills,	26	1,600 1,925
Thimbleberries, qts.	87	14	Hen-houses,	7	699
Hay, Straw, and Fodder.		\$44,361	Hog-houses	3	1,100
Hay, clover tons	7012		Ice-houses,	25 39	1,571 1,582
English tons	1,673	28,174	Sheds,	65	3,217
meadow tous	519%	4,286	Shops,	6	1,170
millet tons not classified tons	161 <sub>2</sub> 105	270 1,251	Stables,	1 4	1,50
Straw, tons	23615	2,247			
Fodder, barley tons	1	8	Machines, Implements, etc.		\$26,054
dry tons	544 ½ 364 4	3,146 1,982	Carts, wagons, harnesses, etc.,		16,886
out tons	123 %	1,292	Cultivators,	111 53	425 398
rye tons Beets (for stock), bu.	3872	316	Harrows,	128	695
Turnips (for stock), bu.	350 1,578	175 309	Hay cutters,	65	20.1
	-,5,5		Hay tedders,	10 10	295 95
		\$7,140	Horse powers,	3	150
Meats and Game.					982
Beef, lbs.	34,505	2,018	Horse rakes,	53	
Beef, lbs. Mutton, lbs.	4,371	288	Implements,	-	1,626
Beef, lbs.	34,505 4,871 57,909 70	2,018 288 4,715 7			1,626 453 2,110

# AGRICULTURAL PRODUCTS AND PROPERTY — Continued. COUNTY OF HAMPDEN. TOWN OF PALMER — Concluded.

l'RODUCTS AND PROPERTY.	Quantity	Value	PRODUCTS AND PROPERTY. Quantit	y Value
Machines, Implements, etc. — Con. Plows	246 3	<b>\$1,3</b> \$2 895	Fruit Trees and Vines - Con.   Peach,	1,825
Seed sowers,	12	200 278 \$60,176	Plum,       156         Pomegranate,       1         Quince,       74         Shelibark,       188	412
Domestic Animals, etc. Bees (swarms of), Bulls, Calves,	44 45 172	206 1,669 1,521	Walnut,	
Colts,	24 55	1,885 407	Aggregates.	à161 570
Ducks. Guinea fowls, Heifers. Hens and chickens, Horses, Lambs, Mich cows. Oxen. Pigs. Sheep: other than merino or Saxony, Steers, Turkeys, Other animals,	51 25 176 5,675 211 206 63 612 62 323 176 22 160	26 13 3,202 2,864 2,359 17,919 254 21,113 4,120 925 669 716 282 26	Food products, Greenhouse products, Hothouse and hotbed products, Liquors and beverages, Nursery products, Pouhry products, Wood products, Wooden goods, Other products, Cereals, Fruits, berries, and nuts, Hay, straw, and fodder,	\$161,572 10,842 49,249 1,047 5 877 2,855 7,795 10,775 45 11,823 5,375 44,361 7,140
Fruit Trees and Vines.		\$16,617	Vegetables,	. 12,084
Apple, Apricot, Butternut, Cherry, Clestnut, Crab-apple, Hickory,	9,704 1 177 141 48 49 26	12,312 2 414 152 71 83 60	Buildings,	\$664,696 . 312,824 . 249,025 . 26,054 . 60,176 . 16,617

#### COUNTY OF HAMPDEN. TOWN OF RUSSELL.

Products.			Hothouse and Hothed Products.		\$160
Animal Products.		\$2,521	Cabbage plants,	1,403	119
Calf skins,	14 26	10 3	Tomato plauts,	405	41
Hides,	10 240	33 48	Liquors and Beverages		\$888
Honey, lbs. Manure, cords	503	2,326	Cider (sale), gals.	9,552	588
Pelts	21 60	11	(use), gals. Cider, boiled (use), gals.	5,235 2	283 1
Wool: other than merino			Wine (use), gals.	8	16
or Saxony, lbs.	302	79			
Clothing, Needle-work, etc.		\$116	Nursery Products.		\$2
Clothing (including "work			Trees, fruit	5	2
on''),	-	116			
Dairy Products.		\$10,158	Poultry Products.	•	\$1,670
Butter (sale), lbs.	4,247	1,061	Eggs, doz.	5,184 90	1,108 90
(use), lbs. Milk, gals.	5,755 41,192	1,496 $7,691$	Feathers, lbs.	56	4
		,	Manure, hen and bird . bu. Poultry, dressed : chickens, lbs.	283 2,035	120 340
Food Products.		\$528	Poultry, dressed: turkeys, . lbs.	35	8
Canned fruit (sale), lbs. (use), lbs.	56 1,777	8 324			
Catsup (use), qts.	26 10	6	Wood Products.		
Dried fruit (use), lbs.	6	2 9	Ashes (sale), bu.	65 600	13 130
Maple molasses (sale), gals.	2 21	18	Bark, bu.	44	329
(use), gals. Maple sugar (use) lbs.	145	15	Fence rails (use),	83 2,234	3 4,945
Pickles (sale), bbls.	2 7	10 50	(use), cords	812	1,791
(u-e), bbls. Vinegar (sale), gals.	252	44	Frost blocks (sale), M Lumber (sale), M ft.	50 9016	250 1,006
(use), gals.	273	40	(use), M ft.	3012	340
Greenhouse Products.		\$14	Posts, feuce (sale), Railroad sleepers,	300 5,649	45 2,076
Plants, flowering and other .	_	14	Wood (for pulp), cords	5	25

COUNTY OF HAMPDEN. TOWN OF RUSSELL - Continued.

PROPUCTS AND PROPERTY.	Quantity	Value	PRODUCTS AND PROPERTY.	Quantity	Value
Wooden Goods.		\$49			
Axe handles (sale),	65	21	Tomatoes, bu. Turnips, table	59	810
Hoops (use),	70	21	Turnips, table bu.	2064	6 -
Whipstocks (use),	10 58	5	Not classified,	-	725
011 7 7 1		A01	Property.		
Other Products.  Hops, lbs.	20	\$31 1	Land. acres	9,480%	\$07,529
Hops, lbs. Soft soap (use), bbls.	5	26	Cultivated:		\$ 01,020
Whiplashes (sale),	150	3	Hay (used for , acres	87138	17,483
(use),	24	1	Principal crops (used for), acres Market gardens, acres	1721	2,082 97
Cereals.	1	\$1,023	Orchards, acres	172 : 8 28 %	580
Buckwheat, bu.	78	40	Seed gardens, acres   Other cultivated, acres	3,34	45 145
Corn, Indian bu.	976	615		11.4	140
_ pop bu.	6	11 222	Uncultivated: Permanent pasture, . acres	2,1351	10.502
Oats, bu.	527 172	128	Other unimproved, acres	5141	12,596 1,495
Wheat, bu.	5	7	Other unmaproved, acres Unimprovable acres	555	376
			Mines, quarries, pits, etc., . acres	5%	278
Fruits, Berries, and Nuts.		\$2,224	Woodland:	01177	
Apples, bu.	13,226	1,642	Over 30 years' growth, . acres Of 30 years or less, acres	$\begin{array}{c} 9057_{8} \\ 4,22134 \end{array}$	9,272 21,585
Blackberries, qts.	37	´ 3		,,,,,,,,,,,,,,,,,,,,,,,,,,,,,,,,,,,,,,,	21,550
Blueberries,	1,865 26½	142	Buildings.		\$67,112
Cherries, bu.	4	8	Dwelling-houses,	79	40,803
Chestnuts,	100	7	Barns,	9	18,955 495
Crab-apples, bu.	13	5	Grist and saw mills,	3	2,750
Crab-apples, bu. Currants, qts. Grapes, bu. }	71 51 a	6 57	Outbuildings,	22 43	579
11:3	460	13	Sheds, Shops, Stables, Storchouses,	6	2,550 355
Huckleberries, qis.	1,000	$\frac{1}{185}$	Stables,	3	110
Melons, bu.	1	2	Other buildings,	3 -	125 420
Pears bn.	6915	7.4			
Plums, bu. Quinces, bu.	43	69 6	Machines, Implements, etc.		\$7,349
Strawberries, qts.	25	5	Carts, wagons, harnesses, etc.,	-	5,163
			Cultivators,	14 15	83 45
Hoy, Straw, and Fodder.	• •	\$9,215	Harrows,	Set	190
Hay, clover tous English tous	115 399	5,622	Hay cutters,	13 16	40 296
meadow tolls	155	1,852	Implements,	~	452
not classified, tons	8613	1,003	Mowing machines,	19	605 876
Straw, tons Fodder, barley tons	25 Q	272 15	Other machines,	-	96
corn tous	$20^{1}$	124			
dry tons	16 11	104 114	Domestic Animals, etc.		S]6,206
rye	1,	5	Bees (swarms of),	23 5	126
Turnips (for stock), bu.	270	52	Bulls,	37	56 572
Meats and Game.		47.710	Colts,	6 20	\$85
		\$1,548	Dogs,	30	202 640
Mutton,	5,975 595	351 75	Hens and chickens,	1,261	0.7
Pork,	16,584	930	Hogs,	45 65	4,070
Veal,	1,706	152 40	Milch cows,	106	1,002
			Oxen, Pigs.	41 97	3,0; a 5.2
Vegetables.	1	\$3,333	Pigs, Sheep: other than merino or Sayony.		
Asparagus, b'nch'	8 9	1	Saxony,	10	143
Beans, bu.	59	117	Turkeys.	- S	823
string and shell bu. Beets, table bu.	23 15	26 · 10 ·	Other mimals,	-	86
Cabbage, heads	1,187	Gl	Fruit Trees and Vines.		\$4,499
Carrots, bu.	8 230	4 141	Apple,	3,158	3,657
Cucumbers, bu.	21	18	Butternut,	52	42 27
Onions, bu. Parsnips, bu.	15	8	Cherry,	31 12	13
Pease,	7	7	Peach,	. 81	70
green hu. Potatoes, hu.	3,963	21 1,949	Pear,	236 254	SIS 217
Pumpkins,	15,400	59	Quince,	4.5	41
Rhubarb,	5,070	$\frac{2}{70}$	Shellbark,	14 91	14 120
~ 9 • • • • • • • • • • • • • • • • • •	1 0,010	10	Grape vince,	1 64 1	

#### COUNTY OF HAMPDEN. TOWN OF RUSSELL - Concluded.

PRODUCTS AND PROPERTY.	Quantity	Value	PRODUCTS AND PROPERTY.	Quantity	Value
Aggregates.  Products.		\$44,433	Aggregates - Con.		
Animal products, Clothing, needle-work, etc Dairy products, Food products, Greenhouse products, Ilothouse and hotbed products, Liquors and beverages, Nursery products, Poultry products, Wood products, Wood products, Other products,		$\begin{array}{c} 2,521 \\ 116 \\ 10,158 \\ 528 \end{array}$	Products—Con. Cereals, Fruits, berries, and nuts, Hay, straw, and fodder. Meats and game, Vegetables, Property. Land, Buildings, Machines, implements, etc., Fruit trees and vines,		\$1,023 2,224 9,215 1,548 3,333 \$162,695 67,529 67,112 7,349 16,206 4,499

# COUNTY OF HAMPDEN. TOWN OF SOUTHWICK.

Productes	Desidents			W. 1 D . 1 . 4 . G	1	
Beeswax (sale)	Products.			Wood Products - Con.		
Candeles (use)	Animal Products.	1	\$6,828	Posts, fence (sale),		
Candelos (use)	Beeswax (sale), lbs.			(use),		
Honey	Calf skins,			namond steepers,	0,101	1,501
Money,   10s.   1,114   23   23   226   131   226   135   246	Candles (use), IDS.	25	99	Wooden Goods		\$20
Petts   Wool   Saxony   Ibs   110   10   10   10   10   10   10	Honey lbs.	1.370	207		1	
Petts   Wool   Saxony   Ibs   110   10   10   10   10   10   10	Mauure, cords	1,114	6,269			
Dairy Products	Pelts,			Ox-vokes (use).		
Dairy Products	Wool; other than merino	110	19	(227),	-	
Dairy Products.	or Saxony lbs.	1,167	246	Other Products.		\$11,463
Food Products		1		Hons . ths.	10	9
Food Products	Dairy Products.	1		Seeds, grass bu.	2	5
Food Products				Soft soap (use), bbls.		
Food Products	(use), lbs.			Tobacco, lbs.	128,562	11,409
Camed fruit (use),   lbs.   25   35   35   35   35   35   35   35	MIK, gais.	152,005				444.000
Camed fruit (use),   bs.   7,488   882   Dried fruit (sale)   lbs.   25   3   3   50   1,334   710     Camed fruit (sale)   lbs.   25   3   3   50     Cite (use)   lbs.   50   4   50     Cite (use)   bblis.   31/2   22     Vinegar (sale)   gals.   1,900   249     Cite (sale)   gals.   1,900   249     Cite (sale)   gals.   1,900   249     Cite (sale)   gals.   1,900   249     Cider (sale)   gals.   1,900	Food Products.		\$1,925	Cereals.	į .	
Dried fruit (sale)	Canned fruit (use) lbs.	7,488	669			23
Vinegar (sale)         gals.         816 (use)         112 (use)         Fruits, Berries, and Nuts.         5,643 (sale)         \$4,808           Greenhouse Products.         -         \$1,527 (bit of the products)         Apples, hu. 26,643 (bit of the products)         3,512 (bit of the products)         4,4808           Plauts, flowering and other (use), and Bererages.         -         \$1,527 (bit of the products)         Blackberries, and Nuts.         26,643 (bit of the products)         3,512 (bit of the products)           Cider (sale), gals. (use), gals. (use), gals. (use), gals. (use), gals. (use), gals. (use), gals. (use), gals. (use), gals. (use), gals. (use), gals. (use), bu. (use), gals. (use), bu. (use), gals. (use), bu. (use), gals. (use), bu	Dried fruit (sale) lbs.	25	3	Corn Indian		7 27 1
Vinegar (sale)         gals.         816 (use)         112 (use)         Fruits, Berries, and Nuts.         5,643 (sale)         \$4,808           Greenhouse Products.         -         \$1,527 (bit of the products)         Apples, hu. 26,643 (bit of the products)         3,512 (bit of the products)         4,4808           Plauts, flowering and other (use), and Bererages.         -         \$1,527 (bit of the products)         Blackberries, and Nuts.         26,643 (bit of the products)         3,512 (bit of the products)           Cider (sale), gals. (use), gals. (use), gals. (use), gals. (use), gals. (use), gals. (use), gals. (use), gals. (use), gals. (use), gals. (use), gals. (use), bu. (use), gals. (use), bu. (use), gals. (use), bu. (use), gals. (use), bu	(use), lbs.	50	4	pop bu.		
Vinegar (sale)         gals.         816 (use)         112 (use)         Fruits, Berries, and Nuts.         5,643 (sale)         \$4,808           Greenhouse Products.         -         \$1,527 (bit of the products)         Apples, hu. 26,643 (bit of the products)         3,512 (bit of the products)         4,4808           Plauts, flowering and other (use), and Bererages.         -         \$1,527 (bit of the products)         Blackberries, and Nuts.         26,643 (bit of the products)         3,512 (bit of the products)           Cider (sale), gals. (use), gals. (use), gals. (use), gals. (use), gals. (use), gals. (use), gals. (use), gals. (use), gals. (use), gals. (use), gals. (use), bu. (use), gals. (use), bu. (use), gals. (use), bu. (use), gals. (use), bu	Ice, tous	613	653	Oats, bu.		
Cider   Cide	Vinegar (sale) gals.	816	112	Rye, bu.	2,515	1,823
Prints, Berries, and Mus.   S4,808   Cheshouse Products.   S4,5027   Cheshouse Products.   S1,527   Cheshouse Reveales.   S2,420   Cheshouse, and Bererages.   S2,420   Cheshouse, and Bererages.   S2,420   Cheshouse, and Bererages.   S2,420   Cheshouse, and Sutternuts,	(use), gals.	1,990	249			
Plauts, flowering and other     1,527     Blackberries,   qts.   20   2   2   2   2   2   2   2   2				Fruits, Berries, and Nuts.		
Blueberries,   Cate	Greenhouse Products.				26,643	
Liquors and Berevages.   S2,420   S2,420   Cider (sale), gals.   33,797   15,234   712   Cherries.   bu. 28   69   69   Chestants,   bu. 26   70   70   70   70   70   70   70   7	Plauts, flowering and other .	-	1,527		143	
Cherries   Cherries   Cherries   Cherries   Cherries   Cherries   Chestauts	7		50 100	Butternuts bu.	86	37
(use),		1		Cherries hu	28	69
Nursery Products.	Cider (sale), gals.		1,647	Chestnuts, bu.	26	70
Nursery Products.	Cider boiled (use) gals	10,204	23	Curon, 108.		
Nursery Products.	Wine (use), gals.	47	47	Cranberries, bbls.		6
Trees, fruit			4.410	Currants,	348	23
Poultry Products	•			Grapes, bu.		
Pears   Survey   Pears   Pears   Survey   Pears	Trees, fruit	100	150	Melous		19
Pears   Survey   Pears   Pears   Survey   Pears	Desilton Products		\$1.100	Peaches, bu.	2	1
Feathers	· ·			Pears, bu.	2314	
Manure, hen and bird   bu.   520   219   Raspherries,   qts.   221   21   120   12	Eggs,	14,558		Plums, bu.		
Poultry, dressed : chickens, lbs.   5,249   820   Shelibarks,	Manure, hen and bird . bu.	520		Ruspherries	242	
Poultry, dressed: turkeys, 1 lbs.   35   6	Poultry, dressed : chickens, lbs.	5,249		Shellbarks, bu.		
Wand Products.   \$9,608   Hay, Straw, and Fodder.   \$31,203		75		Strawberries, qts.	5,152	499
Ashes (sale), bu. 50 12 Hay, clover tons 40½ 588 (use), bu. 1,344 275 English tons 1,418½ 21,934 Charcoal (sale) bu. 2,000 300 meadow tons 502 4,426 millet tons 2,44 38	Pountry, dressed: turkeys,. 10s.	29	0			
(usc), bu. 1,344 275 English tons 1,4183, 21,934 Charcoal (sale bu. 2,000 300 meadow tons 502 4,426 millet tons 2,44 38	Wood Products.		\$9,608	Hay, Straw, and Fodder.		\$31,203
(usc), bu. 1,344 275 English tons 1,4184 21,934 (Charcoal (sale) bu. 2,000 300 meadow tons 502 4,426 (English (sale) tons 502 4,426 (Sale) tons 2,44 (Sale) ton	Ashes (sale), , , , bu.	50	12	Hay, clover tons	4012	
	(use), bu.			English tons	1,418%	
Fence rans (sate), $\begin{array}{c ccccccccccccccccccccccccccccccccccc$	Charcoal (sale), bu.	2,000	300	meadow tons	502	
$ \begin{array}{c ccccccccccccccccccccccccccccccccccc$	rence rans (sare),	0.950	87	not classified tons	1513	
$ \begin{array}{c ccccccccccccccccccccccccccccccccccc$	Firewood (sale), cords	955	2,862	Straw, tons	107 %	989
$ \begin{array}{c ccccccccccccccccccccccccccccccccccc$	(use), cords	1,374	2,735	Fodder, corn tous		
$\begin{array}{c ccccccccccccccccccccccccccccccccccc$	Hoop poles (use),		1	dry tons		
(use), M ft.   32   486   Turnips (for stock), bu.   3,205   486	Lumber (sale)		835	rve tons		
	(use), M ft.			Turnips (for stock), bu.		

COUNTY OF HAMPDEN. TOWN OF SOUTHWICK - Concluded.

PRODUCTS AND PROPERTY.	Quantity	Value	PRODUCTS AND PROPERTY.	Quantity	Value
Meats and Game.		\$9,407	Machines, Implements, etc Con.		
Beef, lbs.	24,904	1,509	Horse rakes,	67	\$89:
Mutton, lbs.	786	72	Implements,		989
Pork,	48,023	4,420 45	Mowing machines,	80	2,66 1,096
Tripe, lbs. Veal, lbs.	750 54,677	3,361	Seed sowers,	261 5	1,000
	01,011		Other machines,	-	220
Vegetables.		\$8,012			1 70 404
Beans, bu. Beets, table bu.	2334 17	46 11	Domestic Animals, etc.		\$50,498
Cabbage, heads	1,899	82	Bees (swarms of),	63	27: 510
'arrots, bu.	37.15	19	Bulls,	25 171	1.20
orn, green bu.	361	207	Colts,	30	1,540
Cucumbers, bu.	1,800	10 18	Dogs,	35	160
Horse radish, lbs.	10	1 1	Ducks,	127	60
Onions, bu.	98	102	Heifers,	186	3,04
Oyster plant, bu.	1	1	Hens and chickens,	4,545 178	1,860
Parsnips, bu.	5	5	Hogs,	229	15,34
Peuse, green bu.	85 3	85 4	Lambs,	90	31
Peppers, bu. Potatoes, bu.	14,204	5,529	Milch cows,	587	16,938
Pumpkins, lbs.	10,200	63	Oxen,	65	3,989
Rhubarb, Ibs.	303	8	Pigs,	341	1,149
Squashes, lbs. Tomatoes, bu.	3,060	46	Saxony,	320	1,05
	37 293	32	Steers,	37	1,130
Turnips, table bu. Not elassified,	293	62 1,681	Turkeys,	14	20
not emissined,	-	1,031	Other animals,	-	7:
Property.			Fruit Trees and Vines.		\$13,49
Land. acres	18,24236	\$260,373	Apple,	10,849	10,28
Cultivated:			Apricot,	11 134	79
Hay (used for), acres	2,21334	69,637	Cherry,	138	16
Principal crops (used for), acres	1,418	30,643	Chestnut,	144	11.
Market gardens, acres	53g	125	Crab-apple,	63	68
Orchards, acres	7938 87214	2,478	Hickory,	8	1:
Other cultivated, acres	8/2/4	8,164	Peach,	460	22
Uncultivated:			Plum,	969 452	1,250 61:
Permanent pasture, acres	7,39731	76,241	Quince,	281	20:
Other unimproved, acres	1,027%	9,036	Shellbark,	65	77
Unimprovable, acres	35932	29	Walnut,	14	1.
Woodland:			Grape vines,	300	351
Over 50 years' growth, . acres	57614	12,994			<u> </u>
Of 30 years or less, . acres	3,176	33,761	Aggregates.		1
Not classified, acres	1,117	17,265	Products.		\$134,431
Buildings.		\$183,560	Animal products,		6,829
Dwelling-houses,	187	111,140	Dairy products,		31,638
Barns,	233	48,550	Food products,		1,923
	29 6	2,575 1,300	Greenhouse products,		1,527
		315	Liquors and beverages,		2,42
Jider mills,	7		Nursery products,		150 4,10
Jider mills,	7 3	50			
Jider mills,	3 40	50 <b>1,1</b> 05	Poultry products,		9 608
Jider mills,	3 40 45	50 1,105 1,375	Wood products, Wooden goods,		
Jider mills, Franaries, Jen-houses, ce-houses, Duthnildings, Sheds,	3 40 45 100	50 1,105 1,375 5,270	Wood products,		11,469
ider mills, franaries, len-houses, len-houses, celhouses, buttnildings, heds, lhops, languages, line	3 40 45 100 15	50 1,105 1,375 5,270 3,375	Wood products, Wooden goods, Other products, Cereals,		30 11,460 11,300
ider mills, Iranaries, Ien-houses, ee-houses, outbuildings, Ineds, Ihops, Obacco barns,	3 40 45 100	50 1,105 1,375 5,270 3,375 7,250	Wood products, Weoden goods, Other products, Cereals, Fruits, berries, and nuts,		30 11,469 11,300
ider mills, Iranaries, Ien-houses, ee-houses, outbuildings, Ineds, Ihops, Obacco barns,	3 40 45 100 15 55	50 1,105 1,375 5,270 3,375	Wood products, Wooden goods, Other products, Cereals, Fruits, berries, and nuts, Hay, straw, and fodder,		11,465 11,305 4,805 31,205
Jider mills, Franaries, Jen-houses, ce-houses, juthuildings, sheds, hops, lobacco barns,	3 40 45 100 15 55	50 1,105 1,375 5,270 3,375 7,250	Wood products, Weoden goods, Other products, Cereals, Fruits, berries, and nuts,		31,46: 11,36: 4,80: 31,20: 9,40
Jider mills, Jranaries, Jren-houses, tee-houses, tee-houses, Dutbuildings, Sheds, Sheds, Other buildings, June Mackines, Implements, etc. Tarts, wagons, harnesses, etc.,	3 40 45 100 15 55	\$22,546	Wood products, Wooden goods, Other products, Cereals, Fruits, berries, and nuts, Hay, straw, and fodder, Meats and game,		30 11,469 11,309 4,808 31,200 9,407 8,919
Jider mills, Tranaries, Ien-houses, ce-houses, tuthuidings, Sheds, Shops, Pohacco barns, Other buildings, Machines, Implements, etc. 'arts, wagons, harnesses, etc., 'thivators.	3 40 45 100 15 55	50 1,105 1,375 5,270 3,375 7,250 1,475 \$22,546 14,604 493	Wood products, Wooden goods, Other products, Cereals, Fruits, berries, and nuts, Itay, straw, and fodder, Meats and game, Vegetables,  Property.		9,608 20 11,463 11,300 4,808 31,200 9,407 8,012 \$530,469
Jider mills, Jarmaries, Jen-houses, tec-houses, tec-houses, Dutbuildings, Sheds, Shops, Pobacco barns, Other buildings, Muchines, Implements, etc. Tarts, wagons, harnesses, etc., Telivators, Teled cutters,	3 40 45 100 15 55	50 1,105 1,375 5,270 3,375 7,250 1,475 \$22,546 14,604 493 53	Wood products, Wooden goods, Other products, Cereals, Fruits, berries, and nuts, Hay, straw, and fodder, Meats and game, Vegetables,  Property. Land,		\$530,469
Jider mills, Jarnaries, Jarnaries, Jarnaries, Jarnaries, Juchinoses, Juchindings, Sheds, Shops, Pobacco barns, Other buildings, Muchines, Implements, etc. Parts, wagons, harnesses, etc., Pultivators, Jarrows, Jary cutters, Jary cutters,	3 46 45 100 15 55 - - 111 13 145 84	\$1,105 1,105 5,270 5,270 5,275 7,250 1,475 \$22,546 14,604 493 573 573 290	Wood products, Wooden goods, Other products, Cercals, Fruits, berries, and nuts, Hay, straw, and fodder. Meats and game, Vegetables,  Property. Land, Buildings. Machines, implements, etc.,		\$530,469
Jider mills, Tranaries, Ien-houses, Ce-houses, Outhoridings, Sheds, Shops, Cohacco barns, Other buildings, Auchines, Implements, etc. 'arts, wagons, harnesses, etc., 'thivators, 'eed cutters, Iarrows,	3 40 45 100 15 55 - - 111 13 145	50 1,105 5,270 5,270 5,275 7,250 1,475 \$22,546 14,604 493 53 573	Wood products, Wooden goods, Other products, Cereals, Fruits, berries, and nuts, flay, straw, and fodder, Meats and game, Vegetables,  Property. Land, Buildings.		\$520,469

#### COUNTY OF HAMPDEN. CITY OF SPRINGFIELD.

Products.			Animal Pre	oducts –	- Con.		
Animal Products.  Beeswax (sale), lbs. Calf skins,	· · · · · · · · · · · · · · · · · · ·	\$9,861 126	Candles (sale), (use), Honey, :	: :	. lbs lbs. lbs cords	20 60 675 1,8921 <sub>2</sub>	\$4 10 133 9,586

COUNTY OF HAMPDEN. CITY OF SPRINGFIELD - Continued.

PRODUCTS AND PROPERTY.	Quantity	Value	PRODUCTS AND PROPERTY.	Quantity	Value
Clothing, Needlework, etc.		\$13	Other Products - Con.		
Quilts (sale), pairs	1 12	4 9	Straw mats (sale),	100 1,400	\$100 152
Dairy Products.		\$48,306	Cereals.		\$25,275
Butter (sale), ibs. (use) lbs.	12,757 9,032	3,429 2,550	Barley, bu. Buckwheat, bu. Corn, Indian bu.	10 555	5 376
Cream, gals.	131 230,482	141	Corn, Indian bu.	21.091	16,077
Milk, gals.	200,402	42,186	Oats, bu.	2,252 1,787 7,750	2,280 907
Food Products.		\$1,822	Rye, bu.	7,750	5,630
Canned fruit (use),   lbs.     Catsup (\sale),   qts.     (use),   qts.     (use),   qts.     Dried fruit (use),   lbs.     Cickles (\sale),   bbls.     (use),   bbls.     (use),   gals.     (use),   gals.     (use),   gals.	5,929 75	1,070 19	Fruits, Berries, and Nuts.		\$13,705
(use),	308 280	82 31	Apples, bu Blackberries, qts.	23,270 1,435	5,708 174
ee, tons	117	190		21 24	14
(use), bbls.	8/2	64	Cherries, bu. Cherries, bu. Chestnuts, bu. Citron, lbs. Crab-apples, bu. Cranberries, bbls. Currants, qts. Grapes, bu. Melors	71/2	53 27
(nse), gals.	1,212 1,016	185 179	Citron, lbs. Crab-apples, bu.	2,025 102	11 78
			Cranberries, bbls.	$\frac{2}{1,542}$	12 144
Greenhouse Products.	• •	\$22,558	Grapes, bu. }	208 4,926	212 192
Flowers, leaves, and vines, cut. Plants, flowering and other.	_	10,634 11,919	Melons,	16,770	1,639
, and a second			Plums, bu.	580 601 <u>6</u>	603 124
Hothouse and Hothed Products.		\$1,898	Quinces, bu. Raspherries ats.	9,203	43 1,459
Cabbage plants,	10,000 9,200	100 173	Pears bu. Plums bu. Quinces bu. Raspherries qts. Shelibarks bu. Strawberries, qts.	34,029	3.085
Tomato plants,	20,025	1,625	Thimbleberries, qts.	870	124
Liquors and Beverages.		\$1,992	Hay, Straw, and Fodder.		\$32,682
Cider sale,	17,587 10,887	979 574	Hay, clover tons	7½ 851½	114 15,411
ider, boiled (sale), gals.	12	18	meadow tons	224	2,476
(use), gals. Wine (sale), gals. (use), gals.	37 191	35 222	not classified, tons	43½ 124	$\frac{751}{2,070}$
(use), gals.	122	164	Hay, Straw, and Fodder.  Hay, clover	372½ 4	5,494 25
Nursery Products.		\$1,277	dry tons	28014 401	1,594 2,939
Shrubs,	1,000	20	oat tons	55 2	668 24
Frees, fruit	12,565 6,000	895 360	Straw, tons Fodder, barley tons corn tons dry tons oat tons rye tons Deets (for stock), bu.	1,345 4,515	423 693
Vines,	1,060	62	Turnips (for Brock);		
Poultry Products.		\$14,561	Meats and Game. Beef lbs.	23,320	\$6,929 1,590
Eggs, doz.	39,425	10,944	Mutton, lbs.	70 63,659	4,207
fancy doz. Feathers, Ibs.	25	4	Pork, lbs. Veal, lbs.	13,934	1,126
Feathers, Ibs. Manure, hen and bird . bu. Poultry, dressed : chickens, lbs.	2,796 10,868	1,235 2,235	To get ub lee		\$33,156
Poultry, dressed : geese, . lbs. Poultry, dressed : turkeys, lbs.	10 365	84	Vegetables.	s 11,855	\$35,130 894
Poultry, dressed : other than	000	01	Asparagus, b'nch' Beans, bu. string and shell . bu.	3181 <sub>2</sub> 551	494 648
chickens, geese, and turkeys, lbs.	203	58	Rects table . bit.	7.00	436
			Cabbage, heads Carrots, bu Celery, b'nch' Corn, green bu.	90,959 2,228	3,593 1,096
Wood Products.		\$4,274	Celery, b'nch' Corn, green bu.	24,780 2,097	2,793 1,708
Ashes (use), bu. Firewood sale), cords	834 542	254 1,706	Cucumbers, bu.	405 25,300	393 197
(use), cords Hoop poies (sale),	585 2,000	1,944 20	Dandelions, bu. Lettuce, heads	200 54,165	$\frac{150}{2,208}$
Hop poles (sale),	100	134	Onions, bu.	391	837
(use), M ft.	5	120	Parsnips, bu. Pease, green bu.	383 1,076	$\frac{222}{1,199}$
Posts, fence (sale), (use),	75 550	20 73	Peppers, bu. Potatoes, bu.	210 19,149	9,702
			Pumpkins, lbs. Radishes, b'neh'	50,800	274 10
Other Products.	• •	\$483	Rhubarb, lbs.	8,910	157
Evergreen goods,	-	100	Spinach, bu. Squashes, lbs.	300 149,490	$150 \\ 1,442$
flower lbs. Soft soap (sale), bbls.	22	14 3	Tomatoes, bu. Turnips, table bu.	3,947 2,247	$1,721 \\ 892$
(use), bbls.	53	114	Not classified,	I - I	2,330

COUNTY OF HAMPDEN. CITY OF SPRINGFIELD - Concluded.

PRODUCTS AND PROPERTY.	Quantity	Value	PRODUCTS AND PROPERTY. Quantity	Value
Property.			Printes in Animals, etc Con.	
Lund. acres	10.0063	\$645,125	Ducks	\$3.
Cultivated:	10,200,4	\$040,150	Geese, 12	
	1.0611/	102,718	Guinea fowls,	2. 79
Hay (used for), acres Principal cross (used for), acres	97572	145,547	Holfore 50	1.310
farket gardens acres	1051	15,050	Hens and chickens, 8,267	1,310
Nurseries, acres	16	6,400	Hogs,	0.95
Orchards, acres	15437	10.500	Horses, 261	23,500
Smul cardons notes	5.5	1,040	Milch cows	18,45:
Seed gardens acres Other cultivated acres	894	46,015	Pigeons,	
Jinei eminatedi deret			Pigs,	
Uncultivated:			Pigs,         221           Turkeys,         13           Other animals,         -	- 1
Permanent pasture, acres	$\begin{array}{c} 4.026^{\circ}_{-4} \\ 1.077^{\circ}_{-3} \\ 227^{\circ}_{-4} \end{array}$	166,440	Other animals	47
Other unimproved acres	1.077	26.713		
Other unimproved, acres Unimprovable, acres	2273	2,115	Frei' Trees and Vines	821,080
Mines, quarries, pits, etc., acres	40	1,050		
,,,,,,,			Apple	13,66
Woodland:				91
Over 50 years' growth, . acres	\$4113			25
Of 30 years or less, acres	2,092 %		Cherry,	125
	1		Crab-apple,	12
Buildings.		\$395,061	Hickory,	127
*	184	252,400	Mulberry,	1
Dwelling-houses,	210	110.565	Peach,	44
Barns,	19	1,585	Pear,	3,18
	23	1.5%)	Plum,	40
Granaries,	57	70 ~ 00	Quiuce, 245	41.
Ice-houses,	21	1,465	Shellbark,	71
Outbuildings,	164	5.196	Wallut,	2
Phod.	47	2,645	Grape vines,	
Show.	9	4,845	Grape vines,	13=0
Sheds	16	2,670		
Tobacco barns,	3	550	A managaton	
Other buildings,	_	550	Aggregates.	
other outlangs,			Products.	\$218,78
Muchines, Implements, etc.		\$34,084		
•			Animal products	9,86
Carts, wagons, harnesses, etc.,		20,954	Clothing, medle-work, etc.,	10.00
Cultivators,	161	719	Dairy products,	48,300
Feed cutters,	114	619	Food products,	1,82
Harrows,	148	\$48	Greennouse products	22.55
Hay cutters,	21	84	Greenhouse products, Hothouse and h. thed products, Liquors and beverages,	1.99
Hay tedders,	8	229 369	Liquors and beverages,	1,27
Horse hoes,	31		Nursery products,	14,50
Horse rakes,	41	513 2,993	Poultry products,	4,27
Implements,	3	2,993	Other products	4.27
Manure spreaders,		1,754	Carcole	25,27
Mowing macuines,	52 255	1,359	Cercols,	13.70
Plows,	255	1,559	Fruits, berries, and nuts,	32,68
Reaping machines,	23	276	Vauta and come	6,92
Seed sowers,	20	2,862	Hay, straw, and fodder, Meats and game, Vegetables,	93.15
,				
Domestic Animals, etc.		\$60,044		\$1,159,40
Bees (swarms of),	93	413	Land,	645.12
	11	695	Buildings,	395,06 84,98
Bulls,				
Bulls,	88	724	Machines, implements, etc.,	
	88 8 78	1,240 616	Domestic animals, etc.,	60.04 25,08

#### COUNTY OF HAMPDEN. TOWN OF TOLLAND.

Products.			Dairy Products.	. \$13,650
Animal Products.		\$3,258	Butter (sale), lbs.	11,400 2,544 8,755 1,869
Calf skins,	14 55 359 73	10 6 40 329	(use), lbs. Cheese (sale), lbs. (use), lbs. Milk, gals.	5,358 546 2,155 214 104,156 8,477
Manure, cords Pelts,	1,229 6 8	2,789	Food Products.	\$5,073
Wood: other than merino or Saxony, lbs.	880	69	Canned fruit (sale), lbs. (use), lbs. Catsup (use), qts.	3,229 407 14 5
Clothing, Needle-work, etc.		\$29	Dried fruit (use), lbs. Horse radish, grated (use), bot's	222 17 12 1
Mittens (sale), pairs Shirts (sale), Socks (sale), pairs	9 16 5	9 16 4	Maple molasses 'sale',	2.5 25 277 223 287 204

COUNTY OF HAMPDEN. TOWN OF TOLLAND - Continued.

PRODUCTS AND PROPERTY.	Quantity	Value	Products and Property.	Quantity	Value
Food Products - Con.			Fruits, Berries, and Nuls - Con.		
Maple sugar (sale), lbs. (use), lbs.	44,855 4,675	\$3,668 387	Raspberries, qts. Strawberries, qts.	28 254	\$- 20
Pickles 'nse), bbls. Viuegar (sale), gals.	11/2	17		201	
Viuegar (sale), gals. (use), gals.	221 435	49 67	Hay, Straw, and Fodder. Hay, clover tons	20	\$18,37
Greenhouse Products.		\$16	English tous	1,336	18 13,48
Plants, flowering and other .	-	16	meadow tons millet tons	299 1	2,06
			not classified tone	118 1814	1,75 14
Hothouse and Hothed Products.		\$2 1	Straw, tons Fodder, barley tons corn tons oat tons	9	10
Cabbage plants,	300 12	1	corn tons	$\frac{1834}{24^{1}_{2}}$	15 27
Liquors and Beverages.		\$1,205	rye tons Beets (for stock), bu. Turnips (for stock), bu.	11/2 16	1
Cider (sale) gals.	3,428	201	Turnips (for stock), bu.	869	18
(use), gals. Cider, boiled (sale), gals.	18,147 656	616 328	Meats and Game.		\$3,57
(use), gals. Wine (use), gals.	176	58	Beef, lbs.	23,710	1,56
	1	2	Mutton, lbs.	867 25,301	1,41
Nursery Products.		\$80	Pork, lbs. Veal, lbs. Game, wild lbs.	8,364 60	51 1
Vines,	50	80			
Foultry Products.		\$1,842	Vegetables. Asparagus, b'uch's	25	\$3,39
Eggs,	6,616	1,355 5 2		40%	8
Feathers,	14 319	116	string and shell . bu. Beet greens, bu.	1212	J
l'ouitry, dressed : cinckens, 198.	1 094	265	Beet greens, bu. Beets, table bu. Cabbage beads	38 1,662	11
Poultry, dressed: geese Ibs. Poultry, dressed: turkeys, 4bs.	96 503	19 80	Cabbage, heads Carrots, bu. Corn, green bu. Cucumbers, bu.	103	5
Wood Products.		\$7,706	Cucumbers, bu.	105 23	8
Aabaa (sala) hu	20	3	Lettuce, beads	2,040 35	5
(use), bu.  Bark, cords  Charcoal (sale), bu.  Firewood (sale), cords  (use), cords	939 65	182 328	Onions, bu.	12	1
Charcoal (sale), bu.	1 000	100	Parsnips, bu. Pease, bu.	8 5	
Firewood (sale), cords	1,202 1,202	28 1,942	green bu. Potatoes, bu.	18 4,471	2,25
Lumper (saie), M II.	510 41	4,902 221	Pumpkins, lbs.	169,000 150	32
, , , ,	*1		Rhubarb, lbs. Spinach, bu.	1	
Wooden Goods.	18	\$2\$ 9	Squashes, lbs. Tomatoes, bu.	$\frac{4,005}{14!}$	9
Axe bandles (use),	25	15	Turnips, table bu.	647	20
Ox-hows (use), pairs Whipstocks (use),	22	1 3	Property.		
Other Products.		\$452	Land. acres	17,5581g	\$82,29
TT 11	5	1	Hay (used for), acres	2,51512	
Liniment (sale), bot's	8	1 4	Principal crops (used for), acres	$\frac{47^{1}_{4}}{2}$	60 4
Hops, 108, Liniment (sale), bot's Soft scap (sale), bbls. (use), bbls. Tobacco, lbs.	21	99	Nurseries, acres Orchards, acres Seed gardens, acres Other cultivated, acres	37 8	45 4
Tobacco,	3,000 2	$\frac{345}{2}$	Other cultivated, acres	8614	95
Cereals.		\$1,297	Uncultivated:		
Douber bu	301	284	Permanent pasture, acres	4,9081 <sub>2</sub> 2,463	19,40 5,63
Buckwheat, bu. Corn, Indian bu. pop bu. Oats, bu.	88 1,178	62 663	Other unimproved, acres Unimprovable, acres Mmes, quarries, pits, etc., acres	1,857 40	70 15
pop bu.	23	28		4.0	10
Oats, bu. Rye, bu.	525 23	208 22	Woodland:   Over 30 years' growth, aeres	3,18012	18,37
Fruits, Berries, and Nuts.		\$1,762	Of 30 years or less, acres	2,43312	13,82
	14,354	1,021	Buildings.		\$57,10
Blackberries, qts.	245 3,230	26 139	Dwelling-houses,	80 177	31,02 18,60
Butternuts, bu.	412	2	Carriage-houses,	8	51
Cherries, bu. Crab-apples, bu.	5 14	9	Cider miils,	3	47
Cramberries, bbls.	$74\frac{1}{2}$	339 5	Grist and saw mills,	6 3	2,70
Currants, qts. Grapes, bu.	11	11	Outbuildings,	9	12
Huckleberries, qts. Mclons,	1,432 25	106 2	Sheds,	23 12	$^{97}_{1,20}$
Pears, bu.	107 10	50 11	Sugar-houses,	17 4	65 51
Plums, bu. Quinces, bu.	10	2	Other buildings,		18

COUNTY OF HAMPDEN. TOWN OF TOLLAND — Concluded.

PRODUCTS AND PROPERTY.	Quantity	Value	PRODUCTS AND PROPERTY.	Quantity	Value
Machines, Implements, etc.	1	\$6,921	Fruit Trees and Vines - Con.		
Carts, wagons, harnesses, etc.,	_	4,535	Chestnut,	9.1	874
Jultivators,	19	100	Crab-apple,	18	13
Feed cutters,	ii	42	Hickory,	2	4
larrows,	33	187	Peach.	88	4
lay cutters,	15	47	Peur,	145	210
llorse rakes,	25	458	Plum,	94	96
mulaments	1	\$10	Quince,	46	45
Implements,	20	820	Grape vines,	47	63
lows	76	315			0.
seed sowers.	10	19		!	
Other machines,	-	135	Aggregates.		
Pomestic Animals, etc.	1	\$02,231	Products.		\$61,750
Bulls	25	697	Animal products		3,258
	136	1.003	Animal products,		() ()
lalves,		1,506	Clothing, needle-work, etc.,		
olts,	25 29	1,500	Dairy products,		15,656
pogs			Food products,		5,473
icese,	17	. 19	Greenhouse products,		
leifers,	188	2,571	Hothouse and hothed produces, .		
Iens and chickens	1,757	834	Liquors and beverages,		
logs,	62	803	Nursery products,		80
lorses,	80	6,450	Poultry products,		1,84
ambs,	63	175	Wood products,		7,700
dileh cows,	314	8,506	Wooden goods		28
)xen	90	5,795	Other products,		450
igs	114	277	Cereals,		1,29
Sheep: other than merino or	1		Fruits, berries, and nuts,		1,76:
Saxony,	114	254	Hay, straw, and fodder,		18.079
Steers,	69	2,117	Meats and game,		3,578
Purkeys,	51	G1	Vegetables,		3,393
Other animals,	-	23			
Fruit Trees and Vines.	1	\$0,109	Property.		~181,66
	1		Land,		82,297
Apple,	5,505	2,504	Buildings,		57,100
Apricot,	1	1	Machines, implements, etc.,		6,921
Butternut,	51	20	Domestic animals, etc.,		6) 3 (J41) 5) m 3 m 2
Cherry,	. 16	29	Fruit trees and vines		3,100

# COUNTY OF HAMPDEN. TOWN OF WALES.

Products.			Liquors and Beverages.		\$1,035
Animal Products.		\$2,657	Cider (sale), gals.	12,340	500
Calf skins,	3 17 5 951½ 28	4 3 12 2,502 8	(use), gals. Cider, boiled (use), gals. Wine (use), gals.	10,271 27 10	491 26 25
Wool: other than merino	10	0	Nurnery Products.		\$330
or Saxony, Ibs.	321	<b>6</b> 8	Trees, fruit	350 3	300 30
Dairy Products.		\$3,890			
Butter (sale), lbs.	5,984	1,453	Pouliry Products.		\$1,442
(use), 108, Cheese (sale), 108, (use), 108, (ream, 18, Milk, 2als,	6,909 25 500 280 39,094	1,621 5 50 201 5,530	Eggs, doz. Manure, hen and bird bu. Poultry, dressed: chickens, lbs. Poultry, dressed: geese, lbs. Poultry, dressed: turkeys, lbs.	4,453 86 1,760 20 381	951 84 295 4 119
Food Products.		\$206	Poultry, dressed : other than chickens, geese, and tur-		2.0
Canned fruit (use), lbs. Catsup (use), qts.	44 8	6	keys,	40	6
Dried fruit (sab)         1bs.           Ice         (use)         1bs.           Ice         tons         aple molasses (use)         gals.           Maple sugar (sabe)         fbs.         lbs.	40 05 46 12 20 50 2	2 5 56 15 2 7	Wood Pro lacts   Sur.     Ashes (sale)   bu.     (use)   bu.     Charcoal (sale)   bu.     Eirewood (sale)   cords     (use)   cords	15 75 30.0 462 606	\$3,921 2 15 36 1,424 1,686
Pickles (use),	469 152	72 23	Lumber (sale),	2,221 2,221	30 40 658
Hothouse and Hothed Products.		\$16	Wanden Goods.		\$5
Cabbage plants,	1,300 70	7 9	Axe-handles (use),	11	და 5

COUNTY OF HAMPDEN. TOWN OF WALES - Continued.

PRODUCTS AND PROPERTY.	Quantity	Value	PRODUCTS AND PROPERTY.	Quantity	Value
Other Products.		\$901	Vegetables — Con.		
Evergreen goods,	-	75	Squashes, lbs. Tomatoes, bu.	4,570 34	\$68 35
Roots and herbs, medicinal and aromatic	-	905	Tomatoes, bu. Turnips, table bu.	188	55
Seeds, garden, field, and	15	8			
flower lbs. Soft soap (use), bbls.	13	3	Property.		
Cereals.		\$1,209	Land. acres	7,30914	\$62,416
Sarley, bu.	40	28	Cultivated: Hay (used for), acres	1,027	19,725
Buckwheat, bu.	170 1,994	140 825	Principal crops (used for), acres	20% 54	619 1,258
рор bu.	6	11	Orchards, acres Other cultivated, acres	121).	2,409
Dats, bu bu	262 112	117 85	T 12 4 1		
age, i v i v zas			Uncultivated: Permanent pasture, acres	2,08412	14,169
Fruits, Berries, and Nuts.		\$1,292	Other unimproved, acres Unimprovable,* acres	343' <sub>4</sub> 15' <sub>4</sub>	931
Apples, bu.	8,178 23	977	emmprovable, deres		
Blackberries, qts. Blueberries, qts.	192	16	Woodland:	473	6,670
hestnuts, bu.	100	6	Over 50 years' growth, acres Of 30 years or less, acres	2,26034	16,635
Crab-apples, bu.	1				
Tranberries, bbls. Currants, qts.	8 14 47 25	3 5	Buildings.		\$63,790
irapes, bu. Iuckleberries, qts.	25 728	12 54	Dwelling-houses,	76 82	43,375 18,310
delous,	384	45	Barns,	7	90.
Pears, bu. Plums, bu.	21 31	20 99	Outbuildings,	S 5	143 185
Duinces, bu.	1 15	1 2	Sheds,	12	42). 45).
Kaspberries, qts. Shellbarks, bu.	2	4	Other buildings,	_	400
Strawberries, qts. Thimbleberries, qts.	103 34	32 4	Machines, Implements, etc.		\$6,301
			Carts, wagons, harnesses, etc.,	i -	4,660
Hay, Straw, and Fodder.		\$12,601	Cultivators,	21 8	80 85
Hay, clover tons	1016 55012	150 9,450	Harrows,	27 24	8c 65
English tons meadow tons	185	1,731	Hay cutters,	11	207
millet tous not classified, tous	3 2312	55 284	Implements,	16	933
Straw, tons	131 <sub>4</sub> 181 <sub>2</sub>	151 154	Mowing machines,	59	270
Fodder, corn tous out tons	5234	470	Other machines,	-	15:
Beets (for stock), bu. Turnips (for stock), bu.	150 395	54 102	Domestic trimale etc		\$18,513
Turmps (for stock),			Domestic Animals, etc. Bulls,	5	93
Meats and Game.		\$1,874	Calves,	50 5	349 610
Beef, lbs.	2,792	17 <b>1</b> 126	Colts,	28	25
Mutton, lbs. Pork, lbs.	1,710 19,723	1,275	Ducks,	26 48	693
Veal, lbs.	3,286 200	240 62	Hens and chickens,	1,604 58	760 73
			Horses,	80	6,94
Vegetables.		\$3,341	Lambs,	54 142	15 4,14
Asparagus, b'nch's	5 50	1 104	Milch cows,	38	2,36 28
Beans, bu. string and shell . bu.	6	7	Pigs. Sheep: other than merino or	92	
Beet greens, bu. Beets, table bu.	3 86	2 53	Saxony,	95 20	14 52
Cabbage greens, bu.	1 1	1 196	Steers. Turkeys,	62	9
Cabbage, heads Carrots, bu.	2,075 52	35	Other animals,	-	5
Corn, green bu. Cucumbers, bu.	102	39 84	Emit There and Pince	1	\$2,77
Dandelions, bu.	1	1 2	Fruit Trees and Vines.	4,648	2,46
Horse radish, lbs. Lettuce, heads	20 55	1	Apple	7	3
Onions, bu.	23	23 10	Cherry,	23 13	1
Parsnips, bu. Pease, bu.	512	7	Peach,	15 131	16
green bu.	38	25 1	Pear, Plum,	53	4:
Donnova				12	1
Peppers, bu. Potatoes, bu. Pumpkins, lbs.	4,429 36,900	2,489	Quince,	6	

<sup>\*</sup> Of no marketable value.

COUNTY OF HAMPDEN. TOWN OF WALES - Concluded.

PRODUCTS AND PROPERTY.	Quantity	Value	PRODUCTS AND PROPERTY.	Quanti	ty Value
Aggregates.  Products.		\$39,810	Aggregates - Con.		
Animal products, Dairy products, Food products, Food products, Liquors and beverages, Xursery products, Poultry products, Wood products, Wood products, Other products, Cereals,		2,657	Pruits, berries, and ruis, Hay, straw, and fodder, Meats and game. Vegetables,  Property. Land. Buildings. Machines, implements, etc., Domestic animals, etc., Fruit trees and vines,	· · · · · · · · · · · · · · · · · · ·	\$150,800 \$150,800 62,416 63,700 6,302 18,510

#### COUNTY OF HAMPDEN. TOWN OF WESTFIELD.

Animal Products	Products.			Poultry Products.		\$13,700
Hides   10s	Animal Products.		\$29,000	Eggs, doz.	32,020	8,1.41
Hides   10s	Calf skins	124	144	rancy doz.	59	100
Hides   10s	Candles (sale) lbs.	9	1	Manure hen and hird hu	1.716	\$17
Clothing, Needle-work, etc.   \$75   Ashes (sale),   bu.   2,090   775	(use), lbs.	347	64	Poultry, dressed ; chickens, Ibs.	19,103	3,757
Clothing, Needle-work, etc.   \$75   Ashes (sale),   bu.   2,090   775	Hides,	1.500	907	Poultry, dressed : geese, lbs.	106	21
Clothing, Needle-work, etc.   \$75   Ashes (sale),   bu.   2,090   775	Honey	3 \$671/	93 753	Poultry, dressed: turkeys, lbs.	647	125
Clothing, Needle-work, etc.   \$75   Ashes (sale),   bu.   2,090   775	Pelts.	. 46	29	Poultry. dressed : other than		
Clothing, Needle-work, etc.   \$75   Ashes (sale),   bu.   2,090   775	Wool, merino lbs.	210	52	bers the	200	9
Clothing, Needle-work, etc.   \$75   Ashes (sale),   bu.   2,090   775	Wool, Saxony lbs.	110	32	Keys, 105.	-5	
Clothing, Needle-work, etc.   \$75   Ashes (sale),   bu.   2,090   775	Wool: other than merino	400	100	Wood Dundanta		390 091
Socks (sale)	or Saxony, 108.	400	105		1	
Socks (sale)	Clothing, Needle-work, etc.		\$75	Ashes (sale), lu.	0.00	16
Socks (sale)	Down (sele)	1		Bark (use),	2,090	01.
Pairy Products   States   St	Socks (sale), nairs	75	80	Fence rails (use	1,316	65
Pairy Products   States   St	Stockings (sale) pairs	50	40	Firewood sale eords	2,450	7,884
Butter (sale),   lbs.   76,883   20,917   9,830   (use),   lbs.   36,970   9,830   (use),   lbs.   36,970   9,830   (use),   lbs.   36,970   9,830   (use),   lbs.   27,410					2,485	7,407
Butter (safe)	Pairy Products.		\$113,890	Lumber (sale),	519	3,602
Milk,   Gals   485,500   83,143   Railroad sleepers,   2.410   272   275   2	Butter (sale), lbs.		20,917	Poets fence (sole	1 050	3,2 5
Milk	(use), lbs.		9.830	(use).	2,410	272
Canned fruit (use), lbs.   15,220   2,932   Axe handles (sale),   12   72   73   17   75   17   17   17   17   17   17	Milk, gals.	488,530	83,143	Railroad sleepers,		
Canted truit (use), 10s, 10s, 10s, 10s, 10s, 10s, 10s, 10s				Wooden Co. L.		210
Catsup (use),	Canned fruit (use), lhs.	15,220	2,902	noonen Goods.		
Baskets (use)	Catsup (use), qts.	69	12	Axe handles (sale),	12	7
Pickles (sale), (use), (use), (use), bbls. (use), sorghum molasses (use), gals. Vinegar (sale), gals. Vinegar (sale), gals. (use), gals. (	Dried fruit (use), lbs.	372	39	Postrota (use),	14	5
Pickles (sale), (use), (use), (use), bbls. (use), sorghum molasses (use), gals. Vinegar (sale), gals. Vinegar (sale), gals. (use), gals. (	Horse radish, grated (use), bot's	1.071	9.590	Oz-vokes (use)	1	0
Pickles (sale), (use), (use), (use), bbls. (use), sorghum molasses (use), gals. Vinegar (sale), gals. Vinegar (sale), gals. (use), gals. (	Maple molasses (use)	30	30	(de 57, 1 ,	1	-
Solignmin monasses (use),   gals   3,498   543   Tobacco     10,000   105   140,000   140,000	Maple sugar (use), lbs.	40	4	Other Products		\$18 191
Solignmin monasses (use),   gals   3,498   543   Tobacco     10,000   105   140,000   140,000	Pickles (sale), btls.	5	49	84	1	
Solignmin monasses (use),   gals   3,498   543   Tobacco     10,000   105   140,000   140,000	(use), bbls.	21/4	136	Soft soon (use) bble	101	110
State	Vinegar (sale) gale	3 438	1 20		406.050	47.750
State	(use) gais.	9,917		Whiplashes (sale),	600	300
State		.,	1	(use),	3	5
Plants, dowering and other   -   3,138   Barley,   Buckwheat,   bu.   947   700		Į.				
Hothonse and Hotbed Products.   \$2,690   Buckwheat,   bu.   947   700   2018   18   2018		-		Cereals.		\$31,156
Asparagus plants, 500 3 Oats, bu. 2,009 1,043 Cabbage plants 41,100 707 Rye, bu. 10,175 6,002 Celery plants, 11,900 1,444 Wheat, bu. 85 140 Tomato plants, 100,000 105 Page 100,000 100,000 105 Page 100,000 100,	Plants, nowering and other .	_	5,155	Barley, bu.	114	-)
Asparagus plants, 500 3 Oats, bu. 2,009 1,043 Cabbage plants 41,100 707 Rye, bu. 10,175 6,002 Celery plants, 11,900 1,444 Wheat, bu. 85 140 Tomato plants, 100,000 105 Page 100,000 100,000 105 Page 100,000 100,				Buckwheat, bu.	94712	706
Celery plants, 11,900 1,444 Wheat, 50t. 10,113 6,322 Pepper plants, 1,800 54 100,000 105 Tomato plants, 100,000 105 Pepper plants, 9,635 287 Pepper plants 2	Hothouse and Hothed Products.		\$2,690	Corn, indian bu.	33,139	22,150
Celery plants, 11,900 1,444 Wheat, 50t. 10,113 6,322 Pepper plants, 1,800 54 100,000 105 Tomato plants, 100,000 105 Pepper plants, 9,635 287 Pepper plants 2	Asparagus plants,	500	3	Oats, bu.	2,099	1.043
1,800   1,444   Wheat,   bu.   85   140   Repper plants,   1,800   54   Tobacco plants,   100,000   105   Repper plants,   1,800   105   Repper plants,   1,800   105   Repper plants,   1,800   105   Repper plants,   1,800   105   Repper plants,   1,800   105   Repper plants,   1,800   105   Repper plants,   1,800   1,444   Reper plants,   1,800   Reper p	Cabbage plants	41,100	197	Rye, bu.	10,175	6,992
Tobacco plants,	Celery plants,	1 800	1,444	Wheat, bu.	85	140
Tomato plants,			105			
Liquors and Beverages.	Tomato plants,	9,635	287	Fruits, Rerries, and Vats.		\$19,110
Liquors and Beterages.     \$3,040     Hackberries,     qts.     2,704     281       Cider (sale),     gals.     14,221     948     Blueberries,     qts.     950     90       Gider, boiled (use),     gals.     183     63     Cherries.     bu.     115½     215       Wine (use),     gals.     123     189     Chestnuts,     bu.     125     36       Nursery Products.     S     Crab-apples,     bu.     1543     129       Trees, ornamental     S     8     Currants,     qts.     486     38				Apples bn.	35 000	5.678
$ \begin{array}{c ccccccccccccccccccccccccccccccccccc$			\$3,940	Blackberries, qts.	2,794	281
(use), gals	Cider (sale), gals.	14,221	948	Blueberries, qts.	960	99
Cherry poned (use), gals.       183       Cherries.       184       113 2       219       20 <td< td=""><td>(use), gals.</td><td>43,184</td><td>2,740</td><td>Charries bu.</td><td>1153</td><td>196</td></td<>	(use), gals.	43,184	2,740	Charries bu.	1153	196
Citron,	Wine (use) gals.	183	180	Chestnuts bu.	125	219
$ \begin{array}{c ccccccccccccccccccccccccccccccccccc$	11 Inc (dsc), gais.			Citron,	1,534	28
Trees, ornamental         8         8         Currants, currants,	Xursery Products		\$8	Crab-apples, bu.	154%	129
Trees, ornamental			0	Cranberries, bbls.	15.2	61
· · · · · · · · · · · · · · · · · · ·	rees, ornamental	8	8	Currants, qts.	450	∂8

COUNTY OF HAMPDEN. TOWN OF WESTFIELD - Continued.

PRODUCTS AND PROPERTY.	Quantity	Value	PRODUCTS AND PROPERTY.	Quantity	Value
Fruits, Berries, and Nuts-	Con.		Land - Con.	İ	
Grapes, bi		\$797	Woodland:		
16	s. \ 2,450	124	Over 50 years' growth, . acres	1,486%	\$54,88
Huckleberries, qt	s. 4,022	398	Of 30 years or less, acres	5,438	94,23
Melons, bu	. 16,275	956		1	
Pears, bu		915 196	Buildings.	i	\$536,80
Quinces,		84	Buttatny		\$000,00
Raspberries, qt	s.   2.892	397	Dwelling-houses,	351	348,19
Shellbarks, bi	ı. 73½	140	Barns,	423	129,57
Strawberries, qt	s. 10,716	1,380	Carriage-houses,	35	2,98
		ł	Granaries,	14	9
Hay, Straw, and Fodder	.	\$98,795	Grist and saw mills,	5	3,10
		878	Hen-houses,	3	1:
Hay, clover to English to		56,116	Ice-houses,	39	1,3:
meadow to	ns   8101.	10,965	Ontbuildings,	122	4.15 8.08
millet to	ns 512	72	Shops,	31	3,9
not classified, to	ns   561	10,028	Storehouses,	5	2,03
Straw,		7,621	Tobacco barns,	92	24,10
Fodder, barley to		12 2,523	Other buildings,	-	3,70
dry	ns 1,037	\$,709			
oat to		885	Machines, Implements, etc.	1	\$70,5
rye to	ns 94	78	machines, implements, etc.		£10,0
Beets (for stock), bi	1,380	308	Carts, wagons, harnesses, etc.,	-	51,4
Furnips (for stock), bu	1. 2,973	600	Cultivators,	215	1,5
			Feed cutters,	31	1.0
Meats and Game.		\$20,947	Harrows,	264 159	1,20
		1	Hay cutters,	42	1,09
Beef,	s. 111,703	8,263	Horse hoes,	51	77
Mutton, lb		9,422	Horse powers,	6	20
Tripe,		9,422	Horse rakes,	124	1.8
Veal, 1b		2,819	Implements,		3,9
Game, wild lb		157	Mowing machines,	125 484	3,98
			Reaping machines,	10	7,28
Vegetables.		\$29,756	Seed sowers,	15	13
			Other machines,	-	7.
	nch's 355	84		1	
Beans,		973 254	The set of the imale sto	ì	\$100,49
Beets, table		51	Pomestic Animals, etc.		\$100,40
	eads 28,150	1,086	Bees (swarms of),	53	23
Carrets, bu	1. 554	208	Bulls,	42	1.5
Caulitlower, he		24	Calves,	231	2,46
Celery, b' Corn, green b		244 992	Colts,	101	1,23
Corn, green bu Cucumbers, bu		453	Dogs,	83	1,-
cuedinoers,	100	1	Guinea fowls,	28	1
Dandelions, bt		5	Heifers,	270	6,4
Horse radish, 15		1	Hens and chickens,	8,409	4,2
Lettuce, ho		440	Hogs,	368	4,86
Onions,		135 29	Horses,	471 122	50,20
Parsnips, be Pease, be		61	Milch cows,	915	41,3
green h		316	Oxen	101	8,5
Peppers, bi	1. 16	16	Pigeons,	145	
Potatoes, bi		11,270	Pigs,	481	2,0
Pumpkins,		932	Sheep, merino	18	1 '
Radishes, b'	nch's 30 s. 4,210	117	Sheep: other than merino or Saxony,	107	5
Squashes,	o 61 500	F.O	Steers,	45	1,3
Tomatoes, bu		189	Turkeys,	96	
l'urnips, table bi	1. 2,536 ~	642	Other animals,	-	3-
Not classified,	.   -	10,503		1	
			Fruit Trees and Vines.		\$14,1
Property.				1	1
	eres 27,3664,	\$962,746	Apple,	12,211	28,8
Cultivated:	71,000,7	197	Butternut,	867	1,1:
Hay (used for), ac	res 3,0364	308,815	Cherry,	326	1,3
Principal crops (used for), ac		235,503	Chestnut,	490 136	1,10
Market gardens, ac	res 5	1,000	Crab-apple,	150	-
Orcharois, ac	res   8913	1,010	Hickory,	47	1:
Other cultivated, ac	res 240 %	6,350	Peach,	794	80
			Pear,	1,111	4,1
Uncultivated:			Plum,	455	1,10
Permanent pasture, ac		138,225	Quince,	470	8- 7-
Other unimproved, ac Unimprovable, ac	eres 5,5254 eres 634	85,631 2,074	Shellbark,	188	1 1
	1 to B 1 (0-0-1	1 2.074	Walnut,	1 20	
Mines, quarries, pits, etc., ac	eres 31	4,720	Grape vines,	1,006	3,5

COUNTY OF HAMPDEN. TOWN OF WESTFIELD - Concluded.

PRODUCTS AND PROPERTY.	Quant	tity Value	PRODUCTS AND PROPERTY.	Quantity	Value
Aggregates.			Aggregates - Con.		
Products.		\$446,093	Products - Con.		
Clothing, needle-work, etc.,  Dairy products, Food products, Greenhouse products,		. 113.5(0) - 7.772 - 3,635	Cereals, Fruits, berries, and nuts, Hay, straw, and fodder, Me as and game, Vegetables,		12.44 98.79 20,94
Hothouse and hotbed products, . Liquors and beverages,			Property.		\$1,744,71
Nursery products, Poultry products, Wood products, Wooden goods, Other products.	:	13,100 30,034	Land, Buildings, Machines, implements, etc., Domestic animals, etc., Fruit trees and vines,		70,54

#### COUNTY OF HAMPDEN. TOWN OF WEST SPRINGFIELD.

Products.	!		Poultry Products - Con.		
inal Products.		\$11.836	Poultry, dressed : turkeys, . 1bs.	455	\$51
Calf s' ins	70	32	Poultry, dressed : other than		
Candles (use), lbs.	55	5	chickens, geese, and tur-	1,662	272
Hides	13	47	keys, lbs.	1,002	-1-
Honey, lbs. Manure, cords	250 2,088	11,662			87,478
Wool: other than merino			Ashes (sale), bu.	18	4
or Sazony, lbs.	150	30	(use), bu.	725	201
Dairy Products.		\$58,255	Fence rails (use),	130 909	4,231
Butter (s,de), lbs.	15,184	4,629	Firewood (sale cords (use cords	653	2,274
use), lbs.	7,358	2,121	Lumber (sale) M ft.	31	220
Cream, gals.	149	191	Posts, fence (sale),	1,008	48 189
Milk, gals.	333,927	51,314	Railroad sleepers,	776	301
Food Products.		\$3,680			
Canned fruit (sale), lbs.	200	20	Wooden Goods.	, .	\$104
(use), lbs.	2,606	458	Axe haudles (sale),	100	25
Catsup (use),	16,100	15 1,061	(use),	10 144	3 96
Ice, tons	562	383	Flails (sale)	144	1
Mande mulusses (use)	6	6	Ladders (sale,,	6	9
Maple sugar (use), ios. Pickles saile), bbbs. Sorghum molasses (sale), gals.	20 78	622			
tickies (sale), bbis.	13	51	Other Products.		\$6,973
Sorghum molasses (sale), . gals.	21	10	Hops, lbs.	14	5
(use), gais.	5,998	15 946	Roots and herbs, medicinal	_	10
Vinegar (sale), gals. (use, gals.	377	61	and aromatic	_	10
(* -7,)			flower	175	385
Greenhouse Products.		\$3,080	Soft soap (use), bbls. Tobacco,	57,805	5 6,568
Plants, flowering and other .	-	3,080	1,000,000,	01,300	0,001
			Cereals,		\$14,515
Hotherw and Hothed Products.		\$821	Buckwheat, , , bu.	123	91
Cabbage plants,	97,800	221	Corn, Indian bu.	16,411	11,052
Celety plants,	21,600	369 291	pop bu.	925	0.22
Toma o piants,	10,564	291	Oats, bu.	852 3,185	2,078
Liquors and Beverages.		\$3,593	Wheat, bn.	7	7
Ciuer sale , gals.	44,702	2,692			
us ,	12,077	810	Fr. its, Berries, and Note.		\$8,840
Cider, boiled sale),	53	1 21	Apples, bu.	27,988	5,679
Wine (sale), (use), gals.	55	95	Blackberries, qts.	505	30 10
(use), gals.	84	58	Blueberries, qts.   Butternuts, bu,	100	18
	ì		Cherries, bu.	29	61
Nursery Products.		\$246		250	=1
Shrules,	1,000	100	C tron bs	1/2	59
Trees, fruit	20 501	10 126	Currants, qts.	1,487	139
	001	1-7	Gooseberries, qts.	111	127
Poultry Products.		\$6,737	Grapes, bu. /	1,610	60
Eggs, doz.	22,156	4,136	Melons,	445	45
fancydoz.	155	149	Pears, bu.	666 42	688 75
Feathers,	1,563	682	Plums, bu. Quinces, bu.	42 75	148
Poultry, dressed: chickens, lbs.	8,057	1,445	Raspberries qts.	2,193	231
			•		

# AGRICULTURAL PRODUCTS AND PROPERTY—Continued. COUNTY OF HAMPDEN. TOWN OF WEST SPRINGFIELD—Continued.

PRODUCTS AND PROPERTY.	Quantity	Value	PRODUCTS AND PROPERTY.	Quantity	Value
Fruits, Berries, and Nuts - Con.			Land - Con.		
Shellbarks, bu.	17	\$29	Woodland:		
Strawberries, qts.	11,739	1,381	Over 30 years' growth, acres	1071.4	\$5,460
Hay, Straw, and Fodder.		\$42,811	Of 30 years or less, acres Not classified, acres	2,1511 <sub>2</sub> 26	54,879 1,435
	10	1 ' '	, , , , , ,		1,100
Hay, clover tons English tons	1,895	712 23,936	Buildings.		∆961 60°
meadow tons	36812	5,487	1		\$361,607
millet tons not classified, tons	21¾ 207	3,211	Dwelling houses. Barns,	173 188	237,850 90,950
Straw, tons	1711/2		Carriage-houses,	34	4,125
Fodder, corn tons	32112	1.705	Cider mills,	19	1,450 1,937
dry tons	54834 65	3,289 654	Greenhouses,	13	5,470
rye tons	10	96	Hen-houses,	17	1,587
Beets (for stock), bu.	836	216	Hotbed sashes,	990 29	2,325 790
Cabbage (for stock), tons Turnips (for stock), bu.	5,914	100	Outbuildings,	18	1,519
rumpa (for stock), ou.	0,914	1,012	Sheds,	66	4,633
Meats and Game.		\$5,178	Shops,	3 3	145 600
Beef, lbs.	16,973	1,068	Storehouses,	4	1,810
Pork, lbs.	50,057	3,171	Tobacco barns,	23	5,925
Tripe,	100 10,570	10 929	Other buildings,	-	500
,	10,810		Machines, Implements, etc.		<b>590 990</b>
Vegetables. Asparagus, b'nch'	16 500	\$37,748	Carts, wagons, harnesses, etc.,		\$38,230
Beans, bu.	158	1,323 261	Cultivators,	141	708
string and shell . bu.	5.5612	636	Feed cutters,	94	517
Beet greens, bu. Beets, table bu.	653	148	Harrows,	141 28	965 154
Cabbage, heads	3,123 135,375	1,461 5,645	Hay tedders,	26	599
Carrots, bu.	1,886	996	Horse boes,	24	319
Cauliflower heads	300 700	45 14	Horse powers,	8 64	550 1,030
'elery, b'nch'		880	Implements,	-	2,156
orn, green bu.	2,8561/2		Mowing machines,	64	2,288
'orn salad, qts. Jucumbers, bu.)	100 340	10 433	Plows,	237 5	1,377 290
`	8,700	112	Seed sowers	30	207
Dandelions, bu.	185	205	Threshing machines, Other machines,	3	75
Endive, heads Horse radish, lbs.	100 10,500	370	Other machines,	_	1,595
Kale, bu.	50	20			
Xohl rabi, roots	800	20	Domestic Animals, etc.		\$74,321
Lettuce, heads Inions, bu.		1,189 2,295	Bees (swarms of),	29	138
b'nch's	7,000	105	Bulis,	22 137	1,235 1,622
Dyster plant, b'nch' Parsley, bu.		10 25	Colts,	11	1,125
Parsley, bu. Parsnips, bu.	1,917	1,418	Dogs,	52 108	773 72
Pease, bu.	28	41	Goats,	5	22
green bu. Peppers, bu.	562 471	617 543	Guinea fowls,	42	24
Potatoes, bu.	17,965	9,475	Heifers, Hens and chickens,	123 7,532	$\frac{3,104}{4,562}$
'umpkins, lbs.	131.635	255	Hogs,	294	2,240
tadishes, b'nch' Thubarb, Ibs.	s 2,850 15,194	119 278	Horses,	268	$\frac{30,281}{27,533}$
Spinach, bu.	(09)	608	Milch cows,	628 266	1,008
Squashes, Ibs.	53,200	542 3,254	Sheep: other than merino or		·
l'omatoes, bu. l'urnips, table bu.	3,147 4,260	1,461	Saxony,	13 58	95 100
Watercress, b'nch'	s 300	25	Other animals,	35	357
Not classified,	-	355			
Property.			Fruit Trees and Vines.	$ \cdot $	\$18,839
	0.90017	2610 700	Apple,	10,429	11,310 12
	9,300%	\$640,700	Butternut,	82	158
Cultivated: Iny (used for), acres	1,559%	228,808	Cherry,	141	257
Principal crops (used for), acres	9433	116,588	Chestaut,   Crab-apple,	220 175	483 190
darket gardens, acres	9433 11534	29,954 1,2±0	Hickory,	29	105
Nurseries, acres Drehards, acres	5 854	9,531	Mulberry,	1 1	1
Other cultivated, acres	44012	68,338	Nectarine,	201	137
			Pear,	1,272	3,749
TT		84,334	Plum,	175 559	267 703
Uncultivated:					
Permanent pasture, acres	2,960 % 882		Shellbark,	28	92
	2,960% 882 6434 11	38,773 935 465			

# AGRICULTURAL PRODUCTS AND PROPERTY—Continued. COUNTY OF HAMPDEN. TOWN OF WEST SPRINGFIELD—Concluded.

PRODUCTS AND PROPERTY.	Quantity	Value	PRODUCTS AND PROPERTY. Quantity Value
Aggregates.			Aggregates - Con.
Products.		\$211,925	Products - Con.
Animal products, Dairy products, Food products, Greenhouse products. Hothouse and hothed products. Liquors and beverages,	: :	11,826 58,255 3,680 3,080 821 3,593 246	Fruits, berrics, and nuts,   \$8.84     Hay, straw, and fodder,   42,1     Meats and game,   5,17     Vegetables,   27,73     Property.   \$1,130,60
Nirsery products, Poultry products, Wood products, Wooden goods, Other products, Cereals,	: :	6,737 7,478 134 6,973 14,515	Land,       640.76         Buildings,       361.6         Machines, implements, etc.,       38,2         Domestic animals, etc.,       74.3         Fruit trees and vines,       18,8

#### COUNTY OF HAMPDEN. TOWN OF WILBRAHAM.

		Poultry Products - Con.			Products.
\$3 44	14 224	Poultry, dressed: geese, . lbs.	\$8,897		Animal Products.
14	224	Poultry, dressed: turkeys, lbs. Poultry, dressed: other than	36	32	Calf skins
		chickens, geese, and tur-	8 178	77	Candles (use), lbs.
40	260	keys, lbs.	58	56 361	Hides,
0= =00		W 1 D 1 (	8,546	2,124	Manure, cords
\$7,700		Wood Products.	9	29 40	Pelts,
5 42 <b>7</b>	32 1,705	Ashes (sale), bu.	9	40	Wool; other than merino
167	2,493	(use), bn. Fence rails (use),	53	260	or Saxony, lbs.
1,851	552	Firewood (sale), cords	depo 191		
3,338 72	1,323 1,200	(use), cords Hop poles (sale),	\$38,131		Dairy Products.
689	4215	Hop poles (sale),	9,372 3,473	35,541 13,418	Butter (sale), lbs. (use), lbs.
969	70	(use), M ft.	18	180	Cheese (sale),
34 103	300 1,031	Posts, fence (sale),	25	250	(use), lbs.
45	150	(use), Railroad sleepers,	1,124 24,119	2,156 202,381	Cream, gals.
		, , , , , , , , , , , , , , , , , , , ,		202,801	aina, gais.
\$3		Wooden Goods.	\$2,217		Food Products.
1	4	Axe handles (sale),	578	4,976	Canned fruit (use), lbs.
2	♦ 10	(tise),	7 9	33 90	Catsup (use), qts. Dried fruit (sale), lbs.
\$82		Other Products.	19	205	(use), lbs.
			1	4	Horse radish, grated (use), bot's
3 36	23 144	Hops, bs. Liniment (sale), bot's Seeds, garden, field, and	823 27	780 27	Ice, tons Maple molasses (nse), gals.
	ļ ,	Seeds, garden, field, and	10	100	Maple sugar (use),
4	214	flower lbs.	15	51/3	Pickles (sale), bbls.
$\frac{15}{24}$	8 6	grass bu. Soft soap (use), bbls.	102 10	19 16	(use), bbls. Sorghum molasses (use), . gals.
41	"	Bott soap (use),	200	1,276	Vinegar (sale), gals.
\$13,430		Cereals.	416	2,601	(use), gals.
452	674	Bnckwheat, bu.	\$13		Greenhouse Products.
8,735 34	14,160 3415	Corn, Indian bu.	13		
1,318	3,123	Oats, bu.	13	-	Plants, flowering and other .
2,758	3,908	Kye, bu.	\$12		Hothouse and Hothed Products.
103	132	Wheat, bu.	9	4,000	
	i		3	100	Cabbage plants,
\$7,405	·   ·	Fruits, Berries, and Nuts.			•
6,113	32,458	Δpples, bu.	\$2,229		Liquors and Beverages.
11 18	196 320	Blackberries, qts.	783	10,643	Cider (sale), gals.
47	134	Blueberries, qts. Butternuts, bu.	1,234	23,619	(use , gals. Cider, boiled (sale), gals.
32	28	Cherries, bu.	102	145	(use) gals.
9	3 20	Chestnuts, bu.	100	80	Wine (sale), gals. (use), gals.
62	101	Citron, bu.	7	5	(use), gais.
72	933	Cranberries, bbls.	\$27		Nursery Products.
28 135	404 155½	Currants, qts.	24	24	Trees, fruit
12	160	Grapes, bu.	3	3	ornamental
48	572	Huckleberries, qts.	\$6,599		Poultry Products.
12 265	90 295	Melons, bu.	1	77.074	· ·
113	73		4,323	17,654 45	Eggs, doz. Feathers, lbs.
78 176	30	Quinces,	591	1,640	Manure, hen and bird . bn.
	102	Shellbarks, bn.	1,594	8,195	Poultry, dressed : chickens, lbs.

COUNTY OF HAMPDEN. TOWN OF WILBRAHAM - Concluded.

PRODUCTS AND PROPERTY.	Quantity	Value	PRODUCTS AND PROPERTY.	Quantity	Value
Fruits, Berries, and Nuts - Con.			Machines, Implements, etc.	·	\$31,690
Strawberries, qts.	1,467	\$160	Carts, wagons, harnesses, etc.,	-	21,638
Thimbleberries, qts.	128	13	Cultivators,	113 86	418 431
Hay, Straw, and Fodder.		\$39,605	Harrows,	137	863
Hay, clover tons	916	134	Hay cutters,	15 17	64 328
English tons meadow tons	1,590% 347	27,064 3,442	Hay tedders,	22	323 279
millet tons	2	34	Horse powers,	3 62	375
not classified, tons Straw, tons	61%	899	Horse rakes,	-	933 2,215
Straw, tons Fodder, barley tons	241	$\frac{2,840}{18}$	Mowing machines,	73	2,135
corn tons	265	1,390	Plows,	257 4	1,155 140
dry tons	31414 61	2,369 801	Seed sowers,	6	43
rye tons	1	13	Other machines,	-	673
Beets (for stock), bu. Turnips (for stock), bu.	482 3,159	105 496	Domestic Animals, etc.		\$52,775
	3,200		Bees (swarms of),	64	285
Meats and Game.		\$7,353	Bulls,	21	575
Beef, lbs.	36,500	2,206	Calves,	213 36	1,579 $1,150$
Pork, lbs. Veal, lbs.	50,055 20,832	3,128 2,019	Dogs,	40	347
•	20,002		Guinea fowls,	16 150	3,028
Vegetables.		\$10,115	Hens and chickens,	5,215	2,659
Asparagus, b'nch's Beans, bu.	100 7712	10 141	Horses,	205 226	2,598 18,435
string and shell . bu.	78	82	Lambs,	53	238
Beets, table bu. Cabbage, heads	189½ 3,537	59 164	Milch cows,	514	18,265
Carrots, bu.	167	60	Oxen,	48 153	2,050 513
Celery, b'neh's	36 154	125	Pigs,		1
Corn, green bu. Cucumbers, bu.	107	83	Saxony,	61 14	419 420
Dandelions, bu.	5	3	Turkeys,	38	86
Lettuce, heads Onions, bu.	400 140	13 120	Other animals,	-	122
Parsnips, bu.	14	10	Fruit Trees and Vines.		\$38,832
Pease, bu.	25 57	31 47	Apple,	11,142	31,656
Peppers, bu.	2	3	Butternut,	271	535
Potatoes, bn. Pumpkins, Ibs.	17,088 47,600	8,262 174	Cherry,	198 182	$\frac{413}{282}$
Radishes b'nch's	25	2	Crab-apple,	96	200
Rhubarb,	450 14,720	15 298	Hickory,	40	39
201111110000, 1	871/2	76	Mulberry,	5 573	471
l'urnips, table bu. Not classified,	482	165 170	Pear,	722 433	1,949
Not chasined,	_	110	Quince,	265	690 417
Property.			Shellbark,	413	1,220 232
	10.01017	*0F= F00	Walnut,	34 334	723
Land. acres Cultivated:		\$375,790	-	<u> </u>	
Hay (used for), acres	1,970%	121,827			
Principal crops (used for), acres Market gardens, acres	1,453 5 6 1 6	53,761 306	Aggregates.		
Orchards, aeres	618 7614	3,787	Products.		\$143,818
Other cultivated, acres	2,577.4	43,968	Animal products,		8,897
Uncultivated:			Dairy products,		38,131
Permanent pasture, acres Other unimproved, acres	3,61834 1691 <sub>2</sub>	75,080 2,248	Food products,		2,217 13
Jnimprovable, acres	71)2	190	Hothouse and hothed products, .	: :	12
Woodland:			Liquors and beverages,		2,229 27
Over 30 years' growth, . acres	7311/2	25,750	Nursery products,	: :	6,599
Of 30 years or less, acres	2,671/2	48,873	Wood products,		7,700
Buildings.		\$240,577	Wooden goods, Other products,		82
Owelling-houses,	173	153,320	Cereals,		13,430
Barns,	198	70,379	Fruits, berries, and nuts,		7,405 39,605
arriage houses,	26 5	2,605 575	Meats and game,		7,353
Granaries,	12	575	Vegetables,		10,115
Hen-houses,	8	405	Property.		\$739,664
Hog-houses,	5 18	$\frac{700}{2,637}$	Land,		375,790
	14	745	Buildings		240,577
	0.0				
Outbuildings,	30 18	1,450 1,270	Machines, implements, etc., Domestic animals, etc.,		31,690 52,775 38,832

COUNTY OF HAMPSHIRE. TOWN OF AMHERST.

Asher (sale)	PRODUCTS AND PROPERTY.	Quantity	Value	PRODUCTS AND PROPERTY.	Quantity	Value
Ashec (sale)	Products.	1		Wood Produc's.	1	\$16,964
Call fakins,   1bs   1do   2do   1do   2do   1do   2do   1do   2do   1do   2do   1do   2do   1do   2do   1do   2do   1do   2do   1do   2do   2do   1do   2do			\$30,502	Ashes (sale), hn.		4
Candles (nec.   lbs.	Calf skins,					900
Manner,   Manner,   Corolls   Asia   Society   Corolls   Color				(use),	1,175	69
Manure   Cords   4,510   Cords   Cor	Honey, lbs.	140	27			3,189 5,581
No.   Cross   Conting			30,261	Lumber (sale), M ft.	370	4,073
Orsarony	Wool: other than merino					788 75
Coloring Nordice-work, etc.	or Saxony, Ibs.	873	168	(1180),		$\frac{87}{2,242}$
Ont   Ont	Clothing, Needle-work, etc.		\$15	ratifoad sieepers,	1,555	•,~··
Clothing (including "work on")	Boots (including "work	١.	5	Wooden Goods.		\$578
Mark (sale)	Clothing (including "work	*		Axe handles (use),		1
Shirts (sale), pairs   4   2   2   1   1   1   1   1   1   1   1	on"),					5 1
Dairy Products.   St44,407   Ox-bowa (usc)   pairs   Start (usc)	Shirts (sale),	4	2	Brooms (sale)	3,417	551
Dairy Products	Suspenders (sale), pairs	2	1	(use),		1 8
Butter (sale)	Dairy Products.	١	\$144,407	Ox-yokes (sale),	2	6
(use),   lbs,   20,059   7,629   10,602		1	12,737	(use),	3	5
Cream	(use), lbs.		7,629	Other Duc Luctu		\$9,781
Top	Cream, gals.	40,263	19,602		600	35
Camed Fruit (use)	Milk, gals.	512,069	104,420	Hops,		1
Catsup (sale)	Food Products.		\$3,400	Seeds, garden, field, and	40	14
Catsup (sale), qts. 128    35    100    (use), qts. 128    25    100    (use), qts. 128    25    100    (use), lbs. 427    57    100    (use), lbs. 427    57    100    (use), bot's    20    12    (use), lbs. 427    57    100    (use), bot's    20    12    (use), lbs. 427    57    (use), lbs. 427    405    (use), lbs. 570    76    (10		4.161	1 1	grass bu.	1	1
Dried fruit (sale),   108.   125   55   57   108.   (use),   108.   129   120   13   140.	Catsup (sale), qts.	100	35			9,700
(use), bot's 1200 133				1000000,	1	
Company   Comp	(use), lbs.	427	57	Cereals.	1	\$20,706
Ce,   tons   1,146   1,538   Maple molasses (use)   gals   19   17   Maple sugar (sale)   10s   405   61   10s	(use), bot's			Barley, bu.		21
Maple sugar (sale),   1bs.   405   01   766   01   0ats,   1bs.   10.				Buckwheat, bu.	343	240 19,040
Cate   Cate	Maple sugar (sale), lbs.	405	61	pop bu.	82	7.7
Vinegar (sale)		570		Oats, bu.		2,190 2,050
Carenhouse Products   Carenhouse Products	(use), bbls.	4	18			79
State						
Flowers, leaves, and vines, cut   -   200   Plants, flowering and other   -   512   Blackberries,   qts.   539   Hothouse and Hotbed Products	(,,	-,,,,,,		Fruits, Berries, and Nuts.		\$20,275
Plants, flowering and other   -   200   Blueberries,   qts.   114   13/2   14/2   15/2   15/2   Butternuts,   bu.   13/2   13/2   15/2   Butternuts,   bu.   13/2   13/2   13/2   Cherries,   bu.   0   9   Chestauts,   bu.   0   9   Chestauts,   bu.   0   9   Chestauts,   bu.   0   9   Chestauts,   bu.   0   9   Chestauts,   bu.   0   9   Chestauts,   bu.   0   9   Chestauts,   bu.   11/2   Cherries,   bu.   11/2   Cherries,   bu.   11/2   Cherries,   bu.   11/2   Chestauts,   bu.   11/2   Chestauts,   bu.   11/2   Chestauts,   bu.   11/2   Chestauts,   bu.   11/2   Chestauts,   bu.   11/2   Chestauts,   chestauts,   bu.   11/2   Chestauts,   chestauts,   bu.   11/2   Chestauts,   chestauts,   bu.   11/2   Chestauts,   ches	Greenhouse Products.		\$712		72,336	20.488
Hath, notering and other		-			114	49 10
Cabbage plants,	Flants, nowering and other :	_	312	Butternuts, bu.		19 25
Tomato plants,   25,000   525   Crab-apples,   bit.   115   Cramberries,   bits.   495   Cramberries,   bits.   5   Cramberries,   bits.   495   Cramberries,   bits.   5   Cramberries,   bits.   5   Cramberries,   bits.   495   Cramberries,   bits.   5   Cramberries,   bits.   495   Cramberries,   bits.   5   Cramberries,   bits.   495   Cramberries,   bits.   5   Cramberries,   bits.   495   Cramberries,   bits.   5   Cramberries,   bits.   5   Cramberries,   bits.   495   Cramberries,   bits.   5   Cramberries,   bits.   495   Cramberries,   bits.   5   Cramberries,   bits.   495   Cramberries,   bits.   5   Cramberries,   bits.   495   Cramberries,   bits.   5   Cramberries,   bits.   495   Cramberries,   bits.   4   5   Cramberries,   bits.   4   5   Cramberries,   bits.   5   Cramberries,   bits.   4   5   Cramberries,   bits.   4   5   Cramberries,   bits.   4   5   Cramberries,   bits.   4   5   Cramberries,   bits.   4   5   Cramberries,   bits.   4   5   Cramberries,   bits.   4   5   Cramberries,   bits.   4   5   Cramberries,   bits.   4   5   Cramberries,   bits.   4   5   Cramberries,   bits.   4   5   Cramberries,   bits.   4   5   Cramberries,   bits.   5   Cramberries,   bits.   5   Cramberries,   b	Hothouse and Hothed Products.		\$1,178		2	6
Cramberries   Cramberries   Cramberries   Cramberries   Currants						3 45
Liquors and Beverages.         \$2,613         Gooseberries, draps, (use), gals, gals, (use), gals, gals, (use), gals, gals, (use), gals, (use), gals, (use), gals, (use), gals, (use), gals, (use), gals, (use), ga	Tomato plants,	28,900	525	Cramberries, bbls.	54	51
Cider (sale), (use),	Liquors and Beverages.		\$2,613			52 1
(use), gals, 15 17 18 193 193 193 193 193 193 193 193 193 193			946	Grapes, bu. /	108	109
Melons   207   Pears   108		38,765			122	430 13
Comparison of the content of the c	(use), gals.	338	204	Melons,		20 557
Nursery Products   Strawberries	Wine (sale), gals.	21		Plums, bu.	132 \	214
Shrubs,	(300), · · · · gain.	1 -3				203 243
Trees, fruit. 10,250 1,150 1,001 53	Nursery Products.		\$1,291	Shellbarks, bu.	301	60
ornamental         1,001         53         Hay, Strave, and Fodder.         \$90           Vines,         .         \$10,666         Hay, elover         .         .         \$10,666           Eggs,         .         .         .         \$10,666         Linglish         .<				Strawberries, qts.	7,310	689
$ \begin{array}{c ccccccccccccccccccccccccccccccccccc$	ornamental		53	How Strang and Endless		\$94,103
$ \begin{array}{c ccccccccccccccccccccccccccccccccccc$			38		1	1,865
$ \begin{array}{c ccccccccccccccccccccccccccccccccccc$	Poultry Products		\$10,666	English tons	4,457	72,597
fancy   doz.   18   15   not classified,   tons   468   68   68   69   69   69   69   69	Eggs, doz.		, ,			<b>3,</b> 795 236
Manure, hen and bird   bu.   2,297   797   Fodder, barley   tons   2½	fancy doz.	18	15	not classified, tons	468	6,600
Poultry, dressed : chickens, lbs. $10,712$ $1,811$ corn tons dry tons dry tons $390^{\circ}_{\circ}$ $5$ Poultry, dressed : geese, . lbs. $25$ $5$ dry tons $390^{\circ}_{\circ}$ $10,712$					217	2,130 37
	Poultry, dressed : chickens, lbs.	10,712	1,811	corn tons	3901,	2,089
	Poultry, dressed: geese, . Ibs. Poultry, dressed: turkeys, . Ibs.	424	105	oat tons	132 12	1,557 1,831
Poultry dressed other than rye tons 10	Poultry dressed other than			rye tons	10	105 483
chickens, geese, and tur- keys, lbs. 289 46   Beets (for stock), bn. 1,978 Turnips (for stock), bu. 1,991		289	46			378

COUNTY OF HAMPSHIRE. TOWN OF AMHERST—Concluded.

PRODUCTS AND PROPERTY.	Quantity	Value	PRODUCTS AND PROPERTY.	Quantity	Value
Meats and Game.		\$18,044	Machines, Implements, etc Con.		
Beef, lbs.	90,934	6,306	Feed cutters,	125	\$560
Mutton, lbs.	1,130 150,765	87 8,353	Harrows,	$\frac{280}{39}$	1,669
Veal, lbs.	53,615	3,298	Hay tedders,	58	1,328
			Horse hoes,	$\frac{20}{149}$	249 2,361
Vegetables.	ļ	\$19,585	Implements,	149	2,561
	2,572	195	Mowing machines,	161	4,782
Asparagus, b'nch's Beaus, bu.	2111/2	408	Plows,	382 16	2,060 202
string and shell . bu.	49	42 2	Other machines,	-	1,234
Beet greens, bu. Beets, table bu.	6 152½	77			
Cabbage, heads	11,731	594	Domestic Animals, etc.		\$120,312
Carrots, bu.	1,120	429			
'auliflower, heads Celery, b'nch's	40 2,600	220	Bees (swarms of),	$\frac{39}{47}$	138 1,334
Corn, green bu.	287	210	Calves,	343	3,172
Cucumbers, bu. }	851/2		Colts,	27	1,630
Dandelions, bu.	955 75	11 50	Dogs,	$\frac{79}{36}$	947 19
Lettuce, heads	1,850	88	Heifers,	313	5,997
mions, hu.	3,539	2,779	Hens and chickens,	9,413	6,685
Pease, bu.	96 120	49 117	Hogs,	$\frac{548}{392}$	5,728 39,215
green hu	519	401	Lambs,	51	276
Peppers, bu.	6	7	Milch cows,	1,269	47,492
Potatoes, bu. Pumpkins, lbs.	20,111 76,163	9,986 282	Oxen,	$\frac{66}{32}$	4,550 11
Rhubarb, lbs.	1,628	117	Pigs,	731	1,922
Rhubarb, lbs. Equashes, lbs. Comatoes, bu.	33,135	425	Sheep: other than merino or	100	5=0
Fomatoes, bu. Furnips, table bu. Sot classified.	168 528	118 115	Saxony,	$\frac{160}{21}$	579 520
Vot elassified,	-	2,778	Turkeys,	58	91
			Other animals,	-	6
Property.			Fruit Trees and Vines.		\$39,650
Land. acres	16.865%	\$698,909	Apple,	16,618	31,001
Cultivated:	,,	, 500,000	Butternut,	29	59
	4,53234	339,334	Cherry,	109 108	178 433
Iay (used for), acres 'rincipal crops (used for), acres	1,6415	106,246	Crab-apple,	42	145
Market gardens, acres	$\frac{13^{1}_{2}}{4^{1}_{2}}$	1,990 500	Hickory,	. 77	233
rchards, acres	7214	5,151	Peach,	$\frac{1,977}{1,085}$	1,018 2,618
Seed gardens acres	1,2	150	Plum,	476	673
ther cultivated, acres	294	15,710	Quince,	568	617
			Shellbark,	88 120	86 423
Uncultivated:			Walnut,	2,615	2,166
Permanent pasture, acres	6,93334 643%	148,166	1		
Other unimproved, acres Unimprovable, acres	5814	7,860 370			
lines, quarries, pits, etc., . acres	141/2	495	Aggregates.		
					<b>\$100.000</b>
Woodland:	7.04457	47.004	Products.		\$400,820
Over 30 years' growth, acres Of 30 years or less, acres	1,344% 1,311½	41,804 31,043	Animal products,		30,502 15
staryears of loss, v tuoles	1,011/2	01,010	Dairy products,		144,407
70 . 21.72			Food products, Greenhouse products, Hothouse and bothed products		3,400
Buildings.		\$564,203	Hothouse and hothed products,		712 1.178
Owelling-houses,	324	373,230		: :	2,613
	359	151,383	Liquors and beverages,		1,291
	49 5	5,090 620	Poultry products,		10,666 16,964
Carriage-houses,		5,225 5,250	Wooden goods,	: :	578
Carriage-houses,	62		Other products		9.781
Carriage-houses, Tider mills, Franaries, Freenhouses.	3	5,250			23,706
Carriage-houses, Tider mills, Franaries, Freenhouses.	$\frac{3}{36}$	1,465	Cereals,		
Arriage-houses, 'ider mills, kranaries, kreenhouses, ce-houses, utbuildings, heds,	3	5,250 1,465 4,272 4,608	Fruits, berries, and nuts,		23,275 94,103
Arriage-houses,  "ider mills,	3 36 55 83 15	1,465 4,272 4,608 1,650	Fruits, berries, and nuts,		94,103 18,044
Carriage houses,  Carriage houses,  Crechouses,  Ce-houses,  Outbuildings,  Sheds,  Stables,  Stables,	3 36 55 83 15	1,465 4,272 4,608 1,650 1,750	Fruits, berries, and nuts,	: :	94,103
arriage-houses,  'der mills,	3 36 55 83 15	1,465 4,272 4,608 1,650 1,750 680 6,155	Fruits, berries, and nuts,	: :	94,103 18,044
larriage-houses, lider mills, rranaries, rreenhouses, ce-houses, dutbuildings, heds, hops, tables, torchouses, lobacco barns,	3 36 55 83 15 5	1,465 4,272 4,608 1,650 1,750 680	Fruits, berries, and nuts,	: :	94,103 18,044
Arriage-houses,  Fider mills,  Franaries,  Frechouses,  Ce-houses,  Outbuildings,  theds,  thops,  Stables,  Ctorchouses,  Cobacco barns,	3 36 55 83 15 5 5	1,465 4,272 4,608 1,650 1,750 680 6,155	Fruits, berries, and nuts, Hay, straw, and fodder, Meats and game, Vegetables,  Property.  Land,	: :	94,103 18,044 19,585 \$1,463,505 698,909
Carriage houses, Cider mills, Franaries, Frechouses, Cechouses, Outbuildings, Sheds, Shops, Stables, Storchouses, Cobacco barns,	3 36 55 83 15 5 5	1,465 4,272 4,608 1,650 1,750 680 6,155	Fruits, berries, and nuts, Hay, straw, and fodder, Meats and game, Vegetables,  Property.  Land, Buildings.	: :	94,103 18,044 19,585 \$1,463,505 698,909 564,203
Franaries,	3 36 55 83 15 5 5 37	1,465 4,272 4,608 1,650 1,750 680 6,155 2,825	Fruits, berries, and nuts, Hay, straw, and fodder, Meats and game, Vegetables,  Property.  Land,	: :	94,103 18,044 19,585 \$1,463,505 698,909

COUNTY OF HAMPSHIRE. TOWN OF BELCHERTOWN.

PRODUCTS AND PROPERTY.	Quantity	Value	PRODUCTS AND PROPERTY.	Quantity	Volue
Products.			Wood Products.		\$84,585
Animal Products.		\$19,481	Ashes (sale), bu.	281	63
Beeswax (sale), lbs.	15	5	Bean poles (sale), bu.	4,882	1,000
Calf skins,	5 30	27 22	(use),	163	- 13
Candles (sale), lbs.	6 240	1 36	Fence rails (use),	550 8,915	45 12,260
Hides,	5	14	(use), cords Hoop poles (sale),	8,351 4,050	11,865
Honey, lbs. Manure, cords	979 4,852%	206 17,883	Lumber (sale), M ft.	500	5,335
Pelts,	85 50	11	Posts, fence (sale),	640 2,594	(n) 321
Wool: other than merino			Railroad sleepers,	12,131	8,948
or Saxony, 1bs.	4,577	1,832	Wooden Goods.		\$45
Clothing, Needle-work, etc.		\$106	Axe handles (sale),	43 13	11
Hats (including "work on"), . Mats (sale),	1,510	98	Brooms (use),	12	2 3
Shirts (sale),	29 3	29 1	Hoops (sale),	30 1,570	18
Socks (sale), pairs	, ,		Hoops, nail keg (sale),	1,500	8
Dairy Products.		\$79,978	Other Products.		\$6 <b>7</b> 3
Butter (sale), lbs. (use), lbs.	96,035 58,949	25,068 9,792	Evergreen goods,	39	31 8
Cheese (sale), lbs. (use), lbs.	2,652 2,048	262 223	Hops, bot's	5	4
Cream,	5,780	3,012	Roots and herbs, medicinal	_	5
Milk, gals.	407,917	41,621	and aromatic	366	509
Food Products.		\$6,105	grass lm.	3	3
Canned fruit (sale), lbs. (use), lbs.	160 13,404	19 1,730	Soft soap (use), bbls. Tobacco, Ibs.	16 55	77
Catsup (sale), qts.	5 290	1 105	Cerculs.		\$22,220
(use), qts. Dried fruit (sale), lbs.	110	10	Barley, bu.	114	86
(use), lbs. Horse radish, grated (sale), bot's	3,413	305 1,250	Buckwheat, bu Corn, Indian bu.	863 24,791	683 16,497
(usc), bot's	1,309	7 1,724	pop bu.	7.5	99
Maple molasses (sale), . gals.	46	46	Oats, bu.	5,654 3,261	2,423 2,418
(use), eals. Maple sugar (use), lbs.	125 108	122 25	Wheat, bu.	7	9
Pickles (sale), bbls. (use), bbls.	5 s . 7	35 65	Fruits, Berries, and Nuts.		\$18,905
Vinegar (sale), gals.	2,141	264	Apples, bu.	88,004 12	15,948 26
(use), gals.	2,395	397	Barberries, bu. Blackberries, qts.	1,470	125
Greenhouse Products.		\$205	Blueberries, qts. Butternuts, bu.	2,722 831g	243 44
Flowers, leaves, and vines, cut.	_	20	Cherries, bu.	42 7	83 18
Plants, flowering and other .	_	175	Chestnuts, bu.	1,345	27
Hothouse and Hothed Products.		\$90	Crab-apples, bu. Cranberries, bbls.	280	150 76
Cabbage plants,	17,500 25	40 3	Currants, qts. Grapes, bu.)	450 819	53 392
Tomato plants,	1,160	47	lbs.	103	6
Liquors and Beverages.		\$5,930	Huckleberries, qts. Mangoes, bu.	4,158	337 4
Cider (sale), gals.	54,182	2,822	Melons, bu.	2,647	241
(1180),	48,575	1,908	Pears, bu.	450	357
Cider, boiled (sale), gals. (use), gals.	589	290	Plums, bu. Quinces, bn.	93 22	178 53
Wine (sale), gals. (use), gals.	475 119	605 137	Raspberries,	673 43	67 87
			Strawberries, qts.	3,303	420
Nursery Products.		\$19	Thimbleberries, qts.	140	13
Trees, fruit	67	17 2	Hay, Straw, and Fodder,		\$82,403
Doubley Descripto		\$10.110	Hay, clover tons English tons	3,570	1,366 56,875
Poultry Products. Eggs, doz.	41,439	\$16,113 9,606	meadow tons	85512	7.219
fancy doz.	199	200	not classified, tons	25212	3,6:1
Feathers,	\$15 8,509	76 1,797	Straw, tons Fodder, barley tons	269 61 <sub>4</sub>	3,3 i3 100
Poultry, dressed ; chickens, lbs. Poultry, dressed ; geese, lbs.	17,061	3,507 19	corn tons	276 ° 591	2,002 4,528
Poultry, dressed turkeys, . 1bs.	5,342	854	oat tons	153	2,515
Poultry, dressed : other than chickens, geese, and tur-			rye tone Beets (for stock), bu.	121g 373	141
keys, lbs.	331	54	Turnips (for stock), bn.	2,985	590

# AGRICULTURAL PRODUCTS AND PROPERTY—Continued. COUNTY OF HAMPSHIRE. TOWN OF BELCHERTOWN—Concluded.

PRODUCTS AND PROPERT	TY.	Quantity	Value	PRODUCTS AND PROPERTY.	Quantity	Value
Meats and Game.			\$19,424	Machines, Implements, etc. — Con.		
	lbs.	67,961	5,177	Hay tedders,	22	<b>\$</b> 565
	Dis.	$\frac{467}{151,250}$	9,319	Horse rakes,	39 136	$\frac{296}{2,007}$
Pork,	lbs.	55,719	4,882	Implements,	-	3,792
Game, wild	lbs.	14	3	Manure spreaders,	3	255
Vegetables.			\$24,389	Plows,	161 520	4,844 2,270
•	b'nch's	184	20	Seed sowers,	8	49
	bu.	295	559	Other machines,	-	610
string and shell .	bu.	10612	131	Domestic Animals, etc.		\$116,960
Beet greens,	bu. bu.	7 158	6 123	Bees (swarms of),	48	226
Cabbage,	heads	37,127	2,083	Bulls,	60	1,686
Jarrots,	bu.	226	127	Calves,	361	3,085
Cauliflower,	heads b'nch's	154 400	20 49	Colts,	74 140	4,370 1,12
Corn, green	bu.	536	490	Ducks	134	8-
Cucumbers,	bu. }	154	150	Geese, Goats, Guinea fowls,	42 3	67 13
Dandelions,	bu.	1,725 21	15 34	Guinea fowls.	18	16
Horse radish,	lbs.	6,062	256	Heifers,	311	6,055
Lettuce,	heads	319	19	Hens and chickens,	11,787 498	6,236 5,73
Onions,	bu.	428 110	353 62	Horses,	425	35,794
Pease,	bu.	25	33	Lambs,	33	143
green	bu.	208	218	Milch cows,	1,413	41,20:
	bս. bս.	28,029	13,909	Oxen,	75 194	5,546 2-
Pumpkins,	lbs.	357,140	1,378	Pigs,	617	1,969
	b'nch's	36	112	Sheep: other than merino or	174	775
	lbs.	3,931 34,523	113 616	Saxony,	71	1,73
	bu.	157	532	Turkeys,	366	1,02
Turnips, table	bu.	643	394 2,899	Other animals,	-	હ
Not classified,	•	_	ر ورزورند	Fruit Trees and Vines.		\$67,95
Property.		i			26,219	53,80
	acres	29 109 22	\$512,280	Apple,	20,219	1.
Cultivated:	acres			Butternut,	302	509
	acres	4,75814	155,071	Cherry,	575 345	1,143 853
Principal crops (used for), Market gardens,		2,1444	58,586 200	Crab-apple,	210	42
	acres	107.12	1,325	Hickory,	223 3	1,27
Orchards,	acres	59 101;	2,044 405	Mulberry,	2,296	2,40
Seed gardens, Other cultivated,	acres	87112		Pear.	1,551	3,11
Othor externated,			,	Peach,	365	61
Uncultivated: Permanent pasture,	acres	10,56734	121,788	Quince,	337 42	50 9.
	acres	2,20958	14,795	Walnut,	192	93
Unimprovable,	acres	5563g	1,866	Grape vines,	1,522	2,22
Mines, quarries, pits, etc.,	acres	23635	2,133		<u> </u>	1
Woodland:		1 (2)	49,990	,		
Over 50 years' growth, Of 50 years or less,	acres	1,474 6,01834		Aggregates.		
			1 '			\$330,68
From seeds or transplanted			100	Products.		giochi jo
From seeds or transplanted seedlings,		2	100			1
			100 \$550,821	Animal products,	: :	19,48 13
seedlings,				Animal products,	: :	19,48 13 79,97
Buildings.  Dwelling-houses, Barns,		364 401	\$550,821 326,450 175,714	Animal products,		19,48 13 79,97 6,10
Buildings.  Dwelling-honses, Barns, Carriage-houses,		364 401 86	\$550,321 326,450 175,714 9,705	Animal products, Clothing, needle-work, etc., Dairy products, Food products, Greenhouse products, Hothouse and hothed products,	· · · · · · · · · · · · · · · · · · ·	19,48 13 79,97 6,10 20
Buildings.  Dwelling-houses, Barns, Carriage-houses, Cider mills,		364 401	\$550,821 326,450 175,714	Animal products, Clothing, needle-work, etc., Dairy products, Food products, Greenhouse products, Hothouse and hothed products,		19,48 13 79,97 6,10 20 9 5,93
Buildings.  Dwelling-houses, Barns, Carriage-houses, Cider mills, Gramarics, Greenhouses,		364 401 86 4 79 4	\$550,021 326,450 175,714 9,705 975 5,860 480	Animal products, Clothing, needle-work, etc., Dairy products, Food products, Greenhouse products, Hothouse and hothed products, Liquors and beverages, Nursery products,		19,48 13 79,97 6,10 20 9 5,93 1
seedlings,  Duildings.  Dwelling-houses, Barns, Carriage-houses, Cider mills, Granaries, Greenhouses, Hen-houses,		364 401 86 4 79 4 25	\$550,021 326,450 175,714 9,705 975 5,860 480 1,703	Animal products, Clothing, needle-work, etc., Dairy products, Food products, Greenhouse products, Hothouse and hothed products, Liquors and beverages, Nursery products, Poultry products, Wood products,		19,48 79,97 6,10 20 9 5,93 1 16,11 84,53
seedlings.  Buildings.  Dwelling-houses, Barns, Carriage-houses, Cider mills, Granaries, Granaries, Greenhouses, Hen-houses,		364 401 86 4 70 4 25 53 43	\$550,021 326,450 175,714 9,705 975 5,860 480 1,703 2,200 2,900	Animal products, Clothing, needle-work, etc., Dairy products, Food products, Greenhouse products, Hothouse and hothed products, Liquors and beverages, Nursery products, Poultry products, Wood products, Wooden goods,		19,48 13 79,97 6,10 20 9 5,93 16,11 34,53
seedlings.  Buildings.  Dwelling-honses, Barns, Carriage-houses, Cider mills, Gramaries, Gramaries, Greenhouses, Hen-houses, Hec-houses, Notbuildings, Sheds,		364 401 86 4 79 4 25 53 43 206	\$550,021 326,450 175,714 9,705 975 5,860 480 1,700 2,200 2,900 15,465	Animal products, Clothing, needle-work, etc., Dairy products, Food products, Greenhouse products, Hothouse and hothed products, Liquors and beverages, Nursery products, Poultry products, Wood products, Wooden goods, Other products,		19,48 13 79,97 6,10 20 9 5,93 1 16,11 84,53 4 67 22,23
seedlings,  Buildings.  Dwelling-houses, Barns, Carriage-houses, Cider mills, Granaries, Greenhouses, Hen-houses, Lee-houses, Outhuildings, Sheds, Sheds,		364 401 86 4 70 4 25 53 43 206 30	\$550,021 326,450 175,714 9,705 975 5,860 480 1,703 2,200 2,900 15,465 4,985	Animal products, Clothing, needle-work, etc., Dairy products, Food products, Greenhouse products, Hothouse and hothed products, Liquors and beverages, Nursery products, Ponitry products, Wood products, Wooden goods, Other products, Cereals, Fruits, berries, and nuts,	· · · · · · · · · · · · · · · · · · ·	19,48 79,97 6,10 9 5,93 1,16,11 84,53 4 6 6 22,22 18,93
seedlings.  Buildings.  Dwelling-houses, Barns, Carriage-houses, Cider nills, Gramaries, Grenentoses, Hen-houses, Hen-houses, Ice-houses, Sheds, Sheds,		364 401 866 4 70 4 255 533 43 206 39 5	\$550,021 326,450 175,714 9,705 975 5,860 4,80 1,703 2,200 2,900 15,465 4,985 900 280	Animal products, Clothing, needle-work, etc., Dairy products, Food products, Greenhouse products, Hothouse and hotbed products, Liquors and beverages, Nursery products, Poultry products, Wood products, Wooden goods, Other products, Cercals, Fruits, berries, and nuts, Hay, straw, and fodder,	· · · · · · · · · · · · · · · · · · ·	19,48 13 79,97 6,10 20 9 5,93 1 16,11 34,53 4 67 22,23 18,93 82,40
seedlings,  Buildings.  Dwelling-houses, Barns, Carriage-houses, Cider mills, Granaries, Greenhouses, Hen-houses, Hen-houses, Stables, Stables, Storehouses, Tobacco barns,		364 401 86 4 79 4 25 53 43 206 39 5	\$550,921  326,450 175,714 9,705 975 5,860 1,733 2,200 2,900 15,465 4,985 900 280 2750	Animal products, Clothing, needle-work, etc., Dairy products, Food products, Greenhouse products, Hothouse and hothed products, Liquors and beverages, Nursery products, Ponitry products, Wood products, Wooden goods, Other products, Cereals, Fruits, berries, and nuts,	· · · · · · · · · · · · · · · · · · ·	19,48 19,79,97 6,10 9 5,90 1 16,11 34,53 4 67 22,25 18,93 82,46 19,15
seedlings.  Buildings.  Dwelling-houses, Barns, Carriage-houses, Cider mills, Granaries, Greenhouses, Hen-houses, Hen-houses, Outbuildings, Sheds, Sheds, Stables, Stables, Storchouses, Tobacco barns, Other buildings,	acres	364 401 866 4 70 4 255 533 43 206 39 5	\$550,021 326,450 175,714 9,705 975 5,800 480 2,909 15,405 4,985 900 280 280 750 1,825	Animal products, Clothing, needle-work, etc., Dairy products, Food products, Greenhouse products, Hothouse and hothed products, Liquors and beverages, Nursery products, Pontry products, Wood products, Wooden goods, Other products, Cercals, Fruits, berries, and nuts, Hay, straw, and fodder, Meats and game, Vegetables,	· · · · · · · · · · · · · · · · · · ·	19,48 13 79,97 6,110 20 9 5,93 1 16,11 34,55 4 67 22,22 18,33 82,40 10,12 24,38
seedlings.  Buildings.  Dwelling-houses, Barns. Carriage-houses, Cider mills, Granaries, Greenhouses, Hen-houses, Hen-houses, Sheds. Sheds. Sheds. Stables, Stables, Storchouses, Tobacco barns, Other buildings, Machines, Implements	acres	364 401 86 4 79 4 25 53 43 206 39 5	\$550,321 326,450 175,714 9,705 9,705 5,800 480 1,703 2,200 2,900 15,405 4,985 900 280 750 1,825 \$58,925	Animal products, Clothing, needle-work, etc., Dairy products, Food products, Greenhouse products, Hothouse and hothed products, Liquors and beverages, Nursery products, Pontry products, Wood products, Wooden goods, Other products, Fuits, berries, and nuts, Hay, straw, and fodder, Meats and game, Vegetables,  Property.	· · · · · · · · · · · · · · · · · · ·	19,48 13 79,97 6,10 20 9 5,933 11,111 34,535 4 07 22,22 18,939 82,40 19,12 24,38
seedlings,  Buildings.  Dwelling-houses, Barns, Carriage-houses, Cider mills, Gramaries, Greenhouses, Hen-houses, Hen-houses, Hen-houses, Sheds, Shols, Stables, Storchouses, Tobacco barus, Other buildings,  Matchines, Implements Carts, wagons, harnesses,	acres	364 4011 86 479 425 53 433 206 39 5	\$550,021 326,450 175,714 9,705 5,800 480 1,703 2,200 15,465 4,985 900 280 7,825 \$58,925	Animal products, Clothing, needle-work, etc., Dairy products, Food products, Greenhouse products, Hothouse and hothed products, Liquors and beverages, Nursery products, Poultry products, Wood products, Wooden goods, Other products, Fruits, berries, and nuts, Hay, straw, and fodder, Meats and game, Vegetables,  Property. Land,	· · · · · · · · · · · · · · · · · · ·	10,48 13 79,97 6,10 20 9 5,93 1 16,11 34,53 4 67 22,23 18,93 82,40 19,12 24,38 \$1,306,44 512,28
Buildings.  Dwelling-honses, Barns, Carriage-houses, Cider mills, Granaries, Greenhouses, Hen-houses, Hen-houses, Ontbuildings, Sheds, Shops, Stables, Storchouses, Tobacco barns, Other buildings,  Machines, Implements	acres	364 401 86 4 70 4 25 53 43 206 30 5 5	\$550,321 326,450 175,714 9,705 9,705 5,800 480 1,703 2,200 2,900 15,405 4,985 900 280 750 1,825 \$58,925	Animal products, Clothing, needle-work, etc., Dairy products, Food products, Greenhouse products, Hothouse and hothed products, Liquors and beverages, Nursery products, Poultry products, Wood products, Wooder goods, Other products, Fruits, berries, and nuts, Hay, straw, and fodder, Meats and game, Vegetables,  Property. Land, Buildings, Machines, implements, etc.,		10,48 13 79,97 6,10 20 9 5,93 1 16,11 84,53 4 67 22,23 18,93 82,40 19,12 24,38 \$1,306,44 512,28 559,32 58,93
Buildings.  Buildings.  Dwelling-houses, Barns, Carriage-houses, Cider mills, Granaries, Granaries, Greethouses, Hen-houses, Hen-houses, Hen-houses, Sheds, Shops, Shobs, Stables, Storchouses, Tobacco barns, Other buildings,  Machines, Implements Carts, wagons, harnesses, Cultivators,	acres	364 401 86 4 70 4 25 53 43 206 5 5 5 3	\$550,021 326,450 175,714 9,765 975 5,800 4,800 1,703 2,200 15,405 4,985 980 280 0 1,825 4,985 1,625 4,045 1,625 4,045 1,625 4,045 1,625 4,045 1,625	Animal products, Clothing, needle-work, etc., Dairy products, Food products, Greenhouse products, Hothouse and hothed products, Liquors and beverages, Nursery products, Pontry products, Wood products, Wooden goods, Other products, Fuits, berries, and nuts, Hay, straw, and fodder, Meats and game, Vegetables,  Property.  Land, Buildings,		19,48 134 79,977 6,10. 200 99 5,939 11,16,111 34,53 4 4 67,93 18,93 82,40 19,12 24,58 \$1,306,44 512,28 550,32 85,93 67,93 67,93

COUNTY OF HAMPSHIRE. TOWN OF CHESTERFIELD.

PRODUCTS AND PROPERTY.	Quantity	Value	PRODUCTS AND PROPERTY.	Quantity	Value
Products.			Cereals.		\$3,162
Animal Products.		\$7,646	Barley, bu.	98	90
Calf skins,	5	5	Buckwheat, bu.	214	199
Candles (sale),	25	3	Corn, Indian hm.	5,248	2,511
(use), Ibs.	417	65	Oats, bu.	1,600	70 494
Hides,	27	91	Rye, bu.	75	55
Manure, cords	1,868	7,269 8	Wheat, bu.	5	7
Wool: other than merino	1.5				
or Saxony, lbs.	890	205	Fruits, Berries, and Nats.		\$4,882
	1	A07 100	Apples, bu.	21,231	3,941
Dairy Products.		\$27,193	Blackberries,	849	77
Butter (sale), lbs.	32,878	8,341	Blueberries, bu.	2,479	152
(use), lbs. Cheese (sale), lbs.	13,137	3,321	Cherries, bu.	5	11
Cheese (sale), lbs. (use), lbs.	325 475	49 55	Il Citron	80	1
Cream, gals.	1,309	1,186	Crab-apples, bu.	20	26
Milk, gals.	115,060	14,238	Crab-apples,         bu.           Cramberries,         blbs.           Currants,         qts.           Grapes,         bu.	5 40	39 4
			Currants, qts. Grapes, bu. /	31	38
Food Products.		\$8,668	ll ibs. \	125	8
Canned fruit (use), lbs.	3,324	613	Huckleberries, qts.	70	5
Catsup (use),	95	20 22	Peaches, bu.	2	2
Dried fruit (use),	302 180	22 259	Pears, bu. Plums, bu.	65 11 g	29 15
Maple molasses (sale). gals.	2,970	2,480	Quinces, bu.	13	28
(use). gals.	563	581	Strawberries, qts.	30	4
Maple sugar (sale), lbs.	31,393	3,127	# St. 18.11		
(use), lbs. Pickles (use), bbls.	10,830	1,074 125	Hay, Straw, and Fodder.		\$24,833
Vinegar (sale), gals.	998	183	Hay, clover tons	9	85
(use), gals.	1,656	226	English tons	1,432	16,079
	1		meadow tons	1861a 141 <sub>9</sub>	1,918 158
Greenhouse Products.		\$55	not classified, tons	620	4,764
Flowers, leaves, and vines, cut .	- 1	10	Straw, tons	52	252
Plants, flowering and other .	- 1	45	Fodder, barley tons	1	10
			eorn tons	601 <sub>2</sub> 42	479 252
Hothouse and Hotbed Products.		\$2	oat tons	58	502
Tomato plants,	48	2	rye tons	9.3	182
			Beets (for stock), hu.	15	3
Liquors and Beverages.		\$1,083	Turnips (for stock), hu.	185	29
Cider (sale), gals.	8,374	461	Meats and Game.		\$5,189
(use), gals.	11,598	441			
Cider, boiled (sale), gals.	27	34	Beef, lbs.	29,236 100	1,880
(use), . gals.	000	145	Doub Box	50,132	2,900
Wine (use), gals.	2	2	Tripe, lbs.	12	1
Nursery Products.		\$37	Vear, 108.	6,330	372
Trees, ornamental	37	37	Game, wild Ibs.	260	26
Trees, ornamentar	01		Vegetables.	l	\$5,557
Poultry Products.		\$2,750			
Eggs, doz.	8,800	2,815	Asparagus, b'nch's Beaus, bu.	40 72	144
fancy doz.	150	60	string and shell . bu.	9	20
Feathers, lbs.	25	10	Beets, table bu.	85	18
Manure, hen and bird . bu.	173	98 221	Cabbage, heads	392	18
Poultry, dressed: chickens, lbs. Poultry, dressed: turkeys, lbs.	1,662 241	43	Carrots, bu. Corn, green bu.	22 18	9
- carry, are mear carrie yes, i mar	- 4.4	717	Corn, green   Du.	16	13
Wood Products.		\$10,928	Dandelions, bu.	12	2
Ashes (sale), bu.	23	7	Lettuce, heads	45	4
(use), bu.	1,430	348	Onions, bn.	261,	23
Bark, cords	6013	204	Parsnips, bu. Pease, green bu.	- 61 <sub>2</sub>	11
Fence rails (use),	25 363	$\frac{2}{1,131}$	Potatoes, bu.	7,317	3,551
Firewood (sale), cords (use), cords	1.380	3,735	Pumpkins, lbs.	162,500	345
Lumber (sale), M ft.	620	7,140	Rhubarb, lbs.	20	2
(1180), M ft.	143	1,345	Squashes, bs. Tomatoes, bu.	8,775	174
Posts, fence (use),	64	6	Tomatoes, bu. Turnips, table bu.	43 \$50	87 121
Wooden Goods.		\$507	Not classified,		1,015
					,
Axe handles (sale),	73 6	20	Dnononte		
Hoops (sale),	24,000	500	Property.		
Oz-bows (sale), pairs	4	4	Land. acres	16,1847	\$146,386
Ox-yokes (sale),	9	9	Cultivated:	,,8	,
(ине),	1	2	Hay (used for), acres	2,562%	46,140
Other Products.		<b>\$1</b> S0	Principal crops (used for), acres	01917	6,555
OTHER A POURCEO.	1		Market gardens, acres	1,	3
Hone II -					
Hops, lbs. Soft soap (use), bbls.	5 54½	177	Orchards, acres Other cultivated, acres	48 4934	\$74 2,100

COUNTY OF HAMPSHIRE. TOWN OF CHESTERFIELD - Concluded.

PRODUCTS AND PROPERTY.	Quantity	Value	PRODUCTS AND PROPERTY.	Quantity	Value
Land - Con.			Domestic Animals, etc. — Con.		
Uncultivated:			Lambs,	82	\$308
Permanent pasture, acres	6 50537	\$44,882	Much cows,	332	11.303
Other unimproved, acres	800 3	5,678	Oxen,	71	$\frac{17,505}{4,725}$
Unimprovable, acres	3401		Pigs,	163	660
mimprovatore,	040-2	0.20	Sheep: other than merino or	105	000
Woodland:			Saxony,	134	454
Over 50 years' growth, . acres	2,9883/	25,223	Steers	131	3,353
Of 3) years or less, acres	2,372	13,910	Turkeys	47	7.8
From seeds or transplanted	2,012.1	10,010	Turkeys,	1 1	146
seedlings, acres	13	200	State damais,		190
securings,	10		Fruit Trees and Vines.		\$10,010
D . 11 11		5.700.000		1	
Buildings.		\$122,662	Apple,	11,008	9,001
Owelling-houses,	123	63,960	Butternut,	61	76
Barns,	142	42,385	Cherry,	27	51
Carriage-houses,	16	1,755	Chestnut,	9	9
Grist and saw mills,	6	5,4:00	Crab-apple,	44	8-
ce-houses,	8	220	Peach,	127	80
Outbuildings,	11	1,090	Pear,	185	347
Sheds,	35	1.925	Plum,	65	7-
Shops,	9	1,710	Quince,	65	50
Storehouses,	3	4/10	Grape viues,	127	149
Sugar-houses,	72	3,052		<u> </u>	!
Other buildings,	-	765	A		
	1		Aggregates.		
Luchines, Implements, etc.		1 839 504	_		
Muchines, Implements, etc.		\$39,504	Products.		\$105,502
Carts, wagons, harnesses, etc.,	_	23,484			
Carts, wagons, harnesses, etc.,	71	23,484 833	Animal products,		7,640
Carts, wagons, harnesses, etc., Cultivators, Feed cutters,	71 11	23,484 833 71	Animal products,		7,646 27,193
Carts, wagons, harnesses, etc., Cultivators, . Feed cutters, . Harrows, .	71 11 111	23,484 833 71 943	Animal products,		7,646 27,193 8,668
Carts, wagons, harnesses, etc., Cultivators, Ged cutters, Larrows, Hay cutters,	71 11 111 27	23,484 833 71 943 93	Animal products, Dairy products, Food products, Greenhouse products, Hothouse and hotbed products,		7,646 27,193 8,669
Carts, wagons, harnesses, etc., Enlivators, . Feed cutters, larrows, Hay cutters, Llay tedders,	71 11 111 27 7	23,484 833 71 943 93	Animal products, Dairy products, Food products, Greenhouse products, Hothouse and hotbed products, Liquors and beverages,		7,646 27,193 8,669
Carts, wagons, harnesses, etc., Cultivators, Ced cutters, larrows, lay cutters, lay tedders, lay tedders, lorse powers,	71 11 111 27 7 3	23,484 823 71 943 92 204 110	Animal products, Dairy products, Food products, Greenhouse products, Hothouse and hotbed products, Liquors and beverages, Nursery products,		7,646 27,190 8,669 53 1,083
Carts, wagons, harnesses, etc., Inflivators, Ceed entities, Introws, Introws, Iay cutters, Iay tedders, Iorse powers, Iorse pakes,	71 11 111 27 7 3 66	23,484 833 71 943 93 204 110 917	Animal products, Dairy products, Food products, Greenhouse products, Unothouse and hotbed products, Liquous and beverages, Nursery products, Poultry products,		7,646 27,190 8,669 53 1,080
Carts, wagons, harnesses, etc., Univators, Peed cutters, larrows, lay cutters, lay tedfers, lorse powers, Torse rakes, Implements,	71 11 111 27 7 3 66	23,484 833 71 943 93 204 110 917 10,012	Animal products, Dairy products, Food products, Greenhouse products, Hothouse and hotbed products, Liquors and beverages, Nursery products, Poultry products, Wood products, Wood products,		7,646 27,193 8,669 55 1,085 2,750 13,929
Carts, wagons, harnesses, etc., Caltivators, Feed entters, Itarrows, Itay entters, Itay tedders, Iorse powers, Iorse rakes, Implements, Idowing machines,	71 11 111 27 7 3 66 67	23,484 833 71 943 92 204 110 917 10,012 1,943	Animal products, Dairy products, Food products, Greenhouse products, Hothouse and hotbed products, Liquons and beverages, Nursery products, Poultry products, Wood products, Wooden goods,		7,644 27,193 8,66 56 1,083 2,756 13,929 537
Carts, wagons, harnesses, etc., Cultivators, Feed cutters, larrows, lay entters, lay teders, lorse powers, Horse rakes, Implements, Howing machines, Plows	71 11 111 27 7 3 66 66 - 67 168	23,484 803 71 943 90 204 110 917 10,012 1,943 807	Animal products, Dairy products, Food products, Greenhouse products, Hothouse and hotbed products, Liquors and beverages, Nursery products, Poultry products, Wooden goods, Other products,		7,644 27,193 8,66 53 1,083 2,756 13,929 531
Carts, wagons, harnesses, etc., 'ulivators, 'eed cutters, larrows, lay entters, lay teders, lorse powers, lorse rakes, mplements, dowing machines, 'lows,'	71 11 111 27 7 3 66 67	23,484 833 71 943 92 204 110 917 10,012 1,943	Animal products, Dairy products, Food products, Greenhouse products, Hothouse and hotbed products, Liquors and beverages, Nursery products, Poultry products, Wood products, Wooden goods, Other products, Cercals.		7,646 27,193 8,669 1,083 2,756 13,929 537 180 3,463
Carts, wagons, harnesses, etc., bultivators, ced entiters, larrows, lary cutters, lay cutters, lay tedders, lorse powers, lorse powers, lorse rakes, mplements, dowing machines, lows, buther machines,	71 11 111 27 7 3 66 66 67 168	28,484 803 71 943 90 204 110 917 10,012 1,943 807 82	Animal products, Dairy products, Food products, Greenhouse products, Unthouse and hotbed products, Liquous and beverages, Nursery products, Poultry products, Wooden goods, Other products, Cercals, Fruits, berries, and nuts,		7,646 27,193 8,666 55 1,086 2,756 13,929 533 186 3,466 4,385
Carts, wagons, harnesses, etc., bultivators, Seed cutters, larrows, lay entiers, lay tediers, lorse powers, lorse rakes, mplements, lowing machines, lows, lorse rakes, may be seen the seen layers.	71 11 111 27 7 3 66 67 168	23,484 803 71 943 90 204 110 917 10,012 1,943 807	Animal products, Dairy products, Food products, Greenhouse products, Hothouse and hotbed products, Liquors and beverages, Nursery products, Poultry products, Wooden goods, Other products, Cereals, Fruits, berries, and nuts, Hay, straw, and fodder,		7,646 27,190 8,660 5,660 1,085 2,756 13,929 533 180 3,466 4,383 24,883
Carts, wagons, harnesses, etc., univators, . ced entiters, . larrows, . lay entiers, . lay tedders, . lorse powers, . lorse powers, . dowing machines, . cher machines,	71 11 111 27 7 3 66 66 67 168	28,484 803 71 943 90 204 110 917 10,012 1,943 807 82	Animal products, Dairy products, Food products, Greenhouse products, Hothouse and hotbed products, Liquors and beverages, Nursery products, Poultry products, Wooden goods, Other products, Cereals, Fruits, berries, and nuts, Hay, straw, and fodder,		7,646 27,193 8,665 53 1,083 2,756 13,923 53 186 3,466 4,383 24,833 5,189
Carts, wagons, harnesses, etc., ultivators, ced entters, larrows, larrows, lay tedders, lorse powers, lorse powers, lowing machines, lowing machines, lowing machines, lower machines, lower machines, lower machines, lower, lower, larrows and larrows larro	71 11 111 277 7 7 3 66 67 168 	23,484 853 71 943 902 204 110 917 10,012 1,943 807 82 \$42,415 659 1,502	Animal products, Dairy products, Food products, Greenhouse products, Unthouse and hotbed products, Liquous and beverages, Nursery products, Poultry products, Wooden goods, Other products, Cercals, Fruits, berries, and nuts,		7,644 27,193 8,666 55 1,083 2,755 13,925 3,466 4,383 24,833 5,188
Carts, wagons, harnesses, etc., univators, feed entters, larrows, lay curters, lay curters, lay ted-ders, lorse powers, lorse powers, lowing machines, lowing machines, lowing machines, Domestic Animals, etc. Culls, layer, lotts, lotts, lotts, lotts, lotts, lotts, lotts, lotts, lotts, lotts, lotts, layer, lotts, layer, lotts, layer, laye	71 11 111 127 7 7 7 7 8 66 67 168 -	23,484 803 71 943 90 204 110 917 10,012 1,943 807 82 \$42,415 659 1,205 1,205	Animal products, Dairy products, Food products, Greenhouse products, Hothouse and hotbed products, Liquors and beverages, Nursery products, Poultry products, Wood products, Wooden goods, Other products, Cercals, Fruits, berries, and nuts, Hay, straw, and fodder, Meats and game, Vegetables,		7,644 27,193 8,665 55 1,085 1,085 13,923 1,53 1,463 4,383 24,833 5,185 5,557
Carts, wagons, harnesses, etc., Cultivators, Feed cutters, Hary cutters, Hay cutters, Hay cutters, Horse powers, Horse rakes, Mowing machines, Pilows, Dther machines, Pilows, District Animals, etc. Bulls, Calves, Cotts, Doors,	71 11 111 127 7 3 66 67 168 	23,484 853 71 943 902 204 110 917 10,012 1,943 807 82 \$42,415 659 1,502	Animal products, Dairy products, Food products, Greenhouse products, Hothouse and hotbed products, Liquors and beverages, Nursery products, Poultry products, Wood products, Wooden goods, Other products, Cercals, Fruits, berries, and nuts, Hay, straw, and fodder, Meats and game, Vegetables,		7,644 27,193 8,666 55 1,083 2,756 13,922 18,922 24,833 5,188 5,55
Carts, wagons, harnesses, etc., Cultivators, Feed cutters, Hary cutters, Hay cutters, Hay cutters, Horse powers, Horse rakes, Mowing machines, Pilows, Dther machines, Pilows, District Animals, etc. Bulls, Calves, Cotts, Doors,	71 111 111 27 7 3 66 67 168 - 17 192 192 18	23,484 833 711 943 92 204 710,012 1,948 807 82 842,415 659 1,302 1,205 92	Animal products, Dairy products, Food products, Greenhouse products, Hothouse and hotbed products, Liquors and beverages, Nursery products, Poultry products, Wooden goods, Other products, Wooden goods, Other products, Cercals, Fruits, berries, and nuts, Hay, straw, and fodder, Meats and game, Vegetables,  Property. Land,		7,644 27,193 8,666 55 1,083 2,756 13,922 1,463 4,383 24,833 5,188 5,556 \$360,97
Carts, wagons, harnesses, etc., Cultivators, Feed entters, Harrows, Hay cutters, Hay tedelers, Horse powers, Horse powers, Mowing machines, Plows, Other machines, Laives, Calves, Cotts, Dogs, Ducks, Heifers,	11 11 111 27 3 66 67 108 - 17 192 15 18 173	23,484 833 71 943 924 110 917 10,012 1,948 807 82 \$42,415 659 1,205 1,205 02 9 1,205	Animal products, Dairy products, Food products, Greenhouse products, Hothouse and hotbed products, Liquors and beverages, Nursery products, Poultry products, Wood products, Wooden goods, Other products, Cercals, Fruits, berries, and nuts, Hay, straw, and fodder, Meats and game, Vegetables,  Property. Land, Buildings,		7,644 27,193 8,668 55 1,083 2,755 18,922 1,332 4,332 24,833 5,188 5,557 \$360,977
Carts, wagons, harnesses, etc., Cultivators, Feed cutters, Harrows, Hay cutters, Hay cutters, Hay teders, Horse powers, Horse rakes, Mowing machines, Pilows, Other machines, Pilows, Lomestic Animals, etc. Bulls, Lalves, Colts, Doors,	71 11 111 127 7 36 66 67 168 - 17 192 195 292 2227	23,484 833 711 943 92 204 710,012 1,948 807 82 842,415 659 1,302 1,205 92	Animal products, Dairy products, Food products, Greenhouse products, Hothouse and hotbed products, Liquors and beverages, Nursery products, Poultry products, Wood products, Wooden goods, Other products, Cercals, Fruits, berries, and nuts, Hay, straw, and fodder, Meats and game, Vegetables,		7,646 27,193 8,668 55 1,083
Carts, wagons, harnesses, etc., Cultivators, Feed entters, Harrows, Hay cutters, Hay tedelers, Horse powers, Horse powers, Mowing machines, Plows, Other machines, Laives, Calves, Cotts, Dogs, Ducks, Heifers,	11 11 111 27 3 66 67 108 - 17 192 15 18 173	23,484 833 71 943 924 110 917 10,012 1,948 807 82 \$42,415 659 1,205 1,205 02 9 1,205	Animal products, Dairy products, Food products, Greenhouse products, Hothouse and hotbed products, Liquors and beverages, Nursery products, Poultry products, Wood products, Wooden goods, Other products, Cercals, Fruits, berries, and nuts, Hay, straw, and fodder, Meats and game, Vegetables,  Property. Land, Buildings,		7,644 27,198 8,668 5 1,088 1,088 13,22 24,756 3,466 4,385 24,836 5,557 \$360,977 146,2866

### COUNTY OF HAMPSHIRE. TOWN OF CUMMINGTON.

Products.			Food Products - Con.		
Animal Products.		\$5,789	Maple molasses (sale), gals.	1,488	\$1,355
Calf skins,	38	30	(use), gals.	1,052	992
Candles (use), lbs.	300	34	Maple sugar (sale), lbs.	15,575	1,506
Hides,	96	362	(use), lbs. Pickles (use), bbls.	10,580	977 17
Honey, lbs.	250	49	Vinegar (salc), gals.	330	59
Manure, cords	1,814	4,784	(use), gals.	1,186	168
Pelts,	17	10			
Wool; other than merino	0		Liquors and Bergrages.		\$466
or Saxony, lbs.	2,279	518	·		,
<b>0.</b> 1. 1. 1. 1. 1. 1. 1. 1. 1. 1. 1. 1. 1.	_,		Cider (sale), gals.	1,624	167
Dairy Products.		\$28,044	(use), gals. Cider, boiled (sale), gals.	5,332 53	222 33
Butter (sale), lbs.	88,996	7,783	(use), gals.	51	44
(use), lbs.	12,029	2,622	(4.57,		
Cheese (sale),	530	53	Poultry Products.		•\$3,290
(use), lbs.	750	77	Eggs, doz.	12,610	2,727
Milk, gals.	126,685	12,509	Feathers, lbs.	5	5
Food Products.	1	\$5,650	Manure, hen and bird . bu.	252	100
rood troodets.		• /	Poultry, dressed tehickens, 1bs.	2,281	321
Canned fruit (use), lbs.	4,235	443	Poultry, dressed: turkeys, . lbs.	769	131
Catsup (use),	13	4	Poultry, dressed : other than		
Dried truit (use), lbs Ice tons	250 38	20 109	chickens, geese, and tur- keys, lbs.	40	6
Ice, tons	- 55	100	keys, lbs.	40	۰

COUNTY OF HAMPSHIRE. TOWN OF CUMMINGTON — Continued.

PRODUCTS AND PROPERTY.	Quantity	Vlue	PRODUCTS AND PROPERTY.	Quantity	Value
Wood Products.		\$6,844	Vegetables - Con.		
Ashes (use), bu.	1,517	261	Potatoes,	7,401	\$3,196 211
Firewood (sale) cords	490	1,241	Rhubarb,	100	2
(use), cords	1,752	3,506	Poulastics	1,575	32
Asias (use), cords Firewood (sale), cords Lumber (sale), definition of the cords Lumber (sale), M ft.	99 21	1,208 210	Tomatoes, bu. Turnips, table bu.	35 65	34
Wooden Goods.		\$14			
Axe handles (use),	15	4 2	Property.		Ì
Ox-bows (use), pairs Ox-yokes (use),	3	8	Land. acres Cultivated:	15,04912	\$151,606
other Products.		\$161	Hay used for), acres Principal crops (used for), acres	2,8°61 2367	56,522 6,607
Seeds, garden, field, and tlower lbs.	1	1	Orchards, acres Other cultivated, acres	35	1,32)
grass bu.	112	5	Other cultivated, acres	106	2,300
grass bu. Soft soap (use), bbls.	47	157	Uncultivated:		
Cereals.		\$3,957	Permanent pasture, acres	7,617 · , 201	42,777
Barley, bu.	265	108	Other unimproved, acres Unimprovable, acres	411.	
Buckwheat, bu. Corn, Indian bu. pop bu. Oats, bu.	43212	2.273	Wordland:		
pop bu.	3,616 24	2.2.3	Over 5) years' growth, acres	3,0051.	02,900
Oats, bu.	7 00-2	941	Of 50 years or less, acres	877	9,194
Rye, bu. Wheat, bu.	130	107	Duildings.		\$129,210
			Dwelling-houses,	117	78,940
Fruits, Berries, and Nuts.		\$2,825	Barns	159 5	45,050 900
Apples, bu. Blackberries, qts.	14,841 230	2,419 13	Granaries.	14	870
Blueberries, qts.	504	6)	Hen-houses,		15 1
Butteruuts, bu.	5 16	2	Hen-houses, lee-houses. Outbuildings, Sheds. Shops.	14	578 8 () 2,425
Citron,	150	2	Sheds,	57	2,425
Crab-apples, bu.	12	5	Shops,	S 7	625 700
Currants,	15	1 12	Storehouses,	52	2,362
Citron, 198. Crab-apples, bu. Crab-apples, bbls. Crauberries, bbls. Currants, qts. Grapes, bu. Hos.	16	19	Other buildings,	-	1,320
Melons.	50	19 25 5 79 22 19 29 5 49 9 5	Machines, Implements, etc.		\$14,690
Pears, bu. Plums, bu.	66	49	Carts, wagons, harnesses, etc.,		9,945
Quinces, bu.	21,	9 5	Cultivators,	57 10	174
Raspberries, qts.		14	Harrows,	76	477
Strawberries, qts.	1,058	103	Hay cutters, Hay tedders,	11	26 215
Hay, Straw, and Fodder.		\$27,646	Horse rakes,	6)	889
Hay, clover tons English tons	2,026	132	Implements,	60	275 1,550
meadow tons	2421;	23,712 1,854	Plows,	106	599
millet tons	112	10	Other machines,	-	172
not classified, tons Straw, tons	125 43	1,056 358	Pomestic Animals, etc.		\$44,107
Fodder, barley tons eorn tons	1_1	3	Bees (swarms of),	19	86
out tons	55 2634	251	3211	174	\$ 10 1.303
rye tons Beets (for stock), bu.	1	12	Colts,	26	1.500
Beets (for stock), bu. Turnips (for stock), bu.	456 486	113 104	Calves, Colts, Dogs, Grese, Luitors	18 12	128 15
			Heners,	182	3.937
Meats and Game.	40,000	1	Hens and chickens,	2,558	1,285
Beef, lbs. Mutton, lbs.	69,800	4,163   219	Hogs,	145	111.025
Pork, lbs.	39,523	2,377	Lambs,	146 364	423 17.7 d
Veal, lbs.	8,878	744	Milch cows,	47	5,000
Vegetables.		\$3,920	Oxen,	111	420
Asparagus, b'neh'	55 48	6 95	Sayony,	977	1,123
Beans, bu. string and shell . bu.	2	1	Steers,	1. 1	2.778
Beets, table bu.	47	24 31	Turkeys	151	1,026
Cabbage, heads Carrots, bu.	340 184	60			\$7,816
Corn, green bu.	5.4	30	Fruit Trees and Vives.	11,110	6,811
Cucumbers, bu.	42 350	26	Apple,	20	54
Lettuce, heads	50	2	Cherry,	I	70 1
Onions, bu. Oyster plant, bu.	153 1	125	Chestnut,	30	25
Parsnips bu.	5	4	Peach,	144 371	545
Pease, green bu.	9		Pear,		

# AGRICULTURAL PRODUCTS AND PROPERTY — Continued. County of Hampshire. Town of Cummington — Concluded.

Products and	Lich	ERTY	·.	Quantity	Value	PRODUCTS AND PROPERTY. Quantity Value
Fruit Trees and I Plum, Quince, Grape vines,				145 60 125	\$144 43 123	Aggregates — Con.  Products — Con. Other products,
Agg:	rega			1	\$91,000	Cereals,       3,857         Fruits, berries, and nuts,       2,825         Hay, straw, and fodder.       27,646         Meats and game,       7,503         Vegetables,       3,920
Animal products, Dairy products, Food products, Liquors and beverag Poultry products, Wood products. Wooden goods,	es,				5,650 466 3,290	Property.         \$347,468           Land,         151,666           Buildings,         129,270           Machines, implements, etc.,         14,699           Domestic animals, etc.,         44,107           Fruit trees and vines,         7,846

# COUNTY OF HAMPSHIRE. TOWN OF EASTHAMPTON.

Products.			Poultry Products.		\$6,037
Animal Products.		\$12,102	Eggs, doz. Manure, hen and tird . bu.	17,341	4,353
Calf skins,	8	5	Manure, hen and tird . bu. Poultry, dressed : chickens. lbs.	5,221	396 1,238
llides,	2	4	Poultry, dressed: turkeys, lbs.	198	50
Honey, lbs. Manure, cords	550 2,393	98 11,983	2 outrig, direction to the Legis, 1 and	,,,,	
Manure, cords Wool, Saxony lbs.	60	11,755	Wood Products.		\$8,682
Clothing, Needle-work, etc.		\$200	Ashes (use), bu. Fence rails (use),	1,181	258 3
Carpeting, rag (sale), . vds.	500	100	Firewood (sale), cords	669	2,631
Clothing (including "work			(use), cords	1,064	3,342
on'),	-	100	Lumber (sale), M ft. (use), M ft.	104 25 k	1,256 427
			Posts, fence (sale),	150	16
Dairy Products.		\$39,689	(1180,,	420	45
Butter (sale), lbs.	27,088	0.818	Railroad sleepers,	1,600	701
(use), lbs. Cheese (sale), lbs.	13,190 80	3,341 3			
Cheese (sale), lbs. (use), lbs.	40	1	Other Products.	1	\$4,009
Milk, gals.	287,482	20,526	Hops, lbs. Roots and herbs, medicinal	205	76
			Roots and herbs, medicinal		
Food Products.	1	\$1,973	and aromatic	-	3
Canned fruit (use), lbs.	1,355	210	flower lbs.	36	4
Catsup (use), qts.	31	7	Soft soap (use), bbls.	3.12	. 11
Dried fruit (use), 108.	68	6	Tobacco, lbs.	31,500	3,915
Horse radish, grated (sale), bot's (use), bot's	240	20			
Ice, tons	860	962	Cerculs.		\$11,846
Maple molasses (use), gals.	19	18	Buckwheat, bu.	102	93
Pickles (sale) bbls.	40 <sup>3</sup> 4 5 <sup>3</sup> 4		Corn, Indian bu.	15,215 223	8,274 300
Vinegar (sale), gals.	911	128	Oats, pop bu.	2,594	959
(use), gals.	396	73	Rye, bu.	3,780	2,190
			Wheat, bu.	27	30
Greenhouse Products.		\$3,305			
Flowers, leaves, and vines, cut .	_	1.200	Fruits, Berries, and Nuts.		\$6,155
Plants, flowering and other .	-	2,105	Apples, bu.	16,645	4,179
			Barberries, bu.	956	94
Harrouse and Hothed Products.		\$145	Blackberries, qts.	720	85
Cabbage plants,	14,475	41	Butternuts, bu.	34	16
Celery plants,	1,000	7.5	Cherries, bu.	2 2	5
Tomato p'ants,	1,380	29	Chestnuts, bu.	600	
	i		Crab-apples, bu.	13	9
Liquors and Beverages.		\$2,951	Cranberries, bbls.	313	
Cider (sale), gals.	38,001	2,299	Currants,	200 170	18 161
(use), gats.	5,852	550	lbs.	750	60
Cider, boiled (sale), gals.	5	99	Melons,	2,945	390
(use), gals.	131	99	Pears, bu.	134 743	130
			Plums, bu. Quinces, bu.	2312	33
Nursery Products.		\$381	Raspberries, qts.	955	134
Trees, fruit	1,600	350	Shellbarks, bu.	2612	41 739
Vines	215	31	Strawberries, qts.	9,335	100

# AGRICULTURAL PRODUCTS AND PROPERTY—Continued. COUNTY OF HAMPSHIRE. TOWN OF EASTHAMPTON—Concluded.

English	PRODUCTS AND PROPER	TY.	Quantity	Value	PRODUCTS AND PROPERTY.	Quantity	Value
Hay, clover   tons							1
English				1		6.2	
medow tons milet tons and tons milet tons and tons milet tons tons and tons milet tons tons tons tons tons tons tons ton			1.6601		Tobacco-barns,	1	\$7,175 2,785
Continuence   Continuence	meadow	tons	240	5,066			1
Podder, corn   tons   1081   1,075	millet		412		1		\$22,442
Podder, corn   tons   1081   1,075	Straw,		163 1	2,276	Carts, wagons, harnesses, etc.,	-	12,503
Comparison   Com	Fodder, corn	tons	19512	1,078	Feed cutters.		572 200
Free   198	dry	tons			Harrows,	124	852
Boets (for stock)	rye	tens	5	5.5	Hay catters,		123 736
Mart and Game   St.	Beets (for stock),	1 :.			Horse hoes.		570
Maintre spreaders	Turmps (for stock),	1-11.	1,980	420	Horse rakes,		1,165
Beef,   Pest   17,018   17,028   17,0							1,207 175
Pork   Pork					Mowing machines,	76	2.818
Veg.	Breef,		17,918	1.235	Plows		1,172
Came, wild   Los.   60   6   Dom. slic Mainuels, etc.   \$45, 40	Veal.		6.185		Other machines.		107 412
Property   Property	Game, wild						1
Asparagus   Tophys   Logis   Goldes   Logis   L					Domestic Animals, etc.	i .	\$46,067
Realist	Vigetables.			\$14,949	Bees (swarms of),		105
Beaus	Asparagus	'neh'a	1 203		Calves.		345 1,003
String and shell	Beaus,	1.1.	65	103	('0.*9,	9	510
Beets, table	string and shell .	D-1.	53		Dogs,		135 2.252
Carbonge, heads   3,04   498   Hogs,   225   2. Carrots,   14   370   133   Hogses,   184   18. Corn, green   b.1.   134   90   Lambs,   14   18.   Corn, green   b.1.   134   90   Lambs,   14   18.   Dandelions,   b.1.   1   1   Pigs.   221   11.   Lettuce,   beads   725   21   Steers,   221   11.   Lettuce,   beads   725   21   Steers,   221   11.   Lettuce,   beads   725   21   Steers,   221   11.   Lettuce,   beads   725   21   Steers,   221   12.   Lettuce,   beads   725   21   Steers,   221   12.   Lettuce,   beads   725   21   Steers,   221   12.   Lettuce,   beads   725   21   Steers,   221   12.   Lettuce,   beads   725   21   Steers,   221   12.   Lettuce,   beads   725   21   Steers,   221   12.   Lettuce,   beads   725   21   Steers,   221   12.   Lettuce,   beads   725   21   Steers,   221   12.   Lettuce,   beads   725   21   Steers,   221   12.   Lettuce,   beads   725   21   Steers,   221   12.   Lettuce,   beads   725   21   Steers,   221   12.   Lettuce,   beads   725   21   Steers,   221   12.   Lettuce,   beads   725   21   Steers,   221   12.   Lettuce,   beads   725   21   Steers,   221   12.   Lettuce,   beads   725   21   Steers,   221   12.   Lettuce,   beads   725   21   Steers,   221   12.   Lettuce,   beads   725   21   Steers,   22   Apricot,   22   Apricot,   23   Apricot,   25   Apricot,   2	Beet greens, Beets, table	1.7.					1,910
136   136   136   137   136   137   136   137   136   137   136   137   136   137	Cabbage,	heads	8,304	403	Hogs,	225	2.156
Checumbers,					: Horses,		1 3.825 2.4
Dandellons		50.7					18,750
Lettuce,   heads   725   21   Steers.   13   13		y .	5,200		Oxen,		775
Onlions	Lettuce	loll. longila			17gs,		1,077
Pease	Onions,	511.	775	594	Turkeys,	3	16
Comparison   Com	Parsnips,			46	Other animals,	-	14
Peppers	green .				Fruit Trees and Vines.		\$10,543
Potaroes	Peppers,	ba.	5	5	Annle	7.108	8,177
Radishes,				9,021	Apricot,	59	5.1
Rinharth	Radishes,	nch's				25	32 86
Squarties   198,   199,   106   107   108   10	Rhubarb	8.		35	1 Chestnut	42	54
Turnips, table							35
Property   Property				7.70	Hickory,		153 199
Property.   Land.   acres   7,484½ \$289,081   Shellbark,   Walnut,   35   35   Walnut,   35   35   Principal crops insed for).   acres   1,424½   104,915   Principal crops insed for),   acres   1,005½   53,375   Mirket gardens,   acres   3   509   Orchards,   acres   3   509   Orchards,   acres   85½   250   Other cultivated.   acres   85½   25891   Other cultivated.   acres   86½   25891   Other unimproved.   acres   86½   11,715   Other unimproved.   acres   86½   11,715   Other unimproved.   acres   86½   11,715   Other unimproved.   acres   85½   11,715   Other unimproved				1,982	Par,		774
Property.   Land.   acres   7,484   \$299,081   Shellbark,   35   305   Cultivated:   Hay used for   .					Plum,		122 139
Land.	Property.				g Quince,		70
Cultivated: Hay used for acres Hay used for acres Principal crops used for), acres Market gardens, acres Nurscries, res Orchards, res Sed exidens res Sed exidens res Sed exiden					Walnut,	85	49
Hay used for   acres   1,421   104,915   53,375   Magregates.		acres	7,48412	\$280,081	Grape vines,	206	632
Market gardens   1876	Cultivated:		1 10 07	101.015			
Market gardens   1.548   1.060   25.00   Products   1.549   25.00   Products   1.549   25.00   Products   1.549   25.00   Products   1.549   25.00   Products   1.549   25.00   Products   1.549   25.00   Products   1.549   25.00   Products   1.549   25.00   Products   1.549   P	Principal crops 'used for'.	neres	1,424 %	53.376			
Nurseries	Market gardens	nores	734	875	Aggregates.		
Seed gazdens   198	Nurscries,		3		Products		2151.099
Unenltivated:   Consign feedle-work cite.   Consign feedle-work cite.     Permanent pasture.   aeres   1,848   49,856   Food products.     Consign feedle-work cite.   Consign feedle-work cite.     Permanent pasture.   aeres   861½   49,856   Food products.     Unimproved.   aeres   861½   11,715   10,715   1	Seed madens.		30% 8%				
Uneultivated	Other cultivated.	. 164			Clothing, needle-work, etc.,		12,102 500
Communication   Communicatio	Uncultivated:				Dairy p oducts,		20.754
Mines, quarries, pits, etc.,   acres   15   725   Ninsery products,   22	Parameters the stars	acres			Food products,		1.974 8, 65
Mmes, quarries, pits, etc., acres         15         725         Lippors and towerages,         22           Woodland:         Woodland:         Pointry products,         0.4           Over 35 years' growth, acres Of 35 years or less, acres         1,167½         5,715         0.4 <td>Other unimproved,</td> <td>acres</td> <td></td> <td></td> <td>Hothouse and hotbe i products,</td> <td></td> <td>145</td>	Other unimproved,	acres			Hothouse and hotbe i products,		145
Woodland:   Over 30 years growth,   acres   197   5.715     33.598     Of 30 years or less,   acres   1,167½     33.598	Mines, quarries, pits, etc.	acres			H Liupors and beverages,		2.011
Over 39 years' growth, acres Of 30 years or less, acres 1,167½ 5,715 35,598 Cercal.  Buildings. 2259,817 Wood products, 93. Other products, 11. Fruits, berries, and nuts, 11. Hay, straw, and todder, 93.			***	120	Poultry products		0.047
Of 39 years or less, acres 1,10712 35,508 Cor al. 11.    Duildings		0.434	10*	5 -1-	Wood products,		8,682
Evildings.  Buildings.  2259,817  Evilation of the control of the					Other products,		4.000
Buildings			.,,,,,,	J., ., .	Fronts, berries, and note.		11,846 6,155
reas and game,	Puildin as			2050 915	Hay, straw, and todder,		35,385
Diverning-nonses			700				6,200 14,949
Barus,	Dwelling-houses,				vegetables,		14,949
Carriage-houses,	Carriage-honses,		18	1,960	Property		\$623,850
Granaries,			14		• '		289.081
Outbuildings, 13 715 Buildings, 500		:			Buildings,		250,817
Sheds,	Sheds,		54	3,020	Machines, implements, etc.,		22,442
							46,647 10,543
in the state of th				1,010	a contract section of the section of		

COUNTY OF HAMPSHIRE. TOWN OF ENFIELD.

PRODUCTS AND PROPERTY.	Quantity	Value	PRODUCTS AND PROPERTY.	Quantity	Value
Products.			Cereals.		\$5,590
Animal Products.		\$5,858	Barley, bu.	4	3
Calf skins,	59	74	Buckwheat bu.	253	155
Candles (use), lbs.	85	8	Corn, Indian bu.	6,846	4,310 29
Hides,	7	20	Oats, bu.	1,059	498
Houey, lbs.	65	16	Rye, bu.	787	587
Manure, cords	1,360	5,616	Wheat, bu.	12	8
Wool: other than merino or Saxony, lbs.	700	124			
or educity,			Fruits, Berries, and Nuts.	• •	\$3,148
Clothing, Needle-work, etc.		\$61	Apples, bu.	11,117	2,493
Hats (including "work on"), .	940	61	Barberries, bu.	14	1
			Blackberries, qts.	80	4 16
Dairy Products.		\$17,030	Blueberries, qts. Butteruuts, bu.	237	10
Butter (sale), lbs.	19,758	4,780	Citron,	400	16
(use), lbs.	8,728	2,151	Crab-apples, bu.	58	48
Cheese (sale), lbs.	400	40	Cranberries, bbls.	7	33
(use), lbs. Cream, gals.	450 2,325	$\frac{54}{2,170}$	Currants, qts. Grapes, bu.	65 24	7 22
Uream, gals. Milk, gals.	96,606	7,835	Huckleberries, qts.	1,049	73
, , , , , , , , , , , , , , , , , ,		.,	Melons,	50	7
Food Products.		\$396	Pears, bu.	68	94
Canned fruit (sale), lbs.	50	3	Plums bu. Quinces bu.	$10 \\ 1\frac{1}{2}$	20 3
(use), lbs.	1,113	138	Raspberries,	407	14
Catsup (use), gts.	30	5	Shellbarks, bu.	8	14
Dried fruit (use), lbs.	244	32	Strawberries qts.	2,032	273
Ice, tons Maple molasses (use), . gals.	98 20	111 21			
Pickles (sale), bbls.	1 1	12	Hay, Straw, and Fodder.		\$24,909
(use), bbls.	11/5	12	Hay, clover tons	39	572
Vinegar (sale), gals.	100	14	English tons	1,093	18,808
(use), gals.	342	48	meadow tons	210 5	1,626 96
	}		millet tons not classified, tons	25	326
Greenhouse Products.		\$200	Straw, tons	47	538
Flowers, leaves, and vines, cut .	-	50	Fodder, barley tons	2	15
Plants, flowering and other .	-	150	corn tons	24	171
TO Decree of Table 1 Decree		4770	dry tons	144 108½	1,436 1,069
Hothouse and Hothed Products.		\$176	rye tons	1512	136
Cabbage plants,	34,320	176	Beets (for stock bu.	80	20
			Turuips (for stock), bu.	445	102
Liquors and Beverages.		\$658		I	
Cider (sale), gals.	3,725	210	Meats and Game.		\$7,069
(use), gals.	7,848	356	Beef, lbs.	38,395	2,640
Cider, boiled (sale), gals. (use), gals.	133	4 79	Mutton, lbs.	1,810	181
Wine (use), gals.	3	9	Pork, lbs.	40,101 22,302	2,492 1,756
trine (ase),			Veal, lbs.	22,802	1,100
Nursery Products.	1	\$10	Vegetables.		\$3,875
Trees, fruit	250	10	-	100	190
	100	10	Beans, bu. string and shell . bu.	21	23
Poultry Products.	1	\$2,227	Beets, table bu.	83	49
	8,664	1,776	Cabbage, heads	3,930	198
Eggs, doz. Feathers, lbs.	25	1,770	Carrots, bu.	199 5	96 1
Manure, hen and bird . bu.	678	206	Cauliflower, heads Corn, green bu.	64	37
Poultry, dressed : chickens, lbs.	1,411	200	Cucumbers, bu.	85	21
Poultry, dressed: turkeys, . lbs.	106	21	\ \ \ \ \ \ \ \ \ \ \ \ \ \ \ \ \ \ \	620	3
Wood Decide		an een	Lettuce, heads	1,212	101
Wood Products.	1	\$3,663	Onions, bu. Parsnips, bu.	16 12	14 8
Ashes (use), bu.	825	172	Parsnips, bu. Pease, green bu.	41	70
Firewood (sale), eords (use eords	223 835	786 1,905	Peppers, bu.	1	1
Lumber (sale), M ft.	31/2		Potatoes, bu.	3,731	1,918
(use), M ft.	34	383	Pumpkins, lbs. Rhubarb, lbs.	161,200 20	561 1
Railroad sleepers,	949	364	Rhubarb, lbs. Squashes, lbs. Tomatoes, bu.	1,950	$5\frac{1}{2}$
W - 1. ~ ~ .	1	***	Tomatoes, bu.	40	38
Wooden Goods.		\$21	Turuips, table bu.	179	78
Axe-handles (use),	18	3	Not classified,	_	415
Brooms (sale),	50	10			}
(use),	25	4	Property.		
(use),	18	3		0.9167/	\$130 195
, i	1	1	Land. acres	9,316%	\$139,135
Other Products.	• •	\$227	Hay (used for) acres	1,65534	43,605
Seeds, grass bu.	2	2	Principal crops (used for), acres	438	12,196 1,275
					1.27.5
Soft soap (sale), bbls. (use), bbls.	50 4½	200 25	Orchards aeres Other cultivated, . aeres	15½ 218	2,575

COUNTY OF HAMPSHIRE. TOWN OF ENFIELD—Concluded.

PRODUCTS AND PROPERTY.	Quantity	Value	PRODUCTS AND PROPERTY.	Quantity	Value
Land — Con.			Domestic Animals, etc Con.		
Uncultivated:	1		Pigs,	138	\$510
Perm ment pasture, acres	4,0001/2		Pigs, Sheep: other than merino or		
Other unimproved, acres	40812		Saxony,	114	180
Unimprovable,* acres	1912	-	Steers,	99	2,088
,		1	Turkeys,	10	19
Woodland:			Other animals,	-	20
Over 30 years' growth, . acres	367	16,415			
Of 30 years or less, acres	2,1041,	21,909	Fruit Trees and Vines.		\$1,489
•			Apple,	3,608	3,849
Buildings.		\$115,655	Butternut,	26	20
Darra Illing houses	89	67,000	Cherry,	33	43
Owelling-houses,	94	43,500	Crab-apple,	18	3:
Barns,	11	675	Hickory,	26	17
Carriage-houses,	18	1,270	Peach,	140	49
Franaries,	10	240	Pear,	226	299
ce-houses,	8	245	Plum,	220	36
Outhuildings,	15	630	Quince,	12	13
sheds,	5	170	Shellbark,	14	2
Shops,	3	1,925	Walnut,	17	33
Other buildings	_	1,020	Grape vines,	24	
Machines, Implements, etc.		\$15,870	and the same of th		
'arts, wagons, harnesses, etc.,	_	10,557			
Cultivators.	61	269	Aggregates.		
	17	98	11651 0521000.		
feed cutters,	75	467	Products.		\$75,119
	28	112			
Iay cutters,	13	375	Animal products,		5,859
lay tedders,	6	95	Clothing, needle-work, etc.,		61
Iorse hoes,	47	660	il Dairy products		17,030
Iorse rakes,	41	604			
implements,	3	250	Food products, Greenhouse products, Hothouse and hothed products, Liquors and beverages,		200
Manure spreaders,			Hothouse and hothed products, .		17
Mowing machines,	48	1,685	Liquors and beverages,		65.
Plows,	144	652	Nursery products,		10
Seed sowers,	4	26	Poultry products		2,227
Other machines,	-	20	Wood products,		3,66;
	1		Hothouse and hotbed products, Liquors and beverages, Nursery products, Poultry products, Wood products, Wooden goods, Other products,	. :	21
Domestic Animais, etc.	1	\$33,150	Other products		99
	1	1 -	Cereals,		5,59
Bulls,	9	350	Fruits, berries, and nuts.		
Calves,	39	315	Hay, straw, and fodder		
Colts,	4	500	Meats and game,		
Dogs,	10	80	Vegetables,		
Oncks,	14	6			. 0,51
	107	2,122	Property.		\$308,239
leifers,	1,984	989	I		-
Tens and chickens,		923	Land,		-139,133
Iens and chickens,	70				
Iens and chickens,	117	10,711	II Buildings		
Heifers, Hens and chickens, Hogs, Hogs, Lambs,			Buildings,		15,870
Hens and chickens,	117	10,711	Buildings,   Machines, implements, etc.,     Domestic animals, etc.,     Fruit trees and vines,	: :	15,870 \$3,150

### COUNTY OF HAMPSHIRE. TOWN OF GOSHEN.

Products.  Animal Products.  Calf skins,	3 137 6 828 130 6 151	\$3,949 3 22 20 3,843 26 1 34 \$50	Food Products — Con.  Catsup (use),	91 285 76 122 141 6,350 8,240 8,240 1,000 1,351	\$20 \$1 \$8 122 151 635 938 60 104 197 \$10
Dairy Products   Butter (sale),	20,163 7,312 300 888 72,598 400 2,503	\$16,533 5,116 1,818 40 901 8,658 \$2,785 59 380	Hothouse and Hothed Products. Cabbage plants, Tomato plants,  Liquors and Beverages.  Cider (sale), gals. (use), gals. (use), gals. (use),	4,689 5,570 85 85	\$6 4 2 \$804 460 270 35 39

COUNTY OF HAMPSHIRE. TOWN OF GOSHEN - Continued.

PRODUCTS AND PROPERTY	r. Qu	antity	Value	PRODUCTS AND PROPERTY.	Quantity	Value
Nursery Products.			\$52	Vegetables.	· .	\$5,505
Trees, fruit		81	51	Asparagus, b'nch's		10
Vines,	•	2	1	Beans, bu.	59 18½	117
Poultry Products.		•	\$1,596	Beets, table bu.	56	28 47
Eggs, '	doz. 7	7,047 59	1,237 12	Cabbage, heads	2,385	236
Manure, hen and bird . 1	bu.	290	103	Carrots, bu. Celery, b'nch's	524 445	270 36
Poultry, dressed : chickens,1	bs. 1	,330	160	Corn, green bu.	51	39
l'oultry, dressed : geese,     .   l Poultry, dressed : turkeys,     l		$\frac{40}{350}$	73	Cucumbers, bu. Lettuce, heads	37 250	30
Poultry, dressed : other than		000	,,,	Onions, bu.	14	4 12
chickens, geese, and tur-	,	=0	_	Parsley, bu.	2	2
keys, l	. ios.	70	7	Parsnips, bu. Pease, bu.	111/2	8 6
Wood Products.		•	\$5,620	green bu.	30	30
Ashes (sale),		$\frac{25}{843}$	209	Potatoes, bu. Pumpkins,	6,142 92,150	3,001 489
Bark,		2	6	Rhubarb, lbs.	110	3
Firewood (sale),		$\frac{280}{746}$	$\begin{array}{c} 914 \\ 2,168 \end{array}$	Squashes, ibs.	10,680	140
(use),		123	1,817	Tomatoes, bu. Turnips, table bu.	46 62	32 26
(use),		50	500	Not classified,		939
Wooden Goods.	1.		\$24			
Axe handles (use),		15	4	Property.		
Barrels (sale),	.	10 3	3 1	Land. acres	10,027	\$75,397
Brushes (use),		$\frac{2}{2}$	1	Hay (used for), acres	1,540%	23,269
Clothes dryers (sale),		2	3	Principal crops (used for), acres	18838	3,861
Brushes (use),	onire	3 · 6	1 11	Orchards, acres Other cultivated, acres	30 83	539 248
Other Products.	·		\$122	Uncultivated:		2.13
Jope,	bs.	9	2	Permanent pasture perce	4,3741/2	22,645
hl (use), g	gals.	40	8	Other unimproved, acres Unimprovable, acres	204 ¼ 322	861
Sceds, garden, field, and flower I	ha	42	5	Mines, quarries, pits, etc., acres	5	$\frac{355}{200}$
grass t	m.	114	3	Woodland:		
Soft soap (use), b	bls.	2537	104	Over 30 years' growth, . acres	1,072	9,744
Cereals.			\$1,923	Of 30 years or less, acres	2,207 18	13,675
Barley, h		124	99	Buildings.		\$79,248
Buckwheat, b Coru, Indian b		252 ,881	216 1,409	Dwelling-houses,	76	35,020
pop h	n.	6	5	Barns,	82	37,075
)ats,		357 26	176 18	Carriage-houses,	6 3	650 <b>1</b> 50
•				Outbuildings,	10	1,825
Fruits, Berries, and Nat		,926	\$1,962 1,610	Sheds,	14	715 515
Blackberries,		706	47	Sugar-houses,	24	1,483
Blueberries, q	t8. 1	,883	130	Other buildings,	-	1,815
litron,		250 40	18	Machines, Implements, etc.		\$13,295
ranberries, b	bls.	1/2	4	Carts, wagons, harnesses, etc.,	_	5,920
furrants, q	ta.	$\frac{40}{141_2}$	5 16	Cultivators,	47	274
	bs. {	180	10	Feed cutters,	7 58	$\frac{35}{417}$
lelons,		550	55	Hay cutters,	13	54
'ears,		21 • 4	27	Horse powers,	3 28	200 468
Juinces, b	u.	114	4	Implements,	- 23	4,454
Raspberries, q Strawberries, q		35 169	16	Mowing machines,	83	945
•	1	100	\$14,081	Plows,	85	421 107
Hay, Straw, and Fodder		18	232			
Iay, clover to English to		727	8,256	Domestic Animals, etc.		\$22,004
meadow to	ons	85	667	Bulls,	11 108	369 737
millet to		10½ 347½	105 3,245	Calves,	12	875
traw,	ons	$12\frac{1}{4}$	122	Dogs,	19	230
Fodder, barley		$\frac{2}{8734}$	20 652	Heifers,	98 2,035	$\frac{1,652}{1,412}$
dry to		1114	90	Hogs,	50	584
oat	ous	62	633	Horses,	81 12	6,195 37
rye to Beets (for stock), b		3 19	22	Milch cows,	211	7,024
Turnips (for stock), b		128	36	Oven	23	1,390
Meats and Game.	١.		\$2,653	Pigs, Sheep: other than merino or Sayony	90	428
	ha   7	,250	470	Saxony,	35	211
Beef,						
Beef,	bs. 29.	,740 ,026	1,856 315	Steers,	24 61	$\begin{array}{c} 705 \\ 94 \end{array}$

# ${\bf AGRICULTURAL\ PRODUCTS\ AND\ PROPERTY-Continued}.$

COUNTY OF HAMPSHIRE. TOWN OF GOSHEN — Concluded.

PRODUCTS AND PROPERTY.	antity	Value	PRODUCTS AND PROPERTY.	Quantity	Value
Fruit Trees and Vines.  Apple,	5,585 29 30 ·1 45 58 80 35 28 108	\$5,552 4,209 38 36 1 49 40 796 131 27 225	Aggregates—Con.  Products—Con.  Hothouse and hothed products, Liquors and beverages, Nursery products, Poultry products, Wooden goods, Wooden goods, Chee products, Cereals, Fruits, berries, and puts, Hay, stray, and fodder,		5,620 24 122 1,923 1,962 14,084
Aggregates.	1		Meats and game,		2,653 5,505
Products.		\$57,678	Property.		\$195,496
Animal products, Clothing, needle-work, te		3,949 50 16,533 2,785 10	Land, Buildings, Machines, implements, etc., Domestic animals, etc., Fruit trees and vines,		79,248 13,295

## COUNTY OF HAMPSHIRE. TOWN OF GRANBY.

Products.			Wood Products.		\$13,527
Animal Products.		\$13,405	Ashes (use) bu.	1,446	471
Calf skins,	92	113	Charcoal (sale), bu.	400	64
Hides,	17	64	Fence rails (use),	20	3
Honey, lbs.	1,100	170	Firewood (sale), cords	2,552	8,704
Manure, cords	2,54112	12,945	(use), cords	1,220	2,846
Pelts,	40	25	Lumber (sale), M ft.	78	1,139
Wool, merino lbs.	20	4	(use), M ft.	31 <sub>3</sub> 800	32 62
Woog: other than merino	505	84	Posts, fence (sale),	393	56
or Saxony, Ibs.	505		Railroad sleepers,	500	150
Clothing, Needle-work, etc.		\$8			
Socks (sale), pairs	20	8	Other Products.		\$56
Pairy Products.		\$63,981	Seeds, garden, field, and flower lbs.	200	50
Butter (sale),	69,246	18,869	Soft soap (use), bbls.	1.16	6
(use), lbs.	14,348	3,811			
Cheese (use),	65	4	Cereals.	1	\$13,185
Cream, gals.	230 331,414	214 41,083			
Milk, gals.	001,414	41,055	Buckwheat, bu. Corn, Indian bu.	202 15,662	138 9,544
Food Products.	1	\$1,269	pop hu.	181	133
Canned fruit (use), lbs.	6,370	818	Oats, bu.	1,511	744
Dried fruit (use), ibs.	80	10	Rye, bu.	3,764	2,626
Ice tons	370	266			
Maple molasses (use), gals.	5	5	Fruits, Berries, and Nuts.	i	\$8,542
Maple sugar (use), Hes.	5	1			
Pickles (use), bbls.	770	5	Apples, bu.	28,256	7,919
Vinegar (sale), gals. (use), gals.	270	119 45	Blackberries, qts. Blueberries, ets.	50 375	2 30
(use), gals.	210	40	Blueberries, qts. Butternuts, bu.	22	9
Hothouse and Hothed Products.		\$80	Cherries, bu.	6	ı š
Cabbage plants,	8,000	10	Citron, lbs.	200	ľi
Celery plants,	6,000	70	Crab-apples, bu.	171/2	
Correctly frames,	.,		Cranberries, bbls.	513	41
Liquors and Beverages.		\$1,075	Currants, qts.	60	4
Cider (sale), gals.	9.161	579	Grapes, bu. )	37 600	49 20
(use), gals.	6,489	409	Huckleberries, qts.	64	3
Cider, boiled (sale), . gals.	114	47	Melous,	240	17
(use), gals.	56 5	37	Pears, bu.	169	191
Wine (use), gals.	Э	3	Plums, bu.	1412	26
Nursery Products.	1	\$100	Quinces, bn.	30	58
Trees, fruit	200	100	Raspberries, qts. Shellarks, bu.	20	4 2
rices, riute	200	100	Shellbarks, bu. Strawberries,	1,432	138
Poultry Products.		\$5,002	, , , , , ,	1,102	100
Eggs doz.	14,901	3,406	Hay, Straw, and Fodder.	1	\$44,971
Manure, hen and bird . bu.	1,221	530		1	
Poultry, dressed: chickens, 1bs.	5,500 310	970 62	Hay, clover tons	1.750	18
Poultry, dressed : geese, . 1bs. Poultry, dressed : turkeys, . 1bs.	213	49	English tons meadow tons	1,756 641	30,190 6,148
Poultry, dressed : other than	-10	49	millet	8	60
chickens, geese, and tur-			not classified, tons	21	337
keys, lbs.	68	15	Straw, tons	2781;	2,257

COUNTY OF HAMPSHIRE. TOWN OF GRANBY - Concluded.

PRODUCTS AND PROPERTY.	Quantity	Value	PRODUCTS AND PROPERTY.	Quantity	Vaine
Hay, Straw, and Fodder Co	n.		Machines, Implements, etc Con.		
Fodder, corn ton	511	\$1,949	Harrows,	144	8814
dry ton	493	3,456	Hay cutters,	79	309
oat ton		407	Hay tedders,	45	890
rye ton		60	Horse hoes,	7	85
Turnips (for stock), bu.	540	59	Horse rakes,	80	1,143 731
Meats and Game.		\$19,518	Implements,	82	2,166
			Plows,	209	1,202
Beef, lbs.	79,027 3,686	7,198 534	Other machines,	-	796
Mutton, lbs. Pork, lbs.	111,920	6,613		j	
Pork, lbs. Veat, lbs.	75,885	5,173	Pomestic Animals, etc.		\$67,866
, , , , , , , , , , , , , , , , , , , ,	,		Bees (swarms of),	36	195
Vegetubles.		\$11,608	Bulls,	23	581
Beans, bu.	31	57	Calves,	135	954
string and shell . bu.	i	i	Colts,	8 50	540 256
Beets, table bu.	18	11	Dogs,	62	39
Cabbage, hea		409	Ducks,	109	1,994
Carrots, bu.	18	12	Hens and chickens,	4,370	2,189
Celery, b'n		178	llogs,	317	2,740
Corn, green bu. Cucnmbers, bu.	62	50 12	Horses,	249	22,593
Juchimbers, bu.	2,500	13	Lambs,	35	249
Lettuce, hea		22	Milch cows,	875	31,279
Onions, bu.	549	583	Oxen,	32 267	2,505
Parsnips, bu.	5	4	Sheep: other than merino or	201	000
Pease, bu.	26	26	Saxony,	93	365
green bu.	23 18,311	18	Steers,	18	470
Potatoes, bu. Pumpkins, lbs.	7,200	9,162 46	Turkeys,	20	3:
Rhubarb,	1,100	12	Other animals,	-	20
Squashes,	2,000	31	T T		A17 000
Tomatoes, bu.	46	25	Fruit Trees and Vines.		\$15,000
Turnips, table bu.	25	11	Apple,	4,115	13,411
Not classified,	-	1,125	Butternut,	4	3
	1	1	Cherry,	25	51
D		1	Chestnut,	52 14	61
Property.			Crab-apple,	11	31
Land. acr	s 17,268	\$379,286	Peach,	213	166
Cultivated:	11,200	40,0,200		289	634
Hay (used for), acr	s 2,199	113,980	Pear,	50	86
Principal crops (used for), acr		40,766	Quince,	129	173
Market gardens, acr	9	200	Walnut,	33	149
Orchards, acr	841	5,430	Grape vines,	114	214
Other cultivated, acr	s 2,171	37,280		·	<del></del>
Uncultivated:		l	Aggregates.		
Permanent pasture, acr	s 4,690	103,965	11661064165.		
Other unimproved, acr		6,807	Products.		\$196,357
Unimprovable, acr		600	Animal products,		13,405
	l	1	Clothing, needle-work, etc.,	: :	8
Woodland:		01 410	Dairy products,		63,981
Over 50 years' growth, . acr		21,410	Food products,		1,269
Of 30 years or less, acr	s 4,857	48,848	Hothouse and hothed products, .		80
Buildings.	1	\$225,190	Liquors and beverages,		1,075
•	153	133,075	Nursery products,		100
Dwelling-houses,	151 172	84,025	Poultry products,		5,032 13,523
Carriage-houses,	14	1,170	Other products,		10,02
Granaries,	19	1,265	Cereals,	: :	13,18
Ice-houses,	21	570	Fruits, berries, and nuts,		8,54:
Outbuildings,	12	590	Hay, straw, and fodder,		44,97
Sheds,	33	2,410	Meats and game,		19,51
Shops,	9	735	Vegetables,		11,60
Tobacco barns,	4	1,250	Dunnant		\$717,02
	_	100	Property.		
Other buildings,	1	\$29,680	Land,		379,28
		1 0000	Buildings,		225,190
Machines, Implements, etc.		90.005	Mbissa immlements etc		90 60
Machines, Implements, etc. Carts, wagons, harnesses, etc.	-	20,925	Machines, implements, etc.,		29,680 67,866
Other buildings,  Machines, Implements, etc. Carts, wagons, harnesses, etc. Cultivators, Feed cutters,	130	20,925 511 109	Machines, implements, etc.,  Domestic animals, etc.,  Fruit trees and vines,		29,680 67,866 15,003

### COUNTY OF HAMPSHIRE. TOWN OF GREENWICH.

Products.			Animal Products - Con.		
Animal Products. Calf skins,	9	\$4,550 7	Manure, cords	1,134 14	\$4,236 5
Candles (use), lbs. Honey, lbs.	10 593	1 122	Wool: other than merino or Saxony, lbs.	960	179

COUNTY OF HAMPSHIRE. TOWN OF GREENWICH - Continued.

PRODUCTS AND PROPURTY.	Quantity	Value	PRODUCTS AND PROPERTY.	Quantity	Value
Clothing, Needle-work, etc.		\$247	Hay, Straw, and Fodder.		\$19,453
Hats (including " work on "), .	2,910	247	Hay, clover tons	811,	516
,,,			Hay, clover tons English tons meadow tons	754 2494;	13,197
Dairy Products.		\$14,288	meadow tons	2497)	2,195 15
Butter (sale), bs.	18,933	4,574	meanow tons millet tons not classified, tons Straw, tons Fodder, corn tons dry tons out tons rye tons Beets (for stock), but Turnips (for stock), but	54	503
(use), lbs. Cheese (sale), lbs.	7,694	1,869	Straw, tous	5.3 211 <sub>2</sub>	629 185
	630	62	dry tons	140	1,407
Milk, gals.	89,220	7,723	oat	47.47	579
Food Products.		\$478	Beets (for stock) lons	5 73	50 25
	7.501	199	Turnips (for stock), bu.	832	57
Canned fruit (use), lbs. Dried fruit (use,, lbs.	1,721 270	133	Meats and Game.	1	\$4,669
fee, tons	104	82	Beef,	8,850	535
Maple molasses (sale), gals. (use), als.	24 32	29 33	Mutton, lbs.	1,585	165
Pickles (use), bls. Vinegar (sale), cals.	635	s	Pork, lbs.	35,516	2,086
Vinegar (sale), rals. (use), gals.	635 143	89 25	Veal, lbs.	15,995	1,883
(dse), g.ns.	140	-9	1 cgetables.		\$3,595
Liquors and Beverages.	1	\$561	Asparagus, b'nch'		2
Cider (sale),	4,592	233	Beans, bu. string and shell . bu.	121 ½ 20	213 15
(use),	3,833	205 29	Beets, table bu.	94	ភូម
(use), cals.  (use), cals.  (use), cals.  (use), gals.  (use), gals.	20	13	Cabbage, heads Carrots, bu.	2,830 452	$\frac{125}{212}$
Wine (sale), gals.	40	40 41	Cauliflower, heads	12	1
(use), gais.	41	41	Corn, green bu.	41	26
Poultry Products.	1	\$2,986	Cucumbers, bu.	5 140	117
Foras doz.	11,508	2,348	Parsnips, bu.	112	1
Eggs, doz. Feathers, lbs. Manure, hen and bird bu. Paultry dressed chickens, lbs.	75	5	Pease, bu.	12 43	8 42
Manure, hen and bird . bu. Poultry, dressed : chickens, lbs.	\$38 2,069	263 332	Potatoes, bu.	3,516	1,768
Poultry, dressed : other than	2,000	002	Pumpkins, lbs.	74,000	319
chickens, geese, and turkeys, lbs.	240	38	Rhubarb, lbs. Squashes, lbs.	3.965	2 88
reis.	±±0	00	Tomatoes, bu.	5	$\frac{4}{77}$
Wood Products.		\$4,231	Catbage,         heads           Carrois,         bu.           Carrois,         heads           Corn, green.         bu.           Cucumbers,         bu.           Onions,         bu.           Pease,         bu.           green.         bu.           Potatoes,         bu.           Pumpkins,         ibs.           Rhubarb,         lbs.           Squashes,         lbs.           Tomatoes,         bu.           Not classified,         bu.	176	511
Ashes (use), bu. Firewood (sale), cords	766	172			
Firewood (sale), cords (use) cords	141½ 718	342 <b>1,</b> 528	Property.		
Lumber (sale), M ft.	45	568		10.0001	A07 003
(use), Mft.	$\frac{431_2}{2,927}$	478 1,143	Land. acres	10,8984	\$87,061
Railroad sleepers,	2,321	1,140	Hay (used for), acres	1,336 \	16,584
Wooden Goods.		\$20	Principal crops (used for), acres	4613	4,854
Axe handles (sale),	60	20	Market gardens, acres	$\frac{14^{+}_{2}}{16^{+}_{4}}$	40 293
		· ·	Orchards, acres Other cultivated, acres	8212	584
Other Products.		\$12	Uncultivated:		
Hops, lbs.	10	3	Permanent pasture, acres	4,217	19,746
Soit soap (use), bbls.	214	9	Other unimproved, acres Unimprovable, acres	889 90	1,125 300
Ccreals.		\$4,831		30	8.70
Buckwheat, bu.	349	262	Woodland: Over 30 years' growth, acres	792	22,350
Corn, Indian bu.	5,290	3,230	Of 30 years or less, acres	3,498	21,185
11011	78 868	54 436	1		
Oats,	1,156	4:36 845	Buildings.		\$72,250
			Dwelling-houses,	77 82	43,950 25,300
Fruits, Berries, and Nuts.			Carriage-houses,	9	8:30
Apples, bu.	10,280		Granaries,	6 4	260 175
Blackberries, qts.	25 850	3 69	Ice-houses,	6	110
Butternuts, bu.	62	30	Sheds,	7 3	350 550
thestnuts, bu.	100	2 3	Shops,	- 3	550 725
Crab-apples, bu.	42	22 22			
Cramberries, bbls.	101	22 378	Matchines, Implements, etc.		\$12,251
Currants, qts. Grapes, bu.	150 40	15 88	Carts, wagons, harnesses, etc.,	54	8,638 213
Melons,	240	20	Feed cutters,	16	69
Pears, bu. Plums, bu.	31	51 27	Harrows,	67	293
Quinces, bu.	8 4	16	Hay cutters,	16	63 95
Raspberries, qts.	8	1	Horse rakes,	24	276
Shellbarks, bu	8 75	12	Implements,	43	653 1,310
Strawberries, qts.					

COUNTY OF HAMPSHIRE. TOWN OF GREENWICH — Concluded.

PRODUCTS AND PROPERTY.	Quantity	Value	PRODUCTS AND PROPERTY. Quantity	Value
Machines, Implements, etc.—Con.			Fruit Trees and Vines - Con.	
Plows,	115 5	\$468 31	Pear,	\$177 39
Other machines,	-	112	Quince,	11 29
Domestic Animals, etc.		\$27,261	Walnut, 9	7
Bees (swarms of),	35 13	245 290	Grape vines, 30	24
Calves,	61 10	$\frac{491}{476}$	Aggregates.	
Ducks,	10 65	95 35	Products.	\$62,441
Heifers,	88 2,903	1,733 1,426	Animal products,	4,550
Hoge,	85	1,206	Clothing, needle-work, etc.,	$\frac{247}{14,288}$
Horses,	105	9,295	Food products,	478
Lambs,	48	157	Liquors and beverages,	561
Milch cows,	255 26	7,830	Poultry products,	2,986
Oxen,	30	1,820 7	Wood products,	4,231
Pigs,	160	606	Wooden goods,	20
Sheep: other than merino or			Cereals,	4,831
Saxony,	167	571	Fruits, berries, and nuts,	2,520
Steers,	36	972	Hay, straw, and fodder	19,453
Other animals,	-	6	Meats and game,	4,669
7	1	40.005	Vegetables,	3,595
Fruit Trees and Vines.	• •	\$3,005	Property.	\$201,828
Apple,	3,033	2,500		1 '
Butternut,	97	62	Land,	87,061
Cherry,	17	19 45	Buildings,	
Chestnut,	106 19	40 30	Machines, implements, etc.,	0
Crab-apple,	224	62	Fruit trees and vines,	

### COUNTY OF HAMPSHIRE. TOWN OF HADLEY.

Honey,   168.   149   28,023   Cider (sale),   gals.   1,390   (sale),   sales,   15,168   (sale),   sales,   15,168   (sale),   sales,   15,168   (sale),   sales,   15,168   (sale),   sales,   15,168   (sale),   sales,   sale	\$159 2 1 156 \$1,010 87 863 31 29 \$282 130 2
Beeswax (sale),   lbs.   16   6   6   6   6   6   6   6   6	\$1,010 \$1,010 \$7 863 31 29 \$282 130 2
Beeswax (sale).         Ibs.         16 c alf skins.         5 lides.         Tomato plants.         7,495           Candles (use),         lbs.         18 lides.         2 lides.         Liquors and Beverages.         Liquors	\$1,010 \$7,863 31 29 \$282 130 2
Carlles (use), bs. bs. d. d. d. d. d. d. d. d. d. d. d. d. d.	\$1,010 87 863 31 29 \$282 130 2
Hides,	\$7 863 31 29 \$282 130 2
Honey,   Ibs.   740   155   28,023   Polts,   1,390   Polts,   1,390   Polts,   1,212   261   Wool: other than merino or Saxony,   Ibs.   1,212   261   Wine (use),   1,212   261   Wine (use),   1,212   261   Wine (use),   1,212   261   Wine (use),   1,212   261   Wine (use),   1,212   261   Wine (use),   1,212   261   Wine (use),   1,212   261   Wine (use),   1,212   261   Wine (use),   1,212   27   28   29   29   29   29   29   29   29	\$7 863 31 29 \$282 130 2
Pelts   9   10   10   (use)   15,168   15,168   Wool: other than merino or Saxony,   1bs.   1,212   261     Cider, boiled (use)   1,212   29     Clothing, Needle-work, etc.   \$118   Nursery Products.   29   Nursery Reducts   12   17     Nursery Products   12   17     Nursery Reducts   12   17     Nursery Reducts   12   17   Nursery Reducts   15,168   49   10   10   10   10   10   10   10   1	\$63 31 29 \$282 130 2
Wool: other than merino or Saxony, lbs.   1,212   261   Cider, boiled (use),	\$29 \$282 130 2
or Saxony, lbs.   1,212   261   Wine (use), gals.   29    Clothing, Needle-work, etc.   \$118   Narsery Products.      Carpeting, rag (sale),	\$282 130 2
Carpeting, rag (sale), yds. 400 88 400 4 88 400 4 88 400 4 88 400 4 88 400 4 80 400	130 2
Mats (sale),	2
$\begin{array}{c ccccccccccccccccccccccccccccccccccc$	
Stockings (sale), pairs 27 17 vines,	150
Pairy Products \$93,826   Poultry Products	190
	\$10,405
Butter (sale), lbs.   69,423   18,487   Eggs, doz.   30,575   (use), lbs.   25,618   7,136   faney doz.   500	7,281
(use), lbs.   25,618   7,156   fancy doz.   500   Cheese (sale), lbs.   230   59   Feathers, lbs.   26	475 3
(use) lbs.   100   12   Manure, hen and bird . bu.   1,728	708
Cream, gals. 1,925 1,672 Poultry, dressed : chickens, lbs. 10,742	1,900
chickens, geese, and tur-	
Food Products	38
Canned fruit (use), lbs.   6,040   912	\$14,291
Catsup (use), qts.   26   6   Wood Products     \$ Dried fruit (use), lbs.   135   10   Ashes (sale), bu.   18	5
Tiorse radish, grated (use), bot's 31 6 (use), bu. 2,694	810
1ce,	56 23
(use), gals. 13 11 Fence rails (use), cords 1.695	3,387
Pickies (sate),	3,321
Vinegar (sale), gals. 335 60 Lumber (sale), Mit. 46	2,570 613
(use), gals. 937   155   Posts, fence (sale), 200	16
Greenhouse Products \$30   (use),	$\frac{41}{3,408}$
Flowers leaves and vines cut 25 Shingles (sale) M 13	32
Plants, flowering and other 5 (use), M 3	9

# ${\bf AGRICULTURAL\ PRODUCTS\ AND\ PROPERTY-Continued}.$

COUNTY OF HAMPSHIRE. TOWN OF HADLEY -- Continued.

Wooden Goods.	\$3; 2,15; 10; 23,09; 8; 2; 2; 47; 100; 21;
Brooms (sale),	2,15 109 23,099 80 22 22 47,100
12   3   3   6360   363   6360   363   6360   636	23,09: 23,09: 8: 2: 2: 47: 10:
District (use),   12   1   1   1   1   1   1   1   1	109 23,099 88 23 24 47 100
Ox-yokes (use),     1     1     1     Peppers,     but. Polatocs,     247,908       Other Products.     \$56,584     Peppers,     but. Polatocs,     but.	23,095 Si 23 23 473 106
Other Products.	83 23 47 100
Tobacco, lbs.   545,653   55,813   Property.	23 23 477 100
Tobacco, lbs.   545,653   55,813   Property.	477
Tobacco, lbs.   545,653   55,813   Property.	100
Tobacco, lbs.   545,653   55,813   Property.	21
Tobacco, lbs. 545,653 55,813 Property.	2,47
Tobacco, lbs. 545,653 55,813 Property.	-,41
2 1 200 201	
Cereals. $ \cdot  \cdot  \$29,691 $   I and gares   12 2051	
Eana. acres 15,525	\$633,113
Buckwheat, bu. 267 185 Cultivated : Corn, Indian bu. 44,984 23,203 University (1972) 23,203 University (1972) 23,203	004.01
	261,866 $192.179$
Cats,	550
Rye, bu. 5,509 3,585 Nurseries,	1,050 1,510
Rye,         bu.         5,009         3,585         Nurseries,         acres         61           Fruits, Berries, and Nuts.         \$6,963         Other cultivated,         acres         1,571	59,99
Apples, bu. 16,496 4,441	.
Blackberries	0000
Blueberries, qts.   30   2   Permanent pasture, acres   2,6267     Buttermas,	68,905
Butterness, bu. $\begin{vmatrix} 26 \\ 3 \end{vmatrix}$ $\begin{vmatrix} 6 \\ 0 \end{vmatrix}$ Other unimproved, acres $\begin{vmatrix} 686^4 \\ 0 \end{vmatrix}$ Cherries,	
Citron, lbs. 650 8 Mines, quarries, pits, etc., acres 20 Crab-apples, bu. 24 8	400
Cranberries, bbls.   273   4   Woodland :   Currants,	
Consoliumina at a la cita de la c	12,40
Grobes Grapes,	27,21:
seedings, acres 1	4
Mejons,	
Phims, bu.   24   54   Buildings.	\$416,14
Quinces, bu. $\frac{811^2}{128}$ $\frac{121}{12}$ Dwelling-houses, 288	263,59
Shellbarks, bu. 91 169 Carriage-houses	116,800 4,170
Strawberries, qts.   22,811   1,651   Granaries,	5,37
	1,180
They, Strate, and Fountr. Outbuildings,	76
Hay, clover tons 99 1,315 Sheds,	3,310
meadow tons   38212   4,271   Stables	2,170
millet	33,29
$ \begin{array}{c ccccccccccccccccccccccccccccccccccc$	2,62
Fodder, barley tons 21 25 655	
$\begin{array}{cccccccccccccccccccccccccccccccccccc$	\$55,079
oat tons 1231; 1,434 Carts, wagous, harnesses, etc.,	39,37
Straw,	1,000
	1,713
Meats and Game.     \$21.464     Hay cutters, 11 lay tedders, 140 llay tedders, 120 llay tedders, 120 llay tedders, 130 ll	5d1 (H)
Meats and Game. • \$21,461   Hay tedders,	389
Beef,	2,66
Pork,	4)
Veal, 1bs.   3,510   209   Mowing machines,   146	4,341 1,711
Translation   Reaping machines, 6	242
segenties.	3:
Asparagus, b'nch's 4,160 317 Other machines,	9,
string and shell bu. 41 46 Towards duimals etc	\$131,520
Beet greens         .         .         bn.         5         5         pointesset Archites, etc.           Beets, table         .         .         bu.         108         53         Bees (swarms of),         .         59	20
Cabbage, heads   47,676   2,967   Bulls,	1,11
Carrots,         .         .         bu.         1,048         281         Calves,         .         281           Cauliflower,         .	2,250
Celery, b'uch's 290 34 Dogs,	307
Corn, green bu. 679 382 Ducks, 16	4,91
Cucumbers, bu. 113 109 Heifers, 265 100 1 Hens and chickens, 9,278	5,87:

COUNTY OF HAMPSHIRE. TOWN OF HADLEY - Concluded.

PRODUCTS AND PROPERTY.	Quantity	Value	PRODUCTS AND PROPERTY. Quantity	Value
Domestic Animals, etc Con.			Aggregates.	
Hogs	470 414	\$4,845 48,305		\$389,840
Lambs,	73	254 46,873	Animal products,	28,455
Milch cows,	1,245 125	8,140	Dairy products,	
Pigeons,	81 656	2,238	Food products,	3,053
Pigs, Sheep: other than merino or			Hothouse and hothed products,	
Saxony,	293 85	1,166 2,015	Liquors and beverages,	1,010 282
Other animals,	-	235	Poultry products,	10,403
Fruit Trees and Vines.	1	\$17,105	Wood products,	14,291 1,293
Apple,	8,441	12,6:0	Other products,	56,58
Butternut,	32	61	Cereals,	
Cherry,	47 61	64 75	Hay, straw, and fodder,	88.486
Crab-apple,	30	45	Hay, straw, and fodder,	21,46- 33,730
Hickory,	47 750	195 373		1
Pear,	870	1,351	Property.	01,283,163
Plum,	447 654	297 457		633,114 446,14
Shellbark,	253	1,107	Machines, implements, etc.,	
Walnut,	15 334	45 402	Domestic animals, etc.,	131,520 17,10

### COUNTY OF HAMPSHIRE. TOWN OF HATFIELD.

		Poultry Products - Con.			Products.
\$307	651	Manure, hen and bird . bu.	\$15,543		Animal Products.
661	4,846	Poultry, dressed : chickens, 1bs.	2	4	Beeswax (sale), lbs.
11 6	50 20	Poultry, dressed: geese, . lbs.	ī l	4	(use), lbs.
6	20	Pouitry, dressed: turkeys,. lbs.	10	50	Candles (use), lbs.
\$3,533		Wood Products.	4	2	liides,
17	54	Ashes (sale), bu.	16 15,509	80 2,482	Honey, lbs.
223	727	(use), bu.	15,505	2,482	Manure, cords Wool: other than merino
880	265	Firewood (sale), cords	1	13	or Saxony, lbs.
2,060	734	(use), cords			\ <del>-</del>
110 241	10	Lumber (sale), M ft.	\$49,085		Dairy Products.
241	18 12	(use), M ft. Posts, fence (use),	9,447	39,514	Butter (sale), lbs.
~	1	Tosts, Tence (use),	4,550	19.580	(use), lbs.
\$7		Wooden Goods.	\$5,083	187,433	Milk, gals.
2	10	Barrels (use),	\$1,747		Food Products.
5	4	Baskets (use),	762	3,691	
\$100,208		60 70 7	26	94	Canned fruit (use), lbs. Catsup (use), gts.
		Other Products.	54	515	Dried fruit (use, lbs.
195	4,200	Corn, broom lbs.	645	814	Ice tons
6	50	Hops, lbs. Seeds, garden, field, and	117	.71g	Pickles (use) bbls.
25	1,300	flower lbs.	34 109	225 743	Vinegar (sale), gals. (usc., gals.
4	1	Soft soap (sale), bbls.	103	140	(use, gals.
40	9	(use), bbls.	\$299		Greenhouse Products.
99,938	929,993	Tobacco, lbs.	27	_	Flowers, leaves, and vines, cut.
\$21,014		Cereals.	272	-	Plants, flowering and other .
12	16	Buckwheat, bu.	\$43		Hothouse and Hothed Products.
16,623	33,395	Corn, Indian bu.	27	15,050	
118 2,212	167 5,260	pop bu.	i	50	Cabbage plants,
1,552	2,802	Oats, bu. Rye, bu.	15	613	Tomato plants,
107	147	Wheat, bu.	l i	1	Tomato I mars,
		meat,	\$988		Liquors and Beverages.
\$3,912		Fruits, Berries, and Nuts.	345	9,582	Cider (sale), gals.
3,396	16,538	Apples, bu.	585 38	13,032 71	(use), gals.
5	20	Butternuts, bu.	20	16	Cider, boiled (use), gals. Wine (use), gals.
9	4	Cherries, bu.		10	Wille (use), gais.
10	362	Citron, lbs.	\$100		Nursery Products.
17 30	301	Crab-apples, bu.	100	100	Trees, fruit
1	8	Currants, qts. Gooseber <b>ries</b> , qts.		1	
105	48	Grapes, bu. (	\$3,385		Poultry Products.
15	235	lbs.	2,390	12,570	Eggs doz.
1	15	Huckleberries, qts.	10	75	Feathers, lbs.

COUNTY OF HAMPSHIRE. TOWN OF HATFIELD - Concluded.

PRODUCTS AND PROPERTY.	Quantity	Value	PRODUCTS AND PROPERTY.	Quantity	Value
Fruits, Berries, and Nuts - Con.			Buildings - Con.		
Pears, bu.	237	\$193	Shops,	18	\$2,475
Plums, bu.	812	20	Storehouses,	11	4,950
Quinces, bu. Raspberries, qts.	27.12 8	51 1	Tobacco barns,	153	56,600 1,780
Strawberries, qts.	486	58	other bandings,		1,130
Hay, Straw, and Fodder.	i	\$45,971	Machines, Implements, etc.		\$29,721
Hay, clover tons	1021,	1,386	Carts, wagons, harnesses, etc., Cultivators,	203	17,901 908
English tons	946	14,103	Feed cutters,	71	401
meadow tous	1,568 509	19,147 7,202	Harrows,	158	1,029
not classified, tons Straw, tons	1504	1,937	Hay cutters,	48 59	129 571
Fodder, barley tons	6	30	Horse hoes,	23	366
corn tons	25313 6135	1,234 3,129	Horse rakes,	83	1,307
dry tons	501/	619	Implements,	3	873 340
rye tons	7.12	69	Mowing machines,	94	3,432
Beets (for stock), bu.	104 293	16	Plows,	243	1,473
Turnips (for stock), bu.	290	67	Seed sowers,	7	75 616
Meats and Game.		\$8,000	other machines,		0.19
Beef, lbs.	39,900	2,655	Domestic Animals, etc.		\$67,256
Pork, lbs.	90,608	5,006	Bees (swarms of),	6	27
Veal, lbs.	5,255	339	Bulls,	13 151	315 1,188
Vegetables.		\$16,733	Colts,	25	1,155
	320	\$10,135	Dogs,	1 36	252
Asparagus, b'nch's Beans, bu.	69	110	Ducks,	13 15	11 32
string and shell . bu.	1412	31	Heifers,	165	2,763
Beet greens, bu. Beets, table bu.	3014	1	Hens and chickens,	5,699	2,972
Beets, table bu. Cabbage, heads	52,480	19 2,669	Hogs,	927 921	2,594 30,355
Carrots, bu.	8	5	Milch cows,	443	17,130
Cauliflower, heads Celery, b'neh's	70 790	95	Pigs	442	2,372
Celery, b'neh's Corn, green bu.	129	76	Sheep: other than merino or Saxony,	303	1,678
Cucumbers, bn. {	431/2	37	Saxony,	67	3,323
Horse radish, Ibs.	1,750 7	5	Other animals,	-	769
Horse radish, lbs. Lettuce, heads	240	6	Fruit Trees and Vines.		311 777
Onions, bu.	611	409			\$11,777
Parsnips bu. Pease, green bu.	8	4	Apple,	3,700	9,029
Pease, green bu. Peppers, bu.	37 314	47 4	Cherry,	18	47
Potatoes	28,153	11,833	Crab-apple,	39	70
Pumpkins, lbs. Rhnbarb, ibs.	12,035	118	Hickory,	286	51   225
Rhnbarb, lbs. Squashes, lbs.	355 24,150	$\begin{vmatrix} 16 \\ 341 \end{vmatrix}$	Pear,	387	960
Tomatoes, bu.	73	41	Pear,	75	410
Turnips, table bu.	81	61	Pomegranate,	199	5 201
Not classified,	-	767	Walnut,	15	32
Property.			Grape vines,	228	440
Land. acres	8,62814	\$403,677	( managed as		
Cultivated:		i	Aggregates.		
Hay (used for), acres Principal crops (used for), acres	1,801 1,858 <sup>1</sup> 5	159,121 167,195	Products.		\$273,568
Market gardens, acres	1,035,5	112	Animal products,		15,543
Nurseries, acres	11 <sub>2</sub> 43 <sub>1</sub>	475	Dairy products		49,085 1,747
Orchards, acres Other cultivated, acres	281 <sub>4</sub> 427.1 <sub>6</sub>	2,632 $20,841$	Greenhouse products,		299
Other cultivated, acres	7-1/8	20,541	Hothouse and hothed products, .		43
Uncultivated:			Liquors and beverages,		988 100
Permanent pasture, acres Other unimproved, acres	1,47214	23,208 12,137	Poultry products,		3,385
Unimprovable, acres	305¼ 305¼	2,216	Wood products,		3,533
		, í	Wooden goods, Other products,		100,208
Woodland:	53318	14,562	Cereals,		21,014
	1,77134	31,178	Cereals, Fruits, berries, and nuts, Hay, straw, and fodder,		3,912
Over 30 years' growth, acres Of 30 years or less, acres			Meats and game,		48,971 8,000
		15100 070	Vegetables,		16,733
		\$439,372			
Of 30 years or less, acres  **Enildings**.  Dwelling-houses,	181	241,350	Property		3981 802
Of 30 years or less, acres  Buildings.  Dwelling-houses, Barns,	181 196	241,350 104,100	Property.		\$981,803
Of 30 years or less, acres  Buildings.  Dwelling-houses, Barns, Carriage-houses,	181	$\begin{array}{c} 241,350 \\ 104,100 \\ 10,829 \end{array}$	Land,		433,677
Of 30 years or less, acres  Buildings.  Dwelling-houses, Barns, Carriage-houses, Granaries, Ice-houses,	181 196 21 40 35	241,350 104,100 10,829 5,245 3,750	Land, Buildings, Machines, implements, etc.,		$\begin{array}{c} 433,677 \\ 439,372 \\ 29,721 \end{array}$
Of 30 years or less, acres  Buildings.  Dwelling-houses, Barns, Carriage-houses, Granaries,	181 196 21 40	241,350 104,100 10,829 5,245	Land,		$\substack{433.677 \\ 439,372}$

COUNTY OF HAMPSHIRE. TOWN OF HUNTINGTON.

PRODUCTS AND PROPERTY.	Quantity	Value	PRODUCTS AND PROPERTY.	Quantity	Value
Products.			Wooden Goods.	Ţ	\$82
Animal Products.		\$6,350	Axe handles (sale),	42	11
Beeswax (use), lbs.	8	2	Baskets (use),	27 12	11 4
Beeswax (use), los. Calf skins, . Candles (sale', lbs. Hides, . Honey, lbs. Manure, eords Pelts, . Wool, merino lbs. Wool, Saxony Wool ther than merino	11 20	10	Brooms (use),	6	2
(use lbs.	339	5 41	Hammer handles (sale),	264	35
Hides,	2	6	Ox-bows (use), pairs Ox-yokes (use),	22 8	5 8
Honey, lbs.	453 1,429	5,999	Ox-yokes (use),	i	3
Pelts,	3	4	Other Products.		3151
Wool, merino lbs.	16	3		1	\$154
Wool: other than merino	200	38	Hops, lbs. Soft soap (use), bbls.	11 36½	3 151
or Saxony, lbs.	793	155		00/2	
			Cereals.		\$3,275
Clothing, Needle-work, etc.	· ·	\$68	Barley, bu. Buckwheat. bu. Corn, Indian bu. pop bu. Oats. bu. Rye, bu.	23 62	19 46
Carpeting, rag (sale), . yds.	137	68	Corn, Indiau bu.	3,367	2,383
Dairy Products.		\$25,304	pop bu.	1912	27 271
Putton (colo) lhe	16,806	4,157	Pve bu	616 741	529
(use), lbs.	12,706	3,013			
Cheese (sale) lbs.	180	22	Fruits, Berries; and Nuts.		\$5,697
(use), lbs. (use), lbs. Cheese (sale), lbs. (use', lbs. (use', gals, Milk, gals.	280 72	34 119	Apples, bu. Blackberries, qts.	21,660	4,459
Milk, gals.	93,264	17,959	Blackberries, qts.	2,050 350	167 32
Food Products.		\$4,423	Butternuts, bu.	56	18
	25	12	Blackberries,   qts.	30	92 27
Canned fruit (sale), lbs.	3.802	840	Citron lbs.	13 450	1 6
(use), lbs. Catsup (use), qts. Dried frnit (use), lbs.	27	9	Crab-apples, bu.	58	27
Dried fruit (use), lbs.	415 38	24 8	Cranberries, bbls.	808	3 66
Horse radish, grated (use), bot's lee, tons	215	182	Grapes, bu.	148	\$54
Maple molasses (sale), gals. (use), gals.	199	202	lbs.	395	18
(use), gals.	229 16,316	226 1,530	Mangoes bu	85 5	6 2
Maple sugar (sale), lbs. (use), lbs.	6,935	603	Melons,	132	10
Pickles (use) hhls.	2,105	53 427	Peaches, bu.	8 168½	16 141
Vinegar (sale), gals. (use), gals.	1,931		Plums bu.	45	81
(1120),			Quinces, bu.	41	65
Hothouse and Hothed Products.		\$11	Raspberries, qts.	16 6	2 12
Cabbage plants,	1,034	6	Huckleberries,   qts.	898	93
Tomato plants,	135	5			
Liquors and Beverages.		\$1,731	Hay, Straw, and Fodder.		\$24,800
Cliden (==l=) cmlc	16,585	1,003	Hay, elover tons English tons meadow tons	1,607	571 19,764
Cider (sale),       . gals.         (use),       . gals.         Cider, boiled (sale),       . gals.         (use),       . gals.         Wine (sale),       . gals.         (use),       . gals.	10,924	646	meadow tons	101	1,050
Cider, boiled (sale), gals.	10	17	millet tons not classified tons	7	72
Wine (sale) gais.	113	, 58	not classified tons	40 58	381 592
(use), gals.	1 3	5	Fodder, corn tons	200	923
			dry tons	1091/2	476
Nursery Products.		\$10	Beets (for stock) bu.	75 78	845 20
Trees, fruit	10	10	Straw, tons Fodder, coru . tons dry . tons oat . tons Beets (for stock), . bu. Turnips (for stock), . bu.	361	106
Poultry Products.	1	\$2,720	Meats and Game.		\$4,552
		1,667		27,146	1,691
Eggs, doz. Feathers, lbs. Manure, hen and bird . bu.	9,177 206	1,007	Beef, lbs.	1,990	1,031
Manure, hen and bird . bu.	624	305	Mutton, lbs. Pork, lbs. Veal, lbs.	42,552	2,609
Poultry, dressed: chickens, lbs.	624 3,986 10 110	709 2	Veal, Ibs.	1,749	137
Poultry, dressed: geese, . lbs. Poultry, dressed: turkeys, . lbs.	10 110	17	Vegetables.		\$7,046
Poultry, dressed : other than			Asparagus, b'neh's	75	7
chickens, geese, and tur- keys, lbs.	20	5	Beans, bu.	25	48
3 ,			Beets, table bu. Cabbage, heads	1,279	15 67
Wood Products.		\$12,541	Carrots, bu.	15	67 7
Ashes (sale), bu.	10	207	Corn, green bu. Cucumbers, bu.	423 16	260 18
Bark, bu.	1,110 69	307 348	Cucumbers, bu.	550	2
Charéoal (use), bu.	50	5	Horse radish lbs.	145	3
Fence rails (use),	220 539	1,S25	Lettuce, heads Onions, bu.	175 18	5 14
Firewood (sale), cords (use), cords	1,053	3,095	Parsley, bu.	1	1
Lumber (sale), M ft.	3271/2	3,034	Parsnips, bu.	2	$\frac{1}{25}$
(use), M ft. Posts, fence (sale),	19414 300	1,958 45	Pease, green bu. Potatoes, bu.	7,862	3,907
	5,388	1,916	Pumpkins, lbs.	61,100	728
Railroad sleepers,		1 976	i rumpkins	1 01.100	(2)

COUNTY OF HAMPSHIRE. TOWN OF HUNTINGTON — Concluded.

Products and Property.	Quantity	Value	PRODUCTS AND PROPERTY.	Quantity	Value
Vegetables - Con.			Domestic Arimals, etc Con.		
Rhubarb, lbs.	475	\$9	Dogs	40	\$429
	12,446	169	Ducks,	4.1	322
Tomatoes, bu.	50	44	Guinea fowls,	22	` `
Turmps, table bu.	154	69	Halfores	126	2.719
Not classified	-	1,645	Heneral Hens and chickens,	2,611	1,205
			Hogs,	126	1,724
Property.			Horses,	157	12,500
			Lambs,	60	2114
Land. acres	14,625	\$142,288	Milch cows,	265	9,460
Cultivated:	7.00022	07 507	Oxen,	55	4,065
Ilay used for), acres	1,93634	37,526	1 198,	161	522
Principal crops (used for), acres	3231 <sub>4</sub> 23 <sub>4</sub>	8.154 225	Sheep: other than merino or	***	0 111
Market gardens, acres	212	170	Saxony,	188	602
Nurseries, acres Orchards, acres	13312	3,160	Steers,	103	2,983 19
Orchards, acres Other cultivated, acres	2414	475	Turkeys,	- 0	207
Other chavated, acres	-*-'s	410	Other animals,	_	211
Uncuitivated:			Fruit Trees and Vines.		\$11.50
Permanent pasture, acres	6,56715		Apple,	8,531	9,772
Other unimproved acres	48214	3,264	Aprient,	2	3,112
Unimprovable, acres	1,098	216	Butternut,	98	107
*** N				127	152
Woodland:			Cherry,	102	119
Over 30 years' growth, . acres	1,24112	20,096	Crab-apple,	31	36
Of 30 years or less, acres	2,81215	25,031	Hickory,	44	62
70 11 74			Peach,	7.5	56
Buildings.		\$105.921	Pear,	287	349
Dwelling-houses,	114	83,040	Plum,	120	. 157
Barns,	141	35,350	Quince,	160	165
Carriage-houses,	36	3,135	Shellbark,	10	10
Cider mills,	10	1,020	Walnut,	155	166
Granaries,	6	170	Grape vines,	197	205
Grist and saw mills	3	2,400	,		
Hen-houses,	10	485			
Ice-houses,	20	459			1
Outbuildings,	14	517	Aggregates.		
Sheds,	146	5,805			4
Ehops,	18	1,200	Products.		\$93,764
Stables,	5 7	275	Animal products,		6,350
Storehouses,	7	855	Clothing, needle-work, etc.,		lis
Sugar-houses,	26	1,155	Dairy products.		25,304
Other buildings,	- 1	525	Dairy products,		4,423
	1		Food products, Hothbuse and hothed products, Liquors and beverages,		. 11
Machines, Implements, etc.		\$19,097	Liquors and beverages		1,731
Carts, wagons, harnesses, etc.,	_	13,049	Nursery products,		10
Cultivators,	54	228	Doubleurt time-Inut:		2.720
Feed cutters,	21	130	Wood products, Wooden goods, Other products, Cereals,		12,541
Harrows,	73	569	Wooden goods,		82
Hay cutters,	. 51	146	Other products		154
Hay tedders,	5	165	Cereals		3.275
Horse takes,	43	802			5.634
Implements	-	1,255	Fruits, berries, and nuts, Hay, straw, and fodder, Meats and game,		24,800
Mowing machines,	53	2,019	Meats and game,		4,552
l'lows,	129	740	Vegetables,		7,046
(3) 1	-	196			2012 00:
Other machines,			Property.		\$348,694
, in the second		5 to 010			
Pomestic Animals, etc.		\$40,019	Land,		142,258
, in the second	14	68	Land,		105,921
Pomestic Animals, etc.	14 9	68 615	Machines, implements, etc.,		105,921 19,097
Pomestic Animals, etc. Bees (swarms of),	14	68 615 1,396	Land. Buildings, Machines, implements, etc., Domestic animals, etc., Fruit trees and vines,		105,921

### COUNTY OF HAMPSHIRE. TOWN OF MIDDLEFIELD.

Products.			Cothing, Needle-work, etc.
Animal Products.		\$6,883	Carpeting, rag (sale), yds. 300 5 Shirts (sale), 4
Calfiskins,	10	. 7	Socks (sale), pairs 12
Candles (use), lbs.	413 22	$\frac{52}{71}$	Paira Products \$15,78
Honey, lbs.	236	46	
Manure, cords	1,864	4,900	Butter (sale), lbs. 19,234 4,73
Pelts,	16	8	(use),
Wool, merino lbs.	1,759	492	Cheese (sale),
Wool, Saxony lbs.	4	1	(use)
Wool: other than merino			Cream, gals. 500 500
or Saxony, lbs.	3,011	806	Milk, gals. 80,903 8,460

# AGRICULTURAL PRODUCTS AND PROPERTY—Continued. COUNTY OF HAMPSHIRE. TOWN OF MIDDLEFIELD—Continued.

PRODUCTS AND PROPERTY.	Quantity	Value	PRODUCTS AND PROPERTY.	Quantity	Value
Food Products.		\$4,399	Hay, Straw, and Fodder - Con.		
Canned fruit (use), lbs. Catsup (use), qts.	3,385 46	471 9	Beets (for stock), bu. Turnips (for stock), bu.	274 880	\$81 270
Catsup (use), qts. Dried fruit (use), lbs. Horse radish, grated (use), bot's	114 6	9	Meats and Game.	l	\$8,117
Ice, tons	70 210	63 209	Beef, lbs.	64,861	5,436
(use), gals.	211	216	Mutton, lbs.	9,850 31,130	531 1,856
Maple sugar (sale), lbs. (use), lbs.	26,754 5,610	2,708 542	Veal, lbs.	4,574	294
Pickles (use), bbls.	445	1 65	Vegetubles.		\$4,594
Vinegar (sale), gals. (use), gals.	588	105	Beans, bu.	6512	122
$Greenhouse\ Products.$		\$12	Cabbage, heads Carrots, bu.	2,500 $250$	175 80
Flowers, leaves, and vines, cut .	-	1	Celery b'nch's Cucumbers, bu.	12	1 3
Plants, flowering and other .	_	11	Onions bu	155	111 5
Liquors and Beverages.	• •	\$264	l'otatoes, bu.	6,493	2,994
Cider (sale), gals. (use), gals.	350 3,842	21 192	Pumpkins, lbs. Squashes, lbs.	79,600 1,360	107 20
Cider, boiled (use), gals.	146	51	Tomatoes, bu. Turnips, table bu.	6 145	4 66
Poultry Products.		\$2,484	Not classified,	-	906
Eggs, doz.	7,142	1,633	Description		
Feathers,	547	5 191	Property.		
Poultry, dressed: chickens, lbs. Poultry, dressed: geese, . lbs.	3,713 72	582 8	Land. aeres	15,455%	\$111,244
Poultry, dressed : turkeys, . lbs. Poultry, dressed : other than	438	63	Cultivated: Hay (used for), aeres	2,04612	39,722
chickens, geese, and tur-			Principal crops (used for), acres Market gardens, acres	$183^{1}_{4}$ $145^{1}_{2}$	4,346 3,232
keys, lbs.	8	2	Other cultivated, aeres	542	3,005
Wood Products.		\$4,855	Uncultivated:		
Ashes (use), bu. Bark, eords	784 64	168 883	Permanent pasture, acres Other unimproved, acres	7,256 156	32,229 420
Firewood (sale), cords (use), cords	319 1,081	914 2,922	Unimprovable, acres	887	120
Lumber (sale), M ft.	1812	194	Woodland:	0.457	20.005
(use), M ft.	27½	274	Over 50 years' growth, aeres Of 50 years or less, acres	2,457 1,782	20,395 7,775
Other Products.	1.500	\$750 300	Duil lives		alea nee
Hops, lbs. Soft soap (sale), bbls.	1,500	6	Buildings.  Dwelling-honses,	71	\$86,068
Tobacco, bbls.	3134 1,800	117 324	Barns,	126 9	28,940 710
Whiplashes (use),	30	3	Outbuildings,	9	303
Cereals.		\$2,190	Sheds,	42	$\frac{2,490}{170}$
Barley, bu. Buckwheat, bu.	342 148	263 104	Sugar-houses, Other buildings,	26	1,580 100
Corn, Indian bu.	1,766	1,107	other bindings,		100
Oats, pop bn.	21 1,387	$\frac{26}{662}$	Machines, Implements, etc.		\$11,903
Ryc, bn.	35	28	Carts, wagons, harnesses, etc., Cultivators,	36	7,570 197
Fruits, Berries, and Nuts.		\$2,034	Feed cutters,	54	39 281
Apples, bu. Blackberries, qts.	10,499 1,115	1,712 97	Hav cutters,	30	114 84
Butternuts, bu. Cherries, bu.	65	14	Hay tedders,	3	15
Crab-apples, bu.	59		Horse rakes,	35	515 878
Cranberries, bbls. Currants, qts.	2°3	19 8	Mowing machines,	36 95	1,000 533
Gooseberries, qts.	50 8	4 9	Plows,	2	15
Pears, bu.	911/	87	Other machines,	-	662
Plums, bu. Raspberries, qts.	1112 148	22 15	Domestic Animals, etc.		\$38,232
Strawberries, qts.	310	31	Bees (swarms of),	25	98
Huy, Straw, and Fodder.		\$19,738	Bulls,	11 160	510 1,930
Hay, clover tons English tons	32 1,442	344 14,315	Colts,	25 20	2,275 194
	1431/2	834	Heifers,	125	2,940 740
meadow tous	292	2,445	Hens and chickens,	1,581 52	801
not classified, tons	5812	560	Hogs,		
not classified, tons	58.12 6534 8012	560 346 537	Horses,	86 334	9,095 875

# ${\bf AGRICULTURAL\ PRODUCTS\ AND\ PROPERTY-Continued}.$

COUNTY OF HAMPSHIRE. TOWN OF MIDDLEFIELD — Concluded.

PRODUCTS AND PROPERTY.	Quantity	Value	PRODUCTS AND PROPERTY.	Quantity	Value
Domestic Animals, etc Con.			Aggregates.		
Oxen,	590 103 541	\$2,055 501 810 2,027 3,541 57	Products Animal products, Clothing, needle-work, etc., Dairy products, Food products, Greenhouse products, Liquors and beverages, Poultry products,		4,399 11 26 2,48
Fruit Trees and Vines. Apple,	6,648 3 99	\$9,150 7,830 3 63 16	Wood products, Other products, Cercals, Fruits, berries, and nuts, Hay, straw, and fodder, Meuts and game,		4,855 750 2,19 2,000 19,755 8,117
Chestnut,	13 44 20 30	16 290 40 16	Vegetables,  Property.		4,59 \$256,59
Pear, Plum, Quince, Shellbark, Grape vines,	350 110 52 4 124	605 104 44 10 113	Pomestic animals, etc.,		88,201

# COUNTY OF HAMPSHIRE. CITY OF NORTHAMPTON.

Products.			Poultry Products - Con.		
Animal Products.		\$18,606	Poultry, dressed: chickens, lb Poultry, dressed: turkeys, lb		\$1,132 39
Calf skins,	7 365	8 57	Wood Products.	1	\$9,974
Manure, cords Wool: other than merino	3,578	18,312	Ashes (sale), bu	l l	5
or Saxony, lbs.	1,145	229	(use), bt	i. 35 ords 1,932	5,852
Dairy Products.		\$74,679	(use), co Lumber (sale), M		2,040 396
Butter 'sale', lbs.	46,053	12,323	Lumber (sale), M (use), M		1.1
(use), lbs.	20,615	5,282	Posts, fence (use),	. 50	10
Cream, gals. Milk, gals.	776 330,185	945 56,129	Railroad sleepers,	. 3,805	1 618
	1		Other Products.		, \$19,670
Food Products.		\$159	Corn, broom	s. 12,900	, 175
Canned fruit (use), lbs.	250	60	Soft soap (sale), bl		S 5
Ice, tons Pickles (use), bbls.	130	66	Tobacco, bl		18,985
Vinegar (sale), gals.	211	35	1000000,	100,000	
(use), gals.	148	24	Cereals.		\$21,589
Greenhouse Products.		\$7,500	Buckwheat, bu	1. 499	266
		1	Coru, Indian bt		14,912 975
Flowers, leaves, and vines, cut. Plants, flowering and other	_	2,500 5,000	Oats, bt		2,498
riants, nowering and other .		3,000	Rye, bu	1. 4,195	2,708
Hothouse and Hothed Products.		\$160	Wheat,		1 200
Cabbage plants,	10,500	87	Fruits, Berries, and Nuts		88,479
Celery plauts,	12,000	73	Apples, bu		6,156
		42.4	Blackberries, qt		50
Liquors and Beverages.		\$2,475	Butternuts, bt Cherries, bt	1. 40	9
Cider (sale), gals.	17,811	1,120	Crab-apples, bt	1. 16	13
(use), gais.	9,460	585 750	Currants, qt	s. 520	4.1
(use), gals. Wine (sale), gals. (use), gals.	15	20	Grapes, bi	1.   455 8.   2,639	552 117
,,,			Melons,		1 200
Nursery Products.		\$5,350	Pears, bu	7.46	720
Shrubs,	2,000	450	Plums, bi		7.1
Trees, fruit	2,000	500	Quinces, bi		1 H9 25
ornamental	4,000	4,000	Raspherries, qt		13
Vines,	2,000	400	Strawberries, qt		
Poultry Products.		\$4,843	Hay, Straw, and Fooder		
Eggs, doz.	14,701	3,563	Hay, clover to		
Manure, hen and bird . bu.	204	109	English to	ns 525,	\$,208

# AGRICULTURAL PRODUCTS AND PROPERTY—Continued. County of Hampshire. City of Northampton—Concluded.

PRODUCTS AND PROPERTY.	Quantity	Value	PRODUCTS AND PROPERTY.	Quantity	Value
Hay, Straw, and Folder—Con. Hay, meadow tons millet tons not classified, tons Straw, tons Podder, corn tons dry tons oat tons Beets (for stock), bu. Turnips (for stock), bu.  Meats and Game.  Beef, lbs. Mutton, lbs. Pork, lbs. Veal, lbs.	4,150 19 46 216 134½ 877 6523 3,610 85,200 2,667 120,836 5,333	5,491 653 979 578	Machines, Implements, etc. Carts, wagons, harnesses, etc., Cultivators, Feed cutters, Harrows, Hay cutters, Hay tedders, Horse hoes, Horse rakes, Implements, Manure spreaders, Mowing machines, Piows, Reaping machines, Seed sowers, Other machines,		\$44,240 27,555 885 186 1,750 223 1,320 254 1,786 3,221 550 3,487 2,061 375 93 494
veat,	9,000		Domestic Animals, etc.		\$91,954
Vegetables.  Asparagus, b'nch's Beans, bu.  string and shell bu. Beet greene, bu. Beets, table bu. Cabbage, heads Carrots, bu. Celery, b'nch's Corn, green bu. Lettuce, heads Onions, bu. Pease, bu. Prasnips, bu. Potatocs, bu. Potatocs, bu. Spreen bu. Potatocs, bu. Spreen bu. Potatocs, bu. Spreen bu. Spreen bu. Potatocs, bu. Spreen bu. Spreen bu. Spreen bu. Spreen bu. Spreen bu. Spreen bu. Spreen bu. Spreen bu. Tumips, bu. Spinach, bu. Spinach, bu. Squashes, lbs. Tomatocs, bu. Tumips, table Not classified,	330 391 26,800 1,092 2,200 1,134 137 300 6,060 2,825 270 147 245 22,018	\$27,020 216 286 286 421 32 223 984 497 220 873 147 3 2002 1,000 171 200 263 16,234 66 92 250 250 257 257 200 2770	Bees (swarms of), Bulls, Calves, Colvs, Dogs, Dogs, Ducks, Guinca fowle, Heifers, Henes and chickens, Hogs, Horses, Lambs, Mich cows, Oxen, Pigs, Sheep: other than merino or Saxony, Steers, Turkeys, Other animals,  Fruit Trees and Vines. Apple, Cherry, Crab-apple,	23 26 210 28 45 29 128 198 4,834 473 372 30 528 240 85 33 -	110 1,030 1,698 1,940 317 22 11 2,446 6,427 39,005 2,425 1,501 2,425 1,501 45 100 \$16,068 12,933 106
Property.			Hickory,	113 256 796	92 106 1,292
Land. acres Cultivated: Hay (used for), acres Principal crops (used for), acres Market gardens, acres	15,281 3,259 1,5044, 17½	\$560,717 255,795 121,234 1,940	Crab-apple, Hiekory, Peach, Pear, Plum, Quince, Shellbark, Walnut, Grape vines,	55 133 2 110 1,524	55 177 5 80 1,213
Market gardens, acres Nurseries, acres Orchards, acres Other cultivated, acres	5 22 127	125 1,775 <b>4,</b> 965	Aggregates.		
Uncultivated: Permanent pasture, acres Other unimproved, acres Unimprovable, acres Mines, quarries, pits, etc., acres  Woodland: Over 30 years' growth, acres Of 30 years or less, acres  Buildings. Dwelling-houses, Barns, Carriage-houses,	5,024 <sup>1</sup> 4 821 63 12½ 383 4,042½ 	\$389,335 227,550 127,230 3,580	Products.  Animal products, bairy products, Food products, freenhouse products, Ilothouse and hothed products, Liquors and beverages, Nursery products, Poultry products, Wood products, Other products, Cereals, Fruits, berries, and nuts, Hay, straw, and fodder, Meats and game, Vegetables,		\$296,308 18,606 74,679 189 7,500 160 2,475 5,350 4,843 9,974 19,670 21,589 8,479 81,333 14,441 27,020
Cider mills, Granaries, Ice-houses, Sheds, Sheds, Stables, Tobacco barns, Other buildings,	6 14 7 17 3 4 52	1,700 2,860 945 2,645 600 3,109 15,150 3,975	Property.  Land, Buildings, Machines, implements, etc., Domestic animals, etc., Fruit trees and vines,		\$1,102,314 560,717 389,335 44,240 91,954 16,068

COUNTY OF HAMPSHIRE. TOWN OF PELHAM.

PRODUCTS AND PROPERTY.	Quantity	Value	Products and Property.	Quantity	Value
Products.			Other Products.		\$52
Animal Products.		\$3,614	Soft soap (use), bbls.	11	52
Calf skins,	6	7	Cereals.		\$2,699
Candles (use), lbs.	82 7	. 10 . 21	Barley, bu.	44	42
Honey, bs. Manure, cords Pelts, Waste other than marine	168	18	Buckwheat, bu.	199	152
Manure, cords	7601 <u>4</u>	3,527 1	Corn, Indian bu.	$\frac{2,948}{6^{1}}$	1,927 6
Wool, other than mermo			Oats, bu.	442	202
or Saxony, lbs.	178	30	Barley, bu. Buckwheat, bu. Corn, Indian bu. pop bu. Oats, bu. Rye, bu. Wheat, bu.	343 40	512 58
Clothing, Newflework, etc.		<b>\$</b> 313	Fruits, Berries, and Nuts.		\$4,019
Boots (including "work	1,248	120	Apples, bu.	14,568	2,854
on"), pairs Hats (including "work on").	3,490	193	Blackberries, qts.	6,563	8 426
,			Blueberries, qts. Butternuts, bu.	7	3
Dairy Products.		\$17,278	Cherries, hu.	15	43
Botter (sale) lbs.	18,913	4,733	Citron, bu.	753 821/	11 22
(use), lbs.	11,866	2,751	Cranberries, bbls.	912	57
Cheese (saie),	150 518	18 57	Currants, qts.	230 61	23 50
Milk,	74,538	9,659	bs.	25	2
			Huckleberries, qts.	4,161	277
Food Products.		\$1,223	Melons, bu.	795 6	91
Canned fruit (use), lbs.	2,092 12	315	Peaches,   bu.	70	50
Catsop (sale),	49	3 13	Plums, bu. Quinces, bu.	31% 12%	57 24
Dried fruit (use), ilis.	484	45	Raspherries, qts.	15	2
lee,	65 51	180 50	Shellbarks, bu.	100	10
Catsap (sale), qts. (use), qts. Dried fruit (use), dss. lee, tons Maple molasses (use), e.ds. Pickles (sale), dbls.	1	9	Strawberries, qts.	100	10
(use), ins.	23,1 <sub>2</sub> 540	129 200	Hay, Straw, and Fodder.		\$17,454
(nse), gals.	1,241%		Han closes tons	9012	953
(420),			English tons	922 %	13,884
Hothouse and Hothed Products.		\$3	English tons meadow tons millet tons	149 5	1,107 62
Cabbage plants,	5,130	6	not classified, tons	3012	337
Tomato plants,	112	2	millet tons not classified, tons Straw,	2412	
Linnana and Bananaasa		\$782	Fodder, barley tons corn tons dry tons oat tous rye tons Beets (for stock), bu.	67	60 468
Liquors and Beverages.	4,160	163	dry tons	8412	
Cider (sale), gals. (use), gals.	12,929	485	oat tons	32 2	400 24
Cider, boiled (sale), gals.	124	79	Beets (for stock), bu.	8	3
Wine (use), gals.	79	51 4	Turnips (for stock), bu.	280	58
			Meats and Game.		\$4,548
Nursery Products.		\$21	Beef, lbs.	16,262	963
Trees, fruit	100 160	10 11	Mutton,	350 37,716	19
Vinces,	100	**	Pork, lbs.	87,716 16,465	2,253 1,102
Poultry Products.		\$3,050	Veal,	70	1,102
Eggs, doz. Feathers, lbs.	10,855	2,171			
Feathers,	50 526	5 - 390	Vegetables.		\$5,438
Poultry, dressed : chickens, lbs.	3,335	440	73		130
Poultry, dressed: turkeys,. Ibs.	210	44	string and shell . bu.	6	15
			Bect greens, bu.	3,090	71
Wood Products.			Cabbage, heads Carrots, bu. Cauliflower, heads	3,000 32 50	13
Ashes (sale), bu.	87 924	19 225	Cauliflower, heads	s 20	5 2
Charcoal (sale), bu.	42,800	4,232	Corn, green bu.	15	5
Fence rails (use),	500 669	2,567	Cucumbers, bu.	77 kg	48 1
(use), rords	1,194	2,929	Dandelions, bu.	1	1
Lumber (sale), M ft.	438 21	5,260	Onions, bu. Parsnips, bu.	52 6	27
Posts, fence (sale), M ft.	30	207	Pease, green bu.	52	46
(use),	230	28	Peppers, bu.	112	2
Railroad sleepers,	5,678	2,040	Potatoes, bu. Pumpkins, bs.	6,590 74,750	3,014 298
Wooden Goods.		\$14	Rhubarb, lbs.	55	1
	25	7	Spinach, bu. Squashes,	5,324	1 190
Barrels (use),	5	3	Tomatoes,	56	38
(use), pairs	3	2	Turnips, table ba.	114	53
Ox-yokes (use),	_	2	Not classified,	-	1,441

# ${\tt AGRICULTURAL\ PRODUCTS\ AND\ PROPERTY-Continued.}$

COUNTY OF HAMPSHIRE. TOWN OF PELHAM - Concluded.

PRODUCTS AND PROPERTY.	Quantity	Value	PRODUCTS AND PROPERTY. Quant	ty Value
Property.			Domestic Animats, etc. — Con.	
Land. acres	12.67536	\$123,210	Hogs,	\$49
Cultivated:	1 ' '		Horses,	
Hay (used for) acres	1,426½ 329½	31,195	Lambs, 2	8 8
Principal crops (used for), acres	32913	7,195	Milch cows, 21	
farket gardens, acres	5	200	Oxen,	2,54
Orchards, aeres	3814	1,182	Pigs, 6. Sheep: other than merino or	2 24
Other cultivated, acres	1,6611/2		Sheep: other than merino or	
, increasing the contract of t	1 -,,2	.,,	Saxony 4	)   8
Uncultivated:			Steers,	7   48
Permanent pasture, acres	3,56414	25,295	Turkeys,	)   8
Other unimproved acres	14814	245	Other animals,	-
Unimprovable, acres	496	663		1
Mines, quarries, pits, etc., acres	3	1,375	Fruit Trees and Vines.	. \$10,40
, 1, , , ,		,	Apple 4,72	8,77
Woodland:	1		Butternnt	
Over 30 years' growth, . acres	850	13,165	Cherry	
of 30 years or less, acres	4,153	34,945	Cherry,	
,	1		Crab-apple	
Buildings.		\$87,540		6   "
•			Peach,	
Owelling-houses,	131	55,995	Pear,	
Barns	144	22,105	Plum,	
Carriage-houses,	11	700	Quince,	
Cider mills,	4	625	Shellbark,	
Franaries,	23	870		
Granaries,	3	3,200		6 2
ce-houses,	9	220	Grape vines,	
Outbuildings,	18	495		!
Sheds,	46	1,935		1
Shops,	16	825	Aggregates.	1
Shops,	1 -	570		i .
			Products.	\$77.S
	<b>.</b> .	\$15,552	Animal products.	\$77,8
Muchines, Implements, etc.		\$15,552	Animal products	
Machines, Implements, etc. Carts, wagons, harnesses, etc.,	-	10,803	Animal products	3,60 3 17,2
Machines, Implements, etc. Carts, wagons, harnesses, etc., Cultivators.	62	10,803 214	Animal products	3,6
Muchines, Implements, etc. Carts, wagons, harnesses, etc., Cultivators, Feed cutters,	62 19	10,803 214 93	Animal products	3,6 3 17,2 1,2
Muchines, Implements, etc. Carts, wagons, harnesses, etc., Cultivators, Feed cutters, Harrows	62 19 78	10,803 214 93 423	Animal products, Clothing, needle-work, etc., Dairy products, Food products, Hothouse and hothed products, Lignors and beyenages,	3,6 3 17,2 1,2
Muchines, Implements, etc. Carts, wagons, harnesses, etc., Cultivators, Feed cutters, Harrows	62 19 78 27	10,803 214 93 423 74	Animal products, Clothing, needle-work, etc., Dairy products, Food products, Hothouse and hothed products, Lignors and beyenages,	3,6 3 17,2 1,2
Muchines, Implements, etc. Carts, wagons, harnesses, etc., Cultivators, Feed cutters, Harrows, Hay cutters, Horse hoes.	62 19 78 27 4	10,803 214 93 423 74 18	Animal products, Clothing, needle-work, etc., Dairy products, Food products, Hothouse and hothed products, Lignors and beyenages,	3,6 3 17,2 1,2
Muchines, Implements, etc. Carts, wagons, harnesses, etc., Cultivators, Teed cutters, Harrows, Hay cutters, Horse hoes.	62 19 78 27 4 37	10,803 214 93 423 74 18 464	Animal products, Clothing, needle-work, etc., Dairy products, Food products, Hothouse and hothed products, Lignors and beyenages,	3,6 3 17,2 1,2 1,2 1,3 17,5
Muchines, Implements, etc. Carts, wagons, harnesses, etc., Cultivators, Feed cutters, Harrows, Hay cutters, Horse hoes.	62 19 78 27 4 37	10,803 214 93 423 74 18 464 1,124	Animal products, Clothing, needle-work, etc., Dairy products, Fooi products, Hothouse and hotbed products, Liquors and beverages, Nursery products, Poultry products, Wood products, Wooden goods,	3,6 3 17,2 1,2 1,2 1,3 17,5
Machines, Implements, etc. Carts, wagons, harnesses, etc., Cultivators, Teed cutters, Harrows, Hay cutters, Horse hoes, Horse rakes, Inplements, Mowing machines,	62 19 78 27 4 37 -	10,803 214 93 423 74 18 464 1,124 1,515	Animal products, Clothing, needle-work, etc., Dairy products, Food products, Hothouse and hothed products, Liquors and beverages, Nursery products, Poultry products, Wood products, Wooden goods, Other products,	3,6 3 17,2 1,2 1,2 3,0
Machines, Implements, etc. Carts, wagons, harnesses, etc., Cultivators, Ceed cutters, Harrows, Hay cutters, Horse hoes, Horse rakes, mplements, Gowing machines, Plows.	62 19 78 27 4 37 49 139	10,803 214 93 423 74 18 464 1,124 1,515 666	Animal products, Clothing, needle-work, etc., Dairy products, Food products, Hothouse and hothed products, Liquors and beverages, Nursery products, Poultry products, Wood products, Wooden goods, Other products,	3,6 3 17,2 1,2 1,2 1,2 1,2 1,2 1,2 1,2 1,2 1,2 1
Machines, Implements, etc. Carts, wagons, harnesses, etc., Cultivators, Ceed cutters, Harrows, Hay cutters, Horse hoes, Horse rakes, mplements, Gowing machines, Plows.	62 19 78 27 4 37 -	10,803 214 93 423 74 18 464 1,124 1,515	Animal products, Clothing, needle-work, etc., Dairy products, Food products, Hothouse and hothed products, Liquors and beverages, Nursery products, Poultry products, Wood products, Wooden goods, Other products,	3,6 3 17,2 1,2 1,2 3,0 17,5 2,6 4,0
Muchines, Implements, etc. Carts, wagons, harnesses, etc., Cultivators, Peed cutters, Harrows, Hay cutters, Horse hoes, Horse rakes, Implements, Mowing machines, Plows.	62 19 78 27 4 37 49 139	10,803 214 93 423 74 18 464 1,124 1,515 666 158	Animal products, Clothing, needle-work, etc., Dairy products, Food products, Hothouse and hothed products, Liquors and beverages, Nursery products, Poultry products, Woode products, Wooden goods, Other products, Cereals, Fruits, berries, and nuts. Hay straw, and fodder.	3,6 3 17,2 1,2 1,2 1,2 1,2 1,2 1,2 1,2 1,2 1,2 1
Machines, Implements, etc. Carts, wagons, harnesses, etc., Jultivators, Seed cutters, Harrows, Hay cutters, Horse hoes, Horse rakes, mplements, Gowing machines, Jows.	62 19 78 27 4 37 49 139	10,803 214 93 423 74 18 464 1,124 1,515 666	Animal products, Clothing, needle-work, etc., Dairy products, Food products, Hothouse and hothed products, Liquors and beverages, Nursery products, Poultry products, Woode products, Wooden goods, Other products, Cereals, Fruits, berries, and nuts. Hay straw, and fodder.	3,6 3 17,2 1,2 1,2 1,2 17,5 17,5 17,5 1,0 17,4 4,3
Machines, Implements, etc. Carts, wagons, harnesses, etc., bultivators, ceed cutters, Harrows, Hay cutters, Horse hoes, Horse hoes, Horse rakes, mplements, dowing machines, clows, ther machines, Domestic Animals, etc.	62 19 78 27 4 37 - 49 139	10,803 214 93 423 74 18 464 1,124 1,515 666 158 \$23,945	Animal products, Clothing, needle-work, etc., Dairy products, Food products, Hothouse and hothed products, Liquors and beverages, Nursery products, Poultry products, Woode products, Wooden goods, Other products, Cereals, Fruits, berries, and nuts. Hay straw, and fodder.	3,6 3 17,2 1,2 1,2 3,0 17,5 2,6 4,0 17,4
Muchines, Implements, etc. Carts, wagons, harnesses, etc., Caltivators, Ced cutters, Harrows, Hay cutters, Horse hoes, Horse rakes, Implements, Mowing machines, Other machines, Dimestic Animals, etc. Bees (swarms of),	62 19 78 27 4 37 49 139	10,803 214 93 423 74 18 464 1,515 666 158 \$23,945	Animal products, Clothing, needle-work, etc., Dairy products, Food products, Hothouse and hothed products, Liquors and beverages, Nursery products, Poultry products, Wood products, Wooden goods, Other products,	3,6 3 17,2 1,2 1,2 1,2 17,5 17,5 17,5 1,0 17,4 4,3
Machines, Implements, etc. Carts, wagons, harnesses, etc., Cultivators, Peed cutters, Harrows, Hay cutters, Horse hoes, Horse rakes, mplements, Mowing machines, Plows, Other machines, Domestic Animals, etc. Bees (swarms of), Bulls,	62 19 78 27 4 37 49 139	10,803 214 93 423 74 18 464 1,124 1,515 666 65 158 \$23,945	Animal products, Clothing, needle-work, etc., Dairy products, Food products, Hothouse and hotbed products, Liquors and beverages, Nursery products, Poultry products, Woode products, Wooden goods, Other products, Cereals, Fruits, berries, and nuts, Hay, straw, and fodder, Meats and game, Vegetables,	3,6 3 17,2 1,2 1,2 3,0 17,5 2,6 4,0 17,4 4,3 5,4
Muchines, Implements, etc. Carts, wagons, harnesses, etc., Cultivators, Ceed cutters, Harrows, Hay cutters, Horse hoes, Horse rakes, mplements, Mowing machines, Plows, Other machines, Domestic Animals, etc. Bees (swarms of), Bulls, Calves,	- 622 19 78 78 27 4 37 - 49 139 - 22 5 5 36	10,803 214 93 423 74 18 464 1,124 1,515 666 158 \$23,945	Animal products, Clothing, needle-work, etc., Dairy products, Food products, Hothouse and hotbed products, Liquors and beverages, Nursery products, Poultry products, Wood products, Wooden goods, Other products, Cereals, Fruits, berries, and nuts. Hay, straw, and fodder, Meats and game, Vegetables,  Property.	3,6 3 17,2 1,2 1,2 3,0 17,5 2,6 4,0 17,4 4,3 5,4
Muchines, Implements, etc. Carts, wagons, harnesses, etc., Cultivators, Feed cutters, Hay cutters, Hay cutters, Horse hoes, Horse rakes, Implements, Mowing machines, Plows, Other machines, Domestic Animals, etc. Bees (swarms of), Bulls, Calves, Cots,	62 19 78 27 4 37 - 49 139 - 22 5 36 8	10,803 214 93 423 74 18 461 1,124 1,515 666 158 \$23,945 100 67 274 275	Animal products, Clothing, needle-work, etc., Dairy products, Food products, Hothouse and hotbed products, Liquors and beverages, Nursery products, Poultry products, Wood products, Wooden goods, Other products, Cereals, Cereals, Fruits, berries, and nuts. Hay, straw, and fodder, Meats and game, Vegetables,  Property. Land,	3,6 3,7 17,2 1,2 7,5 3,0 17,5 4,0 17,4 4,3 5,4 \$260,6 123,2
Muchines, Implements, etc. Carts, wagons, harnesses, etc., Cultivators, Feed cutters, Hay cutters, Hay cutters, Horse hoes, Horse rakes, Implements, Mowing machines, Plows, Other machines, Domestic Animals, etc. Bees (swarms of), Bulls, Calves, Cots,	19 19 78 27 4 37 49 139 - 22 5 36 8 26	10,803 214 93 423 74 18 464 1,124 1,515 666 158 \$23,945 100 67 274 276 340	Animal products, Clothing, needle-work, etc., Dairy products, Food products, Hothouse and hotbed products, Liquors and beverages, Nursery products, Poultry products, Wood products, Wood products, Wooden goods, Other products, Cereals, Fruits, berries, and nuts. Hay, straw, and fodder, Meats and game, Vegetables,  Property. Land, Buildings.	3,6 3 17,2 1,2 7,3 3,0 17,5 2,6 4,0 17,4 4,3 5,4 \$260,6 123,2 123,2
Muchines, Implements, etc. Carts, wagons, harnesses, etc., Cultivators, Feed cutters, Hay cutters, Hay cutters, Horse hoes, Horse rakes, Implements, Mowing machines, Plows, Other machines, Dother machines, Bees (swarms of), Bulls, Calves, Colts, Dogs, Dogs, Dogs, Dogs, Dogs, Dogs, Dogs,	62 19 78 27 4 37 49 139 - 22 5 36 8 26 25	10,803 214 933 423 74 118 464 1,124 1,515 666 158 \$23,945 100 67 274 276 340	Animal products, Clothing, needle-work, etc., Dairy products, Food products, Hothouse and hotbed products, Liquors and beverages, Nursery products, Poultry products, Wood products, Wooden goods, Other products, Cereals, Fruits, berries, and nuts. Hay, straw, and fodder, Meats and game, Vegetables,  Property. Land, Buildings, Machines, implements, etc.,	3,6 3 17,2 1,2 3,0 17,5 2,6 4,0 17,4 4,3 5,4 4,3 8260,6 123,2 87,5 15,5 15,5
Muchines, Implements, etc. Carts, wagons, harnesses, etc., Cultivators, Feed cutters, Hay cutters, Hay cutters, Horse hoes, Horse hoes, Mowing machines, Plows, Other machines,	19 19 78 27 4 37 49 139 - 22 5 36 8 26	10,803 214 93 423 74 18 464 1,124 1,515 666 158 \$23,945 100 67 274 276 340	Animal products, Clothing, needle-work, etc., Dairy products, Food products, Hothouse and hotbed products, Liquors and beverages, Nursery products, Poultry products, Wood products, Wood products, Wooden goods, Other products, Cereals, Fruits, berries, and nuts. Hay, straw, and fodder, Meats and game, Vegetables,  Property. Land, Buildings.	3,6 3,7 17,2 1,2 7,5 2,6 4,0 17,4 4,3 5,4 \$260,6 123,2 \$2,5 123,2

## COUNTY OF HAMPSHIRE. TOWN OF PLAINFIELD.

Products.			Dairy Products.		\$25,060
Animal Products.  Calf skins. Candles (sale), lbs. (use lbs.	19 30 270 30	\$4,070 10 3 25 97	Butter (sale),	38,850 10,535 800 439 1,185 128,533	8,895 2,392 75 46 1,170 12,482
Honey, lbs. Manure, cords Pelts, Wool, Saxony lbs. Wool: other than merino or Saxony, lbs.	1,482 12 6 810	3,739 5 1	Food Products.  Canned fruit (use), lbs. Dried fruit (sale), lbs. (use), lbs. Horse radish, grated (use), bot's	1,800 260 275 3	\$3,204 235 19 18
Clothing, Needle work, etc. Carpeting, rag (sale), yds. Crocheted goods (sale), Hats (including "work on"), Mats (sale), Mittens (sale), pairs Stockings (sale), pairs	300 - 30 3 8 8	\$53 20 3 3 6 3 18	Ice,	54 1,183 453 6,691 8,345 182 633	77 1,623 314 624 735 2 33 123

COUNTY OF HAMPSHIRE. TOWN OF PLAINFIELD - Continued.

PRODUCTS AND PROPERTY.	Quantity	Value	PRODUCTS AND PROPERTY.	Quantity	Value
Liquors and Beverages.		\$400	Meats and Game.		\$4,910
Cider (sale), gals.	5,324	168	Beef, lbs.	28,675	1,753
(use), gals.	4,132	144	Mutton, lbs.	100	
Cider, boiled (sale), gals. (use), gals.	69 33	68 20	Pork, lbs.	44,077 5,416	2,659 493
Poultry Products.		\$1,994	Vegetables.		\$3,499
	7,681	1,641	Beans, bu.	35	63
Eggs, doz. Manure, hen and bird . bu.	157	75	string and shell . bu.	2	3
Fountry, dressed . Chickens, 10s.	888	110	Beets, table bu. Cabbage, heads	27 560	13
Poultry, dressed: turkeys,. lbs.	896	168	Connecto	158	61
			Corn, green bu.	8	4
Wood Products.		\$3,860	Cucumbers, bu.	1551g 500	152 12
Ashes (sale), bu.	20	4	Onions, bu. Parsnips, bu. Pease, bu. Pease, bu. Potatoes, bu. Pumpkins, bs. Rhubarb, lbs. Squashes, lbs. Tomatoes, bu. Turning table	2	2
Bark, bu.	1,048	227 10	Parsnips, bu.	1	1
Bark, cords	298	655	Pease, bu.	3 5	5
Firewood (sale)	1,234	2,809	Potatoes, bu.	5,83943	2,952
Hoop poles (sale)	2,000	10	Pumpkins, lbs.	55,600	90
(use), M ft.	10	15 99	Rhubarb, lbs. Squashes, lbs.	2,300	19
Posts, fence (use),	4	1	Tomatoes, bu.	7	127
			Turnips, table bu.	27	61
Wooden Goods.		\$250			
Axe handles (use),	53	12	Property.		
Baskets (sale),	191	80 1	Land. acres	12,44714	\$104,357
Brushes (sale),  Hoops (sale),  Hoops, barrel (sale),  Ox-bows (use),  Ox-yokes (use),	5,100	32 36	Cultivated: Hay (used for), aeres	2,2931/2	00.070
Hoops (safe),	10,000	75	Principal crops (used for), acres	2745	39,870 6,395
Ox-bows (use), pairs	1	1	Orchards, acres Other cultivated, aeres	29	507
Ox-yokes (use),	4	13	Other cultivated, aeres	1071/2	1,013
Other Products.	l	\$123	Uncultivated:	2 20 10 1	
Harnesses (use),	2	36	Permanent pasture, aeres Other unimproved, acres	6,63434 8812	29,353 295
Seeds, grass bu.	3	6	Unimprovable, acres	78	95
Soft soap (use), bbls.	22	81	777 . 11 . 1		
Cereals.	ļ	\$3,199	Woodland: Over 30 years' growth, acres	2,3263%	23,331
Barley, bu.	271	248	Of 30 years or less, acres	615	4,439
Buckwheat, bu.	160	125	Buildings.		\$75,830
Corn, Indian bu.	3,377	2,021		100	
Oats, bu.	1,426	50 686	Dwelling-houses,	102 140	45,590 25,910
Rye, bu.	801/2	69	Carriage-houses,	7	950
• •			Granaries,	6 7	165 545
Fruits, Berries, and Nuts.		\$2,094	Outbuildings,	10	250
			Shops,	11	415
Apples, bu.	10,215	1,870	Storehouses,	34	1,140
Blackberries, qts. Blueberries, qts.	1,102	38 100	Other buildings,	- 04	695
Butternuts, bu.	3	2			
Crab-apples, bu. Cranberries, bbls.	6 4%	3 36	Machines, Implements, etc.		\$11,029
Currants, qts.	10	1	Carts, wagons, harnesses, etc.,	-	7,108
Grapes, bu. }	1 1	2	Cultivators,	37	139
Huckleberries, qts.	15 220	1 9	Feed cutters,	8 62	295
Pears, bu.	22	19	Hay cutters,	6	20
Plums, bu.	2	4	llay tedders,	3	105
Raspberries, qts.	28 56	2 6	Horse rakes,	48	768 141
Strawberries, qts. Phimbleberries, qts.	10	1	Mowing machines,	60	1,710
*****			Plows,	87	414
Hay, Straw, and Fodder.		\$19,526	Seed sowers,	-	25 240
Hay, clover tons	2416	256	Pomestic Animals, etc.		\$34,916
English tons meadow tons	1,246 1291 <sub>2</sub>	15,172   1,227	Bulls,		504,5110
not classified, tons	11714	1,159	Calves,	11 157	1.251
Straw, tons	117½ 29½	208	Colts,	17	1,300
Fodder, barley tons	2	22	Dogs,	16	143
eorn tons	71 75½	660 745	Ducks,	26	14 15
Beets (for stock), bu. Turnips (for stock), bu.	90 239	28 49	Heifers,	122	2,096

# AGRICULTURAL PRODUCTS AND PROPERTY—Continued. COUNTY OF HAMPSHIRE. TOWN OF PLAINFIELD—Concluded.

PRODUCTS AND PROPERTY.	Quantity	Value	PRODUCTS AND PROPERTY. Qu	antity	Value
Domestic Animals, etc Con.			Aggregates.		
Hogs,	115 122	\$1,226 9,625	Products.		\$72,272
Lambs,	349 37	140 11,130	Animal products,		53
Oxen,	237	2,655 741	Dairy products, Food products, Liquors and beverages,		$25,060 \\ 3,204 \\ 400$
Sheep: other than merino or Saxony,	135 72	$\frac{620}{2,355}$	Wood products,		1,994
Turkeys, Other animals,	57	80 313	Wooden goods,		250 123
			Cereals, Fruits, berries, and nut		2.094
Fruit Trees and Vines.	5,821	\$3,828 3,375	Hay, straw, and fodder  Meats and game,  Vegetables,		19,526 4,940
Apple,	5,521 6 12	11	Vegetables,		3,499
Cherry, Crab-apple,	43	78	Property.		\$229,960
Crab-apple,	7 148	187	Land,		104,357 75,830
Quince,	67 25	87 25	Machines, implements, etc.,		11,029 34,916
Grape vines,	35	45	Fruit trees and vines,	•	3,828

#### COUNTY OF HAMPSHIRE. TOWN OF PRESCOTT.

Products.					
			Liquors and Beverages — Con.	l	
Animal Products.		\$2,603	Cider, boiled (sale), gals.	25	\$25
Calf skins,	5	7	Wine (use), gals gals.	49 45	33 45
Candles (sale), lbs.	8 42	1 5		40	40
(use), lbs.	5	5 .	Nursery Products.		\$58
Manure, cords	695	2,457	Trees, fruit	230	58
Pelts,	11 6	1	Poultry Products.		\$2,695
Wool: other than merino		*04	Eggs, doz.	9,985	2,048
or Saxony, lbs.	€87	124	Feathers lbs.	20	3
Clothing, Needle-work, etc.		\$781	Manure, hen and bird . bu. Poultry, dressed : chickens, lbs.	393 1,605	297 247
Carpeting, rag (sale), . yds.	1,000	200	Poultry, dressed: turkeys, 1bs.	450	100
Crocheted goods (sale), Hats (including "work on"), .	7,922	9 570	Wood Products.		\$3,261
Skirts (sale),	6	2	Ashes (sale), bu.	51	10
Dairy Products.		\$14,153	(use), bu.	934	199
Butter (sale), lbs.	16,389	3.823	Firewood (sale), cords (use), cords	244 1.026	504 $2,345$
(use), lbs.	9,754	2,077	Lumber (sale), M ft.	11	100
Cheese sale), lbs. (use), lbs.	1,469 2,004	141 196	(use), M ft. Posts, fence (use),	7 50	68 2
Milk, gals.	68,498	7,916	Railroad sleepers,	100	33
Food Products.		\$1,228	Wooden Goods.		\$11
Canned fruit (use), lbs.	826	125	Axe handles (sale),	24	8
Catsup (use), qts. Dried fruit (sale), lbs.	36 210	8 15	Brooms (use),	6 20	1
(use), lbs.	97	7	Whipstocks (use),	10	1
Horse radish, grated (use), bot's	1 14	1 35	Other Products.		0.00
Ice, tons Maple molasses (sale), gals.	15	15	1	17	\$77
(use), gals.	80	78 3	Soft soap (use), bbls.	11	77
Pickles (sale), bbls. (use), bbls.	5	37	Cereals.		\$3,486
Vinegar (sale), gals.	5,359	812	Barley, bu.	447	357
(use), gals.	1,124	92	Buckwheat, bu. Corn, Indiau bu.	195 4,375	148 2,483
Greenhouse Products.		\$10	pop bu.	3	5
Plants, flowering and other .	_	10	Oats, bu.	816 202	351 132
			Rye, bu.	10	10
Hothouse and Hothed Products.		825	Fruits, Berries, and Nuts.		\$3,247
Cabbage plants,	17,575 114	20 5		11.927	2,630
Tomato plants,	114	"	Blueberries, qts.	1,218	71
Liquors and Bercrages.		\$867	Butteruuts, bu. Cherries, bu.	36	16 3
Cider (sale), gals.	8,877	405	Chestnuts, bu.	2	4 3
(use), gals.	8,879	359	Citron, lbs.	130	3

COUNTY OF HAMPSHIRE. TOWN OF PRESCOTT - Concluded.

PRODUCTS AND PROPERTY.	Quantity	Value	PRODUCTS AND PROPERTY.	Quantity	Value
Fruits, E rries, and Nuts - Con	1		Buildings - Con.		
	16	\$12	Outbuildings,	21	\$71
Crab-apples, bu. Crabberries, bbls.	10	3	Sheds,	26	1,18
Currants, qts.	65	7	Sheds,	8	2,48
Grapes, bu. (	48	40	Storehouses,	3	65
lbs.	3,100	42	Other buildings,	- 1	1,87
Inckleberries, qts.	5,255	287			
Melons,	150	12	Machines, Implements, etc.		\$10,59
Pears, bu.	99	81	Carts, wagons, harnesses, etc.,	_ :	7.64
Plums bu.	15	25	Cultivators,	48	16
Quinces, bu.	2	4	Feed cutters	10	3
Shellbarks, bu.	5 40	4	Harrows,	52	25
Strawberries, qts.	40		Harrows,	13	4
Hay, Straw, and Fodder.		\$20,624	Horse rakes,	25	40
•	1		Implements	29	74 93
Hay, clover tons English tons	39 <sup>1</sup> 4 1,136	463 16,320	Mowing machines,	119	54
meadow tons	19512	1,465	Other machines,	110	10
not classified, tons	20	193	Contribution		
Straw, tons	37	813	Domestic Animals, etc.	1	\$26,53
Fodder, barley tons	2	10		15	88
corn tons	481/2	343	Bulls,	93	71.
dry tons	105	689	Colte,	8	57
oat tons	31	390	Dogs,	18	14
rye tous	2	12	Ducks,	38	2
Beets (for stock), bu.	434	202	Heifers,	93	1.78
Curnips (for stock), bu.	930	221	liens and chickens,	2,796	1,30
Meats and Game.		\$5,366	llogs,	119	1,21
			Horses,	90	7,34
Beef lbs.	19,248	1,239	Lambs,	29 250	10
futton lbs.	1.530	115	Mileh cows,	41	7.31 3.01
Pork lbs.	39,310 100	2,383	Oxen,	120	53
Yeal, lbs.	17,359	1,622	Sheep: other than merino or	120	00
	2.,000	-,	Sazony,	115	43
Vegetables.		\$5,500	Steers,	48	
Beaus, bu.	4412		Turkeys,	43	1,20
string and shell . bu.	8	1 7	Other animals,	-	54
Beets, table bu.	67	83	F . 11 /F . 7 TT		017.11
Cabbage, head:		1,585	Fruit Trees and Vines.		\$11,11
Carrots bu.	6	3	Apple,	7,493	9,50
l'aulitlower, head:	81	7	Butternut,	32	4
elery, b'nch	's 110	12		16	4
orn, green bu.	10	5		7	
Cucumbers, bu./	1,600	19 14	Crab-apple,	53	4
Horse radish, lbs.	1,000	12	Hickory,	899	45
Lettuce, heads			Pear,	624	67
Onions, bu.	211	128	Plum,	111	10
Pease, green bu.	4	3	Quince,	27	3
Potatoes, bu.	4,725	2,265	Shellbark,	15	1
umpkins, lbs.	76,700	292	Walnut,	ő 003	. 1
quashes, lbs.	2,520	44	Grape vines,	321	17
omatoes bu.	58	49			
urnips, table bu.	102	44		1	
ot classified,	-	896	Aggregates.		
Property.					
r.oporty.			Products.	í	\$63,99
Land. acres	9,110	\$103,081	Animal products		2,60
Cultivated:			Clothing, needle-work, etc., .		78
Iny (used for) acres	1,55913	23,558	Pairy products,	,	14,15
rincipal crops (used for), acres	358	7,455	Parry products, Food products, Greenhouse products, Hothouse and hothed products,		1,22
Prcha.ds, arres	9412	~	Greenhouse products,		1
ther cultivated, acres	1311/2	1,310	Hothouse and nothed products,		9.0
Uncultivated:	1		proposition of the series of t		86
ermanent pasture, acres	4,157	31,855	Nursery products,		2,63
ther mimproved acres	4,151	447	Wood products,		3,26
himprovable, acres	460	577	Weoden goods,		0,-0
ines, quarries, pits, etc., acres	1	5	Other products,	: : :	. 7
			Cereals		3.48
Woodland:			Fruits, berries, and nuts,		3,24
Nei 20 years' growth, acres	548	10,244	Hav, straw, and fodder,		21,72
of 30 years or less, acres	1,74012	15,380	Meats and game,		5,36 5,50
		\$79,921	Vegetables,		5,50
Ruildings			Property.		\$231,44
Buildings.		46,625			103,05
Welling-houses,	111				102.08
Owelling-houses,	115	24,965	Land,	$\cdots$	
Owelling-houses, Barns,	115 17	1,040	Buildings,		79.82
Owelling houses, Barns, Carriage-houses, Cider mills,	115 17 3	1,040 575	Buildings, Machines, implements, etc.,		79.82 10.83
Dwelling-houses, Barns,	115 17	1,040	Buildings,		79.82

COUNTY OF HAMPSHIRE. TOWN OF SOUTHAMPTON.

PRODUCTS AND PROPERTY.	Quantity	Value	PRODUCTS AND PROPE	RTY.	Quantity	Value
Products.			Other Products.			\$8,755
Animal Products.		\$15,320	Поря,	. lbs.	82	9
Calf skins,	168	88	Seeds, garden, field, and	l		
Candles (use), lbs.	56	7	flower	. Ibs.	175	5
Hides,	2	6	Soft soap (use),	. bbls.	3	15
Honey, lbs.	95	22	Tobacco,	. lbs.	82,850	8,726
Manure, cords Wool, Saxony lbs.	2,818	15,138	Cereals.			\$15,557
Wool, Saxony lbs.	70	13		L		
Wool: other than merino or Saxouy, lbs.	247	46		. bu. . bu.	15 187	30 139
01 Baxouy, 105.		1,		. bu.	19,622	11,421
Clothing, Needle-work, etc.		\$686	11673	. bu.	56	118
Carpeting, rag (sale), . yds.	1,000	186	Oats,	. bu.	1,614	805
Hats (including "work on"),	5	8	nye,	. bu.	3,670	2,867
Knit goods (sale).	-	150	Wheat,	. bu.	163	177
Mittens (sale), pairs	56	14	Fruits, Berries, and	Vuts.		\$5,654
Socks (saje), pairs	550 120	288			1	
Stockings (sale), pairs	120	40		. bu. . qts.	15,927 630	4,162 59
Dairy Products.	1.	\$70,221	Blueberries,	. qts. . qts.	517	51
	05 010		Butternuts,	. bu.	55	34
Butter (sale), lbs. (use), lbs.	85,013 21,753	22,483 5,481	Cherries,	· bu.	9	5
(use), lbs. Cream, gals.	12,781	5,806	Chestunts	. bii	514	18
Milk, gals.	280,489	36,451	Citron,	. Ibs.	160	6
	1		Cranberries	bble	27	18
Food Products.	1	\$1,082	Currants,	. gts.	295	29
Canned fruit (sale),	100	10	Gooseberries	qts.	5	1
(use) lbs.	1,500	186		. bu. /	281/2	29
Catsup (use), qts. Dried fruit (use), lbs. Lce	37	7		lbs.	95	8
Dried fruit (use), lbs.	153	17	Huckleberries,	. qts.	300	26
Ice, tons Maple molasses (sale , gals.	427 8	511 10	Melous,	. bu.	345 71	31 68
(use,, gals.	11	12		. bu.	714	24
Maple sugar (use), lbs.	200	$\frac{1}{20}$		. bu.	1712	34
Pickles (sale), bbls.	1	7	Raspberries	. qts.	1,148	129
(use), bbls.	11/2	10		. bu.	11	21
Vinegar (sale), gals. (use), gals.	1,122 649	186	Strawberries,	qts.	9,658	895
(use), gals.	049	106	Hay, Straw, and Fod	do		\$43,207
Hothouse and Hotbed Products.		\$68			8×	
Cabbage plants,	12,800	43		tous tons	2,0554	1,204 $33,508$
Celery plants,	50	5		tons tons	218	2,629
Tomato plants,	253	20	millet	. tous	6	96
	i		uot classified, .	. tons	164	
Liquors and Beverages.		\$1,702	Ctuore	, tous	19914	2,430
Cider (sale), gals.	17,195	1,350		. tons	12334	888
(use), gals. Cider, boiled (sale), gals.	4,472	290	dry	tons tons	121 <sub>2</sub> 54	\$5 513
Cider, boiled (sale), gals.	53 66	16	oat rye	tons tons	1314	121
(use), gals.	00	46		bu.	270	80
Nursery Products.		\$575		. bu.	1,439	239
Trees, fruit	150	550				
Vines,	4	25	Meats and Game.			89,560
			Beef,	lbs.	14,940	1,223
Poultry Products.		\$5,622		. lbs.	115,327	7,673
Eggs, doz.	19,863	4,454		lbs.	8,666 250	648 16
reamers, 10s.	56	25	Game, with	100.	الرست	10
Manure, hen and bird . bu.	1,791	424	Vegetables.			\$14,999
Poultry, dressed : chickens, lbs. Poultry, dressed : turkeys, . lbs.	2,966 135	667 28		b'neh's	290	31
Poultry, dressed : other than	1.50	3		bu.	78	208
chickens, geese, and tur-			string and shell .	bu.	55	57
keys, lbs.	125	24	Beets, table	bu.	58	33
			Calibage,	heads	3,720	176
Wood Products.		\$15,633		bu.	902	545
Ashes (sale), bu.	218	93	Caulidower, Celery	heads b'neh's	10 100	1 11
(use), bu.	439	115		bu.	218	122
Bark, cords	60	350		bu.)	72	43
Charcoal (sale), bu. Fence rails (use),	S,700 750	1,167 49	, i	}	388	43
Firewood (sale), cords	1,305	4,695		bu.	1	1
(use), cords	1,787	5,521		lbs.	50	10
Lumber (sale), M ft.	84	1,054	Lettuce,	heads bu.	700 271	18 215
(use), M ft.	32	531	Onions,	bu.	5	4
Posts, fence (sale),	400	40		bu.	13	24
(use ,	192	56 1 000	green	bu.	62	68
namoad sieepers,	4,894	1,932	Potatoes,	bu.	19,194	9,430
Wooden Goods.	1	\$42	Pumpkins,	lbs.	40,300	184
		V	Radishes,	b'nch's	100	3
	0	4			100	-00
Axe handles (use),	9 900	4 38	Rhubarb,	lbs. lbs.	400 5,248	20 73

COUNTY OF HAMPSHIRE. TOWN OF SOUTHAMPTON - Concluded.

PRODUCTS AND PROPERTY.	Quantity	Value	PRODUCTS AND PROPERTY.	Quantity	Value
Vegetables - Con.			Domestic Animals, etc. — Con.		
Tomatoes, bu.	124	880	Calves	209	\$2,095
Turnips, table bn.	111	164	Colts,	19	1,420
Not classified,	333	3,476	Dogs,	51	738
Hot charmed,		0,110	Ducks,	64	62
			Heifers,	248	5,225
Property.			Hens and chickens,	5,423	2,879
Land. acres	19,2154	\$326,550	Hogs,	365	4,15
Cultivated:			Horses, Lambs,	250	20,208
Hay (u-ed for), acres	2,045 1€		Lambs,	80	021
Principal crops (used for), acres	1,592%	42,535	Milch cows,	658	25,40
Market gardens, acres	44	145	Oxen,	14	1.033
Nurscries, acres	3	100	Pigs.	552	1,666
Orchards actes	9614	2,235	Sheep: other than merino or	149	7.0
Other cultivated, acres	1,3244	18,561	Saxony,	21	601
** 1 1.	+		Steers	35	51
Uncultivated:	6,0957	69,986		0.0	159
Permanent pasture, acres	3,052 %	23,003	Other animals,	_	100
Other unimproved, acres	3,052%	850			
Unimprovable, acres Mines, quarries, pits, etc., acres	5%	55	Fruit Trees and Vines.		\$13,75
mmes, quarries, pus, etc., . acres	0 2				
Woodland:			Apple,	12,786	11,099
Over 30 years' growth, . acres	518	14,202	Butternut,	90	90
Of 30 years or less acres	4,15114		Cherry,	\$5	126
From seeds or transplanted	1,,,,,,,,,,,,,,,,,,,,,,,,,,,,,,,,,,,,,,	,	Chestnut,	161 24	33-
seedlings, acres	17	67	Crab-apple,	14	31 109
cccag.,, · · · · · · · · · · · · · · · · · ·			Hickory,	671	376
Buildings.		\$286,355	Peach,	361	501
·	191	176,575	Pear,	94	123
Dwelling-houses,	204	80,585	Quince,	83	10.
Barns,	18	1,925	Shellbark,	11	13
Chre. 2c-nouses,.	3	325	Walnut	57	103
G. act. les,	14	890	Grape vines,	104	14
G is, and saw mills,	3	325	Grape rises,		
Hen-houses.	7	330			
Ice-houses.	27	1,050			
Outbuildings,	31	1,815	Aggregates.		
Shed-,	95	11,025			
Shops,	14	1,825	Products.		\$208,65
Stables	13	1,150	Animal products,		15,320
Tobacco barns,	31	8,375	Clothing, needle-work, etc., .		65
Other buildings,	-	130	Dairy products,		70,22
			Dairy products,		1,083
Machines, Implements, etc.		\$30,669	Hothouse and hothed products,		6
Carts, wagons, harnesses, etc.,	-	18,082	Liquors and beverages,		1.70
Cultivators	126	585	Nursery products		57.
Feed cutters.	57	301	Poultry products,		5,62
Harrows,	140	953	Wood products,		15,63
Hay cutters.	23	89	Wood products, Wooden goods, Other products, Cereals,		4
Hay tedders.	33	856	Other products,		8,75
Horse hoes	35	478	Cereals,		15,55
Horse powers,	5	400	Fruits, berries, and nuts, .		5,65
Horse rakes	70	1,197	Hay, straw, and fodder,		43,20
Implements.	-	1,758	Meats and game,		9,56
Mowing machines,	94	3,092	Vegetables,		14,999
Piows.	290	2,072	D		5505 10
Seed sowers.	8	78	Property.		\$725,12
Other machines,	-	728	Land,		326,55
	1		Daildings		286,05
Pomestic Animals, etc.	1	\$67,795	Machines, implements, etc.,		30,66
T. Olite atto Titte atto		1	I was a state of the same and t		67,793
	9	23	Domestic animals, etc.,		
Bees (swarms of), Bulls,	19	675	Fruit trees and vines,		13,75

## COUNTY OF HAMPSHIRE. TOWN OF SOUTH HADLEY.

Products.		Dairy Products - Con.		
Animal Products. Caliskins,	\$13,244 12 13 7	Cream, gals. Milk, gals.	175 440,000	\$175 71,675
Hides,	115 23	Food Products.		\$1,437
Manure, cords	2,444 13,201	Canned fruit (use), lbs.	2,436	340
Clothing, Needle-work, etc.	\$36	Dried fruit (use), lbs.	12 484	475
Carpeting, rag (sale), yds.	200 36	Maple sugar (use), lbs.	50	2
Dairy Products.	. \$82,021	Pickles sale), bbls.	$\frac{1}{2}$	16 19
Butter (sale), lbs. (use), lbs.	26,182 7,358 10,459 2,813	Vinegar (sale), gals. (use), gals.	3,411 445	511 73

# AGRICULTURAL PRODUCTS AND PROPERTY—Continued. COUNTY OF HAMPSHIRE. TOWN OF SOUTH HADLEY—Continued.

PRODUCTS AND PROPERTY.	Quantity	Value	PRODUCTS AND PROPERTY.	Quantity	Value
Hothouse and Hothed Products.	· .	\$93	Hay, Straw, and Fodder - Con.		
Cabbage plants,	24,000 1,698	42 51	Beets (for stock), bu. Turnips (for stock), bu.	88 1,740	\$18 326
Liquors and Beverages.	,	\$2,225	Meats and Game.	,,,,,,,,,,,,,,,,,,,,,,,,,,,,,,,,,,,,,,,	\$8,315
Cider (sale), gals.	12,308	889	Beef lbs.	31,730	1,960
(use), gals.	18,818	1,126	Pork, lbs.	65,070	3,876
Cider, boiled (sale), gals gals	19 28	19 28	Veal, lbs.	41,289	2,479
Wine (sale), gals.	60	30	Vegetables.		\$23,379
(use), gals.	123	133	Asparagus, b'neh's	11,428 97	696
Nursery Products.		\$25	Beans, bu. string and shell . bu.	340	176 329
Vines,	2,200	25	Beets, table bu. Cabbage, heads	640 44,846	372 2,182
Poultry Products.		\$3,900	Carrots, bn.	555	173
Eggs, doz.	10,916	2,758	Celery, b'nch's Corn, green bu. Cucumbers, bu. t	472 5,081	34 2,397
Feathers, Ibs. Manure, hen and bird . bu.	30 485	$\frac{11}{162}$	Cucumbers, bu.	171/2	21
Poultry, dressed : chickens, lbs.	4,920	943	Dandelions, bu.	19,000 410	230 304
Poultry, dressed:turkeys,. Ibs.	130	26	Lettuce, heads	11,642	244
Wood Products.	• •	\$5,294	Onions, bu. Parsnips, bu.	538 50	453 32
Asbes (use), bn.	1,321	386	ll Peage hn	5	3
Fence rails (use),	240 607	19 1,867	green bu. Potatoes, bu.	493 <b>24,2</b> 30	502 12,305
(use), cords	672	2,215	H Pumpkins	8,800 690	41
Lumber (sale), M ft. (use), M ft.	18 22	317 330	Radishes, b'nch's Rhubarb, lbs.	27,217	$\frac{15}{349}$
Posts, fence (sale),	380	81 64	Spinach, bu.	$\frac{166}{28,926}$	95 312
(use), Railroad sleepers,	375 75	15	Tomatoes, bu.	1,209	850
Other Products.		\$299	Turnips, table bu. Not classified,	238	76 1,188
Hops, lbs.	20	φ299 5	Not classified,	-	1,155
Seeds, garden, field, and			Property.		
flower lbs. Tobacco, lbs.	2,700	$\frac{24}{270}$	Land. acres	9.48237	\$387,514
Cereats.		\$10,015	Cultivated:		
Buckwheat, bu.	82	69	Hay (used for), acres Principal crops (used for), acres	$\frac{1,682}{898}$	154,712 63,788
Corn, Indian bu.	12,974	8,122 5	Market gardens, acres	5514	8,925
Oats, bu.	892	424	Orchards, acres Other cultivated, acres	63½ 250	5,044 10,893
Rye, bu.	2,005	1,395	Uncultivated :		
Fruits, Berries, and Nuts.	•	\$13,660	Pormanent pagings agree	2,80134	98,054
Apples, bu. Blackberries, qts.	33,621 180	8,603 18	Other unimproved, acres Unimprovable, acres	80312	11,223 90
Butternuts, bu.	13	8	Mines, quarries, pits, etc., acres	38	1,400
Cherries, bu. Chestnuts, bu.	38 8	66 13	Woodland:		
Citron, lbs.	50	1	Over 30 years' growth, . acres	199	5,890
Crab-apples, bu. Cranberries, bbls.	84 37	69 167	Of 30 years or less, acres	2,68444	27,495
Currants, qts.	1,088	92	Buildings.		\$286,455
Gooseberries, qts. Grapes, bu. )	30 149½	3 125	Dwelling-houses,	155 154	182,125 81,025
lbs. (	1,740	59	Barns,	16	2,055
Melons,	1,544 25	105 10	Cheese-houses,	3 4	200 1,600
Pears, bu. Plums, bu.	850	792 <b>1</b> 59	Granaries,	23	1,720
Quinces, bu.	83 22½	52	Ice-houses,	24 5	955 <b>4</b> 00
Raspberries,	300 11½	30 19	Sheds,	104	10,945
Strawberries, qts.	34,538	3,263	Shops,	12 3	1,585 1,200
Thimbleberries, qts.	60	6	Storehouses,	5	600
Hay, Straw, and Fodder.		\$51,313	Tobacco barns, Other buildings,	10	$\frac{265}{1,780}$
Hay, clover tons	35	409	Machines, Implements, etc.		\$34,269
English tons meadow tons	$2,272 \\ 162 \frac{1}{2}$	42,749 1,517	Carts, wagons, harnesses, etc.,	- 1	23,241
millet tons	6	90	Cultivators,	120	529
not classified, tons Straw, tons	$\frac{41}{113\frac{1}{2}}$	700 1,461	Feed cutters,	12 137	$\frac{37}{932}$
Fodder, barley tons	8	64	Hay cutters,	62	256
corn tons	83 342½	831   2,794	Hay tedders,	41 15	1,165 207
oat tons	281/2	330	Horse powers,	3	140
rye tons	2	24	Horse rakes,	78	1,202

# ${\tt AGRICULTURAL\ PRODUCTS\ AND\ PROPERTY-Continued}.$

County of Hampshire. Town of South Hadley — Concluded.

PRODUCTS AND PROPERTY.	Quantity	Value	PRODUCTS AND PROPERTY.	Quantity	Value
Machines, Implements, etc. — Con Implements, Mowing machines. Plows, Seed sowers, Other machines,	73 166 9	\$1,309 2,241 988 50 1,972	Fruit Trees and Vines—Con.  Pear, Plum, Quince, Shellbark, Walmut, Grape vines,	1,819 202 201 108 35 649	\$2,698 267 163 376 91 618
Domestic Animals, etc.		\$57,453			
Bees (swarms of),	10	49	Aggregates.		
Bulls,	12	320 876	Products.		2015 050
Colts,	13	665			\$215,256
Dogs,	52	303	Animal products,		13,244
Ducks,	33	15	Clothing, needle-work, etc.,		36
Heifers,	80	1,677	Dairy products,		82,021
Hens and chickens,	3,472	1,718	Food products,. Hothouse and hothed products,		1,437
Hogs,	200	2,048	Liquors and beverages,		93
Horses,	217	19,402	Nursery products,	!	2,225 25
Milch cows,	731	29,413	Poultry products,		
Pigeons,	96	21	Wood products,		$\frac{3,900}{5,294}$
Pigs,	223	730	Other products,		299
Other animals,	-	216	Cereals,		10,015
	1		Fruits, berries, and nuts,		13,660
Fruit Trees and Vines.	1	\$17,718	Hay, straw, and fodder,		51,313
			Meats and game.		8,315
Apple,	6,750	12,692	Vegetables,		23,379
Apricot,	3	32			20,010
Butternut,	56	78	Property.		\$783,409
Cherry,	76	91	1		. ,
Chestnut	147	298	Land,		387,514
Crab-apple,	86	123	Buildings,		
Hickory,	31	65	Machines, implements, etc.,		34,269
Mulberry,	1	2	Domestic animals, etc.,		57,453
Peach,	205	124	Fruit trees and vines,		17,718

#### COUNTY OF HAMPSHIRE. TOWN OF WARE.

Products.			Hothouse and Hothed Products.	۱	\$23
Animal Products.		\$9,917	Cabbage plants,	5,100	21
		- 1	Tomato plants,	30	2
Calf skins,	287	429	Tomato pianto,		-
Candles (use), lbs.	191 33	38 : 88 :	7.' D		40.110
Hides,	512	107	Liquors and Beverages.		\$3,442
Manure, cords	2.095	9,158	Cider (sale), gals.	32,663	1,668
Wool, merino lbs.	28	6	(use), gals.	11,724	651
Wool: other than merino			Cider, boiled (sale), gals.	2,054	1,027
or Saxony, lbs.	410	91	Wine (sale), gals gals.	116	47 16
• •			Wine (sale), gals. (use), gals.	32	33
Clothing, Needle-work, etc.		\$114	(dse), gas.	95	33
Boots (including "work			Nursery Products.		\$10
on'), pairs	1,200	60	Trees, ornamental	40	10
Hats (including "work on"), .	300	20	Trees, orangemus	10	10
Skirts (sale),	29 9	30 4	Poultry Products.		\$7,585
ctockings (auto), pairs			Eggs, doz.	21,442	4,680
Dairy Products.		\$54,942	faney doz.	7.5	22
Butter (sale), lbs.	46,384	11,723	Feathers, lbs. Manure, hen and bird . bu.	109	16
(use), lbs.	14,539	3,762	Manure, hen and bird . bu.	1,092	524
Cheese (sale), Ibs.	3,220	370	Poultry, dressed : chickens, lbs.	14,011	2,166
(use) lbs.	903	94	Poultry, dressed : turkeys, . lbs. Poultry, dressed : other than	851	173
Cream, gals.	4,817	1,749	chickens, geese, and tur-	1	
Milk, gals.	266,114	37,244	keys, Ibs.	20	-4
F 1 D 1 1		** ***	Keyr, 100.		"
Food Products.		\$2,934	Wood Products.		\$19,690
Canned fruit (sale), lbs.	8	2	Ashes (sale), bu.	69	19
(use), . lbs.	3,671	806	(use), bu.	1.541	321
Catsup (use), qts. Dried fruit (sale), lbs.	117 400	22 43	Firewood (sale', cords	1,751	6,980
(use), . lbs.	1,954	226	(use), cords	1,616	6,577
Ice, tons	865	1,404	Lumber (sale), M ft.	10813	1,853
Maple molasses (sale), gals.	4	5	(use), M ft.	13 5	
(use), gals.	24	39	Posts, fence (sale),	405	63
Maple sugar (use), lbs.	10	2	Railroad sleepers,	8,849	3,698
Pickles (sale), bbls.	1	5	Wooden Goods.		510
(use), bbls.	3/3	9			\$12
Vlnegar (sale), gals.	1,259	160	Axe handles (sale),	16	4
(use), gals.	1,910	211	(use),	17	3

COUNTY OF HAMPSHIRE. TOWN OF WARE - Continued.

PRODUCTS AND PROPERTY.	Quantity	Value	PRODUCTS AND PROPERTY.	Quantity	Value
Wooden Goods - Con.			Vegetables - Con.		
Baskets (use),	4	\$3	Peppers, bu.	73%	\$14
Brooms (use),	12	1	Potatoes, bu.	12,220 77,535	7,133
Hammer handles (use),	12	1	Pumpkins, lbs. Radishes b'uch's	1,970	368 56
Other Products.		\$58	Radishes, b'uch's Rhubarb, lbs. Spinach, bu. Squashes, lbs. Tomatoes, bu. Turnips, table bu. Not classified,	8,231	120
Soft soup (use), bbls.	31/2	12	Spinach, bu.	9	9
Tobacco, lbs.	230	46	Equasnes,	17,732 332	375 216
Ø		A17 400	Turnips, table bu.	676	304
Cereals.		\$11,489	Not classified,	_	304
Barley,       bu.         Buck wheat,       bu.         Corn, Indian       bu.         pop       bu.         Oats,       bu.         Rye,       bu.	193	158			
Corn. Indian bu.	16,271	8,341	Property.		
pop bu.	269	428			
Oats, bu.	3,455	1,612	Land. acres	16,61758	\$336,258
Kye,	1,248	941	_Cultivated:		
Fruits, Berries, and Nuts.		\$8,233	Hay (used for), acres	3,185%	125,807
	1= 00=		Principal crops (used for), acres Market gardens, acres	1,032\footag	34,328 3,430
Apples, bu.	17,387 663	6,302 65	Orchards, acres	114%	3,487
Blueberries, qts.	172	13	Orchards, acres Other cultivated, acres	83	2,515
Butternuts, bu.	61	50			
Cirron the	21½ 197	76 7	Uncultivated:	0.0501	05 100
Crab-apples bn.	298	156	Permanent pasture, acres	6,853 <sup>1</sup> 4 818 <sup>3</sup> 4	95,180 6,419
Apples, bu. Bluckberries, qts. Blueberries, qts. Butternuts, bu. Cherries, bu. Citron, lbs. Cranberries, bu. Cranberries, bu. Cranberries, bbis. Currants, qts. Gooseberries, qts. Grapes, bu. { Ibs. } Huckleberries. otts.	9	59	Other unimproved, acres Unimprovable, acres	3851 <sub>2</sub>	347
Currants, qts.	1,866	198	Unimprovable, acres Mincs, quarries, pits, etc., acres	34	20
Gooseperries, qis.	40 249	193			
lbs.	550	41	Woodland:	40027	00.000
Huckleberries, qts.	254	24	Over 30 years' growth, acres Of 30 years or less, acres	40937 3,71737	
Melons,	2,289	160 181	or oo years or less, acres	0,111,4	11,130
Melons	50	111	Buildings.		\$285,300
Quinces, bu.	41/2	14		173	181,200
Raspberries, qts.	15	2 32	Barns	199	84,370
Strowberries ofs	3,180	544	Carriage-houses,	32	5,200
Thimbleberries, qts.	12	1	Cider mills,	4	750
•			Dwelling-houses, Barns, Carriage-houses, Cider mills, Granaries, Grist and saw mills, Icc.houses, Outbuildings	22 3	960 2,300
Hay, Straw, and Fodder.		\$50,905	Other buildings,  Outbuildings, Sheds, Shops, Storehouses, Tobacco barns, Other buildings,	13	715
Hay, clover tons	1161/2	1,833	Outbuildings,	33	1,255
English tons	1,947 1/2	35,254	Sheds,	59 14	3,770 1,500
meadow tons millet tous	529	5,009	Storehouses.	14	165
minet tous	13½ 202	197 3,218	Tobacco barns,	3	450
not classified, tons Straw, tons	1111/2	1,427	Other buildings,	-	2,665
Fodder, coru tons	255	1,764			
dry tons	16 110½	96 1,241	Machines, Implements, etc.		\$28,407
Fodder, coru tons dry tons oat tous rye tons Beets (for stock), bu. Turnips (for stock), bu.	2915	347	Carts, wagons, harnesses, etc.,	-	18,985
Beets (for stock), bu.	2501/2	76	Cultivators,	153 93	599 465
Turnips (for stock), bu.	1,987	443	Feed cutters,	134	823
	İ	40.010	Hay cutters,	31	101
Meats and Game.		\$8,942	Hay tedders,	10	247
Beef, lbs. Mutton, lbs.	22,609	1,542	Horse rokes	18 77	182 1,238
Mutton, lbs. Pork, lbs.	3,235 61,561	361 3,754	Implements,	- '	1,002
Veal, lbs.	32,523	3,260	Feed cutters, Harrows, Hay cutters, Hay tedders, Horse hoes, Horse rakes, Implements, Maunre spreaders, Mowing machines, Plows,	3	178
Game, wild lbs.	100	25	Mowing machines,	103 289	3,200 1,215
TT			Plows,	209	1,213
Vegetables.		\$13,384			
Asparagus, b'nch's	300	27	Domestic Animals, etc.		\$59,741
Beans, bu. string and shell . bu.	189½ 177	357 176	Bees (swarms of),	29	140
Beet greens, bu.	8	3	Bulls,	33	626
Beets table bu	4161/	188	II Caives	173	1,524
Cabbage, heads	24,185	1,528	Colts,	5 58	425
Carrots, bu. Cauliflower, heads	300 205	165 17	Colts,	26	389 14
Celery, buch s	500	90	Heifers	183	3,242
Corn, green bu.	687	575	Hens and chickens,	4,903	2,746
Cucumbers, bu.	7,395	162	Hogs,	167 227	1,069
Lettuce, heads	3,215	96 105	Horses,	16	19,230 73
Onions, bu.	460	409	Milch cows,	698	26,057
Oyster plant, bu.	1	1	Oxen,	43	2,635
Parsley, bu. Parsnips, bu.	80	1 53	Pigs,	212 20	757 655
Pease, bu.	44	44	Turkeys,	70	123
green bu.	378	488	Other animals,	-	36

COUNTY OF HAMPSHIRE. TOWN OF WARE — Concluded.

PRODUCTS AND PROPERTY.	Quantity	Value	PRODUCTS AND PROPURTY.	Quantity	Value
Fruit Trees and Vines.  Apple,	10,393 81 147 157 108	\$28,574 24,515 162 318 250 377	Aggregates — Con.  Products — Con.  Food products.  Hothouse and hothed products,  Liquors and beverages,	: :	\$2,934 23 3,112
Hickory, Peach,	13 423 446 232 69 15 33 376	63 378 1,094 430 71 68 92 756	Nuisery products, Poultry products, Wooden goods, Other products, Cercals, Fruits, berries, and nuts, llay, straw, and fodder, Meats and game, Vegetables,		10 7,585 19,690 12 58 11,489 8,233 50,905 8,942 13,384
Aggregates.			Property.		\$788,280
Products.  Animal products, Clothing, needle-work, etc., . Dairy products,		\$191,680 9,917 114 54,942	Land, Buildings, Machines, implements, etc., Domestic animals, etc., Fruit trees and vines,		285,300 285,407 28,407 59,741 28,574

#### COUNTY OF HAMPSHIRE. TOWN OF WESTHAMPTON.

Products.			Poultry Products - Con.		
Animal Products.		\$4,806	Manure, hen and bird . bu. Poultry, dressed; chickens, lbs.	679 2,950	\$409 579
Calf skins,	7	7	Poultry, dressed : other than	2,950	5.9
Cardles (use), lbs. Hides,	134 12	14 49	chickens, geese, and tur-		
Houey, lbs.	110	22	keys, lbs.	75	10
Manure, cords	1,220	4,463		1	
Pelts,	5	5	Wood Products.		\$17,080
or Saxouy, lbs.	1,298	246	Ashes (sale), bu.	8	2
,	1		Bark, bu.	990	272 13
Clothing, Needle-work, etc.		\$50	Fence rails (use)	1,790	79
Mittens (sale), pairs	48	50	Firewood (sale), cords (use), cords Lumber (sale), M ft.	2,216	7,531
•			(use), cords	1,011 294	2,992 3,669
Dairy Products.		\$31,544	(use), M ft.	66	693
Butter (sale), lbs.	31,794	8,360 2,793	Posts, feuce (sale),	655	116
(use), lbs. Milk, gals.	11,245 107,788	2,193	Railroad sleepers,	4,227	1,708
	101,103	20,001			ļ
Food Products.		\$2,721	Wooden Goods.		\$11
Canned fruit (use), lbs.	4,110	703	Axe handles (sale),	23	6
Catsup (use), qts. Dried fruit (use), lbs.	63	2 5	Baskets (use),	16 2	4
Horse radish, grated (use), bot's	13	2	Daskets (use),	-	1 *
Ice tons	178	137	Other Products.		A0.00E
Maple molasses (sale), gals, (use), gals.	196	79			
Maple sugar (sale), lbs.	7,695	195 756	Soft soap (use), bbls. Tobacco, lbs.	534 17,900	$\frac{24}{2,201}$
(use), lbs.	2,430	239	1000000,	11,500	2,201
Vinegar (sale), gals.	2,201	337			\$0 F03
(usc), gals.	2,054	266	Cereals.		\$3,721
Greenhouse Products.	1	\$100	Buckwheat, bu. Corn, Indian bu.	6 4,421	$\frac{4}{3,256}$
Plants, flowering and other .	-	100	pop bu.	48	36
Flants, howering and other .	-	100	Pop bu. Oats, bu. Rye, bu.	518	258
Hothouse and Hothed Products.	1	\$12	Rye, bu.	253	167
Cabbage plants,	2,700	12			
Cabbage plants,	2,100	1	Fruits, Berries, and Nuts.		\$4,366
Liquors and Beverages.		\$745	Apples, bu.	7,578	2,152
Cider (sale), gals.	7,315	440	Barberries, bu. Blackberries, qts.	3,372	319
(use), , gals,	4.554	267	Blueberries, qts.	4,494	380
Cider, boiled (sale), gals.	8 41	5	Butternuts, bu.	144	44
(use), gals.	41	33	Cherries, bu. Chestnuts, bu.	29 24	75 48
D 11 D 1 .		40.000	Citron lbs.	200	
Poultry Products.		\$2,363	Crab apples, bu.	2	1
Eggs, doz.	7,057	1,363	Cranberries, bbls.	313	31 29
tanev doz.	4	2	Currants ots.	317	29

# AGRICULTURAL PRODUCTS AND PROPERTY — Continued. County of Hampshire. Town of Westhampton — Concluded.

PRODUCTS AND PROPERT	ry.	Quantity	Value	PRODUCTS AND PROPERTY.	Quantity	Value
Fruits, Berries, and Nuts -	- Con.			Buildings - Con.		
Grapes,	bu. (	5012	\$58	Tobacco barns,	9	\$1,675
	lbs. j qts.	155 128	8	Other buildings,	-	550
	bu.	167	140	Machines, Implements, etc.		\$18,393
Plums,	bu.	7 6712	15 126	Carts, wagons, harnesses, etc.,		13,619
D. anlayming	bu. qts.	111	120	Cultivators,	55 4	235 19
Shellbarks,	bu.	32½	50	Harrows,	68	459
Strawberries,	qts.	10,488	858	Hay cutters,	27	83 280
Hay, Straw, and Fodd	ler.	١ ا	\$18,242	Hay tedders,	4	38
	tons	8	95	Horse rakes,	41	637 $1.119$
English	tons	9121/2	11,341	Implements,	42	1,127
meadow · · ·	tons tons	396 11	3,704 119	Plows,	116	661
not classified,	tons	69	642	Other machines,	-	116
Straw,	tons	23½ 79	197 635	Domestic Animals, etc.		\$31,211
Fodder, corn dry	tons tons	137	634	Bees (swarms of),	15	60
oat	tons	9634	606	Bulls,	9 87	255 676
rye Beets (for stock),	tons	8½ 41	88 11	Calves,	20	1,335
	bu.	1,101	170	Dogs,	45 7	545 5
-			4	Ducks,	3	3
Meats and Game.			\$4,527	Heifers,	105	1,938
	lbs.	19,851 3,000	1,347 201	Hens and chickens,	1,842 61	913 <b>6</b> 36
Mutton,	lbs.	43,679	2,620	Horses,	150	11,170
Veal,	lbs.	5,729	344	Lambs,	100 273	425 9,545
Game, wild	ibs.	75	15	Oxen,	19	1,200
Vegetables.		1	\$5,433	Pigs,	148	546
•	bu.	391/2	68	Sheep: other than merino or Saxony,	321	1,296
Beet greens,	bu.	2	1	Steers,	22	643
	heads bu.	1,870 77	99 20	Turkeys,	9	20
Cauliflower,	heads	30	3	Fruit Trees and Vines.		\$6,298
cerery,	b'nch's	100	10 16	Apple,	4,920	5,176
	bu. bu.	20 5	5	Butternut,	80 106	81 123
Onions,	bu.	3	3	Cherry,	40	60
	bu. lbs.	7,337 51,400	3,607 142	Crab-apple,	$\frac{1}{2}$	1 4
Squashes,	lbs.	6,200	86	Hickory,	67	77
Not classified,	•	-	1,373	Pear	221 67	220
		1		Plum,	179	181
Property.				Shellbark,	20 71	20 119
Land.	acres	15,9011/2	\$144,203	Walnut,	132	164
Cultivated:		011	04.005		1	
Hay (used for), Principal crops (used for),	acres	941 3285/8	24,035 7,365			
Market gardens,	acres	31	320	Aggregates.		
	acres	107¾ 30¼	2,516 430	Duaduata		\$97,946
Other cultivated,	46165	00,4	201	Products.		4,806
Uncultivated: Permanent pasture,	acres	5,587 5%	36,792	Animal products,		50
Other unimproved,	acres	2,73114	16,742	Dairy products,		31,544
	acres	1,3471/4	340	Food products,		2,721
Woodland:		1 .		Hothouse and hothed products, .		12
Over 30 years' growth, .	acres	1,284 <sup>1</sup> / <sub>4</sub> 3,512 <sup>1</sup> / <sub>2</sub>	23,883 31,780	Liquors and beverages, Poultry products,		2,36
Of 30 years or less,	acres	0,012%	31,100	Wood products,		17,080
			\$109,357	Wooden goods,		2,22
Buildings.		1	65,480	Cereals.		3,72
Buildings.		110				4,36
		110 110	28,340	Fruits, berries, and nuts,		1 78 94
- 114	:	110 27	28,340	Fruits, berries, and nuts, Hay, straw, and fodder, Meats and game.		4,52
Dwelling-houses, Barns, Carriage-houses, Cider mills,		110 27 3 4	28,340 2,205 250 350	Fruits, berries, and nuts, Hay, straw, and fodder, Meats aud game, Vegetables,		4,52
Dwelling-houses, Barns,		110 27 3 4 3	28,340 2,205 250 350 1,900	Meats and game,		4,52 5,43
Dwelling-houses, Barus, Carriage-houses, Cider mills, Granaries, Grist and saw mills, Heu-houses,		110 27 3 4 3 4 22	28,340 2,205 250 350 1,900 92 500	Meats and game, Vegetables, Property.		4,52° 5,43° \$309,46°
Dwelling-houses, Barus, Carriage-houses, Cider mills, Granaries, Grist and saw mills, Heu-houses,		110 27 3 4 3 4 22 16	28,340 2,205 250 350 1,900 92 500 1,055	Neats and game, Vegetables,  Property. Land.		\$309,469
Dwelling-houses, Barns, Carriage-houses, Cider mills, Granaries, Grist and saw mills, Heu-houses, Ice-houses, Ontbuildings, Sheds,		110 27 3 4 3 4 22 16 149	28,340 2,205 250 350 1,900 92 500	Meats and game, Vegetables,  Property.  Land, Buildings, Machines, implements, etc.,		\$309,462 144,203 109,353 18,393
Dwelling-houses, Barus, Carriage-houses, Cider mills, Granaries, Grist and saw mills, Heu-houses,		110 27 3 4 3 4 22 16	28,340 2,205 250 350 1,900 92 500 1,055 6,005	Neats and game, Vegetables,  Property.  Land, Buildings.		\$309,462 144,203

COUNTY OF HAMPSHIRE. TOWN OF WILLIAMSBURG.

PRODUCTS AND PROPERTY.	Quantity	Value	PRODUCTS AND PROPERTY.	Quantity	Value
Products.			Fruits, Berries, and Nuts - Con.		
Animal Products.		\$9,207	Oninces bn.	75	\$123
Calf skins,	2	2	Raspberries,	10	2
Candles (use), lbs.	10	1	Strawberries	60	6
Candles (use), lbs. Manure, cords Wool, Saxony lbs.	1,772 110	8,986 20			
Wool: other than merino	1	20	Hay, Straw, and Fodder.		\$35,117
or Saxony, lbs.	926	198	Hay, clover tons English tons meadow tons not classified, tons Straw	13	150
Dairy Products.		\$39,810	meadow tons	321 1,812	4,721 26,649
Butter (sale), lbs.	48,305	13,263	not classified, tons	77	881
(use) lbs.	15,201	4,055	Straw, tons	9½ 42	97 311
Cream, gals. Milk, gals.	100	113	dry tons	239	1,438
MIR, gais.	154,727	22,379	oat tons	631/2	630
Food Products.		\$949	Straw, tons Fodder, corn tons dry tons oat tons Beets (for stock), bu. Turnips (for stock), bu.	110 1,140	24 216
Canned fruit (use), lbs.	545	73	1	1,110	
Catsup (use), qts. Dried fruit (sale), lbs.	150	1 9	Meats and Game.		\$9,035
(use) lbs.	120	12	Beef, lbs.	66,410	4,514
Ice, tons	42	42	Mutton, lbs. Pork, lbs.	1,500 62,003	115 3,563
Maple molasses (sale), gals. (use), gals.	16 33	14 29	Pork, lbs.	11,582	843
Maple sugar (sale), lbs.	1,450	150	Vegetables.	l	\$6,963
(use), . lbs.	3,337	330 69	Asparagus, b'nch's	ł .	159
Maple sugar (sale), bbs. (use), lbs. Pickles (sale), bbls. (use), bbls. Vinegar (sale), gals.	61/3	10	Beans, bu.	130	274
Vinegar (sale), gals.	1,209	182	string and shell . bu.	5 72	5
(use), gals.	180	28	Beets, table bu.	5,855	46 268
Liquors and Beverages.		\$1,739	Carrots, bu.	16	5
Cider (sale), gals.	25,792	1,336	Cucumbers bu.	179	117 4
	6,792	373	Lettuce, heads	50	2
Cider, boiled (use), gals.	35	30	Onions, bu.	110	76 2
Nursery Products.		\$30	Pease, green bu.	2 5	5
Trees, fruit	600	30	Potatoes, bu.	7,939	4,080
		40.404	Beets, table	5,150 8,600	15 94
Poultry Products.		\$3,404	Tomatoes, bu.	2	1
Eggs, doz. Manure, hen and bird . bu.	12,067 322	2,902 131		1721/2	72
Poultry, dressed : chickens, lbs.	2,195	368	Not classified,	_	1,738
Poultry, dressed: other than			Property.		
chickens, geese, and turkeys, lbs.	20	3			
			Land. acres	14,7651/2	\$260,746
Wood Products.		\$9,477	Cultivated: Hay (used for), acres	1,6591/2	85,090
Ashes (use), bu.	131	30 4,496	Principal crops (used for), acres	3431/2	18,093
(use), cords	889	2,432	Orchards, acres Other cultivated, acres	53 6	1,813 230
Lumber (sale), M ft.	85	934 20	Other cultivated, acres	ľ	200
Posts, fence (use),	26	9	Uncultivated:	9,0961/2	92,285
Ashes (use), bu. Firewood (sale), cords (use), cords Lumber (sale), M ft. (use), M ft. Posts, fence (use), Railroad sleepers,	3,891	1,556	Permanent pasture, acres Other unimproved, acres	9,09072	820
Other Products.		\$1,703	Other unimproved, acres Unimprovable, acres	100	350
Hops, lbs.	6	1	Woodland:		
Soft soap (use), bbls.	6	22	Over 30 years' growth, . acres	458	11,795
Tobacco, lbs.	16,800	1,680	Of 30 years or less, acres	2,955	50,270
Cereuts.		\$4,087	Buildings.		\$168,860
Barley, bu.	S	5	Dwelling-houses,	121	101,600
Corn, Indian bu.	5,802	3,584	Barns,	131	57,425
Oats, bu.	82 671	82 281	Carriage-houses,	8 7	890 1,050
Rye, bu.	185	117	Ice-houses,	6	220
Wheat, bu.	18	18	Outbuildings,	8 24	$\frac{345}{2,505}$
Fruits, Berries, and Nuts.		\$8,759	Shops,	8	525
Apples, bu.	29,803	8,352	Stables,	3	800
Blackberries, qts.	52	4	Sugar-houses,	12	100 2,600
Blueberries, qts. Butternuts, bu.	25 10	3	Other buildings,	=	800
Crab-apples, bu.	42	26	Machines, Implements, etc.	1.	\$18,594
Cranberries, bbls. Currants, qts.	5% 15	38 1			11,839
Grapes, qts.	29	46	Carts, wagons, harnesses, etc., Cultivators,	85	397
lbs. {	25	2	Feed cutters,	8	34
Pears, bu.	131	111 38	Harrows,	96 14	579 64
Plums, bu.	13				

# AGRICULTURAL PRODUCTS AND PROPERTY—Continued. COUNTY OF HAMPSHIRE. TOWN OF WILLIAMSBURG—Concluded.

PRODUCTS AND PROPERTY.	Quantity	Value	PRODUCTS AND PROPERTY.	Quantity	Value
Machines, Implements, etc.—Con. Hay tedders, Horse rakes, Implements, Mowing machines, Plows, Other machines,  Domestic Animals, etc.	17 55 54 118	\$565 867 1,561 1,825 810 253	Fruit Trees and Vines — Con. Hickory, Peach, Pear, Plum, Quince, Shellbark, Grape vines,	304 1,441 451 50 271 1 153	\$156 2,128 626 36 367 5 249
Bees (swarms of), Bulls, Calves, Colts, Dogs, Heifers, Hens and chickens, Horses, Lambs, Milch cows, Oxen, Pigs, Sheep: other than merino or Saxouy, Steers. Other animals,	8 16 167 10 36 155 2,954 144 128 41 399 30 285 275 59	31 475 1,348 840 262 2,759 1,503 1,776 12,530 16,030 2,435 832 851 2,240 36	Aggregates.  Products.  Animal products, Dairy products, Food products, Liquors and beverages, Nursery products, Poultry products, Other products, Other products, Cereals, Fruits, berries, and nuts, Hay, straw, and fodder, Meats and game, Vegetables,		\$130,250 9,207 39,810 940 1,739 30 3,464 9,477 1,763 4,087 8,759 35,117 9,935 6,963
Fruit Trees and Vines.  Apple	14,057 18 5 501 14	\$25,039 20,937 12 5 501 17	Property.  Land, Buildings, Machines, implements, etc., Domestic animals, etc., Fruit trees and vines,	: :	

### COUNTY OF HAMPSHIRE. TOWN OF WORTHINGTON.

	, ,				
Products.			Greenhouse Products.		<b>\$</b> 2
Animal Products.		\$11,550	Plants, flowering and other .	-	2
$\begin{array}{cccc} \text{Calf skins,} & \cdot & \cdot & \cdot \\ \text{Candles (sale),} & \cdot & \text{lbs.} \\ & \text{(use),} & \cdot & \text{lbs.} \\ \text{Hides,} & \cdot & \cdot & \cdot \\ \text{Honey,} & \cdot & \text{lbs.} \end{array}$	77 30 404 50 460	54 2 56 191 97	Hothouse and Hotbed Products. Tomato plants,	134	\$7 7
Manure, cords	3,678 54	10,402 29	Liquors and Beverages.		\$1,253
Wool, merino lbs.	607	157	Cider (sale), gals.	15,060	847
Wool: other than merino or Saxony, lbs.	2,934	562	(use), gals. Cider, boiled (sale), gals. (use), gals.	7,242 48 269	270 20 104
Clothing, Needle-work, etc.		\$332	Wine (use), gals gals.	534	12
Carpeting, rag (sale), . yds. Socks (sale), pairs	836 24	318 14	Poultry Products.		\$6,696
Dairy Products.		\$30,971	Eggs, doz. Manure, hen and bird . bu. Poultry, dressed : chickens, lbs.	23.637 2,082 7,124	4,851 587 1,072
Butter (sale), lbs.  (use), lbs.  Cheese (use), lbs.	42,616 17,667 435	9,509 3,826 53	Poultry, dressed :turkeys, . lbs. Poultry, dressed : other than chickens, geese, and tur- keys lbs.	838 180	157 29
Milk, gals.	184,555	17,523			
Food Products.		\$9,066	Wood Products. Ashes (sale), bu.		\$10,006 12
Canned fruit (sale), lbs. (use), lbs.	758 8,127 66	285 1,183	(use) bu.	806 27	206 149
Dried fruit (sale), lbs. (use), lbs.	2,000 445	160 26	Fence rails (use), Firewood (sale), cords (use), cords	397	1,212
Ice, tons Maple molasses (sale), gals.	216 1,345	216 963	Lumber (sale), M ft. (use), M ft.	1121 <u>3</u> 125½	1,518 1,299
Maple sugar (sale), lbs.	49,205	4,597			
Pickles (use), bbls.	1,13	9			•
Viuegar (sale), gals. (use), gals.	1,228	120 176	Axe handles (sale), (use),	15	105 5
Catsup (use),	66 2,000 445 12 216 1,345 525 49,205 9,429	15 160 26 1 216 963 446 4,597 900 9	Fence rails (use),	265 337 1,009 11214 12512 200	10 1,212 5,555 1,518 1,299 15 \$516

COUNTY OF HAMPSHIRE. TOWN OF WORTHINGTON - Continued.

PRODUCTS AND PROPERTY.	Quantity	Value	PRODUCTS AND PROPERTY.	Quantity	Value
W. J. Coods Con			Duamanta	1	1
Wooden Goods - Con.			Property.		
Baskets (sale),	150 6,552	\$69 315	Cultivated:	21,95812	\$214,995
Hammer handles (sale).	48	5	Hay (used for), aeres	3,9781/2	87,379
Hammer handles (sale), Ox-yokes (use),	11	17	Principal crops (used for), acres	87512	9.664
		40.10	Nurseries, acres Orchards, acres Other cultivated, acres	1	20
Other $Products$ .		\$248	Other cultivated agree	2701g 450%	6,677 5,05 <b>5</b>
Roots and herbs, medicinal		1	other cuttvateu, acres	4.0,2	17,000
and aromatic	112	4	Uncultivated:		
Soft soap (use), bbls.	6112	243	Permanent pasture, acres	10,73114	53,265
			Other unimproved, acres Unimprovable,* acres	253 67534	1,435
Cereals.		\$5,709	Chimpiotacie, acres	010,4	_
Barley, bu.	233	171	Woodland:	1	
Buckwheat, bu.	554	385	Over 30 years' growth, acres	4,163	44,786
Coru, Indian bu.	3,885 $42$	$\frac{2,826}{45}$	Of 30 years or less, acres	1,026%	6,714
Oats, bu.	4,525	2,150	Buitdings.		\$169,626
Oats, bu. Rye, bu. Wheat, bu.	79	74	Dwelling-houses.	166	99,350
Wheat, bu.	20	28	Darns, Carriage-houses, Cider mills, Granaries, Grist and saw mills, Hen bouses	228	49,545
Fruits, Berries, and Nuts.		\$4,550	Carriage houses,	30	2,695
	25.002		Cider mills,	5 4	275 225
Apples, bu. Apricots, bu.	25,932 214	$\frac{3,502}{5}$	Grist and saw mills	7	5,510
Blackberries,	1,195	56	Hen-houses,	17	1,190
Discolor	2,040	163		12	395
Butternuts,	13	4	Outbuildings,	5	176
Cherries, bu.	15 50	37	Sheds,	103 13	$\frac{4,967}{1,475}$
Crah-apples bu.	50	$\frac{2}{37}$	Storehouses,	4	200
Cranberries, bbls.	44	239	Sugar-houses,	77	0,88 <b>3</b>
Currants, qts.	4.5	4			****
Butternies   Qus.	21	19			\$20,995
Ing. (	790 390	27 25	Carts, wagons, harnesses, etc., Cultivators,	81	12,312
Huckleberries, qts. Melons, Pears, bu. Plums, bu. Quinces, bu.	25	3	Feed cutters,	01	33 <b>9</b> 31
Pears, lu.	1631/	146	Harrows,	109	724
Plums, bu.	4412	84	Hay cutters,	47	194
Quinces, bu.	22 39	41	Hay tedders,	4	130
Raspberries, qts. Strawberries, qts.	732	4 79	Horse hoes,	3	$\frac{16}{275}$
crawocines, qu	102		Horse rakes,	84	1,234
Hay, Straw, and Fodder.		\$36,427	Implements,	-	1,567
Hay, e'over tons		572	Implements, Mowing machines,	87	2,627
English tons	531/2 2,8773/2	29,548	l'iows	181	950
meadow tons millet	265	2,034	Seed sowers,	4	24 573
millet tons	15.1%	159	Other machines,		010
meadow   tons   millet   tons   not classified   tons	76 134	561 850	Domestic Animals, etc.		\$57,543
Fodder corn	176	533	Bees (swarms of),	16	99
dry tons	15134	869	Bulls,	29	640
oat tons	101	934	Calves,	265 43	2,190 3,615
Pasta (for steelt)	3	30	Colts,	35	312
Beets (for stock), bu. Turnips (for stock), bu.	777 477	215 122	Ducks,	15	12
Tumps (for block);	***	1-4	Guinea fowls,	14	9
Meats and Game.		\$8,784	Heifers,	210	3,543
Beef, lbs.	55,515	3,804		4,969 202	2.259 2,048
Mutton, lbs.	13,062	924	Horses, Lambs, Milch cows, Oxen, Pigs, Sheep, merino	157	16,265
FORK, 108.	57,271	3,524	Lambs,	157	410
Veal, lbs.	6,329	532	Milch cows,	494	15,045 $4.015$
Vegetables.	'	\$6,277	Piers	58 276	744
Beans,	144	201	Sheep, merino	115	349
Beets, table bu.	1	1	Sheep: other than merino or		
Cabbage, heads	150	12	Savony,	415	1,407 4,233
Carrots, bu.	405	162	Steers,	147 333	4,233 339
Celery, b'nch's Corn, green bu.	200 6	2) 4	Other animals,	-	9
Cucumbers, hu.	9	8	·		
Horse radish, lbs.	10	1	Fruit Trees and Vines.		\$20,289
Lettuce, heads	20	1	Apple,	17,621	26,914
Onions, bu. Parsnips, bu.	981g 5	83	Apricot,	5 14	14
Pease, bu.	1	1	Butternut,	129	6 327
Potatoes, bu.	8,265	3,991	Chestuut,	3	i
Pumpkins, lbs.	109,950	252	Crab-apple,	48	114
Rhubarb, lbs.	200 3,919	2 2 2 2	Peach,	99	115
Squashes,	3,919 24	151 22	Pear,	560 176	1,085 328
Turnips, table bu.	210	63	Quince,	79	119
Not classified,	-	1,815	Grape vines,	185	266
				I	

## AGRICULTURAL PRODUCTS AND PROPERTY — Continued. COUNTY OF HAMPSHIRE. TOWN OF WORTHINGTON — Concluded.

PRODUCTS AND PROPERTY.	Quantity	Value	PRODUCTS AND PROPERTY.	Quantity	Value
Aggregates.  Products.		\$132,394	Aggregates — Con.	· · · · · · · · · · · · · · · · · · ·	
Animal products. Clothing, needle-work, etc., Dairy products, Food products, Greenhouse products, Liquors and beverages, Poultry products, Wood products, Wood products, Cotten products, Wooden goods, Cotten products, Cereals,		11,550 332	Fruits, berries, and nuts. Hay, straw, and fodder. Meats and game, Vegetables,  Property.  Land, Buildings, Machines, implements, etc., Domestic animals, etc., Fruit trees and vines,		\$492,448 214,995

## COUNTY OF MIDDLESEX. TOWN OF ACTON.

Products.			Wooden Goods.		\$400
Animal Products.		\$18,627	Hoops (sale),	100,000	400
Beeswax (sale), lbs. Calf skins,	10 3	4 3	Other Products.		\$6
Hides	1	5	Hotbed mats (use), bbls.	2	3
Honey, lbs. Manure, cords	90 2,830	18 18,597	Soft soap (use), bbls.	1/2	3
		1	Cereals.		\$3,230
Dairy Products.		\$77,065	Barley, bu.	84	67
Butter (sale), lbs.	3,752	1,348 1,114	Barley, bu. Buckwheat, bu. Corn, Indian bu.	4,961	$\frac{1}{2,649}$
(use), lbs. Cream, gals.	4,188 155	189	pop bu.	290	286
Milk, gals.	584,618	74,414	Oats, bu.	106	52
Food Products.		\$984	Rye, bu.	224	175
Canned fruit (use), lbs.	990	164	Fruits, Berries, and Nuts.		\$16,516
Catsup (use) ats.	38	7	Apples, bu.	40,539	11,958
Ice, tons Pickles (use), bbls. Vinegar (sale), gals.	550	500	Barberries, bu.	1 1	1
Vinegar (sale) gala	1,680	274	Blackberries, qts. Blueberries, qts.	1,690 6,342	152 420
(use), gals.	222	31	Butternuts, bu.	14	4
7 1 D 7 1		A18	Cherries, bu.	8	12
Greenhouse Products.		\$17	Crah-apples bu	3 81/2	$\frac{10}{12}$
Plants, flowering and other .	-	17	Chestnuts, bu. Crab-apples, bu. Cranberries, bbls.	1431/3	617
Hothouse and Hothed Products.		0.50	Il Currants ots.	206	15 1
	·	\$53	Gooseberries, qts. Grapes, bu. }	667	579
Asparagus roots,	20,000	50 1	Ibs. V	12,991	277
Tomato plants,	60	2	Huckleberries, qts.	1,375 850	81 57
•			Huckleberries, qts. Melons,	17614	
Liquors and Beverages.		\$834	Plums, bu.	5	12
Cider (sale), gals.	5,606	388	Raspberries, qts. Strawberries, qts.	6,711	1,100 1,031
(use) gals.	3,276	219	Strawberries, qts.	11,274	1,001
Wine (sale), gals. (use), gals.	15 205	22 205	Hay, Straw, and Fodder.		\$50,132
(450),	200		Hay, clover tons	77	1,157
Nursery Products.		\$10	English tons	2,063	34,637
Trees, fruit	30	10	millet tone	9012	1,275
•			not classified, tons	105	1,324 209
Poultry Products.		\$6,394	Straw, tons Fodder, barley tons corn tons	16 52	699
Eggs, doz.	24,314	5,260	corn tons	844	4,694
Eggs, doz. Manure, hen and bird . bu. Poultry, dressed : chickens, lbs.	1,069 3,395	543 582	dry tons	231 285	1,751 3,358
Poultry, dressed : other than	3,393	002	rye tons	521/2	503
ehickens, geese, and tur-			Beets (for stock), bu.	165	50 475
keys, lbs.	57	9	Turnips (for stock), bu.	2,414	4/5
Wood Products.		\$7,026	Meats and Game.		\$8,922
Ashaa (uala) hu	59	14	Beef, lbs.	40,960	3,017
(use), bu.	276	65	Pork, lbs. Veal, lbs.	28,369 38,865	1,882 4,023
Fence rails (use),	25 1,291	4 661		30,000	,
rirewood (sale), cords	360	4,661 1,134	Vegetables.		\$19,417
Hoop poles (sale),	25,200	90	Asparagus, b'nch	s 49,157	3,448
Nation (safe),	73 25	1,056	Beans, bu. string and shell . bu.	187 76	398 60
rosts, rence (use),	25	3	string and spen . bu.	10	00

COUNTY OF MIDDLESEX. TOWN OF ACTON — Concluded.

PRODUCTS AND PROPER	RTY.	Quantity	Value	PRODUCTS AND PROPERTY.	Quantity	Value
Vegetables - Con.				Machines, Implements, etc Con.		
•	bu.	310	\$151	Horse rakes,	71	\$982
Cabbage,	heads	10,355	488	Implements,	-	2,136
	bu.	51	19	Manure spreaders,	4	160
Cauliflower,	heads b'nch's	6,060 3,208	608 137	Mowing machines,	76 343	2,391 1,493
Corn, green	bu.	1,123	491	Seed sowers,	10	68
Cucumbers,	bu. }	253	175	Other machines,	-	108
Dandelions,	bu.	151,400 10	273	Pomestic Animals, etc.		\$84,487
Lettuce,	heads	50	2	Bees (swarms of),	18	171
Onions	bu.	227	198	Bulls,	41	1,254
Parsups	bu. bu.	1 65½		Calves,	136	1,804
Pease, green	bu.	163	151	Colts,	6 66	500 585
Potatoes,	bu. lbs.	19,051 53,500	9,179 232	Ducks,	8	4
Rhubarb,	lbs.	900	15	Heifers,	168	4,161
Squashes,	lbs.	24,150	247	Hens and chickens,	5,823 145	4,291 1,848
Turning table	bu. bu.	209 651	106 241	Lorgos	234	25,175
Turnips, table Not classified,	•	-	2,750	Milch cows,	1,100	41,986
				Pigeons.	$\frac{20}{137}$	$1,490 \\ 25$
Property.				Tigs,	158	687
				Sheep: other than merino or Saxony,	116	425
Land.	acres	11,396	\$423,465	Other animals,	-	81
Cultivated: Hay (used for),	acres	2,696	151,412	Fruit Trees and Vines.		A 00 710
Principal crops (used for),	acres	388	28,344		01 700	\$68,718
Market gardens,	acres	$17$ $3\frac{1}{2}$	1,725 250	Apple,	$24,726 \\ 25$	59,206 16
	acres	44512		Butternut,	14	32
Other cultivated,	acres	35534		Cherry,	228 5	484 10
Uncultivated:			1	Crab-apple,	60	90
Permanent pasture,	acres	3,193	72,939	Peach,	2,718	2,480
Other unimproved, Unimprovable,	acres acres	59614 51	8,774 1,210	Pear,	1,640 281	$\frac{2,741}{429}$
Chiliprovable,	acres	91	1,510	Quince,	50	56
Woodland:		500	00 705	Walnut,	9 3,533	$\frac{25}{3,149}$
	acres	596 2,314	30,725 51,940		0,000	0,110
	acres	740	13,065	Ammagatag		
Buildings.			\$263,630	Aggregates.		
Dwelling-houses,	. 1	198	115,745	Products.		\$209,633
Barns,		197	120,985	Animal products,		18,627 77,065
Carriage-houses, Cider mills,	•	39 3	8,175	Food products,	: :	984
Granaries,		5	2,100 305	Greenhouse products, Hothouse and hotbed products,		17
Grist and saw mills,		4	2,050	Liquors and beverages,		53 834
Granaries,	•	19 8	1,190 1,100			10
Outbuildings,		35	3,645	Nursery products, Poultry products, Wood products, Wooden goods, Other products,		6,394 7,026
Sheds,		31	3,535	Wooden goods,	: : :	400
Shops,		18 3	3,160	Other products,		6
Other buildings,		-	740	Cereals,	: :	3,230 $16,516$
				Hay, straw, and fodder,		50,132
Machines, Implements,			\$29,619	Cereals, Fruits, berries, and nuts, Ilay, straw, and fodder, Meats and game, Vegetables,	• •	8,922 19,417
Carts, wagons, harnesses,	etc.,	104	19,725	vegetables,		15,411
Cultivators,		104	422 258	Property.		\$869,919
Harrows,		188	868	Land,		423,465
Hay cutters,	: 1	$\frac{57}{12}$	262 314	Buildings,	: :	263,630 29,619
Horse hoes,		26	157	Domestic animals, etc.,	: :	84,487
HOPEO DOMORE		5	275	Fruit trees and vines,		68,718
Horse powers,	•					
	OUNTY	ог Ми	DLESEX.	Town of Arlington.		
Co	OUNTY	or Min	DLESEX.			802
Co Products.	OUNTY	of Min		Food Products.	150	\$36 30
Co Products. Animal Products.	OUNTY		\$3,729	Food Products.  Canned fruit (use), lbs. Catsup (use), qts.		\$36 30 1
Products.  Animal Products.  Calf skins,	OUNTY	OF MID		Food Products. Canned fruit (use), lbs.		30
Products.  Animal Products.  Calf skins,			\$3,729 4	Food Products.  Canned fruit (use), lbs. Catsup (use), qts.	10	30 1
Products.  Animal Products.  Calf skins,  Dairy Products.  Butter (usc),			\$3,729 4 3,725	Food Products.  Canned fruit (use),	10	30 1 5

County of Middlesex. Town of Arlington — Continued.

PRODUCTS AND PROPE	RTY.	Quantity	Value	PRODUCTS AND PROPERTY. Quan	tity Value
Hothouse and Hothed Pr	roducts.		\$3,426	Vegetables — Con.	
Cabbage plants,		619,300	1,662	1	32 \$3,818
Celery plants,		341,600	1,017	Pease, bn. 1	15 105
Tomato plants,		31,625	747	green . bu. 2,8	98 3,114
7.1 7. D			0101	Peppers, bn. 2,5	89 1,120
Liquors and Bevera	ges.		\$101	Potatoes, bu. 5,4 Radishes, b'nch's 366,6	
	. gals.	865	96	Rhubarb, lbs. 200,1	
(use),	. gals.	40	5	Spinach, bu. 33,0	46 10,853
Poultry Products			\$2,256	Squashes, lbs. 1,463,:	25 11,558
				Tomatoes, bu. 30,8	
Eggs,	. doz.	7,883	2,110	Turnips, table bu. 1,6	586
Poultry, dressed : chickens	lbe	171 423	67 70	Property.	
rountry, aressea : entenens	, 105.	4~0			07.1/ 5001.000
Wood Products.			\$100	Land. acres 1,5	3134 \$664,300
Firewood (sale),	cords	20	100		87 69,509
, mon coa (saic),	· coran	l -°	100		1734 473,125
Other Products.			\$4,828	Orchards, acres	11 5,318
Hotbed mats (use), .		1,216	1,565	Seed gardens, acres	5 5,326
	bot's	1,210	1,505	Other cultivated, acres	17 9,150
Seeds, garden, field, and	i	10	10	17 141 1 ·	
flower		7,117	3,253	Uncultivated:	60 57.814
		1 1			$ \begin{array}{c cccc} 60 & 57,814 \\ 26 & 10,588 \end{array} $
Cereals.			\$363	Unimprovable, acres	12 1,625
Corn, Indian	. bu.	290	252		1,020
	. bu.	127	111	Woodland:	
•			1		2,577
Fruits, Berries, and I	Nuts.		\$10,860	Of 30 years or less, acres 1	85 29,268
	. bu.	2,640	1,662	Buildings	\$970 415
	. bu.	2	1	1	. \$370,415
	qts.	40	8		02 217,850
	. bu.	4	6	Barns,	72 58,375
	qts.	5,010	745		11 2,050 18 21,380
Grapes,	· bu. / lbs. {	151 2,090	162 92	Hen-houses,	18 21,380 825
Melons,	108. )	50,995	3,982	Hotbed sashes,	
	. bu.	1,228	1,329		12 1,975
	. bu.	1	2		39 360
Quinces,	. bu.	31	93	Shops,	6 1,700
	. qts.	400	80	Stables,	3 350
Strawberries,	. qts.	20,055	2,698	Storehouses,	11 4,775
Hay, Straw, and Fod	der.		\$6,436	Wind mills, Other buildings,	3 1,500 - 150
		ľ			1
	. tons	8	140	Machines, Implements, etc	. \$47,518
	tons .	234½ 24	4,555 256	Carts, wagons, harnesses, etc.,	- 34,263
	. tons	22	240	Cultivators,	90 481
not classified, .	. tons	3	54	Feed cutters,	6 43
	. tons	21	300		51 465
	. tons	89	538		35 153
	. tons	4	55		11 66 4 87
Beets (for stock), .	. bu.	745	298	Horse rakes,	- 3,552
Meats and Game.			\$3,028	Mowing machines,	4 145
	. lbs.	45,936	2,992	Plows,	37 1,305
	. lbs.	40,930	36	Seed sowers,	67 793
		100	00	Other machines,	- 6,165
Vegetables.			\$285,427		210,000
Asparagus,	. b'nch's	1,750	147	Domestic Animals, etc	. \$46,638
	. bu.	300	135		24   130
string and shell	. bu.	8,467	5,870	Calves,	7 73 44 477
Beet greens,	. bu.	9,489	2,380	1 1 2 1 1 1 1 1 1 1 1 1 1 1 1 1 1 1 1 1	
	. bu. (	15,665	8,024	Ducks,	24 23 8 152
		29,263	1,008	Hens and chickens, 2,2	
	b'nch's		1,814		72 4,280
Cabbage greens,	. bu.	5,755			14 33,236
Cabbage greens,	. bu. . heads	545,400	30,418		
Cabbage greens, Cabbage,	. bu.	545,400	30,418 3,852 127	Milch cows,	
Cabbage greens,	. bu. . heads . bu. }	545,400 9,203 8,720 71,200	3,852 127 3,971	Milch cows,	02 2,767
Cabbage greens, . Cabbage, Carrots, Cauliflower, Celery,	. bu heads . bu. b'nch's . heads . b'nch's	545,400 9,203 8,720 71,200 841,866	3,852 127 3,971 46,767	Milch cows,	02 2,767
Cabbage greens,	. bu heads . bu. b'nch's . heads . b'nch's . b'nch's	545,400 9,203 8,720 71,200 841,866	3,852 127 3,971 46,767	Milch cows,	02 2,767 - 194
Cabbage greens,	. bu heads . bu. b'nch's . heads . b'nch's	545,400 9,203 8,720 71,200 841,866 3,204 7,907	3,852 127 3,971 46,767 2,072 10,152	Milch cows,	02 2,767 - 194 . \$13,126
Cabbage greens,	. bu heads . bu. b'nch's . heads . b'nch's . bu bu.	545,400 9,203 8,720 71,200 841,866 3,204 7,907 1,391,850	3,852 127 3,971 46,767 2,072 10,152 28,789	Milch cows,	02 2,767 - 194 . \$13,126 14 6,676
Cabbage greens,	. bu heads . bu. } b'nch's heads . b'nch's . bu bu.	545,400 9,203 8,720 71,200 841,866 3,204 7,907 1,391,850 22,511 214,800	3,852 127 3,971 46,767 2,072 10,152 28,789 14,238	Milch cows,	$ \begin{array}{c cccc} 02 & 2,767 \\ - & 194 \\ & $13,126 \\ 14 & 6,676 \\ 26 & 57 \end{array} $
Cabbage greens,	bu. heads bu. b'nch's heads b'nch's heads b'nch's bu. bu.	545,400 9,203 8,720 71,200 841,866 3,204 7,907 1,391,850 22,511 214,800	3,852 127 3,971 46,767 2,072 10,152 28,789 14,238 4,177	Milch cows,	02   2,767
Cabbage greens,	. bu heads . bu. } b'nch's heads . b'nch's . bu bu.	545,400 9,203 8,720 71,200 841,866 3,204 7,907 1,391,850 22,511 214,800 1,742,520	3,852 127 3,971 46,767 2,072 10,152 28,789 14,238 4,177 38,636	Milch cows,   1,0   1,0     Pigs,   1,0     Other animals,	02   2,767
Cabbage greens,	. bu heads . bu. b'nch's b'nch's . heads . b'nch's . bu bu bu bu bu bu bu bu.	545,400 9,203 8,720 71,200 841,866 3,204 7,907 1,391,850 22,511 214,800 1,742,520 80,000 18,124	3,852 127 3,971 46,767 2,072 10,152 28,789 14,258 4,177 38,636 1,609 15,433	Milch cows,   1,0   1,0     Pigs,       Other animals,       Fruit Trees and Vines.   2,2     Cherry,       Crab-apple,       Peach,       Plum,       1,3	02   2,767 - 194 \$13,126 14   6,676 26   57 3   4 24   4,753 11   21
Cabbage greens,	bu. heads bu. b'nch's heads b'nch's heads b'nch's bu. bu. bu. bu. bu. bu. bu. bu. bu.	545,400 9,203 8,720 71,200 841,860 3,204 7,907 1,391,850 22,511 214,800 1,742,520 80,000 18,124	3,852 127 3,971 46,767 2,072 10,152 28,789 14,238 4,177 38,636 1,600 15,433 200	Milch cows,   1,0   1,0     Pigs,   1,0     Other animals,	02   2,767   194   . \$13,126   6,676   57   3   4   4,753   11   21   17   479
Cabbage greens, Cabbage, Carrots, Cauliflower, Celery, Corn, green Cucumbers, Uandelions, Horse radish, Lettuce, (hotbed), Onions, (for setting out), Oyster plant,	. bu heads . bu. b'nch's b'nch's . heads . b'nch's . bu bu bu bu bu bu bu bu.	545,400 9,203 8,720 71,200 841,866 3,204 7,907 1,391,850 22,511 214,800 1,742,520 80,000 18,124	3,852 127 3,971 46,767 2,072 10,152 28,789 14,258 4,177 38,636 1,600 15,433 200 636	Milch cows,   1,0     Pigs,   1,0     Other animals,       Fruit Trees and Vines.   2,2     Apple,   2,2     Cherry,       Crab-apple,       Peach,   1,3     Plum,   1,3     Quince,   1	02 2,767 194 . \$13,126 6,676 26 3 34 24 4,753 11 2,767

COUNTY OF MIDDLESEX. TOWN OF ARLINGTON — Concluded.

t'RODUCTS AND PROPERTY.	Quan	tity	Value	PRODUCTS AND PROPERTY. Quantity Value
Aggregates.				Aggregates - Con.
Products.			\$334,470	Products — Con.
Animal products,			3,729	Hay, straw, and fodder, \$6,436
Dairy products,			11,680	Meats and game, 3,029
Food products,			36	Meats and game,
Greenhouse products,			2,200	
Hothouse and hotbed products, Liquors and beverages,		٠	3,426 101	Property. \$1,141,99
Poultry products,			2,256	Land, 664,300
Wood products,		·	100	Buildings,
Other products,			4,828	Machines, implements, etc., 47,51
Cereals,		·	363	Domestic animals, etc.,
Fruits, berries, and nuts,			10,860	Fruit trees and vines,

## County of Middlesex. Town of Ashby.

Products.			Wood Products.		\$10,532
Animal Products.		\$9,425	Ashes (sale), bu.	57	13
Beeswax (sale), lbs.	4	1	(use), bu.	1,260 300	290 50
Calf skins,	9	7	Fence rails (sale),	T 753	4.965
Calf skins,	50	5	(use) cords	1,753 1,267	3,483
Hides,	29	128	Hoop poles (sale), Hop poles (sale), Logs (sale), Lumber (sale), Mft. Unese, Mft.	105,900	264
Honey, lbs.	105 1,870	9,240	Hop poles (sale),	17,000	34
Wool: other than merino	1,570	9,40	Logs (sale), M ft.	163	555
or Saxouy, lbs.	123	23	Lumber (sale), M ft.	36	385
or bazony,	120	20	(use), M It.	100	81 50
Clothing, Needle-work, etc.		\$12	Poles, telephone	75	50
	12	6	(use).	30	12
Socks (sale), pairs Yarn (sale), lbs.	6	Ğ	(use),	620	300
		Anc no (			de so s
Dairy Products.		\$36,384			\$585
Butter (sale), lbs.	25,803	6,933	Axe handles (sale),	24 4	9
(use), lbs. Cheese (use), lbs.	11,880 100	3,035 2	Hoong (enlo)	91,000	325
Croom gala.	10,121	$4,21\tilde{6}$	(use),	7,200	52
Cream, gals. Milk, gals.	209,938	22,198	Hoops, nail keg (sale),	35,000	120
		ĺ	Ox-vokes (use)	2	3
Food Products.		\$1,287	Not classified (sale),	- 1	75
Canned fruit (use), lbs.	2,811	330	Other Products.		\$523
Catsup (use), qts.	9	2		F 500	478
Catsup (use), qts. Dried fruit (sale), lbs. (use), lbs. Ice, tons	100 75	10 7	Chairs, cane seating	7,780	1
(use),	402	618	Hops, lbs. Liniment (sale), bot's	25	15
Ice, tons Maple molasses (use), gals. Pickles (sale), bbls.	15	15	H(O)H(sale), $gals$ .	4	5
Pickles (sale) bbls.	234	17	Soft soap (use), bbls.	5	24
(use), bbls. Vinegar (sale), gals.	314	45		1 :	
Vinegar (sale), gals.	851	166	Cereals.		\$5,332
(use), gals.	456	77	Barley, bu. Corn, Indian bu.	687	529
Hothouse and Hothed Products.		\$17	Corn, Indian bu.	5,556	3,741
	1		1 DOD bu.	279	317
Cabbage plauts,	4,000	10	Oats, bu. Rye, bu.	1,240 262	540 205
Tomato plants,	98	7	Rye, bu.	202	200
Liquors and Beverages.		\$1,229	Fruits, Berries, and Nuts.	1	\$14,155
Cider (sale), gals.	4,368	410	Apples, bu.	10,889	3,339
(use), gals. Cider, boiled (sale), gals.	5,330	400	Barberries, bu.	10,559	1
Cider, boiled (sale), gals.	32 24	23 17	Dlaglikomica ata	2,766	252
(use), gals. Wine (sale), gals. (use), gals.	370	370	Blueberries, qts. Blueberries, qts. Butternuts, bu. Cherries, bu. Crab-apples, bu. Crab-apples, bu. Cranberries, bbls.	52,158	2,766
(use) gals.	111	910	Butternuts, bu.	45	26
(450);	1		Cherries, bu.	2	3
Nursery Products.	1	\$8	Chestnuts, bu.	1114	32 4
Trees, fruit	25	8	Crap-appies, bu.	3624	148
			Currents	209	22
Poultry Products.		\$5,525	Currants, qts. Gooseberries, qts. Grapes, bu.	4	1
Eggs, doz.	19,868	4,126	Grapes, bu. (	38	98
fancy doz.	15212		lbs. §	87,460	4,516
Eggs, doz. fancy doz. Feathers, lbs. Manure, hen and bird	22	3	Huckleberries, qts. Melons, Pears, bu. Plums, bu. Quinces, bu.	300	21 10
Manure, hen and bird . bu. Poultry, dressed : chickens, lbs.	879 4,922	326 866	Melous, bu.	230 205	210
Poultry, dressed : chickens, 10s. Poultry, dressed : geese, . lbs.	4,922	800	Plums bu.		13
Poultry, dressed : geese, . 1bs.	360	83	Quinces, bu.	5 1	3
Poultry, dressed: other than			maspherines qus.	6,421	902
chickens, geese, and tur-	75	12	Shellbarks,	17,524	7 1,781
keys, lbs.					

County of Middlesex. Town of Ashby — Concluded.

PRODUCTS AND PROPE	RTY.	Quantity	Value	PRODUCTS AND PROPERTY.	Quantity	Value
Hay, Straw, and Foo	lder.		\$36,198	Machines, Implements, etc.		\$27,544
Hay, clover	. tons	781,	1	Carts, wagons, harnesses, etc.,	_	19,403
English	. tons	1,370	24,516	Cultivators,	106	443
meadow	. tons	33812	3,404	Feed cutters,	18	68
	. tons	203 <sub>2</sub> 1121 <sub>2</sub>	270 1,310	Harrows,	157 32	747 122
Straw,	. tons	60	524	Hay tedders,	10	320
Fodder, barley	. tons	2712	323	Horse hoes,	9	53
corn	. tons	301 <sup>1</sup> 4 29 <sup>1</sup> 2	1,606	Horse powers,	4	100
dry	. tons	15734		Implements,	59	917
rye	. tous	3212		Manure spreaders,	3	255
Beets (for stock), .	. bn.	213	51	Mowing machines,	74	2,243
Turnips (for stock), .	. bu.	809	145	Plows,	291	1,136 32
16-at- and Cam.			40.500	Other machines,	_	89
Meats and Game			\$8,529			
	. lbs. . lbs.	22,175 480	1,510	Domestic Animals, etc.		\$53,289
	. lbs.	71,982	32 4,433	Becs (swarms of),	25	125
Veal,	. lbs.	34,768	2,504	Bulls,	26	574
Game, wild	. lbs.	100	50	Calves,	73	539
				Colts,	17	1,270
Vegetables.			\$8,863	Dogs,	65	571 9
	. b'nch's	270	32	Guinea fowls,	18	5
Beans,	. bu.	165	297	Heifers,	106	1,913
	. bu. . bu.	4612	49	Hens and chickens,	5,735	3,088
	. bu.	72	3 47	Hogs,	257 224	2,350 20,902
Cabbage,	. heads	9,495	456	Lambs,	15	73
Carrots,	. bu.	19	9	Milch cows,	560	19,259
	. heads . bu.	12	2	Oxen,	22	1,295
	. bu.)	82½ 49	41 73	Pigeons,	49 168	812
	}	100	i	Sheep: other than merino or	100	012
	bu.	5	5	Saxony,	36	185
	. heads . bu.	112 262	3	Steers,	33	240 71
	. bu.	202	212	Turkeys,	99	11
rease,	. bu.	10	15	Emit Tuese and Vince		A20 100
green	. bu.	63	72	Fruit Trees and Vines.		\$38,122
	. bu. . lbs.	12,218	6,053	Apple,	8,530	16,708
	lbs.	37,600 200	201	Butternut,	40 55	152 114
	lbs.	67,855	755	Chestuut,	1,071	1,172
Tomatoes,	bu.	81	61	Crab-apple,	22	49
Turnips, table	bu.	172	48	Hickory,	6	6
rot classified,	•	_	423	Mulberry,	3 14,061	4,208
				Pear,	1,018	1,722
Property.				Pear,	404	256
Land.	acres	14 3007/	\$287,459	Quince,	55 2	52 10
Cultivated:	acies	14,000/8	\$201,409	Walnut,	10	36
	acres	2,54514	94,819	Grape vines,	28,228	13,633
Principal crops (used for),	acres	56734	23,549			
Market gardens,		6	274	A		
	acres	$\frac{114}{7038}$	100 5,274	Aggregates.	1	
	acres	136	6,172	Products.		\$138,604
II manufation and a			· '	Animal products,		9,425
Uncultivated: Permanent pasture,	acres	6,00812	65,628	Clothing, needle-work, etc.,		12
	acres	83234	8,033	Dairy products,		36,384
	acres	12434	455	Food products,		$\frac{1,287}{17}$
W 11 1 -				Liquors and beverages,	: : : : : : : : : : : : : : : : : : : :	1,229
Woodland : Over 30 years' growth,	acres	803	00 115			8
	acres	3,21414	28,445 54,710	Nursery products,		5,525
		-,	,	Wooden goods		10,532 $585$
Buildings.			\$200,022	Other products.	: :	523
Dwelling-houses,		199	129,150	Cereals,		5,332
Barns,	: 1	200	57,500	Fruits, berries, and nuts,		14,155 $36,198$
Carriage-houses		22	2,480	Pourry products, Wood products, Wooden goods, Other products, Cereals, Fruits, berries, and nuts, Hay, straw, and fodder, Meats and game, Vegetables.	: :	8,529
Granaries,	.	5	287	Vegetables,	. :1	8,863
Greenhouses, Grist and saw mills,	. 1	3 4	1,800			
Hen-houses,	: [	6	565	Property.	į.	\$606,436
ice-houses,	.	11	805	Land,		287,459
Outbuildings,	. 1	12	745	Buildings	• •	200,022 $27,544$
Shops,	: 1		2,125 1,165	Domestic animals, etc.,		53,289
Other buildings,	: 1	-	3,000	Fruit trees and vines,		38,122
Sheds,		29 19 -	2,125 1,165 3,000	Machines, implements, etc., Domestic animals, etc.,	: :	53,28

COUNTY OF MIDDLESEX. TOWN OF ASHLAND.

PRODUCTS AND PROPERTY.	Quantity	Value	PRODUCTS AND PROPI	ERTY.	Quantity	Value
Products.			Other Products	٠.		\$77
Animal Products.		\$5,961	Harnesses (sale), .		4	40
Calf skins,	2	1	Soft soap (sale),. (use), .	. bbls. . bbls.	2 7	$\frac{10}{27}$
Hides,	20	9 5		. 00101		
Honey, lbs. Manure, cords	1,151	5,946	Cereals.			\$2,792
•			Buckwheat, Corn, Indian	. bu. . bu.	13 4,544	13
Clothing, Needle-work, etc.		\$370	pop	. bu.	102	2,567 93
Hats (including "work on"), .	3,600	360	Oats,	. bu.	122	53
Mittens (sale), pairs Stockings (sale), pairs	8	6 4	Rye,	. bu. . bu.	74 10	56 10
Stockings (sale), pants		*	, Tracac,		10	10
Dairy Products.		\$16,841	Fruits, Berries, and	Nuts.		\$2,107
Butter (sale), lbs.	4,245	1,147	Apples,	. bu.	2,110	868
(use), lbs.	5,555	1,485	Barberries,	. bu. . qts.	175	$\frac{4}{27}$
Cheese (use), lbs. Cream, gals.	100 70	6 52	Blueberries,	. qts.	1,081	106
Milk, gals.	122,489	14,151	Butternuts,	. bu.	20 11½	8
			Cherries,	. bu. . bu.	4	30 10
Food Products.		\$1,639	Citron,	. lbs.	50	1
Canned fruit (sale), lbs.	560	57	Crab-apples,	. bu. . bbls.	42½ 26⅓	25 151
(use), lbs.	750	124	Currants,	. qts.	745	67
Catsup (use), qts. Dried fruit (use), lbs.	17 50	4 5	Grapes,	· bu. {	292½ 355	291 12
Ice, tons	2,070	975	Huckleberries,	. qts.	837	54
Pickles (sale), bbls. (use), bbls.	6 556	44 36	Melons,	. bu.	1,100	64
Vinegar (sale), gals.	1,985	[ 299	Pears,	. bu.	296 12	272 35
(use), gals.	548	95	Raspberries,	. qts.	67	9
			Shellbarks,	. bu. . qts.	12½ 320	23 48
Greenhouse Products.		\$1,000	Thimbleberries,	. qts.	20	2
Flowers, leaves, and vines, cut. Plants, flowering and other .	_	500 500	Hay, Straw, and F	odder.		\$31,656
			Hay, clover	. tons	56	893
Hothouse and Hothed Products.		\$281	English .	. tons	6801/2	13,823
Cabbage plants,	9,400	42	meadow millet	. tons	238 151 <sub>2</sub>	12,559 191
Celery plants,	1,625	18	not classified, .	. tous	312	43
Tomato plants,	15,640	221	Straw,	. tons	10 12	156 163
			Fodder, barley	. tons	172	1,673
Liquors and Bererages.		\$839	oat	. tons	130	1,554
Cider (sale), gals. (use), gals.	4,114 2,691	476 259	Beets (for stock),	. tons . bu.	19 233	263 115
Cider, boiled (sale), gals.	8	3	Turnips (for stock), .	. bu.	703	223
(use), gals.	18	7 2	Meats and Gun	10.		\$2,205
Wine (sale), gals. (use), gals.	106	62	Beef,	. lbs.	8,957	545
, ,,			Pork,	. lbs.	23,030	1,354
Nursery Products.	1	\$3	Tripe,	. lbs. . lbs.	300 2,860	206 296
Trees, fruit	100	2		. 105.	2,000	250
ornamental	6	1	Vegetables.			\$7,381
			Asparagus,	. b'nch's . bu.	459 255	505 505
Poultry Products.		\$4,309	string and shell	. bu.	103	130
Eggs, doz.	15,006	3,612	Beet greens,	. bu.	19	10
fancy doz. Feathers, lbs.	10	8	Beets, table	. bu. . heads	133½ 36,468	1,118
Manure, hen and bird . bu.	661	299	Carrots,	. bu.	261	109
Poultry, dressed: chickens, lbs. Poultry, dressed: turkeys, lbs.	1,693 70	363 14	Celery,	. b'uch's . bu.	450 442	30 285
Poultry, dressed: other than	1	14	Cucumbers,	. bu. }	5312	49
chickens, geese, and tur-	72	12	Dandelions,	. bu.	2,550	16 4
keys, lbs.	'2	13	Horse radish,	. lbs.	15	1
Wood Products.		\$3,143	Lettuce,	. heads	13,287	143
Ashes (salc), bu.	52	13	Onions,	. bu. . bu.	368 18	358   13
(use), bu.	326	52	Pease,	. bu.	50	47
Fence rails (use),	100 317	10 1,178	green Peppers,	. bu.	177	193 1
(use), cords	3853	1,423	Potatoes,	. bu.	5,661	3,300
Hoop poles (sale),	3,000 42	34 240	Pumpkins,	. lbs. . lbs.	42,850 1,080	282 24
Posts, fence (sale),	200	25	Squashes,	. Ibs.	22,225 326	289
(use),	50 358	5 163	Tomatoes,	. bu. . bu.	326 403	170 167
Railroad sleepers						

County of Middlesex. Town of Ashland — Concluded.

PRODUCTS AND PROPERTY.	Quantity	Value	PRODUCTS AND PROPERTY.	Quantity	Value
Property.			Domestic Animals, etc Con.		
Land, acres	7.83137	\$212,847	Ducks,	31	\$25
Cultivated:	1,002,	Ç212,011	Guinea fowls,	15	10
Hay (used for), acres	1,07516	65,386	Heifers, Hens and chickens,	62	1,195
Principal crops (used for), acres	34834	19,000	Hens and chickens,	4,571	2,489
Market gardens, acres Orchards, acres Other cultivated, acres	8	450	Hogs,	140 131	1,636
Orchards, acres	52	4,680	Horses, Milch cows, Oxen,	322	14,035 12,486
Other cultivated, acres	74	5,117	Oven	8	620
			Pigeons,	170	47
Uncultivated:			Pigs	164	536
Permanent pasture, . acres	2,03012	41,549	Pigs,	104	7.5
Other unimproved, acres	2,1413	30,086	other daniels,		''
Unimprovable, acres	317	850	Fruit Trees and Vines.		\$14,140
Mines, quarries, pits, etc., acres	10	200		1	1 '
Woodland:	1		Apple,	7,777	10,125
	466	12,763	Cherry,	92	37 175
Over 30 years' growth, aeres Of 30 years or less, aeres	1,30334		Chestnut,	186	335
From seeds or transplanted	1,000/3	52,051	Crab-apple,	64	160
seedlings, acres	41/2	75	Peach.	170	11:
secunage,	1/2		Pear	873	1,446
Buildings.		\$210,807	Peach,	32	35
-	1		Quince	146	186
Dwelling-houses,	105 93	145,225	Quince,	24	55
Barns,	27	46,175	Walnut	23	42
Carrage-nouses,	4	6,115 510	Grape vines,	1,507	1,435
Granaries,	11	1,150		1	
Hen houses	5	200			
Hen-houses,	5	205	Aggregates.		ŀ
Outbuildings,	32	3,702	Inggrogates.		İ
Sheds,	21	1,430	Products.		\$80,604
Shops,	16	1,645			1 .
Shops,	-	4,450	Animal products,		5,961 370
, , , , , , , , , , , , , , , , , , ,		,	Dairy products,		16.841
Machines, Implements, etc.		\$14,903	Food products,		1,639
Carts, wagons, harnesses, etc.,	_	9,381	Food products, Greenhouse products, Hothouse and hotbed products,		1,000
Cultivators,	65	321	Hothouse and hothed products		28
Feed cutters,	37	172	Liquors and beverages		839
Harrows	77	438	Liquors and beverages,		
Hay cutters,	27	174	li Poultry products		4,309
Hay tedders,	3	120	Wood products,		3,143
Horse hoes,	8	69	Other products,		73
Horse hoes,	21	354	Wood products, Other products, Cereals,		2,792
Implements,	-	1,414	Fruits, berries, and nuts,		2,107
Mowing machines,	30	1,000	Hay, straw, and fodder,		31,656
Plows,	167	854	Meats and game,		2,208
Seed sowers,	9	78	Vegetables,		7,381
Other machines,	-	528			5 107 50
Dominate Animals -4-	l	A01.007	Property.		\$487,524
Pomestic Animals, etc.		\$34,827	Land, Buildings, Machines, implements, etc.,		212,847
Bulls,	9	276	Buildings,		210,80
Calves,	63	419	Machines, implements, etc.,		14,903
Colts,	12	658	Domestic animals, etc., Fruit trees and vines,		34,827
Pogs,	41	320			14,140

## COUNTY OF MIDDLESEX. TOWN OF AYER.

Products. Animal Products.  Beeswax (sale), lbs. Calf skins, Hides, Honey, lbs. Manure, cords Wool, merino . lbs.	20 10 8 290 576 7	\$2,995 7 13 34 59 2,880 2	Food Products — Con. Pickles (use), bbls. Vinegar (sale), gals. (use), gals.  Greenhouse Products. Flowers, leaves, and vines, cut . Plants, flowering and other .	8½ 95 510 • •	\$65 19 98 \$2,290 260 2,030
Dairy Products.	2,757 1,984 40 71,800	\$10,187 681 487 40 8,979	Hothouse and Hotbed Products. Cabbage plants, Celery plants, Tomato plants,	10,000 12,000 6,400	\$624 50 60 514
Food Products.  Canned fruit (use), ibs. Catsup (use), qts. Dried fruit (use), lbs. Lce, tons	4,530 169 40 40	\$746 458 22 4 80	Liquors and Beverages.  Cider (sale), gals. (use), gals. Cider, boiled (use), gals. Wine (use), gals.	432 947 4 8	\$127 28 84 1 14

COUNTY OF MIDDLESEX. TOWN OF AYER - Continued.

PRODUCTS AND PROPERTY.	Quantity	Value	PRODUCTS AND PROPERTY.	Quantity	Value
Nursery Products.		\$81	Meats and Game.		\$1,346
Shrubs,	100 200 32	25 50 6	Beef, lbs. Pork, lbs. Game, wild lbs.	3,400 14,055 417	230 977 139
Poultry Products.		\$2,258	Vegetables.		\$3,810
Eggs, doz. fancy doz. fancy doz. Manure, hen and bird bu. Poultry, dressed : thickens, lbs. Poultry, dressed : turkeys, lbs. Poultry, dressed : other than chickens, geese, and turkeys, lbs.	6,579 20 539 2,899 150	1,445 10 275 492 30	Asparagus, b'nch's Beans, bu.  string and shell bu. Beets, table bu.	104 139 411 <u>2</u> 1,059 84	44 222 141
Wood Products.		\$6,096	Lettuce, heads	18,000	300
Ashes (salc), bu. (use), bu. Fenee rails (use), cords (use), cords (use), cords (use), to define the first term of the f	48 471 200 832 445 6,000 173 11 200 212 100	9 96 12 2,771 1,606 11 1,288 128 20 21 44	Cabbage,         heads           Carrots,         bu.           Celery,         b'neh's           Corn, green         bu.           Cueumbers,         bu.           Lettuce,         heads           Onions,         bu.           Parsnips,         bu.           Peage, green         bu.           Peppers,         bu.           Potatoes,         bu.           Pumpkins,         lbs.           Radishes,         b'uch's           Rhubarb,         lbs.           Squashes,         ibs.           Tomatoes,         bu.           Turnips, table         bu.           Not classified,	15 <sup>1</sup> / <sub>2</sub> 92 3 3,020 19,400 530 1,950 9,485 136 85	17 8 117 7 1,464 174 30 59 170 97 25 65
Wooden Goods.		\$130	Du an autor	Ì	
Axe handles (sale),	6 11	1 4	Property.	5 1001/	
Hoops (sale),	10,000 17,000	40 85	Land. acres Cultivated:	5,168/2	\$177,174
Other Products. Soft soap (use), bbls.	1	<b>\$</b> 6	Hay (used for), acres Principal crops (used for), acres Market gardens, acres Nurseries, acres Orchards, acres Other cultivated, acres	60834 15414 7 2 49	39,850 9,719 1,800 200 3,080
Cereals.		\$1,115	Other cultivated, aeres	3314	1,914
Barley, bu. Buckwheat, bu. Corn, Indian bu. pop bu. Oats, bu.	6 32 1,238 6812 36	6 29 748 118 14	Uncultivated: Permanent pasture, acres Other unimproved, acres Mines, quarries, pits, etc., acres	1,030 ½ 675 27	23,898 26,770 600
Rye, bu.  Fruits, Berries, and Nuts.	248	200 \$2,230	Woodland: Over 30 years' growth, acres Of 30 years or less, acres	1,066½ 1,515¼	39,305 30,038
Apples,         bu.           Barberries,         bu.           Blueberries,         qts.           Butternatts,         bu.           Cherries,         bu.           Chestnuts,         bu.           Crab-apples,         bu.           Cranberries,         bbls.           Currants,         qts.	1,744 1 1,042 4 11 2 15 47% 184 10	647 1 66 2 14 6	Buildings.  Dwelling-houses, Barns, Carriage-houses, Outbuildings, Sheds, Shops, Other buildings,	49 57 12 14 11 7	\$93,305 60,925 22,669 1,951 410 680 860 5,810
Gooseberries,	75½ 700 50 105½ 100 24½ 4,934 4,010	52 23 5 134 10 33 548 401	Machines, Implements, etc. Carts, wagons, harnesses, etc., Cultivators, Feed cutters, Harrows, Hay cutters, Horse rakes,	34 7 46 27 5	\$11,036 8,015 128 50 223 106 82 250
Hay, Straw, and Fodder.  Hay, clover tons     English tons     meadow tons     millet tons		\$12,623 260 9,584 502 189	Implements, Mowing machines, Plows, Seed sowers, Other machines,	23 81 4	705 882 408 19 218
miliet	15 16 15 2 95½ 47¼ 40 11½ 50 452	172 221 16 489 372 593	Domestic Animals, etc.  Bees (swarms of), Bulls, Calves, Lous, Dogs, Ducks, Heifers, Hen and chickens,	24 5 62 28 24 34 1,797	\$18,389 264 105 550 055 22 672 989

COUNTY OF MIDDLESEX. TOWN OF AYER - Concluded.

PRODUCTS AND PROPERTY.	Quantity	Value	PRODUCTS AND PROPERTY.	Quantity	Value
Domestic Animals, etc Con.	4.7	47.0	Aggregates.		
Hogs,	47	\$759	Products.		\$46,664
Horses,	74 143	<b>6,</b> 925 <b>6,</b> 635	Animal products,	: :	2,995 10,187
)xen,	10	610	Food products,		746
Pigeons,	57	7	Greenhouse products,		2,290
Pigs,	68	271	Hothouse and hothed products		624
Other animals,	1 - 1	225	Liquors and beverages,		127
	1 1		Nursery products,		81
vi i m 1 m	1 1		Poultry products,		2,258
Fruit Trees and Vines.		\$7,974	Wood products,		6,096
Apple,	3,177	5,597	Wooden goods,		130
Bûfternut	8	10	Other products,		6
Cherry,	71	92	Other products, Cereals, Fruits, berries, and nuts,		1,115
Chestnut,	45	64	Fruits, berries, and nuts,		2,230
Crab-apple,	41	52	Hay, straw, and fodder, Meats and game,		12,623
lickory,	4	12	Meats and game,		1,346
Mulberry,	1	1	Vegetables,		3,810
Peach,	1,113	1,063	Door outer		A907 070
Pear,	278	508	Property.		\$307,878
Plum,	102	106	Land,		177,174
Quince,	13	14	Buildings,		93,305
Shellbark,	118	144	Machines, implements, etc.,		
Walnut,	5	10	Domestic animals, etc.,		
Frape vines,	528	301	Fruit trees and vines,		7,974

## COUNTY OF MIDDLESEX. TOWN OF BEDFORD.

Products.			Other Products.		\$761
Animat Products.		\$11,468	Evergreen goods,		600
Calf skins,	5	5	Hotbed mats (use),	35	53
Calf skins,	200	47	Roots and herbs, medicinal		700
Manure, cords		11,414	and aromatic	-	100
Wool, Saxony lbs.	7	2	flower lbs.	10	8
Dairy Products.		\$44,623	Cereats.	1.	\$2,081
Butter (sale), lbs.	515	129	Corn, Indian bu.	3,603	1,950
(use), lbs.	1,228	315	pop bu.	32	32
Cheese (use), lbs.	40	4	Oats, bu.	80	34
Milk, gals.	430,935	44,175	Oats, bu. Rye, bu.	81	65
Food Products.		\$316	Fruits, Berries, and Nuts.		\$6,477
		28	Apples, bu.	7,524	2,999
Canned fruit (use), lbs.	140 92	158	Barberries, bu.	7	7
Ice, tons Pickles (use), bbls.	92		Blackberries, qts.	2,210	246
Vinegar (sale), gals.	875	121	Blueberries, qts.	100	10
(use), gals.	40	5	Butternuts, bu.	9	8 11
()	1		Cherries, bu. Chestnuts, bu.	4½ 5	15
Hothouse and Hothed Products	.	\$7	Crab-apples, bu.	9	8
	1		Cranberries, bbls.	186%	883
Cabbage plants,	16,000 50	6	Currents	870	73
Tomato plants,	90	1	Gooseberries, qts.	8	1
	1		Grapes, bu.	175	160
Liquors and Beverages.		\$677	108. )	3,717	310
Cider (sale), gals.	4,160	406	Huekleberries, qts.	129	10 20
(use), gals.	2,805	271	Melous, bu.	19516	
			Plums, bu.	41/2	15
Poultry Products.	1	\$6,541	Quinces, bu.	1/2	1
Eggs, doz.	27,151	5,530	Raspberries, qts.	650	83
Feathers, lbs.	21,131	0,000	Strawberries, qts.	14,790	1,431
Manure, hen and bird . bu.	985	326		1	A 17 710
Poultry, dressed ; chickens, lbs.	3,738	662	Hay, Straw, and Fodder.		\$41,110
Poultry, dressed : other than			Hay, clover tous	216	46
chickens, geese, and tur-	1	1	English tons	1,29232	
keys, lbs.	190	21	meadow tons	730 66	7,481 969
			millet tons not classified, tons	561/2	644
Wood Products.		\$4,347	Straw, tons	11	160
Ashes (sale), bu.	25	7	Fodder, barley tons	17	96
(use) bu.	26	6	corn tons	304	1,661
Firewood (sale), cord	757	2,853	dry tons	13014	1,267
Firewood (sale), cord (use), cord Hoop poles (sale),	399	1,044	oat tons	160	1,613
Hoop poles (sale),	7,000	84	rye tons	29	233
Lumber, (sale), MIT	4	52	wheat tons Beets (for stock) bu.	$\frac{7}{62}$	105 13
(use), M ft	10 100	176 125	Beets (for stock), bu. Turnips (for stock), bu.	4,359	1,736
Poles, telegraph	100	120	Turmps (tor stock), bu.	7,000	2,100

## ${\bf AGRICULTURAL\ PRODUCTS\ AND\ PROPERTY-Continued}.$

## COUNTY OF MIDDLESEX. TOWN OF BEDFORD — Concluded.

PRODUCTS AND PROPERTY.	Quantity	Value	PRODUCTS AND PROPERTY.	Quantity	Value
Meats and Game.		\$2,849	Machines, Implements, etc Con.		
Beef lbs.	3,800 27,924	232	Feed cutters,	19	\$119
Pork, lbs.	27,924	1,786	Harrows,	103	617
Veal, lbs.	8,677	831	Hay cutters,	45 15	196 348
		1	Horse hoes,	14	87
Vegetables.	1	\$17,766	Horse rakes,	42	762
	s 12,520	1,022	Implements,	-	1,433
Asparagus, b'neh Beans, bu.	12,320	210	Mowing machines,	52	1,722
string and shell . bu.	115	104	Plows,	185 15	842 90
Beets, table bu.	5381/2	519	Plows,	1 19	95
Cabbage, heads	13,980 64	746 32			
Carrots, bu. Cauliflower, heads		3			
Celery b'nch	s 400	32	Domestic Animals, etc.		\$54,050
Corn, green bu.	6,266	2,797	Bees (swarms of),	19	131
Cucumbers, bu.	1,121	972	Bulls,	22	551
Onions bu.	162,350	1,255	Calves,	85 4	871 190
Onions, bu. Parsnips, bu.	413	249	Dogs,	62	564
Pease bu.	103	83	Heifers,	118	1,993
green bu.	1,330	1,291	Hens and chickens,	5,405	3,310
Potatoes, bu.	9,882 5,600	5,259 25	Horses,	105 158	1,262 15,802
Pumpkins, lbs. Rhubarb, lbs.	500	13	Milch cows.	703	28,737
Spinach bu.	10	10	Pigs,	54	271
Squashes lbs.	20,150	172	Other animals,	-	368
iomatoes, , , , bu.	182	76 105	1	İ	
Turnips, table bu. Not classified,	376	2,788	Fruit Trees and Vines.	1	\$18,258
Not classified,	1 -	2,130		0.005	
	1	1	Apple,	8,605 8	15,303 15
Property.	1	{	Cherry,	68	118
Land. acres	8 000 5	\$200 710	Chestnut,	120	90
Land. acres Cultivated:	6,099%	\$302,719	Crab-apple,	24	52
Hay (used for), acres	1,977%	111,037	Hickory,	1 1	5
Principal crops (used for), acres	5511/2	36,728	Mulberry,	2,037	744
Market gardens, acres	161/2	1,390	Peach,	778	1,273
Nurseries, acres Orchards, acres	771/2	200 6,895	l'lum,	105	130
Other cultivated, acres	67%		Quince,	116	39
,	1	1 '	Shellbark,	1 5	10
Uncultivated:		50,000	Grape vines,	1,390	477
Permanent pasture, acres	1,851% 304	52,990 7,251	,	'	
Other unimproved, acres Unimprovable, acres	37.5%	385			
Mines, quarries, pits, etc., acres	1814	410	Aggregates.		
			Products.		\$139,023
Woodland: Over 30 years' growth, . acres	2001/2	9,560			
Of 30 years or less, acres	2,093	49,925	Animal products,		11,468
Not elassified, acres	90132	22,001	Dairy products,	• •	44,623 316
		1	Hothouse and hothed products, .	: :	7
Puildings		\$228,248	Liquors and heverages		677
Buildings.		1	Poultry products, Wood products, Other products, Cereals,		6,541
Dwelling-houses,	102 103	141,315	Other products		4,347 761
Barns,	28	72,675 5,535	Cereals.		2,081
0	3	225	Fruits, berries, and nuts, Hay, straw, and fodder, Meats and game,		6,477
Hen-houses,	8	1,075	Hay, straw, and fodder,		41,110
Ice-houses,	1 4	540	Meats and game,		2,849
Shode	16 33	1,218 2,990	Vegetables,		17,766
Sheds,	10	2,330 2,225			1
Other buildings,	~	450	Property.		\$624,182
			Land,		302,719
	i		Buildings,		228,248
Marketon Tourstone	1				
Machines, Implements, etc.		\$20,907	Machines, implements, etc.,		20,907
Machines, Implements, etc. Carts, wagons, harnesses, etc., Cultivators,	92	\$20,907 14,160 436	Machines, implements, etc., Domestic animals, etc., Fruit trees and vines,	: :	20,907 54,050 18,258

#### COUNTY OF MIDDLESEX. TOWN OF BELMONT.

	Pro inima		cts.	ts.			\$5,009	But	ter	Dai	ry Pr	oduet	s.	lbs.	75	\$19,014
Honey, Manure,	:	:	:	:	lbs. cords	300 816	60 <b>4,</b> 949	Mil		(use),	:	:		lbs. gals.	3,651 98,725	1,226 17,775

COUNTY OF MIDDLESEX. TOWN OF BELMONT — Continued.

PRODUCTS AND PROPERTY.	Quantity	Value	PRODUCTS AND PROPERTY.	Quantity	Value
Food Products.		\$270	Vegetables.		\$141,31
Ice, tons	200 100	250 20	Asparagus, b' Beans, string and shell . bt		1,72
Vinegar (sale), gals.	100	20	Beet greens, bt		2,87: 1,15:
		A0.005	Beets, table bu	5,435	2,65
Greenhouse Products.	• •	\$8,225	Cabbage greens, bu	h's \ 2,253 2,600	50 80
Flowers, leaves, and vines, cut Plants, flowering and other .	_	5,225 3,000	Cabbage, he	nds 259,900	14,98
i lants, nowering and other	1	0,000	Carrots, bu	3,260 ads 6,760	1,543 423
Hothouse and Hothed Products.	}	\$1,062	Celery,	ich's   413,388	25,06
Cabbage plants,	39,000	362	Corn, green bu	3,940 6,565	2,50
Cabbage plants,	72,050	221		494,022	6,69 8,35
Tomato plants,	14,400	479	Dandelions, bu	15,051	10,03
			Horse radish, bu	582	513 16
Liquors and Beverages.	• •	\$1,854	Lettuce, he	ids   329,866	12,04
Cider (sale), gals.	22,681	1,849	Mnshrooms, lb		7,80
(use), gals.	40	5	b'no	h's   1,550	3
			Oyster plant, bu Parsley, bu		1,78
Poultry Products.		\$2,331	Parsnips, bu	3,085	1,74
Eggs, doz.  Manure, hen and bird bu.  Poultry drossed chickens lbs.	3,764 127	1,382 67	Pease, br green br Peppers, br	. 50	1,28
Logici, die seed en en en en en en en en en en en en en	4,095	757	Peppers, bu	699	39
Poultry, dressed: other than			Potatoes, bu Pumpkins, lb Radishes, b' Rlinbarb, lb Spinach, bu	3,742	2,32
chickens, geese, and turkeys, lbs.	700	125	Radishes, b'	1,000 ach's 47,317	3,04
• .			Rhubarb, lb	69,961	3,92
Wood Products.	1	\$48	Spinach, bt	9,560 1,031,085	3,99 11,25
Firewood (use), cords	8	48	Tomatoes, bu	20,871	11,82
. Me wood (usey)		10	Pease,	410	16
Other Products.		\$411	Property.		
Hotbed mats (use), bbls.	247	406 5	Land. ac	es 1,957	\$712,03
	-		Cultivated:	2,001	1,00
Cereals.	1.	\$ <b>4</b> 53	Hay (used for), ac	es 8041	320,79
Corn, Indian bu.	120	φ±35 75	Market gardens, ac		$\begin{pmatrix} 235,90 \\ 52,92 \end{pmatrix}$
pop bu.	142	151	Other cultivated, ac		31,82
Oats, bu.	70	25	Uncultivated:		
Rye, bu.	280	202	Permanent pasture, ac	es 3973	45,09
77 to 2000 1 1 27 1			Other unimproved, ac Unimprovable, ac	res 39	10,55
Fruits, Berries, and Nuts.		\$34,351	Mines, quarries, pits, etc., ac	res 1	10
Apples, bu.	10,659	6,915		_   '	1
Cherries, bu. Chestnots, bu.	407 4	1,485 10	Woodland: Over 30 years' growth, . ac	es 91	3,00
Crab-apples, bu.	8	l s	Of 30 years or less, ac		
Currants,	58,225 536	4,923 38	Buildings.		\$325,54
Gooseberries, qts. Grapes, bu. }	51	56	Dwelling-houses,	. 77	173,48
108.	4,740	1,982 2,775	Barns,	. 70	67,08
Melons, bu.	46,845 9,842	9,863	Carriage-houses,	. 16	5,80
Plums, bu.	20	6.1	Greenhouses,	26	29,10 1,50
Quinces, bu. Shellbarks, bu.	507 2	1,386 5	Hen-houses, Hog-houses, Hothed sashes, Outbuildings, Sheds, Shops, Storehouses,	. 4	2,50
Shellbarks, bu. Strawberries, qts.	42,287	5,336	Outhuildings.	9,450	22,87 3,80
			Sheds,	. 65	10,27
Hay, Straw, and Fodder.		\$25,155	Shops,	. 11 5	1,98 2.56
Hay, elover tons	7	119	Wind mills,	.   3	2,50
English tons	95212	19,715	Other buildings,	.   -	1,85
meadow tons	148 4	1,779	Machines, Implements, et	.	\$42,45
not classified, tons	77	1,008	Carts, wagons, harnesses, etc		34,30
Straw, tons Fodder, harley tons	14 512	256 89	Cultivators,	. 80	47
corn tons	150	732	Feed cutters,	. 11	7
oat tons	534	95	Harrows,	. 27	16
rye tons Beets (for stock), bu.	2,775	10 1,238	Hay tedders,	. 15	4-
Turnips (for stock), bu.	125	37	Horse hoes,	: 10 26	5
			Implements,	.   -	2,70
35 4 3 7 0	1	\$3,659	Mowing machines,	. 27	1,20 1,39
Meats and Game.					
Pork, lbs.	48,715	3,659	Plows,	. 185	3

COUNTY OF MIDDLESEX. TOWN OF BELMONT — Concluded.

PRODUCTS AND PROPERTY.	Quantity	Value	PRODUCTS AND PROPERTY. Quantity	Value
Donustic Animals, etc.		\$52,560	Aggregates.	
Calves,	15 29 28 11 1,916 881 181 165 484	268 251 26 395 1,096 14,581 24,900 8,910 1,766	Products Animal products, Dairy products, Food products, Greenhouse products, Hothouse and hotbed products, Liquors and beverages, Poultry products,	\$243,156 5,009 19,014 270 8,225 1,062 1,854 2,331
Other animals,		367 \$55,025	Wood products, Other products, Cereals, Fruits, berries, and nuts,	48 411 453 84,851
Apple,	5,441 2 728 8	18,433 2 3,322 8	Hay, straw, and fodder, Meats and game, Vegetables,	25,155 3,659 <b>1</b> 41,314
Crab-apple,	17 762 10,835	42 680 28,614	Land,	\$1,187,624 712,005 325,545
Plum,	183 1,526 242	298 3,169 457	Machiues, implements, etc.,	42,459 $52,560$ $55,025$

#### County of Middlesex. Town of Billerica.

			I .	1	
Products.			Poultry Products - Con.		
Animal Products.		\$16,851	Poultry, dressed : chickens, lbs.	3,582	\$712
Honey, lbs.	70	15	Poultry, dressed : turkeys, . lbs. Poultry, dressed : other than	120	12
Manure, cords	2,604	16,821	chickens, geese, and tur-	1	
Wool: other than merino or Saxony, lbs.	75	15	keys, lhs.	75	11
Clothing, Needle-work, etc.	1	\$1,718	Wood Products.	1	\$11,008
	2	6	Ashes (use), bu.	124	30
Cardigan jackets (sale), Crocheted goods (sale),		62	Firewood (sale), cords	1,955	7,248
Shoes (including "work			(use), cords Lumber (use), M ft.	884	2,936 780
on"), pairs	5,400	1,650	Posts, fence (use),	9	14
Dairy Products.		\$53,906			
Butter (sale), lbs.	8,948	2,601	Wooden Goods.		\$6
(nse), lbs.	9,961	2,564	Axe handles (use),	8	2
Cream, gals. Milk, gals.	$\frac{267}{445,249}$	48,512	Baskets (sale),	300	1 3
	1	'	iroops, barrer (use),	300	
Food Products.		\$1,006	Other Products.	1	\$37
Canned fruit (sale), lbs.	64	10	Hotbed mats (use),	14	28
(use), lbs. Catsup (use), qts.	1,041 16	195 4	Soft soap (use), bbls.	2	9
Dried fruit (use), lbs.	40	4	Q		A1 F00
Ice, tons	271	706	Cereals.	• •	\$1,762
Vinegar (sale), gals.	360 225	52 35	Barley, bu.	5	1 1 5
(use), gals.	229	50		2,254 499	1,155 429
Greenhouse Products.		\$28	Rye, pop bu.	235	172
Plants, flowering and other .	-	28	Fruits, Berries, and Nuts.		\$21,036
Hothouse and Hothed Products.		\$334	Apples, bu.	27,737	8,068
Cabbage plants,	16,000	92	Barberries, bu.	21	21
Celery plants,	4,000	40	Blackberries, qts. Blueberries, qts.	1,366 6,352	150 409
Tomato plants,	10,075	202	Butternuts, bu.	3	40.7
Liquors and Beverages.		\$742	Cherries, bu.	8	10
Cider (sale), gals.	3,570	356	Chestnuts,	300	20
(use), gals.	2,742	281	Citron, lbs. Crab-apples, bu.	300	6
Wine (sale), gals.	40	70	Cranberries bbls.	1,5291	7,404
(use), gals.	45	35	Currants, qts.	1,027	. 90
Nursery Products.		\$750	Grapes,	1,734 101,640	$1,551 \\ 1,208$
Trees, fruit	15,000	7.50	Huckleberries, qts.	170	20
,	19,000		Melons,	1,500	124
Poultry Products.		\$5,783	Pears, bu. Plums, bu.	709	646 17
Eggs, doz.	19,657	4,761	Quinces, bu.	$\frac{6\frac{1}{2}}{11\frac{1}{2}}$	31
Feathers, lbs. Manure, hen and bird . bu.	8	285	Raspberries, qts.	105	13
	789		Shellbarks, bu.	1	2

County of Middlesex. Town of Billerica — Concluded.

		and the second second			
PRODUCTS AND PROPERTY.	Quantity	Value	PRODUCTS AND PROPERTY.	Quantity	Value
Fruits, Berries, and Nuts - Con			Buildings - Con.		İ
Strawberries, qts. Thimbleberries, qts.	14,481 60	\$1,200 6	Storehouses,	7 -	\$1,700 2,350
Hay, Straw, and Fodder.		\$55,337	Machines, Implements, etc.		310 800
Hay, clover tons	8	115	Carts, wagons, harnesses, etc.	ļ	\$40,829 27,392
English tons mendow tons	1,932 66712	37,683 6,538	Cultivators,	141	512
millet tons not classified, tons	79 ½ 36	1,109 504	Harrows	23 161	160 1,209
Straw, tons	18	269	Hay cutters, Hay tedders,	41 12	163 358
Fodder, barley tons corn tons	12 817	143 5,296	Horse hoes,	11	89
dry tons	901/	643	Horse rakes,	54	1,101 4,466
oat tons	1231 <sub>2</sub> 28	1,510 356	Manure spreaders,	5	475
rye tons Beets (for stock), bu.	55 2,748	27	Mowing machines,	76 308	3,015 1,752
Turnips (tor stock), bu.	-,140	839	Seed sowers, Other machines,	16	121 16
Meats and Game. Beef, lbs.	4,250	\$2,688 286	State intellines,	_	10
Pork, lbs.	33,024	2,054	Domestic Animals, etc.		\$84,256
Veal, lbs. Game, wild lbs.	3,234 157	279 39	Bees (swarms of),	19 22	83 605
	10.		Calves,	210	1,909
Vegetables.		\$28,745	Colts,	20 86	2,490 994
Asparagus, b'nch'i Beans, bu.	525 4851g	45 764	Ducks,	80	46
string and shell bu. Beets, table bu.	1,264	854 109	Gecse	16 27	29 14
Cullinger heads	100 511	4,733	Heisers.	184	3,725 3,707
Carrots, bu.	178	118 132	Hogs,	6,885 $217$	3,070
Carrots, bu. Celery, b inch's Corn, green bu. Cucumbers, bu.	13,788	8,120	Horses,	304 884	30,965 35,432
Cucumbers, bu. {	194 190	150 3	Pigs,	147	680
Dandelions bu. Lettuce, heads	6.0 12,050	320 403	Turkeys,	21	42 465
Onions, bu.	115	111	,		
Parsuips, bn. Pease, bu.	38 40	22 37	Fruit Trees and Vines.		\$27,832
Pease, bu. green bu.	1,430	1,223	Apple,	14,889	19,355
Potatoes, bn. Pumpkins lbs.	16,194 9,950	8,228 59	Butternut,	5 104	5 76
Rhubarb, lbs.	800	122	Chestnut,	16	35
Squashes	58,950	877	Crab-apple,	18 4,361	16 1,325
Tomatoes, bn.	519	258 325	Pear	1,474	2,189
green bu. Potatoes, bn. Pumpkins, lbs. Rhubarb, lbs. Spinach, bu. Squashes, lbs. Tomatoes, bn. Turnips, table bu. Not classified.	1,567	1,701	Plum, Quince,	$\frac{90}{245}$	103 124
ŧ			Shellbark,	6 11	60 59
Property.			Grape vines,	10,095	4,485
Land. acres	13,41212	\$470,686			
Cultivated: Hay (used for), acres	2,2994	166,909	Aggregates.		
Principal crops (used for), acres Market gardens, acres	640 8	48,496 425	Products.		\$201,737
Orchards acres	134	11,045	Animal products,		16,851
Other cultivated, acres	74	7,785	Animal products, Clothing, needle-work, etc., Dairy products, Food products,	: :	1,718 53,906
Uncultivated:	0.1750		Food products, Greenhouse products, Hothouse and bothed products	: :	1,006
Permanent pasture, acres Other unimproved, acres	2,475 <sup>3</sup> 4 1,176	58,885 22,150		: : : !	28 334
Other unimproved, acres Unimprovable, acres	259	3,980	Liquors and beverages		742
Mines, quarries, pits, etc., acres	2	100	Nursery products,	: :	750 5,783
Woodland: Over 30 years' growth, acres	941	34,556	Wood products	: :	11,008
Of 30 years or less, acres	5,43314	116,555	Other products,		37
Euildings.	1	\$346,779	Cereals,	: :	$\frac{1,762}{21,036}$
Dwelling-houses,	219	232,920	Hay, straw, and fodder,		55,337
Barns,	210	89,835 5,685	Meats and game,	: :	$\frac{2,688}{28,745}$
Carriage-houses,	41 5	1,600	Property.		\$970,382
Granaries,	11	883 810	Land,	İ	470,686
Annel additions	53	4,529	Buildings,		346,779
Sheds,	45 14	4,540 950	Machines, implements, etc., Domestic animals, etc.,	: :	40.829 $84,256$
Shops,	4	950	Fruit trees and vines,		27,832
Stables,		950		• •	27,832

COUNTY OF MIDDLESEX. TOWN OF BOXBOROUGH.

Products and Property.	Quantity	Value	PRODUCTS AND PROPERTY.	Quantity	Value
Products.			Cereals.		\$2,023
Animal Products.		\$6,838	Barley, bu.	85	73
Beeswax (use), lbs.	3	1	Coru, Indian bu.	2,815 163	1,725 111
Calf skins,	23 68	17 6	Barley, bu. Coru, Indian bu. pop bu. Oats, bu. Rye, bu.	40	20
Ilides,	20	60	Rye, bu.	125	94
Beeswax (use), 108. Calf skins, . Candles (use), 1bs. Hodes, . Honey, 1bs. Manure, cords Pelts, . Wood, merino 1bs.	245	43	Fruits, Berries, and Nuts.		\$0,468
Pelts cords	1,143 4	6,691	Amples has	9,856	3,166
Wool, merino lbs.	48	11		2,144	157
Wool. Other than mermo	8	2	Blueberries, qts.	4,007 15	250
or Saxony, lbs.	°	2	Butternuts, bu.	3	8 5
Clothing, Needle-work, etc.		\$24	Bitterints	13	37
<u>-</u>	16	16	Crab-apples, bu.	17 501 <sub>3</sub>	195
Shirts (sale),	15	s	Currants,	492	128
	1		Gooseberries, qts.	48	4
Dairy Products.		\$31,019	Grapes, bu. / lbs. /	244 73,089	270 1,472
Butter (sale), lbs.	5,558	1,682		4,191	300
Cream lbs gals.	2,238 233	525 188	Huckleberries, qts. Pears, bu. Plums, bu.	314	273
Milk, gals.	249,974	28,624	Oninces, bu	15 1 <sub>2</sub> 10	33 40
			Raspberries, qts.	140	24
Food Products.		\$620	Plums. bu. Quinces, bn. Raspberries, qts. Strawberries, qts. Thimbleberries. qts.	578 25	57
Canned fruit (use), lbs.	4,677	493	I nimuleperries, qts.	-3	1
Oried fruit (use)	126 55	16 5	Hay, Straw, and Fodder.		\$24,651
Catsup (use),	2	3	Hay, clover tons	30	413
Pickles (sale), bbls.	20 2	72	Hay, clover tons English tons meadow tons	797 412	12,935
Vinegar (use)	124	8 23	meadow tons	10912	4,000 1,611
(===,, · · · · gaze·		2.0		103	1,251
$Greenhouse\ Products.$		\$4	Straw, tons	9 29	139 304
Plants, flowering and other .	-	4	coru tons	1001	1.665
			dry tons	72 105	554
Hothouse and Hothed Products.		\$3	ont tons	105	1,1(1)
Cabbage plants,	300 50	$\frac{1}{2}$	not classified, tons Straw, tons Fodder, barley tons corn tons dry tons oat tons rye tons Beets (for stock), bu. Turnips (for stock), bu.	201	51
Tomato plants,	30	-	Turnips (for stock), bu.	3,125	327
Liquors and Beverages.		\$119	Meats and Game.		\$3,919
Cider (use), gals Wine (use), gals.	40	2	Beef, lbs.	20,128	1,205
Wine (use), gals.	114	117	Pork, lbs. Veal, lbs.	16,111 18,229	1,062 1,652
Nursery Products.		\$550		10,223	
Trees, fruit	250	500	Vegetables.		\$6,695
Vines,	20	50	Asparagus, b'nch's Beans, bu. string and shell bu.	4,363 101	311 174
			string and shell bu.	75	55
Poultry Products.		\$3,723	Beets, table bu. Cabbage, heads		20
Eggs, doz. Manure, hen and bird . bu.	12,203	2,950	Cabbage, heads	8,325 40	869 27
Manure, hen and bird . bu.	825	303	Corn, green bu.	102	66
Poultry, dressed : chickens, lbs. Poultry, dressed : other than	2,418	429	Cabbage, heads Carrots, bu. Corn, green bu. Cucumbers, bu.	94	74
chickens, geese, and tur-			()nions lu	2,000 106	11 162
keys, lbs.	262	41	Parsnips, bu.	3	2
Ward Durch	1	A: 003	Pease, green bu.	20	11
Wood Products.		\$5,632	Potatoes bu	9,989	4,458
Ashes (sale), bu. (use), bu.	39 744	7 140	Pumpkins	24,200	639
Charcoal (sale), bu.	2.000	400	Rhubarb, lbs.	300	6 87
Charcoal (sale), bu. Fence rails (use ,	90	5	Onions, bu. Parsnips, bu. Pease, green bu. Peppers, bn. Potatoes, bu. Pumpkins. lbs. Rhubarb, lbs. Squashes, lbs. Tomatoes, bu. Turnips, table bu.	8,550 221	77
Firewood (sale), cords (use), cords	1835 380	682 1,149		40	18
Hoop poles (sale),	5,400	42	Not classified,	-	164
Lumber (sale), M ft.	263	2,495	Property.		
(use), M ft. Posts, fence (use),	6 70	82 6	Land. acres	6,1191	€167,606
Railroad sleepers,	1,083	380	Cultivated:		
Wood (for powder), cords	12712	235	Hay (used for), acres	729	36,800 17,917
Wooden Goods.		\$27	Principal crops (used for), acres Market gardens acres	46213	$\frac{17,917}{250}$
	4,100	26	Orchards, acres	115%	11,151
Hoops (sale),	-,		Other cultivated, acres	314	2,296
Hoops (sale),	400	1		- 1	
Hoops, nail keg (sale),	400	i	Uneultivated:		4
		\$34		2,492 534	50,122 9,295

County of Middlesex. Town of Boxborough — Concluded.

PRODUCTS AND PROPERTY.	Quantity	Value	PRODUCTS AND PROPERTY.	Quantity	Value
Land - Con.			Fruit Trees and Vines.		\$32,170
Woodland:			Apple,	11,156	26,829
Over 30 years' growth, . acres	338	\$12,607	Butternut,	24	49
Of 30 years or less, acres	1,279	26,288	Cherry,	63	108
·			Chestnut,	33	137
Buildings.	j	\$112,150	Crab-apple	41	109
Dwelling houses,	66	56,800	Mulberry,	1	1
Barns,	85	41,975	Peach	1,360	942
Carriage-houses	26	4,440	Pear,	668	1,213
Granaries,	3	150	Plum,	155	345
Hen houses,	11	875	Pomegranate,	1	1
Outbuildings,	11	740	Quince,	181	182
Sheds,	70	6,270	Walnut, Grape vines,	1.010	1 2 2 2
Shops,	11	725	Grape vines,	4,242	2,253
Other buildings,	-	175	,		<u> </u>
Machines, Implements, etc.		4.4-7.	Aggregates.		
Carts, wagons, harnesses, etc.,	-	7,945	mggregates.		
Cultivators,	41	155	Products.		\$92,349
Feed cutters,	13	46			. ,
Harrows,	75	424	Animal products,		6,838
Hay cutters,	15	66	Clothing, needle-work, etc.,		24
Hay tedders,	6	185	Dairy products,		31,019
Ilorse hoes,	15 33	88	Food products,		620
Horse rakes,	55	711 644	Greenhouse products,		1
Implements,	34	950	Hothouse and hotbed products, Liquors and beverages,		3
Plows,	122	696	Nursery products,		119
Seed sowers,	3	17	Ponltry products,		550 3,723
Other machines,	-	725	Wood products,	: :	5,632
Other machines,		120	Wooden goods,		27
Domestic Animals, etc.		\$38,398	Other products,		34
•			Cereals,		2,023
Bees (swarms of),	36	160	Fruits, berries, and nuts,	: :	6,468
Bulls,	24	534	Hay, straw, and fodder,	: :	
Calves,	89	915	Meats and game.		3,919
Colts,	1	300	Meats and game, Vegetables,		6,695
Dogs	34	877	, , , ,		3,000
Ducks,	30	2,567			
Heifers,	131 2,970		Property.		\$363,006
Hens and chickens,	2,970	1,485 • 662	1 0		1 1
Hogs,	106	9.815	Land,		167,606
Horses,	504		Buildings,		
Milch cows,	904	20,617 359	Machines, implements, etc.,		12,682
l'igs,	95	599 592	Domestic animals, etc., Fruit trees and vines,		35,398 32,170

#### COUNTY OF MIDDLESEX. TOWN OF BURLINGTON.

Products.			Liquors and Bererages.		\$902
Animal Products.		\$10,171	Cider (sale), gals.	5,608	598
Calf skins,	9 <b>1</b>	9	Cider, boiled (use), gals.	1,952 100	254 50
Manure, cords	1,816	10,158	Poultry Products.		\$2,983
Clothing, Needle-work, etc.		\$362	Eggs, doz.	8,808	2,563
Clothing (including "work on"),	_	362	Manure, hen and bird . bu. Poultry, dressed: chickens, lbs.	252 1,735	98 317
Dairy Products.	l	\$25,546	Wood Products.		\$2,862
Butter (sale), lbs. (use), lbs. Cream, gals. Milk, gals.	2,713 1,245 60 156,292	947 382 24 24,243	Ashes (sale),	16 71 335 459 6	3 18 1,125 1,623 93
Food Products.		\$251	Other Products.	i	\$25
Canned fruit (use), lbs. Catsup (use), qts. Pickles (sale), bbls.	610 2 10½	95 1 35	Seeds, garden, field, and flower lbs.	50	25
(use), bbls. Vinegar (sale), gals.	360	5 82	Cereals.		\$897
(use), gals.  Greenhouse Products.	136	\$3 \$510	Corn, Indian bu. pop bn. Rye, bu.	778 48 303	616 52 229
Flowers, leaves, and vines, cut Plants, flowering and other	-	75 435	Fruits, Berries, and Nuts.		\$4,779
Hothouse and Hothed Products.		\$51	Apples, bu. Blackberries, qts. Butternuts, bu.	6,366 8,480 11	2,284 848 8
Cabbage plants,	36,000	51	Cherries, bu.	4	2

## AGRICULTURAL PRODUCTS AND PROPERTY—Continued. COUNTY OF MIDDLESEX. TOWN OF BURLINGTON—Concluded.

PRODUCTS AND PROPERTY.	Quantity	Value	PRODUCTS AND PROPERTY.	Quantity	Value
Fruits, Berries, and Nuts — Con. Chestnuts, bu. Citron, lbs. Cranberries, bbls. Crarberries, qts. Gooseberries, qts. Grapes, bu. Huckleberries, qts. Melons, tears, bu. Raspberries, qts. Shellbarks, bu. Strawberries, qts. Shellbarks, bu. Strawberries, qts.	2,200 82 384 11 31 1,500 100 2,300 730 100 6 5,822	\$5 15 369 44 1 33 30 10 475 29 12 578	Buildings.  Dwelling-honses, Barns, Carriage-houses, Granaries, Greenhouses, Outbuildings, Sheds, Shops, Other buildings, Machines, Implements, etc. Carts, wagons, harnesses, etc.,	107 97 16 3 3 35 19 11	\$172,855 100,050 47,955 2,800 200 0,500 0,075 4,125 2,825 7,425 \$17,247 12,635
Thimbleberries,	9 935,12 330 21,1 80 56 22 13 69,12	\$27,228 152 19,625 3,605 272 050 517 356 254 488 88	Cultivators. Feed cutters, Harrows, Hay cutters, Hay cutters, Hay tedders, Horse hoes, Horse rakes, Implements, Manure spreaders, Mowing machines, Plows, Seed sowers, Other machines,	49 7 59 24 8 16 80 - 3 28 144 16	159 47 434 102 150 116 420 821 275 1,061 875 117
out	12 11 <sup>1</sup> 5 3,087 950	172 147 779 123 \$2,491 179 1,807 487 18 \$44,066 4,429	Pomestic Animals, etc. Bees (swarms of), Bulls, Calves, Colts, Dogs, Ducks, Guinca fowis, Heifers, Hens and chickens, Hogs. Hotses, Mich cows,	14 10 24 4 41 45 32 26 2,737 2,342 185 315	\$61,912 65 1,339 553 450 612 50 16 930 1,505 23,747 18,750 12,685
Beans, bu.  string and shell bu.  Beet greens. bu.  Beets, table bu.  Cabbage, heads Carrots, bu.  Cauliflower, heads Celery. b'nch's Corn, green bu.  Cucumbers. bu.  Dandelions, bu.  Parsnips, bu.  Pease, bu.  Peppers, bu.  Peppers, bu.  Potatoos. bu.  Pussen bu.  Peppers, bu.  Pussen bu.  Potatoos. bu.  Pussen bu.  Peppers, bu.  Potatoos. bu.  Bu.  Bu.  Peppers, bu.  Pepters, bu.  Potatoos. bu.  Bu.  Bu.  Bu.  Bu.  Bu.  Bu.  Bu.	949 40 1,061 138,100 5,105 28,425 33,144 7,579 234 10,700 182 4,031 371 19 870 15 15,075	96 673 8 434 5,423 1,613 2,223 3,702 3,714 46 67 3,257 196 1,043 9,176	Oxen. Pigs. Other animals,  Fruit Trees and Vines. Apple. Butternut, Cherry, Crab-apple. Hickory. Mulberry. Peach. Pear. Plum. Quince. Shellbark, Walnut. Grape vines,	14 129 - 5,501 5 17 6 12 6 1,344 487 10 5 31 10 244	\$10 596 18 \$12,\$04 9,029 20 31 11 10 20 1,219 1,180 76 20 296
Pumpkins lbs. Rhubarb, lbs. Spinach, bu. Squashes, lbs. Tomatoes, bu. Turnips, table bu. Not classified,	20,300 22,500 100 575,500 3,553 4,399	114 178 75 3,732 1,725 1,760 487	Aggregates.  Products.  Animal products, Clothing, needle-work, etc., Pairy products, Food products,	: :	\$123,124 10,171 532 25,546 251
Land. acres Cultivated: Hay (used for), acres Principal crops (used for), acree Market gardens, acres Orchards, acres Other cultivated, acres Uncultivated:	1,352 <sup>1</sup> 4 263 13 105 <sup>1</sup> 2 195 <sup>1</sup> 4	15,502	Greenhouse products. Hothouse and hothed products, Liquors and beverages. Poultry products, Wood products, Other products, Cercals. Fruits, berries, and nuts, Hay, straw, and fodder. Meats and game.		510 51 902 2,083 2,862 25 25 897 4,779 27,328 2,191
Permanent pasture, acres Other unimproved, acres Unimprovable, acres Woodland: Over 30 years' growth, acres Of 20 years or less, acres Not classified, acres	9371/2 2,3113/4 2163/4 171 1,0981/3 6181/4	9,515 86,427	Vegetables,  Property.  Land, Buildings, Machines, implements, etc., Domestic animals, etc., Fruit trees and vines,	: :	44,066 \$518,745 253,867 172,885 17,247 61,912 12,834

COUNTY OF MIDDLESEX. CITY OF CAMBRIDGE.

PRODUCTS AND PROPERTY.	Quantity	Value	PRODUCTS AND PROPERTY.	Quantity	Value
Products.			Vegetables — Con.		
Animal Products.		\$710	Rhubarb, lbs.	2,000	\$25
Manure cords	125	710	Spinach, bu.	750	330
manure, corus	120	, 1 7	Squashes, lbs.	38,000	344
Dairy Products.		\$8,771	Tomatoes, bu.	1,050	430
Milk, gals.	30,203	8,771	Property.	1	
Greenhouse Products.		\$40,536	Land. acres	1.191/	\$478,463
Flowers, leaves, and vines, cut .	_	21,458	Cultivated:		
Plants, flowering and other .	-	19,078	Hay (used for), acres	5713	40,934
			Market gardens, aeres Orchards, aeres	26 21 <sub>3</sub>	96,200 1,300
Hothouse and Hothed Products.		\$1,050	Other cultivated, acres	4334	337,129
Cabbage plants,	5,000	100			
Celery plants,	10,000	500	Uncultivated:		0.000
Tomato plants,	30,000	450	Permanent pasture, acres Other unimproved, acres	8 1037	2,300 600
Nursery Products.		\$1,540	other unmiproved, acres	1074	"
Shrubs,	5,500	1,250	Buildings.		\$66,775
Trees, fruit	2,500	40	Dwelling-houses,	12	25,500
ornamental	1,000	25	Barns,	8	6,750
Vines,	1,100	225	Greenhouses,	82 4	33,300 500
Poultry Products.		\$45	Other buildings.	-	725
Eggs, doz.	150	45			
Fruits, Berries, and Nuts.		\$1,503	Machines, Implements, etc. Carts, wagons, harnesses, etc.,		\$2,919 2,300
	202		Implements,	_	155
Apples, bu.	6	147 18	Plows,	9	43
Currants, qts.	450	40	Other machines,	-	330
Grapes, bu.	6	6	Domestic Animals, etc.	1	\$5,074
Melons,	750 100	25 100	Horses,	18	1,980
Pears bu.	1,215	1,467	Milch cows.	49	1,983
77 C4 27 77 1.7.	,		Other animals,	-	1,109
Hay, Straw, and Fodder.  Hay, English tons	16%	\$\$94 330	Fruit Trees and Vines.		\$7,570
meadow tons	20	220	Apple,	1,165	2,630
salt tons	32	316	Pear,	1,220	2,940
Fodder, corn tons	2	18	Grape vines,	2,000	2,000
out tons	1	10		1	
Meats and Game.		\$400	Aggregates.		
Pork, lbs.	8,000	400			A.1 01.
Vegetables.		\$8,267	Products.		\$64,016
Beans, string and shell . bu.	760	559	Animal products,		710 S,771
Beet greens, bu.	500	115	Greenhouse products,		40,536
Beets, table bu. Cabbage greeus, bu.	250 100	125 23	Hothouse and hotbed products, .		1,050
Cabbage, heads	44,200	1,960	Nursery products,		1,540
Celery, binch's	25,550	1,533	Poultry products,		45 1,803
Jorn, green bu.	320	195	Fruits, berries, and nuts,		894
Cucumbers, bu. Dandelions, bu.	50 600	39 280	Meats and game,		400
Horse radish,	600	30	Vegetables,		8,267
Lettuce, heads	32,030	1,005	Property.		\$560 S00
Onions, bu.	800	725			\$560,800
Parsnips, bu. Pease, green bu.	300 230	150 200	Land,		478,463 66,775
	230 50	230 30 .	Machines, implements, etc.,		2,918
Penhers bu					
Peppers, bu. Potatoes, bu.	208	119	Domestic animals, etc.,		5,074

## COUNTY OF MIDDLESEX. TOWN OF CARLISLE.

Products. Animal Products. Calf skins,	5 80 1	\$7,103 5 8	Clothing, Needle-work, etc.  Mittens (sale), pairs Russ (sale), pairs Stockings (sale), pairs	5 1 10	\$12 2 6 4
Manure, lbs. Manure, cords Wool: other than merino or Saxony, lbs.	1,320 12	7,074 3	Pairy Products. Butter (sale), lbs. (use), lbs.	788 1,690	\$28,808 201 452

## AGRICULTURAL PRODUCTS AND PROPERTY—Continued. COUNTY OF MIDDLESEX. TOWN OF CARLISLE—Continued.

PRODUCTS AND PROPERTY.	Quantity	Value	PRODUCTS AND PROPERTY.	Quantity	Value
Dairy Products - Con.			Fruits, Berries, and Nuts—Con.		
Cheese (sale`, lbs. Milk, g.ds.	10 237,819	\$2 28,153	Grapes, hu. Huckteberries, qts.	104 56,5 170	\$70 41 11
Food Products.		\$416	Meious,   Du.     Peaches,   Du.     Pears,   Iec.     Pluns,   Iec.     Raspherries,   qis.     Strawberries,   qis.	11	s
Canned fruit (use) lbs.	730	91	Pears,	35 4	35 16
Catsup (use), q.s. Dried fruit (use), lbs. Pickles (sale), bbis.	39 225	14 21	Raspherries, qts.	9	1
Pickles (sale', bbis.	3 14	21	Strawberries, qts.	4,078	392
(use), hbk.	1,099	33 194	Hay, Straw, and Fodder.		\$26,083
Vinegar (sale), gals. (use), gals.	214	39	Hay, clover tons	25	455
Greenhouse Products.		\$3	English tons	771	14,230 7,222
Plants, flowering and other .	_	3	millet tons not classified, tons	42 15	512 261
		\$9	Straw	13	165
Hothorse and Hothed Products.	100	φυ 1	Fodder, barley tons	20 217	1.004
Cabbage plants,	224	s	corn tons dry tons	87	456
Liquors and Bererages.	1	\$1,102	oat	11	960 158
Cider (sale), gals.	8.127	706	Beets (for stock), bu.	7.0	14
(use) gals.	4,593	371	Turnips (for stock), bn.	0,151	334
Cider, boiled (use), gals. Wine (use), gals.	12 52	12 13	Meats and Game.		\$1,339
		\$40	Beef,	1,450 15,557	91 1,113
Nursery Products. Trees, fruit	25	40	Pork, los. Veal, lbs. Game, wild lbs.	6.17	56
	20		Game, wild lbs.	240	79
Poultry Products.		\$3,871	Vegetables.		\$6,373
Eggs, doz.	14,475 506	3,309 176	Asparagus, nens		3
Fountry, aressed: chickens, Ibs.	2,146	366	Beans,	2.4	282 214
Poultry, dressed : other than chickens, geese, and tur-			Beets, table bu,	51	27
keys,	126	20	Cabbage heads Carrots	3,5±2 22	133 10
Wood Products.		\$3,475	Corn, green bu. Cucumbers, bu.	2,033 294	715 230
Ashas (sala)	48	10		1,500	11
Sales   Sale	260 200	57 10	Onions, bu.	105	95
Firewood sale), cords	560	1,590	Pease, bu.	20	18
(use', eords	50,500	$\frac{1,341}{246}$	Potatoes la	510 7,718	3,714 3,714
Hop poles (sale)	5,000	82	Pumpkins,	7,300	5.1
Lumber (sale), M ft. (use), M ft.	12 2	177 30	Onions, bu. Parsuips, bu. Pease, bu. Pease, bu. Potators, bu. Pumphins, Bs. Rhubarb, ibs. Squashes, Pis. Tomators, bu.	100 5,850	2 57
Posts, fence (use),	100	12	Tomatoes,	344	82
Wooden Goods.	1	\$922	Turnips, table ba. Not classified,	146	69 181
Axe handles (sale),	5	1			
Barrels (use),	8 50	2 10	Property.		
Brooms (sale),	48	8	Land. acres	9,146%	\$216,754
Hoops (sale), Ox-yokes (sale),	100,000	903	Cultivated: Hay (used for), acres	1.604	55,767
own control			l'rincipal crops (used for), acres	8387	17,512
Other Products.		\$9	Orchards, acres Other cultivated, acres	64 54	3,762 1,508
Evergreen goods,	-	9			, ,
Cereals.	1.	\$1,319	Uncultivated: Permanent pasture, acres	1,889	25,109
Barley, bu.	76 12	57 9	Other unimproved, acres Unimprovable, acres	6411,	5.817 1,125
Buckwheat, bu. Corn, Indian bu.	2,048	1,098	Mines, quarries, pits, etc., acres	54 s	4,500
pop bu.	15 103	15 49	Woodland:		
Oats, bu. Rye, bu.	116	91	Over 50 years' growth, acres	850	14,365
Fruits, Berries, and Nuts.		\$3,950	Of 30 years or less, acres	4,35914	87,180
Apples, bu.	7,776	2,093	Buildings.		~124,278
Barberries, bu.	23	18	Dwelling-houses,	93	74,495
Blackberries, qts. Blueberries, qts.	650 3,754	53 303	Barns,	101 29	41,250 2,855
Butternuts, bu.	10	7	Cider mills,	5	925
Cherries, bu. Chestnuts, bu.	3	8 3	Granaries,	4	845 683
Citron, lbs.	2,570	19 2	Outbuildings,	6 22	255 1,215
Cranberries, bbls.	172	847	Sheds,	10	1.055
Currants, qts.	147	14	Other buildings,	-	1,200

## ${\tt AGRICULTURAL\ PRODUCTS\ AND\ PROPERTY-Continued.}$

County of Middlesex. Town of Carlisle—Concluded.

PRODUCTS AND PROPERTY.	Quantity	Value	PRODUCTS AND PROPERTY. Quantity	Value
Machines, Implements, etc.	1	\$14,291	Fruit Trees and Vines - Con.	
		1 1		
Carts, wagons, harnesses, etc.,	61	10,070	Peach,	\$136
Cultivators,	6	259	Pear,	482
Harrows,	86	48	Plum,	52
Harrows,	21	477	Quince,	76
Hay cutters,	7	104	Walnut,	41
Horse powers,	4	50 200	Grape vines,	311
Horse rakes,	31			
Implements,		492 767		
Mowing machines,	36	928	Aggregates.	
Plows,	195	928 796	Aggregates.	
Seed sowers,	6	33	Products.	\$84,834
Other machines,	0	67		
Other machines,	-	67	Animal products,	7,103
Domestic Animals, etc.	1	\$38,033	Clothing, needle-work, etc.,	12
· ·		\$65,065	Dairy products,	28,808
Bulls	16	405	Food products,	416
Calves,	102	757	Greenhouse products,	3
Dogs,	31	213	Hothouse and hotbed products,	9
Guinea fowls,	17	8	Liquors and beverages,	1,102
Heifers, , , , , ,	107	2,053	Nursery products,	40
Hens and chickens,	3,457	1,711	Poultry products,	3,871
Hogs,	69	869	Wood products,	3,475
Horses,	112	10.735	Wooden goods,	922
Milch cows,	471	19,767	Other products,	9
Oxen,	12	875	Cereals,	1,319
Pigs,	52	207	Fruits, berries, and nuts,	3,950
Steers,	6	225	Hay, straw, and fodder,	26,083
Other animals,	-	208	Meats and game	1,339
		i	Vegetables,	6,373
Fruit Trees and Vines.		\$12,363		
Apple,	8,028	10.992	Property.	\$405,719
Butteruut,	29	43	Land,	216,754
Cherry	34	48	Buildings,	124,278
Cherry,	106	114	Machines, implements, etc.,	14,291
Crab-apple,	111	16	Domestic animals, etc.,	I 00'
Hickory,	56	52	Fruit trees and vines.	12,363
	1 30	0-	Fruit trees and vines,	12,000

## COUNTY OF MIDDLESEX. TOWN OF CHELMSFORD.

Products.			Liquors and Beverages.		\$1,741
Animal Products.		\$10,798	Cider (sale), gals.	12,106	936
	1	1	(use), gals.	4,609 365	347 421
Calf skins,	438 5	527	Wine (sale), gals. (use), gals.	32	37
Candles (use), lbs. Hides,	45	1 152	(use), gais.	0.2	0,
Honey, lbs.	34	132	Nursery Products.		\$142
Manure cords	1,775	10,105	Shrubs,	500	32
Wool: other than merino		,	Trees, fruit	60	60
or Saxony, lbs.	21	4	ornamental	200	40
Clothing, Needle-work, etc.	l	\$41	Vines,	100	10
			Poultry Products.		\$10,165
Mats (sale),	25	41		32,286	7,276
Dairy Products.		\$44,081	fancy doz.	53	39
· ·	[		Feathers, lbs.	5	1
Butter (sale), lbs. (use), lbs.	2,679 5,341	716 1,372	Manure, hen and bird . bu.	1,937	739
Milk, gale.	328,746	41,993	Poultry, dressed : chickens, !bs.	11,308	2,084
mink,	020,140	41,550	Poultry, dressed : turkeys, . lbs. Poultry, dressed : other than	56	11
Food Products.		\$872	ehickens, geese, and tur-		
Canned fruit (use), lbs.	1,347	224	keys, lbs.	81	15
Catsup (use), qts.	29	5	Wood Products.		\$10,810
Dried fruit (use), lbs.	63	6			\$10,510
Ice, tons	33	36	Ashes (sale), bu.	38 1,220	288
Maple sugar (use), lbs. Pickles (sale), bbls.	16 7	39	(use), bu. Fence rails (use),	25	255
(use), bbls.	3	14	Firewood (sale), cords	498	1,648
Vinegar (sale), gals.	2,810	394	(use), cords	1,186	4,042
(use, gals.	937	152	Lumber (sale), M ft.	45814	4,235
, ,,			(use), M ft.	$36\frac{1}{2}$	336
Greenhouse Products.	• •	\$1,500	Posts, fence (sale),	954 225	104 29
Flowers, leaves, and vines, cut .	-	100	Railroad sleepers,	233	111
Plants, flowering and other .	-	1,400	• '	200	
Hothouse and Hothed Products.	١	\$140	Other Products.		\$114
220000000000000000000000000000000000000			Hothed mats (use),	10	10
Cabbage plants,	7,000	18 27	Seeds, garden, field, and	450	100
Celery plants,	3,310 5,179	95	flower lbs. Soft soap (use), bbls.	1	100
Tomato plants,	3,119	95	cort soap (use), bois.	1	*
	·	·	1		

# AGRICULTURAL PRODUCTS AND PROPERTY—Continued. COUNTY OF MIDDLESEX. Town of CHELMSFORD—Continued.

PRODUCTS AND PROPER	RTY.	Quantity	Value	PRODUCTS AND PROPERTY.	Quantity	Value
Cereals.			\$3,328	Property.		
arley,	bu.	19	17	Land. acres	12,07834	\$501.89
	bu.	26	23	Cultivated:	1	021,00
	bu.	3,305	2,3,8	Hay (used for), acres	1,922%	144.29
	bu.	540	516 101	Principal crops (used for), acres	540%	43,50
ats,	bu. bu.	198 468	360	Market cardens neres	23	2,87
ve,	bu.	3	3	Nurseries, acres	2	27
neat,	ou.		0	Nurseries, acres Orchards, acres Other cultivated, acres	240%	22,19
Fruits, Berries, and A	Tuts.		\$14,434	Other cultivated, acres	89014	50,13
		1		Uncultivated:		
	bu.	24,222	7,825 13	Permaneut pasture, acres	2,4401/	77,79
	qts.	12,456	1,138	Other unimproved agree	2,419 3	8,6
	qts.	3,409	250	Other unimproved, acres Unimprovable, acres	39313 13214	2,5
atteruuts,	bu.	17	17	Mines, quarries, pits, etc., acres	8.1%	2
ierries,	bu.	6	11	, , ,, , , , , , , , , , , , ,	-12	_
nestuuts,	bu.	9	35	Woodland:	1	
tron	lbs.	100	2	Over 30 years' growth, . acres	1,1861/2	61,4
ab-apples,	bu.	25	19	Of 30 years or less, acres	4,29616	110,8
anberries,	bbls.	20326	927			
irrants,	qts.	1,080	102	Buildings.		\$277,5
	qts.	28	3	Dwelling houses	143	169,0
rapes,	bu. /	820	826	Barns,	155	77,3
nal-lohorrios	lbs. \	4,195 128	91 10	Carriage-houses,	63	1,1
	qts.	200	124	Cider mills,	7	1,4
Jana		2,065	153	Granaries	18	1,0
ars.	bu.	71212	596	Greenhouses,	6	2,5 1,3
enons, ears, ears, enon	bu.	5	10	Hen-houses,	9	1,5
ninces,	bu.	7	23	Ice-houses,	5 40	1,7
aspberries,	qts.	1,578	264	Outbuildings,	96	6,4
nellbarks,	. bu.	3	2	Sheds, Shops. Slaughter houses,	10	1,0
ian in lines,	· 4.2.	17,711	1,980	Slaughter houses	4	1,5
nimbleberries,	qts.	134	13	Stables,	l ŝ	1,7
rr			200.054	Storehouses,	4	1,1
Hay, Straw, and Fod			\$39,354	Other buildings,	-	ŝ
	tous.	52	815		1	
	. tons	$\frac{1,407}{521}$	23,506 4,668	Machines, Implements, etc.		\$25,9
millet	tons.	28	347	Carts, wagons, harnesses, etc.,	-	17,8
not classified.	. tons	38	464	Cultivators,	122	4
raw	. tons	43	697	Feed cutters,	23	1 2
traw,	tons.	2814	320	Harrows,	159	1
dry oat	. tous	1,102	4,418	Hay entters,	50	1
dry	. tons	94	681	Hay tedders,	5	1
oat	. tons	165	2,028	Horse hoes	15 6	l i
rve	· tons	24	254	Horse powers,	55	g
eets (for stock), . urnips (for stock), .	. bu.	500	109	Horse rakes,	-	1.0
urnips (for stock), .	. bu.	3,642	657	Manure spreaders,	3	1 -7
Meats and Game.			\$7,541	Mowing machines,	70	2,:
				Plows,	287	1,:
	. lbs.	28,638	1,735	Seed sowers,	15	
	. lbs.	24 76.244	4,674	Other machines,	-	1
	. lbs.	160	4,014			1
	. lbs.	13,226	1,107	Pomestic Animals, etc.		\$62,
		10,220	1,101	Bees (swarms of),	16	
Vegetables.			\$14,948	Bulls	16	1 :
sparagus,	. b'neb's	2,830	259	Calves	103	
eans,	. bu.	451	779	Colts,	9 89	
string and shell	. bu.	478	341	Dogs	140	1 '
eet greens	. bu.	2	1	Geese,	15	
eets, table abbage,	. bu.	309	128	Guinea fowls,	18	1
abbage,	. heads	26,652	965	Heifers.	91	1,
arrots,	. bu.	268	99	Hens and chickens,	9,151	5,
orn green	bu nen's	4,350 2,543	367 1,203	Hogs,	324	2.
ucumbers,	. bu.	189	1,203	Horses,	223	21,
		17,500	163	Milch cows,	675	26,
ettuce,	. heads	10,120	274	Oxen,	8	
nions,	. bu	2231	202	Pigeons,	153	1
arsnips,	. bu.	451	37	Pigs,	168	'
ease,	. bu.	21	34	Other animals,	-	
green	. bu.	817	787	Fruit Trees and Vines.		\$53,
eppers,	. bn.	10 170	8		1	
otatoes,	. bu.	12,172	6,045	Apple,	15,845	46,
'umpkins,	. lbs.	58,650 500	316	Apricot,	28	
ladishes, Ihubarb,	. b'uch's	1,300	15 25	Butternut,	140	1
ARRIGINAL A. A. A.	. lbs. . bu.	2000	20	Cherry,	18	
	. UU.	1 00			64	
pinach,		80, 700	4.10			
pinach,	. lbs. . bu.	\$3,732 1,276	568	Crab-apple,	28	İ
pinach,	. lbs.	\$3,732 1,276 405		Hickory,		

## AGRICULTURAL PRODUCTS AND PROPERTY — Continued. County of Middlesex. Town of Chelmsford — Concluded.

PRODUCTS AND PROPERTY.	Quantity	Value	PRODUCTS AND PROPERTY. Quantity Value
Fruit Trees and Vines—Con. Pear, Plum, Quince, Shellbark, Walnut, Grape vines,	1,005 318 100 22 39 5,909	\$2,292 246 102 11 32 3,041	Aggregates — Con.  Products — Con.  Nursery products, 10,165  Wood products, 10,810 Other products, 114 Cereals, 13,228
$\begin{array}{c} \text{Aggregates.} \\ \textit{Products.} \end{array}$		\$160,009	Fruits, berries, and nuts,
Animal products, Clothing, needle work, etc., Dairy products, Food products. Greenhouse products, Hothouse and hotbed products, Liquors and beverages,		140	Property. 5944,115 524,886

## County of Middlesex. Town of Concord.

Products.			Poultry Products - Con.		
Animal Products.		\$33,202	Poultry, dressed : chickens, lbs.	5,256	\$964
Calf skins,	32		Poultry, dressed: turkeys, 1bs. Poultry, dressed: other than	145	23
Hides,	3		chickens, geese, and tur-		
Honey, lbs.	50	10	kevs, lbs.	66	10
Manure, cords Pelts,	5,589 10	35,137			
1016,	10		Wood Products.		\$7,160
Dairy Products.		\$102,856	Ashes (sale), bu.	9	2
Butter (sale), lbs.	1.421	459	(use), bu.	226	73
(use), lbs.	3,026	876	Fence rails (use),	80 868	9.580
Cream, gals.	151	279	Firewood (sale), cords (use), cords	935	3,580 3,262
Milk, gals.	760,543	101,242	Hoop poles (sale),	1,500	15
			Lumber (sale), M ft.	11/2	24
Food Products.		\$760	(use), M ft.	5	150
Canned fruit (use), lhs.	1,124	237	Posts, fence (use),	525	59
Catsup (use), qts.	8	2	Other Products.		\$80
Dried fruit (use), lbs.	25	2			
Ice, tons	50 37	140 189	Hops, lbs. Seeds, garden, field, and	1	1
Pickles (sale), bbls. (use), bbls.	41/2	19 1	flower Ibs.	100	60
Vinegar (sale), gals.	375	39	Soft soap (use), bbls.	100	19
(use), gals.	657	132	(===,, ================================	1	-
			Cereals.		\$5,617
Greenhouse Products.		\$1,328	Barley, bu.	30	24
Flowers, leaves, and vines, cut .	_	1,203	Buckwheat, bu.	10	10
Plants, flowering and other .	-	125	Corn, Indian bu.	7,901 535	$\frac{4,574}{512}$
			Oats, Du.	131	51
		A1.20	Pro	502	413
Hothouse and Hothed Products.		\$129			100 505
Cabbage plants,	1,324 3,158	3 126	Fruits, Berries, and Nuts.		\$30,525
Tomato plants,	0,100	120	Apples, bu.	10,793	4,461
			Barberries, bu. Blackberries, qts.	39 16.720	$\frac{41}{1,710}$
Liquors and Beverages.		\$452	Blueberries, qts.	3,542	333
Cider (sale), gals.	2,258	200 (	Butternuts,	121/2	9
(use), a gals.	1,460	143	Cherries, bu.	1/2 1/2 1/2	1
Cider, boiled (use), gals.	2	1	Chestnuts, bu.	1/2	1
Wine (use), gals.	190	108	Crab-apples, bu.	431 <sub>2</sub> 393	28 1.698
			Cranberries, bbls.	5,586	453
Nursery Products.		\$4,020	Gooseberries, qts.	775	70
-	1	500	Grapes, bu. )	312	289
Shrubs,	50,000 35	60 60	lbs.	150,119	6,349
ornamental	100,030	1.030	Huckleberries, qts.	324	27
Vines,	10,600	2,783	Melons, bu.	511 800 1/6	58 630
	,		Pears, bu.	12	87
			Quinces, bu.	12	6
Poultry Products.		\$7,100	Raspberries, qts.	1,205	189
Eggs doz.	26,306	5,719	Strawberries, qts.	147,533	14,080
Eggs, doz. Manure, hen and bird . bu.	915	384	Thimbleberries, qts.	37	. 5

COUNTY OF MIDDLESEX. TOWN OF CONCORD -- Concluded.

PRODUCTS AND PROPER	err.	Quantity	Value	PRODUCTS AND PROPERTY.	Quantity	Value
Hay, Straw, and Fode	der.		\$82,012	Buildings - Con.		
Hay, clover	tons	591.	S(1)	Outbuildings,	25	\$1,685
	HOLES	2,915%	53,033	Sheds,	53	8,945
meadow	tons	1,124	10,927	Shops,	9	1,751
midet	tons	15115	2,062	Stables,	6	2,250
not classified,	tons	96	1,151	Wind mills,	4	1,055
	tons	3014	508	Other buildings,	-	7,200
Fodder, barley	tons	67	777			
eorn dry	tons	1,178% 202%	5,501 1,514	Machines, Implements, etc.		\$51,411
dry	tons	2401	2,917			
rye	tons	11512	1,267	Carts, wagons, harnesses, etc.,	I	35,590
Beets (for stock),	bu.	270	61	Cultivators,	201	1.141
Turnips (for stock),	bu.	12,603	1,974	Feed cutters,	28	281
1 ( )				Harrows,	205	1,786 192
				Hay cutters. Hay tedders, Horse hoes.	38	1,114
Meats and Game.			\$6,943	Horse hoes.	17	1,114
Beef,	llis.	9,300	647	Horse howers	6	363
	lbs.	82,437	4,826	Horse rakes, Horse rakes, Implements, Manure spreaders, Mowing machines,	106	1,722
Veal,	lbs.	16,620	1,462	Implements.	-	1,945
	lbs.	15	8	Manure spreaders	10	758
· ·				Mowing machines	103	8,854
				Plows,	404	2,252
Vegetables.			\$55,021	Seed sowers,	22	178
	h'nob's	200.021		Other machines,	-	162
Beans,	b'nch's	2851	25,581 321			
string and shell .	hu.	1,283	739		1	
Beet greens,	bu.	1,=35	1	Domestic Animals, etc.		\$113,467
Beets, table	bu.	139	67	Bulls,	46	1,798
Cabbage,	heads	15,400	842	Calves,	161	1,985
Carrots,	hu.	1,716	533	Colts,	6	635
Cauliflower,	heads	300	25	Dogs,	101	663
Celery,	h'nch's	1,700	98	Heifers,	189	4,939
Corn, green	bu.	9,200	4,369	Hens and chickens,	6,538	3,526
Cucumbers,	bu.∤	1,653	1,211	Hogs,	256	3,491
T. 11:	. 1	947,584	2,861	Horses,	296	36,365
Dandelions,	bu.	230	151	Milch cows,	1,402	58,145
Lettuce	heads	150	5	Oxen,	6	470
Onions,	hu.	54813		Pigs,	227	1,430
Parsnips,	bu.	356	176	Other animals,	-	20
	bu.	152 1,0551	170 970		1	
Potatoes,	lu.	26,292	13,308	Fruit Trees and Vines.		\$42,474
Pumpkins,	lbs.	25,950	649		1	
Rhubarb,	Dis.	2,235	38	Apple	9,194	20,875
Spinach	bu.	5	í	Butternut,	12	35
Squashes,	lbs.	44,200	594	Cherry,	42	67
Tomatoes,	bu.	197	148	Chestnut,	105	37 123
Turnip«, table	bu.	1,870	979	Crab-apple,	75	120
Not classified,		- '	555	Peach,	1,242	\$13
				Pear	1,335	2,129
£ ,				Pear,	157	201
Property.				Quince,	118	125
Land.		14 405 14	3007.001	Walnut,	33	37
	acres	14,425%	₹667,064	Grape vines,	18,760	18,031
					1	
_Cultivated:					1	
Hay (used for),	acres	3,7351,	259,796			
Hay (used for),	acres	1.147 5	96,534	Aggregates		
Hay (used for), Principal crops (used for), Market gardens	acres acres	1,147 \(\frac{1}{4}\)	96.894 4,820	Aggregates.		
Hay (used for),. Principal crops (used for), Market gardens,. Nurseries,	acres acres	$1,147\frac{1}{4}$ $14\frac{1}{2}$ $21$	95.5.14 4,320 3,500			2007 SUS
Hay (used for), Principal crops (used for), Market gardens, Nurseries, Orchards,	acres acres acres	$1,147\frac{7}{4}$ $147\frac{7}{2}$ $21$ $1477$	96,894 4,820 8,800 10,460	Products.		
Hay (used for), Principal crops (used for), Market gardens, Nurseries, Orchards,	acres acres	$1,147\frac{1}{4}$ $14\frac{1}{2}$ $21$	95.5.14 4,320 3,500	Products.		33,202
Hay (used for). Principal crops (used for), Market gardens, Nurseries, Orchards, Other cultivated,	acres acres acres	$1,147\frac{7}{4}$ $147\frac{7}{2}$ $21$ $1477$	96,894 4,820 8,800 10,460	Products. Animal products,	: :	33,20 <u>2</u> 102,856
Hay (used for), Principal crops (used for), Market gardens, Nurseries, Orchards, Other cultivated, Uncultivated:	acres acres acres acres acres	1,147 \( \frac{4}{4} \) 14\( \frac{1}{2} \) 21 1477 22856	96.8.4 4,32) 3,800 10.460 21,808	Products. Animal products,	: :	33,202 102,856 760
Hay (used for), Principal crops (used for), Market gardens, Nurseries, Orchards, Other cultivated, Uncultivated: Permanent pasture,	acres acres acres acres acres	1,147 4 141 21 21 1477 2285 5 3,330 1 3	96.8.4 4,320 3,800 10.460 21,808	Products. Animal products, Dairy products, Food products, Greenhouse products,		33,202 102,856 760 1,328
Hay (used for). Principal crops (used for), Market gardens, Nurseries, Orchards, Other cultivated, Uncultivated: Permanent pasture, Other unimproved,	acres acres acres acres acres	1,147 (4 1412 21 1477. 2285 (6961)	96.8.4 4,320 3,800 10.460 21,808 102,056 21,933	Products. Animal products, Dairy products, Food products, Greenhouse products, Hothouse and hothed products,		33,202 102,856 760 1,328 129
Hay (used for), Principal crops (used for), Market gardens, Nurseries, Orchards, Other cultivated,  Uncultivated: Permanent pasture, Other unimproved, Unimprovable,	acres acres acres acres acres acres acres	1,147 \( \) 141 \( \) 21 1477 \( \) 2285 \( \) 3,030 \( \) 421 \( \)	96.8.4 4,32 ) 3,800 10,460 21,808 102,056 21,933 540	Products. Animal products, Dairy products, Food products, Greenhouse products, Hothouse and hothed products, Liquors and beverages,		33,202 102,856 760 1,328 129 452
Hay (used for). Principal crops (used for), Market gardens, Nurseries, Orchards, Other cultivated,  Uncultivated: Permanent pasture, Other unimproved, Unimprovable, Mines, quarries, pits, etc.,	acres acres acres acres acres acres acres	1,147 (4 1412 21 1477. 2285 (6961)	96.8.4 4,320 3,800 10.460 21,808 102,056 21,933	Products. Animal products, Dairy products, Food products, Greenhouse products, Hothouse and hotbed products, Liquors and beverages, Nursery products,	: :	33,202 102,856 760 1,323 129 452 4,323
Hay (used for). Principal crops (used for), Market gardens, Nurseries, Orchards, Other cultivated,  Uncultivated: Permanent pasture, Other unimproved, Unimprovable, Mines, quarries, pits, etc., Woodland:	acres acres acres acres acres acres acres acres acres	1,147 \( 4 \) 141 \( 2 \) 21 \) 147 \( 228 \) 3,330 \( 1 \) 421 \( 421 \) 141 \( 3 \)	96,834 4,320 3,500 10,480 21,808 102,056 21,933 540 2,994	Products. Animal products, Dairy products, Food products, Greenhouse products, Hothouse and hotbed products, Liquors and beverages, Nursery products, Poultry products,	: : :	03,202 102,856 700 1,323 129 452 4,323 7,100
Hay (used for). Principal crops (used for), Market gardens, Nurseries, Orchards, Other cultivated,  Uncultivated, Cher understance, Other unimproved, Unimprovable, Mines, quarries, pits, etc., Woodland: Over 30 years' growth,	acres acres acres acres acres acres acres acres acres acres acres	1,147 \( 4 \) 14\( 1 \) 21 1477 228\( 5 \) 3,330\( 1 \) 42\( 1 \) 141\( 1 \) 541	96.834 4.32 ) 8,800 10,480 21,808 102,056 21,933 540 2,994	Products. Animal products, Dairy products, Food products, Greenhouse products, Hothouse and hotbed products, Liquors and beverages, Nursery products, Poultry products, Wood products,	: :	00,202 102,856 760 1,328 129 452 4,323 7,100 7,160
Hay (used for). Principal crops (used for), Market gardens, Nurseries, Orchards, Other cultivated,  Uncultivated: Permanent pasture, Other unimproved, Unimprovable, Mines, quarries, pits, etc.,  Woodland: Over 30 years' growth, Of 20 years or less,	acres acres acres acres acres acres acres acres acres acres acres acres	1,147 \( 4 \) 141 \( 2 \) 21 \) 147 \( 228 \) 3,330 \( 1 \) 421 \( 421 \) 141 \( 3 \)	96.834 4.32 ) 8,800 10,480 21,808 102,056 21,933 540 2,994	Products. Animal products, Dairy products, Food products, Greenhouse products, Hothouse and hotbed products, Liquors and beverages, Nursery products, Poultry products, Wood products, Other products, Cercals.	: : :	33,202 102,856 760 1,328 129 452 4,323 7,100 7,160 80
Hay (used for). Principal crops (used for), Market gardens, Nurseries, Orchards, Other cultivated, Uncultivated, Permanent pasture, Other unimproved, Unimprovable, Mines, quarries, pits, etc., Woodland: Over 30 years' growth, Of 50 years or less, From seeds or transplanted	acres acres acres acres acres acres acres acres acres acres	1,147 4 141 2 21 147 2 228 5 3,330 1 2 696 4 42 1 2 141 1 8 541 4,340 34	96,834 4,820 8,900 10,460 21,808 102,056 21,933 540 2,994 34,964 105,399	Products. Animal products, Dairy products, Food products, Greenhouse products, Hothouse and hotbed products, Liquors and beverages, Nursery products, Poultry products, Wood products, Other products, Cercals.		55,202 102,856 700 1,328 129 452 4,323 7,100 7,160 80 5,617 30,525
Hay (used for). Principal crops (used for), Market gardens, Nurseries, Orchards, Other cultivated,  Uncultivated: Permanent pasture, Other unimproved, Unimprovable, Mines, quarries, pits, etc.,  Woodland: Over 30 years' growth, Of 20 years or less,	acres acres acres acres acres acres acres acres acres acres	1,147 \( 4 \) 14\( 1 \) 21 1477 228\( 5 \) 3,330\( 1 \) 42\( 1 \) 141\( 1 \) 541	96.834 4.32 ) 8,800 10,480 21,808 102,056 21,933 540 2,994	Products. Animal products, Dairy products, Food products, Greenhouse products, Hothouse and hotbed products, Liquors and beverages, Nursery products, Poultry products, Wood products, Other products, Cercals.		55,202 102,856 700 1,328 129 452 4,323 7,100 7,160 80 5,617 30,525
Hay (used for). Principal crops (used for), Market gardens, Nurseries, Orchards, Other cultivated, Uncultivated, Permanent pasture, Other unimproved, Unimprovable, Mines, quarries, pits, etc., Woodland: Over 30 years' growth, Of 50 years or less, From seeds or transplanted	acres acres acres acres acres acres acres acres acres acres	1,147 4 141 2 21 147 2 228 5 3,330 1 2 696 4 42 1 2 141 1 8 541 4,340 34	96,834 4,820 8,900 10,460 21,808 102,056 21,933 540 2,994 34,964 105,399	Products.  Animal products, Dairy products, Food products, Greenhouse products, Hothouse and hotbed products, Liquors and beverages, Nursery products, Poultry products, Other products, Other products, Fruits, berries, and nuts, Hay, straw, and fodder, Meats and game,		55,202 102,856 760 1,328 452 4,323 7,100 80 5,617 30,525 82,312 6,943
Hay (used for). Principal crops (used for), Market gardens, Nurseries, Orchards, Other cultivated,  Uncultivated : Permanent pasture, Other unimproved, Unimprovable, Mines, quarries, pits, etc., Woodland: Over 30 years or less, From seeds or transplanted seedlings,	acres acres acres acres acres acres acres acres acres acres	1,147 4 141 2 21 147 2 228 5 3,330 1 2 696 4 42 1 2 141 1 8 541 4,340 34	96, 8,14 4,32 1 8,890 10,460 21,808 102,056 21,933 540 2,994 34,964 105,390 2,100	Products. Animal products, Dairy products, Food products, Greenhouse products, Hothouse and hotbed products, Liquors and beverages, Nursery products, Poultry products, Wood products, Other products, Cercals.		55,202 102,856 760 1,328 452 4,323 7,100 80 5,617 30,525 82,312 6,943
Hay (used for). Principal crops (used for), Market gardens, Nurseries, Orehards, Other cultivated, Uncultivated, Permanent pasture, Other unimproved, Unimprovable, Mines, quarries, pits, etc., Woodland: Over 30 years' growth, Of 50 years or less, From seeds or transplanted	acres acres acres acres acres acres acres acres acres acres	1,147 4 141 2 21 147 2 228 5 3,330 1 2 696 4 42 1 2 141 1 8 541 4,340 34	96,834 4,820 8,900 10,460 21,808 102,056 21,933 540 2,994 34,964 105,399	Products.  Animal products, Dairy products, Food products, Greenhouse products, Hothouse and hotbed products, Liquors and beverages, Nursery products, Poultry products, Other products, Other products, Fruits, berries, and nuts, Hay, straw, and fodder, Meats and game, Vegetables,		55,202 102,856 760 1,328 129 452 4,323 7,100 7,160 80 5,617 30,525 82,512 6,943 55,021
Hay (used for). Principal crops (used for), Market gardens, Nurseries, Orchards, Other cultivated, Uncultivated: Permanent pasture, Other unimproved, Unimprovable, Mines, quarries, pits, etc., Woodland: Over 30 years' growth, Of 50 years or less, From seeds or transplanted seedlings.  Buildings. Dwelling-houses,	acres acres acres acres acres acres acres acres acres acres	1,147 \( \) 144 \( \) 21 \\ 147 \( \) 147 \( \) 228 \( \) \( \) 696 \( \) 141 \( \) 241 \( \) 141 \( \) 38	96.5.14 4.32.1 3.890 10.460 21,808 102,056 21,933 540 2,994 34,964 105,390 2,100	Products.  Animal products, Dairy products, Food products, Greenhouse products, Hothouse and hotbed products, Liquors and beverages, Nursery products, Poultry products, Other products, Other products, Fruits, berries, and nuts, Hay, straw, and fodder, Meats and game,		55,202 102,856 760 1,328 129 452 4,523 7,100 7,160 80 5,617 30,525 82,512 6,943 55,021 \$1,311,457
Hay (used for). Principal crops (used for), Market gardens, Nurseries, Orchards, Other cultivated, Uncultivated, Permanent pasture, Other unimproved, Unimprovable, Mines, quarries, pits, etc., Woodland: Over 30 years or less, From seeds or transplanted seedlings,  Buildings. Dwelling-houses, Barns,	acres acres acres acres acres acres acres acres acres acres	1,147 4 141 2 21 147 2 228 5 3,330 1 2 696 4 42 1 2 141 1 8 541 4,340 34	96.5.14 4.32.1 3.890 10.460 21,808 102,056 21,933 2,994 34,964 105,390 2,100 \$437,041 261,635 142,800	Products. Animal products, Dairy products, Food products, Greenhouse products, Hothouse and hotbed products, Liquors and beverages, Nursery products, Poultry products, Wood products, Other products, Cereals, Fraits, berries, and nuts, Hay, straw, and fodder, Meats and game, Vegetables,  Property. Land,		55,202 102,856 760 1,328 129 452 4,523 7,100 7,160 80 5,617 30,525 82,512 6,943 55,021 \$1,311,457
Hay (used for). Principal crops (used for), Market gardens, Nurseries, Orchards, Other cultivated,  Uncultivated: Permanent pasture, Other unimproved, Unimprovable, Mines, quarries, pits, etc., Woodland: Over 39 years' growth, Of 30 years or less, From seeds or transplanted seedlings.  Buildings.  Dwelling-houses, Barns, Carriage-houses,	acres acres acres acres acres acres acres acres acres acres	1,147 \( \) 144 \( \) 21 \( \) 21 \( \) 22 \( \) 3,3301 \( \) 696 \( \) 427 \( \) 141 \( \) 38  179	96.5.94 4.32.3 3.890 10.450 21,805 102,656 21,933 540 2,994 34,964 105,399 2,100 \$437,041 261.635 142.800 10,975	Products.  Animal products, Dairy products, Food products, Food products, Greenhouse products, Ilothouse and hotbed products, Itquors and beverages, Nursery products, Poultry products, Wood products, Other products, Cercals, Fruits, berries, and nuts, Hay, straw, and fodder, Meats and game, Vegetables,  Property.  Land, Buildings,		03,202 102,856 700 71,928 129 4,923 4,923 7,100 7,100 80 5,617 80,925 82,912 6,943 55,021 667,064 437,044
Hay (used for), Principal crops (used for), Market gardens, Nurseries, Orchards, Other cultivated,  Uncultivated, Permanent pasture, Other unimproved, Unimprovable, Mines, quarries, pits, etc., Woodland: Over 50 years' growth, Of 50 years or less, From seeds or transplanted seedlings,  Buildings.  Dwelling-houses, Barns, Carriage-houses, Garnaries,	acres acres acres acres acres acres acres acres acres acres	1,147 4, 144 2, 21 144 7, 225 5 6, 230 1, 20 141 1, 24	96.5.14 4.32.1 3.890 10.460 21,808 102,056 21,933 540 2,994 34,964 105,599 2,100 \$437,041 261.635 142.800 10,975 1,255	Products. Animal products, Dairy products, Food products, Greenhouse products, Hothouse and hotbed products, Liquors and beverages, Nursery products, Poultry products, Wood products, Other products, Cereals, Fruits, herries, and nuts, Hay, straw, and fodder, Meats and game, Vegetables,  Property. Land, Buildings, Machines, implements, etc.,		03,202 102,856 1,928 1,928 1,928 4,923 4,923 7,100 80 5,617 30,525 82,912 6,943 55,021 \$1,311,457 667,064 437,041
Hay (used for). Principal crops (used for), Market gardens, Nurseries, Orchards, Other cultivated,  Uncultivated; Permanent pasture, Other unimproved, Unimprovable, Mines, quarries, pits, etc., Woodland: Over 39 years' growth, Of 39 years or less, From seeds or transplanted seedlings.  Buildings. Dwelling-houses, Barns, Carriage-houses, Granaries, Hen-houses,	acres acres acres acres acres acres acres acres acres acres	1,147 \( \frac{1}{4} \) 144 \( \frac{1}{4} \) 21 \( \frac{1}{4} \) 225 \( \frac{5}{6} \) 3,330 \( \frac{1}{2} \) 666 \( \frac{1}{4} \) 427 \( \frac{1}{4} \) 38	96.5.94 4.32.7 3.500 10.450 21,803 102,056 21,933 540 2,994 34,964 105,399 2,100 \$427,041 221,635 142,800 10,975 1,285 1,285	Products. Animal products, Dairy products, Food products, Food products, Greenhouse products, Ilothouse and hotbed products, Ilquors and beverages, Nursery products, Poultry products, Wood products, Other products, Cereals, Fruits, berries, and nuts, Hay, straw, and fodder, Meats and game, Vegetables,  Property. Land, Buildings, Machines, implements, etc., Domestic animals, etc.,		\$507,808 53,202 102,856 1,928 1,928 4,923 4,923 7,100 7,100 5,617 30,925 82,912 6,943 55,921 \$1,811,457 407,044 61,411 113,467
Hay (used for), Principal crops (used for), Market gardens, Nurseries, Orchards, Other cultivated,  Uncultivated, Permanent pasture, Other unimproved, Unimprovable, Mines, quarries, pits, etc., Woodland: Over 50 years' growth, Of 50 years or less, From seeds or transplanted seedlings,  Buildings.  Dwelling-houses, Barns, Carriage-houses, Garnaries,	acres acres acres acres acres acres acres acres acres acres	1,147 4, 144 2, 21 144 7, 225 5 6, 230 1, 20 141 1, 24	96.5.14 4.32.1 3.890 10.460 21,808 102,056 21,933 540 2,994 34,964 105,599 2,100 \$437,041 261.635 142.800 10,975 1,255	Products. Animal products, Dairy products, Food products, Greenhouse products, Hothouse and hotbed products, Liquors and beverages, Nursery products, Poultry products, Wood products, Other products, Cereals, Fruits, herries, and nuts, Hay, straw, and fodder, Meats and game, Vegetables,  Property. Land, Buildings, Machines, implements, etc.,		03,20; 102,85; 1,92; 1,92; 1,92; 1,710; 8, 1,710; 8, 1,6; 1,92; 8,1,311,45; 657,04; 437,04; 51,41;

COUNTY OF MIDDLESEX. TOWN OF DRACUT.

PRODUCTS AND PROPERTY.	Quantity	Value	PRODUCTS AND PROPERTY.	Quantity	Value
Products.			Fruits, Berries, and Nuts - Con.		
Animal Products.		\$19,946	Grapes, bu. }	145	\$143
Calf skins,	294	264	lbs. {   Huckleberries, qts.	$3,436 \\ 150$	448 12
Hides.	79	314	Mulana	300	26
Manure, cords	3,043	19,368	Metols	273 5	230 13
Dairy Products.		\$79,115	Raspberries,	45	7
Butter (sale), lbs.	1,954	510	Strawberries, qts.	3,500	408
(use), lbs.	4,205	1,177	Thimbleberries, qts.	60	9
(use), lbs. Cream gals.	95 573,531	65 77,363	Hay, Straw, and Fodder.		\$56,703
Milk, gals.	313,351	11,505	Hay, clover tons	13913	1,675
Food Products.		\$600	English tons	2,140	39,988
Canned fruit (use), lbs. Dried fruit (use), lbs.	405	55	meadow tons millet tons	374 67	4,126 841
Dried fruit (use), lbs.	1,000	3 150	11	63	828
Horse radish, grated (sale), bot's lee, tons	70		Straw, tons	60 60	1,012 544
Vinegar (sale), gals. (use), gals.	2,104	333	corn tons	76812	
(use), gals.	185	29	dry tons	107	654
Greenhouse Products.		\$5	oat tons	267 67 ½	3,271 589
Plants, flowering and other .	_	5	Beets (for stock), bu.	417	116
Table, no working that of the			not classified, tons Straw, tons Fodder, barley tons corn tons dry tons out tons rye tons Beets (for stock), bu. Turnips (for stock), bu.	2,357	111
Hothouse and Hothed Products.		\$41	Meats and Game.		\$7,847
Cabbage plants,	32,000	37	Beef, lbs.	47,960	2,760
Celery plants,	72	4	Pork,	56,609	3,533
T'		\$2,241	Pork, lbs. Veal, lbs.	7,780	1,554
Liquors and Beverages.			TT		\$45,918
Cider (sale), gals.	13,578 14,078	1,064 1,156	Asparagus, b'nch's	360	24
(use), gals. Cider, boiled (use), gals.	20	11	Beans bu.	354	693
Wine (sale), gals.	10	10	string and shell . bu.	46	75
Nursery Products.		\$2,065	Cabbage heads	368,330	194 16,522
Trees, fruit	2,000	450	Carrots, bu.	175	78
ornamental	5,400	1,550	Celery, b'neh's	600	60 163
Vines,	800	65	Cucumbers bu.	304 56	42
Poultry Products.		\$7,443	string and shell   bu.	80	2
	22,627	5,586	Onions, bu.	2,226 187	2,103 184
Eggs, doz. Feathers, lbs. Manure, hen and bird . bu.	60	11	Pease, bu.	45	46
Manure, hen and bird . bu.	485	181 1,638	greeu bu.	117	111
Poultry, dressed: chickens, lbs. Poultry, dressed: geese, . lbs.	8,232 105	20	Peppers, bu. Potatoes, bu.	$\frac{2}{42,673}$	21,306
Poultry, dressed: turkeys, lbs.	35	7	Pumpkins, lbs.	7,850	77
Wood Products.		\$7,354	Rhubarb, lbs. Squashes, lbs.	7,150 35,375	205 652
A aleas (solo) by	34	8	Potatoes	181	59
(use), bu.	239	57	Turnips, table bu.	9,408	2,768
Firewood (sale), cords	1,012	3,287	Not classified,	-	551
(use), cords	742 47.%	2,528 621	H		ļ
(use), M ft.	54	665			
Ashes (sale), bu. (use), bu. Firewood (sale), cords (use), cords Lumber (sale), M ft. (use), M ft. Posts, fence (sale), Railroad sleepers,	1,500 172	120	Land acres	11,604%	\$725,586
Kanroad sieepers,	112	68	Cultivated:		
Other Products.		\$12	Hay (used for), acres	2,550	304,674
Seeds, garden, field, and	İ		Principal erops (used for), acres Market gardens, acres	858	110,418 3,950
flower lbs.	5	12	Nurseries, acres	2	650
Cereals.		\$5,119	Nurseries, acres Orchards, aeres Other cultivated, aeres Chabana hara	463 <sub>4</sub>	5,975 23,880
Barley, bu.	45	37	Cranberry bogs, aeres	351 ½s	
Corn, Indiau bu.	4,674	3,301			
Oats, bu.	1,173 170	1,084 85	Uncultivated: Permanent pasture, acres	4,433	153,786
Rye, bu.	838	612	Other unimproved, acres	110	2,435
			Unimprovable, acres	37 <sup>1</sup> 4 75	490 7,250
Fruits, Berries, and Nuts.	10 100	\$7,824	Mines, quarries, pits, etc., acres	1.5	',230
Apples, bu. Barberries, bu.	13,129 712	5,777 6	Woodland:	*0.42	07.105
Blackberries,	925	98	Over 30 years' growth, aeres Of 30 years or less, acres	504 <sup>3</sup> 4 1,615 <sup>3</sup> 4	27,105 52,513
Blueberries, qts.	900	70	Not classified, acres	1,0124	31,960
Butternuts, bn.	16	9 12			\$289,047
Cherries, bu. Citron, lbs.	500	6	Buildings.	100	1
Cherries, bu.		$\frac{6}{32}$	Dwelling-houses,	138 167	172,750 101,315 6,160

# AGRICULTURAL PRODUCTS AND PROPERTY — Continued. COUNTY OF MIDDLESEX. TOWN OF DRACUT — Concluded.

PRODUCTS AND PROPERTY.	Quantity	Value	PRODUCTS AND PROPERTY. Quantity Value
Buildings-Con.			Fruit Trees and Vines \$34,
Franaries,	12	\$675	Apple, 14,997   31,0
Ien-houses.	14	1.102	Butternut,
ce-houses,	1 8	955	Cherry,
outbuildings,	3	450	Chestnut, 3
Glieds,	34	3,655	Crab-apple,
hops.	6	995	Peach,
Other buildings,		990	Pear,
iner bundings,	- 1	550	Plum,
Machines, Implements, etc.	1	\$34,717	Ouince
	1 1		Shellbark, 2
'arts, wagons, harnesses, etc.,	-	23,418	Grape vines, 1,205 2,0
ultivators,	120	504	Grape (inces)
feed cutters,	10	83	
Iarrows,	160	1,254	
lay cutters,	50	226	
lay tedders,	27	660	Aggregates.
Iorse hoes,	7	56	
lorse rakes,	83	1,115	Products. \$242,
mplements,		2,128	Animal products, 19,5
Janure spreaders,	12	845	Dairy products,
lowing machines,	69	2,254	Food products,
'lows,	261	1,442	Greenhouse products,
Seed sowers,	9	49	Hothouse and bothed products,
Other machines,	-	683	Liquors and beverages, 2,:
		****	Nursery products,
Pomestic Animals, etc.		\$82,870	Poultry products,
Bees (swarms of),	10	50	Wood products,
Bulls	27	735	Other products,
Calves,	135	1,073	Cereals, 5,
olts,	12	955	Funity hanging and puts
logs,	48	262	Hay, straw, and fodder,
Jucks,	16	10	Meats and game,
ininea fowls,	44	24	Vegetables
leifers,	112	2,054	Vegetables,
lens and chickens	6.078	3,576	
logs,	276	3,234	Down and to the 1 100 to
Iorses.	282	27,807	Property. \$1,166,
lilch cows,	1,136	40,825	Land,
Oxen,	18	1,245	Buildings,
Pigeons,	63	19	Machines, implements, etc., 34,
Pigs,	264	903	Domestic animals, etc., 82,
		98	Fruit trees and vines,

## COUNTY OF MIDDLESEX. TOWN OF DUNSTABLE.

Products.  Animal Products.  Calf skins,	29 40 10 221 1,212 8 67	\$7,131 26 5 32 49 6,891 6 13	Hothouse and Hotbed Products.  Cabbage plants,	7,787 10,261 18 68 70 32	\$7 2 5 \$1,448 559 750 7 25 70 87
Dairy Products.         Butter (sale),	20,143 4,865 100 205 1,230 174,657	\$26,105 5,663 1,203 10 23 807 18,399 \$1,040	Poultry Products.  Eggs, doz. Feathers, lbs. Manure, hen and bird . bu. Poultry, dressed : chickens, lbs. Poultry, dressed : turkcys, lbs. Poultry, dressed : other than chickens, geese, and turkcys, lbs.	11,829 17 601 8,522 298	\$3,448 2,495 3 280 568 69
Canned fruit (use), lbs. Catsup (use), qts. Dried fruit (sale), . lbs. (use), . lbs. Icc, tons Pickles (use), . bbis. Vinegar (sale), gals. (use), gals.  Greenhouse Products.  Plants, flowering and other	2,496 31 50 225 325 1 1,913 412	320 7 7 7 20 325 7 292 62 \$4	Wood Products.   Ashes (sale),	127 756 4,000 175 473 848 1,300 184 ½ 45 75	\$6,295 29 162 440 19 1,623 1,608 4 1,931 465 14

COUNTY OF MIDDLESEX. TOWN OF DUNSTABLE - Continued.

PRODUCTS AND PROPERTY.	Quantity	Value	PRODUCTS AND PROPERTY.	Quantity	Value
Wooden Goods.		\$24	Vegetables - Con.		
Axe handles (sale),	12	3	Horse radish, lbs.	50	\$6
(use),	2	1	Lettuce, heads	200	8
Hammer handles (sale),	72	9	Onions, bu.	93.12	
Hoops (sale),	2,100	7 2	Parsnips, bu.	1 8	6 12
Picture frames (sale),	1	2	Pease, bu.	16 29%	
210001101111111111111111111111111111111	-	_	Potatoes, bu.	4,84512	2,281
Other Products.		\$47	Pumpkins lbs.	15,760	103
	8		Rhubarb, lbs. Squashes, lbs. Tomatoes, bu.	260	8
Hops, lbs. Liniment (sale), bot's	8	$\frac{1}{2}$	Squashes, lbs. Tomatoes, bu.	5,805 59	84 34
Seeds, garden, field, and	1	_	Turnips, table bu.	87	38
flower lbs.	5	2	Not classified,	-	203
Soft soap (use), bbls.	81/2	42		ļ	
Cereals.		\$3,965	Property.		
Barley, bu.	15	15	Land. acres	11,236	\$199,308
Buckwheat, bu.	38	31	Cultivated:	11,200	φ199,303
Corn, Indian bu.	5,410	3,363	Hay (used for), acres	1,519 ½	44,321
pop bu.	102	143	Principal crops (used for), acres	3573	10,807
Oats, bu.	281	$\frac{147}{264}$	Market gardens, acres	138	46
Rye, bu. Wheat, bu.	315 2	204	Nurseries, acres Orchards, acres	1	50
	_	-	Orchards, acres Other cultivated, acres	4834 11434	
Fruits, Berries, and Nuts.		e2 005		114/4	2,011
	10.000	\$3,905	Uncultivated: Permanent pasture, acres	3,2285	45,894
Apples, bu. Blackberries, qts.	12,699 714	2,874 67	Other unimproved, acres	875	8,778
Blueberries, qts.	941	74	Unimprovable, acres	14137	355
Butternuts	26	12	Mines, quarries, pits, etc., acres	14	10
Cherries, bu.	7	16	W111-		
enestnuts,	10½ 116½	28 63	Woodland: Over 30 years' growth, . acres	394	17,965
Crab-apples, bu. Cranberries, bbls.	9123	341	Of 30 years or less, acres	4,55414	66,795
Currants, qts.	62	7		, ,	1
Gangaharries ats	32	4	D		****
Grapes, bu.	93	94	Buildings.	1	\$115,915
Huckleherries, qts.	1,211 30	88	Dwelling-houses,	101	62,150
Melons	958	64	Barns,	108 41	40,095
l'ears, bu.	53	59	Carriage-houses,	3	3,075 600
Plums, , , , bu.	41/2	9	Granaries,	27	1,390
Shellbarks, bu. Strawberries, qts.	010 32	1 94	Hen-houses,	7	425
Strawberries, qts. Thimbleberries, qts.	918 79	8	Ice-houses,	8	595
in in the second	1	•	Outbuildings,	12 76	3,520
			Shops,	17	1,155
Hay, Straw, and Fodder.		\$22,460	Stables,	4	1,150
Hay, elover tons	2634	345	Other buildings,	-	1,150
English tons	86812	13,582			
meadow tons	484 91/2	3,854 112	Machines, Imptements, etc.		\$14,055
not classified, tons	7712	810	Carts, wagons, harnesses, etc.,		8,765
Straw, tons	2734	432	Cultivators,	60	235
Fodder, barley tons	5,16	63	Feed cutters,	13	79
corn tons	224 1444	1,023 1,042	Harrows,	97	576
oat tons	75	873	Hay cutters,	24 8	84 178
rye tons	1734	194	Horse hoes,	8	52
Beets (for stock) bu.	98	31	Horse rakes,	33	606
Furnips (for stock), bu.	535	99	Implements,	_	1,025
	]		Manure spreaders,	3 53	110 1,350
Meats and Game.		\$5,329	Mowing machines,	162	710
Beef, lbs.	15,325		Seed sowers,	6	56
Mutton, lbs.	328	1,076 32	Other machines,	-	229
Pork, lbs.	54,048	3,651		ĺ	
Veal, lbs.	5,970	570	Domestic Animals, etc.		\$36,477
TT		*0 =05	Bees (swarms of),	31	108
Vegetables.	•	\$3,785	Bulls,	15	445
Asparagus, b'nch's	1,250	125	Calves	131	632
Beans, bu. string and shell . bu.	215½ 28	387 29	Colts,	$\frac{10}{26}$	$\frac{640}{214}$
Beets, table bu.	381/2	26	Guinea fowls,	16	8
Cabbage, heads	7,555	235	Heifers,	104	1,819
Carrots, bu.	87	39	Hens and chickeus,	3,474	1,668
Celery, b'nch's Corn, green bu.	45	6	Horses	166 130	$\frac{2,329}{10,720}$
Corn, green bu.	39	$\frac{28}{24}$	Horses,	35	142
Incombers hn 1	33 1				
Cucumbers, bu.	35 900	-6	Milch cows,	550	14,748

## $\label{eq:agricultural products and property $\to$ continued.}$ County of Middlesex. Town of Dunstable — Concluded.

PRODUCTS AND PROPERTY.	Quantity	Value	PRODUCTS AND PROPERTY. Quantity	Value
Pomestic Animals, etc Con.			Aggregates.	
Oxen, Pigeons, Piges, Sheep: other than merino or Saxony, Steers, Turkeys, Other animals,	26 123 170 81 6 29	\$1,705 20 604 396 185 44 50	Products. Animal products. Dairy products, Food products, Greenhouse products, Hothouse and horbed products, Liquors and beverages.	\$\$4,99 7,13 26,10 1,04
Fruit Trees and Vines. Apple, Butternut, Cherry, Chestnut, Crabapple, Mulberry,	5,029 51 36 24 196	\$9,134 7,643 64 41 85 175	Poiltry products, Wood products, Wooden goods, Other products, Cercals, Fruits, berries, and nuts, Hay, straw, and fodder, Meats and game, Vegetables,	3,44 6,29 2 4 3,96 3,90 22,46 5,32 3,78
Peach, Peach, Pear, Plum, Quince, Shellbark, Walnut, Grape vines,	333 261 28 89 4 9 663	246 365 31 28 4 9 442	Property.  Land, Buildings, Machines, implements, etc., Domestic animals, etc., Fruit trees and vines,	\$374,88 199,30 115,91 14,05 36,47 9,13

## COUNTY OF MIDDLESEX. TOWN OF EVERETT.

Products.			Cereals.		\$114
Animal Products.	1	\$1,919		12	\$114
			Barley, bu. Corn, Indian bu.	12 22	15
Honey, lbs.	25 468	1,913	рор bu.	2	2
Manure, cords	403	1,910	Rye, bu.	116	89
Dairy Products.		\$20,123	Fruits, Berries, and Nuts.		\$1,929
Butter (use), lbs.	610	168	Apples bu.	749	306
Milk, gals.	102,225	19,955	Blackberries, qts.	150	15
Food Products.		\$84	Cherries,	$\frac{2^{1}}{664}$	5 72
Canned fruit (use), , , lbs.	422	42	Grapes, bu,	65	71
Pickles (use), bbls.	15	7	lbs.	1,070	33
Vinegar (sale gals.	100		Melons,	10,200	500
(use), gals.	20	5	Pears, bu. Plums, bu.	369 1	873 1
Greenhouse Products.		\$12,520	Quinces, bu.	3,1	$\frac{1}{2}$
Flowers, leaves, and vines, cut .	· _	4.400	Raspherries, qts.	42	5
Plants, flowering and other .	_	8,120	Shellbarks, bu.	1/2	
		· ·	Strawberries, qts.	4,750	544
Hothouse and Hothed Products.		\$415			***
Cabbage plants,	6,000	25			\$9,615
Tomato plants,	14,100	390	Hay, English tons	320	5,361
			meadow tons	$\frac{2137}{1445}$	183 222
Liquors and Beverages.		\$101	salt tons	281	2,544
Cider (sale), gals.	200	20	not classified, tons	27	384
(use), gals. Wine (sale), gals.	213 15	26 30	Straw, tons	S	155
Wine (sale), gals. (use), gals.	10	25	Fodder, barley tons corn tons	5 77 13	$\frac{25}{313}$
(4447)			dry tons	'i °	12
Nursery Products.		\$1,411	oat tons	9	72
Shrubs	20,000	500	rye tous Beets (for stock), bu.	13 291	70 58
Trees, ornamental	5,000	800	Beets (for stock), bu. Turnips (for stock), bu.	760	216
Vines,	2,021	111	Taranja (tor stock), da.		2.0
			Meats and Game.		\$1,144
Poultry Products.		\$2,709		10,500	630
Eggs, doz.	9,659	2,424	Pork, lbs.	8,315	501
Manure, hen and bird . bu.	100 222	100 52	Veal, Ibs.	190	13
Poultry, dressed: chickens, lbs.	895	123	Vegetables.		\$13,577
Poultry, dressed : other than	000	120	Artichokes, bu.	5	10
chickens, geese, and tur-			Asparagus, bin.	24,402	2,119
keys, lbs.	60	10	Beans, bu.	8	16
Wood Products.	۱	\$415	string and shell . bu.	334	257
Firewood (sale), cords	20	100	Beets, table bu. Brussels sprouts, bu.	1,089 25	750 100
(usc), cords	57	315	Cabbage, heads	76,700	3,665
(25.7)	",	0.0	Include	,	0,000

County of Middlesex. Town of Everett - Concluded.

PRODUCTS AND PROPERTY.	Quantity	Value	PRODUCTS AND PROPERTY.	Quantity	Value
			Machines, Implements, etc Con.		
Vegetables - Con.	500	\$178	Hay tedders,	3	\$27
Carrots, bu.	530 150	12	Horse hoes,	3	17
Cauliflower, heads	9,604	585	Horse rakes,	9	164 420
Celeis,	240	10		9	420 377
CIVES, .	1,135	659	Mowing machines, · · ·	49	254
Corn, green bu. Cucumbers, bu.	188	64	Plows,	8	63
Translations bu.	325	132	Seed sowers,	_	95
Lettnee heads	288	200	Other machines,		
Muchrooms 108.	300	487	Domestic Animals, etc.		\$14,925
Onions, bu.	564 160	90		30	233
Parsnips,	588	586	Dogs, · · · ·	30	24
1	25	25	Ducks,	22	330
	1,535	1,018	Heifers, Hens and chickens,	1,312	719
Potatoes, bu. Rhubarb, lbs.	12,500	152	Hogs,	81	1,003
Sounshes lbs.	71,500	535	Horses,	57	5,755
Sorrel bu.	20	40	Milch cows, · · ·	164	6,400
Tarragon, b'nch's	168	7 617	Pigeons, · · ·	60 96	$\frac{16}{278}$
Tomatoes, bn.	2,132	1,617	Pigs.	96	167
Turnips, table bu.	162	57 200	Other animals,	_	10,
10   10   10   10   10   10   10   10	- 1	200	Fruit Trees and Vines.	١	\$6,092
	1 1			886	2,262
Property.	1		Apple, .	15	29
110pcroj.	1		Cherry,	4	12
Land. acres	9461/2	\$466,925	Crab-apple,	121	132
Cultivated:			Pear,	1,236	3,105
TI (mond for) acres	199	121,304		57	34
Di de la avena (need for), acres	8734	83,162	Quince,	1	3
Market gardens, acres	1434	15,000	Grape vines, · · ·	317	515
Nurseries, acres	1	4,000	•	<u> </u>	<del> </del>
Orchards, acres	4934	39,675			1
Market gardens, acres Nurseries, acres Orchardo, acres Other cultivated, acres	4074	55,010	Aggregates.		
Uncultivated:			Products.		\$66,076
D acres	13234		Troducis.		1,919
Other unimproved, acres	44018	92,540	Animal products,	: :	
Other unimproved, acres Unimprovable, acres	$4^{\frac{1}{2}}$	225	Dairy products, · · ·		84
Mines, quarries, pits, etc., acres	78	1,000	Food products,	•	12,520
,			Food products, Greenhouse products, Hathouse and hotbed products,		415
Woodland:	12	2,144	11		101
Of 30 years' growth or less, acres	1 12	~,177	Greenhouse products, Hothouse and hotbed products, Liquors and beverages, Nursery products, Poultry products, Wood products, Careals		1,411
	1	\$96,015	Poultry products		2,709
Buildings.		1	Wood products,		415
Dwelling-houses, · · ·	40	57,800	Cereals.		114
Barns	40 4	15,250 475	Fruits, berries, and nuts,		1,929
Carriage-houses, · · ·	18	12,250	Hay, straw, and fodder,		
(Freenhouses,	15	365	Meats and game,	•	1,144 $13,577$
Hen-houses, · · ·	13	975	Wood products, Cereals, Fruits, berries, and nuts, Hay, straw, and fodder, Meats and game, Vegetables,	•	10,011
Sheds,	1 -	8,900	The same and the		\$590,015
Other bulldings,	1		Property.		466,925
Machines, Implements, etc.		\$6,058		• •	96,013
	-	4,420	Buildings.		6.058
Carts, wagons, harnesses, etc.,	23	98	Machines, implements, etc.,	• •	14,925
Cultivators,	19	89		: :	6,09
Hay cutters,	10	34	Fruit trees and vines, · ·	• •	<u> </u>
	т оғ Мп	DDLESE	Town of Framingham.		
			I Cor	.	
Products.			Clothing, Needle-work, etc Con	۱.,	\$60
	1	\$23,269	Hote (including "work on "), .		
Animal Products.	' '		II ()milta (8910).	1 3	,
Cl. 16 -line	15	1	) ()	1	

Products.  Animal Products.		\$23,268 18	Clothing, Needle-work, etc.—Con. Hats (including "work on"), Quilts (sale),	- 2	\$600 5
Calf skins, Candles (use), Hides, Honey, Manure, Pelts. Wool, Saxony Wool: other than merino or Saxony, lbs.	20 3 60 3,767 13 125 1,800	2 16 14 22,783 19 25	Dairy Products.         Butter (sale), lbs. (use), lbs.         Cheese (use), lbs.         Cream, gals.         Milk, gals.	. 24,040 11,376 10 5,891 383,213	\$81,181 7,890 3,420 1 8,416 61,454
Clothing, Needlework, etc.  Boots (including "work on"), pairs Clothing (including "work on"),	4,200	\$1,015 350 60	Food Products.  Canned fruit (use), ibs. Catsup (use), qts. Dried fruit (use), ibs. Ice,	1,419 23 120 675	\$1,830 254 6 9 739

## AGRICULTURAL PRODUCTS AND PROPERTY—Continued. COUNTY OF MIDDLESEX. TOWN OF FRAMINGHAM—Continued.

PRODUCTS AND PROPERTY.	Quantity	Value	PRODUCTS AND PROPERTY		Quantity	Value
Food Products - Con.			Fruits, Berries, and Nuts-	Con.		
Pickles (sale), bbls.	17	\$153		bbls.	45	\$222
(use), bbls.	2,525	462	Currants,	qts.	2,577	220 9
Vinegar 'sale'), gals. use), gals.	584	193	Grapes,	bu. /	450	174
.,		A= 050	Huckleberries	lbs.	11,300 540	229 40
Granhouse Products.		\$7,958 - 4,258	\1	1	50	20
Flowers, leaves, and vines, cut . Plants, flowering and other .	_	8,105	Melons,	1.11	2,940 1,64911	$\frac{251}{1,576}$
Time of the control o			Plums,	bu.	14 5	32
Hothouse and Hothed Products.		8507	Quinces,	bu.	49 1,866	114 554
Cabbage plants,	38.560 555	236 31	Shellbarks	gts. bu.	4	004
Celery plants,	22,200	549		qts. qts.	22,265 82	2,535 11
Liquors and Beverages.		\$2,194				
Cider (sale)	13,017	1,815	Hay. Straw, and Fodd	er.		\$74,194
use), gals.	0,506	353		tons	79	1,346
Wine (use), gals.	47	26	English	ons	2,7091()	52,506
Nursery Products.		\$175		tons tons	955 75	$\frac{4,671}{1,023}$
Shrubs,	100	10	not classified	tons	7843	1,007
Trees, fruit	10	160		lons	138 45	1,9 <b>07</b> 453
Vines,	10	0		tons .	627	4,757
Poultry Products.		\$9,104		tons	10113	966
Eggs, dez.	25,986	6,209		tons tons	245 % 4737	3,257 665
Eggs, dez. fancy doz. Feathers lbs.	20 112	20 ± 13	Beets (for stock),	bu.	S04	252
Manure, hen and bird . bu.	2,129	9::0	Turnips (for stock),	bu.	3,468	1,024
Ponitry, dressed : chickens, lbs. Poultry, dressed : geese, . lbs.	8,257	1,715	Ments and Game.			\$14,434
Poultry, dressed: turkeys, lbs.	250	50		lbs.	52.249	3,235
Wood Products.		88,912	Mutton,	lbs.	2,425	552
Ashes use) bu.	1,118	204		lbs.	100,645 33,240	7,499 3,363
Charcoal (sale),	2,000	300	Game, wild	lbs.	20	5,555
Fence rails sale),	400 112	47 10				
Firewood (sale), cords	551	2,652 2,652	Vegetables.			\$27,519
(use),, cords	714 12	2,652 1		b'nch's	8,994	761
Hop poles (use),	120	1,672	Beans	bu.	1761/ 642	455 558
u-e),	200	626	Beet greens,	lu.	120	42
Posts, fence (sale),	200	23 29	12 t *c.1.1	hu. heads	912 59,037	$\frac{452}{3,439}$
(use), Railroad sleepers,	1,465	606	Carrots,	bu.	1,721	776
Wooden Goods.	1	89	Cauliflower,	heads	100 7,192	12 518
Axe handles (use),	28	7	Corn. green	b'neh's	2,444	1,508
Brooms use),	3	1	Cucumbers,	bu. j	556	394
Hammer handles (use),	4	1		bu.	88,409	1,421
Other Products.		\$550	Egg plant,		473	13
Evergreen goods lbs.	-	80	Lettuce.	lbs. heads	2,290 7,115	142 212
Hops, lbs. Seeds, garden, field, and	12	3	Onions,	hu.	2,125	1,978
110wer 10s.	322	57	Parsups,	bu.	262 49	210 51
Soft soap (use), bbls. Wheat straw, bleached . lbs.	12 615	42 368	green	bu.	0881	454
	015	İ	Peppers,	bu.	54 <sup>1</sup> <sub>2</sub>	10,111
Cereals.		\$10,578	Pumpkius,	Dis.	36,370	195
Barley, bu.	202	182	Radi-hes,	b'nch's lbs.		40 67
Buckwheat, bu.	31 13,464	26 8,710	Spinach,	bu.	3,854 142	69
pop bu.	3601	452	Squashes,	lbs.	153,500	1,578
Outs, bu. Rve, bu.	1,227	546 612	Tomatoes,	bu.	1,866 810	1,307 397
Wheat, bu.	13	20	•			
Finits, Birries, and Nuts.		\$10,458	Property.			
Apples, bu.	17,017	5,205	Land.	acres	10,66337	\$702,943
Blackberries,	7,069	13 750	Cultivated:			
Blueberries, qts.	1.810	171	Hay (used for),	acres	2,9781	276,131 72,731
Butternuts, bu.	273 <u>3</u> 20	26 49	Principal crops (used for),	acres	902 G 64 %	72,732 11,196
Chestnuts, bu.	16	58		acres	5	1,000
Citron lbs. Crab-apples, bu.	350 373g	3	Orchards,	acres	91 803 1 <sub>8</sub>	12,268

## AGRICULTURAL PRODUCTS AND PROPERTY—Continued. COUNTY OF MIDDLESEX. TOWN OF FRAMINGHAM—Concluded.

PRODUCTS AND PROPERTY.	Quantity	Value	PRODUCTS AND PROPERTY. Qua	intity	Value
Land - Con.			Domestic Animals, etc Con.		
Uncultivated:		1	Hogs,	209	\$2,623
Permanent pasture, acres	2,863 %	\$124,749	Horses,	309	34,190
Other unimproved, acres	258 ¼ 110 ½	8,550	Lambs.	21	210
Unimprovable, acres	11012	585	Milch cows,	849	45,770
Mines, quarries, pits, etc., acres	12	1,625	Oxen,	22	1,620
****			Pigeons,	155	80
Woodland: Over 30 years' growth, . acres	41816	25,090	Tigs,	340	1,522
Over 30 years' growth, acres Of 30 years or less, acres	1,854%	\$7,543	Pigs, Turkeys, Other animals,	28	50
From seeds or transplanted	1,50478	31,040	Other animals,	-	3,005
seedlings acres	9	40	Fruit Trees and Vines.		\$48,791
seedlings, acres Not classified, acres	270	13,600		. •	1 '
210101404, 1 1 44102	1	10,000	Apple, 14	,813	35,811
Buildings.		\$622,954	Apricot,	1	1
Dwelling-houses,	206	387,050	Butternut,	$\frac{78}{402}$	174
Barns,	208	167,350	Chestnut,	250	1,038 839
Carriage-houses,	71	16,745		85	119
Cider mills,	4	1,375	Hickory,	12	20
Granaries	47	4,475	Mulberry,	13	43
Greenhouses,	34	21,800	Peach, 2	975	1,944
Hen-houses,	5	475	Pear, 2	812	4,949
	17	1,990	Peach,	230	338
Outbuildings,	90	7,177	Quince,	500	523
Sheds,	68	4,037	Shellbark,	8	8
Sheds,	24	3,255	Walnut,	16	169
Other buildings,	-	7,225	Grape vines, 1	,968	2,816
Machines, Implements, etc.		\$40,596	Aggregates		
Carts, wagons, harnesses, etc.,	-	23,744	Aggregates.		
Cultivators,	170	750	Products.		\$273,586
Feed cutters,	49	375			1
Harrows,	217	1,650	Animal products,	•	23,268
Hay cutters,	79	400	Clothing, needle-work, etc.,		1,015
Hay tedders,	24 24	604 220	Dairy products,	•	81,181
Horse powers,	5	355	Greenhouse products,	•	1,830 7,358
Horse rakes,	88	1,468		•	807
Implements.	00	3,653	Liquors and beverages,	•	2,194
Implements, Manure spreaders,	11	0.10			175
Mowing machines,	105	3,753	Poultry products		9,104
Plows	382	1.943	Wood products,		8,912
Plows,	1	205	Wood products, Wooden goods, Other products,		9
Seed sowers,	28	185	Other products,		550
Other machines,	-	682	Cereals,	•	10,578
Danis and the Australia of		3100 014	Fruits, berries, and nuts,	•	10,458
Domestic Animals, etc.		\$109,814	Mosts and rome	•	74,194
Bees (swarms of),	10	58	Meats and game,	•	14,434 27,519
Bulls,	30	3,325		•	-1,019
Calves,	151	3,152	Property.		\$1,525,400
Colts,	19	1,680			1
Dogs,	89	836	Land	•	702.943
Ducks,	26 19	44 8	Machines, implements, etc.,	•	622,954 40,896
Guinea fowls,	177	7,267	Domestic animals etc.,	•	109,814
Hens and chickens,	7,682	4,391	Pomestic animals, etc., Fruit trees and vines,	:	48,791
	1,000				

## COUNTY OF MIDDLESEX. TOWN OF GROTON.

Products.		Food Products.		\$5,725
Animal Products.  Becswax (sale), lbs. Calf skins	5 2 12 14 120 18 11 45 128 24 3,512 16,850	Carsup (use', qts. Dried fruit (use), lbs. Horse radish, grated (use), bot's lce. tons Maple molasses (use), gads. Driekles (sale'), bbls.	17,099 618 475 10 777 1 3 3014 15,257	1,711 48 1 1,374 1 24 242 1,663
Wool: other than merino or Saxony, lbs.	790 192	(use) gals.	2,574	590 \$495
Dairy Products.	\$56,120	Plants, flowering and other .	-	495
Butter (sale), lbs. (lise), lbs. Cheese (use), lbs. Cream, gals. Milk, gals.	17,779 4,726 11,005 2,771 150 18 520 455 401,645 48,140	Cabbage plants,	11,300 2,000 1,036	\$63 31 15 17

COUNTY OF MIDDLESEX. TOWN OF GROTON — Continued.

PRODUCTS AND PROPERTY.	Quantity	Value	PRODUCTS AND PROPERTY.	Quantity	Value
Liquors and Beverages.		\$1,703	Hay, Straw, and Fodder - Con.		
Cider (sale), gals.	6,250	562	Fodder, dry tons	404	\$2,610
(use', gals.	10,479	962 28	oattons	198 20	2,906 255
Cider, boiled (use), gals. Wine (use), gals.	119	151	rye tons Beets (for stock), lut.	3,480	575
	110	1	Turnips (for stock), bn.	3,448	600
Poultry Products.		\$11,283	Mate and Come		\$10,008
Eggs doz. fancy doz. Feathers lbs. Manure, hen and bird	88,424	6,670	Meats and Game.	40,107	2,533
Foothers ths.	150	225 38	Beef,   10s.   Mutton,   10s.   Pork,   Pos.   Veal,   10s.   Game, wild   10s.	900	±,555 59
Manure, hen and bird . bu.	2,975	1,470	Pork,	65,527	4,633
Poultry, dressed : entekens, 10s.	14,425	2,809	Veal, lbs.	34,255 220	3,39 <b>1</b> 82
Poultry, dressed: turkeys Ibs. Poultry, dressed: other than	225	52	Game, wild		
chickens, geese, and tur-			Vegetables.		\$13,614
keys, lbs.	89	19	Asparagus, b'neh's Beans, bu.	3,335	277
Wood Products.		\$15,070	Beans, bu.	52013	1,010
Ashes (sale) hu	133	25		701 <sub>2</sub> 50	65 33
(use), bu.	1,853	371	Beets, table bu. Cabbage, heads	1 92 80.1	1,248
Fence rails (sale),	3,000	200	Carrots, bu.	553 20	162
(use),	848 1,2421 <sub>2</sub>	3,876	Carrots, bu. Cauliflower, heads Celery, b'neh's Corn, green bu. Cucumbers, bu. /	9,455	+
(use), cords	1,520	6.059	Corn, green bu.	2,455 401	336
Hoop poles (sale),	14,000	28	Cucumbers, bu./	178	
Ashes (sale), bu. (use), bu. Fence rails (sale), (use), Firewood (sale), cords (use), cords Iloop poles (sale), the sale), M fit. Use), Mft. Posts, fence (use), Railroad sleepers,	242 87	2,248 1,051	Cucumbers, bu. / Dandelions, bu. Lettuce, heads Onions, bu. Parsley, bu. Parsnips, bu. Pense, bu. Peppers, bu. Potatoes, bu. Pumpkins, lbs. Radishes, bu. Spinach, bu. Squashes, lbs. Tomatoes, bu. Turnips, table bu. Turnips, table bu. Not classified,	600 6 100 144	. 3
Posts, fence (use),	1,105	157	Lettuce, heads	100	i
Railroad sleepers,	8,736	3,684	Onions, bu.	144	146 5
Wooden Goods.		\$11	Parsley, bu.	5 7	6
	2,000	11	Pease, bu.	8	14
Hoops (sale),	2,000	11	green bu.	162	
Other Products.	1	\$59	Potatoes bu.	12,092	6,003
Seeds, garden, field, and	1		Pumpkins,	76,850	641
flower lbs. Soft soap (use), bbls.	1	1	Radishes, b'nch's	92	9
Soft soap (use), bbis.	211/2	SS	Khubarb,	8,528	S9 16
Cereals.		\$8,164	Squashes,	23,555	10.1
Barley, bu.	344	294 72	Tomatoes, bu.	720	531
Buckwheat, bu.	105	72	Not classified	274	105 1,924
Corn, Indian	10,473 442	6,270	Liot classification in the contraction of the contr		., /
Buckwheat, bu. Corn, Indian bu. pop bu. Oats, bu. Rye, bu. Wheat, bu.	1,114	506 498	Property.		
Rye, bu.	651	500	Land. acres	17,580°.	\$690,264
Wheat,	4	4	Cultivated: Hay (used for), acres	3.021	248,973
Fruits, Berries, and Nuts.		\$16,525	Principal grous (used for), acres		55,292
Apples, bu.	02,789	12,736	Nurseries, acres Orchards, acres Other cultivated, acres	3355 3355	200 33,562
Apricots, bu.	1	\$1	Orenards, acres	249~	15,872
Blackberries, bu. Blackberries, qts.	2,238	217	Other cultimeta, I deres		10,012
Blueberries, qts.	1,457	110	Uncultivated:	0.10.11	168,026
Butternuts, bu.	32612	152	Permanent pasture, acres	576	9,020
Chestnuts bu.	159	122 549	Other unimproved, acres Unimprovable, acres	154%	168,026 9,020 469 650
Citron, lbs.	345	16	Mines, quarries, pits, etc., . acres	18	650
Crab-apples, bu.	• 68	62 372	Woodland:		
Crontagrica 111-	0.5	140	Over 35 years' growth, acres		74,654
Bueberries, qts. Butternuts, bu. Cherries, bu. Chiron, lbs. Crab-appies, bu. Crab-appies, bu. Cranberries, bbls. Cranberries, gts.	1.426				
Cranberries, bbls. Currants,	1,426 220	20	Of 39 years or less, acres	4,564;g	30,000
Cranberries, bbls. Currants, qts. Gooseberries, qts. Grapes, bu.	220	20	Of 39 years or less, acres From seeds or transplanted		
Gooseberries	2:20	220 220 67	Of 39 years or less, acres From seeds or transplanted seedlings, acres	1	20
Gooseberries,	220 2281 <sub>2</sub> 3,596 185 3,047	22 220 67 15 240	Of 39 years or less, acres From seeds or transplanted seedlings, acres	1	20 \$480,502
Gooseberries, qts. Grapes, bu., 1bs., Huckleberries, qts. Melons, Pears, bu.	220 2281 <sub>2</sub> 3,596 185 3,047	229 229 67 15 249	Of 20 years or less, acres From seeds or transplanted seedlings, acres  Buildings.  Dwelling-houses,	205	20 \$480,802 \$18,600
Gooseberries,	220 2281 <sub>2</sub> 3,596 185 3,047 5921 <sub>3</sub> 151 <sub>3</sub>	220 67 15 240 397 38	Of 20 years or less, acres From seeds or transplanted seedlings, acres  Buildings.  Dwelling-houses, Earns, Carriage-houses,	1	20 \$480,502 \$18,600 129,940
Gooseberries, qts. Grapes, bu. /	220 2281 <sub>2</sub> 3,596 185 3,047 8021 <sub>4</sub> 151 <sub>4</sub> 91 <sub>2</sub> 843	29 229 67 15 249 397 38 37 109	Of 20 years or less, acres From seeds or transplanted seedings, acres Buildings. I welling-houses, Barns, Carriage-houses, Cider mills,	205 208 208 5	\$480,802 \$480,800 \$18,600 \$129,940 \$7,915 \$1.800
Gooseberries	220 2281 <sub>2</sub> 3,596 185 3,047 8021 <sub>4</sub> 151 <sub>4</sub> 91 <sub>2</sub> 843 149	22 220 67 15 249 397 33 37 109 254	Of 20 years or less, acres From seeds or transplanted seedlings, acres Baci'dings.  Dwelling-houses, Barns, Carrliag-houses, Carder mills, Granaries,	205 208 208 5 26	\$480,502 \$480,502 \$18,600 129,940 7,915 1,800 1,825
Gooseberries, qts. Grapes, bu. /	220 2281 <sub>2</sub> 3,596 185 3,047 8021 <sub>4</sub> 151 <sub>4</sub> 91 <sub>2</sub> 843	29 229 67 15 249 397 38 37 109	Of 20 years or less, acres From seeds or transplanted seedlings, acres  Buildings.  Dwelling-houses, Earns, Carriage-houses, Cider mills, Granaries, Grist and saw mills,	205 208 208 5	\$4\$0,\$02 \$1\$,600 120,940 7,915 1,500 1,068
Gooseberries	220 2281 3,596 185 0,047 1024 1514 942 843 149 4,098	22 220 67 15 240 397 87 109 254 475	Of 20 years or less, acres From seeds or transplanted seedlings, acres  Buildings.  Dwelling-houses, Earns, Carriage-houses, Cider mills, Granaries, Grist and saw mills, Hen-houses, Icc-houses,	1 . 205 208 208 39 5 26 4 6 10	20 \$4\$0,\$02 \$1\$,600 \$129,940 \$7,915 \$1,800 \$1,825 \$1,000 \$2,030
Gooseberries, qts. Grapes, bu. Grapes, bu. Huckleberries, qts. Melons, etc. Pears. bu. Plams. bu. Quinces. bu. Raspberries, qts. Sheilbarks. bu. Strawberries, qts. Thimbleberries, qts. Thimbleberries, qts.	220 2281 3,596 185 5,047 1821 1912 843 149 4,098 755	22 220 67 15 240 297 387 100 251 475 77	Of 20 years or less, acres From seeds or transplanted seedlings, acres  Buildings.  Dwelling-houses, Earns, Carriage-houses, Cider mills, Granaries, Grist and saw mills, Hen-houses, Ice-houses, Outbuildings,	205 208 208 5 5 226 4 6 6 10 48	20 318,600 129,940 1,515 1,500 1,525 5,100 1,668 2,030 5,304
Gooseberries, qts. Grapes, bu. fulls. Huckleberries, qts. Melons, pears. bu. Plums. bu. Quinces. bu. Raspberries, qts. Shelibarks. bu. Strawberries, qts. Thimbleberries, qts.  Hay, Straw, and Fodder. Hay, clover. tons	220 2281 3,596 18.5 3,047 18.21 15.4 9.12 843 149 4,098 755	29 220 67 18 249 397 109 254 475 77 \$75,003	Of 20 years or less, acres From seeds or transplanted seedlings, acres  Buildings.  Dwelling-houses, Earns, Carriage-houses, Cider mills, Granaries, Grist and saw mills, Hen-houses, Ice-houses, Outbuildings, Sheds, Shore	1 . 205 208 208 39 5 26 4 6 10	\$4\$0,\$02 \$1\$,600 120,940 1,\$25 5,100 1,068 2,050 2,585 1,265
Gooseberries, qts, Grapes, bu, Bus, Huckleberries, qts. Melons, Pears, bu, Plums, bu, Quinces, bu, Bastberries, qts. Shellbarks, bu, Strawberries, qts. Thimbleberries, qts. Hay, Straw, and Fodder.	220 2281 3,596 18-5 3,047 15-4 9-12 848 149 4,098 755	22 220 67 15 249 307 308 37 109 254 475 77 875,003	Of 20 years or less, acres From seeds or transplanted seedlings, acres Bacidings.  Dwelling-houses, Barns, Carrling-houses, Carrling-houses, Crider mills, Granaries, Granaries, Grist and saw mills, Hen-houses, Icc-houses, Outbuildings, Shebs, Shebs, Stables,	1 205 208 39 5 26 4 6 10 48 33 15 8	20 \$4\$0,\$02 31\$,600 129,940 7,915 1,825 5,100 1,668 2,660 2,660 2,675 1,265 4,500
Gooseberries	220 22812 3,596 185 5,047 1924 1574 9,048 149 4,098 755	22 220 267 67 67 687 687 687 687 687 687 687 687	Of 20 years or less, acres From seeds or transplanted seedlings, acres  Buildings.  Dwelling-houses, Earns, Carriage-houses, Cider mills, Granaries, Grist and saw mills, Hen-houses, Loc-houses, Outbuildings, Sheds, Stables, Stables,	1 	20 \$4\$0,\$02 31\$,600 129,940 7,915 1,825 5,100 1,668 2,660 2,660 2,675 1,265 4,500
Gooseberries, qts. Grapes, bu. Grapes, bu. Huckleberries, qts. Melons, Pears. bu. Plams. bu. Quinces. bu. Raspberries, qts. Sheilbarks. bu. Strawberries, qts. Thimbleberries, qts. Thimbleberries, qts. Hoy, Straw, and Fodder. Hay, clover tons English tons meadow tons millet tons not classified, tons	220 22812 3,596 185 5,047 1924 194 848 149 4,098 175 2,92312 3092 171	22 220 67 67 18 240 20 7 68 87 68 1,118 62,78 1 4,556 68 4 1,000 6	Of 20 years or less, acres From seeds or transplanted seedlings, acres  Buildings.  Dwelling-houses, Earns, Carriage-houses, Cider mills, Granaries, Grist and saw mills, Hen-houses, Loc-houses, Outbuildings, Sheds, Stables, Stables,	1 205 208 39 5 26 4 6 10 48 33 15 8	\$4\$0,\$02 \$1\$,600 120,940 7,915 1,500 1,068
Gooseberries	220 22812 3,596 185 5,047 1924 1574 9,048 149 4,098 755	22 220 267 67 67 687 687 687 687 687 687 687 687	Of 20 years or less, acres From seeds or transplanted seedlings, acres  Buildings.  Dwelling-houses, Earns, Carriage-houses, Cider mills, Granaries, Grist and saw mills, Hen-houses, Loc-houses, Outbuildings, Sheds, Shops, Stables, Other buildings,	1 205 208 39 5 26 4 6 10 48 33 15 8	20 \$4\$0,\$602 31\$,500 129,940 7,915 1,500 1,058 2,050 5,100 5,100 5,00

COUNTY OF MIDDLESEX. TOWN OF GROTON—Concluded.

PRODUCTS AND PROPERTY.	Quantity	Value	PRODUCTS AND PROPERTY.	Quantity	Value
Muchines, Implements, etc. — Cor	1.		Fruit Trees and Vines - Con.		
Seed cutters.	17	\$319	Cherry,	362	\$662
larrews	196	1,295	Chestnut,	1,515	6,930
lay cutters,	102	503	Crab-apple,	203	295
lay tedders,	26	810	Hickory,	7	GU
lorse hoes,	24	134	Mulberry,	7	13
lorse powers,	8	443	Peach,	3,692	3,151
lorse rakes,	98	1,709		1,172	3,915
mplements,	_	3,263	Plum,	274	585
Manure spreaders,	4	340	Ouince,	221	433
Mowing machines,	107	3,540	Shellbark,	377	1,410
Plows,	372	1,682	Waluut,	36	40
eed sowers	18	147	Grape vines,	1,155	1,705
Other machines,	-	700		1	
Domestic Animals, etc.		\$91,676	Aggregates.		
Bees (swarms of),	30	134	Products.		\$234,749
Bulls	42	1,261	• • • • • • • • • • • • • • • • • • • •		
lalves	174	2,022	Animal products		17,155
Colts,	16	1,905	Dairy products,		56,120
Dog	123	2,350	Food products,		5,725
Ducks	77	87	Greenhouse products,		495
ininca fowls,	18	11	Hothonse and hothed products, .		63
lleifers	168	4,518	Liquors and beverages,		1,700
Hens and chickens,	8,123	4,570	Poultry products,		11,283
llogs	343	4,226	Wood products,		15,070
Hor-es	287	29,342	Wooden goods,		80
Milch cows,	853	35,175	Other products,		8,164
$o_{ m xen}, \ldots, o_{ m xen}$	26	1,640			16,525
Pigeons	241	62	Fruits, berries, and nuts,		75,033
Pigs.	256	1,311	Hay, straw, and fodder,		10,699
Sheep: other than merino or		7 - 17	Meats and game		13,61
Sasony	98	1,741	Vegetables,		15,014
Purkeys. Other animals,	27	956 956			\$1,417,419
,	f		Land.		690.264
Fruit Trees and Vines.		\$107,130	Buildings.		480,502
		55,306		: :	47,547
Apple	21,824	55,506		• •	91,676
Apricot,	313	515			
Butternut,	010	919	Trunt trees and vines,		101,100

## COUNTY OF MIDDLESEX. TOWN OF HOLLISTON.

Products.			Liquors and Beverages - Con.		
Animal Products.		\$11,656	Cider, boiled (use), gals.	6	\$6
Candles (sale), lbs. (use), lbs.	100 150	25 87	Wine (sale), gals. (use), gals.	40 10	40 10
Hides,	10	45	Nursern Products.		\$1,175
Manure, cords	1,963	11,549	Shrubs,	100	25
Cothing, Needle work, etc.		\$210	Trees, fruit.	1,000	500 500
Clothing (including "work	_	180	Vines,	400	150
On"), Hats (including "work on"),	300	30	Poultry Products.		\$5,211
Dairy Products.		\$29,553	Eggs, doz.	19,250	4,613
Butter (sale), lbs.	7,796	1,948	Feathers, lbs. Manure, hen and bird . bu.	100 356	25 111
Cream, lbs.	7,493	1,933	Poultry, dressed ; chickens, lbs.	2,285	447
Milk, gals.	235,345	25,991	Poultry, dressed : other than chickens, geese, and tur-		
Food Products.		\$201	keys, lbs.	75	15
Canned fruit (sale), lbs.	50 155	12 29	Wood Products.		\$1,208
(use), lbs. Catsup (use), qts.	5	1	Ashes (use), bu.	96	18
Pickles (sale), bbls.	5	31	Fence rails (sale),	1,000	12 247
(use', bbls. Vinegar (sale), gals.	572	111	Firewood (use), cords Lumber (sale),	74	24
Vinegar (sale), gals. (use), gals.	67	13	Posts, fence (sale),	250	35
(4447)	Ì		(use),	4	12
Hothouse and Hothed Products.		\$330	Railroad sleepers,	1,900	860
Cabbage plants,	5,000 1,500	15 15	Cereals.		\$5,049
Tomato plants,	20,000	300	Barley, bu.	62	59
Liquors and Beverages.		\$239	Corn, Indian bu.	5,540 548	3,947 835
Cider (sale), gals.	2,040	164	Oats, bu.	70	43
(use), gals.	253	19	Rye, bu.	170	165

# AGRICULTURAL PRODUCTS AND PROPERTY—Continued. COUNTY OF MIDDLESEX. TOWN OF HOLLISTON—Concluded.

PRODUCTS AND PROPE	ERTY.	Quantity	Value	PRODUCTS AND PROPERTY.	Quantity	Value
Fruits, Berries, and	Nuts.		50.111	R. Allings.		4108571
Apples	. l·u.	9,779	2,9491	Dweiling-houses,	116	1,4850
Barberries	. bn.	250	3 21	Banus,	115 19	34. TS
Blackberries, Blueberries,	. qts.	2,127	155	Granaries	15	1. 40
Butternuts,	. bu.	29	19	Outbuildings,	4.5	4.275
Therries,	. bu. . lbs.	3,000	60	Sheds.	17	465 1.850
Citron	. bu.	9,01117	5	Stables	. 3	1,140
ranberries	. bbls.	611	2,043	Other buildings	-	8,325
'urran!	· qts.	50 50	62	Market and the state of the		S17.040
Granes,	. qts. . bu. )	185	125	Ma Ches, I   men's, etc.		19,755
	lbs. )	6,100	122 .	Carts, wagons, harmesses, etc., Cultivators,	\$7	127.4
Inckleberries,	. qts.	70 20	6	Feed catters	10	16
Melons,	. bu.	201	201	Harrows	124	641
Plums,	bu.	1	1	' Hay entters	73	018 260
Quinces	· tu.	6	2.3	Horse hoes	1	52
Raspherries.	. qts. . qts.	25 2,100	4 270	Horse rakes	81	502
Strawberries Phimbleberries	. qts.	32	5	Impendis.		1.50
				Manure's maders	32	1.211
Hety, $S^*$ row, and Fo			\$35,755	P.088	131	1.058
Hay, clover	. tons	26	402 20,605	Seelsowers,	5	1 82
English meadow	. tons	1,200 47044	4,728	Other machines	-	157
millet	. tous	90	1,230	Pone vie ma's, etc.		843,42
not classified.	. tons	14	160	Bees swarms of	9	4:
Straw	. tons	43 43	65	Bulls	12	58
Fodder barley corn	. tons	364	1.705	Calves	73	16
dry	. tons	77	512	Cuits	3	47
oat	. tons	190° 50°	2.810 241	Guinea fow.	16	1.7
rye. Beets for stock	. bu.	100	27	Heifers		1.57
Turnips (for stock), .	. bu.	1,005	2×6	Hens and chickens,	4,496	2.680 1,155
			\$4,642	Horses,	144	12,505
. Meats and Gam	. Ibs.	7,950	\$4,647	Lambs,	4	27
Beef,	. lbs.	42,416	2,382	Milch cows	450 12	18 767 913
Veal.	. Pos.	13,238	1,453	Pigs.	75	. 510
Vegetables.			\$10,613	Other anima.s	-	243
Asparagus	. b'nch's	2,350	104	Fruit Trees and Vines.	1	≥16.055
Beans,	. bu.	127	224		8,428	12.955
string and shell	. bc.	501	195	Apple,	27	12.891 åt
Beets, table Cabbage,	. hu. . heads	298 18,105	210 1,140	Butternut,	22	٠.
Cabbage,	. bu.	199	*>	Cherry	47	-7
Celery	. binch's	250	27	Chestnut,	21	1
Corn, green	. bu.	1.421	753 65	Mulberry,	2	
Cucumbers	. bu. . heads	5(10)	0.0 2.5	Peach,	5.03	11.7
Onions	. bu.	1~~	155	Pear,	994	2.076
Parsnips,	. bu.	87	35	Pluin,	48	98
Pease, green Peppers,	. bu. . ba.	48 15	43 15	Walnut,	3	
Potatoes,	. bu.	10,265	5,869	Grape vines	302	2.)-
Pumpkins	. lbs.	14,600	7.6		1	
Radishes,	binch's	50 900	3 19	,		
Rhubarb,	. lbs.	16,500	180	Aggregates.		
Tomatoes	. Lu.	317	191	Products.		S112,51.
Turnips, table	. ku.	1,050	571	Animal products		11.65
Not classified,		_	709	Clothing, needle-work, etc.,		210
Property.				Dairy products,		20.55
Land.	acres	10,6993.	\$206,176	· Food products, Hothouse and hothed products,		20 551
Cultivated:				Liquors and beverages,		200
Hay (used tor), Principal crops (used for	acres	1,6314	79,705 27,105			1.17
Market gardens,		5097	100	Poultry products,		3.01° 1.20°
Nurseries,	. acres	513	1,000	Cereals.		5,0 49
Orchards	. acres	187	10,997	Fruits, berries, and nuts,		6.11
Seed gardens, Other cultivated, .	. acres	651.5 <sub>6</sub>	100 20,535	Hay, s raw, and foilder,		91.55
		00178	20,000	Ments and game,		4.61 IU.61
Uncultivated: Permanent pasture, .	. acres	3,3633	61.489	Nursery products, Poultry products, Wood products, Coccals, Fruits, berries, and nuts, Hay, s raw, and foider, Meats and game, Vegetables,		10001
Other unimproved, .	. acres	36112	9,533	Property.		\$508,76
Unimprovable,	. acres	45	320	Land.		296.17
Mines, quarries, pits, etc	.,. acres	83	2,200	Buildings,		198.87
Woodland: Over 30 years' growth,	90*05	2571,	9,060	Machines, implements, etc., . Domestic animals, etc., .		17.24 40,42
Over or vears arowin.	. acres	201	School			
Of 30 years or less, .	, acres	3.5987	73,702	Fruit trees and vines		16.5

COUNTY OF MIDDLESEX. TOWN OF HOPKINTON.

PRODUCTS AND PROPERTY.	Quantity	Value	PRODUCTS AND PROPERTY.	Quantity	Value
Products.			Other Products.		\$37
Animal Products.		\$10,202	Harnesses (use),	1	15
Calf skins,	9	4	Hops, lbs. Seeds, garden, field, and flower lbs.	5	2
Candles use) lbs.	54 20	6		4	3
Honey, lbs. Manure, eords	2,0351/2	10,120	Soft soap (use), bbls.	31/2	17
Wool: other than merino	280	68	Cereals.		\$5,408
or Sazony, lbs.	250	00	Barley, bu. Buckwheat, bu. Corn, Indian bu. pop bu.	50	35
Clothing, Needle-work, etc.		\$655	Buckwheat, bu. Corn, Indian bu.	32 9,052	$\frac{28}{4,975}$
Boots (including "work			рор	152	190
on"), pairs	7,000	655	Oats, bu. Rye, bu.	160 142	62 118
Dairy Products.		\$47,561	Fruits, Berries, and Nuts.		\$5,588
Butter (sale), lbs.	18,821	5,641	Apples, bu.	5,662	1,862
Cheese use, lbs.	12,433 50	3,341 6	Barberries, bu. Blackberries, qts.	6 35	9
Cremm, gals.	1,462	1,307	Blueberries, qts.	3,416	238
Milk, gals.	271,969	37,266	Butternuts, bu.	44 31 <sub>2</sub>	32 8
Food Products.		\$2,599	Chestnuts, bu.	2	G
	100	15	Crab-apples, bu.	61 <sub>2</sub> 5071 <sub>2</sub>	6
Canned fruit (sale), lbs. (use), lbs.	1,633	258	Currants, qts.	389	1,776 40
Catsup (use), qts.	60 325	1,030	Grapes, bu. (	889 6,610	317
Ice, tons Pickles (sale), bbls.	212	23	Huckleberries, qts.	1,392	159 97
(nse) bbls.	8,992	7 1,153	Mangoes, bu.	209 395	60
Vinegar (sale), gals. (use), gals.	542	96	Melons, bu.	101/2	32 11
(===7,			Pears, bu. Plums, bu.	176	148
Greenhouse Products.		\$30	Huckleberries, qts. Maugoes, bu. Melons, Peaches, bu. Pears, bu. Plums, bu. Quinces, bu. Strawberries, qts.	10 1616	57 59
Plants, flowering and other .	-	30	Shellbarks, bu.	30	52
		* 10	Strawberries, qts. Thimbleberries, qts.	5,502 24	604 1
Hothouse and Hothed Products.		\$29	_		
Cabbage plants,	3,100 1,150	13	Hay, Straw, and Fodder.  Hay, clover tons	564	\$33,538 819
Celery plants,	209	7 9	English tons	1.0891	19,746
			meadow tons	43112	4,559
Liquors and Beverages.		\$5,190	millet tons not classified, tons	13 303/	180 380
Cider (sale), gals.	14,394 5,869	1,548 718	Straw, tons	7	99
Cider, boiled (use), gals.	15	8	Fodder, barley tous	191 <sub>2</sub> 949	249 4,670
Wine (sale), gals. (use), gals.	3,917	2,893	out tone	22314	2,089
(use), gais.	55	00	rye tons Beets (for stock), hu.	30 207	359 89
Pointry Products.		\$6,725	Turuips (for stock), bu.	1,281	299
	22,885		Meats and Game.		\$5,595
Eggs, doz. Manure, hen and bird . bu.	1,756	509 957	Beef, lbs.	39,380	2,714
Poultry, dressed : chickens, lbs.	5,691	957	Pork, lbs. Veal, lbs.	43,382 6,470	2,224 657
Wood Products.		\$13,008	Vegetables.		\$9,475
Ashes (sale), bu.	14	3		's 415	54
	6.10	232	Beans, bu.	1931,	372
Fence rails (sale),	850 400	55 15	Boot ground bu	139	154
Firewood (sale), cords	1,258	4,298	Deels, lable Du.	141	96
(use), cords	914 436	3,404 4,110	Cabbage, heads	19,973 189	829 92
usel Mall.	23	256	Celery, b'nch	's 1,600	133
Posts, fence (sale),	750	7.5	Corn, green bu.	538 751 <sub>2</sub>	202 61
(use),	245 1,417	23 537	1	3,250	14
• •			Dandelions, bu. Lettuce, heads	625	31
Wooden Goods.		8234	Onions, bu.	334 1/2	332
Axe handles (sale),	25 40	5	Oyster plant, bu.	12	1 7
Barrels, half (sale),	40	10	Parsnips, bu. Pease, bu.	43	33
Brooms (-ale),	600	50	green , bu.	2111/2	259
Brushes (use),	3 1	1 1	Peppers, bu. Potatoes, bu.	9,810	5,475
Hoops, barrel (sale),	20,000	30	Pumpkins, lbs.	84,575	550
Hoops, rail keg (sale), Picture frames (use),	2,500 16	4	Radishes, b'nch	's 20 3,312	1 82
Not classified (sale),	-	150	Spinach, bu.	10	5
(Mee), · · ·	1 -	24	. Squashes, Ibs.	23,443	264

## AGRICULTURAL PRODUCTS AND PROPERTY—Continued. COUNTY OF MIDDLESEX. TOWN OF HOPKINTON—Concluded.

PRODUCTS AND PROPERTY.	Quantity	Value	Products and Property.	Quantity	Value
Vegetab'es Con.			Domestic Animals, etc Con.		
Tomatoes, bu. Turnips, table bu.	2101/2		Calves,	120	\$1,123
Turnips, table bu.	5371,	295	Colts,	12	1,085
	1		Dogs,	72	850
Property.			Ducks,	110	82 8
Property.			Heifers,	105	1,617
Land. acres	12.3911.	\$256,517	Hens and chickens	6,472	3,398
Cultivated:	12,001,8	, 2,,	Heus and chickens,	179	1,892
Hay (used for), acres	1,485%	65,165	Horses,	235	17,920
Principal crops (used for), acres	5963	23,597	Milch cows, Oxen, Pigeons,	67.5	22,565
Market gardens, acres	$3^{1}$ ,		Oxen,	20	1,078
Nurseries, acres	1 3	100	Pigeons,	153	44
Orchards, acres	33		Pigs, Other animals,	132	406
Seed gardens, acres Other cultivated, acres	4831.	100 10,680	Other animais,	-	165
	430.5	10,030	Fruit Trees and Vines.		\$14,630
Uncultivated:	4.5041	01.777	Apple,	9,765	11,335
Permanent pasture, acres Other unimproved, acres	4,531% 363%	64,111 4,005	Butternut,	63	53
Other unimproved, acres Unimprovable, acres	236	1,380	Cherry,	99	128
Chimptovaoie, acres	200	1,000	Chestnut,	31	23
Woodland:			Crab-apple,	34	36
Over 30 years' growth, . acres	1,095%	24,090	Mulberry,	2	3
Of 30 years or less, acres	3,560	61,119	Peach,	691 863	514
,	1 '	,	Pear,	96	936 114
Buildings.		\$247,203	Quince,	56	43
Dwelling-houses, . : .	206	164,750	Shellbark,	39	113
Barns	185	67,450	Walnut,	S	8
Carriage-houses,	25	3,745	Grape vines,	1,181	1,324
Cider mills,	S	1,695			
Granaries,	8 5	485 685			
fee-houses, Outbuildings, Sheds,	28	1,731	Aggregates.		
Shade	40	2,342	Products.		\$145,924
Shops	17	1,150	Animal products,		10,202
Other buildings,	-	3,140	Clothing, needle-work, etc.,		655
, ,		,	Dairy products,		47,561
Machines, Implements, etc.		\$18,266	Food products		0.500
•			Greenhouse products,		30
Carts, wagons, harnesses, etc.,	90	11,167 369	Hothouse and hothed products, .		
Cultivators,	65	394	Liquors and beverages, Poultry products,		5,190
Harrows,	111	726	Poultry products,		6,725
Hay cutters,	34	155	Wood products,		13,008
Hay tedders,	6	136	Wooden goods, Other products,		284 37
Horse powers,	3	175	Cereals		5,408
Horse rakes	26	460	Cereals, Fruits, berries, and nuts, Hay, straw, and fodder, Meets and game		5,588
Implements,	-	1,436	Hay, straw, and fodder.		33,538
Manure spreaders,	3	260	Meats and game,		5,595
Mowing machines,	42	1,390	Meats and game,		9,475
Plows,	267	1,063 105			1
Seed sowers, Other machines,	10	450	Property.		\$589,311
, • • • •	•		Land,		256,51 <b>7</b> 247,20 <b>3</b>
Domestic Animals, etc.		\$52,695	Machines, implements, etc.,		15,266
Bees (swarms of),	6	25	Domestic animals, etc., .		52,695
Bulls,	12	437	Domestic animals, etc., Fruit trees and vines,		14,630
					1.,500

#### County of Middlesex. Town of Hudson.

Products.  Animal Products.  Calf skins,	25	\$5,857	Dairy Products — Con. Cream, gals. Milk, gals.	64 162,951	\$72 26,538
Hides, lbs. Honey, lbs. Manure, cords Pelts, Wool: other than merino or Saxony, lbs.	7 178 1,143 3	27 42 5,718 3	Food Products.  Canned fruit (use), lbs. Catsup (use), qts. Lee, tons Fieldes (use), bbls. Vinegar (sale), gals.	3,710 26 116 21 <sub>8</sub> 1,416	\$\$56 385 6 143 21 229
Clothing, Needle-work, etc.		\$1,017	(use), gals.	407	72
Quilts (sale),	6 14,400	9 1,008	Greenhouse Products. Flowers, leaves, and vines, cut. Plants, flowering and other.	-	\$445 425 20
Dairy Products.		\$26,278	Hothouse and Hothed Products.		\$65
Butter (sale), lbs. (use), lbs.	13,503 4,652	4,092 1,276	Celery plants,	3,000 200	55 10

County of Middlesex. Town of Hudson — Continued.

PRODUCTS AND PROPERTY.	Quantity	Value	PRODUCTS AND PROPERTY.	Quantity	Value
Liquors and Bererages.		\$260	Vegetables.		\$9,623
Cider (sale), gals.	640	73	Asparagus, b'nch's	1,570	139
Wine (use), gals.	836 108	80 116	Beans, bu. string and shell . bu.	621/2	
withe (use), gais.	103	110	Beets, table bu,	176 165	187 76
Poultry Products.		\$4,778	Cabbage, heads	8,650	407
	13,571	3,203	Carrots, bu. Cauliflower, heads	163 58	83 5
Eggs, doz. faney doz. Manure, hen and bird . bu.	155	118	Celery	5,000	200
Manure, hen and bird . bu. Poultry, dressed : chickens, 1bs.	4,826	298 1,154	Corn, green bu. Cucumbers, bu. )	411	340
Poultry, dressed : geese, . lbs.	25	1,10+	Cucumbers, bu.	56 21,600	45 1,003
,			Dandelions, bu.	4	5
Wood Products.		\$3,088	Horse radish lbs. Lettuce, heads	10 90	1 4
Ashes (sale), bu.	5	1	Onions, bu.	360	431
(use), bu. Firewood (sale`, cords	432 160	123 693	Onions, bu. Parsnips, bu. Pease, green bu.	8	8
(use cords	321	1,536		145 5,892	168 3,563
Hop poles (use). Lumber (sale),	15	2	Pumpkins, lbs.	11,470	431
Lumber (sale), M.ft. (use), M.ft.	29	476 107	Rhubarb, lbs.	4,330 2,045	67 827
Posts, fence (sale)	50	5	Pumpkins, lbs. Rhubarb, lbs. Squashes, lbs. Tomatoes, bu. Turnips, table bu.	203	164
(use),	20	2	Turnips, table bu.	865	381
Railroad sleepers,	336	143	Not classified,	-	960
Other Products.		\$14	Property.		
Hops, lbs. Soft soap (use), bbls.	12 3½	2 12	Laml. acres	0.1971	\$276,580
correctly (use), bots.	0,2	12	Cultivated:	0,451-2	\$210,030
Cereals.	1	\$2,026	Hay (used for), acres	1,043	60,605
Barley, bu.	80	7	Principal crops (used for), acres	40%	27,999
Buckwheat, bu.	136	135	Market gardens, acres Orchards, acres	22 120	5,290 7,200
Corn, Indian bu.	4,005 52	2,272 70	Other cultivated, aeres	47112	
Oats, bu.	212	160	Translition to de		
Rye, bu.	3291/2	252	Uneultivated: Permanent pasture, acres	1,9661,	70,760
			Other unimproved, acres Unimprovable, acres	468	9,475
Fruits, Berries, and Nuts.		\$6,837	Mines, quarries, pits, etc., acres	16 18%	95 955
Apples, bu.	9,496	3,264	mines, quarries, pies, etc., acres	13,4	
Blackberries, qts.	560	61	Woodland:	0.10	20.055
Blueberries, qts. Butternuts, bu.	2,428 39	187 22	Over 30 years' growth, . acres Of 30 years or less, acres	249 1,70434	10,855 52,200
Cherries, bu.	4	8	STS Jeans St tops, T t dates	2,101.4	
Creb apples bu.	5 24	15 26	Buildings.		\$163,877
Cherries, bu. Chestnuts, bu. Crab-apples, bu. Cranberries, bbls. Currants, qts.	84	3011	Dwelling-houses,	73	93,500
Currants, qts.	1,440	131	Barns,	78	48,050
Gooseberries, qts. Grapes, bu.}	193	181	Carriage-houses	22 5	2,425 425
1bs. §	14,780	182	Granaries,	7	1,225
Huckleberries, qts.	2,770 177	262 16	Greenhouses,	10	12,000 1,312
Pears, bu.	610	491	Ilen-houses,	21	225
Melons,       .         Pears,       .       bu.         Plums,       .       bu.         Quinces,       .       bu.	7	21	Ice-houses,	23	1,215
Quinces, bu. Raspberries qts.	28 1,750	183	Sheds,	28 8	2,229 725
Strawberries, qts.	9,297	1,025	Storehouses,	1	330
Thimbleberries, qts.	608	72	Other buildings	-	225
Hay Strong and Fodden		\$26,862	Machines, Implements, etc.		\$14,603
Hay, Straw, and Fodder.  Hay, clover tons	30	\$20,502 423	Carts, wagons, harnesses, etc.,	_	8,428
Hay, clover tons English tons	1,055	15.892	Cultivators	57	256
meadow tons	26714	2,660	Feed cutters,	11 78	75 567
millet tons not classified, tous	11 75%	179 954	Hay cutters,	28	202
Straw, tous	291,	474	Hay tedders,	9 8	276 32
Fodder, barley tons	29	306	Horse hoes,	3	90
eoru tons dry tons	724 1834	4,092 146	Horse rakes,	24	456
oat tons	9613	1,360	Implements,	4	1,375 259
rye tous	1812	244	Manure spreaders	33	1,352
Beets (for stock), bu. Turnips (for stock), bu.	147 875	209	Plows,	147	815
	1	-	Seed sowers	14	75 324
Meats and Game.		\$5,633			
Beef, lbs.	27,962	2,391	Domestic Animats, etc.		\$32,521
Pork, lbs. Veal, lbs.	20,787 19,250	1,372 1,845	Bees (swarms of),	15 19	49 578

COUNTY OF MIDDLESEX. TOWN OF HUDSON—Concluded.

PRODUCTS AND PROPERTY.	Quantity Value	PRODUCTS AND PROPERTY.	Quantity	Value
Domestic Animals, etc Con.		Aggregates.		
Calves, Dogs, Heifers, Hens and chickens, Hogs, Horses, Mich cows. Oxen, Digs, Steers,	50 \$546 31 247 74 1,523 3,874 2,241 82 1,603 129 9,370 368 14,640 18 1,045 112 4,045 112 4,045	Animal products, Clothing, needle work, etc., Dairy resolucts, Food proclucts, Greenhouse products, Hothouse and hothed products, Liquors and beverages, Poultry penducts,		1.015 26,275 856 447 66 206 4.775
Other animals,  Fruit Trees and Vines.  Apple. Butternut. Cherry. Chestnut.	- 389 . \$28,116 10,916   22,250 45 68 181 261 54 150	Other products, Gerenis, Fruits, berries, and nuts, Hay, straw, and fodder, Meats and game.		2,92 6,83 26.86
Pab-apple. Peach, Pear, Plum. Quince, Walnut. Franc vincs,	02 98 308 119 1,557 2,990 100 218 211 306 11 5	Land, Buildings, Machines, implements, etc., Pomestic animals, etc.,		163.87

### COUNTY OF MIDDLESEX. TOWN OF LEXINGTON.

Products.	1		Poultry Products - Con.		
Animal Products.		\$28,520	Manure, hen and bird . bu.	1,591	\$679
Beeswax (use), lbs.	12	5	Poultry, dressed : chickens, Bos.	15,923	2,672
Ilides,	1	3	Poultry, dressed (geese, . Ibs.	100	20
Honey, lbs.	743	129	Poultry, dressed (turkeys, . 1bs.	200	4.5
Manure, cords	4,497	28,383	Poultry, dressed; other than chickens, geese, and tur-		
			keys	128	1.4
Clothing, Needle-work, etc.		\$23		123	
Shirts (sale),	6	6	Wood Products.		\$2,247
Skirts (sale),	7	10	Ashes 'use', bu.	163	62
Socks (sale), pairs Stockings (sale), pairs	5		Firewood sale), eords	252	973
stockings (saie), pairs	9	- 1	use, eords	346	1,115
Pairy Products.		\$108,349	Lumber use), M ft.	2	5.
·			Posts, fence (use),	155	37
Butter sale), lbs. (use), lbs.	2,200 2,007	750 691	Other Products.		5110
	762,530	106,908			\$143
	.02,000	,	Hotbed mats (use),	50	100
Food Products.		\$2,053	Seeds, garden, field, and flower Ibs.	35	30
Canned fruit (sale), lbs.	700	150	Soft soap (use) bbls.	1 4	50 13
(use), lbs.	1,250	833	core souly (dec,, bole.	T	10
Catsup (use)	36	5	Cereals.		\$3.770
Dried fruit (use), lbs.	50 540	5	Corn, Indian bu.	7,625	3.297
Iee tons	540	910	pop bu.	721	9,201
Pickles (sale', bbls.	3	8	Rye, bu.	567	444
(use), bbls. Vinegar (sale), gals.	1,140	283			
(use), gals.	1,500	353 353	Fruits, Berries, and Nuts.		210.55
(use), gais.	1,500	000		1	
Greenhouse Products.		\$10,500	Apples, , bu. Barberries, , bu.	10,855	5,650 11
Plants, flowering and other .	_	10,500		558	
rants, nowering and other		10,000	Blueberries,	1 015	196
Hothouse and Hothed Products.		\$1,028	Butternuts, bu.	514	4
Cabbage plants,	33,300	70	Cherries, bu.	14	28
Tomato plants,	15,706	1,258	Crab-apples bu.	17	11
·	1	1	Cranberries, bbls.	2135 2,752	128 265
Liquors and Beverages.		\$1,885	Currants, qts. Gooseberries, qts.	2,1.52	265
Cider (sale), gals.	12,694	1,259	Grapes, bu. )	253	378
(use', gals.	5,183	534	Ibs. (	6,753	416
Cider, boiled (sale), gals.	60	90	(hothouse), lbs.	300	150
Wine (use) gals.	2	2	Huckleberries, qts.	259	25
Nursery Products.		4:00	Melons,	1,713	174
	• •	\$500	Plums, bu.	1,331 21,	1,841
Vines,	1,000	500	Quinces, bu.	91,	26
D 11 D 1 .			Raspherries,	3,469	568
Poultry Products.	1	\$11,524	Shellbarks, bu.	1	
Eggs, doz.	33,929	8,380	Strawberries, qts.	17,967	1,728
	30	15	Thimbleberries ats.	110	13

# ${\tt AGRICULTURAL\ PRODUCTS\ AND\ PROPERTY-Continued.}$

COUNTY OF MIDDLESEX. TOWN OF LEXINGTON — Concluded.

PRODUCTS AND PROPER	RTY.	Quantity	Value	PRODUCTS AND PROPERTY.	Quantity	Value
Hay, Straw, and Fod	der.		\$93,655	Buildings — Con.		
	tons	146	2,650	Sheds,	90	\$10,627
	tons	3,20034 55045	62,439 5,656	Shops,	15	900
millet	tons	11012	1,627	Wind mills,	4	3,250 750
	tons tons	225 52	3,945	Other buildings,	-	1,120
	tons	52	993 771	Machines, Implements, etc.	1	\$51,818
com	tons	1,142	8,232 1,720	Carts, wagons, harnesses, etc.,		37,890
	tons	202 1984	1,720 2,523	Cultivators,	138	54
rape	tons	5	25	Feed cutters,	28	15; 1,249
	tons	7834	986 409	Harrows,	188 37	1,34
	bս. bս.	2,854 8,273	1,679	Hay tedders,	29	83
• •		,	1	Horse hoes,	6	3 50
Meats and Game.			\$9,125	Horse rakes,	62	1,06
	lbs.	37,272 3,500	3,115 170	Implements,	- 6	2,55
Pork,	lbs.	72,200	5,707	Mowing machines,	66	$\frac{26}{2,31}$
	lbs.	1,875	5,707 73	Plows,	332	1,84
Vegetables.			\$51,207	Seed sowers,	35 5	24 1,20
	b'neh's	9,461	926	Other machines,	-	98
Beans,	bu.	119	229	Thomastia tuimala et-		
string and shell .	bu.	2,180%		Domestic Animals, etc.	1. ".	\$137,95
	bu.	1,227	17 522	Bees (swarms of),	91 35	$\frac{46}{1,226}$
'abbage,	heads	209,900	9,183	Calves,	89	1,13
l'arrots,	bu. heads	1,027 300	826 75	Colts,	24 131	1,160 1,743
	b'uch's	13,151	996	Ducks,	208	13
'orn, green	bn.	14,616	5,550	Ileifers,	134	3,80
Sucumbers,	bu. (	843 174,032	1,148 1,234	Hens and chickens,	8,541 545	4,909 9,11
	bu.	1,740	1,815	Horses,	326	54,13
	lbs. heads	2,000 2,623	160 170	Milch cows,	1,320	56,71: 40
	bu.	3,252	4,949	Pigeons,	471	7
Parsley,		100	25	Pigs,	804	2,269
Parsnips,	bu.	350 41	183 31	Turkeys,	18	4: 63:
green	bu.	1,889	1,735	·	-	
Peppers,	bu.	55 27,093	30 13,307	Fruit Trees and Vines.	• •	\$28,133
	bu. lbs.	19,850	13,307	Apple,	11,691	17,669
Radishes,	b'nch's	700	35	Butternut,	189	<u>2</u> 2
	bu.	39,739 735	487 377	Chestnut,	1 1	10
Squashes,	lbs.	162,610	1,497	Crab-apple,	59 446	149 238
Fomatoes,	bn.	6,698	2,738	Peach,	2,604	7,77-
Furnips, table	bu.	3,311	1,170 50	Plum,	128	233
	-			Quince,	299 76	484 42
Property.				Walnut,	26	20
Land.	acres	9,35516	\$695,227	Grape vines,	1,702	1,157
Cultivated:						
Hay (used for),	acres	2,431% 793%	262,023 89,927	Aggregates.		
farket gardens,	acres	793 L	3,925	Products.		\$335,682
	acres acres	53 ε 13	3,760 1,180	Animal products,		28,520
	acres	5374	53,525	Clothing, needle-work, etc	1 1	23
		-		Dairy products,		108,349 2,053
Uncultivated * **Community pasture,	acres	2,574%	155,360	Greenhouse products,		10,500
Other unimproved,	acres	828	24,358	Hothouse and hotbed products,		1,329
'nimprovable,	acres	65 5	2,045 50	Liquors and beverages,   Nursery products,	: :	1,885 500
				Poultry products,		11,824
Woodland:	norce	05117	99.0%	Wood products,		2,247 143
	acres	3741g 1,141	83,270 42,357	Other products,	: :1	3,778
	acres	50714	23,417	Fruits, berries, and nuts,		10,550
P : 1.1: n an			\$673,186	Hay, straw, and fodder,		93,655 9,125
Buildings.		174	450.550	Meats and game,	: :	51,207
Owelling-houses,		164	169,150			51 590 91 1
		5.5	17,664	Property.	3	\$1,586,314
Carriage-houses,						695,227
Carriage-houses,		8	570 <sup>1</sup> 9.150	Land,		673.186
Carriage-houses,	:	9 30	$9,150 \\ 2,775$	Buildings,		673,186 51,815
Carriage-houses,	:	9	9,150	Buildings,		673,186 51,815 137,955 28,131

COUNTY OF MIDDLESEX. TOWN OF LINCOLN.

PRODUCTS AND PROPERTY.	Quantity	Value	PRODUCTS AND PROPERTY.	Quantity	Value
Products.			Fruits, Berries, and Nuts - Con.		İ
Animal Product*.		\$18,726	Butternuts, bu.	12	8
Calf skins,	12	12	Cherries, bu.	11	
Пides,	1	2	Chestmits, bu. Crab-apples, bu.	1 3	1
Honey, lbs.	75 2,797	20 18,686	Cranberries, bbls.	167.5	78
Manure, cords Pelts,	12	6	Currants, qts.	592	1 6
			Gooseberries, qts. Grapes, bu./	244 428	7
Clothing, Needle-work, etc.		\$75	lbs.	1,720	
Suspenders (sale), pairs	2,400	75	Huckleberries, qts.	1,767 436	15
Dairy Products.		\$67,365	Mangoes, bu. Melons,	8,025	4
Butter (sale), lbs.	790	225	Pears, bu.	659	6
(use), lbs.	3,002	981	Plums, bu. Quinces, bu.	8	
Cream, gals. Milk, gals.	5 511,588	66, <b>1</b> 54	Raspberries,	1,400	15
in,	011,000	00,104	beta berries, qui.	123,072	11,9
Food Products.		\$2,711	Thimbleberries, qts.	'	
Canned fruit (use), lbs.	2,095	249	Hay, Straw, and Fodder.		\$47,83
Catsup (use), qts.	12 735	3 1,400	Hay, clover tons	34	37
Pickles sale), bbls.	15	150	English tons	1,597	28,60
(use), bbls.	4,040	25 692	meadow tons	521g	6,07
Vinegar (sale), gals. (use), gals.	1,137	192	not classified tons	70	s
	,		Straw, tons	44	69
Greenhouse Products.		\$1,610	Fodder, barley tons	751 <sub>2</sub> 469	3,73
Flowers, leaves, and vines, eut. Plants, flowering and other.	_	425 1,185	dry tons	94	1.05
rams, nowering and other .	_	1,155	oat tons	2051 <sub>2</sub> 991 <sub>2</sub>	2,73
Hothouse and Hothed Products.		\$104	Turnips (for stock), bu.	7,200	1,18
Cabbage plants,	1,000	10	, , , , , , , , , , , , , , , , , , , ,	.,	-,
Comato plants,	4,300	94	Meats and Game.		\$5,34
Liquors and Beverages.		8944	Beef, lbs.	18,200	99
Cider (sale), gals.	8,392	543	Mutton, lbs.	2,000 54,370	30
(118e)	3,942	366	Pork, lbs.	3,460	3,87
Cider, boiled (use), gals.	40	20		,,,,,,,	1
Wine (use), gals.	5	15	Vegetubles.		\$32,88
Nursery Products.		\$1,565	Asparagus, b'nch's	47,288	4,01
Crees, fruit	750	1,025	Beans, bu. string and shell . bu.	615 1,855	1 11
oruamental	400	40	Beets, table bu.	67	1,41
Vines,	3,000	500	Cabbage, heads	88,775	1,80
Poultry Products.		\$9,297	Carrots, bu. Cauliflower, heads	451 120	17
Eggs, doz.	25,795	5,960	Celery, b'nch's	507	2
fancy doz. Janure, hen and bird . bu.	70 2,117	35	Corn, green bu.	11,081	4,93
Coultry, dressed ; chickens, Ibs.	9,140	748 1,523	Cucumbers, bu. Martynias, bu.	6,095 250	5,02 25
Poultry, dressed: geese, . lbs.	80	16	Onions, , , , bu,	62	ā
onltry.dressed:turkeys, lbs.	50	15	Parsnips, bu. Pease, bu.	248	12
Wood Products.		\$14,320	green bu.	42½ 2,351	2,51
Ashes ruse), bu.	271	85	Potatoes, bu.	17,281	9,58
'irewood (sale), cords	1,599	5,512	Pumpkins, lbs. Radishes, b'nch's	5,500	3 1
use),eords aumber (sale), M it.	406 335	1,243 5,200	Rhubarb,	700	1
Posts, frace (sale),	4,600	795	Squashes, lbs.	153,520	1,23
tailroad sleepers,	3,650	1,455	Tomatoes, bu. Turnips, table bu.	1,219 1,558	$\frac{55}{48}$
Other Products.		8849	Not classified,	-,555	2
Evergreen goods,		118			
rape cuttings, lbs.	80,000	420	Property.		
ceds, garden, field, and	i				
flower lbs. oft soap (use), bbls.	320 2	270 11	Land. acres	9,3327,	\$430,04
	-		Hay used for', acres	1,5575	115,19
Cereals.		\$3,205	Principal crops (used for), acres	6721	48,76
forn, Indian bu.	4,815	2,988	Market gardens, acres Nurseries, acres	49% 2	5,95 20
pop bu.	25 30	18	Orchards, , , acres	77 %	7,71
Rye, ba.	202	160	Seed gardens, neres	12	1,00
			Other cultivated, acres	8631.	49,15
Fruits, Berries, and Nuts.		\$21,013	Uncultivated:		
Apples, bu. Barberries, bu.	12,277 32	5,222	Permanent pasture, acres	1,610	58,20
	4,000	424	Other unimproved, acres Unimprovable, acres	$\frac{750^{12}}{114}$	17,678 1,520
Blackberries, qts.	900				

COUNTY OF MIDDLESEX. TOWN OF LINCOLN - Concluded.

PRODUCTS AND PROPERTY.	Quantity	Value	PRODUCTS AND PROPERTY.	Quantity	Value
Land - Con.			Domestic Animals, etc.—Con.		
Woodland:		i	Pigeons,	95	\$3
Over 50 years' growth, acres	550	\$33,360	Pigs.	163	75
Of 5) years or less, acres	2,327.14	72,246	Pigs,	100	37
Not classified, acres	70312	18,120	· · · ·		
		1	Fruit Trees and Vines.		\$31,73
Buildings.		\$307,665	Apple,	12,230	21,46
Dwelling-houses	117	177,575	Apricot.	2	21,40
Barns,	119	99,625	Butternut,	28	
Carriage-houses	49	12,550	Cherry,	249	
Cider mills,	4	540	Chestnut,	1	
Granaries,	6	315	Crab-apple,	72	79
Hen-houses,	26	3,015	Mulberry,	8	
lee-houses,	4	725	Peach,	5,327	3,80
Outbuildings,	35	2.350	Pear,	1,826	3,77
Sheds,	50	3,895	Plum,	162	26
Wind mills,	4	1.050	Quince,	354	26
Other buildings,		6,025	Grape vines,	3,531	1,58
Machines, Implements, etc.			Grape (mes,	0,001	1,90
		\$37,657			
Carts, wagons, harnesses, etc.,	-	27,643	Aggregates.		
Cultivators,	113	525	night egates.		
Feed cutters,	10	72	Products.		\$226,88
Iarrows,	141	980			
Lay cutters.	20	106	Animal products		15,72
Hay tedders,	15	410	Clothing, needle-work, etc.,		
Horse hoes,	14	93	Dairy products,		67,36
Iorse rakes,	51	869	Food products,		2,71
mplements,		3,057	Greenhouse products,		1,61
lowing machines	52	1.819	Hothouse and hothed products, .		10
Nows,	251	1,4.18	Liquors and beverages,		
seed sowers,	15	65	Nursery products,		1,36
Other machines,	-	580	Poultry products,		8,29 14,32
The second of the standards		A=0.1=0	Wood products,		14,32
Pomestic Animals, etc.		\$78,176	Other products,		3,20
Gees (swarms of),	15	75	Cercals,		
Bulls,	23	660	Hay, straw, and fodder,		$\frac{21,01}{47.87}$
'alves,	118	741	Mark and fodder,		5.34
olts,	10	1,050	Meats and game,		32,88
logs,	87	1,310	regenances,		02,55
bucks,	30	29	Property.		\$885,30
luinea fowls,	- 88	9	Property.		
Heifers,	84	1,955	Land,		430,04
Ieus and chickens,	6,435	3,915	Buildings,		307,66
logs,	177	2,023	Machines, implements, etc.,		37,68
	239	26,094	Domestic animals, etc.,		78,17
lorses,	200	20.004	Fruit trees and vines,		31,73

## COUNTY OF MIDDLESEX. TOWN OF LITTLETON.

		211 000	Greenhouse Products.	• •	\$4
Animal Products.		\$11,969	Plants, flowering and other .	- 1	-*
Beeswax (use), lbs.	3 2	1	Hothouse and Hothed Products.		\$136
Candles (use),	17	2	Cabbage plants,	1,010	6
Inles,	2	11	Tomato plants,	7,837	130
loney, lbs.	20	4			
lanure, cords	2,042	11,912	Liquors and Beverages.		\$106
Vool: other than merino		0.0	Cider (use), gals.	1,921	
or Saxony, lbs.	170	38	Wine (use), gals.	14	13
Dairy Products.		\$65,826	Poultry Products.		\$5,031
Butter (sale),	6,448	2,010	Eggs, doz.	14,812	3,514
(use), lbs.	2,802	708	Feathers, lbs.	20	2
Theese (use),	50	5 1	Mannre, hen and bird . bu.	1,525	555
Treatn, gals.	209	GO .	Poultry, dressed : chickens, lbs.	4,361	844
lilk, gals.	521,986	63,043	Poultry, dressed: turkeys, . lbs.	28	5
77 1 7) 7 1.		01.171	Poultry, dressed : other than		
Food Products.	•	\$1,174	chickens, geese, and tur-	729	111
anned fruit (use), lbs.	8,011	867	keys, lbs.	129	111
atsup (use) gts.	328	50	Wood Products.	1	\$3,715
Oried fruit (use), lbs.	20			59	11
ce, tons	71/2	$\frac{20}{72}$	$\Lambda$ shes (sale), bu.	1,312	242
rickles (sale), bbls	12 2	16	(use), bu. Fence rails (sale),	30	1
(use), bbls. 'inegar (sale), gals.	682	102	Firewood (sale), cords	276	763
inegar (sale), gals. (use), gals.	245	45	(use), eords	8001;	2,198

COUNTY OF MIDDLESEX. TOWN OF LITTLETON — Continued.

PRODUCTS AND PROPERTY.	Quantity	Value	PRODUCTS AND PROPERTY.	Quantity	Value
Wood Products - Con.	1		Vegetables - Con.		
Lumber (sale), M ft	. 281;	\$337	Carrots, bu.	6	\$3
(use), M ft	. 11	153	Celery, b'nch's	225	22
Posts, fence (sale)	100	10	Corn. green bu.	226	30
	ļ		Cucumbers, bu. /	13,900	333 5€
Wooden Goods.		\$808	Dandelions bu.	41	41
(xe handles (sale)	18	4 72	Lettuce heads	40	4
loops, barrel (sale),	12,200 15,000	154	Onions, bu. Parsnips, bu.	147	150
Ioops, hail keg (sale),	10,600	78	Pease, bu.	12	1:
			green bu.	\$3 2	96
Other Products.		\$56	Onions, bu, Parsnips, bu, Pease, bu, green bu, Peppers, bu, Potatoes, bin, Pumpkins, lbs, Radishes, b'nch's Rhubarb, lbs, Squashes, lbs, Tomatoes, bu, Turnips, table Not classified,	18,125	5,31
Iops lbs.	40	2	Pumpkins, lbs.	6.260	5.
lotbed mats (sale), (use).	6	9	Radishes, b'nch's	100 190	
Seeds, garden, field, and	4	0	Rhubarb,	23,425	27
flower lbs.	5	3	Tomatees, bu.	1,344	78
Soft soap (use), bbls	. 9	36	Turnips, table bu.	9313	3; 62
2		01.00	Not classified	_	02.
Cereals.		\$4,907			
Barley, bu. Buckwheat, bu.	37 15	82 15	Property.		
orn, Indian bu.	7,088	4,526	Land. acres	11,5811.	\$358,40
pop bu.	77	102 30	Cultivated:		
Pats, bu. Rye, bu.	81 245	202	Hay (used for , acres	1,819%	111.10
.,			Principal crops (used for), acres	74712	41,287
Fruits, Berries, and Nuts.		\$11,277	Market gardens, acres Orchards acres	208	22,69
Apples bu.	24,943	6,767	Other cultivated, acres	9713	6,4.5:
Barberries, bu.	31/2	1	Uncultivated:		
Blackberries, qts.	13,356	1,139 66	Permanent pasture, acres	4,1041/	85,58
Blueberries, qts. Butternuts, bu.	1,292 29	12	Other unimproved, acres Unimprovable acres	74115	15,27
'herries, bu.	29 7	20	Mines, quarries, pits, etc., acres	182 4	1,023
Thestnuts, bu. Trab-apples, bu. Transperries, bbls Turrants, qus.	13 133 <u>2</u>	39 38			
ranberries, bbls		521	Woodland:	0071	10.00
'urrants, qts.	265	21	Over 30 years' growth, acres Of 30 years or less. acres	0,1591.	13,60
gooscocities, des.	60 348	6 425	From seeds or transplanted	0,100 3	
Frapes, bu. lbs.		1,000	seedlings, acres	5	2
Huckleberries, qts.	1,273	73			
delons, bu.	140 315	8 307	Buildings.		8249,17
Plums bu.	0.17		Dwelling-houses,	147	100.20
Quinces bu.	12	1	Barns,	152 46	87,223 6,70
Raspberries, qts. Strawberries, qts.	2,100 4,498	328 438	Granaries,	4	20
Pears. bu. Plums. bu. plumes. bu. Raspberries, qts. Strawberries, qts. Thimbleberries, qts.	853	56	Hen-houses,	7 26	500 1,430
			Sheds.	130	13.06
Hay, Straw, and Fodd $\epsilon r$ .		\$50,091	Sheds,	18	2,22
Hay, clover tons	47	617	Storehouses,	7 3	1,37 65
English tons		34,651 3,340	Other buildings,	-	2,60
millet tons		1,228			
not classified, tons	184%	2,458	Machines, Implements, etc.		\$26,27
Straw, tons Fodder, barley tons	223 <sub>4</sub> 571 <sub>4</sub>	887 518	Carts, wagons, harnesses, etc.,	_	16.71
corn tons	863	3.220	Cultivators,	110	36
CITY LOIDS	179	1,707	Feed cutters,	23 161	10 82
oat tons	360	3,260 1,084	Hay cutters,	40	18
Beets (for stock), bu.	26	9	Hay tedders,	16 22	30
Turnips (for stock), bu.	5,558	662	Horse hoes,	5	13 33
			Horse rakes,	78	1,16
Meats and Game.	• •	\$7,619	Implements,	- 5	1,78
Beef,	26,775	1,727	Manure spreaders,	5 91 ·	30 2,37
Pork, lbs. Tripe, lbs.	36,590 40	2,661	Plows,	301	1,39
Veal, lbs.	25,785	3,225	Seed sowers	7	24
Game, wild lbs.	10	3	Centri inteninces,	-	-1
Vegetables.		\$9,574	Domestic Animals, etc.		\$80,50
Asparagus, b'no	h's 1,330	140	Bees (swarms of),	23	6
Beaus, bu.	2011/2	356	Bulls,	31	1,39
string and shell . bu. Beet greens bu.	858	700	Calves,	153 15	1,85 1,84
Beets, table bu.	6413	70	Dogs,	68	52
Cabbage, hea		460	Heifers,	175	3,81

## County of Middlesex. Town of Littleton - Concluded.

PRODUCTS AND PROPERTY.	Quantity	Value	PRODUCTS AND PROPERTY.	Quar	ntity	Value
Domestic Animals, etc Con.			Aggregates.			1
Hens and chickens,	4,814	\$2,475 2,232	Products.			\$174,798
Hogs,	139	23,821				1.
	224		Animal products,			11,969
Milch cows,	1,017	41,905 31	Dairy products,			
Pigeons,	84	307	Food products,			
Other animals,	04	236	Hothouse and hothed products,			136
other animais,	_	200				
			Liquors and beverages,			5.03
Fruit Trees and Vines.	t	\$54,800	Poultry products,			
Trutt Trees and Fines.			Wood products,			3,715
Apple,	16,523	47,227	Wooden goods, Other products,			56
Apricot,	2	. 3				4,907
Butternnt,	32	51	Cereals,			
Cherry,	60	145	Fruits, berries, and nuts,			11,277
Chestnut,	389	481	Hay, straw, and fodder, Meats and game,			53,091
rab-apple,	42	123			•	7,619
Hickory,	1	5	Vegetables,			9,574
Mulberry,	4	2	Downwarder			\$769,168
Peach,	2,115	1,436	Property.			\$109,108
Pear,	1,090	2,707	Land,			358,408
Plum,	238	407	Buildings,			. 249,179
Quince,	79	96	Machines, implements, etc., .			26,278
Walnut,	6	16	Domestic animals, etc.,			80,500
Grape vines,	3,832	2,101	Fruit trees and vines,			

### COUNTY OF MIDDLESEX. CITY OF LOWELL.

Products.			Poultry Products.		\$5,456
Animal Products.		* /	Eggs, doz.	16,603	$4{,}125$ $40$
Calf skins,	158 40	153	Manure, hen and bird . bu.	663 4,794	293 948
Manure, cords	1,8841/2		Poultry, dressed: chickens, lbs. Poultry, dressed: geese, . lbs. Poultry, dressed: turkeys, . lbs.	190	35 13
Clothing, Needle-work, etc.		\$25	Poultry, dressed : other than ehickens, geese, and tur-		
Mats (sale),	2 40	5 20	keys, lbs.	75	12
			Wood Products.		\$4,526
Dairy Products.		\$33,983	Ashes (sale), bu.	258 1,357	52 197
Butter (sale), lbs. (use), lbs.	765 5.194	188 1,421	(use), bu. Firewood (sale), cords	831	3,051
Cream, gals.	841	458	(use), cords Lumber (sale), M ft.	15312	788 6
Milk, gals.	219,120	31,916	(use), M ft.	10	150
			Posts, fence (sale`,	2,025 225	255 27
Food Products.		\$1,350	(use,,		21
Canned fruit (use), lbs. Catsup (use), qts. Dried fruit (use) lbs.	5,936 12 55	760 2 8	Other Products.		\$037
Pickles (sale), bbls.	7	45	Evergreen goods,		5 5
(use), bbls. Vinegar (sale), gals.	253g 1,224	109 246	Sceds, garden, field, and		
(use), gals.	1,065	150	flower lbs. Soft soap (use), bbls.	102	72 255
Greenhouse Products.		\$29,912	Cercals.		\$1,336
Flowers, leaves, and vines, cut. Plants, flowering and other.	_	16,825 13,087	Corn, Indian bu. pop bu. Oats, bu.	1,451 125 97	49
Hothouse and Hothed Products.		\$1,976	Rye, bu.	85	71
Cabbage plants,	68,000 37,500	415 532	Fruits, Berries, and Nuts.		\$4,808
Tomato plants,	35,046	1,029	Apples, bu. Blackberries,	4.497 191 145	2,398 19 12
		\$808	Diveberries,	140	6
Liquors and Beverages.		126	Cherries, bu.	14/1	36 53
Liquors and Beverages. Cider (sale), gals.	1,592	125			
Cider (sale), gals. (use), gals.	4,378	430	Crab-apples, bu. Cranberries, bbls.	50.23	164
Cider (sale), gals. (use), gals.			Cranberries, bbls. Currants,	50°; 961	84
Cider (sale), gals.	4,378 100	430 125	Cranberries, bbls. Currants, qts. Gooseberries, qts.	50.23	84 4 445
Cider (sale), gals. (use), gals.	4,378 100	430 125	Cramberries, bbls. Currants, qts. Gooseberries, qts. Grapes, bu.	53°; 961 42	84

COUNTY OF MIDDLESEX. CITY OF LOWELL - Concluded.

PRODUCTS AND PROPER	TY.	Quantity	Value	PRODUCTS AND PROPERTY.	Quantity	Value
Fruits, Berries, and Nuts	- Con.			Buildings — Con.		
Plums,	bn.	29	\$37		55	\$14,400
Raspberries	qts.	235	46	Hen-houses.	1 5%	415
Strawberries,	qts.	7,050	890	Hog-houses,	- ::	9,360
				Ice-houses,	8	459 500
Hay, Straw, and Fodd	$\epsilon r.$		\$29,883	Sheds	513	6,290
	tons	4612	740	Sheds,	5	1,625
	tons	1,114 177	21,830 2,075	Slaughter-houses,	4	3,05±
millet	tous	22	240	Storchouses	5	S90
not elassified	tons	93	1,272		_	2,525
Straw,	tons	13	2123	Machines, Implements, etc.		\$20,913
Fodder, barley	tons	23 181	311 1,175	Carts, wagous, harnesses, etc.,		15,333
eorn	tons	68	903		63	364
rye	tons	25	957	Feed cutters	38	268
Beets (for stock),	bu.	1,111		Harrows,	87	490
Turnips (for stock),	bu.	2,039	461	Hay cutters,	17 6	120 160
				Hay cutters, Hay tedders, Horse rakes. Implements, Mowing machines,	25	419
Meats and Game.		١	\$4,763	Implements,		1,405
	lbs.	63,650	0.0=0	Mowing machines,	20	1,321
	lbs.	10,410	1.091	Plows,	159	505
		,	-,.,-	Other machines,	16	120 108
Vegetables.			\$35,247		_	
v	1. No 1. No.	10.000	į.	Domestic Animais, etc.		\$56,120
Asparagus,	b'nch's bu	10,208	1,005 167	Dulls,	9	323
string and shell .	bu.	266	179	Calves,	71	413
Beet greens,	bu.	5	2	Calves, Dogs, Ducks, Heifers, Heus and chickens,	62 41	517 31
Beets, table	bu.	2,635	826	Heifers.	35	5.5t
Cabbage,	heads bu.	211,840 1,159	11,139 234		4,290	2,398
	heads	812	72	Hogs,	585	5,599
Celery	b'nch's		1,154	Horses,	177	23,728
Coru, green	bu.	1,824	721	Milch cows,	385	16,358 570
Cucumbers,	bu. į	1,053	1,952	Pigeons,	7.3	1-
Dandelions,	bu.	5,075 $2,118$	2,134	Pigs,	349	5,264
	lbs.	200	16	Other animals,		350
Lettuce,	heads	81,194	2,560			
Onions,	bu.	850	751	Fruit Trees and Vines.		\$12,247
	bu.	268	\$10	Apple,	4,132	7,821
	bu.	17	15	Butternut,	12	2.
	bu.	218	253	Cherry,	160	217
Peppers,	bu.	14	11	Chestnut	11 98	20 14-
	bu.	9,305	5,315		213	15
	lbs. b'nch's	43,575 200	245	Pear,	1,467	2,357
Rhubarb,	lbs.	17,358	645	1 1111111,	78	136
Squashes,	lbs.	74,875	914	Quince	28	3
Tomatoes,	bu.	1,856	874	Walnut,	1,392	1,793
	bu.	1,400	560	Grape vines,	1,002	1,796
Not classified,	•	-	3,099		1	
Property.				Aggregates.		
Land.	acres	3,47814	<b>\$1,105,39</b> 5	Products.		\$163.054
Cultivated:				Animal products		11,000
Hay (used for),	acres	92434	406.435	Clothing, needle-work, etc.,		23 33,953
Principal crops (used for),		153½ 128	55,614 131,6:7	Food products		1,350
Market gardens,	acres	437	8,300	Dairy products, Food products, Greenhouse products, Hothouse and Potbod products,		29,012
Orchards, Other cultivated,	acres	6012	77.292	Hothouse and bothed products,		1,976
Other cultivated,	acres	204%	150,725	Liquois and beverages,		*(1)
				Nuisery products,		1,44
Uncultivated:				Poultry products,		5,41° 4,527
Permanent pasture,	aeres	889	205,859	Other products,		1137
Other unimproved, Unimprovable,	acres	143 31	9,800 2,875	Coron la	!	1,335
Mines, quarries, pits, etc., .	acres	4	1,500	Fruits, herries, and nuts, Hay, straw, and fodder, Meats and game,		4,805
			-,	Hay, straw, and fodder,		29,880 4,760
Woodland:				Vegetables,		35,247
Of 30 years' growth or less,	acres	935	52,338			00,-71
·				Property.		\$1,620.28
Euildings.			\$428,605	Land		1,105,393
Dwelling-houses,		121	310,400	Buildings,		425,606
Darening-Houses,				Machines, implements, etc., .		29,913
Barns,		118	77.073	Dance via evinal to the		
Barns, Carriage-houses, Granagies,	:	33	7.465	Domestic animals, etc., Fruit trees and vines,		56,120 12,247

COUNTY OF MIDDLESEX. CITY OF MALDEN.

PRODUCTS AND PROPERTY.	Quantity	Value	PRODUCTS AND PROPERTY.	Quantity	Value
Products.			Property.		
Animal Products.		\$923	Land. acres	6673/8	\$151,040
Manure, cords	200	923	_Cultivated:		
Dairy Products.		\$12,504	Hay (used for), acres Principal crops (used for), acres	81 40.5%	34,754 16,176
Butter (use), lbs.	25	6	Nurseries, acres Other cultivated, acres	5314	2,000
Milk, gals.	47,580	12,498	Other cultivated, acres	5314	35,320
Food Products.		\$4	Uncultivated: Permanent pasture, acres	5714	8,690
Canned fruit (use', Ibs.	40	4	Other unimproved, acres	7314	18,400
			Unimprovable, acres	1914	700
Greenhouse Products.		\$29,540	Woodland:		200
Flowers, leaves, and vines, cut. Plants, flowering and other .	_	25,785 8,755	Over 30 years' growth, acres Of 30 years or less, aeres	3357g	34,400
Liquors and Beverages.	1	\$44	Buildings.		\$58,025
Cider (use), gals.	440	44	Dwelling-houses,	14	30,400
			Barns,	14 34	8,800 16,800
Poultry Products.		\$546	Sheds	7	775
Eggs doz. Manure, hen and bird . bn.	1,846 15	486	Other buildings,	-	1,250
Poultry, dressed: chickens, lbs.	356	54	Muchines, Implements, etc.		\$4,682
W 1 Due 1 and		<b>A</b> 200	Carts, wagons, harnesses, etc.,		3,685
Wood Products. Firewood (sale), cords	15	\$230 94	Cultivators,	6	23
(use), cords	29	145	Hay cutters,	5	92 26
			Horse rakes,	4	103 422
Cereals.	1.	\$130	Plows,	23	159
Corn, Indian bu. Rye, bu.	150 50	40 90	Seed sowers Other machines,	3 -	37 135
Fruits, Berries, and Nuts.		\$544	Domestic Animals, etc.		\$6,502
Apples, bu.	234	126	Calves,	5	43
Butternuts, bu. Cherries, bu.	16	1 44	Dogs,	7 4	80 85
Chestnuts, bu.	3	15	Hens and chickens,	318	210
Currants, qts.	50 64	5 6	Horses,	14 73	2,120 3,015
Grapes, bu. Pears, bu.	128 148	79 148	Pigs,	36	184 765
Plums, bu.	1	1	other animals,	_	100
Strawberries, qts.	1,160	119	Fruit Trees and Vines.		\$2,257
Hay, Straw, and Fodder.		\$5,167	Apple,	375	1,142
Hay, English tons	115	2,184	Cherry,	47 8	123 8
salt tons not classified, tons	74 10	875 190	Crab-apple,	303	777
Straw, tons	9	192	Plum,	24	36
Fodder, corn tons dry tons	98	670 18	Quince,	12 249	12 158
Beets (for stock), bu. Turnips (for stock), bu.	2,000 350	900 75			
Turnips (for stock),	330	••			
Meats and Game.		\$374	Aggregates.		
Pork, lbs. Veal, lbs.	5,500 720	311 63	Products.		\$52,388
	120		Animal products,		923 12,504
Vegetables.		\$2,873	Dairy products,		4
Beans, bu. string and shell . bu.	102	18 89	Greenhouse products, Liquors and beverages,	: :	29,540 44
Beets, table bu.	67	43	Poultry products,		546
Cabbage, heads Carrots, bu.	3,600 140	207 70	Wood products,	: :	239 130
Corn, green bu.	360 10	163	Fruits, berries, and nuts,	: :	544 5,167
Cucumbers, bu. Onions, bu.	30	7 30	Meats and game,		374
Parsnips, bu. Pease, green bu.	10 64	10 64	Vegetables,		2,373
Potatoes, bu.	1,862	1,121	Property.		\$222,506
Pumpkins, lbs. Rhubarb, lbs.	6,000 2,550	30 36	Land,		151,040
Squashes, lbs.	5,000	90	Buildings,		58,025 $4,682$
Tomatoes, bu. Turnips, table bu.	40 512	18 251	Machines, implements, etc., Domestic animals, etc.,	: :	6,502
	i -	126	Fruit trees and vines,	1	2,257

COUNTY OF MIDDLESEX. TOWN OF MARLBOROUGH.

PRODUCTS AND PROPERTY.	Quantity	Value	PRODUCTS AND PROPERTY.	Quantity	Value
Products.			Other Products.	Ι	\$20
Animal Products.		\$16,243	Seeds, garden, field, and		
Calf skins,	16	16	flower lbs. Soft soap (use), bbls.	5 2½	8 12
Hides	4 151	13 32	•	272	
Manure, cords	3,116	16,111	Cereals.		\$7,995
Pelts,	38	29	Barley, bu. Buckwheat, bu.	417 90	384 84
or Saxony, lbs.	195	42	Corn, Indian bu.	10,502 242	6,623 283
Clothing, Needle-work, etc.		\$2,010	Oats, bu. Rye, bu.	311 558	152 469
Boots (including "work	13,680	1.014	1		
on ''), pairs Crocheted goods (sale),		1,044	Fruits, Berries, and Nuts.	25,974	\$15,665 8,434
Hats (including "work on"), .	100	10 4	Apples, bu. Barberries, bu.	35	8,454
Rugs (sale),			Blackberries, qts.	4,982	495 325
on"), pairs	17,000	950	Blueberries, qts. Butternuts, bu.	4,015 78	51
Dairy Products.		\$66,541	Cherries, bu.	481g 221g	114 59
Butter (sale), lbs.	12,801	3,481	Chestnuts, bu.	300	6
(use), lbs.	9,715	2,620	Crab-apples, bu.	481g 64	49 878
Cream, gals. Milk, gals.	564 431,667	588 59,902	Cranberries, bbls. Currants, qts.	1,973	183
nns,	101,001	50,002	Grapes, bu. (	489½ 25,875	780 1,325
Food Products.		\$1,671	Huckleberries, qts.	1,311	85
Canned fruit (use), lbs.	8,449	891	Mangoes, bu.	52 332	14 20
Catsup (use), qts. Dried fruit (use), lbs.	140 319	30 21	Melons, bu.	1,222	1,058
Ice tons	42	125 2	Plums, bu. Quinces, bu.	221 <sub>4</sub> 8.13	63 31
Maple molasses (use), gals. Pickles sale), bbls.	2	1	Raspberries, qts.	7,783	1,101
(use), bbls.	2,680	51 425	Shellbarks, bu. Strawberries, qts.	9,790	1,055
Vinegar (sale), gals. (use), gals.	659	122	istrambernes, qus.	3,150	1,000
Greenhouse Products.		\$692	Hay, Straw, and Fodder.		\$60,065
Flowers, leaves, and vines, cut .		448	Hay, clover tons	6414	930 40,982
Plants, flowering and other .		244	English tons	2,279 573	5,887
Hathouse and Hotbed Products.		\$362	millet tons	20	257
Cabbage plants,	38,350	168	not classified, tons Straw, tons	107 54	1,247 806
Celery plants,	1,500	58	Fodder, barley tons	37	373 4,495
Tomato plants,	2,958	136	dry tons	96713 55%	440
Liquors and Beverages.		\$889	oat tons	$\frac{240  \%}{61}$	3,058 734
Cider sale), gals.	1,400	140	rye tons Beets (for stock), bu.	451	163
(use), gals. Wine (sale), gals.	5,698 200	525 180	Turnips (for stock), bu.	2,320	693
(use), gals.	127	44 .	Meats and Game.		\$14,575
Nursery Products.		\$85	Beef, lbs.	94,239	6,642
Vines,	850	85	Pork, lbs.	65,166	4,415
Poultry Products.		\$8,884	Veal, lbs.	36,299	3,518
	27,562	6,865	Vegetables.		\$21,686
Feathers lbs.	75	31	Asparagus, b'nch		562
Manure, hen and bird . bu. Poultry, dressed : chickens, lbs.	1,208½ 7,204	5::8 1,407	Beans, bu. string and shell . bu.	96 120	200 105
Poultry, dressed : other than	1,204	1,101	Beet greens, bu.	16	10
chickens, geese, and turkeys, lbs.	265	43	Beets, table bu. Cabbage, heads	200 39,950	140 1.879
	200		Carrots, bu.	1,273	524
Wood Products.		\$15,124	Cauliflower, heads Celery, b'nch		10 403
Ashes (sale), bu. $(use)$ , bu.	46 854	9 236	Corn. green bu.	519	421
Fence rails (sale),	1,600 375	132 31	Cucumbers, bu.	243 72,465	211 817
(use),	1,975	7,378	Dandelions, bn. Horse radish, lbs.	18 85	30
(use), eords Lumber (sale), M ft.	1,085 84	5,797 1,445	Lettuce, heads	7,344	352
(use), M ft.	23	258	Onions, bu. Parsnips, bu.	463 25	442 19
Posts, fence (sale),	1,590 504	172 64	Pease, bu.	25	32
Railroad sleepers,	1,535	672	Potatoes, bu.	$\begin{vmatrix} 117 \\ 17,592 \end{vmatrix}$	360 10,583
Shingles (sale), M	300	900	Pumpkins, lbs.	86,320	801
Wooden Goods.		\$7	Radishes, b'uch Rhubarb, lbs.	's 25 3,481	3 65

# AGRICULTURAL PRODUCTS AND PROPERTY—Continued. COUNTY OF MIDDLESEX. TOWN OF MARLBOROUGH—Concluded.

PRODUCTS AND PROPERTY.	Quantity	Value	PRODUCTS AND PROPERTY.	Quantity	Value
Vegetables - Con.			Domestic Animals, etc Con.		
Tomatoes, bu.	719	\$922	Calves,	166	\$1,604
Turnips, table bu.	619	271	Colts,	4	178
Not classified,	-	1,890	Dogs,	101 22	808
Du			Geese.	19	2
Property.			Geese, Guinea fowls,	19	10
Land. acres	12,817%	\$613,016	Heifers, Hens and chickens,	149	3,157
Hay (used for), acres	2,4491/2	193,434	Hogs,	7,508 231	3,79- 2,78
Principal crops (used for), acres	871	75,828	Horses,	284	25,27
Market gardens, acres	22	7,030	Milch cows,	993	34,763
Orchards, acres Other cultivated, acres	2901 <sub>4</sub> 408½	20,346 24,435	Oxen,	36 242	2,710
Other cultivated, acres	40072	<u>-1,100</u>	Pigs,	177	5: 60:
Uncultivated:			Other animals,	1	360
Permanent pasture, acres	4,11111/2		F (7)	1	4 00 50
Other nuimproved, acres Unimprovable, acres	605 69	11,040 615	Fruit Trees and Vines.	•	\$62,794
Mines, quarries, pits, etc., acres	5178	2,385	Apple,	24,427	46,11
•			Butternut,	77 414	158 577
Woodland: Over 30 years' growth acres	37916	16,705	Cherry, Chestnut,	72	399
Over 30 years' growth, acres Of 30 years or less, acres	3,55934		Crab-apple,	101	170
or so years or less, acres	0,000,4		Hickory,	3	13 13
Buildings.		\$315,932	Mulberry,	4,977	2,097
Dwelling-houses,	174	179,500	Pear,	3,698	7,596
Barns,	185	103,545	Plum,	245	348
Carriage-houses,	72	7,875 1,450	Quince,	283 72	224 28
Granaries,	20	1,492	Walnut,	27	36
Greenhouses,	10	8,900	Grape vines	3,863	5,035
Hen-houses,	26 6	1,315 610			<u> </u>
Hog-houses, Ice-houses, Outbuildings, Sheds, Shops,	5	225			
Outbuildings,	37	3,455	Aggregates.		!
Sheds,	55	2,600	7) 7		*****
Shops,	26 5	1,935 1,150	Products.		\$232,514
Storehouses,	10	1,250	Animal products,		16,243
Other buildings,	-	1,100	Clothing, needle-work, etc.,		2,010 66,543
Mr. I to a Tour tour outs at			Dairy products,		1,67
Machines, Implements, etc.		\$37,026	Food products, Greenhouse products, Hothouse and hotbed products, Liquors and beverages,		69:
Carts, wagons, harnesses, etc.,	150	23.157 675	Hothouse and hothed products, .		36: 880
Cultivators,	26	214	Nursery products		33
Harrows	170	1.245	Poultry products,		8,8%
Hay cutters,	70	246	Wood products	. ,	15,12
Hay tedders,	21 12	64·2 84	Wooden goods,		20
Horse hoes,	3	60	Cereals.	: :	7,99
Horse rakes,	73	1,148	Fruits, berries, and nuts,		15,66
implements,	13	2,515 830	Hay, straw, and fodder,		60,06 14,57
Mowing machines.	91	2,596	Cereads, Fruits, berries, and nuts, Hay, straw, and fodder, Meats and game, Vegetables,	: :	21,68
Horse powers, Horse rakes, Implements, Manure spreaders, Mowing machines, Plows,	403	1,750		-	1
pecu sowers,	21	117			\$1,106,19
Other machines,	-	1,317	Land		613,01
	1	1	Parildings		315,93
Domestic Animals, etc.	1	\$77,431	Manhing implements ate		
	18	\$77,431	Machines, implements, etc., Domestic animals, etc.,		37,026 77,43

## COUNTY OF MIDDLESEX. TOWN OF MAYNARD.

Products.  **Animal Products.**  Candles (use), lbs.  Manure, cords  Pelts,	20 884 80	\$6,150 3 6,107 40	Food Products.  Canned fruit (use), lbs. Catsup (use), qts. Ice, tons Vinegar (sale), gals. (use), gals.	490 4 10 400 96	\$148 40 1 10 80 17
Dairy Products.         Butter (sale), lbs.         (use), lbs.         Cheese (use), lbs.         Milk, gals.	800 1,004 50 159,663	\$22,370 169 229 5 21,967	Hothouse and Hothed Products.  Cabbage plants,  Celery plants,  Tomato plants,	1,000 2,000 60	\$29 8 20 1

COUNTY OF MIDDLESEX. TOWN OF MAYNARD - Continued.

PRODUCTS AND PROPERTY.	Quantity	Value	PRODUCTS AND PROPERTY.	Quantity	Value
Liquors and Beverages.		\$41	Tegetables - Con.		
Cider (sale), gals.	48	3	Pease, bu.	1	\$1
(use), gals.	640	28	Peppers, bu	69	63 3
Nursery Products.		\$150	Potatoes, bu.	4,040	1,922
Trees, fruit	146	150	Pumpkins, lls.	1,050	5 10
frees, fruit	140	100	Rhubarb, lbs. Squashes, lbs.	725 3,400	25
Poultry Products.		\$1,606	Tomatoes, bu.	68	50
Eggs, doz.	5,900	1,305	Not classified, bu.	100	45 \$82
Manure, hen and bird . bu. Poultry, dressed : chickens, lbs.	341 723	177 124	Trot chassined,		
			Property.		
Wood Products.  A shes (use), bu.  Firewood (sale), cords (use), cords Lumber (sale), M ft.	88	\$2,740 18	Land. acres	3,2201,	<b>\$166,251</b>
Ashes (use), bu. Firewood (sale), cords	257	628	Cultivated:		
(use), cords	103	359	Hay (used for) aeres	7741.	63,320
Lumber (sale), M ft.	175	1,735	Principal erops (used for), acres Market gardens, acres	90 .	7,559 900
Other Products.		\$6	Nurseries, acres	1.	100
Seeds, garden, field, and			Orchards, acres	3.7	3,531
tlower lbs.	2	6	Other cultivated, acres	100	7,950
Cereals.		\$703	Uncultivated:	759%	31,222
Corn. Indian bu.	1,358	691	Permanent pasture, acres Other unimproved, acres	1071	3,720
рор bu.	12	12	Other unimproved, acres Unimprovable, acres	15 ~	30
Fruits, Berries, and Nuts.		<b>\$</b> 4,583	Woodland:		
Apples, bu.	8,877	3,998	Over 30 years' growth, acres Of 30 years or less, acres	204 t <sub>e</sub> 843 t <sub>4</sub>	23,128 18,311
Blueberries,	75	$\frac{7}{2}$	Of 30 years or less, acres Not classified, acres	132%	6,150
Butternuts, bu. Cherries, bu.	7	1		1	-,
Crab-apples, bu.	6	3	Buildings.		\$84,125
Cranberries, bbls. Currants,	6623	241 7	Dwelling-houses,	43	45,025
Currants, qts. Gooseberries, qts.	88	i	Barns,	58	80,775
Grapes, bu. /	22	22	Carriage-houses,	8	1,625 625
Mangoes, bu.	760	16 1	Outbuildings,	- 11	959
Melons,	30	3	Outbuildings, Sheds, Shops,	5	725 630
Pears, bu.	28 11 <sub>2</sub>	39	Other buildings,	-	500
Plums, bu. Quinces, bu.	16	4 50			
Strawberries, qts.	1,846	158	Machines, Implements, etc.		\$7,627
Hay, Straw, and Fodder.		\$18,063	Carts, wagons, harnesses, etc.,	-	4,740
Hay, clover tons	1	15	Cultivators,	31	121 15
English tons	685	12,039	Harrows,	35	261
meadow tons	111	1,042	Harrows, Hay cutters, Hay tedders, Horse hoes, Horse rakes, implements, Mowing machines,	14	59
millet tons not classified, tons	66	341 890	Hay tedders,	7	255 29
Fodder, barley tons	91,	136	Horse rakes,	19	250
corn tons	1 148%	938	Implements,		483
corn tons dry tons oat tons rye tons	831 <sub>2</sub> 67	717 893	Mowing machines,	26 80	752 850
rye tons	81/2	88	Other machines,	-	172
Turnips (for stock), bu.	408	64			
Meats and Game.	1	\$4,507	Domestic Animals, etc.		\$24,267
Beef, lbs.	47,850	3,069	Bulls,	6	157
Pork, lbs.	13,436	650	Calves,	26 25	163 198
Tripe, lbs.	300	32	Heifers.	78	1,511
Veal, lbs.	7,050	746	Hens and chickens,	1,409	801
l'egetables.		\$4,075	Hogs,	24 65	2×3 6,591
Asparagus, b'nch'		105	Milch cows,	342	13,048
Beans, bu. string and shell . bu.	43 12	11/3	Oxen,	11	775
Beet greens, bu.	3	16	l'igs	77	423 314
Beets, table bu.	152	91			
Cabbage, heads Carrots, bu.	4,500 12	254	Fruit Trees and Vines.		\$9,046
Cauliflower, heads	30	7 6	Apple,	3,505	8,305
Celery, b'nch'	s 1,060	155	Butternut,	1	5
Corn, green bu.	379	112	Cherry,	32 15	43 26
<b>,</b>	6,000	6	Peach,	10	10
Lettuce, heads	2,050	100	Pear,	192	557
Onions, bu.	781/2	87	Plum,	21	21
Parsnips, bu.	6	3			10
Parsley, bu.	1,2	1 3	Quince,	14 78	

County of Middlesex. Town of Maynard - Concluded.

PRODUCTS AND PROPERTY.	Qt	antity	Value	PRODUCTS AND PROPERTY. Quantity Value
Aggregates.				Aggregates - Con.
Products.			\$65,171	Products—Con.
Animal products, Dairy products, Food products, Hothouse and hotbed products, Liquors and beverages, Vursery products,		· ·	29 41	Hay, straw, and fodder,
Poultry products, Wood products, Other products, Cereals, Fruits, berries, and nuts,		 	1,606	Land.       165,251         Buildings.       84,123         Machines, implements, etc.,       7,627         Domestic animals, etc.,       24,266         Fruit trees and vines,       9,046

## COUNTY OF MIDDLESEX. TOWN OF MEDFORD.

Products.			Fruits, Berries, and $\Sigma$	Tuts — Con.		
Animal Products.		\$2,992	Currants,	. qts.	1,092	\$96
Calf skins,	6	6	Gooseberries,	. qts.	60	
Honey, lbs.	250	61	Grapes,	. bu. /	2212	4
Manure, cords	441	2,925		lbs. (	100 40	1
			Mangoes,	. Du.	319	3:
Clothing, Needle-work, etc.		\$15	Melons,	. bu.	309	490
Rugs sale),	10	15			1/3	40
itings saic),	1		Ouinces,	. bu.	512	1
Dairy Products.		\$15,984	Raspberries, Shellbarks,	. qts.	21	
Butter (use), lbs.	1,967		Shellbarks,	. bu.	3	
from gals.	692	874	Strawberries,	. qts.	350	5
'ream, gals. Milk, gals.	91,157	14,614	Thimbleberries,	. qts.	16	:
	,		Hay, Straw, and I	Forlden		\$13,80
Food Products.		\$5,643				
ce, tous	4.181	5,607	Hay, English	. tons	346	6,800
Pickles (sale), bbls.	8		meadow	. tons	51 <u>2</u> 67	$\frac{56}{1,120}$
,,,,,,,,,,,,,,,,,,,,,,,,,,,,,,,,,,,,,,,			millet salt	. tons	381	2,310
Greenhouse Products.		\$10,100	uot classified,		8	-,80
Flowers, leaves, and vines, cut .	_	6,500	Straw,	. tons	2	40
Plants, flowering and other .	-	3,600	Fodder, barley		15	150
			corp	. tons	18812	1,90
Hathouse and Hothed Products.		\$1,007	oat		3912	40
'abbage plants,	36,300	136	rye	. tons	30	430
Tomato plants,	53,485	871	Beets (for stock), Turnips (for stock),	. bu. . bu.	1,000 410	$\frac{360}{142}$
ŕ	1		Turnips (for stock), .	. ou.	410	1-12
Liquors and Beverages.		\$13	Meats and Ga	me.		\$498
Cider (use), gals.	144	13	Pork,	. lbs.	8,050	495
Nursery Products.		\$50	Vegetables.			\$11,410
Shrubs,	100	50	Asparagus,	. b'nch's	1,050	115
Poultry Products.		\$1,884	Beans,	. bu.	69 144	45 120
1.	5,644	1,569	Beet greens,	. bu.	186	3
Eggs, doz.	119	60	Beets, table	. bu.	760	26
Coultry, dressed : chickens, lbs.	1,085	255	Cabbage greens,	. bu.	30	1.
•			Cabbage,	. heads	15,640	49
Wood Products.		\$505	Carrois	. bu.	1,197	508
Firewood (use), cords	1333	505	Caulidower,	. heads . b'nch's	75 13,960	SS
			Corn, green	. bu.	910	583
Other Products.		\$105	Cucumbers		347	583
Hotbed mats (use),	60	105		ì	19,886	51
noned mate (drey)	1		Dandelions,	. bu.	322	388
Cereals.		\$934	Horse radish,	. lbs.	10,000	400
Corn, Indiau bu.	310	805	Lettuce,	. heads	30,240	42: 40-
pop bu.	553	503	Ouions,	. bu.	457 19	19
Rye, bu.	180	126	Parsley,	. bu.	41	20
			Parsley, Parsnips, Pease, green	, bu.	239	241
Fruits, Berries, and Nuts.		\$1,867	Peppers,	. bu.	13	10
Apples, bu.	2,346	1,015	Potatoes,	· bu.	2,124	1,50
Barberries, bu.	4	8	Pumpkins,	. lbs.	10,000	50
Blackberries, qts.	136	20	Radishes,	· b'nch's	700	1- 12
Blueberries, qts.	10	2	Rhubarb,	. lbs. . bu.	10,760 1,115	348
Butternuts, bu.	1	31	Spinach,	. lbs.	100,750	969
Cherries, bu.	11	1 S1	Tomatoes,	. ios.	5,005	2,198
Chestnuts, bu. Crab-apples, bu.	14	11	Turnips, table	. bu.	272	71

COUNTY OF MIDDLESEX. TOWN OF MEDFORD - Concluded.

PRODUCTS AND PROPERTY.	Quantity	Value	PRODUCTS AND PROPERTY.	quantity	Value
Property.			Domestic Animals, etc Con.		
Land, acres	1 6351	\$482,000	Hens and chickens,	1,440	\$740
Cultivated:	1,000 g	G 4112250110	Hogs	112	940
Hay (used for acres	4001,	228,315	Horses,	65	8,660
Principal crops (used for), acres	804.		· Misch cows,	146	6,545
Market gardens, acres	25		Pigeons,	86	1.5
Prehards acres		8,350	Pigs	1/2	917
Other cultivated acres	184	90,300	Other animals,	-	115
Uncultivated:			Fruit Trees and Vines.		\$3,156
Permanent pasture, acres	32213	74,640	Apple,	1,365	2,150
Unimprovable, acres	155 %	13,400	Apricot,	1,0	-,,,,,
			Butternut.	12	19
Woodland:	0141	3 - 4	Cherry,	42	59
Over 50 years' growth, acres	24414	15,415	Chestnut	3	
of 50 years or less, acres	175	4,300	Crab-apple	12	10
From seeds or transplanted seedlings aeres	10	700	Hickory,	5	11
securings, acres	10	107	Mulberry,	4	
D 11.11		5007 100	Pear,	768	690
Buildings.		\$237,560	Plum,	12	1
Owelling-houses,	30	163,550	Quince,	49 10	56 13
Barns,	32	43,600	Shelibark,	192	145
'arriage-houses,	5	2,650	Grape vines,	15.7	14
freenhouses,	16	9,000			
ec-houses,	5	2,900	A mana mat = =		
oce-nonses,	7.7	900	Aggregates.		
Sheds,	15	2,490	Products.		\$66,800
Other buildings,		12,560	Animal products,		2,995
Machines, Implements, etc.		\$10,668	Clothing, needle-work, etc.,		1
*	1	1	Dairy products,		15,98-
Carts, wagons, harnesses, etc.,	1	8,290	Food products,		5,640
Cultivators,	18	54	Greenhouse products,		10,10
Feed cutters,	16	105	Hothouse and hotbed products, .		1,00
Jarrows,	30	134	Liquors and beverages,		1,00
Iay cutters,	5	32	Nursery products,		9
Iay tedders,	3	155 18	Poultry products,		1,88
Iorse hoes,	9	154	Wood products,		50
mplements.	5	547	Other products,		10
Iowing machines,	11	530	Cereals,		93 1,86
lows	52	212	Fruits, berries, and nuts,		13,80
eed sowers.	13	107	Hay, straw, and fodder,		15,50
Other machines,	-	350	Vegetables,		11,41
Domestic Animals, etc.		\$18,007	Property.		\$751,42
	15	109			492,00
Bees (swarms of),	15	310	Land,		237,56
Bulls,	13	113	Machines, implements, etc.,		10,66
lalves,	1.5	88	Domestic animals, etc.,		15,00
Heifers,	10	243	Fruit trees and vines,		3,15
LECITORS	1 10	-10	* * * * * * * * * * * * * * * * * * *		0,1

## COUNTY OF MIDDLESEX. TOWN OF MELROSE.

Products.			Hothouse and Hothed Products.		\$99
Animal Products.		\$1,391	Cabbage plants,	30,000	60
Calf skins,	2 40 261	16 1,373	Celery plants,	400 24,000	4 34
Clothing, Needle-work, etc.		\$100	Liquors and Bererages.		\$135
Shoes (including "work		4.00	Cider (use), gals.	1,329	135
on"), pairs	20	100.			
Dairy Products.		\$11,410	Poultry Products.		\$6,585
Butter (use), lbs Milk, gals.	875 62,423	211 14,166	Eggs, doz.	3,590 4,350 250	1,048 4,407 375
Food Products.		\$104	Manure, hen and lird . bu. Poultry, dressed; chickens, lbs.	640 1,809	238 417
Canned fruit (use), lbs	410 75	82 20	Poultry, dressed; other than chickens, geese, and tur-	1,103	411
Vinegar (sale), gals. (use), gals.	75 103	13 19	keys, lbs.	500	190
Greenhouse Products.		\$20,552	Wood Products.		\$503
Flowers, leaves, and vines, cut. Plants, flowering and other .	_	16,957 3,595	Firewood (sale', cords (use), cords	135 61	550 283

COUNTY OF MIDDLESEX. TOWN OF MELROSE—Concluded.

PRODUCTS AND PROPERTY.	Quantity	Value	Products and Property.	Quantity	Value
Cereals. Corn, Indian bu.	55	\$96 34	Land - Con. Woodland:		
pop · · · · bu.	20 34	40 22	Over 30 years' growth, acres Of 30 years or less, acres	1534 26234	\$750 19,535
Fruits, Berries, and Nuts.		\$3,302	Buildings.		\$102,190
Apples, bu. Cherries, bu.	919	291	Dwelling-houses,	29 28	1 59,600 15,000
Cranberries, bbls. Currants, qts.	5 712	25 72	Carriage-houses,	4 30	300 21,100
Granes bn.	40 225	110 186	Hen-houses,	16	2,525
Pears, bu. Raspherries, bu. Shellbarks,	1,500	225	Sheds,	9 8	2,260 345
Shellbarks, bu. Strawberries,	23,830	2,330	Other buildings,	-	1,060
Thimbleberries, qts.	10	1	Machines, Implements, etc.		\$4,504
Hay Strong and End-low		\$4,060	Carts, wagons, harnesses, etc.,	· -	2,995
Hay, Straw, and Fodder.  Hay, English tons	130	2,516	Cultivators,	14 21	55 106
meadow tons	14	149	Hay tedders,	3	125
millet tons not classified, tons	9 19	160 301	Horse rakes,	4	90 237
Straw tons	234	46	Implements, Mowing machines, Plows,	3	185
Fodder, barley tons	29 112	145 492	Plows,	33 3	204 17
oat tons	27	170	Other machines,	-	490
ryetons Beels (for stock),bu. Turnips (for stock),bu.	15 11 4	76 3 2	Domestic Animals, etc.		\$17,467
			Calves,	5 15	43 194
Meats and Game.		\$385	Heifers,	10	215
Beef, lbs.	350 4,585	24 325	Hens and chickens,	3,614 14	4,423
Veal, lbs.	355	36	Horses,	29 122	4,090
Vegetables.		\$7,850	Pigeons, Other animals,	182	5,215 29 3,036
Asparagus, b'neh's		782	other animals,		0,000
Beans, bu.	22 1551 <sub>2</sub>	44 147	Fruit Trees and Vines.		\$4,210
string and shell . bu. Beet greens, bu.	100	25	Apple,	1,784	2,179
Bects, table bu.	658 16,098	329 905	Apricot,	1	1 5
Carrots hn.	124	51	Cherry,	73	45
Cauliflower, heads Celery, b'uch's	100 29,032	15 2,890	Chestnut,	1 4	5 4
Corn, green bu.	290	202	Peach,	600	120
Cucumbers, bu. Dandelions, bu.	152 125	378 93	Pear,	623 129	1,333 67
Lettuce, heads	12,000	480	Quince,	65	22
Onions, bu. Parsnips, bn.	62 1011 <sub>2</sub>	62 76	Shellbark,	57 349	196 233
Pease, green bu.	248 1/2	282 25	,		
Peppers, bu. Potatoes, bu.	50 770	532			
Pumpkins, lbs. Rhubarb, lbs.	11,800 10,133	50 153	Aggregates.		
Spinach bu.	200	80	Products.		\$59,931
Squashes, bu.	31,200 483	406 263	Animal products,		1,391
Turnips, table bu.	62	20	Clothing, needle-work, etc.,		100 14,410
Not classified,	-	60	Food products,		134 20,552
Durananta			Hothouse and hothed products, .	: :	20,552
Property.	-		Liquors and beverages,		135 6,585
Land. acres	86614	\$161,975	Wood products	: :	833
Cultivated: Hay (used for), aeres	113	38,800	Cereals, Fruits, berries, and nuts, Hay, straw, and fodder,	: :	96 3,302
Principal crops (used for), acres	4312	15,195	Hay, straw, and fodder,		4,060
Market gardens, acres Orchards, acres	1112	9,700 1,900	Meats and game,	: :	385 7,850
Orchards, acres Other cultivated, acres	4014	23,950		-	\$290,346
Uncultivated:			Property.		161,975
Permanent pasture, acres Other unimproved, acres Unimprovable, acres	72 286	13,775 36,720	Buildings, Machines, implements, etc.,		$102,190 \\ 4,504$
Unimprovable, acres	1112	450	Domestic animals, etc.,	: :	17,467
Mines, quarries, pits, etc., acres	5	1,200	Fruit trees and vines,		4,210

COUNTY OF MIDDLESEX. TOWN OF NATICK.

PRODUCTS AND PROPERTY.	Quantity	Value	PRODUCTS AND PROPERTY.	Quantity	Value
Products.			Meats and Game.		\$3,157
Animal Products.		\$10,249	Beef, lbs.	750	75
	400	80	Pork, lbs. Veal, lbs.	35,403	2,219 863
Honey, lbs. Mannre, cords	1,673,12	10,169	Veal, lbs.	8,632	905
Duiry Products.		\$28,112	. Yegetables.		\$8,961
Butter (sale), lbs.	6,043	1,504	Asparagus, b'nch's Beans, bu.	1,300 149	140 262
(use), lbs.	4,857	1,218 50	string and shell . bn.	150	128
butter (sate), 108. (use), 108. Cream, gals. Milk,	50 210,950	25,375	Beet greens, bu. Beets, table bu. Cabbage, heads	$\frac{2}{137}$	100
		,	Cabbage heads	9,000	126 612
Food Products.		\$120	Carrots, hu. Celery, b'neh's Corn, green bu. Cucumbers, bu.	415	158
Canned fruit (sale), lbs.	30	7	Celery, b'nch's	$\frac{1,875}{823}$	173 477
(use), lbs.	20 25	40 40	Cucumbers, bu. (	27	29
Ice,       .       .       .       tons         Viuegar (sale),       .       .       gals.         (use),       .       .       gals.	375	63	Dandelions, bu.	5,010 4	120
(use), gals.	40	8	Dandelions, bu.	2932	19
			Pease, bu.	2	2
Hothouse and Hotbed Products.		\$91	green bu.	$\frac{333}{7,179}$	342 4,364
Tomato plants,	3,030	91	Potatoes, bu. Pumpkins, lbs.	38,000	211
Linuare and Programs		\$25	Radishes, b'nch's	200 1,100	8 22
Liquors and Beverages.	940	\$40	Potatoes,   bil.	30,550	310
Cider (sale), gals. (use), gals.	44	3	Tomatoes, bu.	340	125
(* -7)			Not classified, bu.	1,710	679 651
Poultry Products.		\$10,264	Trot classificat,		
Eggs, doz. Manure, hen and bird . bu.	38,513	9,147	Property.		
Poultry, dressed : chickens, 1bs.	1,103 3,765	392 705			
Poultry, dressed: geese, . lbs.	100	20	Land. acres	5,925}2	\$339,307
777 2 73 7 4		*170	Cultivated:	1,172%	96,462
Wood Products.		\$179	Hay (used for), acres Principal crops (used for), acres	2081	3.1.510
Ashes (sale), bu. (use), bu.	7 10	2 2	Market gardens, acres	31	250
Firewood (sale), cords	10	40	Orchards, acres Other cultivated, acres	813 5391 <sub>2</sub>	8,080 55,515
(use), cords	44	135	other canaratea,	2	
Cereuls.		\$3,918	Uneultivated:	1.0502	50.451
Barley, bu.	45	42	Permanent pasture, acres	$\frac{1,6727_8}{1554_2}$	59,451 11,220
Corn, Índian bu.	4,595	3,219	Other unimproved, acres Unimprovable, acres Mines, quarries, pits, etc., acres	24	120
Oats, bu.	293	581 10	Mines, quarries, pits, etc., acres	4	300
Oats, bu. Rye, bu.	85	66	337 11 1 ·		
	1		Woodland: Over 30 years' growth, acres	314 %	19,160
Fruits, Berries, and Nuts.		\$4,720	Of 50 years or less, acres	1,556/8	54,239
Apples, bu.	6,204	2,258 49			
Blackberries, qts. Blueberries, qts.	380 2,500	300	Buildings.		\$202,085
Butternuts, bu.	4	3	Dwelling-houses,	103 98	147,800 73,325
Cherries, bu. Chestnuts, bu.	26 2	40 6	Barns,	14	1,950
Crab-apples, bu.	2	2	Carriage-houses,	10	890
Cranberries, bbls. Currants,	30½ 925	112 108	Sheds,	38 8	2,970 950
Currants, qts. Grapes, bu. (	1001/2	76	Shops	11	950
lbs. {	19,100	375	Other buildings,	-	3,250
Melons,	37 623	687	Machines, Implements, etc.		\$12,523
Pears, bu. Quinces, bu. Raspherries, qts.	5	15	1		7,530
Raspherries, qts. Strawberries, qts.	450 5,550	68 603	Carts, wagons, harnesses, etc., Cultivators,	72	306
Thimbleberries, qts.	65	15	Feed cutters,	7	119
			Harrows,	82 53	534 199
Hay, Straw, and Fodder.		\$26,989	Hay tedders,	$_{\rm s}$	179
Hay, clover tons English tons	6 959	9 18,058	Horse hoes,	3 29	20 509
English tons meadow tons	232	2,114	Horse rakes,     Implements,	-	1,126
millet tons	64	932	Mowing machines,	81	1,097
not classified, tons Straw, tons	1 5	15 50	Plows,	162 7	787 51
Fodder, barley tons	3112	397	Other machines,		116
corn tons	776	3,050			
dry tons	137 83	876 879	Domestic Animals, etc.		\$42,806
rye tons	15	159	Bulls,	12	520
Beets (for stock), bu. Turnips (for stock), bu.	681 360	209 202	Calves,	66 58	1,055 1,099
	1 000	U-	( · · · · · · · · · · · · · · ·	,	1 2,-00

COUNTY OF MIDDLESEX. TOWN OF NATICE - Concluded.

PRODUCTS AND PROPERTY.	Quantity	Value	PRODUCTS AND PROPERTY. Quantity	Value
Pomestic Animals, etc Con. Ducks,	35	\$47	Aggregates.	\$96,815
Heifers, Hens and chickens, Hogs, Horses, Milch eows, Pigs, Other animals,	62 6,714 130 140 386 170	2,061 4,180 1,540 12,845 18,033 438 988	Animal products, Dairy products, Food products, Hothouse and hothed products, Lignors and beverages, Ponltry products, Wood products,	10,249 28,149 120 91 25 10,264
Fruit Trees and Vines.  Apple,	4,167 8 37	\$14,045 8,496 8	Cereals, Fruits, berries, and nuts, Hay, straw, and fodder,	3,918 4,720 26,989 3,157 8,961
Chestuut, Crab-apple, Peach, Peach, Pear, Plum, Quince, Grape vines, Grape vines,	1 6 1,438 51 66 1,108	12 5 2 2,370 56 92 2,905	Property.  Land, Buildings, Machines, implements, etc., Domestic animals, etc., Fruit trees and vines,	\$640,766 339,307 232,085 12,523 42,806 14,045

### COUNTY OF MIDDLESEX. CITY OF NEWTON.

Products.			Poultry Products - Con.		
Animal Products.		\$10,930	Poultry, dressed : chickens, lbs.	3,216	\$ 634
Calf skins,	3	3	Poultry, dressed: other than chickens, geese, and tur-		
Candles (use), lbs.	80	15	keys, lbs.	300	45
Hides,	3 24	15	1050,	000	1 "
Honey, lbs. Manure, cords		5 10,892	Wood Products.		\$1,833
•	'	,	Ashes (use), bu.	20	5
Dairy Products.		\$48,361	Bean poles (sale),	2,000	12
Butter (sale), lbs.	1,044	274	Firewood (sale), cords (use), cords	185 123	1 01: 65
(use), lbs.	3,324	882	Posts, fence (sale),	60	1.
Cream, gals.	150 239,288	200	(use),	370	5
Milk, gals.	209,200	47,005	Railroad sleepers,	200	80
Food Products.		\$697	Other Products.		\$557
Canned fruit (use), lbs.	855	208	Hothed mats (sale),	20	25
Catsup (use), qts.	61	17	(use),	192	318
Horse radish, grated (use), bot's	5	1	Seeds, garden, field, and		
Ice, tons Pickles (use), bbls.	55 1½	55 10	flower lbs.	248	181
Vinegar (sale), gals.	1,555	342	Soft soap (use), bbls.	7	33
(use), gals.	311	64	Cereals.		\$1,16
Greenhouse Products.	1	\$13,643	Barley, bu. Corn, Indian bu.	10	
=			Corn, Indian bu.	1,270	688
Flowers, leaves, and vines, cut.  Plants, flowering and other.	_	9,580 4,063	Oats, bu.	61	73
Flants, nowering and other .	_	4,000	Rye, bu.	516	393
Hothouse and Hothed Products.		\$692	Fruits, Berries, and Nuts.		\$13,822
Cabbage plants,	127,400	293	1	1	4,041
Celery plants,	100	1	Apples, bu. Barberries, bu.	6,490	4,041
Tomato plants,	13,260	398	Blackberries, qts.	875	109
			Blueberries, qts.	264	26
Liquors and Beverages.		\$531	Cherries, bu.	95	275
Cider (sale), gals.	3,082	400	Chestnuts, bu.	2	1 4
(use), gals.	701	110	Citron, lbs.	60 26	20
Cider, boiled (use), gals. Wine (use) gals.	15 20	6 15	Citron, lbs. Crab-apples, bu. Cranberries, bbls.	313	
Wine (use), gals.	20	15		16,035	1,400
Nursery Products.		\$195	Gooseberries, qts.	8,966	705
· ·		1 1	Grapes, bn.	155	183
Shrubs,	6 34	3 17	lbs. ( Huckleberries, qts.	1,170 50	33
Trees, fruit	1,208	124	Huckleberries, qts. Mangoes, bu.	185	79
Vines,	104	51	Melons,	9,674	375
			Pears, bu.	3,416	3,537
Poultry Products.		\$4,115	Plums, bu. Quinces, bu.	23	62
Eggs doz.	10,933	3,151	Raspberries, qts.	3,015	568
Eggs, doz.	50	50	Shellbarks, bu.	2	3
Feathers, lbs.	10	3	Strawberries, qts.	17,875	2,356
Manure, hen and bird . bu.	413	232	Thimbleberries, qts.	100	12

COUNTY OF MIDDLESEX. CITY OF NEWTON — Concluded.

PRODUCTS AND PROPERTY.	Quantity	Value	Products and Property.	Quantity	Value
Hay, Straw, and Fodder.		\$28,916	Buildings - Con.		
Iay, clover tons	40	745	Greenhouses,	34	\$21,500
English tons meadow tons	871 kg 190	1,954		57 41	7,195 6,880
millet tons	31	486	Shops,	4	650
not classified, tons	29	860	Stables,	4	3,000
traw, tons	4512	891	Other buildings,	-	1,900
odder, barley tons corn tons	15 268	190 1,318			
oat tons	55	806	Machines, Implements, etc.	1	\$24,978
rye tons	10	102	Carta reasons barranges at	_	16,850
Beets (for stock), bu.	3,212	1,084	Cultivators,	St	423
Turnips (for stock), bu.	4,820	1,028	Feed cutters,	32	171
			Harrows,	104	70:
Meats and Game.		\$14,190	Hay cutters,	51 19	231 450
Beef, lbs.	5,400	360	Hotse hoes,	19	12
lutton, lba.	257,422	10,487	Horse rakes,	34	52-
ork, lbs.	52,700	3,235	Implements,	-	2,087
real, lbs.	1,165	111	Mowing machines,	39 198	1,720 1,197
			Seed sowers,	29	207
Vegetables.		\$50,233		-	220
Asparagus, b'nch's	9,775	844			
Beans, bu.	254	311			\$57,627
string and shell bu.	4,005	3,324		100	
Beet greens, bu. Beets, table bu. /	156 3,240	70	Bees (swarms of),	12	55 484
b neh's	1,920	60	Calves,	56	847
Brussels sprouts,	200	30	Dogs,	41	836
labbage greens, bu.	20	5	Ducks,	23	19
Tabbage, heads	144,811 4,750		Heifers,	30 3,343	1,134 2,461
Carrots, bu. (b'nch's)	1,650	65	Hogs,	635	3,906
'auliflower, heads	944	114	Horses,	143	28,920
elery, b'nch's	16,990	1,121		357	16,997
Jucumbers, bu.	6,77 <b>6</b> 1,643	1,313	l'igeons,	64 350	2: 1,001
dednioers,	54,962	868		300	946
Dandelions, bu.	2,100	1,637	,		
Iorse radish, lbs.	200	20			
inious, bu.	1,966	1,608			\$25,720
Parsnins bu.	323 2,058	1,314	Apple,	4,249	16,866
Parsnips, bu.	379	435	Ditticinut,	12 415	7.027
green bu.	3,799	3,782	Cherry,	237	1,016
Peppers, bu. Potatoes, bu.	645	252	Crab-apple,	36	131
otatoes, bu. Pumpkins, lbs.	12,016 50,000	7,925 274	Hickory,	28	3:2
tadishes, b'nch's	11,630	500	Peach,	520	747
thubarb, lbs.	126,277	1,117	Pear,	5,092 46	2,974 95
pmacn,	1,721	659	Onince.	381	947
Equashes, lbs. Comatoes, bu.	160,900 10,331	1,528 5,057	Shellbark,	13	30
Furnips, table bu.	3,855	1,473	Walnut,	52	100
Vatereress, b'nch's	50	2	Grape vines,	932	1,821
Property.			Aggregates.		
Land. acres	9 0337	\$1,020,350			
	£,500%	\$1,020,000	Products.	İ	\$189,886
Cultivated: Iay (used for), acres	876%	403,682	Animal products,		10,930
Principal crops (used for), acres	3421/2	125,345	Dairy products,	: :	48,361
farket gardens acres	1837.	110,094	Dairy products, Food products, Greenhouse products,		697
Cursories acres	2112	1 10 0551	Greenhouse products,		13,649
orthurds, acres	5014	32,307	Hothouse and hotbed products, Liquors and beverages,		69 <u>2</u> 531
Other cultivated, acres	28	50,108	Nursery products,		195
Uncultivated:			Poultry products		4,115
Permanent pasture, acres	76213	159,579	Wood products,		1,833
Other unimproved, acres Juimprovable, acres	1491	38,135	Cerents		557 1,165
Juimprovable, acres	31	4,005	Other products, Cereals, Fruits, berries, and nuts,	: : !	13,822
Woodland:	1		Hay, straw, and todder,		25,910
Over 30 years' growth, acres	121		Meats and game,		14,196
Of 30 years or less, acres	367	60,700	Vegetables,		50,233
			Property.		\$1,569,972
Buildings.	1	\$441,300		1	
*	121	297,250	1 1 1 1 1 1 1 1 1 1 1 1 1 1 1 1 1 1 1 1		1,020,850
	1 144				441,5500 24,975
Dwelling-houses,	107	93,550	Machines, implements, etc.,		
Dwening-houses,  Carriage-houses,  Granaries,	107 23	93,550 5,550			57,627 25,720

COUNTY OF MIDDLESEX. TOWN OF NORTH READING.

PRODUCTS AND PROPERTY.	Quantity	Value	PRODUCTS AND PROPERTY.	Quantity	Value
Products.			Fruits, Berries, and Nuts.		\$10,79
Animal Products.		\$6,531	Apples bu.	10,172	2,65
Candles (use), lbs.	48	12	Barberries, bu.	16	
Hides,	2	3	Blackberries, qts. Blueberries, qts. Butternuts, bu. Cherries, bu.	1,746 4,757	17 42
Honey, 108.	25	7 500	Butternuts, bu.	18	]
Manure, cords	1,005	6,509	Cherries, bu.	2612	4
Clothing, Needle-work, etc.		\$2,101	Cherries, bu. Chestnuts, bu. Crab-apples, bu. Cranberries, bbls. Currants, qts.	11 <sub>4</sub>	
Shoes (including "work		, ,,,,,,,,,,,,,,,,,,,,,,,,,,,,,,,,,,,,,	Cranberries, bbls.	1,127%	
on"), pairs	24,436	2,101	Currants, qts.	74	1.
			Grapes,	129 1,050	1:
Dairy Products.		\$24,045	Huckleberries ats.	808	
Butter (sale), lbs.	1,806	542	Mangoes, bu.	702	2.
(use), lbs. Cream, gals.	3,455 4	971	Pears, bu.	1,386 224	1
Milk, gals.	157,658	22,525	Plums, bu.	111.	2
	1		Quinces, bu.	526	
Food Products.		\$2,653	Raspherries, qts. Shellbarks, bu.	18	
Canned fruit (sale), lbs.	48	12	Strawberries, qts.	26,831	2,0
(use), lbs.	2,521 124	391	Thimbleberries, qts.	1,030	8
Catsup (use), qts. Dried fruit (use), lbs.	101	29 10			
Catsup (use),	1,228	1,609	Hay, Straw, and Fodder.		\$20,70
l'ickles (use), bbls. Vinegar (sale), gals.	2,311	69 399	Hay, clover tons	3	4
(use), gals.	393	74	English tons	606 497 ½	11,35 5,01
` ''			meadow tons	503	76
Greenhouse Products.		\$2,910	not classified, tous	703:	1.00
Plants, flowering and other .	-	2,910	Straw, tons	21 2	29
			Fodder, barley tons	70	7.
Hothouse and Hothed Products.		\$9	dry tons	514	48
Cabbage plants,	6,000	9	oat tons	51 13	66
			rye tons Beets (for stock) bu.	100	1
Liquors and Beverages.		\$1,842	Beets (for stock), bu. Turnips (for stock), bu.	336	10
Cider (sale), gals.	2,436 12,922	326			
(use), gals gals.	20	1,397 23	Meats and Game.	1	\$3,35
Wine (use), gals.	65	96	Beef, lbs.	27,895	1,53
			Pork, Ibs.	18,843	1,34
Nurscry Products.		\$200	Veal, lbs.	4,491 10	46
Vines,	-	200	Game, wild lbs.	10	
Doubten Duction		00.010			
Poultry Products.	10.507	\$6,643	Vegetables.		\$8,60
Eggs, doz. Ceathers, lbs.	19,567 578	4,734 22	Asparagus, b'nch'	2,843 124	29 23
danure, hen and bird . bu.	1,456	797	Beans, bu. string and shell . bn.	106	11
ounty, dressed ; chickens, 10s.	5,374	828	Rects, table bu.	167	8
'oultry, dressed : other than chickens, geese, and tur-			Cabbage, beads Carrots, bu.	8,100	. 43 1
keys, lbs.	1,681	262	Carrots,	10	•
			Celery, b'nch's	12	
Wood Products.		\$11,399	Cauliflower, heads Celery, b'nch's Corn, green bu. Cucumbers, bu.	278 5032	15 3
\shes (sale), bu. (use), bn.	63	48	1	022,100	73
(use), bn. fence rails (use),	687 225	167 52	Lettuce, heads	190 450	38
Firewood (sale), cords	1,604	4,813	Onions, bu. Parsuips, bu. Pease, green bn. Peppers, bu. Potatoes, bu.	15	53
Cence rails (use), Circwood (sale), Circwood (sale), Cords C	481	1,302	Pease, green bn.	511	52
number (sale),	1,000 4233 <sub>4</sub>	15 4,241	Peppers, bu.	7,472	4.03
(use), M ft.	43		l'otatoes, bu. l'umpkins, lbs.	26,625	13
O'' ( '' )	1,200	180	Rhubarb, lbs.	1,660	4
(use),	400	60	Squashes, lbs. Toniatoes, bn.	21,075 863	20 29
Wanden Goods.		\$7	Tomatoes, bu. Turnips, table bu.	690	26
Axe handles (sale),	12	3	Not classified,	-	61
(use),	15	4		1	
			Property.		
Other Products.		\$79			
lops, lbs.	800	75	Land. acres	7,68118	\$241,70
Soft soap (use), bbls.	1	4	Cultivated:		
		\$1,361	Hay (used for), acres	1,258 %	51,66
		\$-1,001	Principal crops (used for), acres	2401 <sub>4</sub> 81 <sub>2</sub>	15,03 50
Cereuls.	3 151	600	Virgorios neros		
Corn, Indian bu.	$\frac{1,454}{234}$	990 354	Nurseries, acres Orchards, acres Other cultivated, acres	80 271 <sub>2</sub>	5,79 2,13

## ${\bf AGRICULTURAL\ PRODUCTS\ AND\ PROPERTY-Continued}.$

COUNTY OF MIDDLESEX. TOWN OF NORTH READING - Concluded.

PRODUCTS AND PROPERTY.	Quantity	Value	PRODUCTS AND PROPERTY. Quant	ity   Value
Land - Con.	ì		Pomestic Animals, etc Con.	
Uncultivated:			Milch cows	\$12,63
Permanent pasture, aeres	1,0683,	\$25,165	Oxen,	
Other unimproved, actes	2.10.1	0.063	Piggeons	
Unimprovable, acres	25	25 450	Pigs	
Mines, quarries, pits, etc., acres	61.7	450	Sheep: other than merino or	
amery quartery 1 ,	1		Sazony,	9:
*** 11 1			Other animals,	- 12
Woodland:	1,2033,	66,830		
			Fruit Trees and Vines	. \$16,79
Of 30 years or less, acres	3,41312	71,137	Apple, 5,370	
		l .	Butternut,	
Buildings.		\$176,131	Cherry, 10:	
One allies a least an a	112	110,525	Chestant,	
Dwelling-houses,	107	40.715	Crab-apple, 6	
Barns,	26	3,650	Peach,	
l'arriage-houses,	3	625	Pear,	
Granaries,	10	740	Plum.	
len-houses,	1 51		Quince,	
	11	1,025	Shellbark,	
ce-houses,	3		Walnut.	
Outbuildings,	130		Walnut, 1-Grape vines, 55:	
Sheds,	27	3.740	Grape vines,	. 10
Shops,	7	4,150		
Stangmer-nouses,	4	2,175		1
Storehouses,	- *	1,170	Aggregates.	-
other bundings,	_	1,110		
Machines, Implements, etc.		\$19,224	Products.	\$103,269
	1		Animal products,	6,53
Carts, wagons, harnesses, etc.,	-	15,338	Clothing, needle-work, etc.,	2,10
'ultivators,	49	166	Dairy products	24,04
feed cutters,	3	16	Food products.	2.68
Iarrows,	49	242	Greenhouse products, Hothouse and hotbed products,	2,910
Iay cutters,	32	144	Hothouse and hothed products,	
Iorse hoes,	.7	50	Liquors and beverages,	. 1,845
Horse rakes,	23	381	Nursery products,	200
mplements		1,259	Poultry products,	6,64
lowing machines,	25	772	Wood products,	. 11,399
lows,	145	610	Wooden goods,	
eed sowers,	10	34	Other products,	. 1 79
Other machines	-	206	Cereals,	. 1,36
			Cereals,   Fruits, berries, and uuts,	10,79
Domestic Animals, etc.		\$30,090	Hav, straw, and fodder,	20,709
·			Meats and game	3,350
Bees (swarms of),	13	41	Vegetables,	8,603
Bulls	8	200		
Calves,	43	349	Property.	\$483,940
logs, · · · · ·	53	804	•	1
Ducks,	25	.24	Land	. 241,700
leifers,	23	471	Buildings,	. 176,13
lens and chickens,	5,392	3,256	Machines, implements, etc.,	19,22-
logs,	158	1.768 9.670	Domestic animals, etc.,	. 50,090
Iorses,	115			. 16,792

## COUNTY OF MIDDLESEX. TOWN OF PEPPERELL.

Products.			Food Products - Con.		
Animal Products.  Calf skins	25	\$10,823 25 1 50 6 10,731 3	Ice, tons Pickles (use), bbls. Vinegar (sale), gals. (use), gals.  Hothouse and Hothed Products. Cal-bage plants, Cetery plants, Tomato plants,	1,050 21 <sub>2</sub> 85 325 	\$1,572 24 20 75 \$49 2 7
$\begin{array}{c cccc} Dairy\ Products. \\ Butter\ (sale), & . & . & . lbs. \\ Cheese\ (sale), & . & lbs. \\ (use), & . & lbs. \\ Milk, & . & . & gals \\ \end{array}$	39,267 15,391 3,750 60 236,451	\$41,247 10,567 3,800 750 9 26,082	Cider (sale), gals.	1,371 11,332 49	\$\$29 95 723 11
Food Products.  Canned fruit (use), ibs. Catsup (use), qts. Dried fruit (use), ibs.	8	\$2,144 407 4 12	Poultry Products.  Eggs, doz.  Manure, hen and bird bu.  Poultry, dressed : chickens, 1bs.	21,724 300 1,874	\$4,806 4,050 115 278

COUNTY OF MIDDLESEX. TOWN OF PEPPERELL — Continued.

PRODUCTS AND PROPERTY.	Quantity	Value	PRODUCTS AND PROPERTY.	Quantity	Value
Poultry Products - Con.			Vegetables — Con.		1
Poultry, dressed : turkeys, . lbs.	237	\$42	Beet greens, bu.	25	\$13
Poultry, dressed; other than chickens, geese, and tur-			Beets, table bu. Cabbage, heads	95 8,385	33 395
keys, lbs.	150	21	Carrots, bu. Celery, b'nch's	39	14 20
W - 1 Do 1 4-		40 - 10	Corn, green bu.	189	111
Wood Products. Ashes (use), bu.	1,458	\$6,542 337	t I attitud	20 1 <sub>2</sub> 500	2:
Fence rails (use),	300	18	Onions, bu.	275	274
Firewood (sale), cordy (use), cords	291 1,651	943 4,627	Onious, bu. Parsnips, bu. Parsnips, bu. Pesse, green bu. Pelpers, bu. Potatoes, bu. Pumpkins be	309	33-
Lumber (sale), M ft. (use), M ft.	231 <sub>2</sub> 251 <sub>2</sub>	06"	Potatoes, bu.	7,330	3,62
Posts, fence (sale),	100	16		2,500 5,300	76
(use),	230 81	. 33	Squashes, lbs. Tomatoes, bn. Turnips, table bu.	25	11
,,,,,,,,,,,,,,,,,,,,,,,,,,,,,,,,,,,,,,,			Turnips, table bu.	56	14
Wooden Goods.		\$74	Property.		
Axe handles (sale),	48 25	12		11.1001	5000 <b>408</b>
Baskets (sale),	20	6:2	Cultivated: acres		\$280,697
Other Products.		£34	Hay (used for), acres Principal crops (used for), acres	2,4043 <sub>4</sub> 557	\$6,143 19,158
Soft soap (use), bbls.	71/2	34	Orchards, acres Other cultivated, acres	3212	1,115
				238,12	7,178
Cereals.		\$7,514	Uneultivated: Permanent pasture, acres	4,0351	72,691
Barley, bu.	65	40	Other unimproved, acres	524	5,800
Buckwheat, bu.	5 11,721	6,456	Unimprovable, aeres   Mines, quarries, pits, etc., . acres	37 74	55 300
pop bu. Dats, bu. Lye, bu.	1,673	14 816	Woodland:		
ltye, bu.	26712	183	Over 30 years' growth, . acres	46714	20,975
			Of 30 years or less, acres	2,768¾	67,282
Fruits, Berries, and Nuts.		\$3,437	Buildings.		\$252,767
Apples, bu. Blackberries, gts.	5,894 2,584	1,858 209	Dwelling-houses	193	155,420
Blueberries, gts.	1.061	78	Barns,	178	76,685
Butternuts, bu. Therries, bu.	5	3	Cider mills,	3	2,865 650
Thestuuts, bu.	10 t <sub>2</sub>	27 5	Granaries,	20 32	1,020 1,910
ranberries, bbls.	823	33 '	Iren-nouses, Lee-houses, Outbuildings,	24 26	1,295 1,992
Therries	12 52	7.4	eneds,	62	5,350
Pears, bu.	10,700	434 100	Shops,	38 5	2,035 3,025
lums, bu.	4	12	Other buildings,	-	520
Raspherries, qts. hellbarks, bu.	550 16	52 21			
trawberries, qts. 'himbleberries, qts.	5,734 150	492   15			\$24,720
infinite deliver, i i i qui	100	1.7	Carts, wagons, harnesses, etc., Cultivators,	99	15,204 422
Hay, Straw, and Fodder.		\$39,615	Feed cutters,	9 158	100 858
lay, clover tons	110	1,578	Hay cutters,	39	133 238
English tons	1,701 2753/	28,924 2,820	Horse hoes	4	28
meadow tons	201	309	Horse powers,	5 73	405 1,191
millet tons not classified, tons traw, tons	78 20	785 278	Implements,	- 6	1,579
'odder, barley tons	51 <sub>4</sub> 2991 <sub>6</sub>	1,767	Manure spreaders,	92	350 2,498
oat tens	1994	2,880	l'lows,	343 4	1,507 26
rye tons Turnips (for stock), bu.	10 <sup>1</sup> . <sub>4</sub> 452	110	Other machines,	-	121
Meats and Game.		\$9,489	Domestic Animals, etc.		\$56,273
Beef,	18,692	1,334	Bulls,	22 81	697 741
Pork, lbs lbs	67,747 875	3,957 28	Colts,	. 14 52	810 386
eal, lbs.	58,061	4,170	Ducks,	24	11
77 407.7		d 5 535	Hens and chickens,	97 5,233	1,709 2,576
Vegetables.  Beans, bu.	292	\$5,515   520	Hogs,	285 242	3,864 $21,345$
	2712	55	Milch cows,	638	21,191

COUNTY OF MIDDLESEX. TOWN OF PEPPERELL - Concluded.

PRODUCTS AND PROPERTY.	Quantity	Value	PRODUCTS AND PROPERTY.	Quantity	Value
Immestic Animals, etc Con.			Aggregates.		
Oxen,	20 121	\$1,440 743	Products.		\$132,118
Sheep other than merino or Saxony,	137	545 120	Animal products, Dairy products, Food products,		
Furkeys,	46	47 58	Hothouse and hothed products, Liquors and beverages,		2,14- 49 829
Fruit Trees and Vines.		\$19,476	Poultry products,   Wood products,		4,806 6,54;
Apple,	9,813 22	14,273 25	Wooden goods, Other products,		7- 3-
Therry,	65 159	80 267	Cereals, Fruits, berries, and nuts, Hay, straw, and fodder,		
'rab apple,	35 2 2	133 9	Meats and game, Vegetables,		
Initerry,	925 1,448	667 1,763	Property.		\$633,90
'lum,	190 132	106 109	Land,		280,69 252,76
hellbark	71 25	171 55	Machines, implements, etc., Domestic animals, etc.,	: :	24,7:
trape vines,	2,620	1.816	Fruit trees and vines,		19,47

## COUNTY OF MIDDLESEX. TOWN OF READING.

Products.			Poultry Products - Con.		
Animal Products.		\$5,249	Manure, hen and bird . bu.	483	\$154
Calf skins,	55	68	Poultry, dressed : chickens, lbs.	4,369	824
Candles (use), lbs.	115	22 1	Poultry dressed turkeys, . lbs.	34	6
Hides,	2	7	Poultry, dressed : other than		
Honey, Ibs.	90	26	chickens, geese, and tur- keys,	622	179
Manure, cords	8811/2	5,115	Ac, 8,	622	179
Pelts,	10	11			
Dairy Products.		\$27,816	Wood Products.		\$7,148
Butter sale), Ibs.	2,547	851	Ashes (use), bu.	60	11
use), lbs.	6,032	1.582	Fence rails (sale),	100	10
Cream, gals.	30	30	(use),	25	2
Milk, gals.	143,866	25,353	Firewood (sale), cords (use), cords	1,386 3021/	3,992 1.151
			Lumber (sale), M ft.	110	1.022
Food Products.		\$600	Posts, fence (sale),	7,950	940
	1,537	289	(use),	120	20
Cannel fruit (use), lbs. Pickles sale), bbis.	1,001	289		1	
use), bbls.	1 1 2	7	011 70 1 1		
Vinezar sale), gals.	1,410	247	Other Products.		\$54
use), gals.	250	53	Seeds, garden, field, and		
	ļ		flower lbs.	100	50
Greenhouse Products.		\$1,143	Soft soap (use), bbls.	14	4
Flowers, leaves, and vines, cut.	-	568	Cereals.		
Planes, flowering and other .	-	575			\$914
			Buckwheat, bu.	2	1
Hothouse and Hothed Products.		\$247	Corn, Indian bu.	1,212	752
Cabbage plants,	11,000	35	Rye, bu.	66 88	77 84
Celery plants,	400	11	nye, bu.	85	84
Tomato plants,	17,600	201		1	
			Fruits, Berries, and Nuts.		\$4,230
Liquors and Beverages.	1	\$601	11	1	- /
Cider sale) gals.	2,580	256	Apples bu. Barberries bu.	4,580	1,342
use), gats.	2,887	297	Barberries, bu. Blackberries, qts.	12	11 16
Wine sale), gals.	43	26	Blueberries,	1,190	118
use), gals.	7	22	Butternuts, bu.	1,130	110 S
,,			Cherries, bu.	4	4
Nursery Products.		\$7,099	Chestnuts, bu.	2	8
611 1	1		Citron, lbs.	180	2
Shrubs,	4,000 4,000	1,000 2,000	Crab-apples, bu.	9	
ornamental	20,048	3,639	Cranberries, bbls.	423	1,708
Vines,	3,200	460	Currants, qts. Grapes, bu. /	182 168	21 183
,	1 0,200	1.50	Ibs. \	1.507	78
Poultry Products.		\$7,729	Huckleberries, qts.	120	14
			Pears,	501	443
Eggs, doz. fancy doz.	26,275 163	6,456 110	Plums, bu. Quinces, bu.	1 11/2	3
fancy doz.					

County of Middlesex. Town of Reading — Concluded.  $\dot{\phantom{a}}$ 

PRODUCTS AND PROPERTY.	Quantity	Value	PRODUCTS AND PROPERTY.	Quantity	Value
Fruits, Berries, and Nuts - Cor			Buildings - Con.		
Raspberries, qts.	286	\$50	Hen-houses,	41	\$1,520
Shellbarks, bn.	7 460	18	Ice-houses,	3	350
Strawberries, qts. Phimbleberries, qts.	1,463 127	178 15	Outbuildings,	23 44	$\frac{1,297}{2,155}$
Immoleoerries, qus.	1-1	10	Shops,	21	1,260
Hay, Straw, and Fodder.		\$17,902	Stables,	4	3,775 870
Hay, clover tons	13	251	Other oundings,	_	310
English tons	633	11,408	Machines, Implements, etc.	1	\$11,292
meadow tons	283	$2,579 \\ 144$	Carts, wagons, harnesses, etc.,	i	8,159
millet tons not classified tons	67	\$87	Cultivators,	60	257
Straw, tons	7	131	Feed cutters,	4	26
Fodder, barley tons	7 234 ½	49 1,193	Harrows,	69 32	306 108
corn tons	11/2	1,133	Hay tedders,	7	250
oattons	5634	593	Horse hoes,	4	20
rye tons	24 765	172 203	Horse rakes,	11	226 759
Beets (for stock), bu. Furnips (for stock), bu.	1,073	274	Mowing machines,	23	658
turmps (for stock);	2,010	-,.	Plows,	116	438
Meats and Game.	1	\$3,919	Seed sowers,	13	75 10
Beef, lbs.	25,315	1,681	Other machines,	-	10
dutton, lbs.	70	4	Domestic Animals, etc.		\$28,615
Pork, lbs.	22,400	1,413		1	
Teal, lbs.	8,062	S21	Bees (swarms of),	18	S0 64
I to and a Lieu		\$8,690	Calves,	28	265
Vegetables.			Dogs,	37	387
Asparagus, b'nch Beans, bu.	's 245 108	23 215	Ducks	15 39	979
Beans, bu. string and shell . bu.	253	215	Hens and chickens.	5,378	3,42
Beets, table bu.	233	111	Hogs,	930	1,36
Cabbage, head	29,381	1,275	Horses,	102	9,213
Carrots, bu. Celery, b'nch	's 3,615	3S2 201	Mileh cows,	341 25	12,269 143
Corn, green bu.	820	543	Other animals,		. 419
Cucumbers, bu.	16	16		1	
Dandelions, bu.	12,700	32 21	Fruit Trees and Vines.	1.	\$10,501
Lettuce, liead	3,700	112	Apple,	3,995	7,103
Onions, bu.	203	165	Butternut,	3	17
Parsley, bu.	10	61	Cherry,	40 6	67
Parsnips, bu. Pease, green bu.	394	469	Crab-apple,	26	28
Potatoes, bu.	5,524	3,282	Hickory,	5	10
Pumpkins, lbs.	19,600	83	Mulberry,	1 83	2:
Radishes, b'uch Rhubarb, lbs.	1,200 1,625	15 25	Peach,	945	1,92
Squashes, lbs.	29,360	270	Pear,	22	30
Tomatoes, bu.	1,440	693	Quince,	73	49
Turnips, table bu.	551	199 290	Shellbark,	17	13
Not classified,	_	200	Grape vines,	1,499	1,200
Description					
Property.	1 7001/	2010 000	A		
Land. acres		\$313,229	Aggregates.		
Hay (used for), acres		84,920 26,550	Products.		\$93,343
Principal crops (used for), acres Market gardens, acres		2,630	Animal products,		5,249
Nurseries, acres		1,800	Dairy products,		27,81
Orchards, acres	52	8,905	Food products,	· · ·	1,143
Other cultivated, acres	11414	10,685	Greenhouse products, Hothouse and hothed products,	• • •	24
Uncultivated:			Liquors and beverages,		60
Permanent pasture, acres		43,105	Nursery products,		7,09 7,72
Other unimproved, acres	60678	54,325 2,490	Poultry products,		7,14
Unimprovable, acres	7432	2,400	Other products,		5
Woodland:		1	Carante		91
Over 30 years' growth, . acres			Fruits, berries, and nuts, Hay, straw, and fodder,		4,23 17,90
Of 20 years or less, acres From seeds or transplanted	1,94812	56,009	Meats and game,		3,91
seedlings, acres	3	400	Vegetables,		8,69
Buildings.		\$213,244	Property.		\$576,88
	117	150,572	Land,		313,22
Dwelling-houses,	117	47,350	Buildings,		213,24
Carriage-houses,	24	2,225	Machines, implements, etc., .		11,29 28,61
	5	195	Domestic animals, etc.,	· · ·	
Granaries,	9	1,675	Fruit trees and vines,		10,50

COUNTY OF MIDDLESEX. TOWN OF SHERBORN.

PRODUCTS AND PROPERTY.						
	Quantity	Value	PRODUCTS AND PROPERT	Y.	Quantity	Value
Products.			Hay, Straw, and Fodder-	-Con.		
Animal Products.		\$18,835		tons	7191,	\$6,671
	100	100		tons	150	1,437
Calf skins,	330	67	not classified,	tons	32	568
Honey, lbs. Manure, cords	3,070	18,133		tons tons	11 <sup>2</sup> ,	946 1: 2
Wool: other than merino			corn		351	1,941
or Saxony, lbs.	215	535	dry	tons	351 2	10
Dairy Products.		\$34,090		tons	1261	1,551
	6,905	1,858	Roots (for stock)	tons bu.	16 692	200 168
Butter (sale), lbs. (use), lbs.	7.914	2,057	Turnips (for stock),		1,212	362
Cream, gals.	299	213	-			
Milk, gals.	249,292	29,932	Meats and Game.		5,910	\$5,637
Food Products.		\$1,795		lbs.	5,910	381
				lbs.	46,412 100	3,274 6
Canned fruit (use), lbs.	75 100	19 50		lbs.	19,270	1,976
Pickles (sale) bbls.	5	1,682			10,	-,
Vinegar (sale , gals.	14,145	1,682	Vegetables.			\$11,115
(use), gals.	40	4	Asparagus	b'nch's	950	98
Hothouse and Hothed Products.		\$18	Beans,	bu.	187	358
	1		string and sheli .	bu.	311	212 23
Tomato plants,	500	18		bu. heads	9,111	427
Liquors and Beverages.		\$995	Carrots,	bu.	236	177
Cider (sale), gals.	7,350		Colors	h'nch's	200	24
	1,943	199	Corn, greet	bu.	1,385 16	543
Wine (use), gals gals.	50	50 ,	Lettuce	beads	40	4
		A= 01=	Corn, greek Cucumbers, Lettuce, Onions,	bu.	92	94
Poultry Products.		w . ,	Parsnips, Pease, green Peppers,	bu.	. 7	5
Eggs, doz. fancy doz. Manure, hen and bird . bu.	26,908	6,435	Pease, green	bu.	340 16	267 15
Manure hen and hird bu.	931	50 268	Potatoes.	bu.	8,252	5,350
Poultry, dressed : chickens, lbs.	6,475	942	Pumpkins,	lbs.	4,550	24
Poultry, dressed : geese, . lbs.	110	22	Rhubarb,	lbs.	1,235	35
HT 7 D740		30.005	Potatoes, Pumpkins, Rhubarb, Squashes, Tomatoes,	lbs.	112,200 5,254	\$14 1,509
Wood Products.		\$6,250	Turnips, table	bu.	625	239
Firewood (sale), cords (use), cords	777	8,395 894			-	466
use corus	267	5.14				
Lumber (sale) M ft.	961/	1 104				ł
Lumber (sale), M ft. Posts, fence (sale),	96½ 500	1.1554				
Posts, fence (sale,,	961/2 500 850	1,134 50 832	Bronorty			
Railroad sleepers,	500 850	1,134 50 832	Property.	acres	10,130	\$882,747
Posts, fence (sale,,	500 850	1,134 50 832 \$500	Property.  Land.  Cultivated:		10,100	\$382,747
Lumber (sale)	500 850	1,134 50 832	Property.  Land.  Cultivated: Hay used for,	acres	2,100:	128,285
Posts, renow (sale.),	500 850 	\$500 \$500 \$500	Property.  Land.  Cultivated: Hay used for', Principal crops used for),	acres acres	2,199: 400	128,285 25,080
Posts, tence (sale.). Railroad sleepers, Other Products. Soft soap (use), bbls. Cereals.	500 850 	\$500 \$500 \$500 \$4,990	Property.  Land.  Cultivated: Hay used for, Principal crops used for), Marke gardens.	acres acres	2,199: 400 11:5	128,285 85,880 1,120
Posts, tence (sale.), Railroad sleepers, Other Products. Soft soap (use), bbls.  Cereals. Earley, bu.	500 850 	\$500 \$500 \$00 \$4,990	Property.  Land.  Cultivated: Hay used for', Principal crops used for), Market gardens, Orchards.	acres acres acres	2,199: 419 11-5 821	128,285 85,880 1,120 19,417
Posts, tence (sale.), Railroad sleepers, Other Products. Soft soap (use), bbls.  Cereals. Earley, bu.	500 850 	\$500 \$500 \$500 \$4,000 \$25 15	Property.  Land.  Cultivated: Hay used for', Principal crops used for), Market gardens, Orchards. Other cultivated,	acres acres acres	2,199: 400 11:5	128,285 85,880 1,120 19,417
Posts, tence (sale.), Railroad sleepers, Other Products.  Soft soap (use), bbls.  Cereals.  Barley, bu. Buckwheat, bu. Corn, Indiau bu. pop bu.	500 850 	\$500 \$500 \$00 \$4,990	Property.  Land.  Cultivated: Hay used for', Principal crops used for), Market gardens, Orchards. Other cultivated,  Uncultivated:	acres acres acres acres acres	2,190: 400 11:5 321 559:4	128,285 85,080 1,120 19,417 50,317
Posts, tenos (sale.), Railroad sleepers, Other Products.  Soft soap (use), bbls.  Cereals.  Barley, bu. Buckwheat, bu. Corn, Indiau bu. pop bu. Oats, bu.	500 850 	\$500 \$500 \$500 \$4,900 \$28 \$15 \$4,121 \$195	Property.  Land.  Cultivated: Hay used for), Principal crops used for), Market gardens, Orchards. Other cultivated, Uncultivated: Permanent pasture,	acres acres acres acres acres	2,190: 400 111:5 821 559:4	128,285 25,880 1,120 19,417 50,517
Posts, tence (sale.), Railroad sleepers, Other Products.  Soft soap (use), bbls.  Cereals.  Barley, bu. Buckwheat, bu. Corn. Indiau bu. pop bu. Oats, bu. Ryee, bu.	500 850 	\$32 \$500 \$500 \$4,000 \$25 \$4,121 \$190 \$292	Property.  Land.  Cultivated: Hay used for', Principal crops used for), Marker gardens, Orchards. Other cultivated,  Unentityated: Permanent pasture, Other unimproved. Unimprovable.	acres acres acres acres acres acres acres	2,100: 4:0 11:5 321 559:4 2,899: 432: 41	128,285 85,080 1,120 19,417 50,917 78,999 10,1 5
Posts, renor (sale.), Railroad sleepers, Other Products.  Soft soap (use), bbls.  Cereals.  Barley, bu. Buckwheat, bu. Corn, Indiau bu. pop bu. Oats, bu.	500 850 	\$500 \$500 \$500 \$4,900 \$28 \$15 \$4,121 \$195	Property.  Land.  Cultivated: Hay used for', Principal crops used for), Market gardens, Orchards. Other cultivated,  Uncultivated:	acres acres acres acres acres acres acres	2,190: 4:0 11:5 821 559:4 2,333!	128,285 85,880 1,120 19,417 50,617 1 78,899 10,1-5
Posts, renor (sale.), Railroad sleepers, Other Products.  Soft soap (use), bbls.  Cereals.  Barley, bu. Buckwheat, bu. Corn. Indiau bu. pop bu. Oats, bu. Rye, bu. Wheat, bu.	500 850 	\$1,134 \$32 \$500 500 \$4,000 228 15 4,121 193 292 5	Property.  Land.  Cultivated: Hay used for'. Principal crops used for), Market gardens, Orchards. Other cultivated,  Uncultivated: Permanent pasture, Other unimproved, Unimprovable. Mines, quarries, pits, etc.,	acres acres acres acres acres acres acres	2,100: 4:0 11:5 321 559:4 2,899: 432: 41	128,285 85,080 1,120 19,417 50,917 78,999 10,1 5
Posts, tenor (sale.), Railroad sleepers, Other Products.  Soft soap (use), bbls.  Cereals.  Barley, bu. Buckwheat, bu. Corn. Indiau bu. pop bu. Oats, bu. Rye, bu. Wheat, bu. Fruits. Eerries, and Nuts.	500 850 	\$1,134 \$60 \$32 \$500 \$4,900 \$228 15 4,121 195 292 5	Property.  Land.  Cultivated: Hay used for', Principal crops used for), Marke, gardens, Orchards, Other cultivated,  Uncultivated, Permanent pasture, Other unimproved, Unimprovable. Mines, quarries, pits, etc., Woodland:	acres acres acres acres acres acres acres acres acres	2,190: 40.0 11:5 821: 559:4 2,888: 422: 41: 13	128,285 85,080 1,120 19,417 50,917 78,999 10,1 5
Posts, tenor (sale.), Railroad sleepers, Other Products.  Soft soap (use), bbls.  Cereals.  Barley, bu. Buckwheat, bu. Corn. Indiau bu. pop bu. Oats, bu. Rye, bu. Wheat, bu.  Fruits. Berries, and Nuts. Apples, bu. Blackberries, ats.	500 850 	\$1,154 \$32 \$500 500 \$4,000 228 4,121 195 199 292 5	Property.  Land.  Cultivated: Hay used for', Principal crops used for), Market gardens, Orchards. Other cultivated,  Uncultivated: Permanent pasture, Other unimprovable. Unimprovable. Mines, quarries, pits, etc.,  Woodland: Over 30 years' growth,	acres acres acres acres acres acres acres acres acres	2,190 4:0 11:5 321 559; 4 2,888) 432; 41 13	128,285 85,080 1,120 19,417 50,517 75,099 10,175 476 476
Posts, tence (sale.) Railroad sleepers, Other Products.  Soft soap (use). bbls.  Cereals.  Barley, bu. Buckwheat, bu. Corn. Indiau bu. pop bu. Oats, bu. Rye, bu. Wheat, bu.  Fruits. Berries, and Nuts.  Apples, bu. Blackberries, qts. Blueberries, qts.	500 850 	\$1,134 \$32 \$500 500 \$4,000 228 15 4,121 193 292 5 \$17,156 8,526 186 8,526	Property.  Land.  Cultivated: Hay used for', Principal crops used for), Marke, gardens, Orchards, Other cultivated,  Uncultivated, Permanent pasture, Other unimproved, Unimprovable, Mines, quarries, pits, etc., Woodland: Over 30 years growth, Of 50 years or less,	acres acres acres acres acres acres acres acres acres acres acres	2,190: 4:0. 11:5 321: 559:4 2,889: 4:20: 41:13 245: 2,569	128.285 25,080 1,120 19.417 50,317 70,009 10.1 5 477 475 11,009 68,846
Posts, tenos (sale.) Railroad sleepers, Other Products.  Soft soap (use), bbls.  Cereals.  Barley, bu. Buckwheat, bu. Corn. Indiau bu. pop bu. Oats, bu. Rye, bu. Wheat, bu.  Fruits, Berries, and Nuts.  Apples, qts. Blueberries, qts. Blueberries, qts. Blueberries, qts. Butternuts bu.	500 850 	\$1,154 \$82 \$500 \$00 \$4,000 \$228 15 4,121 105 105 292 5 \$17,156 \$17,156 \$17,156	Property.  Land.  Cultivated: Hay used for', Principal crops used for), Market gardens, Orchards. Other cultivated,  Uncultivated: Permanent pasture, Other unimproved. Unimprovable. Mines, quarries, pits, etc., Woodland: Over 39 years' growth, Of 50 years or less,  Euildings.	acres acres acres acres acres acres acres acres acres acres acres	2,100: 400 11:5 821 559:4 2,899:4 482:4 41 13 245 2,500	125,255 85,850 1,120 19,417 50,317 70,393 10,1.5 475 475 11,003 65,546
Posts, tenos (sale.) Railroad sleepers, Other Products.  Soft soap (use), bbls.  Cereals.  Barley, bu. Buckwheat, bu. Corn. Indiau bu. pop bu. Oats, bu. Rye, bu. Wheat, bu.  Fruits, Berries, and Nuts.  Apples, qts. Blueberries, qts. Blueberries, qts. Blueberries, qts. Butternuts bu.	500 850 	\$1,134 \$32 \$500 500 \$4,000 22\$ 15 4,121 193 193 292 5 \$17,156 8,026 1°6 8,026 1°6 14 44	Property.  Land.  Cultivated: Hay used for', Principal crops used for), Marker gardens, Orchards. Other cultivated,  Uncultivated: Permanent pasture, Other unimproved. Unimprovable, Mines, quarries, pits, etc.,  Woodland: Over 39 years or less,  Buildings. Dwelling-houses,	acres acres	2,199: 40.9 11: 821 559: 441 13 215 2,560 108	125,255 35,850 1,120 19,417 50,317 170,309 110,1-5 475 475 11,003 68,846 \$259,009 171,510
Posts, tenos (sale.) Railroad sleepers, Other Products.  Soft soap (use), bbls.  Cereals.  Barley, bu. Buckwheat, bu. Corn. Indiau bu. pop bu. Oats, bu. Rye, bu. Wheat, bu.  Fruits, Berries, and Nuts.  Apples, qts. Blueberries, qts. Blueberries, qts. Blueberries, qts. Butternuts bu.	500 850 150 	\$1,154 \$32 \$500 \$4,000 \$4,000 \$228 \$15 \$11,156 \$17,156 \$17,156 \$17,156 \$17,156 \$17,156 \$17,156	Property.  Land.  Cultivated: Hay used for', Principal crops used for), Marke, gardens, Orchards, Other cultivated,  Uncultivated, Permanent pasture, Other unimproved, Unimprovable, Mines, quarries, pits, etc., Woodland: Over 30 years' growth, Of 50 years or less,  Entitlings. Dwelling-houses, Barns,	acres acres acres acres acres acres acres acres acres acres acres	2,1995 4,0 11 -> 321 5395,4 2,5881 4,927 4,13 2,500 108	125,255 25,850 1,120 19,417 50,317 78,309 13,1,5 475 475 475 11,933 65,845 \$250,010 171,930 94,015
Posts, tenes (sale.) Railroad sleepers, Other Products.  Soft soap (use). bbls.  Cereals.  Barley, bu. Buckwheat, bu. Corn. Indiau bu. pop bu. Oats, bu. Rye, bu. Wheat, bu.  Fruits. Berries, and Nuts.  Apples, bu. Blackberries, qts. Butternuts, bu. Crabapples, gts.	500 850 	\$1,134 \$82 \$500 \$4,000 \$4,000 \$28 15 4,121 193 292 25 \$17,156 8,026 186 8,026 186 44 42 4,005 85	Property.  Land.  Cultivated: Hay used for', Principal crops used for), Marker gardens, Orchards, Other cultivated,  Uncultivated: Permanent pasture, Other unimproved. Unimprovable, Mines, quarries, pits, etc.,  Woodland: Over 30 years or less,  Buildings. Dwelling-houses, Barns, Carriage-houses,	acres acres	2,199: 40.9 11: 821 559: 441 13 215 2,560 108	125,255 25,250 1,120 19,417 50,317 17,530 11,1,53 47,54 47,54 11,003 65,846 \$250,019 171,530 94,015
Posts, tence (sale.) Rathroad sleepers, Other Products.  Soft soap (use), bbls.  Cereals.  Barley, bu. Buckwheat, bu. Corn. Indiau bu. pop bu. Oats, bu. Rye, bu. Wheat, bu. Fruits. Berries, and Nuts. Apples, qts. Blueberries, qts. Blueberries, qts. Blueberries, gts. Blueberries, bu. Cherries, bu. Crabapples, bu. Crabapples, bu. Crabapples, bu. Crabapples, bu. Crabapples, bu. Crabapples, bu. Crabapples, bu. Crabapples, gts. Gooseberries, qts.	500 850 	\$1,134 \$32 \$500 500 \$4,000 228 15 4,121 193 292 5 8,17,156 8,556 14 4 4 4 4,265 8,56 12 4,865 12 4,565 12 4,565 12 4,565 12 4,565 12 4,565 12 4,565 12 4,565 12 4,665 12 4 4 4 4 4 4 4 4 4 4 4 4 4 4 4 4 4 4	Property.  Land.  Cultivated: Hay used for', Principal crops used for), Marke, gardens, Orchards, Other cultivated,  Uncultivated, Permanent pasture, Other unimproved, Unimprovable, Mines, quarries, pits, etc., Woodland: Over 30 years' growth, Of 50 years or less,  Entitlings. Dwelling-houses, Barns,	acres acres	2,190: 40.9 11: 821: 336: 41: 13: 2,550: 41: 13: 245: 2,500 40: 61: 11:	128,285 25,980 1,120 19,417 30,317 70,309 10,1,5 475 475 11,033 68,816 8280,019 171,350 194,015 1,275 1,275 1,275
Posts, tense (sale.) Railroad sieepers, Other Products.  Soft soap (use). bbls.  Cereals.  Barley, bu. Buck wheat, bu. Corn. Indian bu. pop bu. Oats, bu. Rye, bu. Wheat, bu.  Fruits. Berries, and Nuts.  Apples, bu. Blackberries, qts. Butternuts, bu. Crabapples, bu. Crabapples, bu. Crabapples, bu. Crabapples, bu. Crabapples, bu. Crabapples, bu. Crabapples, currants, qts. Gooseberries, qts. Gooseberries, qts. Grapes, bu. (frapes, bu.)	500 850 850 150 	\$1,134 \$32 \$500 500 \$4,000 228 15 4,121 193 193 292 5 \$17,156 8,020 146 4,063 14 4,063 14 4,063 18 8,52 18 18 18 18 18 18 18 18 18 18 18 18 18	Property.  Land.  Cultivated: Hay used for), Principal crops used for), Market gardens, Orchards, Other cultivated,  Uncultivated: Permanent pasture, Other unimproved. Unimprovable, Mines quarries, pits, etc.,  Woodland: Over 39 years' growth, Of 59 years or less,  Euildings. Dwelling-houses, Barns, Carriage-houses, Cider mills, Granaries, Ice-houses,	acres acres	2,190: 4:0 117: 321: 559:4 2,588: 482: 41 13 2,560: 1188 155 40 6 11 16	125,255 25,850 1,120 19,417 30,317 70,309 16,1,5 476 476 11,003 65,546 177,350 94,015 1,013 1,01
Posts, tense (sale.) Railroad sleepers, Other Products.  Soft soap (use), bbls.  Cereals.  Barley, bu. Buckwheat, bu. Corn. Indiau bu. pop bu. Oats, bu. Rye, bu. Wheat, bu.  Fruits. Berries, and Nuts.  Apples, dts. Blackberries, qts. Blueberries, qts. Blueberries, bu. Crab-apples, bu.	500 850 	\$1,134 \$32 \$500 500 \$4,000 228 15 4,121 195 195 \$17,156 8,526 14 4 4 4,265 8,526 2 2 4,865 8,526 14 4,565 8,566	Property.  Land.  Cultivated: Hay used for', Principal crops used for), Marke, gardens, Orchards, Other cultivated,  Uncultivated, Permanent pasture, Other unimproved, Unimprovable, Mines, quarries, pits, etc., Woodland: Over 30 years' growth, Of 50 years or less,  Emildings.  Dwelling-houses, Barns, Carriage-houses, Cider mills, Granaries, Ice-houses, Outbuildings,	acres acres	2,190: 400 410 531 531 530 41 13 2,559 41 13 245 2,560 66 61 11 67	128.285 25,950 1.120 19.417 20,317 10.15 476 476 476 11.003 65,816 92.000 171,250 1,275 1,275 1,410 1,945 1,945 1,945 1,945 1,945 1,945 1,945
Posts, tense (sale.) Railroad sleepers,  Other Products.  Soft soap (use). bbls.  Cereals.  Barley, bu. Buckwheat, bu. Corn. Indiau bu. pop bu. Oats, bu. Wheat, bu.  Fruits. Berries, and Nuts.  Apples, bu. Blackberries, qts. Blueberries, qts. Butternuts, bu. Crabapples, bu. Pluckleberries, qts.	500 850 850 	\$1,134 \$82 \$500 500 \$4,000 228 15 4,121 193 292 5 \$17,156 8,526 186 8,526 186 186 186 186 186 186 186 18	Property.  Land.  Cultivated: Hay used for', Principal crops used for), Marker gardens, Orchards. Other cultivated,  Uncultivated: Permanent pasture, Other unimproved. Unimprovable, Mines, quarries, pits, etc.,  Woodland: Over 30 years or less,  Buildings. Dwelling-houses, Barns, Carriage-houses, Carriage-houses, Cider mills, Granaries, Ice-houses, Outbuildings, Sheds,	acres acres	2,190: 4:0 117: 321: 559:4 2,588: 482: 41 13 2,560: 1188 155 40 6 11 16	128.285 25,850 1,120 19,417 20,317 10,135 475 475 475 11,003 65,816 2,255,007 177,510 194,015 1,255 410 94,015 1,205 1,205 1,205
Posts, tence (sale.) Railroad sleepers, Other Products.  Soft soap (use), bbls.  Cereals.  Barley, bu. Buckwheat, bu. Corn. Indiau bu. pop bu. Oats, bu. Rye, bu. Wheat, bu. Fruits. Berries, and Nuts. Apples, bu. Blackberries, qts. Blueberries, qts. Blueberries, bu. Cherries, bu. Crabapples, bu. Crabapples, bu. Crabapples, bu. Crabapples, bu. Crabapples, bu. Crabapples, bu. Crabapples, bu. Crabapples, bu. Crabapples, bu. Crabapples, bu. Crabapples, bu. Crabapples, dis. Gooseberries, qts. Grapes, bu. Huckleberries, qts. Pears, bu. Plums, bu.	500 850 850 	\$1,134 \$32 \$500 500 \$4,000 228 15 4,121 193 292 5 817,156 8,33 144 4,303 2,4,303 2,4,303 1,4,4,4,4,4,4,4,4,4,4,4,4,4,4,4,4,4,4,4	Property.  Land.  Cultivated: Hay used for', Principal crops used for), Marke, gardens, Orchards, Other cultivated,  Uncultivated: Permanent pasture, Other unimproved. Unimprovable, Mines, quarries, pits, etc.,  Woodland: Over 20 years growth, Of 50 years or less,  Emildings. Dwelling-houses, Barns, Carriage-houses, Cider mills, Granaries, Ice-houses, Outbuildings, Shels, Shops, Storehouses,	acres acres	2,190: 409 117 321 339: 412 2,559: 41 13 215 2,500 108 155 40 6 101 10 10 10 10 10 10 10 10 10 10 10 10	128,285 25,980 1,120 19,417 20,317 75,309 10,1 5 476 476 11,930 28,940 171,930 171,930 24,015 1,475 2,175 2,
Posts, tenes (sale.) Railroad sleepers,  Other Products.  Soft soap (use). bbls.  Cereals.  Barley, bu. Buckwheat, bu. Corn. Indiau bu. pop bu. Oats, bu. Rye, bu. Wheat, bu.  Fruits. Berries, and Nuts.  Apples, bu. Blackberries, qts. Blueberries, qts. Butternuts, bu. Crab-apples, bu. Crab-apples, bu. Crab-apples, bu. Grapes, bu. Grapes, bu. Huckleberries, qts. Buckerries, dts. Butternuts, bu. Crab-apples, bu. Das-bu. Duckleberries, dts. Crapes, bu. Plums, bu. Quinces, bu.	500 850 850 	\$1,134 \$82 \$500 \$4,000 \$4,000 \$22\$ \$15 \$4,121 \$100 \$17,156 \$6,020 \$17,156 \$6,020 \$14 \$4,000 \$14 \$12 \$4,000 \$1,000	Property.  Land.  Cultivated: Hay used for', Principal crops used for), Marke, gardens, Orchards, Other cultivated,  Uncultivated: Permanent pasture, Other unimproved, Unimprovable, Mines, quarries, pits, etc., Woodland: Over 39 years' growth, Of 50 years or less, Euildings. Dwelling-houses, Barns, Carriage-houses, Cider mills, Granaries, Lee-houses, Outbuildings, Sheds, Shols, Slops,	acres acres	2,199: 4.9 11- 321 559: 4-2: 4-2: 4-2: 13 245 2,860 108 155 40 6 107 107 10	128,285 25,980 1,120 19,417 30,317 70,309 10,1,5 470 470 11,000 68,816 8280,010 171,030 94,015 1,115 1
Posts, tense (sale.) Railroad sleepers, Other Products.  Soft soap (use), bbls.  Cereals.  Barley, bu. Buckwheat, bu. Corn. Indiau bu. pop bu. Oats, bu. Rye, bu. Wheat, bu.  Fruits. Berries, and Nuts.  Apples, gts. Blueberries, gts. Blueberries, gts. Blueberries, bu. Cranbapples, bu. Cranbapples, bu. Cranbapples, bu. Cranbapples, bu. Cranbapples, bu. Cranbapples, bu. Cranbapples, bu. Cranbapples, bu. Cranbapples, bu. Cranbapples, bu. Cranbapples, bu. Cranbapples, bu. Cranbapples, bu. Cranbapples, bu. Cranbapples, bu. Cranbapples, bu. Cranbapples, bu. Cranbapples, gts. Grapes, bu. Bluckleberries, gts. Grapes, bu. Plums, bu. Plums, bu. Raspberries, gts.	500 850 850 150 	\$1,134 \$32 \$500 500 \$4,000 228 15 4,121 193 292 5 8,26 1,56 8,26 1,44 4 4 12 4,005 1,26 8,26 1,15 8,26 1,15 8,26 1,15 1,15 1,15 1,15 1,15 1,15 1,15 1,1	Property.  Land.  Cultivated: Hay used for', Principal crops used for), Marke, gardens, Orchards Other cultivated,  Uncultivated: Permanent pasture, Other unimproved, Unimprovable, Mines, quarries, pits, etc., Woodland: Over 30 years' growth, Of 50 years or less,  Entitleing. Dwelling-houses, Barns, Carriage-houses, Cider mills, Granaries, Ice-houses, Outhouldings, Sheds, Slops, Storehouses, Other buildings,	acres acres acres acres acres acres acres acres acres acres acres acres acres	2,190: 400 411 821 2,559: 41 13 245 2,559 40 6 10 10 10 10 3 10 3 10 10 10 10 10 10 10 10 10 10 10 10 10	128.285 25,980 1.120 19.417 20,317 70,309 10.1.5 470 475 11,000 68,816 8289,000 171,300 94,015 2,115 410 94,015 1,500 1,500
Posts, tense (sale.) Railroad sleepers, Other Products.  Soft soap (use), buls.  Cereals.  Barley, bu. Buckwheat, bu. Corn. Indiau bu. pop bu. Oats, bu. Rye, bu. Wheat, bu.  Fruits. Berries, and Nuts.  Apples, gts. Blueberries, gts. Blueberries, gts. Blueberries, bu. Cranbapples, gts. Gooseberries, gts. Grapes, bu. Plums, bu. Quinces, gts. Shellbarks, bu. Strawberries, gts.	500 850 850 150 	\$1,134 \$32 \$500 500 \$4,000 228 15 4,121 193 292 5 \$17,156 \$,020 14 4 12 4,065 14 4 12 4,065 18 8,7 20 20 18 18 18 18 18 18 18 18 18 18	Property.  Land.  Cultivated: Hay used for', Principal crops used for), Marker gardens, Orchards, Other cultivated,  Uncultivated: Permanent pasture, Other unimproved. Unimprovable, Mines, quarries, pits, etc.,  Woodland: Over 30 years growth, Of 50 years or less,  Buildings. Dwelling-houses, Barns, Carriage-houses, Cider mills, Granaries, Ice-houses, Outbuildings, Sheds, Shops, Storehouses, Other buildings.	acres acres	2,190: 409 117 321 2,559: 41 13 2,559: 41 13 2,550 108 153 40 6 11 6 107 9 10 3 3	128,285 25,850 1,120 19,417 20,317 20,317 20,317 21,033 28,846 28,846 28,846 28,846 21,155 24,15 25,15 25,17,15
Posts, tense (sale.) Railroad sieepers, Other Products.  Soft soap (use). bbls.  Cereals.  Barley, bu. Buck wheat, bu. Corn. Indian bu. pop bu. Oats, bu. Rye, bu. Wheat, bu.  Fruits. Berries, and Nuts.  Apples, bu. Blackberries, qts. Butternuts, bu. Crab-apples, bu. Crab-apples, bu. Crab-apples, bu. Crab-apples, bu. Crab-apples, bu. Crab-apples, bu. Crab-apples, bu. Crab-apples, bu. Crab-apples, bu. Crab-apples, bu. Plums, qts. Gooseberries, qts. Butternuts, chs. Currants, qts. Grapes, bu. Plums, bu. Ruckleberries, qts. Pears, bu. Ruckleberries, qts. Pears, bu. Raspberries, bu. Raspberries, bu. Raspberries, qts. Raspberries, bu. Raspberries, qts. Raspberries, qts.	500 850 850 150 	\$1,134 \$32 \$500 500 \$4,000 228 15 4,121 193 292 5 8,26 1,56 8,26 1,44 4 4 12 4,005 1,26 8,26 1,15 8,26 1,15 8,26 1,15 1,15 1,15 1,15 1,15 1,15 1,15 1,1	Property.  Land.  Cultivated: Hay used for), Principal crops used for), Market gardens, Orchards, Other cultivated, Permanent pasture, Other unimproved. Unimprovable, Mines, quarries, pits, etc.,  Woodland: Over 39 years' growth, Of 59 years or less,  Euildings. Dwelling-houses, Barns, Carriage-houses, Cider mills, Granaries, Ice-houses, Outhaildings, Sheds, Shops, Storehouses, Other buildings.  Machines, Implements, Carts, wagons, harnesses,	acres acres	2,199: 4:0 117: 321: 559:4 2,588: 482: 41: 13 215: 2,500: 108: 155: 40: 107: 9: 100: 3:	125,255 25,850 1,120 19,417 20,317 170,309 18,1,5 477 11,003 65,546 171,350 94,015 1,2755 2,1,5 9,540 4,19 1,205 325 1,500 \$25,175 1,500
Posts, tenes (sale.) Railroad sleepers, Other Products.  Soft soap (use). bbls.  Cereals.  Barley, bu. Buckwheat, bu. Corn. Indiau bu. pop bu. Oats, bu. Rye, bu. Wheat, bu.  Fruits. Berries, and Nuts.  Apples, bu. Blackberries, qts. Blueberries, qts. Buttenuts, bu. Crabapples, bu. Crabapples, bu. Grabapples, bu. Crabapples, gts. Sooseberries, qts. Sooseberries, qts. Shafbarts, bu. Crabapperies, qts. Shafbarts, bu. Strawberries, qts.	500 850 850 	\$1,134 \$32 \$500 500 \$4,000 \$22\$ 15 4,121 193 292 5 5 \$17,156 8,520 14 4 4,063 18 2,063 18 19 2,063 18 19 2,063 18 19 2,063 18 19 2,063 18 19 19 2,063 18 19 19 19 19 19 19 19 19 19 19 19 19 19	Property.  Land.  Cultivated: Hay used for', Principal crops used for), Marke, gardens, Orchards, Other cultivated,  Uncultivated, Permanent pasture, Other unimproved, Unimprovable, Mines, quarries pits, etc.,  Woodland: Over 50 years' growth, Of 50 years or less,  Emildings.  Dwelling-houses, Carriage-houses, Cider mills, Granaries, Ice-houses, Outbuildings, Sheds, Shores, Other buildings, Storehouses, Other buildings, Machines, Implements, Carts, wagons, harnesses, Cultivators,	acres acres	2,190: 409 117 321 2,5539 41 13 2,5530 41 13 108 155 40 6 111 10 10 10 10 10 10 10 10 10 10 10 10	128.285 25,980 1.120 19.417 70.303 10.1.5 476 475 11.003 68,816 92,015 94,015 9
Posts, tenos (sale.) Railroad sleepers, Other Products.  Soft soap (use), bbls.  Cereals.  Barley, bu. Buckwheat, bu. Corn. Indiau bu. pop bu. Oats, bu. Rye, bu. Wheat, bu.  Fruits. Eerries, and Nuts.  Apples, bu. Blackberries, qts. Blueberries, gts. Blueberries, bu. Crabapples, gts. Gooseberries, qts. Grapes, bu. Plums, bu. Quinces, gts. Shelibarks, bu. Strawberries, qts.	500 850 850 	\$1,134 \$32 \$500 500 \$4,000 228 15 4,121 193 193 292 5 \$17,156 8,026 186 8,026 186 8,026 196 196 196 196 196 196 196 19	Property.  Land.  Cultivated: Hay used for), Principal crops used for), Market gardens, Orchards, Other cultivated, Permanent pasture, Other unimproved. Unimprovable, Mines, quarries, pits, etc.,  Woodland: Over 39 years' growth, Of 59 years or less,  Euildings. Dwelling-houses, Barns, Carriage-houses, Cider mills, Granaries, Ice-houses, Outhaildings, Sheds, Shops, Storehouses, Other buildings.  Machines, Implements, Carts, wagons, harnesses,	acres acres acres acres acres acres acres acres acres acres acres acres acres acres acres	2,199: 4:0 117: 321: 559:4 2,588: 482: 41: 13 215: 2,500: 108: 155: 40: 107: 9: 100: 3:	128.285 25,950 1.120 19.447 20,317 476 476 476 476 11.003 68,816 476 476 476 477 476 477 476 477 477 47
Posts, tenes (sale.) Railroad sleepers, Other Products.  Soft soap (use). bbls.  Cereals.  Barley, bu. Buckwheat, bu. Corn. Indiau bu. pop bu. Oats, bu. Rye, bu. Wheat, bu.  Fruits. Berries, and Nuts.  Apples, bu. Blackberries, qts. Blueberries, qts. Buttenuts, bu. Crabapples, bu. Crabapples, bu. Grabapples, bu. Crabapples, gts. Sooseberries, qts. Sooseberries, qts. Shafbarts, bu. Crabapperies, qts. Shafbarts, bu. Strawberries, qts.	500 850 	\$1,134 \$32 \$500 500 \$4,000 228 15 4,121 193 292 5 817,156 8,023 1,080 1,156 2,2 2,2 4,003 1,003	Property.  Land.  Cultivated: Hay used for), Principal crops used for), Marker gardens, Orchards, Other cultivated,  Uncultivated: Permanent pasture, Other unimproved. Unimprovable, Mines, quarries, pits, etc.,  Woodland: Over 39 years growth, Of 50 years or less,  Buildings. Dwelling-houses, Barns, Carriage-houses, Cider mills, Granaries, Ice-houses, Outbuildings, Shebs, Shops, Storehouses, Other buildings.  Machines, Implements, Carts, wagons, harnesses, Cultivators, Feed cutters,	acres acres	2,199: 4.0 117: 321-1, 559: 4.0 2,588) 482: 411: 13 215: 2,500 108: 108: 116: 6: 107: 9: 108: 117: 118: 25:	128.285 25,850 1,120 19.417 70.3017 10.1 5 470 470 11.003 68,846 94,015 94,015 94,015 94,015 1,205 1,500 \$25,175 4,796 4

# AGRICULTURAL PRODUCTS AND PROPERTY — Continued. COUNTY OF MIDDLESEX. TOWN OF SHERBORN — Concluded.

PRODUCTS AND PROPERTY.	Quantity	Value	PRODUCTS AND PROPERTY.	Quantity	Value
Machines, Implements, etc.—C		400	Fruit Trees and Vines - Con.	00	
Horse hoes,	11 69	\$68 830	Hickory,	28	\$56
Horse rakes,		2,209	Mulberry,	11,092	3,367
Implements,	6	430	Peach,	807	1,608
Manure spreaders,	62	1,879	Plum,	58	1,000
Mowing machines,	305	1,464	Onines	226	210
Plows		59	Quince,	16	49
Seed sowers	10	138	Walnut,	3	1 2
Other machines,		103	Grape vines,	8,934	7,94
Domestic Animals, etc.		\$63,630	Grape trace,	0,504	1,54
Bees (swarms of),	. 29	134			
Rulle	. ! 17	620	Aggregates.		
Calves	113	1,616	Products.		\$150,929
Calves,	12	1,155			
Dogs,	78	872	Animal products,		18,83
Ducks	.   22	16	Dairy products,		34,090
Geese,	. 22	34	Food products		1,79
Guinea fowls,	30	14	Hothouse and hothed products, .		18
Hoifers	124	2,775	Liquors and beverages,		993
Hens and chickens,	6,729	4,415	Poultry products,		7,81
Hogs	1 391	3,683	Wood products,		6,293
Horses.	223	21.575	Wood products, Other products,		500
Lambs.	29	237	Cereals,		4,99
Milch cows,	560	23,345	Fruits, berries, and nuts,		
Oxen	. 12	905	Hay, straw, and fodder,		41.68
Pige	484	1,435	Meats and game,		5,637
Other animals,	.   -	846	Hay, straw, and fodder, Meats and game, Vegetables,		11,11
Fruit Trees and Vines.	1	\$47,479	Property.		\$808,990
A I o	15,449	34,002	Land,		382,747
Apple	21	17	Buildings,		289,959
Cherry,	39	67	Machines, implements, etc.,	: :	25,17
nerry,	13	27	Domestic animals, etc.,	: :	63,63
Chestnut,	13	23	Fruit trees and vines,		47,479
Crab-apple,	10	-0	Fruit trees and vines,		21,21

## COUNTY OF MIDDLESEX. TOWN OF SHIRLEY.

D 1t-	1		Liquors and Beverages.		\$1,106
Products.  Animal Products.  Calf skins,	8 80 14	\$7,100 6 10 60	Cider (sale), gals. (use), gals. Cider, boiled (use), gals. Wine (use), gals.	3,726 6,276 50 74	354 624 32 96
Honey, lbs. Manure, cords Pelts,	94 1,343 10 107	18 6,905 5 32	Nursery Products. Trees, fruit	10	\$3 3 \$7,362
or Saxony, lbs.  **Dairy Products**  Butter sale), lbs.	270 	\$22,417 \$,043 1,618	Eggs, doz. fancy doz. Feathers, lbs. Manurc, hen and bird . bu. Poultry, dressed : chickens, lbs.	20,653 70 27 1,743 11,921	4,229 90 4 867 2,027
Cheese (use), lbs. Cream, gals. Milk, gals.	175 636 149,325	14 808 17,434	Ponltry, dressed :turkeys, lbs. Poultry, dressed : other than chickens, geese, and tur- keys, lbs.  Wood Products.	610	\$14,017
Food Products.  Canned fruit (use), lbs. Catsup (use), qts. Dried fruit (use), . lbs. Icc tons Maple molasses (use), . gals. Pickles (sale), . bbls. (use), . bbls. Vinegar (sale), . gals. (use), . gals.	11,893 349 555 216)2 8 2 16)4 488 1,329	\$2,236 1,217 37 55 435 7 16 138 81 250	Ashes (sale), bu.	112 1,317 350 591 1,363 11,700 5864 7232 400 455 865	32 251 40 3,469 5,068 16 4,167
Greenhouse Products.  Plants, flowering and other  Hothouse and Hotbed Products.  Celery plants,  Tomato plants,	13 20	\$142 142 \$3 2 1	Wooden Goods.   Axe handles (sale),	312 6 500 35 3,264	\$1,429 102 2 131 11 816

# AGRICULTURAL PRODUCTS AND PROPERTY — Continued. COUNTY OF MIDDLESEX. Town of Shirley — Continued.

PRODUCTS AND PROPERTY.	Quantity	Value	PRODUCTS AND PROPERTY.	Quantity	Value
Wooden Goods - Con.			Vegetables - Con.		
Brushes (sale),	216 44,000	\$36 166	Corn, green bu. Cucumbers, bu.	402	\$273 93
Hoops, barrel (sale),	S,000 20,000	40 . 114	Pandelions, bu.	5 m 21	2 24
Hoops, nail keg (sale),	2	8	Lettuce, Leads	1.00	6
Whipstocks (sale),	24	3	Onions, bn. Parsnips, bu.	50 7	50 4
Other Products.		\$97	Pease, bu.	11	24 209
Hops, lbs.	643	60	green bu. Peppers, bu.	19812	7
Roots and herbs, medicinal and aromatic	i _	25	Potatoes, bu. Pumpkins, bs. Radishes, buch's Rhubarb, bs. Spinach, bet.	5,715 Sujanu	2,556 204
Soft soap (use), bbls.	3	12	Itadishes, Linch's	40	$\frac{2}{54}$
Consolo		\$3,400	Rhubarb, lbs. Spinach, len.	4,940	2
Cereals. Barley, bu.	95	\$1	Rhubarb, lbs. Spinach, len. Squashes, lbs. Tomatoes, bu.	5,705 239	110 159
Buckwheat, bu.	49	46 2,609	raraips, table bu.	7.5	32 945
Coru, Indian bu.	4.250 114	172	Not classified,	_	843
Oats, bu.	123 4381 <sub>2</sub>	59 950	Property.		
Wheat, bu.	8112	92	Land. acres	10.0021	\$258,576
Emit. Pounion and Vido		\$6,073	Cultivated:	1	
Apples bu.	6,273	1,517	Hay (used for),	1,5004; 86×4,	
Barberries, bu.	41,	80	Orchards, acres Other cultivated, acres	21.3	2,525
Blueberries, qts. Blueberries, qts.	824 3,303	207	,	944	6,113
Butternuts,	57 01	54 61	Uneultivated: Permanent pasture, acres	3,000	55,872
Chestnuts, bu.	- 55	153	Other unimproved, acres Unimprovable, acres	850%	17,663
Citrou,	150 19	3 21	Mines, quarries, pits, etc., acres	67 t <sub>a</sub>	118 200
Cranberries,	1,258	2,510 114	Woodland:		
Gooseberries, qts.	32	3	Over 50 years' growth, . acres	1,4175	42.759
Grapes, hu. lbs.	2201g 1,600	200 57	Of 30 years or less, acres	2,742	96,701
Melons,	1,479 295	122 260	Buildings.		\$219,606
Plums	2 412	9	Dwelling-houses,	133 136	14%,S00 55,000
Quinces, bu. Raspberries, qts.	1 1.18	25(1)	Carriage-houses,	21	3,015 650
Shelibarks,	1071 <sub>2</sub> 2,552	255 204	Granaries,	7	550
Thimbleberries, qts.	250	- 0.1	Grist and saw mills,	3 9	3,200 1,150
Hay, Straw, and Fodder.		\$31,382	Lee-houses,	4 29	195 2,774
Hay, clover tons	6932	1,141	Sheds,	20	2,942
English tons	1,074	18,822	Shops,	25 4	2,750 550
mendow tons millet tons	2961 <sub>4</sub>	2,5.75 157	Other buildings,	-	900
not classified, tous Straw, tous	57.1 <sub>2</sub> 33.1 <sub>4</sub>	614 5/2	Machines, Implements, etc.		\$20,226
Fodder, barley tons	45	543 3,459	Carts, wagons, harnesses, etc.,	_	13,772
eorn tons	6771 <sub>2</sub> 1521 <sub>4</sub> 107	1,251 1,506	Cultivators,	61 18	295 107
out tons	107	1,506 277	Harrows,	99	402
Beets (for stock), bu. Turnips (for stock), bu.	115 628	44 171	Ilay cutters,	65 5	239 110
Turnips (for stock),	0_3	111	Horse hoes,	13 43	69 617
Meats and Game.		\$4,900	Implements,	-	1,711
Beef,	19,887	1,254 22	Mowing machines,	50 203	1,365 906
Mutton, lbs. Pork, lls.	260 25,444	1,750	Seed sowers,	14	58 575
Veal, lbs.	18,272	1,814	other materials,		
Game, wild lbs.	120	60	Domestic Animals, etc.		\$07,047
Vegetables.		\$6,077	Bees (swarms of),	29 21	141 625
Asparagus, Unch's Beans, bu.	2,135 269	200 509	Calves,	103	1,207 706
string and shell . bu.	531g	45	Dogs, Ducks,	45 64	63
Beet greens, l.u. Beets, table l.u.	8 88	4 50	Guinea fowls,	101	2,1S1
Cabbage, heads	2,206	95	Hens and chickens,	4,916	2,337
Carrots, bu. Caulinower, heads	63 10	40 1		86 139	1,346 12,870
Celery, b'nch's	200	14	Lambs,	5	25

County of Middlesex. Town of Shirley - Concluded.

PRODUCTS AND PROPERTY.	Quantity	Value	PRODUCTS AND PROPERTY. Quantity	Value
Domestic Animals, etc. — Con.			Aggregates.	
Mileh cows,	377	\$14,201 455	Products.	\$107,753
Oxen,	115	455	Animal products	7,100
Pigeons,	71	323	Animal products,	22,417
Pigs,	1 11	920	Food products	2,236
Sheep: other than merino or	14	78	Food products,	142
Saxony,	27	53	Hothouse and hothed products,	9
Other animals,	24	324	Liquors and beverages,	1,100
other animals,	1 -	0.1	Nursery products,	1,100
	1		Poultry products,	7,36
Fruit Trees and Vines.	i	\$33,803	Wood products,	14,017
			Wooden goods,	1,429
Apple,	8,745	22,646	Other products,	9
Butternut,	90	201	Coreals	3,409
Cherry,	243	632	Cereals,	6,073
Jhestnut,	285	1,081	Hay, straw, and fodder,  Meats and game,  Vegetables,	31,382
Crab-apple,	89	300	Ments and game.	4,900
lickory,	63	104	Vegetables	6,07
Julberry,	4	13	regetables,	٠,٠,٠
each,	965	817	Property.	\$569,258
ear,	1,183	3,028		
`lum,	156	259	Land,	258,570
Quince,	97	146	Buildings,	219,606
hellbark,	697	2,694	Machines, implements, etc.,  Domestic animals, etc.,	20,226
Valnut,	106	316	Domestic animals, etc.,	37,047
Frape vines,	1,045	1,566	Fruit trees and vines,	33,803

## COUNTY OF MIDDLESEX. CITY OF SOMERVILLE.

Products.			Fruits, Berries, and Nu	ts.		\$2,822
Animat Products.		\$1,360			2,017	1,105
Manure, cords	256	1,360		qts.	10	2
manure, cords				ou.	1.060	4 81
Dairy Products.		\$23,637	Currants,	ats.	153	13
Butter (use), lbs.	400	115	Grapes,	ou. )	11	14
Milk, gals.	103,906	23,522			5,000	225
	1		Mangoes,	bu.	120	40
Food Products.		\$20	Metons,	ou.	6,350 579	398 704
Canned fruit (use), ibs.	50	5	Quinces,	bu.	5	12
Pickles (use), bbls.	3	15			1,400	224
Greenhouse Products.		\$8,225	Hay, Straw, and Fodde	,		\$5,836
Flowers, leaves, and vines, cut.	_	1,500		- 1		
Plants, flowering and other .		6,725		ons	8 15136	154 3,049
,				ous	5	50
Hothouse and Hothed Products.		\$988		tons	3	42
Cabbage plants,	80,000	480	salt t	ons	60	582
Celery plants	60,000	270		ons	10	200
Tomato plants,	27,600	238	Straw,	ons	912	186 610
7.7	i	\$37		tons	115 40	200
Liquors and Beverages.			rye t	ons	5	28
Cider (sale), gals. (use), gals.	200	33		ou.	2,320	725
(use), gals.	40	4	Turnips (for stock), 1	bu.	40	10
Nursery Products.		\$23,875	Meats and Game.			\$86
Shrubs,	306,000	10,200	Pork, 1	bs.	1,600	86
Trees, fruit	3,050	1,525	101K,		1,000	00
ornamental	101,000 25,625	10,100 2,050	Vegetables.			\$30,003
Vines,	25,625	2,000	Asparagus,	nch's	2,000	200
Pouttry Products.		\$608	Beans	bu.	2	3
	1.907	547	string and shell . t	ou.	1,797	1,291
Eggs, doz. Manure, hen and bird . bu.	1,507	21			2,542	425
Poultry, dressed : chickens, lbs.	43 210	40		ou.	2,870 2,000	1,369 500
2 041113, 41011111111111111111111111111111111111	1		Cabbage,		51,000	2,570
Wood Products.		\$18			830	415
	3	18			1,000	75
Firewood (use), cords	, ,	10	Celery.		0,625	5,032
Other Products.	l	\$38		ou.	636 2.106	452 1,090
V	1		Cucumbers,		6,000	1,510
Hotbed mats (use),	22	38	Dandelions		1,627	1,342
~ .	1	000	Horse radish 1	bs. 2	25,000	1,220
Cereats.		\$29	Lettuce,		32,744	1,151
Corn, pop bu.	8	8	Onions,		2,010	1,525 400
Rye, bu.	30	21	Oyster plant, t	ou.	400	400
• '	ı	I	1			

# AGRICULTURAL PRODUCTS AND PROPERTY—Continued. COUNTY OF MIDDLESEX. CITY OF SOMERVILLE—Concluded.

PRODUCTS AND PROPERTY.	Quantity	Value	PRODUCTS AND PROPERTY. Qua	intity	Value
Vegetables — Con.			Machines, Implements, etc Con.		
Parsley, bu.	625	\$312	Seed sowers,	9	\$119
Parsley, bu. Parsnips, bu.	525	350		-	189
Pease, bu.	30	30			
Penpers bu.	600 436	662 418			\$15,036
Peppers, bu. Potatoes, bu.	1.052	767		•	φ10,000
Pumpkins lbs.	1,000		Dogs,	4	30
Radishes, b'neh's		500	Hens and chickens, 1,0	)17	651
Rhubarb, lbs.	8,500		Hogs,	30 37	1,322 5,275
Spinach, bu. Squashes, lbs.	2,400 102,000	910	Horses,	125	6,265
Tomatoes bu.	14,665	4.052		-	1,463
Tomatoes, bu. Turnips, table bu.	550	237			,
			Fruit Trees and Vines.		\$2,230
Property.				564	950
			Cherry,	10	8 2
Land. acres	28814	\$1,281,669	Peach.	162	362
Cultivated:	-			100	750
Hay (used for), acres	1331/	891,460	Quince,	22	28
Market gardens, acres	1041		Grape vines,	121	130
Nurseries, acres	14	75,000			
Orchards, acres	31/2	1,574			
Other cultivated, acres	1234	38,359	Aggregates.		
		1	n		\$97,582
			1 Products.		
Uncultivated:	17	7.058	Products.		
Permanent pasture, acres	17 31/	7,058 22,780	Animal products,		1,360
	17 3¼		Animal products,		23,637
Permanent pasture, acres Other unimproved, acres	314	22,780	Animal products,		23,637 20
Permanent pasture, acres		7,058 22,780 \$94,425	Animal products, Dairy products, Food products, Greenhouse products, Hothouse and hotbed products,		23,637 20 8,225
Permanent pasture, acres Other unimproved, acres  Buildings.	3/4	\$94,425	Animal products, Dairy products, Food products, Greenhouse products, Hothouse and hotbed products,	:	23,637 20 8,225 988 37
Permanent pasture, acres Other unimproved, . acres  Buildings.  Dwelling-houses,	314	\$94,425 70,200	Animal products, Dairy products, Food products, Greenhouse products, Hothouse and hotbed products, Liquors and beverages, Nursery products,	:	23,637 20 8,225 988 37 23,875
Permaneut pasture, acres Other unimproved, acres  Buildings.  Dwelling-houses,	3½ 19 16 4	\$94,425 70,200 13,250 1,800	Animal products, Dairy products, Food products, Greenhouse products, Hothouse and hotbed products, Liquors and beverages, Nursery products, Poultry products,	:	23,637 20 8,225 988 37 23,875
Permanent pasture, acres Other unimproved, acres  Buildings.  Dwelling-houses, Carriage-houses, Greenhouses,	3½ 19 16 4 16	\$94,425 70,200 13,250 1,800 6,900	Animal products, Dairy products, Pood products, Greenhouse products, Hothouse and hotbed products, Liquors and beverages, Nursery products, Poultry products, Wood products,	:	23,637 20 8,225 988 37 23,875 608
Permaneut pasture, acres Other unimproved, acres  Buildings.  Dwelling-houses, Barns,	314 - 19 16 4 16 6	22,780 \$94,425 70,200 13,250 1,800 6,900 1,200	Animal products, Dairy products, Food products, Greenhouse products, Hothouse and hotbed products, Liquors and beverages, Nursery products, Poultry products, Wood products, Other products,	:	23,637 20 8,225 988 37 23,875 608 18
Permanent pasture, acres Other unimproved, acres  Buildings.  Dwelling-houses, Carriage-houses, Greenhouses,	3½ 19 16 4 16	\$94,425 70,200 13,250 1,800 6,900	Animal products, Dairy products, Food products, Greenhouse products, Hothouse and hotbed products, Liquors and beverages, Nursery products, Poultry products, Wood products, Other products, Cereals, Fruits, berries, and puts,	:	23,637 20 8,225 988 37 23,875 608 18 38 29
Permaneut pasture, acres Other unimproved, acres  Buildings.  Dwelling-houses, Barns,	314 - 19 16 4 16 6	22,780 \$94,425 70,200 13,250 1,800 6,900 1,200	Animal products, Dairy products, Food products, Greenhouse products, Hothouse and hotbed products, Liquors and beverages, Nursery products, Poultry products, Wood products, Other products, Cereals, Fruits, berries, and puts,	:	23,637 20 8,225 988 37 23,875 608 18 38 29 2,822 5,826
Permaneut pasture, acres Other unimproved, acres  Buildings.  Dwelling-houses, Barns, Carriage-houses, Greenhouses, Check, Other buildings, Other buildings,	19 16 4 16 6	22,780 \$94,425 70,200 13,250 1,800 6,900 1,200 1,075	Animal products, Dairy products, Food products, Greenhouse products, Hothouse and hotbed products, Liquors and beverages, Nursery products, Poultry products, Wood products, Other products, Cereals, Fruits, berries, and puts,	:	23,637 20 8,225 988 37 23,875 608 18 38 29 2,822 5,826 83
Permanent pasture, acres Other unimproved, acres  Buildings.  Dwelling-houses, Barns, Carriage-houses, Greenhouses, Greenhouses, Greenhouses, Greenhouses, Machines, Implements, etc.	314 - 19 16 4 16 6	22,780 \$94,425 70,200 13,250 1,800 6,900 1,200 1,075 \$4,468	Animal products, Dairy products, Food products, Greenhouse products, Hothouse and hotbed products, Liquors and beverages, Nursery products, Poultry products, Other products, Other products, Cereals, Fruits, berries, and nuts, Hay, straw, and fodder, Meats and game, Vegetables,	:	23,637 20 8,225 988 37 23,875 608 18 38 29 2,822 5,826 83
Permanent pasture, acres Other unimproved, acres  Buildings.  Dwelling-houses, Garriage-houses, Greenhouses, Greenhouses, Greenhouses, Greenhouses, Greenhouses, Gheds, Other buildings, Machines, Implements, etc.  Carts, wagous, harnesses, etc.,	19 16 4 16 6 -	22,780 \$94,425 70,200 13,250 1,800 6,900 1,200 1,075 \$4,468	Animal products, Dairy products, Pood products, Greenhouse products, Hothouse and hotbed products, Liquors and beverages, Nursery products, Poultry products, Wood products, Other products, Cereals, Fruits, berries, and nuts, Hay, straw, and fodder, Meats and game, Vegetables,	:	23,637 20 8,225 988 37 23,875- 608 18 38 29 2,822 5,826 30,003
Permanent pasture, acres Other unimproved, acres  Buildings.  Dwelling-houses, Barns, Carriage-houses, Greenhouses, Greenhouses, Greenhouses, Greenhouses, Greenhouses, Gheds, Other buildings,  Machines, Implements, etc. Carts, wagous, harnesses, etc., Cultivators,	19 16 4 16 6 6	22,780 \$94,425 70,200 13,250 1,800 1,200 1,075 \$4,468 3,160 91	Animal products, Dairy products, Food products, Greenhouse products, Hothouse and hotbed products, Liquors and beverages, Nursery products, Poultry products, You products, Other products, Fruits, berries, and nuts, Hay, straw, and fodder, Meats and game, Vegetables,  Property.	:	23,637 20 8,225 988 37 23,875 608 18 38 29 2,822 5,836 30,003
Permanent pasture, acres Other unimproved, acres  Buildings.  Dwelling-houses, Barns,	19 16 4 16 6 -	22,780 \$94,425 70,290 13,250 1,800 1,200 1,075 \$4,468 3,160 91 31	Animal products, Dairy products, Pood products, Food products, Greenhouse products, Hothouse and hotbed products, Liquors and beverages, Nursery products, Poultry products, Wood products, Other products, Cereals, Fruits, berries, and nuts, Hay, straw, and fodder, Meats and game, Vegetables,		23,637 20 8,225 988 37 23,875 608 18 38 29 2,822 5,826 30,003
Permanent pasture, acres Other unimproved, acres  Buildings.  Dwelling-houses, Barns,	19 16 4 16 6 -	22,780 \$94,425 70,200 13,250 1,800 6,900 1,200 1,075 \$4,468 3,160 91 311 115	Animal products, Dairy products, Pood products, Food products, Greenhouse products, Hothouse and hotbed products, Liquors and beverages, Nursery products, Poultry products, Wood products, Other products, Cereals, Fruits, berries, and nuts, Hay, straw, and fodder, Meats and game, Vegetables,		23,637 20 8,255 9,88 37 23,875-608 18 29 2,822 5,826 83 30,003 \$1,297,828
Permanent pasture, acres Other unimproved, acres  Buildings.  Dwelling-houses, Barns,	19 16 6 6 - 13 3 9 3 3	22,780 \$94,425 70,290 13,250 1,800 1,200 1,075 \$4,468 3,160 91 31	Animal products, Dairy products, Pood products, Food products, Greenhouse products, Hothouse and hotbed products, Liquors and beverages, Nursery products, Poultry products, Wood products, Other products, Cereals, Fruits, berries, and nuts, Hay, straw, and fodder, Meats and game, Vegetables,		23,637 20 8,225 988 37 23,875 638 18 38 29 2,822 5,836 81,307,828 1,281,669 94,425
Permanent pasture, acres Other unimproved, acres  Buildings.  Dwelling-houses, Barns, Carriage-houses, Greenhouses, Other buildings,  Machines, Implements, etc. Carts, wagous, harnesses, etc., Cultivators, Feed cutters,	334 19 16 4 16 6 6 7 13 3 8 9 3	22,780 \$94,425 70,200 13,250 1,800 1,075 \$4,468 3,160 91 31 115 29	Animal products, Dairy products, Pood products, Greenhouse products, Hothouse and hotbed products, Liquors and beverages, Nursery products, Poultry products, Poultry products, Other products, Greenels, Fruits, berries, and nuts, Hay, straw, and fodder, Meats and game, Vegetables,  Property.  Land, Buildings, Machines, implements, etc., Domestic animals, etc.,		23,637 20 8,225 988 37 23,875 608 18 38 29 2,822 5,826

### COUNTY OF MIDDLESEX. TOWN OF STONEHAM.

Products.  Animal Products.  Honey, lbs. Manure, cords Wool, merino lbs.	220 212 12	\$1,536 52 1,479 5	Poultry Products.  Eggs, doz. Poultry, dressed : chickens, lbs.  Wood Products.	7,428 942	\$2,820 2,117 203 \$50
Dairy Products.		\$13,219	Firewood (use), cords	81/2	50
Butter (sale), lbs. (use), lbs. Milk, gals.  Greenhouse Products.  Flowers, leaves, and vines, eut . Plants, flowering and other .	2,149 885 83,543	569 205 12,445 \$2,925 1,800 1,125	Cereals.  Buckwheat, bu. Corn, Indian . bu. pop . bu. Rye, bu.	12 1,030 26 25	\$785 11 726 30 18
Hothouse and Hotbed Products.  Cabbage plants,  Liquors and Everages.  Cider (sale), gals. (use), gals.	5,000 - 997 882	\$13 13 \$182 95 87	Fruits, Eerries, and Nuts.  Apples, bu. Blackberries, qts. Blucberries, qts. Blucberries, bu. Cherries, bu.	1,246 20 500 2 1	\$2,472 503 2 50 2 3

# AGRICULTURAL PRODUCTS AND PROPERTY — Continued. COUNTY OF MIDDLESEX. TOWN OF STONEHAM — Concluded.

				1	
PRODUCTS AND PROPERTY.	Quantity	Value	PRODUCTS AND PROPERTY.	Quantity	Value
Fruits, Berries, and Nuts—Con. Crab-apples, bu. Cranbetries, bbls. Currants, qts. Grapes, bu. Melons, Peaches, bu.	4 11 <sup>2</sup> 3 148 30 25 252 10	\$2 83 14 40 1 2)	Dwelling-houses, Barns, Carriage-houses, Greenhouses, Icc.houses, Outbuildings, Sheds,	23 28 14 12 3 5 6	\$57,660 33,400 15,650 1,850 4,250 225 325 500
Pears, bu. Raspherries, qts. Strawberries, qts.	210 154 12,550	193 17 <b>1,</b> 532	Shops, Wind mills, Other buildings,	3 -	360 700 400
Hay, Straw, and Fodder.  Hay, clover	$\begin{array}{c} 2\\ 372\\ 55\\ 5\\ 6\\ 3\\ 345\\ 42\\ 7\\ 55\\ 400\\ \end{array}$	\$11,639  20 6,710 550 60 270 20 36 2,585 90 558 205	Muchines, Implements, etc. Carts, wagons, harnesses, etc., Cultivators, Feed cutters, Harrows, Hay cutters, Hay tedders, Horse rakes, Implements, Mowing machines, Plows, Seed sowers, Other machines,	25 15 35 35 12 12 62 7	\$10,965 7,880 98 141 325 13 185 252 699 505 365 67 435
Meats and Game.  Pork, lbs.  Vegetables.  Asparagus, b'nch's Beans, bu. string and shell bu. Beet greens, . bu. Beets, table . bu. Cabbage, . heads Carrots, . bu. Celery, b'uch's Corn, green . bu.	3,170 262 403/2 482 60 411 21,725 601 22,200 546	\$197 197 \$12,023 17 75 356 30 241 1,330 222 1,170 529	Domestic Animals, etc. Bulls, Calves, 1902s, 1902s, Ducks, Heffers, Hens and chickens, Hogs, Horses, Milch cows, Pigeous, Pigs, Other animals,	8 5 19 21 10 2,308 26 40 139 34 25	\$12,959 230 39 108 13 225 1,354 4,310 6,032 7 145 100
Cueumbers, bu. }  Dandelions, bu. Horse radish, lbs. Lettuce, heads Onions, bu. Parsley, bu. Parsley, bu. Parsley, bu. Pense, bu. Protatoes, bu. Pinnylsins, lbs. Radishes, b'nch's Rhubarb, Spinach, bu. Squashes, lbs. Tomatoes, bu. Turnips, table bu.	80 36,765 387 30 29,400 271 60 1 5 304 3,200 22,200	149 399 387 3 528 220 60 1 5 354 1,934 126 539 91 1,250 1,105 880 880	Fruit Trees and Vines.  Apple, Batterunt, Cherry, Chestnut, Crab-apple, Hickory, Mulberry, Peach, Pear, Plum, Quince, Shellbark, Walnut, Grape vines,	1,769 4 48 7 21 26 478 86 478 86 4 4 1 54	\$2,661 1,806 4 43 7 23 26 26 529 90 94 4 116
Property.  Land. acres Cultivated: Hay (used for), acres Principal crops (used for), acres Market gardens, . acres Orchards, . acres Other cultivated, . acres  Uncultivated: Permanent pasture, . acres	1,459)4 268 12334 15 334 35 9	\$98,950 28,395 12,050 1,500 800 3.575 900	Aggregates.  Products.  Animal products, Dairy products, Greenhouse products, Hothouse and hothed products, Liquors and beverages, Poultry products, Wood products, Fruits, b-riles, and nuts, Hay, straw, and fodder, Meats and game, Vegetables,		\$47,361 1,536 13,219 2,925 13 182 2,320 785 2,472 11,639 197 12,023
Other unimproved, acres Unimprovable, acres	634 18 64 50878	525 650 3,875 25,955	Property.  Land, Buildings, Machines, implements, etc., Demestic animals, etc., Fruit trees and vines,	: :	\$183,195 98,950 57,660 10,965 12,959 2,661

COUNTY OF MIDDLESEX. TOWN OF STOW.

PRODUCTS AND PROPERTY.	Quantity	Value	PRODUCTS AND PROPERTY.	Quantity	Value
Products.			Other Products - Con.		
Animal Products.	f	510 111	Seeds, garden, field, and		
Calf skins		\$10,411	s flavor	. 3	\$2 7
Call skins,	1 12	1 2	Soit soap (use., bbl	3.	7
Hides,	25	7.2	Cirea's.		\$4,655
loney	127	19	Barley bu.	45	3.5
danuie, cords	1,718	10,013	Backwheat, bu.	7.3	7.1
Vool: other than merino			Corn, ladian bu.		4,0
or Sazony, Ibs.	60	12	Outs, bu.	278	142
Cothing, N. cd'e-rork, etc.		800	Rye, bu.	986	312
Procheted goods (sale),	_	1	Fruits, Berries, and Nats.	1.	\$9,101
hirts (sale',	36	0.0	Apples, bu.	15,102	4,939
kirts (sale),	30	23	Burlamina la	9	*,200
I viry Products.		\$17,051	· Blackberries, qts	1.074	167
Butter (sale), Ibs.	9,575	2.717	Blueternies,	3,000 24	175
(use, lis.	5,325	1.377	Cherries, bu.	713	14
ream, gals.	1,15.0	1,256 41,061	Chestnuts, bu.	10	29
dilk, gals.	345,514	41,551	Citren,		1 41
Food Products.		\$540	Crah erries, htt	s. 6.1	1,885
'anned fruit (use), Ibs.	2,100	564	Currants, qts	. 701	63
latsup use), qts.	87	17	Grapes, bu.	1 122	117
Oried fruit (use), lbs.	80	110	lhs.	4.084	. 91
ce, tons faple molasses (use), . gals.	831 <sub>2</sub> 4	112	Huckleberries qts	1.917	90
'ickles sale), bbls.	13	2	Melons, bu.	2,0 i3 5, 5 i <sub>2</sub>	221
(use), bbls.	2	2 h 2 h	Plums, bu.		1.0
inegar sale), gals. (use), gals.	1,504 313	55	Oninces bu.	ēt,	15
	010		Raspberries, qts Shenatts, bu.	290 1	47
$Greenhouse\ Products.$		\$261	Shell satks bu. Strawberries,		916
lowers, leaves, and vines, cut .	-	.00	Thimbleberries, qts		5
lauts, flowering and other .	-	201	Hay, Strac, and Fodder.		200 025
Hothouse and Hothed Products.		\$393			\$38,237
Cabbage plants,	76,000	179	Hay, clover ton English ton		526 96,000
'elery plants,	2,200	11			4.263
Comato plants,	11,006	203	millet ton	s 41	552
Liquors and Beverages.		\$672	not classified, ton Straw, ton		605 807
	6,540	509	Foller burley ton	45%	1
lider (sale), gals. (use), gals.	1,609	109	cern ton	9 415%	2,513
'ider, boiled (use), gals.	34	1 1	dry ton		1,105 1,194
Vine (use), gals.	7	10	rve ton	8 20	992
Nursery Products.		\$112	Beets 'for stock', bu.		11
Trees, fruit	350	112	Turnips (for stock), bu.	7.45	171
	000		Meats and Game.		\$7,716
Poultry Products.		\$6,773	Beef,		2,748
Eggs, doz.	20,025	5,002	Mutton, 1bs	£_5	47
feathers, lbs. Indure, hen and bird . bu.	78 1,259	600	Pork,		2,063 2,558
Coultry, dressed : chickens, Ibs.	5,659	1,056	1	- Control	
'oultry, dressed : turkeys, . 1bs.	50	1	Vegetables.		\$3,987
oultry, dressed to ther than chickens, geese, and tur-			Asparagus, b'n		43
keys,	100	10	Beans, bu.		302 210
	}		Beet greens, bu.		210
Word Products.		\$5,010	Bee's, table bu.	171	53
Ashes (sale), bu.	24		Cai age, hes		412
Pence rails (us ·	1,077 50	4SS	Carrots, bu.	ch'a 00	3
Firewood [sale cords	1,200	8,938	trigreen bu.	1,008	663
umber (sale) M ft.	1,005	3,7.4	Cue unbers, bu.	1 20	13
Lumber (sale), M ft. (use), M ft.	55 12	41.) 1.34	Dandelions, bu.	42,175	1
Posts, fence (use),	85	4	<ul> <li>Horse radish,</li></ul>	.   5	1
Railroad sleepers,	330	144	Lettuce, her		107
		84	Onions, but Parsley, but		157
Wooden Foods			Parsilips, but	26	17
Wooden Goods.	20	-1	Pease, bu	I dot.	185
				1.73	421
		\$11	green bu		1 701
Barrels (use),	5	\$11 1	Potato s, bu	9,3-9	4,794
Barrels (use),	i		Potato s bu	9,3 0 19,5 m 1,180	

County of Middlesex. Town of Stow - Concluded.

PRODUCTS AND PROPERTY.	1	1		
	Quantity	Value	PRODUCTS AND PROPERTY. Quantity	Value
Vegetables — Con.				57,367
omatoes, bu.	1451/2		Bees (swarms of), 12	42
urnips, table bu.	128	42	Bulls,	583 2,867
Not classified,	_	1,175	Calves,	2,507
		į	Dogs,	599
Property.	ŀ	1	Heifers, 114	2,179
· ·		****	Hens and chickens, 6,111	3,965
Land. acres	10,160%	\$363,581	Hogs,	1,602 14,328
Cultivated:	2 2021 /		Horses, 199 Lambs, 14 Mitch cows, 713 Oxen, 22 Pigs, 206	44
Iay (used for), acres	$2,096\frac{1}{4}$	115,581 17,793	Milch cows, 713	28,354
rincipal crops (used for), acres larket gardens, acres	185%	1,015	Oxen,	1,270
rchards acres	204 %	15,895	Pigs,	508 730
eed gardens, acres ther cultivated, . acres	1/2	50	Steers,	96
ther cultivated, acres	43234	20,198	Other adminis,	50
Uncultivated:				33,824
ermaneut pasture, acres	2,729%	73,701		29,S11 71
ther unimproved, . acres	5351/2	11,360	Butternut,	232
nimprovable, acres	127 334	673 280	Chestnut,	473
lines, quarries, pits, etc., acres	374	230	Crab-apple, 54	71
Woodland:		ł -	Hickory,	6
over 30 years' growth, acres	1,33934		Mulberry,	682
of 30 years or less, acres	2,357%	53,085	Peach,	1,480
rom seeds or transplanted seedlings, acres	1	10	Plum,	161
seedings, acres	1 1	10	Quince, 54	89
	}	5107 000	Shellbark,	8 57
Buildings.		\$191,628	Grape vines, 655	679
) welling-houses,	134	108,325 63,790		
Barns,	143 60	6,390		
Cider mills,	05	1,100	Aggregates.	
ranaries,	12	725	Products.	144,332
Ien-houses,	3	150	1	10,444
ce-houses,	10 30	1,765 1,638	Animal products,	63
Outbuildings,	63	3,695	Dairy products, Food products, Greenhouse products, Hothouse and hotbed products,	47,081
Shops,	18	1,400	Food products,	843
Stables,	3	450	Greenhouse products,	261
torehouses,	4	550	Hothouse and hotbed products,	393 672
Other buildings,	-	1,650	Liquors and beverages,	115
			Poultry products,	6,773
Machines, Implements, etc.	1	\$24,636		8,919
Carts, wagons, harnesses, etc.,	1 _	14,896	Wooden goods,	13
Cultivators,	103	371	Woode products, Wooden goods, Other products, Cereals, Fruits, berries, and nuts, Hay, straw, and fodder, Meats and game, Vegetables,	$\frac{11}{4.655}$
Feed cutters,	30	237	Fruits, berries, and nuts.	9,13
larrows,	124	719	Hay, straw, and fodder,	38,267
lay cutters,	30 19	93 586	Meats and game,	7,710
Ing toddors	14	84	Vegetables,	8,987
Iny cutters,	3	55	Property.	671,03
Hay tedders,	1 0		1 Toperty.	
Hay tedders,	61	940	1.	
Lay tedders, Lorse hoes, Lorse powers, Lorse rakes, mplements,	61	3,195	mina, · · · · · · · · · · · · · · · · · · ·	
Horse hocs, Horse powers, Horse rakes, Implements, Mowing machines,	61	3,195 1,940	Buildings,	191,628
lay tedders, lorse hoes, lorse powers, lorse rakes, implements, Mowing machines, Plows, Seed sowers,	61	3,195	mina, · · · · · · · · · · · · · · · · · · ·	363,581 191,628 24,636 57,367

## COUNTY OF MIDDLESEX. TOWN OF SUDBURY.

Products.  Animal Products.  Calf skins,	20 1 619 5,239	\$31,976 30 4 97 31,845	Dairy Proc Butter (sale), (use), . Cheese (use), . Cream, Milk,	lbs. * lbs lbs gals	5,059 5,035 195 33 586,095	\$73,421 1,548 1,292 19 46 70,516 \$1,395
Clothing, Needle-work, etc. Clothing (including "work on"),	· -	\$210 200 10	Canned fruit (use), Dried fruit (use), Ice, Pickles (use), Vinegar (sale), (use),		3,830 3,830 2,643	61 6 110 3 722 493

COUNTY OF MIDDLESEX. TOWN OF SUDBURY — Continued.

PRODUCTS AND PROPERTY.	Quantity	Value	PRODUCTS AND PROPERTY.	Quantity	Value
$Greenhouse\ Products.$		\$2,125	Hay, Straw, and Fodder.		\$63,382
Flowers, leaves, and vines, cut. Plants, flowering and other .	=	550 <b>1,</b> 575	Hay, clover tons English tons meadow tons	301/2 2,1621/2 1,4571/2	504 34,420 14,650
Hothouse and Hothed Products.		\$612	not classified, tons Straw, tons	231/2 371/4	401 613
Cabbage plants,	60,800 15,000	429 82	Fodder, barley tons	57 760	494 3,871
Celery plants,	5,750	101	dry tons	37834 41434	3,111
Liquors and Beverages.		\$1,756	rye tons	10914	1,069
Cider (sale), gals.	1,223 14,463	164 1,437	Beets (for stock), bu. Turnips (for stock), bu.	94 2,342	40 571
(use), gals. Cider, boiled (use), gals.	11	3	Meats and Game.		\$15,850
Wine (use), gals.	96	152	Beef, lbs.	99,671	6,971
Nursery Products.		\$354	Pork, lbs. Veal, lbs.	54,036 51,729	3,541 5,338
Trees, fruit	160 6	140 6			
Vines,	7,000	208	Vegetables. Asparagus, b'neh's	26,633	\$37,925 1,991
Poultry Products.		\$8,534	Beans, bu.	41512	785
Eggs, doz.	25,419	6,198	string and shell . bu. Beet greens, bu.	1,059 15	611
Feathers, lbs. Manure, hen and bird . bu.	20 2,350	3 719	Beets, table bu.	50234	353
Poultry, dressed: chickens, lbs. Poultry, dressed: geese, . lbs.	8,251 30	1,538	Cabbage, heads	59,731 205	3,893 97
Poultry, dressed : other than	30		Cauliflower, heads Celery, b'nch's	400	150 150
chickens, geese, and turkeys, lbs.	426	70	Corn, green bu.	11,130	4,910
			Cucumbers, bu.	735 296,952	515 6,806
Wood Products. Ashes (sale), bu.	39	\$10,774	Dandelions, bu. Horse radish, lbs.	100 1,000	100 40
(use), bu.	2,227	471	Lettuce, heads	2,200	128
Basket willow, lbs. Fence rails (sale),	12,000 200	72 16	Onions, bu. Parsley, bu.	352 40	352 40
(use),	525	50	Parsnips, bu.	136	99
Firewood (sale), cords (use), cords	858 1,4651 <sub>2</sub>	2,893 4.095	Pease, bu.	32 1,193	23 1,235
Lumber (sale), M ft.	154	1,988	Peppers, bu.	43	35
(use), M ft. Posts, fence (sale),	66 350	943 29	Pumpkins, lbs.	20,263 50,300	10,147 212
(use),	1,535 200	159 50	Radishes, b'nch's Rhubarb, lbs.	50 37,180	1,105
·		(	Squashes, lbs.	259,462	2,183
Other Products.		\$347 133	Tomatoes, bu. Turnips, table bu.	1,232 2,066	639 1,185
Evergreen goods, Hotbed mats (use). Seeds, garden, field, and flower. Bs.	16 205	21 177	Not classified,	-	97
Soft soap (use), bbls.	5	13	Property.		
Straw braid, yds.  Cereals.	300	\$8,367	Land. acres	13,48334	\$482,094
Barley, bu.	93	\$5,501 73	Hay (used for), acres	3,3641/2	184,481
Buckwheat, bu.	91	84	Principal crops (used for), acres Market gardens, acres	1,125	58,794 330
Corn, Indian bu.	11,254 490	6,585 783	Orchards, aeres Other cultivated, acres	44 78%	1,785 4,445
Oats, bu.	632 5941;	275 567		1074	2,770
Rye, bu.	094.7		Uncultivated: Permanent pasture, acres	3,0381/2	66,434
Fruits, Berries, and Nuts.		\$10,996	Other unimproved, acres	67434	13,840
Apples, bu. Barberries, bu.	13,417	4,199 2	Unimprovable, acres	17712	2,015
Blackberries,	3,330	378	Woodland: Over 30 years' growth, acres	48412	28,200
Blueberries, qts. Butternuts, bu.	2,880 85½	265 ( 50	Of 30 years or less, acres	4,4921	121,770
Cherries, bu.	912	19	Buildings.		\$364,595
Chestnuts, bu. Crab-apples, bu.	4 37	14 37	Dwelling-houses,	195	195,125
Cranberries, bbls.	567 918	1,875	Barns,	195 79	119,875 7,580
Currants, qts. Gooseberries, qts.	92	76 9	Carriage-houses,	4	1.959
Grapes, bu. (	1,078½ 5,850	1,007 144	Granaries,	$\frac{30}{21}$	1,730 17,900
Melons,	3,610	308	Grist and saw mills,	3	3,000
Pears, bu. Plums, bu.	721 8½	692 20	Hen houses,	43 17	3,130 620
Quinces, bu.	22 356	65 56	Outbuildings,	46 90	2,075 6,365
Raspberries, qts. Shellbarks, bu.	17 1/2	21	Sheds,	32	3,205
Strawberries, qts.	18,775	1,749	Slaughter-houses,	3	450
	-			<u> </u>	

COUNTY OF MIDDLESEX. TOWN OF SUDBURY - Concluded.

PRODUCTS AND PROPERTY.	Quantity	Value	PRODUCTS AND PROPERTY. Quantity	Value
Buildings - Con.			Fruit Trees and Vines - Con.	
Stables,	6	\$2.050	Chestnut, 103	\$199
Storehouses.	3	250	Crab-apple. 138	187
Other buildings,	i -		Hickory, 1	10.
Julei bandings,	_	1.00	Peach,	779
Machines, Implements, etc.		\$52,653	Pear,	4,110
Carts, wagons, harnesses, etc.,		40.655	Plum,	17
Cultivators	142	583	Quince, 388	420
Feed cutters	45	181	Shelibark, 43	18
Harrows,	207	1,522	Walnut,	5:
lay cutters,	29	98	Grape vines, 8,146	6,82:
Hay tedders,	12	397		
Horse hoes,	38	278		
lorse rakes,	88	1,355		
Implements,		2,023	Aggregates.	
Manure spreaders,	10	860		
Mowing machines,	98	2,872	Products.	\$268,02
Plons,	354	1,695		
Seed sowers,	27	217	Animal products,	31,97
Other machines,	21	114	Clothing, needle-work, etc.,	216
	_		Dairy products,	73,42
Domestic Animals, etc.	1	\$95,998	Food products	1,39
Bees (swarms of),	40	253	Greenhouse products,	2,12
Bulls,	23	706	Hothouse and hothed products,	61
Calves.	53	505	Liquors and beverages,	1,75
Colts	12	895	Nursery products,	35
Dogs,	97	981	Poultry products,	8,53
Ducks.	57	42	Wood products,	10,77
Heifers.	110	2,365	Other products,	::4
Hens and chickens,	6.261	3,469	Cereais,	8,36
Hogs	150	1,727	Fruits, berries, and nuts,	10,99
	233	29,535	Hay, straw, and fodder,	63,38
	1.549	51,965	Meats and game, Vegetables,	15,85
Milch cows,	1,549	2,288	Vegetables,	37,92
Oxen,	124	2,255		
Pigs,	124	83	Property.	\$1,034,79
other animals,	_	35		
Fruit Trees and Vines.	1	\$39,454	Land.	482,00
			Buildings,	364,59
Apple,	17,442	25,916	Machines, implements, etc.,	52,65
Butternut,	106	207	Domestic animals, etc., Fruit trees and vines,	95,99
Cherry,	219	392	Fruit trees and vines,	39,45

### COUNTY OF MIDDLESEX. TOWN OF TEWKSBURY.

	Liquors and Bererages.	1		Products.	Produ
4,093	Cider (sale), gals.	\$12,271		nimal Products.	Animal Pr
5,086	(use), gals.	16	17	,	Calf skins,
25	Wine (sale), gals.			use), lbs.	
1	Your Drollerta				
1	· ·			lbs.	
	Trees, fruit	1 1	1		
2,000	omanental				Wool: other than
	D . 24 D 1 4.	2	2	ny, lbs.	or Saxony, .
	V	219 159	1	Dairy Products.	Trustana Day
			1 1		
					Butter (sale), . (use)
		6	60		Cheese (use),
		389	442		Cream,
00	Poultry, dressed : other than	07,734	285,678	gals.	Milk,
	chickens, geese, and tur-	\$1,950		Food Proc ects.	T . 1 D.o
150	keys, lbs.				
	Wood Products				Canned fruit (sale)
		13	81		Catsup (sale),
596		35	163	-e),	(u-e),
3,225					Dried fruit (sale),
40	(use), bu.			(use), lbs.	Ice, (use),
		37			Pickles (use),
		131	800		
		201	1,114		tise,, .
213	Posts, fence (sale),	0.000	1		
90	(use),	1 -		cenhouse Products.	
	Ott ou Due douate	390	j -	owering and other .	Plants, flowering at
		8577		se and Hotbed Products.	Hathause and Ha
10		1 1	E I		Cabbage plants, .
22	Soft soap (use), bbls.	432	20,645	lants,	
	4,003 5,086 25 26,602 417 1,577 8,108 50 150 4,096 3,225 401 454 775 501 213 90	Cider (sale), gals, (use), gals, (use), gals, 5,986 Wine (sale), gals, gals, 5,986   Trees, fruit 55  Cornamental 55  Poultry Products.  Ezgs. doz. 26,602  Feathers. lbs. Manure, hen and bird bu. 1,577  Foultry, dressed ; chickens, lbs. Poultry, dressed ; chickens, lbs. Poultry, dressed ; chickens, lbs. Poultry, dressed; chickens lbs. Poultry, dressed; chickens lbs. Poultry, dressed; chickens lbs. Tool try, dressed; chickens	\$12,271	Start   Star	Signature   Sign

COUNTY OF MIDDLESEX. TOWN OF TEWKSBURY - Continued.

PRODUCTS AND PROPERTY.	Quantity	Value	PRODUCTS AND PROPERTY.	Quantity	Value
Cereals.		\$6,142	Property.		
Barley, bu.	42	317	Land. acres	12,9714.	
Buckwheat, bu.	46	40	Cultivated:	1-,011.	ing the distribution
Corn, Indian bu.	8,586 784	9,915 681	. Hay (used for), acres	2,072%	175,79
Pop bu.	1 (1) 1 (1)	319	Principal crops (used for , acres	713	59.55
Oats, bu.	1,549	1,130	Market gardens, neres	159	25,77
131, 1 1 1 1 1 1 1	2,	.,	Or hards, acres Other cultivated, acres	I,026 ->	77,70
Fruits, Berries, and Nuts.		\$10,201	Other cultivated, acres	1,0=0.3	11,10
	1 0 000		T*************************************		
Apples, bu. Barberries, bu.	8,602	2,656	Fincultivated: Permanent pasture, acres	2,570	\$7.77
Barberries, bu. Blackberries,	1.690	155	Other unusproved, acres	1,458	53.11
Blueberries, qts.	2.218	212	Unimprovable, acres	3461,	3,95
Butternuts, bu.	8	-1			
herries, bu.	-1/2	10	Woodland:		
hestnuts, bu.	3	10	Over 50 years' growth, . acres	1,114	45,67
'itroa lbs. 'rab-apples bu. 'ranberries bbls.	2,050	21 10	Of 39 years or less, acres	3,435	11.,41
Tranberries, bbls.	258	1.012			
'urrants, gts.	3,216	319	Duthlings		5100 110
lo seberries, qts.	32	2	Buildings.		\$455,25
frapes, bu.	113	11)	Dwelling-houses,	167	017.1
lbs. (	500	13 1,924	Barns,	177	11,21
Ielons,	\$0,100 10	1,324	Carriage-houses,	77	1.1
Pears, ba.	212	150	Granaries,	8	7
'lums, bu.	3	6	Grist and saw mills,	3	1,5
laspherries, qts.	250	60	Hen-houses,	13	- 6
trawberries, qts.	32,229 100	3,175 10	Ice-houses,	11 39	1.2
'himbleberries, qts.	100	10	Outbuildings,	79	6,2
17		\$46,161	Shops.	16	95
Hay, Straw, and Fodder.			Storehouses,	4	1.10
Hay, clover tons English tons	50	855	Other buildings,	-	2,1
	1,615	29,995 5,128			
meadow tons	184	277	Markines, Implements, etc.		\$40,1
not classified, tons	441	522			
straw, tons	1481	2,269	Carts, wagons, harnesses, etc.,	7.5	20,0
Fodder, barley tons	13	72	Cultivators,	145 30	5: 2:
corn tons	686	2,840	Harrows,	155	50
dry tons	227 1981,	1,521		52	1
ont tons	15	103	Hay tedders	13	- 3
Beets (for stock), bu.	1,719	441	Horse hoes,	18	21
Curnips (for stock), bu.	3,652	768	Horse powers,	6 60	5
			Implements	00	2,5
Meats and Game.		\$5,500	Hay redders. Horse floes, Horse powers, Horse rakes, Implements, Mowing machines,	67	2,3
Beef, lbs.	9,400	(16	110///5,	0∪6	1.7
Pork, lbs.	62,000	0.969	Seed sowers,	47	2
Tripe, lbs.	100	10	Other machines,	-	-1:
Veal, lbs.	9,988	905		-	
			Domestic Animals, etc.		\$59,4
Vegetables.		\$51,275	Bees swarms of),	17	
Asparagus, b'nch'		302	Bulls,	15	3
Beans, bu.	1 000	1,134	Calves,	93	1.0
string and she bu. Beet greens, bu.	1,999 345	1,292	Dogs,	45	-1
Seets, table bu.	2,661	1,575	Ducks,	66	-0.1
Cabbage greens, bu.	675	120	Heiters	6,571	2.1
toldown banda	078,415	14,000	Hogs,	168	2
arroas bu. Caulidower, heads Delery, binch Corn, green bu. Chenniques bu.	1,512	649	Horses,	233	23.1
annaower, heads	s 7,400	102 528	Milch cows,	558	22,50
orn, green	6,403	2,807	Oxen,	.80	2.1
Sucumbers, bu.)	1,111	464	Pigs,	224	
}	3,000	21	Other animals,	_	
Qandelions bu.	2,679	1,871		l	
Iorse radish lbs.	300	15	Fruit Trees and Vines.		\$13,1
Lettuce, heads	17,675	9.115	Apple	6,942	10,9
Onions, bu. Carsnips, bu.	2,648 1,036	2,118	Butternut,	86	10,0
Pease, bu.	1,030	19	Cherry,	109	11
green bu.	1,902	1,451	Chestnut,	7	
Peppers, bu.	41	54	Crab-apple,	83	1:
Potatoes, bu.	30,7051,	11,376	Mulberry,	1	
Pumpkins,	58,990	279 735	Peach,	72 782	1,1
Rhubarb, lbs. Spinach, bu.	61,620	281	l'Item,	45	1,1
Spiniach, bu.	111,590	1,365	Quince,	19	
Squashes, lbs.	5,773	2.381	, ShelPark,	5	
Squashes, lbs.	5,773	2,381 1,771 572	ShelPark,	93 468	5

# AGRICULTURAL PRODUCTS AND PROPERTY—Continued. COUNTY OF MIDDLESEX. TOWN OF TEWKSBURY—Concluded.

PRODUCTS AND PROPERTY.	Quant	tity	Value	PRODUCTS AND PROPERTY. Quantity Value
Aggregates.				Aggregates-Con.
Products.			\$197,738	Products — Con.
Animal products, Dairy products, Food products, Greenhouse products, Hothouse and hotbed products,	. :	:	12,271 42,458 1,872 390 577	Fruits, berries, and nuts, \$10,20 Hay, straw, and fodder, 46,14 Meats and game, 5,55 Vegetables, 51,27
Liquors and beverages,			799	Property. \$1,195,84
Nursery products,			149 8,564 11,259 117 6,142	Land,       627,82         Buildings,       455,28         Machines, implements, etc.,       40,12         Domestic animals, etc.,       59,4         Frnit trees and vines,       13,16

## COUNTY OF MIDDLESEX. TOWN OF TOWNSEND.

Products.			Wood Products.		\$10,446
Animal Products.		\$6,617	Ashes (sale), bu.	68	15
Beeswax (sale), lbs.	4	1	(use), bu. Charcoal (sale), bu.	1,294 20,000	658 2,000
Calf skins,	13	11	Fence rails (use).	1,300	2,000
Candles (use), lbs.	22	3	Firewood (sale), cords	868	2,172
Hidos	2	.7	Fence rails (use), cords (use), cords	1,050	2,417
Honey, lbs.	347	71	Hoop poles (sale)	72,800	232
Manure, cords Wool, merino ibs.	1,423	6,489 17	Lumber (sale), M ft. (use), M ft.	213 71/2	2,529
Wool: other than merino	50	1,	Posts, fence (use),	20 2	99 1
or Saxony, lbs.	100	18	Posts, fence (use),	643	258
Dairy Products.		\$23,430	Wooden Goods.		\$2,308
Butter (sale), lbs.	15,956	4,244	Barrels, half (sale),	4,450	700
(use), lbs.	12,383	3,105	Hoops (sale),	146,600	681
Cream, gals.	224	169	Hoops, hail keg (sale).	114,000 113,100	543 384
Milk, gals.	139,335	15,912	Hoops, nan keg (sale),	113,100	99#
Food Products.		\$1,591	Other Products.		\$219
Canned fruit (sale), lbs.	120	15	Chairs, cane seating	25	197 10
(use), lbs.	1,500	247	Hops, lbs. Seeds, garden, field, and	20	10
Catsup (use) gts.	54	19	Hower hbs.	2	5
Dried fruit (use), lbs.	40	4	Soft soap (use), bbls.	2	7
	195	330			
Maple molasses (sale), gals. (use), gals.	6 17	17	Cereals.		\$2,377
Pickles (sale), bbls.	1 12	107	Barley, bu.	117	101
(use), bbls.	11/2	13	Buckwheat, bu. Corn, Indian bu.	14	10
Vinegar (sale), gals.	2,827	673	Corn, Indian bu.	3,134	1,768
(use), gals.	803	160	Oats, bu.	148	171 90
			Oats, bu.	188 316	237
Hothouse and Hothed Products.		\$6	ityc, · · · · · · · · · · · · · · · · · · ·	010	201
Celery plants,	36	1	Fruits, Berries, and Nuts.	• •	\$13,006
Tomato plants,	21	5	Apples, bu.	13,217	3,931
	1	i '	Blackberries,	5,965	460
Liquors and Beverages.	1	\$1,327	Blueberries, qts.	18,843	1,516
			Butternnts, bu.	46	29
Cider (sale), gals.	5,842 5,244	582 513	Cherries, bn. Chestnuts, bn. Crab-apples, bu. Crauberries, bbls.	19 55	49 145
(use), gals. Cider, boiled (use), gals.	82	42	Crah apples bu.	29	22
Wine (sale), gals.	138	140		98	488
(use), gals.	30	50	Cramberries, bbls. Currants,	229	23
			Grapes, bu.	91	154
Nursery Products.		\$35	lbs. \\ Huckleberries, qts.	6,140	380 5
v			Melons,	60	3
Trees, ornamental	19	32	D. ave	124	181
Vines,	5	3	Plums bu.	16	31
	1		Raspberries, qts.	14,392	2,320
Poultry Products.	1	\$5,240	Shellbarks, bu. Strawberries, qts.	87 35,975	$\frac{145}{3,105}$
	19,818	3,915	Strawberries, qts. Thimbleberries, qts.	180	3,105 19
fancy doz.	65	108	This section, the quarter	•••	10
Feathers, lbs.	103	18	Hay, Straw, and Fodder.		\$32,142
Eggs, doz. fancy doz. Feathers, lbs. Manure, hen and bird . bu.	515	193			
Poultry, dressed: chickens, lbs. Poultry, dressed: turkeys, lbs.	5,676 12	1,004 2	Hay, elover tons English tons	83½ 1,122½	1,296 21,115
round varessed : turkeys. Ins.	1 12	1 2 1	Laguen tons	و څخشلوا ا	اللوات

County of Middlesex. Town of Townsend — Concluded.

PRODUCTS AND PROPERTY.	Quantity	Value	PRODUCTS AND PROPERTY.	Quantity	Value
Hay, Straw, and Fodder—Con.			Machines, Implements, etc Con.		
Hay, meadow tons	237 12	\$2,274	Feed cutters,	9	\$202
millet tons	12	110	Harrows,	131	652
not classified, tons Straw, tons	1041/2 28	1,042 328	Hay cutters,	65 6	233 175
Fodder, barley tons	261/2	187	Horse hoes,	13	71
corn tons	7373,	4,254	Horse powers,	3	95
dry tons	261 <sub>2</sub>	228 977	Horse rakes,	24	1,372
oattons	73 8½	78	Manure spreaders,	3	265
Beets (for stock), bu.	80	28	Mowing machines,	44	1,720
Turnips (for stock), bu.	900	225	Plows,	275	1,430 56
Meats and Game.		\$4,770	Seed sowers,	13	40
Beef, lbs.	11,150	743			
Pork, lbs.	55,527	3,331	Domestic Animals, etc.		\$43,527
Tripe, lbs.	60	3	Bees (swarms of),	49	246
Veal, lbs.	9,945	693	Bulls,	12	340
T7 4 - 1.7		60 101	Calves,	80	707
Vegetables.		\$8,121	Colts,	20	2,450 153
Asparagus, b'nch's Beans, bu.	8,150 216	689 418	Ducks,	25	18
Beans, bu. string and shell . bu.	281/2	24	Heifers,	86	1,730
Beet greens, bu.	15	10	Hens and chickens,	6,729 179	3,464 2,116
Beets, table bu. Cabbage, heads	118 3,395	60 206	Hogs,	197	15,978
Cabbage, heads Carrots, bu.	1,692	466	Lambs,	5	14
Corn, green bu.	285	149	Milch eows,	397	14,582
Cucumbers, bu.	20	12	Oxen,	16	1,075 553
Lettuce, heads	260 50	2	Sheep: other than merino or	1	
Onions, bu.	530	405	Saxony,	14	34
Parsnips, bu.	16	14	Turkeys,	12	18 49
Pease, bu.	12 61	10 65	Other animais,	-	1 45
Potatoes, bu.	5,720	2,948			
Pumpkins, lbs.	47,250	370	Fruit Trees and Vines.		\$24,021
Rhubarb, !bs.	140	3	Apple,	11,124	15,550
Squasbes, lbs. Tomatoes, bu.	17,550 35	182 19	Butternut,	74	98
Turnips, table bu.	534	222	Cherry,	221	398
Not classified,	-	1,845	Chestnut,	476 91	804 102
			Hickory,	17	39
Property.		1	Mulberry,	3	3
rioperty.			Peach,	4,725 1,148	1,601 1,488
Land. acres	14,3051/4	\$308,013	Pear,	516	435
Cultivated:			Quince,	54	55
Hay (used for), acres	1,79714	78,212 21,530	Shellbark,	198	410 131
Principal crops (nsed for), acres Market gardens, acres	4233 111/2		Walnut,	254 4,615	2,907
Orchards, aeres	1443	9,220	Grape vines,	1,010	2,001
Other cultivated, acres	661/2	3,790		<u> </u>	i
Uncultivated:	1		A		
Permanent pasture, acres	3,53014	41,608	Aggregates.		
Other unimproved, acres	2,132	16,016	Products.		2111 025
Unimprovable, acres	243	2,879	170aucis.		\$111,635
	1	1	Animal products,		6,617
Woodland:	1	42,689	Dairy products,	• •	23,430 1,591
Woodland: Over 50 years' growth. acres	1.037	42.000			
Woodland: Over 30 years' growth, acres Of 30 years or less, . acres	1,037 4,920	91,384	Food products, Hothouse and hothed products,		6
Over 30 years' growth, acres			Hothouse and hotbed products, . Liquors and beverages,	: :	1,327
Over 30 years' growth, acres			Hothouse and hotbed products, Liquors and beverages, Nursery products,	: :	1,327 35
Over 30 years' growth, aeres Of 30 years or less, aeres  Euildings.	4,920	91,384	Hothouse and hotbed products, Liquors and beverages, Nursery products,		1,327 35 5,240
Over 50 years' growth, acres Of 50 years or less, acres  Euildings.  Dwelling-honses,	4,920 	\$218,420 146,350 56,475	Hothouse and hotbed products, Liquors and beverages, Nursery products, Poultry products, Wood products, Wooden goods,		1,327 35 5,240 10,446 2,308
Over 30 years' growth, acres Of 30 years or less, acres  Euildings.  Dwelling-honses, Carriage-houses,	185 186 31	\$218,420 \$218,420 \$146,350 \$6,475 2,525	Hothouse and hotbed products, Liquors and beverages, Nursery products, Poultry products, Wood products, Wooden goods, Other products,		1,327 35 5,240 10,446 2,308 219
Over 50 years' growth, aeres of 50 years or less, acres  Buildings.  Dwelling-honses, Barns,	185 186 31 6	91,384 \$218,420 146,350 56,475 2,525 850	Hothouse and hotbed products, Liquors and beverages, Nursery products, Poultry products, Wood products, Wooden goods, Other products, Cereals,		1,327 35 5,240 10,446 2,308 219 2,377
Over 30 years' growth, acres Of 30 years or less, acres  Euildings.  Dwelling-honses, Carriage-houses,	185 186 31 6 9	91,384 \$218,420 146,350 56,475 2,525 850 775 2,000	Hothouse and hotbed products, Liquors and beverages, Nursery products, Poultry products, Wood products, Wooden goods, Other products, Cereals, Fruits, berries, and nuts,	: :	1,327 35 5,240 10,446 2,308 219 2,377 13,006
Over 30 years' growth, acres Of 30 years or less, acres  Euildings.  Barns,	4,920 	\$218,420 146,350 56,475 2,525 850 775 2,000 405	Hothouse and hotbed products, Liquors and beverages, Nursery products, Poultry products, Wood products, Wooden goods, Other products, Cercals, Fruits, berries, and nuts, Hay, straw, and fodder, Meats and game,		1,327 35 5,240 10,446 2,308 219 2,377 13,006 32,142 4,770
Over 30 years' growth, acres Of 30 years or less, acres  Euildings.  Dwelling-honses, Barns. Carriage-houses, Cider mills, Granaries. Granaries. Grist and saw mills, Hen-houses, Lec-hous	4,920 	\$218,420 146,350 56,475 2,525 850 775 2,000 405 315	Hothouse and hotbed products, Liquors and heverages, Nursery products, Poultry products, Wood products, Wooden goods, Other products, Cereals, Fruits, berries, and nuts, Hay, straw, and fodder,	: :	1,327 35 5,240 10,446 2,308 219 2,377 13,006 32,142 4,770
Over 50 years' growth, acres Of 50 years or less, acres  Buildings.  Dwelling-honses, Barns. Carriage-houses, Cider mills, Granaries, Grist and saw mills, Hen-houses, Icc-houses, Outbuildings,	185 186 31 6 9 3 13 9	\$218,420 146,350 56,475 2,525 850 775 2,000 405 315 380	Hothouse and hotbed products, Liquors and beverages, Nursery products, Poultry products, Wood products, Wooden goods, Other products, Cercals, Fruits, berries, and nuts, Hay, straw, and fodder, Meats and game,	: :	1,327 35 5,240 10,446 2,308 219 2,377 13,006 32,142 4,770
Over 30 years' growth, acres Of 30 years or less, acres  Euildings.  Dwelling-honses, Barns. Carriage-houses, Cider mills, Granaries. Granaries. Grist and saw mills, Hen-houses, Lec-hous	4,920 	\$218,420 146,350 56,475 2,525 850 775 2,000 405 315	Hothouse and hotbed products, Liquors and beverages, Nursery products, Poultry products, Wood products, Wooden goods, Other products, Cercals, Fruits, berries, and nuts, Hay, straw, and fodder, Meats and game, Vegetables,	: :	1,327 35 5,240 10,446 2,308 219 2,377 13,006 32,142 4,770 8,121
Over 30 years' growth, acres Of 30 years or less, acres  Euildings.  Barns, Carriage-houses, Cider mills, Granaries, Grist and saw mills, Hon-houses, Ice-houses, Stechouses, Stechouses, Stechouses, Steckouses,	185 186 31 6 9 3 13 9 8	\$218,420 146,350 56,475 2,525 850 775 2,000 405 315 380 2,440	Hothonse and hotbed products, Liquors and beverages, Nursery products, Poultry products, Wood products, Wooden goods, Other products, Ernits, berries, and nuts, Hay, straw, and fodder, Meats and game, Vegetables,  Property.	: :	1,327 35 5,240 10,446 2,308 219 2,377 13,006 32,142 4,770 8,121 \$615,093
Over 30 years' growth, acres Of 30 years or less, acres  Euildings.  Barns, Carriage-houses, Cider mills, Granaries, Grist and saw mills, Hon-houses, Ice-houses, Cuthenidings, Sheds, Sheds, Other buildings, Shops, Other buildings,	185 186 31 6 9 3 13 9 8	\$218,420 146,350 56,475 2,525 850 775 2,000 405 315 380 2,440 5,105 800	Hothouse and hotbed products, Liquors and heverages, Nursery products, Poultry products, Wood products, Wooden goods, Other products, Cereals, Fruits, berries, and nuts, Hay, straw, and fodder, Meats and game, Vegetables,  Property. Land,		1,327 35 5,240 10,446 2,308 219 2,377 13,006 32,142 4,770 8,121 \$615,093
Over 30 years' growth, acres Of 30 years or less, acres  Euildings.  Dwelling-honses, Barns Carriage-houses, Cider mills, Granaries, Grist and saw mills, Hen-houses, Lee-honses, Outbuildings, Shops,	185 186 31 6 9 3 13 9 8	\$218,420 146,350 56,475 2,525 850 775 2,000 405 315 380 2,440 5,105 800 \$21,112	Hothouse and hotbed products, Liquors and beverages, Nursery products, Poultry products, Wood products, Wooden goods, Other products, Cereals, Fruits, berries, and nuts, Hay, straw, and fodder, Meats and game, Vegetables,  Property. Land, Buildings, Machines, implements, etc.,	: :	1,327 35 5,240 10,446 2,308 2,377 13,006 32,142 4,770 8,121 \$615,093 308,013 218,420 21,112
Over 30 years' growth, acres Of 30 years or less, acres  Euildings.  Barns, Carriage-houses, Cider mills, Granaries, Grist and saw mills, Hon-houses, Ice-houses, Cuthenidings, Sheds, Sheds, Other buildings, Shops, Other buildings,	185 186 31 6 9 3 13 9 8	\$218,420 146,350 56,475 2,525 850 775 2,000 405 315 380 2,440 5,105 800	Hothouse and hotbed products, Liquors and beverages, Nursery products, Poultry products, Wood products, Wooden goods, Other products, Cercals, Fruits, berries, and nuts, Hay, straw, and fodder, Meats and game, Vegetables,  Property.  Land, Buildings,		1,327 35 5,240 10,446 2,308 219 2,377 13,006 32,142 4,770 8,121 \$615,093 308,013 218,420

COUNTY OF MIDDLESEX. TOWN OF TYNGSBOROUGH.

PRODUCTS AND PROPERTY.	Quantity	Value	PRODUCTS AND PROPERTY.	Quantity	Value
Products.			Fruits, Berries, and Nuts.		\$5,519
Animal Products.		\$5,230	Apples, bu.	15,176	3,960
	2	1	Barberries, bu.	3	4
Beeswax (use), lbs.	165	183	Blackberries, qts.	833	85
Caif skins,	10	1	Blueberries, qts.	1,513	176 28
Hides,	11	41	Cherries bu	39 1	23
Honey, lbs.	970	91	Crab-apples bu.	61	58
Manure, cords	841	4,830	Cranberries, bbls.	51	195
Wool: other than merlno	2	2	Currants, qts.	49	6
or Saxony, lbs.	115	28	Blueberries,   qts.     Butternuts,   bu.     Cherries,   bu.     Crab-apples,   bu.     Cranberries,   bbls.     Currants,   qts.     Grapes,   bu.     bs.	12834 1,165	121 56
Dairy Products.		\$25,368	Huckleberries, qts. Melons, Pears. bu. Plums, bn. Raspberries, qts. Strawberries, qts. Thimbleberries, qts.	712 4,600	56 355
Butter (sale), lbs.	6,743	1,678	Pears bn.	61	57
(use) lbs.	3,272	782	Plums, bu.	. 1	5
Cream, gals.	10	8	Raspberries, qts.	1,000	200
Milk, gals.	193,067	22,900	Strawberries qts.	1,376 40	151 4
Food Products.		\$1,189			
Canned fruit (use), lbs.	1,296	172	Hay, Straw, and Fodder.		\$21,341
Catsup (use), qts.	9	3	Hay, clover tons	84	1,152
Catsup (use), qts. Dried fruit (use), lbs.	455	33	English tons	799	13,298
Ice, tons	307	252	meadow tons millet tons	31312	2,980 42
Hole Title (use), tons Maple sugar (use), lbs. Pickles (sale), bbls. (use), bbls.	30	5 11	not classified tons	2013	280
(use), bbls.	112	37	Straw, tons	17%	279
Vinegar (sale), gals.	3,235	510	Straw, tons Fodder, barley tous	24	258
(use), gals.	366	66	eoru tons	13113	1,038
			dry tons	8912 10212	525 1,088
Hothouse and Hotbed Products.		\$11	Fodder, barley tous eoru tous dry tons oat tons rye tons	26	247
Cabbage plants,	5,000	5		206	45
Tomato plants,	500	6	Beets (for stock), bu. Turnips (for stock), bu.	474	109
Liquors and Beverages.		\$1,635	Meats and Game.		\$2,552
Cider (sale), gals.	12,142	790	Beef, lbs.	8,150	528
(use), gals. Cider, boiled (sale), gals. (use), gals.	6,176	423	Mutton, lbs.	140	13
Cider, boiled (sale), gals.	128 92	64 38	Pork, lbs.	23,373	1,447 543
Wine (sale), gals,	179	256	Veal, lbs. Game, wild lbs.	5,670 110	21
Wine (sale), gals. (use), gals.	39	61	Cambe, wild:	110	
			Vegetables.		\$5,353
Nursery Products.		\$23	Asparagus, b'neh' Beans, bu.	3 220	26
Shrubs,	500	15	Beans, bu.	2491/2	436 26
Trees, fruit	50	8	string and shell . bu. Beets, table bu.	21 128	76
	1	į l	Cabbage, beads	9,311	301
Poultry Products.	1	\$3,960	Carrots, bu.	101	38
Eggs, doz.	12,150	2,697	Corn, green bu. Cucumbers, bu.	241	177
faney doz.	3	6	Cucumbers, bu.	28612	282 11
reatners,	10	5	Dandelions bu.	900	11
Manure, hen and bird . bu.	853	326	Horse radish, lbs.	30	3
Poultry, dressed : chickens, lbs.	5,352 310	868 58	Onions bu.	229	197
Poultry, dressed: turkeys, lbs.	510	00		45	31
Wood Products.	1.	\$7,430	Parsnips, bu. Pease, bu.	100	6
4 4 4 1 3	69	17	green bu. Peppers, bu.	138	131
Ashes (sale), bu.	641	153	Potatoes bu.	5,018	2,457
Firewood (sale) cords	1,018	3,177		53,175	357
(use), cords	710	2,081	Rhubarb, lbs.	875	4
Ashes (safe),	8	1 1	Pumpkins   10s.   Rhubarb   10s.   Squashes   10s.   Tomatoes   10s.   Turnips   table   5u.   Not classified	16,320 106	218 44
Lumber (sale), M ft. (use), M ft.	17823		Tomatoes, bu.	353	185
(use), M ft. Posts, fence (use),	139	103 17	Not classified,	3,3	392
	103	1			
Wooden Goods.		\$28	Property.	0.0504	
Axe handles (sale),	12	2	Land. acres	8,67214	\$198,400
(use),	2 000	3	Cultivated: Hay (used for), acres	1,38434	48,173
Hoops, barrel (sale),	3,000 2,000	15 8	Principal crops (used for), acres	281	11,455
Hoops, nail keg (sale),	2,000	3	Market gardens, acres	4	200
Other Products.		\$7	Nurseries, acres	2 2	180
Hops, lbs.	33	7	Orchards, acres Other cultivated, acres	12214 411 <sub>2</sub>	5,135 1,475
		\$3,118	Uncultivated:	41.5	1,310
Cereals.			Permanent pasture, acres	2,3745	87,023
Buckwheat, bu. Corn, Indiau bu.	3 604	9 112	Other unimproved, acres	36814	4,552
	3,604 766	2,112 706	Unimprovable, acres	187	1,170
Oats, bu.	181	79	Woodland:		
	1 01017		Over 30 years' growth, . acres	505	29,285
Rye, bu. Wheat, bu.	210½ 20	16S 10	Of 30 years or less, acres	3,40112	59,752

\$798

5

## AGRICULTURAL PRODUCTS AND PROPERTY — Continued. COUNTY OF MIDDLESEX. TOWN OF TYNGSBOROUGH — Concluded.

PRODUCTS AND PROPERTY.	Quantity	Value	PRODUCTS AND PROPERTY. Quant	ity Value
Buildings.		\$145,554	Domestic Animals, etc.—Con.	
Dwelling-houses,	88	83,600	Turkeys,	5 841
Barns,	81	44,500	Other animals,	- 45
Carriage-houses,	36	4,625		
Granaries,	22	1,827	Fruit Trees and Vines.	. \$20,164
Hen-houses,	5	245		
Ice-houses,	10	255	Apple, 6,93	
Outbuildings,	29 44	812 1,390		7 93 6 17
Sheds,	15	2,325		6 12
Stables,	5	1,250		1 140
Other buildings,	_	4,425		5 20
g-,		,		5 22
	1		Pear, 24	
Machines, Implements, etc.		\$12,848		2 121
G		0.501		7 7
Carts, wagons, harnesses, etc., Cultivators,	63	8,591 250		0 20 4
Feed cutters,	8	40	Walnut,	
Harrows,	90	414	Grape vines,	2 000
Hay cutters,	29	107		
Horse hoes,	6	25	Aggregates.	
Horse powers,	3	53	Aggregates.	
Horse rakes,	26	355	Products.	\$82,764
Implements,	1	841	Animal products,	
Mowing machines,	40 136	1,338 608	Dairy products,	5,230
Plows,	150	31	Food products,	1,189
Other machines,	1 -	195	Hothouse and hothed products,	. 11
other inactiones,	_	139	Liquors and beverages,	1,635
			Nursery products,	. 23
Domestic Animals, etc.	1	\$30,688	Poultry products,	3,960
Domestic Intimates, coc.	1	1 '	Wood products,	7,430
Bees (swarms of),	43	178	Wooden goods,	28
Bulls,	11	223	Other products,	3.118
Calves,	56 3	359	Fruits, berries, and nuts,	5,519
Colts,	26	280 138	Hay, straw, and fodder,	21,341
Dogs,	62	1,200	Meats and game,	2,552
Hens and chickens,	3.084	1,726	Vegetables,	5,353
Hogs,	68	1.053		
Horses,	104	9,080	Property.	\$407,654
Milch cows,	378	14,685	Land,	. 198,400
Oxen,	16	1,210	Buildings,	<b>1</b> 45,554
Pigs,	62	375	Machines, implements, etc.,	12,848
Sheep: other than merino or			Domestic animals, etc.,	30,688
Saxony,	20	95	Fruit trees and vines,	20,164

#### Products. Nursery Products. \$129 Animal Products. \$2,944 Trees, fruit . 200 125 ornamental 4 4 2,944 Manure, . . . cords 4741/2 Poultry Products. Dairy Products. \$6,183 \$21,454 Eggs, faney . 19,270 4,762 $\frac{200}{710}$ . doz. Butter (sale), . . . lbs. 515 20 . lbs. 10 (use), 2,566 · doz. game but Manure, hen and bird but Poultry, dressed : chickens, 1bs. Poultry, dressed : other than chickens, geese, and turbers. lbs. Cream,. . . gals. . doz. 12 112,117 $29.54\tilde{2}$ 947 192 Milk, . . gals. 5,052 951 Food Products. \$323 Canned fruit (use), . . lbs. 1,395 237 Pickles (use), . Vinegar (sale), . (use), . . bbls. 1,765 252 $5\hat{2}$ . gals. 150 30 \$951 Wood Products. Ashes (use), . Firewood (sale), . (use), . Greenhouse Products. \$815 10 3 . Ես. . cords 95 405 Flowers, leaves, and vines, cut . 300 . cords 117 482 Plants, flowering and other 515 Lumber (use), M ft. 1 175 10 51 Posts, fence (use), Hothouse and Hothed Products. **\$**30 Cabbage plants, . 3,000 20 \$160 Other Products. Tomato plants, . 300 10 80 160 Hotbed mats (use), .

\$221

93

116

12

Barley,

Buckwheat,

936

6

1,160

Cereals.

. bu.

. bu.

Liquors and Beverages.

. gals.

. gals.

Cider (sale),

(use),. Wine (sale), COUNTY OF MIDDLESEX. TOWN OF WAKEFIELD.

## ${\tt AGRICULTURAL\ PRODUCTS\ AND\ PROPERTY-Continued.}$

COUNTY OF MIDDLESEX. TOWN OF WAREFIELD - Concluded.

PRODUCTS AND PROPERTY.	Quantity	Value	PRODUCTS AND PROPERTY.	Quantity	Value
Cereals — Con.			Land - Con.		
Corn, Indian bu.	961	\$581	Woodland:		
pop bu.	14	29	Over 30 years' growth, acres		\$4,560
Rye, bu.	210	171	Of 30 years or less, . acres Not classified, acres	594 273½	21,615 9,005
Emilto Romino and Vita		\$3,517	Not classified, acres	21072	2,000
Fruits, Berries, and Nuts.			Buildings.		\$118,325
Apples, bu. Barberries, bu.	2,425	819	Dwelling-houses,	57	88,250
Dlaabbanniaa	410	60	Barns,	54 8	17,775 1,215
Blueberries, qts. Cherries, bu. Crab-apples, bu. Cranberries, bbls. Currants, qts. Grapes, bu.	65	5	Hen-houses,	41	2,050
Cherries, bu.	81/2	20 6	Outbuildings,	5	450
Cranherries bbls.	336	1,213	Sheds	17	1,095
Currants, qts.	320	31	Stobles	11 5	640 4,250
Grapes, bu.	10132	128	Shops,	-	2,600
lbs. (	1,020 405	32 43			
Melons.	125	12	Machines, Implements, etc.		\$7,918
Pears, bu.	275	236	Carts, wagons, harnesses, etc.,		5,424
Plums, bu.	2½ 5	8	Cultivators,	37	191 28
Quinces, Du.	596	17 108	Feed cutters,	3 29	163
Shellbarks bu.	10	30	Hay cutters,	18	64
Huckleberries, qts.  Melons, qts.  Melons, bu. Plums, bu. Quinces, bu. Raspberries, qts. Shellbarks, bu. Strawberries, qts.	6,100		Harrows, Hay cutters, Hay tedders, Horse rakes,	4	125
			Horse rakes,	10	190 421
Hay, Straw, and Fodder.			Mowing machines,	17	775
Hay, clover tons	2	40	Plows,	77	398
English tons	371 100	7,506 969	Seed sowers,	5	29
mendow . tons not classified, . tons Straw, . tons Fodder, barley . tons corn . tons dry . tons oat . tons Deets (for stock) . bu. Turning (for stock) . bu.	37	610	other machines,		110
Straw, tons	12½	251	Domestic Animals, etc.		\$18,889
Fodder, barley tons	20	90	Bulls,	4	170
corn tons	1041/2	534 186	Calves	10	101
oat tons	23	121	Colts,	7	395
rye tons	17	85	Ducks	30 59	295 63
Beets (for stock), bu.	53 739	16 170	Guinea fowls,	13	6
Turnips (for stock), bu.	159	170	Hens and chickens,	8	150
Meats and Game.		\$2,130	Hens and chickens,	4,253 49	2,930 650
Beef, lbs.	12,900	903	Hogs,	59	6,333
Pork, lbs.	14,918	1,018	Milch cows,	157	7,310
Veal, lbs.	2,520	207	Horses, Milch cows, Pigeons,	121	130
77 4 . 77		05.001	Pigs,	113	351 5
Vegetables.		\$5,281			070 717
Asparagus, b'nch Beans, bu.	's 785 104	110 209	Fruit Trees and Vines.	1	
string and shell . bu.	141	136	Apple,	2,192 26	6,777
Beets, table bu. Cabbage, heads	127	92	Cherry,	20	24
Cabbage, heads	14,386	862	Peach,	224	189
Cabbage, heads Carrots, bu. Celery, b'nch Corn, green bu. Cucumbers, bu.	a 435 820	182 75	Pear,	817	2,256
Corn, green bu.	4.0075	422	Plum,	69 119	63 126
Cucumbers, bu.	131/4	15	Shellbark,	24	130
Dandelians hu	21,050	213 11	Grape vines,	443	517
Onions, bu.	48	48			!
Pease, green bu.	339	495	A		1
Dandellons, bu. Onions, bu. Pense, green bu. Potatoes, bu. Pumpkins, lbs. Rhubarb, lbs. Squashes, lbs. Tomatoes, bu. Turnips, table bu. Not classified.	3,011 5,700	1,818 38	Aggregates.		1
Rhubarb	1,600	36	Products.		\$55,544
Squashes, lbs.	6,250	75	Animal products,		2,944
Tomatoes, bu.	366	208	Dairy products,		21,454
Turnips, table bu.	192	88 148	Food products,		323
Not classified,	-	148	Greenhouse products,		815 30
		1	in mornouse and notned products, .		221
		1	Liquors and beverages.		
Property.			Nursery products,	: :	129
	2 1601/	\$174 959	Liquors and beverages,		129 6,183
Land. acres	2,46212	\$174,252	Liquors and beverages,		129 6,183 951
Land. acres Cultivated:	1		Liquors and beverages,		129 6,183 951 160 798
Land. acres Cultivated: Hay (used for), acres Principal crops (used for), acres	29534 12134	42,157 18,817	Liquors and beverages,	: :	129 6,183 951 160 798 3,517
Land. acres Cultivated: Hay (used for), acres Principal crops (used for), acres Market gardens, acres	29534 12134 134	42,157 18,517 300	Liquors and beverages, Nursery products, Poultry products, Wood products, Other products, Cereals, Fruits, berries, and nuts, Ilay, straw, and fodder,		129 6,183 951 160 798 3,517 10,608
Land. acres Cultivated: Hay (used for), acres Principal crops (used for), acres Market gardens, acres Nurseries, acres	$\begin{array}{c} 29534 \\ 12134 \\ 1^{1}4 \\ 2 \end{array}$	42,157 18,817 300 100	Liquors and beverages, Nursery products, Poultry products, Wood producte, Other products, Cereals, Fruits, berries, and nuts, Hay, straw, and fodder, Meats and game,	: :	129 6,183 951 160 798 3,517 10,608 2,130
Land. acres Cultivated: Hay (used for), acres Principal crops (used for), acres Market gardens, . acres Nurseries, . acres Orchards . acres	295% 121% 114 2 191%	42,157 18,817 300 100 2,975	Liquors and beverages, Nursery products, Poultry products, Wood products, Other products, Cereals, Fruits, berries, and nuts, Hay, straw, and fodder, Meats and game, Vegetables,		129 6,183 951 160 798 3,517 10,608 2,130 5,281
Land. acres Cultivated: Hay (used for), acres Principal crops (used for), acres Market gardens, . acres Nurseries, . acres Orchards . acres	295% 121% 114 2 191%	42,157 18,517 300 100 2,975 75	Liquors and beverages, Nursery products, Poultry products, Wood producte, Other products, Cereals, Fruits, berries, and nuts, Hay, straw, and fodder, Meats and game,		129 6,183 951 160 798 3,517 10,608 2,130 5,281 \$329,531
Land. acres Cultivated: Hay (used for), acres Principal crops (used for), acres Market gardens, acres Kurseries, acres Orchards, acres Seed gardens, acres	$\begin{array}{c} 29534 \\ 12134 \\ 1!4 \\ 2 \\ 19)2 \\ 1\end{array}$	42,157 18,517 300 100 2,975 75	Liquors and beverages, Nursery products, Poultry products, Wood products, Other products, Cercals, Fruits, berries, and nuts, Hay, straw, and fodder, Meats and game, Vegetables,  Property. Land,		129 6,183 951 160 798 3,517 10,608 2,130 5,281 \$329,531 174,252
Land. acres Cultivated: Hay (used for), acres Principal crops (used for), acres Market gardens, . acres Nurseries, . acres Orchards, acres Seed gardens, . acres Other cultivated, . acres	$\begin{array}{c} 295\%\\ 121\%\\ 121\%\\ 21\%\\ 219\%\\ 11\\ 183\%\\ \end{array}$	42,157 18,817 300 100 2,975 75 22,493	Liquors and beverages, Nursery products, Poultry products, Wood producte, Other products, Cereals, Fruits, berries, and nuts, Hay, straw, and fodder, Meats and game, Vegetables,  Property. Land, Buildings,		\$329,531 \$3517 10,608 2,130 5,281 \$329,531 174,252 118,325
Land. acres Cultivated: Hay (used for), acres Principal crops (used for), acres Market gardens, . acres Orchards, acres Seed gardens, . acres Other cultivated; Permanent pasture, . acres	295% 121% 1121% 1121% 122 191% 1 1833%	42,157 18,517 300 100 2,975 75 22,493	Liquors and beverages, Nursery products, Poultry products, Wood products, Other products, Cereals, Fruits, berries, and nuts, Hay, straw, and fodder, Meats and game, Vegetables,  Property. Land, Buildings, Machines, implements, etc.,		129 6,183 951 160 798 3,517 10,608 2,130 5,281 \$329,531 174,252 118,325
Land. acres Cultivated: Hay (used for), acres Principal crops (used for), acres Market gardens, acres Nurseries, acres Orchards, acres Seed gardens, acres Other cultivated, acres	29534 12134 114 2 1932 1 18334 43434 4723	42,157 18,517 300 100 2,975 75 22,493	Liquors and beverages, Nursery products, Poultry products, Wood producte, Other products, Cereals, Fruits, berries, and nuts, Hay, straw, and fodder, Meats and game, Vegetables,  Property. Land, Buildings,		129 6,183 951 160 798 3,517 10,608 2,130 5,281 \$329,531 174,252 118,325

COUNTY OF MIDDLESEX. CITY OF WALTHAM.

Products	PRODUCTS AND PROPERTY.	Quantity	Value	PRODUCTS AND PROPERTY.	Quantity	Value
Animal Products.	Products			Fuvita Pannisa and Vista Con		
Calf skins,   1   1   1   1   1   1   1   1   1			\$11,994	Mangoes, bu.	734	
Honey   Namuru   Na	Calf skins,	I		Peaches, bu.		8
Mauric,   cords   1,0711;   11,222   Quinces   Dutry Products   S\$4,612   Stellharks   Dit   1,002   2,235   Stellharks   Dit   1,002   2,235   Stellharks   Dit   1,002   2,235   Stellharks   Dit   1,002   2,235   Stellharks   Dit   Dit   Dit   Dit   Stellharks   Dit	Hides,	5		l'ears, bu.	1,512	
Datter (salc.)   lbs.   250   62   Strawberries,   quis.   20,10   2,255	Manure, cords	1,97114		Quinces, bu.		56
Dutter (sale)	Dairy Products			Raspberries, qts.		200
Cream,   gals   2,803   St.	·	250		Strawberries,		2,258
Milk	(use), lbs.	2,803	814	Hay, Straw, and Folder.		\$17 100
Canned fruit (use),   lbs.   146   25   25   25   25   25   25   25   2	Cream, gals.				1	
Cansender fruit (usec), qfs. 13 dec. composition of the composition of				English tous	1,62512	30,523
Catsing (use)		1		millet tons	91	1.205
Pickles (sale)   bbls   13   112	Catsup (use), qts.	13	4	not classified, tons		2,320
Common   C	Ice, tons			Fodder, barlev tons	551g	757
Called   Careenhouse Products   Called   Careenhouse Products   Called   Careenhouse Products   Called   Careenhouse Products   Called   Careenhouse Products   Called   Careenhouse Products   Called   Careenhouse Notice   Called   Careenhouse Notice   Called   Careenhouse Notice   Called   Careenhouse Notice   Called   Careenhouse   Called   Careenhouse   Called   Careenhouse   Called   Careenhouse   Called   Careenhouse   Called   Careenhouse   Called   Careenhouse   Called   Careenhouse   Called   Careenhouse   Called   Careenhouse   Called   Careenhouse   Careenhou	(use), bbls.	31/3	41	corn tons		3,518
Second   S	vinegar (saie), gais.			oattons	95	1,360
Core   Plants, flowers   Core   Plants, flowering and other   -				Beets (for stock) bu.	9,00g	
Plants, slowering and other   -   2,270     Meats and Game.     \$2,000						
Hothouse and Hotbed Products.   \$1,500   Cabbage plants,   \$34,150   Cabbage plants,   \$5,500   Tomato plants,   \$5,500   Tomato plants,   \$2,550   Tomato plants,   \$21,747   Total plants,   \$21,747		-		Meats and Game.		\$2,902
Cabbage plants,	Hothouse and Hothed Products.			Beef, lbs.		142
Celery plants,				Pork, lbs.	52,464	
Liquors and Beerages.   \$534   Asparagus,   b'nch's   \$7,78   521	Celery plants,	8,550	400		10	
Cider (sale)	_	24,141	1	-		
Seed   Seed				Beans, bu.		133
Perry (use)   gals				string and shell . bu.		1,858
Trees, fruit.				Reets table bu	596	286
Trees, fruit.	Nursery Products.	l	\$471	Carrots, bu.		
Trees, fruit.	<del>-</del>		- 1	Cauliflower, heads	2,300	205
Vines   Poultry Products   Section		150	150	Corn, green bu.		
Poultry Products				Cucumbers, bu.	1,827	1,286
Eggs,	Poultry Products.		\$6,736		2,078	1,525
Peathers   10	-			Horse radish, heads		0 255
Manure, hen and bird         bu.         569         180         Oyster plant, bu.         bu.         4 1 10           Poultry, dressed : chickens, lbs.         6,479         1,275         Parsiey, bu.         bu.         40         10           Wood Products.         \$1,005         \$109         \$105         Perse, bu.         454         279           Pesse, bu.         \$205         206         206         206         206         207           Other Products.         \$165         \$165         Peppers, bu.         652         277           Hotbed mats (use), condered, field, and flower.         1bs.         60         30         Squashes, bu.         1bs.         319           Seeds, garden, field, and flower.         1bs.         60         30         Squashes, bu.         1bs.         192,550         400         24           Corn, Indian         bn.         3,554         2,603         Promatocs, bu.         1bs.         192,550         1,615           Rye, bu.         bu.         62         64         Property.         Not classified,         Voic classified,         170         740           Property.         Property.         Not classified,         1,6115         1,6115         1,6115	fancy doz.	385	597	Martynias, bu.	503	1,213
Wood Products	Manure, hen and bird bu.			Onions, bu.		
Firewood (sale), cords	Poultry, dressed: chickens, lbs.	6,479	1,275	Parsiey, bu.	40	10
Firewood (sale),	Wood Products.		\$1,005	Pease, bu.		
Potatoes,				green bu.		
Radishes	(use), cords	109	588	Potatoes, bu.	11,360	6,620
Seeds, garden, tield, and flower   lhs.   60   30   Squashes.   lbs.   102,550   1,655   1,6	Other Products.		\$165	Pumpkins, lbs.	33,540	
Squashes   Squashes		82	132	Randard, lbs.	17,283	319
Cereals.   Salis   Corn, Indian	4 11	60	30	Squashes,	2,019 192,550	
Cereals.	Soft soap (use), bbls.	1	3		5,516	3,208
Property.   Property.   Rye,	Cereals.				1,000	
Rye,				Property.		
Cultivated:   Cultivated:   Hay (used for),	Rye, bu.					
Apples, bu 6,218 2,717 Barberries, bu 16 15 Market gardens, acres 1,6111 268,024 17 68,010 Barberries, bu 16 15 Market gardens, acres 100 21,715 Blackberries, qts. 588 66 Orchards, acres 21,717 21,710 Blueberries, bu 296 28 Bntternuts, bu 4 4 Cherries, bu 31 75 Uncultivated; Citron, blbs 3,015 27 Permanent pasture, acres 172 35,886 Cranberries, bu 4 22 Cranberries, bbls 4 22 Currants, qts. 8,499 727 Gooseberries, qts. 260 24 Currants, qts. 260 24 Grapes, bu 184 195 49 558 Woodland: Qver 30 years' growth, acres 115 14,100				Cultivated:		
Barberries,         bu.         16         15         Market gardens,         acres         100         21,715           Blackberries,         qts.         558         66         Orchards,         acres         45         7,510           Blueberries,         pts.         296         28         Other cultivated,         acres         172         35,886           Buternuts,         bu.         4         4         Uncultivated;         ccres         172         82,600           Citron,         lbs.         3,015         27         Permanent pasture,         acres         176         7,525           Crab-apples,         bu.         4         22         Unimproved,         acres         176         7,525           Currants,         qts.         4,490         727         Mines, quarries, pits, etc., acres         20         800           Gooseberries,         qts.         260         24         Woodland:           Marcht gardens,         acres         14,103         371         Over 30 years' growth,         acres         115         14,100	•			Hay (used for), acres		
Blackberries	Barberries, bu.	16	15	Market gardens, acres	100	21,715
Butternuts,				Orchards, acres		7,510
Citron,         lbs.         3,015         27         Permanent pasture,         acres         1,8214         82,600           Crab-apples,         bu.         4         3         Other unimproved,         acres         176         7,825         176         7,825         15,000           Currants,         qts.         8,490         727         Mines, quarries, pits, etc., acres         1972         15,000           Gooseberries,         qts.         260         24         Woodland:         20         800           Grapes,         bu.         549         558         Woodland:         14,103         371         Over 30 years' growth,         acres         115         14,100	Butternuts, bu.	4	4		*1-	00,500
Crab-apples,         bu.         4         3         Other unimproved,         acres         176         7,525           Cranberries,         bbls.         4         22         Unimproved,         acres         1971/2         15,000           Currants,         qts.         8,499         727         Mines, quarries, pits, etc., acres         20         800           Gooseberries,         qts.         260         24         Woodland:         14,103         371         Over 30 years' growth,         acres         115         14,100	Citron, lbs.		27	Permanent pasture acres	1,32114	82.600
Currants,	Crab-apples, bu.	4	3	Other unimproved, acres	176	7,525
Gooseberries,	Currants, qts.	8,490	727	Mines, quarries, pits, etc., acres		19,000
lbs.) 14,103   371   Over 30 years' growth, acres   115   14,100			24 558			
14,365 41,365 14,365	lbs.	14,103	371	Over 30 years' growth, acres		14,100
i i i	nuckieperries, qts.	525	41	Of 50 years or less, . acres	887	44,865

COUNTY OF MIDDLESEX. CITY OF WALTHAM - Concluded.

PRODUCTS AND PROPERTY.	Quantity	Value	PRODUCTS AND PROPERTY. Quantity	Value
Buildings.		\$343,461	Fruit Trees and Vines	\$20,593
Dwelling-houses,	120	210,050	Apple, 5,583	10,575
Barns,	123	96,126	Butternut,	69
Carriage-houses,	32	8,970	Cherry, 152	378
Granaries,	7	600	Chestnut, 8	1-
Greenhouses,	9	8,700	Crab-apple, 33	73
Hen-houses,	14	2,380	Hickory, 8	40
Ice-houses.	9	580	Mulhover	10
Outbuildings,	44	5.070	Nectarine,	1
Sheds	34	4,695	Peach. 4,935	2,018
Shops,	5	770	Pear,	5,078
Other buildings.	_	5,520	Plum,	126
other bullange,		0,020	Plum,	485
Muchines, Implements, etc.	1	200 907	Shellbark, 12	151
			Walnut,	62
Carts, wagons, harnesses, etc.,	96	19,988	Walnut, 28 Grape vines, 1,613	1,506
Cultivators,		480	Grape (mee)	1,000
Feed cutters,	22	156	<u></u>	!
Harrows,	116	732		i
Hay cutters,	39	284		ì
Hay tedders,	22	540		l .
Horse hoes,	15	191		
Horse rakes,	46	873	Products.	\$213,416
Implements,	-	2,686		!
Manure spreaders,	3	140	Animal products,	11,294
Mowing machines,	52	1,922	Dairy products,	84,642
Plows,	246	1,422	Food products,	685
Seed sowers,	18	140	Greenhouse products,	6,019
Other machines,	-	273	Hothouse and hothed products,	1,533
	ł		Liquors and beverages,	534
Domestic Animals, etc.		\$88,034	Nursery products,	471
Bees (swarms of),	26	207	Poultry products,	6,736
Bulls,	23	1,265	Wood products,	1,005
Calves,	80	808	Wood products, Other products, Cereals, Fruits, berries, and nuts, Hay, straw, and fodder, Meats and game, Vegetables,	165
Dogs	65	726	Cereals,	•3,115
Dogs,	89	59	Fruits, berries, and nuts,	10,57€
Geese,	16	29	Hay, straw, and fodder,	47,139
Guinea fowls.	17	6	Meats and game,	2,902
Stillien Ionio,	85	2,296	Vegetables,	36,600
Huiford	5,736	1 059		
Heiters.		4,202	1	1
Hens and chickens,			II 10 1	\$1,046,149
Hens and chickens,	382	31 555	Troperty.	(\$1,040,143
Hens and chickens, Horses	382 240	3,757 31,885	Property.	
Heners, Heners and chickens, Hogs, Horses, Wilch cows	382 240 873	39,595	Land,	564,235
Hens and chickens, Hogs, Horses, Which cows	382 240 873 8	39,595 525	Land, Buildings,	564,235 343,461
Hens and chickens, Hogs, Horses, Which cows	382 240 873 8 205	39,595 525 83	Land, Buildings, Machines, implements, etc.,	564,235 343,461 29,827
Heifers, Hogs, Horses, Horses, Milch cows, Oxen, Pigeons, Pigs, Other animals,	382 240 873 8	39,595 525	Land, Buildings,	1 ' '

### COUNTY OF MIDDLESEX. TOWN OF WATERTOWN.

\$20		Liquors and Beverages.		Products.
20	195	Cider (use), gals.	. \$3,732	Animal Products.
\$661		Poultry Products.	10 2 705 3,730	Honey, lbs. Manure, cords
537	1 010	Eggs, doz.	100 0,100	Manure, colus
48	1,818 142	Manure, hen and bird bu.	. \$10,565	Dairy Products.
70	270	Poultry, dressed: chickens, lbs. Poultry, dressed: other than	520 208 210 52	Butter (sale), lbs. (use), lbs.
6	40	chickens, geese, and turkeys, lbs.	3,885 10,305	Milk, gals.
			. \$250	Food Products.
\$15	• •	Wood Products.	250 35	Canned fruit (use), lbs.
5	25	Ashes (use), bu.	8 2	Catsup (use), qts.
10	2	Firewood (use), cords	30 150	lce, tons Pickles (use), bbls.
			200 40	Vinegar (sale), gals.
\$260	• •	Other Products.	90 20	(use), gals.
154	77	Hothed mats (use),	. \$12,000	Greenhouse Products.
82	116	Seeds, garden, field, and flower lbs.	- 9,000	Flowers, leaves, and vines, cut .
24	5	Soft soap (use), bbls.	- 3,000	Plants, flowering and other .
\$218		Cereals.	. \$479	Hothouse and Hothed Products.
152	215	Corn, Indian bu.	5,500 111	Cabbage plants,
6 <b>6</b>	98	Rye, bu.	2,177 368	Tomato plants,

COUNTY OF MIDDLESEX. TOWN OF WATERTOWN - Concluded.

PRODUCTS AND PROPERT	т.	Quantity	Valne	Products and Property.	Quantity	Value
Fruits, Berries, and Nu	its.		\$6,585	Land - Con.		
Apples,	bu.	1,045	670	Woodland:		40.55
Cherries,	bu.	12	4	Over 30 years' growth, acres Of 30 years or less, acres	52 32	\$3,500
	bu.	12	11	Of 30 years or less, acres	02	17,000
Jurrants	qts.	8,600 }	900	D		* 107 070
	qts. bu.	1,400	107	Buildings.	1	\$107,050
irapes,	Ju.	27,600	1,658	Dwelling-houses,	20	76,100
ears,		3,430	3,025	Barns,	19	31,650 1,650
Quinces, 1	bu.	28	39	Greenhouses,	16	14,000
	qts.	270	45	lee-houses,	-4	725
	bu.	620 620	9 63	Outbuildings,	8	0,050
Strawberries,	qta.	300	45	Sheds	16	3,600
immoscociiice,	q.c	000		Other buildings,	-	6,025
H vy, Straw, and Fodde	$\epsilon r$ .		\$10,141	Machines, Implements, etc.		\$9,645
		- 1	105	Carts, wagons, harnesses, etc.,		7,725
	tons	409	125 8,135	Cultivators,	20	110
	tons	12	136	Feed cutters,	6 22	19 105
	tons	25	200	Hay cutters,	6	30
not classified,		7	140 -	Hay tedders,	6	121
Straw	tons	9	210	Horse hees,	6	26
	tons	66	487	Hors: rakes,	11	159
	tons	12 5	165 70	Implements,	13	400
rye	bu.	810	293	Mowing machines,	67	461 357
Furnips (for stock),	bu.	700	180	Seed sowers,	13	107
				Other machines,	-	25
Meats and Game.			\$61	Domestic Animals, etc.	·	\$15,210
Pork,	lbs.	1,050	61	Bees (swarms of),	7	43
,			1	Dogs,	11	175
				Heiters,	12 695	250 592
Vegetables.			\$39,564	Hogs,	103	1,306
A a no wa con a	h'nah'-	17 100	1 (00	Horses,	72	8,300
Asparagus,	binch's	17,180 809	1,439 350	Milch cows,	79	4,120
string and shell .	bu.	1,461	1,291	Pigs,	114	240
Beet greets,	bu.	520	93	Other animals,	-	154
Beets, table	bu.	2.740	1,500 4,868			
'abbage,	heads 1	105,700	4,868	Fruit Trees and Vines.	1	\$16,276
arrots,	bu.	3,320	1,308	Apple,	1,072	4,250
Callitlower,	h'nab's	13,520 44,000	0.121	CBCI, II	34	127
Celery.	bu.	2,730	2,184 1,730	Chestnut, .	2	4
Corn, green	bu.	910	1.408	Crab-apple,	8	16
	١ ١	2,000	200	Peach,	2,689	11 005
Dandelions	ba.	2,750	1.637	Plum,	2,059	11,665 5
Iorse radish,	108.	10,000	325	Onince,	83	80
	heads 1	187,200 19,800	3,701 600	Shellbark,	4	20
Onions,	bu.	1,460	1,335	(Arana vines	25	39
Parsley,	bu.	200	1,335		_1	1
Parsnips,	bu.	1,125	560			
Pease,	bu.	300	300	A marrows to a		
green	bu.	2,044	2,206	Aggregates.		
Peppers,	bu.	\$40 1,795	265 1,039	Products.		\$84,551
Radiches,		2,400	235			
Rhubarb,	lbs.	19,400	534	Animal products,		3,732 10,565
Spinach,	bu.	6,900	2,848	Pairy products,		10,565 250
Squashes,	lbs.	199,800	2,350	Greenhouse products,		12,000
Tomatoes,	bu.	7,130	3,562	Hothouse and hothed products,		479
Turnips, table	bu.	525	218	C. Lionors and barear ares		20
	1			Poultry products,		661
<b>T</b>				Wood products,		15
Property.				Other products,	• • •	260 218
	- 1			Fruits, berries, and nuts.		6,555
Land.	acres	757	\$406,500	Fruits, berries, and nuts, Hay, straw, and fodder,.		10,141
Cultivated:			1	Meats and game,		61
Hay (used for), :	acres		194.330	Vegetables,		39,564
Principal crops (used for), a	acres	8658	41,520			,
Market gardens,	acres	133	85,200	Duanante		A101.00=
Orchards,	acres	11	6,700	Property.		\$554,681
				Land,	• • •	406,500 137,050
	1					101,000
Uncultivated:				Machines, implements, etc		
Permanent pastnre,	acres	99	54,100	Machines, implements, etc., . Domestic animals, etc., .		9,645 $15,210$
Permanent pastnre,	acres acres	99 2878	54,100 4,150		· · · ·	9,645

COUNTY OF MIDDLESEX. TOWN OF WAYLAND.

PRODUCTS AND PROPERTY.	Quantity	Value	PRODUCTS AND PROPERTY.	Quantity	Value
Products.			Fruits, Berries, and Nuts - Con.		
Animal Products.		\$15,342	Melons,	425	\$40
	35	\$ 10,012	Pears, bu.	428	275
Honey, lbs. Manure, cords	2,200	15,334	Quinces, bu. Raspberries,	$\frac{6}{1,475}$	11 266
	1		Raspberries, qts. Strawberries, qts.	17,125	2,191
Clothing, Needle-work, etc.	• •	\$535	Hay, Straw, and Fodder.		\$40,059
Boots (including "work	_	100	Hay, clover tons	4	70
on''), Shoes (including "work			English tons	1,51612	28,881
on"), pairs	4,200	435	meadow tous millet tous	615 231 <sub>2</sub>	6,063 304
Dairy Products.	i	\$57,038	not classified, tons	S	90
and the same of th	4,206	1,342	Straw, tons	20	252 232
Butter (sale), lbs. (use), Ibs.	3,790	1,255	Fodder, barley tons	$\frac{16\frac{1}{2}}{573\frac{1}{2}}$	2,859
Cheese (use), lbs.	470	47		130 12	1,230
Cream, gals.	255 456,518	240 54,154	oat tous	14814	1,533 672
Milk, gals.	100,010		Poots (for stook) bu	843	261
Food Products.		\$363	Turnips (for stock), bu.	2,499	61:
Canned fruit (use), lbs.	395	41	Meats and Game.		\$8,650
Catsup (use), qts.	13 30	$\begin{bmatrix} 3 \\ 70 \end{bmatrix}$		29,550	2,055
Pickles (usc) bbls.	1	8	Port: The	29,550	2,038
Vinegar (sale), gals.	1,080	181	Veal, lbs.	29,927	8,77
(use), gals.	352	60	Lagetubles		\$20,269
Greenhouse Products.		\$840	Vegetables.	10 570	\$20,3m
Flowers, leaves, and vines, cut .	_	720	Asparagus, b'nch's Beaus, bu.	12,578 150	1,190
Plants, flowering and other .	-	120	string and shell bu.	$598_{-2}$	500
77.41. 7.70	١	\$75	Beets, table bu.	172	84
Hothouse and Hothed Products.	5,000	- 1	Carrots, heads	49,450 1,876	2,459 878
Cabbage plants,	3,000	25 50	Cauliflower, heads	50	
Tomato plants,	0,,,,,,		Celery, b'neh'	5 600	9 880
Liquors and Beverages.		\$597	Catbage, neads Carrots, bu. Cauliflower, heads Celery, b'nch' Corn, green bu. Cucumbers, bn. }	5,639 712	2,880 697
Cider (sale), gals.	1,705	161		665,500	1,955
(use), gals. Cider, boiled (use), gals.	4,452 5	434 2	Lettuce heads Parsnips, bu.	100	10 1
			1 z cube, i	428	372
Poultry Products.		\$7,505	green bu. Potatoes, bu.	827 12,267	622 6,680
Eggs, doz. Manure, hen and bird . bu.	22,527 651	6,390 293	Pumpkins lbs.	25,200	94
Poultry, dressed : chickens, lbs.	4,200	822	Rhubarb, lbs.	5,450	193 497
-		do 501	Squashes, lbs. Tomatoes, bu.	53,603 416	698
Wood Products.		\$3,524 246	Turnips, table bn.	237	132
Ashes (use), bu. Basket willow, lbs.	763 1,200	122			
Fence rails (use),	50	6	Property.	i	1
Firewood (sale)	350 594	1,229 1,884			****
(use), cords Lumber (use), M ft.	994	1,884	Land. acres	7,89534	\$320,286
Posts, fence (sale),	250	27	Cultivated:	0.2003/	199 101
		\$252	Hay (used for), acres Principal crops (used for), acres	2,32034 628	138,42 39,82
Other Products.		62	Market gardens, acres	8	68
Evergreen goods,	150	187	Nurseries acres	10 ' 2 23 ' 2	1,07
Soft soap (use), bbls.	1/2		Orchards, acres Other cultivated, acres	76	4,31
		\$4,374			
Cereals.		12	Uncultivated:	1,85212	53,66
Barley, bu. Corn, Indian bu.	6,795	4,221	Permanent pasture, acres Other unimproved, acres	42534	7,10
Corn, Indian bu.	133	66	Other unimproved, acres Unimprovable, acres	35	8
Oats, bu.	17	9	Mines, quarries, pits, etc., acres	27	86
Rye, bu.	87	66	Woodland:		1
Fruits, Berries, and Nuts.		\$6,934	Over 30 years' growth, . acres	86514	
Apples, bu.	5,741	2,544	Of 30 years or less, acres	1,62314	39,25
Blackberries, qts.	4,900	527	Buildings.	1	\$251,28
Blueberries, qts. Butternuts bu.	40 9	3 9	Dwelling-houses,	118	135,80
Butternuts, bu. Cherries, bu.	5	12	Barns,	124	86,57
Chestnuts, bu.	4	12	Carriage-houses,	28	8,17
Crab-apples, bu.	1781	652	Cider mills,	4	47
Cranberries, bbls. Curracts, qts.	1,685	135	Ice-houses,	6	1,31
Gooseberries, qts.	32	3	Outbuildings,	16	1,20
Grapes bu. /	1 150	52 73	Sheds,	65 13	10,52
Huckleberries, qts.	1,150 1,200	125	Shops,	-	5,02
			, , , , , , , , , , , , , , , , , , ,		

COUNTY OF MIDDLESEX. TOWN OF WAYLAND - Concluded.

PRODUCTS AND PROPERTY.	Quantity	Value	PRODUCTS AND PROPERTY.	Quantity	Value
Machines, Implements, etc. Carts, wagons, harnesses, etc., Cultivators, Feed cutters, Harrows, Hay cutters, Hay tedders, Horse hoes, Horse rakes, Implements, Mowing machines, Plows, Seed sowers, Other machines, Domestic Animals, etc. Bees (swarms of), Bulls, Calves, Colts, Dogs, Heffers, Hens and chickens, Horses, Milch cows, Oxen, Pigs, Other animals, Oxen, Oxen, Oxen, Oxen, Other animals, Other animals, Other animals, Other animals,	98 3 103 199 10 4 50 50 192 4 5 13 13 13 51 14 81 66,066 157 193 764 145	\$20,207 12,980 513 14 752 255 255 255 21,912 1,488 1,912 1,103 41 41 590 762 2,006 4,222 2,308 2,708 2,708 16,885 28,708 11,48	Fruit Trees and Vines — Con.  Hickory, Peach, Pear, Plum, Quince, Shellbark, Walnut, Grape vines,  Aggregates.  Products.  Animal products, Clothing, needle-work, etc., Dairy products, Food products, Greenhouse products, Hothouse and hothed products, Liquors and beverages, Poultry products, Wood products, Other products, Cereals, Fruits, berries, and nuts, Hay, straw, and fodder. Meats and game, Vegetables,		\$169,557 15,342 551 57,058 67,058 67,058 67,058 68,059 75,058 69,054 6,954 4,574 4,574 8,659 8,659
Fruit Trees and Vines.		\$15,795	Vegetables,		20,269 \$665,371
Apple,	6,876 28 65 18 10	9,844 64 106 122 15	Land, Buildings, Machines, implements, etc., Domestic animals, etc., Fruit trees and vines,	: :	320,286 251,285 20,237 57,768

#### COUNTY OF MIDDLESEX. TOWN OF WESTFORD.

Products.			Liquors and Beverages.		\$2,496
Animal Products.		\$12,397	Cider (sale), gals.	17,966 13,138	1,413 871
Calf skins,	132	156	Cider, boiled (use), gals.	85	34
Hides,	10 494	38 93	Wine (sale), gals. (use), gals.	80 125	40 138
Manure, eords	1,754	12,100	(use), gais.	120	100
Pelts,	6	3	Nursery Products.	1	\$51
Wool: other than merino or Saxony lbs.	97	7	_	370	36
or Saxony, lbs.	91	'	Trees, fruit	150	15
Clothing, Needle-work, etc.	1	\$16	011111111111111111111111111111111111111	100	10
Clothing (including "work			Poultry Products.		\$10,093
on"),	-	15 1	Eggs, doz.	29,644	6,833
Crocheted goods (sale),	-	1	fancy doz.	19 613	10
Dairy Products.		\$43,715	Feathers, lbs. Manure, hen and bird . bu.	2,225	64 935
Butter (sale), lbs.	7,403	1,988	Poultry, dressed : chickens, lbs.	12,454	2,225
(use), lbs.	9,668	2,372	Poultry, dressed : turkeys, lbs.	0.1	14
Cream, gals.	1,363 310,125	1,297	Poultry, dressed : other than chickens, geese, and tur-		
Mirk, gais.	510,123	38,058	kevs, lbs.	79	12
Food Products.		\$2,434	. ,		
Canned fruit (use), lbs.	12,513	1,145	Wood Products.		\$9,092
Catsup (use), qts.	221 255	52   57	Ashes (sale), bu.	162	37
Dried fruit (use), lbs. Ice, tons	158	226	(use), bu. Firewood (sale), cords	1,721 4614	367 195
Pickles (sale), bbls.	31/2	23	(use), cords	1,9211	6.918
(nse), bbls.	1712	157	Hoop poles (sale),	7,000	36
Vinegar (sale), gals. (use), gals.	3,681 1,524	519 255	Lumber (sale), M ft.	12434 1844	1,305 174
(1150); gais.	1,021	200	(use), M ft. Posts, fence (use),	63	8
Greenhouse Products.		\$204	Railroad sleepers,	129	52
Plants, flowering and other .	-	204			
Hothouse and Hothed Products.		6200	Wooden Goods.	• •	\$218
		\$300	Axe handles (use),	9	2
Cabbage plants,	4,450 300	17 12	Hammer handles (use),	24 19,000	4 41
Tomato plants,	8,799	271	Hoops (sale),	50,500	171

## AGRICULTURAL PRODUCTS AND PROPERTY—Continued. COUNTY OF MIDDLESEX. TOWN OF WESTFORD—Continued.

PRODUCTS AND PROPERTY.	Quantity	Value	PRODUCTS AND PROPERTY.	Quantity	Value
Other Products.		\$39	Vegetubles — Con.		
Hops, lbs. Soft soup (use), bbls.	20	5 34	Squashes,	35,046	\$738
	4		Turnips, table bu.	1,759 424	839 187
Cerculs.		\$3,595	Not classified,	-	172
Barley. bu. Buckwheat. bu. Coru, hidian bu. pop bu. Oats, bu. Rye. bu.	33 47.5	26 29	Property.		
Corn, Indian bu.	4,301 5941g	2,524 460	Land. acres	19 2061	\$424,177
Oats, bu.	209	96	Cultivated:		
Rye bu. Wheat, bu.	564 16	-J44 16	Hay (used for), acres Principal crops (used for), acres	2,356	106,116 31,827
			Market gardens, acres	764 % 29 % 161 %	552
Fruits, Berries, and Nuts.		\$27,051	Orchards, acres Seed gardens, acres	16138	13,403
Apples, bu. Barberries, bu.	30,167 121	8,752 177	Seed gardens, acres Other cultivated, . acres	797	15,668
Disable miss	94,142*	9,672 990	Uncultivated:		
Blucherries, qts. Butternuts, qts. Butternuts, bu. Cherries, bu. Cliestnuts, bu. Citron, bs. Crab-apples, bu. Crab-apples, bu. Crab-apples, bus.	13,683 73	44	Permanent pasture, acres	4,141 \( \) 1,516 \( \) 2	76,216 21,109
Cherries, bu.	$98^{1}_{4}$ $13^{1}_{2}$	211 60	Other unimproved, acres Unimprovable,* acres	2	-
Citron, lbs.	222	2	Mines, quarries, pits, etc., acres	6438	3,002
Crab-apples, bu.	31 685	22 2,590	Woodland:		
Currants qts.	1,566	152	Over 30 years' growth, acres Of 30 years or less, acres	68934 7,772	19,452 • 136,762
Currants, qts. Gooseberries, qts. Grapes, bu. }	164 689	16 513	From seeds or transplanted		
158.)	27,176	812	seedlings, acres	1	20
Huckleberries, qts.	4,958 2,140	320 121	Buildings.		\$426,350
Melons, bu.	231 ½ 13	222 24	Dwelling-houses,	269 287	284,553 111,059
Plums, bu. Quinces, bu.	112	4	Carriage-houses,	62	6,088
Quinces, bu. Raspberries,	1,815 18	295 26	Cider mills,	5 18	3,025 1,060
ettam oranes, qus.	19,062	2,007	Hen-houses,	58	2,611
Thimbleberries, qts.	170	19	Outbuildings,	8 33	360 1,950
Hay, Straw, and Fodder.		\$45,188	Carriage-houses, Cider mills, Granaries, Hen-houses, Ice-houses, Outbuildings, Sheds, Shops, Shughter-houses,	70	4,389
Hay clover tons English tons	4234	590	Slaughter-houses,	36 5	3,565 900
ineadow tons	1,773 722	29,479 5,951	Stables,	3 6	2,600 885
mendow tons millet tons not classified, tons	47 ¼ 8234	621 1,055	Other buildings,	- 1	3,855
Straw, tons	45	701	Machines, Implements, etc.		\$38,646
Fodder, barley tons	1934 774	230 2,639	Carts, wagons, harnesses, etc.,		28,385
dry tons	5834	495	Cultivators,	154	546
oat tons	254 27.5	2,602 269	Feed cutters,	23 104	161 950
ryc tons Beets (for stock), bu.	275	65	Harrows, Hay cutters, Hay tedders,	64	199
l'urnips (for stock), bu.	2,305	418	Horse noes,	12 14	314 54
Meats and Game.		\$7,627	Horse rakes,	67	$\frac{1,061}{2,760}$
Beef, lbs. Mutton, lbs.	32,792 50	1,683	Manure spreaders, Mowing machines.	3	155
Pork, lbs.	64,100	4,159	Mowing machines.	85 378	2,072 1,428
Veal Ibs. Game, wild	18,065 168	1,758 23	Seed sowers,	18	123
	100		Other machines,	-	438
Vegetables. Asparagus, b'uch's	463	\$15,620 50			\$67,564
Beans, bu.	586渓	1,054	Bees (swarms of),	81 17	311
string and shell . bu. Beet greens, bu.	862 6	577 3	Bulls,	6.5	520 815
Beets, table bu.	260	150	Colts,	3 88	115 533
'abbage, heads Carrots, bu.	13,336 310	470 130	Ducks,	93	47
clery, b'nch's	300	38	Guinea fowls,	18 107	$^{10}_{2,104}$
'orn, green bu. 'ucumbers, bu.	1,377 ½ 326½	568   282	Hens and chickens,	9,403	4.768
}	124	2	Horses,	195 296	$\frac{2,676}{26,954}$
Dandelions, bu.	8 105	. 3	Milch cows,	696	26,550
Inions, bu. Parsnips, bu.	943 63	815 47	Oxen,	20 107	$\frac{1,585}{21}$
ease, bu.	6313	60	Pigs,	95 17	481 29
green bu.	743 5½	671	Turkeys,	11	45
copers . hu	0,2				
Coppers, bu.	17,592	8,433	Fruit Trees and Vines.	!	843,311
Coppers, bu. Cotatoes bu. Cumpkins, lbs. Chubarb, lbs.	17,592 51,185 1,640	8,433 267 52	Fruit Trees and Vines. Apple,	28,648	\$43,344 35,417

COUNTY OF MIDDLESEX. TOWN OF WESTFORD — Concluded.

PRODUCTS AND PROPERTY.	Quantity	Value	PRODUCTS AND PROPERTY.	Quantity	Value
Fruit Trees and Vines — Con. Butternut, Cherry, Chestunt, Crab-apple, Hickory, Mulherry, Peach, Pear, Plun, Quinec, Shellbark, Walmut, Grape vines,	65 600 33 104 102 2 5,990 1,492 347 233 31 54 5,369	\$72 719 43 121 102 4 1,005 1,608 250 200 125 58 2,553	Wooden goods, Other products, Cercals, Fruits, berries, and nuts,		\$200 2,4;6 5 10,09; 9,09; 21; 3; 5,59 27,05 45,18
Aggregates.  Products.  Animal products, Clothing, needle-work, etc Dairy products, Food products,	· ·	\$180,126 12,397 16 43,715 2,434	Meats and game, Vegetables,  Property.  Land, Buildings, Machines, implements, etc., Domestic animals, etc., Fruit trees and vines,		7,62 15,62 \$1,000,08 424,17 426,35 38,64 67,56 43,34

#### COUNTY OF MIDDLESEX. TOWN OF WESTON.

Products.			Poultry Products — Con.		
Animal Products.		\$20,343	Poultry, dressed : other than chickens, geese, and tur-		
Honey, lbs. Manure, cords	20 2,770	20,839	keys, lbs.	515	\$100
Clothing, Needle-work, etc.	1	\$548	Wood Products.		\$6,426
Clothing (including "work	, ,	, ,,,,	Ashes (use), bu.	20	. 5
on'')	-	191	Fence rails (sale),	100 636	15 2,795
Shoes (including "work pairs	3,000	357	(use), eords Lumber (sale), M ft.	\$83 2	3,218 30
Pairy Products.		\$74,682	(use), M ft.	30	25
Butter (sale), lbs.	5,540	1,893	Poles, telegraph	550	$\frac{45}{275}$
(use), lbs.	5,980	1,756	(nse),	200	20
Cream, gals. Milk, gals.	947 $503,604$	498 70,535	Wooden Goods.		\$280
Food Products.	1.	\$2,819	Brooms (sale),	7,000	280
Canned fruit (use), lbs.	6,290	1,411	Other Products.		\$1,591
Catsup (use), qts.	78 955	14 577	Evergreen goods,	-	1,542
Ice, tons Pickles (sale), bbls.	3	15	Seeds, garden, field, and flower lbs.	50	20
Vinegar (sale), gals.	4,289	781	grass bu.	2	5
(use), gals.	100	21	Soft soap (use), bbls.	6	24
Greenhouse Products.		\$1,875	Cereals.		\$0,780
Flowers, leaves, and vines, cut.	-	1,200	Barley, bu.	27	25
Plants, flowering and other .	_	675	Corn, Indian bu.	5,378 873 <sub>2</sub>	3,203 101
Hothouse and Hothed Products.		\$85	Rye, bu.	598	451
Cabbage plants,	6,500 1,320	44 41			\$17,218
Liquors and Beverages.		\$1,414	Apples, bu.	11,059	3,330
Cider (sale), gals.	4,936	581	Barberries, bu. Blackberries, qts.	72 11,645	67 1,260
Citter (sale), gals. $(u = e)$ , gals.	2,743	285	Blueberries, qts.	2,450	1.78
Cider, boiled (use), gals.	2	1	Butternuts, bu.	10 25	7 70
Wine (sale), gals.	605	597	Cherries, bu.	15	44
Nursery Products.		8820	Citron,	1,000	10
Trees, ornamental	2,200	820	Crab-apples, bu. Cranberries, bbls.	135	5 5.04
,	1		Currents	3,597	301
Poultry Products.		\$10,003	Gooscherries, qts.	10	1
Eggs, doz.	30,322 171	8,255 161	Grapes, bu. /	398 17,680	318 450
Feathers, lbs.	30	101	Huckleberries	832	86
Manure, hen and bird . bu.	1,079	392	Melons,	1,700	160
Poultry, dressed : chickens, lbs.	5,174	1,074	Pears, bu.	956	865
Poultry, dressed : geese, . lbs.	50	1 9	Quinces, bu.	1614	55

County of Middlesex. Town of Weston — Concluded.

PRODUCTS AND PROPERTY.	Quantity	Value	PRODUCTS AND PROPERTY.	Quantity	Valne
Fruits, Berries, and Nuts - Con.			Buildings - Con.	İ	<u> </u>
Raspberries, qts.	11,005	\$1,708	Sheds,	76	\$9,400
Shellbarks,	30	78	Shops,	13	2,008
Strawberries qts.	70,914	7,523	Stables,	6	5,300
Thimbleberries, qts.	25	5	Other buildings,	-	3,650
Hay, Straw, and Fodder.		\$63,438	Machines, Implements, etc.		\$34,832
Hay, clover tons	84	1,527	Carts, wagons, harnesses, etc.,	-	25,035
English tons meadow tons	2,075 618½	39,807 6,008	Cultivators,	152	626
millet tons	70%	800	Harrows,	179	37 886
not classified, tons	54%	791	Hay cutters,	77	30€
Straw, tons Fodder, barley tons	59½ 159½	1.902	Hay tedders,	22 16	578 109
corn tons	1,00112	5,957	Horse rakes,	62	975
dry tons	4816	485	Implements,	-	1,756
oat tons	2261 <sub>2</sub> 1051 <sub>2</sub>	3,119 969	Manure spreaders,	10 76	625 2,335
Beets (for stock), bu.	1,355	397	Plows,	327	1,549
Turnips (for stock), bu.	3,890	992	Other machines,	-	15
Meats and Game.		\$15,425	Domestic Animals, etc.	1	\$77,119
Beef, lbs.	100,277	6,722	Bees (swarms of),	35	225
Pork, lbs.	87,815	5,929	Bulls,	30	1,026
Veal, lbs.	26,515	2,774	Calves,	126	1,547
Vegetables.		\$32,641	Dogs,	13 115	850 793
Asparagus, b'nch's	21,151	2,387	Ducks,	85	97
Beans, bu.	9812	97	Heifers,	7,591	2,512 5,124
string and shell bu. Beets, table bu.	1,090	700 325	Hogs,	350	4,210
Beets, table bu. Cabbage, heads	707 49,188	2,430	Horses,	297	27,265
Carrots, bu.	1,445	535	Milch cows,	963 22	30,969 1,470
Cauliflower, heads Celery, b'nch's	1,775 1,000	143 70	Pigeons,	62	11
Corn, green bu.	9,154	5,202	Pigs,	348	954
Cucumbers, bu.	455	292	Other animals,	-	67
Dandelions, bu.	2,741,050 70	3,821 45	Fruit Trees and Vines.		\$26,337
Onions, bu.	89	72	Apple	10,269	16,370
Parsley bu.	113	91 267	Butternut,	28 456	71 648
Parsnips, bu. Pease, green bu.	1,264	1,431	Chestnut,	63	243
Peppers bu.	3	2	Crab-apple,	111	152
Potatoes, bu.	14,883	8,054	Hickory, Mulberry,	54 24	54 5
Pumpkins, lbs. Rhubarb, lbs.	43,000 33,472	550 541	Peach,	1,647	679
Squashes Ibs.	108,300	1,212	Pear,	3,185	5,561
Tomatoes, bu. Turnips, table bu.	2,317 434	1,105 177	Plum,	278 277	194 210
Not classified,	404	3,089	Shellbark,	74	260
			Walnut,	2,307	1 950
Property.			Grape vines,	2,001	1,850
Land. acres	11 0171	\$546,230			
Cultivated:	11,211 2	Q010,200	Aggregates.		
Hay (used for), acres	2,541 ½ 839,5	188,602 70,260	Products.		\$253,388
Principal crops (used for), acres Market gardens, acres	25	1,875	Animal products,		20,343
Orchards, acres	20212	17,945	Clothing, needle-work, etc		548
Other cultivated acres	19212	11,610	Dairy products,	•	74,682 2,819
Uncultivated:	1		Greenhouse products,	: :	1,875
Permanent pasture, acres	2,646	79,483	Hothouse and hotbed products, .		85
Other unimproved, acres Unimprovable, acres	295 83	885	Liquors and beverages,	• •	1,414 820
Mines, quarries, pits, etc., . acres	41	7,940	Poultry products,		10,003
777			Wood products,		6,426
Woodland: Over 30 years' growth, acres	8241/2	50,940	Wooden goods, Other products,	:	280 1,591
Of 50 years or less, acres	3,117	88,000	Cereals,		3,780
Not classified, acres	410	22,400	Fruits, berries, and nuts,		17,218 63,438
• Buildings.		\$499,185	Hay, straw, and fodder, Meats and game,	: :	15,425
Dwelling-houses,	178	318,575	Vegetables,		32,641
Barns,	173	138,979 9,406	Property.		\$1,183,703
Carriage-houses,	51	9,406 1,375	Land,		546,230
Greenhouses,	8	3,800	Buildings,		499,185
Greenhouses,	43 17	3,125 935	Machines, implements, etc.,	: :	34,832 77,119
*** * * * * * * * * * * * * * * * * *		2,635	Fruit trees and vines,		26,337
Outbuildings,	26	2,000	Truit trees and vines,		1 20,001

COUNTY OF MIDDLESEX. TOWN OF WILMINGTON.

PRODUCTS AND PROPERTY.	Quantity	Value	PRODUCTS AND PROPER	TY.	Quantity	Value
Products.			Fruits, Berries, and N	uts.		\$8,33
Animal Products.		\$4,520	Apples,	bu.	5,945	1,63
alf skins	s	9	Apples, Barberries,	bu.	5 351	٠.
ides	1	4	Blueberries,	qts.	351 3,344	31
iides, loney, lbs.	60	18	Blackherries, Blackherries, Butternuts, Cherries, Chestnuts,	bu.	11	
anure, cords	70633 7	4,452	Cherries,	bu.	5 250 <sup>7</sup> 2	1
Vool: other than merino	'	*	Chestnuts,	bu.	1/2	
or Saxony, lbs.	150	33	Citron,	lbs.	250 3914	8
			Cranberries.	bbls.	1,3222	5,58
Clothing, Needle-work, etc.		\$613	Currants,	qts.	390	, 3
lothing (including "work			Gooseberries,	qts.	48	
on''),	-	25	Grapes,	bu. {	67	4
hirts (including "work on"),	3,000	150	1T .111 . 1		1,150 145	1
	1	100	Mangoes	bu.	90	1
on"), pairs	8,960	438	Melous,		1,240	10
T : D 7 :		A10	Pears,	bu.	1821/2	16
Dairy Products.		\$19,444	Piums,	bu.	5 8	
utter (sale), lbs.	4,515	1,397	Raspherries	ots.	282	2
(use), lbs. ream, gals.	4,929 180	1,312 195	Shellbarks,	bu.	1,786 72	
ream, gais.	96,979	16,540	Strawberries,	qts.	1,786	2
	,		Mangoes, Melous, Pears. Plums, Quinces, Raspherries, Shelibarks, Strawberries, Thimbleberries,	qts.	72	
Food Products.		\$828	Hay, Straw, and Fodd			\$16,4
anned fruit (use), lbs.	3,441 147	434 31		tons	412	
atsup (use), qts. ried fruit (use), lbs.	344	33	English	tons	$4\frac{1}{2}$ $478$ $350\frac{1}{2}$	9,0
ickles (use), bbls. iuegar (sale), gals. (use), gals.	55	84	meadow	tone	350 1 <sub>2</sub> 17	3,59 2
ickles (use), bbls.	7.13	44	millet	tons	29	4
iuegar (sale), gals.	542 390	102	Straw,	tons	8612	7
(use), gais.	590	90	Fodder, barley	tons	_2	
Hothouse and Hotbed Products.		\$17	corn	tons	76 76	8
omato plants,	1,574	17	ont	tons	46	6:
omato plants,	1,011	11	rve	tous	6	
Liquors and Beverages.		\$954	Beets (for stock),	bu.	60	
	1,716	173	Straw,	bu.	514	18
ider (sale), gals.	7,066	693	Meats and Game.			\$4,16
(use,, gals. ider, boiled (use), gals. Vine (use), gals.	14	6				
Vine (use), gals.	60	82		lbs.	21,654	1,45
			Pork,		150 26,195	1,90
Poultry Products.		\$4,629	Veal,	lbs.	7,352	80
ggs, doz.	14,646					OF 02
eathers, lbs. lanure, hen and bird . bu.	15	277	Vegetables.			\$7,65
oultry, dressed : chickens, lbs.	837 3,693	682	Asparagus,	b'nch's	887	1( 3)
oultry, dressed: other than	0,000	002	Beans,	bu.	179 228	1
chickeus, geese, aud tur-			Beets, table	bu.	177	1
keys, lbs.	825	140	('alphage	bonda l	70.501	58
			Carrots,	bu.	138	•
Wood Products.		\$6,846	Calary	neads	35 584	
shes (sale), bu.	141	37	Carrots, Cauliflower, Celery, Corn, green Cucumbers,	bu.	658	4
(use), bu.	609 100	156	Cucumbers,	bu. /	22	
Sold Products:   Shes (sale),	1,35512	3,853	D 11:	, 1	0-1401	1
(use), cords	576	1,580	Dandelions, Lettuce, Ouious, Ouious, Oyster plant, Parsnips, Peuse, green	bu. heads	24 1,835	
lop poles (use),	200	4	Onious.	bu.	72	
nmber (sale), M ft.	60	693	Oyster plant,	bu.	1 1	
(use), MIL. ;	23 220	456 37	Parsnips,	bu.	29	:
(use),	110	20	Pease,	bu.	5½ 290	3;
			Peppers,	ьи. Ьи.	290	- 0
Wooden Goods.		\$7		bu.	c,sss	3,9
axe handles (sale),	12	3	Pumpkins,	lbs.	33,000	1
(use),	14	4		b'nch's	100	
• • •				lbs.	3.895 13,900	1
Other Products.		\$78		bu.	427	2
lops, lbs.	650	65	Turnips, table	bu.	292	1.
eeds, garden, field, and			Not classified,	.	-	4
flower lbs.	1	2				
oft soap (use), bbls.	21/2	11	Property.			
Cereals.		\$1,509	Cultivated:	acres	9,573%	\$253,46
Buckwheat, bu.	30	56	Hay (used for),	acres	1,06414	44,3
loru, Indian bu.	1,338	832	Principal crops (used for),	acres	2251.	13.19
pop bu.	67033	558	Orchards,	acres	624	3,7. 11,99
Rye, bu.	79	63			173%	

## AGRICULTURAL PRODUCTS AND PROPERTY — Continued. COUNTY OF MIDDLESEX. TOWN OF WILMINGTON — Concluded.

PRODUCTS AND PROPERTY.	Quantity	Value	PRODUCTS AND PROPERTY.	Quantity	Value
Land - Con.			Domestic Animals, etc Con.		
Uncultivated:			Пода,	105	\$1.569
Permanent pasture, acres	1,347	\$29,238	Horses,	130	15,420
Other unimproved, acres	1,730%	25,968 100	Lambs,	7	28
Unimprovable, acres Mines, quarries, pits, etc., . acres	523 <sub>8</sub>	1,955	Milch cows, Pigeons,	214	10,953
Mines, quarries, pits, etc., . acres	0278	1,955	Pige	158 46	23
Woodland:			Pigs, Other animals,	40	218 367
Over 50 years' growth, . acres	91814	43,583	other antibates,	-	100
Of 30 years or less, acres	3,983	79,254	Fruit Trees and Vines.		\$10,228
B 4171		* 20 - 20 -	Apple	4,606	
Buildings.		\$207,681	Butternut	20	
Dwelling-houses,	151	141,605	Cherry,	73	127
Barns,	126	43,554	Chestuut,	15	82
Carriage-houses,	37	2,755	Crab-apple,	SS	147
Granaries,	7	215	Peach,	135	702
Grist and saw mills	3	1,100	Pear,	432	868
Hen-houses,	61	2,245	Plum,	54	93
Outbuildings,	11	510	Quince	55	
Sheds,	115	5,575 1 2,190	Shellbark,	1	25
Shops,	23 11	1,325	Walnut,	38	
Storchouses,	5	6,602	Grape vines,	344	332
Other buildings	- 1	115			
Machines, Implements, etc.		\$20,467	Aggregates.		
	1		Products.		\$76,006
Carts, wagons, harnesses, etc., Cultivators,	71	15,906 475	Animalawadaata		
Harrows,	69	500 .	Animal products,		4,520
Hay cutters,	16	136	Dairy products,		613 19,444
Hay tedders,	4	135	Food products,		828
Horse hors,	1 7 1	38	Hothouse and hothed products		17
Horse rakes,	15	244	Liquors and beverages		954
Implements,	-	1,314	Poultry products,		4,629
Mowing machines,	16	550	Wood products,		6,846
Plows,	163	686	Wooden goods,		78 78
Seed sowers,	13	78	Other products,	- •	78
Other machines,	-	405	Cereals		1,509
Transaction to towards and		A10.0 0.27	Fruits, berries, and nuts, llay, straw, and fodder,	- •	8,887
Domestic Animals, etc.		\$36,867	Meats and game,		16,411
Bees (swarms of `,	6	40	Vegetables,		4,160
Bulls,	8	1,875			7,653
Calves,	37	607	Property.		\$524,646
Colts,	3	150		i i	. ,
Dogs,	53 66	551 46	Land,		258,403
Ducks,	17	13	Buildings,		207,681
Heifers,	45	2,192 :	Domestic animals, etc.,		20,467 $36,867$
Hens and chickens.	4.559	2,815	Fruit trees and vines.		10,228
erem min chickens,	4,000	,010	Transferences and vines,		10,55

#### COUNTY OF MIDDLESEX. TOWN OF WINCHESTER.

Products.			Hothouse and Hothed Products.		\$693
Animal Products.		\$3,655	Cabbage plants,	77,500	82
Calf skins,	1 112 563	1 17 3,632	Celery plants,	8,000 12,310	24 587
Wool: other than merino or Saxony, lbs.	25	5	Liquors and Beverages.		\$531
Dairy Products.		\$19,316	Cider (sale), gals. (use), gals.	2,897 1,721	358 173
Butter (sale), lbs. (use), lbs. Cheese (use), lbs. Cream, gals.	50 2,618 10 120	13 784 1 140	Nursery Products.	\$00	\$2,825 215
Milk, gals.  Food Products.	111,542	18,378 \$427	Tree-, fruit	650 520	2,490 120
Canned fruit (use', lbs. Catsup (use), qts.	932 36	299 11	Poultry Products.		\$6,150
Ice,       tons         Pickles (use),       bbls.         Vinegar (sale),       gals.         (use),       gals.	1 400 87	12 80 21	Eggs, doz. fancy doz. Feathers, lbs. Manure, hen and bird . bu.	13,007 10 500 315	3,211 15 100 112
Greenhouse Products.		\$19,407	Poultry, dressed : chickens, lbs. Poultry, dressed : other than	12,893	2,660
Flowers, leaves, and vines, cut. Plants, flowering and other .	-	6,100 13,307		800	112

## AGRICULTURAL PRODUCTS AND PROPERTY—Continued. COUNTY OF MIDDLESEX. TOWN OF WINCHESTER—Continued.

PRODUCTS AND PROPERTY.	Quantity	Value	PRODUCTS AND PROPERTY.	Quantity	Value
Wood Products.		\$1,783	Vegetables - Con.		1
Firewood (sale), cord (use), cord	s 126 s 219	764 1,019	Dandelions, bu. Horse radish, lbs. Kale, bu.	5,733 525 558	\$3,524 20 356
Other Products.		\$816	Lettnee, heads Mushrooms, lbs.	243,320 10 1,121	4,
Hotbed mats (use), Seeds, garden, field, and	230	457	Onions, bu. Parsley, bu. Parsnips, bu.	1,121 300 1,037	1,062 252 567
flower lbs. Soft soap (use), bbls.	203	355 4	Parsley, bu. Parsnips, bu. Pease, green bu. Peppers, bu.	2,855 685 4,678	2,923 294 3,189
Cereals.		\$554	Potatoes, bu. Pumpkins, lbs. Radishes, b'nch	s 14,050 2,460	123 113
Barley, bu. Corn, Indian bu.	6 540	4 432	Rhubarb, lbs. Spinach, bu. Squashes, lbs.	124,980 19,845 1,851,909	1,210 10,917 5,128
Oats, bu.	150	7 60	Spinach, bu. Squashes, lbs. Tomatoes, bu. Turnips, table bu. Not classified,	15,796 3,368	772 1,400
Rye, bu.	66	51	Not classified,	_	50
Fruits, Berries, and Nuts.		\$6,570	Property.		
Apples, bu. Barberries, bu. Blackberries, qts.	2,706 57 1,129	1,323 59 136	Land. acres	2,30734	\$366,974
Blueberries, qts. Butternuts bu.	3,365	509	Hay (used for), acres Principal crops (used for), acres	391 <sup>1</sup> <sub>3</sub> 206	60,533
Cherries, bu. Citron, lbs.	$ \begin{array}{c c} 24 \\ 550 \\ 26\frac{1}{2} \end{array} $	41 9 26	Market gardens, acres Nurseries, acres Orchards acres	1181, 1 35	32,362 1,000 7,820
Cranberries, bbls Currants,	2,108	204	Orchards, acres Seed gardens, acres Other cultivated, acres	1 2121 <sub>2</sub>	1,000
Gooseberries, qts. Grapes, bu.	188 96½ 263	24 120 23	Uncultivated:		
Melons, bu,	31,960 1,401	2,213 1,102	Permanent pasture, acres Other unimproved, acres	91 3	53,870 4,994
Cherries,         bu.           Citron,         lbs.           Crab-apples,         bu.           Cranberries,         bbs.           Currants.         qts.           Gooseberries,         qts.           Huckleberries,         qts.           Melons,         -           Pears,         bu.           Plums,         bu.           Quinces,         bu.           Raspberries,         qts.	3	8 5	Unimprovable, acres	85	3,005
Raspberries, qts. Shellbarks, bu. Strawberries, qts.	702 2½ 3,750	150 5 558	Woodland: Over 30 years' growth, . acres	31214	21,560
Thimbleberries, qts.	427	41	Of 30 years or less, acres		25,340
Hay, Straw, and Fodder.	1	\$12,604	Buildings.		\$225,430
Hay, clover tons English tons	441	20 8,804	Dwelling-honses, Barns, Carriage-houses,	83 66 17	155,400 54,200 5,105
mendow tons	22	626 434	Greenhouses, Hen-houses,	29	16,400
not classified, tons	1 22	331 372		8 43	3,70
Fodder, barley tons	1110	15 1,207	Hog-houses, Outbuildings, Sheds, Shops,	23	1,515
dry tons	9	20	Storehouses,	5 3	395 1,400
rve tons	15 440	165 129	Other buildings,	-	3,200
Bects (for stock), bu. Turnips (for stock), bu.	569	86	Machines, Implements, etc.		\$20,394
Meats and Game.		<b>\$</b> 929	Carts, wagons, harnesses, etc., Cultivators,	54	15,9% 22;
Pork, lbs.	13,209	846	Feed cutters,	25 55	15:
Tripe, lbs. Veal, lbs.	200 800	16 67	Hay cutters,	12 3	0t. 24
, , , , , , , , , , , , , , , , , , , ,			Horse rakes,	5	\$3
· Vegetables.	1	\$75,128	Implements,	13	1,854 555
Asparagus, b'ne	h's 22,729	3,966	Plows,	115 32	615 288
Beans, bu. string and shell . bu.	5,SS7	96 3,209	Other machines,	-	215
Beet greens, bu.	1,561	351	To an entry to the stand		201.0-5
Beets, table bu. Cabbage, head		1,325 9,376	Domestic Animals, etc.		\$31,657
Carrots, bu. Cauliflower, head	ls 1,594 48,450	587 4,213	Bees (swarms of),	24 5	92
Celery, b'ne	h's 109.940	6,442	Calves	35 40	370 484
	8,749	5,500	Dogs,	661	434
Corn, green bu. Cucumbers, bu.	1,571 90,830	1,816 1,604	Ducks,	18	080

# AGRICULTURAL PRODUCTS AND PROPERTY — Continued. COUNTY OF MIDDLESEX. TOWN OF WINCHESTER — Concluded.

PRODUCTS AND PROPERTY.	Quantity	Value	PRODUCTS AND PROPERTY.	Quantity	Value
Iromestic Animals, etc. — Con.			Aggregates.		
Hens and chickens,	3,528 213	\$1,950 2,819	Products.		\$151,388
Houses.	118	14,462	Animal products,		3,65
Milch cows	162	6,765	Dairy products		19,310
Noises, Milch cows,	101	96	Food products,		42
igs,	672	2,017	Greenhouse products,		19,40
Other animals,	- 1	1,585	Hothouse and hothed products		69
			Liquors and beverages,		53
	1 1		Sursery products,		2,82
Fruit Trees and Vines.		\$10,356	Poultry products,		6,15
Apple,	3,273	5,909	Wood products,		1,78
Buiternut	10	19	Other products,		55
Cherry,	117	210	Cereals,		6,57
Chestnut,	5	65	How strong and fodder		12,60
Crab-apple	57	91	Fruits, berries, and nuts, Hay, straw, and fodder, Meats and game, Vegetables,	: :	91
lickory,	160	110	Vegetables		75,1
Iulberry,	1 1	1		• •	10,11
Peach,	100	115			\$654,84
Pear,	3,235	3,176			,
Plum,	733	115	Land,		366,97
Inince,	224 75	141	Buildings,		225,43 20,39
hellbark,	17	193 46	Domestic animals, etc.,	• •	
Walnut,	388	165	Fruit trees and vines,	• •	10,3
Grape vines,	355	169	r runt trees and vines,		10,00

#### COUNTY OF MIDDLESEX. TOWN OF WOBURN.

Products.			Wood Products.	$ \cdot $	\$2,069
Animal Products.	1	\$7,578	Ashes (use), bu.	5	1
Candles (use), lbs.	40	8	Firewood (sale), cords	263 212	954 944
Honey, lbs.	25	6	(use), cords Lumber (sale), M ft.	212	944
Honey, lbs. Manure, cords	1,19912	7,564	(use), M ft.	81/2	146
Dairy Products.		\$26,206	Posts, fence (use),	75	16
Butter (sale), lbs.	1.065	290		1	***
(use), . lbs.	2,990	728	Wooden Goods.	• •	\$30
Cream gals.	100	132	Hammer handles (sale),	864	30
Milk gals.	156,672	25,056		1	
Food Products.		\$464	Other Products.	• •	\$251
	1		Hotbed mats (use),	107	79
Canned fruit (use), lbs.	1,332	352	Soft soap (sale), bbls.	13	54
Ice tons Pickles (use), bbls.	15	15 3	Window shades (sale),	79	118
Vinegar (sale), gals.	246	47	Cereals.	1	\$974
(use), gals.	231	47		• •	•
			Barley, bu.	5 842	5 611
Greenhouse Products.		\$2,350	Corn, Indian bu.	162	229
Flowers, leaves, and vines, cut .	_	1.000	Oats, bu.	36	15
Plants, flowering and other .	_	1,350	Rye, bu.	136	114
Hothouse and Hothed Products.		\$482	Fruits, Berries, and Nuts.		\$4,562
	20.000	52	Apples, bu.	4,501	2,297
Cabbage plants,	5,000	100	Barberries, bu.	17 20	12
Tomato plants,	12,653	330	Blueberries, qts. Blueberries, qts.	64	6
2	1 '		Cherries, bu.	2	4
Liquors and Beverages.		\$592	Chestnuts bu.	3	15
Cider (sale), gals.	3,318	362	Crab-apples, bu.	8	13
(use), gals.	1,961	208	Cramberries, bbls.	30%	
Wine (sale), gals.			Currants, qts. Gooseberries, qts.	753 32	80 3
(use), gals.	5 5	20	Grapes, bu. (	5616	53
, ,,			lbs.	745	38
Nursery Products.	1	\$18	Huckleberries, qts.	1,300	100
Trees, fruit	36	18	Melons,	10,168	377
rrees, rruit	30	13	Pears, bu.	415	400 32
D. H. Desdeed		\$3,182	Plums, bu.	4	16
Poultry Products.	1		Quinces, bu. Raspberries, qts.	180	40
Eggs, doz.	10,424	2,774	Shellbarks, bu.	10	22
fancy doz.	30	15 .	Strawberries, qts.	7,480	880
Feathers, lbs. Manure, hen and bird . bu.	514	183	Thimbleberries, qts.	122	12
Poultry, dressed : chickens, lbs.	1,032	185	Han Chan and Fodden		\$21,250
Poultry, dressed : other than			Hay, Straw, and Fodder.		
chickens, geese, and tur-	1		Hay, English tons	8721/2	16,969
keys, lbs.	160	20	meadow tons	145	1,437

COUNTY OF MIDDLESEX. TOWN OF WOBURN—Concluded.

PRODUCTS AND PROPER	TY.	Quantity	Value	PRODUCTS AND PROPERTY.	Quantity	Value
Hay, Straw, and Fodder	-Con.			Buildings — Con.		
Hay, millet	tons	551/2	\$743	Shops,	8	\$875
not classified.	tons	1612	240	Slaughter houses,	3	\$\$75 2,500
Straw,	tons	$\frac{9}{1^{1_{2}^{\prime}}}$	54 5	Other buildings,	-	6,800
Fodder, barley	tons	99	550	10.00		
dry	tons	1712	152	Machines, Implements, etc.		\$22,784
oat	tons	$\frac{37  v_2^7}{12}$	399 . 140	Carts, wagons, harnesses, etc.,	-	16,570
rye. Beets (for stock	bu.	770	251	Cultivators,	76 12	250
Turnips (for stock)	bu.	1,064	310	Feed cutters,	\$1	55 652
				Hay cutters,	55	198
Meats and Game.			\$4,763	llay cutters, llay tedders, Horse hoes,	3 8	58 62
				Horse rakes,	32	551
	lbs.	51,769	$\frac{4,659}{104}$	Implements,	-	1,386
Veal,	lbs.	1,275	104	Mowing machines,	37	1,256
				Plows,	185 30	1,100 212
Vegetables.			\$57,304	Other machines,	-	304
Asparagus,	b'nch's	19,521	2,831		ļ	
Beans,	bn.	117	228	Domestic Animals, etc.		\$44,620
string and shell .	bu.	3,358	2,441		s	
Beet greens,	bu. bn.	9 09914	164 1,086	Bees (swarms of),	8 7	$\frac{42}{275}$
Cabbage greens	bu.	2,09933 200 185,850	50	Calves,	44	372
Cabbage greens, Cabbage	heads	185,850	8,019	Dogs,	40	396
Carrots	bu.	$\begin{bmatrix} 2,949 \\ 11,749 \end{bmatrix}$	1,574 1,738	Ducks,	40 23	25 475
Celery	b'nch's	21,255	1,629	Hens and chickens,	3,644	2,304
Corn. green	bu.	6,200	3,712	Hogs	455	4,212
Cucumbers,	bu. {	425 99,685	511 1,350	Horses, Milch cows	171 319	20,502 13,345
Dandelions,	bu.	2,847	2,738	Milch cows.	Ü	415
Lettuce,	heads	2,847 47,775	1,436 (	Pigeons,	- 92	12
Onions.	bu.	3,416 854	3,021	Pigs,	782	2,225 20
Parsnips		2314	430 31	Creati annuals,	_	
green	bu.	2,564	2,563	Touris Touris and Times		210.009
Peppers	bu.	130	82	Fruit Trees and Vines.		\$12,203
Potatoes,		12,349 13,500	7,051 80	Apple,	4,028	7,810
Radishes,	b'nch's	8,866	163	Butternut,	57	121
Rhubarb,	lbs.	30,911	303	Chestnut,	5	5
Spinach,	bu.	4,664 365,475	3,543 3,95 <b>7</b>	Crab-apple,	25	32
Tomatoes,	bu.	6,356	3,116	Hickory,	468	254
	bu.	5,129	2,710	Pear,	1,382	2,655
Not classified,	•	_	647	Pear,	230	254
				Quince	158	209 130
Property.				Shellbark,	33 54	34
		7 0002/	5 (Fo 600	Grape vines,	699	665
Land. Cultivated:	acres		\$470,639			
Hay (used for).	acres	1,0341/	153,293	Aggregates.		
Principal crops (used for),		$\frac{237^{1}_{4}}{162}$	35,063 22,957	Products.		\$102,075
market gardens						
		33	5,385	Animal products		7.578
		33 320¼	5,385 51,955	Animal products,		7,578 26,206
		33		Animal products,	: :	26,206 464
Orchards,		33 320¼	51,955	Dairy products,		26,206 464 2,350
Orchards, Other cultivated,	acres acres	33 32014 1,2014	51,955 85,090	Dairy products,		26,206 464
Orchards, Other cultivated,	acres acres	33 32014 1,2014 715	51,955 85,090 26,016	Dairy products, Food products, Greenhouse products, Hothouse and hotbed products, Liquors and beverages, Nursery products,		26,206 464 2,350 482 592 18
Orchards, Other cultivated,	acres acres	33 32014 1,2014	51,955 85,090	Dairy products, Food products, Greenhouse products, Hothouse and hotbed products, Liquors and beverages, Nursery products, Poultry products,		26,206 464 2,350 482 592 18 3,182
Orchards, Other cultivated,	acres acres	33 32014 1,20114 715 43	51,955 \$5,090 26,016 474	Dairy products, Food products, Greenhouse products, Hothouse and hotbed products, Lignors and beverages, Nursery products, Poultry products, Wood products,		26,206 464 2,350 482 592 18 3,182 2,069
Other cultivated,  Uncultivated: Permanent pasture, Other unimproved, Unimprovable, Mines, quarries, pits, etc.,	acres acres	33 32014 1,20114 715 43	51,955 \$5,090 26,016 474	Dairy products, Food products, Greenhouse products, Hothouse and hotbed products, Liquors and beverages, Nursery products, Poultry products, Wooden goods, Other products,		26,206 464 2,350 482 592 18 3,182 2,069 50 251
Other cultivated.  Uncultivated: Permanent pasture, Other unimproved, Unimprovable, Mines, quarries, pits, etc.,  Woodland: Over 30 years' growth,	acres acres acres acres acres acres acres	33 320¼ 1,201¼ 715 43 3	51,955 \$5,090 26,016 474 78	Dairy products, Food products, Greenhouse products, Hothouse and hotbed products, Lignors and beverages, Nursery products, Poultry products, Wood products, Wooden goods, Other products, Cereals,		26,206 464 2,750 482 592 18 3,182 2,069 251 974
Other cultivated.  Uncultivated: Permanent pasture, Other unimproved, Unimprovable, Mines, quarries, pits, etc.,  Woodland: Over 30 years' growth,	acres acres acres acres acres acres	33 320¼ 1,201¼ 715 43 3	\$5,090 26,016 474 78	Dairy products, Food products, Greenhouse products, Hothouse and hotbed products, Liquors and beverages, Nursery products, Poultry products, Wooden goods, Other products, Cereals, Fruits, berries, and nnts, Hay, straw, and fodder,		26,206 464 2,350 482 592 18 3,182 2,069 251 974 4,562 21,250
Other cultivated.  Uncultivated: Permanent pasture, Other unimproved, Unimprovable, Mines, quarries, pits, etc.,  Woodland: Over 30 years' growth,	acres acres acres acres acres acres acres	33 320¼ 1,201¼ 715 43 3	51,955 \$5,090 26,016 474 78	Dairy products, Food products, Greenhouse products, Hothouse and hotbed products, Liquors and beverages, Nursery products, Poultry products, Wood products, Wooden goods, Other products, Fruis, berries, and nnts, Hay, straw, and fodder, Meats and game,		26,206 464 2,350 482 592 18 3,182 2,069 251 974 4,562 21,250 4,763
Other cultivated.  Uncultivated: Permanent pasture, Other unimproved, Unimprovable, Mines, quarries, pits, etc.,  Woodland: Over 30 years' growth,	acres acres acres acres acres acres acres	33 320¼ 1,201¼ 715 43 3	51,955 \$5,090 26,016 474 78	Dairy products, Food products, Greenhouse products, Hothouse and hotbed products, Liquors and beverages, Nursery products, Poultry products, Wooden goods, Other products, Cereals, Fruits, berries, and nnts, Hay, straw, and fodder,		26,206 464 2,350 482 592 18 3,182 2,069 251 974 4,562 21,250
Other cultivated;  Uncultivated: Permanent pasture, Other unimproved, Unimprovable, Mines, quarries, pits, etc.,  Woodland: Over 30 years' growth, Of 30 years or less,  Buildings.	acres acres acres acres acres acres acres	33 320¼ 1,201¾ 715 43 3 292 1,225½	\$5,090 26,016 474 78 21,785 68,543	Dairy products, Food products, Greenhouse products, Hothouse and hotbed products, Liquors and beverages, Nursery products, Poultry products, Wood products, Wooden goods, Other products, Fruis, berries, and nnts, Hay, straw, and fodder, Meats and game,		26,206 464 2,350 482 592 18 3,182 2,069 251 974 4,562 21,250 4,763
Other cultivated.  Uncultivated: Permanent pasture, Other unimproved, Unimprovable. Mines, quarries, pits, etc.,  Woodland: Over 39 years' growth, Of 39 years or less,  Buildings. Dwelling-houses,	acres acres acres acres acres acres acres	33 320¼ 1,201¼ 715 43 3 202 1,225½	\$5,090 26,016 474 78 21,785 68,543 \$255,060 162,500	Dairy products, Food products, Greenhouse products, Hothouse and hotbed products, Liquors and beverages, Nursery products, Poultry products, Wood products, Wooden goods, Other products, Cereals, Fruits, berries, and nnts, Hay, straw, and fodder, Meats and game, Vegetables,  Property.		26,206 464 2,350 482 592 18 3,182 2,669 251 974 4,562 21,250 4,763 57,804
Other cultivated;  Uncultivated;  Uncultivated;  Permanent pasture,  Other unimproved,  Unimprovable,  Mines, quarries, pits, etc.,  Woodland;  Over 30 years' growth,  Of 30 years or less,  Buildings.  Dwelling-houses,  Barns,  Carriage-houses,	acres acres acres acres acres acres acres	33 320/4 1,201/4 715 43 3 3 202 1,225/4 148 120 35	51,955 \$5,090 26,016 474 78 21,785 68,543 \$255,060 162,560 65,650 61,650 61,110	Dairy products, Food products, Greenhouse products, Hothouse and hotbed products, Liquors and beverages, Nursery products, Poultry products, Wooden goods, Other products, Cereals, Fruits, berries, and nnts, Hay, straw, and fodder, Meats and game, Vegetables,  Property. Land, Buildings,		26,206 464 2,550 482 592 18 3,182 2,060 251 4,562 21,250 4,763 57,804 \$805,306
Other cultivated,  Uncultivated: Permanent pasture, Other unimproved, Unimproved, Mines, quarries, pits, etc.,  Woodland: Over 30 years' growth, Of 30 years or less,  Buildings.  Dwelling-houses, Barns, Carriage-houses, Greenhouses,	acres acres acres acres acres acres acres	33 320/4 1,201/4 715 43 3 202 1,225/4 148 120 35	\$5,090 26,016 474 78 21,785 68,543 \$255,060 162,500 65,650 5,110 4,500	Dairy products, Food products, Greenhouse products, Hothouse and hotbed products, Liquors and beverages, Nursery products, Poultry products, Wooden goods, Other products, Cereals, Fruits, berries, and nnts, Hay, straw, and fodder, Meats and game, Vegetables,  Property. Land, Buildings, Machines, implements, etc.,		26,206 464 2,650 482 592 2,069 20,069 20,069 21,250 47,632 21,250 57,304 4805,306 470,639 255,060 22,784
Orchards. Other cultivated. Uncultivated: Permanent pasture, Other unimproved, Unimprovable. Mines, quarries, pits, etc Woodland: Over 39 years' growth, Of 39 years or less,  Buildings. Dwelling-houses, Barns. Carriage-houses,	acres acres acres acres acres acres acres	33 320/4 1,201/4 715 43 3 3 202 1,225/4 148 120 35	51,955 \$5,090 26,016 474 78 21,785 68,543 \$255,060 162,560 65,650 61,650 61,110	Dairy products, Food products, Greenhouse products, Hothouse and hotbed products, Liquors and beverages, Nursery products, Poultry products, Wooden goods, Other products, Cereals, Fruits, berries, and nnts, Hay, straw, and fodder, Meats and game, Vegetables,  Property. Land, Buildings,		26,206 464 2,550 482 592 18 3,182 2,069 251 21,250 4,763 57,304 \$805,306

COUNTY OF NANTUCKET. TOWN OF NANTUCKET.

PRODUCTS AND PROPERTY.	Quantity	Value	PRODUCTS AND PROPERTY.	Quantity	Value
Products.			Hay, Straw, and Fodder - Con.		
Animal Products.		\$9,051	Fodder, oat tons	7616	\$1,19
Calf skins,	25	13	rye tous	734	103
Hidag	1	4	Beets (for stock), bu.	1,080	27
Honey, lbs. Manure, cords Pelts,	150	50	Turnips (for stock), bu.	1,631	31
Manure, cords Pelts,	2,068	8,596 83	Meats and Game.		\$3,778
Wool: other than merino	10	0.0	Beef, lbs.	10,000	611
or Saxony, lbs.	1,658	355	Mutton, lbs.	8,060	617
Daime Dundarate		A07 010	Pork, lbs. Veal, lbs.	22,808	1,982
Dairy Products.		\$27,242	Veal, lbs.	6,785	569
Butter (sale), lbs. (use), lbs.	12,642 4,644	4,725 1,631	Vegetables.		\$8,78
(use), lbs. Cream, gals.	205	252	Asparagus, b'nch's	1,900	19
Milk, gals.	132,395	20,634	Deans, bu.	351/2	78
Food Dundante		<b>A100</b>	string and shell . bu.	152	18
Food Products.		\$120	Beet greens, bu. Beets, table bu. }	3 167	11:
Ice, tons	60	120	b'nch's (	F00	2
Hothouse and Hothed Products.	1:	\$8	Cabbage greens, bu.	61 <sub>2</sub>	
Cabbage plants,	100	5	Cabbage greens, bu. Cabbage, heads Carrots, bu.	3,788 286	153 99
Tomato plants,	191	3	Cauliflower, heads	250	2
	1		Celery, b'nch's	150	18
Poultry Products.		\$3,965	Canliflower, heads Celery, b'nch's Corn, green bu.	853	959
Eggs, doz. fancy doz. game doz. Manure, hen and bird . bu.	10,009	2,239	Cucumbers, bu.	318 48,210	403 389
fancy doz.	15	30	Lettuce, heads	1,000	48
Manure, hen and bird . bn.	3 1,357	9 360	Onions, bu.	79	89
Ponitry, dressed : chickens, lbs.	4.667	1,158	Oyster plaut, bu. Parsley, bu.	1 3	
Poultry, dressed: geese, . lbs. Poultry, dressed: turkeys, lbs.	20	4	Parsnips, bu.	151	107
Poultry, dressed : turkeys, 10s. Poultry, dressed : other than	580	146		29	44
chickens, geese, and tur-			green bu.	331	508
keys, lbs.	75	19	Peppers, bu. Potatoes, bu.	$\begin{vmatrix} 1 \\ 3,434 \end{vmatrix}$	2,459
Wood Products.		6100	Pumpking lbs	105,090	556
		\$108	Radishes, b'nch's	725	3:
Ashes (sale), bu. (use), bn.	12 50	5 5	Rhubarb, lbs. Squashes, lbs.	600	15
(use), bn. Firewood (use), cords	23	98	Tomatoes, bu.	13,620 56	320 69
			Turnips, table bu. b'nch's	3,356	1,14
Wooden Goods.		\$19	b'neh's		10
Ox-bows (sale), pairs Ox-yokes (sale),	3	1	Not classified,	-	739
Ox-yokes (sale),	3	18	Property.	1	
Other Products.	1	\$3,101	l roporty.	1	
	3	36	Land. acres	8,325	\$124,22
Harnesses (sale),	843	2,715	Cultivated: Hay (used for), acres	1,040	33,95
Seeds, garden, field, and			Principal crops (used for), acres	35912	7,19
flower lbs.	3,000	350	Market gardens, acres	45 °	2,22
Cereals.		\$2,257	Seed gardens, acres	1 4	300
Coru, Indian bu.	3,634	2,158	Seed gardens, acres Other cultivated, acres	1423	6,004
	271/2	46	Uncultivated:		
Oats, bu.	25	11	Permanent pasture, acres	$5,616\frac{1}{4}$	63,939
Rye, bu.	43	42	Other unimproved, acres Unimprovable, acres	92114	7,197 399
T (			Chimprovaole, acres	40¾	995
Fruits, Berries, and Nuts.		\$1,040	Woodland:		
Blackberries, qts.	684	98	Over 30 years' growth, acres	136	1,520 1,500
Blueberries, qts. Citron, lbs.	50 95	4	Of 30 years or less, acres	20	1,50
Cranberries, bbls.	59	261	Buildings.		\$90,680
Cranberries, bbls. Grapes, bu.	15	18	Dwelling-houses,	68	45,950
IDs. \	1,400	106	Barns,	92	35,200
Huckleberries qts. Melons,	825 3,093	66 306	Carriage-houses,	19	1,10
	134	2	Granaries,	17	1,14 92
Pears, bu.	10	50	Outbuildings,	82	3,196
Pears, bu. Quinces, bu.		125	Sheds,	25	1,11
Pears, bu.	513		Shops,	15 3	630
Pears, bu. Quinces, bu. Strawberries, qts.		601.00=			450
Pears, bu. Quinces, bu. Strawberries, qts.  Hay, Straw, and Fodder.		\$24,027	Slaughter-houses	_	973
Pears,         bu.           Quinces,         bu.           Strawberries,         qts.           Hay, Straw, and Fodder.         tons	411/2	800	Other buildings,		
Pears,       bu.         Quinces,       bu.         Strawberries,       qts.         Hay, Straw, and Fodder.         Hay, clover       tons         English       tons	41½ 645	800 13,892			
Pears,         bu.           Quinces,         bu.           Strawberries,         qts.           Hay, Straw, and Fodder.         tons	41½ 645 136½	800 13,892 2,123 5	Other buildings, .  Machines, Implements, etc. Carts, wagons, harnesses, etc.,		\$12,900 8,200
Pears, bu. Quinces, bu. Strawberries, qts.  Hay, Straw, and Fodder.  Hay, clover tons English tons meadow tons millet tons salt tons	41½ 645 136½ 136	800 13,892 2,123 5 1,186	Other buildings, .  Machines, Implements, etc. Carts, wagons, harnesses, etc., Cultivators, .		\$12,900 8,200 260
Pears,         bu.           Quinces,         bu.           Strawberries,         qts.           Hay, Straw, and Fodder.         tons           English         tons           meadow         tons           salt         tons           not classified,         tons	411½ 645 136½ 136 210	800 13,892 2,123 5 1,186 3,164	Other buildings,  Machines, Implements, etc. Carts, wagons, harnesses, etc., Cultivators, Feed cutters,	- - 53 6	\$12,900 8,205 265 38
Pears, bu. Quinces, bu. Strawberries, qts.  Hay, Straw, and Fodder.  Hay, clover tons English tons meadow tons millet tons salt tons	41½ 645 136½ 136	800 13,892 2,123 5 1,186	Other buildings, .  Machines, Implements, etc. Carts, wagons, harnesses, etc., Cultivators, .		976 \$12,906 8,205 262 38 312

## AGRICULTURAL PRODUCTS AND PROPERTY — Continued. COUNTY OF NANTUCKET. TOWN OF NANTUCKET — Concluded.

PRODUCTS AND PROPERTY.	Quantity	Value	PRODUCTS AND PROPERTY. Quantity	Value
Machines, Implements, etc.—Con. Horse hoes, Horse rakes, Implements, Mowing machines,	9 45 - 34	\$78 777 641 1,585	Fruit Trees and Vines.  Cherry,	\$20 15 5
Plows, Seed sowers, Other machines,	10	536 51 274	${\color{red} \textbf{Aggregates.}} \\ {\color{red} \textit{Products.}}$	\$83,501
Fomestic Animals, etc. Bees swarms of), Buils, Calves, Colts, Dogs, Ducks, Heifers, Hens and chickens, Horses, Lambs,	24 14 67 5 14 193 64 3,818 115 100 230	\$30,887 155 465 490 400 314 119 959 2,094 2,213 10,720	Animal products, Dairy products, Pool products, Hothouse and hotbed products, Poultry products, Wooden goods, Other products, Cereals, Fruits, berries, and nuts, Hay, straw, and fodder, Meats and game, Vegetables,	8 3,985 108 129 3,101 2,257 1,040 24,027 5,775
Milch cows, Oxen, Oxen, Pigs, Sheep: other than merino or Saxony, Steers. Other animals,	322 16 55 415 20	8,680 900 350 1,728 505 20	Property.  Land, Buildings, Machines, implements, etc., Domestic animals, etc., Fruit trees and vines,	30,587

#### COUNTY OF NORFOLK. TOWN OF BELLINGHAM.

Products.			Poultry Products.		\$6,002
Animal Products.		\$6,814	Eggs, doz.	17,620	4,504
	6	6	Feathers, doz.	10 25	10 4
Calf skins,	5	19	Manure, hen and bird . bu.	1.152	457
Manure, cords	941	6,769	Poultry, dressed : chickens, lbs.	5,051	955
Wool, merino lbs.	25	5,100	Poultry, dressed : other than	0,000	
Wool: other than merino			chickens, geese, and thre-	1	
or saxony, lbs.	75	15	keys, lbs.	410	72
Charles Strattered to A		<b>A</b> 000	Wood Products.	1	\$6,599
Clothing, Needle-work, etc.		\$30	Ashes (sale), bu.	27	6
Hats (including "work on"), .	6,000	30	use), bu.	789	175
			Firewood (sale) cords	65213	1.959
Dairy Products.		\$30,711	(use), cords	725%	1,817
Butter (sale), lbs.	12,851	3,649	Lumber (sale), M ft.	178	1,967
(u-c <sub>1</sub> , lbs.	6,483	1,540	(use), M ft.	1115	100
Cheese (use) lbs.	10	1,340	Posts, fence (sale),	1,200	120
Cream gals.	809	655	(use),	25	3
Milk, gals.	141,504	24,566	Railroad sleepers,	1,186	452
Food Products.		\$364	Other Products.		\$76
Command for the formal and the	459	60	Seeds, garden, field, and		
Canned fruit (nse), lbs. Catsup 'use', qts.	3	1	flower lbs.	5	1
Dried fruit (use),	90	6	Soft soap (use), bbls.	2	12
Ice, tons	55	93	Straw braid, yds.	6,100	63
Pickles (use), bbls.	4	27	a 1		\$0.000
Vinegar -ale), gals.	899	110	Cereals.		\$2,963
(use), gals.	403	67	Barley, bu.	7.5	70
			Buckwheat, bu.	20	20
Greenhouse Products.		\$7	Corn, Indian bu.	4,903	$\frac{2,559}{72}$
Plants, flowering and other .	_	7	Pop bu.	87 87	48
, mate, no wering that vener			Rye, bu.	248	194
Hothouse and Hothed Products.		\$11			\$2,454
Cabbage plants,	1,025	11	Fruits, Berries, and Nuts.		
•		ļ	Apples bu.	4,007	1,514
Liquors and Beverages.		\$1,429	Barberries, bu.	2	2
Cider (sale), gals.	5,734	575	Blackberries, qts.	6	1
(usc), gals.	4,279	474	Blueberries, qts.	1,130	95
Cider, boiled (use), gals.	10	2	Butternuts, bu.	5	4 17
Wine (sale), gals.	326	326	Cherries, bu.	2,000	1.7
(use), gals.	35	52	Crab-apples, bu.	1416	14
			Cranberries, bbls.	70	301
Nursery Products.	• •	\$10	Currants, qts.	106	13
	25			12216	124

COUNTY OF NORFOLK. TOWN OF BELLINGHAM - Concluded.

PRODUCTS AND PROPERTY.	Quantity	Value	PRODUCTS AND PROPERTY.	Quantity	Value
Fruits, Berries, and Nuts - Con.	<u> </u>		Buildings - Con.		
Huckleberries, qts.	270	\$17	Sheds,	24	\$890
Melous,	320	35	Shops,	27	3,875
Pears, bu.	241/2	25	Slaughter-houses,	3	950
Plums, bu. Quinces, bu.	$\frac{9}{2\frac{1}{2}}$	22 10	Other buildings,	-	250
Strawberries, qts.	2,401	253	Mushings In plantage at		<b>\$1</b> 0.040
			Machines, Implements, etc. Carts, wagons, harnesses, etc.,		\$19,048
Hay, Straw, and Fodde $r.$		\$21,811	Cultivators,	92	310
Hay, elever tons	19½	343	Feed cutters,	13	107
English tons meadow tons	65134	$12,745 \\ 3,251$	Harrows,	104 35	409 176
millet tons	421/2	689	Hay cutters, Horse hoes,	11	68
not classified tons	9	74	Horse hoes,	5 .	143
Straw, tons Fodder, barley tons	19 1434	282 143	Horse powers, Horse rakes, Implements, Moving weekings	29	237 1,586
corn tons	2301/2	1,818	Mowing machines	34	1,010
oat tons	12134	1,646	Plows,	187	815
rye tons	2734	302 90	Seed sowers,	7	54 35
Beets (for stock), bu. Turnips (for stock), bu.	325 2,128	428	Other machines,	-	99
			Domestic Animats, etc.		\$31,165
Meats and Game.		\$3,225	Bulls,	11	255
Beef, lbs.	10,196	706	Calves	53	474
Pork, lbs. Veal, lbs.	28,804	1,901	Dogs,	32	318
Veal, lbs. Game, wild lbs.	4,806 275	493 125	Ducks,	44 75	$\frac{45}{1,477}$
dame, what it is it is	-10	120	Hens and chickens,	5,984	3,501
TT (1)			Hogs,	122	1,627
Vegetables.		\$8,939	Horses,	132 333	10,675 11,144
Asparagus, b'nch's		10	Oxen,	11	601
Beans, bu. string and shell . bu.	130 731 <sub>2</sub>	271 62	Pigs,	137	539
Beets, table bu.	183	113	Other auimals,	_	509
Carrots, bu.	202	83			
Celery b'nch's Corn, green bu.	100 2,302	1,100	Fruit Trees and Vines.		\$6,703
Cucumbers, bu./	375	176	Apple,	3,880	5,082
· ·	400	2	Butternut,	15	27
Lettuce, heads Onions, bu.	10 319	271	Cherry,	61 69	188 75
Onions, bu. Parsnips, bu.	7	274 5	Hickory,	3	10
Pease, bu.	8	5	Mulberry,	1	1
green bu.	162	205	Peach,	70	47
Peppers, bu. Potatoes, bu.	8,879	5,379	Plum.	420   126	542 123
Pumpkins, lbs.	71,230	533	Plum,	119	137
Rhubarb, lbs.	590	14	Shellbark,	12	19
Squashes, lbs. Tomatoes, bu.	22,960 199	303 118	Waluut,	427	1 451
Turnips, table bu.	5471/2		Grape vince,	121	401
Property.			Aggregates.		
Land. acres	7,7491/2	\$174,433	Products		\$91,445
Cultivated: Hay (used for), acres	1,3674	39,691	Animal products,		6,814
Principal crops (used for), acres	58217	15 972	Clothing, needle-work, etc., .		30
Orchards, acres Other cultivated, acres	1834	879	Dairy products, Food products, Greenhouse products,		30,711
Other cultivated, acres	113	1,372	Greenhouse products.		364
TT Melanda In			Hothouse and hothed products, .		11
Uncultivated: Permanent pasture, acres	2,02034	36,771	Liquors and beverages,		1,429
Other unimproved, acres	27812	4,259	Nursery products,		10 6,002
Unimprovable, acres	77	1,770	Wood products,	: :	6,599
			Wood products, Other products, Cereals,		6,599 76
Woodland:	596	10 191	Cereals,		2,963 2,454
Over 30 years' growth, acres Of 30 years or less, acres	2,696	19,434 54,285	Hay, straw, and fodder,		21,811
or any other or ready it is determined	-,	,,,,,,,,,,,,,,,,,,,,,,,,,,,,,,,,,,,,,,,	Cereals, Fruits, berries, and nuts, Hay, straw, and fodder, Meats and game, Vegetables,		3,225 8,939
Buildings.		\$155,630	· cgctables, · · · · ·		0,509
Dwelling-houses,	145	98,750	Property.		\$386,979
Barns,	144	43,025	H		
Cider mills	43 5	3,825 1,000	Land,		174,433 155,630
Granaries,	23	1,115	Machines, implements, etc.,		19,048
Ice-houses	6	280	Domestic animals, etc.,		31,165 6,703
Outhuildings	38	1,670			

COUNTY OF NORFOLK. TOWN OF BRAINTREE.

PRODUCTS AND PROPERTY.	Quantity	Value	PRODUCTS AND PROPERTY.	Quantity	Value
Products.			Vegetables.		\$9,377
Animal Products.	١	\$6,344	Asparagus, b'nch's	1,497	134
	72	16	Beans, bu.	31 132	58 103
Honey, lbs. Manure, cords	1,258	6,328	Beets, table bu.	65	68
		\$34,267	Cabbage, heads	5,131 1,836	270 360
Dairy Products.	225	73	Colery b'nch's	250	25
Butter (sale), lbs. (use), lbs.	880	271	Corn, green bu. Cucumbers, bu. Dandelions, bu.	758 68	296 64
Milk, gals.	160,628	33,923	Dandelions, bu.	34	17
Food Products.		\$197	Onions, bu.	520	444
Canned fruit (nse', lbs.	50	12	Par-nips, bu. Pease, bu.	70 15	45 20
Ice, tons	20	100	green bu.	151	237
Ice, tons Vinegar (sale), gals.	476	85	Peppers, bu. Potatoes, bu.	9	4
Greenhouse Products.		\$6,932	Potatoes, bu. Pumpkins, lbs.	4,042 6,500	44
Flowers, leaves, and vines, cut.	_	3,200	Rhubarb, lbs.	1,500	25
l'lants, flowering and other .	-	3,732	Squashes, lbs. Tomatoes, bu.	37.515 1,573	422 714
Hothouse and Hothed Products.		\$110	Turnips, table bu.	655	255
	1 010	110	Not classified,	-	3,063
Tomato plants,	1,010	110	Proporty		
Liquors and Beverages.		\$406	Property.	5.1151	2005 985
Cider (sale), gals.	2,604	368	Land. acres	0,140 8	\$305,367
(use), gals. Wine (sale), gals.	165 30	23 15	Hay (used for), acres	1,259%	148,165
in the (saie), gais.	50	10	Principal crops (used for), acres Market gardens, acres	24 4 8 5	2,425 1,625
Nursery Products.	1	\$254	Orchards, acres	19 ->	1,475
Shrubs,	100	4	Orchards, acres Seed gardens, acres	5 237	$\frac{1,414}{27,115}$
Trees, ornamental	600	250	Other cultivated, acres	201	
Decition Duadoute		\$5,806	Uncultivated:	1 1/12/	51.075
Poultry Products.			Permanent pasture, acres Other unimproved, acres	1,14176 44734	51,275 24,735
Eggs, doz. Manure, hen and bird . bu.	20,960 700	5,293 217	Unimprovable, acres	5	100
Poultry, dressed : chickens, lbs.	1,405	296	Woodland:		
W 1 D 7 4		20.407	Over 30 years' growth, . acres	17314	9,710
Wood Products.		\$2,467	Of 30 years or less, acres	680	12,013
Firewood (sale), cords (use), cords	466 108	1,930 512	From seeds or transplanted seedlings aeres	3	150
Poles, staging (sale',	20	25	Not classified, acres	1,14058	28,165
			Buildings.		\$280,948
Cireals.		\$215	Dwelling-houses,	103	200,000
Corn, Indian bu.	443 2	213	Barus,	89	55.750
pop bu.	-		Carriage-houses,	81	4,360 548
Fruits, Berries, and Nuts.		\$6,835	Cider mills,	5	850
Apples, bu.	3,580	2,239	Greenhouses,	9 5	3,450
Blackberries, qts.	2,000	286	Hen-houses,	7	850 530
Cherries, bu. Cranberries, bbls.	1 83° <sub>3</sub>	1 473	Outbuildings	29	1,490
Cranberries, bbls. Currants, qts. Gooseberries, qts. Grapes, bu.	1,916	147	Sheds,	39	3,220 1,250
Gooseberries,	68 606	611	Slaughter-houses,	4	3,30
108 )	12,658	298	Stables,	3	2,000 350
Pears, bu. Raspberries,	622 500	458 67	Other bundings,		
Pears, bu. Raspberries,	22,196	2,244	Machines, Implements, etc.		\$13,951
Thimbleberries, qts.	75	9	Carts, wagons, harnesses, etc.,	-	9,610
Hay Strap and Folder		\$24,275	Cultivators,	34 12	14:
Hay, Straw, and Fodder.  Hay, English tons	\$201/	16,628	Harrows,	55	419
Hay, English tons meadow tons	14912	2,146	Hay cutters,	8	350 350
millet tous	17½ 117	315	Horse hoes,	9	7
salt tons not classified, tons	117 75	1,138 820	Horse rakes,	27	40°
Straw, tons	134	30	Implements,	25	927
Fodder, corn tons	375 10	1,866 107	Plows,	97	63
rve tons	7	50	Seed sowers,	8 -	42
Beets (for stock), , bu.	1,076	392			
Turnips (for stock), bu.	2,875	783	Domestic Animals, etc.		\$36,36
Meats and Game.	1	\$3,130	Bees (swarms of),	21	110 140
Beef, lbs.	23,150	1,355	Bulls,	13	140
Pork, lbs. Veal, lbs.	15,185 2,220	1,572 203	Dogs.	42 36	310 39
			Ducks,		

#### COUNTY OF NORFOLK. TOWN OF BRAINTREE - Concluded.

PRODUCTS AND PROPERTY.	Quantity	Value	PRODUCTS AND PROPERTY.	Quan	itity	Value
Domestic Animals, etc Con.		407	Aggregates.			
Feese,	29	\$31	12882 08 60000			1
leifers,	30	591 2,631	Donatout			A7.00.01
lens and chickens,	4,291 233	2,409	Products.			\$100,61
logs,	141	16,175	Animal products,			6,34
fileh come	290	12,110	Dairy products,		•	34,26
filch cows, Pigeons, Pigs,	138	28	Food products,			19
igeons,	403	1,537	Greenhouse products,			6.93
Other animals,	100	100	Hothouse and hothed products			1
other animals,		100	Liquors and beverages,			40
Fruit Trees and Vines.		\$18,973	Liquors and beverages, Nursery products,			2
						5,80
Apple,	4,036	10,091	Wood products, Cereals, Fruits, berries, and nuts, Hay, straw, and fodder, Meats and game, Vegetables,			2,40
Apricot,	20	20 12	Cereals,			2
Sutternut,	251	754	Fruits, berries, and nuts,			
Cherry,	4	12	Hay, straw, and fodder,			24,2
Crab-apple,	16	17	Meats and game,			3,1
Fran-appie,	3	13	Vegetables,			9,3
lickory,	2	18				1
Peach,	152	708	n .			1
ear,	1,838	4,355	Property.			\$658,60
Plum	111	137	Land.			308,30
Plum,	116	86	Land,			280,9
hellbark	122	710	Machines, implements, etc.,			
Valnut,	5	22	Domestic animals, etc.,			36,3
drape vines,	1,316	2,028	Fruit trees and viues,			18,9

#### COUNTY OF NORFOLK. TOWN OF BROOKLINE.

	1		00 70 1 4	1	<b>A</b> F0
Products.  Animal Products.		\$3,826	Other Products. Hothed mats (use),	20	\$76 40
Honey, lbs.	$\begin{array}{c c} 2 \\ 25 \\ 741 \end{array}$	10 5	Soft soap (use), bbls.	8	36
Manure, cords	741	3,811	Cereals.		\$131
Dairy Products.		\$34,826	Rye, bu. Wheat, bu.	129 29½	94 37
Butter (sale), lbs. (use), lbs. Cream gals.	1,500 1,575 96	750 512 119		20/2	\$4,459
Milk, gals.	134,959	33,445	Fruits, Berries, and Nuts.		
Food Products.	1	\$883	Apples, bu. Barberries, bu.	1,411	777 5
Canned fruit (nse), lbs.	100	18	Blackberries, qts.	150	25
Catsup (use), qts.	16	4	Cherries, bu. Crab-apples, bu.	81	232 1
lce, tons	10	8 852	Cranberries, bbls.	623	35
Vinegar (sale), gals. (use), gals.	4,280	852	Currants, qts.	4,866	399
(use), gais.	10	_ 1	Gooseberries, qts.	104 4	15 5
Greenhouse Products.	• •	\$1,900	Grapes, bu. lbs.	50	2
Flowers, leaves, and vines, cut .	-	1,400	Mangoes, bu.	80	25
Plants, flowering and other .	- !	500	Melons, bu.	10,900	440 5
Hothouse and Hothed Products.		\$159	Pears, bu.	1,747	2,213
Cabbage plants,	4,750	42	Raspberries, qts.	767 1,000	138 142
Celery plants,	7,000 2,450	35 82	Eddings, 1		
•	1	\$179	Hay, Straw, and Fodder.		\$15,009
Liquors and Beverages.			Hay, English tons	595	12,085
Cider (sale), gals. (use), gals.	1,000 340	140 39	meadow tons	3312	428
(use), gais.	040	0.5	millet tons	5	100
Nursery Products.		\$40	salt tons not classified, tons	28	340 292
Trees, ornamental	1,000	40	Straw, tons	14	280
Trees, ornamentar	1,000		Fodder, barley tons	5	30
Poultry Products.		\$787	corn tons	190	835 150
Eggs, doz.	2,645	699	rye tons	20	180
Manure, hen and bird . bu.	33	18	Beets (for stock), bu.	210	85
Poultry, dressed: chickens, lbs.	393	70	Turnips (for stock), bu.	1,025	204
Wood Products.		\$334			\$1,228
Ashes (use), bu.	12	3	Meats and Game.		
Firewood (sale), cords	20 39	120 211	Beef, lbs.	1,000 21,184	50 1,178
(use), cords	39	211	Pork, lbs.	21,104	1,110

COUNTY OF NORFOLK. TOWN OF BROOKLINE - Concluded.

PRODUCTS AND PROPERTY.	Quantit	y Value	PRODUCTS AND PROPERTY. Quantity	Value
Vegetables.		\$25,762	Machines, Implements, etc.—Con.	
Asparagus, b'u	ch's 1,920	173	Feed cutters, 3	\$33
Beans, bu	1	8	Harrows,	203
string and shell . bu			Hay cutters, 13	75
Beet greens, bu			Hay tedders, 6	180
Beets, table bu		616	Horse hoes,	43 215
Cabbage greens, bu Cabbage, her	ds 68,533	3,500	Horse rakes,	348
Cabbage, hes Carrots, bu	3,413		Mowing machines,	735
Cauliflower, hes	ds 100	1,55	Plows,	370
Celery, b'r	${ m ch's} = 44,660$	1,871	Seed sowers, 10	70
Corn, green bu	3,212	1,778	Other machines,	138
Cucumbers, bu				
Daniellana lau	37,000	319	Domestic Animals, etc	\$26,236
Dandelions, bu Horse radish, lbs		647 160	Bulls, 8	660
Kale, bu		50	Calves,	422
Lecks, b'r		13	Dogs,   16	177
Lettuce, he:	ds 126,600	2,638	Heifers,	740 526
Onions, bn		328	llogs,	563
Oyster plant, bu		10	Horses,	11,300
Parsley, bu		55	Milch cows,	10,905
Parsnips, bu Pease, green bu		424 1,214	Pigs,	769
Pease, green bu Peppers, bu		246	Other animals,	174
Potatoes, bu	4,470		77 14 07 7 7 77	
Radishes, b'r	ch's  = 200	100	Fruit Trees and Vines	\$17,021
Rhubarb, lbs	41,400		Apple,	6,915
Spinach, bu	3,009		Cherry, 104	584
Squashes, lbs			Crab-apple,	41
Tomatoes, bu Turnips, table bu		2,022 286	Peach,	85 9,210
Turnips, came	000	200	Plum,	10
Deservantes		1	Quince, 10	15
Property.			Walnut,	4 157
Land. act	es 938	36 81,042,305	Grape vines,	
Hay (used for), act				
Principal crops (used for), acr	es   42	<sup>1</sup> 8 58,125		
Market gardens, acı		258,021	Aggregates.	
Nurseries, act	es	3,375 4,975	Products.	\$89,599
Orchards, act				
other cunivated,	65	16 56,884	Animal products,	3,826
Uncultivated:		1	Pairy products,	34,826 883
Permanent pasture, acr			Greenhouse products,	1,900
Other unimproved, act	ев 54	. 4,500 4,500	Hothouse and hothed products,	159
Woodland		1	Liquors and beverages,	179
Woodland: Over 30 years' growth, . act	es 91	23,950	Nursery products,	40
Of 30 years or less, act		19,850		787
52 10 jeun 51 1000, 1 1 401	120	10,000	Wood products, Other products,	334 76
Buildings.		\$108,930	Cereals,	131
Dwelling-houses,	. 29	1	Cercals, Fruits, berries, and nuts,	4,459
Barns,	. 31		Hay, straw, and lodder,	15,009
Carriage-houses,	. 10	1,750	Meats and game,	1,228
Outbuildings,	.   4	400	Vegetables,	25,762
Sheds,	.   14			
Stables,	3		Property.	\$1,205,350
Other buildings,	.   -	6,705	Land,	1,042,305
Machines, Implements, etc	1.	. \$10,858	Buildings,	108,930
Carts, wagons, harnesses, etc.		1 ' '	Machines, Implements, etc.,	10,858
Cultivators,	28	8,320 128	Domestic animals, etc.,	26,236
	.  0	120	Truit trees and vines,	17,021
	1			

## COUNTY OF NORFOLK. TOWN OF CANTON.

Products.			Dairy Products	\$19,369
Animal Products.  Honey, lbs. Manure, cords	30 858½	\$5,071 7 5,064	Butter (sale), lbs.   1,812   (use), lbs.   4,020   Cream, gals.   75   Milk, gals.   93,536	662 1,127 70 17,510
Clothing, Needle-work, etc.		\$170	Food Products	\$220 48
Cardigan jackets (including "work on"),	1,260	170	Pickles (sale), bbls. 1 (use), bbls. 6	5 30

COUNTY OF NORFOLK. TOWN OF CANTON — Continued.

PRODUCTS AND PROPER	TY.	Quantity	Value	PRODUCTS AND PROPERTY.	Quantity	Value
Food Products - Cor	n.			Vegetables - Con.		
Vinegar (sale), (use),	gals.	700	\$133	Corn, green bu.	315	\$220
(use),	gats.	20	4	Cucumbers, hu. Lettuce, beads	86 100	77 5
Greenhouse Products			\$3,800	Pease, green bu.	133 2,782	183
Flowers, leaves, and vines,		_	3,000 800	Pumpkins lbs	44,400	1,807 244
Plants, flowering and other		_		Khubaro, 168.	1,300 44,250	35 377
Liquors and Beverage			\$1,264		124	94
Cider (sale),		5,554 4,076	776 488	Not classified,	-	1,541
Poultry Products.			\$3,635	Property.		
Eggs,	doz.	12,314	3,139	Land. acres	4.52613	\$109,700
Eggs,	lbs.	426 800	242 200	Cultivated:	-	
Poultry, dressed : other than				Hay (used for), acres Principal crops fused for', acres	1,02014	72,980
chickens, geese, and turkeys,	lbs.	318	54	Market gardens, acres	149 G 22 G	13,990 2,102
			00	Orchards, aeres	13	1,500
Wood Products.	1		\$6,774	Other cultivated, acres	54	3,867
n	b <b>u.</b>	396 100	90 8	Uncultivated:	00021	07.000
(use),		400	32	Permanent pasture, acres Other unimproved, acres	9053; 2743;	25,688 7,212
Firewood (sale), (use),	eords	1,414 325	5,006 1,180	Unimprovable, acres	45	615
(use),	V. 2	10,000	220 30	Woodland:		
Lumber (sale),	м п.	700	115	Over 30 years' growth, acres	275	22,250
(use),		605	93	Of 30 years or less, acres	1,764	49,496
Cereals.			\$831	Buildings.		\$107,335
Barley,	bu.	13	10	Dwelling-houses,	70 66	79,200 9,130
	bu.	$\frac{1,464}{52}$	774 47	Carriage-houses,	21	2,265
nye,	ou.	02	41	Granaries,	16 25	1,050
Fruits, Berries, and No	uts.		\$3,674	Hog-houses,	13	2,570
	bu.	4,259	1,916	Ice-houses,	11	730 1,300
Barberries,		$\frac{25}{23}$	25 54	Sheds,	18	2,575
Crab-apples,	bu.	2	1	Shops,	9 6	595 4,000
Cranberries,		$\frac{1612}{300}$	827 29	Other buildings,	-	3,500
Grapes,	bu. /	46	100			
Huckleberries,	lbs. \qts.	438 416	19 39	Machines, Implements, etc.		
Mangoes,		75	26	Carts, wagons, harnesses, etc., Cultivators,	40	8,780 154
Melons,	hu.	100 266	6 317	Feed cutters,	8	83
Shellbarks,	bu.	$3\frac{1}{2}$	8	Harrows, Hay entters,	50 28	223 98
Strawberries	qts.	2,000 35	300 7	Hay tedders,	8	185
	4.2.			Horse hoes,	5 33	37 477
Hay, Straw, and Fodd	er.		\$23,349	Implements,	37	867
Hay, English	tons	795	17,990	Mowing machines,	105	1,098 496
meadow millet	tons tons	3354≨ 23	3,09 <b>1</b> 215	Seed sowers	6	29 928
not classified,	tons	2	17	Other machines,	_	023
Straw,	tons tons	3 21 <sub>2</sub>	54 33	Domestic Animals, etc.		\$39,108
corn	tous	224,12	1,073	Bulls,	7	1,480
dry oat		$\frac{1}{36}$	5 539	Calves,	31	867 550
rye	tons	1312	132	Dogs,	39	530
Beets (for stock),		535 585	164 36	Ducks,	93 47	$\frac{17}{2,373}$
		ì		Hens and chickens,	2,836	2,047
Meats and Game.	lbs.	50.611	\$3,278 3,028	Hogs,	531 125	6,096 $12,795$
Tripé,	lbs.	50,611 82	7	Milch eows,	179	10,564
	lbs.	3,085	243	Pigs,	643	1,619 170
Vegetables.			\$6,328			
	b'nch's	925	118	Fruit Trees and Vines.		\$6,367
	bu.	17 15	30 15	Apple,	2,286	3,812 3
and comment	bu.	20	8	Cherry,	89	121
						24
Cabbage,	heads bu.	18,140 419	1,390 159	Crab-apple,	15 40	19

#### COUNTY OF NORFOLK. TOWN OF CANTON — Concluded.

PRODUCTS AND PROPERTY.	Quantity	Value	PRODUCTS AND PROPERTY. Quantity	Value
Fruit Trees and Tines - Con.			Aggregates - Con.	
Plum,	10 5	\$15 6	Products - Con.	
Shellbark,	20	43	Poultry products,	\$3,635
Grape vines,	1,103	704	Wood products,	6,774
•	1	1	Cereals,	831
			Fruits, berries, and nuts,	3,674
			Hay, straw, and fodder,	23,349
Aggregates.			Meats and game,	3,27
Products.		877,763	Vegetables,	6,328
Animal products,		5,071	Property. 8	365,367
		170	Land,	199,700
Dairy products,		19,369		107,333
Food products		220	Machines, implements, etc.,	12,85
Greenhouse products,		3,800	Domestic animals, etc.,	39,108
Liquors and beverages,		1,264	Fruit trees and vines,	6,367

#### COUNTY OF NORFOLK. TOWN OF COHASSET.

Products.			Cerculs.		\$886
Animal Products.		\$4,632	Barley, bu.	4	4
***************************************	. 30	10	Corn, Indian bu.	1,198	792
Beeswax (sale), lbs.	16	8	pop bu.	15	21
Calf skins,	10	12	Rye, bu.	51	59
Hides,	150	40	Wheat, bu.	5	10
Manure, cords	815	4,517			
Pelts,	19	5	Fruits, Berries, and Nats.		\$2,475
Wool: other than merino		_		I .	
or Saxony, lbs.	200	40	Apples, ba.	3,137 300	1,333
• • • • • • • • • • • • • • • • • • • •	1		Blueberries, qts. Blueberries, qts.	400	50 40
Dairy Products.		\$26,872	Blueberries, qts. Cherries, bu.		1
Butter (sale), lbs.	1,220	416	Cranberries, bbls.	$rac{1}{1_{13}}$	10
(use), lbs.	4,343	1,327	Currants, qts.	1.265	69
Milk, gals.	107,659	25,129	Gooseberries, qts.	40	ă
22.11.1	,	- /	Grapes, bu. /	5943	125
Food Products.		\$558	lbs. (	3,000	90
			Huckleberries, qts.	200	12
Catsup (use),	30	11	Melone,	1,204	36
Dried fruit (use), lbs.	125 50	14 150	Melons, bu.	118	65
Ice, tons Pickles (sale), bbls.	6	24	Plums,	3 550	3
(use), bbls.	1	4	Raspberries, qts. Shellbarks, bu.	300	95 5
Vinegar (sale), gals.	1.044	298	Strawberries,	3.450	511
(use), gals.	214	57	Thimbleberries, qts.	100	25
(1.00),			Thursdeberries, qus.	100	-0
Greenhouse Products.		\$575	Hay, Straw, and Fodder.		\$13,256
Flowers, leaves, and vines, cut .	_	75	Hav, English tons	4401,	8,815
Plants, flowering and other .	_	500	meadow tons	96	1,161
,			millet tons	18	184
Hothouse and Hothed Products.		\$110	salt tons	149	1,610
			not classified, tons	16	213
Tomato plants,	11,000	110	Fodder, barley tons	6414	30 471
			eorn tous	20	190
Liquors and Beverages.		\$182	rye tons	72	502
Cider (sale), gals.	2,622	284	Beets (for stock) bu.	168	67
(use), gals.	1,235	198	Turnips (for stock), bu.	50	10
•	1		• • •		
Poultry Products.		\$2,171	Meats and Game.		\$621
Eggs, doz. Manure, hen and bird . bu.	7,277	1,787	Beef, lbs.	2,300	143
Manure, hen and bird . bu.	230	74	Mutton, lbs.	200	30
Poultry, dressed : chickens, lbs.	1,120	280	Pork, lbs.   Veal, lbs.	7,350 350	$\frac{412}{36}$
Poultry, dressed : other than			Veal, lbs.	0.00	90
chickens, geese, and turkeys,	160	30	Trgetables.		\$6,743
			Asparagns, b'nch's	174	17
Wood Products.		\$2,860	Beans, bu.	3613	82
Ashes (use), bu.	25	5	string and shell bu.	237	158
Firewood (sale), cords	359	1,703	Beet greens, bu.	1 1	1
(use), cords	261	1,109	Beets, table bu.	152	80
Lumber (sale), M ft.	1	22	Carrots bu.	5,415 235	274 100
(use), M ft.	1/2	8		494	289
Posts, fence (sale),	50	13	Corn, green bu. Cucumbers, bu.	19	59
			Cucumbers, bu. {	1.000	20
Other Products.		\$2,117	Lettuce, heads	775	95
Manure, sea cords	850	2,117	Onions, bu.	465	435
	1	1			

COUNTY OF NORFOLK. TOWN OF COHASSET - Concluded.

PRODUCTS AND PROPERTY.	Quantity	Value	PRODUCTS AND PROPERTY.	Quantity	Value
Vegetables — Con.			Domestic Animals, etc.		\$28,138
Parsnips, bu.	17	\$10	Bees (swarms of),	22	108
Pease, bu.	10	15	Bulls,	15	1.217
green bu.	125	191	Calves,	21	177
Potatoes, bu.	3,235	2,127	Dogs	29	306
Pumpkins, lbs.	3,225	25	Ducks	88	47
Pumpkins, lbs. Rhubarb, lbs.	200	S	Heifers,	54	965
Spinach, bu.	30	20	Heifers,	2,133	1,258
Squashes	7,650	105	Hogs,	47	744
Tomatoes, bu. Turnips, table bu. Not classified,	169	102	Horses	182	10,700
Turnips, table bu.	75	35	Milch cows, Oxen,	169	10,720
Not classified,	_	2,485	Oxen,	16	1.130
,			Pigeons,	54	17
Property.			Pigs,	40	220
Land. acres	4,590	\$217,698	Pigeons, Pigs, Turkeys, Other animals,	36	57
Cultivated:	4,000	©211,095	Other animals,	-	472
Hay (used for), acres	531 3g	53,634			
Principal crops (used for), acres	9612	5,945		1	
Market gardens, acres	8 2	530	Fruit Trees and Vines.		\$10,148
Orehards, acres	37.12	4,012	Apple,	2,104	7,067
Other cultivated, acres	19912	22,690	Cherry,	43	38
	100/2	22,000	Crab-apple,	6	27
_ Uncultivated :			Hickory,	Ĭ	l i
Permanent pasture, acres	1,4387%	55,943	Peach.	177	268
Other unimproved, acres	452	31,640	Pear,	438	1,437
Unimprovable, acres	3078	685	Disease	48	60
Woodlaud:			Quince, Shellbark, Grape vines,	30	71
Over 30 years' growth, acres	358	10,135	Shellbark,	9	36
Of 30 years or less, acres	79478	12,799	Grape vines,	424	1,143
Not classified, acres	64212	19,685		1	· .
Buildings.		\$164,645			
Buildings.  Dwelling-houses,	63	111,900	Aggregates.		
Dwelling-houses,		1 '			
Dwelling-houses,	63 68 17	111,900 44,500 1,980	Products.		\$64,358
Dwelling-houses, Barns, Carriage-houses, Granaties.	63 68 17 10	111,900 44,500 1,980 360	Products.		
Dwelling-houses, Barns, Carriage-houses, Granaties.	63 68 17 10 9	111,900 44,500 1,980 360 450	Products.		4,632
Dwelling-houses, Barns, Carriage-houses, Granaties.	63 68 17 10 9 7	111,900 44,500 1,980 360 450 680	Products.	: :	4,632 26,872
Dwelling-houses, Barns, Carriage-houses, Granaries, Hen-houses, Lec-houses, Outbuildings,	63 68 17 10 9 7 26	111,900 44,500 1,980 360 450 680 1,245	Products.	: :	4,632
Dwelling-houses, Barns, Carriage-houses, Granaries, Hen-houses, Iec-houses, Outbuildings, Sheds,	63 68 17 10 9 7 26 18	111,900 44,500 1,980 360 450 680 1,245 705	Products.  Animal products, Dairy products, Food products, Greenhouse products,	: :	4,632 26,872 558
Dwelling-houses, Barns, Carriage-houses, Granaries, Hen-houses, Lec-houses, Outbuildings, Sheds, Shops,	63 68 17 10 9 7 26 18 8	111,900 44,500 1,980 360 450 680 1,245 705 520	Products.  Animal products, Dairy products, Food products, Greenhouse products, Hothouse and hothed products,		4,632 26,872 558 575
Dwelling-houses, Barns, Carriage-houses, Granaries, Hen-houses, Iec-houses, Outbuildings, Sheds,	63 68 17 10 9 7 26 18	111,900 44,500 1,980 360 450 680 1,245 705	Products.  Animal products, Dairy products, Food products, Greenhouse products, Hothouse and hothed products,		4,632 26,872 558 575 110 482
Dwelling-houses, Barns, Carriage-houses, Granaries, Hen-houses, lee-houses, Outbuildings, Sheds, Shops, Other buildings,	63 68 17 10 9 7 26 18 8	111,900 44,500 1,980 360 450 680 1,245 705 520 2,305	Products.  Animal products, Dairy products, Food products, Greenhouse products, Hothouse and hothed products,		4,632 26,872 558 575 110 482 2,171
Dwelling-houses, Barns, Carriage-houses, Granaries, Hen-houses, Lec-houses, Outbuildings, Sheds, Shops,	63 68 17 10 9 7 26 18 8	111,900 44,500 1,980 360 450 680 1,245 705 520	Products.  Animal products, Dairy products, Food products, Greenhouse products, Hothouse and hothed products,		4,632 26,872 558 575 110 482 2,171 2,860
Dwelling-houses, Barns, Carriage-houses, Granaries, Hen-houses, Lee-houses, Outbuildings, Sheds, Shops, Other buildings, Machines, Implements, etc.	63 68 17 10 9 7 26 18 8	111,900 44,500 1,980 360 450 680 1,245 705 520 2,305	Products.  Animal products, Dairy products, Food products, Greenhouse products, Hothouse and hothed products, Liquors and beverages, Poultry products, Wood products, Other products,	: :	4,632 26,872 558 575 110 482 2,171
Dwelling-houses, Barns, Carriage-houses, Granaries, Hen-houses, Lee-houses, Outbuildings, Sheds, Shops, Other buildings,  Machines, Implements, etc. Carts, wagons, harnesses, etc.,	63 68 17 10 9 7 26 18 8	111,900 44,500 1,980 360 450 680 1,245 705 520 2,305 \$11,002 7,226 206	Products.  Animal products, Dairy products, Food products, Greenhouse products, Hothouse and hothed products, Liquors and beverages, Poultry products, Wood products, Other products,	: :	4,632 26,872 558 575 110 482 2,171 2,860 2,117 886 2,475
Dwelling-houses, Barns, Carriage-houses, Granaries, Hen-houses, Lee-houses, Outbuildings, Sheds, Shops, Other buildings, Machines, Implements, etc.	63 68 17 10 9 7 26 18 8 -	111,900 44,500 1,980 360 450 680 1,245 705 520 2,305 \$11,002 7,226 206 227	Products.  Animal products, Dairy products, Food products, Greenhouse products, Hothouse and hothed products, Liquors and beverages, Poultry products, Wood products, Other products,	: :	4,632 26,872 558 575 110 482 2,171 2,860 2,117 886 2,475 13,256
Dwelling-houses, Barns, Carriage-houses, Granaries, Hen-houses, Ge-houses, Outbuildings, Sheds, Shops, Other buildings,  Machines, Implements, etc. Carts, wagons, harnesses, etc., Cultivators, Feed cutters, Harrows	63 68 17 10 9 7 26 18 8 -	111,900 44,500 1,980 360 450 680 1,245 705 520 2,305 \$11,002 7,226 206	Products.  Animal products, Dairy products, Food products, Greenhouse products, Hothouse and hothed products, Liquors and beverages, Poultry products, Wood products, Other products,	: :	4,632 26,872 558 575 1100 482 2,171 2,860 2,117 886 2,475 13,256 621
Dwelling-houses, Barns, Carriage-houses, Granaries, Hen-houses, Ge-houses, Outbuildings, Sheds, Shops, Other buildings,  Machines, Implements, etc. Carts, wagons, harnesses, etc., Cultivators, Feed cutters, Harrows	63 68 17 10 9 7 26 18 8 - - 30 9 43 9	111,900 44,500 1,980 450 680 4,245 705 520 2,305 \$11,002 7,226 206 227 380 58	Products.  Animal products, Dairy products, Food products, Greenhouse products, Hothouse and hothed products, Liquors and beverages, Poultry products, Wood products, Other products,	: :	4,632 26,872 558 575 110 482 2,171 2,860 2,117 886 2,475 13,256
Dwelling-houses, Barns, Carriage-houses, Granaries, Hen-houses, Ge-houses, Outbuildings, Sheds, Shops, Other buildings,  Machines, Implements, etc. Carts, wagons, harnesses, etc., Cultivators, Feed cutters, Harrows	63 68 17 10 9 7 26 18 8 - 	111,900 41,500 1,980 360 680 1,245 520 2,305 \$11,002 7,226 200 200 380 380 380 380 380 380 380 380 380 3	Products.  Animal products, Dairy products, Food products, Greenhouse products, Hothouse and hothed products,	: :	4,632 26,872 558 575 1100 482 2,171 2,860 2,117 886 2,475 13,256 621
Dwelling-houses, Barns, Carriage-houses, Granaries, Hen-houses, Lee-houses, Outbuildings, Sheds, Shops, Other buildings, Machines, Implements, etc. Carts, wagons, harnesses, etc., Cultivators. Feed cutters, Harrows, Hay tedders, Hay tedders, Horse hoes,	63 68 117 10 9 7 7 7 26 18 8 8 - - 30 9 43 9 9 9	111,900 41,500 1,980 360 450 680 1,245 705 2,305 \$11,002 2,305 \$11,002 206 227 380 58 345 70	Products.  Animal products, Dairy products, Food products, Greenhouse products, Hothouse and hothed products, Liquors and beverages, Poultry products, Wood products, Other products, Cereals, Fruits, berries, and nuts, Hay, straw, and fodder, Meats and game, Vegetables,	: :	4,632 26,872 558 575 110 482 2,171 2,860 2,117 886 2,475 13,256 6,743
Dwelling-houses, Barns, Carriage-houses, Granaries, Hen-houses, Lee-houses, Outbuildings, Sheds, Shops, Other buildings, Machines, Implements, etc. Carts, wagons, harnesses, etc., Cultivators. Feed cutters, Harrows, Hay tedders, Hay tedders, Horse hoes,	63 68 17 10 9 7 26 18 8 - 	111,900 44,500 1,980 360 450 680 1,245 705 522 2,305 \$11,002 7,226 206 207 380 580 580 580 580 580 580 580 580 580 5	Products.  Animal products, Dairy products, Food products, Greenhouse products, Hothouse and hothed products, Liquors and beverages, Poultry products, Wood products, Other products, Cereals, Fruits, berries, and nuts, Hay, straw, and fodder, Meats and game, Vegetables,  Property.	: :	4,632 26,872 558 575 110 482 2,171 2,860 2,117 13,256 62,475 13,256 621 6,743
Dwelling-houses, Barns, Carriage-houses, Granaries, Hen-houses, Ge-houses, Outbuildings, Sheds, Shops, Other buildings,  Machines, Implements, etc. Carts, wagons, harnesses, etc., Cultivators. Feed cutters, Hay cutters, Hay eutters, Horse rakes, Horse rakes, Implements,	63 68 17 10 9 7 20 18 8 - - 20 9 18 18 18 17	111,900 44,500 1,980 860 450 680 1,245 705 520 2,305 811,026 227 7,226 206 227 380 58 545 70 534 492	Products.  Animal products, Dairy products, Food products, Greenhouse products, Hothouse and hothed products, Liquors and beverages, Poultry products, Wood products, Other products, Cereals, Fruits, berries, and nuts, Hay, straw, and fodder, Meats and game, Vegetables,  Property. Land,	: :	4,632 26,872 558 575 110 482 2,171 2,860 2,415 13,256 621 6,743 \$401,631 217,698
Dwelling-houses, Barns, Carriage-houses, Granaries, Hen-houses, Iden-houses, Ice-houses, Outbuildings, Sheds, Shops, Other buildings, Chers, wagons, harnesses, etc., Cuttivators. Feed cutters, Harrows, Hay cutters, Hay tedders, Horse hoes, Horse rakes, Implements, Mowing machines,	63 68 177 10 9 7 26 18 8 - 	111,900 44,500 1,980 860 450 680 1,245 705 520 2,305 \$II,002 7,226 206 58 345 70 70 70 814 845 70 845 845 70 845 845 845 845 845 845 845 845 845 845	Products.  Animal products, Dairy products, Food products, Greenhouse products, Hothouse and hothed products, Liquors and beverages, Poultry products, Wood products, Other products, Cereals, Fruits, berries, and nuts, Hay, straw, and fodder, Meats and game, Vegetables,  Property.  Land, Buildings,		4,632 26,872 558 575 110 482 2,177 2,860 2,475 12,256 621 6,743 \$401,631
Dwelling-houses, Barns, Carriage-houses, Granaries, Hen-houses, Jec-houses, Jec-houses, Jec-houses, Outbuildings, Sheds, Shops, Other buildings, Shops, Other buildings,  Machines, Implements, etc. Carts, wagons, harnesses, etc., Cultivators. Feed cutters, Hay cutters, Hay cutters, Horse hoes, Horse rakes, Implements, Mowing machines, Plows, Plows,	63 68 177 10 9 9 7 26 18 8 - - - - 30 9 9 7 26 18 8 - - - - - - - - - - - - - - - - -	111,900 44,500 1,980 360 450 680 1,245 705 520 2,305 811,002 7,226 227 380 58 345 70 354 492 855	Products.  Animal products, Dairy products, Food products, Greenhouse products, Hothouse and hothed products, Liquors and beverages, Poultry products, Wood products, Other products, Cereals, Fruits, berries, and nuts, Hay, straw, and fodder, Meats and game, Vegetables,  Property. Land, Buildings, Machines, implements, etc.,		4,632 26,872 558 575 110 482 2,171 2,800 2,117 2,817 621 6,743 \$401,631 217,698 164,645
Dwelling-houses, Barns, Carriage-houses, Granaries, Hen-houses, Iden-houses, Ice-houses, Outbuildings, Sheds, Shops, Other buildings, Chers, wagons, harnesses, etc., Cuttivators. Feed cutters, Harrows, Hay cutters, Hay tedders, Horse hoes, Horse rakes, Implements, Mowing machines,	63 68 177 10 9 7 26 18 8 - 	111,900 44,500 1,980 860 450 680 1,245 705 520 2,305 \$II,002 7,226 206 58 345 70 70 70 814 845 70 845 845 70 845 845 845 845 845 845 845 845 845 845	Products.  Animal products, Dairy products, Food products, Greenhouse products, Hothouse and hothed products, Liquors and beverages, Poultry products, Wood products, Other products, Cereals, Fruits, berries, and nuts, Hay, straw, and fodder, Meats and game, Vegetables,  Property.  Land, Buildings,		4,632 26,872 558 575 110 482 2,177 2,860 2,475 12,256 621 6,743 \$401,631

#### COUNTY OF NORFOLK. TOWN OF DEDIIAM.

Products.	i		Hothouse and Hotbed Products.		\$511
Animal Products.		\$16,042	Cabbage plants,	52,000	208
Manure, cords	2,621	16,042	Celery plants,	800 24,000	8 295
Dairy Products.		\$85,713			
Butter (sale), lbs. (use), lbs.	12,130 2,084	4,233 645	Liquors and Beverages.		\$2,474
Cream, gals. Milk, gals.	8,200 465,098	8,000 72,805	Cider (sale), gals. (use), gals.	16,543 3,348	2,037 437
Food Products.		\$392			
Canned fruit (use) lbs. Catsup (use), qts.	1,085	220	Poultry Products.		\$4,957
Vinegar (sale), gals.	400	80	Eggs, doz.	14,203	3,762
(use), gals.	290	84	Manure, hen and bird . bu.	419	206
Greenhouse Products.		\$6,655	Poultry, dressed : chickens, lbs. Poultry, dressed : other than	4,496	925
Flowers, leaves, and vines, cut .	-	5,550	chickens, geese, and tur-		
Plants, flowering and other .	-	1,105	keys, lbs.	336	64
				1	

COUNTY OF NORFOLK. TOWN OF DEDITAM — Continued.

PRODUCTS AND PROPERTY.	Quantity	Value	PRODUCTS AND PROPERTY.	. Quantity	Value
Wood Products.		\$9,312	Vegetables — Con.		1
Ashes (use), bu		59	Tomatoes, bu.	1,006	\$527
Firewood (sale),		6,759 2,180	Turnips, table bu. Not classified,	1,756	589
$(use), \dots con$ Lumber $(sale), \dots M$		60	Not classified,		333
(use), M	ít. 1	25	Property.		
	. 1,025	222		5.0515	2051.050
(use),	. 30	'	Land. acres	1,914/8	\$354,673
Other Products.		\$269	Cultivated: Hay (used for), acres	94113	97,531
			Principal crops (used for), acres	$500^{4}$	50,532
Evergreen goods, Harnesses (vse),	2	20 125	Market gardens, acres	5/1 1/2	4,050 1,400
Seeds, garden, field, and	İ	120	Nurseries, acres Orchards, acres	23	258
flower lbs		110	Other cultivated, acres	601	7,173
Soft soap (use), bb	s. 4	14	T'm militare t and a		
Cereals.		oo o=1	Uncultivated: Permanent pasture, acres	1,877%	66,957
_		\$2,374	Other unimproved, acres	901	23,918
Barley, bu Corn, Indiau bu		168 1,904	Unimprovable, acres	14812	1,385
pop bu	84	107	Woodland:		
Rye, bu		195	Over 30 years' growth, . acres	161	7,895
	1		Of 30 years or less, acres	1,709	46,378
Fruits, Berries, and Nuts.		\$5,001	Not classified, acres	1,624	47,194
Apples, bu	3,562	1,779	Buildings.		\$242,370
Blackberries, qts	. 100	12	Dwelling-houses,	101	135,950
Blueberries, qts	. 500 19	42	Barns,	126	80,850
Butternuts, bu Cherries, bn	22	13 12	Carriage-houses,	38 13	5,750 625
Cranberries, bbl	s. 156°;	744	Greenhouses,	10	8,550
Currants,	. 410	49	Hen-houses,	4	1,150
Grapes, bu Ilnekleberries, qts		53 5	Hog-houses,	3 32	1,550 2,620
Melons,	125	6	Sheds,	57	2,450
Pears, bu		254	Shops,	13	975
Raspberries, qts Shellbarks, bu		46	Stables,	6	1,450 150
Strawberries, qts		1,978	Other Bundings,	_	100
			Machines, Implements, etc.		\$32,668
Hay, Straw, and Fodder.		\$34,617	Carts, wagons, harnesses, etc.,		22,225
Hay, English tor	s 1,200½	15,335	Cultivators,	72 21	318 264
meadow tot		6,971	Harrows,	113	914
millet tor		1,831	Hay entters,	52	251
not classified, tor Straw, tor		655 655	Hay tedders,	82 14	729 98
Fodder, barley tor	s 115½	694	Horse rakes,	56	892
corn tor		3,389	Implements,	-	2,200
dry tor	$\begin{array}{c ccccccccccccccccccccccccccccccccccc$	799 2,412	Maunre spreaders,	6 59	390 1,915
rye tor	s 161	584	Plows,	248	1,396
Beets (for stock), bu		260	Seed sowers,	16	169
Turnips (for stock), bu	9,595	1,660	Other machines,	-	910
	ĺ		Domestic Animals, etc.		\$73,751
Meals and Game.		\$3,106	Bulls,	22	1,083
Beef, lbs		48	Calves,	102	777
Pork, lbs	. 52,485	3,058	Colts,	6 82	350 634
			Ducks,	33	20
l'egetables.		\$20,871	Heifers,	135	1,668
Asparagus, b'ı		796	Hens and chickens,	4,273 1,164	$\frac{2,273}{12,652}$
Beans, bu	78	149	Horses,	196	19,200
string and shell bu Beets, table bu		81 119	Milch cows,	761	32,775
Cabbage, he	ds = 76,830	3,894	Oxen,	14 50	975 12
Carrots, bu	407	138	Pigs,	540	1,28:
Cauliflower, her Celery, b'r		72 341	Other animals,	-	50
Corn, green bu	3,871	1,661	Fruit Trees and Vines.		\$17,651
Cucumbers, bu	. } 130	248 200	Apple	4,396	13,72
Onions, bu	200,000	93	Butternut,	11	33
Parsnips, bu	.   2	1	Cherry	85	207
Pease, green bu		1,575	Crab-apple,	$\frac{8}{24}$	17
Peppers, bu Potatoes, bu		8,147	Peach,	844	2,80
Pumpkins, lbs	. 10,000	83	Plum,	32	[ 5€
Radishes, b'r	ch's 3,500	108	Quince,	6	131
Rhubarb, lbs	.   7,150	125	Shellbark,	27	
Squashes, lbs	.   146,700	987	Grape vines,	202	อีบี:

COUNTY OF NORFOLK. TOWN OF DEDHAM — Concluded.

PRODUCTS AND PROPERTY.	Quar	itity	Value	PRODUCTS AND PROPERTY. Quantity	Value
Aggregates.				Aggregates - Con.	
Products.			\$192,294	Products - Con.	
Animal products,	:	:	85,713 892 6,655	Hay, straw, and fodder,	\$34,617 3,106 20,871
Hothouse and hotbed products, Liquors and beverages,	:	:	511 2,474	Property.	\$721,113
Poultry products,	:	:	4,957 9,312 269 2,374	Land, Buildings, Machines, implements, etc., Domestic animals, etc., Frnit trees and vines,	354,675 242,370 32,668 73,751 17,651

#### COUNTY OF NORFOLK. TOWN OF DOVER.

Products.			Other I roducts.		\$67
Animal Products.		\$9,523	Collars, husk (sale), doz.	5	52
Beeswax (use), lbs.	2	1	Mats, husk (sale),	8	6
Calf skins,	8 20	9 4	flower lbs.	5	2
Honey, lbs. Manure, cords	1,684	9,509	flower lbs. Soft soap (nse), bbls.	1,16	7
Dairy Products.		\$35,382	Cercals.		\$2,425
Butter (sale), lbs.	5,889	1.825	Barley, bu.	98	83
(use), lbs.	4,202	1,246	Buckwheat, bu. Corn, Indian bu.	$\frac{31}{2,982}$	24 2,047
Cheese (use), lbs.	40	93,000	Corn, Indian bu. Rye, bu.	357	271
Milk, gals.	217,928	32,308	Fruits, Berries, and Nuts.		
Food Products.		\$977	Apples, bu.	4,464	\$3,375 1,204
Canned fruit (use), lbs. Catsup (use), qts. Ice, tons	1,516 32	200	Barberries bu.	2,102	3
lee tons	175	175	Blackberries, qts.	604	62
Pickles (use), bbls.	7/2	18	Blueberries, qts.	2,226	186
Vinegar (sale), gals.	4,860	543	Butternuts, bu. Cherries, bu.	9 3	8 3
(use), gals.	208	36	Citron,	200	3
Greenhouse Products.	1	\$950	Crab-apples, bu.	12	12
			Crab-apples, bu. Cranberries, bbls.	1341/3	550
Flowers, leaves, and vines, cut.	-	360	Currants, qts.	1,046	94
Plants, flowering and other	-	590	Gooseberries, qts.	170	17 205
Hothouse and Holbed Products.		\$18	Grapes, bu.	150 832	205 291
			Huckleberries,	1,192	138
Cabbage plants,	300 1,200	1 17	Melons,	41	6
Tomato plants,	1,200	11	Peaches, bu.	1	1
Liquors and Bererages.		\$1,047	Pears, bu.	151	170
Cider (sale), gals.	2,857	354	Plums, bu. Quinces, bu.	316	2 10
(use). gais.	3,883	613	Qninees, bu. Raspberries,	72	13
Wine (use), gals gals.	55	80	Raspberries, qts. Shellbarks bu.	2812	51
			Strawberries, qts.	2,730	336
Poultry Products.		\$7,101	Thimbleberries, qts.	70	10
Eggs, doz. fancy doz. Feathers, lbs. Manure, ben and bird . bu.	20,050 15	5,193 15	Hay, Straw, and Fodder.		\$28,268
Feathers	13	19	Hay clover tone	24	422
Manure, ben and bird . bu.	1.079	476	English tons	81314	17,335
Poultry, dressed : chickens, 15s.	6,480	1,281	meadow tons	299	3,050
Poultry, dressed: geese, . lbs.	50	12	millet tons	52	859
Poultry, dressed : other than			not classified, tons	111/2	157
chickens, geese, and turkeys,	688	122	Straw, tons Fodder, barley tons	29 211/2	510 219
Ec. 203 108.	000	1	corn tons	3611/2	1,851
Wood Products.		\$5,873	dry tous	100	1,038
Ashes (use), bu.	493	91	oat tons	1081/2	1,511
Charcoal (sale) bn.	7,000	900	rye tons	16	116
Fence rails (use),	112	8	Beets (for stock), bu.	2,253	720 480
Firewood (sale), cords	53534	2,479	Turnips (for stock), bu.	2,079	450
(use), eords	528	1,710	Meats and Game.		\$1,979
Lumber (sale), M ft. (use), M ft.	10 211/6	200 374	Pork, lbs.	32,844	1,913
(use), M ft. Posts, fence (sale),	425	65	Veal, lbs.	673	1,315
Railroad sleepers,	125 45	22 24	Vegetubles.		\$10.671
• ,	4.0		Asparagus, b'nch's	102	\$10,671
Wooden Goods.	1	\$1,016	Beans, bu.	137	$\frac{13}{276}$
Axe handles (use),	28	9	string and shell . bu.	107	93
Axe handles (use),	29,000	1.007	Beets, bu.	183	95

COUNTY OF NORFOLK. TOWN OF DOVER - Concluded.

PRODUCTS AND PROPERTY.	Quantity	Value	PRODUCTS AND PROPERTY. Quantag	Value
Vegetables - Con.			Machines, Implements, etc Con.	
Cabbage, head	22,950	\$1,125 1,461	Mowing machines,	\$1.746
Carrots, bu. Cauliflower head.	4,319	1,401		1,049
Corn, green bu.	514	231	Other machines,	366
Cucumbers, bu.	104 14,800	38 36		\$12,578
Lettuce, head Onions, bu.	200	9	Bulls, 10	235
Onions, bu. Parsnips, bu.	147	138 15	Calves,	665
Parsnips, bu. Pease, bu.	10	8	Dogs,	301
	585 6,784	723 4,397	Geese, 6	ú
Potatoes bu. Pumpkius lbs.	18,300	87	Heifers. 68 Hens and chickens, 5,382	1,504 3,108
Radishes, black bu.	20	10 18	Hogs,	1,014
Rhubarb, lbs. Squashes, lbs.	950 19,450	178	Horses, 150	15,336
Tomatoes, bu.	1,189	396	Mileh cows,	15,679 507
Turnips, table bu. Not elassified,	956	360 961	Pigeons,	29
210101111111111111111111111111111111111		, , , ,	Pigs,	582 552
Property.				
Cultivated Land. acres	7,276%	\$202,890	Fruit Trees and Vines	\$18,080 15,304
Cultivated: Hay (used for) aeres	7621/2	46,977	Butternut, 2	4
Principal crops (used for), acres	92017	0.1.509	Cherry	18I 122
Market gardens, acres Orchards, acres	714 26	262 2,150	Hickory, 10	15
Other cultivated, acres	21334	9,407	Mulberry,	2 2 2 2 2
Uncultivated:			Peach,	525 1,193
Permanent pasture, aeres	2,318	49,997	Plum, 43	77
Other unimproved, acres Unimprovable, acres	543	8,922 135	Quince,	43 10
_		200	Grape viues, 493	654
Woodland: Over 50 years' growth, . acres	253	10,435		
Of 30 years or less, acres	2,7634	50,102	Aggragates	
Building s.		\$188,960	Aggregates.	2102.050
Dwelling-houses,	93	103,950	Products.	\$108,672
Barns	102 35	63,070 7,475	Animal products,	9,523
Granaries,	15	1,575	Food products,	977
Hen-houses,	9	1,065 350	Greenhouse products	950 18
Outbuildings,	22	1,355	Lionors and hovernors	1.047
Sheds	35 13	2,035 1,510	Ponltry products,	7,101 5,873
Other buildings,	_	6,575	Wooden goods,	1,016
Machines, Implements, etc.		\$22,244	Pontry products, Wooden goods, Other products, Cercals.	$\frac{67}{2,425}$
Carts, wagons, harnesses, etc.,		15,112	Fruits, berries, and nuts,	3,375
Cultivators	61	268	Hay, straw, and fodder,	28,268 1,979
Feed cutters,	9 89	64 569	Meats and game,	10,671
Hay cutters,	53	273	Property.	8474,752
Hay tedders,	7 6	180		202,500
Horse powers,	3	35 350	Land,	155,960
Horse rakes,	45	750	Machines, implements, etc.,	
Mauure spreaders,	3	1,133 225	Fruit trees and vines,	18,080
Count	r of Noi	RFOLK.	Town of Foxborough.	
Products	1	ļ	Indian Dividual Com	
Products.			Theiry Products — Con. Cheese (ure), lbs. 50	49
Animal Products.		\$5,003	Cream, gals. 3,480	3,577
Calf skins,	50 56	19 14	Milk, gals. 127,634	22,682
Manure, cords	814	5,269		
Pelts,	10	8	Food Products.	\$707
or Saxony, lbs.	102	23	Canned fruit (use), lbs. 1,320 Catsup (use), qts. 32	136
Dairy Products.		]	Dried fruit (sale), lbs. 215	6 22
	10.500	\$31,448	(use), lbs.   122	111
Butter (sale), lbs. (use), lbs.	10,823 5,837	3,440 1,782	lee, tons 190 Pickles (use), bbls. 2	465

Ice, lee, Pickles (use),

County of Norfolk. Town of Foxborough — Continued.

PRODUCTS AND PROPERTY.	Quantity	Value	PRODUCTS AND PROPERTY.	Quantity	Value
Food Products - Con.			Fruits, Berries, and Nuts - Con.		
Vinegar (sale), gals.	525	\$89	Pears, bu.	3311/2	\$3\$3
(use), gals.	133	29	Plums, bu. Quinces, bu.	5 14	13 41
Greenhouse Products.		\$4,201	Raspberries, qts. Strawberries, qts.	82 514	7 69
Flowers, leaves, and vines, cut. Plants, flowering and other .	-	$\frac{1,000}{3,201}$	Thimbleberries, qts.	63	6
Hothouse and Hothed Products.		\$510	Huy, Straw, and Fodder.		\$18,292
Cabbage plants,	8,300	106	Hay, clover tons English tons	13 628½	272 12,872
Celery plants,	4,000	25	meadow tons	168%	1,944
Tomato plants,	21,860	879	millet tons not classified, tons	32 1234	474 146
Liquors and Beverages.		8066	Straw, tons	534	109
Cider (sale), gals. (nse), gals.	1,442 1,768	157 209	Fodder, corn tons	305½ 37	1,145 625
	1,100	1	oat tons rye tons Beets (for stock), bu.	31¾ 399	427 113
Nursery Products.		\$35	Turnips (for stock), bu.	709	165
Shrubs,	100	15 20	Meats and Game.		\$2,548
			Beef, lbs.	9,221	655
Poultry Products. Eggs, doz.	13,855	\$4,545 3,355	Mutton, lbs.	220	25
fancy doz.	4	12	Pork, lbs. Veal, lbs.	20,403 5,329	1,382 473
Feathers lbs. Manure, hen and bird . bu.	1.064	15 508	Game, wild lbs.	150	13
Poultry, dressed : chickens, lbs.	3,727	621	Vegetables.		\$6,648
Poultry, dressed: geese, . lbs. Poultry, dressed: turkeys, lbs.	30 110	4 30	Asparagus, b'nch's		26
Wood Products.		07.019	Beans, bu.	149 ½ 226 ½	309 267
	16	\$7,948 3	Poets table bu	109 12,111	80 581
(use), bu.	659	129	Cabbage, heads Carrots, bu. Cauliflower, heads Celery, b'nch' Corn, green bu. Cucumbers, bu.	185	72
Fence rails (sale),	990 417	68 33	Cauliflower, heads Celery, b'nch's	60 550	9 65
Firewood (sale), cords	883	2,985	Corn, green bn.	734	478
(use), cords Lumber (sale), M ft.	596 18314	1,977 1,889	Cucumbers, bu.	4,000	54 37
(use), M ft.	20 883	277 109	Lettuce heads	225	11
Posts, fence (sale),	167	25	Onions, bu. Oyster plant, bu.	11	12 1
Railroad sleepers,	1,036	453	Parsnips, bu. Pease, bu.	23 2	18
Wooden Goods.		\$390	green bu.	343	420
Axe handles (use),	15 528	3 57	Peppers, bu. Potatoes, bu.	5,056	3,116
Baskets (sale),	11,000	318	Tumpkins, 108.	50,475	250 32
Hoops, barrel (sale),	1,000	12	Rhubarb, lbs. Squashes, lbs.	224 25,600	348
Other Products.		<b>\$</b> 58	Tomatoes, bu. Turnips, table bu.	329 721	146 311
Hops, lbs.	13	4	Turnips, table bu.	121	"
Liniment (sale), bot's (use), bot's	50 26	25 13	Property.		
(use), bot's Seeds, garden, field, and flower	1	1	Land. acres	6,253	\$171,700
flower lbs. Soft soap (use), bbls.	2	15	Cultivated: Hay (used for), acres	84734	57,563
Cereals.	1	81,717	Principal crops (used for), acres	203	11,498
Barley, bu.	27	21	Market gardens, acres Nurscries, acres	37/8	379 500
Corn, Indian bu.	2,971 126	$\frac{1,464}{160}$	Nurseries, acres Orchards, acres Other cultivated, acres	33½ 168½	3,126 11,860
Oats, bu.	2	1		100/2	11,000
Rye, bu.	93	71	Uncultivated: Permanent pasture, acres	1,344%	25,023
Fruits, Berries, and Nuts.		\$3,391	Other unimproved, acres	22334	3,911
Apples, bn.	2,376	937	Unimprovable, acres Mines, quarries, pits, etc., acres	29 % 834	788 290
Blackberries, qts. Blueberries, qts.	408 60	41	Woodland:		i
Butternuts, bu. Cherries, bu.	14 8	$\frac{12}{21}$	Over 30 years' growth, acres	57936	11,470
Chestnuts, bu.	2	5	Of 30 years or less, acres	2,80712	45,292
Citron, lbs. Crab-apples, bu.	50 19	1 14	Buildings.		\$166,422
Cranberries, bbls.	365	1,622	Dwelling-houses,	105	101,650
Currants, qts. Gooseberries, qts.	$\frac{402}{62}$	36 5	Barns,	102 25	47,960 2,520
Grapes, bu. )	40	57	Granaries,	6 17	230 6,400
lbs. (	1,615	63 15	Greenhouses,	17	1,150
Huckleberries, qts. Melons,	145 365	37	Ice-houses,	4	450

COUNTY OF NORFOLK. TOWN OF FOXBOROUGH—Concluded.

PRODUCTS AND PROPERTY.	Quantity	Value	PRODUCTS AND PROPERTY.	Quantity	Value
Buildings — Con. Outbuildings,	51 22 12 6 - - 56 20 79	\$2,080 1,192 1,430 550 810 \$13,930 9,568 81 450	Fruit Trees and Vines—Con. Cherry, Chestnut, Crab-apple, Mulberry, Peach, Pear, Plum, Quince, Shellbark, Walnut, Grape vines,	114 1 36 1 147 1,441 63 203 3 18 831	\$216 5 45 1 365 2,510 187 244 6 25 693
Harrows, Hay entters, Hay tedders, Horse hoes, Horse rakes, Implements, Mowing machines, Plows, Other machines,  Pomestic Animals, etc. Bees (swarms of), Bulls, Calves, Cotts, Dogs, Ducks, Guinea fowls,	25 4 9 9 18	129 102 86 280 1,045 1,083 602 236 \$34,667 69 1,665 920 52 14	Aggregates.  Products.  Animal products, Dairy products, Food products, Greenhouse products, Liquors and hotbed products, Liquors and beverages, Nursery products, Poultry products, Wood products, Wooden goods, Other products, Cercals,		\$\$\$,197 5,303 31,448 767 4,291 510 366 35 4,345 7,948 390 53
Heifers, Hens and chickens, Hogs, Horses, Lambs, Milch cows, Pigs, Other animals,  Fruit Trees and Vines. Apple, Butternut,	84 6,049 65 115 8 261 63 - 4,027 17	1,867 4,481 816 11,815 36 10,695 358 682 \$13,158 8,584 27	Fruits, berries, and nuts, Hay, straw, and fodder, Meats and game, Vegetables,  Property. Land, Buildings, Machines, implements, etc., Domestic animals, etc.,		\$3.91 15,292 2,548 6,648 \$399,877 171,700 166,422 13,930 34,667 13,158

## COUNTY OF NORFOLK. TOWN OF FRANKLIN.

Products.			Poultry Products.		\$7,720
Animal Products.		\$12,317	Eggs, doz.	23,280	5,951
Beeswax (sale), lbs.	3	1	Feathers, lbs.	53	6.
(use), lbs.	4	1	Manure, hen and bird . bu.	1,200	487
Honey, lbs.	170	40	Poultry, dressed : chickens, lbs. Poultry, dressed : geese, lbs.	8,000 100	1,267
Manure, cords	2,216	12,260	1 ountry, dressed . geese, . 108.	100	9
Wool: other than merino or Saxony, lbs.	60	15	Wood Products.		\$18,568
Dairy Products.		\$44,930	Ashes (sale), bu.	16	4
Butter (sale), lbs.	15,066	4,616	(use), bu.	1,679	380 8
(use), lbs.	13,608	3,980	Fence rails (sale),	1,000	100
Cream, gals.	63	38	Firewood (sale), cords	1,880	4,526
Milk, gals.	246,281	36,296	(use), cords	893	2,709
Food Products.		\$2,880	Lumber (sale), M ft.	90012	
Canned fruit (sale), lbs.	60	10	(use), M ft.	750	130
(use), . lbs.	1,008	131	Posts, fence (sale), (use),	623	57 60
Catsup (use), qts.	24	8	Railroad sleepers,	790	326
Dried fruit (use), lbs.	277	21	Tumoud Steepers,	1	020
Ice, tons	1,735	2,476	Cereals.		\$4,556
Pickles (sale), bbls.	1	8	Barley, bu.	16133	121
(use), bbls. Vinegar (sale), gals.	3½ 810	164	Buckwheat, bu.	64	63
(use), gals.	220	44	Corn, Indian bu.	5,579	3,942
* **			pop bu.	97	136
Hothouse and Hotbed Products.		\$568	Oats, bu.	144 256	S5 209
Cabbage plants,	65,400	164	nye,	-00	203
Celery plants,	35	4	Fruits, Berries, and Nuts.		\$6,692
Tomato plants,	27,049	400	Apples, bu.	7,183	2,983
Liquors and Beverages.		\$1,070	Barberries, bu.	1	1
Cider (sale), gals.	3,253	384	Blackberries, qts.	200	20
(use), gals.	5,414	<b>C</b> 86	Blueberries, qts.	3,475	345
Nursery Products.		\$19	Butternuts, bu. Cherries, bu.	20	5 39
Vines,	300	18	Chestnuts, bu.	5	15

COUNTY OF NORFOLK. TOWN OF FRANKLIN - Concluded.

PRODUCTS AND PROPERTY.	Quantity	Value	PRODUCTS AND PROPERTY.	Quantity	Value
Fruits, Berries, and Nuts - Con			Buildings.		\$235,893
Crab-apples, bu.	812	\$11	Dwelling-houses,	178	162,050
Cranberries, bbls. Currants, qts.	393% 757	1,725	Barns,	178	57,220 5,348
Gooseberries, qts.	8	84 1	Carriage-houses,	10 10	1,280
Grapes,	424	392	Hen-houses,	12	1,365
Hugh laboration at a	5,185	111	Ice-houses,	28	500
Huckleberries, qts. Melons,	533 206	37 21	Outbuildings,	55	1,710 2,215
Pears, bu.	106	135	Shops,	22	1,480
Plums, bu.	13	45	Other buildings,	-	2,723
Quinces, bu. Raspberries, qts.	100	8 15	Machines, Implements, etc.		\$21,940
Shellbarks, bu.	8	21	Carts, wagons, harnesses, etc.,	' _'	12,74
Strawberries, qts.	5,502	673	Cultivators,	135	51:
Hay, Straw, and Fodder.		\$39,891	Feed cutters,	15	143
Hay, clover tons	3	39	Harrows,	156 68	1,118 350
English tons	1,1621/2	22,215	Hay tedders,	7	250
meadow tons	54014	5,276	Horse hoes,	23	193
millet tons not classified, tons	5314 6414	829 948	Horse powers,	206	260 1,569
Straw, tons	22	297	Implements,	200	1,698
Fodder, barley tons	6034	853	Manure spreaders,	5	390
corn tons	509 50	3,920 406	Mowing machines,	57 133	1,708
oat tons	209	3,212	Seed sowers,	12	140
rye tons	89	1,273	Other machines,	-	20
Beets (for stock), bu. Turnips (for stock), bu.	$\frac{101}{2,774}$	43 580	Pomestic Animals, etc.	1	\$54,879
Turnips (for stock), su.	2,112	000		17	14
Meats and Game.		\$5,415	Bees (swarms of),	15	1.469
Beef, lbs.	44,226	3,118	Calves,	71	1,03
Pork,	36,008 150	2,286	Colts,	17 46	1,500 169
Veal, lbs.	150	11	Dogs,	75	5
Vegetables.		\$20,746	Heifers,	130	2,63
Asparagus, b'nel	's 50	8	Heus and chickens,	7,389 164	3,929
Beans, bu.	372	715	Hogs,	202	17,630
string and shell bu. Beet greens, bu.	170 19	198	Milch cows,	553	21,73
Beets, table bu.	383	222	Oxen,	52	2,08
Cabbage, head	39,772	2,029	Pigeons,	37 113	40:
Carrots, bu. Cauliflower, head	626	249 4	Other animals,	-	8
Cauliflower, head Celery, b'nel	's 30	4	77 74 77 77 77 77 77 77 77 77 77 77 77 7		517.00
Corn, green bu.	7,356	3,565	Fruit Trees and Vines.		\$15,02
Cucumbers, bu. {	200	38	Apple,	7,251 10	11,929
Dandelions, bu.	1	$\begin{bmatrix} 1\\1 \end{bmatrix}$	Cherry,	128	24
Lettuce, head		30	Chestnut,	94	15
Onious, bu. Pease, bu.	$\frac{247}{30}$	228 28	Crab-apple,	16 5	2
green bu.	361	454	Peach,	34	2
Potatoes, bu.	14,337	8,147	Pear,	496	1,28
Pumpkins, lbs. Rhubarb, lbs.	26,000 735	267 14	Quince,	\$8 59	10:
Spinach, bu.	100	1	Shellbark,	3	
Squashes, lbs.	242,900	1,890	Walnut,	1	
Tomatoes, bu. Turnips, table bn.	3,289	1,658 989	Grape vines,	597	1,17
Turnipe, table bu.	2,007	303			1
Property.		ł	Aggregates.		
Land. acre	11 4663	\$290,827	Products.		\$165,37
Cultivated:		1	Animal products,		12,31
Пау (used for), acres	1,725!	87,030	Dairy products,	: : :	44,930 2,880
Principal crops (used for), acres Market gardens, acres		45,202 1,000	Hothouse and hothed products,		56
Nurseries acres	1 1	50	Liquors and beverages,		1,07
Orchards aere Seed gardens, acre Other cultivated, acre	3934	2,355	Nursery products, Poultry products, Wood products, Cereals, Fruits, berries, and nuts, Hay, straw, and fodder, Meats and game, Vegetables		7,72
Seed gardens, acre Other cultivated	26514	120 12,895	Wood products,		18,56
omer cumvaceu, . acres	26514	12,500	Cereals,		4,55
Uncultivated:		10	Hay, straw, and fodder.	: : :	6,69 39,89
Permanent pasture, acres	3,031 1/8	46,806	Meats and game,		5,41
Other unimproved, aere Unimprovable, acres	80434 9312	14,300 440	Vegetables,		20,74
Mines, quarries, pits, etc., acres	6	120	Property		\$618,56
			Property.		( )
TT* 11 1 -	1	1	Land,		290,82 235,89
Woodland: Over 30 years' growth aere-	200	10 269			
Over 30 years' growth, acres Of 30 years or less, acres		10,368 69,941	Machines, implements, etc., .	: : :	21,940
Over 30 years' growth, . aere	4,318,15		Machines, implements, etc., .		

County of Norfolk. Town of Holbrook.

PRODUCTS AND PROPERTY.	Quantity	Value	PRODUCTS AND PROPERTY.	Quantity	Value
Products.	F		Luad — Con.		
Inimal Products.		\$1,912	Uncultivated:		
Honey Bs.	60	15	rermanent pasture, aeres	542	\$14,005
Manure, cords	594	1,897	Other unimproved, acres	1931 <sub>2</sub>	0,060
Dairy Products.	1.	\$13,175	Woodland:		
Butter (sale),	158	39	Over 30 years' growth, acres Of 30 years or less, acres	, 179 555	4,065 9,965
tuse,	690	155	Of 30 years or less, acres From seeds or transplanted	dor	1,500
Milk, gals.	53,110	12,948	seedlings, acres	.81	400
Food Products.		\$51	Not classified, acres	553	9,725
Vinegar (sale), gals.	215	51	Buildings.		\$51,770
- '	1		Dwelling-houses,	49	59,500
Hothouse and Hothed Products.		\$10	Barns,	43	18,590 500
Tomato plants,	200	10	Hen-houses,	11	505
Liquors and Leveroges.		\$206	Outbuildings,	30 12	1,425 700
Cider (sale), gals.	942	175	Shops,	6	500
(use), gals.	155	31	Other buildings,	-	50
Poultry Products.		\$4,280	Machines Desired		do 000
Eage doz	15,947	8,957			\$0,000
Manure, hen and bird . bu.	990	298	Carts, wagons, harnesse, etc., Cultivators,	5	2,965 27
Ponltry, dressed : chickens, lbs.	150	25	Ilarrows	21	136
Wood Products.		\$6,605	Hay cutters,	3	25 26
Fence rails (sale),	4,950	247	Horse rakes,	4	83
Firewood (sale), cords (use), cords	1,743	5,402 422	Implements,	3	270 140
Logs, box-board (sale), . M ft.	50	300	Plows	52	150
Posts, feuce (sale),	2,250	234	Other machines,	-	105
Cereals.		\$210	Domestic Animals, etc.		\$14,457
Corn, Indian bu.	350	210	Calves,	19	190
To the Davidson on A Vinto		0.000	Dogs	16	92
Fruits, Berries, and Nuts.		\$866	Ducks,	8	25
Apples, bu. Crab-apples, bu.	977	722 6	Heifers,	16	496
Cranberries, bbls.	115	11	Hens and chickens,	2,664 129	1,633 1,410
Grapes, bu.	1,500	15 15	llorses,	48	5,370
Pears, bu.	127	110	Milch cows,	98 55	4,395 220
Hay, Straw, and Fodder.		\$4,602	Other animals,	-	62:
Hay, English tons	22114	2,673	Fruit Trees and Vines.		\$2,519
meadow tons	17	184		853	1,841
not classified, tons	12 250	140	Apple	34	40
Fodder, corn tons oat tons	250	1,250 105	Crab-apple,	1	1 7
rve tons	20	100	Peach,	32 338	91 421
Beets (for stock), bu. Turnips (for stock), bu.	58 500	30 120	Plum,	30	39
• •			Quince,	110	124
Meats and Game.		\$569		1	1
Pork, lbs. Veal, lbs.	5,530 2,659	311 258			
,	-,		Aggregates.		
Vegetables.		\$2,321	Dun 14-		501.00*
Beans, bu. string and shell . bu.	50 50	6 25	Products.		\$34,807
Beets, table bu.	18	9	Animal products,	•	1,912 13,175
Cabbage, heads Carrots, bu.	9,300	390 75	Food products.		51
Corn, green bn.	250	125	Hothouse and hothed products, Liquors and beverages,		206 206
Pease, green bu.	210 900	277 600	Poultry products,		4,280
Potatoes, bu. Pumpkins, lbs.	12,000	55	Wood products,		6,605 210
Squashes, lbs.	15,400	424 160	Fruits, berries, and nuts,		866
Tomatoes, bu. Not elassified,	300	175	Hay, straw, and fodder,		4,602 560
			Doubty products, Wood products, Cereals, Fruits, borries, and nuts, Hay, straw, and fodder, Meats and game, Vegetables,		2,321
Property.  Land. acres	2,25112	\$77,370			
Cultivated:			Property.		\$180,114
Hay (used for), acres Principal crops (used for), acres	226 11	26,037 1,138	Land,		77,370 \$1,770
Market wardens acres	7.14	1,025	Buildings,		3,999
Orchards, acres Other cultivated, acres	31/2 34	650 2,710	Machines, implements, etc., Domestic animals, etc., Fruit trees and vines,		$\frac{14,457}{2,519}$
	13-4				

COUNTY OF NORFOLK. TOWN OF HYDE PARK.

PRODUCTS AND PROPERTY.	Quantity	Value	PRODUCTS AND PROPERTY.	Quantity	Vatue
Products.			Vegetables — Con.		
Animal Products.		\$1,019	Squashes, lbs.	12,000	\$125
Calf skins,	6	9	Tomatoes, bu. Turnips, table bu.	630 250	399 128
Manure, cords	186	1,010	Zuizips, tuote		
Dairy Products.		\$4,148	Property.		
Butter (use), lbs.	200 18,360	68	Land. acres	5831/2	\$92,150
dilk, gals.	15,500	4,080	Cultivated: Hay (used for), acres	1764	40,900
Food Products.		\$150	Principal crops (used for), acres	4	400
ce, tons	60	150	Market gardens, acres Orchards, acres	2034	6,600
Greenhouse Products.		\$13,430	Orchards, acres Other cultivated, acres	8312	10,900
			Uncultivated:		- 10
lowers, leaves, and vines, cut. lants, flowering and other .	_	9,200 4,280	Permanent pasture, acres Unimprovable, acres	44 4	5,400
Hothouse and Hothed Products.		\$182	Woodland: Of 30 years' growth or less, acres	25034	27,550
Cabbage plants,	4,000	20	Buildings.		\$43,340
Celery plants,	1,000 5,800	10 152	Dwelling-houses,	12	24,700
onace pante,	0,000	102	Barns,	7	5,60
Liquors and Beverages.		\$24	Carriage-houses,	10	1,200 9,300
dider (use), gals.	160	24	Sheds,	5	640 1,900
Poultry Products.		\$326	Muchines, Implements, etc.		\$1,28
Eggs, doz.	1,150	282	Cultivators,	6	4:
Ianure, hen and bird . bu.	35	10	Harrows,	7	5
oultry, dressed : chickens, lbs.	225	34	Mowing machines,	3 3	2 21
Wood Products.		\$310	Plows,	15	13 82
'irewood (sale), cords	24	124	Domestic Animals, etc.		\$5,93
(use), cords	83	186	Calves,	11	\$5,55
Other Products.		\$12	Dogs,	5	6:
Iothed mats (sale),	6	12	Hens and chickens,	407 16 33	27: 2,700 1,500
Fruits, Berries, and Nuts.		\$149	Other animals,	-	1,32
Apples, bu.	115	69	Fruit Trees and Vines.		\$26
Pears, bu. trawberries, qts.	55	65	Apple,	120	17
trawberries, qts.	125	15	Cherry,	5 1	
Hay, Straw, and Fodder.	1	\$2,750	Peach,	2	
Iay, English tons	89	1,635	Peach, Pear, Plum, Quince,	46	7
meadow tons	62	674	Quince,	1	
millet tons not classified, tons	10	69 120	Grape vines,	6	
'odder, corn tons	5	20			i
oat tons Beets (for stock), bu.	5 528	50 132	Aggregates.		
Beets (for stock), bu. Eurnips (for stock), bu.	100	50	Products.		\$25,31
Meats and Game.	1.	\$124	Animal products,		1,01
Pork, lbs.	2,201	124	Dairy products,		4,14
	_,		Greenhouse products,		15 13,48
Vegetables.		\$2,640	Hothouse and hothed products,		18
Beans, bu.	$\frac{3}{20}$	5 15	Liquors and beverages,		32
Beets, table bu.	15	s	Wood products, Other products, Fruits, berries, and nuts, IIay, straw, and fodder, Meats and game, Vegetables,		31
Cabbage, heads Carrots, bu.	4,100 200	248 50	Fruits, berries, and nuts,		14
Celery, b'nch'	s 1,100	65	Hay, straw, and fodder,		2,75
Corn, green bu. Cucumbers, bu.	240 54	136 53	Vegetables,		2,64
Dandelions, bu.	228	140	Property.		
)nien⊲, bu.	300 150	300 75	Land,		\$142,97
Parsnips, bu.	98	102	Buildings,		43,34
Pease, green bu.					1 1 00
Pease, green bu. Potatoes, bu. Rhubarb, lbs.	1,140 6,000	680 90	Machines, implements, etc., . Domestic animals, etc.,		1,28 5,93

COUNTY OF NORFOLK. TOWN OF MEDFIELD.

PRODUCTS AND PROPERTY.	Quantity	Value	Products and Property,	Quantity	Value
Products.			Fruits, Berries, and Nuts.		\$2,258
Animal Products.		\$7,437	Apples, bu.	3,586	1,069
Calf skins,	7	10	Barberries, bu.	1	1
	5	15	Blackberries, qts.	402	62
Honey, lbs.	86	17	Blueberries, qts. Butternuts, bu.	1,613 121 <sub>2</sub>	143 12
Manure, cords	1,151	7,394	Citron, lbs.	100	íĩ
Wood: other than merino or Saxony, lbs.	6	1	Crab-apples, bu.	16	10
or saxony, nos.	"	'	Currants, qts.	553	57
Dairy Products.		\$30,902	Gooseberries, qts. Grapes, bu. /	64	6 94
Butter (sale), lbs.	5,808	1,594	lhs.	300	6
(use,, lbs.	4,977	1,324	Huckleberries, qts.	170	15
Cream, gals.	10	10	Melons,	245	31
Milk, gals.	208,108	27,974	Pears, bu. Quinces, bu.	72 73g	93 23
Food Products.		\$407	Raspberries ofs.	228	33
Canned fruit (sale) lbs.	25	5	Shellbarks, bu. Strawberries, qts. Thimbleberries, qts.	6	16
(use , lbs.	507	100	Strawberries, qts.	4,672	579
Catsup (use), qts.	34	111	Thimbleberries, qts.	65	7
lce, , , , tons	20	40	Hay, Straw, and Fodder.		\$29,513
Pickles (sale), bbls.	10	70	11	1	
(use), bbls. Vinegar (sale), gals.	675	18 120	Hay, clover tons English tons	9 813	160 16,219
(use), gals.	285	43	meadow tons	6/12	6,227
			millet tons	72	1,164
Greenhouse Products.		\$10	not elassified, tons	38	507
Plants, flowering and other .		10	Straw, tons Fodder, barley tons	219 411 <sub>2</sub>	2,039 308
I tants, howering and other .	- 1	10	corn tons	1903	1,122
Hothouse and Hothed Products.		<b>\$</b> 8	dry tons	16	160
		- 1	oat tons	83	1,123
Tomato plants,	306	8	rye tous	13½ 106	166
7.		A 00-	Beets (for stock), bu. Turnips (for stock), bu.	1,124	$\frac{53}{265}$
Liquors and Beverages.		\$6S5	Turmps (for electry), 1 v but	1,121	
Cider (sale), gals.	3,472	347	Meats and Game.		\$4,427
(use), gals. Cider, boiled (use), gals.	2,645	221 2	Beef, lbs.	32,571	2,121
Wine (sale), gals.	70	105	Mutton, lbs.	55	4
Wine (sale), gals. (use), gals.	20	10	Pork,	24,212	1,927
	f		Veal, lbs.	3,580	375
Nursery Products.	· ·	\$385	Vegetubles.	١	\$5,227
Trees, fruit	900	310	Asparagus, b'neh's		32
ornamental	25 50	25 50	Beans, bu.	14312	294
Vines,	30	50	string and shell . bu.	73	82
Poultry Products.		\$3,820	Beets, table bu.	6212	38
Eggs doz.	11,948	2,959	Cabbage, heads Carrots, bu.	2,423 190	136 88
Eggs, doz.	30	57	Cauliflower, heads	40	2
fancy doz. Manure, hen and bird . bu.	621	261	Celery, b'nch's	450	18
Poultry, dressed : chickens, -lbs, Poultry, dressed : other than	2,811	513	Corn, green bu.	204	101
ehickens, geese, and tur-	i I		Cucumbers, bu.	200	72 6
keys, lbs.	200	30	Lettuce, heads	762	28
			Onions, bu.	153	157
Wood Products.	• •	\$6,291	Parsuips, bu.	67	62
Ashes (sale), bu.	2	1	Pease, green bu. Peppers, bu.	91	67 4
(use), bu.	11612	26	Peppers, bu. Potatoes, bu.	3,849	2,590
Firewood (sale), cords (use), cords Lumber (sale), M ft. (use), M ft. Posts, fence (sale),	181 430	653 1,463	Pumpkins, lbs.	40,200	1,027
Lumber (sale), M ft.	2321/2	3,366	Rhubarb, lbs.	1,200	37
(use), M ft.	57	609	Spinach, bu.	$\frac{2}{12,700}$	1 136
Posts, fence (sale),	416	82	Squashes, lbs. Tomatoes, bu.	97	54
(use), Railroad sleepers,	146 165	23 68	Turnips, table bu.	403	205
tamoad recipers,	100	0.5	•		
Wooden Goods.		\$81	Property.		
Barrels, eranberry (sale),	52	79	Property.	1	
(use),	2	2	Land. acres	7,72812	\$208,808
			Cultivated:	1 1	
	• •	\$8	Hay (used for), acres	1,037%	51,712
Other Products.	11	3	Principal crops (used for), acres Market gardens, acres	141	$\frac{7,569}{250}$
Hops, lbs.		5	Nurseries, acres	1	200
	1		10 1 1	44	3,055
Hops, lbs. Soft soap (usc), bbls.	1	61200	Orchards, aeres		
Hops, lbs. Soft soap (usc), bbls.  *Cercals.*		\$4,300	Other cultivated, aeres	42214	23,301
Hops, lbs. Soft soap (usc), bbls.  **Cercals.** Barley, bu.	134	108	Other cultivated, aeres		23,301
Hops, lbs. Soft soap (use), bbls.  **Cercals.**  Barley, bu. Buckwheat, bu.	134 13 4.245	108 13	Other cultivated, aeres Uncultivated:	42214	
Hops, lbs. Soft soap (usc), bbls.  **Cercals.**  Barley, bu. Buckwheat, lou. Corn, Indian bu. pop bu.	134 13 4.245	108	Other cultivated, aeres	4221 <sub>4</sub> 2,906 8431 <sub>2</sub>	51,959 15,440
Hops, lbs.		108 13 3,961	Other cultivated, aeres Uncultivated: Permanent pasture, aeres	4221 <sub>3</sub> 2,906	51,959

COUNTY OF NORFOLK. TOWN OF MEDFIELD - Concluded.

PRODUCTS AND PROPERTY.	Quantity	Value	PRODUCTS AND PROPERTY.	Quantity	Value
Land - Con.			Pomestic Animals, etc Con.		1
Woodland:			Pigs,	69	\$22
Over 30 years' growth acres	284	\$12,815	Pigs,	05	68
Of 30 years or less, acres	1,8901		,		000
	1,000,2	10,200	Fruit Trees and Vines.		\$8,857
Buildings.	1	\$220,420	Apple,	2,908	5,48
· ·	101	1	Butternut,	67	10:
Dwelling-houses,	101 95	147,700 53,500	Cherry,	51	9
Carriage-houses,	40	5,690	Chestnut,	40	110
Carriage-nouses,	3		Crab-apple,	38	80
Granaries,	20	425	Hickory,	15	2:
	8	1,095	Mulberry,	6	10
Hen houses,	1 4	640 375	Peach,	761	406
Ice-houses,	32	2.545	Pear,	890	1.63
Outbuildings,	27		Plum,	40	50
Sheds,	9	1,800	Quince,	150	233
Shops,		1,050	Shellbark,	24	20
Stables,	4	2,600	Walnut	2	
Other buildings,	-	3,000	Walnut,	480	39
Machines, Implements, etc.		\$14.551			
Carts, wagons, harnesses, etc.,		9,649			
Cultivators.	63	280	A		
Feed cutters,	33	153	Aggregates.		
Harrows,	80	398			
Hay entters,	36	140	Products.		\$95,759
Hay tedders,	3	85	Animal products,		7.43
Horse hoes,	10	80	Dairy products,		30,90
Horse rakes.	46	619	Food products,		40'
Implements,	40	698	Greenhouse products,		10
Mowing machines,	43	1,542	Hothouse and hothed products, .		1
Plows,	159	768	Liquors and beverages,		68
Seed sowers,	1 6	49	Nursery products,		38
Other machines,	1 -	90	Poultry products,		3,820
Other machines,	-	30	Wood products,		6,29
	1		Wooden goods,		8:
Domestic Animals, etc.		\$38,146	Other products,		"
Bulls,	9	255	Cereals,		4,300
Calves,	61	500	Fruits, berries, and nuts.		2,25
Colts,	8	630	Fruits, berries, and nuts,		29,51
Dogs	33	276	Meats and game,		4,42
Ducks	65	70	Vegetables,		5,22
Ducks,	11	5			0,22
Heifers,	51	1,026			
Hens and chickens,	3,546	2.022	Property.		\$490,77
Hogs,	126	1,870	Land,		208,80
llorses,	133	13,935	Buildings,		220,42
Milch eows	404	16,160	Machines, implements, etc.,		14,55
Oxen,	8	460	Domestie animals, etc.,		38,146
Pigeons,	68	28	Fruit trees and vines.		8,85
rigionic, , , , ,	1 00	1 -0	printed to the state of the sta		0,00

## COUNTY OF NORFOLK. TOWN OF MEDWAY.

Products.			Hothouse and Hothed Products.		\$159
Animal Products.		\$5,857	Cabbage plants,	22,500 7,000	65 94
Calf skins,	2 50 1,042	5 12 5,840 \$24,331	Liquors and Beverages.  Cider (use), gals.  Wine (sale), gals.	1,492 100	\$348 204 144
Butter (sale), lbs. (use), lbs. Cream, gals. Milk, gals.	9,186 7,539 150 172,162	2,622 1,999 120 19,590	Nursery Products.  Trees, fruit	21 2	\$3 2 1
Food Products.		\$517	Poultry Products.		\$3,492
Canned fruit (use)       . lbs.         Catsup (use)       . qts.         Dried fruit (use)       . lbs.         Ice       . tons         Piekles (sale)       . bbls.         Vinegar (sale)       . gals.         Usey       . gals.	300 20 20 20 5 5 3,825	25 6 1 7 25 4 409	Eggs, doz. fancy doz. feathers, lbs. Manure, hen and bird bu. Poultry, dressed : chickens, lbs. Poultry, dressed : otherthan chickens, geese, and tur- keys, lbs.	11,119 125 10 320 1,100	2,961 200 3 128 194
Greenhouse Products.		\$4,047			\$2,209
Flowers, leaves, and vines, cut. Plants, flowering and other .	-	3,753 294	Ashes (sale), bu. (use), bu.	10 99	2 23

## $\label{eq:agricultural products and property-continued.}$

COUNTY OF NORFOLK. TOWN OF MEDWAY — Continued.

PRODUCTS AND PROPERTY.	Quantity	Value	PRODUCTS AND PROPERTY.	Quantity	Value
Wood Products - Con.			Vegetables — Con.		
Fence rails (sale),	150	\$15	Pumpkins, lbs.	77,615	\$113
Firewood (sale), cords (use), cords	196 320	878 1,017	Radishes, b'neh's Rhubarb,	200 1,750	8 21
Lumber (sale), M ft.	2114	178	Spinach, bu.	25	12
Lumber (sale), M ft. (use), M ft.	2	36	Spinach, bu. Squashes, ths. Tomatoes, bu. Turnips, table bu.	40,900	410
Posts, fence (sale),	50 30	7	Tomatoes, bu.	2,162	893 206
Posts, fence (sale), (use), Railroad sleepers,	100	3 50	rumps, table bu.	365	200
Time to the contract of the co	100		Property.	İ	
Other Products.		\$9			
Hotbed mats (sale),	5	7	Land. acres	6,1911/3	\$173,727
Straw braid, yds.	250	2	Cultivated: Hay (used for), aeres	94014	40,943
Cereals.		\$2,538	Principal crops (used for), acres	1111	3,921
Barley, bu.	5	4	Market gardens, acres	6	1,490
Buckwheat bu.	5	4	Orehards, acres Seed gardens, acres	2634	2,290 30
Buckwheat, bu. Corn, Indian bu. pop bu. Oats, bu. Rye, bu. Wheat, bu.	2,509	1,652	Other cultivated, acres	6601/2	30,666
pop bu.	63	66	The cultivated, Tuesday	000,2	0.,000
Oats,	310 858	144 661	Uneultivated:	0.005	00 500
Wheat bu.	41/2		Permanent pasture, acres	2,035 498	38,728 10,020
		1	Other unimproved, acres Unimprovable, acres	27	130
Fruits, Berries, and Nuts.		\$2,803			
Apples, bu.	2,248	677	Woodland:	100	0,000
Blackberries, qts.	2,807 660	238	Over 30 years' growth, acres Of 30 years or less, acres	183 1,468½	6,000 30,214
Blueberries, qts. Butternuts bu.	6	58 3	Not elassified, acres	234	9,295
Citron,	100	2		}	
Blueberries, qts. Butternuts, bu. Citron, bs. Crab-apples, bu. Crauberries, bbls. Currants, qts. Gooseberries, qts. Girapes, bu. Hushkierie bs.	1	. 1	Buildings.		\$162,129
Cranberries, bbls.	144 925	551 70	Dwelling-houses,	108	105,520
Gooseberries,	3	1	Carriage houses	105 21	41,630 1,960
Grapes, bu. }	721/2	67	Cider mills.	4	2,310
lbs. §	3,690	91	Granaries,	4	125
trackiegerries,	100	12 5	Greenhouses,	13	2,800
Melous, bu.	7116	84	Shede	27 12	995 1,100
Plums, bu.	414	25	Shops.	12	864
Quinces, bu.	433	14	Stables,	5	4,400
Pears,	10	87 18	Dwelling-houses, Barus, Carriage-houses, Cider mills, Granaries, Greenhouses, Outbuildings, Sheds, Shops, Stables, Other buildings,	-	425
Strawberries, qts.	5,843	799	11		\$10,693
Hay, Straw, and Fodder.		\$23,247	Carts, wagons, harnesses, etc.,	-	5,990
	1714		Cultivators	62	337
English tons	707 1/2	13,669	Cultivators Feed cutters, Harrows, Hay cutters, Hay tedders, Horse hoes, Horse rakes, Implements, Mowing machines, Plows, Seed sowers.	12 87	98 443
meadow tons	320	3.247	Hay cutters,	43	149
millet tons	611/2	1,148	Hay tedders,	4	70
	63	100 971	Horse hoes,	27	35 432
Fodder, barley tons	39	504	Implements,	-	792
eorn tons	101	778	Mowing machines,	29	1,015
dry tons	6912	663	l'lows,	141	718
rve tons	106 27	1,427 285	Seed sowers, Other machines,	11	67 547
Beets (for stock) bu.	186	42	other max miles, i		0.,
Turnips (for stock),   bu.	391	108	Domestie Animals, etc.		\$29,664
Meats and Game.		\$2,431	Bulls,	6	220
Beef, lbs.	6,862	442	Calves,	62	525 450
Pork,	22,673	1,493	Dogs	20	216
Pork, lbs. Veal, lbs.	4,870	496	Dogs,	50	1,396
	'		Hens and chickens,	3,315	1,775
Vegetables.		\$10,193	11 11028	82 119	1,123 10,285
Asparagus, b'nch	's 4,348	352	Horses,	342	12,640
Beans, bu. string and shell . bu.	1911/	351 83	Oxen,	9	755
string and shell . bu. Beet greens, bu.	8116	8	Pigs,	55	251
Beets, table bu.	125	84	Other auimals,	-	28
Cabbage, heads		717	Fruit Trees and Vines.		\$8,139
Carrots, bu. Corn, green bu.	160 5,699	1,724	Apple,	3,592	5,854
Cucumbers, bu.)	3,033	33	Butternut,	6	18
	30,605	67	Cherry,	19	42
ý	8	5 159	Crab-apple,	14	22
Dandelions, bu.			Peach,	181	52
) Dandelions, bu. Lettuce, heads	4,575		Pear	37.0	
Dandelions, bu.	4,575 7043g	659	Pear,	478 19	1,155 28
Dandelions, bu. Lettuce,	4,575 704½ 60 7	659 41 6	Pear,	19 50	28 65
Dandelions, bu. Lettuce, heads Onions, bu. Parsnips, bu.	4,575 70432 60	659 41	Pear,	19	28

COUNTY OF NORFOLK. TOWN OF MEDWAY - Concluded.

PRODUCTS AND PROPERTY.			Quantity		Value	PRODUCTS AND PROPERTY. Quantity Value
Aggregates. Products.					\$\$2,184	Aggregates - Con.
						Products - Cou.
Animal products,	lucts,	· ·	:	:	24,831 517 4,047 159	Meats and game,         2.431           Vegetables,         10,108
Liquors and beverages.  Nursery products,  Poultry products,  Wood products,  Other products.  Cereals,	:	:	:		3,492 2,209	Property.         \$384,55           Land,         173,72           Buildings.         162,12           Machines, implements, etc.,         10,69           Domestic animal-, etc.,         29,66           Fruit trees and vines,         \$,13

## COUNTY OF NORFOLK. TOWN OF MILLIS.

Products.		Fruits, Berries, and Nats.				
Animal Products.		\$9,516	Apples, Barberries,	. bu.	4,214	
		1	Barberries,		1	3
Honey lbs. Manure, cords	50	0.503	Blackberries		30	3
Manure, cords	1,01.	9,500	Cherries	. qis.	175 312	17
Dairy Products.		\$22,685	Chartnesta		1 1	9
· ·			Citron. Crab-apples. Cranberries.	. lbs.	200	i
Butter (sale), lbs.	2,742	727 877	Crab-apples	. bu.	8	10
(use lbs. Cheese (use lbs	0,220	5	Cranberries,	. bbls.	78943	2,846
Cream, gals.	45 204	136	Chiralite,	· qus.	50	5
Milk, gals.	151,675	20,940	Grapes,	. bu. /	$. 25\frac{1}{2}$	27
	,	- /	The ablah and a	Ils.y	20 175	.5
Food Products.		\$400	Huckleberries,	· qts.	1.5	17 12
Canned fruit 'use', lbs. Dried fruit (use', lbs. Vinegar (sale), gals. (use), gals.	665	81	Melons, Peaches,	bar	150	
Dried fruit (use lbs.	20	2	Pears	. bu.	34	40
Vinegar (sale), gals.	1,640	255	Raspberries,	. qts.	34 15	2
(use), gals.	420	. 71	Pears, Raspberries, Shellbarks,	. Lu.	14	26
			strawberries	· qts.	630	
Greenhouse Products.		\$25	Thimbleberries,	. qts.	Çõ	4
Plants, flowering and other .	-	25	Hay, Straw, and F			205 600
Hothouse and Hothed Products.		\$18	Hay, clover	tons	3	55
Cabbage plants	1,200	10	English meadow		423	14,653
Tomato plants,	\$00	S		. tons	93	4,273 1,228
	1				7	85
Liquors and Beverages.		\$199	Straw	. tons	29	85 241
Cider (sale), gals.	400	1 4.0	Fodder, barley corn	. tous	21	00-
Cider, boiled (use), gals.	1,020	102	corn	· tons	8864	2,327
Cider, boiled (use), gals.	S	8	dry	. tons	371 <sub>2</sub>	375
Deviltore Desilveto	'	\$3,040	oat	. tons	191	1,389 873
Poultry Products.			Beets (for stool:	. bu.	331 <u>.</u> €3	33
Eggs doz. Feathers lbs. Manure, hen and bird . bu.	10,300	2,616	rye. Beets 'for stock', Turnips (for stock',	hu i	845	247
Feathers,	20	114	ramps (torrect , .		0.20	211
Ponltry, dressed : chickens, lbs.	1,645	308	Meats and Gan	ie.	!	\$4,229
Tourny, dressed . Cutcheds, 10s.	1,049	003	Beef,	. lbs.	31.119	1.893
Wood Products.		\$8,875	Mutton, Pork, Veal, Game, wild	. lbs.	25	3
			Pork,	. lbs.	29,513	1,802
Ashes (use), bu. Fence rails (sale) cords Firewood (sale), cords	2,200	176	Veal,	. lbs.	5,065	528
Firewood (sale cords	535	2,048	Game, wild	. lbs.	16	3
	535 446	1.178	T			\$6,273
Lumber (sale), M ft.	423	4,440	l egitables.			\$0,213
(use), M ft.	1 2	70 '	Asparagus,	b'nch's	5 .	1
Lumber (sale),	1,040 1,570	125 830	Vegetables. Asparagus,	. bu.	116	234 4
Railroad sleepers,	1,5,0	850	Beet greens	. ou.	5 2	3
Other Products.		89	Beets, table	bu.	8844	27
			Cabbaga			000
Seeds, garden, field, and flower lbs.	2 4	1	Carotage, Carrots, Celery, Corn, green	. bu. ·	6	3
grass bu.	ī	8	Celery,	. b'neh's	18	1
grade i i i bui	-	· ;	Corn, green	bu.	4,084	1,595
Cereals.		\$2,511	Dandalions	bu.	11	14 3
Barley, bu.	5	3	Corn, green	. heads	67	ە 4
Buckwheat	26	22	Onions,	. bu.	9	8
Corn, Indian bu.	3,493	2,099	Parsnips,	. bu.	3	3
pop bu.	8914	1.25	Pease, green	bu.	2512	28
Oats, bu.	101	48	Onions, Parsnips, Pease, green Potatoes,	. bu.	4.291	3,737
Rye, bu.	262	214	Pumpkins,	. lbs.	42,500	245
						_

## AGRICULTURAL PRODUCTS AND PROPERTY - Continual. COUNTY OF NORFOLK. Town of Millis - Conduled.

1 1000 15 AND 1	Ropins-Y.	's, antity	L'1;	The state of the Paris State.	0.001	Υ.
T getables -	- Con.			P		.,.
nulearb,	1hs.	2.9	4.1	Bullet	15	1
Mart S	. l's.	11.5.15	1 5	C		
materis.	1.	5.3	1.	( · · · , · · · · · · · · · · · · · · ·	1	- 1
irnij -, table	1.	48	21	Helf rs.		
				Hens and chi	2. 13	1.
Proper	2.			Hogs	- F)	1.1
, ,		2.22.1		1102505	2.1	17.
	neres	tible .	±174.1_4	Mileheews.	17,	1
Cultivated t		8981	13.23.3	Other animals.		
ry tamilor)	- 1075 S	4.7	43,532 2,637 210 4,553			
incipal ere r = jused irket zardens, .			22.0	Freit Torres		\$1.14
Cha	. PUTCS	22	4,875	Apple. Butternut,	0.414	ς -
her cultivated.		557	24,195	Butternut,		
Uncultivated:		1		Cherry.	25	
rm de et pasture,	pres	1.918	54,770	Cr ople, . Peach, .	17	
her talimproved,	. Letes	74.03	84,770 1 . 75	Prof	273	1
impi wai a, 🕡	cres	40	260	Pinn	=	7
OT 11 . 1 .				Quinter	11	1
Weethand: reracyons' growt	1 1765	4711,	15,505	St. Cark,		-
50 years or less.			\$5,7.3	Grape vines,	185	-
- Du "din		1	8115,010			
		65				
welling-Louses.		65	63,677 51,727 2,727	Aggregates.		
rmag d cises		80	2.(1)	11. 1.18.		
ahat es		15	6.5			\$ 57.47
e-heres		4	1,41	Aminal products		22,63
		25	1,000	Dairy poblace		-11
		10	10_1	Green logs of mother		- 1
her buildings,			1,60	Hoteless applied to a ressert		1
Ma Vaces, Long			\$11.005	Food parties. Green conservation Helm used with the figures of the congret. Liputes of the congret. Point y parties, We dipodrate, Other paradious. Conducts. From a ferriors and first Hay, straw as froducer. Meats and come.		2.17
s. wagots, harn		_	6.313	We distributed		2
ativaters		€1	2.5	Oth rips whats.		2.51
eactiters, .		21	2.3	From s. Levries, up I n. s.		4.11
.TTC V. S.		21	1 · · · · · · · · · · · · · · · · · · ·	Hay, stray, at lipider,		25,60
y curers, .			110			4.22
declares		-6	41	Vegeta .es		6.27
diseriors.		53	579	$I^{j}$		5041.04
Dieta 115.			F .1			17-11
			1.543	Buildings		115.11
		121	615	Machines, in him to the ether.		11.
rd sowner.		G	117	Demestic and mas, e.g.,		117.
her muchines		-	500	Fruit trees and vines,		1,14
dise ricks, photo ris, mure spreaders or ing machines, ws.		33 - 4 40 121	110 41 579 6 9 270 1,346 618	Vegeta les.  P		

Products.		· Hathouse and Hat's d Products.	
Hides	\$ \$5,106 \$ 29 1,559 \$,107	Celery plants,	
I p Provacts.  Butter (sale),	\$44,900 5,440 1,000 441	$\begin{array}{cccc} L(j, ors \ an^{-1} \mathcal{D}) & & & & & \\ \text{Cider (sale)}, & & & & \text{gals}, \\ & \text{use'}, & & & & \text{gals}, \\ & \text{Wine (use)}, & & & & \text{gals}, \\ \end{array}$	, 11.78) 705 628 67
Milk, cals.  Food Press.  Canned fruit (use), Ros. Catsup (use), gts. Ice, tons Pickles sale), blos. Vinegar (sale), gals.	\$14,254   \$14,254   278   82   16   16   6,540   13,089   25   173   \$35,0   950	Shrubs, Trees, ornamental Vines,	
Greenhouse Products. Flowers, leaves, and vines, cut. Plants, howering and other	. \$17,595 - 7.200 - 10,565	Eggs doz.	10,510 2,028 50 450 203

COUNTY OF NORFOLK. TOWN OF MILTON — Continued.

PRODUCTS AND PROPERTY.	Quantity	Value	PRODUCTS AND PROPERTY.	Quantity	Value
Wood Products.		\$2,158	Property.		
Ashes (use), bu. Firewood (sale), eords	5 260	1,240	Land. acres	3,905%	\$788,278
Firewood (sale), eords (use), cords	178	915	Cultivated: Hay (used for), acres	981	
0.1.			Principal crops (used for) cores	5514	366,025 19,638
Other Products.		\$81	Market gardens, acres Nurseries, acres Orehards, acres Other cultivated, acres	32 <sup>1</sup> 4 5 <sup>5</sup> 8	8,750
eeds, garden, field, and flower lbs.	5	75	Orehards, acres	13½ 371¾	1,250 4,500
flower lbs. Soft soap (use), bbls.	1	6	Other cultivated, acres	371%	144,710
Cereals.	]	\$134	Uncultivated: Permanent pasture, acres	62134	103,080
Corn, Indian bu.	225	125	Other unimproved, acres Unimprovable, acres Minor quanties pits	21434	45,525
pop bu.	3	9	Mines, quarries, pits, etc., acres	1,000 11	27,000 $2,200$
Fruits, Berries, and Nuts.		\$5,514	Woodland:		
pples, bu.	3,600	2,070	Over 30 years' growth, acres	125	28,000
herries, bu.	59 4	191 12	Of 30 years or less, acres	474	37,600
rab-apples, bu.	7	9	Buildings.		\$291.45A
ranberries, bbls.	12% 1,044	50 102	Dwelling-houses,	104	\$384,456 223,750
looseberries, qts.	48	6	Barns,	89	105,600
rapes, bu. {	72 12,828	89 232	Carriage-houses,	22 4	8,551 2,530
uekleberries, qts.	8	1	Croonbourses	23	18,700
angoes, bu.	932	3 66	Hen-houses,	8	1,950
ears, bu.	758	1,286	Ilog-houses, Ice-houses, Outbuildings,	5 7	650 5,400
lums, bu. aspherries,	1,120	$\frac{18}{286}$	Outbuildings,	20	1,925
celons, bu- cears, bu- lums, bu- aspherries, qts. heilbarks, bu- trawberries, qts.	41	61	Sheds,	31 6	3,725 4,900
trawberries, qts. 'himbleberries, qts.	1,748 100	1,012 20	Stables,	4	6,300 475
		\$33,575			
Hay, Straw, and Fodder.  Iay, clover tons	13	246	Machines, Implements, etc.		\$20,105
English tone	96534	20,817	Carts, wagons, harnesses, etc.,		14,103
meadow tous	157½ 42	1,937 671	Cultivators,	55 19	178 445
	242	2,580	Harrows,	86	552
not classified, tons	38	535 60	Hay entters,	22 19	143 435
eorn tons	10½ 832	4,575	Horse hoes,	7	51
oattons	33 29	421	Inorse rakes,	32	632 <b>33</b> 0
salt	4,240	195 1,039	Hay entters, Hay tedders, Horse boes, Horse rakes, Implements, Manure spreaders, Mowing machines,	4	330
urnips (for stock), bu.	1,840	499	Nowing machines,	33 152	1,618 964
Meats and Game.		\$2,235	Seed sowers,	17	114
Iutton, lbs.	150	12	Other machines,	-	210
ork, lbs.	35,960 285	2,205 18	Domestic Animals, etc.		\$57,780
,			Bees (swarms of),	25	130
Vegetables.		\$13,594	Bulls,	16 33	685 33 <b>7</b>
rtichokes, bu.	100 6,809	160 570	Dogs,	37	659
sparagus, b'nch's eans, bu. string and shell . bu.	21	39	Ducks,	40 56	1,683
string and shell . bu.	414 367	299 427	Hens and chickens,	2,967	2,120
Beets, bu. Labbage, heads	19,255	1,122	Hogs,	657	6,656
arrots, bu. auliflower, heads	3,474	1,558	Horses,	153 397	21,250 21,620
elery, heads	6,030	63 603	Oxen,	6	500
elery, b'nch's	1,227 74	682	Pigeons,	160 437	57 1,624
ucumbers, bu.	25,657	130 149	Other animals,	-	432
ettuce, heads Duions, bu.	3,073 213	80 188	7 4 6 17		
yster plaut, bu.	5	5	Fruit Trees and Vines.		\$11,244
arsnips, bu.	221	115 7	Apple,	1,873 1	4,744 5
green bu.	770	1,109	Cherry,	153	335
Peppers, bu. Potatoes, bu.	16 5,342	3,230	Chestnut,	100 29	200 98
'umpkins, lbs.	4,300	23	Crab-apple,	222	292
hubarb, lbs.	11,836 26	173 12	Pear,	2,520 86	4,547 130
quashes, lbs.	38,520	951	Plum,	20	20
Comatoes, bu.	1,909	1,072 819	Shellbark,	133 553	483 390
Curnips, table bu.	1,003	919	Grape vines,	000	อฮน

COUNTY OF NORFOLK. TOWN OF MILTON - Concluded.

PRODUCTS AND PROPERTY.	Quar	ntity	Value	PRODUCTS AND PROPERTY. Quantity Value
Aggregates.				Aggregates - Con.
Products.			\$148,297	Products — Con.
Animal products, Dairy products, Food products, Greenhouse products, Hothouse and hotbed products,	· ·	:	8,136 44,830 14,254 17,595 765	Fruits, berries, and nuts,       \$5,5]         Hay, straw, and fodder,       33,5]         Meats and game,       2,2]         Vegetables,       13,50
Liquors and beverages,		÷	816	Property. \$1,261,86
Nursery products, Poultry products,		:	875 3,735 2,158 81 134	Land,       788,27         Buildings,       384,47         Machines, implements, etc.,       20,16         Domestic animals, etc.,       57,75         Fruit trees and vines,       11,24

#### COUNTY OF NORFOLK. TOWN OF NEEDHAM.

Products.			Fruits, Berries, and Nuts.		\$4,358
Animal Products.	1	\$10,726	Apples, bu.	877	379
Honey, lbs.	1.720	268	Blackberries, qts.	500	40
Manure, cords	1,749	10,458	Blueberries, qts.	128	13
	1		Cherries, bu.	2,000	40
Clothing, Needle-work, etc.		\$50	Citron, lbs. Crab-apples, bu. Cranberries, bbls.	2,000	40
Clothing (including "work			Cranberries, bbls.	186	513
on"),	-	50	Currants, qts.	338	29
• /			Grapes, bu.	3514	
Dairy Products.		\$25,535	lbs.	2,070	127
Butter (sale), lbs.	4,423	1,433	Mangoes, bu.	1,750	511
(use), lbs.	4,443	1,347	Melous,	4,412	424
Cream, gals.	40	30	Pears, bu.	266	296
Milk, gals.	164,027	22,725	Plums, bu. Quinces, bu.	14	20
	1		Raspberries,	712	51
Food Products.		\$3,319	Strawberries,	15,716	1,83
Canned fruit (use), Ibs.	430	84	bilamberries, qus.	10,110	1,004
Catsup (use), qts.	8	1	Hay, Straw, and Fodder.	1	\$31,923
Ice tons	2,418	1,584	Hay, clover tons	4314	1 '
Pickles (sale), bbls.	300	1,500	English tons	9871	
(use), bbls.	1	5	meadow tons	508	4,905
Vinegar (sale), gals.	650	134		42	640
(use), gals.	54	11	millet tons not classified, tons	512	
Greenhouse Products.	1	\$16,300	pulaw, tons	24	354
		1 ' ' 1	Fodder, barley tons	121/2	
Flowers, leaves, and vines, cut .	-	6,800	corn tons	334	1,858
Plants, flowering and other .	-	9,500	dry tons	801/2	
Hothouse and Hothed Products.	1	\$322	oat tons	83	1,212
			Beets (for stock), bu.	$\frac{25^{1}4}{4,052}$	285 1.023
Cabbage plants,	30,000 25,200	55 267	Turnips (for stock), bu.	2,915	656
Liquors and Beverages.		\$156	Meats and Game.		\$3,369
Cider (sale), gals.	357	52	Pork, lbs.	60,263	3,369
(use), gals.	730	104	Vegetables.		\$26,402
Pouttry Products.		\$7,032	Asparagus, b'neh'	s 1,510	202
Eggs, doz.	27,187	6,698	Beans, bu. string and shell . bu.	42	49
Manure, hen and bird . bu.	182	68	string and shell . bu.	1,281	1,516
Poultry, dressed : chickens, lbs.	1,379	266	Beets, table bu.	1,3721/2	
· ·	'		Cabbage, heads Carrots, bu.	56,060 2,109	3,162 720
Wood Products.		\$1,272	Cauliflower heads	800	137
Ashes (use), bu.	15	5	Cauliflower, heads Celery, b'nch' Corn, green bu.	s 1,528	100
Fence rails (sale),	100	12	Corn, green bu.	2,983	1,317
Firewood (sale), cords	88	505	Cucumbers, bu.	1,834	943
(use), cords	200	740	· · · · · · · · · · · · · · · · · · ·	171,200	174
Posts, fence (sale),	50	10	Dandelions, bu.	125	47
W		A.50	Lettuce, heads		965
Wooden Goods.		\$50	Onions, bu. Parsley, bu.	200 25	191 12
Brooms (sale),	600	50	Parsley, bu. Parsnips, bu.	790	435
	1 1		Pease, bu.	207	160
Cercuts.	1	\$1,461	green bu.	1,073	988
Barley, bu.	46	34	Peppers, bu.	137	80
Buckwheat, bu.	10	10	Potatoes, bu.	9,434	6,183
Buckwheat, bu. Corn, Indian bu.	2,049	1,198	Pumpkins, lbs.	15,000	112
pop bu.	7	14	Radishes, b'nch'		105
Rye, bu.	286	205	Rhubarb, lbs.	6,087	96

COUNTY OF NORFOLK. TOWN OF NEEDHAM - Concluded.

$\begin{array}{c} 1,001^{1} \\ 24!_{4} \\ 152 \\ 1634 \\ 52434 \end{array}$	\$545 1,210 2,842 1,041 2,485 \$485,551 125,177 3,505 9,384 2,285 40,947	Donestic Animals, etc.  Bees (swarms of). Bulls, Calves, Doas, Ducks, Heifers, Hens and chickens, House, Horses, Milch cows. Pigeons, Pigs, Other animals,	54 7 104 81 28 83 6,779 1,662 2:11 361 49 1,713	\$55,400 283 205 614 439 20 1,519 3,631 7,595 18,755 15,673 66 4,146 454
7,1117 <sub>8</sub> 1,001 <sup>1</sup> / <sub>5</sub> 249 <sub>4</sub> 152 1634 52434	\$435,551 125,177 2,384 2,485 \$435,551 125,177 2,505 9,384 2,285	Bulls, Calves, Does, Ducks, Heifers, Hens and chickens, Horses, Milch cows, Pigeons, Piges, Other animals,	7 104 81 28 83 6,779 1,062 201 361 49	205 614 439 20 1,519 3,631 7,595 18,755 15,673 66 4,146
7,1117 <sub>8</sub> 1,001 <sup>1</sup> / <sub>5</sub> 249 <sub>4</sub> 152 1634 52434	\$435,551 125,177 2,384 2,485 \$435,551 125,177 2,505 9,384 2,285	Bulls, Calves, Does, Ducks, Heifers, Hens and chickens, Horses, Milch cows, Pigeons, Piges, Other animals,	7 104 81 28 83 6,779 1,062 201 361 49	614 439 20 1,519 3,631 7,595 18,755 15,673 66 4,146
3,514 7,1117 <sub>8</sub> 1,001 <sup>1</sup> / <sub>2</sub> 240 <sub>4</sub> 152 163/ <sub>4</sub> 524 <sup>3</sup> / <sub>4</sub>	\$485,551 125,177 8,505 9,384 2,285	Calves, Dogs, Dogs, Ducks, Heifers, Hens and chickens, Hogs, Horses, Milch cows, Pigeons, Pigs, Other animals,	81 28 83 6,779 1,062 261 361 49	439 20 1,519 3,631 7,595 18,755 15,673 66 4,146
7,1117 <sub>8</sub> 1,001 <sup>1</sup> / <sub>2</sub> 249 <sub>4</sub> 152 16 <sup>3</sup> / <sub>4</sub> 524 <sup>3</sup> / <sub>4</sub>	2,485 \$485,551 125,177 3,505 9,884 2,285	Ducks. Heifers. Hens and chickens, Hogs. Horses. Milch cows. Pigeons, Pigs, Other animals,	28 83 6,779 1,062 231 361 49	20 1,519 3,631 7,595 18,755 15,673 66 4,146
$\begin{array}{c} 1,001^{1} \\ 24!_{4} \\ 152 \\ 1634 \\ 52434 \end{array}$	\$485,551 125,177 3,505 9,884 2,285	Heifers, Hens and chickens, Hogs, Hogs, Horses, Milch cows, Pigeons, Pigs, Other animals,	83 6,779 1,062 251 361 49	1,519 3,631 7,595 18,755 15,673 66 4,146
$\begin{array}{c} 1,001^{1} \\ 24!_{4} \\ 152 \\ 1634 \\ 52434 \end{array}$	125,177 3,505 9,384 2,285	Hens and chickens, Horses, Horses, Milch cows, Pigeons, Pigs, Other animals,	6,779 1,062 251 361 49	3,631 7,595 18,755 15,673 66 4,146
$\begin{array}{c} 1,001^{1} \\ 24!_{4} \\ 152 \\ 1634 \\ 52434 \end{array}$	125,177 3,505 9,384 2,285	Hous, Horses, Milch cows, Pigeons, Pigs, Other animals,	1,062 251 361 49	7,595 18,755 15,673 66 4,146
$\begin{array}{c} 1,001^{1} \\ 24!_{4} \\ 152 \\ 1634 \\ 52434 \end{array}$	125,177 3,505 9,384 2,285	Milch cows,. Pigeons, Pigs, Other animals,	361 49	15,673 66 4,146
2434 152 1634 52434	3,505 9,384 2,285	Pigs, Other animals,	49	66 4,146
2434 152 1634 52434	3,505 9,384 2,285	Pigs, Other animals,		4,146
1634 52434	2,285		1,.15	
52437	2,285 40,947		_	
	40,947	Fruit Trees and Vines		104
9507		2 / 11 10 2 / 11 9 WHO F 1/11 19 1		\$12,941
0397/		Apple	2,816	8,808
8 25 6	53,866	Apricot	10	15
1,3473	85,101	Butternut,		2
15%	394	Chestnut,		1
		Peach,		132
1 10027	57.053	Pear,		3,047
				131 54
1,511.4	05,550	Grane vines		751
	\$387,450	triape vines,	401	191
191	279,700			
175	61,580	Aggregates.		
14	1,800	Products		\$132,275
21				
				10,726
		Traing meetic-work, etc.,		25,555
		Food products,		3,319
		Greenhouse products.		16,300
19		Hothouse and hothed products		322
-	12,450	Liquors and beverages,		156
!		Poultry products,		7,032
	\$20,428	Wood products,		1,272
_	15,155	Wooden goods,		50
83	402	Cereds,		1,461
12	65	Fruits, berries, and finder,		4,358 31,923
94	473	Mosts and game		3,369
61		Veretables.	: :	26,402
				1,
	45	Property.		\$909,770
		Land		435,551
				387,450
				20.428
19	254			53,400
-	393			12,941
	1,237° 1534 1,123° 1,017° 4 1,121° 175 144 21 19 6 5 7 19 9 10 12 9 12 9 12 9 13 17 19 17 19 19 19 19 19 19 19 19 19 19 19 19 19	1,129% 51,978 1,917% 63,556  . \$357,450 191 229,705 14 1,800 21 29,405 5 1,249 7 789 19 1,525 19 2,955 12,450 . \$20,428 - 15,155 83 422 12 20,65 61 229 12 231 65 29 85 455 94 473 12 213 5 455 99 895 83 924 179 1,021 19 2534	9827   53,366   Apricot. Butternut.   Chestnut,   Peach,   Pear,   Pinm.   Quince.   Grape vines,   S387,450   191   279,700   61,589   14   1,800   22   2,065   6   2,975   5   1,249   7   780   19   2,965   19   2,965   19   2,965   19   2,965   19   2,965   10,152   10,152   10,152   10,152   10,152   10,155   1	9827g   55,365   So,131   Butternut   2

#### COUNTY OF NORFOLK. TOWN OF NORFOLK.

Products.			Greenhouse Products.		\$293
Animal Products.  Manure, cords	1,089	\$6,317 6,317	Flowers, leaves, and vines, cut. Plants, flowering and other .	-	3 290
Clothing, Needlework, etc. Hats including "work on"), Mittens (sale), pairs	- 4	\$92 89 3	Hothouse and Hothed Products. Cabbage plants, Tomato plants,	2,300 11,400	\$165 14 151
Dairy Products.         Butter (sale),	9,025 5,875 128,063	\$22,255 2,718 1,492 18,045	Liquors and Beverages.  Cider (sale), gals. (use), gals.	1,492 4,263	\$619 181 438
Food Products.  Canned fruit (use), !bs. Catsup (use), qts. Ice, tons Pickles (sale), bbls. (use), bbls.	573 8 105 3	\$487 108 2 80 25 11	Poultry Products.  Eggs, doz. Feathers, lbs. Manure, hen and bird bu. Foultry, dressed : chickens, lbs. Poultry, dressed : other than	23,708 12 1,427 4,224	\$5,946 4,655 1 534 696
Vinegar sale), gals. (use), gals.	1,214 517	173 83	chickens, geese, and turkeys, Ibs.	378	60

County of Norfolk. Town of Norfolk—Continued.

PRODUCTS AND PROPERTY.	Quantity	Value	PRODUCT - AND PROPERTY.	Quantity	Value
Wood Preducts.		\$7,508			
Ashes 'sale', bu.	58	27	Tomatoes, bu.	2,711	\$870
Fence rails (use), bu.	749 60	6	Not classified,	800	394 1,599
Firewood (sale), cords	1,135	2.882			2,
Firewood (sale), cords (tee), cords Lumber (sale), M it. (use), M it.	945 2111.	2,175 2,111	Property.		
(n-e)	24%	215			
Posts, fence (use),	40	10	Land. acres	8,461%	:160,506
Other Products.		\$00	Cultivated: Hay (used for), acres	1,13	57,677
Evergreen goods,	_	90	Principal crops used for , acres Orchards, acres	495	1.618
Seeds, garden, field, and			Orchards, acres Other cultivated, acres	17 di 250	570 $12,122$
flower lbs.	50	2		- 77	1-,1
Cereals.		\$2,102	Uncultivated:	2,025	01.111
Barley,	25		Permanen, pasture, acres	Line	24,444 6,6 d
Buckwheat, bu.	12	11	Unimprovable, acres	0.1.	625
Corn, Indian bu.	2,655 25	1,505	Mines, quarries, pits, etc., acres	5	อ์ป
Oats,	47	21	Wor Hand:	1	
Rye, bu.	243	204	Wor land: Overlope as growth, acres	245	9,155
r a p a tra		A	Of 50 years or less, acres	527	49,611
Fruits, Berries, $i \in J(N)$ 's.	0.000	\$5,040	E didings.		≈175,880
Apples, lu. Blackberries, qts.	2,206 20	1,650	DWeining-nouses,	99	90(40)
Blueberries,	646	6.0	Barns,	112	41.700 5.885
Butternuts bu. Chernies, bu.	.; 1		Grandries,	15	(41)
Crab-apples, , bu.		- 3	Tree ducises,	3	1,200
Cranberries bbls.	596	2,817	Ice-houses.	5	675
Currants,	1,080 52	102	Outbuillings,	62	3,615
1.12.1	4,4150	165	Sheds.	19 13	1,340 1,735
Huckleberries, qts.	435 120	58 12	Other buildings,	-	600
Melons,	2	::	Markey I stometer to		\$15,419
Pears, bu.	96 21.	107		. ,	5,978
Plums bu. Strawberries, qts.	6.140	027	Caris, wagons, harnesses, etc., Cultivators.	77	576
			Feed cutters,	20	
Hay, Straw, and Forther.		\$20,461	Harrows,	(m) (d)	5.63 145
Hay, clover tons	4	71	Hay tedders,	5	57
English tons meadow	617 4 943	11,357 4,154	Horse hoes,	- 6 - 56	41 517
millet ton-	3174	502	Inc. lements,	_	1,959
not classified, tous	24	324	Mowing machines,	15d	1,046
Straw,	1413	220	Plans,	6	38
corn tons	22613	1,042	Other machines,	-	555
dry tons	120 691	662 972	Irmestic Anima's, etc.		\$30,549
rve ton-	2214	264	Bees (swarms of),	14	7.0
Beets (for stock) bu. Turnips (for stock), bu.	158 2,150	61   421	Bulls,	12	395
Turnips (for stock),	2,1	121	Calves,	70	024 024
Meats and Game.		\$2,790	Ducks,	24	10
Beef,	7,973	. 12	Heifers.	5,001	0.7
Pork,	22,494	1,7306	Hogs,	124 (	2.7-4 1.711
Veal, lbs.	8,853	845	HO"-(,	127	9,585 12,142
$\Gamma egetables.$		\$11.436	Mileh cows,	12	12,132 835
Beans, bn.	1 16	207	P.g. ons	50	12
string and shell . bu.	18	10	Pigs. Shoop: other than merino or	101	850
Beets, table bu. Cabbage, heads	22, 43	455	Salony	51	168
Cabbage, heads Carrots, bu.	115	toi	Other animals,	-	155
Corn. green bu.	8,829 13	2,200	Fruit Trees and Vines.		\$10,441
Cucumbers bu.	1,309	11	Apple,	5,549	8,003
Lettuce, heads	250	11	Butternut	100	.50
Mushrooms, lbs. Onions, bu.	2.6 159	276 170	Cherry,	109	243 3
Parsnips, bu.	10	5	Crabeapple	42	76
Pease, green bu.	162	1:04	Mulberry,	345	231
Peppers, bu. Potatoes bu.	7,041		Pear,	414	724
	50,700	163	Plum,	×: .	97
Pumpions, lbs.		1.0	(Automore	1.7	
Rhubarb,	400 122,600	16 572	Quince,	11	14 972

COUNTY OF NORFOLK. TOWN OF NORFOLK -- Concluded.

Aggregates.  Products.  Animal products,	\$85,726 6,317 92	Aggregates - Con.  Products - Con.  Fruits, berries, and nuts,	\$5,640
Animal products,	6,317	Fruits, berries, and nuts,	\$5,040
Food products, Greenhouse products, Hothouse and hotbed products, Liquors and beverages, Poultry products, Wood products, Other products,	22,255 487 293 165 619 5,946 7,598	Hay, straw, and fodder, .  Meats and game,  Vegetables,  Property.  Land. Buildings. Machines, implements, etc., Domestic animals, etc.,	2,790 11,436 \$372,795 160,506 155,880

## COUNTY OF NORFOLK. TOWN OF NORWOOD.

Products.			Cereals.		\$816
Animal Products.	1	\$5,424	Corn, Indian bu.	1,068	768
Manure, cords	839	5,424	Rye, pop bu.	1,068 15 20	31 17
manure, corus	000	0,121	Trye,		11
Dairy Products.		\$28,178	Fruits, Berries, and Nuts.		01 507
Butter (sale), lbs.	1.970	550		660	\$1,527
(use) lbs.	823	234 27,394	Apples, bu. Blueberries, qts. Butternuts	265	386 27
Milk, gals.	187,426	27,394		4	2
Food Products.		\$246	Cranberries, bbls.	112½ 249	
			Currauts, qts. Gooseberries, qts. Grapes, bu.		28 4
Canned fruit (use), lbs. Catsup (use),	424 80	71 8	Grapes, bu.	20 22	24
Catsup (use), qts. Ice, tons	15	20		130 211	14 207
Pickles (use), bbls. Vinegar (sale), gals. (use), gals.	11/2	13	Raspberries	60	12
(use). gats.	16	131	Raspberries, qts. Shelibarks, bu. Strawberries, qts.	13	27
(dsc), gais.	15 1½ 736 16	20 13 131 3	Strawberries, qts.	2,015	259
Greenhouse Products.			Hay, Straw, and Fodder.		\$19.066
Flowers, leaves, and vines, cut .	-	1,200	Hay, English tons	5001/	
Plants, flowering and other .	-	800	meadow tons	501	5,242
Hothouse and Hothed Products.		\$72	millet tons not classified, tons	751/2	$\frac{1,210}{24}$
			Straw tons	3 21/2	
Cabbage plants,	5,000 1,200	62 10	Straw, tons Fodder, barley tons corn tons	18	300
cerety plants,	1,200	10	dry tons	369 21	921 197
Liquors and Beverages.		\$475	oat tons		
-	1,010	149	rye tons Beets (for stock), bu. Turnips (for stock), bu.	39 18	130
Cider (sale), gals. (use), gals.	2,179	326	Beets (for stock), bu.	31 2,580	9 288
			Turnips (for stock),	2,000	2.00
Nurscry Products.			Meats and Game.		\$676
Shrubs,	100	25	Pork, lbs. Veal, lbs.	9,204	604
			Veal, lbs.	720	72
Poultry Products.	• •	\$2,064	Your de Mari		40.100
Eggs, doz. Manure, hen and bird . bu.	6,246	1,667	Vegetables.		
Poultry, dressed : chickens, lbs.	135 1,795	330	Asparagus, b'nch's Beans, bu.		757 107
Poultry, dressed : other than	1,100	000	string and shell bu.	9 2	9
chickens, geese, and tur-	140	23	Beets, table bu.	36	22
keys, lbs.	140	23	Carrots	10,350	730 4
	i l		Beans. Ou.  String and shell bu.  Beets, table bu.  Cabbage, heads  Carrots, bu.  Celery, binch's  Corn, green bu.  Cucumbers, bu.	490	54
Wood Products.	1	\$3,388	Corn, green bu.	190	80 507
Ashes (use), bn.	268	66	Cucumbers, bu.	3,000	8
Firewood (sale) cords	150 396	1,903	Onions, bu.	177	177
(use), cords	253	1,119	Parsnips, bu.	190	$\frac{1}{195}$
Asnes (use), bu. Fence rails (use), cords (use), cords Lumber (sale), Mft. Posts, fence (sale), (use)	800	90 150	Peppers bu.	2	5
l'osts, ience (sale),	30	150	Potatoes, bu.	3,165	2,105
Railroad sleepers,	100	8 48	Pumpkins, lbs.	4,700 2,350	35 36
			Squashes,	11,600	143
Other Products.	1	\$9	Tomatoes, bu.	241	156
Soft soap (use), bbls.	23/	9	Onions, bu. Parsnips, bu. Pease, green bu. Peppers, bu. Potatoes, bu. Pumpkins, lbs. Rhubarb, lbs. Squashes, ibs. Tomatoes, bu. Turnips, table bu. Not classified,	492	154 895
core soap (use), buis.	-72	3	1.00 (183511104)	1 - 1	000

COUNTY OF NORFOLK. TOWN OF NORWOOD - Concluded.

PRODUCTS AND PROPERTY.	Quantity	Value	PRODUCTS AND PROPERTY.	Quantity	Va!ue
Property.			Pomestic Animals, etc Con.		
Land, aeres	3.978	\$172,395	Dogs,	20	\$331
Cultivated:	0,010	41,2,000	Heifers,	15	360
Hay (used for) acres	50314	49,510	Hens and chickens,	2,137	1,299
Principal crops (used for), acres	1971		Hogs.	47	646
Market gardens, acres	61/2	975	Horses,	81	8.195
Orchards, acres	22	3,650	Milch cows,	206	12,030
Other cultivated, acres	191/2	2,555	Pigs,	15	44
		'	Other animals,	-	315
Uncultivated: Permaneut pasture, acres	1,449 5/6	52,781	Fruit Trees and Vines.		00 001
Other unimproved, acres	88634	19,923			\$6,665
Unimprovable, acres	14	280	Apple,	1,358	4,411
Mines, quarries, pits, etc., acres	1 1/2		Butternut,	3	6
mines, quarries, pris, etc., acres	/2	100	Mulberry,	1	3
Woodland:	1		Peach,	42	306
Over 30 years' growth, . acres	55	2,445	Pear,	392	1,609
Of 30 years or less, acres	449	12,356	Plum,	14	32
Not classified acres	37513		Quinee,	12	37
		· .	Shellbark,	10	50
Buildings.		\$117,140	Grape vines,	185	211
Dwelling-houses,	56	75,500		·	
Barns,	59	34,500			1
Carriage-houses,	15	1,375	Aggregates.		ļ
Granaries,	6	200			1
Outbuildings,	9	350	Products.		\$70,146
Sheds,	19	845	Animal products,		5,424
Shops,	7	700	Dairy products,	: :	28,178
Other buildings,	-	3,370	Food products,		246
		410.014	Greenhouse products,		2,000
Machines, Implements, etc.		\$12,214	Hothouse and hothed products, .		72
Carts, wagons, harnesses, etc.,	-	8,495	Liquors and beverages,		475
Cultivators	34	133	Nursery products,		25
Feed cutters,	6	36	Poultry products,		2,064
Harrows,	59	312	Wood products,		3,388
Hay cutters,	37	228	Other products,		9
Hay tedders,	11	185	Cereals,		\$16
Horse hoes,	4	18	Fruits, berries, and nuts,		1,527
Horse rakes,	26	380	Hay, straw, and fodder,		
Implements,	27	721	Meats and game,		676
Mowing machines,	121	818 540	regetables,		6,180
Plows,	8	38	Property.		\$332,244
Seed sowers,		310			
other machines,	-	010	Land,		172,395
Domestic Animals, etc.	1	\$23,830	Buildings, Machines, implements, etc.,		117,140
	1 :	1 ' '	Machines, implements, etc.,		12,214
Bulls,	11	237 373	Domestic animals, etc., Fruit trees and vines,		23,830
Calves,	39				6,665

#### COUNTY OF NORFOLK. TOWN OF QUINCY.

Products.			Poultry Products.		\$4,481
Animal Products.		\$9,246	Eggs, doz.	14,158	3,992
Honey, lbs.	55	11	fancy doz. Manure, hen and hird . bu.	300 262	200 86
Manure, cords	1,551	9,235	Poultry, dressed: chickens, lbs.	1,156	203
Dairy Products.		\$68,162	Wood Products.		\$67
Butter (use), lbs.	618	172	Firewood (use), cords	1	67
Cream, gals. Milk gals.	30 366,502	24 67,966	Other Products.	l l	\$6
Food Products.		\$1,664	Manure, sea cords	6	6
Catsup (use), qts. Horse radish, grated (sale), bot's	30 12	3 1	Cercals.		\$113
Ice, tons	3,050	1,660	Corn, Indian bu.	35	21
Greenhouse Products.		\$4,250	Pop bu.	100	2 75
Plants, flowering and other .	_	4,250	Rye, bu.	56	20
Hothouse and Hothed Products.	l	\$279	Fruits, Berries, and Nuts.		\$1,431
Tomato plants,	18,700	279	Apples, bu. Cranberries, bbls.	990	712 35
Liquors and Beverages.	1	\$72	Currants, qts.	70	6
Cider (sale), gals.	578	72	Gooseberries, qts. Grapes, bu. (	60	9 131
Nursery Products.		\$750	lbs. (	16,400	257
Shrubs,	225		Melons, hu.	230	5 194
Trees, fruit	2,035	200	Quinces, bu.	14	1
ornamental	4,000	400	Raspberries,	350	70

County of Norfolk. Town of Quincy — Concluded.

PRODUCTS AND PROPERTY.	Quantity	Value	PRODUCTS AND PROPERTY.	Quantity	Value
Fruits, B. rries, and Nats - Con.			Buildings - Con.		
Shellbarks, bu.	4	\$10		10	\$4,700
Thimbleberries, qts.	6	I	llog-houses,	4	2,250 2,900
Huy, Straw, and Fodder.		\$27,461	lce-houses,	5	750
,	64612		Sheds,	21	2,375
Hay, English tons meadow tons	2012	12,680	Other buildings,	-	420
millet tons	1733	9 Sun	Marking Contract do		ð10 105
salt tons	$525_{-2}^{1}$	5,659	Matchines, Implements, etc.		\$18,425
not classified, tons	45 61	675 561	Carts, wagons, harnesses, etc., Cultivators.	42	13,679 278
Fodder, barley tons corn tons	367	2,910	Feed cutters,	11	103
out tons	109	1,250	Harrows,	51	441
rye tons	59	ວິດີ 3	Ilay cutters,	17	101
Beets (for stock), bu.	995	118 268	Hay tedders,	12	103
Turnips (for stock), bu.	999	208	Horse rakes,	16	397
Matte and Game.	1	\$992	Implements	-	962
	12,464	861	Mowing machines,	23"	1.196
Pork, lbs. Veal, lbs.	370	31	Plows	563	820
, cui,			Seed sowers,	15	147
Vigetubies.		\$18,061	Other thachines,	_	00
Asparagus, b'nch's		260	Pomestic Animals, etc.		\$47,08
Beans, bu.	16	26	Bulls,	11	321
string and shell . bu.	468 935	868 469	Calves	23	100
Beets, table bu. Cabbage, , heads	102,400	4,600	Dogs	24	819
Carrots, ba.	3,589	1,284	Ducks.	16	
Cauliflower, heads	400	17	Heifers	20 2,730	587 1,700
Corn, green bu.	3,246	1,098	llogs,	250	3,66
Cucumbers, bu.	131	104 220	Horses,	111	13,843
Dandelions, bu.	13,600 185	85	Milch cows,	494	24,173
Leimee, , , , neads	1,130	16	Pigs,	406	1.260
Onions, bu.	122	163	Other animals,	-	993
Dyster plant, bu.	2	2	Fruit Trees and Vines.	1	\$5,030
Parsley, bu. Parsnips, bu.	176	115	Apple	G.(1)	1,050
Parsnips, bu.	1.0	3	Cherry,	13	1,012
green bu.	627	705	Ches.iut,	2	1
Potatoes,	5,671	5,000	Peach,	94	112
Pumpkins, lbs.	2,900 8,650	23	Pear,	425	591
Rhubarb, lbs.	42,400	138 411	Grape vines,	4,123	3,189
Tomatoes, bu.	5,096	2,229	Composition of the control of the co	1,120	,,,,,,,
Turnips, table bu.	5,896 751	249			
Property.			Aggregates.		
reperty.			Products.		\$136,940
Land. acres	2,903%	\$508,000	Animal products,		9,210
Cultivated:	6012	244,513	Dairy products,		68,16
Hay (used for), acres Principal crops (used for), acres	881% 89	244,513	Food products,		1,00-   4,250
Market gardens, acres	331 <sub>2</sub>	190405	Greenhouse products, Hothouse and hothed products,		9,050
Nurseries, acres	1 11	4,700	Liquors and beverages,		7:
Orchards, acres	63/	3,250	Nursery products,		7.50
Other cultivated, acres	24912	70,570	Poulary products,		4,49
Uncultivated:	1		Wood products,		6
Permanent pasture, acres	3291	61,750	Cereals,		111
Other unimproved, acres	200	16,575	Fruits, berries, and nuts, .		1.431
Unimprovable, acres	322 5	24,610	Hay, straw, and fodder,		27,46
Mines, quarries, pits, etc., acres	,	2,500	Meats and game,		18,06
Woodland:	5731/	00 0=0			1
Of 30 years' growth or less, acres	77114	38,870	Property.		\$758,19
		\$179,565	Land,		503,000
Buildings.			Lilling of St		179,56
Buildings.	58		Machines, implements, etc		18 405
Euildings.  Dwelling-nouses,	58 55	104,300 57,400	Machines, implements, etc., Domestic animals, etc., Fruit trees and vines,		18,40 47,08

#### COUNTY OF NORFOLK. TOWN OF RANDOLPH.

Products.			Clothing, Needle-work, etc.		\$49
Animal Products.		\$4,255	Cardigan jackets (including "work on"),	468	49
Houey, lbs. Manure, cords	25 7231g	$\frac{5}{4,244}$	Dairy Products.		\$14,758
Wool: other than merino or Saxony, lbs.	25	6	Butter (sale), lbs. (use), lbs.	677 3,530	$\frac{225}{1,042}$

COUNTY OF NORFOLK. TOWN OF RANDOLPH - Continued.

PRODUCTS AND PROPERTY.	Quantity	Value	PRODUCTS AND PROPERTY.	Quantity	Value
Duiry Products - Con.			Hay, Straw, and Fodder.		\$11,541
Cream, gals.	49	\$49	Hay, English tons millet	500% 147%	10,041
Milk, gals.	59,943	13,412	mendow tons millet tons	16	1,750
Food Products.		\$2,156	not classified tons	(3)	5-1
Canned fruit (sale), lbs.	27)	5	Straw, tons Fodder, barley	1:57	77
(use), lbs. Catsup (use), qts.	6 °)	101	corn tons	157	1,068
Ice, tous	1,000	1,000	out tons Beets (for stock), bu. Turnips (for stock), bu.	10 4 19 13	145 107
Pickles (sale), bbls. (use), bbls.	21 <sub>0</sub> 21 <sub>4</sub>	29 16	Turnips (for stock), bu.	516	192
Vinegar (sale), gals.	5,665	970	Meats and Game.		\$3,900
(use), gals.	135	29	Beef,	2,200	127
Greenhouse Products.		\$1,518	Pork,	54,065 1,000	3,396 80
Flowers, leaves, and vines, cut .	-	518	Tripe,	3,707	336
Plants, flowering and other .	-	1,000	Vegetables.		\$5,311
Hothouse and Hothed Products.	1	\$391		s 290	41
	21,100	391	Asparagus, b'nch' Beaus, bu.	4112	90
Comato plants,	21,100	0.1	Reets table	10012	105 25
Liquors and Bererages.		\$459	Cabbarge heads	18.259	872
Cider (sale), gals.	647	120	Carrots, bu. Celery, b'nch' Corn, green bu. Cucumbers, bu.	14 120	1:
(use), gals.	2,637	339	Corn, green hu.	149	11-
Nursery Products.		\$100	Cucumbers, bu.	2,100	50
Frees, fruit	20	100	Lettuce, heads	150	
ireca, mine.			Onions, bu. Parsnips, bu.	40 1 1	4(
Poultry Products.		\$4,388	Pease, bu.	1 164	231
Eggs, doz.	13,811	3,486	green bu. Potatoes, bu.	3,221	1,98
Eggs, doz. fancy doz. Feathers, lbs.	10	4 7	Pumpkins,	18,575	116
Manure, hen and bird . bu.	569	361	Rhubarb, bu.	75 40	6
Poultry, dressed : chickens, lbs. Poultry, dressed : other than	2,767	492	Squashes, bu.	26,665 $251$	23-
chickens, geese, and tur- keys,	320	38	Lettuce,	185	91 870
Wood Products.		\$6,263	Property.		
Ashes (use), bu.	358 400	79 26			
Firewood (sale), cords	1,043	4,481	Land, acres	3,544%	\$144,93
(use), cords	360	1,441 14	Cultivated: Hay (used for), acres	597° <sub>4</sub>	63,67
Fence rails (sale), Firewood (sale), (use), (use), (use), (use), M ft. (use), M ft.	3	84	Principal crops (used for), acres	89 4 30 1 <sub>2</sub>	10,05 3,33
Posts, fence (sale), (use),	700 24	118	Market gardens, acres Orchards, acres	50.5	GO
Railroad sleepers,	42	13	Other cultivated, acres	51	2,44
Other Products.		\$39	Uncultivated: Permanent pasture, acres	655	14,423
Evergreen goods,	- 01/	9	Other unimproved, acres Unimprovable, acres	149%, 22	5,689
Soft soup (use), bbls.	31/2	30	Chimprovable, acres		10
Cerents.	• •	\$336	Woodland: Over 30 years' growth, . acres	189	7,30
Corn, Indian bu.	355 81	260 72	Of 30 years or less, acres	1,755	87,70
pop bu. Rye, bu.	7	4	Buildings.		\$138,00
		\$2,370		78	89,73
Fraits, Berries, and Nuts. Apples, bu.	2,443	1,106	Darns,	82	37,61
Barberries, bu.	1	1	Carriage-houses,	11 6	I,93 29
Blueberries, qts. Cherries, bu.	40 51½	129	Hen-houses,	32	9.5
Citron, lbs.	420	17	Hog-houses,	13	1,06
Crab-apples, bu. Cranberries, bbls.	73	207	Sheds,	83	2,30
Currants, qts.	274	25	Shops,	18	2,16
Grapes, bu. {	1,190	74 85	Other buildings,	-	95
Huckleberries, qts.	320	112	Machines, Implements, etc.		\$13,72
Melens,	50 210%	261	Carts, wagons, harnesses, etc.,	_	9,81
Plums, bu.	1.2	1	Cultivators,	25	10
Quinces, bu. Raspberries,	300	60	Feed cutters,	9 34	17
				92	9
Shellbarks, bu. Strawberries, qts.	1,695	8 259	Hay cutters,	12	30

COUNTY OF NORFOLK. TOWN OF RANDOLPH — Concluded.

PRODUCTS AND PROPERTY.	Quantity	Value	PRODUCTS AND PROPERTY. Quantity	Value
Machines, Implements, etc. — Con. Horse rakes, Implements, Mowing machines, Plows, Seed sowers,	17 26 90	\$320 1,320 1,015 412	Fruit Trees and Vines - Con.   Shellbark,	\$24 5 388
Other machines,		45 498	Aggregates.	
Domestic Animals, etc.  Bulls, Calves, Dogs, Ducks, Heifers, Hens and chickens, Horses, Milch cows, Pigs, Other animals,	3 15 42 43 21 3,391 276 102 123 632	\$23,831 75 115 286 17 531 1,893 3,394 10,110 5,860 1,463 87	Products.  Animal products, Clothing, needle-work, etc., Dairy products, Food products, Greenhouse products, Hothouse and hotbed products, Liquors and beverages, Nursery products, Poultry products, Wood products, Other products, Cereals, Fruits, berries, and nuts, Hay, straw, and fodder, Meats and game,	\$60,873 4,255 49 14,758 2,156 1,518 391 459 100 4,388 6,263 39 336
Fruit Trees and Vines.  Apple,	1,902 70 1 8 72 561 22 19	\$6,001 4,053 131 2 7 122 1,218 36 15	Property.	10 = 10

#### COUNTY OF NORFOLK. TOWN OF SHARON.

Products.			Poultry Products - Con.		
Animal Products.		\$4,245	Poultry, dressed : other than		
Calf skins,	5	5	chickens, geese, and tur-	50	<b>A10</b>
Hides,	1	3	keys, lbs.	90	\$10
Honey, lbs.	90	15	Wood Products.	1	\$8,174
Manure, cords	732	4,222	Asbes (sale), bu.	25	8
Dairy Products.		\$16,098	(use), bu.	93	21
Butter (sale), lbs.	2,702	824	Charcoal (sale), bu.	4,650	700
(use), lbs.	4,336	1,303	Fence rails (sale),	880	53
Cream, gals.	166	226	(use),	1,150 943	62 3,375
Milk, gals.	69,994	13,745	Firewood (sale), eords (use), cords	609	2,135
			Hoop poles (sale),	5,500	80
Food Products.		\$719	(use),	36	1
Canned fruit (sale), lbs.	480	86	Lumber (sale), M ft.	113	1,109
(use), lbs.	864	121	(use), Mft.	31/2	40
Catsup (use), qts.	45	8	Posts, fence (sale),	1,555	185
Dried fruit (use), lbs.	125 110	13 189	(use),	1,125	14 373
lee, tons Pickles (sale), bbls.	3	32	Shingles (sale), M	5,000	15
(use), bbls.	21/8	19	(use), M	1,000	3
Vinegar (sale), gals.	1,140	196	(===,,	, , , ,	
(use), gals.	343	64	Wooden Goods.		<b>\$</b> 354
		.5017	Axe handles (use),	3	1
Hothouse and Hothed Products.		\$817	Baskets (sale),	14	10
Cabbage plants,	2,000	5	Hammer handles (sale),	20	2 216
Tomato plants,	48,148	812	Hoops (sale),	11,012 11,008	110
7.5		\$961	Ox-yokes (use),	11,003	5
Liquors and Beverages.			Whipstocks (sale),	70	10
Cider (sale), gals.	3,030	306		1	
(use), gals.	6,797	642	Other Products.	1 • •	\$191
Cider, boiled (use), gals. Wine (sale), gals.	2 3	1 12	Hops, lbs.	41	10
wine (sale), gais.	1	12	Seeds, garden, field, and	1	
Nursery Products.		\$15	flower lbs.	1,201	181
Trees, fruit	25	15	Cereals.		\$1,202
Desilture Desident		64 710	Barley, bu.	73	72
Poultry Products.		\$4,110	Corn, Indian bu.	1,247	872
Eggs, doz.	15,100	3,627	pop bu.	38	98
Feathers, lbs.	15	3	Oats, bu.	20 130	10 135
Manure, hen and bird . bu. Poultry, dressed: chickens, lbs.	548 1,233	250 220	Rye, bu.	15	155

COUNTY OF NORFOLK. TOWN OF SHARON - Concluded.

PRODUCTS AND PROPERT	Y. Quan	ntity	Value	PRODUCTS AND PROPERTY.	Quantity	Value
Fruits, Berries, and Nu	its.		\$3,067	Land - Con.		
Apples,	bu. 3,5	597	1,074	Woodland:		
		11	14	Over 30 years' growth, acres	1,6411/2	
	1	231	26 80	Of 30 years or less, acres	4,5654	74,077
	qts. 9	1.50	1	Buildings.	1	\$107 098
	bu.	17 12	52			\$107,235
	bu.	4	14	Dwelling-houses,	74	69,950
Crab-apples,		16	14	Barns,	79 21	$\begin{bmatrix} 29,176 \\ 1,400 \end{bmatrix}$
		377	1,535	Greenhouses,	4	3,250
		120	17	Ice-houses,	Î	365
		20 93	$\frac{2}{112}$	Outbuildings,	24	1,908
Grapes,		80	3	Sheds,	13	490
		150	51	Shops,	9	375
felons,		70	7	Other buildings,	-	325
		51	38	Machines, Implements, etc.		\$10,412
	bu.	1	2	_	1	
	bu.	1	4	Carts, wagous, harnesses, etc.,	-	6,615
	qts. bu.	20	8	Cultivators,	56 9	241 244
		64	11	Harrows,	50	279
,	• "   •	- 1		Hay cutters,	26	115
Hay, Straw, and Fodde	r.	.	\$16,104	Horse hoes,	6	41
	tons	7	130	Horse rakes,	18	266
	tons 4	28	8,214	Implements,	-	714
meadow	tons 1	26	1,309	Mowing machines,   Plows,	23 113	1,070
		56½	779	Seed sowers,	5	558 49
		15	195	Other machines,	-	220
	tons tons	5	97 10		1	
eorn		16	4,557	Domestic Animals, etc.		\$22,755
	tons	2434	327	Bees (swarms of),	23	79
	tons	1212	173	Bulls,	4	225
eets (for stock),	bu.	32	19	Calves,	7	66
Curnips (for stock),	bu.   1,3	61	294	Dogs,	29	241
Weats and Care			61 019	Ducks,	18	15
Meats and Game.		.	\$1,313	Heifers,	3,158	$\begin{vmatrix} 457 \\ 2,070 \end{vmatrix}$
	lbs. 1,8	550	115	Hogs,	86	1,171
	lbs. 15,2 lbs. 1,5	41	1,047	Horses,	100	9,690
<sup>7</sup> eal,	lbs.   1,5	101	151	Milch cows,	186	7,670
Vegetables.	1.	.	\$12,636	Oxen,	12	825
	b'nch's	220	39	Pigs,	10	54
		89	164	Other animals,	-	192
string and shell . 1		61	92	Fruit Trees and Vines.	1.	\$9,500
Beet greens, 1	bu.	14	7		0.070	1
Beets, table 1		17	138	Apple,	2,378	6,54 <b>4</b> 10
	heads 32,1		1,077	Cherry,	30	115
Carrots,		72	36 43	Crab-apple,	18	34
		25 06	426	Hickory,	25	125
		357	689	Peach,	10	14
	1 3,3		13	Pear,	453	932
	bu.	2	2	l'lum,	10	18
Iorse radish,		20	2	Quince,	$\frac{29}{34}$	50 137
	heads 51,3		2,020	Walnut,	531	1,021
		95½ 20½	96 17	Grape vines,	236	500
'arsnips,	bu.	6	9			
green		04	158	A		
Potatoes,	bu. 7.3	372	5,014	Aggregates.		
'umpkins, l	lbs.   11,2	250	161	Products.		\$70,006
	lbs. 2	80	6	Animal products,		4,245
	lbs. 187,9	100	1,469	Dairy products,	!	16,098
	bu. 2,0	11	596 332	Food products,	. : : : :	719
'urnips, table	· 1	**	30	Hothouse and hotbed products		817
		_	00	Liquors and beverages,		961
	1			Nursery products,		15
Property.				Poultry products,		4,110 8,174
-			.003.070	Wooden goods,	: :	354
	acres 9,8	86%	221,313	Other products	: :	191
Cultivated: Hay (used for),	acres 7	4634	29,733	Cereals, Fruits, berries, and nuts, Hay, straw, and fodder, Meats and game,	: :	1,202
rincipal crops (used for),	icres 1	9432	8,248	Fruits, berries, and nuts,		3,067
farket gardens, :	acres	21/2	125	Hay, straw, and fodder,		16,104
Orebards,	acres	9	975	Meats and game,		1,313
Seed gardens,	acres	6	200	Vegetables,		12,636
		811/2	25,523	Property.		\$371,215
ther cultivated,		1				
	1					
Uncultivated:		203	07 707	Land,		221,313
Uncultivated:	acres 1,7	3934	27,727 12,089	Buildings,		107,235
	acres 1,7	3934 39 55	27,727 12,089 739	Land, Buildings, Machines, implements, etc., Domestic animals, etc.,		221,513 107,235 10,412 22,755

COUNTY OF NORFOLK. TOWN OF STOUGHTON.

PRODUCTS AND PROPERTY.	Quantity	Value	PRODUCTS AND PROPERTY.	Quantity	Value
Products.			Fruits, Berries, and Nuts - Con.		
Animal Products.		\$4,497	Blueberries, qts.	332	\$3
Calf skins	12	6	Butternuts, bu. Cherries, bu.	53	12
Candles (use), lbs.	50	15	Citron	3,425	3
Hides,	1 70	5	Cranberries, bbls.	23646	87
Honey, lbs. Manure, cords	70 805½	4,456	Currants,	153 84	1-
			Grapes, bu. lbs.	75	11
Clothing, Needle-work, etc.		\$6	lbs. )	1,075	4.
Cardigan jackets (including	40		Huckleberries, qts. Melons,	2,355 45	13'
"work on"),	46	6	Tears, Du.	300	380
Pairy Products.		\$27,218	Plums, bu. Shellbarks, bu.	11/5	
Butter (sale), lbs.	3,585	1,074	Strawberries, qts.	608	10
(use), Ibs. Cheese (use), Ibs.	3,691	1,022	Thimbleberries, qts.	7	:
Tream, gals.	75 25	10 20	Hay, Straw, and Fodder.		\$18,56
Milk, gals.	126,159	25,092	Hay, clover tons	3	Ç15,50
Food Products.	ļ	6117	English tons	555	11,70
		\$417	meadow tons	169%	1,699
Canned fruit (use), Ibs. Dried fruit (use), Ibs.	238 130	33 9	millet tons not classified, tons	30 2732	52: 449
Pickles (sale), bbls.	4	23	Straw, tons	3	6:
(use), l-bls.	1 202	S	Fodder, barley tons	1816	11
Vinegar (sale), gals. (use), gals.	1,303 361	251 93	corn tons	510 15 2 15	2,70
(/)	501		oat tons	41	52:
Hothouse and Hothed Products.		\$26	Turning (for steel)	19	12
Cabbage plants,	2,000	4	Turnips (for stock), bu.	1,656	58
lelery plants,	200	2	Meats and Game.		\$2,62
Fomuto plants,	1,000	20	Beef, lbs.	2,600	18
Liquors and Beverages.		\$1,342	Pork, lbs.	25,889	1,82
Cider (sale), gals.	3,804	523	Veal, lbs.	6,396	61
(use), gals.	5,944	759	Vegetubles.		86,15
Wine (use), gals.	30	60	Beans, bu.	24	47
Nursery Products.		\$50	string and shell . bu.	74	10-
Vines,	100	50	Beets, table bu. Cabbage, heads	8,050	430
			Carrots, bu.	24	1:
Poultry Products.		\$4,236	Cauliflower, heads Celery, b'nch's	30	0.
Eggs, doz.	12,831 720	3,303 400	Celery, b'nch's Corn, green bu.	355 181	31 201
Manure, hen and bird . bu.	810	258	Cucumbers, bu. {	23	28
Poultry, dressed: chickens, lbs.	1,360	274	Dandelious, bu.	4,075 10	31
Poultry, dressed: turkeys, Ibs.	7	1	Lettuce, heads	300	1:
Wood Products.		\$12,423	Onions bu.	36	35
Ashes (use), bu.	5411/2	108	Pease, bu.	$\frac{2}{252}$	29
Charcoal (sale), bu.	1,800	200	Potatoes, bu.	4,056	2,64
Fence rails (sale),	875	56	Pumpkins, lbs.	49,820	41
Firewood (sale), cords	1 801	6,710	Rhubarb, lbs. Squashes, lbs.	1,200 22,700	305
(use), cords	4751,	1,695	Tomatoes, bu.	8312	8-
Hoop poles (sale),	2,927	2,229	Turnips, table bu.	160	1 61
(use), M.H.	2	60	Not classified,	-	1,64
Posts, fence (sale),	2,135	502	Property.		
(use),	2,220	9 901	Land. acres	4,9241/2	\$141,79
Shingles (sale), M	10	30	Cultivated: Hay (used for), acres	78814	48,66
Wooden Goods.		\$545	Principal crops (used for), acres	17015	12,61
Hoops (sale),	15 901	1	Market gardens, acres	3414	3,090
Hoops (sale),	15,325 2,000	525 20	Orchards, acres Other cultivated, acres	9 3	79: 30:
	_,,,,,			"	30.
Other Products.		\$20	Uncultivated:	1 0010	90 17
Hops, lbs.	50	20	Permanent pasture, acres Other unimproved, acres	1,03434 64	22,47 1,54
Cereals.		\$967	Unimprovable, acres	32	37
Corn, Indian bu.	1,311	926	Mines, quarries, pits, etc., acres	23	1,010
pop bu.	4	926	Woodland:		
Rye, bu.	57	83	Over 30 years' growth, acres	197	5,00
Emilia Pennica and Vat			Of 30 years or less, . acres	2,56834	45,825
Fruits, Berries, and Nuts.		\$3,478	Buildings.	1.	\$98,920
Apples, bu. Barberries, bu.	4,421	1,576	Dwelling-houses,	67	61,250
	133	14	Barus,	75	28,680
Blackberries, gts.					

COUNTY OF NORFOLK. TOWN OF STOUGHTON—Concluded.

PRODUCTS AND PROPERTY.	Quantity	Value	PRODUCTS AND PROPERTY.	Quantity	Value
Buildings - Con.			Fruit Trees and Vines.		\$6,228
Carriage-houses	18	\$1,375	Apple,	2,503	4.189
Francries	17	805	Butternut	7	17
len-houses,	47	1.835	Cherry,	105	15:
log-houses	3	1,450	Chestnut,	6	1:
butbuildings,	8	215	Crab-apple,	i s	1
theds,	20	1,280	Peach,	26	8
shops,	10	1,265	Pear,	601	1,30
Storehouses,	3	450	Plum,	8	1:
Other buildings	-	315	Quince,	66	21
	1		Shellbark,	12	4:
Machines, Implements, etc.	1	\$10,032	Walnut,	1	
			Grape vines,	257	06
'arts, wagons, harnesses, etc.,	_	6,455		ì	
'ultivators	34	158			1
eed cutters,	8	69			
larrows,	45	297	Aggregates.		
lay cutters	18	57			
lay tedders,	3	65 116	Products.		\$82,56
Horse hoes,	14 17	236	Animal products,		4,49
lorse rakes,	1	236 795	Clothing, needle-work, etc.,		4,49
Implements,	26	912	Dairy products,		27,21
Mowing machines,	125	690	Food products,		41
Plows	10	40	Hothouse and hothed products,		41
Seed sowers,	10	142	Liquors and beverages,		1.34
Juner machines,	_	145	Nursery products		1,04
Pomestic Animals, etc.		\$23,813	Poultry products,		4,23
, and the second			Wood products,		12.42
Bees (swarms of),	16	67	Wooden goods,		54
Bulls,	6	130	Other products,		2
Calves,	22	201	Cereals,		96
Colts,	5	625	Fruits, berries, and nuts.		3.47
Dogs,	38	311	Hay, straw, and fodder,		15,50
Ducks	61	63	Monta and came		2,62
Goats,	3	8	Meats and game,		6,45
lleifers.	24	470	, regentation,		-,
Hens and chickens,	2,958	1,761	Property.		3280,78
Hogs,	155	1,900			, ,
Horses,	89	7,66)	Land,		141,79
Milch cows,	238	9,408			95,92
Oxen,	7	530	Machines, implements, etc.,		10,03
Pięs,	199	441	Domestic animals, etc., Fruit trees and vines,		23,81
Other animals,	_	238	If Fruit trees and vines		6,22

#### COUNTY OF NORFOLK. TOWN OF WALPOLE.

Products.			Poultry Products - Con.		
Animal Products.  Honey lbs. Manure, cords  Dairy Products.  Butter (sale), lbs. (use), lbs. Milk, gals.	75 1,484 6,564 8,027 185,252	\$8,722 15 8,707 \$31,957 1,702 2,121 28,044	Feathers,	5 929 4,032 138	\$2 397 750 21 \$7,774
Food Products.		\$259	Ashes (sale), bu. (use), bu.	10 583	2 125
Canned fruit (use)         . lbs.           Catsup (use)         . qts.           Dried fruit (use)         . lbs.           lec         . tons           Pickles (sale)         . bbls.           (use)         . bbls.           Vinegar (sale)         . gals.           (use)         . gals.	254 4 90 12 4 214 600 198	63 1 9 20 22 16 97 31	Fence rails (sale), (use), (use), (use), (use), (ords (use), cords (use), (use)	850 370 881 840 155 20 1,650 585 743	70 12 2,899 2,231 1,551 213 206 68 397
Hothouse and Hothed Products.		\$1,113	Railroad sleepers,	140	531
Cabbage plants,	42,000 52,500	325 788	Other Products.		\$11
Liquors and Beverages.  Cider (sale), gals.	2,213	\$617 223	Soft soap (use), bbls.	2	11
(use), gals. Cider, boiled (use), gals.	3,573	392 2	Cereals. Barley, bu.	1	\$1,841 15
Poultry Products.		\$7,850	Corn, Indian bu.	2,396	1,524 11
Eggs, doz.	27,727 70	6,645 35	Oats, bu.	178 181	144 147

COUNTY OF NORFOLK. TOWN OF WALPOLE - Concluded.

PRODUCTS AND PROPERTY.	Quantity	Value	PRODUCTS AND PROPERTY.	Quantity	Value
Fruits, Berries, and Nuts.		\$5,034	Buildings.		\$219,255
Apples, bu.	2,781	1,206	Dwelling-houses,	120	140,775
Barberries, bu.	3	4	Barns,	133	60,225
Blackberries, qts. Blueberries, qts.	400 5,075	50 463	Carriage-houses,	38	4,150
Cherries, bu.	3	5	Greenhouses,	3	2,000
Crab-apples, bu.	5	5	Ice-houses,	3	125
Cranberries, bbls.	5281/3	2,476	Outbuildings,	48	2,870
Currants, qts.	66	8	Sheds,	38	2,100
Grapes, bu.	47 257	58 14	Shops,	17	2,450
lbs. \\ Huckleberries, qts.	329	25	Other bundings,	-	3,900
Melons,	242	14	Machines, Implements, etc.		\$18,021
Pears, bu.	99	119	Carts, wagons, harnesses, etc.,		11,686
Plums, bu.	1	2	Cultivators,	92	393
Quinces, bu.	2.510	12 563	Feed cutters,	6	36
Strawberries, qts. Thimbleberries, qts.	3,549 100	10	Harrows,	102	404
immore berries, qua.	100	10	Hay cutters,	48	255
Hay, Straw, and Fodder.		\$31,236	Hay tedders,	7 6	150 43
· · · · · · · · · · · · · · · · · · ·			Horse rakes,	45	587
Hay, English tons	1,030	19,642	Implements,	-	1,702
meadow tous millet tons	553 72	5,721 1,242	Manure spreaders,	3	250
not classified, tous	561/2	702	Mowing machines,	49	1,314
Straw, tons	91/2	155	Plows,	209 5	917 24
Fodder, barley tons	1314	191	Other machines,		260
corn tons	3001/2	1,303	, and the same of		200
dry tons	117 72	828 842	Domestic Animals, etc.		\$36,600
rye tons	221/2	156	Bees (swarms of),	4	20
Beets (for stock), bu.	426	135	Bulls,	13	282
Turnips (for stock), bu.	1,907	319	Calves,	59	539
			Colts,	3 44	600 599
Meats and Game.		\$3,317	Ducks,	17	8
Beef, lbs.	17,785	1,150	Heifers,	53	1,123
Pork, lbs.	26,101	1,621	Hens and chickens,	5,315	2,928
Tripe, lbs.	435	35	Hogs,	79	869
Veal, lbs.	5,670	511	Horses,	169 448	13,327 15,469
Vegetables.		\$17,650	Pigs,	110	409 427
Asparagus, b'nch's	420	55	Other aumais,	_	421
Beans, bu.	921/2	181	Fruit Trees and Vines.	1	\$12,666
string and shell . bu.	39	38	Apple,	4,037	8,728
Beets, table bu.	129	76	Butternut,	7	10
Cabbage, heads	21,772	1,314	Cherry,	23	49
Carrots, bu. Cauliflower, heads	710 63	278 5	Chestnut,	1	2
Celery, b'uch's	100	12	Crab-apple,	1,234	1,893
Coru, green bu.	2,028	1,075	Hickory,	6 44	3 94
Cucumbers, bu.	17	20	Pear,	361	819
Tottues books	5,821	9 700	Pear,	22	62
Lettuce, heads Parsnips, bu.	81,100	2,728 2	Quince,	42	146
Pease, green bu.	505	571	Shellbark,	$\frac{2}{2}$	1
Potatoes, bu.	12,073	7,367	Walnut,	280	858
Pumpkins, lbs.	66,136	195	Grape vines,	250	000
Rhubarb, lbs. Squashes, lbs.	100 79,312	$\frac{2}{663}$		·	
Tomatoes, bu.	1,301	685			
Turnips, table bu.	339	160	Aggregates.		
Not classified,	-	2,183	Products.		\$117,381
		1			
Property.			Animal products,		8,722 31,957
Property.			Dairy products,	: :	259
Land. acres	9,371¾	\$210,911	Hothouse and hothed products, .		<b>1</b> ,113
Cultivated:			Liquors and beverages, Poultry products,		7 850
Hay (used for), acres	1,62134	73,576	Wood products,	: :	7,850 7,774
Principal crops (used for), acres	4351/8	18,204	Other products,		11
Market gardens, acres Orchards, acres	$\frac{25}{62}$	1,016 2,800	Wood products, Other products, Cereals, Fruits, berries, and nuts, Hay, straw, and fodder, Meats and game, Vegetables		1,841
Other cultivated, acres	1003/8	6,260	Fruits, berries, and uuts,		5,034
	/8	-,	Maste and game		31,236
Uncultivated:			Vegetables,		3,317 17,650
	2,306	31,716	, regulation,		1.,000
Permanent pasture, acres	1,964	19,172   1,056	Property.		\$497,453
Permanent pasture, acres Other unimproved, acres	1/11				
Permanent pasture, acres Other unimproved, acres Unimprovable, acres	141	80	Land.	!	210,911
Permanent pasture, acres Other unimproved, acres Unimprovable, acres Mines, quarries, pits, etc., acres	141 6	80	Land,	: :	210,911 $219,255$
Permanent pasture, acres Other unimproved, acres Unimprovable, acres Mines, quarries, pits, etc., acres Woodland:	6	80	Buildings,		$219,255 \\ 18,021$
Permanent pasture, acres Other unimproved, acres Unimprovable, acres Mines, quarries, pits, etc., acres		10,255 46,776	Buildings,		219,255

COUNTY OF NORFOLK. TOWN OF WELLESLEY.

PRODUCTS AND PROPERTY.	Quantity	Value	PRODUCTS AND PROPERTY.	Quantity	Value
Products.			Fruits, Berries, and Nuts - Con.		
Animal Products.		\$8,444	Pears, bu.	342	\$430
Honey, lbs.	30	8	Plums, bu.	1	3
Manure, eords	1,381	8,436	Quinces, bu.	401/2	71
	1		Raspberries, qts.	244 2,431	30 367
Clothing, Needle-work, etc.		\$716	diamberries, qts.	2,401	391
Rugs (sale),	4	18	Hay, Straw, and Fodder.		\$31,195
Shoes (including "work on"), pairs	8 900	698	Hay, clover tons	201/2	420
on"), pairs	6,200	090	English tons	1,151	22,434
Dairy Products.		\$17,389	meadow tons millet tons	171 464	1,664
Butter (sale), lbs.	2.098	619	not classified, tons	18	301
(use), lbs.	4,110	1,309	Straw, tons	271/2	513
Cream, gals.	40	23	Fodder, barley tons	12	169
Milk, gals.	111,606	15,438	eorn tons	47914 30	2,345 252
Food Products.		\$827	oat tons	9334	1,293
Canned fruit (use), lbs.	545	131	rye tons	28	308
Catsup (use), qts.	4	2	Beets (for stock), bu. Turnips (for stock), bu.	1,333 2,003	320 527
ice, tons	592	355	Turnips (for stock), bu.	2,000	01
Vinegar (sale), gals. (use), gals.	450 1,837	$\frac{67}{272}$	Meats and Game.		\$1,157
(use), gais.	1,50,	-1	Pork, lbs.	16,285	993
Greenhouse Products.		\$17,260	Veal, lbs.	1,900	162
Flowers, leaves, and vines, cut .	-	9,000	Game, wild lbs.	5	2
Plants, flowering and other .		8,260	Vegetubles.		\$8,752
			11	1,195	146
Hothouse and Hotbed Products.		\$291	Beans, bu.	1291/2	271
Cabbage plants,	35,125	76	string and shell . bu.	166	157
Celery plants,	300	15	Beets, table bu.	165	71
Tomato plants,	25,000	200	Cabbage, heads Carrots, bn.	4,269 1,144	346 470
Liquors and Beverages.		\$179	Cauliflower, heads	112	16
Cider (sale), gals.	1,142	127	Celery, b'nch's	1,500	90
(use), gals.	414	52	Corn, green bu.	1,164 42	519 72
15 P. 1 (		****	Cueumbers, bu.	13,100	43
Nursery Products.		\$440	Onions, bu.	78	78
Shrubs,	1,000	100	Parsley, bu.	7	100
Trees, fruit	400 450	$\frac{90}{225}$	Parsnips, bu. Pease, bu.	131 15	106 16
Vines,	100	25	green bu.	280	362
			Potatoes, bu.	6,324	3,720
Poultry Products.	$ \cdot $	\$3,883	Pumpkins, lbs. Rhubarb, lbs.	16,300 2,887	124 65
Eggs, doz.	12,532	3,445	Squashes, lbs.	19,935	512
Eggs, doz. fancy doz. Feathers, lbs.	50 10	$\begin{array}{c} 75 \\ 2 \end{array}$	Tomatoes, bu.	757	319
Manure, hen and bird bu.	520	166	Turnips, table bu.	1,016	204
Poultry, dressed: chickens, lbs.	1,198	195	Not classified,	-	1,039
Ward Dungarate		<b>₫1.5</b> 50	Duomontes		
Wood Products.	• • • •	\$1,578	Property.		
Ashes (use), bu. Fence rails (use),	96 930	19 158	Land. acres	$5,267\frac{1}{2}$	\$702,276
Fence rails (use),	79	410	_Cultivated:		
(use), cords	167	918	Hay (used for), acres Principal crops (used for), acres	1,00834 2134	$\frac{206,517}{4,289}$
Posts, fence (use),	400	73	Market gardens, acres	22.1 21.4	5,805
Cereals.		\$1,828	Orchards, acres	59	15,187
		22	Other cultivated, acres	482	63,177
Barley, bu. Corn, Indian bu.	30 2,803	1,643	Uncultivated:		
pop bu.	24	87	Permanent pasture, acres	73014	62,242
Oats, bu.	28	16	Other unimproved, acres	1,450	191,502
Rye, bu. Wheat, bu.	129	104	Mines, quarries, pits, etc., acres	14	3,160
Wheat, bu.	۱ ۲	0	Woodland:		
F1 1/ 70 / 7 17 /		\$4,154	Over 30 years' growth, . aeres	$4451_4$	63,785
Fruits, Berries, and Nuts.	1,526	768	Of 30 years or less, acres	1,0234	86,612
		1	Buildings.		\$617,230
Apples, bu. Barberries, bu.	1		asiecotteniga.		01, 9200
Apples, bu. Barberries, bu. Blackberries, qts.	110	13		101	160 600
Apples, bu. Barberries, bu. Blackberries, qts. Blueberries, qts.	1 110 10	13 1	Dwelling-bouses,	181 111	460,600 62,530
Apples, bu. Barberries, bu. Blackberries, qts. Blueberries, qts. Butternuts, bu. Cherries, bu.	1 110 10 6 3	13 1 9 9	Dwelling-bouses,	111 19	62,530 4,540
Apples,       bu.         Barberries,       bu.         Blackberries,       qts.         Blueberries,       qts.         Butternuts,       bu.         Cherries,       bu.         Crab-apples,       bu.	$1 \\ 110 \\ 10 \\ 6 \\ 3 \\ 26 \%$	13 1 9 9 23	Dwelling-bonses, Barns, Carriage-houses, Granaries,	111 19 3	<b>62,530</b> <b>4,540</b> 350
Apples,         bu.           Barberries,         bu.           Blackberries,         qts.           Blueberries,         qts.           Butternuts,         bu.           Cherries,         bu.           Crab-apples,         bu.           Cranberries,         bbls.	1 110 10 6 3 26½	13 1 9 9 23 236	Dwelling-bonses, Barns, Carriage-houses, Granaries, Greenhouses,	111 19 3 28	62,530 4,540 350 29,200
Apples,         bu.           Barberries,         bu.           Blackberries,         qts.           Blueberries,         qts.           Butternuts,         bu.           Cherries,         bu.           Crab-apples,         bn.           Cranberries,         bbls.           Currants,         qts.	$1 \\ 110 \\ 10 \\ 6 \\ 3 \\ 26 \%$	13 1 9 9 23	Dwelling-bouses, Barns, Carriage-houses, Granaries, Greenhouses, Hen-houses, Outbuildings,	111 19 3	62,530 4,540 350 29,200 2,805 1,840
Apples, bu. Barberries, bu. Barberries, qts. Bluckberries, qts. Bluternuts, bu. Cherries, bu. Crab-apples, bu. Cranberries, bbls. Currants, qts. Gooseberries, qts. Grapes, bu. Grapes, des.	1 110 10 6 3 26½ 39 752 32 1,820	13 1 9 23 236 82 3 1,990	Dwelling-bouses, Barus, Carriage-bouses, Granaries, Greenhouses, Hen-houses, Outbuildings, Sheds,	111 19 3 28 25 12 30	62,530 4,540 350 29,200 2,805 1,840 5,390
Apples, bu. Barberries, bu. Barberries, qts. Blucherries, qts. Butternuts, bu. Cherries, bu. Crab-apples, bu. Cranberries, dts. Gooseberries, qts. Grapes, bu. Grapes, lbls. Grapes, lbls. Grapes, lbls. Grapes, lbls. Grapes, lbls.	1 110 10 6 3 2614 39 752 32 1,820 1,134	13 1 9 9 23 236 82 3 1,990 86	Dwelling-bouses, Barns, Carriage-houses, Granaries, Greenhouses, Hen-houses, Outbuildings, Sheds, Shops,	111 19 3 28 25 12 30 20	62,530 4,540 350 29,200 2,805 1,840 5,390 8,350
Apples, bu. Barberries, bu. Barberries, qts. Bluckberries, qts. Bluternuts, bu. Cherries, bu. Crab-apples, bu. Cranberries, bbls. Currants, qts. Gooseberries, qts. Grapes, bu. Grapes, des.	1 110 10 6 3 26½ 39 752 32 1,820	13 1 9 23 236 82 3 1,990	Dwelling-bouses, Barus, Carriage-bouses, Granaries, Greenhouses, Hen-houses, Outbuildings, Sheds,	111 19 3 28 25 12 30	62,530 4,540 350 29,200 2,805 1,840 5,390

COUNTY OF NORFOLK. TOWN OF WELLESLEY - Concluded.

PRODUCTS AND PROPERTY.	Quantity	Value	PRODUCTS AND PROPERTY. Quantity	Value
Machines, Implements, etc.		\$16,437	Fruit Trees and Vines — Con.	
Carts, wagons, harnesses, etc.,	_	11,547	Crab-apple, 106	\$128
Cultivators,	58	350	Peach,	107
Feed cutters,	24	95	Pear,	2,115
Harrows,	69	462	Plum,	48
Hay cutters,	35	167	Quince,	531
Hay tedders,	10	260	Shellbark, 6	7
Horse hoes,	1 7	54	Walnut, 3	3
Horse powers,	3	270	Grape vines, 1,088	1,288
Horse rakes,	20	393	1,000	1,200
Implements,	_	530		
Manure spreaders,	4	300		
Mowing machines,	23	869	Aggregates.	
Plows,	128	822		
Seed sowers,	6	56	Products.	\$98,093
Other machines,	-	262	A minus I some Justin	• /
	į .		Animal products,	8,414
Domestic Animats, $\epsilon tc.$		\$32,740	Clothing, needle-work, etc.,	716
Bulls,	9	407	Dairy products,	17,389
Bulls,	94	569	Crossplant of the control of the con	827
Dans	52	546	Greenhouse products,	17,260
Dogs,	113	63	Hothouse and hotbed products,	291
Geese,	113	23	Liquors and beverages,	179
Guinea fowls,	19	19	Pontrus products,	440
Heifers.	53	1.156	Poultry products,	3,883
Hens and chickens,	3,547	2,041	Cereals,	1,578
Hogs,	144	1,893	Fruits howing and puts	1,828 4,154
Horses,	100	10.585	Fruits, berries, and nuts, Hay, straw, and fodder,	
Milch cows,	259	12,503	Meats and game,	31,195 1,157
Pigeons,	88	12,000		8,752
Pigs,	133	518	Vegetables,	8,792
Other animals.	100	2,395	Property.	1,381,473
other aumais,		2,000		
Fruit Trees and Vines.		\$12,790	Land,	702,276
	1		Buildings,	617,230
Apple,	3,708	8,414	Machines, implements, etc.,	16,437
Butternut,	8	8	Domestic animals, etc.,	32,740
Cherry,	108	141	Fruit trees and vines,	12,790

### COUNTY OF NORFOLK. TOWN OF WEYMOUTH.

Products.			Poultry Products.		\$12,782
Animal Products.		\$9,527	Eggs, doz. Manure, hen and bird . bu.	45,448	11,427
Calf skins,	6	4	Manure, hen and bird . bu.	1,850	624
Manure, cords	1,579	9,523	Poultry, dressed : chickens, lbs.	3,480	731
D. Jane December		\$43,163	Wood Products.		\$7,450
Dairy Products.			Ashes (use), bu.	4	1
Butter (sale), lbs.	1,703	504	Fence rails (sale),	1,900	118
(use), lbs. Cheese (sale), lbs.	5,220 100	1,556	(use),	1.130	$\frac{1}{5,039}$
(use), lbs.	100	9	(use), cords	433	1,927
Milk, gals.	186,402	41,085	Logs, box-board (sale), . eords	30	180
	,		Lumber (sale), M ft.	212	10
Food Products.		\$281	Posts, fence (sale),	605	143
	1		Shingles (sale), M	81 20	26 5
Canned fruit (use), lbs. Dried fruit (use), lbs.	50 25	25 3	omingles (sate), M	20	3
Pickles (sale), bbls.	23	107	Other Products.	11	\$30
Vinegar (sale), gals.	730	146	Manure, sea cords	7	30
			Cereals.		\$1,679
Greenhouse Products.	1	\$1,250			- ,
Flowers, leaves, and vines, cut.	_	650	Barley, bu.	1,321	15 718
Plants, flowering and other .	_	600	pop bu.	1,521	304
riante, no acting that other	i		Oats, bu.	50	25
	i		Rye, bu.	820	617
Hothouse and Hothed Products.		\$51	T 11 22 1 22 1		
Cabbage plants,	200	2	Fruits, Berries, and Nuts.		\$4,515
Celery plants,	900	25	Apples, bu.	3,499	2,457
Tomato plants,	10,300	24	Blackberries, qts.	380	50
	1		Blueberries, qts. Butternuts, bu.	50	5 1
Liquors and Beverages.		\$215	Cherries, bu.	12	$21^{-1}$
Cider (sale), gals.	1,153	162	Citron, lbs.	50	ĩ
(use), gals.	430	53	Cranberries, bbls.	23%	151
•			Currants, qts.	366	37
Nursery Products.		\$5	Gooseberries, qts.	20 72	2 93
Vines,	50	5	Grapes, bu. /	17,884	689
тино,	1 30	"	108. )	11,004	003

COUNTY OF NORFOLK. TOWN OF WEYMOUTH — Concluded.

Products and Property.	Quantity	Value	PRODUCTS AND PROPERTY.	Quantity	Value
Fruits, Berries, and Nuts - Con.			Enildings - Con.		
Melons,	1,210	\$90	Greenhouses,	7	\$1,500
Peaches bu.	1,2,1	1	Hen-houses,	19	2,175
Pears, bu.	653	461	Outbuildings,	101	3,850
Pears, bu. Plums, bu. Raspberries, qts. Strawberries, qts.	6	17	Sheds,	35	2,020
Raspberries, qts.	271	42	Shops,	36	7,695
Strawberries, qts.	2,180	396	Stables,	5	4,350
Thimbleberries, qts.	20	1	Storehouses,	4	440
Hay, Straw, and Fodder.		\$28,267	Other buildings,	-	6,260
•	5	80	Machines, Implements, etc.		817,571
Hay, clover tons English tons	1,069	20,588	Carts, wagons, harnesses, etc.,	1	
meadow tons	1371,	1,955	Cultivators,	69	11,649 458
millet tons	35	628	Feed cutters,	19	151
salt ton-	228	2,388	Harrows,	84	517
not elassified, tons	3713	722	Hay cutter∢,	23	105
Straw tous	312	40	Hay tedders,	13	393
Fodder, barley tons	13	90	florse hoes,	5	27
corn tons	172 15	982 230	Horse rakes, Implements,	23	349
rve tons	12	150	Mowing machines,	53	1.216
Beets (for stock) bu.	669	212	Plows,	153	1,373 999
Turnips (for stock), bu.	564	196	Seed sowers.	12	112
-		1	Other machines,		242
Meats and Game.		\$3,120			
Beef, lbs.	12,310	777	Domestic Animals, etc.		\$54,920
Pork, lbs.	31,605	2,024	Bees (swarms of),	16	87
Veal, lbs.	3,132	319	Bulls,	9	248
***		402.00	Calves,	51	883
$oldsymbol{V}$ egetubles.		\$26,217	Colts,	3	225
Asparagus, b'neh'		62	Dogs,	69	688
Beans, bu.	779	626	Guesa	113 41	60 216
string and shell . bu.	126	121	Geese,	57	1.094
Beets, table bu.	209	161	Hens and chickens,	9,929	5,547
Cabbage, heads Carrots, bu.	33,005 543	1,913 206	Hogs,	326	3,954
Carrots, bu. Caulitlower, heads	18,000	1,513	Horses,	210	24,737
Celery, b'nch's		277	Mitch cows,	866	15,875
Corn, green bu.	1,630	937	l'igeons,	596	202
Cucumbers, bu.	800	398	Pigs,	200	890
<b>\$</b>	78,400	615	Other animals,	- 1	384
Dandelions, bu.	75 1,725	60	Fruit Trees and Vines.	1	\$15,901
Lettuce, heads	1,,25	76			
Onions, bu. Parsnips, bu.	791½ 24	629 17	Apple,	3,124	7,555
Parsnips, bu. Pease, bu.	7	12	Cherry,	122	15 301
green bu.	381	660	Chestnut,	57	62
Peppers, bu.	203	52	Crab-apple,	29	69
Potatoes, bu.	7,619	5,177	Hickory,	6	17
'umpkins, lbs.	100,900	656	Peach	903	1,325
tadishes, b'nch's	10	1	Pear,	2,122	3,909
Rhubarb, lbs.	72,190	475 2,801	Plum,	\$3	97
Squashes, Ibs. Fomatoes, bu.	292,250 2,338	1,977	Quince,	179	196
Furnips, table bu.	845	345	Walnut,	24 3	26 11
Not elassified,	-	6,120	Grape vines,	2,093	2,318
	ĺ	.,	anapa maan,	2,000	2,013
Property.					
Land. acres	6,67012	\$363,431	Aggregates.		
Cultivated:		100.070	Products.		\$138,552
Hay (used for) acres	1,116,12	136,978			
Principal crops [used for, acres	38 74	3,625	Animal products,		9,527
Market gardens, acres Orchards, acres	26	10,050 3,600	Dairy products,		43,163 281
Orchards, acres Other cultivated, acres	440%	57,844	Food products, Greenhouse products,		1,250
year canaratean,	110/8	01,511	Hothouse and hothed products	: : !	51
Uncultivated:			Liquors and beverages,	- : : : !	215
Permanent pasture acres	2,0121	82,738	Nursery products,		ā
Other unimproved, acres	222	11,663	L'oultry products,		12,782
Inimprovable, acres	17	150	Wood products,		7,450
Woodland:			Other products,		30 1 650
Over 50 years' growth, agres	602	13,589	Fruits, berries, and nuts,		$\frac{1,679}{4,515}$
Of 30 years or less, acres	1,45934	28,747	Hay, straw, and fodder,	: : !	28,267
From seeds or transplanted			Meats and game,		8,120
seedlings, aeres	25	625	Vegetables,		26,217
Not classified, acres	6071.	13,792		1	
Buildings.		\$404,960	Property.	13	\$536,783
		1	Land		363,431
•			Buildings		404,960
Owelling-houses,	189	294,175			
Owelling-houses,	151	77,600	Machines, implements, etc.,		17.571
Owelling-houses,					

COUNTY OF NORFOLK. TOWN OF WRENTHAM.

PRODUCTS AND PROPERTY.	Quantity	Value	PRODUCTS AND PROPERTY.	Quantity	Value
Products.			Wood Products - Con.	1	
Animal Products.		\$15,934	Lumber (sale), M ft.		\$1,618
Beeswax (use), lbs.	4	1	(use), M ft.	27 1 <sub>2</sub> 2,655	427
Calf skins,	15	12	Posts, feuce (sale),	2,655	256 44
Hides,	525	16 115	(use),	3,590	921
Manure, cords	2,1274	15,729	Shingles (sale), M	6	21
Pelts,	128	61	Wooden Goods.		\$58
Clothing, Needle-work, etc.		\$620	Axe handles (sale),	6	1
Clothing (including "work		,	(use),	10	6
on ")	-	80	Baskets (sale),	125	45 3
Hats (including "work on"),	10,145 12	504	(use), pairs Ox-bows (use), pairs Ox-yokes (use),	1	1
Mats (sale),	17	5 7	Ox-yokes (use),	1	2
Rugs (sale),	9	14	Other Products.		\$42
Stockings (sale), pairs	13	10	Hops, lbs.	3	1
Pairy Products.		\$47,552	Liminent (sale), bot's,	6	3
Butter (sale), lbs.	13 977	4,144	Liniment (sale), bot's. Soft soap (use), bbls. Straw braid, yds.	1	3
(use)	16,290	4,507	Straw braid, yds.	605	35
Cream, gals.	56 233,983	110	Cereals.		\$6,384
Milk, gals.	200,980	38,791	Barley, , bu.	108	83
Food Products.		\$2,043	Buckwheat, bu.	23	24
Canned fruit (use), lbs.	5,499	706	Buckwheat, bu. Corn, Indian bu. pop bu.	8,233	5,142
Catsup (sale), qts.	130	17	Pop bu.	5341 <sub>2</sub> 170	683 82
Catsup (sale), qts. (use), qts. Dried fruit (sale), lbs. (use), lbs.	175 33	35 4	Oats, bu. Rye, bu.	46812	370
(use), lbs.	201	26	Fruits, Berries, and Nuts.		ô€ 010
Horse radish, grated (use), bot's	12	1			\$6,212
lee, tons Pickles (use), bbls.	10 81 <sub>2</sub>	16 40	Apples, bu. Barberries, bu.	6,003 914	2,260 10
Viuegar (sale), gals.	2,810	617	Blackberries,   qts.     Blueberries,   qts.     Butternuts,   bu.     Cherries,   bu.     Chestnuts,   bu.     Citron,   lbs.     Crab-apples,   bu.	608	69
(use), gals.	2,858	581	Blueberries, qts.	1,844	165
		4.20#	Butternuts, bu. Cherrics, bu.	37 50	30 78
Greenhouse Products.		\$205	Chestnuts, bu.	69	7
Plants, flowering and other .	-	205	Citron, lbs.	2,375 14	21 13
77 11 1 17 17 7 7 7 1		4.00*	Crab-apples, bu. Cranberries, bbls. Currants qts.	327	1,451
Hothouse and Hothed Products.		\$225	Currants, qts.	706	95
Cabbage plants,	8,900 3,500	29 60	Gooseberries, qts.	124 338	11 416
Celery plants,	7,076	136	Grapes, bu. /	1.610	91
(111111)			Huckleberries, qts.	2,263	217
Liquors and Beverages.		\$2,527	Mangoes, bu.	23 965	11 94
Cider (sale), gals.	5,398	633	Pears, bu.	32914	
(use), gals. Cider, boiled (use), gals.	11,199	1,240	Plums, bu.	15	40
Wine (sale) gals.	311 200	115 300	Malores,   Du.     Melons,   Du.     Pears,   Du.     Plumes,   Du.     Quinces,   Du.     Raspberries,   qts.     Strawberries,   qts.     Strawberries,   qts.     Chinyble bender	60 441	82 86
Wine (sale), gals. (use), gals.	180	239	Shellbarks, bu.	1,	1
			Strawberries, qts. Thimbleberries, qts.	3,647 149	495 21
Nurscry Products.		\$290	Thimbleberries, qts.	140	- 41
Shrubs,	200 200	125	Hay, Straw, and Fodder.		\$50,753
Trees, fruit	15	150 15	Hay, clover tons	18	316
			English tons meadow tons	1,556 50314	30,748 $5,151$
Poultry Products.		\$18,029	millet tons	51	1,443
Eggs, doz.	56,989	13,503	not classified tons	130	1,982
fancy	127 99	283 15	Straw, tons Fodder, barley tons	30 18%	463 271
Feathers, lbs. Manure, hen and bird bu. Poultry, dressed : chickens, lbs.	3,270	1,232	corn tons	52534	6,978
	16,133	2,866	dry tons	5	9.005
Poultry, dressed : geese, . lbs. Poultry, dressed : other than	8	2	out tous rye tous lous for stock) bu. Turnips (for stock) , bu.	$\frac{156^{4}}{48}$	2,285 716
chickens, goese, and tur-			Beets (for stock), bu.	328	95
keys, lbs.	860	128	Turnips (for stock), bu.	934	261
Wood Products.		\$14,386	Meats and Game.		\$6,723
	61	12	Beef, lbs.	14,833	1,040
Ashes (sale), bu.	1,982	409	Pork, lbs.	45,943	3,521
Basket willow, lbs.	25	2	Tripe, lbs.	21,289	$\frac{6}{2,132}$
Dean poies (saie),	500 100	10 2	Veal, lbs. Game, wild lbs.	176	2,132
(use), Fence rails (sale),	100 400	40			
(use),	640	63	Vegetables.		\$21,804
Firewood (sale), cords (use), cords	2,268½ 1,365	6,620 3,931	Asparagus, b'nel Beans, bu.	's 905 34834	106 727
tr	5,000	10	string and shell . bu.	4331/2	433
Hoop poles (sale),					

COUNTY OF NORFOLK. TOWN OF WRENTHAM — Concluded.

PRODUCTS AND PROPERTY.	Quantity	Value	PRODUCTS AND PROPERTY.	Quantity	Value
Vegetables - Con.			Machines, Implements, etc Con.		
Beet greens, bu.	4	\$2	Horse rakes,	68	\$96
Beets, table bu.	303	193	Implements,	_	2,14
'abbage, heads	18,832	9.7	Manure spreaders,	3	15
larrots his	18,832 3874	174	Mowing machines,	73	2.15
Caulillower, heads	46	6	Plows,	\$30	1,78
'elery, b'nch'		46	Seed sowers,	14	21
Corn, green bu.	1,675	1,182	Other machines,	-	73
Cucumbers, bu.	109 4,185	88 88	Domestic Animals, etc.		\$68,51
Dandelions, bu.	36	26			
Lettuce, heads	421	20	Bees (swarms of),	81	35
Onions, bu.	742	607	Bulls,	110	50 70
Parsnips, bu.	30 1/2	26	Calves,	111	1,10
Pease, bu.	10	13	Dogs,	93	1,22
green bu.	49512	537	Ducks,	80	4
Potatoes, bu.	15,391	9,904	Geese,	30	
Pumpkins, lbs. Radishes, b'nch'	131,351 100	929 2	Guinea fowls,	60	3
Rhubarb, Ibs.	2,365	70	Iteifers,	111	2.16
Spinach, bu.	10	iŏ	Hens and chickens,	15,112	8,60
Squashes, lbs.	64,845	699	Hogs,	179 522	2,49 28,14
Fornatoes, bu.	297	183	Horses,	563	19,9
Purnips, table bu.	931	478	Oxen,	20	1,9
Not classified,	-	4,308	l'igeons,	279	1 7
		1	l'igs,	169	7.1
Property.	}		Steers,	7	24
Property.		1	Other auimals,	-	1
Land. acres	18.3447	\$434,575	T 1 T 1 I''		A90.91
Cultivated:			Fruit Trees and Vines.	·	\$30,21
Hay (used for), acres	2,71213	119,781	Apple,	10,076	22,38
Principal crops (used for , acres	8194	47,696	Apricot,	73	14
Market gardens, acres	212	50	Butternut,	274	49
Orchards, acres	3313		Chestnut,	24	7
Other cuitivated, acres	698,5 <sub>8</sub>	32,829	Crab-apple,	56	8
Uncultivated:			Mulberry,	3	
Permanent pasture, acres	4,36534	61,526	Peach,	234	22
Other unimproved acres	1,363%	18,393	Pear,	1,951	4,39
Other unimproved, acres Unimprovable, acres	1571	900	Plum, • • · · · · ·	219	20
Mines, quarries, pits, etc., acres	2114	642	Quince,	357	2:
		1	Walnut,	1,369	1,83
Woodland:		17 000	Grape vines,	1,505	1,00
Over 30 years' growth, aeres	1,8871, 6,283	47,322			
Of 30 years or less, acres	0,230	104,434	Aggregates.		
Buildings.		\$565,440	magicates.		
Dwelling-houses,	340	381,810	Products.		\$193,78
Barns,	315	148,300	Animal products,		15,98
Carriage houses,	63	9,325	Clothing, needle-work, etc.,		6:
Cider mills,	4	825	Dairy products,		47,5
Granaries,	33	1,950	Food products,		2,0
Greenhouses,	3	400	Greenhouse products,		20
Grist and saw mills,	4	1,075	Hothouse and hotbed products		2:
Hen-houses,	31	2,778	Liquors and beverages,		2,5
Ice-houses,	7	763	Nursery products,		10.00
Outbuildings,	52 54	3,370	Poultry products,		18,00 14,30
Sheds,	43	2,763 5,373	Wood products,		14,0
Stables,	5	2,800	Other products,		4
Storehouses,	3	780	Cereals,		6.3
Other buildings,	-	125	Fruits, berries, and nuts,		6,21
	1		Hay, straw, and fodder,		50.7
Machines, Implements, etc.		\$42,913	Meats and game,		6,7:
Carts, wagons, harnesses, etc.,	-	31,939	Vegetables,		21,80
Cultivators,	169	868	n ,		31110
Feed cutters,	52	293	Property.		31,141,63
Harrows,	164	1,067	Land,		434,53
	68	272	Buildings,		565,4
Hay cutters,					42,91
Hay tedders,	6	169	Machines, implements, etc.,		7=,1
	6 14 3	169 67 150	Domestic annuals, etc., Fruit trees and vines,		68,51 30,21

### COUNTY OF PLYMOUTH. TOWN OF ABINGTON.

Products.			Anin	nal I	rod	ucts-	- Con.		
Animal Products.  Beeswax (sale), lbs. Calf skius,	5 65	\$3,329 2 40	Hides, . Honey, Manure,	:	:	:	lls.	100 613	\$11 19 3,26 <b>6</b>

COUNTY OF PLYMOUTH. TOWN OF ABINGTON — Continued.

PRODUCTS AND PROPERTY.	Quantity	Value	PRODUCTS AND PROPERTY.	Quantity	Value
Clothing, Needle-work, etc.		\$423	Hay, Straw, and Fodder.		\$10,276
Clothing (including "work on"),	_	423	Hay, clover tons English tons	5 4431 <sub>2</sub>	98 7,773
Dairy Products.		\$15,740	meadow tons	81	862 137
Butter (sale), lbs.	1.949	729	not classified tons	7	120
(use), lbs.	3,454	998	Straw, tons Fodder, barley tons	3 9	60 150
Cream, gals. Milk, gals.	58,447	14,011	corn tons	99	531
	03,111		dry tons	24 15	207 195
Food Products.		\$567	rye tons	2	40
Canned fruit (sale), lbs. Catsup (use), qts.	130	16	Beets (for stock), bu. Turnips (for stock), bu.	90 216	48 55
Pickles (sale), bbls. (use), bbls.	75 4	492 34	Meats and Game.		\$1,090
Vinegar (sale), gals.	110	24	Beef, Ibs.	600	\$1,000 36
		. 1	Pork, lbs.	14,382	909
Greenhouse Products.		<b>\$</b> 30	Veal, lbs.	554	55
Plants, flowering and other .	-	30	Vegetables.		\$4,933
Hothouse and Hothed Products.		\$66	Asparagus, b'nch's		100
Cabbage plants,	3,200	12	Beans, bu. string and shell . bu.	1712	47
Tomato plants,	3,150	54	Beet greens, bu.	1	43
Liguona and Parana		\$370	Beets, table bu. Cabbage, heads	8,148	435
Liquors and Beverages.  Cider (sale), gals.	524	\$3.0 79	Carbuge, heads Carrots, bu, Celery, b'nch's	353 65	163 11
(nse), gals.	763	111	Com, green bu.	100	206
Wine (sale), gals. (use), gals.	$\begin{array}{c c} 176 \\ 2 \end{array}$	176 4	Cucumbers, bu.	5 500	15
(use), gais.	1	4	Lettuce, heads	3,298	110
Poultry Products.		\$2,711	Onions, bu. Parsnips, bu.	25 40	25 35
Eggs, doz.	8,911	2,113		110	161
Manure, hen and bird . bu. Poultry, dressed: chickens, lbs.	700 1,865	204 354	Potatoes, bu. Pumpkins, lbs.	2,151 16,300	1,440
Poultry, dressed : other than	1,000	004	Rhubarb, lbs.	1,050	32
chickens, geese, and turkeys,	216	40	Petates, green bu. Potatoes, hu. Pumpkins, lbs. Rhubarb, lbs. Squashes, lbs. Tomatoes, hu.	18,187 128	288 70
Acyc, 1100	-10	40	Turnips, table bn. Not classified,	942	499
Wood Products.		\$3,957	Not classified,	-	1,113
Ashes (sale), bu.	10	2	Property.		
(use), bu. Fence rails (sale),	56 200	12 10	Land. acres	3,687	\$150,741
(inse),	100	10	Hay (used for), acres	56834	
(use), cords (use), cords (use), cords	625 368	2,177 $1,127$	Principal crops (used for), acres	1173 <sub>4</sub> 81 <sub>2</sub>	12,493 1,565
Lumber (sale), M ft. Posts, fence (sale),	211/2	540	Orchards, acres Other cultivated, acres	21	1,057
rosts, ience (saie), . , .	512	79	Uncultivated:		
Wooden Goods.		\$487	Permanent pasture aeres	568	26,099
Buckets, ship (sale),	450	337	Other unimproved, acres Unimprovable, acres	71 56	1,182
Pails, stable (sale),	150	150	Mines, quarries, pits, etc., acres	11	813
Other Products.		\$42	Woodland:		
Evergreen goods,	-	36	Over 30 years' growth, . acres	797 <sup>1</sup> / <sub>4</sub> 1,467 <sup>3</sup> / <sub>4</sub>	23,610 26,828
Seeds, garden, field, and flower lbs.	2	2	Of 30 years or less, acres		
flower lbs. Soft soap (use), bbls.	1	1	Buildings.	1	\$103,622
Cereals.		\$383	Dwelling-houses,	64 38	71,983 11,360
Corn, Indian bn.	550	338	Carriage-houses,	6	1,425
Rye, bu.	50	45	Granaries,	3 12	100 652
Fruits, Berries, and Nuts.		\$1,642	Sheds,	12	825
Apples, bu.	2,053	784	Shops,	8 30	1,725 14,810
Blackberries, qts. Cranberries, bbls.	25 9	6   46	Other buildings,	-	740
Currants, qts.	150	16	Machines, Implements, etc.		\$8,200
Gooseberries, qts. Grapes, bu. (	12 86	1 127	Carts, wagons, harnesses, etc.,	-	5,469
lbs. {	201	17	Cultivators,	29	150 18
Huckleberries, qts. Peaches, bu.	25 4	2 4	Feed cutters,	30	168
Pears, bu.	341/2	30	Hay entters,	12 6	71 273
Plums, bu. Shellbarks, bu.	3 11 <sub>2</sub>	9 4	Horse hoes,	6	17
Strawberries, qts.	3,503	594	Horse rakes,	9	186 703
Thimbleberries, qts.	20	-2	Implements,	_	100

COUNTY OF PLYMOUTH. TOWN OF ARRESTON - Concluded.

PRODUCTS AND PROPERTY.	Quantity	Value	PRODUCTS AND PR	OPERIY.	Quantity	Valu
Machines, Implements, etc.—Con			Aggre	gates.		
Mowing machines,	14	\$570	Para	ucts.		~16,04
Plows,	66 3	377 16				3,32
Other machines,	-	155	Animal products, . Clothing, needle-work	, etc.,	: :	42
The security Andrewsky who		\$19,822	Dairy products,			15,74 56
Domestic Animals, etc.	4	160	Food products, Greenhouse products,			:
Bulls,	13	129	Hothouse and hothed p	product		57 57
Dogs,	18 13	281 11	Liquors and beverages Poultry products, .			2,71
Ducks,	36	778	Wood products,			3,97 43
lens and chickens,	3,763 80	2,196 1,349	Wood products, Wood products, Wooden goods, Other products, Cereals, Fruits, berries, and nu Hay, straw, and fodde			
Horses,	80	8,310	Cereals,			1,64
Milch cows,	139 134	5,770 29	Hay, straw, and fodde	r		19,27
Pigeons, Pigs,	152	594	parents and game, .			1,00
Other animals,	-	215	Vegetables,			4,90
Fruit Trees and Vines.		\$6,733	Prop	erty.		\$289,11
Apple,	1,075	3,876	Land,			150,74
Peach,	120 96	32 268	Buildings			193,62
Pear,	1	1	Machines, implements Domestic animals, etc	.,		$\frac{8,20}{19,82}$
Grape vines,	1,320	2,556	Fruit trees and vines,			6,73
Corvey	Dr. ve		Town on Purpose			
	OF TLYN	iocii.	Town of Bridge			
Products.		1 500 0 <b>50</b>	Poultry Prod		07.157	\$7,25
Animal Products.		\$20,973	Eggs,	. doz.	25,175 $1,297$	6,01 54
Beeswax sale), lbs.	12 16	4 12	Fountry, dressed ; emer	ens, ros.	3.613	64
Hides,	1	2	Poultry, dressed : gees Poultry, dressed : turke	· Ibs.	20 63	1
Calf skins,	$\frac{360}{5,120}$	$\frac{65}{20,872}$	•	•		210 51
Wool: other than merino		•	Wood Produ			\$10,74
or Saxony, lbs.	92	18	Ashes (use), Charcoal (sale),	. bu.	1,989	22 15
Clothing, Needle-work, etc.		\$222	12. A		800	ā
Clothing (including "work		İ	Firewood (sale)	. cords	$\frac{250}{1,554}$	1 5.61
on'',,	- 5	197 25	(use),.	· cords	851	2,54
	Ů		Lumber (sale),	. M it.	$\begin{array}{c c} 688\frac{1}{2} \\ 20\frac{1}{2} \end{array}$	4,75 33
Dairy Products.		\$32,141	Finewood (sale), (use), Lumber (sale), (use), Posts, fence (sale), (use), Shingles (sale),		100	2
Butter (sale),	11,329 1 9,558	2,560	(use), .	. м.	136 2	2
Cheese (sale), lbs.	500	36			-	
(use), lbs.	300 151	36 160	Other Produ			\$97
Cream, gals. Milk, gals.	119,556	25,410	Hops,	. lbs. . bot's	20 4,000	96
Food Products.		\$971	Limment (sale) (use,	. bot's	10	50
Canned fruit (sale , lbs.	20	2	Seeds, grass	. bu.	2	
(use,, lbs.	3,752	493	Cereals.			\$4,13
Dried fruit (sale), lbs.	50 565	3 38	Buckwheat,	. bu.	25	2
loo tond	136	245	Corn, Indian pop		4,732 481;	3,27 S
Vinegar (sale),	826	6 142	Oats,	. bu.	374	17
(use), gals.	225	39	Oats,	. bu.	779	56 1
Greenhouse Products.		\$126			0	_
		126	Fruits, Berries, a.			\$4,420
Plants, flowering and other .	_		Apples, Barberries	. bu.	9,303	2,55
Hothouse and Hotbed Products.		\$S5	Blackberries	. na. . qts.	352	4
Cabbage plants,	11,000	24	Blueberries,	qts.	614	5
Fomato plants,	2,900	61	Cherties,	. bu. . lbs.	10 36	1
Liquors and Beverages.		\$1,005	Crab-apples,	. Ես.	10	2
Cider (sale), gals.	2,862	295	Cramberries,	. bbls qts.	147 528	71 5
(use), gals. Cider, boiled (use), gals.	5,243 20	<b>5</b> 59	Gooseberries,	. q1×.	108	1
Wine (sale), gals.	100	125	Grapes,	. bu. / lbs. )	114	219
(use), gals.	20	20	Huckleberries,	qts.	887	6
Nursery Products.		\$50	Melons,	. bu.	6.00	5
rees, fruit	400	25	Pears,	. hu.	369	3

# AGRICULTURAL PRODUCTS AND PROPERTY — Continued. COUNTY OF PLYMOUTH. TOWN OF BRIDGEWATER — Concluded.

PRODUCTS AND PROPERTY.	Quantity	Value	Products and Property.	Quantity	Value
Fruits, Berries, and Nuts Con.			Buildings - Con.		
Quinces, bu.	$12^{1}_{4}$	\$37	Carriage-houses,	61	\$5,211
Raspberries, qts.	322	47	Granaries,	53	2,605
Shellbarks, bu.	141/2	29	Hen-houses,	57	1,991
Strawberries, qts. Thimbleberries, qts.	1,574 52	28)	lce-houses,	10	725 271
Tummore services, que.	0.2		Sheds,	94	5,010
Hay, Straw, and Fodder.		\$33,572	Shops,	31	2,450
Hay, clover tons	6	105	Stables,	5	1,900
English tons	1,242	23,315	Other buildings,	-	395
meadow tons	296 <sup>1</sup> <sub>4</sub> 10 <sup>1</sup> <sub>5</sub>	3,010 149	Muchines, Implements, etc.		\$17,206
not classified, tons	5434	676	Carts, wagons, harnesses, etc.,	1	
Cinous tons	63	955	Cuitis, wagons, narnesses, etc.,	91	10,040 373
Fodder, barley tons	31,	47	Feed cutters,	23	119
corn tons	194 641/2	1,572 627	Harrows,	113	739
oat tons	85	1,150	Hay cutters,	83	137
oat tons	5	86	Hay tedders,	10	326 69
Beets (for stock) bu.	1.564	630	Horse rakes.	56	934
Turnips (for stock), bu.	2,703	917	Implements,	-	1,272
Meats and Game.		\$8,215	Mowing machines,	61	1,644
Beef, lbs.	41,999	3,041	Plows,	226 21	1,259
Mutton, lbs.	769	91	Other machines,	1 21	149 145
Pork,	51,104	3,205			140
Veal, lbs.	18,053	1,875	Domestic Animals, etc.		\$38,256
Vegetables.		\$10,508	Bees (swarms of),	40	259
Asparagus, b'nch's	1	93	Bulls,	12	270
Beans, bu.	292	520	Calves,	57 47	561 539
string and shell . bu.	139	154	Ducks,	27	13
Beet greens, bu. Beets, table bu. /	$\frac{142}{170}$	79 109	Guinea fowls,	15	11
	full un	24	Heifers,	53	1,191
Cabbage greens, bu.	2	î	Hens and chickens,	5,498	2,877
Cabbage, heads	10,024	661	Hogs,	77 143	973 13,974
Carrots, bu.	1,0841	226 2	Milch cows	314	12,904
Cetery hears	200	20	Oxen,	44	3,085
Corn, green bu.	571	736	Pigs,	154	593
Cabbage greens,	41	52	Steers,	21	535 471
	1.500	55		-	311
Lettuce, heads Onions, bu.	2,250 348	92 348	Fruit Trees and Vines.		\$10,927
b'nch's i	500	15	Apple,	3,947	7,628
Parsnins bu.	14	13	Butternut,	4	8
Pease, bu.	51 <sub>4</sub>	7 240	Cherry,	29 32	152
Peppers, bu.	158) <sub>2</sub> 10	10	Hickory,	6	47 25
	13,614	7,307	1 1 caci,	361	181
Pumpkins, lbs.	50,920	312	Pear,	1,163	1,741
Rhubarb, lbs. Spinach, bu. Squashes, lbs.	2,250	38 7	Plum,	45	$\frac{74}{298}$
Spinach, bu. Squashes, lbs.	13 19,075	166	Walnut,	61 23	42
10matoes,	81	79	Grape vines,	923	731
Turnips, table bu.	1,775	870		1	
Not classified,	-	1,272	A		
Property.			Aggregates.		
	0.2015/	\$221,220	Products.		\$141,373
Land some	U.OO1 "	·	Animal products,		20,973
Land. acres	1				222
Cultivated: Hay (used for), acres	1.5551	67,635	Clothing, needle-work, etc.,		
Cultivated: Hay (used for), acres Principal crops (used for), acres	1.5551	20,569	Daire products		32,141
Cultivated: Hay (used for), acres Principal crops (used for), acres Market gardens, acres	1,5551g 4257 <sub>8</sub>	20,569	Daire products		971
Cultivated: Hay (used for), acres Principal crops (used for), acres Market gardens, acres Nurseries, acres	1,5551 <sub>8</sub> 4257 <sub>8</sub> 1 <sub>2</sub> 1	20,569 10 100	Daire products		971 126
Cultivated:  Principal crops (used for), acres Principal crops (used for), acres Market gardens, acres Nurseries, acres Orchards, acres	1,5551g 4257g 1257	20,569 10 100 2,528	Dairy products, Food products, Greenhouse products, Hothouse and botbed products, Liquors and beverages,		971 126 85 1,005
Cultivated: Hay (used for), acres Principal crops (used for), acres Market gardens, acres Nurseries, acres Orchards, acres Other cultivated, acres	1,5551 <sub>8</sub> 4257 <sub>8</sub> 1 <sub>2</sub> 1	20,569 10 100	Dairy products, Food products, Greenhouse products, Hothonse and hotbed products, Liquors and beverages, Nursery products,		971 126 85 1,005 50
Cultivated:  (Indivated: Indivate	1,555 1/8 425 7/8 1 2/3 1 57 5534	20,569 10 100 2,528 1,535	Dairy products, Food products, Greenhouse products, Hothouse and bothed products, Liquors and beverages, Nursery products, Poultry products.		971 126 85 1,005 50 7,231
Cultivated: Hay (used for), acres Principal crops (used for), acres Market gardens, acres Vurseries, acres Orchards, acres Other cultivated, acres Uncultivated: Uncultivated: Dermanent pasture, acres	1,555 1/8 425 7/8 1 2 57 553,7	20,569 10 100 2,528 1,535	Dairy products, Food products, Greenhouse products, Hothouse and bothed products, Liquors and beverages, Nursery products, Poultry products, Wood products,		971 126 85 1,005 50 7,231 13,745
Cultivated: Hay (used for), acres Principal crops (used for), acres Market gardens, acres Vurseries, acres Orchards, acres Other cultivated, acres Uncultivated: Uncultivated: Dermanent pasture, acres	1,555 1/8 425 7/8 1 2/3 1 57 5534	20,569 10 100 2,528 1,535	Dairy products, Food products, Greenhouse products, Hothouse and bothed products, Liquors and beverages, Nursery products, Poultry products, Wood products, Other products,		971 126 85 1,005 50 7,231 13,745 979 4,135
Cultivated: Hay (used for), acres Principal crops (used for), acres Market gardens, acres Nurseries, acres Orchards, acres Other cultivated;  Uncultivated: Permanent pasture, acres Other unimproved, acres Unimproved, acres	1,5551g 4257g 1257 57 553; 2,131 1521g	20,569 10 100 2,528 1,535	Dairy products, Food products, Greenhouse products, Hothouse and bothed products, Liquors and beverages, Nursery products, Poultry products, Wood products, Other products,		971 126 85 1,005 50 7,231 13,745 979 4,135 4,420
Cultivated:  Hay (used for), acres  Principal crops (used for), acres  Market gardens, acres  Nurseries, acres  Orchards, acres  Other cultivated, . acres  Uncultivated:  Permanent pasture, . acres  Other unimproved, . acres  Unimprovable,* . acres  Mines, quarries, pits, ctc., acres	$\begin{array}{c} 1,5551_{6} \\ 4257_{8} \\ 1_{2} \\ 1_{3} \\ 57 \\ 55524 \\ 2,131 \\ 1521_{2} \\ 2 \end{array}$	20,569 10 100 2,528 1,535 31,771 1,004	Dairy products, Food products, Greenhouse products, Hothouse and bothed products, Liquors and beverages, Nursery products, Poultry products, Wood products, Cercals, Fruits, berries, and nuts, Hay, straw, and fodder,		971 126 85 1,005 50 7,231 13,745 979 4,135 4,420 33,572
Cultivated: Hay (used for), acres Principal crops (used for), acres Market gardens, acres Nurseries, acres Orchards, acres Other cultivated, . acres Uneultivated: Permanent pasture, . acres Other unimproved, . acres Unimprovable,* . acres Mines, quarries, pits, ctc., acres Woodland:	$\begin{array}{c} 1,5551_{4}\\ 4257_{8}\\ 1_{2}\\ 1_{7}\\ 57\\ 55024\\ 2,191\\ 1521_{2}\\ 2\\ 10\\ \end{array}$	20,569 10 100 2,528 1,535 31,771 1,304 	Dairy products, Food products, Greenhouse products, Hothouse and bothed products, Liquors and beverages, Nursery products, Poultry products, Wood products, Other products, Fruits, berries, and nuts, Hay, straw, and fodder, Meats and game,		971 126 85 1,005 50 7,231 13,745 979 4,135 4,420 33,572 8,215
Cultivated:  Idultivated: Principal crops (used for), acres Market gardens, acres Murseries, acres Orchards, acres Other cultivated, acres Uncultivated: Permanent pasture, acres Other unimproved, acres Unimprovable,* acres Woodland: Over 30 years' growth, acres	1,5554g 4257g 4257g 557 55524 2,101 1521g 10 507	20,569 10 100 2,528 1,535 31,771 1,304 - 270 19,644	Dairy products, Food products, Greenhouse products, Hothouse and bothed products, Liquors and beverages, Nursery products, Poultry products, Wood products, Other products,		971 126 85 1,005 50 7,231 13,745 979 4,135 4,420 33,572
Cultivated: Hay (used for), acres Principal crops (used for), acres Market gardens, acres Nurseries, acres Orchards, acres Other cultivated, acres Uncultivated: Permanent pasture, . acres Other unimproved, . acres Unimprovable,* acres Mines, quarries, pits, etc., acres Woodland: Over 30 years' growth, . acres Of 50 years or less, . acres	$\begin{array}{c} 1,5551_{4}\\ 4257_{8}\\ 1_{2}\\ 1_{7}\\ 57\\ 55024\\ 2,191\\ 1521_{2}\\ 2\\ 10\\ \end{array}$	20,569 10 100 2,528 1,535 31,771 1,304 	Dairy products, Food products, Greenhouse products, Hothouse and bothed products, Liquors and beverages, Nursery products, Poultry products, Wood products, Other products, Cercals, Fruits, berries, and nuts, Hay, straw, and fodder, Meats and game, Vegetables,  Property.		971 126 85 1,005 50 7,231 13,745 979 4,135 4,420 33,572 8,215
Cultivated:  Principal crops (used for), acres Principal crops (used for), acres Market gardens, acres Nurseries, acres Orchards, acres Other cultivated, acres Uncultivated: Permanent pasture, acres Other unimproved, acres Other unimproved, acres Woodland: Over 30 years' growth, acres	1,5554g 4257g 4257g 557 55524 2,101 1521g 10 507	20,569 10 100 2,528 1,535 31,771 1,304 - 270 19,644	Dairy products, Food products, Greenhouse products, Hothouse and bothed products, Liquors and beverages, Nursery products, Poultry products, Wood products, Other products, Cercals, Fruits, berries, and nuts, Hay, straw, and fodder, Meats and game, Vegetables,  Property.		971 126 85 1,005 50 7,231 13,745 4,135 4,120 33,572 8,215 13,508 \$502,111
Cultivated: Ilay (used for), acres Principal crops (used for), acres Market gardens, acres Nurseries, acres Orchards, acres Other cultivated, acres Uncultivated: Permanent pasture, acres Other unimproved, acres Other unimproved, acres Mines, quarries, pits, etc., acres Woodland: Over 30 years' growth, acres Of 30 years or less, acres From seeds or transplanted seedlings, acres	1,5551g 4257g 157 57 5524 2,181 1521g 2 10 507 4,4917g	20,569 100 100 2,528 1,535 1,335 31,771 1,304 270 19,644 75,854	Dairy products, Food products, Greenhouse products, Hothouse and bothed products, Liquors and beverages, Nursery products, Poultry products, Wood products, Other products, Cercals, Fruits, berries, and nuts, Hay, straw, and fodder, Meats and game, Vegetables,  Property.		971 126 85 1,005 50 7,231 13,745 979 4,135 4,420 33,572 8,215 13,508
Cultivated:  Itay (used for), acres Principal crops (used for), acres Market gardens, acres Nurseries, acres Orchards, acres Other cultivated;  Permanent pasture, acres Other unimproved, acres Other unimproved, acres Woodland: Over 30 years' growth, acres From seeds or transplanted seedlings, acres Buildings.	1,55514 42578 157 557,5574 2,101 15212 2 10 507 4,40178	20,569 100 100 2,528 1,535 1,771 1,304 270 19,644 75,854 18 \$214,493	Dairy products, Food products, Greenhouse products, Hothouse and bothed products, Liquors and beverages, Nursery products, Poultry products, Wood products, Other products, Cercals, Fruits, berries, and nuts, Hay, straw, and fodder, Meats and game, Vegetables,  Property. Land, Buildings, Machines, implements, etc.,		971 126 825 1,005 50 7,231 13,745 979 4,135 4,420 33,572 8,215 13,508 \$502,111 221,229 214,493 17,206
Cultivated: Ilay (used for), acres Principal crops (used for), acres Market gardens, acres Nurseries, acres Orchards, acres Other cultivated, acres Uncultivated: Permanent pasture, acres Other unimproved, acres Other unimproved, acres Mines, quarries, pits, etc., acres Woodland: Over 30 years' growth, acres Of 30 years or less, acres From seeds or transplanted seedlings, acres	1,5551g 4257g 157 57 5524 2,181 1521g 2 10 507 4,4917g	20,569 100 100 2,528 1,535 1,335 31,771 1,304 270 19,644 75,854	Dairy products, Food products, Greenhouse products, Hothouse and bothed products, Liquors and beverages, Nursery products, Poultry products, Wood products, Other products, Cercals, Fruits, berries, and nuts, Hay, straw, and fodder, Meats and game, Vegetables,  Property. Land, Buildings,		971 126 85 1,005 50 7,231 13,745 979 4,135 4,420 33,572 8,215 13,568 \$502,111 221,229 214,493

COUNTY OF PLYMOUTH. CITY OF BROCKTON.

PRODUCTS AND PROPERTY.	Quantity	Value	PRODUCTS AND PROPERTY.	Quantity	Value
Products.			Fruits, Berries, and Nuts - Con.		
Animal Products.		\$7,479	Crab apples, bn.	8	87
	1	Ç1,410	Cranberries, bbls.	48	328
alf skins,	4 8	32 32	Curia ts gts.	1,250	105
lides,	460	97	Gooseberries, qts.	37	.2
lanure, cords	1,275	7,325	Grapes, bu. /	100	143
elts,	12	18	Huekleberries, qts.	10a 25a	8 37
Vool: o'her than merino	1		Melons	312	36
or Saxony, lbs.	24	5	Melons, bu.	154	223
411 42 4 35 41 mm 7 4m		\$1,400	Plums, bu. Raspberries, qts. Sheilbarks, bu. Strawberries, qts.	2	6
Clothing, Needle-work, etc.		\$1,400	Raspberries, qts.	220	30
hoes (including "work			Sheilbarks, bu.	15	82
on"), pairs	1,200	1,400	Strawberries, qts.	2,519	\$30
T. t. D. T. /		000 077	Thimbleberries, qts.	15	2
$Iuiry\ Products.$		\$68,277			
utter (sale), lbs.	4,114	1,334	Hay, Straw, and Fodder.		\$33,464
(use), lbs.	2,000	689	Hay, clover tons	10)	116
ream, gals.	50	33 ec ee1	English tons	1,125	22,598
ilk, gals.	209,955	66,221	meadow tons	272	2,667
Front Prostructo		\$304	millet tons	48	791
Food Products.	1		not classified, tons	24	345
anned fruit (use lbs.	489	53	Straw, tons	61.	117
atsup (use)	4	1	Fodder, barley tons	131g 7531g	165
oried fruit (usc),	30	3	dry tons	313	4,348
ickles (sale), bbls.	3	9	oat tons	7373	935
(use , bbls. 'inegar (sale) gals.	760	218	oat tons	75	658
(use), gals.	104	18	Beets (for stock), bu.	305	75
(480,)	101		Turnips (for stock), bu.	1,520	521
Granhouse Products.		\$1,165			
			Meats and Game.		\$2,88
lants, flowering and other .	-	1,165	Beef, lbs.	11,955	78
			Pork, lbs.	23,478	1,469
Hothouse and Hothed Products.		\$11	Tripe, lbs.	500	50
	- 200	10	Veal, lbs.	324	33
abbage plants,	7,300 36	10			
omato plants,	50	1	Vegetables.		\$7,85
Liquors and Leverages.		\$491	Asparagus, b'nch's	100	10
•			Beans, bu.	5613	97
ider (sale), gals.	2,588	346	string and shell . bu.	143	129
(use), gals.	1,503	145	Beet greens, bu.	15	
Nursery Products.		\$90	Beets, table bu.	270	167
· ·			Cabbage, heads Carrots, bu.	19,310	1,078
rees, ornamental	130	90	Carrots, bu.	202	104
7) 1/ 7) 7		0=107	Cauliflower, heads Corn, green bu.	1,163	663
Poultry Products.		\$7,161	Cucumbers, bu.	1,103	113
lggs, doz.	18,054	4,280	Cucumbers, bu.	2.2(0)	22
fancy	25	25	Lettuce, heads	550	1:
eathers, , , , lbs.	300	40	Onions	81	8
lanure, hen and bird bu.	909	451	Parsnips, bn.	45	2
Coultry, dressed ; chickens, lbs.	13,758 150	2,335 30	Pease bu.	51	4
oultry, dressed: geese, . lbs.	190	30	green bu.	851	40.
Wood Products.	1.	\$8,702	Potatoes, hu.	5,158	3,56
	Ι΄ ,	1	Pumpkins, lbs. Rhubarb, lbs.	55,100	12
shes (sale), bu.	9 74	4 21	Rhubarb, lbs. Spinach, bu.	4,550	"
(use), bu. Trewood (sale), cords	1,209	4,623	Spinach, bu. Squashes, lbs.	11,405	20
	219	1,002	Tomatoes, bu.	241	15
(use,, cords Lumber (sale), M ft.	368	2,876	Turnips, table bu.	853	48
(use), M ft.	5	90			
Posts, fence (sale),	180	26			1
(n-e,,	210	38	Property.		
ailroad eleepers,	45	22	7 7	0.0110	عم مرمد
60		\$25	Land. acres	0,041	3342,98
Other Products.		\$25	Cultivated:		
eeds, garden, field, and		1	Hay (used for), acres	1,251%	
flower lbs.	50	25	Principal crops (used for), acres	100	7,64
		A1 000	Market gardens, acres	10 51	3,73
Cereals.		\$1,382	Orchards, acres	91	3,13
Corn, Indian hu.	1,550	1,117	Seed gardens acres   Other cultivated, acres	2521,	
рор bu.	100	152	Other cultivated, acres	1 202.	30,10
Dats, bu.	6	3	Uncultivated:	1	
tye,	128	105	Permanent pasture, acres	1,6343	61,30
Vheat, bu.	5	5	Other unimproved, acres	515	11.60
Emillo Demillo I Val-		\$2.050	Unimprovable, acres	21	1,20
Fruits, $Berries$ , and $Nuts$ .		\$3,659	Mines, quarries, pits, etc., . acres	3	13
Apples, bu.	4,581	2,245			
Blackberries, qts.	150	25	Woodland:	4411	20,00
	330	64	Over 30 years' growth, acres		
Blueberries, qts. Cherries, bu.	32	36	Of 30 years or less, acres	2,523).	12,90

COUNTY OF PLYMOUTH. CITY OF BROCKTON — Concluded.

PRODUCTS AND PROPERTY.	Quantity	Value	PRODUCTS AND PROPERTY.	Quantity	Value
Buildings.		\$207,008	Domestic Animals, etc Con.		
Dwelling-honses,	119	136,100	Pigs,	88	\$270
Barns,	114	54,800	Other animals,	~	268
Carriage-houses,	41	5,350	other abilities,		1 -0
lider mills,	4	170	Fruit Trees and Vines.		\$5,35
Franaries,	7	310			
reenhouses,	1	1.750	Apple,	2,236	2,899
Ien-houses,	18	790	Butternut,	9	10
Outbuildings,	38	2,003	Cherry,	34	9
Sheds,	33	2,005	Crab-apple,	23	4
Shops,	17	2,080	Hickory,	6	!
Stables,	3	1,750	Mulberry,	2	
Other buildings	_	290	Peach,	22	1:
			Pear,	452	1,60
		1 !	Plum,	15	5.
Machines, Implements, etc.		\$21,179	Quince,	7	1.
, ,		l " i	Shellbark,	23	7
Carts, wagons, barnesses, etc.,		11,849	Grape vines,	335	528
Cultivators,	59	323			
Feed cutters,	22	416			1
larrows,	82	784	Aggregates.		
llay cutters,	12	53	Products.		\$143,80
Hay tedders,	17	570			1 /
lorse hoes,	17	158	Animal products,		7,479
lorse powers,	1 .1	315	Clothing, needle-work, etc.,		1,400
Horse rakes,	45	838	Dairy products,		68,27
implements,	-	1,921	Food products,		30-
Manure spreaders,	8	695	Greenhouse products,		1,16
Mowing machines,	55	2,190	Hothouse and hothed products, .		1
Plows,	156	896	Liquors and beverages,		49
Seed sowers,	14	93	Nursery products,		
Other machines,	-	78	Poultry products,		7,16
	1		Wood products,		8,70
	1	4 4 2 2 2 2	Other products,		2
Domestic Animals, etc.		\$46,823	Cereals,		1,38
Bees (swarms of),	25	140	Fruits, berries, and nuts,		3,65
Bulls,	12	380	Cereals,		33,46
Calves,	42	414	Meats and game		2,33
Dogs,	54	515	Vegetables,		7,85
Ducks,	845	252	_		
leifers	38	875	Property.		\$623,73
Hens and ebickens,	6,860	4.818	Land,		342,980
logs	174	2,672	Buildings,		207,39
lorses,	149	16,380	Machines, implements, etc.,	: :	21,17
Mileh cows,	385	18,904	Domestic onimals etc	: :	
Oxen	12	935	Domestic animals, etc., Fruit trees and vines,		5,35
JACH,	1 12	955	Fruit trees and vines,		0,00

#### COUNTY OF PLYMOUTH. TOWN OF CARVER.

Calf skins	Products.			Nursery Products.		\$202
Calf skins,       2   3   1   1   1   1   1   1   1   1   1			69.510		}	1 "
Carreting, rag (sade), yds. lbs. dasses (use), lbs. gals. dasses (use), dasses (use), gals. dasses (use),						
Honey   Solution   S	Calf skins,					
Manure,   Cords   1,022   3,497   Eggs,   doz.   18,236   4,849						
Segs   Segs				,	1	1
Sarpeting, rag (sale),   yds.   1,100   255   2   2   2   2   2   2   2   2		1,022	0,101	Eggs, doz.		
Clothing, Needle-work, etc.   \$357   Manure, hen and bird   50.   1,645   478   Carpeting, rag (sale),   7d.   1,100   255   Carpeting, rag (sale),   7d.   2   2   2   2   2   2   2   2   2		164	31	game doz.		
Catalally, Mean-acore, etc.  Carpeting, rag (sale), . yds.  Mats (sale),						
Carpeting, rag (sale), yds.   1,100   25   2   2   2   2   2   2   3   495   71   3   3   495   3   495   3   495   3   495	Clothing, Needle-work, etc.		\$357			
Mats (sale),         2         2         2         Poultry, dressed other than chickens, geese, and turkeys,         60         7           Bntter (sale),         lbs.         3,893         1,130         Wood Products.         \$12,100           Cream,         gals.         40         5         Ashes (use),         bu.         333         65           Milk,         gals.         58,154         11,831         Keys,         bu.         333         65           Food Products.         \$1,607         Fence rails (sale),         bu.         333         65           Canned fruit (use),         lbs.         1,173         147         Hoop poles (sale),         cords         1,114         2,301           Catsup (use),         qts.         4         1         Hoop poles (sale),         10,500         38           Lumber (sale),         lbs.         855         63         1,211         Hoop poles (sale),         1,106         1,106         1,106         1,106         1,106         1,106         1,106         1,106         1,114         2,301         1,000         38         1,211         1,000         1,000         38         1,211         1,006         171         1,006         171         1,006	Carpeting, rag (sale), vds.	1,100	355			
Dairy Products	Mats (sale),	2	2			
Butter (sale),						
Cream, (use),	Dairy Products.		\$14,442	keys, lbs.	60	7
Cream,				Wood Products		\$12,100
$ \begin{array}{c ccccccccccccccccccccccccccccccccccc$					i .	
Firewood (sale),   Control fruit (use),   Control fruit (sale),   Control fr						
Frod Products   Sq. 638   Firewood (sale),   Cords   1,114   2,301   Casup (use),   dts.	Milk, gas.	99,194	11,501			
Canned fruit (use), lbs. 1,173   147	Food Products.		\$1,607	Firewood (sale), cords		
Catsup (use)         qts.         4         1         Itember (sale)         M ft.         1,145         8,179           Dried fruit (sale)         1bs.         50         4         1 (use)         M ft.         1,145         8,179           Ice,         1bs.         835         63         1,211         Posts, fence (sale)         1,060         171           Vinegar (sale)         1gals.         350         71         Wooden Goods.         182         21           Liquors and Beverages.         \$490         Axe handles (sale)         22         5         6         1           Cider (sale)         1 gals.         3,450         89         Baskets (sale)         300         100           10ops, nail keg (sale)         43,600         520			* '	(use), cords		
Dried fruit (sale),						
Tee, (use),						
Cider (sale),	(use), lbs.	835	63	Posts fence (sale)		
Vinegar (sale)     . gals.     350     71     . \$638       (use)     . gals.     507     110     Wooden Goods.     . \$638       Liquors and Beverages.     . \$490     Axe handles (sale)     . 22     5       Cider (sale)     . gals.     700     89     Baskets (sale)     . 300     100       (use)     . gals.     3,450     303     Hoops, nail keg (sale)     . 43,600     520	ice, tons					
Liquors and Beverages.     \$490     Axe handles (sale),     22     5       Cider (sale),     .						1
Liquors and Beverages \$490 (use),	(use), gals.	507	110	Wooden Goods.		\$638
Cider (sale), gals. 700 89 Baskets (sale), 300 100 (use),	Limons and Perenages		\$ 100			
(use), gals. 3,450 393 Hoops, nail keg (sale), 43,000 520		1				
tyline (nee), sais.						
	** mc (nec), gais.	1		OL-JORGE (MIC),		1.2

# ${\tt AGRICULTURAL\ PRODUCTS\ AND\ PROPERTY-Continued}.$

COUNTY OF PLYMOUTH. TOWN OF CARVER -- Concluded.

	1		1		
PRODUCTS AND PROPERTY.	Quantity	Value	PRODUCTS AND PROPERTY.	Quantity	Value
Other Products.		\$60	Buildings.		\$124,496
Seeds, garden, field, and	0.00	co	Dwelling-houses,	127	86,059
flower lbs.	920	60	Barns,	108 19	25,650 1,720
Cercals.		\$624	Granaries,	8 15	845 635
Corn, Indian bu.	790 26	52S 25	Outbuildings,	7.1	1,531
Oats, bu.	30	12	Sheds,	47 17	2,765 1,160
Ryc, bu.	80	59	Stables,	-4	1,230
Fruits, Berries, and Nuts.		\$49,155	Storchouses,	11	1,110 2,300
Apples, bu. Blackberries, qts.	4,735 210	1,377 24			
Blueberries, qts.	310	21	Machines, Implements, etc.		\$10,710
Cherrics, bu. Crab-apples, bu.	1 8	$\frac{1}{9}$	Carts, wagons, harnesses, etc.,	_	8,645
Cranberries, bbls.	9,255	45,270	Cultivators,	47 39	150 161
Currants, qts. Grapes, bu. }	396 44	39 70	Hay cutters,	6	19
lbs.	1,640	71	Horse hoes,	5	24 80
Huckleberries, qts. Melons,	580 580	71 65	Implements,	_	611
Peaches, bu.	231/2	29	Mowing machines,	12 87	427 478
Pears, bu. Quinces, bu.	4012	80 1	Other machines,	-	115
Raspberries, qts.	15 <sup>-2</sup> 19,958	1		-	
Strawberries, qts.	19,990	2,026	Domestic Animals, etc.	10	\$19,108
Hay, Straw, and Fodder.		\$9,766	Bees (swarms of),	10	170
Hay, clover tons English tons	3711/2	6,379	Calves,	22 29	181 236
meadow tons	22912	2,229	Dogs,	14	10
millet tons not classified, tons	634	105 77	Guinea fowls,	33 32	25 628
Straw, tons	31/2	51 20	Hens and chickens,	3,259	1,635
Fodder, barley tons corn tons	2512	270	Hogs,	65 92	812 8,510
dry tons	21) <sub>2</sub> 17	221 215	Mileh cows,	133	5,151
oat tons	534	58	Oxen,	16 103	1,000 21
Turnips (for stock), bu.	295	105	Pigs,	47	225
Meats and Game.		\$1,519	Sheep: other than merino or Saxony,	42	125
Beef, lbs.	1,450 23,233	95	Steers,	7	220 121
Pork, lbs. Veal, lbs.	240	1,400 24	Other animals,	_	121
Vegetables.		\$5,722	Fruit Trees and Vines.		\$6,698
Beans, bu.	6612		Apple,	3,396	4,780
string and shell . bu.	77	114	Cherry,	6	4 5
Beets, table bu. Cabbage, heads	15 920	8 73	Crab-apple,	15	31 234
Corn, green bu.	117	109 19	Peach,	305 380	803
Cucumbers, bu.	550	11	Plum,	1 49	31
Lettuce, heads Onions, bu.	98	3 2	Quince,	594	809
Pease, green bu.	122	198			
Peppers, bu. Potatoes, bu.	1,720	1,151			
Pumpkins lbs.	55,250	577	Aggregates.		
Rhubarb, lbs. Squashes, lbs. Tomatoes, bu.	495 2,150	8 37	Products.		\$105,791
Tomatoes, bu.	1416	18	Animal products,		3,543
Turnips, table bu. Not classified,	380	3,070	Clothing, needle-work, etc.,   Dairy products,	: :	357 14,442
		'	Food products,		1,607 490
Property.  Land. acres	90 5101	\$336,772	Liquors and beverages,	: :	202
Cultivated:		į.	l'oultry products,	: :	5,566 12,100
Hay (used for), acres Principal crops (used for), acres	547% 162%	19,322 4,791	Wooden goods,	: :	638
Market gardens, acres	5	370	Other products,	: :	60 624
Orchards, acres Other cultivated, acres	84 605	2,528 1,467	Fruits, berries, and nuts,		49,155
Cranberry bogs, acres	74434		Hay, straw, and fodder, Meats and game,	: :	9,766 1,519
Uncultivated:	1 1101	11.050	Vegetables,		5,722
Permanent pasture, aeres Other nnimproved, aeres	1,418 1 465 5		Property.		\$497,784
Unimprovable, acres	24 26	265	Land,		336,772
Mines, quarries, pits, etc., acres	00	255	Buildings,		124,496 10,710
Woodland: Over 30 years' growth, aeres	1,248%	40,010	Domestic animals, etc.,	: :	19,108
Of 30 years or less, acres	15,7633	57,122	Fruit trees and vines,		6,698
	1	1	11		·

# ${\tt AGRICULTURAL\ PRODUCTS\ AND\ PROPERTY-Continued}.$

COUNTY OF PLYMOUTH. TOWN OF DUXBURY.

PRODUCTS AND PROPERTY.	Quantity	Value	PRODUCTS AND PROPERTY.	Quantity	Value
Products.			Fruits, Berries, and Nuts.		\$7,407
Animal Products.		\$4,702	Apples, bu.	4,973	2,255
Hides,	1	2	Blackberries, qts.	567	70
Honey, lbs.	10	3	Blueberries, qts.	372	37 4
Honey, lbs. Manure, cords Pelts.	929	4,689	Crab-apples, bu.	1 1 2 4	4
Pelts,	10	1 4	Grapheries   Gra	6<3	3,771
Saxony lbs.	12	3	Currants, qts.	166	20
in the second se			Gooseberries, qts.	20 123	181
Clothing, Needlework, etc.		\$616		2,465	108
Clothing (including "work			TT1-1-1	49	5
on")	-	616	Huestoperries   qts   Mclons	480	60
			Peaches, bu.	2	4
Dairy Products.		\$16,961	Plume	16}	173 18
Butter (sale), lbs.	5,446	1,613	Oninces	8 7	26
(use), lbs.	6,496	1,873 72	Raspherries, qts.	470	63
Cream, gals. Milk, gals.	66,864	13,403	Strawberries, qts.	4,120	605
mink, gate.	00,001	10,400	Thimbleberries, qts.	12	1
Food Products.		\$1,463			
Canned fruit (nee), lbs.	1,143	246	Hay, Straw, and Fodder.		\$17,333
Dried fruit (use) lbs.	790	62	Hay, elover tons	11	155
lee, tous	760	934	Euglish tons	548	10,821
Vinegar (sale), gals. (use), gals.	597	142	meadow tons	96	1,077
(use), gals.	415	79	millet tons	16 251	305 2,336
Constant Donators		0000		211/2	261
$Greenhouse\ Products.$		\$200	Straw, tons	$\begin{array}{c} 6^{1}_{4} \\ 2 \end{array}$	. 84
Plants, flowering and other .	-	200	Fodder, barley tons	2	24
	1		corn tons	2014	244
Hothouse and Hotbed Products.		\$20	oat tons	53½ 36	572 588
Cabbage plants,	1,000	10	rve tons	812	106
Tomato plants,	200	10	Beets (for stock) bu.	192	59
		i	not classified,   tons	1,630	701
Liquors and Beverages.		\$710		1	
Cider (sale), gals.	375	65	Meats and Game.		\$3,267
(use), gals. Wine (use), gals.	4,974	592	Beef, lbs.	7,680	535
Wine (use), gals.	19	53	l'ork, lbs.	32,215	2,145
Nursery Products.		\$233	l'ork, lbs. Vcal, lbs. Game, wild lbs.	5,495	549
•		1 - 1	Game, who	200	38
Trees, fruit	74	228 5	Vegetables.	1	0.5 550
vines,	2	9	-		\$5,573
Poultry Products.		\$9,410	Asparagus, b'uch' Beans, bu.		56
	37,002	7,236	string and shall bu	150 120	370 137
Eggs, doz. fancy doz. Feathers, lbs. Manure, hen and bird	10	8	Beets, bu.	1 60	64
Feathers, lbs.	10		Cabbage greens, bu.	50	5
Manure, hen and bird bu.	1,475	665	Cabbage, heads	2,509	181
Poultry, dressed : chickens, lbs. Poultry, dressed : geese, . lbs.	9,634 170	1,392 37	Cabbage greens, bu. Cabbage, heads Carrots, bu. Cauliflower, heads Celery, b'nch' Corn, green bu. Cucumbers, bu.	255 312	125 68
Poultry, dressed : turkeys, . lbs.	160	33	Celery, b'uch'	3,400	250
Poultry, dressed : other than			Corn, green bu.	385	258
chickens, geese, and tur-			Cucumbers, bu.	27	28
keys, lbs.	250	37		2,500	13 2
Wood Products.		\$8,423	Dandelions,	750	58
Anhan (was)	687	219	Onions, bu.	12	12
Ashes (use), bu.	925	68	Parsnips, bu.	13	10
Asines (use),	761	2,457	Pease, bu.	5	7
(use), cords	651	2,600	green	169	224 1,650
Lumber (sale), M ft.	480	2,820		2,841 55,600	345
Posts forms (sale) M ft.	900	57	Radishes, b'nch'	s   25	1
Posts, feuce (sale),	66 662	11 121	Il Rhubarb	510	14
Shingles (use), M	14	40	Squashes, lbs.	17,450	185
	1		Tomatoes, bu. Turnips, table bu.	32 1,630	28 701
Other Products.		\$1,967	Not classified,	-,000	781
Manure, sea cords	1,153	1,962		1	
Manure, sea cords Seeds, garden, field, and			Dwg	-	
flower lbs. Soft soap (use), bbls.	3	3 2	Property.	1	
bott soap (use), bbis.	1 1	-	Land. acres	7,632	\$192,309
Cereals.		\$2,292	Cultivated:	,,,552	7.02,000
Buckwheat, bu.	5	5	Hay (used for), aeres	914%	38,457
Corn, Indian bu.	2,863	2,087	Principal crops (used for), acres	6213	1.513
	94	13	Market gardens, acres	732	445
Oats, bu.	65	32	Orchards, aeres	8.4	3 939
Rye, bu. Wheat, bu.	1233		Other cultivated, acres Cranberry bogs, acres	231% 80%	9,743 33,834
Wheat, bu.	45	45			

# AGRICULTURAL PRODUCTS AND PROPERTY — Continued. COUNTY OF PLYMOUTH. TOWN OF DUXBURY — Concluded.

PRODUCTS AND PROPERTY.	Quantity	Value	PRODUCTS AND PROPERTY.	Quantity	Value
In d-Con.			Lamestic A simuls, etc Con.		
Uncultivated:			Heifers,	2.0	\$1.072
Permanent pasture acres Other unimproved, acres Inimprovable, acres Mines, quarries, pits, etc acres	1,8871.	\$27,287	llens and chickens,	7.811	4,964
Other unimproved, acres	457	8,606	Hogs,	146	15,683
Mines charmes tills, etc acres	19	465	Milch cow-	155	7,172
ament dammer I with the second			Oxen	1 + /	550
Woodland:			Pigeons,	168	26
)ver 50 years' growth, acres	1,202 %	32,912	Pigs,	15 ·	220 380
If 30 years or less, acres	417	29,555	Steers,	19	75
Not classified, acres	411.3	5,555	Other animals,		10
Buil lings.		\$151,527	Fruit Trees and Vines.		\$15,119
Owelling houses,	134		Apple,	0,546	11,735
Barus,	123	49 855	Cherry	11	52
Carriage-houses	16	1.425	Chestnut,	12	5
'ider mills,	3		Crab-apple,	41 .	68 64.6
Granaries	18	655	Peach,	446 712	1,770
Frist and saw mills,	17	2,600 1,650	Pear,	115	172
Hen-houses,	6	385	Quince.	90	0.5
Outbuildings.	86	1.932	Quince,	3	6
Sheds,	36	1,455	Grape vines,	459 .	881
hops,	28	4.505			
stables,	6	5,900			
Wind mills,	3	\$25	A		
Other buildings		2,055	Aggregates.		
Machines, Imprements, etc.	٠	\$16,011	Products.		\$53,577
Carts, wagons, harnesses, etc.,			Animal products		4.7-12
Cultivators.	54	255	Clothing, needle-work, etc.	1	616
Feed cutters.	6		Clothing, needle-work, etc.,		16,961
Harrows	70	443	· Food products		1.40
Hay cutters,	12	54	Food products, Greenhouse products,		200
Hay tedders,	6	135	Hothouse and noticed products, .		-10
florse hoes.	6 3	38 <b>1</b> 05	Nurseury products		999
Horse powers,	32	463	Penliry products		9.410
Horse rakes,		1,339	Wood products,		5,423
Mowing machines,	42	1,769	Other products,		1.907
Plows	121	803	Cereals,		2.202
Seed -owers.	7	53	Fruits, berries, and nuts,		1.401
Other machines,	-	439	Mosts and game		3 267
Iromestic Animals, etc.		\$33,993	Greenhouse products, Hothouse and hothed products, Liquors and beverages, Nursery products, Penitry products, Wood products, Other products, Cereals, Fruits, berries, and nuts, Hay, straw, and fodder, Meats and game, Vegetables,		5,573
Bees (swarms of),		35			
Bulls,	Ţ.,	155	Property.		\$408,950
Calves,	37	405	Land,		192,009
Colts	3		Buildings		151,52
Dogs	46	732 99	Machines, implements, etc.,		00.600
Ducks,	157 36	40	Buildings, Machines, implements, etc., Domestic animals, etc., Fruit trees and vines,		15.110
Geese,	50	40			
			·		10,11.
County of	Ргумоц	ти. Те	OWN OF EAST BRIDGEWATER.		10,110
COUNTY OF	Рьумон	ти. Те		· · ·	10,11
Products.	1		OWN OF EAST BRIDGEWATER.  Food Products Con.	12	
Products. Animal Products.	· 	\$4,35S	Food Products Con.  Catsup 'use'	12	\$
Products. Animal Products.	· 	\$4,858 59	Food Products Con.  Catsup 'use'	12	\$
Products.  Animal Products.  Honey. Ba. Manure. cords	· 	\$4,858 59	Food Products Con.  Catsup 'use'	12	\$ 9: 27:
Products.  Animal Products.  Honey	193 704	\$4,858 59	Food Products Con.  Catsup 'use'	12	\$1 9: 27: 8:
Products.  Inimal Products.  Honey. His. Manure. cords Wool: other than merino or saxony, lbs.	193 704 48	\$4,358 59 4,307	OWN OF EAST BRIDGEWATER.  Food Products Con.	12	\$0 05 270 870
Products.  Animal Products.  Honey	193 704	\$4,358 59 4,307	Food Products Con.  Catsup 'use' qts. Dried fruit (sale lbs. Lee tons Vinegar sale' gals. (use gals. (use	12	\$: 0:5 27( 8)
Products.  Animal Products.  Honey	193 704 48	\$4,358 59 4,307 12 \$460	Food Products Con.  Catsup 'use'	12 180 516 220 515 55	\$1 99 270 85 1
Products.  Animal Products.  Honey	193 704 48	\$4,858 59 4,807 12 \$460	Food Products Con.  Catsup 'use',	12	\$   0   0   0   0   0   0   0   0   0
Products.  Animal Products.  Honey	193 704 48	\$4,358 59 4,307 12 \$460	Food Products Con.  Catsup 'use'	12 180 516 220 515 55	\$   0   0   0   0   0   0   0   0   0
Products.  Inimal Products.  Honey. Bs. Manure. cords Wool: other than merino or Saxony, lbs.  Clothing, Needlework, etc. Boots (including work on pairs Carpeting, rag sale), yds. Shoes (including work	193 704 48	\$4,858 59 4,807 12 \$460	Food Products Con.  Catsup 'use',	12 180 516 220 515 55	\$   0   0   0   0   0   0   0   0   0
Products.  Animal Products.  Honey	193 704 48 	\$4,358 59 4,307 12 \$460 24 4 432	Food Products Con.  Catsup 'use',	12 180 516 220 515 55	\$ 9 277 8 9 \$51 27 20
Products.  Inimal Products.  Honey. Bs. Manure. cords Wool: other than merino or Saxony, lbs.  Clothing, Needlework, etc. Boots (including work on pairs Carpeting, rag sale), yds. Shoes (including work	193 704 48 	\$4,358 39 4,307 12 \$460 24 4 432 \$18,667	Food Products Con.  Catsup use'	12 130 516 220 515 55	\$ 00 277 8 3 \$514 25 26
Products.  Inimal Products.  Honey. Bs. Manure. cords Wool: other than merino or saxony, bs.  Clothing, Needlescork, etc. Boots (including work on pairs Carpeting, rag sale), yds. Shoes (including work on pairs  Pairy Products. Butter (sale), bs.	103 704 48 96) 20 480	\$4,558 59 4,307 12 \$460 24 4 432 \$18,667 2,427	Food Products Con.  Catsup 'use'	12 133 515 525 515 55 55 55 55 55 55 55 55 55 55 55 5	\$ 927 \$ 27 \$ 20 \$ 20 \$ 20
Products.  Inimal Products.  Honey	193 704 48 96) 20 480	\$4,558 :39 4,507 12 \$400 24 4 432 \$18,667 2,427 1,574	Food Products Con.  Catsup use'	12 130 516 220 515 55	\$ 927 \$ 27 \$ 20 \$ 20 \$ 20
Products.  Inimal Products.  Honey.  Manure.  Wool: other than merino or saxony,  Clothing, Needlescork, etc.  Boots (including work on pairs Carpeting, rag 'sale'), yds.  Shoes (including work on pairs on the pairs on the pairs on the pairs on the pairs on the pairs on the pairs on the pairs on the pairs on the pairs on the pairs of the pai	193 704 48 960 20 480 8.187 5.428	\$4,058 :39 4,007 12 \$460 24 4 4 402 \$18,667 2,427 1,574	Food Products Con.  Catsup use'	12 133 515 525 515 55 55 55 55 55 55 55 55 55 55 55 5	\$10 277 85 \$310 250 260 20
Products.  Inimal Products.  Honey. Bes. Manure. cords Wool: other than merino or saxony.  Clothing, Needlework, etc. Boots (including work on", pairs Carpeting, rag sale's, yds. Shoes (including work on"), pairs  Pairy Products. Butter (sale', Bes. Cheese (use', Bes. Cream, gals.	193 704 48 96) 20 480 8.187 5,428 830 1221	\$4,558 100 4,507 12 \$460 24 4 402 \$18,667 2,427 1,574 411 1:2	Food Products Con.  Catsup use'	12 130 516 220 515 55 55	\$10 27 \$31 \$31 20 \$0 \$0 \$2 \$32 \$32 \$32 \$32 \$32 \$32 \$32 \$32 \$32
Products.  Inimal Products.  Honey. Bos. Manure. cords Wool: other than merino or Saxony. Ibs.  Clothing, Needlescork, etc. Boots (including work on pairs Carpeting, rag 'sale'). yds. Shoes (including work on pairs  Dairy Products.  Butter (sale', Bs. (use', Bs. Cheese, use', Bs.	193 704 48 960 20 480 8.187 5.428	\$4,058 :39 4,007 12 \$460 24 4 4 402 \$18,667 2,427 1,574	Food Products Con.  Catsup 'use'	12 100 513 220 515 55 55 65	\$0 0 270 \$1 250 250 260 260 20 20 20 21
Products.  Inimal Products.  Honey. Bis. Manure. cords Wool: other than merino or saxony. lbs.  Clothing, Needlescork, etc. Boots (including work on pairs Carpetine, rag sale), yds. Shoes (including work on pairs  Dairy Products.  Butter (sale) hs. Cheese (use), hs. Cream, gals, Milk, gals.	100 704 48 960 20 480 8.187 5,428 830 1221 61,437	\$4,558 100 4,507 12 \$460 24 4 402 \$18,667 2,427 1,574 41 15/2 14,493	Food Products — Con.  Catsup 'use'	12 130 516 520 515 55 55 1,000 1,000 1,010	\$10 95 270 85 250 250 250 260 27 261 27 27 27 28 28 21 21 21 21 21 21 21 21 21 21 21 21 21
Products.  Inimal Products.  Honey. Bos. Manure. cords Wool: other than merino or saxony. lbs.  Clothing, Nedlework, etc. Boots (including work on", pairs Carpeting, rag 'sale', yds. Shoes (including work on"), pairs  Pairy Products.  Butter (sale', bls. Cheese use), bls. Cream, gals. Milk, gals.	193 704 48 	\$4,558 59 4,507 12 \$400 24 4 432 \$18,667 2,427 1,574 41 152 14,495	Food Products Con.  Catsup 'use'	12 133 516 220 515 55 55 55 1,20 1,20 1,514 1,53	\$10 951 \$510 \$510 \$510 \$510 \$510 \$110 \$110
Products.  Inimal Products.  Honey. Bis. Manure. cords Wool: other than merino or saxony. lbs.  Clothing, Needlescork, etc. Boots (including work on pairs Carpetine, rag sale), yds. Shoes (including work on pairs  Dairy Products.  Butter (sale) hs. Cheese (use), hs. Cream, gals, Milk, gals.	100 704 48 960 20 480 8.187 5,428 830 1221 61,437	\$4,558 100 4,507 12 \$460 24 4 402 \$18,667 2,427 1,574 41 15/2 14,493	Food Products — Con.  Catsup 'use'	12 130 516 520 515 55 55 1,000 1,000 1,010	\$10 9270 88 \$310 200 200 \$28 11 15

<sup>\*</sup> Of no marketable value.

COUNTY OF PLYMOUTH. TOWN OF EAST BRIDGEWATER - Continued.

Dr. Arerona . 100 De accorner	Opentit	Value	PROPROTE AND DR. NORTH	Ougstite	Volum
PRODUCTS AND PROPERTY.	Quantity	Value	PRODUCTS AND PROPERTY.	Quantity	Value
Nursery Products.		\$2,540	Vegetables.		\$3,945
Shrubs,	660	100	Asparagus, b'nch's	166	25
Trees, fruit	600 13,000	150 2,240	Beans, bu. string and shell . bu.	101 45 1/2	224 38
ornamental	500	50		651/2	39
			Cabbage, heads	3,605	237
Poultry Products.		\$3,483	Carrots, hu. Celery, b'nch's	$\frac{31}{760}$	12 70
Eggs doz.	11,639	2,870	Corn, green bu.	382	294
Eggs, doz. Manure, hen and bird . bu.	749	241	Cucumbers, bu.	5	4
Poultry, dressed : chickens, 108.	1,938	352	Lettuce, heads Onions, bu.	$\frac{20}{212}$	211
Poultry, dressed : other than chickens, geese, and tur-			Parsnips, bu.	10	6
keys, lbs.	185	20	Pease, bu.	2	2
			green bu. Potatoes, bu.	$\frac{169}{3,293}$	208 1,938
Wood Products.		\$9,599	Potatoes,   bu.   Potatoes,   lbs.   Rhubarb,   lbs.   Rhubarb,   bu.   Spinach,   bu.   Squashes,   lbs.   Tomatoes,   bu.   Turnips, table   bu.   Yot classified,	36,200	239
Ashes (sale), bu.	53	7	Rhubarb, lbs.	350	11
Ashes (sale), bu.  (use), bu.  Fence rails (sale),	595 200	179 12	Spinach, bu. Squashes, lbs.	$\frac{10}{15,016}$	198
(use),	550	23	Tomatoes, bu.	120	88
Firewood (sale), cords	1,115	3,356	Turnips, table bu.	99	53
(use), cords	5201 <sub>2</sub> 526	1.513 4,206	Not classified,	-	40
(use), M ft.	112	297			ĺ
Frence rans (sane), (use), (use), cords (use), cords (use), cords (use), (use), M ft.  Lumber (sale), M ft.  Posts, fence (sale), (use)	30	6	Property.		
(use),	110	20	Land. acres	4.5491	\$110,541
			Cultivated:		
Other Products.		\$138	Hay (used for), acres	7801g	33,183
Evergreen goods,	_	80	Principal crops (used for), acres Market gardens, acres	14734	7,324 82
Seeds, grass bu.	16	44	Nurseries, acres	434	737
millet bu.	4	14	Orehards acres	381 <sub>3</sub>	2,366
			Nurseries, acres Orchards acres Seed gardens, acres Other cultivated, acres	$\frac{1}{7}$	82 350
Cereals.		\$1,287	Other cultivated, acres		
Barley bu.	20	12	Uncultivated:		
Buckwheat, bu. Corn, Indiau bu.	12	15 980	Permanent pasture, acres	1,105	16,465
pop bu.	95	72	Other unimproved, acres Unimprovable, acres	106 9	1,011
Rye, bu.	156	208	Mines, quarries, pits, etc., acres	4,12	55
Finite Point of Wido		60 501	Woodland:		
Fruits, Berries, and Nuts.		\$2,581	Over 30 years' growth, . acres	213	9,234
Apples, bu. Blackberries, qts.	5,227	1,611 10	Of 30 years or less, acres	1,451%	23,132
Blueberries, qts.	80	7	From seeds or transplanted seedlings, acres	664	16,510
Cherries bu.	1	3 7	Beedings, acres	004	10,010
Crab-apples, bu. Cranberries, bbls. Currants, qts. Grapes, bu.	32	179	Buildings.		\$103,057
Currants, qts.	213	17	75	73	62,702
Grapes, bu.	246	186	Barns,	76	26,143
Huckleberries, qts.	75 630	6 48	Carriage-houses,	30	2,992
Malana	77	8	Granaries,	13 22	685 613
Pears, bu.	21612	213 14	Ice-houses,	3	100
Ouinces bu.	7 3	7	Outbuildings,	4	65 3,06 <b>7</b>
Raspberries, qts.	32	8	Shops.	48 15	1,165
Shellbarks, bu.	21 <sup>1</sup> 3 1,424	40 200	Other buildings,	-	5,525
Metons	120	17	Dwelling-houses, Barns, Carriage-houses, Granaries, Iten-houses, Ice-houses, Outbuildings, Sheds, Sbops, Other buildings,		
•			Machines, Implements, etc.		§11, <b>1</b> 03
Hay, Straw, and Fodder.		\$13,654	Carts, wagons, harnesses, etc.,	_	7,555
Hay, clover tons	312	55	Cultivators,	51	214
English tons	498	9,777	Feed cutters,	14 48	56 297
meadow tons	221	2,307	Harrows,	14	63
millet tons not classified, tons	2 12	30 171	Hay tedders,	4	120
Straw, tons	10	167	Horse hoes,	8 28	39 39 <b>6</b>
Fodder, barley tous	1	15	Horse rakes,	_	648
corn tons	101 43	416 404	Mowing machines,	32	1,042
	732	108	Plows,	118	$\frac{501}{32}$
rye tons	412	121 83	Other machines,	_	140
Beets (for stock) bu.	0.50			1	
	250				
Beets (for stock), bu. Turnips (for stock), bu.			Domestic Animals, etc.		\$20,369
Beets (for stock), bu. Turnips (for stock), bu.  Meats and Game.		\$3,674	Bees (swarms of),	13	58
Beets (for stock), bu. Turnips (for stock), bu.				1	

# AGRICULTURAL PRODUCTS AND PROPERTY—Continued. COUNTY OF PLYMOUTH. TOWN OF EAST BEIDGEWATER—Concluded.

PRODUCTS AND PROPERTY.	Quantity	Value	PRODUCTS AND PROPERTY. Quantity	Value
Domestic Animals, etc Con.			Aggregates.	
Ducks,	43 26	821	Products.	\$65,956
Heifers,		612		
Hens and chickens,	3,252	1,941	Animal products,	4,358
Hogs,	7.7	1,006	Clothing, needle-work, etc.,	460
Horses,	88	6,605	Dairy products,	18,667
Milch cows,	165	6,780	Food products,	
Oxen,	30	2,125	Greenhouse products,	510
	61	286	Hothouse and hothed products,	35
Other animals,	-	209	Liquors and beverages,	
			Nursery products,	2,510
			Poultry products,	3,483
Fruit Trees and Vines.		\$6,245	Wood products,	9,599
Apple,	2,136	4,244	Other products,	138
Butternut.	5	4,274	Cereals,	1,257
Cherry,	18	85	Fruits, berries, and nuts,	2,581
Chestnut,	10	1	Hav, straw, and fodder,	13,654
Crab-apple,	6	15	Meats and game,	3,674
Cran-appie,	3	15	Vegetables,	3,945
Hickory,	4	1.7		,
Peach,	558		Property.	\$251,315
Pear,		1,264		
Plum,	20	41	Land,	110,541
Quince,	18	34	Buildings,	103,057
Shellbark,	98	203	Machines, implements, etc.,	
Walnut,	6	6	Domestic animals, etc.,	
Grape vines,	364	378	Fruit trees and vines,	6,245

#### COUNTY OF PLYMOUTH. TOWN OF HALIFAX.

Products.			Nursery Products.		\$202
Animal Products.		\$3,840	Shrubs,	1,500	200
Beeswax (usc), lbs.	4	1	Vines,	20	2
Calf skins,	2	3	Poultry Products.		\$4,430
Candles (use), lbs.	20	2 12		16,230	
Hides,	7 78	12	Eggs, doz.	10,250	3,78
Honey, lbs. Manure, cords	611	3,713	Manure, hen and bird bu.	1,195	436
Pelts,	34	18	Poultry, dressed : chickens, lbs.	1,108	220
Wool: other than merino		1 1	•	1	
or Saxony, lbs.	376	75	Wood Products.		\$14,431
Clothing, Needle-work, etc.		\$847	Ashes (sale), bu.	6	2
		\$341	(use), bu. Charcoal (sale), bu.	935 8,460	311
Clothing (including "work		F0.2	Charcoal (sale), bu. Fence rails (sale),	1,350	1,041
on"),	_	796 51	(use),	400	23
mats (memaning "work on ), .	_	31	Firewood (sale), cords	710	2,098
Dairy Products.		\$10,737	(use), cords	648	1,246
D .	3,322	955	Hoop poles (sale),	8,000	29
Butter (sale), lbs. (nse), lbs.	6,549	1.843	Lumber (sale), Mft.	982	9,076
Cheese (sale), lbs.	940	143	(use), M ft.	50	149 100
(use), lbs.	723	102	Pifes (sale),	550	96
Cream, gals.	100	40	(use),	451	59
Milk, gals.	45,612	7,654	Shingles (sale), M	47	141
Food Products.		\$794	Wooden Goods.		\$9
Canned fruit (use), lbs.	2,710	495	Axe handles (sale),	36	9
Catsup (use), qts.	63	16			
Dried fruit (sale), lbs.	125	11	Other Products.		\$341
Ice, (use), lbs.	1,347 64	106 126	Evergreen goods,	- 1	5€
Pickles (use), bbls.	3	27	Soft soap (sale), bbls.	36	289
Vinegar (sale), gals.	40	10	, , , , , , , , , , , , , , , , , , ,	1	** 000
(use), gals.	8	3	Cereals.		\$1,068
			Barley, bu.	8	8
Greenhouse Products.		\$2,201	Buckwheat, bu. Corn, Indian bu.	12	13
Flowers, leaves, and vines, cut .	-	1,000	Corn, Indian bu.	1,328	879 42
Plants, flowering and other	-	1,201	Oats, bu.	88	45
Hothouse and Hothed Products.		\$283	Rye, bu.	91	81
Cabbage plants,	1,800	12	Fruits, Berries, and Nuts.		\$3,299
Celery plants,	10,000	50	' '	1 1	
Tomato plants,	11,620	221	Apples, bu.	3,62012	1,259
	1		Blackberries, qts. Blueberries, qts.	32 50	3 5
Liquors and Beverages.		\$635	Cherries, bu.	$\frac{30}{2}$	5
Cider (sale), gals.	45	5	Crab-apples, bu.	41,	7
(use), gals.	4,453	606	Cranberries, bbls.	67	430
Cider, boiled (use), gals.	15	5	Currants, qts.	210	16
Wine (use), gals.	13	19	Gooseberries, qts.	32	1

COUNTY OF PLYMOUTH. TOWN OF HALIFAX - Concluded. .

PRODUCTS AND PROPERTY.	Quantity	Value	PRODUCTS AND PROPERTY.	Quantity	Value
Fruits, Berries, and Nuts - C	on.		Buildings - Con.		
Grapes, bu.	/ 30	\$67	Granaries,	6	\$275
lbs		62	Grist and saw mills,	7	1,950
Huckleberries, qts Melous,		569 38	lee-houses,	5 53	130 1,087
Peaches, bu.	15	2	Sheds,	46	1,220
Pears, bu.	51 16	85	Shops,	24	1,505
Plums, bu. Raspberries, qts		13	Stables,	3 4	725 200
Strawberries,		694	Other buildings,	-	2,110
Thimbleberries, qts		22			
Hay, Straw, and Fodder.		\$13,738	Machines, Implements, etc.		\$9,333
	_   · _ ·		Carts, wagons, harnesses, etc		5,295
Hay, clover tor Euglish tor		91 9,123	Cultivators,	48 5	182 25
meadow tor	s 2551	2,468	Harrows,	87	201
millet tor		112	Hay cutters,	21	89
not classified, tor Straw, tor		102 128	l llorse hoes,	16	30 267
Fodder, barley tor	s 3	17	Implements,	_	813
corn tor		465	Mowing machines	28	843
dry tor		253 775	Plows,	91 8	397 42
rye tor	s 213	50	Other machines,	-	150
Beets (for stock), bn.	41)	12			-
Turnips (for stock), bu.	467	112	Domestic Animals, etc.		\$19,543
Meats and Game.	1.	\$2,308	Bees (swarms of),	9	57
Beef, lbs	5,029	349	Calves	22 29	195 553
Mutton,		223	Ducks,	46	18
Pork, lbs	21.636	1,286	Heifers,	25	467
Veal, lbs	. 3,646	445	Hens and chickens,	5,124 31	2,569 459
Vegetables.	١	\$6,775	Horses,	91	8,250
Asparagus, b'n	ch's 64	7	Milch cows,	124	4,733
Beans, bu	171	350	Oxen,	18	1,335
string and shell . bu.	11413	124	Pigeons,	113 52	19 206
Beets, table bu. Cabbage, her	ds 6,632	87 250	Sheep: other than merino or		
Cabbage, hea Carrots, bu	20	10	Saxony,	28	120
Cauliflower, he:	ds   100	25	Steers,	8	310 222
Celery, b'n		5 236	Other minimus,		
Corn, green bu Cucumbers, bu		46	Fruit Trees and Vines.		\$5,996
•	10,450	116	Apple,	3,045	4,595
Horse radish, lbs	500	10	Butternut,	8 20	15 36
Lettuce, her Onions, bu.		43 140	Crab-apple,	18	28
Parsley, bu.		100	Hickory,	3	3
Parsnips, bu.		25 1	Peach,	$\frac{120}{281}$	71 431
Pease, bu green bu		754	Plum,	110	95
Potatoes,		2.923	Quince	13	14
Pumpkins, ibs		301	Shellbark,	6 23	30
Radishes, b'n Rhubarb,		15 12	Grape vines,	759	607
Squashes,		139			
Tomatoes, bu		52			1
Turnips, table bu.	1,527	956	Aggregates.		
Property.			Products.		\$65,940
Land. acr	es 7.9721.	\$151,866	Animal products,		3,840
Cultivated:	' '		Clothing, needle-work, etc., .		847
Hay (used for) acr		25,016	Dairy products,		10,737
Principal crops (u-cd for), acr Market gardens, acr	28 1007 28 7	3,196	Food products,		794 2,201
	es Si	115	Hothouse and hothed products,	• •	253
Orchards, acr	rs   781,	2.570	Liquors and beverages		635
Seed gardens, acr Other cultivated, acr			Nursery products,		
	109.2	7,004	Wood products,		
Uncultivated : Permanent pasture, acr	es 1.3031,	14,050	Wooden goods,		9
Other unimproved, acr	es 1,3001	9,999	Other products,		344 1,068
Other unimproved, act Unimprovable, act Mines, quarries, pits, etc., . act	es 1971 <sub>2</sub>		Fruits, berries, and nuts.		2 289
	es 10	80	Hay, straw, and fodder,		13,738
Woodland:	2012	01.000	Meats and game,		2.308
Over 50 years' growth, acr	es 6843 g		Hothouse and hotbed products, Liquors and beverages, Liquors products, Poultry products, Wood products, Wooden goods, Other products, Cereals, Fruits, berries, and nuts, Hay, straw, and fodder. Ments and game, Vegetables,		6,775
Of 30 years or less, acr Not classified, acr	$\frac{1,9997}{8}$ es $\frac{1,2117}{8}$		Property.		\$276,820
		207.000	Land.		151 866
Building s.			Land, Buildings, Machines, implements, etc., Domestic animals, etc., Fruit trees and vines,		91,082
Dwelling-houses,	102	55,950	Machines, implements, etc.,		8,853
Barns,	100	23,305	Pomestic animals, etc.,		19,543 5,996
Carriage-houses	33	2,625			

COUNTY OF PLYMOUTH. TOWN OF HANOVER.

PRODUCTS AND PROPERTY.	Quantity	Value	PRODUCTS AND PROPERTY.	Quantity	Value
Products.			Hay, Straw, and Fodder - Con.		
Animal Products.		\$5,626	Fodder, rye tons	412	
Honey, bs.	465	99	Beets (for stock) bu.	10 90	. 6 25
Manuie, cords	(4:14)	5,451	Turnips (for stock, , bu.	90	20
Wool; other than merino	1-5	10	Meats and Game.		\$4,367
or Sazony, lbs.	175	46	Beef,	28,150	2,104
Dairy Products.		\$20,210	Mutton, lbs.	240	50
Butter (sale), lbs.	7,232	2,210	Pork,	34,591 1,155	2,105 108
(use , lbs.	7,463	2,156	Veal, lbs.	1,150	100
Cheese (use), lbs. Milk, gals.	68,658	10 15,804	Vegetables.		\$5,412
Mirk,	60,950	10,304	Asparagus, b'nch's	445	72
Food Products.		\$836	Beans, bu.	27	65
Canned fruit (use), lbs.	10	1	string and shell bu. Beets, table bu.	130	68 162
Dried fruit (use), lbs.	20	2	Cabbage, heads	5,250	244
lce, tons Pickles use , bbls.	150 6	600 42	Carrots, bu.	- 6	
Vinegar (sale), gals.	700	175	Celery, b'uch's	100 151	12 151
(use,, gals.	80	16	Corn. green bu. Cucumbers, bu.	2	1
Timona and P. senagea		\$252	Lettuce, heads	50	1
Liquors and Bererages.	0 100		Onions, bu.	17 8	17
Cider (use), gals.	2,430	252	Onions, bu. Parsnips, bu. Pease, bu.	5	5
Popitry Products.		\$7,423	green bu.	252	426
	24,628	5,983	Potatoes, bu.	3,440	2,140
fancy doz.	200	600	Pumpkins, lbs. Rhubarb, lbs.	2,500 25	20
Eggs, doz. fancy doz. Feathers, lbs. Manure, hen and bird . bu.	1.000	125	Squashes, lbs.	8,650	101
Poultry, dressed ; chickens, 1bs.	1,716 526	546 107	Tomatoes, bu.	5	3
Coultry, dressed turkeys, . Ibs.	160	25	Turnips, table bu.	125	$\frac{61}{1,820}$
Poultry, dressed ; other than			Not classified,		1,020
chickens, geese, and tur- keys, lbs.	214	37			
Ecje,			Property.		
Wood Products.		\$16,316	Land. acres	6,9353	8202,847
Ashes (use), bu.	15	4	Cultivated:		
Butts, white oak (sale), . cords	1.000	12	Hay (used for), acres	1,042 %	51,929
Finewood (sale),	1,600 2,992	93 7,273	Principal crops (used for), acres	105 4	
Firewood (sale), cords (use), cords	554	1,659	Market gardens, acres Orchards, acres	27	632 2,000
Logs, box-board sale), . cords	928	3,084	Other cultivated, acres	65	5,465
Logs, shingle sale) cords	148	635 24			
Lumber (sale), M ft.	504	3,028	Uncultivated:	1,394	27,553
Lumber (sale), M ft. (use,, M it.	6	74	Permanent pasture, acres	277	2,479
Posts, fence (sale),	1,050	135 180	Other unimproved, acres Unimprovable, acres	7112	615
smilgles (sae), $\mathbf{M}$	40	112	Mmes, quarries, pits, etc., . acres	112	190
			Woodland:		
Cercals.		\$1,110	Over 3) years' growth, acres	84813	43,122
Corn, Indian bu.	1,337	914	Of 30 years or less, acres	2,204 %	45,576
Oats, bu.	18* 45	50 20	Not classified, acres	830	22,255
Rye, bu.	127	126	Buildings.		\$151,413
	1		Dwelling-houses,	111	121,425
Fruits, Berries, and Nuts.		\$2,857	Barns,	78	51,940
Apples, bu.	6,430	1,603	Carriage-houses,	2 ) 17	1.490
Cherries, bu. Citron,	5 300	5 30	Granaries,	21	1,373
Cranberries, bbb.	35	152	Outbuildings,	46	1,928
Currants,	200	40	Sheds,	17	1,035
Grapes, bu. /	451 <sub>2</sub> 200	72 10	Shops,	11 25	1,020 $15,476$
Huckleberries,	100	6	Storchouses,	ن	365
Pears, bu.	207	227	Other buildings,	-	1,300
Raspberries,	100	25 5	Machines, Implements, etc.		\$15,726
Strawberries,	3,650	682			9,596
			Carts, wagons, harnesses, etc.,	43	243
		\$15,509	Feed cutters,	7	28
Hay, Straw, and Fodder.	712	30	Harrows,	43	311 29
llay, clover tons		14,232	Hay cutters,	5 15	647
Hay, clover tons English tons				s s	51 51
Hay, clover tons English tons meadow tons	204 44	2,089 773	Horse hoes,		
Hay, clover	204 44 1813	773 320	Horse hoes,	23	436
Hay, clover         tons           English         tons           meadow         tons           millet         tons           not classified         tons           Straw         tons	204 44 1815 6	773 329 120	Horse rakes,	23	436 1,222
Hay, clover         tons           English         tons           meadow         tons           millet         tons           not classified         tons           Straw         tons           Fodder, barley         tons	204 44 1815 6	773 329 120 16	Horse rakes,	23 82	436 1,222 1,545
Hay, clover         tons           English         tons           meadow         tons           millet         tons           not classified         tons           Straw         tons	204 44 1815 6	773 329 120	Horse rakes,	23	436 1,222 1,545 708 40 570

#### COUNTY OF PLYMOUTH. TOWN OF HANOVER — Concluded.

l'hoducts and Property.	Quantity	Value	PRODUCTS AND PROPERTY. Qua	intity	Value
Pomestic Animals, etc.		\$29,886	Fruit Trees and Vines - Con.		
Bees (swarms of),	32 5 66	183 101 842	Shellbark,	1 136	\$5 311
Dogs,	10 13 13	475 130 32	Aggregates.		
Heifers,	45 5,475	815 2,655	Products.		\$83,248
Hogs, Horses, Lambs, Milch cows, Oxen, Pigcons, Pigs, Sheep: other than merino or	64 108 5 198 26 510 68	879 10,715 25 9,080 1,875 275 273	Animal products, Dairy products, Food products, Liquors and beverages, Poultry products, Wood products, Cereals, Fruits, berries, and nots,	:	\$36 252 7,423 16,316 1,110
Saxony,	60	205 326	Hay, straw, and fodder,		18,839
Other animals,	ļ	\$8,738	Hay, straw, and fodder, Meats and game,	:	4,367 5,412
Apple,	2,368	6,791	Property.		\$438,610
Cherry,	10 2 68 434 1	10 4 33 1,582 2	Land, Buildings, Machines, implements, etc., Domestic animals, etc., Fruit trees and vines,	:	181,413 15,726 29,886

#### COUNTY OF PLYMOUTH. TOWN OF HANSON.

Products.			Poultry Products.		\$10,386
Animal Products.		\$3,797	Eggs, doz.	37,069	8,523
Beeswax (sale),	10	4	Feathers, lbs.	200	35
(use), lbs.	1	i	Manure, hen and bird . bu.	2,867	819
Hides,	$\frac{1}{2}$	7	Poultry, dressed : chickens, lbs. Poultry, dressed : other than	1,928	448
Honey, lbs.	200	44	ehickens, geese, and tur-		
Manure, eords	606,12	3,741	keys, lbs.	1,700	261
Clothing, Needle-work, etc.		\$1,271	Wood Products.		\$9,693
Boots (including "work			Ashes (sale), bu.	59	16
on"), pairs	50	20	(use), bu.	27.1	77
Clothing (including "work		1	Fence rails (sale)	2,025	123
on"),	-	333	(use),	150	9
on"), Shoes (including "work	F 0.50	010	Firewood (sale), cords	821	2,657
on''), pairs	7,356	918	$(use), \dots cords$ Lumber $(sale), \dots M$ ft.	$\frac{6261_2}{686}$	1,938 4,585
	1		(use), M ft.	4	50
Dairy Products.		\$13,409	Posts, fence (sale),	1.087	152
Butter (sale), lbs.	4,802	1,286	(use),	60	11
(use), lbs.	5,413	1,464	Shingles (sale), M	23	75
Cheese (sale), lbs.	146	20			4.00
(use), lbs.	100 1,009	14	Other Products.		\$67
Cream, gals.	49,155	827 9,798	Hops, lbs. Roots and herbs, medicinal	10	4
Milk, gals.	43,133	3,190		l l	
	i	A 170	and aromatic bbls.	14	3 56
Food Products.		\$476	Soft soap (sale), bbls. (use), bbls.	14	2
Canned fruit (use), lbs.	1,191	178	Tobacco, lbs.	28 2	2
Dried fruit (sale), lbs.	686	59			_
(use), lbs.	120 20	11 52	Cercals.		\$554
Ice, tons Vinegar (sale), gals.	847	174	Buckwheat, bu.	28	42
(use), gals.	10	2	Corn, Indian bu.	554	370
(use), guis.	1	~	pop bu.	1	3
a		\$5	Oats, bu.	190	93
Greenhouse Products.		1	Rye, bu.	43	32
Plants, flowering and other .	-	5	Wheat, bu.	15	14
Hothouse and Hothed Products.		\$4	Fruits, Berries, and Nuts.		\$4,933
Cabbage plants,	1.000	3	Apples, bu.	5,750	2,039
Tomato plants,	60	1	Blackberries, qts.	85	11
			Blueberries, qts.	1,187	99
Liquors and Beverages.		\$937	Butternuts, bu.	4	2 34
	i		Cherries, bu.	16 4	54 5
Cider (sale), gals.	3,432 1,954	454 227	Crab-apples, bu. Cranberries, bbls.	29834	1,334
(use), gals. Wine (sale), gals.	210	242	Currants, qts.	440	45
Wine (sale), gals. (use), gals.	12	14	Gooseberries,	128	13
(use), gais.	1 ~	1.7	doorestrice, que	1	

COUNTY OF PLYMOUTH. TOWN OF HANSON—Couclided.

PROPUCTS AND PROPERTY.	Quantity	Value	PRODUCTS AND PROPERTY.	Quantity	Value
Fruits, Berries, and Nuts-Con.			Enildings - Con.		
Grapes, bu. (	821,	\$137	Hen-houses,	176	\$3,879
lbs. )	771	47	Icc-houses,		110
Huckleberries, qts.	2,553	217	Outbuildings,	30	838 975
Melons,	4::0	41	Sheds,	27	4.196
Peaches, bu. Pears, bu.	79	86	Stables,	16	5,225
Plums, bu.	• • • • • • • • • • • • • • • • • • • •	30			-,
Quinces, bu.	200	1	Machines, Implements, etc.		\$11,737
Raspberries, qts.	220	37	Carts, wagons, harnesses, etc.,		7,715
Shellbarks, bu. Strawberries, qts.	3,869	6 738	Cultivators,	35	157
Thimbleberries, qts.	57	9	Feed cutters,	9	49
•	}	!	Harrows,	44 13	305 38
Hay, Straw, and Fodder.		\$13,819	Hay tedders,	6 3	230 52
Hay, clover tons English tons	9 5551g	174 10,797	Horse hoes,	22	322
meadow tons	147	1,500	Implements,	-	1,001
millet tons	12	223	Mowing machines,	18	884
not classified, tons	14	154	Plows,	106	553
Straw, tons	1	16	Other machines,	-	311
Fodder, barley tons	11 <sub>2</sub> 293 <sub>4</sub>	22 248			
dry tons	29%	95	Domestic Animals, etc.		\$30,064
oat tons	20	303	Bees (swarms of),	33	150
rye tons	21/2	32	Bulls,	5	133
sorghum tons	21	95	Calves	16 41	196 543
Beets (for stock), bu. Turnips (for stock), bu.	204 331	77 83	Dogs,	144	126
Turmps (for Flock), bu.	001	00	Geese,	45	82
Meats and Game.		\$1,812	Guinea fowls,	16	5
Beef, lbs.	2,900	226	Heifers,	25	648
Pork,	22,938	1,586	Hens and chickens,	10,022	5,936 1,312
		1	Horses,	150	14,530
Vegetables.		\$6,030	Milch cows,	120	5,334
Asparagus, b'nch's		4	Oxen,	9	700
Beans, bu.	75	152	Pigeons,	812	102
string and shell . bu.	1354	179	l'igs,	58	244 23
Beets, table bu. Cabbage, heads	74 8,004	62 335	Other animals,	_	
Carrots, bu.	36	23	Fruit Trees and Vines.		\$7,625
Celery, b'neh's	125	12		0.004	
Corn, green bu.	17712	134	Apple,	3,034	6,024 1
Cucumbers, bu.	6812	63	Apricot,	13	30
Lettuce, heads	768 200	10	Cherry,	33	95
Parsnips, bu.	43	31	Crab-apple,	14	25
Pease, green bu.	23913	296	Hickory,	10	16
Peppers, bu.	5	8	Mulberry,	107	101
Potatoes, bu.	4,000	2,419	Peach,	432	593
Pumpkins, lbs. Rhubarb, lbs.	33,325 195	208	Plum,	44	117
Squashes, lbs.	18,300	228	Quince,	121	62
Tomatoes, bu.	79	81	Shellbark,	3	8
Turnips, table bu.	789	385	Walnut,	1 1	549
Not classified,	-	1,353	Grape vines,	457	349
Property.			Aggregates.		1
Land. acres	9,315	\$237,713			007 100
Cultivated :			Products.		\$67,193
Hay (used for), acres	1,1921	57,496	Animal products,		3,797 $1,271$
Principal crops (used for), acres Market gardens, acres	13734	7,787 87	Clothing, needle-work, etc.,		13,409
Orchards, acres	491	3,004	Food products,		476
Other cultivated, acres	461,7	2,606	Greenhouse products,		5
			Hothouse and hothed products, .		4
Uncultivated:	1,3891	21,880	Liquors and beverages,		937
Permanent pasture, acres Other unimproved, acres	288	6,000	Poultry products,		9,693
Unimprovable, acres	150	1,045	Other products,		67
Mines, quarries, pits, etc., acres	16	560	Cereals,		554
			Fruits, berries, and nuts,		4,983
Woodland:	0.10137	70,499	Hay, straw, and fodder,		13,819 1,812
	2,121°( 3,8923 <sub>1</sub>		Meats and game,		6,030
Over 30 years' growth, . acres	1 */, */1	00,100			}
Over 30 years' growth, acres Of 30 years or less, acres			Property.		\$450,312
Over 30 years' growth, acres Of 30 years or less, acres	1	\$163,173	1		1
Over 30 years' growth, acres Of 30 years or less, acres  Buildings.  Dwelling-houses,	132	111,968	Land,		
Over 30 years arrowth, acres Of 30 years or less, acres  Buildings.  Dwelling-houses, Barns, Barns, acres	132 119	111,968 32,890	Land,		163,173
Over 30 years' growth, acres Of 30 years or less, acres  Buildings.  Dwelling-houses, Barns, Carriage-house-house-hou	132 119 16	111,968 32,890 1,776	Land,	: :	237,713 163,173 11,737 30,064
Over 30 years growth, acres Of 30 years or less, acres  **Eaildings**  Dwelling-houses, Barns,	132 119	111,968 32,890	Land,		163,173

COUNTY OF PLYMOUTH. TOWN OF HINGHAM.

	1	1			1	
PRODUCTS AND PROPERTY.	Quantity	Value	PRODUCTS AND PROPE	RTY.	Quantity	Value
Products.			Cereals - Con.			
Animal Products.	į., .	\$5,028	Oats,	bu.	10	\$
Calf skins,	53	72		. bn.	190	15
Hides,	1	2	T 11 D 1			
Ioney, lbs.	60	13	Fruits, Berries, and 2	uts.		\$3,02
danure, cords	864	4,707		bu.	2,967	1,66
elts	44	17	Blackberries,	qts.	87	
Wool: other than merino or Saxony, lbs.	934	217		qts. bu.	325 3	3
or saxony, 198.	304	211	Citron	lbs.	625	1
Dairy Products.		\$22,367		bu.	2	-
Sutter (sale), lbs.	4,871	1,484	Cranberries,	bbls.	8 %	5
(use), lbs.	2,510	841		gts.	351	4
Cream, gals.	75	40	Grapes,	bu.	3014	
filk, gals.	91,386	20,002	Huckleberries	lbs. \qts.	3,590 400	1
			Melons,	qıs.	989	10
Food Products.		\$234	Peaches,	bu.	112	•
Canned fruit (sale), lbs.	50	8	Pears,	bu.	$54\hat{1}_{2}^{1}$	51
(use), lbs.	80	20	Plums,	. bu.	3	
Catsup (use)	- 5	2		qts.	55	1
lorse radish, grated (use), bot's	5 6	$\frac{1}{2}$		bu.	1.071	
ce, tons Pickles (sale) bbls.	11	58	Strawberries,	qts.	1,974	33
ce, tons Pickles (sale), bbls. (use), bbls.	0/	2	Hay, Straw, and Fod	der.		\$25,43
Vinegar (sale), gals.	579	110	-	tons	6	11
(use), gals.	105	31	English	. tons	839	16,98
Consulation Design		6002		tons	124	1,28
Greenhouse Products.		\$992		tons	15%	27
lowers, leaves, and vines, cut.	-	550		tons tons	104 391 <sub>2</sub>	1,09
lants, flowering and other .	-	442		tons	17	3
Hothouse and Hothed Products.		\$92	Fodder, barley	tons	3	
				tons	377	3,8
labbage plants,	12,000	36		tous	912	1.
Comato plants,	3,812	56		tons.	3	
				. bu.	2.018	50
Liquors and Beverages.		\$170	Turnips (for stock), .	bu.	1,138	30
Cider (sale), gals.	885	122	Meats and Game.			\$4,51
(use), gals.	398	39	Beef,	lbs.	8,255	67
Wine (use), gals.	6	9		lbs.	1.160	
37 D 3		A200	Pork,	. Ibs.	52,703	3,00
Nursery Products.		\$302	Veal,	. lbs.	6,565	68
Prees, fruit	68	102 200	Vegetables.			\$11,83
Vines,	200	200	-	b'neh's	7,682	75
Poultry Products.		\$2,510	Beans,	bu.	1331/	30
•	8,610	1,946	string and shell	. bu.	71	10
Eggs, doz.	419	241		bu.	2	
oultry, dressed : chickens, lbs.	2,367	317	Beets, table	bu.	505	2.
oultry, dressed ; other than	1			. heads . bu.	16,116 1,671	1,3
chickens, geese, and tur-				heads	5,200	4
keys, lbs.	50	6	Celery,	h'nch's	68	
Wood Products.		\$2,588	Corn, green	bu.	489	4
			Cucumbers,	bu. }	65	
Ashes (sale), bu.	19 52	5	Lattuca	hos 1-	2,380	:
(use), bu. Tence rails (sale),	300	20 12		heads bu.	1,124 524	3
Firewood (sale), cords	453	1,783		bu.	1	٥
(use), cords	182	650	Parsnips,	bu.	4212	:
ogs (sale), M ft.	20	100	Pease,	. հա.	11	
umber (sale), M ft.	4	40		bu.	453	6
osts, fence (sale),	70 40	21		bu.	8 773	
(use),	40	7		lbs.	6,778 29,410	4,4° 2.
Wooden Goods.	1.	\$9		lbs.	655	-
	0.1	- 1	Spinach,	bu.	100	
xe handles (use),	24 20	5 3	Squashes,	lbs.	59.065	6
tommer nanures (sare),	20	"	Tomatoes	bu.	628	3
Other Products.		\$2,957		bu.	754	3:
Iarnesses (sale),	5	100	Not classified,	•	-	18
(use),	2	75	Property.			
lotbed mats (sale),	25	46	_	0.08	0.001	500# F
lanure, sea cords	317	1,007	Land.	acres	6,691%	\$237,50
eeds, garden, field, and				acres	795%	65,73
flower lbs.	1,608	1,729	Principal crops (used for),	acres	1634	13,0
Clause - 1 -		01.0==	Market gardeus,		160 g 39 g	4,0
Cereals.		\$1,377	Nurseries,	acres	11/2	20
Barley, bu.	15	9	Orehards,	acres	32	2.56
	1 0 = 0	1,102	Seed gardens,	acres	9	- 60
Corn, Indian bu.	1,870 92	108		acres	12178	7,61

#### COUNTY OF PLYMOUTH. TOWN OF HINGHAM - Concluded.

PRODUCTS AND PROPERTY.	Quantity	Valne	PRODUCTS AND PROPERTY. Quantity	Value
Land - Con.			Domestic Animals, etc Con.	
Uncultivated:	1		Lambs,	\$59
Permanent pasture, acres	2.614%	\$75,043	Lambs,	9,77
Other unimproved, acres	Istica	6,515	Oxeu, 10	81
Unimprovable, acres	8614	3,650		2,31
		· '	Sheep: other than merino or	-/
Woodland:			Saxony, 183	91
Over 30 years' growth, . acres	1,01937		Other annuals,	40
Of 30 years or less, acres	1,62232	25,790		
	1		Fruit Trees and Vines	\$10,05
Buildings.		\$180,850	Apple, 1,538	5.35
Dwelling-houses,	7.4	117,000	Cherry, 50	5
Barns,	75	43,550	Chestnut, 8	2
Carriage-houses,	23	3,980	Crab-apple, 6	
Granaties	12	1,000	Hickory, 2	
Greenhouses,	8	2,500	Mulberry, 8	
Hen houses,	17	1,550	Peach,	49
Outbuildings,	41	2,385	Pear,	3,41
Sheds,	33	2,555	Plum,	3
Sheps,	5	3,320	Quince,	1 3
Stables,	11	1,035	Shellbark,	10
Storehouses,	ີ <u>ວ</u>	340 1,035	Grape vines	44
Other buildings,	_	1,000		
Machines, Implements, etc.		\$12,243		
Carts, wagons, harnesses, etc.,		6,940	Aggregates.	
Cultivators,	46	302	Products.	\$83,44
Feed cutters,	14	193		
Harrows,	49	416	Animal products,	5,02
Hay cutters,	17	120	Dairy products,	22,30
lay tedders,	10	315	Food products.	23
llorse hoes,	13	131	Greenhouse products	99
lorse powers,	5 19	170	Hothouse and hothed products,	17
lorse rakes,		376 926	Liquors and beverages,	30
mplements,	32	1,408	Liquors and beverages.  Nursery products, Poultry products, Wood products,	2,51
Plows,	107	650	Wood products	2,58
Seed sowers.	11	76	Wooden goods	
	1 1	190	Other products,	2.93
Other machines	1	1 100	Cereals,	1.3
Other machines,	1			4.00
·		\$35,929	Fruits, berries, and nuts,	3.05
Domestic Animals, etc.		\$35,929	Fruits, berries, and nuts,	25.43
Domestic Animals, etc. Bees   swarms of),	10	42	Hay, straw, and fodder	25.43
Domestic Animals, etc.  Bees   swarms of), Bulls.	10 11	42 525	Hay, straw, and fodder	25.43
Domestic Animals, etc. Bees  swarms of), Bulls. Calves,	10 11 50	42 525 453	Hay, straw, and fodder.  Meats and game, Vegetables,	25,45
Domestic Animals, etc. Bees (swarms of), Bulls. Calves, Cotts,	10 11 50 5	42 525 453 700	Hay, straw, and fodder	25,43 4,51 11,83
Domestic Animals, etc. Bees (swarms of), Bulls. Calves, Outs, Dows	10 11 50 5	42 525 453 700 319	Hay, straw, and fodder.  Meats and game,  Vegetables,  Property.	25,43 4,51 11,83 \$476,58
Domestic Animals, etc. Bees (swarms of), Bulls. Calves, Cotts, Doors	10 11 50 5 36 15	42 525 453 700 319 12	Hay, straw, and fodder.  Meats and game,  Vegetables,  Property.  Land,	25,43 4,51 11,83 \$476,58 237,50
Bees  swarms of), Bulls, Calves, Colts, Dous, Ducks, Heifers,	10 11 50 5 36 15 41	42 525 453 700 319 12 1,115	Hay, straw, and fodder.  Meats and game,  Vegetables,  Property.  Land,	25,45 4,51 11,83 \$476,58 207,50 180,85
Domestic Animals, etc. Bees   swarms of), Bulls. Calves, Colts, Dows.	10 11 50 5 36 15	42 525 453 700 319 12	Hay, straw, and fodder.  Meats and game,  Vegetables,  Property.  Land, Buildings,	25,45 4,51 11,83 \$476,58 237,50 180,85 12,24

#### COUNTY OF PLYMOUTH. TOWN OF HULL.

Products.			Meats and Game.		\$400
Animal Products.		\$95	Pork,	6,600	400
Manure, eords	21	95			
Dairy Products.		\$1.496	Vegetables.		\$97
Butter (sale), lbs. (use), lbs. Cheese (sale), lbs. Milk, gals.	435 815 60 4,204	139 103 8 1,246	Beans, string and shell bu. Beets, table bu. Corn, green bu. Potatoes, bu.	10 8 25 50	10 12 25 50
Poultry Products.		<b>\$1</b> 5	Property.		
Eggs, doz.	62	15			
Fruits, Berries, and Nuts.	1	\$25	Land. acres	77%	\$101,00°
Apples, bu.	75	25	Hay (used for), acres Principal crops (used for), acres	5913 413	65,000 8,000
Hay, Straw, and Fodder.		\$2,149	Market gardens, acres	1	2,000
Hay, English tons meadow tons	95 10	1,960 40	Uncultivated :		
salt tons	6	61 88	Permanent pasture, acres	7 6	14,000
Fodder, oat tons	4	65	Unimprovable, acres	0	12,000

COUNTY OF PLYMOUTH. TOWN OF HULL-Concluded.

PRODUCTS AND PROPERTY.	Quantity	Value	PRODUCTS AND PROPERTY. Quantity Value
Buildings.  Dwelling-houses,	3 4	\$5,380 3,500 1,130	Aggregates.  Products. \$4,277
Other buildings, .  Machines, Implements, etc.  Hay cutters,  Horse rakes,  Plows,  Other machines,	- 1 4 3 14 -	750 \$889 55 84 89 661	Animal products, 99 Dairy products, 1,496 Poultry products, 12 Frnits, lerries, and nuts, 22 Hay, straw, and fodder, 2,146 Meats and game, 400 Vegetables, 99
Domestic Animals, etc. Milch cows Other animals,	14 - 20	\$2,145 680 1,465 \$50	Property.         \$109,464           Land,         101,000           Buildings,         5,386           Machines, implements, etc.,         885           Domestic animals, etc.,         2,148           Fruit trees and vines,         56

#### COUNTY OF PLYMOUTH. TOWN OF KINGSTON.

Products.			Other Products.		\$29
Animal Products.		\$5,172	Corn, broom lbs.	120	12
	3	• /	Manure, sea cords		12
Hides	933	15 5,157	Soft soap (use), bbls.	6	5
Manure, cords	800	5,154	• ' '		
			Cercals.		\$1,034
Dairy Products.		\$12,678			
Butter (sale), lbs.	1,915	536	Corn, Indian bu.	1,460 37½	856 84
(use), lbs.	4,800	1,373	Pop bu. Oats, bu. Rye, bu.	80	40
Cream, gals.	102	52	Rye bu.	66	54
Milk, gals.	47,576	10,717	2.70,		"-
Food Products.		\$1,628	F 14 D 11 1 1 1 1 1 1		40.007
		. ,	, ,		\$2,281
Canned fruit (use), lbs.	464		Apples, bu.	4,073	1,477
Dried fruit (use), lbs.	12	1 005		1/2	2
Ice, tons Pickles (sale), bbls.	1,250	1,325 6	Blackberries, qts. Cherries, bu.	50	5 22
Vinegar (sale), gals.	716	140	Citron,	1,000	20
(use), gals.	471	101	Crab-apples bu.	1,000	3
(dec), gais.	1112	1 101	Crab-apples, bu. Cranberries, bbls.	251/	134
Greenhouse Products.	1	\$225	Currants, ets.	170	
			Gooseberries, qts. Grapes, bn.)	10	
Plants, flowering and other .	-	225	Grapes, bn. /	64	
			The. )	1,895	
Hothouse and Hothed Products.		\$52	Huckleberries, qts.	85 855	11 69
Cabbage plants,	320	7	Melóns,	177	216
Celery plants,	100	15	Plums, bu.	914	
Tomato plants,	1,200	30	Quinces, bu.	l i 2	2
	1		Raspberries, qts.	26	- 4
Liquors and Beverages.		\$544	Shellbarks, bu.	315	7
•		204	Strawberries, qts.	586	80
Cider (sale), gals. (use), gals.	1,914	204 250	Thimbleberries, qts.	15	3
(use), gais.	1,403	250			
Poultry Products.		\$4,774	Hay, Straw, and Fodder.		\$13,163
Faas	16,190	3,355	Hav, clover tons	201,	405
Eggs, doz. Manure, hen and bird . bu.	578	410	English tons	452	8,771
Poultry, dressed ; chickens, 1bs.	4,562	890	meadow tons	116	1,160
Poultry, dressed : turkeys, . lbs.	477	110	millet tons	7%	105
Poultry, dressed : other than			salt tons not classified, tons	146	1,415
chickens, geese, and tur-			not classified, tons	1914	211
keys, lbs.	50	9	Straw, tons Fodder, barley tons	7	112
Wood Products.		\$9,405	eorn tons	14	160
		1 * '	dus tons	9	90
Ashes (use), bu.	670 200	215 26	oat tons	19	333
Charcoal sale), bu. Fence rails (sale),	300	22	rve tons	9	167
(nsc)	332	22	Beets (for stock), bu.	214	99
Firewood (sale), cords	1,005	3,195	Turnips (for stock), bu.	830	127
Firewood (sale), cords (use) cords	590	2,093			
Hoop poles (sale),	300	1	Meats and Game.		\$2,001
Logs (sale), M ft.	106	631			
Lumber (sale), M it.	490 16	2,852 143	Beef, lbs. Mutton, lbs.	9,285	682 50
(use), M ft. Posts, fence (sale),	290	47	Pork	19.374	1.294
(use),	688	128	Pork, lbs. Veal, lbs.	3,629	365
(		-20	1	.,	

# AGRICULTURAL PRODUCTS AND PROPERTY—Continued. COUNTY OF PLYMOUTH. TOWN OF KINGSTON—Concluded.

PRODUCTS AND PROPERTY.	Quantity	Value	PRODUCTS AND PROPERTY.	Quantity	Value
Vegetables.		\$5,015	Machines, Implements, etc Con.		
Asparagus, b'neli		26	Hay tedders.	8	\$210
Beans, bu.	72	121	Horse hoes,	111	521
string and shell . bu.	65	82	Horse rakes,	19	30.
Beet greens, bu.	2	1	Implements,	-	948
Beets, table	35	29	Mowing machines,	24	1,008
'abbage, head: 'arrots, bu. 'elery b'nel	2,150	179	Plows,	91	500
'arrots, bu.	454	236	Seed sowers,	s	35
'elery b'nel	F 770	101	Other machines,	_	293
'orn, green bu.	109	111	,	i	
'orn. green bu. Cucumbers, bu. !	56	6.3	Domestic Animals, etc.		\$24,517
<u> </u>	1,214	11	Bulls,	5	140
ettuce, heads		12	Calves,	23	284
mions, bu.	20	20	Dogs,	35	500
'ease, green bu.	140	237	Ducks,	124	65
'eppers, lu.	1	1	Heifers,	114	312
'otatoes, hu.	1,982	1,303	Hens and chickens,	5,770	2,869
umpkins, lbs.	29,420	336	Hogs,	63	977
ladishes, b'nch		1 1	Horses,	106	11,925
thubarb, lbs.	475	13	Milch cows	128	5,455
thubarb, ths. pinach, but quashes, bs. Comatoes, but furnips, table bu. Not classified,	0.700	143	Oxen,	21	1,200
Comatoes,	9,720	30	Pigeons,	120	25
Curnips, table ba.		290	Pigs,	67	255
Cot alassitial	558	1,571	Steers	6	159
Not classified,	_	1,011	Turkeys,	87	120
Property.			Other animals,	-	378
			Fruit Trees and Vines.		\$12,704
Land. acres	8,727%	\$181,671		1	
Cultivated:			Apple,	2,975	9,613
Tay (used for), acres	72934	30,190	Cherry,	74	116
rineipal crops (used for), acres	715	6.869	Chestnut	6	33
farket gardens, acres			Crab-apple,	37 4	48
Orchards, acres	4978	1 2,791	Hickory,	1	4
Seed gardens, acres	18	600	Mulberry,	930	
Other cultivated, acres	145%	7,294	Peach,	704	515
** 1.1 . 1			Plum,	114	1,570 131
Uncultivated:	7 4001	62.040	Quince,	56	63
Permanent pasture, acres	1,48314	23,643	Walnut,	6	1 5
Other unimproved, acres Immprovable, acres	36413	5,588	Grape vines,	601	605
nimprovable, acres	9613	1,112 515	critice cines,	001	003
dines, quarries, pits, etc., acres	8	913			
Woodland: Over 30 years' growth, . acres	1 010	37,486	Aggregates.		
Over 30 years' growth, acres of 30 years or less, acres	1,242 3,2994	44,435	Products.		\$58,391
Not classified, acres	1,20712				
	1,201,2	10,000	Animal products,		5,172
Buildings.	1	\$200,326	Dairy products,		12,678
v		1			1,628
Owelling-houses,	139	136,975	Greenhouse products,		225
Garns,	128	41,775	Hothouse and hothed products, .		52
Carriage-houses,	17	990	Liquors and beverages, Poultry products,		544
ranaries,	17	900	Poultry products,		4,774
		8,950	Wood products,		9,405 29
	115	4 411	Caroule		
ce-houses,		4,411	Cereals,		1.034 2.251
ce-houses,			Fruits, berries, and nuts,		13.163
ce-houses,	50	1,430			2,391
ce-houses	50 25	2,250	Ments and came		
ce-houses,	50	2,250 800 1,790	Meats and game,	: :	
ce-houses, unbuildings, leds, hops, torchouses, other buildings, .	50 25 3 -	2,250 800 1,790	Meats and game,	: :	5,015
ce-houses, butbuildings, leds,	50 25 3 -	2,250 800 1,790 \$13,420	Meats and game,	: :	5,015 \$432,638
ce-houses, Dutbuildings, Sheds, Shops, Storchouses, Other buildings, Machines, Implements, etc. Tarts, wagons, harnesses, etc.,	50 25 3 -	\$13,420 9,507	Meats and game, Vegetables,  Property.  Land,	: :	5,015 \$432,638 181,671
Parts, wagons, harnesses, etc., Pultivators,	50 25 3 - - 39	\$13,420 9,507 163	Meats and game, Vegetables,  Property.  Land, Buildings,		5,015 \$432,638 181,671 200,326
ce-houses. Dutbuildings, Sheds,	50 25 3 - 39 16	\$13,420 9,507 163 68	Meats and game, Vegetables,  Property.  Land, Buildings, Machines, implements, etc.,		5,015 \$432,638 181,671 200,326 13,420
ce-houses. Dutbuildings, Sheds, Shops. Storehouses, Other buildings,  Machines, Implements, etc. Carts, wagons, harnesses, etc., Cultivators,	50 25 3 - - 39	\$13,420 9,507 163	Meats and game, Vegetables,  Property.  Land, Buildings,		5,015 \$432,638 181,671 200,326

### COUNTY OF PLYMOUTH. TOWN OF LAKEVILLE.

Products.  Animal Products.		\$5,560	Clothing, Needle-work, etc. Carpeting, rag (sale), yds.	72	\$36 36
Beeswax (sale), lbs. Candles (use), lbs. Hides, Honey, lbs. Manure, cords Wool: other than meriuo or Saxony, lbs.	10 20 18 950 877 85	5 5 37 130 5,366	Dairy Products.	8,883 8,916 100 63	\$26,831 2,563 2,530 12 17

COUNTY OF PLYMOUTH. TOWN OF LAKEVILLE -- Continued.

PRODUCTS AND PROPERTY.	Quantity	Value	PRODUCTS AND PROPERTY.	Quantity	Value
Dairy Products — Con.			Fruits, Berries, and Nuts - Con.		
Cream, gals. Milk, gals.	943 121,340	\$949 20,760	Crab-apples, bu. Cranberries, bbls. Currents	11 87%	\$15 524 7
Food Products.		\$3,148	Grapes, bu.)	65 68½	105
Canned fruit (sale), lbs. (use), lbs.	50 1,387	13 508	Huckleberries, qts.	705 4,068	34 549
Catsup (use), qts. Dried fruit (use), lbs.	88 2,565	4 220	Huckleberries,	955 111	89 <b>1</b> 53
ice, tons	425	605 18	Quinces, bn. Raspberries, qts.	170	14 12
lce, tons Pickles (nse)	9,571 715	1,639 141		23,523	2,095
Greenhouse Products.		\$639	Hay, Straw, and Fodder. Hay, clover tons	7	\$33,403 117
Plants, flowering and other .	-	639	English tons meadow tons	78634 1,28434	15,113 10,898
Hothouse and Hothed Products.		\$198	millet tons	1212	167 578
Cabbage plants,	8,950	98	not classified, tons Straw, tons	1311/2	2,174
Tomato plants,	6,024	100	Straw, tons Fodder, corn tons dry tons	86½ 140	919 1,465
Liquors and Beverages.		\$2,711	oat tons	103	1,126 104
Cider (sale), gals. (use), gals.	24,707 3,340	2,313 364	Turnips (for stock), bu.	1,559	742
Cider, boiled (use), gals. Wine (use), gals.	65 5	30 4	Meats and Game.		\$4,551
	J		Beef, lbs. Mutton, lbs.	11,514 128	806 10
Poultry Products. Eggs, doz.	41,579	\$10,214 8,388	Pork, lhs.	50,865 759	3,656 70
Eggs, doz. Peathers, bs. Manure, hen and bird bu. Poultry, dressed : chickens, lbs.	2,294	4	Veal, lbs. Game, wild lbs.	60	9
	2,882	1,143 554	Vegetables.		\$10,801
Poultry, dressed geese, . lbs. Poultry, dressed turkeys, . lbs.	50 470	10 95	Asparagus, b'nch'	710	37
Poultry, dressed : other than chickens, geese, and tnr-			Beans, bu. string and shell . bu.	339 323	702 440
keys, lbs.	100	20	Reets table by	136 31,667	184 1,639
Wood Products.		\$17,908	Carrots, bu.	181 450	80 45
Ashes (sale), bu. (use), bu.	20 672	8 172	Cabbage, heads   Carrots, bu.   Celery. b'neh'   Corn, green bu.   Cucumbers, bn.	563	536
(use), bu. Charcoal (sale), bn.	3,000	360	11	714	7
Charcoal (sale), bu. Fence rails (sale), (use), Firewood (sale), cords (nse), cotds Hoop poles (sale), (use), Lumber (sale), Mit.	4,500 425	250 13	Dandelions, bu. Lettuce, heads	1 35	$\frac{1}{2}$
Firewood (sale), cords (use), cords	1,424 1,066	5,424 3,089	Onions, bu.	553 1	553 1
Hoop poles (sale),	11,250 2,000	58 3	Pease, bu.	37 209	40 279
	1,121 14	8,206 254	Peppers, bu.	5	10 4,392
Posts, fence (sale),	320	48	Pumpkins, lbs.	7,396 97,275	936
(use),	175	23	Pandelions,   Du.     Lettuce,   heads     Onions,   bu.     Parsnips,   bu.     Pease.   bu.     green   bu.     Peppers,   bu.     Potatoes,   bu.     Pumpkins,   lbs.     Rhubarb,   lbs.     Squashes,   lbs.     Tomatoes,   bu.	2,675	18 53
Wooden Goods.	24	\$462 7	Tomatoes, bu. Turnips, table bu.	83 1,428	79 708
Axe handles (sale),	28	12			
Baskets (sale),	500 28,500	150 293	Property.		
Other Products.		\$32	Land. acres Cultivated:		\$258,925
Evergreen goods,	_	4	Hay (used for), acres Principal crops (used for), acres	1,388 32734	41,478 9,987
Seeds, garden, field, and flower !bs.	25	6	Market gardens, acres Orchards, acres Other cultivated, acres	20 1901/2	1,215
grass bu. Soft soap (use), bbls.	6 1	20 2	Other cultivated, acres	327 1/2	
Cervals.	١	\$5,983	Uncultivated:	2 70024	20.000
Barley, bu.	2	3	Permanent pasture, acres Other unimproved, acres	2,796¾ 720	30,988 8,390
Corn, Indian bu.	7,602 256	4,599 372	Unimprovable, acres	154	905
Oats, bu. Rye, bu.	981 <b>5</b> 33	505 504	Woodland: Over 30 years' growth, . acres	1,525	34,508
			Of 30 years or less, acres	4,056 4,273	50,356 62,925
Fruits, Berries, and Nuts. Apples, bu.	16,972	\$11,203 6,969	Not classified acres		
Blackberries, qts.	792 4,677	97 460	Buildings.	150	\$167,644 106,550
Butternuts, bu.	2	2	Dwelling-houses,	158	42,245
Cherries, bu.	32	73	Carriage-houses,	42	3,845 950

COUNTY OF PLYMOUTH. TOWN OF LAKEVILLE - Concluded.

PRODUCTS AND PROPERTY.	Quantity	Value	PRODUCTS AND PROPERTY.	Quantity	Value
Buildings - Con.			Domestic Animals, etc Con.		
9	29	\$815		16	\$45
Granaries,	-3	2,300	Steers	91	13
	4	200	Turkeys,	91	13
	12	390	Fruit Trees and Vines.		320 54
ice-houses	201	3.252	Fruit Trees and Lines.		\$12,54
Outbuildings,	59		Apple,	7,221	10,32
Sheds,		1,405	Butternut,	10	1
hops,	32	1.760	Cherry,	58	10
Stables,	13	3,902	Chestnut,	42	8
Other buildings,		30	Crab-apple,	14	3
			Hickory,	429	17
Machines, Implements, etc.		\$17,314	l'each,	596	34
	' '		Pear,	628	85
Carts, wagons, harnesses, etc.,	-	12,293	Plum	40	OS
Jultivators	98	446			
Feed cutters	10	46	Quince,	118	8
Iarrow-,	93	658	Shellbark,	2	
Hay cutters,	12	59	Walnut,	57	5
lorse hoes.	16	141	Grape vines,	368	40
lorse rakes,	39	429			
mplements,	-	641		-	-
Manure spreaders,	3	140	Aggregates.		
Mowing machines.	43	1,464	2288.080000		
Plows,	191	7,375	Products.		8130,68
Seed sowers,	5	15			
Other machines	3	135	Animal products,		5,56
other machines,	_	155	Clothing, needle-work, etc.,		3
			Dairy products,		26,83
Domestic Animals, etc.		\$35,359	Food products,		3,14
Bees (swarms of),	42	210	Greenhouse products,		63
Bulls	1 5	115	Hothouse and hothed products,		19
Calves	48	415	Liquors and beverages,		2,71
Colts,	9	665	Poultry products,		10,21
	54		Wood products,		17,90
Dogs,	62	1,005 93	Wooden goods,		46
	22		Other products,		1 3
ieese,	22	46	Cereals,	•	5.98
Ininea fowls.	17	12	Fruits, berries, and nuts,	: :	11.20
Ieifers	91	1,360	Hay, straw, and fodder,		33,40
lens and chickens,	7,415	3,927	Mante and gama		4.50
logs,	111	1,758	Meats and game,		
Iorses,	174	12,713	regetables,		10,80
ambs,	14	52	Dunnanta		5 101 FC
Milch cows,	282	9,153	Property.		\$491,78
Oxen,	39	2,13)	Land,		258.99
Pigeons,	221	9:2	Buildings,	: :	
Pigs,	174	659	Machines, implements, etc.,		17,31
Sheep: other than merino or	1	000	Domestic animals, etc.,		
Saxony,	49	364	Fruit trees and vines,	: :	
			Fruit trees and villes		1 12.00

#### COUNTY OF PLYMOUTH. TOWN OF MARION.

Products.			Poultry Products.		\$1,630
Animal Products.		\$2,828	Eggs, doz.	6,141	1,235
	lbs. 20 cords 449	2,820	Manure, hen and bird lut. Poultry, dressed: chickens, lbs. Poultry, dressed: geese, lbs. Poultry, dressed: other than	402 1,022 32	201 181 4
Dairy Products.		\$3,159	chickens, geese, and tur- keys, lbs.	80	9
Cream,	lbs. 1,595 lbs. 1,262 gals. 23 gals. 14,857	457 367 38 2,297	Wood Products.  Ashes (sale), bu.  (use), bn.	12 194	\$1,564 3 55
Food Products.  Canned fruit 'use',  Dried truit (use),		\$42 10	$ \begin{array}{cccc} \text{Firewood (sale)}, & . & . & \text{cords} \\ \text{(use)}, & . & . & \text{cords} \\ \text{Lumber (sale)}, & . & . & M \text{ ft.} \\ \text{(use)}, & . & . & M \text{ ft.} \\ \end{array} $	18913 1241 <sub>3</sub> 102 2	520 306 650 30
Ice,	tons 6 gals. 30 gals. 10	18 6 1	Other Products.  Manure, sea cords	124	\$133 133
Greenhouse Product Plants, flowering and other		\$33 33	Cereals. Corn, Indian bu. Rye, bu.	595 142	\$504 396 108
Liquors and Beverage Cider (sale), (use),	gals. 270	\$119 27 92	Fruits, Eerries, and Nuts.  Apples, bu. Cranberries, bbls.	1,646 228¾	\$1,630 284 1,109

COUNTY OF PLYMOUTH. TOWN OF MARION -- Concluded.

PRODUCTS AND PROPERTY.	Quantity	Value	PRODUCTS AND PROPERTY.	Quantity	Value
Fruits, Berries, and Nuts — Con.			Buildings - Con.		
Grapes, bu.	10	\$18	Carriage-houses,	8	\$610
Huckleberries, qts.	50	2	Ice-houses,	3	710
Mangoes, bu.	3	1	Outbuildings,	11	235
Melons	120	11	Sheds,	6	245
Pears, bu.	42	50	Shops,	5	300
Raspberries, qts.	50	7	Other buildings,	-	2,350
Rears, bu. Raspberries, qts. Shellbarks, bu.	1	2	75 11 7 1	1	
Strawberries, qts.	1,055	146	Machines, Implements, etc.		\$4,316
Hay, Straw, and Fodder.		\$4,061	Carts, wagons, harnesses, etc.,	-	3,025
-			Cultivators,	4	16
Hay, clover tons	212	48	Harrows,	4	10
English tons	126	2,540	Implements,		1,089
meadow tous	1613	164 732	Plows,	20	51 125
salt tons Straw, tons	81	101	Other machines,	_	120
Fodder, corn tons	s	103	Domestic Animals, etc.	1.	\$7,682
drv tons	11	110		11	
out tons	1114		Dogs,	11	140
Beets (for stock), bu.	102	44	Heifers,	20 1,673	377
outtons Beets (for stock), bu. Turnips (for stock), bu.	198	50	Hens and chickens,	36	778 577
			Hogs,	27	3,250
Meats and Game.		\$881	Milch cows,	44	1,695
Beef, lbs.	883	53	Pigs,	30	120
Pork, lbs.	11,878	803	Other animals,	-	745
Tripe,	12	1			
Veal, lbs.	230	24	Fruit Trees and Vines.		\$2,870
**			Apple,	783	2,374
Vegetables.		\$1,325	Cherry,	7	2,011
Beans, bu.	2414	52	Crab-apple,	6	6
Beets, table bu.	1	1	Hickory,	5	10
Cabbage, heads Carrots, bu.	435	24	Mulberry,	1	2
Carrots, bu.	27	8	Peach,	102	52
Corn, green bu.	18	22	l'ear,	133	387
Onions, bu.	25	25 22	Plum,	9	2 6
Carrots,	15 8	12	Quince,	23	27
green bu. Potatoes, bu.	1.077	563	Grape vines,	20	
Pumpkins, lbs.	22,780	145			
Squashes, lbs.	200	3			
Tomatoes, bu.	10	3	Aggregates.		
Turnips, table bu.	277	132	nggregates.		
Turnips, table bu. Not classified,	_	\$13	D		017 000
			Products.		\$17,909
Property.		i	Animal products,		2,828
Land. acres	4,45834	\$112,704	Dairy products,		3,159
Cultivated:			Food products, Greenhouse products, Liquors and beverages, Poultry products, Wood products, Other products,		42 33
Hay (used for), acres	215	12,325	Lieuora and havarages		119
Principal crops (used for), acres	7112	4,322	Poultry products		1,630
Orchards, acres Other cultivated, acres	1912	1,157	Wood products.		1,564
Other cultivated, acres	4571/2	13,980	Other products	: :	133
Unaultimated:			Cereals,		504
Uncultivated: Permanent pasture, acres	3981/	15,385	Cercals, Cercals, Fruits, herries, and nuts, Hay, straw, and fodder, Meats and game, Vegetables,		1,630
Other unimproved, acres	9934	675	Hay, straw, and fodder,		4,061
Mines, quarries, pits, etc., acres	12	50	Meats and game,		881
, , , , , , , , , , , , , , , , , , , ,	1		Vegetables,		1,325
Woodland:			1	i	
Over 30 years' growth, . acres	1,18934	35,270	Property.		\$190,452
Of 30 years or less, acres	2,00634	29,540	Land,		112,704
D., 11 ?!		460 000	Buildings,		62,880
Buildings.		\$62,880	Machines, implements, etc.,		4,316
Dwelling-houses,	36	45,350	Domestic animals, etc.,		7,682
Barns,	31	13,080	Fruit trees and vines,		2,870
0	OF PLY	MOUTH.	Town of Marshfield.		
County			Clothing, Needle-work, etc.		\$306
Products.			Crocking, in the control of the		
Products.		\$9.012			
Products.  Animal Products.		\$9,012	Boots (including "work	8,000	300
Products.  Animal Products.  Beeswax (use), lbs.	4	2	Boots (including "work	8,000 15	300 6
Products.  Animal Products.  Beeswax (use), lbs. Calf ekins,	4 8	2 11	Boots (including "work on"), pairs		
Products.  Animal Products.  Beeswax (use), lbs. Calf skins,	4 8 12	2 11 1	Boots (including "work on"), pairs Mittens (sale), pairs		6
Products.  Animal Products.  Beeswax (use), lbs. Calf skins,	4 8 12 11	2 11 1 46	Boots (including "work		
Products.  Animal Products.  Beeswax (use), lbs. Calf skins, lbs. Hides, lbs.	4 8 12 11 365	2 11 1 46 78	Boots (including "work on"), pairs Mittens (sale), pairs	15	6
Products.  Animal Products.  Beeswax (use), lbs. Calf ekins, bs. Caldles (use), lbs. Hides, bs. Honey, lbs. Manure, cords	4 8 12 11 365 1,796	2 11 1 46 78 8,630	Boots (including "work on"), pairs Mittens (sale), pairs  Pairy Products.  Butter (sale),		\$23,034 2,632
Products.  Animal Products.  Beeswax (use), lbs. Calf ekins,	4 8 12 11 365 1,796 16	2 11 1 46 78 8,630	Boots (including "work on"), pairs Mittens (sale), pairs  **Dairy Products.**  Butter (sale), lbs. (use), lbs.	15	\$23,034 2,632 2,945 11
Products.  Animal Products.  Beeswax (use), lbs. Calf skins, lbs. Candles (use), lbs. Hides, lbs. Honey, lbs. Manure, cords Pelts, cords	4 8 12 11 365 1,796 16 628	2 11 1 46 78 8,630 12 123	Boots (including "work on"), pairs Mittens (sale), pairs  **Pairy Products.**  Butter (sale), lbs. (use), lbs.	8,669 10,612 90 867	\$23,034 2,632 2,945 11 1,008
Products.  Animal Products.  Beeswax (use), lbs. Calf skins,	4 8 12 11 365 1,796 16	2 11 1 46 78 8,630	Boots (including "work on"),	8,669 10,612 90	\$23,034 2,632 2,945 11

# AGRICULTURAL PRODUCTS AND PROPERTY—Continued. COUNTY OF PLYMOUTH. TOWN OF MARSHFIELD—Continued.

Catsup (use)         qts.         58         13         Thimbleberries,         qts.           Dried fruit (sale)         lbs.         295         22         Hay, Straw, and Fodder.           lee,         tons         1,725         1,557         Hay, clover.         tons           Pickles (sale)         bbbs.         2         2         Hay, clover.         tons           (use)         bbbs.         1,25         2         meadow         tons	5 7,704 115	3.5
Catsup (use),	7,701	
Catsup (use)         qts.         58         13         Thimbleberries,         qts.           Dried fruit (sale)         lbs.         295         16         16         16         16         16         16         16         16         16         16         16         16         18         16 <t< td=""><td></td><td>\$9 956</td></t<>		\$9 956
(nse)		17
lec,		\$31,013
$\frac{\text{(use)}}{\text{Viscosity}}$ bbls. $\frac{1}{23}$ $\frac{2}{927}$ $\frac{\text{English}}{\text{meadow}}$ tons	5	96
Vinegar (sale),	$\frac{931}{6944}$	17,313 6,368
(use), gals.   511   117   millet tons   salt tons	$\frac{23}{410\%}$	331 3,160
not classified, tons	46	355
Flowers, leaves, and vines, cut 20 Fodder, corn tons	$\frac{22}{159}$	294 1,071
Plants, flowering and other - 610 dry tons out tons	34 39	859 61 <b>7</b>
Hothouse and Hothed Products \$151 ryc tons	1043	114 222
Cabbage plants,	774 2,075	713
Celery plants, 1,000 8 141 Meats and Game,		\$8,588
Lineary and Personage 8808 Beef,	49,508	3,823
Mutton, lbs.	$\frac{1,940}{44,459}$	173 3,002
(use), gals.   3,239   368   Veal,	15,438	1,560
dam, mai	300	30
Poultry Products \$11,035 Vegetables.		\$10,590
Eggs, doz. 35,500 7,552 Asparagus, b'nch's lancy doz. 62 114 Beans, bm.	312 292	39 621
Feathers,         10         6         string and shell         bu.           Manure, hen and bird         bu.         1,470         544         Beet greens,         bu.	204 12	251 11
Poultry, dressed : chickens, lbs.   17,475   2,921   Beets, table bu.	318	238
Poultry, dressed : turkeys lbs.   100   20   Carrots, bn.	6,780 1,352	439 523
Poultry, dressed : other than chickens, geese, and tur-	1.800	5 250
keys, lbs. 510 56 Corn, green bu.	736	631
	$\frac{72}{1,400}$	79 12
Ashes (sale), bu. 18 4 Lettuce, heads Onions, bu.	890 414	16 399
Fence rails (use),	69	56 92
Friewood (sale),	67 843	412
Lumber (sale), M. R. 972 5,883 Pointeline	7,720 43,750	5,137 226
Posts form (ask)	540 <b>14,</b> 560	14 222
Tomatocs, bu,	291	165
Not classified.	1,359	556 196
Hops, lbs. 3 1 1 1,996 1 1,996		
Roots and herbs, medicinal Property.		
	11,6631g	\$262,761
Cereals \$3,898 Cultivated:	1,3423/	61,263
Barley, bu. 87 69 Principal crops (used for), acres	22843	5,992
Buckwheat,         .         .         bu.         26         24         Market gardens,         .         acres           Corn, Indian         .         .         bu.         4,548         3,156         Orchards,         .         .         acres	$\frac{62}{14737}$	2,20 <b>7</b> 9,07 <b>8</b>
pop bu. 151½ 209 Other cultivated, acres Oats, bu. 480 241	885%	18,925
Rye, bu.   242   199   Uncultivated:		# 0 # <b>#</b> 0
Fruits, Berries, and Nuts.	3,43434 2,08938	58,572 $40,350$
Apples, bu. 9,340 5,478 Unimprovable, acres	407	$\frac{4,552}{100}$
Blackberries, qts. 350 52 377-11-11	~,	
Blueberries, qts. 300 27 Woodland: Charries by 15 28 Over 30 years' growth, . acres	1,13613	28,224
Crab-apples, bu. 3 4 Of so years of less, acres	2,47878	33,498
Cranberries,         . <t< td=""><td></td><td>\$247,505</td></t<>		\$247,505
Gooseberries, qts. 144 12 Dwelling-houses,	144 147	166,200 61,280
lbs. \ 1,457 \ 86 \ Carriage-houses,	$^{22}$	2,690 695
Huckleberries,        qts.       1,550       109       Granaries,          Melons,        920       164       Hen-houses,	18 15	835
Pears, bu. 418 365   Ice-houses, Plums, bu. 7 12   Outbuildings,	10 123	1,455 5,295
	25	1,190

## ${\tt AGRICULTURAL\ PRODUCTS\ AND\ PROPERTY-Continued.}$

County of Plymouth. Town of Marshfield — Concluded.

PRODUCTS AND PROPERTY.	Quantity	Value	PRODUCTS AND PROPERTY. Quantit	y Value
Buildings — Con. Shops,	19 15 - - 74 15	\$1,525 4,325 2,015 \$23,308 14,023 431 130	Fruit Trees and Vines.	13,284 5 332 26 28 5 1,907 2,644
Harrows, Hay cutters, Hay tedders, Horse hoes, Horse rakes, Implements, Mowing machines, Plows,	111 25 14 20 46  46 206	1,461 115 531 144 784 1,742 1,755 1,310	Plum, 61 Quince, 66   Shellbark, 27   Grape vines, 989   Aggregates.	111 63 39 1,204
Seed sowers, Other machines,	18	162 717	Products.	\$125,254
Bees (swarms of), Bulls, Calves, Dogs, Ducks, Geese, Guinea fowls, Heifers, Hons and chickens, Hogs, Horses, Lambs, Milch cows, Oxen,	59 19 73 37 158 23 50 108 7,528 160 166 25 320 56	\$47,235 227 2,571 904 612 93 42 27 1,943 4,178 3,060 14,797 104 12,275 3,440	Animal products, Clothing, needle-work, etc., Dairy products, Food products, Greenhouse products, Hothouse and hotbed products, Liquors and beverages, Voultry products, Wood products, Other products, Cereals, Fruits, berries, and nuts, Hay, straw, and fodder, Meats and game, Vegetables,	9,012 306 23,034 2,520 630 151 808 11,035 13,081 2,017 3,898 8,571 31,013 8,588 10,590
Pigeons, Pigs, Sheep: other than mermo or Saxony, Steers, Turkeys, Other animals,	274 126 68 42 21	51 583 361 1,303 27 597	Buildings,	\$600,457 262,761 217,505 23,398 47,235 19,648

#### COUNTY OF PLYMOUTH. TOWN OF MATTAPOISETT.

Products.			Hothouse and Hothed Products.		\$14
Animal Products.		<b>\$6,232</b>	Cabbage plants,	2,550	5
Beeswax (sale), lbs. Calf skins, Honey, lbs.	10 2 225	4 2 50	Celery plants,	340 300	3 6
Manure, cords Wool: other than merino	1,594	6,167	Liquors and Beverages.		\$285
or Saxony, lbs.	56	9	Cider (sale), gals.	1,660 1,294	154 129
Clothing, Needle-work, etc.		\$250	Wine (use), gals.	1	2
Carpeting, rag (sale), . yds.	500	250	D 44 D 1 4		A
Dairy Products.	ŀ	\$15,258	Poultry Products.		\$5,733
- · · · · · · · · · · · · · · · · · · ·			Eggs, doz.	17,305	4,218
Butter (sale), lbs.	2,178	626	Feathers, lbs.     Manure, hen and bird	150 917	19 431
(use), lbs. Cream, gals.	4,420 103	1,387 149	Poultry, dressed; chickens, lbs.	5,075	947
Milk, gals.	78,492	13,096	Poultry, dressed: turkeys, lbs. Poultry, dressed: other than	610	102
Food Products.		\$740	chickens, geese, and tur- keys, lbs.	87	16
Canned fruit (use), lbs.	330	63	20,5,7		
Catsup (use), qts. Dried fruit (sale), lbs.	12 15	$\begin{bmatrix} 2\\2 \end{bmatrix}$	Wood Products.		\$6,571
(use), lbs.	435	23	Ashes (sale), bu.	13	2
Ice, tons Pickles (use), bbls.	575	605 2	(use), bu.	855	236
Vinegar (sale), gals.	100	25	Firewood (sale), cords	798	2,668
(use), gals.	85	18	(use), cords	591	1,725
,			Lumber (sale), M ft.	316 12	1,810 95
$Greenhouse\ Products.$		\$36	Posts, fence (sale),	200	25
Plants, flowering and other .	-	36	(use),	152	10

# AGRICULTURAL PRODUCTS AND PROPERTY—Continued. COUNTY OF PLYMOUTH. TOWN OF MATTAPOISETT—Continued.

PRODUCTS AND PROPERTY.	Quantity	Value	PRODUCTS AND PROPERTY.	Quantity	Value
Wooden Goods.		\$30	Vegetables - Con.		
Axe handles (sale),	2	1	Tomatoes, bu. Turnips, table bu.	85	\$52
Ox-bows (sale), pairs	20	5	Turnips, table bu. Not classified,	1,855	728 742
(use), pairs	1	1	Not classified,	_	142
Ox-yokes (use),	1	10			
Whipstocks (sale),	48	12	Property.		
Other Products.	1	\$2,374	Land. acres	6,812%	\$206,245
Manure, sea cords	1,546	2,358	Cultivated: Hay (used for), acres	7814	47.920
Roots and herbs, medicinal	1,010	2,000	Principal crops (used for), acres	2073	15,195
and aromatic	-	16	Market gardens, acres	13 ½	960
0 1		*****	Orchards acres Other cultivated, acres	39 1323/2	2,505 7,835
Cereals.		\$2,362			,,,,,,,,,,,,,,,,,,,,,,,,,,,,,,,,,,,,,,,
Corn, Indian bu.	3,088	2,085 130	Uncultivated: Permanent pasture, acres	8861,1	24,675
Oats, bu.	125	60	Other unimproved, acres	2251	4,230
Rye, bn.	115	87	Other unimproved, acres Unimprovable, acres	44	150
			Mines, quarries, pits, etc., . acres	14	10
Fruits, Berries, and Nuts.			Woodland:		
Apples, bu.	4,100 195	1,176 19	Over 3) years' growth, acres	96812	
Biucherries, qts. Cherries, bu.	4	19	Of 30 years or less, acres From seeds or transplanted	1,941	35,665
Citron, bls. Crab-apples, bu. Crab-apples, bbls. Cranberries, bbls. Currants, qts. Grapes, bu. t	1,100	11	seedlings, acres	76	2,250
Crab-apples, bu.	259	1,194	Not classified, acres	1,495	25,560
Currants, qts.	35	1,104			
Grapes, bu.	30	36	Buildings.		\$119,743
Huckleberries, qts.	59 274	3 29	Dwelling-houses,	91	79,300
Melons,	4,184	2_7	Barns,	87 27	30,570 2,340
Peaches, bn. Pears, bu.	67	4 70	Granaries,	6	315
Pears, bu. Raspberries, qts.	10	2	Grist and saw mills,	6	2,900
Strawberries, qts.	1,381	158	lce-houses,	22	400 625
			Sheds,	25	1,168
Hay, Straw, and Fodder.		\$16,757	Shops,	14	1,670 455
Hay, clover tons	23	379	etorenouses,		400
English tons meadow tons	64834	12,316			
millet tens	171/2	425 243	Machines, Implements, etc.		13,991
millet . tons salt . tons not classified, . tons Straw, . tons Fodder, barley . tons corn . tons	151	1,368	Carts, wagons, harnesses, etc., Cultivators,	64	10,448 283
not classified, tons Straw, tons	91/2	144 142	Feed cutters	5	10
Fodder, barley tons	6	77	llarrows,	62	480
Fodder, barley tons corn tons dry tons	67	358	Horse noes,	5 25	27 465
dry tons	10	48 963	Implements,	-	339
rye tons	5	64	Mowing machines,	88	1,095
Beets (for stock), bu.	434	127	l'lows,	111	612
dry   tons   c	401	103	Other machines,	-	189
Meats and Game.		\$2,557			
Beef, lbs.	1,600	108	Domestic Animals, etc.		\$28,728
Pork, lbs.	38,813	2,334	Bees (swarms of),	20 7	72 810
Veal, lbs.	2,288	115	Buils,	33	207
			Colts,	6	475
Vegetubles.		\$6,295	Dogs,	20 34	172 653
Beans, bu. string and shell . bu. Beet greens, bu.	222	252	Hens and chickens,	6,023	2,675
string and shell bu.	155 6	150 2	llogs,	162	2,304
Beet greens, bu. Beets, table bu.	308	149	Horses,	105 159	11,650 6,224
Cabbage, neads	7,942	294	Oxen,	-11	2,935
Carrots, bu. Celery, b'nch's	8281 <sub>2</sub> 256	315 22	Pigs,	129	461
Celery, b'nch's Corn, green bu.	220	212	Other animais,	_	90
Cueumbers, bu.	55	33	Fruit Trees and Vines,		\$4,756
Onions, bu.	1,279 497	14 501	Apple,	2,410	3,899
Parsnips, bu.	38	27	Cherry,	14	6
Pease, bu.	2	2	Crab-apple,	8	18
Peppers, bu.	188	188	Hickory,	1 153	$\frac{4}{127}$
Potatoes, bu.	4,251	2,152	Pear,	292	535
Pumpkins, lbs.	77,230	346	Plum,	1	1
Rhubarb, lbs. Spinach, bu.	200 26	12 19	Quince,	73	40 6
Squashes, lbs.	8,150	82	Grape vines,	95	120

# AGRICULTURAL PRODUCTS AND PROPERTY—Continued. COUNTY OF PLYMOUTH. TOWN OF MATTAPOISETT—Concluded.

PRODUCTS AND PROPERTY.	Quantity	Value	PRODUCTS AND PROPERTY. Quantity	Value
Aggregates.			Aggregates - Con.	
Products.		\$68,444	Products—Con.	İ
Animal products, Clothing, needle-work, etc., Dairy products, Food products, Greenhouse products, Liquors and beverages,		6,232 250 15,258 740 36 14 285	Fruits, herries, and nuts, Hay, straw, and fodder, Meats and game, Vegetables,  Property.	\$2,950 16,757 2,557 6,295 \$973,463
Wood products,	: :	5,733 6,571 30 2,374 2,362	Land, Buildings, Machines, implements, etc., Domestic animals, etc., Fruit trees and vines,	206,245 119,743 13,991 28,728 4,756

#### COUNTY OF PLYMOUTH. TOWN OF MIDDLEBOROUGH.

Products.			Poultry Products — Con.		
Animal Products.		\$15,827	Poultry, dressed : turkeys, . lbs.	150	\$24
Calf skins,	2	1	Poultry, dressed : other than	1	
Candles (use), lbs.	153	25	chickens, geese, and turkeys, lbs.	230	29
Hides,	11	28	kcjs, 108.	250	23
Honey, lbs.	425	117	Wood Products.		\$63,376
Manure, cords	2,355 14	15,612 13	Ashes (use), bu.	2.972	767
Pelts,	1.4	10	Charcoal (sale), bu.	35,078	2,479
or Saxony, lbs.	164	31	Fence rails (sale),	1,700	65
or canony,			(use),	530	31
Clothing, Needle-work, etc.		\$276	Firewood (sale), cords	8,017	28,691
Carpeting, rag (sale), yds.	200	75	(use), cords	2,358	7,131
Clothing (including "work	1		Lumber (sale), M ft. (use), M ft.	3,753 34	23,616 507
on"), · · · · ·	-	16	Posts, fence (sale),	752	69
Crocheted goods (sale),	-	5	(use),	110	20
Shoes (including "work	200	180	i i		
ou"), pairs	200	180	Wooden Goods.		\$74
Dairy Products.		\$74,106	Axe handles (sale),	115	36
Butter (sale), lbs.	24,367	7,401	(use),	38	12
(use), lbs.	21,070	6,272	Barrels, cranberry (use),	32 12	17 1
Cream, gals.	1,399	1,186	Hammer handles (sale),	12	1 1
Milk, gals.	313,058	59,247	Ox-yokes (use),	i	7
Food Products.		\$4,164	Other Products,		\$77
Canned fruit (use), lbs.	5,069	1,692			
Catsup (use), qts.	4	2	Seeds, grass bu.	5	19
Dried fruit (sale),	130	9	Soft soap (sale), bbls. (use), bbls.	10	35 15
(use), lbs.	4,033	346	(use), bbls. Whiplashes (sale),	40	8
Ice, tens	219	465	Whipmanes (ane),	1 40	"
Pickles (use), bbls.	8,877	1,460	Cervals.		\$7,101
Vinegar (sale), gals. (usc), gals.	933	1,460	Barley, bu.	2	4
(usc), gals.		1.5	Corn, Indian bu.	8,654	5,549
Greenhouse Products.		\$715		284	477
Plauts, flowering and other .	_	715	Oats, pop bu.	1,055	512
I lauts, nowering and other		110	куе, ы.	577	555
Hothouse and Hothed Products.	1 .	\$429	Wheat, bu.	. 3	4
		1 .	Fruits, Berries, and Nuts.		\$19,654
Cabbage plants,	43,175 12,000	211 72	Apples, bu.	28,238	12,616
Celery plants,	9,800	146	Blackberries,	1,246	123
Tomato plants,	3,000	140	Blueberries, qts.	8,829	862
7 *		\$2,906	Butternuts, bu.	1	1
Liquors and Beverages.		1 - /	Cherries, bu.	42	76
Cider (sale), gals.	19,535	2,092	Citron, lbs.	500	2
(use), gals.	6,618	718 64	Crab-apples, bu. Cranberries, bbls.	216	1,330
Cider, boiled (use), gals. Wine (sale), gals.	30	30	Cranberries, bbls.	1,364	1,000
(use), gals.	1	2	Gooseberries, qts.	184	13
(use), gais.	1	_	Grapes, bu. /	76	132
Nursery Products.		\$370	lbs.	10,258	440
Shrubs,	20	15	Huckleberries, qts.	5,587	463
Trees, fruit	150	75	Melons,	4,555	362
Vines,	2,400	280	Peaches, bu. Pears, bu.	381	523
			Plums, bu.	11	19
Poultry Products.		\$26,879	Quinces, bu.	13	39
Eggs, doz.	110,334	22,721	Raspberries, qts.	180	17
foror	833	264	Shellbarks, bu.	14	1
	6,308	3,148	Strawberries, qts. Thimbleberries, qts.	25,330	2,510
Manure, hen and bird bu. Poultry, dressed : chickens, lbs.	3,307	693	Thimbleberries, qts.	45	5

# AGRICULTURAL PRODUCTS AND PROPERTY—Continued. COUNTY OF PLYMOUTH. TOWN OF MIDDLEBOROUGH—Concluded.

PRODUCTS AND PROPERTY.	Quantity	Value	Products and Property.	Quantity	Value
Hay, Strair, and Fodder.		\$59,403	Buildings - Con.		
Hay, clover tons	4.0	609	Stables,	0.5	821,075
English tons	1,940	38,086	Other buildings,	-	7,525
mendow tons	929 41	9,199 721	Machines, Implements, etc.		850,729
not classified, tons	78	1,119			36,939
Straw tons	48	738	Carts, wagons, harnesses, etc., Cultivators,	248	1,311
Fodder, barley tons corn tons	3 2114	3,214	Feed cutters,	51	206
dry tons	1681,	1,678	Harrows,	250	1,521
oat tons	205	3,084	Hay cutters,	18	103 181
rye tous	41	551	Horse hoes.	18	138
Beets (for stock), lin. Turnips (for stock), bii.	563 465	151 179	Horse rakes,	78	1,056
Turings (to room )	103	1	Implements,	7	2,017 515
Meats and Game.		\$9,904	Mauure spreaders,   Mowing machines,	103	616 3,916
Beef, lbs.	9,697	638	Plows	493	2,132
Mutton lbs.	626	75	Seed sowers,	18	98
Pork, lbs. Veal, lbs.	119,384	8,885	Other machines,	- 1	296
Veal, Ibs.	3,218	306	Domestic Animals, etc.	1.	\$91,208
Tegetables.		\$21,320	Bees (swarms of),	53	255
Asparagus, b'uch's	100	20	Bulls,	19	745
Beans bn.	775	1,627	Calves,	160	1,390
string and shell . bu.	754	820	Colts,	10	915
Beet greens, bu. Beets, table bu.	14	9 483	Dogs,	136 91	$2{,}149$ $62$
Beets, table bu. Cabbage, heads	$\frac{465}{39,540}$	2,059	Geese,	13	28
Carrots, bu.	369	161	Guinea fowls,	35	24
Cauliflower, heads	60	7	Heifers,	163 19,562	2,695 10,082
Celery, b'nch's Corn, green bu.	4,410 1,408	344 1,226	llogs,	206	3,357
Corn, green bu. Cucumbers, bu. /	. 86	92	Horses,	379	36,365
Ň.	1,982	23	Lambs,	_17	69
Lettuce heads	5,080	239	Mileh cows,	703 100	26,046 $5,755$
Onions, bu. Parsnips, bu.	483 26	484 20	Pigeons,	303	211
Parsnips, bu. Pease, bu.	19	28	Pigs,	362	1,714
green bu.	488	604	Sheep: other than merino or		001
Peppers, bu.	11.705	1	Saxony,	107 51	39 <b>1</b> 1,715
Potatoes, bu. Pumpkins,	14,735 106,110	9,340 996	Turkeys,	173	220
Radishes, b'nch's	508	126		1	
Rhubarb, ibs.	2,050	73	Fruit Trees and Vines.		\$32,202
Squashes, lbs.	36,055	635	Apple,	12,239	24,419
Tomatocs bu. Turnips, table bu.	108 3,624	91 1,812	Butternut,	18	16
Turnips, table bu.	0,024	1,012	Cherry,	121 28	159 38
Property.			Crab-apple,	3	7
Land. acres	00 0001 :	\$604,862	Peach,	1,116	702
Cultivated:	92,000.3	ವರಾಕ,ಗರವ	Pear,	2,274	3,737
Hay (used for), aeres	3,4271	140,363	Plum,	87 218	131 249
Principal crops (used for), acres	$593^3\mathrm{g}$	24,595	Shellbark,	213	1
Market gardens, acres Nurseries, acres	77 <sup>1</sup> 2 46	4,370 3,100	Walnut,	209	132
Orchards,	3601 <sub>.(</sub>	16,860	Grape vines,	2,604	2,701
Seed gardens, acres	24	650			
Other cultivated, acres	856	29,400	Aggregates.		
Uncultivated:					
Permanent pasture, acres	5,986	71,975	Products.		\$306,58
Other unimproved, acres	1,301	10,707	Animal products,		15,827
Unimprovable, acres	237	1,195	Clothing, needle-work, etc.,		27 74,10
Mines, quarries, pits, etc., acres	6012	950	Dairy products,		4,16
Woodland:			Greenhouse products,		71.
Over 30 years' growth, acres	5,413	171,243	Hothouse and hothed products		429
Of 30 years or less, acres	11,1551	172,037	Liquors and beverages,	: :	2,900 870
From seeds or transplanted seedlings, acres	32	469	Nursery products,	: :	26,879
Not classified, acres	2,752	46,957	Wood products,		63,37
			Wooden goods,		7
Building s.		\$176,925	Nilisery products, Poultry products, Wood products, Wooden goods, Other products, Cereals, Fruits, berries, and nuts, Hay, straw, and fodder. Woots and come		7,10
Dwelling-houses,	331	290,350	Fruits, berries, and nuts.		19,65
Barns,	823 147	104,165 10,860	Hay, straw, and fodder,		59,40
Carriage-nouses,	141	2,500	Means and game,		9,90
Granaries,	72	2,525	Vegetables,		21,32
Grist and saw mills	15	10,600	Property.		\$1,349,01
Cities and many	22	930 660			694,86
			: Laud,		
	13 531		Buildings.		176.92
	531 194	12,570 6,045	Land,	: :	50,729
Hen-houses, Ice-houses, Outbuildings, Sheds, Shops, Slaughter-houses,	531	12,570	Buildings, Machines, implements, etc., Domestic animals, etc., Fruit trees and vines,		476,925 50,729 94,209 32,292

COUNTY OF PLYMOUTH. TOWN OF PEMBROKE.

PRODUCTS AND PROPERTY.	Quantity	Value	PRODUCTS AND PROPERTY.	Quantity	Value
Products.			Fruits, Berries, and Nuts - Con.		
Animal Products.		\$5,143	Grapes, bu. /	22	\$29
Honey, lbs.	260	52	lbs.	50	3
Manure, cords	86214	5,076	Huckleberries, qts.	401 300	28
Wool: other than merino			Melons,	871/2	18 76
or Saxony, lbs.	67	15	Raspberries, ats.	11	2
Clothing, Needle-work, etc.		\$119	Shellbarks, bu.	13	28
Clothing (including "work	' '	7	Strawberries, qts.	213	34
ou"),	-	119	Hay, Straw, and Fodder.		\$14,376
Dairy Products.		\$19,330	Hay, elover tons English tons	11½ 583½	$\frac{210}{11,484}$
Butter (sale), lbs.	5,859	1,765	meadow tons	131	1,256
(use), lbs.	10,249	2,943	millet tons	1912	295
Cheese (use), lbs. Cream, gals.	30 20	5 8	salt tons not classified, tons	13 5	128 95
Cream, gals. Milk, gals.	65,930	14,664	Straw, tons	1 4 1	80
	10,000		Fodder, barley tons	2	12
Food Products.		\$284	eorn tons	25	336
Canned fruit (use), . lbs.	355	50	dry tons	18 6½	214 110
Catsup (use) qts.	4 50	1 10	rye tons	5	78
Dried fruit (sale), lbs. (use), lbs.	215	15 20	Beets (for stock), bu.	27	8
Pickles (sale), bbls.	10	165	Turnips (for stock), bu.	229	70
Vinegar (sale), gals.	40	8	Meats and Game.		\$3,116
(use), gals.	101	26	Beef, lbs.	6,922	460
Greenhouse Products.		\$10	Pork,	38,942	2,525
Plants, flowering and other .	_	10	Veal, lbs.	1,310	131
			Vegetables.		\$5,277
Hothouse and Hotbed Products.		\$8	Asparagus, b'neh's	100	8
Tomato plants,	242	8	Beans, bu.	69	218
			string and shell . bu.	63 4	6S 2
Liquors and Beverages.		\$602	Beet greens, bu. Beets, table bu.	7612	71
Cider (sale), gals.	2,390	410	Cabbage, heads	1,496	78
(use), gals.	1,835 12	181 11	Carrots, bu.	65.16	32
Cider, boiled (use), gals.	1.5	11	Corn, green bu. Cucumbers, bu. (	59 2012	56 17
Poultry Products.		\$7,709	Cacambers,	500	2
Eggs, doz.	29,129	6,901	Lettuce, heads	36	3
Eggs, doz. fancy doz. Manure, hen and Lird . bu.	32	18	Onions, bu. Parsnips, bu.	61 19	61 18
Manure, hen and bird . bu. Poultry, dressed : chickens, lbs.	2,383 605	746 91	Pease, green bu.	91	124
1 outri, dressed . Chickens, ins.	000	31	Potatoes hn.	3,165	1,857
Wood Products.		\$8,281	l'umpkins, lbs. Rhubarb, lbs	6,350 125	49 2
Ashes (sale), bu.	10	2	Squashes,	1,000	19
(use), bu.	722	72	Pumpkins, lbs. Rhubarb, lbs. Squashes, lbs. Tomatoes, bu.	19	15
Charcoal (sale), bu. Fence rails (sale),	2,200 1,350	570 77	Turnips, table bu.	442	222 2,355
(1180)	400	80	Not classified,	_	2,000
Firewood (sale), eords	94534	2,033	Property.		
(use), cords Logs, box-board (sale), cords	775 289	2,142 1,602	2 Topolog.		
Lumber (sale), M ft.	$\frac{2651}{2}$	1,503	Land. aeres	10,985 %	\$223,219
Posts, fence (sale),	1,009	142	Cultivated: Hay (used for), acres	1,0031,	39,567
(use),	260	53	Principal crops (used for), acres	5912	2,855
Wooden Goods.	l	\$34	Market gardens, acres	1114	783
	13	19	Nurscries, acres	78 <sup>1</sup> 2	25 4,135
Barrels, eranberry (use),	75	15	Orchards, acres Seed gardens, acres	7	340
			Other cultivated, acres	243	8,701
Other Products.		\$4	Cranberry bogs, aeres	21%	240
Порв lbs.	12	4	Uncultivated:		
Cereals.		\$1,193	Permanent pasture, aeres	2,020	26,299
			Other unimproved, acres	39534	3,266
Barley, bu. Corn, Indian bu.	14 1,505	1,049	Unimprovable, acres Mines, quarries, pits, etc., acres	51	50 48
pop bu.	13	14		1	1
Oats, bu.	40	20	Woodland:	400	10.40
Куе,	128	101	Over 30 years' growth, aeres Of 30 years or less, acres	462 2,0737	16,465 32,266
Fruits, Berries, and Nuts.		\$3,110	From seeds or transplanted	1	
Apples, bu.	6,232	1,627	seedlings, aeres	8	350
Blackberries, qts.	25	1	Not classified, acres	4,45512	87,829
Blueberries, qts.	190	10	Buildings.		\$183,877
Crab-apples, bu. Cranberries, bbls.	266	1,216	Dwelling-houses,	158	125,464
Currents, qts.	322	37	Barns,	137	38,875
		1	III	1	1

# AGRICULTURAL PRODUCTS AND PROPERTY—Continued. COUNTY OF PLYMOUTH. TOWN OF PEMBROKE—Concluded.

PRODUCTS AND PROPERTY.	Quantity	Value	PRODUCTS AND PROPERTY.	Quantity	Value
Buildings — Con.			Domestic Animals, etc Con.		
Carriage-houses,	24	\$3,435	Turkeys,	3	\$3
Cider mills,	4	270	Other animals,	-	188
Granaries,	20	905			
Hen houses,		1,855	Fruit Trees and Vines.		\$11,416
Outbuildings,	88	3,028	Apple,	4,125	9,752
Sheds,	46	1,870	Butternut,	I	2
Shops,	26 14	2,685	Cherry,	29	44
Stables,	4	5,200 193	Chestnut,	3	7
Storehouses,	4	100	Crab-apple,	4	8
Other buildings,	_	100	Peach,	419	430
	1	1	Pear,	343 24	767
Machines, Implements, etc.		\$12,438	Plum,	6	56
•	1	8,240	Quince,	16	117
Carts, wagons, harnesses, etc., Cultivators,	52	286	Grape vines,	198	227
Feed cutters,	6	32	citape vines,	100	-2.
Harrows,	53	292			
Hay cutters,	9	44	Aggregates.		
Horse hoes,	5	31	nggregues.		1
Horse rakes,	15	355	Products.		\$68,659
Implements,	_	1,301			
Mowing machines,	26	1,082	Animal products,		5,143 119
Plows,	116	628	Dairy products,		19,330
Other machines,	-	188	Food products,		284
			Greenhouse products.		10
Domestic Animals, etc.	1	\$29,075	Greenhouse products,		1 8
	20	91	Liquors and beverages,		602
Bees (swarms of),	4	90	Poultry products,		7,769
Calves,	34	375	Wood products,		8,281
Dogs,	11	114	Wooden goods,		34
Ducks,	126	49	Other products,	•	4
Geese,	38	242	Cereals, Fruits, berries, and nuts,		1,196 3,110
Guinea fowls,	18	28	Fruits, berries, and nuts,		14,376
Heiters,	38	1,050	Hay, straw, and fodder,		3,116
Hens and chickens,	7,423	4,808	Vegetables,		5,277
Hogs,	86	1,546	regetables,	• •	0,211
Horses,	128	11,025	Property.		\$460,025
Milch cows,	171	7.780			1
Oxen,	14	1,105	Land,		223,219 183,877
Pigeons,	163 116	40 430	Buildings, Machines, implements, etc.,		
Pigs,	116	450	Domestic animals, etc.,		29,075
Sheep: other than merino or	27	111	Fruit trees and vines.		
Saxony,		111	Fruit trees and vines,		11,410

#### COUNTY OF PLYMOUTH. TOWN OF PLYMOUTH.

Products.			Greenhouse Products.		\$25
Animal Products.		\$5,807	Plants, flowering and other .	-	25
Calf skins,	4 4 25 1,365	$\begin{array}{c} 2\\15\\4\\5,763\end{array}$	Hothouse and Hothed Products. Cabbage plants,	21,050 270	\$53 45 8
Pelts,	100	20	Liquors and Bererages. Cider (sale), gals. (use), gals.	3,140 830	\$647 493 124
Clothing, Needle-ncork, etc.	•	\$10	Wine (use), gais.	15	30
Mats (sale),	1	5 5	Nursery Products.  Trees, fruit	100 20,000	\$2,200 200 2,000
Dairy Products.		\$21,051	ornamentat :	20,000	,
Butter (sale), lbs. (use), lbs. Cream, gals. Milk, gals.	3,426 4,290 185 76,874	1,003 1,206 105 18,647	Feathers, doz. Feathers, doz. Hanure, hen and bird bu. Poultry, dressed ; chickens, lbs.	28,036 40 1,658 2,626	\$8,20 <b>7</b> 7,15 <b>4</b> 10 529 494
Food Products.  Canned fruit (use', lbs. Dried fruit (sale), lbs.	 75 75	\$2,601 30 6	Poultry, dressed: turkeys, bls. Poultry, dressed: other than chickens, geese, and tur-	23	5
(use), lbs. Ice, tons Pickles (sale), bbls.	190 1,285	2,050 6	Wood Products.	100	\$7,952
(use), bhis. Vinegar (sale), gals. (use), gals.	2.135 726	3 345 145	Ashes (use), bu. Fence rails (sale),	226 100 50	55 20 5

COUNTY OF PLYMOUTH. TOWN OF PLYMOUTH — Continued.

PRODUCTS AND PROPE	RTY.	Quantity	Value	PRODUCTS AND PROPERTY.	Quantity	Value
Wood Products - C				Vegetables - Con.		
Firewood (sale), . (use),	. cords	1,091	\$4,386	Rhubarb, lbs.	2,225	\$78
Hoop poles (sale).	. cords	456 500	1,690	Squashes, lbs. Tomatoes, bu.	4,500	112 37
Lumber (sale),	. M ft.	174	1,332	Turnips, table bu.	2,109	921
Lumber (sale),		1,150 2,000	262 200	Not classified,	-	1,160
Other Products.			\$1,851	Property.		
Manure, sea	. cords	1,139	1,851	Land. acres	21,64034	\$242,348
Cereals.			\$1,526	Cultivated: Hay (used for), acres	601	36,579
Barley,	. bu. . bu.	26	18	Principal crops (used for), acres	2111,	14,388
	. bu.	1,905 43	1,359 56	Market gardens, acres Nurseries, acres	61 <sub>4</sub>	415 300
Oats, ´. `	. bu.	150	67	Orchards, acres	7716	4.050
Rye,	. bu.	79	65	Seed gardens, acres	242 <sup>1</sup> <sub>4</sub>	4,650 16,653
Fruits, Berries, and	Victs.		\$8,943	Orchards, acres Seed gardens, acres Other cultivated, acres Cranberry bogs, acres	4312	9,150
Apples,	. bu.	4,166	1,819	Uncultivated:		
	. qts. . qts.	25 350	5 32	Permanent pasture acres	2,249	38,720
Cherries	1,11	5	14	Other unimproved, acres Unimprovable, acres	5133 <sub>8</sub>	9,317
Crab-apples,	. bu.	15	18	Mines, quarries, pits, etc., acres	40 534	225 325
Currants,	. ous.	1,2231; 563	5,994 63		-, 1	020
Crab-apples, Crab-apples, Cranberries, Currants, Gooseberries, Grapes,	qts.	25	5	Woodland: Over 30 years' growth, . acres	5941,	1.000
Grapes,	· hu. } lbs. \	85	153 59	Over 30 years' growth, acres Of 30 years or less, acres	17,014	4,620 102,956
Unal-labornios	est a	950 32	3			
Meions, Pears, Plums, Quinces, Raspberries, Strawberries,	• 1	2,390	162	Buildings.		\$132,251
Plums	. bu. . bu	163 8	290 33	Dwelling-houses,	99 98	90,325 29,665
Quinces,	. bu.	5	15	Carriage-houses,	26	2,050
Raspberries	qts.	110	19	Granaries,	11	901
Thimbleberries	. gts. . ats.	1,692 10	257 2	Greenhouses,	3 9	550 700
	1		_ ~	!! Outbuildings.	70	2,535
Hay, Straw, and Foo	der.		\$14,713	Sheds, Shops, Storehouses,	17	1,080 2,725
Hay, clover	. tons	7	107	Storehouses,	15	1,150
	tous tons	5421,	10,437	Other buildings,	-	570
millet	. tons	57 1 <sub>2</sub> 7	820 140	Machines, Implements, etc.		\$12,948
millet salt	. tons	123	1,278	Carts, wagons, harnesses, etc.,		8,532
not classified, .	. tons	12 9	106 117	Cultivators,	39 6	184 68
Fodder, barley	· tons	4	55	Harrows,	48	266
corn	. tons	45	358	Hay cutters,	7 9	34 202
ont	tons tons	18 43	132 601	Horse hoes,	8	64
rye	. tons	1	12	Horse rakes,	31	496
Straw, Fodder, barley corn dry oat creek.  Beets (for stock).	. bu. . bu.	375	108	Horse rakes,	59	727 1,411
Turnips (for stock), .	. bu.	1,274	412	Plows,	93	617
Meats and Game.			\$1,335	Seed sowers,	12	68
	. lbs.	5,650	339	Other machines,	-	279
Mutton,	. lbs.	$\frac{200}{15,142}$	20 926	Domestic Animals, etc.		\$26,383
Veal,	. lbs.	518	50	Bulls,	3	70
Vegetables.			50010	Calves,	18	167 240
	1. 12 1. 1		\$8,248 81	Colts,	26	457
Asparagus,	. b'nen's . bu.	573 43	81	Ducks,	156	98
string and shell	. bu.	146	159	Heifers,	18 4,664	$\frac{410}{2,465}$
Beet greens, Beets, table	. bu.	6 117		Hogs,	50	798
	b'nch's {ˈ	200	10	Horses,	135 197	11,915 7,905
Cabbage,	. heads	4,864	319	Milch cows,	19	1,230
	. bu. . heads	101 125	63 19	Pigs,	34	176
Celery,	. b'nch's	230	20	Other animals,	-	452
Corn, green	. bu.	124 25	143 50	Fruit Trees and Vines.		\$7,971
Cucumbers,	. bu./	$\frac{25}{2,750}$	34	Apple,	2,472	4,747
	. heads	500	10	Cherry,	44	104
	. bu. . bu.	320 15	287 11	Crab-apple,	24 649	34 495
Pease,	. bu.	25	37	Pear,	553	1,788
green	. bu.	52	84	Plum,	27 65	41 65
D	. bu.	3	5	Quince,		
	. bu.	6,150	4,260	Shellbark,	6	5

# AGRICULTURAL PRODUCTS AND PROPERTY—Continued. COUNTY OF PLYMOUTH. Town of PLYMOUTH—Concluded.

PRODUCTS AND PROPERTY.	Quanti	ty Value	PRODUCTS AND PROPERTY.	puntity	Value
Aggregates.			Aggregates - Con.		
Products.		\$85,169	Products — Con.		
Dairy products,		. 21,051 . 2,601 . 25	Fruits, berries, and muts, Hay, straw, and fodder. Meats and game, Vegetables,	: :	\$5,943 14,713 1,335 8,248
Hothous: and hotbed products, Liquors and beterages,		. 53	Property.		\$421.801
Nursery products, Poultry products, Wood products, Other preducts, Cereals,	•	2,200 8,207 7,952 1,851	Land, Buildings, Machines, implements, etc., Domestic animals, etc., Fruit trees and vines,		12,945

#### COUNTY OF PLYMOUTH. TOWN OF PLYMPTON.

Products.			Wood Products -	Con.	1	
Animal Products.		\$3,273	Firewood (sale), .	. cords	1,022	\$2,972
Beeswax use), lbs.	4	9	(use),	. cords	577	1,471
Calf skins,	í	1	Lumber (sale),	. M ft.	(25)	4,458
Hides,	2	3	Lumber (sale), (use),		900	161
Honey, lbs. Manure, cords	40 55917	$\frac{13}{3,254}$	(use),		160	35
Manure,	000, 2	0,504	W 1 G 3			
Clothing, Needle-work, etc.		\$55	Wooden Good:			\$254
Boots (including "work	1		Axe handles (sale), . (use), .		60 13	15
on"), pairs Hats including "work on"), Quilts (sale).	8	20	Ox-yokes (sale),		30	210
Hats including "work on"),	197	13 12	(neu)		1	2
Shoes (including "work	2	12	Picture frames (sale),		50	20
on",, pairs	12	30	Whipstocks (sale), .		25	3
	1		Other Froduct	8.		\$3
Pairy Products.		\$9,233	Поря,	. lbs.	10	3
Butter (sale), lbs.	2,191	759	• 1			
Cream lbs gals.	4,192	1,266 25	Cereals.			\$930
Milk, gals.	35,791	7,154	Corn, Indian		1,199	780
			pop · · ·	. bu.	13	23
Food Products.		\$542	Oats,	. bu.	225 25	104 23
Canned fruit use], lbs.	257	23	1136,	. 17(1.	~	
Catsup (use qts.	26	7	Fruits, Berries, and	I Nuts.		\$3,365
Dried fruit (use),	207 98	18 256	Apples,		5,870	2,079
Vinegar (sale), gals.	973	178	Blackberries,	. qts.	96	13
use, gals.	896	60	Blueberries,	. qts. . hu.	746 2	56 5
Greenhouse Products.		A3.5	Citron,	. lbs.	50	5
	•	\$15	Crab-apples, Crauberries,	. bu.	1	2
Plants, flowering and other .	-	15	Cranberries,	. libls.	57	326
Hothouse and Hothed Products.		\$22	Currants,	hu 1	215	29 61
Cabbage plants,	5,000	20	Grapes,	Dis. V	164	19
Tomato plants,	99	20	Huckleberries,		1,9-0	150
			Melons,	. bu.	185	19 107
Liquors and Beverages.		\$612	Plums,	. bu.	89°,	100
Cider (sale), gals.	2.176	264	Oninces	. bu.	53	53
Cidentification in gals.	2,745	242	Raspberries, Strawberries,	. gts.	566	91
Cider, boiled (use), gals.	16	6	Strawbernes,	. qts.	2,847	343
Poultry Products.		\$7,486	Hay, Straw, and F	ndder.		
Eggs doz.	27,096	5,780	Hay, clover English meadow	, tons	115	28
Feathers,	205 1.147	15 571	English	. tons	463	9,107
Poultry, dressed; chickens, 1bs.	4,869	1.019	meadow millet	. tons	2041,	1,951 183
Poultry, dressed geese Ibs.	10	2	not classified, .		1	15
Poultry, dressed : other than			Straw,	. tens	310	4:3
chickens, geese, and tur- keys, lbs.	353	96	Fodder, barley	. tons	1313	8 141
Keys, 108.	0.00	90	dry	. tons	16 '5' (11)	87
Wood Products.		\$9,624	oat	. tons	3419	585
Ashes (sale), bu.	5	2	out. Beets (for stock), Turnips (for stock),	. la.	150	50
(use), bu.	652	207	Turnips (for stock), .	. hu.	<b>7</b> 5	35
Charcoal (sale), bu.	1,152	115	Meats and Gam	ı c .		\$1,604
Fence rails (sale,,	2.002	118			2.800	176
(use),	290	14	Beef,	. lbs.	15,555	1,157
					.,,.,,	-,

#### COUNTY OF PLYMOUTH. TOWN OF PLYMPTON — Concluded.

PRODUCTS AND PROPERTY.	Quantity	Value	PRODUCTS AND PROPERTY.	Quantity	Value
Meats and Game - Con.			Machines, Implements, etc Con.		
Tripe, lbs.	150	\$15	Mowing machines,	23	\$963
Tripe, lbs. Veal, lbs.	2,548	256	Plows,	10	413
Vegetables.		\$4,453	Seed sowers,	3	17 307
Beans, bu.	49	100	otuer machines,	_	307
string and shell bu.	67	80	Domestic Animals, etc.		\$21,264
abbage, heads	700 '	60	Bees (swarms of),	23	105
Corn. green bu.	15 83	4 74	Bulls,	30	100 157
Cucumbers, bu.	9	6	Calves,	4	365
(	576	9	Dogs,	40	632
Dandelions, bu Parsnips, bu.	$\frac{1}{2}$	3 2	Ducks,	211	98
Parsuips, bu. Pease, bu.	20	30	Geese,	24 20	539 539
green bu.	173	259	Hens and chickens,	5,754	3,243
Potatoes, bu.	1,945	1,141	llogs,	47	880
Pumpkins, lbs. Rhubarb, lbs.	43,150 90	404	Horses,	96 103	8,830 4,661
Squashes, lbs.	4,400	59	Oxen,	103	860
Tomatoes, bu.	8	. 7	Pigeons,	427	88
Turnips, table bu. Not classified,	294	197 1,998	Pigs,	33	548 64
vot character,		1,003		99	
Property.			Fruit Trees and Vines.		\$12,420
	F 00534		Apple,	3,892	10,504
Land. acres	7,865%	\$157,417	Butternut,	2	9
Hay (used for), aeres	89634	25,715	Cherry,	65	128
Principal crops (used for), acres	129%	4,795	Chestnut,	13	29
Market gardens, acres Drehards, acres	2 45%	40 1.72)	Crab-apple,	1 1	3
Other cultivated, acres	585 <sub>8</sub>		! l'each,	205	74
	/*		Pear,	478	1,196
Uncultivated:	1.381	16,097	Plum,	43 86	67 80
Permanent pasture, acres Other unimproved acres	815%	10,007	Shellbark,	ä	10
Other unimproved, acres Unimprovable, acres	194	59	Walnut,	1	5
Mines, quarries, pits, etc., acres	611 <sub>2</sub>	825	Grape vines,	166	317
Woodland : Over 50 years' growth, . acres	519 <sup>1</sup> 4	19,965	Agamagatag		
Over 50 years' growth, . neres Of 50 years or less, acres	2,4454	32,525	Aggregates.		
From seeds or transplanted			Products.		\$53,734
seedlings, acres	1 1901/	250	Animal products,		3,273
Not classified, acres	1,48216	20,218	Clothing, needle-work, etc.,		83
Buildings.		\$122,687	Dairy products,		9,233 543
Dwelling-houses,	130	84,795	Greenhouse products,	: :	15
Barns	121	29,670	Hothouse and hothed products, .		20
Carriage-houses,	19	1,705 459	Liquors and beverages, Poultry products,		7.480
lce-houses,	4	175	Wood products,	: :	9,624
Dutbuildings,	86	1,866	Wooden goods,		25.
Sheds,	30	1,023	Other products,		3
Shops	26 6	2,057 650	Cereals,	• •	930
Other buildings,	-	260	Hay, straw, and fodder,		12,233
			Meats and game,		1,604
Machines, Implements, etc.		\$10,955	Vegetables,		4,458
Carts, wagons, harnesses, etc.,	43	7,417 172	Property.		\$304,752
llarrows,	37	211	Land,		137,417
Hay cutters,	8	42 36	Buildings,		122,687 10,955
Horen house					
Horse hoes,	6 18	309	Domestic animals, etc.,		21,264

#### COUNTY OF PLYMOUTH. TOWN OF ROCHESTER.

Products.			Animal Products - Con.		
Animal Products.		\$6,616	Wool, merino lbs.	195	\$41
Beeswax (use), lbs. Candles (use), lbs.	2 5	1	Wool: other than merino or Saxony,	160	35
Hides,	2 475	5 90	Dairy Products.		\$22,877
Manure, cords	1,453	6,435	Butter (sale), lbs.	13,045	4,086
Pelts,	18	8	(use), lbs.	9,334	2,781

### ${\tt AGRICULTURAL\ PRODUCTS\ AND\ PROPERTY-Continued},$

COUNTY OF PLYMOUTH. TOWN OF ROCHESTER — Continued.

PRODUCTS AND PROPERTY.	Quantity	Value	PRODUCTS AND PROPU	1:7 Y.	Quantity	Value
Pairy Products - Con.			Frairs, Berries, and	Nuts.		811,233
Cheese sale ,	100	88		. bu.	11,956	2,569
Cream, gals.	686	5/2	Barberries,	. 1 11.	4 50	5
Milk, gals.	96,210	15,169		. qts.	1.105	s7
Food Products.		\$902	Cherries,	. but.	121;	23
	7.017			. 11	1.650	
Canned fruit (use) lbs.	1,247	= -	Crabapples,	. bu	10.	$\frac{9}{2,514}$
Catsup (use),	200	15	Currants,	1115	2 -1	27
Torse radish, grated [use], bot's	5	1	Gooseberries,	. qts.	11.1	19
ce, tens Maple molasses sale', gals,	149		Grapes,	. bu. /	$\frac{24}{21,675}$	. 57
daple molasses sale', gals, gals, gals,	30	5)	Huckleberries,	. qts.	783	874 45
Pickles 'sale', 11ds.	1	ō	Melons,		7,542	44
thec's bloks.	11	40	Peaches,	· bu.	10	10
inegar s.de), gals. (use), gals.	405 509	94 87	Plums,	. bu.	157	188
(tise), cais.	003			. l-u.	5	15
Greenbouse Products.		\$12	Raspberries, Strawberries,	. qts.	5,764	64
		12	Strawberries,	. (il	24,579	2,648
lants, flowering and other .	-	1-,				
Horkowse and Hothed Products.	1	85	Hay, Straw, and For			
	500	5	Hay, clover	. tens	$\Pi^{1}$	185
abbage plants	500	,	English meadow	. tons	6 a 1124 199	12,688 1,979
Liquors and Bererages.		2023		. tons	199 641 32	1,061
	- 000	,	salt	. tons		
'ider sale', gals.	7,638 1,048	748 1: 0	not classified, .	. tons	10	
Vine (ase), gals.	24	25	Straw,	tons.	25%	959 48
			Fodder, barley corn	. tons	58	410
Nursery Products.		\$3	dry	. tons	53	268
rees, fruit	65	3	oat		9912	1,510
			rye Beets (for stock),	. lons	51 <sub>3</sub> 139	70 41
Poultry Products.		\$11,360	Turnips (for stock), .	bn.	227	85
ing.	33,536	8,200	Taranja (ter ereen);			
lggs, doz. 'carhers, lbs.	59	7	Meats and Game			\$2,886
Innuic, hen and bird . bu.	2,453	1,058		. 11.4.	4,477	200
'oullry, dressed l'eluckeus, 108.	8,580	1,400	Mutton,		(11)	.برن [-ن
Country dressed (turkeys). lbs.	2,097	594	Pork,	. Dis.	39,651	2,413
chi sens, geese, and tur-			Pork,	. 11.4.	1.135	105
keys, lbs.	662	95	Game, wild	. 105.	15	1
War T. Dan Taraka		\$16,888	Vegetables.			89,750
Wood Products.		7 510,500	Asparagus,	. b'nch'	- 757	79
Ashes sale , bu.	18	406	Lienns,	. 011.	240	
Ashes sale , bu. (use , bu. Thereoal (sale) , bu.	1,576 1,230	163	string and shell	. bu.	3.5	200
chee tails sale)	500	23	Doots table	. bu.	15.15	100 100
(use · · · ·	350	15	Cabbage,	. hends	3.570	202
'irewood sale', cords	1,690 1,169	4,300 2,523	Carrots,	. lan.	7.5	30
umber (sale), cords.	1,084	5,723	Corn, green Cucumbers,	. bu.	745 313	516 280
(use), M ft.	30	194	Cucumpers,	. bu. /	5,535	57
osts, fence (sale),	383	45	Lettuce	. heads	75	
(use),	245 40	31 20	Onions,	. bu.	97	9:
dinales sale' M	49	- 27	Parsnips,	. bu.	13	100
	S	21	l'ease,	. bu.	154	122 177
(use), M			Potatoes.	, bu.	6.741	3,547
(use), M				. 1hs.	26,061	190
(use), M  Wooden Goods.		\$38	l'umpkins,			
(use), M  Wooden Goods.  Axe handles (sale),	50	12	Radishes,	<ul> <li>b'nch's</li> </ul>	s 30 1 295	
(use), M  Wooden Goods.  Axe handles (sale),	50 11	12	Radishes,	. binchi: . lbs.	s 30 295 10	1:
(use), M  Wooden Goods.  Axe handles (sale),	50 11 2	12 3 2	Radishes,	. b'nch': . lbs bu lbs.	295 10 3,925	12 5 55
Wooden Goods.  Wooden Goods.  Axe handles (sale)	50 11	12 3 2	Radishes, Rhubarb, Spinach, Squashes, Tomatoes,	. b'uch': . lbs bu lbs bu.	3,625 10 3,625 71	12 - 5 - 55 - 55
Wooden Goods.  Wooden Goods.  Axe handles (sale), (use), pairs  0x-bows (use), (use),	50 11 2 2	12 8 2 11	Radishes, Rhubarb, Spinach, Squashes, Tomatocs, Turnips, table	. b'nch': . lbs bu lbs.	295 10 3,925	12 55 55 677
Wooden Goods.  Axe handles (sale),	50 11 2 2 2	12 3 2 11 6 1	Radishes, Rhubarb, Spinach, Squashes, Tomatoes,	. b'uch': . lbs bu lbs bu.	3,625 10 3,625 71	12 5 55 35 677
Wooden Goods.  Wooden Goods.  Axe handles (sale), (use), pairs  0x-bows (use), (use),	50 11 2 2 2	12 3 2 11 6	Radishes,	. b'uch': . lbs bu lbs bu.	3,625 10 3,625 71	12 5 55 35 677
Wooden Goods.  Wooden Goods.  Axe handles (sale),  Ox-bows (use), pairs  Ox-yokes (sale),  Whipstocks (use),  Other Products.  eeds, grass bu.	50 11 2 2 2 2 4	12 3 2 11 6 1 \$6	Radishes, Rhubarb, Spinach, Squashes, Tomatocs, Turnips, table	. b'uch': . lbs bu lbs bu.	3,625 10 3,625 71	12 5 55 35 677
Wooden Goods.  Wooden Goods.  Axe handles (sale),  Ox-bows (use), pairs  Ox-yokes (sale),  Whipstocks (use),  Other Products.  eeds, grass bu.	50 11 2 2 2 2 4	12 3 2 11 6 1	Radishes, Rhubarb, Spinach, Spinach, Squashes, Tomatocs, Turnips, table Not classified,	. b'uch': . bs bu lbs bu bu.	295 10 2,925 71 1,652	12 5 55 67 677 2,454
Wooden Goods.  Axe handles (sale),	50 11 2 2 4 4	12 3 2 14 6 1 \$6 1 5	Radishes, Rhubarb, Spinach, Spinach, Squashes, Tomatoes, Turnips, table Not classified,  Property.  Land.	. b'uch': . lbs bu lbs bu.	295 10 2,925 71 1,652	15 55 55 677 2,459
Wooden Goods.  Wooden Goods.  Axe handles (sale),  (use), pairs  Dx-bows (use), pairs  Dx-yokes (sale),  Whipstocks (use),  Other Products.  Geeds, grass bu.	50 11 2 2 2 4 4	12 3 2 14 6 1 \$6 1 5 \$3,028	Radishes, Radishes, Rhubarb, Spinach, Spinach, Spinaches, Tomatoes, Turnips, table Not classified,  Property.  Land. Cultivated: Hay ussed for).	binchis bis, bus bus bus bus acres	295 10 3,625 71 1,652 15,477′.	12 5 55 677 2,454 \$244,489
Wooden Goods.  Axe handles (sale), (usc), pairs  Axyokes (sale), (usc),	50 11 2 2 2 4 4 	12 3 27 14 6 1 86 1 5 \$3,028	Radishes, Rhubarth, Spinach, Spinach, Squashes, Tomatoes, Turnips, table Not classified,  Property.  Land. Cultivated: Hay unsed for). Principal crops (used for)	binchis bis, bus, bus bus, bus acres acres	15,4777, 1,099 408	12 55 55 677 2,454 \$244,489 98,666 14,899
(use), M  Wooden Goods.  Axe handles (sale),	50 11 2 2 4 4 	12 3 2 14 6 1 \$6 1 5 \$3,028	Radishes, Rhubarb, Spinach, Spinach, Squashes, Tomatoes, Turnips, table Not classified,  Property.  Land. Cultivated: Hay (used for) Principal crops (used for) Market gardens,	b'nch's bus bus bus bus bus bus bus acres acres acres	15,477',   1,652   1,652   1,652   1,652   1,652   1,652   1,052   1	12 5 5 65 677 2,454 \$244,489 68,666 14,899
(use),	50 11 2 2 2 4 4 	\$3,028 \$3,028 \$9,534	Radishes, Rhubarb, Spinach, Spinach, Squashes, Tomatoes, Turnips, table Not classified,  Property.  Land. Cultivated: Hay (used for) Principal crops (used for Market gardens, Nurseries,	acres acres acres acres acres acres	0.95   3.925   71   1,652   15,477′,   1,099   408   31   111′,	12 55 55 677 2,454 \$244,489 98,660 14,899 930
(use),	50 11 2 2 4 4 	12 3 2 14 6 1 \$6 1 5 \$3,028	Radishes, Radishes, Rhubarb, Spinach, Spinach, Squashes, Tomatoes, Turnips, table Not elassified,  Property.  Land. Cultivated: Hay used for'). Principal crops (used for Market gardens, Nurseries,	b'nch's bus bus bus bus bus bus bus acres acres acres	15,477',   1,652   1,652   1,652   1,652   1,652   1,652   1,052   1	1 12 55 55 55 677 2,454 8244,489 98,666 14,899 930 4,264 3,550

#### COUNTY OF PLYMOUTH. TOWN OF ROCHESTER — Concluded.

PRODUCTS AND PROPERTY.	Quantity	Value	PRODUCTS AND PROPERTY.	Quantity	Value
Land-Con.	1		Pomestic Animals, etc.—Con.		
Uncultivated:			Horses,	168	\$18,370
Permanent pasture acres	2,2427	\$24,689	Milch cows,	206	9,600
Other unimproved, acres	509 %	4,713	Oxen,	36	2,190
Unimprovable, acres	33	385	Pigs	167	574
•			Sheep, merino	32	132
Woodland:			Turkeys,	30	46
Oyer 30 years' growth, acres	1,109%		Other animals,	-	179
Of 30 years or less, acres	5,2731,				
Not classified, acres	4,106	50,360	Fruit Trees and Vines.		\$15,551
70 *7 7*		5101 000	Apple,	8,006	9,619
Buildings.		3181,839	Apricot,	6	20
Dwelling-houses,	166	116,725	Butternut,	5	17
Barns,	158	45,240	Cherry,	81	149
Carriage-houses,	38	3,675	Chestnut,	11	1
Franaries,	19	1,125	Crab apple,	29	50
Grist and saw mills,	.1	2,950	Peach,	523	8
len-houses,	16	610	Pear,	601	1,28
ce-houses,	5	200	Pium,	61	50
Qutbuildings,	38	1,514	Quince,	366	20:
Sheds,	46	2,535 2,755	Walnut,	7,130	4,076
Shops,	53	1,550	Grape vines,	1,100	4,016
Machines, Implements, etc.	1	\$18,013	Aggregates.		
Carts, wagons, harnesses, etc.,		12,520			
Cultivators,	99	420	Products.		\$106,405
Feed cutters,	5	23	Animal products,		6,616
llarrows,	96	529	Dairy products,		22,577
Hay cutters,	9	35	Food products		90:
Hay tedders,	3	105	Greenhouse products,		1:
Horse hoes,	4	25	Hothouse and hothed products, .		;
florse rakes,	34	529	Liquors and beverages,		899
Implements,	-	795	Nursery products,		
Manure spreaders,	3	175	Poultry products,		11.36
Mowing machines,	41	1,5 3	Wood products,		16,833
Plows,	174	1,014	Wooden goods, Other products,		35
Seed sowers,	6	45	Other products,		3.92
Other machines,	-	295	Cereals,		11.23
To the distance to the		\$41,273	Hay, straw, and fodder,		19.049
Domestic Animals, etc.			Meats and game,	: :	2,5%
Bees (swarms of),	64	222	Vegetables,		9,75
Bulls,	7	123	105000000000000000000000000000000000000		1 .,,,,,
'alves,	74	637	Property,		\$501,16
l'olts,	4	359	1		1
Dogs,	34	333	Land,		244,48
Ducks,	99	63	Buildings,		181,83 18.01
Heifers,	82	1,636			
	10,014 126	1,636 5,032 1,786	Domestic animals, etc.,		41.27 15,55

#### COUNTY OF PLYMOUTH. TOWN OF ROCKLAND.

Products.			Liquors and Beverages.		\$65
Animal Products.  Manure, cords	266	\$1,317 1,317	Cider (sale), gals. (use), gals.	164 141	38 27
Clothing, Needle-work, etc.  Rugs (sale),	6	\$15 15 \$10,049	Poultry Products.  Eggs, doz.  Manure, hen and bird bu. Poultry, dressed : chickens, lbs.	2,743 112 564	\$856 689 56 111
Butter (sale), lbs. (use), lbs. Milk, gals.	1,119 1,903 32,553	359 564 9,126	Wood Products.  Fence rails (sale),	\$50 500	\$2,014 57 27
Food Products.  Dried fruit (use), lbs. Vinegar (sale), gals. (use), gals.	221 100 15	\$57 23 30 4	Firewood (sale), cords (use), cords Lumber (sale), M ft. (use), M ft. Posts, fence (sale), (use),	339 71 76 2 470 150	914 245 638 30 80 23
Hothouse and Hothed Products. Cabbage plants,	11,000 600 50	\$44 40 3 1	Cereals.  Corn, Indian bu. Rye, bu.	240 8	\$155 147 8

COUNTY OF PLYMOUTH. TOWN OF ROCKLAND - Concluded.

PRODUCTS AND PROPERTY.	Quantity	Value	Propters and Property.	Quantity	Value
Fruits, Berries, and Nats.		\$181	Buildings.		\$41,50
Apples, bu.	660	317	Dwelling-houses,	1.5	83,10
Grapes, bu.		15	Barns	0.1	7.57
lbs.	240	5	Carriage houses,	5	50
Melous.	500	25	Ou.ouildings,	5	.).)
Pears, bu.	41	82	Other build ngs,	_	70
Piums bu.	2	- 3			
Piums bu. Strawberries, qts.	438	92	Machines, Imp' ment, etc.		\$2,36
They, Straw, and Fodder.		\$4,361	Carts, wagons, harnesses, etc.,	-	82
			Cultivators,	10	>
Hay, English tons	171	3,618	Feed cutters,	6	7
meadow tons	23	363 60	Harrows, Hay cutters,	13	10
	5	100	Part all a	5	
Straw, tons Fodder, com tons	16	95	Hay teduers,	5 6	14
rodder, corn tons	5	6)	Implements,	U	57
1300 10008	21	30	Mowing machines,	I I	25
oat tels rye tous Beets (for stock) bu.	160	60	Plows,	24	10
Furnips (for stock), bu.	170	41	Other machines,		15
rumps (received, , , , , , , , , , , , , , , , , , ,	1,,,				
Meats and Game.		\$669	Domestic Animal's, etc.		\$7,55
Beef,	3,300	180	Bulls,	4	7
Pork, lbs.	5.743	46.0	Calves,	7	0
Veal, lbs.	243	20	Dogs,	5	5
				16	47
Vegetables.		\$1,685	Hens and chickens,	975	į).
Beans, bu.	15	31	Horses,	31	45
string and shell . bu.	32	61	Milch cows,	53	2,7
Beets, table bu.	44	47	Pigs,	59 50	$\frac{2,69}{15}$
Calibrate . head	s 9.30	59 -	Other animals,	50	3 C
Carrots, bu.	52	22	Contrammas,	_	00
l'aulidower, head	200	30	Fruit Trees and Vines.	1	\$2,02
Celery, b'ucl	is 775	79	ł		
'orn.green bu.	1:.7	152	Apple,	262	1.65
	100	2	Pear,	84	27
Lettuce, head			rium.	12	1
. drsmps,		16	Grape vines,	36	8
Pease green bu.	166	210			
Potatoes, bu.	1.031	644			
'umpkins, lbs.	8,500	50			
Squashes, Its. Fomatoes, bu.		143	Aggregates.		
Pumpkins, Bs. Squashes, Bs. Fomatoes, bu. Purmps, table bu.	42 181	100	Products.		\$21,77
	1		Animal products,		I.31
Property.			Clothing, needle-work, etc.,		1,51
, .	1		Dairy products		10.04
Land. acres	2,168	\$82,899	Dairy products,		10,04
Cultivated:	2412	10.000	Food products, Hothouse and hothed products,		4
lay (used for), acres	145%	13,680	Liguors and beverages		4
'rincipal crops (used for), acres	321,	3,0.10	Poultry products,		5.5
darket gardens, acres trehands, acres	4: <sub>4</sub>	465 1.350	Wood products,		2,01
Orchards, acres Other cultivated, acres	321,	2,000	Poultry products, Wood products, Cereals,		1.
other cultivated, acres	02 °g	-,000	Frants, berries, and nuts,		4.
Uncultivated:			Frans, berries, and nuts,		4,30
'ermanent pasture, acres	35834	10,945	I Meats and came.		6.
	651	15,963	Vegetables,		1,6:
ther unimproved acres	15				
ther unimproved, acres		150	Property.		\$136,34
ther unimproved, acres inimprovable, acres	-1			L.	82,80
ther unimproved, acres timprovable, acres dines, quarries, pits, etc., . acres	4	100	Land,	!	
Other unimproved, acres timprovable, acres dines, quarries, pits, etc., acres Woodland:			Buildings,		41.50
ther unimproved, acres unimprovable, acres whites, quarries, pits, etc., acres Woodland:  Dver 30 years' growth, acres	\$1	2,795	Buildings,		41.50
ther unimproved, acres improvable, acres Mines, quarries, pits, etc., . acres Woodland:	81		Buildings,		41,50 2,36 7,55 2,02

#### COUNTY OF PLYMOUTH. TOWN OF SCITUATE.

Products.			Pairy Products - Con.		
Animal Products. Calf skins		\$5,016	Cream, gals. Milk, gals.	275 84,922	\$275 15,410
Honey, lbs. Manure, cords Pelts,	95 1,03812 20	4,973 10	Food Products.		\$723
Wool, Saxony lbs.	48	11	Canned fruit (sale), lbs. (use), lbs.	50 110	5 19
Dairy Products.		\$24,225	Catsup (use),	145	21 21
Butter (sale), lbs. (use), lbs.	6,428 13,101	1,984 3,556	Horse radish, grated (use), hot's lee, tons	120 120	1 450

COUNTY OF PLYMOUTH. TOWN OF SCITUATE - Continued.

PRODUCTS AND PROPERTY.	Quantity	Value	I RODUCTS AND PROPERTY.	Quantity	Value
Food Products - Con.			Fruits, Berries, and Nuts-Con		
Pickles (sale bbls.	6	825	Strawberries, qts.	4,810	\$561
Vinegar (sale), bbls.	685	139	Thimbleberries, qts.	15	1
(usc), gals.	200	55	Hay, Straw, and Fodder.		\$24,000
Greenhouse Products.		\$65	Hay, clover tons English tons	12 879	220 17,209
Plants, flowering and other .	-	65	meadow tens	2.171	2.893
Hothouse and Hotbed Products.		\$51	millet tons	2112	393 1,598
Cabbage plants, •	15,000	45	not classified tons	9 2034	51 420
Tomato plants,	512	6	Fodder, barley tons	6	58
Liquors and Beverages.		\$705	out tons	78 18	424 249
	2,122	296 341	Beets (for stock), tons	477	130 137
Cider, boiled (use), gals.	3,281 50	5.0	Turnips (for stock) bn.	525	218
Wine (use), gals.	4	15	Meats and Game.		\$4,484
Nursery Products.		\$413	Beef,	12,819	727
Trees, fruit	200 58	400 58	Pork, lbs. Veal, lbs.	40,246 2,566	2,730 1,027
Vines,	10	15			
Poultry Products.		\$9,329	Vegetables. Asparagus, b'nch'	8 20	\$22,406
Eggs, doz.	40,533	8,977	Beans, bu.	181	855
Feathers, lbs. Manure, hen and bird . bu.	275 1,656	23   507	string and shell . bu. Beet greens, bu.	191 39	189 11
Poultry, dressed : chickens, lbs.	1,776	\$35	Beets, table bu.	541	271
Poultry, dressed : tm keys, lbs. Poultry, dressed : other than	10	2	Cabbage, heads Carrets, bn. Cauliflower, heads	00,316 431	3,616
chickens, geese, and tur-	6.20		Cauliflower, heads	930	569
keys, lbs.	\$20	85	Corn. green bu. Cueumbers, bu.	47	52
Wood Products.   bu. (use),   bu.   bu.     bu.		\$3,967	Dandelions, bu.	1,500 195	17 97
Ashes (sale), bu.	$\frac{6}{71}$	2 11	Lettuce, heads	503 3,262	2,510
Fence rails (sale),	1,000	80	Lettuce, heads Ouions, bu. Parsnips, bu.	47	41
Firewood (sale), cords	1,280 155	136 775	Pease, bu.	25 573	24 475
(use), cords Lumber (sale), M ft.	675 10	2,659	Penhare	20	10
	15	100	Potatoes, bu. Pumpkins, lbs. Rhubarb, lbs.	21,080 45,700	10,598 259
Posts, fence (sale),	200 546	20 67	Rhubarb,	650 109,600	41 1,385
Shingles (sale), M	13	76	Squashes, lbs. Tomatocs, bu. Turnips, table bu.	1,544	618
Wooden Goods.		\$11	Turnips, table bu.	760	431
Ox-bows (use), pairs	1	1	Property.		
			i i operty.		
Ox-yokes (use), paris	1	10		6.579 %	\$304.683
Ox-yokes (use),	1	10 \$19,114	Land, acres		\$304,683
Ox-yokes (use),	320,340	\$19,114 13,741	Land. acres Cultivated: Hay (used for), acres Principal crops (used for), acres	1,22013 344 %	76,462 34,772
Ox-yokes (use),		\$19,114	Land. acres Cultivated: Hay (used for), acres Principal crops (used for), acres Market gardens, acres Vurserios	1,22013 34414 818	76,462 34,772 437
Ox-yokes (use),	320,340	\$19,114 13,741 5,373 \$2,670	Land. acres Cultivated: Hay (used for), acres Principal crops (used for), acres Market gardens, acres Vurserios	1,22013 34434 8 5 1 6114	76,462 34,772 437 62 6,094
Ox-yokes (use),	320,340 2,959	\$19,114 13,741 5,073 \$2,670 220	Land. acres Cultivated: Hay used for), acres Principal crops (used for), acres Market gardens, . acres	1,22013 34414 818 1 6114 5	76,462 34,772 437 62 6,094 562
Ox-yokes (use),  Other Products.  Carrageen, lbs. Manure, sea cords  Cereals.  Barley, bu. Corn, Indian bu. bu. bu.	320,340 2,959	\$19,114 13,741 5,573 \$2,670 220 2,279	Land. acres Cultivated: Hay used for), acres Principal crops (used for) acres Market gardens, . acres Nurseries, . acres Orchards . acres Seed gardens, . acres Other cultivated, . acres	1,22013 34434 8 5 1 6114	76,462 34,772 437 62 6,094
Ox-yokes (use),  Other Products.  Carrageen, lbs. Manure, sea cords  Cereals.  Barley, bu. Corn, Indian bu. bu. bu.	320,340 2,959 2,959 3,418 2 20	\$19,114 13,741 5,973 \$2,670 2,279 1 10	Land. acres Cultivated: Hay used for), acres Principal crops (used for), acres Market gardens, . acres Nurseries, . acres Orchards . acres Seed gardens, . acres Seed gardens, . acres Uncultivated, . acres Uncultivated: Permanent pasture, . acres	1,22013 34434 313 1 6114 5 34433	76,462 91,772 437 62 6,094 562 43,655
Ox-yokes (use),  Other Products. Carrageen,	320,340 2,959 2,959 3,415 2	\$19,114 13,741 5,973 \$2,670 220 2,279 1	Land. acres Cultivated: Hay used for), acres Principal crops (used for) acres Market gardens, . acres Nurscries, . acres Orchards . acres Seed gardens . acres Other cultivated , acres Uncultivated: Permanent pasture, . acres Other unimproved, . acres	1,220 <sup>1</sup> 3 344 <sup>3</sup> 4 8 5 1 61 <sup>1</sup> 4 5 344 <sup>3</sup> 2 • 2,057 326 <sup>3</sup> ;	76,462 51,772 457 62 6,094 562 43,655
Ox-yokes (use),  Other Products.  Carrageen, lbs. Manure, sea cords  Cereals.  Barley, bu. Corn, Indian bu. bu. bu.	320,340 2,959 2,959 3,418 2 20	\$19,114 13,741 5,373 \$2,670 220 2,270 1 163 \$3,486	Land. acres Cultivated: Hay used for), acres Principal crops (used for) acres Market gardens, acres Nurseries, acres Orchards acres Seed gardens, acres Other cultivated, acres Uncultivated: Permanent pasture, acres Other unimproved, acres Unimprovable, acres	1,22013 34434 313 1 6114 5 34433	76,462 34,772 487 62 6,094 562 43,655
Ox-yokes (use),	206 2,959 2,959 215 20 215	\$19,114 15,741 5,673 \$2,670 220 2,270 1 10 160 \$3,480 1,783	Land. acres Cultivated: Hay used for), acres Principal crops (used for), acres Market gardens, acres Nurseries, acres Orchards, acres Seed gardens, acres Other cultivated; Permanent pasture, acres Other nnimproved, acres Unimprovable, acres Woodland: Over 30 years' growth, acres	1,22013 344 4 8 5 1 6114 5 344 3 2,057 3201, 65)2	76,462 34,772 497 62 6,094 562 43,655 98,542 15,188 415
Ox-yokes (use),	320,340 2,959 2,959 215 20 215 4,511 306 1,220	\$19,114 13,741 5,673 \$2,670 200 2,270 1 10 160 \$3,486 1,783 34 129	Land. acres Cultivated: Hay (used for), acres Principal crops (used for), acres Market gardens, acres Nurseries, acres Orchards, acres Orchards, acres Other enlitivated, . acres Uncultivated: Permanent pasture, . acres Other minimproved, . acres Unimprovable, . acres Woodland:	1,220 <sup>1</sup> / <sub>5</sub> 344 <sup>1</sup> / <sub>4</sub> 8 <sup>1</sup> / <sub>6</sub> 1 61 <sup>1</sup> / <sub>4</sub> 5 244 <sup>3</sup> / <sub>6</sub> • 2,057 320 <sup>1</sup> / <sub>6</sub> 65) <sup>1</sup> / <sub>2</sub>	76,462 84,772 437 62 6,004 562 43,655 98,542 15,188 415
Ox-yokes (use),  Other Products.  Carrageen,	200,340 2,959 2,959 2,418 20 215 4,511 306	\$19,114 13,741 5,878 \$2,670 200 2,279 1 10 160 \$3,486 1,783 34	Land. acres Cultivated: Hay used for), acres Principal crops (used for), acres Market gardens, acres Nurseries, acres Orchards, acres Seed gardens, acres Other cultivated; Permanent pasture, acres Other nnimproved, acres Unimprovable, acres Woodland: Over 30 years' growth, acres	1,22013 34414 1 6114 5 34438 • 2,957 3261; 6513 1,00715	76,462 94,772 497 62 6,094 562 43,655 98,542 15,188 415 5,927 23,107 \$190,481
Ox-yokes (use),  Other Products.  Carrageen,	20,340 2,959 2,959 215 20 215 4,511 306 1,200 1,240 47	\$10,114 13,741 5,373 \$2,670 220 2,270 1 10 163 \$3,483 1,783 34 129 4 1 167	Land. acres Cultivated: Hay (used for), acres Principal crops (used for), acres Market gardens, acres Nurseries, acres Orchards, acres Orchards, acres Orchards, acres Other cultivated; . acres Uncultivated: Permanent pasture, . acres Other mnimproved, . acres Unimprovable, . acres Woodland: Over 30 years' growth, . acres Of 30 years or less, . acres Buildings. Dwelling-houses,	1,220 <sup>1</sup> 4 2,44 <sup>3</sup> 4 0 0 1 61 <sup>1</sup> 4 5,44 <sup>3</sup> 4 • 2,057 320 <sup>3</sup> ,65 <sup>1</sup> 4 1,007 <sup>1</sup> 5 .	76,462 94,772 497 497 6,094 562 43,655 98,542 15,188 415 5,327 23,167 8190,451 123,400
Ox-yokes (usc),  Other Products.  Carrageen,	320,340 2,959 2,959 20 215 20 215 4,511 396 1,290 1,700 1,70	\$10,114 13,741 5,573 \$2,670 220 2,270 1 10 163 \$3,486 1,783 34 120 4 1 167 63 208	Land. acres Cultivated: Hay used for), acres Principal crops (used for), acres Principal crops (used for), acres Market gardens, acres Orchards, acres Seed gardens, acres Other cultivated; Permanent pasture, acres Other nnimproved, acres Unimprovable, acres Woodland: Over 30 years' growth, acres Of 30 years or less, acres Buildings. Dwelling-houses, Barns, Carriage-houses,	1,020 <sup>1</sup> 4 0 <sup>1</sup> 6 1 61 <sup>1</sup> 4 5,044 <sup>3</sup> 4 • 2,057 020 <sup>3</sup> ,651 <sub>3</sub> 1,007 <sup>1</sup> 5 • 131 143 28	76,462 94,772 457 45,609 43,655 98,542 15,188 415 5,327 23,167 8190,481 122,400 52,555 1,750
Ox-yokes (use),  Other Products.  Carrageen,	200,340 2,959 3,418 2 2 20 215 4,511 306 1,290 1 47 602 186 165	\$10,114 13,741 5,773 \$2,670 220 2,270 1 10 163 \$3,486 1,783 34 120 4 1 167 63 208 9	Land. acres Cultivated: Hay (used for), acres Principal crops (used for), acres Principal crops (used for), acres Market gardens, acres Nurserios, acres Orchards, acres Orchards, acres Seed gardens, acres Other enlitivated, acres Uncultivated: Permanent pasture, acres Other mimproved, acres Unimprovable, acres Woodland: Over 30 years' growth, acres Of 30 years or less, acres  Buildings.  Dwelling-houses, Barns, Carriage-houses, Carriage-houses, Cider mills,	1,220 <sup>1</sup> 4 344 <sup>3</sup> 4 61 <sup>1</sup> 4 61 <sup>1</sup> 4 62,957 326 <sup>3</sup> 4 65)2 153 1,007 <sup>1</sup> 5 	76,462 34,772 457 457 6,094 43,655 43,655 415,188 415 23,167 23,167 212,400 52,535 11,730 2255
Ox-yokes (use),  Other Products.  Carrageen,	20,340 2,959 2,959 215 20 215 4,511 306 1,200 47 632 186 165 1,733 350	\$19,114 13,741 5,373 \$2,670 220 2,279 1 10 163 \$3,483 1,783 34 129 4 1 167 63 208 9 129 120 100 100 100 100 100 100 100	Land. acres Cultivated: Hay (used for), acres Principal crops (used for), acres Market gardens, acres Murkeries, acres Nurseries, acres Orchards, acres Orchards, acres Other cultivated; acres Uncultivated: Permanent pasture, acres Other minimproved, acres Unimprovable, acres Woodland: Over 30 years' growth, acres Of 30 years or less, acres Buildings.  Dwelling-houses, Barns, Carriage-houses, Cider mills, Granaries, Hen-houses,	1,220 <sup>1</sup> 4 344 <sup>1</sup> 4 61 <sup>1</sup> 4 5 344 <sup>3</sup> 6 • 2,057 320 <sup>1</sup> ; 65 <sup>1</sup> 4 153 1,007 <sup>1</sup> ;	76,462 34,772 437 437 437 6,094 43,655 415,188 415 5,327 23,167 8190,481 122,400 52,535 1,739 2,655 2,055 200
Ox-yokes (use),  Other Products.  Carrageen,	320,340 2,959 256 3,415 20 215 4,511 306 1,290 1 47 602 186 165 1,735	\$10,114 10,741 5,573 \$2,670 220 2,270 1 10 160 \$3,486 1,783 34 120 4 1 167 63 208 208 17 13 30 17 13 30	Land. acres Cultivated: Hay used for), acres Principal crops (used for) acres Market gardens, acres Market gardens, acres Orchards, acres Seed gardens, acres Other cultivated; Permanent pasture, acres Uncultivated; Permanent pasture, acres Unimproved, acres Unimproved, acres Unimprovable, acres	1,220 <sup>1</sup> 4 2,44 <sup>1</sup> 4 61 <sup>1</sup> 4 61 <sup>1</sup> 4 61 <sup>1</sup> 4 62,957 320 <sup>3</sup> ; 65 <sup>1</sup> 4 1,097 <sup>1</sup> 5	76,462 34,772 457 457 602 6,094 562 43,655 98,542 15,188 415 23,107 8190,481 122,400 52,565 1,750 2,055 2,055 2,055 3,544 200 1,075 3,044 1,075
Ox-yokes (use),  Other Products.  Carrageen,	256 3,418 256 3,418 20 215 4,511 306 1,290 4,716 632 186 1,655 1,765 350 1115	\$10,114 13,741 5,673 \$2,670 220 2,270 1 10 163 \$3,486 1,783 64 1 107 63 208 9 120 17 13	Land. acres Cultivated: Hay (used for), acres Principal crops (used for) acres Market gardens, acres Market gardens, acres Market gardens, acres Orchards, acres Orchards, acres Other enlivated, acres Cher unimproved, acres Other mimproved, acres Uncultivated: Permanent pasture, acres Other mimproved, acres Unimprovable, acres Woodland: Over 30 years' growth, acres Buildings. Dwelling-houses, acres Carriage-houses, Carriage-houses, Carriage-houses, Cranaries, Granaries, Hen-houses,	1,22014 34434 6114 55 34438 • 2,057 3261 6572 153 1,00715 • 131 143 28 3 20 4 9	76,462 04,772 457 457 6,094 569 43,655 98,542 15,188 415 123,167 23,167 23,167 122,400 52,565 1,730 2,055 2,055 2,055

#### $\Lambda GRICULTURAL\ PRODUCTS\ AND\ PROPERTY -- Continued.$

#### COUNTY OF PLYMOUTH. TOWN OF SCHUATE — Concluded.

PRODUCTS AND PROPERTY.	Quantity	Value	Paoducis and Phopenix. Quantity	Value
Machines, Imp'ements, etc.	1	\$20,281	Fruit Trees and Vines - Con.	
Carts, wagons, harnesses, etc.,		14,183	Mulberry, 11	82
Cultivators.	53	369	Peach, 639	1,099
Feed cutters	14	63	Pear,   1,074	3,694
Harrows,	90	469	Plum,	116
Hay cutters,	16	93	Quince, 25	63
Hay tedders,	14	342	Shellbark, S	14
Horse ho.s	28	243	Grape vines, 834	1,088
Horse takes,	42	762		1
Implements	_	927		
Mowing machines	45	1.554		1
Plows,	151	1,150	Aggregates.	
Seed severs	9	65		
Other machines,	_	70.	Products.	\$120,705
	1		Animal products,	5,016
Donastic Animals, etc.		\$35,657	Dairy products,	21,225
Bees 'swarms of	53	627	Food products,	
Bulls.	12	365	Greenhouse products,	
'alves,	40	485	Hothouse and hothed products,	
'olts.	8	1,235	Liquors and beverages,	
Dogs	41	335	Nursery products,	
Ducks,	69	42	Poultry products,	
Heifers.	47	979	Wood products,	
Hens and chickens	6,503	3,550	Wooden goods,	
Hogs	76	828	Other products,	19.111
Horses.	153	14.155	Cercals,	2.676
Milch cows,	247	10.500	Frmts, berries, and nuts,	3.486
Oxen	23	1.645	Hay, straw, and fodder,	24,000
Pigeons.	97	26	Meats and game,	
Pigs	79	298	Vegetables,	22,400
Other animals	_	617	,	
*****			Property.	\$571,204
Fruit Trees and Vines.		\$20,069	Land.	204 683
Apple	2,478	13.401	Buildings.	150,481
herry,	94	257	Machines, implements, etc.,	20.284
Chesanut.	2	- 1	Domestic animals, etc.,	35,087
Crab-apple	11	39	Fruit trees and vines,	20,069
этар-аргис,	11	0.9	Fruit Cives and vines,	20,000

#### COUNTY OF PLYMOUTH. TOWN OF SOUTH ABINGTON.\*

Products.			Poultry Products.		\$3,783
Animal Products.		\$3,517	Eggs, doz.	13,061	3,297
Candles 'use',	120	24	Manure, hen and bird . bu.	1,271	339
Honey, lbs.	25	8	Poultry, dressed ; chickens, 1bs.	4:15	138
Manure, cords	6711	3,455	Poultry, dressed : other than		
22	1	1	cbickens, geese, and tur-	9.1	14
Dairy Products.		\$22,573	keys, lbs.	94	14
Butter (sale ,	2,392	631	Wood Products.		\$4,362
(use His.	2,508	732			
Cheese (sale ,	200	20	Ashes 'use' bu.	10	2 2
(use , lbs.	400	60	Firewood (sale) cords	427	1.405
Milk, gals.	92,361	21,120	Lumber (sale),	300	1.971
Food Products.		\$1,031	Lumber (sale), Mit.	900	1,9,1
• •			Cereals.		8453
Canned fruit—use lbs.	410	70		489	
Dried fruit sale lbs. (use lbs.	140 20	8 2	Corn, Indian bu.	10	421 24
Ice, (use., lbs tons	30	65	Oats, bu.	15	7
Ice cream (sale), gals.	550	770	Rye, bu.	12	· i
Pickles sale bbls.	9	40	1130,	-	
Vinegar (sale), gals.	1 407	76	77 17 15 1 1 1 1 1 1		N. 1. 27.0
			Fruits, Berries, and Nuts.		\$1,752
Greenhouse Products.		\$1,000	Apples, bu. Blueberries,	2,419	1,187
Flowers, leaves and vines, cut .	-	240	Blueberries, qts. Cherries, bu.	500	-3
Plants, flowering and other .		850	Crab-apples, bu.	1 3 1	6
2 minut noncerna mar other		(1)	Cranberries, bbls.	61	59
Liquors and Beverages.		\$356	Currants,	273	
Cider 'sale', gals.	2.141	268	Grapes,	58	27 78
(use , gals.	791	205	lbs. (	90	4
(use , gars.	191	- 31	Huckleberries, qts.	276	25
Nursery Products.		\$2,713	Pears, bu.	171	144
b c			Plums, bu.	4	7
Shrubs,	550 7,650	187	Quinces, bu.	20	1 8
Trees, fruit	3,150	1,261 1,240	Raspberries, qts. Strawberries, qts.	1,955	208
	100	25	Strawberries, qts. Thimbleberries, qts.	1,355	205
Vines,	100	20	i minute oct ries, qts.	0	1

<sup>\*</sup> Name changed to Whitman by Act of March 5, 1886, and by vote of town, May 3, 1886.

COUNTY OF PLYMOUTH. TOWN OF SOUTH ABINGTON - Concluded.

Hay, Strave, and Fodder. Hay, English tons meadow . tons millet tons not classified tons					
meadow tons		\$11,886	Buildings — Con.		
millet tons	4651,	9,153	Stables,	25	\$15,225
	128	1,322	Other buildings,	-	166
	213	41	Machines, Implements, etc.		\$7,295
Straw, tons	11.	20	11	1	
Fodder, barley tons	3	35	Carts, wagons, harnesses, etc.,	27	4,657 128
dry tons	96 241 <sub>2</sub>	552 215	Feed cutters,	5	25
oat tons	1 10	0111	Harrows,	28	149
rye tons	21,	26	Hay cutters,	10	44
Beets (for stock), bu.	102	27	Hay tedders,	5 7	210
Furnips (for stock), bu.	902	172	Horse rakes,	11	191
Meats and Game.		\$1,045	Implements,	-	585
D 1	15.042	1,034	Mowing machines,	16	740
Yeal,	104	1,051	Plows,	72	345 10
, cai,	104	11	Other machines,	-	87
$\Gamma egetables.$		\$3,846	· ·		
Asparagus, b'nch's	\$ 388	41	Domestic Animals, etc.		\$20,922
Beans, bu.	84	71	Bulls,	5	120
string and shell . bu.	58	78	Calves,	22 18	240 220
Beets, table bu. Cabbage, heads	3,900	169	Heifers,	19	424
Corn, green bu.	126	102	llens and chickens,	3,272	2,107
Cucumbers, bu. (	155	83	Hogs,	58	871
	1,000	20	Horses,	72	7,680
Lettuce, heads Parsnips, bu.	1,000	15 3	Milch cows,	46	8,640
Pease, green bu.	125	177	Pigs,	51	294
eppers, bu.	5	3	Other animals,	-	319
Potatoes, bu.	1,897	1,003	F 14 71 1 177		07.015
'umpkins, lbs. Chubarb, lbs.	58,550	546	Fruit Trees and Vines.		\$7,915
Chubarb, bu.	1,150	2·2 5	Apple,	1,242	5,244
squashes, lbs.	7,650	96	Butternut,	17	15 49
Fomatoes, bu.	30	23	Chestnut,	1 1 9	6
Furnips, table bu.	354	182	Crab-apple,	6	16
Not classified,	-	1,063	Mulberry,	12	2
Property.			Peach,	296 427	311 1,659
			Pear,	33	92
Land. acres	2,803%	\$156,035	Quince,	- 4	8
Cultivated: Iay (used for), acres	61612	70,538	Grape vines,	280	513
rincipal crops (used for), acres	0.31	10.961			
Surseries, acres	21,	250	Aggregates.		
richards, , , acres	22 4	3,286	Aggregates.		
Other cultivated, , acres	39,18	2,787	Products.		\$58,412
Uncultivated:	1		Animal products,		3,517
'ermanent pasture, aeres	700.5	25,142	Dairy products,		22,573
Other unimproved, acres	53	2.479	Food products,		1,031
Inimprovable, aeres Lines, quarries, pits, etc., . aeres	15315 532	461 407	Greenhouse products, Liquors and beverages,		1,090 356
	0.2	401	Nursery products,		2,713
Woodland:			Poultry products, , , , ,		3,788
Over 30 years' growth, aeres	20134	11,735	Wood products,		4,362
Of 30 years or less, acres	909.8	28,586	Cercals,		$\frac{453}{1,752}$
Buildings.		\$141,743	Hay, straw, and fodder,		11,586
) welling-houses,	71	105,272	Meats and game,		1,045
Barns,	43	13.558	Vegetables,		3,846
Carriage-houses,	10	2,211	71		5000 000
Franaries,	б	149	Property.		\$333,820
Freenhouses,	5	1,417	Land,		156,035
Ien-houses,	60	1,616 174	Buildings,		141,743 7,205
Sheds,	11	934	Domestic animals, etc.,	: :	20,922
	13	1,021	Fruit trees and vines,		7,915

#### COUNTY OF PLYMOUTH. TOWN OF SOUTH SCITUATE.

Products. Animal Products.		\$5,312	Dairy	y Products	•		\$23,549
Honey, lbs. Manure, cords Wool: other than merino or Saxony, lbs.	332 1,064 20	70 5,238 4	Butter (sale), (nse), Cream,	: :	. lbs lbs gals gals.	11,950 10,726 192 75,478	3,973 3,087 216 16,273

# AGRICULTURAL PRODUCTS AND PROPERTY—Continued. COUNTY OF PLYMOUTH. TOWN OF SOUTH SCHUATE—Continued.

PRODUCTS AND PROPERTY.	Quantity	Value	PRODUCTS AND PROPERTY, Quantity Value	110
Food Products.		\$251	Hay, Straw, and Folder - Con.	
Canned fruit (use), lbs.	100	13		249
Catsup ase',	20 230	. 5 2‡		65 110
Horse radish, grated (use), bot's	10	1		50
Pickles sale), bbls. Vinegar (sale), gals. (use),	1.025	• i		200
Vinegar (sale), gals. (use), gals.	1,265	323	Meats and Game	
	ì		Beef,	146
Greenhouse Products.		\$49	TOTK,	1-1
Flowers, leaves, and vines, cut. Plants, flowering and other	_	44 5	Veal, 1,770	175
			Vegetables §15,0	146
Hothouse and Hothed Products.	1	\$91		50
Cabbage plants,	3,250 1,500	7.0 15		564 573
•			Beet greens bu. 19	2
Liquors and Beverage.		\$295	Bects, table , but. 501 3	166 153
Cider (sale), , , , gals, , (use), , , , gals,	187	273 16	Carrots,	101
Cider, boiled (use) gals.	2	1	Corn groop 1015	35
Poultry Products.		\$7,012	Cucumbers	238
	25,597	5,273	)   1,1 ' '   1	137
Eggs, doz. fancy doz. Manure, hen and bird . bu.	5(1)	1 -2 1 1 1	1 1 2000	10 53
Manure, hen and lird . bu.	2,26)	708	Ouions, bu. 1,157 1,1	136
Poultry, dressed: chickens, 1bs.	2,320	451	Parsnips, bu. 1 0 543 9	61 301
Wood Products.		\$8,021	Peppers, bu.	1
Ashes (use), bu.	29	3.0	Pumpiling the LTLTal to the	303 393
Fence rails sale , (use),	700 210	4) 15	Rhubarb,	4
Firewood (sale , cords	709	2,107	Spinach, bn.   229   1 Squashes,	$\frac{111}{517}$
Lumber (alla)	819 414	2,563 3,407	Tomatoes,	571
use . Mit.	11	125	Turnips, table bu. 4,781 6	616
Fence rails sale (1887)	400 175	50 - 22		
Shingles (sale), M	12	50		
Other Products.		\$1,521	Land. acres 6,915% \$176,6	005
Evergreen woods	_	20	Cultivated: Hay (used for), acres 1,0041 49,1	11-
Manure, sea cords Seeds, garden, field, and	463	1,350	Principal crops (nsed for), acres 211 3 11.	
flower	115	150	Market gardens acres   57   4.1	287
flower	1	4	$ \begin{array}{c cccc} Nurseries, & . & . & . & . & . & . \\ Orchards, & . & . & . & . & . \\ Other cultivated, & . & . & . & . \\ Other cultivated, & . & . & . & . \\ \end{array} $	50 395
Cereals.		\$1,776	Other cultivated, acres 3612 1,6	i5 <b>5</b>
Barley, bu.	10	4	Uncultivated:	
Corn, Indian bu.	9 135	1.463	Permanent pasture, acres 1.481 28.0	
pop bu.	73 100	96 41	Other unimproved, acres 1,101 13,7	. 19
Oats, bu. Ryc, bu.	208	169	Woodland:	
Fruits, Berries, and Nuts.		\$2,450	Over 30 years' growth, acres 1,2061, 36.5 Of 30 years or less, acres 1,693 4 25.7	725 740
Apples, bu.	3,296	1,457		
Citron,	5(0)	5	Buildings \$135,8	
Cranberries, bbls. Currants	37 260	16.) 26	Dwelling-houses,	
Currants,	85	103	Carriage houses	430
Huckleherries	100 20	5.	Granafies,	190 273
incontroller, , , , dis-	1,120		Sheds, 10	$^{240}$
Metons,			Shops,   11   1,5	337
Huckleberries,	4	- 15 - 210	1 Stables	الادو
Plums, bu.		219 1	Stables,   5   2,7     Other buildings,   -   1,4	175
Plums, bu. Raspberries, qts,	531 1 80	$\begin{array}{c} 219 \\ 1 \\ 16 \end{array}$	Other buildings, – 1,5	975 204
Pears,         bu.           Plums.         bu.           Raspberries,         qts.           Shellbarks,         bu.	531 1	219 1	Other buildings, 1,5  Machines, Implements, etc \$12,0	004
Pears         bu.           Plums         bu.           Raspberries         qts.           Shellbarks         bu.           Strawberries         qts.	531 1 80 2	219 1 16 3 387	Other buildings, - 1,5  Machines, Implements, etc. \$12,6  Carts, wagons, harnesses, etc., - 7,5	
Pears, bu. Plums, bu. Raspberries, qts. Shellbarks, bu. Strawberries, qts.  Hay, Straw, and Fodder.	531 1 80 2 2,900	219 1 16 3 387 \$17,411	Other buildings, - 1,3  **Muchines, Implements, etc. \$12,6  Carts, wagons, harnesses, etc., - 7,2  Cultivators,	004 220 263 11
Pears	31 1 80 2 2,900	219 1 16 3 387	Other buildings, -   1,8   Machines, Implements, etc.   \$12,6   Carts, wagons, harnesses, etc., Cultivators.   53   Feed cutters,   3   Harrows,   54   54   55	004 220 263 11 310
Pears   194,	2 2,900 2 2,900 2 2,900	219 1 16 387 \$17,411 35 12,141 2,461	Other buildings, -   1,8   Machines, Implements, etc.   \$12,6   Carts, wagons, harnesses, etc.,   - 7,6   Cultivators.   53   1   Eved cutters,   3   Harrows,   54   1   1   1   1   1   1   1   1   1	004 220 263 11 310 92 185
Pears	2 2,900 2 2,900 2 2,900	219 16 5 387 \$17,411 35 12,141 2,461 354	Other buildings,	004 220 263 11 310 92 185
Pears   Dut	4 551 1 80 2 2,900 	219 16 387 \$17,411 35 12,141 2,461 354 354 2,81	Other buildings, - 1,8  Machines, Implements, etc. \$12,0 Carts, wagons, harnesses, etc., Cultivators. 53 Feed cutters, 3 Harrows, 54 Hay cutters, 21 Hay cutters, 6 Horse hoes, 10 Horse rakes, 33 Harrows, 34 Hay tenders, 54 Hay tenders, 54 Hay tenders, 54 Hay tenders, 54 Hay tenders, 55	004 263 11 310 92 185 95 432 233
Pears   1941   1942   1943   1944	4 551 1 80 2 2,900 	219 1 16 5 387 \$17,411 35 12,141 2,461 354 378 281 281 284	Other buildings, — 1,9  Machines, Implements, etc \$12,6 Carts, wagons, harnesses, etc., Cultivators, . 53 Feed cutters, . 3 Harrows, . 54 Hay cutters, . 21 Hay tedders, . 6 Horse hoes, . 10 Horse rakes, 33 Implements,	004 220 263 11 310 92 185 95 432 233 217
Pears   Dut	4 551 1 80 2 2,900 2 2,900 2 1 555 21 555 28 17	219 16 387 \$17,411 35 12,141 2,461 354 354 2,81	Other buildings,	004 263 11 310 92 185 95 432 233

COUNTY OF PLYMOUTH.	Town of Sour	III SCITUATE — Concluded.

PRODUCTS AND PROPERTY.	Quantity	Value	PRODUCTS AND PROPERTY. Quantity	Value
Lomestic Animals, etc.		\$29,519	Aggregates.	
Bees 'swarms of),	19 9	65 245	Products.	\$\$7,579
Calves,	57 29	567   588	Animal products,	23,549
Heifers,	76 5,198	$\frac{1,647}{3,366}$	Food products,	49
llogs	108 133	1,795 11,530	Hothouse and hotbed products, Liquors and beverages,	295
Milch cows,	187 30	7,395 1,950	Poultry products,	8,321
Pigs, Other animals,	80	268 103	Other products,	
Fruit Trees and Vines.		\$7,580	Fruits, Ferries, and nuts, Ilay, straw, and fodder, Meats and game,	2,450 17,411 3,865
$\Lambda_{ m pple}, \dots$	1,919	4,840	Vegetables,	15,046
Cherry,	9	17 1	Property.	\$360,943
Peach,	418 575	36 <b>T</b> 2,112	Land,	176,000 135,835
Plum,	13 10	39 5	Machines, implements, etc.,	12.00- 29,519
Grape vines,	101	205	Fruit trees and vines,	7,58

#### COUNTY OF PLYMOUTH. TOWN OF WAREHAM.

Products.			Fruits, Berries, and Nuts.		\$3,759
Animal Products.		\$3,930	Apples, bu. Cranberries, bbls.	1,034	380
Calf skins,	10	7	Cramberries, bbls.	5641 <sub>3</sub>	2,591
Hides,	1 2	7	Grapes, bu.	104	308
Honey, lbs.	30	6	Mangoes, bu.	600 15	150 6
Manure, cords	890	3,910	Mangoes,	900	90
·			Pears, bu.	24	40
Dairy Products.		\$8,957	Quinces, bu.	1	3
Butter (sale),	2,552	707	Raspherries, qts.	50	8
(use), lbs.	2,942	790	Strawberries, qts.	1,850	183
Milk, gals.	38,321	7,460			
			Hay, Straw, and Folder.		\$10,068
Food Products.		\$577	Hay, clover tons	5	76
Canned fruit (use), lbs.	20	10	English tons	301	6,099
Dried fruit (sale), lbs.	200	20	meadow tons	74	930
lee, tons	323	539	millet tons	2	4
Vinegar (sale), gals.	40	8	salt tons	2614	
			Straw, tons	41,4	72
Greenhouse Products.		\$30	Fodder, corn tons	812	
Plants, flowering and other .	_	30	dry tons	1643	20 204
I mine, no nering and state			rye tons	10,5	15
Liquors and Beverages.		\$142	Beets (for stock), bu.	136	45
			Turnips (for stock), bu.	15	3
Cider (sale), gals.	689	69 73	,,,		_
(use), gals.	670	10	Meats and Game.		\$917
Poultry Products.		\$2,534			•
•	1	1	Beef, lbs.	1,700	111
Eggs, doz. Manure, hen and bird . bu.	9,280 620	1,999 381	Pork, lbs. Veal, lbs.	15,720 350	777 29
Poultry, dressed ; chickens, lbs.	775	138	vear,	330	-3
Poultry, dressed : turkeys, 1bs.	80	16	Vegetables.	1	\$3,263
Touris, dress d. tarke jo,		10	5		10
Wood Products.	l	\$5,800	Asparagus, b'uch' Beans, bu.	50 <sup>1</sup> ,	
Ashes (sale), bu.	28	11	string and shell bu.	69	65
(use), bu.	443	115	Beets, table bu.	82	48
Fence tails (sale),	400	32	Cabbage, heads	3.928	294
Firewood (sale), cords	628	2,196	Carrots, bu.	185	74
(use), cords	367	1,015	Celery, b'uch'		3
Lumber (sale), M ft.	370	2,336	Corn, green bu.	213	165
(use , M ft.	1	20	Cucumbers, bu.)	4	5
Posts, fence (sale),	725	108	Lettuce, heads	60 ) 50	6 2
Other Products.		\$64	Onions bu.	102	92
			Onions, bu. Parsnips, bu.	11/	ĩ
Manure, sea cords	55	64	Pease, green bu.	Sú	110
Cereals.		\$416	Potatoes, bu.	1,212	804
*		, ,	Pumpkins, lbs.	14,500	120
Corn, Indian bu.	486	369	Rhubarb, lbs.	135	4
Oats, bu.	57	5 42	Squashes, lbs. Tomatoes, bu.	8,415 25	93 25
Rye, bn.					

# AGRICULTURAL PRODUCTS AND PROPERTY — Communed. COUNTY OF PLYMOUTH. TOWN OF WAREHAM — Concluded.

PRODUCTS AND PROPERTY.	Quantity	Value	Propucts and Property.	Quantity	Value
$\Gamma_{e^{ij}}(abb) = \operatorname{Con}.$			Pom do Anima's, etc.		;:12,16J
Turnips, table bu.	77.1	8054	Calves,	. 11	11
Not classified.	_	910	Dogs	. 11	173
rocenii inea,			Heiters,	. 16	230.1
			Hens and chickens,	2.21	1,218
Property.			Hogs	. 51	7.20
roperty.			Horses		5,444
Land. acres	7 4 5 5 1	8107,310	Milch cows	. 213	4.40
Cultivated:	11410.5	~101,010	Pigs	. 19	
Hav used for , acres	$510^{4}$	17,115	Other animals		213
Principal crops used for), acres	107%	3,570		•	22
Orchards acres	10.4.1	960	Fruit Trees and Vines.		80,880
Other cultivated acres	11.11	8,265			
ther cultivated acres	14412	5,200	Apple,	9.55	3,310
Time white a die			Cherry,	. 9	17
Uncultivated:		22,510	Crab-apple,	. 4	. 4
Permanent pasture acres	1,171 1,3		Mulberry,	. 2)	. 10
Other animproved, actes	1,105%	1,940	Nectarine,	. 6	1 4
Inimprovable, acres	775	569	Peach	1.7	127
Mines, quarries, pits, etc., acres	15	1,230	Pear,	. 115	2.6
			Quince,		5.5
Woodland:			Grape vines,		71
Over 30 years' growth, aeres	74214	14,005	critice critices,		1
Of 30 years or ass acres	3,5341	66,555			
From seeds or transplanted	, -	·			
seedlings acres	10	300	Aggregates		
Buildings.		\$06,581	Products.		:40,490
Dwelling-houses,	67	46,600	Animal products,		3.030
Barns,	56	15,865	Dairy products,		8.957
Carriage-houses.	17	1.826	Food products.		577
Hen houses,	. 5	180	Greenhouse products,		31
Ice-houses.	. 4	405	Liquors and beverages,		3.4
Outbuildings,	17	520			2,53
	17	635	Wood products,		
Sheds	::	175			6, 7.
	-	645			410
Other buildings	_	04.)	Fruits, berries, and nuts,		0.75
15 1: Y 1 4 4		55.10			
Metchines, Implements, etc.	· ·	\$7,513	Hay, straw, and fodder,		10.0 %
l'arts, wagons, harnesses, etc.,	_	4,975	Ments and game,		
Cultivators,	11	4:3	Vegetables,		3,26
Harrows	13	82	7.		2000 000
Horse hoes.	3	27	Property.		\$228,00
Horse takes,	5	93	Land		107.819
Implements		2,260			65.53
Mowing machines,	6	185	Machines, implements, etc.,		7,81
	23	109	Domestic animals, etc., .		12.469
	23	100	Fruit trees and vines		3.55
Other machines					

#### COUNTY OF PLYMOUTH. TOWN OF WEST BRIDGEWATER.

Product	s.			Hothouse and Hothed Products.		\$91
Animal Prod	uits.		87,254	Cabbage plants,	1,000	65
Calf skins	. ibs.	7 14	9 2	Celery plants,	650 821	7 19
Hides,		8	24	Liquors and Beverages.		8447
Honey		49 927	$\frac{11}{7,196}$	Cider sale' gals.	2.751	201
Wood: other than me		821	1,100	use	1 7.521	141
or Saxony,		214	42	Cider, boiled use , gals.	50	15
Dairy Produ	cts.	٠	\$33,660	Poultry Products.		\$3,983
Butter '-al	. 11.5.	13.656	3,609	Eggs, doz.	14,296	5,246
use ,		4,000	1.286	Feathers,	20	6
Cream		784	846	Manure, hen and bird . bu.	701	
Miik,	. 241	140,797	27,919	Poultry, drassed chickens, lbs.	1.8.00	
				Poultry, dressed : turkeys. His.	251	48
Food Produ	cts.		\$403	Poultry, dressed other than		
Canned fruit 'sale,	. Ilis.	200	*11	chrokens, goese, and tur-		
(lise),	. lb=.	140	17	keys, lbs.	470	47
Catsup use		24	4	115 7 71 1		* 4 0 15
Dried fruit sale),		70	7	Wood Products.		\$4.665
(use,	. His.	150	1.5	Ashes sale , bu.	55	24
lee.		45	4.5	use , bu.	250	58
Pickles (use),		\$70	152	Fence rails (sale)	5:0	50
Vinegar (sale)		545	102		10)	6
1150 ,	. gas.	949	155	Firewood sale., conds	350	1,1:4
Greenhouse Pre	oducts.		\$30	use, cods	\$39	1,154
				Lumber (sale), M ft.	159	
Plants, flowering and	other .	-	30	(use), M it.	52	503

COUNTY OF PLYMOUTH. TOWN OF WEST BRIDGEWATER - Continued.

Dr. creeks 122 Dr. creek	C) en	1	116		
PRODUCTS AND PROPERTY.	Quantity	Value	PRODUCTS AND PROPERTY.	Quantity	Value
Wood Products-Con.	•		Vegetables - Con.		
Posts, fcace feale	5.00		Rhubarb, lbs.	6,210	\$196
Shingles [use],	230	19	Spinach, bu. Squashes, bs.	$\frac{(-19.6-42.040)}{42.040}$	j 94 503
Wooden Goods.			Tomatoes, bu. Turnips, table bu.	523	544
	1	\$8	Turnips, table bu.	1,055	503
Ox-yokes [sale]	3	5	_		
Other Products.		\$023	. Land. acres	6,250%	\$205,093
Hotbed mats (sale),	- 6	Đ	Cultivated: Hay \used for \under \und	1,451	84,950
Soft scap (use,, bbls.	260 1 2	509 8	Principal crops (used for , acres	5112	4.410
			Market gardens, acres Orchards acres	51 % 32 %	9.978 3.240
Cereals.		\$3,676	Other cultivated, acres Cranberry bogs, acres	201 2	=15,570
Corn, Indian bu.	3,545	2,921 53	Cranberry bogs, acres	5	500
Oats,	515	2.6	Cheminatea.		
Rye bu. Wheat, bn.	6 8	497 19	Permanent pasture, acres Other unimproved, acres	1.107° <sub>s</sub> 376	28,550 8,953
			Unimprovable, acres	21	410
Fruits, Berries, and Nuts.		\$4.279	Woodland:		
Apples, bu. Chestnuts, bu.	4,727	1,523	Over 30 years' growth, acres		16.275
Citron lbs.	4261.4	1	Of 3) years' or less acres From seeds or transplanted	1,5241	55,410
Crab-apples, bu.	512	2.3	seedlings acres Not classified, acres	47	1,325
Currants,	1,000	100	Not classified, acres	99313	25,525
Currants,	59 45	6	Buildings.	γ	\$143,970
lbs.)	150	6	Dwelling-houses,	73	88,500
Huckleberries, qts.	659 049	80 19	Barns	65 34	37,400 3.535
Melons, Pears, bu. Juinces, bu.	203	197	Granaries,	20	2,145
Junces, bu.	11 <sub>-x</sub>	4	Grist and saw mills, Outbuildings,	5 48	$\frac{400}{1.840}$
laspberries,	85	ra ra		51	1.910
strawberries, qts.	14,425	1,589	Shops, Stables,	15	$\frac{1,620}{5.490}$
Hay, Straw, and Fodder.		\$25,515	Other buildings.	-	1,320
Hay, clover tons English tons	12	285	Muchines, Implements, etc.		\$17,752
English tons	897 4551 <sub>2</sub>	17,707 4,921	Carts, wagons, harnesses, etc.,	-	8,651
midet tens not classified, tons	24	408	Cuitivators	36	235
not classified, tons	62	938 938	Feed cutters,	7 55	$\frac{268}{552}$
Fodder, barley tons	83	100	Hay cutters.	13	85
corn tons	34413	2,404	Horse hoes,	12 19	393 <b>151</b>
out tons	41	450	Horse rakes,	อิร	746
out tons rye tons Beets (for stock) bu. Furnips (for stock) , bu.	21 910	180 186	Implements,	5	$\frac{1,511}{425}$
furnips (for stock), bu.	2,979	1,010	Mowing machines,	34	1,390
Meats and Game.		\$2,500	Plows	120 15	956 141
Beef, lbs.	13,515	1,045	Other machines,	- 1	2,218
dutton, lbs.	1,300	114	Domestic Animals, etc.		806,234
fork, lbs.	18,412	1,202	Bees (swarms of),	24	111
	4,208	508	Bulls,	13	502
Vegetables.		\$12,502	Calves,	49 14	512 156
Asparagus, b'nch's	2,539 123	204 205	Heifers,	41	960
string and shell bu.	268	276	Hens and chickens,	3,006 90	1,730 $1,192$
seer greens,	1 10	38	Horses,	114	12,335
labbage, heads	23,067	600 800	Lambs,	27	375
'arrots, bu.	1,010	20)	Milch cows,	254 30	$\frac{13,561}{2,285}$
Celery, b'neh's	1,694	659 1,040	Pigs,	110	427
'ucumbers, bu. /	267	263	Sheep: other than merino or Saxony,	77	455
Dandelions, bu.	1,700 481	13 297	Steers,	21	625
lettuce, heads	1,375	61	Turkeys	50	73 935
Onions, bu. Parsnips, bu.	951 119	865 105		1	
'ease,' bu.	51	50	Fruit Trees and Vines.		\$6,477
green bu Peppers, bn.	555 19	713	Apple,	1,521	4,233 5
Potatoes, hu.	5,296	3,773	Cherry,	17	21
	23,600	148	Chestnut,	6	16
Pumpkins, lbs. Radishes, b'nch's		1		14	08

### $\Delta {\tt GRICULTURAL\ PRODUCTS\ AND\ PROPERTY-Continued}.$

COUNTY OF PLAMOUTH. TOWN OF WEST BRIDGEWATER - Concluded.

Phobuers Av	p I 100	ri.Iti	Υ.	Qua	ntity	Value	Phony is and Phograma. Quantity Value
Fra'' Tree on	7 177	· · · · ·	on.	-			Aggregates - Con-
Hickory,					5	\$17	Products - Con.
Quince, Shelli ark, Walnut, Grape vines,	:		:		2 288 432 16 1 61 268 9 150	1,034 24 25 44 673 49 283	Herbouse and he bed products Set Lup to s and he verages 4477 Positry products 56, 25 Mood products 44,695 Woodlen goods 68 October 57 Moodlen goods 68 October 57 Moodlen goods 68 October 57 Moodlen goods 68 October 57 Moodlen 58 M
		ate	3.				Prop. Po. 84.9,558
	$P_{rmh}$	8.				\$103,043	Land
Animal products, Dairy products, Fool broducts, Greenhouse produ	:				:	414	Buil lings   1443.76   Machines, implements, etc.   17.52   Fomestic animals, etc.   56.274   Pruit trees and vines   6.477

#### COUNTY OF SUFFOLK. CITY OF BOSTON.

Products.			Frei's, Berri s, and	1 5 48.		813,520
Inimut Pradicts.		89,573	Apples,	. bu.	7,150	2,041
Honey,	125	21	Blackberries,	. GIS.	5 1	- 55
Manure, cords	2,148	2,547	Cherries,		7.1	149
Middle,	-1143	.,041	Crab-apples,		1	
Dairy Products.		€106,843	Currants,	015.	50, 65	
Butter 'sale',	1.086	727	Gooseberries	975.	4,511	600 546
use	2.817	\$31	Grapes,	Lin. I	11.08 (	623
Cream. gals.	415	611	Mangoes,		70.1	2.6
Milk, gals.	188,470	134,642	Melons		23,5.0	1.001
	,	1 '	Peaches.	. bu.	14	59
Fond P. adate.		\$1,604	Pears,	t-ti-	6,255	0,53
Pickles 'pse bbis.	11	116	Plums,	. 1.11.	1.77	50
Vinegar sass, gals.	4.950		Quinces	. bu.	5 *	11
Lse, gals.	1,020	7.13	Raspherries,	. 41t4.	920	167
			Strawberries	. G'S.	22,155	0,553
Grantoese Postrets.		\$148.707	Thimbleberries,	. qus.	53	5
Flowers, leaves, and vines, cut .	_	120,540	· II m. Strain, and F	7.7. 21		211 95
Plants, flowering and other .	~	27,917			1.000	
			Hay, English		1,523	28,846 1,226
Hothors and Loded Products.		\$403	meadow	. lons	72	1.024
Calibace plants,	23,550	210	sait	. Louis	1 1 5	1.457
Celery traces.	J 🛼 100		not classified,	. 10113	11)	110
Tomato plants	6,715	165	Straw,	. tons	2.31	511
·			Fodder, barley	. tobs	- 61	258
Liquors on I Bererages.		\$1,608	corn	. tens	923	4,478
Cider sale gals.	. 10,200	1,512	6at	. tons	1071	
tise., gais.	410	9.5	rye	£.(O).3	147 .	600
		)	Beets 'for stock'.	. bu.	11,220	2,683
N rscry P Amets.		* .	Turnips for stock), .	. l-u.	7.12-3	27(2)
Shrula	16,866		Monts and Gan	10		\$1,904
Trees, fruit	5.592	2, 125			30.1: 1	1.801
ornamental	9,149	5,47.5	Pork,		1 851	11.5 et
Pan'ry Products.		A 1 171	vear,	. 105.		10
		-	Vegetables.			\$72,192
Eggs doz.	16,111		Asparagus,	, b'nch'	3,527	633
Manure, hen and bird . bu.	1,500	46 215	Beans	. her.	1.5	: 7
Poultry, dressed relateliers, Ibs. Poultry, dressed rether than	1,500	1 210	string and shell		4,132	2,672
chickens, goese, and tur-			Beet greens,	. bu.	3.1	15
	189	27	' Beets, tal le	. 111.	8,523	1.485
K. V.	200		Cabbage,		142,570	6,123
Office Products.	٠	\$125	Carrots	. 19.	4.797	1.600
Manure, sea cords	50	. 50	Chulidower,	h ads b'nch'	1,215 ()	105 2,351
Roots and herbs, medicinal	00	0	Celery,	b'nch		2,401
and aromatic	_	40	Corn, green		7.751	4.558
Seeds, garden, field, and			Cucumbers.	. 10.7	1.174	3,460
flower lbs.	159	85		1	126, (50	5,026
			Dandelions	. bu.	1 161	490
Cerra's.		\$310	Lettuce,	. heads	61,000	1.108
Barley bu.	65	62	Mu-hrooms	. 11	2,500	1,000
						4.341
Oats, hu. Rye	81 205	25 200		. bn.	8,482 20	7,011

## ${\tt AGRICULTURAL\ PRODUCTS\ AND\ PROPERTY-Continued}.$

## County of Suffolk. City of Boston—Concluded.

PRODUCTS AND PROPERTY.	Quantity	Value	PRODUCTS AND PROPERTY.	Quantit	y Value
Vegetables - Con.			Machines, Implements, etc Con.		
Parsley, bu.	210	\$10	Man : mepsements, etc. = Con.		
Parships, 1.0	1,577	700		38	\$1,25
Pease, bu.	153	100		2.11	1.00
green bu.	2.995	0 91.	Seed sowers, Other machines,	23	20
Peppers, bu.	756	321	Confer machines,	_	17
Politices, bu.	11.652	10,278			
Pumplins, . B.	32,000	101			874,94
Radishes, buch	700	7		5	
Rhularb,	138,473	1,615	Calves.	23	23 13
Spinach bu.	982	2.0	Dogs,	5)	1,06
Squashes, lbs.	212,700	2,42)	Heifers	23	50
Tomatoes, bn. Turnips, table bn.	10,640	4,302	Hens and chickens,	3.123	1.95
	4,854	14,5 0	Hogs,	211	2,15
Not cassined,	-	50	LICHSUS.	220	30,84
			Milch cows,	(J)	33.30
Property.	1		1'1gs.	443	3.88
			Other animals,	-	805
Land, acres	2,8013.	80,530,722	T T		
Cultivated:	-,		Fruit Trees and Vines.		\$33,630
Hay insed for), acres	1,133	1,759,777	Apple,	4,502	9,92
Principal crops (used for), acres	2.193	031,0 1	Cherry,	158	599
Market gardens, acres	3011	931,2 1 462,557	Chestunt,	9	10
Nurseries, acres Orchards, acres	381,	22 1.834	Crab-apple,	7	13
	130 ::	0273915	Mulberry,	2	1 9
After cultivated, acres	331,	81,720		2,782	71
Uncultivated:			Pear, .	5,563	20,397
D			Plum,	10.5	279
th r unimproved, acres	34114	057,830	Quince, Shellbark,	12	36
nimprovable, acres	531	63,525		2	2
. acres	13 4	1. 75,	Grape vines,	865	1,707
Woodland:					
over 3) years' growth, . acres	317	30 1,450			
of 3) years or less, acres	215!	135,925	Aggregates.		
rom s eds or transplanted	~13.4	10 (02)	70 1 1		
seedling acres	4	2.800	Products.		\$450,541
		2,337	Animal products,		9,578
Enildings.		3742.190			136,843
Owelling-houses,	7.0		Food products,		1,634
aros,	156 123	471,500 (	Greenhouse products.		148,757
arrage-houses	123	114.550	Food products, Greenhouse products, Hothouse and hothed products, Liquors and leaves		462
reenhouses.	2/12	1,600 j 142,850 l			1,608
uttuildings	17	4.2.0			9,000
heds, ,	42	5,759			4,451
ther buildings, .	- 1	3, 21	Other products.		125
	_	0,	Cereals,		310
Machines, Laplements, etc.		ະນາໝໍ	Fruits, berries, and nuts,		18,820
arts, wagons, harnesses, etc.,			Hay, straw, and todder.		44,57
ultivators,		10,113	Meass and game, Vegetables,		1.904
eed cutters,	77 59	171	regeninges,		72,192
HTOWS.	50	210	Property.		
ay cutters,	15	037		1	31,711,194
ay troders.	9	.02	Land,		3,533,732
orse hoes.	6	135	Buildings,		742,490
			Machines, implements, etc.,		24,349
orse raties,					
orse ratios, aplements,	21	1,46	Domestic animals, etc., Fruit trees and vines,		74,: 43 33,680

### COUNTY OF SUIFFLE. CITY OF CHELSEA.

Froducts.	1		Fruits, $Ler$	ries, a	nd Nuts.		\$509
Animal Products.		8708	Apples, .			70	6000
Manure, cords	183	709	A L. Joseph		4	1,250	120
Dairy Products.		£12,52S	Pears,		. bu.	199	80 235
Butter (sale), lbs. Milk, gals.	50	15	Raspberries,		. qts.	30	9
mink, gals.	74,873	12,510	Hay, Straw	and	Forlder		***
Hothouse and Hothed Products.		\$18	Hay, English			79	\$3,207
Tomato plants,	300	18	meadow		. tons	2	1,615 30
Poultry Products.		5.05	salt .			51	119 338
Eggs, · · · · · doz.	250	\$65. 65	Stanta	.d		37	384
Cercals.	200		Fodder, barley		. tons	3	80 25
D		\$20	eorn oat .			£3 ::	530 36
nye, bu.	25	20	rye.		. tons	5	50

### $\label{eq:agricultural_products} \textbf{AND PROPERTY--Continued}.$

COUNTY OF SUFFOLK. CITY OF CHELSEA - Concluded.

PRODUCTS AND PROPERTY.	Quantity	Value	PRODUCTS AND PROPERTY.	Quantity	Value
Meats and Game,		\$91	Machines, Implements, etc Con.		
Pork, 1bs.	1,200	4.5	Mowing machines,	3	\$90 50
Venetables.		\$1,217	Other machines,	12	72
Beans, string and shell . bu.	8.1	40	Domestic Animals, etc.		44.10
Beets, table bu.	40	20 ,	Domestic Amendia, etc.		\$6,540
l'abbage, head	s 900	4.1	Dogs,	6	155
Corn, green bu.	30	18	Hens and chickens,	122	95
'ucumberbu.	:30)	30	Horses,	18	2,700
Lettuce, , , , head	s = 15,000	400	Milch cows,	7.6	2,690
Pease, green bu.	21	41	Other animals,	- 1	200
eppers bu.	100	50	,		
Potators, Inc.	125	93.1	Fruit Trees and Vines.		\$1,128
Rhubarb	5,625	87			
Squashes,	250	3	Apple,	161	80.5
l'omatoes by.	\$50	410	Aprileot,	1	1
Furnips, table bu.	20	10	Cherry,	7 1	
	1		Peach,		10
			Pear,	387	570
Property.			Plum	1.5	15
Land. acres	1261	\$53,950	Quince,	7	14
Cultivated:	120 3		Grape vines,	15	3
Tay tused for acres	831	41,000			
Jarket gard as acres		4.5 10		_	
Frehards a res		5,900	Aggregates.		
Other cultivated, acres			11851 054103.		
·	1	2.2	Products.		\$18,410
Uncultivated:	9	1.000	Animal products,		739
Permanent pasture, acres		6.0	Dairy products.		12.525
Other unum groved, acres		400	Hothouse and hothed products		15
Inimprovatie, acres	,	4:41	Poultry products,		6.5
Fo. 17.7*		501.085	Cereals,		20
Buildings.		\$34,875	Fruits, berries, and nuts,		509
) welling houses,	8	21,300	Hay, straw, and fodder,		
Sarne	9	10,200	Meats and game,		54
'arriage-houses,	5	925	Vegetables,		1,247
Sheds	5	90.1		• • •	1,-41
Other buildings,	1 -	1,050	Property.		899,159
Machines, Implements, etc.		\$2,505	Land.		53,950
Trans.			Buildings,		
farts, wagons, harnesses, e.c.,	ā	2,610	Machines, implements, etc		2,895
'ultivators,		18	Domestic animals, etc.,		6,540
Harrows,	3	25	Fruit trees and vines,		1,428

#### COUNTY OF SUIFOLK. TOWN OF REVERE.

Freducts.	!		Cerculs.			\$1,048
Animal Products.		\$2,235	Rye,	. bu.	1,488	1,048
Manure, cords	50 <b>1</b>	2,205	Fraits, Berries, a	nd Nuts.		\$10,282
Part Products.		\$9,597		. bu.	2,169	2,059
Batter (sale	260	73	Blackberries,		750	60
Milk, gals.	53,440	9,013		. qts.	$\frac{20}{1,576}$	45 125
Hothwase and Hothed Products.		\$1,59)	Gooseberries, Grapes,		150 15	16 35
Cabbag · plants,	120,030	1,080	•	lbs. (	2,000	100
Celery plants	4,000		Mangoes,		700	325
Tomato pladas,	20,000	11)	Pears.		4,346	7,479
			Quinces,	. bu.	.7	8
Liquors and Beverages.		\$1	Hay, Strave, and	Forlder		817,287
Cider (use , gals.	56	4		. tons	455	10,592
Nursery Products.		\$100	meadow		:::3	350
	100	*	salt not classified, .		51	3,358
Trees, fauit	100	1.0	Straw,		119	2,138
70 N 70 N 1			Fodder, corn		27	128
Poul'ry Products.		\$623	oat		9	114
Eggs, doz.	1,710	493	Beets (for stock),	. hii.	200	50
Manure, ben and bird . 1 u.	90	35	Turnips (for stock), .	. bu.	1.350	152
Poultry, dressed chickens, 4bs.	2 m	40				
Poultry, dressed : geese, . 1bs.	250	50	Meats and G	me.		\$2,198
			Pork,	. lbs.	41,526	2,498
Other Products.		\$370			1	1
Manure, sea cords	45	73	<b>V</b> egetables			\$67,099
Seeds, garden, field, and	***	• • •	Asparagus,	. b'nch's	2,000	200
flower lbs.	140	800		, bu,		20

COUNTY OF SUFFOLK. TOWN OF REVERE - Concluded.

PRODUCTS AND PROPERTY.	Quantity	Value	PRODUCTS AND PROPERTY.	Quantity	Value
Vegetables — Con.			Machines, Implements, etc.—Con.		
Beans, string and shell bu.	780	\$415	Harrows,	29	\$297
Beet greens, bu.	853	27 I	Hay cutters,	6	49
		2,860	Harr tool laws	s	313
Beets, table       bu         Cabbage greens       bu         Cabbage       head         Carrots       bu         Celery       b'net         Corn, green       bu         Cucumbers       bu	3,457	1.486	Hay tenders, Horse hoes, Horse rakes, Implements, Mowing machines, Plows, Seed sowers, Other machines,	1 7	7:
Cabbage, head	243,083	<b>1</b> 3,006	Horse rakes.	16	300
Carrots, bu.	1,430	558	Implements,	-	79:
Celery, b'neb	's 97,140	6,378	Mowing machines,	11	478
Corn, green bu.	770	395	Plows,	70	49
Cucumbers, bu. /	530	825	Seed sowers,	21	22-
	20,000	400	Other machines,	-	3
Dandelions, bu. Horse radish, lbs.	3,450	1,635			
Horse radish, lbs.	11,000	393	Pomestic Animals, etc.		\$18,90
Kale, bu.	300	125	Bees (swarms of),	5	4
Lettuce, head	49,800	1,560	Calves	5	60
Care   Care	16,796 25	15,749	Peces (swarms of), Calves, Pogs, Heifers, Hens and chickens, Hogs, Horses, Milch cows, Pigs, Other animals	11	140
Porenine	950	15 425	Heifers,	14	160
Larenips, Oll.	50	425 50	Hens and chickens,	708	48
rroen Dil.	1.055	1.188	Hogs,	204	2,31
Peppers, bu.	1,250	515	Horses,	81	9,97
	100	7,963	Milch cows,	94	3,56
Potatocs,	's 2,000	100	Pigs,	911	2,02
Rhubarb lbs.	120,452	2,247	Other animals,		15
Spinach bu.	7,957	1,540	T 11 / T 1 T 1 T 1 T 1 T 1 T 1 T 1 T 1 T		A10 00
Squashes, lbs.	686,909	4.481	Fruit Tres and Vines.		\$38,89
Tomatoes bu.	5.948	2,002	Apple,	1,576	11,09
Turnips, table bu.	950	300	Apricot,	5	
• •			Cherry,	17	9
	ĺ		Crab-apple,	9	
Property.			Apricet, Cherry, Crab-apple, Fig, Nectarine, Peach, Pear, I'lm,	5 1 5	
Land, acres	1 0000	5000 505	Pench	1,515	1,43
Lana. aeres	1,580/4	\$362,725	Pear	21,682	25,71
Cultivated:	1		Plum.	0	1
Hay (used for), acres	325%	145,300	Onince	16)	26
Principal crops (used for), acres	11,	67.5	Quince,		1
Market gardens, acres	319 <sup>1</sup> <sub>4</sub>	129,450	Grape vines,	324	26
Orchards, aeres Other cultivated, acres	52	40,950	•		
Other cultivated, acres	2112	3,350			1
Uncultivated:			Aggregates.		
Permanent pasture, acres	162	17,975	Aggregates.		
Other unimproved acres	122	8,000	Products.		\$113,13
Other unimproved, acres Unimprovable, acres	27216				2.23
		1,	Animal products,		9,99
Woodland:			Dairy products,		1,59
Of 30 years' growth or less, acres	1041,	2,770	Tions and housed products, .		1,00
•			Liquors and beverages,		30
Buildings.		\$126 545	Doubter products,		62
Dwelling-houses,	45	83,900	Dairy products, Hothouse and hothed products, Liquors and beverages, Nursery products, Poultry products, Other products, Cereals,		37
Rarns	26	31,850	Coronle	: '	1.04
Carrage-houses	11	3,400	Emits berries and ents.		10,28
Outlantdings.	3	535	Fruits, berries, and nuts, Hay, straw, and fodder,		17,28
Dweinig-noises, Barns, Carriage-houses, Outbuildings, Sheds, Shops, Storehouses, Other buildings	10	1,710	Meats and game,		2,49
Shops,	6	1,350	Vegetables,		67,09
Storehouses.	6	1,300			
Other buildings,	_	2,500	Property.		\$562,89
			Land		362,72
Machines, Implements, etc.		\$15,824	Puildings		126,54
Carts, wagons, harnesses, etc.,	_	12,555	Machines implements etc	•	15,82
	29	12,553	Land, Buildings, Machines, implements, etc., Domestic animals, etc., Fruit trees and vines,	: :	18,90
Cultivators,	6	29	Fruit trees and vines.		38,89

#### COUNTY OF SUFFOLK. TOWN OF WINTHROP.

Products.			Hothouse and Hothed Products.		\$1,685
Animal Products.  Calf skins,	5 40 331	\$1,515 5 6 1,504	Cabbage plants,	23,500 1,000 8,050	1,580 3 102
Pairy Products.		\$9,795	Liquors and Beverages.	•	\$35
Milk, gals.	48,778	9,795	Cider (sale), gals.	270	35
Food Products.		\$184			
Vinegar (sale), gals. (use), gals.	1,150 20	180	Nursery Products.		\$42
Greenhouse Products.  Plants, flowering and other		\$10 10	Trees, fruit ornamental	20 20 2	$\frac{20}{20}$
Traine, nowering and other		10			

COUNTY OF SUFFOLK. TOWN OF WINTHROP - Concluded.

PRODUCTS AND PROPERTY.	Quantity	Value	PRODUCTS AND PROPERTY.	Quantity	Value
Poultry Products.		\$963	Property.		
Legs, doz. Feathers,	2,505	7.09	Land. acres	403	\$266,225
Feathers,	15 179	2 56	Cultivated:   Hay (used for), acres	1321/	121,300
Poultry, dressed : chickens, 1bs.	\$50	176	Principal crops (used for), acres	132	2,700
Poultry, dressed : other than chickens, geese, and tur-			Market gardens, acres Orchards acres	54 43	52,425 68,050
keys, lbs.	110	20	Other cultivated, acres	1/2	
			Uucultivated:	10	10.000
Other Products.		\$28	Permanent pasture, acres Other unimproved, acres	19 271 <sub>2</sub>	10,300 3,050
Manure, sea cords	10	23	Unimprovable, acres	119	6,900
Seeds, garden, field, and flower lbs.	50	5	Woodland:		100
			Over 30 years' growth, acres Of 30 years or less, acres	534	400 100
Cereals.		\$84			5170.005
Corn, Indian hu.	15	10	Buildings. Dwelling-houses,	51	\$172,325   122,400
Rye, bu.	103	70	Barns,	30	39,650
			Carriage-houses,	11	2,125 3,530
Fruits, Berries, and Nats.		\$1,989	Outbuildings,	9	435
Apples, bu.	1,034	773	Sheds,	12	1,060 2,200
Blackberries, qts. Cherries bu.	95	11	Other buildings,	_	925
Cherries, bu. Citron,	40	1	Michines, Implements, etc.		\$5,545
Jurrants,	675 20	36 2	Carts, wagons, harnesses, etc.,		4,495
Grapes,	83	293	Cultivators,	21	93
ll.s.	500 90	20 33	Feed cutters,	6 17	25 75
Mangoes, bu. Melons,	100	5	Hay eutters,	9	41
Pears, bu.	705	769	Horse rakes,	5	29 418
Quinces, bu. Raspberries, qts.	81 <sub>2</sub> 50	25 7	Plows,	41	247
Strawberries, qts.	56	11	Other machines,	-	122
			Pomestic Animals, etc.		\$8,827
Hay, Straw, and Fodder.	٠.	\$5,106	Dogs	18	275
Hay, clover tons English tons	$\frac{70}{104!_2}$	2,090	Hens and chickens, Hogs,	1,349 39	977 410
naillet tons	6 1	71	Horses,	57	3,300
salt tons not classified, tons	1821 <sub>2</sub> 13	$\frac{2,156}{140}$	Milch cows,	119	3,205 25
Straw, tons	612	118	Pigs,	12	45
Fodder, barley tons	$\frac{20}{25\frac{1}{2}}$	40 246	Other animals,	_	590
oat tons	1	10	Fruit Trees and Vines.		\$13,884
rye tons Beets (for stock), bu.	300	23 60	Apple,	1,507	8,827
Turnips (for stock), bu.	110	12	Cherry,	50 10	146 24
			Fig,	3	2
Meats and Game.		\$599	Peach,	$\frac{225}{1,364}$	267 3,726
Pork, lbs.	7,265	548	Pear,	10	10
Veal, lbs.	600	51	Pomegranate,	1 55	116
			Grape vines,	206	765
Vegetables.		\$4,857		!	!
Asparagus, b'nch's Beans, bu.	120	13 2	Aggregates.		
string and shell . bu.	16	14	Products.		\$26,892
Beets, table bu. Cabbage greens, bu.	33 5	18 1	Animal products,		1,515
Cabbage, heads	28,050	1,462	Pairy products,		9,795 184
Cauliflower, heads	15 10	10 1	Greenhouse products,	: :	10
Celery b'nch's	150	8	Hothouse and hothed products, . Liquors and beverages,		1,685 35
Coru, green bu. Cucumbers, bu.)	780 14	388 11	Nursery products,	: :	42
	100	1	Poultry products, Other products,		963 28
Horse radish, lbs. Lettuce, heads	100 1,150	10 36	Cereals,		84
Onions, bu.	52	52	Fruits, berries, and nuts,	: :	1,989 5,106
	70 67	47 61	Meats and game,	: :	599
	5	7	Vegetables,		4,857
Pease, green bu.					\$466,806
Pease, green hu. Peppers, hu. Potatoes, hu.	2,008	1,207	Property.		
Pease, green       bu.         Peppers       bu.         Potatoes       bu.         Pumpkins       lbs.         Radishes       b'nch's	2,008 4,000 100	20 3	Land,		266,225
Pease, green         bu.           Peppers,         bu.           Potatoes,         bu.           Pumpkins,         lbs.           Radishes,         b'nch's           Rhubarb,         lbs.	2,008 4,000 100 8,700	20 3 112	Land,		266,225 172,325
Pease, green       bu.         Peppers       bu.         Potatoes       bu.         Pumpkins       lbs.         Radishes       b'nch's	2,008 4,000 100	20 3	Land, Buildings, Machines, implements, etc.,		266,225

COUNTY OF WORCESTER. TOWN OF ASHBURNHAM.

PRODUCTS AND PROPERTY.	Quantity	Value	PRODUCTS AND PROPERTY.	Quantity	Value
Products.			Wooden Goods.		\$14
Animal Products.		\$9,086	Ox-bows (sale), pairs	2	1
Calf skins,	8	8	(use), pairs	2 3	2 5
Candles (use), lbs.	312 59	$\frac{41}{425}$	(use),	2	6
Honey, lbs.	6	2	Other Products.		\$426
Manure, cords Pelts,	1,548 100	8,526 60	Chairs, cane seating	4,630	372
Wool, Saxouy lbs.	17	4	Liniment (sale), bot's	12	3
Wool: other than merino or Saxony, lbs.	101	20	Seeds, garden, field, and flower lbs.	5-4	8
or casony, los.	101	0	grass bu.	1/2	1
Clothing, Needle-work, etc.		\$85	Soft soap (use), bbls.	10	42
Carpeting, rag (sale), yds.	448	73	Cereals.		\$2,997
Quilts (sale),	4 3	6 6	Barley, bu.	742	547
2000 (5000),			Buckwheat, bu. Coru, Indian bu.	2,411	1,578
Dairy Products.		\$30,303	pop bu.	162	217
Butter (sale), lbs.	25,017	6,405	Oats, bu. Rye, bu.	1,019 1991 <sub>2</sub>	440 158
(use), lbs. Cheese (use), lbs.	14,655 539	3,738 69	Wheat, bu.	46	48
Cream, gals.	684	376	Emile Permisa and Vata		
filk, gals.	148,009	19,715	Fruits, Berries, and Nuts. Apples, bu.	12,649	\$5,445 3,048
Food Products.		\$806	Blackberries, qts.	114	10
Canned fruit (sale), lbs.	100	25	Blueberries, bu.	36,640 17	1,906 17
(use), lbs.	1,939	189	Chestnuts, bu.	1	3
Catsup (use), qts. Oried fruit (use), lbs.	12 90	2 8	Crab-apples, bu.	6	6
Horse radish, grated (use), bot's	7	1	Cranberries, bbls. Currants, qts.	172 <sub>3</sub>	98 2
ce, tons	67 152	70 151	Grapes, bu. (	55	79
Maple molasses (sale), gals. (use), gals.	25	151 25	Pears, bu.	185 190 ½	181
daple sugar (sale), lbs.	75	9	Plums, bu.	8	-0.1
Pickles (use), bbls. Vinegar (sale), gals.	3 746	11 141	Quinces, bu. Raspberries, qts.	96	2 11
(use), gals.	919	174	Strawberries, qts.	372	53
Greenhouse Products.		\$7	Hay, Straw, and Fodder.		\$31,110
Plants, flowering and other .	-	7	Hay, elover tons English tons	541/2	852 21,806
Hall area on I Hall of Don Junta		400	English tons meadow tous	1,254½ 243	2,116
Hothouse and Hothed Products.		\$29	millet tons	231/2	414
Cabbage plants,	5,400 324	25 4	not classified, tons Straw, tons	113.½ 33	1,188 348
		1	Fodder, barley tons	1114	102
Liquors and Beverages.		\$1,112	eorn tons	1293 351/3	1,430 363
Cider (sale), gals.	3,496	319	oat tons	13137	1,971
(use), gals. Cider, boiled (sale), gals.	7,491 55	679 35	rye tous Beets (for stock), bu.	1234 94	170 28
(use), . gals.	120	57	Turnips (for stock), bu.	944	322
Vine (use), gals.	21	22	Meats and Game.		\$7,077
Nursery Products.	١	\$40	Beef, Ibs.	22,975	1,584
rees, fruit	23	30	Pork, lbs.	39,912	2,445
ornameutal	4	10	Veal, lbs. Game, wild lbs.	33,409 50	3,043 5
D. 14 D. 1.4		54.007			
Poultry Products.	15.610	\$4,891	Vegetables.		\$8,174
Eggs, doz.	17,318	3,874	Asparagus, b'nch's Beans, bu.	10 134	1 263
fanure, heu and bird . bu.	6161	232	string and shell . bu.	38	40
Poultry, dressed : chickens, lbs. Poultry, dressed : turkeys,. lbs.	3,079 302	546 75	Beets, table bu. Cabbage, heads	3,306	$\frac{72}{213}$
Poultry, dressed : other than	302	10	Carrots, bu.	176	70
chickens, geese, and tur- keys, lbs.	919	162	Corn, green bu. Cucumbers, bu. t	196 20	156 23
Acjo, 108.	319	102	1	200	1
Wood Products.		\$9,852	Lettuce, heads Onions, bu.	70 67	3 61
Ashes (sale), bu.	5	1	Parsnips, bu.	9	7
(use), bu.	523	113	Pease, bu.	74	3 66
Charcoal (sale), bu. Cirewood (sale), cords	1,800 623	216 2,140	Potatoes, bu.	9,951	4,983
(use), cords	1,34312	4,416	Pumpkins, lbs.	82,400	356
loop poles (sale)	4,250 273	2,572	Rhubarb, lbs. Squashes, lbs.	360 26,500	10 351
(use), M ft.	13	178	Tomatoes, bu.	54	43
Posts, fence (sale),	140 544	10 197	Turnips, table bu. Not elassified,	177	76 1,37 <b>6</b>
· · · · · · · · · · · · · · · · · · ·	211		1	. )	_ , •

County of Worcester. Town of Ashburnham — Concluded.

PRODUCTS AND PROPERTY.	Quantity	Value	PRODUCTS AND PROPERTY.	Quantity	Value
Property.			Domestic Animals, etc.—Con.		
Land. acres	21,3831	\$293,337	Hogs,	101	\$1,376
Cultivated:	'		Horses,	153 16	11,883
Hay (used for) acres	2,6115		Lambs,	374	12,95
Principal crops (used for), acres	3831/2	16,912	Oxen,	61	3,96
Market gardens acres	312		Pigs	177	70
Orchards, acres Seed gardens, acres	463,	200	Sheep: other than merino or		
Other cultivated, acres	85	2,945	Saxony,	49	22
other cultivated, acres		2,010	Steers,	16	36
Uncultivated:			Turkeys,	22	3
Permanent pasture, acres	9,906	75,382	other annials,	-	1
Other unimproved, . acres	86512		Fruit Trees and Vines.		\$14,96
Unimprovable, acres	$205_{-2}^{1}$	165		0.005	
Woodland:			Apple,	6,805	12,76:
Over 39 years' growth, acres	1,802	37,230	Cherry	39	7
Of 30 years or less, acres	5,473%		Cherry,	72	8
,	-,/6	,	Crab-apple	23	3
Buildings.		\$163,215	Peach,	377	32
Dwelling-houses,	191	113,496	Pear,	437	1,18
Barns,	192	39,650	Plum,	139	23
Carriage-houses,	28	1,710	Quince,	12	1
Franaries,	5	225	Walnut,	1	1
Grist and saw mills,	4	2,550	Grape vines,	237	22
Hen-houses,	11	515	Grape (mer)	20,	
Ice-houses,	4 20	150 625			
Shede	19	689	Aggregates.		
Shops	7	1,115	11881084000		
Sheds,	_	2,490	Products.		\$111,45
			Animal products,		9,08
Machines, Implements, etc.		\$19,797	Clothing, needle-work, etc.,		8.
Carts, wagons, harnesses, etc.,	_	13,963	Dairy products,		30,300
Cultivators,	54	201	Greenhouse products.		000
Seed entters,	12	33	Greenhouse products,	: :	9
Iarrows,	155	626	Liquors and beverages,		1,11:
lay cutters,	30 4	81 60	Liquors and beverages,		40
Iay tedders,	5	27	Poultry products,		4,89
Iorse rakes,	40	763	Wood products,		9,85
mplements,	-	1,114	Wooden goods,		1- 420
mplements,	58	1,497	Other products,		2,99
Yows,	241	1,084	Cereals, Fruits, berries, and nuts, Hay, straw, and fodder,		5,44
Other machines,	-	348	Hay, straw, and fodder,		31,110
			Meats and game,		7,077
Domestic Animals, etc.		\$37,938	Vegetables,		8,17-
Bulls,	25	459	Property.		\$529,256
Calves,	111	780			
Colts,	11	715	Land,		293,33
Dogs,	39 29	377 25	Buildings,		163,213 19,791
Inoke					4 17 - 1 17 :
Ducks,	143	2,412	Domestic animals, etc., Fruit trees and vines,		37,939

#### COUNTY OF WORCESTER. TOWN OF ATHOL.

Products.			19airy	Products			\$43,252
Animal Products.		\$8,412	Butter (sale),		. lbs.	15,595	3,803
Calf skins,	51	54	(use),		. lbs.	13,773	3,359
Candles (sale), lbs.	5	1	Cheese (sale),		. lbs.	200 575	25 68
(use), lbs.	52	10	Cream, (use).		. Ibs gals.	391	437
Hides,	115	386	Milk,		. gals.	190,725	35,560
Honey, lbs.	145	29			. 5	100,120	0.1,000
Manure, cords Pelts,	1,913½ 36	7,779 14	Food	Products.			\$1,884
Wool, Saxony	50	10	Canned fruit (s:	de)	. Ibs.	450	50
Wool: other than merino		-	(u:		. lbs.	4,434	857
or Saxony, lbs.	663	129	Catsup (sale),		. qts.	3	1
			(use),		. qts.	7	2
Clothing, Needle-work, etc.	1	\$365	Dried fruit (sale		. lbs.	65 525	51
Boots (including "work	i i		Ice.	), .	. lbs.	461	246
on"), pairs	838	207	Maple molasses		. gals.	3	3
Carpeting, rag (sale), . yds.	18	15			. gals.	118	117
Hats (including "work on"),	1,796	128	Maple sugar (us		. lbs.	178	18
Mittens (sale), pairs	30	15	Pickles (use),		. bbls.	434	45

COUNTY OF WORCESTER. TOWN OF ATHOL — Continued.

PRODUCTS AND PROPERTY.	Quantity	Value	PRODUCTS AND PROPERTY.	Quantity	Value
Food Products — Con.			Fruits, Berries, and Nuts - Con.		
Vinegar (sale), gals.	1,477	\$207	Doors	9791/	\$389
(use), gals.	1,47112	251	Plums, bu.	24	87
Greenhouse Products.		\$17	Raspberries, qts.	60	6
Plants, flowering and other .	-	17	Plums, bu. Quinces, bu. Raspberries, qts. Strawberries, qts.	131 <sub>2</sub> 1,640	25 170
Hothouse and Hothed Products.		\$160	Hay, Straw, and Fodder.		\$39,781
Cal-bage plants,	900	$\theta_{Z}^{\dagger}$	Herr eleven tens	32	501
Fomato plants,	6,620	156	English tons	1,631 231	30,034 2,148
Liquors and Becerages.			millet tons	1 4	131
Cider (sale), gals, (use), gals, Cider, boiled (sale gals,	7,860 16,171	535 850	Straw	581 <sub>2</sub>	716 568
Cider, boiled (sale gals.	38	25	Fodder, barley tous	49 71 <sub>2</sub>	110
(use gals. Wine (sale),	259		dry tous	88512	2.275 810
(use), gais.	60 8	6) 15	oat tons	94 9712	1,532
		\$720	Beets (for stock) tons	5412 159	691
Nursery Products.	2,340	\$120 5120	not classified, tons Straw, tons Fodder, barley tons corn tons dry tons oat tons rye tons Beets (for stock), bu. Turnips (for stock), bu.	799	198
	2,040		Meats and Game.		\$4,828
Poultry Products.	11.00	\$4,191	Beef	20,749	1,445
Eggs, doz. Feathers, lbs.	14,097	3,025	Mutton, lbs. Pork, lbs. Veal, lbs.	4,233	363 2,348
danure, hen and bird . bu.	824	345	Veal,	7,513	672
oultry, dressed: chickens, 1bs. oultry, dressed: turkeys 1bs.	4,423 143	750 40	Vegetables.		\$9,706
Coultry, dressed: other than chickens, geese, and tur-				90	8
keys, lbs.	200	30	Asparagus, b'nch' Beans, bu. string and shell . bu.	170	351
Wood Products.		A10.00°	Beet greens. bu.	331/2	64
Wood Products.		\$19,305	Beet greens, bu. Beets, table bu. Calbage, heads Carrots, bu. Corn, green bu. Cucumbers, bu.	164	95
Ashes (sale), bu.  Bark, bu.  Bark, cords  Pence rails (sale), cords  (use), cords  (use), cords  Toop poles (sale), umber (sale), Mft.  Costs, fence (sale), Mft.  (use), Mft.	1,007	200	Cabbage, heads	1,472 146	76 75
Bark, cords	52	16 7	Corn, green bu.	240	227
Fence rails (sale),	671	1,918	Cucumbers, bu.	147 300	185 5
(use), cords	1,683	2,917	Dandelions, bu.	2,540	2
loop poles (sale),	8,000 977	19 13,625	Lettuce, beads	2,540 10	120 10
(use), M ft.	1512	171	Daudelions, bu. Lettuce, heads Onions, bu. Oyster plant, bu. Parsnips, bu. Pense, bur.	2	2
Posts, fence (sale),	115 75	7 6	Parsnips, bu.	9	6
(use),	824	344	green bu.	12912	17 241
Wooden Goods.		\$46	Parsnips	8,917	1
Axe handles (sale),	44	18	Pumpkins, lbs.	100,275	483
(use),	24	7	Radishes, b'uch'	e 40 1,525	20
Hoops (sale),	4,000	14	Squashes, lbs.	45,526	642
_			Tomatoes, bu. Turnips, table bu	931/2 6701/2	77 282
$Other\ Products.$		\$23	Not classified,	0,0%	2,127
Soft soap (use), bbls.	618	23			
Cereals.		\$3,224	Property.		
Barley, bu.	226 34	175 27	Land. acres	20,41134	\$397,066
Corn, Indian bu.	3,025	1,714	Cultivated:		
Buckwheat, bu.  Coro. Indian bu.  pop bu.  Oats, bu.  Rye, bu.  Wheat, bu.	266 565	596 245	Hay (used for), acres Principal crops (used for), acres	2,315 22614	102,460
Rye, bu.	598	451	Market gardens, acres	1 9	1 855
Wheat, bu.	16	16	Orchards, acres Other cultivated, acres	19½ 230¼	4,448 10,584
Fruits, Berries, and Nuts.		\$6,034		200,4	10,001
Apples, bu.	21,806	4,486	Uncultivated: Permanent pasture, acres	8,38614	71,005
Blackberries, qts. Blueberries, qts.	104 3,653	10 298	Other unimproved, acres	1,168	14,667
Butternuts,	2	2	Unimprovable, acres Mines, quarries, pits, etc., acres	49834	140 500
Cherries, bu.	20 8½	64 40			
Citron, lbs.	200	2	Woodland: Over 30 years' growth, . acres	2,75512	106,955
Crab-apples, bu. Cranberries, bbls.	140½ 17⅓	49 120	Of 30 years or less, acres	4,76734	73,425
Currants, qts.	156	19	Euildings.		\$171,702
Grapes, bu.   lbs.	191 450	158 22	Dwelling-houses,	148	109,265
	40	16	Barns,	171	49,174
Mangoes, bu. Melons,	272	21	Carriage houses,	41	3,815

COUNTY OF WORCESTER. TOWN OF ATHOL - Concluded.

PRODUCTS AND PROPERTY.	Quantity	Value	PRODUCTS AND PROPERTY. Qu	antity	Value
Buildings - Con.			Domestic Animals, etc Con.		
Granaries,	4	\$150	Turkeys.	47	\$6
len-houses,	111	570	Turkeys,	41	1 4
ce-houses,	1 7	530	Other annuals,	-	*
Outbuildings,	14	540	Fruit Trees and Vines		
Sheds,	106	4.730	Trace Trees and Tines.	•	\$15,02
Shops,	21	1,085	Apple,	9,524	10.24
Shops,		600	Butternut,	7.5	14
Slaughter-houses,	4		Cherry,	2/12	28
Storehouses	5	400	Chestunt,	70	10
Other buildings,	-	535	Crab-apple,	177	14
		'	Mulberry,	5	1 1 1
Machines, $Implements$ , $etc.$		\$18,511	Peach,	369	24
Carts, wagons, harnesses, etc.,	_	12,340	D		
Cultivators,	64	269	Pear,	938	2,43
	26		Plum,	188	35
Feed cutters,		158		34	2
larrows,	115	500	Shellbark,	22	12
lay cutters,	30	85	Walnut,	-2	
lay tedders,	4	85	Grape vines,	804	1,16
Iorse hoes,	6	37			
Iorse powers,	4	208			
Iorse rakes,	36	460	A		
mplements,	-	1,895	Aggregates.		
Mowing machines,	37	1,262	1 25 2 4		****
Yows,	255	963	Products.		\$140,65
Seed sowers,	5	23	Animal products		8,41
Other machines	_	226	Clothing, needle-work, etc.,		36
the the thirt th			Dairy products,	•	43,25
Domestic Animals, etc.	1	844,716	Food products.		1,55
	1		Greenhouse products,		1,55
Bees (swarms of),	9	45		:	1 16
Bulls,	17	356	Hothouse and hothed products, Liquors and beverages, Nursery products.		1,70
Calves,	92	7.15	Liquors and beverages,		1,10
Colts,	14	1.035			
Dogs,	50	407	Poultry products,		4,19
Ducks	83	45	Wood products,		19,50
Jeese,	16	29	Wooden goods,		4
Guinea fowls,	51	53	Other products,		
leifers.	119	2,045	Cereals,		3,22
lens and chickens.	4,444	2,351	Fruits, berries, and nuts,		6.03
	176	2,601	Hav, straw, and fodder		39.78
logs,		1,702	Meats and game,		4,82
Iorses,	166	16,765	Vegetables		9,70
Lambs,	32	130		•	1 ,,,,,
Milch cows,	495	14,556	Property.		\$647,31
Oxen,	34				
Pigeons,	28	7. 7	Land,		397,06
Pigs,	150	592	Buildings,		171,70
sheep: other than merino or		!			18,51
Saxony,	80	200	Domestic animals, etc.,		44.71
Steers,	29	704	Fruit trees and vines,	•	15,32

#### COUNTY OF WORCESTER. TOWN OF AUBURN.

Products.	1		Greenhouse Products.		\$155
Animal Products.		\$9,152	Plants, flowering and other .	-	155
Calf skins,       .         Candles (use),       .         Hides,       .         Honey,       .         Manure,       .	2 25 3 50 2,819	3 4 5 10 9,130	Hothouse and Hothed Products. Cabbage plants, Celery plants, Tomato plants,	80,000 2,000 20,124	\$508 285 20 203
Dairy Products.		\$47,164	Liquors and Beverages.		8439
Butter (sale), lbs. (use), lbs. Cheese (use), lbs. Cream, gals.	11,259 8,313 300 665	3,193 2,263 30 656	Cider (sale), gals. (use), gals.	535 5,671	51 35 <b>3</b>
Milk, gals.	250,716	41,019	Nursery Products.		\$20
			Vines,	10	20
Food Products.  Canned fruit (sale), lbs. (use), . lbs. Dried fruit (use), lbs. Lee, tons Maple molasses (sale), gals. (use), . gals.	200 1,078 22 10 25 25	\$940 60 205 20 40 40	Poultry Products.  Eggs, doz. fancy doz. Feathers, lbs. Mauure, hen and bird . bu. Poultry, dressed : chickens, lbs.	18,833 15 91 1,445 7,047	\$6,874 4,811 8 11 565 1,409
Pickles (sale), bbls. Vinegar (sale), gals. (use), gals.	3,610 421	467 69	Poultry, dressed : other than	400	70

# AGRICULTURAL PRODUCTS AND PROPERTY—Continued. COUNTY OF WORCESTER. TOWN OF AUBURN—Continued.

PRODUCTS AND PROPERTY.	Quantity	Value	PRODUCTS AND PROPERTY.	Quantity	Value
Wood Products.		\$7,368	Vegetables - Con.		
Ashes (sale), bu.	25	5	Pumpkins, lbs.	36,910	\$201
Fence rails sale), bu.	674	157 10	Radishes, b'nch's Rhubarb,	12,000 4,735	260 77
(use),	80	3	Squasbes, lbs.	195,475	1,606
(use), cords (rise), cords (use), cords (use), cords (use),	952 649	3.986 2,358	Tomatoes, bu. Turnips, table bu.	1,298 324	517 105
Lumber (sale), cords	37	460	Turnips, table bu.	924	105
Posts, fence (sale),	600	60	Property.		
(use),	50 800	8 321		- 1991/	\$237,350
-		0.5	Cultivated:	1	
Other Products.	' '	\$5	Hay (used for), acres	1,41434 53658	94,034 31,934
Soft soap (use), bbls.	1	5	Principal crops (used for), acres Market gardens, acres	814	S25
Cereals.		\$3,319	Orchards, acres	3614	2,580
Barley, bu.	628	643	Seed gardens, acres Other cultivated, acres	3 1533	7,451
Buckwheat, bu.	62	55	other cultivated, acres	100,8	1,131
Corn, Indian bu.	3,006 53	1,843 129	Uncultivated:	0.2011	45.000
Oats, bu.	845	358	Permanent pasture, acres Other unimproved, acres	2,304 <sup>1</sup> 4 511	45,908 6,417
Rye, bu.	308	291	Unimprovable, acres	3414	265
Fruits, Berries, and Nuts.		\$3,479	Woodland:		
Apples, bu.	3,577	1,734	Over 30 years' growth, . acres	53634	12.894
Blackberries, qts.	4,235	348	Of 30 years or less, acres	1,94934	34,952
Blueberries, qts. Butternuts, bu.	3,845 27	322 13	Buildings.		\$131,720
Cherries, bu.	6	12	Dwelling-houses,	94	75,000
Crab-apples, bu.	33	26 24	Barns,	98	50,800
Cranberries, bbls. Currants,	361	31	Carriage-bouses,	12	1,050 175
Gooscherries, qts.	45	5	Outbuildings,	33	2,095
Grapes, bu.	58 4,970	51 167	Sheds,	21	1,215
Melons,	330	39	Shops,	3 -	475 910
Pears, bu.	184	162	other bundings,		
Plums bu. Raspberries,	380	60	Machines, Implements, etc.		\$19,451
Shellbarks, bu.	7	14	Carts, wagons, harnesses, etc.,	-	12,946
ritam nerrice, que.	3,382 100	454 16	Cultivators,	80 14	349 119
Thimbleberries, qts.	100	10	Harrows,	91	601
Hay, Straw, and Fodder.		\$30,927	Hay cutters,	15 7	61 110
Пау, clover tons	11516	1,703	Horse hoes,	23	134
English tons	1,10112	19,351	Horse rakes,	41	593
meadow tons millet tons	97 5112	869 720	Implements,	45	1,546 1,433
Straw	8	123	Plows,	168	851
Fodder, barley tons	\$31 <sub>2</sub> 508	336 3,362	Seed sowers,	8	184 525
oat tons	236	2,868	Other machines,	_	020
oat tons	4612	548	Domestic Animals, etc.		\$42,538
rye tons Beets (for stock), bu. Turnips (for stock), bu.	2,550	28 1,019	Bulls	9	235
	2,500		Calves,	88	798 257
Meuts and Game.		\$2,201	Heifers,	103	1,908
Beef, lbs.	3,100	163	llens and chickens,	5,098	2,825
Pork, lbs. Veal, lbs.	30,920 2,648	1,906 222	Hogs,	95 147	1,317 15,380
	_,		Milch cows,	414	15,475
Vegetables.		\$19,391	Oxen,	152	465 516
Asparagus, b'nch'		135	Other animals,	102	362
Beans, bu. string and shell . bu.	204 95	262 124	· ·		
Beets, table bu.	890	46.)	Fruit Trees and Vines.	4 403	\$11,056
Cabbage, heads	110,610 529	5,164 244	Apple,	4,431 32	5,289 44
Cauliflower, heads	400	40	Cherry,	41	115
Celery, b'nch'		825 1 161	Chestnut,	173	173
Corn, green bu. Cucumbers, bu.	2,189 114	1,164 126	Crab-apple,	54	340 6
(	6,100	17	Hickory,	20	39
Lettuce, heads Ouions, bu.	104,566 165	1,102	Mulberry,	2,314	1,146
Oyster plant, bu.	165	135 5	Peach,	723	2,331
Parsley, bu.	50	75	Plum,	54	50
l'arsnips, bu. Pease, bu.	314	314	Pomegranate,	97	1 78
green bu.	607	736	Shellbark,	28	140
Peppers, bu.	9,707	5,381	Walnut,	1,326	15 1,288
Potatoes, bu.					

County of Worcester. Town of Auburn — Concluded.

PRODUCTS AND PROPERTY.	Qua	ntity	Value	PRODUCTS AND PROPERTY. Quantity Value
Aggregates.				Aggregates - Con.
Products.			\$132,032	Products — Con.
Animal products, Dairy products, Food products, Greenhouse products, Liquors and hotbed products, Liquors and beverages,		:		Frnits, berries, and nuts,   \$0,47;     Hay, straw, and fodder,   30,92;     Meats and game,   2,29;     Vegetables,   19,59;     Property.   \$442,11;
Poultry products.  Poultry products,  Wood products,  Other products,  Cereals,		:	20	Land,       237,356         Buildings,       131,72         Machines, implements, etc.,       19,45         Domestic animals, etc.,       42,53         Fruit trees and vines,       11,056

#### COUNTY OF WORCESTER. TOWN OF BARRE.

3 74 64 64 62 147 22,686 6 7 4 100 \$772 540 24 191 191 9,274 5,436	Feathers	145 45 24,610 8 83 1,937 12,463 280 1,587 100	100 12 \$\$,059 5,014 4 1,913 44 336 22 \$14,537 707 6 1,267
74 60 52 147 28,686 6 7 4 100 \$772 540 24 191 10 \$75,967 9,274 5,436	Poultry Products.  Eggs, doz. fancy doz. Feathers. bs. Manure, hen and bird bu. Poultry, dressed : chickens, lbs. Poultry, dressed : unkeys, lbs. Poultry, dressed : other than chickens, gcese, and turkeys,  Wood Products.  Ashes (sale), bu. (use), bu.	24,610 8 83 1,937 12,463 280 1,587 100  83 2,827 200 3403 2,336	\$\$,059 5,014 8 8 8 714 1,913 44 336 22 \$14,537 17 707
60 547 28,686 67 4 100 \$772 540 24 191 10 \$75,967 9,274 5,436	Poultry Products.  Eggs, doz. fancy doz. Feathers. bs. Manure, hen and bird bu. Poultry, dressed : chickens, lbs. Poultry, dressed : unkeys, lbs. Poultry, dressed : other than chickens, gcese, and turkeys,  Wood Products.  Ashes (sale), bu. (use), bu.	8 83 1,937 12,463 280 1,587 100	5,014 8 8 714 1,913 44 336 22 \$14,537 7.07
52 147 28,686 6 7 4 100 \$772 540 24 191 4 3 10 \$75,967 9,274 5,436	Eggs, doz. fancy doz. Feathers. bs. Manure, hen and bird bu. Poultry, dressed; ehickens, lbs. Poultry, dressed; ethickens, lbs. Poultry, dressed; turkeys, lbs. Poultry, dressed; other than chickens, geese, and turkeys, lbs.  Wood Products.  Ashes (sale), bu. (use), bu.	8 83 1,937 12,463 280 1,587 100	5,014 8 8 714 1,913 336 22 \$14,537 17 707
147 28,686 6 7 4 100 \$772 540 24 191 10 \$75,967 9,274 5,436	Eggs, doz. fancy doz. Feathers. bs. Manure, hen and bird bu. Poultry, dressed; ehickens, lbs. Poultry, dressed; ethickens, lbs. Poultry, dressed; turkeys, lbs. Poultry, dressed; other than chickens, geese, and turkeys, lbs.  Wood Products.  Ashes (sale), bu. (use), bu.	8 83 1,937 12,463 280 1,587 100	5,014 8 8 714 1,913 336 22 \$14,537 17 707
28,686 6 7 4 100 \$772 540 24 191 4 3 10 \$75,967 9,274 5,436	Poultry, dressed : chickens, lbs. Poultry, dressed : geese, . lbs. Poultry, dressed : turkeys, lbs. Poultry, dressed : other than chickens, geese, and tur- keys, . lbs.  Wood Products.  Ashes (sale), bu. (use), bu.	8 83 1,937 12,463 280 1,587 100	\$8 88 714 1,913 44 336 22 \$14,537 17 7.07 6
7 4 100 \$772 540 24 191 4 3 10 \$75,967 9,274 5,436	Poultry, dressed : chickens, lbs. Poultry, dressed : geese, . lbs. Poultry, dressed : turkeys, lbs. Poultry, dressed : other than chickens, geese, and tur- keys, . lbs.  Wood Products.  Ashes (sale), bu. (use), bu.	1,937 12,463 280 1,587 100 	714 1,913 44 336 22 \$14,537 17 707 6
4 100 \$772 540 24 191 4 3 10 \$75,967 9,274 5,436	Poultry, dressed : chickens, lbs. Poultry, dressed : geese, . lbs. Poultry, dressed : turkeys, lbs. Poultry, dressed : other than chickens, geese, and tur- keys, . lbs.  Wood Products.  Ashes (sale), bu. (use), bu.	12,463 280 1,587 100 	1,913 44 336 22 \$14,537 707 6
100 \$772 540 24 191 4 3 10 \$75,967 9,274 5,436	Poultry, dressed : geese, bs. Poultry, dressed : turkeys, bs. Poultry, dressed : turkeys, bs. Poultry, dressed : turkeys, bs. Poultry, dressed : turkeys, bs.  Wood Products.  Ashes (sale), bu. (use), bu.	280 1,587 100 	\$14,537 17,707 6
\$772 540 24 191 4 3 10 \$75,967 9,274 5,436	Poultry, dressed : turkeys, lbs. Poultry, dressed : other than chickens, geese, and turkeys, lbs.  Wood Products.  Ashes (sale), bu.  (use), bu.	1,587 100 	\$336 22 \$14,537 17 707 6
540 24 191 4 3 10 \$75,967 9,274 5,436	Keys, lbs.  Wood Products.  Ashes (sale), bu.  (use), bu.	$\begin{array}{c} . \\ . \\ . \\ . \\ . \\ . \\ . \\ . \\ . \\ . $	\$14,537 17 707 6
24 191 4 3 10 \$75,967 9,274 5,436	Wood Products.  Ashes (sale), bu. (use), bu.	$\begin{array}{c} . \\ . \\ . \\ . \\ . \\ . \\ . \\ . \\ . \\ . $	\$14,537 17 707 6
24 191 4 3 10 \$75,967 9,274 5,436	Ashes (sale), bu.  (use), bu.	83 2,827 200 340½ 2,336	17 707 6
191 4 3 10 \$75,967 9,274 5,436	Ashes (sale), bu.  (use), bu.	83 2,827 200 340½ 2,336	17 707 6
3 10 \$75,967 9,274 5,436	(use), bu.	2,827 200 340½ 2,336	70 <b>7</b> 6
10 \$75,967 9,274 5,436	Fence rails (use),	200 340½ 2,336	6
\$75,967 9,274 5,436	Firewood (sale), cords (use), cords (use), cords Hoop poles (sale),	2,336	1.267
9,274 5,436	Hoop poles (sale),	2,336	
9,274 5,436	Lumber (sale), M ft.	30,000	6,65 <b>7</b> 75
5,436		46814	3,982
	(use), M ft.	6112	634
	l'osts, fence (sale),		50 52
	Railroad sleepers,		1,090
			•
i	Wooden Goods.		\$90
	Axe handles (sale),	136	30
	(use),	5	2
17	Barrels (use),	102	1 48
27	(use',	3	1
5	Ox-bows (use), pairs	2	2
13	Ox-yokes (use),	3	6
62	Out D 1		
2			\$476
	Chairs, cane seating		252 3
284	Ointment (sale)	10	50
	Roots and berbs, medicinal		
\$135	and aromatie	-	10
135	tlower	20	4
		1	2
- 1	Soft soap (use), bbls.		151
		12	4
1	Committee		\$15,057
\$2,157	Powler 1		
744	Buckwheat	176	1,558 143
1,057	Corn. Indian bu.	19,380	10,704
	pop bu.	158	158
	Rye bu.		1,713 720
118	Wheat, bu.	25	31
	900 207 2,043 57,008 \$2,413 801 17 27 27 5 888 13 62 287 226 224 \$105 135 840 62 40 62 41 810 810 810 810 810 810 810 810 810 81	1	1

County of Worcester. Town of Barre — Continued.

PRODUCTS AND PROPER	RTY.	Quantity	Value	PRODUCTS AND PROPERTY.	Quantity	Value
Truits, Berries, and 1	Tuts.		\$13,157	Land - Con.		
	bu.	46,881	11,462	Uncultivated:		
	bu.	1	21,12	Permanent pasture, acres	12,492%	\$155,022
	qts.	140	14	Other unimproved, acres	561	2,438
	qts.	1,535	109	Unimprovable, acres	35614	632
Butternuts,	. bu.	2012	10	Mines, quarries, pits, etc., acres	5	50
	bu.	6	13			
	bu.	1 1	2	Woodland:		
	lbs.	1,220	17	Over 30 years' growth, acres	1,46914	52,453
	bu.	118	59 55	Of 30 years or less, acres	3,37014	45,121
	bbls.	7.1 <sub>3</sub>	98	Not classified, acres	34678	7,580
	qts.	64	6		1	
	bu. )	460	373	Buildings.		\$313,400
	lbs.	240	8	Dwelling-houses,	261	186,323
Huckleberries,	qts.	104	7	Barns,	305	100,680
Melons,		153	15	Carriage-houses,	76	7,310
	bu.	794	616	Cider mills,	13	788
	bu.	1912	55	Granaries,	30	2,018
	bu.	1/2	2	Ice houses,	18	710
	qts.	9.5	0	Outbuildings	48	4,850
Shellbarks,	bu.	1 118	49 179	Sheda,	119	6,161
Strawberries,	qts.	1,118	119	Shops,	35	2,989
Hay, Straw, and Fod	der.		\$92,596	Storehouses,	4	300
-				Other buildings,	-	1,273
	tons	23714	3,370			
	tons	3,944	65,693	Vachines Invitante		500 D40
	tons	510	4,275	Machines, Implements, etc.	1	\$36,949
millet	tons	8 225	$\begin{vmatrix} & 111 \\ 2,130 \end{vmatrix}$	Carts, wagons, harnesses, etc.,	-	21,160
	tous	284	2,332	Cultivators,	147	707
Fodder, barley	tons	45	453	Feed cutters,	54	329
corn	tons	75714	4,783	Harrows,	225	1,48:
dry.	tons	47312	3,491	Hay cutters,	68	220
oat	tons	33912	3,719	Hay tedders,	47 53	\$50
rye	tous	503 <u>a</u>	472	Horse powers,	9	194
Beets (for stock),	bu.	2,117	492	florse rakes,	110	1,733
Turnips (for stock),	bu.	9,759	1,275	Implements,	110	3,154
				Maaure spreaders	7	490
Meats and Game.			\$21,832	Mowing machines,	116	3,332
Beef,	lbs.	145,589	9,845	Plows,	499	2,250
Mutton,	lbs.	310	26	Seed sowers,	11	82
Pork,	lbs.	91,554	5,795	Threshing machines,	1	65
Tripe,	lbs.	800	72	Other machines,	-	549
	lbs.	61,770	6,094			
Vegetables.			\$13,199	Pomestic Animals, etc.		\$139,535
Asparagus,	b'neh's	270	30	Bees (swarms of),	46	265
	bu.	2761/2	636	Bulls,	77	4,077
string and shell .		8034	69	Calves,	362	7,713
	bu.	8	7	Colts,	55	4,633
	bu.	235	133	Pogs,	83	1,361
Cabbage,		2,773	187	Ducks,	88 353	57 12,884
Carrots,	bu. b'nc <b>h's</b>	1,460	492 65	Hens and chickens,	6,317	3,593
	bu.	675 410	335	Hogs.	282	3,550
	bu.)	6412	47	Horses,	341	31,733
	24.	975	9	Lambs,	68	687
Lettuce,	heads	827	40	Milch cows,	1,309	56,569
Onions,	leu.	159	186	Oxen,	122	9,080
	bu.	51	43	Pigs,	327	1,088
	bu.	1	2	Sheep: other than merino or	1	
ease,		99	101	Saxony,	80	142
Pease,	bu.		8,588	Steers,	46 193	1,459
Pease,	bu.	17,784				287
Pease,	bu. lbs.	313,900	621	Turkeys,	199	
Pease, green Potatoes,	bu. lbs. b'nch's	313,900 45	7	Other animals,	195	48
Pease, green green Potatoes, Adushes, Adushes, Rhubarb, R	bu. lbs. b'nch's lbs.	313,900 45 1,172	7 28	Other animals,	195	
Cease, green green cotatoes. Cumpkins, cadishes, thubarb, quashes, quashes,	bu. lbs. b'nch's lbs. lbs.	313,900 45 1,172 21,960	7 28 271		- 195	
Pease green Potatoes	bu. lbs. b'nch's lbs. lbs. bu.	313,900 $45$ $1,172$ $21,960$ $1604$	7 28 271 127	Other animals,		\$44,546
Pease, green Otatoes. Pumpkins, dadishes, thubarb, quashes, Omatoes, Umrips, table	bu. lbs. b'nch's lbs. lbs.	313,900 45 1,172 21,960	$\begin{array}{c} 7 \\ 28 \\ 271 \\ 127 \\ 245 \end{array}$	Other animals,	18,771	\$44,546 36,469
Pease, green Potatoes. Pumpkins, Radishes, thubarb, quashes, Omatoes, Omatoes, Unrips, table	bu. lbs. b'nch's lbs. lbs. bu.	313,900 $45$ $1,172$ $21,960$ $1604$	7 28 271 127	Other animals,  Fruit Trees and Vines.  Apple,		\$44,546 36,469 2 79
rease, green Otatoes, umpkins, cadishes, thubarb, quashes, omatoes, urnips, table tot classified,	bu. lbs. b'nch's lbs. lbs. bu.	313,900 $45$ $1,172$ $21,960$ $1604$	$\begin{array}{c} 7 \\ 28 \\ 271 \\ 127 \\ 245 \end{array}$	Other animals,  Fruit Trees and Vines.  Apple, Apricot, Butternut, Cherry,	18,771 2 46 184	\$44,546 \$6,469 2 79 283
ease, green Otatoes. Umpkins, tadislies, thubarb, quashes, Omatoes, Umrips, table	bu. lbs. b'nch's lbs. lbs. bu.	313,900 $45$ $1,172$ $21,960$ $1604$	$\begin{array}{c} 7 \\ 28 \\ 271 \\ 127 \\ 245 \end{array}$	Other animals,  Fruit Trees and Vines.  Apple, Apricot, Butternut, Cherry, Chestnut,		\$44,546 36,469 2 79 283 129
green green lotatoes, lumpkins, ladishes, lhubarb, quushes, lomatoes, lumpis, table lot classified,  Property.	bu. lbs. b'nch's lbs. lbs. bu.	$\begin{array}{c} 313,900 \\ 45 \\ 1,172 \\ 21,960 \\ 1604 \\ 329 \end{array}$	7 28 271 127 245 930	Other animals,  Fruit Trees and Vines.  Apple, Apricot, Butternut, Cherry, Chestuut, Crab-apple,		\$44,546 36,469 2 79 283 129 247
Pease,  Octatoes,  Potatoes,  Impkins,  tadishes,  Ihubarb,  Quashes,  Comatoes,  Property.  Land.	bu. lbs. b'nch's lbs. lbs. bu.	313,900 $45$ $1,172$ $21,960$ $1604$	$\begin{array}{c} 7 \\ 28 \\ 271 \\ 127 \\ 245 \end{array}$	Other animals,  Fruit Trees and Vines.  Apple, Apricot, Butternut, Cherry, Chestnut, Crab-apple, Hickory,		\$44,546 36,469 79 283 129 247 268
Pease,  Potatoes  Potatoes  Potatoes  Potatoes  Potatoes  Potatoes  Potatoes  Potatoes  Property  Land  Cultivated :	bu. lbs. b'nch's lbs. lbs. bu. bu.	313,900 45 1,172 21,960 1601 329 - 25,000	28 271 127 245 930	Other animals,  Fruit Trees and Vines.  Apple, . Apricot, Butternut, Cherry, Chestnut, Crab-apple, . Hickory, Mulberry,	18,771 2 46 184 72 157 144 3	\$44,546 36,469 79 283 129 247 268
Pease,  green Otatoes,  umpkins,  tadishes, thubarb, squashes, lomatoes, lurnips, table Vot classified,  Property.  Land.  Cultivated: lay (used for),	bu. lbs. b'nch's lbs. bu. bu. bu. carres	313,900 45 1,172 21,900 16014 329 - 25,000 4,95914	7 28 271 127 245 920 \$482,215	Other animals,  Fruit Trees and Vines.  Apple, . Apricot, . Butternut, . Cherry, . Chestnut, . Crab-apple, . Hickory, . Mulberry, . Peach, .		\$44,546 36,469 79 283 129 247 268 3
Pease,  Potatoes.  Potatoes.  Potatoes.  Potatoes.  Potatoes.  Potatoes.  Potatoes.  Potatoes.  Potatoes.  Property.  Property.  Land.  Cultivated:  Lay (used for),  rincipal crops (used for),  rincipal crops (used for),	bu. lbs. b'nch's lbs. bu. bu. acres acres acres	313,900 45 1,172 21,900 16014 329 - 25,000 4,95914	\$482,215	Other animals,  Fruit Trees and Vines.  Apple, . Apricot, Butternut, Cherry, Chestnut, . Crab-apple, . Hickory, Mulberry, Peach, Pear,		\$44,546 36,469 2 79 283 129 247 268 3 522 3,757
Pease green Otatoes Potatoes Pumpkins Radishes Rhubarb , quashes Comatoes Corning , table Vot classified ,  Property Land Cultivated : Iay (used for) , 'rincipal crops (used for) , darket gardens ,	bu. lbs. b'nch's lbs. ibs. bu. bu. acres acres acres acres	25,000 4,95912 25,000 4,95912 4,114 4,14 4,14	\$482,215  171,994 11,024 150	Other animals,  Fruit Trees and Vines.  Apple, Apricot, Butternut, Cherry, Chestuut, Crab-apple, Hickory, Mulberry, Peach, Pear, Plum,		\$44,546 36,469 79 283 129 247 268 3 522 3,757 303
Pease Pren green g	bu. lbs. b'nch's lbs. lbs. bu. bu. acres acres acres acres acres acres	25,000  4,95912 25,000  4,95912 38312 418	\$482,215  171,994  110,024  150  80	Other animals,  Fruit Trees and Vines.  Apple, Apricot, Butternut, Cherry, Chestnut, Crab-apple, Hickory, Mulberry, Peach, Pear, Plum, Quince,		\$44,546 36,469 2 79 283 129 247 268 3 522 3,757 303 152
Pease green Otatoes green Otat	bu. lbs. b'nch's lbs. lbs. bu. bu. acres acres acres acres acres acres acres acres	25,000 4,050 1,172 21,960 16014 329 25,000 4,95912 418 12 16712 16712	\$482,215 171,994 11,024 150 80 8,360	Other animals,  Fruit Trees and Vines.  Apple, . Apricot, Butternut, Cherry, Chestnut, Crab-apple, Hickory, Mulberry, Peach, Pear, Plum, Quince, Shellbark,		\$44,546 36,469 2 79 283 129 247 268 3 522 3,757 303 152 322
Pease, green Otatoes, cumpkins, cadishes, thubarb, iquashes, comatoes, curnips, table Not classified,  Property.  Land. Cultivated: tay (used for), rincipal crops (used for), farket gardens, urseries, rechards, eeed gardens,	bu. lbs. b'nch's lbs. lbs. bu. bu. acres acres acres acres acres acres	25,000  4,95912 25,000  4,95912 38312 418	\$482,215  171,994  110,024  150  80	Other animals,  Fruit Trees and Vines.  Apple, Apricot, Butternut, Cherry, Chestnut, Crab-apple, Hickory, Mulberry, Peach, Pear, Plum, Quince,		\$44,546 36,460 79 283 129 247 268 3 522 3,757 303 152

COUNTY OF WORCESTER. TOWN OF BARRE - Concluded.

PRODUCTS AND PROPERTY.	Quan	tity	Value	PRODUCTS AND PROPERT	ν.	Quar	itity	Value
Aggregates.				Aggregates -	- Con.			
Products.			\$289,738	Products - C	on.			
Animal products, Clothing, needle-work, etc., Dairy products, Food products, Greenhouse products, Hothouse and hotbed products, Liquors and beverages, Nursery products, Poultry products,			29,139 75,967 2,413 135 40 2,157 112 8,059	Cereals, Fruits, berries, and nuts, Hay, straw, and fodder, Meats and game, Vegetables,  Property. Land, Buildings,				13,199 1,016,649 482,21
Wood products,	:		14,537 90 476	Machines, implements, etc., Domestic animals, etc., Fruit trees and vines,	: :			36,94

#### COUNTY OF WORCESTER. TOWN OF BERLIN.

Products.			Poultry Products — Cou.		
Animal Products.		\$10,208	Feathers, lbs. Manure, hen and bird . bu.	20	\$4
Beeswax (use), lbs.	30	9	Poultry, dressed: chickens, lbs.	2,165 8,468	1,064 $1,465$
Calf skins,	57	44	Poultry, dressed: other than	0,400	1,400
Candles (use), lbs.	40 21	6 62	ehickens, geese, and tur-		
Honey lbs.	42	8	keys, lbs.	160	29
Manure, cords Pelts,	1,832	10,053 4	Wood Products.		\$7,053
Wool: other than merlno		1	Ashes (use), bu.	1,017	263
or Saxony, lbs.	103	22	Ashes (use), bu. Fence rails (use),	100	
			Firewood (sale), eords	445 725	1,574
Clothing, Needle-work, etc.	١	\$12	Hoop poles (sale), eords	500	2,825 6
	6	6	Lumber (sale), M ft.	155	1,570
Mitteus (sale), pairs Socks (sale), pairs	12	6	(use), M ft.	13	172
BOCKS (Sale), pane	12	"	Posts, fence (sale)	500 1,290	75 560
			Railroad sleepers,	1,200	900
Dairy Products.		\$34,710	11. 1		*.20
Butter (sale), lbs.	18,717	5,798	Wooden Goods.		\$20
(use), lbs.	7,556	2,287 1,250	Baskets (nse),	36	9
Cream, gals.	1,500 246,209	25,375	Hoops, half barrel (sale),	<b>4,0</b> 00	2)
Milk, gals.	240,203	20,010	Other Products.		899
Food Products.	1	\$2,101	Поря,	153	16
	1	2	Hotbed mats (use)	16	
Canned fruit (sale), lbs. (use), lbs.	10 5,008	651	Liniment (use), bot's Soft soap (sale), bbls.	•)	2
Catsup (use),	48	11	Soft soap (sale), bbls.	10	40
Dried fruit (use), lbs.	40	5	(use), bbls.	6	20
Ice tons	482	979	Cervals.		\$4,608
Pickles (sale), bbls.	1 2	4 9	Corn, Indian bu.	6,754	4,049
(use), bbls. Vinegar (sale) gals.	1,128	185	pop bu.	207	240
(use), gals.	1,420	255	Oats, bu.	421	216
			Rye, bu.	106	95
Greenhouse Products.		\$332	Wheat, bu.	6	S
			Fruits, Berries, and Nuts.		\$6,569
Plants, flowering and other .	-	332	Apples, bu.	7,049	
		1	Barberries, bu.	13	30
Hothouse and Hothed Products.	•	\$171	Blackberries, qts.	497	54
Cabbage plants,	15,500	111	Blackberries, qts. Blueberries, qts. Butternuts, bu.	651	59
Celery plants,	300 2,268	3 57	Butternuts, bu. Cherries, bu.	101	52 17
Tomato plauts,	2,203	, ,,	Chestnuts, bu.	35	96
Lineary and Bournage	1	\$602	Crab-apples, bu.	12	S
Liquors and Beverages.	1	1 -	Cranberries, bbls.	$36^{1}_{3}$	186
Cider (sale), gals.	1,672 3,109	133 397	Cranterries,	676	65 1
(use), gals. Wine (use), gals.	92	72	Gooseberries, qts. Grapes, bu. (	$\frac{8}{462}$	609
Time (use), gais.	"2		lbs.	21,923	697
	Į.		Huckleberries, qts.	1,117	89
Nursery Products.		\$279	Mangoes, bu.	82 585	28 57
Trees, fruit	<b>35</b> 0	250	Melons, bu.	58.) 424	446
Vines,	260	29	Plums, bu.	81,	29
			Quinces, bu.	5	19
Poultry Products.		\$8,996	Pasuberries ats.	3,434	517
•	24,792	6,223	Shellbarks, bu. Strawberries, qts. Thimbleberries, qts.	51 8,437	108 968
Eggs, doz.	162	211	Thimbleberries, qts.	1,882	184
14110,	1		· · · · · · · · · · · · · · · ·	-,504	-01

COUNTY OF WORCESTER. TOWN OF BERLIN — Concluded.

PRODUCTS AND PROPERTY.	Quantity	Value	PRODUCTS AND PROPERTY.	Quantity	Value
Hay, Straw, and Fodder.		\$30,567	Machines, Implements, etc.		\$21,249
Hay, clover tons	813/4	813	Carts, wagons, harnesses, etc.,	_	14,475
English tous	94014	18,223	Cultivators,	95	344
meadow tons	343½ 15	3,754 229	Feed cutters,	19 108	63 53 <b>1</b>
not classified tons	6812	994	Hay cutters,	48	204
Straw, tons	24	373	Horse hoes,	16	108
Fodder, barley tons corn tons	19½ 436	257 1,861	Horse rakes,	40	689 1,356
dry tons	2071/2	1,668	Mowing machines,	51	1,470
oat tons	101	1,408	Plows,	219	1,043
Beets (for stock), bu.	181/2	233 66	Seed sowers,	11	63 903
Turnips (for stock), bu.	3,077	688			
Meats and Game.		\$4,668	Domestic Animals, etc.		\$41,539
Beef, lbs.	20,085	1,270	Bees (swarms of),	30 15	129 394
Pork, lbs.	31,407	1,916	Calves,	99	771
Tripe, lbs. Veal, lbs.	15 14,730	1,481	Colts,	5	240
veai,	14,700	1,401	Dogs,	40 11	251
Vegetables.		\$9,877	Ducks,	37	5 51
	41,684		Guinea fowls,	37	16
Asparagus, b'nch's Beans, bu.	177	3,072 355	Heifers,	70 7,485	1,157
string and shell . bu.	48	49	Hens and chickens,	127	4,089 2,059
Beet greens, bu. Beets, table bu.	3 82	2 54	Horses,	157	12,140
Cabbage, heads	11,755	606	Milch cows,	596 16	18,137 1,055
Carrots, bu.	233	115	Oxen,	34	1,055
Cauliflower, heads Celery, b'uch's	300	4 26	Pigs,	200	579
Celery, b'uch's	295	258	Sheep: other than merino or	17	00
Cucumbers, bu. (	33	32	Saxony,	17	89 344
Horae redich	2,730 25	S1	Other animals,	-	29
Horse radish, lbs. Lettuce, heads	660	6 23			
Onions, bu.	78	108	Fruit Trees and Vines.		\$32,799
Parsnips, bu.	13	14	Apple,	11,590	25,109
Pease, bu.	71	11 67	Apricot,	5	11
Potatoe-, bu.	6,981	3,325	Cherry,	162 315	221 946
Pumpkins, lbs.	40,700	157	Crab-apple,	85	98
Radishes, b'nch's Rhubarb, lbs.	1,200 2,155	75 53	Hickory,	6	30
Squashes, lbs.	35,460	418	Mulberry,	2,383	7 1,175
Tomatoes, bu.	133	84	Pear,	1,198	1,991
Turnips, table hu. Not classified,	322	95 837	Plum,	493	413
210t charactery		00.	Quince,	154 102	180 222
Durananta			Walnut.	18	24
Property.			Grape vines,	5,317	2,372
Land. acres Cultivated:	7,765	\$206,824		<del></del>	
Hay (used for), acres	1,40112	56,138	Aggregates.		
Principal crops (used for), acres Market gardens, acres	4843 <sub>4</sub> 67 <sub>8</sub>	20,110 347	Products		\$120,881
Orchards, acres	64	2,935	Products.		,
Other cultivated, acres	231g	1,008	Animal products,		10,208 12
Uncultivated:			Dairy products,	: :	34,710
Permanent pasture, acres	2,97934	61,002	Food products,		2,101
	18324	2,902	Greenhouse products,		332 171
Other unimproved, acres	25	51	Liquors and beverages,	: :	602
Unimprovable, acres	1		Nursery products,		279
Unimprovable, acres Woodland:					8,996
Unimprovable, acres  Woodland: Over 30 years' growth, . acres	3363 <sub>6</sub>	14,320	Poultry products,		7.053
Unimprovable, acres Woodland:	3363/ 2,2597/8	14,320 48,011	Wood products,	: :	7,053 29
Unimprovable, acres Woodland: Over 30 years' growth, acres Of 30 years or less, acres		48,011	Wooden goods, Other products,		7,053 29 99
Unimprovable, acres Woodland: Over 30 years' growth, acres Of 30 years or less, acres  Euildings.	2,25978	48,011 \$213,810	Wood products, Other products, Cereals,	: :	7,053 29 99 4,608
Unimprovable, acres Woodland: Over 30 years' growth, of 30 years or less, acres  Buildings. Dwelling houses,	2,2597 <sub>8</sub>	\$213,810 131,125	Wood products, Wooden goods, Other products, Cereals, Frnits, berries, and nuts,	: :	7,053 29 99
Unimprovable, acres  Woodland: Over 30 years' growth, acres Of 30 years or less, acres  Euildings.  Dwelling-houses, Barns, Carriage-houses,	2,2597 <sub>8</sub>	48,011 \$213,810 131,125 60,650 4,675	Wooden goods, Wooden goods, Other products, Cereals, Frnits, berries, and nuts, Hay, straw, and fodder, Meats and game,	· · · · · · · · · · · · · · · · · · ·	7,053 29 99 4,608 6,569 30,567 4,668
Unimprovable, acres Woodland: Over 30 years' growth, Of 30 years or less, acres  Buildings. Dwelling-houses, Barns, Carriage-houses, Cider mills,	2,2597 <sub>8</sub>	\$213,810 131,125 60,650 4,675 375	Woode products, Wooden goods, Other products, Cereals, Frnits, berries, and nuts, Hay, straw, and fodder,	· · · · · · · · · · · · · · · · · · ·	7,053 29 99 4,608 6,569 30,567
Unimprovable, acres  Woodland: Over 30 years' growth, Of 30 years or less, acres  Euildings.  Dwelling-houses, Barns, Carriage-houses, Cider mills, Granaries,	2,2597 <sub>8</sub>	48,011 \$213,810 131,125 60,650 4,675 375 1,100	Wooden goods, Wooden goods, Other products, Cereals, Frnits, berries, and nuts, Hay, straw, and fodder, Meats and game, Vegetables,	· · · · · · · · · · · · · · · · · · ·	7,053 29 99 4,608 6,569 30,567 4,668 9,877
Unimprovable, acres Woodland: Over 30 years' growth, Of 30 years or less, acres  Buildings. Dwelling-houses, Barns, Carriage-houses, Cider mills,	2,2597 <sub>8</sub>	\$213,810 131,125 60,650 4,675 375	Wooden goods, Wooden goods, Other products, Cereals, Frnits, berries, and nuts, Hay, straw, and fodder, Meats and game,	· · · · · · · · · · · · · · · · · · ·	7,053 29 99 4,608 6,569 30,567 4,668
Unimprovable, acres  Woodland: Over 30 years' growth, acres Of 30 years or less, acres  Buildings.  Dwelling-houses, Barns, Carriage-houses, Cider mills, Granaries, Hen-houses, Hog-houses, Lee-houses,	2,25978	\$213,810 131,125 60,650 4,675 375 1,100 2,000 500 1,045	Wooden goods, Other products, Cereals, Frnits, herries, and nuts, Hay, straw, and fodder, Meats and game, Vegetables,  Property. Land,		7,053 29 99 4,608 6,569 30,567 4,668 9,877 \$516,221 206,824
Unimprovable, acres  Woodland: Over 30 years' growth, Of 30 years or less, acres  Buildings.  Dwelling-houses, Barns, Carriage-houses, Cider mills, Granaries, Hon-houses, Hog-houses, Loe-houses, Outbuildings,	2,25978	\$213,810 131,125 69,659 4,675 375 1,100 2,000 500 1,045 2,145	Wooden goods, Wooden goods, Other products, Cereals, Frnits, berries, and nuts, Hay, straw, and fodder, Meats and game, Vegetables,  Property. Land, Buildings,		7,053 29 99 4,608 6,569 30,567 4,668 9,877 \$516,221 206,824 213,810
Unimprovable, acres  Woodland: Over 30 years' growth, acres Of 30 years or less, acres  Buildings.  Dwelling-houses, Barns, Carriage-houses, Cider mills, Granaries, Hen-houses, Hog-houses, Lee-houses,	2,25978	\$213,810 131,125 60,650 4,675 375 1,100 2,000 500 1,045	Wooden goods, Other products, Cereals, Frnits, herries, and nuts, Hay, straw, and fodder, Meats and game, Vegetables,  Property. Land,		7,053 29 99 4,608 6,569 30,567 4,668 9,877 \$516,221 206,824

COUNTY OF WORCESTER. TOWN OF BLACKSTONE.

PRODUCTS AND PROPERTY.	Quantity	Value	PRODUCTS AND PI	OPERTY.	Quantity	Value
Products.			Fruits, Berries, and	Nuts — Con		
		AT 011	1		10	
Animal Products.		\$7,651	Blueberries, Butternuts,	. qts. . bu.	10 37	\$1 24
Calf skins,	309	269		. bu.	3012	
Hides,	1S 50	65	Crab-apples.	bu	12	i 19
Honey, lbs. Manure, cords	1,247	7,311	Cranberries	. bbls.	44223	1,957
manure, cords	1,21,	,,011	Currauts,	qts.	1,112	109
			Grapes,	lbs.	489 200	514
Pairy Products.		\$31,698	Huckleberries,	. qts.	433	31
Butter (sale), lbs.	6,226	1,674	Melons,	. 4.5.	2,272	173
(use), lbs.	5,248	1,415	Melons,	. bu.	334	179
Cream, gals.	568	540	Plums,	. bu.	91/2	
Milk, gals.	164,763	28,069	Quinces,	. 00.	7	12
Food Products.		20,000	Raspberries, Shellbarks,	. qts. . bu.	518 20	86
		\$3,988	Strawberries,	. gts.	10,381	1,335
Canned fruit (use), lbs.	1,488	248		1		
Catsup (use), qts. Dried fruit (sale), lbs.	50 50	15 5	Hay, Straw, and	Fodder.		\$26,095
(use), lbs.	293	30	Hay, clover	. tons	22	363
Ice, tons	2,532	2,356	English	. tons	98434	18,330
Pickles (sale), bbls.	9	63	meadow	. tons	211	2,587
(use), bbls.	6	25	millet	. tons	63	955
Vinegar (sale), gals.	12,490	1,184	not classified, .	. tons	9	136
(use), gals.	339	62	Straw,	. tous	39 5	673
		!	eorn	tons	9714	64 S32
Hothouse and Hothed Products.		\$103	oat	. tons	115	1,675
Cabbage plants,	20,875	70	rye	. tons	18	203
Jelery plants,	330	15	Beets (for stock),	. bu.	208	89
l'omato plants,	820	18	Turnips (for stock), .	. bu.	538	158
Liquors and Beverages.		\$1,310	Meats and Go	ım e		\$4,913
-	10.000	1			10.000	1 ' '
Cider (sale), gals.	10,282	1,072	Beef,	. lbs.	18,926	1,081
(use), gals. Wiue (sale), gals.	1,284	145 55	Pork,	. lbs.	33,204 20,725	1,750
(use), gals.	68	38		. 100.	20,120	2,082
		1	Vegetables			\$14,448
Nursery Products.		\$20	Asparagus	. b'uch's	3,990	452
Crees, fruit	40	20	Asparagus, Beans,	. bu.	152	433
			string and shell	. bu.	99	99
Poultry Products.		\$6,088	Beets, table	. bu.	374	240
Eggs, doz.	17,622	4,480	Cabbage greens	. bu.	309	89
fancy doz.	11,022	6	Cabbage,	. heads	28,837	1,743
ceatners, lbs.	16	10	Carrots,	· Du.	461	247
danure, ben and bird . bn.	1,193	385	Cauliflower, Corn, green	. heads	10 1,292	1,085
Poultry, dressed : chickens, lbs.	6,600	1,173	Cucumbers	. bu.)	203	1,085
oultry, dressed : other than				5 1	1,150	110
chickens, geese, and tur- keys, lbs.	85	34	Dandelions,	. bu.	127	77
keys, lbs.	00	9.4	Lettuce,	. heads	600	17
Wood Products.		\$10,045	Onions,	. bu.	1,064	1,050
	20	1	Parsnips,	. bu.	35	35
Ashes (sale), bu. (use), bu.	39 804	8 167	Pease,		310	330
Fence rails (use),	130	9	Peppers,	. bu.	5	6
Firewood (sale), cords	1,458	4,112	Potatoes,	. bu.	9,590	6,281
(use), cords	61612	1,787	Pumpkins,	. lbs.	28,180	305
Hoop poles (sale),	1,000	5	Pumpkins, Rhubarb,	. lbs.	21,180	305
umber (sale), M ft.	300	2,657	Spinach,	. bu. ]	255	42
(use), M ft.	505	40	Squashes,	. lbs.	22,906	321 533
Posts, fence (sale),	525 240	52 24	Tomatoes,	. bu.	805 914	518
(use),	3,113	1,234	Not classified,	· vu.	5/14	420 40
	,,,,,					-40
Other Products.		\$17	Property	<sub>7</sub> .		
Iops, lbs.	4	1				
eeds, garden, field, and		l i	Land.	acres	8,4101	\$239,878
nower	7	6	Cultivated:		,	,
traw braid, yds.	1,200	10	Hay (used for),	. aeres	1,499	67,873
			Principal crops (used t	or), acres	334	14,755
	!	\$2,753	Market gardens,	. acres	10	908
Cereals.	3,375		Orchards,	. acres	44	2,098
Cereals.		2,043 353	Other cultivated, .	. aeres	215	5,673
orn, Indian bu.						
Corn, Indian bu.	146					
orn, Indian bu. pop bu. eats, bu.	146 552	272	Uncultivated:		* 0	
orn, Indian bu. pop bu. eats, bu.	146		Permanent pasture, .	. acres	1,69012	29,405
orn, Indian bu.	146 552	272 85	Permanent pasture, . Other unimproved, .	. acres	61114	16,120
Corn, Indian bu. pop bu. Dats, bu.	146 552	272	Permanent pasture, .			
Corn, Indian bu. pop bu. Oats, bu. Ryc, bu.  Fruits, Berries, and Nuts. Apples bu.	146 552 114 	\$6,252 1,646	Permanent pasture, Other unimproved, Unimprovable,	. acres	611 <sup>1</sup> 4 127	16,120 1,776
Corn, Indian bu. pop bu. Dats, bu. Ryc, bu.  Fruits, Berries, and Nuts.	146 552 114	272 85 \$6,252	Permanent pasture, . Other unimproved, . Unimprovable,	. acres	61114	16,120

COUNTY OF WORCESTER. TOWN OF BLACKSTONE - Concluded.

PRODUCTS AND PROPERTY.	Quantity	Value	PRODUCTS AND PROPERTY.	Quantity	Value
Buildings.	1	\$164,812	Domestic Animals, etc Con.		
Dwelling-houses,	125	103,095	Pigs,	85	\$324
Barns,	129	43,370	Other animals.	-	103
Carriage-houses,	39	4,240			100
Oider mills,	3	2,400	Fruit Trees and Vines.		\$14,878
Granaries,	27	1,125			
Frist and saw mills,	6	2,300	Apple,	7,480	11,590
Ten-houses,	11	520	Butteruut,	149	78
ee-houses,	4	745	Cherry,	268	292
Outbuildings,	29	648	Chestnut,	16 52	11
Sheds,	41	2,405	Crab-apple,	223	79
Shops,	22	1,330	Pear,		
Storehouses	3	34		894	1,065
Other buildings,	_	2,600	Plum,	192 281	213 257
, ,		· '	Quince,		
Machines, Implements, etc.		\$12,485		71	173
		7,053	Walnut,	14 1,043	1,02
Carts, wagons, harnesses, etc.,	81	322	Grape vines,	1,043	1,02
Cultivators,	9	51			1
Feed cutters,	83	561			
larrows,	46	249	Aggregates.		
Iay cutters,	40	160			
Horse hoes,	5	26	Products.		\$115,381
Iorse rakes,	26	410	Animal products,		7,651
implements,	1 -0	934	Dairy products,	: :	31,698
Manure spreaders,	1 4	295	Food products		3,988
Manure spreaders,	33	1.197	Food products,		10;
Plows,	173	838	Liquors and beverages,		1.310
Seed sowers,	113	140	Nursery products,	: :	20
Other machines,	10	249	Poultry products,		6.08
other machines,		210	Wood products,		10.04
Domestic Animals, etc.	1	\$33,252	Other products,		10,04
· ·			Coronia		2,75
Sees (swarms of),	29	111	Cereals, Fruits, berries, and nuts, Hay, straw, and fodder,		6,25
Bulls,	6	145	How etray and fodder		26,09
Jalves,	138	640	Mosta and come	: :	4.91
Colts,	3	310	Meats and game,	• •	14,44
Dogs,	49	258	regetables,	• •	11,111
Ducks,	38	28	Property.		\$465,30
Ieifers,	42	818			1 "
Hens and chickens,	6,407	3,131	Land,		239,87
Iogs,	109	1,664	Buildings,		
Horses,	134	11,185	Machines, implements, etc.,		
Milch eows,	315	12,330	Domestic animals, etc.,		33,25
Oxen,	30	2,225	Fruit trees and vines,		14,87

# COUNTY OF WORCESTER. TOWN OF BOLTON.

Products.  Animal Products.	1	\$15,096	Liquors and Beverages.  Cider (sale), gals. (use), gals.	3,009 4,958	\$1,015 399 446
Beeswax (sale), lbs. (use), lbs. Calf skins,	4 3 27	$\begin{bmatrix} 2\\1\\25 \end{bmatrix}$	Wine (sale), gals. (use), gals.	20 135	30 140
Hides,	21 219	70 53	Poultry Products.		\$7,259
Manure, cords Pelts,		14,913 32	Eggs, doz. Feathers, lbs. Manure, hen and bird . bu.	25,123 92 1.104	5,675 17 455
Dairy Products.	1	\$60,276	Poultry, dressed : chickens, lbs. Poultry, dressed : turkeys, . lbs.	5,538 110	1,061 15
Butter (sale), lbs. (use), lbs. Cheese (use), lbs. Cream, gals.	18,005 8,839 112 5,268	6,031 2,534 9 3,573	Poultry, dressed:other than chickens, geese, and turkeys, lbs.	240	36
Milk, gals.		48,129	Wood Products.		\$9,200
Food Products.  Canned fruit (use), ibs. Catsup (use), qts. Horse radish, grated (use), bot's Ice, tons Pickles (sale), bbls. Vinegar (sale), gals. (use), gals.	3,3322 84 30 1,099 22 9½ 2,380 674	\$2,258 357 23 3 1,252 73 45 390 115	Ashes (sale), bu. (use), bu. Fence rails (sale), cords (use', cords (use), cords (use), cords Lumber (sale), M ft. Posts, fence (sale), . Railroad sleepers, .	40 1,805 2,025 950 648 1,105 185 25½ 1,250 512 1,077	9 436 152 85 1,931 3,400 2,256 274 120 48 489
Hothouse and Hothed Products.		\$130	Wooden Goods.		\$7
Cabbage plants, Tomato plants,	2,000 5,046	10 120	Axe handles (sale), (use),	20 10	3

COUNTY OF WORCESTER. TOWN OF BOLTON - Continued.

PRODUCTS AND PROPER	RTY.	Quantity	Value	PRODUCTS AND PROPERTY.	Quantity	Value
Cercals.			\$6,825	Property.		
	. bu.	453	336	Land, acres	11,912%	8281,226
	. bu. . bu.	0.251	5,458	Cultivated:	0.1911	051
	. bu.	9,351 21	5,458 31	Hay (used for), acres Principal crops (used for), acres	2.184 5	77,651 35,275
Oats,	. bu.	894	369	Market gardens, acres	1	50
Rye,	. bu. . bu.	767 10	612 15	Orchards, acres Other cultivated, acres	55 % 174%	2,550 4,487
Fruits, Berries, and I	Vuts.		\$7,389	Uncultivated :		
	bu.	10,509	3,819	Permanent pasture, acres	4,26212	73,934
Barberries,	. bu.	52	52	Other unimproved, acres	5241g 7814	9,071
	qts.	2,742	271 342	Unimprovable, acres Mines, quarries, pits, etc., acres	13.4	807 15
Butternuts,		$4,261$ $91^{1}$	77			
Cherries, , , , ,	bu.	49	138	Woodland:	257%	10,035
Chestnuts,	bu.	19 300	69 7	Over 50 years' growth, acres Of 50 years or less, acres	5,616	67,351
Crab-apples,	bu.	19	14			
	. bu. . bbls.	309	1,269	Buildings.		\$206,870
Currants,	qts.	945	67	Dwelling-houses,	161	135,900
	. gts. . bu.)	203	166	Barns,	172 67	76,300 6,905
	Ibs. §	6,227	91	Cider mills,	-1	3,600
	. qts.	747	64	Granaries,	32	1,675
Melons,	. bu.	440 321	87 819	Hen-houses,	20 12	1,920 685
Plums	. bu.	5	13	Outbuildings,	29	1,965
Quinces,	. bu.	4	14	Sheds,	56	3,000
reasportites,	. qts. . bu.	1,078 53	164 76	Shops,	18	1,320
	qts.	1,994	297	Other buildings,	3	725 2,875
	qts.	313	is			
Пау, Straw, and Fod		1	540.000	Machines, Implements, etc.		\$26,047
	tons	101	\$43,936	Carts, wagons, harnesses, etc.,	120	15,853
	tons .	124 1,553	1,846 27,039	Feed cutters,	136 47	569 438
meadow	. tons	48212	4,479	Harrows,	171	1,014
	tons tons	7112	985	Hay cutters,	42	306
Straw,	tons tons	26 <sup>1</sup> <sub>4</sub> 75	354 935	Hay tedders,	13 20	305 126
Fodder, barley	. tons	7912	833	Horse powers,	4	250
	. tons	332	2,578	Horse rakes,	66	925
	tons tons	238 168	1,550 1,830	Implements,	3	2,028 300
rye	. tons	6134	652	Manure spreaders,	71	2,135
Beets (for stock),	. bu.	289	102	Plows,	292	1,381
* '	. b <b>u.</b>	3,769	753	Seed sowers,	20	242 65
Meats and Game.		45.050	\$10,698	Other machines,	-	110
	lbs.	45,250 400	2,682 40	Domestic Animals, etc.		\$64,535
Pork,	. Ibs.	55,424	4,351	Bees (swarms of),	32	139
	lbs.	35,950	3,623	Bulls,	38	1,490
Game, wild	lbs.	7	2	Calves,	133 9	1,439 1,235
Vegetables.			\$11,434	Dogs,	58	659
Asparagus,	b'nch's	1,000	120	lleifers,	134	2,637
Beans,	bu.	280	571	Hens and chickens,	6,252 279	3,200 2,906
Reet greens	. bu.	73 10	85 5	Horses,	225	18,415
Beets, table	bu.	61	39	Milch cows,	794	30,795
Beets, table	heads	13,325	504	Oxen,	11 85	768 31
Carrots,	bu.	2,389 12	552 2	Pigs,	190	672
Corn, green	bu.	403	257	Sheep: other than merino or		
Cucumbers,	b <b>u.</b> {	145 61,700	140 77	Saxony,	26	120 79
Dandelions,	bn.	8	'7	·		
Lettuce,	heads	262	11	Fruit Trees and Vines.	1	\$38,676
Onions,	bu.	247	226 2	Apple,	1,762 232	31,732 346
Parsnips,	bu.	65	37	Cherry,	208	579
Pease,	bu.	27	54	Chestnut,	218	652
green Peppers,	bu.	238	$\frac{400}{2}$	Crab-apple,	84	150 27
Potatoes,	bu.	10,783	5,519	Mulberry,	2	14
Pumpkins,	lbs.	27,450	153	Peach,	3,440	2,336
Radishes,	b'nch's lbs.	100 1,160	3 17	Pear,	1,383 628	1,519 449
			1/	Plum,		
Rhubarb,	lbs.		171	Quince,	93	133
Rhubarb,	lbs. bu.	13,150 97	171 65	Quince, Shellbark,	93 35	78
Rhubarb,	lbs.	13,150				

#### COUNTY OF WORCESTER. TOWN OF BOLTON — Concluded.

PRODUCTS AND PROPERTY.	Quantity	Value	PRODUCTS AND PROPERTY. Quantit	y Value
Aggregates.		\$175,523	Aggregates - Con.	
Animal products, Dairy products, Food products, Hothouse and hotbed products, Liquors and beverages, Poultry products, Wood products, Wooden goods, Cereals, Fruits, berries, and nuts,		15,096 60,276 2,258 130 1,015 7,259 9,200	Hay, straw, and fodder, .  Meats and game, Vegetables,  Property.  Land, Buildings, .	11,434 \$647,404 281,226 236,870 26,047

#### COUNTY OF WORCESTER. TOWN OF BOYLSTON.

2,757 1,526 1,329 27,583 \$1,134 112 2 3 3 413	(use), cords Lumber (sale), Wft. (use), Mft. (use), Mft. Poles, bean (use), (use), Railroad sleepers,  Wooden Goods. Axe handles (sale), (use),  Other Products.  Evergreen goods, Roots and herbs, medicinal and aromatic Seeds, garden, field, and flower lbs. grass Soft soap (use), buls.	41 314 30 80 3,639 820 95 1412 25 458 407 3,665 	9 65 65 6 6 6 6 6 6 6 6 6 6 6 6 6 6 6 6
\$200 \$200 \$200 \$200 \$200 \$200 \$200 \$33,475 \$1,526 1,520 \$7,583 \$1,134 112 11 12 413 3 2 413 2 8 8	Fence rails (sale) (use), Firewood (sale), (use), Cords (use), Cumber (sale), Mft. Poles, bean (use), Posts, fence (sale), Railroad sleepers,  Wooden Goods. Axe handles (sale), (use), Other Products.  Evergreen goods, Roots and herbs, medicinal and aromatic Seeds, garden, field, and flower Soft soap (use), bu  Cereuls.	30 30 3639 80 3,639 820 95 1442 250 458 407 3,665 	\$44 \$134 \$134 \$134 \$134 \$134 \$134 \$134 \$
\$200 \$200 9,784 132 \$200 290 \$33,475 2,757 1,826 1,320 27,583 \$1,134 112 11 12 413 2 413 2 2 3 3 3	Firewood (sale) cords (use) cords (use) cords Lumber (sale),	\$0 3,639 \$20 95 1442 250 458 407 3,665 	\$44 \$134 \$120 \$135 \$134 \$134 \$134 \$134 \$134 \$134 \$134 \$134
\$200 \$200 9,784 132 \$200 290 \$33,475 2,757 1,826 1,320 27,583 \$1,134 112 11 12 413 2 413 2 2 3 3 3	Wooden Goods.  Axe handles (sale), (use), Cortas  Wooden Goods.  Axe handles (sale), (use), Cortas  Wooden Goods.  Axe handles (sale), (use),	820 95 14 <sup>1</sup> / <sub>2</sub> 250 458 407 3,665 	2,135 1,017 194 193 97 1,382 \$4 3 11 \$134 120 \$6,798 105 21 5,677
\$200 \$200 \$200 \$200 \$33,475 \$1,826 1,826 1,826 1,134 112 11 11 11 12 413 2 8 8 22 390	Cumber (sate), M ft.  Poles, bean (use), M ft.  Poles, fence (sale), Railroad sleepers,  Wooden Goods.  Axe handles (sale), Other Products.  Evergreen goods, Roots and herbs, medicinal and aromatic. Seeds, garden, field, and flower lbs. grass bu. Soft soap (use), bbls.  Cereuls.	95 14½ 250 458 407 3,665 	1,017 194 33 33 97 1,382 84 3 11 \$134 120 3 \$6,799 105 21 5,677
\$200 200 200 \$33,475 2,787 1,826 1,326 27,583 \$1,134 112 2 413 2 413 2 8 8 22 390	(use),	1412 250 458 407 3,665 	194 3 33 97 1,382 \$4 21 \$134 120 3 \$6,798 105 21 5,677
\$200 290 \$33,475 2,737 1,826 1,329 27,583 \$1,134 112 2 3 3 2 413 2 2 413 2 2 3 99	Poles, bean (use), Posts, fence (sale), (use), Railroad sleepers,  Wooden Goods.  Axe handles (sale), (use), Other Products.  Evergreen goods, Roots and herbs, medicinal and aromatic Seeds, garden, field, and flower libs. grass bu. Soft soap (use), bbls.  Cereuls.	250 458 407 3,665 	\$6,790 \$6,790 \$5,677
\$33,475 2,707 1,826 1,929 27,583 \$1,134 112 11 2 3 3 2 413 2 8 22 2390	Wooden Goods.  Axe handles (sale), (use),  Other Products.  Evergreen goods, Roots and herbs, medicinal and aromatic Seeds, garden, field, and flower lbs. grass bu. Soft soap (use), bbls.  Cereuls.	107 3,665 	97 1,382 \$4 \$134 120 \$6,799 103 21 5,677
\$33,475 2,707 1,826 1,929 27,583 \$1,134 112 11 2 3 3 2 413 2 8 22 2390	Wooden Goods.  Axe handles (sale), (use),  Other Products.  Evergreen goods, Roots and herbs, medicinal and aromatic Seeds, garden, field, and flower lbs. grass bu. Soft soap (use), bbls.  Cereuls.	3,665 	\$1,385 \$4 \$134 \$134 \$120 \$6,799 \$6,799 \$5,67
\$33,475 2,707 1,826 1,929 27,583 \$1,134 112 2 3 3 2 413 2 2 413 2 2 2 399	Wooden Goods.  Axe handles (sale), (use),  Other Products.  Evergreen goods, Roots and herbs, medicinal and aromatic Seeds, garden, field, and flower lbs. grass bu. Soft soap (use), bbls.  Cereuls.	12 2 2 	\$134 \$134 120 \$6,799 103 5,67
2,737 1,826 1,326 27,583 \$1,134 112 11 2 3 2 413 2 413 2 8 22 390	Axe handles (sale), (use),  Other Products.  Evergreen goods, Roots and herbs, medicinal and aromatic. Seeds, garden, field, and flower. lbs. grass bu. Soft soap (use), bbls.  Cereuls.	2 	\$13- \$13- 120 \$6,799 100 2 5,67-
2,737 1,826 1,326 27,583 \$1,134 112 11 2 3 2 413 2 413 2 8 22 390	(use),  Other Products.  Evergreen goods, Roots and herbs, medicinal and aromatic. Seeds, garden, field, and flower. grass bu. Soft soap (use), bbls.  Cereuls.	2 	\$134 120 3 3 6 \$6,799 105 21 5,67
2,737 1,826 1,326 27,583 \$1,134 112 11 2 3 2 413 2 413 2 8 22 390	(use),  Other Products.  Evergreen goods, Roots and herbs, medicinal and aromatic. Seeds, garden, field, and flower. grass bu. Soft soap (use), bbls.  Cereuls.	2 	\$134 120 3 3 4 \$6,799 105 21 5,67
\$1,326 1,329 27,583 \$1,134 112 11 2 3 2 413 2 413 2 2 390	Evergreen goods, Roots and herbs, medicinal and aromatic Seeds, garden, field, and flower bu. Soft soap (use), bu.  Cereuls.	10 3 123 	\$6,799 105 21 5,674
\$1,134 112 11 2 3 413 2 413 2 2 390	Evergreen goods, Roots and herbs, medicinal and aromatic Seeds, garden, field, and flower bu. Soft soap (use), bu.  Cereuls.	10 3 123 	\$6,799 105 21 5,674
\$1,134 112 11 2 3 2 413 2 413 2 8 8 22 390	Roots and herbs, medicinal and aromatic .  Seeds, garden, field, and flower . lbs. grass . bu.  Soft soap (use), . bbls.  Cereuls.	3 1°3 	\$6,799 105 21 5,674
112 11 2 3 2 413 2 8 22 390	Roots and herbs, medicinal and aromatic .  Seeds, garden, field, and flower . lbs. grass . bu.  Soft soap (use), . bbls.  Cereuls.	3 1°3 	\$6,799 103 21 5,67
112 11 2 3 2 413 2 8 22 390	Seeds, garden, field, and flower lbs. grass bu. Soft soap (use), bbls.	3 1°3 	\$6,799 103 21 5,67
112 11 2 3 2 413 2 8 22 390	flower . lbs. grass . bu. Soft soap (use), . bbls.  Cereuls.	3 1°3 	\$6,799 105 21 5,674
3 2 413 2 8 22 390	Cereuls.	3 1°3 	\$6,799 105 21 5,67
3 2 413 2 8 22 390	Cereuls.		\$6,799 103 21 5,67-
2 413 2 8 22 390	Cereals.	134 21 9,057	103 2 5,67
413 2 8 22 390	Dawlers by	134 21 9,057	103 2 5,67
2 8 22 390	Barley, bu. Buckwheat, bu. Corp, Indian bu. pop bu.	9,057	5,67
390	Corn, Indian bu.	9,057	5,67
390	pop bu.		
			6:
	Oats, bu.	1,520	69
	live, bu.	278 13	230 13
\$12	Wheat, bu.	10	10
12	Fruits, Berries, and Nuts.	• •	\$6,250
	Apples, bu.		4,198
			1- 5:
	Blueherries		118
1	Butternuts, ou.	63	36
	Cherries, bu.		18
\$1,839	Crahapples bu		88 38
1,403	Cranberries bbls.	94	56:
207	Currants, qts.	946	8-
25	Gooseberries, qts.		16 187
	Grapes, bu. {		48
4	Huckleherries	634	6:
\$4.841		16	6
	Melous,		66
	Pears, bu.	384	32
431	Plums, bu.		
893	Quiuces, bn.		2.2
26	Raspberries, qts.		5
	Strawberries,	2,186	229
35	Thimbleberries, qts.	53	
	\$103 102 1 \$1,839 1,403 327 255 80 4 \$4,841 3,449 7 431 893 26	12   Fruits, Berries, and Nuts.   Apples.   bu.   Barberries,   bu.   Blackberries,   qts.   Blueberries,   ots.   Blueberries,   bu.   Cherries,   bu.   Cherries,   bu.   Cherties,   bu.   Crab-apples,   bu.   Crab-apples,   bu.   Crab-apples,   bu.   Cranberries,   ots.   Currants,   qts.   Gooseberries,   qts.   Grapes,   bu.   ths.   Huckleberries,   qts.   Mangoes,   bu.   Melons,   Pears,   bu.   Plums,   bu.   Plums,   bu.   Plums,   bu.   Plums,   bu.   Raspberries,   qts.   Shellbarks,   bm.   Strawberries,   qts.   Strawberries,   qts.   Strawberries,   qts.   Strawberries,   qts.   Strawberries,   qts.   Strawberries,   qts.   Strawberries,   qts.   Strawberries,   qts.   Strawberries,   qts.   Strawberries,   qts.   Strawberries,   qts.   Strawberries,   qts.   Strawberries,   qts.   Strawberries,   qts.   Strawberries,   qts.   Strawberries,   qts.   qts.   Strawberries,   qts.   qts.   Strawberries,   qts.   qt	12   Fraits, Berries, and Nuts.   Apples.   bu.   10,551     Salo3   Barberries,   bu.   bu.   4     Blackberries,   qts.   732     Blueberries,   qts.   1,292     Blueberries,   bu.   9     Cherries,   bu.   9     Chestnuts,   bu.   20     Cranberries,   bu.   40     Cranberries,   bu.   40     Cranberries,   bu.   40     Cranberries,   dts.   100     Goseberries,   qts.   100     Grapes,   bu.   249     Huckleberries,   qts.   100     Grapes,   bu.   249     Huckleberries,   qts.   634     Mangoes,   bu.   16     Melous,   620     Pears,   bu.   384     Plums,   bu.   25     Quiuces,   bu.   7     Haspberries,   qts.   110

COUNTY OF WORCESTER. TOWN OF BOYLSTON - Concluded.

	Quantity	Value	PRODUCTS AND PROPERTY.	Quantity	Value
Hay, Straw, and Fodder.		\$35,339	Buildings - Con.		
Hay, elover tons	10514		Shops,	19	\$1,080
English tons	1,23212	21,136	Other buildings,	-	2,025
meadow tons millet tons	345 1213	3,452 167	Machines, Implements, etc.		\$22,266
not classified, tons	2231,	2,475			15,543
Straw, tons	4112	520	Carts, wagons, harnesses, etc., Cultivators,	82	311
Fodder, barley tons corn tons	670	3,174	Feed cutters,	50	325
dry tons	10	160	Harrows,	110 32	692 121
oat tons	133 26	1,471	Hay tedders,	8	168
rye tons Stover, tons	20	204 184	Horse hoes,	7	60
Beets (for stock), bu.	67	24	Horse rakes,	43	620 1,214
Turnips (for stock), bu.	2,626	732	Manure spreaders,	5	317
			Mowing machines,	53	1,600
Meats and Game.		\$5,226	Plows,	208 14	873 122
Beef, lbs.	15,560	704	Other machines,	14	300
Beef, lbs. Mutton lbs.	200	16			
Pork, lbs.	54,687	3,292	Pomestic Animals, etc.		\$52,466
Veal, lbs.	14,430	1,183	Bees (swarms of),	11	96
Game, wild lbs.	130	31	Buils,	15	321
	1		Calves,	101	1,069
Vegetables.		\$7,222	Colts,	5 66	575 428
Asparagus, b'nch's	4,150	414	Guinea fowls,	25	13
Beans, bu.	188	888	Heifers,	127	3,436
string and shell bu. Beet greens, bu.	98	101	Hens and chickens,	4,847 257	2.629 2.967
Beet greens, bu. Beets, table bu.	150	107	Horses,	187	17,055
Cabbage, beads	4,540	303	Mileh cows,	611	-22,061
Carrots, bu.	365 14	$\frac{163}{2}$	Oxen	15 49	976 7
Caulidower, heads Corn, green bu.	358	$\frac{2}{302}$	Pigs,	153	653
Cucumbers, bu.	106	110	Other animals,	-	50
Lettuce, heads	800 215	6			
Lettuce, beads Onions, bu.	161	16 159	Fruit Trees and Vines.		\$17,259
Parsnips, bu.	16	12	Apple	9,195	13,718
Pease, bu.	30 99	34	Butternut,	110 116	102 142
green bu. Potatoes, bu.	7,764	112 4,160	Chestnut.	180	492
Pumpkins lbs.	40,700	246	Crab-apple	60	95
Rhubarb, lbs.	1,650	47	Hickory,	50 5	40 10
Rhubarb, lbs. Equashes, lbs. Fomatoes bu.	14,400 389	195 314	Mulberry,	1,857	700
Furnips, table bu.	144	78	Pear,	700	1,026
•			Plum,	87 124	77 120
Property.			Quince,	143	172
2 2 3 -			Walnut,		
	9,76532	5007 000 l		31	35
Land. acres		\$221,269	Grape vines,	51 552	35 580
Cultivated:			Grape vines,		
Cultivated: Hay (used for), acres	1,993	78,067			
Cultivated: Hay (used for), acres Principal crops (used for), acres	1,993 403	78,067 15,453	Aggregates.		
Cultivated: Hay (used for), acres Principal crops (used for), acres Market gardens, acres Orchards, acres	1,993 403 7 S1	78,067 15,453 480 4,682	Aggregates.		530
Cultivated: Hay (used for), acres Principal crops (used for), acres Market gardens, acres	1,993 403 7	78,067 15,453 480	Aggregates.		530 \$127,437
Cultivated: Hay (used for), acres Principal crops (used for), acres Market gardens, acres Orchards, acres	1,993 403 7 S1	78,067 15,453 480 4,682	Aggregates.  Products.  Animal products,		\$127,437 9,959
Cultivated: Hay (used for), acres Principal crops (used for), acres Market gardens, acres Orchards, acres Other cultivated, acres Uncultivated:	1,993 403 7 81 284	78,067 15,453 480 4,082 7,559	Aggregates.  Products.  Animal products, Clothing, needle-work, etc., Dairy products.		\$127,437 9,959 200 33,475
Cultivated: Hay (used for), acres Principal crops (used for), acres Market gardens, acres Orchards, acres Other cultivated, acres  Uncultivated: Permanent pasture, acres	1,993 403 7 81 284 3,51212	78,067 15,458 480 4,082 7,559	Aggregates.  Products.  Animal products, Clothing, needle-work, etc., Dairy products.		\$127,437 9,959 200 33,475 1,134
Cultivated: Hay (used for), acres Principal crops (used for), acres Market gardens, acres Orchards, acres Other cultivated,	1,993 403 7 81 284 3,51212	78,067 15,453 480 4,082 7,559 56,442 1,640	Aggregates.  Products.  Animal products, Clothing, needle-work, etc., Dairy products, Food products, Greenhouse products.	552	\$127,437 9,959 200 33,475 1,134
Cultivated: Hay (used for), acres Principal crops (used for), acres Market gardens, acres Orchards, acres Other cultivated, acres  Uncultivated: Permanent pasture, acres	1,993 403 7 81 284 3,51212	78,067 15,458 480 4,082 7,559	Aggregates.  Products.  Animal products, Clothing, needle-work, etc., Dairy products, Food products, Greenhouse products, Ilothouse and hothed products, Liquors and beverages,	552	\$127,437 9,959 200 33,475 1,134 12 103 1,839
Cultivated: Hay (used for), acres Principal crops (used for), acres Market gardens, acres Orchards, acres Other cultivated, . acres Uncultivated: Permanent pasture, . acres Other uninproved . acres Unimprovable, . acres	1,993 403 7 81 284 3,51212	78,067 15,453 480 4,082 7,559 56,442 1,640	Aggregates.  Products.  Animal products, Clothing, needle-work, etc., Dairy products, Food products, Greenhouse products, Ilothouse and hotbed products, Liquors and beverages, Poultry products,	552	\$127,437 9,959 200 83,475 1,134 12 103 1,839 4,841
Cultivated: Hay (used for), acres Principal crops (used for), acres Market gardens,	1,993 403 7 81 284 3,51212	78,067 15,453 480 4,082 7,559 56,442 1,640 1,175	Aggregates.  Products.  Animal products, Clothing, needle-work, etc., Dairy products, Food products, Greenhouse products, Ilothouse and hothed products, Liquors and beverages, Poultry products, Wood products,	552	\$127,437 9,959 200 33,475 1,134 12 103 1,839
Cultivated: Hay (used for), acres Principal crops (used for), acres Market gardens, acres Orchards, acres Other cultivated, . acres Uncultivated: Permanent pasture, . acres Other uninproved . acres Unimprovable, . acres	1,993 403 7 81 284 3,51212 192 120	78,067 15,453 480 4,082 7,559 56,442 1,640	Aggregates.  Products.  Animal products, Clothing, needle-work, etc., Dairy products, Food products, Greenhouse products, Ilothouse and hothed products, Liquors and beverages, Poultry products, Wooden goods, Other products, Wooden goods,	552	\$127,437 9,959 200 33,475 1,134 103 1,839 4,841 14,909 4,841 134
Cultivated:  Hay (used for), acres  Principal crops (used for), acres  Market gardens,	1,993 403 7 81 284 3,512)2 192 120	78,067 15,453 480 4,082 7,559 56,442 1,640 1,175	Aggregates.  Products.  Animal products, Clothing, needle-work, etc., Dairy products, Food products, Greenhouse products, Ilothouse and hothed products, Liquors and beverages, Poultry products, Wooden goods, Other products, Cereals.	552	\$127,437 9,959 200 33,475 1,134 12 103 1,809 4,841 14,909 4 134 6,729
Cultivated:  Hay (used for), acres Principal crops (used for), acres Market gardens, acres Orchards, acres Other cultivated, acres Uncultivated: Permanent pasture, acres Unimproved acres Unimprovable, acres Woodland: Over 30 years' growth, . acres Of 30 years or less, acres	1,993 403 7 81 284 3,512)2 120 265 2,908	78,067 15,453 480 4,082 7,559 56,442 1,640 1,175	Aggregates.  Products.  Animal products, Clothing, needle-work, etc., Dairy products, Food products, Greenhouse products, Ilothouse and hothed products, Liquors and beverages, Poultry products, Wood products, Wood products, Cereals. Fruits, berries, and nuts.	552	\$127,437 9,959 200 33,475 1,134 12 103 1,839 4,841 14,900 4,841 134 6,799 6,250 35,339
Cultivated:  Hay (used for), acres  Principal crops (used for), acres  Market gardens,	1,993 403 7 81 284 3,51214 192 120 265 2,908	78,067 15,453 480 4,082 7,559 56,442 1,640 1,175 9,810 52,561 \$199,010	Aggregates.  Products.  Animal products, Clothing, needle-work, etc., Dairy products, Food products, Greenhouse products, Hothouse and hotbed products, Liquors and beverages, Poultry products, Woode products, Wooden goods, Other products, Fruits, herries, and nuts. Hay, straw, and fodder, Meats and game,	552	\$127,437 9,959 200 33,475 1,134 103 1,830 4,841 14,900 134 6,739 6,250 35,339 5,236
Cultivated: Hay (used for), acres Principal crops (used for), acres Market gardens,	1,993 403 7 81 284 3,512½ 192 120 265 2,908	78,067 15,433 4,080 4,082 7,559 56,442 1,640 1,175 9,810 52,561 \$199,010	Aggregates.  Products.  Animal products, Clothing, needle-work, etc., Dairy products, Food products, Greenhouse products, Ilothouse and hothed products, Liquors and beverages, Poultry products, Wooden goods, Other products, Cereals, Fruits, berries, and nuts. Hay, straw, and fodder,	552	\$127,437 9,959 200 33,475 1,134 12 103 1,839 4,841 14,900 4 6,199 6,250 35,339
Cultivated:  Hay (used for), acres  Principal crops (used for), acres  Market gardens,	1,993 403 7 81 284 3,51214 192 120 265 2,908	78,067 15,433 480 4,082 7,559 56,442 1,640 1,175 9,810 52,561 \$199,010 101,975 \$2,300	Aggregates.  Products.  Animal products, Clothing, needle-work, etc., Dairy products, Greenhouse products, Hothouse and hothed products, Liquors and beverages, Poultry products, Wood products, Wooden goods, Other products, Fruits, berries, and nuts. Hay, straw, and fodder, Meats and game, Vegetables,	552	\$127,437 9,959 200 33,475 1,134 1,832 4,841 14,909 4 114,909 6,250 35,339 5,226 7,222
Cultivated:  Hay (used for), acres  Principal crops (used for), acres  Market gardens,	1,993 403 7 81 284 3,51214 192 120 265 2,908	78,067 15,433 480 4,082 7,559 56,442 1,640 1,175 9,810 52,561 \$199,010 101,975 82,300 3,915 1,035	Aggregates.  Products.  Animal products, Clothing, needle-work, etc., Dairy products, Food products, Greenhouse products, Ilothouse and hotbed products, Liquors and beverages, Poultry products, Wood products, Wooden goods, Other products, Fruits, berries, and nuts, Hay, straw, and fodder, Meats and game, Vegetables,  Property.	552	\$127,437 9,930 200 33,475 1,134 1,539 4,841 14,900 6,250 35,339 5,226 7,222 \$518,270
Cultivated:  Hay (used for),	1,993 403 7 81 284 3,51212 192 120 265 2,908	78,067 15,453 480 4,082 7,559 56,442 1,640 1,175 9,810 52,561 \$199,010 101,975 82,300 3,915 1,005 1,370	Aggregates.  Products.  Animal products, Clothing, needle-work, etc., Dairy products, Food products, Greenhouse products, Ilothouse and hotbed products, Liquors and beverages, Poultry products, Wood products, Wood products, Wooden goods, Other products, Cereals, Fruits, berries, and nuts. Hay, straw, and fodder, Meats and game, Vegetables,  Property. Land,	552	\$127,437 9,959 200 33,475 1,134 1,134 4,541 14,900 4,541 6,759 6,250 35,330 5,236 7,222 \$518,270 227,269
Cultivated:  Hay (used for), acres  Principal crops (used for), acres  Market gardens,	1,993 403 7 81 284 3,51214 192 120 265 2,908	78,067 15,433 480 4,082 7,559 56,442 1,640 1,175 9,810 52,561 \$199,010 101,975 82,300 3,915 1,035 1,035 1,035 1,035 1,035	Aggregates.  Products.  Animal products, Clothing, needle-work, etc., Dairy products, Food products, Greenhouse products, Ilothouse and hotbed products, Liquors and beverages, Poultry products, Wooden goods, Other products, Wooden goods, Other products, Fruits, berries, and nuts, Hay, straw, and fodder, Meats and game, Vegetables,  Property. Land, Buildings,	552	\$127,437 9,959 200 33,475 1,134 1,832 4,841 14,909 6,250 35,339 5,226 \$518,270 227,269 199,010
Cultivated:  Hay (used for),	1,993 403 7 81 284 3,512 <sup>1</sup> / <sub>2</sub> 192 120 265 2,908 	78,067 15,433 4,082 7,559 56,442 1,640 1,175 9,810 52,561 \$199,010 101,975 82,300 3,915 1,635 1,635 1,635 1,635 1,635 1,635 1,635	Aggregates.  Products.  Animal products, Clothing, needle-work, etc., Dairy products, Food products, Greenhouse products, Ilothouse and hotbed products, Liquors and beverages, Poultry products, Wood products, Wood products, Wooden goods, Other products, Cereals, Fruits, berries, and nuts. Hay, straw, and fodder, Meats and game, Vegetables,  Property. Land,	552	\$127,437 9,959 200 33,475 1,134 12 103 1,839 4,841 134 6,759 6,250 35,339 5,226 7,222 \$518,270 227,269

COUNTY OF WORCESTER. TOWN OF BROOKFIELD.

PRODUCTS AND PROPERTY.	Quantity	Value	PRODUCTS AND PROPERTY.	Quantity	Value
Products.			Other Products.		\$44
Animal Products.		\$12,595	Hops, lbs.	41	4
Beeswax (use), lbs.	3	1	Soft soap (use), bbls.	s	40
Calf skins,	25 16	34	Cereals.		\$8,188
(1100) Ilya	343	49	Barley, bu.	707	539
Hides,	$\frac{10}{255}$	36 56	Buckwheat, bu. Corn, Indiau bu. pop bu. Oats, bu. Rye, bu.	87 9,644	74
Manure, cords	3,975	12,193	pop bu.	98	5,896 158
Pelts,	24 40	29 9	Rye, bu.	2,235	1,027
Wool: other than merino	40	9	Rye, bu. Wheat, bu.	676 15	474 20
or Saxony, lbs.	844	186			-
Clothing, Needle-work, etc.		\$1,880	Fruits, Berries, and Nuts.		\$6,180
Boots (including "work			Apples, bu. Blackberries, gts.	8,581	2,226
on''), pairs	8,640	1,880	Blackberries,	1,719	81 158
Dairy Products.		\$54,690	Butternuts, bu. Cherries, bu.	53 6	43
Butter (sale), lbs.	87,595	10,719	Chestnuts, bu.	2	18 8
(use), lbs. Cheese (sale), lbs.	17,190 170	4,534 17	Citron, lbs.	100	2
(use), lbs.	1,090	112	Crab-apples, bu. Crauberries, bbls.	41 443° <sub>3</sub>	$\frac{25}{1,702}$
Cream, gals. Milk, gals.	2,739 209,806	2,285 37,023		423	43
	203,000		Gooseberries, qts. Grapes, bu. }	10 241	1 217
Food Products.		\$2,162	Huekleherries 158.)	100 345	2 29
Canned fruit (sale), lbs.	3,446	10 790	Melone	1,990	524
(use),	109	37	l'eaches, bu.	1 421	376
Dried fruit (use), lbs.	165 506	18 793	Pears, bu.   Plums, bu.	421	376
Maple molasses (use), gals.	16	16	Quinees, bu.	2 21	4
Pickles (sale), bbls. (use), bbls.	1½ 1½	14 11	Shellbarks, bu. Strawberries, gts.	3,568	36 676
Vinegar (sale), gals.	1,410	246		'	
(use), gals.	1,276	227	Hay, Straw, and Fodder.		\$41,617
Greenhouse Products.		\$10	Hay, clover tons English tons	26 1,515 ½	492
Plants, flowering and other .	_	10	meadow tons	590	27,963 5,657
			millet tons not classified, tons Straw, tons	12 41	220 501
Hothouse and Hothed Products.		\$426	Straw, tons	101	1,203
Cabbage plants,	27,400 4,000	307 85	Fodder, barley tons	10 279	125
Celery plants,	1,468	34		·123	1,786 1,068
			oat tons	129 12	1,915 148
Liquors and Beverages.		\$1,282	Beets (for stock), bu,	1,023	285
Cider (sale), gals. (use), gals.	2,510 10,874	217 917	Turnips (for stock), bu.	718	254
Cider, boiled (use) gals.	151	97	Meats and Game.		\$10.69T
Wine (sale), gals. (ase), gals.	36	8 43	Beef, lbs.	49,817	\$10,624 2,874
(400), gais.	00	10	Mutton	1,922	188
Poultry Products.		\$8,713	Pork, lbs. Tripe, lbs.	67,192 15	4,937
Eggs, doz.	27,078 101	6,388 101	Veal, lbs.	29,208	2,624
Manure, hen and bird . bu.	826	540	Tonatal 7-a		***
l'oultry, dressed : chickens, lbs.	8,871 216	1,538	Vegetables.	1 000	\$19,247
Poultry, dressed: geese, . lbs. Poultry, dressed: turkeys, lbs.	465	39 86	Asparagus, b'nch's Beans, bu.	1,820 214	195 396
Poultry, dressed : other than			string and shell , bu,	101	86
chickens, geese, and turkeys, lbs.	128	21	Beet greens, bu. Beets, table bu.	28 822	18 415
Wood Products.		@91 too	Cabbage greens, bu.	500	50
Ashes (use), bu.	1,371	\$21,499 324	Cabbage, heads	12,070 758	801 360
Fence rails (sale),	1,300	102	Celery, b'neb'	5,500	440
(use),	130 2,049	6,518	Corn, green bu. Cucumbers, bu.	$\frac{2,159}{318}$	1,248 190
(use), cords	1,224	3,936		9,000	317
Lumber (sale), M ft. (use), M ft.	208 56	5,431 608	Lettuce, heads	100 13,820	50 515
Posts, fence (sale),	2,100	335	Onions, bu.	1,052	868
(use),	935	94	Pease, green bu.	343 470	299 597
	10,357	4,144	Peppers, bu.	$\frac{12}{12,792}$	12 6,638
Wooden Goods.		\$30	Potatoes, bu. Pumpkins, lbs.	131,600	6,638
Axe-haudles (use),	16 116	4 26	Radishes, b'nch'	110 4,550	7 87
	1 110	-0	Rbubarb, lbs.	**,000	01

County of Worcester. Town of Brookfield - Concluded,

PRODUCTS AND PROPERTY.	Quantity	Value	PRODUCTS AND PROPERTY.	Quantity	Value
Vegetables - Con.			Ponastic Animals, etc. — Con.		
Spinach, bu.	100	\$5.0	Ducks, .	34	\$0
Squashes,	71,261	894	Guinea fowls,	9	7.0
l'omatoes, bu.	Stiti	611	Heiters,	149	3,27
Fornatoes, bu. Furnips, table bu. Not classified,	859	424	Heiters, Hens and chickens,	6,713	3,4
Not classified.	-	3,055	Hogs,	168	2,17
		,	Horses,	209	21,17
			Lambs,	61	2
Property.			Lambs, Milch cows, Oxen, Pags,	531	21,50
			Oxen,	56	4,00
Land. acres	14,287%	\$364,327	Pigs,	180	6
Cultivated:		ì	Sheep: other than merino or		1
lay (used for), acres	2,5381,		Savony,	167	66
'rineipal crops (used for), acres	10	600	Steers,	44	1,07
darket gardens, acres	2212		Turkeys,	38	9
rehards, acres	61	6,545	Other animals,	-	1 :
ther cultivated, acres	698	41,565		Į.	
Uncultivated:			Fruit Trees and Vines.		\$21,10
'ermanent pasture, acres	6,054	76,123	Apple,	7,732	15,6
Other unimproved, acres	302	4,581	Butternut,	169	1-
'nimprovable, acres	216	605	Cherry,	60	18
117 11 1			Chestnut,	70	19
Woodland:	972	40,500	Crab-apple,	83	19
Over 30 years' growth, acres		61,200	Hickory,	55	22
of 30 years or less, acres	8,360%	01,200	Mulberry,	1	i
			Peach,	602	60
Buildings.		\$296,045	Pear,	966	2,00
Owelling-houses,	195	205,500	Plum,	181	30
Barns,	186	69,465	Quince,	71.	12
'arriage-houses,	95	3,960	Shellbark,	74	2.
'ider mills,	8	1,840	Walnut,	10	1.00
franaries,	16	1,435	Grape vines,	400	1,00
len houses,	10	900			
ce-houses,	15	1,015			
Inthuildings,	38	2,310	Agamamatag		
Sheds,	34	2,405	Aggregates.		
hops,	45	6,115	7) 7 4		5100.10
Other buildings,	-	1,070	Products.		\$189,18
			Animal products,		12,59
Machines, Implements, etc.		\$36,612	Clothing, needle-work, etc.,		1,5
larts, wagons, harnesses, etc.,	_	28,517	Dairy products,		54,60
'ultivators,	0.0	481	Food products,		2,16
reed cutters,	21	108	Greenhouse products,		4:
larrows,	111	545	Linners and beverages		1.25
lay cutters,	67	220	Liquors and beverages, Poultry products,		8,7
lay tedders,	11	189	Waynel products		21,49
forse hoes,	11	102	Wooden goods.		21,71
forse rakes,	53	756	Other products		
mplements,	7.4	1,865	Cereals,		8,18
lowing machines,	74	2,098	Wooden goods, Other products, Cereals, Fruits, berries, and nuts,		6,18
lows,	246	1,057	Hay, straw, and lodder,		41,63
eed sowers,	8	565	Meats and game,		10,6
react machines,	_	000	Vegetables,		19,2
		\$63,203	Property.		\$781,38
Domestic Animals, etc.			, ,		861,33
	1	19.5	Land.		
Bees (swarms of),	21 21	105 1,089	Land,		
Bees (swarms of),	21	1,089	Buildings, Machines, implements, etc		296,04
Domestic Animals, etc. Bees (swarms of), Bulls, laives, Joits.	21 21		Land,		296,04 36,61 63,29

#### COUNTY OF WORCESTER. TOWN OF CHARLTON.

Products.  Animal Products.		\$17,019	Clothing, Needle-work, etc. Boots (including "work		\$308
Beeswax (sale), lbs. (nse), lbs. Calf skins,	3 7 168 254	1 2 184 32	on"), pairs Carpeting, rag (sale), yds. Mittens (sale), pairs Shoes (including "work	1,800 50 5	225 25 1
Candles (use), lbs. Hides, lbs. Honey, lbs. Manure, colds	68 221 4,000	168 52 16,825	on "), pairs  Duiry Products.	810	57 \$84,973
Pelts,	7 8	4 2	Butter (sale),	90,569 26,255 226	24,409 6,744 33
Saxony,	327	70	(use), lbs.	2,921	351

COUNTY OF WORCESTER. TOWN OF CHARLTON — Continued.

PRODUCTS AND PROPERTY.	Quantity	Value	PRODUCTS AND PROPERTY.	Quantity	Value
Dairy Products - Con.			Fruits, Berries, and Nuts.	1	\$8,01
Cream, gals. Milk, gals.	606	\$546	Apples, bu.	19,266	6,35
Milk, gals.	352,569	52,890	Blackberries, qts. Blueberries, qts.	1,809	22
Food Products.		\$3,406	Butternuts, bu.	36	22
Canned fruit (use), lbs.	6,959	1,048	Blueberries	21	5
Catsup (use),	103	23	Citron lbs.	90	1 3
lorse radish, grated (use), bot's	464 6	46	Crab-apples, bu.	4734	2
ce, tons daple molasses (sale), gals.	980	1,521	Currents	37 283	170 25
taple molasses (sale), gals.	3	3 2	Grapes, bu. }	2683	236
ickles (sale), bbls.	3 3	12	Huckleberries	229 660	7.
(use), bbls. Vinegar (sale), gals. (use), gals.	52 1,895	162 273		18	1 ':
(use), gals.	1,775	315	Melons, bu.	2,090	14
			Plums, bu.	334 91 <sub>2</sub>	30:
Hothouse and Hothed Products.		\$4	Quinces, bu.	7	20
Cabbage plants,	400	4	Maloges	228 231 <sub>4</sub>	99
Tioners and D		<b>An o</b> cc	Strawberries, qts.	1,017	129
Liquors and Beverages.	:	\$3,283	Thimbleberries qts.	157	13
Gider (sale), gals. (use), gals.	13,687 26,372	1,086 2,003	Hay, Straw, and Fodder.		\$68,973
ider, boiled (sale), gals.	8	4	Hay, clover tons	129	1,820
(use), gals. gals. gals. (use), gals. Vine (sale), gals. (use), gals.	222 22	52 33	English tone	2,706	47,580
(use), gals.	104	105	meadow tons millet tons	46234 26	39:
	1			19214	2,340
Nursery Products.		\$75	Straw, tons Fodder, barley tons	$\frac{187}{31\frac{1}{4}}$	1,749 358
rees, fruit	156	75	corn tons	420	2.775
			dry tons	1151/2	1,01
Poultry Products.	• • • • •	\$13,362	rye tons	311½ 35	49.
ggs, doz. fancy doz. eathers, lbs. tanure, hen and bird . bu.	40,106 23	9,253 24	Beets (for stock), bu.	204	4:
eathers, lbs.	521	57		5,712	1,240
fanure, hen and bird . bu. outtry, dressed : chickens, Ibs.	3,732	1,335	Meats and Game.		\$14,409
oultry, dressed: turkeys,. lbs.	12,976 288	2,488 67	Beef, lbs.	48,036	2,061
oultry, dressed : other than			Pork,	168 144,141	8,357
chickens, geese, and turkeys, lbs.	878	138	Mutton, lbs. Pork, lbs. Veal, lbs. Game, wild lbs.	35,056	3,734
Wood Products.		\$21,931		745	245
	80	\$21,951 14	Vegetables. Beans, bu.	252	\$16,693
(use), bu.	1,945	288	string and shell by.	7	1400
shes (sale), bu. (use), bu. ark, cords	1	8	Beets, table bu.	58	31
(use),	50 10	5 2	Carrots, heads	12,434 1	777
ark,	2,660	8,249	Celery, b'nch's	125	7
amber (sale), M ft.	1,202 785	5,277 6,932	Cucumbers, bu.	393 85	275 51
(use), M ft.	4812	599	Dandelions, bu.	6	2
osts, fence (sale),	350 125	44 16	Onions har	70 150	1S3
ailroad sleepers,	1,100	467	Parsnips, bu.	4	3
· · ·			Pease, green bu.	39 24,897	59 11,573
Wooden Goods.		\$47	Pumpkius,	548,280	951
xe handles (sale),	25 6	9-	Rhubarb, lbs.	1,695 $26,824$	$\frac{19}{352}$
x-bows (sale), pairs	3	3	Tomatoes, bu.	53	3.02 45
x-yokes (sale),	7 2	20	Turnips, table bu.	403	169
icture frames (sale),	5	7	Beets, table   bu.	12	1,711
Other Products.		\$334	Property.		
vergreen goods,		\$5	Land. acres	25,45134	\$553.495
oft soap (use), bbls.	12	54	Cultivated:	1	
obacco, lbs.	1,450	195	Hay (used for), acres Principal crops (used for), acres	4,482¾ 1,397%	150,995 48,720
Cereals.		\$12,502	Nurseries, acres	258	80
arley, bu.	2,311	1,575	Orchards, acres	[ 1304]	6,032
nckwheat, bu.	721	564	Other cultivated, acres	1761 <sub>8</sub>	3,920
orn, Indian bu.	12,210	7,668	Uncultivated:	10 1101	105 550
pop bu.	184 5,050	301 1,850	Permanent pasture, acres Other unimproved, acres	10,119 ½ 1,195¾	137,778 11,318
ye, bu.	674	536	Unimprovable, acres	457 %	1,715
Vheat, bu.	8	8	Mines, quarries, pits, etc., acres	518	70

COUNTY OF WORCESTER. TOWN OF CHARLEON — Concluded.

PRODUCTS AND PROPERTY.	Quantity	Value	PRODUCTS AND PROPERTY,	Quantity	Value
Land - Con.			Domestic Animals, etc Con.		
Woodland:			Oxen,	111	\$7,500
Over 30 years' growth, . acres Of 30 years or less, acres	1,463% 6,020%	\$60,863 132,004	Pigs,	466	1,657
Buildings.		\$368,979	Saxony,	85 40	538 1,325
Dwelling-houses,	326	224,509	Steers,	45	75 16
Carriage-houses,	359 76	117,425   6,965			•
Carriage-houses,	8	325 660	Fruit Trees and Vines.		\$32,300
Granaries,	25 4	2,635 4,200	Apple,	13,291 189	24,969 558
Hen-houses,	23	1,920	Cherry,	289	489
Hog houses,	5 35	233 1,335	Chestnut,	117 111	106 231
Outbuildings,	37 49	1,351 2,240	Hickory,	25 2	56 1
lie houses, lec-houses, lec-houses, Outbuildings, Sheds, Shops, Shops, Shugher-houses, Standard Standard Shops, Shugher Shouses, Shugher Shouses, Shugher Shug	49 3	2,890 1,200	Peach,	2,474 1,398	2,383 2,282
Statics,	3	750	Plum,	. 95	133
Storehouses,	3	350	Quince,	183 83	206 250
Machines, implements, etc.		\$43,779	Walnut,	37 685	43 813
Carts, wagon, harnesses, etc., Cultivators,	158	27,962 503		1	
	43 208	194 1,121	Aggregates.		
Ilay cutters,	88	457 200			
reed cutters, Harrows, Hay cutters, Hay tedders, Horse hoes, Horse powers, Horse rakes, Implements, Manure spreaders, Mowing machines, Plows.	45	346	Products.		\$265,657
Horse powers,	133	190 1,842	Animal products,	: :	17,340 308
Implements,	- 6	2,668 440	Dairy products,		84,973 3,406
Mowing machines,	145 513	4,573 2,352	Hothouse and hothed products		4
Seed sowers,	13	73	Nursery products,	: :	3,283 75
Other machines,	-	858	Wood products,		13,362 21,931
Domestic Animals, etc.		\$97,847	Nursery products, Poultry products, Wood products, Wooden goods, Other products, Cereals, Fruits, berries, and nuts,		47 3:14
Bees (swarms of),	44 54	233 1,244	Cereals,		12,502
Calves,	306 15	2,689 765	Hay, straw, and rodder,		8,015 68,975
Dogs,	88	1,106 39	Meats and game,		14,409 16,693
Dogs,	51 29	11	Property.		\$1,006,100
Heifers, Hens and chickens,	310 13,404	5,283 7,526	Land,		558,495
Hogs,	342 857	5,065 30,495	Buildings,		363,979 40,779
Horses,	22	118	Domestic animals, etc.,	: :	97,817
Milch cows,	954	31,811	Fruit trees and vines,	· ·	82,300
Count	Y OF W	orcesti	er. Town of Clinton.		
Products.	1		Hothouse and Hothed Products.		\$200
Animal Products.		\$1,900	Caldrage plants	20,000	80
Hides,	200	1 205	Celery plants,	5,000 4,000	40 80
Manure, eords Pelts,	369 1	1,895			
D. Jan. D. Starte		510.010			\$20
Dairy Products. Butter (sale), lbs.	975	\$12,618 272	Cider (sale), gals. (use), gals.	180	6 14
(use), lbs.	2,295	621	(uze), guie.	100	, ,
Milk, gals.	43,522	11,725	Poultry Products.		\$1,937
Food Products.		\$45	Eggs, doz. faney doz. Feathers lbs.	6,732	1,401
Canned fruit (use), 1bs.	280	40	Feathers,	110	315 2 57
Catsup (use), qts. Pickles (use), bbls.	6	1 4	Manure, hen and bird . bu. Poultry, dressed : chickens, lbs.	260 797	162
Greenhouse Products.		\$3,500	Wood Products.		\$1,840
Flowers, leaves, and vines, cut. Plants, flowering and other.	_	1,500 2,000	Ashes (use), bu. Fence rails (use),	234 625	59 60
		1	```	1	l

COUNTY OF WORCESTER. TOWN OF CLINTON—Concluded.

	rv.	Quantity	Valne	PRODUCTS AND PROPERTY.	Quantity	Value
Wood Products - Cor	1.			$La_{n}d$ — Con.		
Firewood 'sale),	cords	185	\$700	Uncultivated:	P.F.O.L.	410.005
Firewood (sale), (use),	Con-is-	112 35	442 850	Permanent pasture, acres Other unimproved, acres	8	\$19,695 400
(H-e)	M ft.	6	65	Mines, quarries, pits, etc., acres	1212	1,450
'osts, fence (use),		495 50	47 15	Woodland:		
latiroad steepers,	•	90	1.0	Over 30 years' growth, acres Of 30 years or less, acres	18218	7,600
Cereals.			\$679	Of 30 years or less, acres	847	17,205
Buckwheat,	bu.	20	16			
'orn, Indian pop	bu.	1,085	6.59	Buildings.		\$55,575
eats, Pop	bu.	12 15	18	Dwelling-houses,	3S 30	41.125 11.125
				Barus, Carriage-houses,	5	950
Fruits, Berries, and N	uts.		\$548	Granaries,	3	200 225
Apples,	bu.	1,127	370	Control of the contro	3 7	225 270
Blackberries,	qts.	2.22	83 -	Other buildings.	-	4,680
Blueberries,			2			
Trastronta	1.11	1	3	Machines, Implements, etc.		\$2,827
rab-apples, 'ran-apries, 'ran-apries, 'ran-apries, 'ran-apries, 'ran-apries, 'ran-apries, 'ran-apries, 'ran-apries, 'ran-apries, 'ran-apries, 'ran-apries, 'ran-apries, 'ran-apries, 'ran-apries, 'ran-apples, 'ran-a	bhla.	11	6 4	Carts, wagons, harnesses, etc.,	-	1,745
drapes,	bu. /	23 23	15	Cultivators,	21	- 78
T. Janes	lbs.	250 50	12	- Fred entiers	10 23	23 134
reions,	bu.	50 17	5 29	llay cutters,	3	10
delons,	qts.	450	65	Horse rakes,	6	103 225
Thimbleberries,	qts.	20	2	Implements,	5	175
Hay, Straw, and Fode	700		\$6,556	110Ws,	38	199
		1	250 250	Other machines,	-	145
	tons	15 234	4,975			ŀ
mendow	tons	48	408	Domestic Animals, etc.		\$8,35
millet not classified,	tons	1 3	12	Calves,	11	10
traw,	tous	215	45 41	Dogs,	6 13	37 25
Fodder, barley	1013	3	32	Hers and chickens,	1,627	1.019
eorn dry	tons	311 <sub>2</sub> 24	247 146	Horses,	21 34	23 2,51
out	tobs	2012	215	Milch cows,	97	3,910
rye. Beets (for stock),	Long	12 150	74 25	Pigs,	85	100
Turnips (for stock),	bu. ,	300	74	Other animals,	-	167
Meats and Game.			\$627	Fruit Trees and Vines.		\$3,09
Beef,		1,300	\$027 \$3	Apple,	1,626	2,350
Pork,	1114.	4,762	042	Butternut,	4	1
	2.1	1 2 1	199			1 20
Veal,	. Ibs.	2,005	100	Cherry,	11	
Veal,	. Ibs.			Crab-apple,	14 11	1:
Veal,			\$2,684	Crab-apple,	14 11 127	1 1 29
Veal,		311,	\$2,6\$4 63	Crab-apple,	14 11	1 1 29 7
Veal,  Vegetables.  Beans,  string and shell  Beets, table.	. bu. . bu.	31 <sup>1</sup> , 61 73	\$2,684 63 70 95	Crabsapple,	14 11 127 30	1 1 29 7
Vegetables.  Beans, string and shell Beets, table.	bu. bu. bu. bu.	311 <sub>3</sub> 61 73 7 650	\$2,684 63 73 95 421	Crab-apple,	14 11 127 30 6	1- 1- 29- 7-
Vegetables.  Beans, string and shell Beets, table.	bu. bu. bu. bu.	311 <sub>3</sub> 61 73 7 650	\$2,684 63 73 95 421 17 40	Crab-apple,	14 11 127 30 6	1- 1- 29- 7-
Vegetables.  Beans, string and shell Beets, table.	bu. bu. bu. bu.	311 <sub>3</sub> 61 73 7 650	\$2,684 63 73 95 421 17 40 223	Crab-apple,	14 11 127 30 6	1- 1- 29- 7-
Veal,  Vegetables. Beans, String and shell Beets, table . Cablage, Carrots, Celery, Corn, green . Cucumbers,	bu. bu. bu. bu. bu. bu. bu. bu. bu. bu.	311 <sub>3</sub> 61 73 7,650 28 400 223 8	\$2,684 63 73 95 421 17 49 223 8	Crab-apple,	14 11 127 30 6	10 10 29 70 313
Vegetables.  Beans, string and shell Beets, table . Carrots, Celery, . Corn, green . Cucumbers, .	bu. bu. bu. bu. bu. bu. bu. bu. bu. bu.	311 <sub>3</sub> 61 73 7,650 28 400 223 8	\$2,684 63 70 95 421 17 49 223 8 10	Crab-apple,	14 11 127 30 6	\$33,15
Vegetables.  Beans, string and shell Beets, table . Carrots, Celery, . Corn, green . Cucumbers, .	bu. bu. bu. bu. bu. bu. bu. bu. bu. bu.	311 <sub>3</sub> 61 73 7,650 28 400 223 8	\$2,6\$4 63 73 95 421 17 49 223 8 10 12 23	Crab-apple, Peach, Peach, Pear, Pear, Plum, Quince, Grape vines,  Aggregates.  Products. Animal products, Dury products,	14 11 127 30 6 316	\$33,15
Veal,  Vegetables.  Beans,  string and shell Beets, table Cabbage, 'arrots, 'elery, 'corn, green. Cucumbers,	bu. bu. bu. bu. bu. bu. bu. bu. bu. bu.	311 <sub>3</sub> 61 73 7,650 28 400 223 8	\$2,684 63 70 95 421 17 49 223 8 10	Crab-apple, Peach, Peach, Pear, Plum, Quince, Grape vines,  Aggregates.  Products. Animal products, Dairy products, Food products, Food products,	14 11 127 30 6	\$33,15 \$33,15 12,60 12,61 4
Veal,  Vegetables. Beans.  string and shell Beets, table. Carburge, Carrots, Celery, Corn, green Cucumbers. Dandelions, Lettuce, Onions, Pense, green Potatoes,	bu. bu. bu. bu. bu. beads bu. bu. bu. bu. bu. bu. bu. bu. bu. bu.	1,000 1,571 1,571	\$2,684 63 70 95 421 17 40 223 8 10 12 23 11 43 95	Crab-apple, Peach, Peach, Pear, Plum, Quince, Grape vines,  Aggregates.  Products.  Animal products, Dairy products, Food products, Greenlouse products, Greenlouse products,	14 11 127 30 6 316	\$33,15 \$33,15 1,90 12,61 43,50
Vegetables.  Beans. String and shell Beets, table. Cabbage, Carrots, Celery, Corn, green. Cucumbers.  Dandelions, Lettue, Onions, Pense, green Potatoes, Pumpkins,	bu. bu. bu. bu. hals bu. bu. bu. bu. bu. bu. bu. bu. bu. bu.	3113 61 73 7,650 28 400 223 8 1,000 15 2,200 9 53 1,871 2,651	\$2,684 60 795 95 421 17 49 220 8 10 12 20 11 43 923 18	Crab-apple, Peach, Peach, Peach, Peach, Peach, Peach, Plum, Quince, Grape vines,  Aggregates.  Products.  Animal products, Dairy products, Food products, Greenhouse products, Hothouse and hotbed products, Liquors and beverages,	14 11 127 30 6 316	\$33,15 \$33,15 1,90 12,61 4 3,50 20 20
Vegetables.  Beans. String and shell Beets, table Cabbage, Carrots, Celery, Corn, green Cucumbers.  Dandelions, Lettuce, Onions, Pense, green Potatoes, Pumpkins, Squashes, Tomatoes, Tomatoes	bu. bu. lou. lou. lou. lou. lou. lou. lou. lo	3112 61 73 7,650 28 400 223 8 1,000 03 1,871 2,651 9,400 9,400	\$2,684 63 73 95 421 17 49 223 8 10 12 23 11 43 923 11 48	Crab-apple, Peach, Peach, Peach, Peach, Peach, Peach, Peach, Peach, Peach, Peach, Produce, Grape vines,  Animal products, Durry products, Food products, Greenhouse products, Liquors and beverages, Peacher products, Peacher produ	14 11 127 30 6 316	\$33,15 1,90 12,61 43,50 20 21,93
Vegetables.  Beans.  String and shell Beets, table. Cabbage, Carrots, Celery, Corn, green. Cucumbers, Dandelions, Lettuce, Onions, Pease, green Potatoes, Pumpkins, Squashes, Tomatoes, Turnaps, table	bu. bu. bu. bu. bu. bu. bu. bu. bu. bu.	3112 61 73 7,000 225 400 223 8 1,000 15 2,200 9 9 9 1,811 2,651 2,651 2,600 253 1,940 253 1,400 253 1,400 253 1,000 1,00	\$2,684 63 73 95 421 17 40 223 8 10 12 23 93 11 13 92 13 14 15 16 17 17 17 17 18 19 19 19 19 19 19 19 19 19 19	Crab-apple, Peach, Peach, Peach, Peach, Peach, Peach, Peach, Plum, Quince, Grape vines,   Animal products, Dairy products, Food products, Greenhouse products, Liquors and beverages, Poultry products, Wood products, Wood products,	14 1127 30 6 316	\$33,15 \$33,15 1,900 12,61 4 3,500 20 21,933 1,831
Vegetables.  Beans.  String and shell Beets, table. Cabbage, Carrots, Celery, Corn, green. Cucumbers, Dandelions, Lettuce, Onions, Pease, green Potatoes, Pumpkins, Squashes, Tomatoes, Turnaps, table	bu. bu. lou. lou. lou. lou. lou. lou. lou. lo	3112 61 73 7,650 28 400 223 8 1,000 03 1,871 2,651 9,400 9,400	\$2,684 63 73 95 421 17 49 223 8 10 12 23 11 43 923 11 48	Crab-apple, Peach, Peach, Peach, Peach, Peach, Peach, Peach, Plum, Quince, Grape vines,   Animal products, Dairy products, Food products, Greenhouse products, Liquors and beverages, Poultry products, Wood products, Wood products,	14 11 127 30 6 316	\$33,15 \$33,15 1,90 12,61 4 3,50 20 21,93 1,83 67
Vegetables.  Beans.  string and shell Beets, table. Carbinge, Carrots, Celery, Corn, green. Cucumbers, Dandelions, Lettuce, Onions, Pease, green Potatoes, Pumpkins, Squashes, Tomatoes, Turrups, table Not classified,	bu. bu. bu. bu. bu. bu. bu. bu. bu. bu.	3112 61 73 7,000 225 400 223 8 1,000 15 2,200 9 9 9 1,811 2,651 2,651 2,600 253 1,940 253 1,400 253 1,400 253 1,000 1,00	\$2,684 63 73 95 421 17 40 223 8 10 12 23 93 11 13 92 13 14 15 16 17 17 17 17 18 19 19 19 19 19 19 19 19 19 19	Crab-apple, Peach, Peach, Peach, Peach, Peach, Peach, Peach, Plum, Quince, Grape vines,   Aggregates.  Products.  Animal products, Dairy products, Food products, Greenhouse products, Hothouse and hothed products, Liquors and beverages, Poultry products, Wood products, Cercals, Fruits, berries, and nuts, Hav. straw, and fodder.	14 11 127 30 6 316	\$33,15 1,90 12,61 43,50 20 21,93 1,81 67 64 6,55 62
Vegetables.  Beans.  String and shell Beets, table. Cabbage, Carrots, Celery, Corn, green Cucumbers, Dandelions, Lettuce, Onions, Pense, green Potatoes, Pumpkins, Squashes, Tomatoes, Tomatoes, Tomatoes, Turnaps, table Not classified,	bu, lou, lou, lou, lou, lou, lou, lou, lo	31 <sup>3</sup> / <sub>2</sub> 61 73 7,650 25,400 223 8 1,000 15 2,200 9 33 1,871 2,650 9,400 25 126	\$2,6\$4 63 75 95 421 17 47 47 12 223 8 10 12 23 11 43 925 18 10 25 52 52 52 52 52	Crab-apple, Peach, Peach, Peach, Peach, Peach, Peach, Peach, Plum, Quince, Grape vines,   Animal products, Dairy products, Food products, Greenhouse products, Liquors and beverages, Poultry products, Wood products, Wood products,	14 11 127 30 6 316	\$33,15 1,90 12,61 43,50 20 21,93 1,81 67 64 6,55 62
Vegetables.  Beans.  string and shell Beets, table. Carbinge, Carrots, Celery, Corn, green Cucumbers, Dandelions, Lettuce, Onions, Pense, green Potatoes, Pumpkins, Squashes, Tomatoes, Tomatoes, Tomatoes, Tomatoes, Not classified, Property.  Land.	bu. bu. bu. bu. bu. bu. bu. bu. bu. bu.	3112 61 73 7,000 225 400 223 8 1,000 15 2,200 9 9 9 1,811 2,651 2,651 2,600 253 1,940 253 1,400 253 1,400 253 1,000 1,00	\$2,6\$4 63 75 95 421 17 47 47 12 223 8 10 12 23 11 43 925 18 10 25 52 52 52 52 52	Crab-apple, Peach, Peach, Peach, Peach, Peach, Peach, Peach, Plum, Quince, Grape vines,   Aggregates.  Products.  Animal products, Dairy products, Food products, Greenhouse products, Hothouse and hothed products, Liquors and beverages, Poultry products, Wood products, Cercals, Fruits, berries, and nuts, Hav. straw, and fodder.	14 11 127 30 6 316	\$33,15 1,900 12,61 4,3,500 20 21,933 1,81 67 54 6,555 62 2,68
Vegetables.  Beans.  String and shell Beets, table Cabbage, Carrots, Celery, Corn, green Cucumbers, Dandelions, Lettuce, Onions, Pense, green Potatoes, Pumpkins, Squashes, Tomatoes, Tomatoes, Tomatoes, Turnaps, table Not classified,  Property.  Land. Cultivated: Hay (used tor),	bu. bu. lui. lui. lui. le ads bu. l'inch's bu. bu. bu. le ads bu. bu. le ads bu. bu. le ads bu. bu. loi. loi. loi. loi. loi. loi. loi. loi	313, 61 73 7,650 25 400 225 8 1,000 15 2,200 9,400 25 126 126 2,1843, 2,1843, 2,200 (2,200)	\$2,6\$4 63 63 65 421 17 49 223 8 10 12 23 11 43 923 18 107 25 520 \$76,275	Crab-apple, Peach, Peach, Peach, Peach, Peach, Peach, Peach, Plum, Quince, Grape vines,   Aggregates.  Products.  Animal products, Pood products, Food products, Greenhouse products, Hothouse and hotbed products, Liquors and beverages, Poultry products, Wood products, Wood products, Fruits, berries, and nuts, Hay, straw, and fodder, Meats and game, Vegetables,  Property.	14 11 127 30 6 316	\$33,15 1,90 12,61 43,50 20 20 20 46,55 67 54 6,55 62 2,68 \$149,12 76,27
Vegetables.  Beans.  string and shell  Beets, table. Catblurg, Carrots, Celery, Corn, green Cucumbers.  Dandelions, Lettuce, Onions, Pense, green Potatoes, Pumpkins, Squashes, Turnaps, table Not classified,  Property.  Land. Cultivated: Principal crops (used for)	bu. bu. bu. bu. bu. bu. bu. bu. bu. bu.	313, 61 73 7,650 25 400 225 8 1,000 15 2,200 9,400 25 126 126 2,1843, 2,1843, 2,200 (2,200)	\$2,6\$4 63 63 65 421 17 49 223 8 10 12 23 11 43 923 18 107 25 520 \$76,275	Crab-apple, Peach, Peach, Peach, Peach, Peach, Peach, Peach, Plum, Quince, Grape vines,   Aggregates.  Products.  Animal products, Pood products, Food products, Greenhouse products, Hothouse and hotbed products, Liquors and beverages, Poultry products, Wood products, Wood products, Funts, berries, and nuts, Hay, straw, and fodder, Meats and game, Vegetables,  Property.  Land, Buildings,	14 11 127 30 6 216	\$33,15 \$33,15 1,90 12,61 4 3,50 20 21,93 1,81 67,54 6,555 22,68 \$149,12 76,27 58,57 58,57
Vegetables.  Beans. string and shell Beets, table cabbage, Carrots, Celery, Corn, green Cucumbers.  Dandelions, Lettuce, Onions. Pease, green Potatoes, Pumpkins, Squashes, Tomatoes, Turrups, table Not classified,  Property.  Land. Cultivated Hay (used tor), Principal crops (used for) Market gardens.	bu. bu. bu. bu. bu. bu. bu. bu. bu. bu.	31 <sup>3</sup> 2 61 73 7,560 28 400 223 8 1,000 15 2,200 9 9 33 1,871 2,651 9,400 25 25 126 27 27 28 27 28 28 28 28 28 28 28 28 28 28 28 28 28	\$2,684 05 73 95 421 17 40 223 8 10 12 23 11 43 923 15 52 520 \$76,275 20,300 6,595 1,250	Crab-apple, Peach, Peach, Peach, Peach, Peach, Peach, Peach, Plum, Quince, Grape vines,	14 11 127 30 6 316	\$33,15- 1,900 12,61- 4 3,500 200 20,68- 54- 6,55- 62,68- \$149,12- 7- 58,57- 2,82- 8,35- 8,

COUNTY OF WORCESTER. TOWN OF DANA.

PRODUCTS AND PROPERTY.	Quantity	Value	Products and Professive.	Quantity	, Valu
Products.			Other Products - Con.	-	
Animal Products.		\$3,747	Soft soap (use), ldbl	. 11	9
Calf skins	11	14	Webs, palm-leaf (sale), .	3,700	1
andles (use) lbs.	50	6			40.4
Indes,	20	67	Circuls.		\$3,4
Ioney, 108.	197	2 119	Barley, bu.		1
Janure, cords	862 50	3,418	Buckwheat, bu. Corn, Indian bu.		2,1
Vool, merino lbs.	200	60	pob bu		7,0
Vool: other than merino or Saxony, lbs.	773	121	Oats, bu Rye, bu		6
Clothing, Needle-work, etc.		\$551	Fruits, Berries, and Nuts.		200 11
lats (including "work on "), .	7,368	551		10.44	\$2,48
rate (including work on ), .	1,000	001	Apples, bu. Blackberries, qts		1,6
Pairy Products.		\$10,986	Blueberries, qts	701	
Butter (sale), lbs.	8,965	2,078	i lilliermus . far	10	
(use), lbs.	9,285	2,151	Cherries, bu.	5	
heese (sale), lbs. (use), lbs.	30 860	3 06	Citron.	1,000	
ream, gals.	100	88	Crabapples, bu. Cramberries, bbl	104	
lilk, gals.	58,909	6,570	Cranberries, bbl	. 55%	2
			Currants,	326	1
Food Products.		\$1,264	Currants,	S012 200	
anned fruit (use), lbs.	3,731	841	Melons,	1,052	
atsup (use),	48 100	12	Pears, bu.	44	ļ
(1150)	2,971	207	Plums, bu.	19	
e, tons	222	260	Sheirarks, bu.	745	1
e, tons aple molasses (sale), zals.	9	9	Strawberries, qts	(40)	1
(use), gals.	9813		Hay, Straw, and Folder.		\$16,9
ckles (use), bbls. inegar (sale), gals.	1,520	204 224	Hay, clover ton		4
(use), Lals.	439	67	English ton		9.9
			mendow ton		3,0
Liquors and Beverage		1 '	millet ton	6	
der (sale), gals.	5,937	293	not classified ton Straw, ton	6713	8
(use), gals. ider, boiled (sale), gals.	9,908	404 5	Fodder, corn ton		-
(use), gals.	105	50	dry ton		3
(use), gals. ine (sale), gals. (use), gals.	125	200	oat ton	51	- 6
(use), gals.	70	68	rye tou Beets (for stock), bu.		1
D. H. D. J. J.		50.003	Beets (for stock), bu. Turnips (for stock), bu.		1
Poultry Products.		\$3,056	1 (1111/15) (101 510012))	101	,
ggs, doz. fancy doz. eathers, lbs.	9,949 10	2,036	Meats and Game.		\$4,2
eathers lbs.	25	1	Beef,	12,861	8
anure, hen and bird . bu.	836	396	Mutton, lbs		4
oultry, dressed : chickens, lbs.	3,667	599	Pork,		2,3
oultry, dressed : turkeys, . lbs.	220	44	Veal,		
oultry, dressed : 0ther than chickens, geese, and tur-			dame, with		
keys, lbs.	20	2	Vegetables.	1	\$6,0
			Beaus, hu.	138	2
Wood Products.		\$11,420	string and shell . bu.	86	
shes (sale), bu.	23	4	Beets, table bu.	59	
(use), bn. ence rails (use),	1,249 150	234 11	Cabbage, hea	ds 12,430 137	>
rewood (sale), cords	472	1,211	Celery,	h's 340	
(use), cords		2,003	Corn, green bu.	572	5
oop poles (sale),	2,000	10	Cucumbers, bu.	- 88	
miber (sale), M ft. (use), M ft.	\$60% 45%	3,361 491	Dandelions, bu.	18	
osts, feuce (sale).	1,820	253	Onions, bu. Parsnips, bu.	1 4	
(use),	292	82	rease,	3	
ilroad sleepers,	9,801	3,768	green bu.	147	1
ingles (use), M	19	54	Peppers, bu.	1.1-7	., .,
Wooden Goods.	1	\$208	Potatoes, bu. Pumpkins, lbs.	96,500	2,6
askets (sale),	100	40	Squashes,	0,805	1:
oops, barrel (sale),	12	1	Tomatoes, bu.	5942	
(use),	75	6	Turnips, table bu.	17212	-
ounds, ladder (sale),	400	4	Not classified,	-	71
eds (sale),	3,000	50 105	Property.		
hipstocks (use),	12	105 2			
	1-	-	Cultivated Land. aere	s 11,5014 <sub>2</sub>	\$117,2
Other Products.		\$409	Cultivated:   Hay (used for), aen	s 1,399%	26,80
oxes, palm-leaf (sale),	218	26	Principal crops (used for), acre	s 457	7,4°
raid, palm-leaf (sale), yds.	3,000	15	Market gardens, acre	8 11,	
				. 1 1101	2,0,
ats, palm-leaf (sale), (use),	16,800	150 1	Orchards, acre Other cultivated, acre		2,00

COUNTY OF WORCESTER. TOWN OF DANA - Concluded.

Products and Property.	Quantity	Value	Products and Property.	Quantity	Value
Land - Con.			Domestic Animals, etc. — Con.		
Uncultivated:			Oxen,	26	\$1,515
Permanent pasture, aeres	3,129	\$18,523	Pigs,	129	321
Other unimproved, acres	3211/2		Sheep: other than merino or		
Unimprovable, acres	204	105	Saxony,	83	287
357 31 1			Steers,	27	830
Woodland: Over 50 years' growth, . aeres	980	23,213	Turkeys,	39	66
Of 30 years or less, acres	4,65234	36,546	Other animals,	-	118
or so years or less, acres	4,652,4	50,546	Fruit Trees and Vines.		\$6,713
Buildings.		\$102,095		į.	
	1	1 1	Apple,	5,367	5,294
Dwelling-houses,	126	65,775	Butternut,	405	307
Barns,	143	26,810	Cherry,	55	43
Carriage-houses,	17	1,230	Chestnut,	82	149
Cider mills,	3	359	Crab-apple,	97	95
Granaries,	12	670	Hickory,	41 60	23 22
Grist and saw mills,	3 5	1,400 325	Peach,	286	383
lee-houses,	9	405	Plum,	97	113
Outbnildings,	10	415	Shellbark,	51	69
Sheds,	34	1.090	Walnut,	43	56
	14	2,925	Grape vines,	153	159
Shops,	-	700	Grape vinery	1	100
Machines, Implements, etc.		\$10,667	Aggregates.		
Carts, wagons, harnesses, etc.,	_	7,040	Aggregates.		
Cultivators,	41	190	Products.		\$65,904
Feed cutters,	11	63			
Harrows,	65	285	Animal products,		3,747
Hay cutters,	33	123	Clothing, needle-work, etc., .		551 10,986
Horse hoes,	12	86	Pairy products,		1,264
Horse rakes,	19	314	Liquors and beverages,		1,020
Implements,	27	785	Poultry products,		3,086
Mowing machines,	136	915 577	Wood products,		11,420
Plows,	136	289	Wooden goods,		208
Other machines,	_	-011	Other products,		409
Domestic Animals, etc.		\$24,231	Cercals,		3,479
- ,			Fruits, berries, and nuts,		2,450
Bees (swarms of),	10	55	Hay, straw, and fodder,		16,983
Bulls,	11	222	Meats and game,		4,291
Calves,	72	487	Vegetables,		6,010
Colts,	7	445			
Dogs,	29	347	Property.		\$260,976
Heifers,	73 2.957	1,331	1		1 '
Hens and chickens,	108	1,367	Land,		102,095
Hogs,	1111	1,355 9,320	Machines, implements, etc.,		10.667
Manua		1 25.020	o oracomes, impliements, etc.,		
Horses,			Domestic animals etc		
Horses,	50 179	120 6,045	Domestic animals, etc., Fruit trees and vines,		24,231

#### COUNTY OF WORCESTER. TOWN OF DOUGLAS.

Products.  Animal Products.  Calf skins,	5 42 5 112	\$3,966 4 7 7 25	Food Products — Con. Pickles (sale), bbls. (use), bbls. Vinegar (sale), gals. (use), gals.	21 490 271	\$4 166 106 50
Manure, eords	946	3,923	Liquors and Beverages.		\$752
Clothing, Needle-work, etc.  Mats (sale),	 4 2 8	\$79 20 9 50	Cider (sale),	500 7,770 9 1 2 60 9	48 604 6 80 14
Dairy Products.		\$21,460	Nursery Products.		\$15
Butter (sale), lbs. (use), lbs. Cheese (use), lbs.	13,478 10,873 470	3,643 2,768 42	Shrubs,	50	15
Cream, gals.	4	4	Poultry Products.		\$6,443
Milk, gals.	92,980	15,003	Eggs, doz.	17,840	4,682
Food Products.		\$778	faney doz. Feathers, lbs.	$\frac{3}{32}$	3
Canned fruit (use), lbs. Catsup (use), qts. Dried fruit (use), lbs. Ice, tons	1,927 59 110 95	264 12 11 165	Manure, hen and bird bu. Poultry, dressed : chickens, lbs. Poultry, dressed : geese, lbs. Poultry, dressed : turkeys, lbs.	1,367 5,839 40 20	545 1,198 8 4

COUNTY OF WORCESTER. TOWN OF DOUGLAS - Continued.

PRODUCTS AND PROPERTY.	Quantity	Value	PRODUCTS AND PROPERTY.	Quantity	Value
Wood Products.		\$9,000	Vegetables - Con.		
Ashes (use), hu.	1,282	241	Dandelions, bu.	3	\$2
Charcoal (sale), bu. Firewood (sale), cords	13,460 1,044	1,543 3,528	Lettuce, heads Onions, but.	50 234	3
(use) cords	1,187	2,955	Parsnips, bu.	5	5
Lumber (sale), M ft.	50	480	Pease, bu.	10	18
(use), M ft. Posts, fence (use),	13 50	158 5	Peppers, bu.	331/2	45 2
Railroad sleepers,	284	90	Potetoes   Lu	8,058	3,877
			Pumpkins,   Bis.   Squashes,   Bis.   Tomatoes,   bu.   Turnips, table   bu.   Not classified,	85,870	255
Other Products.		\$22	Tomatoes	7,898	128 26
	7	5	Turnips, table bu.	181	ss
Soft soap (use), bbls.	5	17	Not elassified,	-	1,357
Cereals.		\$2,906	Property.		
Barley, bu.	162	129	Land. acres	18.01551	\$213,184
Buckwheat, bu.	98	96	Cultivated:	1 301078	
Buckwheat, bu. Corn, Indian bu.	4,275	2,110	Hay (used for), acres	1,574	36,143
Oats, bu.	83 779	129 323	Principal crops (used for), acres	45134	12,306
Rye, bu.	147	119	Market gardens, acres	33	1 202
			Orchards, acres Other cultivated, acres	9814	1.303 1,910
Fruits, Berries, and Nuts.		\$2,205		00,2	1,010
	1 000	760	Uncultivated:	3,3323/	02.112
Apples, bu. Barberries, bu.	4,283	2	Permanent pasture, acres	584	23,116 2,287
Blackberries, qts.	289	30	Other unimproved, acres Unimprovable,* acres	1912	
Blueberries	891	77	Mines, quarries, pits, etc., . acres	7856	1,515
Butternuts, bu. Cherries, bu.	13 8	11 36	Woodland:		
Citron	570	9	Over 30 years' growth, . acres	294	7,155
Crab-apples,	16	16	Of 30 years or less, acres	11,738	127,269
Cranberries,	67 211	376 22	From seeds or transplanted	11	165
Currants, qts. Gooseberries, qts. Grapes, bu.	90	16	seedlings, acres	11	100
Grapes, bu.	147	149			
Huckleberries, qts.	1,962 110	199	Buildings.		\$154,300
Melons,	11513	13 197	Dwelling-houses,	159	105,900
Pears, bn. Plums, ln. Raspberries,	2.	3	Barns,	162 16	39,175
Raspberries, qts.	150	30	Carriage-houses,	3	1,725 400
Shellbarks, bu. Strawberries, qts.	$\frac{11_{2}}{1,650}$	255	Granaries,	12	700
Thimbleberries, qts.	16	1	Grist and saw mills,	4	1,500
,			Ice-houses,	7 20	290 1,160
Hay, Straw, and Fodder.		510 ST0	Sheds,	25	1,215
	101/	\$19,879	Shops,	23	1,535
Hay, clover tons English tons	12½ 849	148 15,463	Other buildings,	-	700
meadow tons	761/2	509			
millet tons	7	79	Machines, Implements, etc.		\$11,788
not classified, tons Straw, tons	32	30 428	Carts, wagons, harnesses, etc.,	_	7,669
Fodder, corn tons	78	699	Cultivators,	72	229
dry tons	411/2	331	Feed cutters,	76	6 376
oat tons	12412 20	$\frac{1,797}{253}$	Hay cutters,	47	177
Beets (for stock).	105	31	Hay tedders,	1	105
Beets (for stock), bu. Turnips (for stock), bu.	423	111	Horse hoes,	5 30	37 552
			Implements,	- 50	689
Meats and Game.		\$4,584	Manure spreaders,	3	150
	7,453	453	Mowing machines,	28	1,040 745
Beef, lbs. Pork, lbs.	53,715	3,273	Plows,	189	13
Veal, lbs.	9,733	855			
Game, wild lbs.	35	3	Domastia Animala da		\$00 99E
Vegetables.		60.900	Domestic Animals, etc. Bees (swarms of),	24	\$26,235 142
		\$6,362	Bulls,	12	192
Beans, bu. string and shell . bu.	79 241 <sub>2</sub>	139 19	Calves	42 4	406 380
Beets, table	3212 3212	19 24	Colts,	48	565
Cabbage, heads	2,405	91	Ducks,	28	17
Carrots, bu.	1193/2	52	Guinea fowls,	41	23
Cauliflower, heads Celery, b'nch's	15 130	1 11	Heifers,	3,458	507 1,703
		80	Hogs,	98	1,231
Corn, green bu.	94		110gs,	3.0	
	139 1,000	131	Horses, Milch cows,	158 298	10,045 8,065

<sup>\*</sup> Of no marketable value.

COUNTY OF WORCESTER. TOWN OF DOUGLAS - Concluded.

PRODUCTS AND PROPERTY.	Quantity	Value	I'RODUCTS AND PROPERTY.	Quantity	Value
Domestic Animals, etc Con.		** 005	Aggregates.		
Oxen,	34 98	\$1,885	Products.		\$78,451
Pigeons,	137	571	Animal products		
Sheep, Saxony	16	71	Animal products,		3,966 79
Steers	9	410	Dairy products,		21,460
Other animals,	_	9	Food products,		~1,41
,			Liquors and beverages,		750
	1		Nursery products,		18
Fruit Trees and Vines.		\$13,994 -	. Poultry products,		6,44
Apple,	6,189	12,008	Wood products,		9,000
Butternut,	26	54	Other products,		2:
Cherry,	37	142	Cereals,		2,900
Chestnut,	23	89 -	Fruits, berries, and nuts,		2,20
Crab-apple,	33	66	Hay, straw, and rodder,		19,579
Hickory,	5	5	Vegetables,		4,58- 6,365
Mulberry,	1	2			0,00.
l'each,	347	131	Property.		\$419,40
Pear,	402 29	90S 66			
Plum,		73			
Quince,	20	65	Buildings,		154,300
Walnut,	1 1	5	Domestic animals, etc.,		11,78 26,29
Grape vines,	271	240	Fruit trees and vines,		13,59

#### COUNTY OF WORCESTER. TOWN OF DUDLEY.

Animal Products.  alf skins,	192	\$8,096	Manure, hen and bird . bu.	0.000	
andles (use lbs.	192			2,656	\$81-
andles (use lbs.		213	Poultry, dressed : chickens, lbs.	\$,250 80	1,41
lides,	141	15	Poultry, dressed : geese, lbs. Poultry, dressed : turkeys, . lbs.	300	6
	30	94	Poultry, dressed : other than	50	
	245 2.049	8,005	chickens, geese, and tur-		
lanure, cords	2.049	6	keys, lbs.	155	2
Clothing, N. edle-work, etc.		\$200	Wood Products.		\$10,72
lothing (including "work		Ç200	Ashes (sale), bu.	15	
iothing (including "Work	_	100	(use) bu.	1,401	30
on"),		100	Fence rails (use	100	
on "), pairs	1,200	100	Firewood (sale), cords	1,715	5,34
**	1		(u-e), cords Lumber (sale), M ft.	1,020	2,750 1,040
Dairy Products.		\$49,835	(use', M ft.	441,	63
utter (sale), lls.	44,707	12,258	Posts, fence (sale,	620	8
(use), lbs.	12,625	3,051	(1180),	190	1
heese (sale', lbs lbs.	550 1,592	56 186	Railroad sleepers,	1,275	51
ream, gals.	28	120	II7	1	,
lilk, gals.	247,139	80,702	Wooden Goods.		8
	,		Axe handles (use),	22	
Food Products. anned fruit (sale), lbs.	02	\$1,328	Other Products.		\$1
(use), lbs.	4,757	519	Soft soap (use), bbls.	\$1,	1.
atsup (use), qts. Pried fruit (sale), lbs.	53 53	1 5	Coreals.		\$8,98
(use lbs.	130	15		1	
e, tons	133	210	Barley, bu. Buckwheat bu.	400 747	830 56
ickles (use) bbls.	3.12	23	Corn, Indian bu.	6.435	4,65
inegar (sale gals.	1,558	218	pop bu.	271	40.
(use,, gals.	1,579	225	Oats, ba.	5,01	2,30
Greenhouse Products.		87	ltye, bu.	927	709
lants, flowering and other .		7	Wheat, bu.	25	48
,	_		Fruits, Berries, and Nuts.		\$2,763
Hothorise and Hothed Products.		\$23	Apples, bu.	5,923	1.589
omato plants,	1,200	23	Blackberries	678	153
	1 '		Blueberries qts.	1,084	100
Liquors and Beverages.		\$1,892	Butternuts bu.	75	30
randy, cider (use) gals.	100	200	Cherries, bu.	251 <sub>2</sub> 51 <sub>2</sub>	70 11
ider (sale), gals.	7,590	602	Chestnuts, bu.	221	1.
(use), gals.	11,475	942	Crab-apples, bu.	33	2
ider, boiled (sale' gals.	5 13	3	Cramberries bbls.	28	11-
Vine (use), (use gals gals.	13 70	11 134	Currants, qts.	180	17
The (use), gais.	1 10	104	Grapes, bu.	179	15-
Poultry Products.		\$8,076	Illustration and a sta	100 360	39
*	25,098	5,736	Huckleberries, qts.	47	∂∂ (
ggs, doz.	25,095	23	Pears, bu.	157	162

COUNTY OF WORCESTER. TOWN OF DUDLEY — Concluded.

PRODUCTS AND PROPERTY.	Quantity	Value	PRODUCTS AND PROPERTY.	Quantity	$v_{\alpha,\cdots}$
Fruits, Berries, and Nuts - Con.			Euildings - Con.		
Plums, bu.	812	\$27	Shops,	16	\$1,085
Quinces, bu. Shellbarks, bu. Strawberries qts.	10 531,	27 61	Other buildings,	-	4.00
Strawberries qts.	1,122	169	Matchines, Implements, etc.		\$26,821
Thimbleberries, qts.	42	- 4	Carts, wagons, harnesses, etc.,	_	13,925
Hay, Straw, and Folder.		\$42,378	Cultivators,	93	356
	1501	1,989	Feed cutters,	22 125	109 878
Hay, clover	1,673	25,758	II Hay outloss	65	
meadow tons	208	2,446	Hay tedders,	6	195
not classified	8 59	147 774	Horse hoes,	25 80	1,175
	115	1,511	Implements	_	5,200
Fodder, barley tons	11 423	165	Mowing machines	73 240	2,208 1,180
dry tons	194	2,127 1,580	Plows,	10	1,150
Fodder, barley tons corn tons dry tons oat tons rye tons Stover, tons	139	1,958	Other machines,	-	900
rye tobs	2712	865 4	Pomestic Animals, etc.		   \$53,131
Beets (for stock) bu.	1,330	232		1	1
Turnips (for stock), bu.	1,743	292	Bees (swarms of),	27 25	110 702
Meats and Garne,		\$10,677	Calves,	163	1,504
	52,675		Colls,	9	6.50
Muttol , lbs.	620	9,415 55	Dogs,	42 40	628 24
Pork, lbs.	70,663	4,442	Guinea lowis,	22	24 12
Pork,	25,561 20	2,783	Heifers,	104	2,155
Game, wild	20	2	Hogs,	6,613 273	8.145
$Vegetable \cdot .$		\$10,599	Hogs,	166	16,000
Beans, bu.	124	554	Milch eows	545	18,040 4,510
string and shell bu. Beet greens, bu. Beets, table bu.	18	27	Oxeu,	50	4,510
Beet greens, bu. Beets, table bu. Cabbage, leads Carrots, bu. Celery, b'nch's Coru, green bu. Conumbers, bu.	132	57	Pigs,	255	11 763
Cabbage, heads	13,405	729	Steers,	44 30	1,104
Carrots, bu. Celery, b'nch's	75 95	36 8	Other animals,	- 50	111
Coru, green	775	639			
Cocumbers bu.	57	38	Fruit Trees and Vin		\$22,652
Dandelions bn.	400 1	3		7,925 169	18,245
Lettuce, heads	50	1	Butternut,	313	27.5 548
Ouions, bu.	19	19	Chestuut,	10	24
Pease, bu.	3 28	3 29	Crab-apple	84	245
Peppers, bu.	1,	1	Hickory,	33 6	55 6
Potatoes, bu.	13.595	6,827	Peach	178	200
	240,740 550	618	Pear,	783 63	1,345 131
Squashes, lbs.	14,525	178	Quince,	133	137
Tomatoes, bu. Turnips, table bu.	143	100 207	Shellbark,	192	607
Turnips, table bu. Not classified,	• 550	835	Walnut,	61 397	154 652
				001	1
Property.	10.000	4 2 2 2			
Land. acres Cultivated:	13,68514	\$202,473	Aggregates.		
Hay (used for), acres Principal crops (used for), acres	2,487	91,274	Duc.Lust.		AT35 903
Principal crops (used for), acres	761	27,252	Products.		\$155,395
Market gardens, acres Orchards, acres	2 41	165 - 2,340	Animal products, Clothing, needle-work, etc., Pairy products, Food products, Greenhouse products, Hothouse and hothed products, Liquors and beverages.		8,386 200
Other cultivated, acres	252	8,170	Dairy products,		49,885 1,825 7
Uncultivated:			Food products,		1,025
Permonent nasture agres	4,9913	53,270	Hothouse and hothed products		2.5
Other unimproved, acres	3551 62	4,955	Liquors and beverages Poultry products,		1,8.2
Unimprovable, acres	62	260	Poultry products,		8,070 10,724
Woodland:			Wood products,	:	10,1-1
Over 50 years' growth, . acres	1,0403,	24,955	Other products,		1.5
Of 50 years or less, acres	3,75912	49,507	Cereals,	:	
Buildings.		\$206,052	Hay, straw, and fodder.	:	45,878 10,677
Dwelling-houses,	134	119,625	Wooden goods, Other products, Cereals, Fruits, berries, and nuts, Hay, straw, and fodder, Meats and game, Vegetables,		10,677
Barns,	148	72,200	Vegetables,		10,590
Carriage-houses	31	3,517	Property.		\$571,170
	6 22	1,350 1,885	Land		262,473
Granaries.		- 1	The first of	•	206,052
Granaries,	23	920	Dulidings,		2011,112
Granaries, Hen-houses, Lec-houses, Onthuriblings	14	535	Buildings, Machines, implements, etc.,		26,821
Granaries,			Buildings, Machines, implements, etc Domestic animals, e.c Fruit trees and vines,		26,821

COUNTY OF WORCESTER. CITY OF FITCHBURG.

PRODUCTS AND PROPERTY.	Quantity	Value	PRODUCTS AND PROPERTY.	Quantity	Value
Products.			Other Products.		\$434
Animal Products.		\$16,918	Chairs, cane seating	5,200	348
Beeswax (sale), lbs.	4	2	Hops, lbs. seeds, garden, field, and	14	3
(use), lbs.	3 60	3S	flower lbs.	163	83
Hides	4	4	Community.		
Honey, lbs. Manure, cords	1,024 2,913	236 16,630	Cereals.		\$6,738
Wool: other than merino			Barley, lbs. Buckwheat, bu.	776 20	707 16
or Saxony, lbs.	36	7	Corn, Indian bu.	7,197	4,524
Clothing, Needle-work, etc.		\$304	Oats, hu.	169 1,567	261 686
Clothing (including "work			Rye, bu.	625	534
on"), Yarn (sale),	10	300 4	Wheat, bu.	10	10
rain (sale), los.	10		Fruits, Berries, and Nuts.		\$19,280
Dairy Products.		\$97,414	Apples, bu.	14,588	5,790
Butter (sale), lbs. (use), lbs.	21,144	6,279	Barberries, bu.	11/2	2
(use), lbs. Cheese (use), lbs.	13,77 <b>7</b> 355	4,088 52	Blackberries, qts. Blueberries, qts.	1,111 48,268	119 4,578
Cream, gals.	457	546	Putternute les	83	70
Milk, gals.	434,223	86,449	Cherries, bu.	84 52	141 151
Food Products.		\$2,557	Cherries, bu. Chestauts, bu. Citron, bs. Crab-apples, bu. Cranberries, bhls. Currants, gts.	120	12
Canned fruit (sale), lbs.	274	25	Crapherries but.	33 9½	37 73
(use), lbs.	9,518 216	954 39	Currants, qts.	1,638	169
Catsup (use), qts. Dried fruit (use), lbs.	25	13	Gooseberries, qts. Grapes,	20	170
Horse radish, grated (sale), bot's lee, tons	20 95	410	Grapes,	179 72,866	179 4,758
Pickles (sale), bbls.	1	11	Mangoes, bu.	110	30
(use), bbls.	3,980	161 826	Melons,	1,952	2,040
Vinegar (sale), gals. (use), gals.	527	113	Plums, bu.	18	72
		00.074	Quinces,	1,415	60 204
Greenhouse Products.		\$2,874	Strawberries, qts.	6,875	790
Flowers, leaves, and vines, cut. Plauts, flowering and other .	_	850 2,024	Huy, Straw, and Fodder.		\$70,696
Hothouse and Hothed Products.		\$577	Hay, clover tons	1371/2	
Cabbage plants,	42,900	151	English tons	2,195	43,160
Celery plants,	1,000	5	meadow tons	178	1,885 240
Tomato plants,	15,905	421	not classified, tons	2732	373
Liquors and Beverages.		\$2,072	Straw, tons Fodder, barley tons	110 80½	1,561 886
Cider (sale), gals.	9,893	999	eorn tons	1.5831	11,993
(use), gals. (ider, boiled (sale), gals.	6,446 803	664 302	dry tons	291½ 274½	3,106 3,808
Wine (sale), gals.	50	105	oat tons	214.72	276
(use), gals.	8	2	Beets (for stock), bu.	1,566	438
Poultry Products.		\$17,978	Turnips (for stock), bu.	3,018	739
Eggs, doz.	53,914	13,135	Meats and Game.	• •	\$12,867
Feathers,	2,105	1,092	Beef, lbs.	86,687	6,071
Poultry, dressed: chickens, lbs.	18,766	3,687	Pork, lbs. Veal, lbs.	60,248 29,222	3,840 2,919
Poultry, dressed: geese, . lbs. Poultry, dressed: turkeys, lbs.	174 100	85 25	Game, wild lbs.	185	27
		ì	Vegetables.		\$25,990
Wood Products. Ashes (sale), bu.	5	\$17,781	Asparagus, b'nch	s 2,094	234
(use),	1,547	334	Beans, bu. string and shell . bu.	216½ 655	584 643
Bark,	300	36 36	Beet greens, bu.	2	2
Chareoal (sale), bu. Firewood (sale), cords	2,435	9,087	Deets, table	1,131	820
(use), cords	1,343	5,212	Cabbage, heads Carrots, bu.	55,035 1,094	3,192 552
Hoop poles (sale),	3,000 7,000	12 34	Cauliflower, heads	431	48
Lumber (sale), M ft.	1041/2	1,479	Celery, b'nch' Corn, green bu.	s 3,913 3,536	385 2,898
(use), M ft. Poles, telegraph	45 60	756 36	Cucumbers, bu.	341	495
Posts, fence (sale),	1,355	149	Dandelions, bu.	22,804 365	228 267
(use),	230	15 626	Horse radish, lbs.	25	3
	2,000		Lettuce, heads Onions, bu.	10,570 509	393 567
Wooden Goods.		\$78	Parsley, bu.	1	2
Axe handles (sale),	20 15	3 4	Parsnips, bu. Pease, bu.	406 18	324 22
Hoops, barrel (sale),	4,000	22	green bu.	1,136	1,194
lloops, nail keg (sale),	6,000	48	Peppers, bu.	32	32
Whipstoeks (use),	5	1	Potatoes, bu.	15,761	6,263

COUNTY OF WORCESTER. CITY OF FITCHBURG — Concluded.

PRODUCTS AND PROPERTY.	Quantity	Value	PRODUCTS AND PROPERTY.	Quantity	Value
Vegetables - Con.			Domestic Animals, etc.		\$74,31
Pumpkins, lbs.	171,275	\$923	Bees (swarms of),	41	19
Rhubarb, lbs.	4,090	79	Bulls,	18	73
Spinach, bu.	196	122	Calves,	156	1,95
Souashes lbs.	90,423	1,338	Colts,	1.3	1,04
Tomatoes bu. Turnips, table bu. Not classified,	1,162	1,131	Dogs,	82	1,13
Turnips, table bu.	1,692	923	Heifers,	144	3.60
Not classified		2,326	Hens and chickens,	7,965	4,20
,		-,	Hogs,	143	1,90
Property.			Horses,	252	25,41
Land. acres	15,060	\$649,107	Milch cows,	741	30,69
Cultivated:	13,060	\$049,104	Oxen,	32	2,25
Hay (used for), acres	2,72614	226,687	Pigeons,	28	
Principal crops (used for), acres	778	71,576	Pigs,	246	1,08
Market gardens, acres	2012	3,360	Pigs,	-	
Nurseries, acres	1112			1	
Orchards	91	9,374	Fruit Trees and Vines.		\$76,47
Orchards, neres Other cultivated, acres	49	2,475		16,118	33,07
otali sammady , neres	13	2,710	Apricot,	17	55,01
Uncultivated:			Butternut,	126	26
Permanent pasture, acres	5,84934	132,788	Cherry,	419	79
Other unimproved, acres	207	7,121	Chestnut,	279	51
Unimprovable, acres	116	535	Crab-apple,	94	17
Mines, quarries, pits, etc., acres	47	3,450	Fig	3	
			Fig	1	Ì
Woodland:			Peach,	7,264	4,34
Over 30 years' growth, . aeres	1,189	66,975	Pear,	4,314	14,39
Of 30 years or less, acres	3,945	123,166	I'lum,	900	1,62
			Quince,	282	50
Buildings.		\$465,159	Shellbark,	9	2
Dwelling-houses,	219	307,700	Walnut,	54	3
Barns,	229	122,450	Grape vines,	10,586	20,68
Carriage-houses,	58	7,095		<u> </u>	
	15	1,550			
Cider mills, Granaries, Granaries, Greenhouses, Hen-houses, Hen-houses, Outbuildings, Sheds, Sheds, Stables,	20	2,240			
Greenhouses,	9	6,100	D - 1 - 4		2204.55
Hen houses,	38	4,371	Products.		\$294,55
Ice-houses,	- 8	103	Animal products		16,91
Outbuildings,	9	825	Clothing, needle-work, etc.,		30
Sheds,	105	7,905	Dairy products,		97,41
Shops,	22	2 790	Food products,		-2,55
Stables,	3	400	Greenhouse products,		2,87
Other buildings,	-	1,300	Hothouse and hotbed products,		57
37 31 Y 1			Liquors and beverages,		2,07
Machines, $Implements$ , etc.		\$39,173	Dairy products, Food products, Food products, Hothouse and hothed products, Liquors and beverages, Poultry products, Wooden goods, Other products		17,97
Carts, wagons, harnesses, etc.,	_	26,069	Wood products, Wooden goods, Other products, Cereals,		17,78
Cultivators,	122	555	Wooden goods,		
Feed cutters.	28	234	Other products,		43
Harrows,	200	1,109	Cereais,		6,73
Hay cutters,	53	163	Fruits, berries, and nuts,		19,29
Hay tedders,	19	594	Marta and gome		70,69
Horse hoes,	S	59	Meats and game,		12,50
Horse rakes	79	1.315	regetables,		25,99
Implements,	-	2,644	Property.		  &1.90 t.00
Manure spreaders,	3	185			\$1,304,22
Mowing machines,	96	2,913	Land,		649,10
Implements, Manure spreaders, Mowing machines, Plows,	334	2,051	Buildings,		465,15
Seed sowers,	27	188	Machines, implements, etc.,		39,17
Threshing machines,	3	43	Domestic animals, etc., Fruit trees and vines,		74,31 76,47
Other machines,	-	1,051			

# COUNTY OF WORCESTER. TOWN OF GARDNER.

Products.  Animal Products.		\$7,854	Food Products. Canned fruit (use), lbs.	429	\$236 57
Calf skins,	27 3 1,442 8	29 7 7,798 6	Ice,	25 23 70 196 321	50 20 7 7 38 57
Dairy Products.		\$40,034	Hothouse and Hothed Products. Tomato plants,	341	\$5 5
Butter (sale), lbs. (use), lbs. Cheese (use), lbs. Cream, gals. Milk, gals.	6,980 4,885 200 120 188,539	1,873 1,052 20 158 36,931	Liquors and Beverages.  Cider (sale), gals. (use), gals. Cider, boiled (use', gals.	2,055 5,784 39	\$499 110 362 27

COUNTY OF WORCESTER. TOWN OF GARDNER -- Continued.

PRODUCTS AND PROPERTY.	Quantity	Value	PRODUCTS AND PROPERTY.	Quantity	Value
Nurscry Products.		\$95	Vegetables — Con.		
Trees, fruit	130 30	65 30	Parsnips, bu.	33	\$15 6
			Pease, bu.  green bu.  green bu.  Potatoes, bu.  Pumpkins, lbs.  Rhubarb, lbs.  Squashes, lbs.  Tomatees, bu.  Turnip, table bu.	201,	21
Poultry Products.	7,211	\$2,054 1,789	l'otatoes, bu. l'umpkins, lbs.	3,417 6,400	1,789 41
Eggs, doz. fancy doz. Manure, hen and bird . bu.	20	25	Rhubarb,	18,000	338 338
Manure, hen and bird . bu. Poultry, dressed : chickens, lbs.	132 800	66 167	Tomatices, bu.	39	49
Poultry, dressed : other than			Turnip , table bu.	119	55
chickens, geese, and turkeys, ibs.	10	7	Property.		
Wood Products.		\$3,878			1.000 02
Ashes (use) hu	99	24	Land. acres Cultivated:	1	\$223,618
Bark, cords Firewood (sale), cords (use), cords Lumber (use), M ft.	23 325	141 1,343	Hay (used for), acres Principal crops (used for), acres	1,133°4 139°4	80,476 10,615
(use), cords	627	2,355	Market gardens acres	1	40
Lumber (use), M It.	1	15	Nurseries, aeres Orchards, acres Other cultivated, acres	91;	2,370
Other Products.		\$304	Other cultivated, acres	8012	5,01.:
Chairs, cane seating bbls!	1	300 4	Uncultivated:	5,1201,	60.00
Circuls.		€619	Permanent pasture, acres Other unimproved, acres	1,141	60,685 12,721
larler hu	118	95	Unimprovable,* aeres	55	-
Buckwheat,   bu.	12½ 595	12 380	Woodland: Over 30 years' growth, acres	501	21,450
pop bu.	14	11	Of 30 years or less, acres	1,647	30,192
Aye, bu.	188 30	90 24	Baildings.		\$102,670
Wheat, bu.	12	7	Dwelling-houses,	72	57,400
Fruits, Berries, and Nuts.		\$2,080	Barns,	111	41,925 1,690
Apples, bu.	5,687	1,663	Outbuildings,	8 5	450
Butternuts, bu.	140	12 10	Slaughter-houses,	3	540
Therries, bu.	1 75	3	Other buildings,	-	315
Sitron, lbs. Strab-apples, bu. Stranberries,	8	4	Machines, Implements, etc.		¥13,893
Tranberries,	13 48	71	Carts, wagons, harnesses, etc.,	-	8,375
Frapes, bu.	19½ 132	43 146	Cultivators,	27 7 77	104 108
'urrants,	40	3	Harrows,	77 12	602 42
	1,297	115	Harrows, Hay cutters, Hay tedders, Horse hoes,	-12	310 34
Hay, Straw, and Fodder.		\$27,700	Horse powers,	3	380
lay, clover tons English tons	15 <sup>1</sup> / <sub>4</sub>	232 19,616	Horse rakes,	23	412 1,209
meadow tons	91½ 14	851 240	Manure spreaders	3 35	210 1,325
not classified, tons	6 3	100	Plows,	134	685
Fodder, barley tons	3612	26 568	Seed sowers,	6	52 45
dry tons	833 11 <sub>2</sub>	4,327 25			
millet	6312 6534	1,077 473	Domestic Animals, etc.	18	\$33,499
Beets (for stock), bu.	239	57	Bulls,	42	770 383
Turnips (for stock), bu.	470		Colts,	8 29	515 336
Meats and Game.		\$4,228	Heifers,	1,677	784 949
Beef, lbs. Mutton, lbs.	32,250 500	2,236 50	Hogs,	96	1,206
Pork, lbs.	30,026	1,825	Horses,	104 407	10,884 14,775
Veal, lbs.	1,155	117	Oxen,	29 115	2,230 385
Vegetubles.		\$2,890	Pigs, Steers, Steers, Steers	8	215
Asparagus, b'nch's Beans, bu.	60 54	6 119	Other animals,	-	67
string and shell . bu. Beet greens, bu.	7 3	18 2	Fruit Trees and Vines.		\$5,268
Beets, table bu.	62	37	Apple,	3,231	4,210
Carrots, heads bu.	3,100 174	212 63	Cherry,	38 12	108 12
Celery, b'nch's	360	82	Peach,	50 278	50 781
	46				
Corn, green bu. Cucumbers, bu. Dandelions bu.	46 8 1	41 13 1	Plum,	6	6 2

<sup>\*</sup> Of no marketable value.

COUNTY OF WORCESTER. TOWN OF GARDNER - Concluded.

PRODUCTS AND PROPERTY.	Quantit	y Value	PRODUCTS AND PROPERTY. Quantity	Value
Aggregates.			Aggregates - Con.	
Products.		\$92,476	Products - Con.	
Annual products,		40,034 236 5	Hay, straw, and fodder, Meats and game,	4,338
Anquors and beverages,		499 95	Property.	8075,949
Poultry products,		2,054 3,878	Land, Buildings, Machines, implements, etc.,	223,615 102,676 13,893
Cercals,		619	Domestic animals, etc.,	

#### COUNTY OF WORCESTER. TOWN OF GRAFTON.

Products.	1		Cerculs.		\$10,99
Animal Products.		\$20,931	Barley, bu.	1.091	58
Beeswax (sale), lbs.	17	6	Buckwheat, bu.	255	25
(use),	5	2	Corn, Indian bu.	13,754	8,10
Talf object	7	10	pop bu.	129	25
Hilms	2	10	Oats, pop bu.	2,074	87
Hides,	545	109	Rive, bu.	935	73
Manuro cords	4,110	20,690	Wheat, bu.	35	3
Wool: other than merino	4,110	20,000	•		}
or Saxony, Ibs.	630	108	Fruits, Berries, and Nats.		\$6,27
		ATT 101	Apples, bu.	5,186	2,52
Pairy Products.		\$71,484	Barberries, bu.		_
Butter (sale), lbs.	8,924	2,678	Blackberries, qts.		1 3
(use), lbs.	9,719	2,763	Blueberries, qts. Butternuts, bu.		1 5
'ream, gals.	470	887	Butternuts, bu. Cherries, bu.	59 31	3
Milk, gals.	423,333	65,656	Chestnuts, bu.	1	
	1		Citron lbs	2,020	13
Food Products.		\$1,136	Chalmannia in 108	2,020	1.3
Canned fruit (sale), lbs.	1,000	125	Citron, lbs. Crab-apples, bu. Cranberries, bbl.	101	60
(use), lbs.			Currants,	428	0
Catsup (use), qts.	1,077		Gooseberries	20	-
Dried fruit (sale), lbs.	50	1 5	Gooseberries,	255	4.5
	25		lbs.	2,075	1 3
ce, tons Pickles (use), bbls.	412	19	Huckleberries, qts.		1
inegar (sale), gals.	3,100	598	Melons,	250	
(use), gals.	313	122	Pears bu.	645	St
,,			Plums, bu. Quinces, bu. Raspberries, qts.	28	1
77 (2 1 77 (4 1 7) 2 (-		5010	Quinces, bu.	7	9
Hothouse and Hotbed Products.		\$312	Raspberries, gts.		10
Cabbage plants,	11,000	270	Shellbarks, bu.	31	
Tomato plants,	2,100	42	Strawberries, qts.		60
•			Thimbleberries, qts.	82	
Liquors and Beverages.		\$934			
Cider (sale), gals.	2,970	280	Hay, Straw, and Fodder.		\$59,93
(use) gals.	6,400	592	Hay, clover ton	149	2,37
Cider (safe), (use), (use), (use), (gals.         Perry (sale), (gals.         Wine (use), (use), (gals.	280	34	English ton		56,20
Wine (use) gals.	26	28	mendow ton	1011	
	1 -0		nullet ton	51	7,
		4	not classified ton	67	74 70
$Poultry\ Products.$		\$5,614	ntillet ton not classified, . ten Straw, ton Fodder, barley fon corn . ton	954,	1.07
Eggs, doz.	19,470	3,985	Fodder, barley ton	68	93
fancy doz.	30	25	corn ton	843 %	7.90
Feathers, lbs.	10	1	oat ton	3094	2.63
Engs, doz. fancy doz. Feathers, lbs. Manure, hen and bird bu	278	122	rye tom	53	7 1
Poultry, dressed "cluckens, 1bs.	7,650	1,477	Beets (for stock) bu.	123	4
Poultry, dressed:turkeys, . lbs.	20	4	Turnips (for stock), bu.	3,627	64
Wood Products.		\$11,180	Meats and Game.		\$9,30
	1	1 1			
	557 1,466	5 100	Beef, lbs.	64,991	4,12
Firewood (sale), cords (use), cords	980	5,403 3,676	Mutton,	9,020	1,11
Joon poles (sale)	4,000	3,676	Pork,	61,972	3,41
umbar (sala) M ft	245		Veal, lbs.	6,905	61
Acop poles (sale),	8	126	Vegetables.		\$19,99
Posts fence (sale).	1,210	152			
(use),	550	25	Asparagus, b'ne	h's 2,015	14
Railroad sleepers,	3,293	1,232	Beans bu.	177	3.7
controdu sicepers,	0,200	ئەن ئەر 1	string and shell . bu.	109	11
Other Products.		\$3	Beet greens, bu.	6	
		200	Beets, table bu.	242	13
Soft soap (use), bbls.	1	3	Decta, table bu.	ls 52,970	1.,

# ${\tt AGRICULTURAL\ PRODUCTS\ AND\ PROPERTY-Continued}.$

COUNTY OF WORCESTER. TOWN OF GRAFTON - Concluded.

PRODUCTS AND PROPERTY.	Quantity	Value	PRODUCTS AND PROPERTY.	Quantity	Value
Vegetables - Con.	Ì		Machines, Implements, etc Con.		
Carrots, bu.	203	\$97	Seed sowers,	8	\$48
Cauliflower, heads	32	7	Other machines,	-	95
Celery, b'nch's		192		1	
Corn, green bu.	763	499	Domestic Animals, etc.		\$76,323
Cucumbers, bu.	\$91 5,200	427 20	Bees (swarms of),	31	1
Dandelions, bu.	5,200	5	Bulls,	51	159 2,640
Lettuce, heads	1,420	45	Calves.	229	1,821
Onions, , , , bu,	1,154	1,238	Colts,	12	682
Parsnips, bu.	87	62	Dogs,	39	332
Pease, bu.	1	1	Ducks,	185	154
green bu.	276	359	Guinea fowls,	10	1
Peppers, bu. Potatoes, bu. Pumpkins, lbs. Rhubarb, lbs. Spinach, bu.	15.501	9,143	Heifers,	237	4,647
Potatoes, bu. Pumpkins, lbs.	15,584 142,100	799	Hogs,	5,921 200	2,213 2,116
Rhubarb, lbs.	1,050	17	Horses.	222	19,715
Spinach, bu.	16	9	Horses, Lambs, Milch cows,	35	165
Squashes, lbs.	67,250	762	Milch cows,	957	36,761
Pumpkins, lbs. Rhobarb, lbs. Spinach, bu. Squashes, lbs. Tomatoes, bu. Turnivs table	378	206	Oxen,	45	2,880
Turnips, table bu. Not classified,	732	307	Pigeons,	12	3
Not classified,	-	965	Pigs, Sheep: other than merino or	284	1,108
		1 !	Saxony,	68	452
Property.			Steers,	14	431
Land. acres	14.063 1/2	\$453,695	Turkeys,	10	17
Cultivated:	,,2	,	Other animals,		20
Hay (used for), acres	2,46112				
Principal crops (used for), acres	97314	41,935	Fruit Trees and Vines.		\$40,688
Market gardens, acres	2132	1,600	Apple,	13,861	26,772
Orchards, acres Other cultivated, acres	116 695	6,135	Butternut,	139	255
Other cultivated, acres	095	25,756	Cherry,	106	387
Uncultivated:			Chestnut,	106	180
Permanent pasture aeres	5,394	156,941	Crab-apple,	132	181
Other unimproved, acres	243	5,810	Hickory,	5 179	188 3,158
Unimprovable, acres	269	3,895	Peach,	5,172	3,590
		] !	Pear,	2,226 380	1,646
Woodland:	70	- 0:0	Quince,	303	269
Over 30 years' growth, acres	3,8114	7,950	Shellbark,	281	443
Of 30 years or less, acres	5,011/4	91,864	Walnut,	91	205
Buildings.		\$282,383	Grape vines,	6,595	3,414
Dwelling-houses,	171	175,960			
Barus,	164	90,263	A		ĺ
Carriage houses,	32	3,915	Aggregates.		
Cider mills,	4	620	Products.		\$218,022
Granaries,	36	5,205			1
Hen-houses,	13	140	Animal products,		20,931
Outbuildings,	16 27	1,365 1,865	Dairy products,		71,484 1,136
Shops,	18	1,095	Hothouse and hothed products,		312
Other buildings,	10	1,655	Liquors and beverages.	•	934
5 (12c) 5 (11 11 11 15 15 15 15 15 15 15 15 15 15 1		1,000	Poultry products		5,614
Machines, Implements, etc.		\$29,896	Wood products,		11,180
Carts, wagons, harnesses, etc.,	_	19,135	Other products,		3
Cultivators,	124	545	Cereals,		19,887
Feed cutters.	27	315	Fruits, berries, and nuts,		6,270
Harrows,	137	1,044	Hothouse and hothed products, Liquors and beverages, Poultry products, Wood products, Other products, Cereals, Fruits, berries, and nuts, Hay, straw, and fodder, Meats and game, Vecetables		59,952 9,327
Hay cutters,	37	147	Meats and game,	• •	19,992
Hay tedders,	23	585	, egotables,		10,002
Horse noes,	18	101	Property.		\$882,985
Horse rakes	6 71	320 1,087	Land,		453,695
Implements.	1 1	2,455	Enitdings,		282,383
Manure spreaders.	3	225	Machines, implements, etc.,		29,896
Harrows, Hay cutters, Hay tedders, Horse hoes, Horse powers, Horse rakes, Horse rakes, Manure spreaders, Mowing machines, Plows,	78	2,477	Domestic animals, etc.,		76,323
	286	1,317	Fruit trees and vines,		40,688
Plows,	280	1,014			<b>1 2</b> 0,000

#### COUNTY OF WORCESTER. TOWN OF HARDWICK.

Products.  Animal Products.	\$1	Animat Products - Con. Pelts,	25	\$17
Beeswax (use), lbs.	3 590	Wool, Saxony lbs. Wool: other than merino	10	2
Candles (sale), lbs. (use), lbs.	196 404	21 or Saxony, 108.	397	80 <b>\$</b> 511
Hides,	273	63 Hats (including "work on"),	5,845	505
Manure, cords	2,6581/2	9,395 Mittens (sale), pairs	4	6

COUNTY OF WORCESTER. TOWN OF HARDWICK — Continued.

PRODUCTS AND PROPERTY.	Quantity	Value	PRODUCTS AND PROPERT	ry.	Quantity	Value
Dairy Products.		\$57,795	Fruits, Berries, and M	Tuts.		\$15,121
Butter (sale), ibs.	30,873	7,940		bu.	56,276	11,969
(use), lbs. Cheese (sale), lbs.	11,336 19,413	2,785 1,680		bu. qts.	319	34
(use), lbs.	1,688	166		qts.	715	70
Milk, gals.	468,279	45,224	Butternuts,	bu.	91½ 19½	41
Food Products.		30 990		bu. bu.	191 <sub>2</sub> 181 <sub>3</sub>	39
	ļ ·	\$2,339	Citron,	lbs.	162	24 11
Canned fruit (sale), lbs. (use), lbs.	5,127	10 593	Crab-apples,	bu.	149	127
Catsup (use), qts.	110	36		bbls.	31/2	19
Dried fruit (use), lbs.	1,574	137		qts. qts.	499 10	51 1
Horse radish, grated (use), bot's	32 222	618	Grapes,	bu.	1,2041/2	819
Ice, tons Maple molasses (sale), . gals.	891/2	76	Huckleberries,	qts.	776	67
(use), gals.	13412	154	Melons,	bu.	604 349½	48 342
Maple sugar (sale), lbs.	306	31	Plums.	bu.	551	1,090
Pickles (sale), bbls. (use), bbls.	218 10	11 73	Oninces	bu.	112	5
Vinegar (sale), gals.	1,748	266		qts.	10 34	1 68
(use), gals.	1,808	329	Strawberries.	bu. qts.	1,804	296
Greenhouse Products.		\$11	Thimbleberries,	qts.	35	3
			How Stown and Full	7		Acc 610
Plants, flowering and other .	_	11	Hay, Straw, and Fode			\$66,312
Hothouse and Hothed Products.		\$25		tons tons	2,88334	2,557 $47,930$
Cabbage plants,	1,367	9		tons	57532	5,014
Tomato plants,	629	16	millet	tons	18	280
•				tons	8334	834
Liquors and Beverages.		\$3,097		tons tons	140 6	1,564 70
Cider (sale), gals.	28,655	1,485		tons	55412	4,325
(use), gals. Cider, boiled (sale), gals.	16,813 20	834 5		tons	10912	77
Cider, boiled (sale), gals	203	159		tons tons	1853 991 <sub>4</sub>	2,095 974
Wine (sale), gals.	230	320		bu.	348	117
(use), gals.	487	294		bu.	2,554	475
Nursery Products.	١	\$760	Meats and Game.			\$14,432
Trees, fruit	415	760		lbs.	88,329	5,739
11000,11010	110	,,,,		lbs.	1,864	160
Poultry Products.		\$5,260	Pork,	lbs.	76,234	4,629
Eggs, doz.	14,061	2,975	Veal,	lbs.	42,379	3,904
faney doz.	$\frac{41_{2}}{51}$	6 5	Vegetables.			\$10,754
Feathers, lbs. Manure, hen and bird . bu.	1,221	579	,	b'nch's	525	32
Poultry, dressed : chickens, 1bs.	8,566	1,440	beans,	bu.	160%	273
Poultry, dressed: turkeys, . 1bs.	1,274	255	string and shell .	bu.	8412	95
Wood Products.		\$14,375	Beet greens,	hu. bu.	3 1813 <u>4</u>	2 105
	171	26		heads	4,983	290
Ashes (sale), bu. (use), bu.	2,491	405	Carrots,	bu.	4031/2	185
Fence rails (use),	200	5		heads b'nch's	25 105	5 13
Firewood (sale), cords	904	2,589	Corn, green	bu.	43013	353
Lumber (sale), cords  Lumber (sale),	2,242 226	7,502 2,209	Cucumbers,	bu. /	$260^{+2}$	219
(use), M it.	52	408	Lettuce,	heads	1,518 360	14
Posts, feuce (sale)	125	27		bu.	451	509
(use), Railroad sleepers,	· 162	14 1,190		bu.	82	67
	.,,			bu.	$\frac{4^{1}i}{103}$	10 136
Wooden Goods.		\$31		bu.	12,377	6,000
Axe handles (sale),	25	6	Pumpkins,	lbs.	294,075	603
Ox-bows (sale), pairs	24 1	7 1		b'nch's lbs.	$\frac{25}{3,350}$	1 70
Ox-bows (sale), pairs (use), pairs	5	5	Rhubarb,	lbs.	21.920	270
Ox-yokes (use),	6	12	Tomatoes,	bu.	96612	860
Other Products.		\$82		bu.	244	105 523
		-	Not classified,	.	- 1	****
	1,300	39 5	_			
Corn, broom lbs.	17		Property.			
	17 14	38				
Corn, broom lbs. Hops, lbs. Soft soap (use), bbls.	14		Land.	aeres	23,21778	\$365,507
Corn, broom lbs. Hops, lbs. Soit soap (use), bbls.	. 14	\$11,755	Cultivated :			
Corn, broom lbs. Hops, lbs. Soft soap (use), bbls.  Cereals.  Barley, bu.	14 	\$11,755 198	Cultivated: Hay (used for),	acres	4,1345	106,088
Corn, broom lbs. Hops, lbs. Soft soap (use), bbls.	276 2871 <u>2</u> 13,863	\$11,755	Cultivated: Hay (used for), Principal crops (used for),	acres	4,1345 <sub>8</sub> 1,0885 <sub>8</sub> 15 %	
Corn, broom . lbs. Hops, lbs. Soit soap (use), . bbls.  **Cereals**  Barley,	276 2871/2 13,863 661/2	\$11,755 198 217 8,007 69	Cultivated: Hay (used for), Principal crops (used for), Market gardens, Nurseries,	acres acres acres	$\frac{4,13456}{1,08856}$ $\frac{15 \%}{134}$	106,088 24,607 650 14
Corn, broom	14 	\$11,755 198 217 8,007 69 2,377	Cultivated: Hay (used for), Principal crops (used for), Market gardens, Nurseries, Orchards,	acres acres acres acres	$4,134\frac{5}{8}$ $1,088\frac{5}{8}$ $15\frac{7}{4}$ $13\frac{7}{4}$ $198\frac{7}{4}$	106,088 24,607 650 14 6,881
Corn, broom . lbs. Hops, lbs. Soit soap (use), . bbls.  **Cereals**  Barley,	276 2871/2 13,863 661/2	\$11,755 198 217 8,007 69	Cultivated: Hay (used for), Principal crops (used for), Market gardens, Nurseries, Orchards, Seed gardens,	acres acres acres	$\frac{4,13456}{1,08856}$ $\frac{15 \%}{134}$	106,088 24,607 650 14

County of Worcester. Town of Hardwick—Concluded.

PRODUCTS AND PROPERTY.	Quantity	Value	PRODUCTS AND PROPERTY.	uantity	Value
Land - Con.			Domestic Animals, etc.—Con.		
Uncultivated:			Milch cows,	1,040	\$40,462
Permanent pasture, acres	9.568	\$126,502	Oxen,	100	7.182
other unimproved, acres	0.0013/	19,003	Pigs,	332	781
nimprovable, acres	54318	452	Steers.	23	1,375
emmprovable, deres	1 010/8	102	Turkeys,	97	149
Woodland:			Other animals	_	10
over 30 years' growth, acres	1,543%	40,030	, , , , , , , , , , , , , , , , , , , ,		-
Of 30 years or less, acres	3,74314		Fruit Trees and Vines.		\$21,309
Buildings.		\$287,200		16,962 791	15,471 639
· ·	1		Butternut,	191	228
Owelling-houses,	211	164,450	Cherry,	$\frac{192}{332}$	539
Barns,	237	101,020		332 145	939 828
Carriage houses,	51	5,945	Crab-apple,	145 81	525 150
'ider mills,	8 20	1,850	Peach,	1,872	1.038
Franaries,		1,475	Pear,	967	877
frist and saw mills,	5 25	4,300 995	l'lum,	212	15:
ce-houses,	25		Quince,	102	69
Outbuildings,	47	2,325	Shellbark,	162	326
neas,	15	1,345	Walnut,	839	725
shops,			Grape vines,	1,188	774
Slaughter-honses,	3	475	Grape vines,	1,100	114
Other buildings,	_	1,275			
Machines, Implements, etc.		\$20,509	Aggregates.		
Carts, wagons, harnesses, etc.,	-	11,874	Products.		\$214,027
Cultivators,	93	875			1"
Feed cutters,	27	133	Animal products, Clothing, needle-work, etc., Dairy products,		11,36
Harrows,	117	665	Clothing, needle-work, etc.,		511
Hay cutters,	61	220	Dairy products,		57,795
Hay tedders,	17	365			2,530
Horse hoes,	24	96	Greenhouse products,		1
Horse rakes,	64	1,025	Hothouse and hothed products, .		25
Implements,	-	2,080	Liquors and beverages,		3,097
Implements,	3	175	Nursery products,		760
Mowing machines,	68	2,006	Poultry products,		5,260
Plows,	344	1,415	Wood products,		14,37
Seed sowers,	3	20	Wooden goods,		31
Other machines,	-	60	Other products,		8:
	1		Cereals. Fruits, berries, and nuts, Hay, straw, and fodder,		11,75
Domestic Animals, etc.		\$93,248	Fruits, berries, and nuts,		15,121
Bees (swarms of),	96	348	Hay, straw, and fodder,	• •	66,31
Bulls,	63	1,520	Meats and game,		14,439
Calves,	262	2,254	Vegetables,		10,75
Polts,	21	1,890			4805 55
Dogs	72	258	Property.		\$787,778
Dogs,	271	6,162	Land,		365,50
Hens and chickens,	5,627	2,799	Land,		287,200
Hogs	196	3,399	Machines, implements, etc.,		20,509
Horses,	268	24,505	Domestic animals etc		93,249
HUIPUR,		155	Domestic animals, etc., Fruit trees and vines,		21,309
Lambs,	29				

#### COUNTY OF WORCESTER. TOWN OF HARVARD.

Products.  Animal Products.  Calf skins,	27 83 81 245	\$18,424 26 14 241 44	Food Products — Con.  Dried fruit (sale), lbs. (use), lbs. Ice, tons Pickles (sale), bbls. (use), bbls.	25 100 440 1 7	\$3 4 860 16 43
Honey, lbs. Manure, cords Wool: other than merino or Saxony, lbs.	3,641 282	18,036 63	Vinegar (sale), gals. (use), gals.	382 682	69 135
Clothing, Needle-work, etc. Mats (safe),	269	\$110 110	Hothouse and Hotbed Products. Cabbage plants,	13,000 8,012	\$61 48 13
Dairy Products.         Butter (sale), lbs. (use), lbs.         Cream, gals.         Milk, gals.         Food Products.	20,865 15,040 221 466,414	\$55,700 5,031 3,732 176 46,761 \$3,286	Liquors and Beverages.  Cider (sale), gals.	2,526 5,987 8 40 10	\$864 208 543 5 100 8
Canned fruit (sale), lbs. (use), lbs. Catsup (use), qts.	40 11,689 99	2,126 20	Nursery Products. Trees, fruit	200	\$200 200

COUNTY OF WORCESTER. TOWN OF HARVARD -- Continued.

PRODUCTS AND PROPERTY	. Quantity	Value	PRODUCTS AND PROPERTY.	Quantity	Value
Pultry Products.		\$10,256	Meats and Game.		ε 10,757
Eggs, d	oz. 32,427	9,443	Beef,	65,101	4,880
Featners,	is. 8	1.000	Pork,	61.907	2,881
Manme, hen and bird . b Poultry, dressed ; chickens, 11		1,080 2,696	Veal, lbs.	7507	7,996
Poultry diesed turkeys. Il		16	Γegetables.		₹13,702
Poultry, dressed ; other than			Asparagus, b'uch's	1,2 0	130
chickens, geese, and tur- keys,	is. 120	19	Beans, bu.	472	930 356
			string and shell bu. Beet greens, bu.	270	1
Wood Products.		\$13,320	I Proste table 10	155	81
Ashes (sale), h	u. 20	5	Cabbage, heads	10,850	628 49
Fence rais (use), b		667	Carbiage   Braus   Carrots   bu.   Carlillower   bu.   Carlillower   bu.   Carlillower   bu.   Chiccory   bu.   Chiccory   bu.   Corn, green   bu.   Cucumbers   bu.	1)	1
Fence rans (18c), e. Firewood (sale), (18c), c. (18c), for the control of the con	ords 427	1,182	Celery, b'nch's	10	10
tuse),	ords 1,410	4,620 21	Chiccory, los.	3.7	100 205
Lumber sale)	. 600 1 ft. 535	5,855	Cucumbers,	2.8	251
use', M	ft. 803	853	1	1000	49
Posts, fence sale,	. 8)	8 20	Horse radish, lbs.	5 20	1
Railroad sleeners.	122	59	Onions hears	152	241
	1		Lettuce, leads Onions, ba. Pursnips, bu.	65	61
Wooden Goods.		\$295	Pease, bu.	81	110
Brooms (sale),	. 1,146	276	Parsnips,         bu.           Pease,         bu.           green         bu.           Poppers,         bu.           Potatoes.         1 in.           Pumpkins,         lbs.           Rhubarb,         lbs.           Squashes,         lbs.           Tomatoes,         bu.           Turnips, table         bu.           Not classified,         bu.	81	7
Hoops, half barrel (sale), .	2,500	13	Potatoes,	14,713	7,882
Hoops, nail keg (sale), .	1,400	6	Pumpkins, lbs.	53,240	245
Other Products.	]	\$1,012	Khubarb, , ibs.	1,450	26 282
Hops,	s. 40	10	Tomatoes, bu.	576	363
Roots and herbs, medicinal			Turnips, table . , . bu.	590	113
and aromatic Soft soap (use), b	bls. 1	1,000	Not elassified,	-	2,018
cont soup (usc),	1	-			
Cereals.		\$8,675	Property.		
Barley, b		219	Land. acres	17, 7923	<4 <b>\1,</b> \$86
Buckwheat, b Corn, Indian b		7,496	Cultivated:		
pop b		472	Hay (used for), acres	3,488 L 720 L	172,008
Oats,		204	Principal crops (used for), acres Market gardens, acres	12 1	54,914 955
Rye, b Wheat, b		252 20	Nurseries, acres	4	800
Wileat,	2.9	-0	Orchards, acres Other cultivated, acres	1821, 3./81,	12,217
Fruits, Lerries, and Nut	s	\$18,315		3.71	16,838
Apples, b		7,995	Uncultivated: Permanent pasture, aeres	6,616	115,187
Barberries, b Blackberries, q		1,723	Other unimproved, acres	1 520 %	4,868
Blueberries, q		218	Unimprovable, acres	3,301	685
Butternuts b	u. 126	69	Woodland:		
Cherries, b Chestnuts, b	u. 81 <sup>1</sup> u. 138 <sup>1</sup>	201	Over 30 years' growth, acres	1,114%	56,848
Crab-apples, b	u. 21	16	Of 30 years or less, acres	4,342	67,066
Cramberries, b	bls.   194	1,000	Buildings.		\$405,928
Currants, q Gooseberries, q	ts. 2,518	228	Dwelling-houses,	231	287.950
Grapes,	u. 1 256	228	Barns,	2.1	129,133
]1	s. [127.877]	2,518	Carriage-houses,	53	8,545
Huckleberries, q Melons,		225 23	Cider mills,	15	6,960 720
Peaches, b	u. 235	3	Hen-houses,	20	1,545
Pears, b	u. 1,085	1,049	Ice-houses,	11	860
Plums b		23	Outbuildings,	63 79	8,165 5,495
Quinces, b Raspberries, q		59 722	Sheds,	1 31	5,050
Shellbarks b	u. 124	163	Stables,	5	900
Strawberries, q		947	Storehouses,	11	805 1 500
Thimbleberries, q		127	Other buildings,	_	1,500
Hay, Straw, and Fodder		\$65,556	Machines, Implements, etc.		\$41,161
Hay, clover to		1,722	Carts, wagons, harnesses, etc.,		27,152
English te		45,319	Cultivators,	169	619 170
mundows		734	llarrows,	218	1,257
meadow to		2,418	Hay cutters.	55	145
millet to			Hay tedders,	21	561
millet to	ns 34	404	Howas boos		
millet to not classified, to Straw, to Fodder, barley to	ons 24 ons 29	301	Horse boes,	6 8	33 465
millet to	ons 34 ous 29 ons 998		Horse hoes,		465 1,518
millet	ons 34 20 ons 29 ons 344 ons 357	301 3,156 1,790 4,064	Horse hoes, Horse powers, Horse rakes, Implements,	103	465 1,519 3,636
millet	ons   34 ons   29 ons   998 ons   344 ons   357 ons   20	301 3,156 1,790 4,064 216	Horse hoes, Horse powers, Horse rakes, Implements, Manure spreaders,	103 	465 1,518 3,636 200
millet	ous 34 ous 29 on4 998 ons 344 ous 357 ons 20 on. 307	301 3,156 1,790 4,064	Horse hoes, Horse powers, Horse rakes, Implements,	103	465 1,519 3,636

#### COUNTY OF WORCESTER. TOWN OF HARVARD - Concluded.

PRODUCTS AND PROPERTY.	Quantity	Value	PRODUCTS AND PROPERTY. Quantity	Value
Machines, Implements, etc.—Con. Seed sowers,	11 _	\$51 376 \$89,807	Fruit Trees and Vines — Con.   Shellbark,	\$1,034 91 9,821
Bees (swarms of),	44 47 248	212 1,074 2,427		
Calves. Colts, Dogs, Ducks, Heifers, Heifers, Hens and chickens, Hogs, Horses, Milch cows, Oxen, Pigeons, Pigs, Other animals, Fruit Trees and Vines. Apple. Butternut,	5 92 25 211 9,664 264 288 1,138 28 89 190	2,421 2,525 881 10 4,074 4,604 3,218 27,016 42,581 2,145 572 632 \$124,219 73,611 3,511 1,339	Products.  Animal products, Clothing, needle-work, etc., Dairy products, Food products, Hothouse and hotbed products, Liquors and beverages, Nursery products, Poultry products, Wood products, Wood products, Wooden goods, Other products, Cereals, Fruits, berries, and nuts, Hay, straw, and fodder, Meats and game, Vegetables,	\$229,533 18,424 110 55,700 3,286 61 864 200 13,256 1,012 8,675 18,315 65,556 16,757 13,702
Cherry, Chestnnt, Crab-apple, Hickory, Peach, Pear, Plum, Quince,	1,366 82 27 13,743 1,877 247 186	1,539 4,782 84 145 22,400 4,113 236 212	Property.  Land, Buildings, Machines, implements, etc., Domestic animals, etc., Fruit trees and vines,	\$1,143,001 481,886 405,928 41,161 89,807 124,219

# County of Worcester. Town of Holden.

\$1,818		Liquors and Beverages.			Products.
589	6,021	Cider (sale), gals.	\$9,800		Animal Products.
1,107	11,250	(use), gals.	90	107	Calf skins,
90 26	109 26	Cider, boiled (sale), gals. Wine (sale), gals.	20	165	Candles (use), lbs.
-6	4	(use), gals.	85	10	Hides,
	1	(1100),	50	210	Honey, lbs.
\$210		Nursery Products.	9,588	2,427	Manure, cords
210	220	Trees, fruit	- 1	2	Pelts,
210	220	Trees, fruit	15	62	or Saxony, lbs.
\$8,918		Pouttry Products.	\$121		Clothing, Needle-work, etc.
6,688	27,060	Eggs, doz.	106	211	Carpeting, rag (sale), yds.
5	7	faney doz.			Clothing (including "work
611	10 1,496	Feathers, lbs. Manure, hen and bird . bu.	15	-	on"), · · · ·
1,568	8,030	Poultry, dressed : chickens, lbs.	\$47,548		Dairy Products.
´ 33	194	Poultry, dressed: geese, . lbs.	7,457	29,187	
5	25	Poultry, dressed: turkeys, . lbs.	3,693	14,403	Butter (sale), lbs. (use), lbs.
		Poultry, dressed : other than chickens, geese, and tur-	8 1	100	Cheese (sale), lbs.
7	35	keys, lbs.	8	40	(use), lbs.
		KC, 8,	125	135	Cream, gals.
\$24,253		Wood Products.	36,257	277,392	Milk, gals.
3	10	Ashes (sale), bu.	\$1,611	l !	Food Products.
583	1,957	(use), bu.	11	70	Canned fruit (sale), lbs.
9,734	3,506	Firewood (sale), cords	831	5,955	(use), lbs.
5,511	2,024	(use), cords	4	15	Catsup (use), qts.
6,849 130	$\frac{6201_{2}}{111_{4}}$	Lumber (sale), M ft.	30	25 24	Dried fruit (sale), lbs.
57	310 2	(use), M ft. Posts, fence (sale),	10	113	Ice, tons Pickles (use), bbls.
9	75	(use),	295	1.645	Vinegar (sale), gals.
1,377	3,852	Railroad sleepers,	427	2,255	(use), gals.
\$8		Wooden Goods.	\$350		Greenhouse Products.
8	13	Barrels, eranberry (sale),	200	-	Flowers, leaves, and vines, ent .
	10	Barrels, eramoerry (sale),	150	-	Plants, flowering and other .
\$12		Other Products.	\$112		Hothouse and Hothed Products.
9	36	Hops, lbs. Seeds, garden, field, and	16	2,700	Cabbage plants,
3	.	Seeds, garden, field, and	40	6,000	Celery plants,
٥	5	flower lbs.	56	2,050	Tomato plants,

COUNTY OF WORCESTER. TOWN OF HOLDEN—Continued.

PRODUCTS AND PROPERTY.	Quantity	Value	PRODUCTS AND PROPERTY.	Quantity	Value
Cereals.		\$5,978	Property.		
Barley, bu.	107	93	Land. acres	19,982	\$344,73
Buckwheat, bu.	117	96	Cultivated:		
Corn, Indian bu.	7,319	4,275	Hay (used for), acres	2,453	83,72
pop bu.	267	418 625	Principal crops (used for), acres	65813	22,51
Oats, bu. Rve bu.	1,282 679	469	Market gardens, acres Orchards, acres	71. 411.	72. 2,73
Wheat, bu.	1 2	102	Orchards, acres Other cultivated, acres	323	10,68
Fruits, Berries, and Nuts.		\$6,780	Uncultivated:	7,51713	87,19
			Permanent pasture, acres Other unimproved, acres	837	7,42
Apples, bu.	7,977 761	3,130 80	Unimprovable, acres	105	56
Blackberries, qts. Blueberries, qts.	11,398	1,049	Mines, quarries, pits, etc., . acres	34	15
Butternuts, bu.	15	11			
Cherries, bu.	81	59	Woodland:		
Chestnuts, bu.	10	34	Over 3) years' growth, acres	2,409	55,06
Crab-app'es, bu.	63	$\begin{array}{ccc} & 64 \\ 182 \end{array}$	Of 30 years or less, acres	5,62914	73,94
Cramberries, bbls. Currants, qts.	512	50		i	2100.01
Gooseberries, qts.	80	s	Buildings.		\$192,21
Grapes, bu.		450	Dwelling-houses,	223	128,35
lbs.	603	35	Barns,	223	56,37
Huckleberries, bu.	1,823 476	174 474	Carriage-houses,	13	1,10 87
	1313	43	Granaries,	6	50
Plums, bu. Quinces, bu.	12	38	Ice-houses,	6	46
Raspberries, qts.	325	44	Outbuildings,	23	1,34
Shellbarks, bu.	10	15	Sheds,	16	53
Strawberries, qts. Thimbleberries, qts.	8,971 240	816 24	Shops,	14	90 1,72
			Machines, Implements, etc.		\$32,90
Hay, Straw, and Fodder.		\$43,331		1 '	
	1101	0.011	Carts, wagons, harnesses, etc.,	125	25,10 50
Hay, clover tons English tons	119 <sup>1</sup> , 1,556	$2,911 \\ 28,590$	Cultivators,	114	9
meadow tons	380	3,280	Harrows,	164	72
millet tons	27	347	Hay cutters,	66	21
not classified, tons	5	42	llorse hoes,	18	11
Straw, tons	5112	770 169	Horse rakes,	55	83 1,67
Fodder, barley tons corn tons	33 461	2,512	Implements,	65	1,60
eattons	287	3,103	Plows,	319	1,38
rye tons	2912	334	Seed sowers,	6	2
Beets (for stock), bu.	212	83	Other machines,	-	50
Turnips (for stock), bu.	4,655	1,100			453.43
			Domestic Animals, etc.		\$52,41
Meats and Game.	• •	\$6,634	Bees (swarms of),	30 29	10
Beef,	16,454	1,065	Bulls,	137	1,10
Mutton,	100	1,000	Colts,	15	99
Pork,	53,845	3,317	Dogs,	89	70
Veal,	30,662	2,232	Ducks,	45	2
Game, wild lbs.	40	10	Geese,	16 184	3,13
	1	1	Heifers,	8,619	4,37
Vegetables.	1	\$16,091	Hogs,	129	1,63
	1		Horses,	238	18,46
Asparagus, b'ne	ı's 386	21	Lambs,	18	10.00
Beans, bu.	203	405	Milch cows,	531	18,62 1,44
string and shell . bu	295 19	288	Oxen,	24 136	61
Beet greens, bu. Beets, table bu.	226	123	Pigs,	100	"
Cabbage, head		1,871	Saxony,	9	1
Carrots, bn.	657	298	Steers,	9	23
Celery, b'nc		49	Other animals,	-	1 5
Corn, green bu.	883	712			
Cucumbers, bu.	61 3,100	52 30	Fruit Trees and Vines.		\$19,79
Lettuce, head	s 112	5	Apple,	11,310	12,30
Onions, bu.	226	209	Apricot,	6	
Parsnips, bn.	125	94	Butternut,	20 280	30
Pease, bu.	393	9 420	Cherry,	143	15
green bu. Potatoes, bu.	16,939	8,784	Crab-apple,	95	ii
Pumpkins, lbs.	232,900	645	Mulberry,	7	1
Radishes, b'uc	h's 10	1	Nectarine,	14	
Rhubarb, lbs.	3,120	62	Peach	5,173	3,25
Squashes, lbs.	53,958	739	Pear,	1,700	2,02
Tomatoes, bu.	498 664	320 272	]  Plum,	258 240	35 20
		1 2/2	Quince,		
Turnips, table bu. Not classified,	001	673	Grape vines,	790	81

COUNTY OF WORCESTER. TOWN OF HOLDEN—Concluded.

PRODUCTS AND PROPERTY.	Quantity	Value	PRODUCTS AND PROPERTY.	Quantit	Value
Aggregates.			Aggregates-Cor	1.	
Products.		\$170,575	Products - Con.		
Animal products, Clothing, needle-work, etc., Dairy products, Food products, Greenhouse products, Hothouse and hothed products, Liquors and beverages, Nursery products, Pointry products, Wood products, Wood products, Other products,		121 47,548 1,611 850 112 1,818 21) 8,918 24,253 8	Cereals, Fruits, berries, and nuts, Hay, straw, and fodder, Meats and game, Vegetables,  Property.  Land, Buildings, Machines, implements, etc., Fruit trees and vines,		6,634 16,091 8342,062 344,731 192,211 32,909

#### COUNTY OF WORCESTER. TOWN OF HUBBARDSTON.

Candles (sake)   1bs.   20   20   1bs.   (use)   1bs.   40   15   100	Products.			Poultry Products - Con.		
Candles (sale),   1bs.   29   76   11   12   13   14   15   16   17   17   17   17   18   18   19   18   18	Animal Products.		\$9,013	Manure, hen and bird . bu.	1.061	\$475
Candles (sale)	Calf skins	195	207	Poultry, dressed : chickens, 1bs.	9,49)	1,573
Hides   Hide						26
Honey	(use), lbs.		76		60	13
Manure   Cords   2,042   8,311   Keys.   Ibs.   191   3   3   Velts   Wool, merino   bs.   857   13   Wool, merino   bs.   857   13   Wool, merino   bs.   90   15   Wool of their than merino or Saxony,   lbs.   90   15   Cottling, Needle-work, etc.   8325   Cottling, Needle-work, etc.   8325   Cottling (including "work on")   100   2   Cottling (including "work on")   100   1   Cottling (including "work on")   100   Cottling (including "work o	Hides,					
Pelis   Property   Products   Property   Products   Property   Products   Property   Products   P	Honey, lbs.				191	31
State   Stat	Manure, cords		8,514	20,0,1	101	
State   Stat	Wool merino lbs.			Wood Products.		\$11,388
State   Stat	Wool, Saxony lbs.			A-hos (esto)	1	1
Clothing, Needle-work, etc.   Social Schools (including "work on"),   pairs   900   150	WOOL OTHER THAN METING		1	(use) bu.		655
Clothing, Needle-work, etc.   Sociation	or Saxony, lbs.	876	165	Bark cords	12	74
Boots (including "work on")	Clothing Vacille mont etc	1	0005	Firewood (sale), cords		2 600
Conting (including "work or clothing (including "work or ")   100   25			\$020	(use), cords		
Clothing (including "work on")   10.0   25   15.0   10.0   25	Boots (including "work	000	350	Lumbar (sale)		
Dairy Products.	Clothing (including thronk	500	150			134
Hats (including 'work on '),			159	Posts, fence (sale),	100	10
Duitry Products.   Sol. 782   Wooden Goods.   Sol. 81   Sol. 782   Wooden Goods.   Sol. 81   Sol. 92   Sol. 755   Sol. 94		10a		(use),		5
Butter (sale),   lbs.   c0.336   14.294			1	Railroad sleepers,	100	25
Butter (safe)	$Dairy\ Products.$		\$54,782	W	1 1	6150
Cheese   sale',   lbs.   170   175	Butter (sale), lbs.		14.294	wooden Goods.		•
Cream,   dash	(use),			Not classified (sale),	-	150
Cream,         gals,         33         Chairs, cane seating         7         2,75           Milk,         gals.         278,468         34,541         Chairs, cane seating         7         2,75           Food Products.         82,202         Canned fruit (nse),         lbs.         7,500         858         100         10,98         10,98         10         10,98         10         10,98         10,98         10         10,98         10,98         10         10,98         10	Cheese sale, lbs.				!	4 2 000
Milk,	Cream (Use), 108.			Other Products.		
Food Products					-	2,579
Canned fruit (nse), bls. 7,500   858   Seeds, flower (pansy), bls. 1   Secds flower (pansy), bls. 32   Secds flower (pansy), bls. 32   Secds flower (pansy), b				Hops, lbs.		5
Canned fruit (nse)	Food Products.		\$2,202	Liniment (sale), bot's		4 7
Catsup (use)	Canned fruit (nse), lbs.	7,500	858	Soods flower (pensy) the		80
Corrals	Catsup (use), gts.	12	2			7
Horse radish, grated (sale)   10ts   11   2   415   16c,   10ts   16ts   16ts   16ts   17ts	Dried fruit (sale), lbs.		65			
fee,				Cereals.		\$3,756
Maple molasses (sale),         gals, (use),         167         17.0         Buckwheat,         bu.         65         4           Maple sugar (sale),         ths.         25         2         pop.         bu.         3,129         2,16           Pickles (use),         blds.         1         6         Oats,         bu.         1,246         58           Vinegar (sale),         gals.         1,231         241         kye,         bu.         1,246         58           Vinegar (sale),         gals.         1,231         241         kye,         bu.         1,246         58           Wheat,         bu.         1,246         58         58         22         Wheat,         bu.         1,246         58           Hothouse and Hothed Products.         \$63         Fruits, Berries, and Nuts.         \$3,20         33         33           Cabbage plants,         20,000         61         Apples,         bu.         26,490         5,905           Tomato plants,         20,000         61         Apples,         bu.         20,490         5,905           Earlerries,         gals,         4.795         340         24         24         24         24         24	fee tons		415	Barley, , , , bu,	480	361
Maple sugar (sale),   gals,   190   217   Corn, Indian   bit.   3,129   2,19     Pickles (use),   bibls.   1   2   6   Coats,   bit.   bit.   1,246   584     Vinegar (sale),   gals.   855   158   Wheat,   bit.   342   277     Wheat,   bit.   bit.   342   277     Wheat,   bit.   bit.   342   277     Wheat,   bit.   bit.   342   277     Wheat,   bit.   bit.   342   277     Wheat,   bit.   bit.   342   277     Wheat,   bit.   bit.   342   277     Wheat,   bit.   bit.   342   277     Wheat,   bit.   bit.   342   277     Wheat,   bit.   bit.   342   277     Wheat,   bit.   bit.   342   277     Wheat,   bit.   bit.   342   277     Wheat,   bit.   bit.   342   277     Wheat,   bit.   bit.   bit.   342   277     Wheat,   bit.   bit.   342   277     Wheat,   bit.   bit.   bit.   bit.   bit.     Wheat,   bit.   bit.   bit.   bit.   bit.     Wheat,   bit.   bit.   bit.   bit.   bit.     Wheat,   bit.   bit.   bit.   bit.     Wheat,   bit.   bit.   bit.   bit.     Wheat,   bit.   bit.   bit.   bit.     Wheat,   bit.   bit.   bit.     Wheat,   bit.   bit.   bit.     Wheat,   bit.   bit.   bit.     Wheat,   bit.   bit.   bit.     Wheat,   bit.   bit.   bit.     Wheat,   bit.   bit.   bit.     Wheat,   bit.   bit.	Maple molasses (sale). gals.			Buckwheat, bu.		44
Vinegar (sale)         gals         1,321         241         Rye         but         342         243           Hothouse and Hothed Products         \$63         Fruits, Berries, and Nuts.         \$30         35         243           Cabbage plants         20,000         61         Apples         bu.         26,490         5,908           Tomato plants         20,000         61         Apples         bu.         26,490         5,908           Liquors and Bererages         20         81,205         Blackberries         91s         50         75           Cider (sale)         gals         47.75         240         759         Cherries         bu.         8         10           Cider, boiled (sale)         gals         138         25         759         Crab-apples         but         88*         44           Wine (sale)         gals         40         80         60         Crarb-apples         but         88*         215           Wine (sale)         gals         18         32         36         36         36         37         36         37         30         32         36         32         36         32         36         32         32	(use), gals.		217	Corn. Indian bu.		
Vinegar (sale)         gals         1,321         241         Rye         but         342         243           Hothouse and Hothed Products         \$63         Fruits, Berries, and Nuts.         \$30         35         243           Cabbage plants         20,000         61         Apples         bu.         26,490         5,908           Tomato plants         20,000         61         Apples         bu.         26,490         5,908           Liquors and Bererages         20         81,205         Blackberries         91s         50         75           Cider (sale)         gals         47.75         240         759         Cherries         bu.         8         10           Cider, boiled (sale)         gals         138         25         759         Crab-apples         but         88*         44           Wine (sale)         gals         40         80         60         Crarb-apples         but         88*         215           Wine (sale)         gals         18         32         36         36         36         37         36         37         30         32         36         32         36         32         36         32         32				pop lu.		
(use),         gals.         855         158         Wheat,         bu.         30         36           Hothouse and Holled Products.         \$63         Fruits, Berries, and Nuts.         \$8,081           Cabbage plants,         20,000         61         Apples,         bu.         26,490         5,906           Tomato plants,         40         2         Barberries.         bu.         13         20           Liquors and Bererages,         81,535         Shabeberries,         qts.         10,717         666           Cider (sale),         gals.         47,95         25         Cherries,         bu.         8         10,717         666           Cider, boiled (sale),         gals.         138         90         6         Crab-apples,         bu.         861         4           Wine (sale),         gals.         40         80         6         6         6         7         7         6         6         7         7         6         7         7         6         7         7         6         7         7         7         6         7         7         7         7         7         7         7         7         7         7         7<				Uats,		
Hothonse and Hothed Products.   \$63   Fruits, Berries, and Nuts.   \$8,081				Wheat bu.		35
Cabbage plants,	(450),	0.00	103	,		
Tomato plants,			, ,			\$3,081
Liquors and Bererages   S1,335   Blackberries   Gis   S07   75						
Liquors and Beverages   S1,235   Blueberries   Gis	Tomato plants,	40	2	Barberries, bu.		
Cider (sale), (use),	Lauore and Pererage		\$1.995	Blueberries ats		666
Citron.   1bs.   50   54   54   54   54   54   54   54				Cherries, bu.		10
Cider, boiled (sale)         gals         37         25         Crab-apples         181         80°         44         32         18         216           Wine (sale)         gals         40         80         Currants         qts         309         43           (use)         gals         40         80         Gooseberries         qts         8         1           Carabapples         hbls         43         216         218         218         218           Carabapples         hbls         43         219         43         218         218           Carabapples         hbls         43         219         43         218 <td< td=""><td></td><td></td><td></td><td>Citron lbs.</td><td></td><td>.5</td></td<>				Citron lbs.		.5
Wine (sale), gals, (use), gals, (18   52   Gooseberries, (18   52   Grapes, grapes, (18   52   18   52   18   52   18   52   18   54   54   54   54   54   54   54   5	Cider, boiled (sale), gals.			Crab-apples, bu.		
$ \begin{array}{c ccccccccccccccccccccccccccccccccccc$	(use), gals.	138	99	Currents bbls.		
$ \begin{array}{c ccccccccccccccccccccccccccccccccccc$	Wine (sale), gals.			Gooseberries ats.		1
$ \begin{array}{c ccccccccccccccccccccccccccccccccccc$	(use), gals.	18	52	Grapes, bu. )	820	303
Eggs, doz. 21,295 7,791 Plums, bu. 17 2 38 faney doz. 148 213 Raspberries, qts. 57	Poultry Products		\$10,108	168. 1		2
faney doz. 148 213 Raspherries qts. 57 8						
	Eggs, doz.			Pasabarries bu.		
2, 1, 1, 1, 1, 1, 1, 1, 1, 1, 1, 1, 1, 1,	Feathers			Strawberries,		839
			10		-,	

# AGRICULTURAL PRODUCTS AND PROPERTY—Continued. COUNTY OF WERCESTER. Town of HUBBARDST A = Concluded.

Probucts and Prop	HIY.	Quantity	Value	Phoblers and Property.	Quantity	V Stor
La ', S'rarr, and I's	7.77.		: 13,721	Metekine . Log ! ments, etc.		1 4 21,155
	. 100.8	70	1,111	Carts, warrons, hornesses, etc.,	-	15,59
English n. dow	. t : 4	1,91	98,658 2,272	Cultivators	8.1	: 7
	. 1014		6.5	Harrows,	115	62
is a classified,		1,0 277 43 921.	1,121	Hay cuters,	- 81	2
Strav	. 100%	62		Hay tedders,		21
	. to 1 4	19	1 11	Holse Loss.	1.1	1
dy	. 104.8	97e1. 116 J	2.4.7	Horse tales,	3 70	30
Cut.	. 1 1 4	121	1.53.7	Implements		2 2 2
1.3.7	100 5	11:11	\$30	* Manure spreaders,	.1	2.5
Beets Teristock . Turnips (for stock), .	. 19.	430	124	Mowing machines	1 )	1 97
furnips (for stock), .	. bu.	3,145	7	Plows	521	1,
				Threshing machines.	5	11:
Mette as d Gener			\$11,201	Other machines,	-	6
Beef	. ji <.	41,205	8,951			
Munton,	. H.s.	1,101	4018			
Pork,	. l's.	74,518 81,749	3,121	Pour Sie Anima's, etc.		
Game, wild.	lls.	506	0.1=1	· Bees swarms of ,	23	
				Bulls,	311	1.003
Vegetables.			\$11,226	Calves	100	1.721
				Thegs.	72	7.
	. binch's	.70 223		Ducks,	ćĩ	115
Scans, . String and shell	. 10	10	467	Geese,	- 50	2.
Reet groups,	. 1 11.	:)		Guinea fowls,	17	
Beets, table	. 1 11.	803	1:3	Hors and chickens	7,500	3,850 4,04.
abbags.	· It add	0.705	\$03.		1.	1.70
arrors,	. In.	5591. 6)		Horses,	24)	10.080
Torn croen	. In		1.0	1	. 25	100
Torn, green	. bu. /	TH.		Milch cows	C58	20352
	\ \	, (1)	. 1	Oxen,	223	2.4 -:
	. 1		10	Sheep: other than merino or		17.71
Lettree,	. leads . lu.	40 277 19	2.7	Saxony,	135	6-1
Parships.	. lu.	19	2)-1	Steers,	2.1	560
Pease,	. I u.	7		Turkeys.	50	50
reen	. lu.	1401	1:)	Other animals,		106
Petatoes,	. hii.	11.443	5,800			
Pumoreus,	. II s.	27 < 670	1,016.	Fruit Trees and Vines.	1	\$17,018
Squash s	. lbs.	55,839	710	Apple,	11,112	25,411
Formatoe	. h-1.	1711	127	Buiternut,	11	10
Furnitys, tal le	. bu.	1,654	412	Cherry,	177	174
Not classified,		-	1,207	Chestnut,	14	1.00
				Crab-apple,	150	162 150
Property.				Pear,	1, 51	2.284
				Pear,	111	180
Land.	neres	24,627	8053,01c	Quince,	103	111
Cultivated:			1	Walnut,	+	- 2
Tay cused for	acres	3.0.4	\$7.170	Grape vines	80.1	\$16
Principal crops used for .	Heres	551	21,017			
darket madens Orchards	neres	29	1,281			
Other cultivated,		5271	11,176	Aggregates.		
		_	,			
Uncultivated:				Products.		×172,726
Permatant pasture,	neres	10,370	80,132	Animal products		2,013
	neres	337	2,157	Clothing, needle-work, etc.,		325
. maprovable,*	acres	459	150	Dairy products,		54.752
				Hothouse and hothed products		2,202
Woodland:		0.71	70.770			1,885
	neres	2,8711.	72.518 77,140	Danilari taranina.		-10,108
24 00 years of 1088,	acres	6,426%	11,140	Wood products,		11.188
D .*7.7*			2020 1 6 4	Wooden goods,		150 2,682
$Building q_*$			8253,140	Cereals.		2.682 3.756
Owelling-houses		235	1-16,415	Cereals, Ernits, berries, and ruts, Hay, straw, and todder, Meats and game, Vegetables,		5,051
Barns,	•	255	70,715 : 3,675	Hay, straw, and todder		46,324
ider mills,	:		67.1	Meats and game,		-11.261
rist at d saw mills,		6	5,250	Vegetables,		11,226
len-houses,		11	(355	Pron rec.		2-1- 101
renembers,		12	665	· ·	4	5717,494
ce-houses		42	1,695	Land,		858,016
ce-houses						
ce-houses		24	81.0	Buildings,		258,140
ce-houses	:	24 34	2,375	Machines, implements, etc.,		24,108
ce-houses	:	24	81.0 2,575 575 250			24,105 59,552 27,015

<sup>\*</sup> The greater portion of this land of no marketable value.

COUNTY OF WORCESTER. TOWN OF LANCASTER.

PRODUCTS AND PROPERTY.	Quantity	Value	PRODUCTS AND PRO	PERTY.	Quantity	Value
Products.			Cereals.			\$7,431
Animat Products.		\$15,568	Barley,	. bu.	112	94
Beeswax (use), lbs.	2	1	Buckwheat,	. խո.	49	44
Calf skins,	3	5	Corn, Indiau	. bu.	10,196	5.992
Candles (use), lbs.	84	12	Oats, Pop : : :	. bu. . bu.	131 756	153 869
llides,	28	133	Rye,	. bu.	1,019	779
Honey, lbs. Manure, eords	190 2,951	52	1,70		2,010	,,,,
Manure, cords Pelts,	82	15,139 93			ł	
Wool, Saxony lbs.	550	113	Fruits, Berries, and	I Nuts.		\$3,948
Wool: other than merino			Apples,	. ba.	3,934	1,378
or Saxony, lbs.	115	22	Blackberries,	. qts.	740	104
T. 1. T. 1.			Blueberries,	. qts.	195	18
Dairy Products.		\$47,479	Butternuts,	. bu.	27 1	14 3
Butter (sale), lbs.	15,399	4,181	Chestnuts	. bu.	4	11
(use), lbs.	13,914	4,143	Crab-apples,	. bu.	24	17
Cheese (use), lbs. Cream, gals.	5,531	2.817	Cranberries,	. bbls.	50	225
Milk, gals.	312,806	36,330	Currants,	. qts.	820	76
mink, gais.	,000	00,000	Gooseberries,	. qts.	10	1
Food Products.		\$1,932	Grapes,	. bu. }	140	168
Canned fruit (sale), lbs.	250	6)	Huckleberries,	lbs. \ . qts.	2,260 2)	$\frac{96}{2}$
(use), lbs.	9,570	521	Mangoes,	. qus.	4	$\frac{1}{2}$
Catsup (use), qts.	24	10	Melons,		888	39
Dried fruit (use), lbs.	210	32	Pears,	. bu.	284	285
Ice, tons	1,080	1,162	Plums,	. bu.	42	249
Pickles (use), bbls.	1		Quinces,	. bu.	9	31
Vinegar (sale), gals.	110 692	22	Raspberries,	. qts. . bu.	597 130	103 210
(use), gals.	0.02	118	Strawberries,	. qts.	7,462	911
Greenhouse Products.		\$1,305	Thimbleberries,	. qts.	50	5
Flowers, leaves, and vines, cut.	_	600	,			
Plauts, flowering and other .	_	705	F 80 1.5			A 50 100
, ··, ·· ·			Hay, Straw, and F			\$53,122
Hothouse and Hothed Products.	1	\$307	Hay, clover	. tons	7733	1,122
	12,091		English	. tons	2,307	41,146
Cabbage plants,	4,000	54 30	meadow	. tons	16415 19	1,453 225
Tomato plants,	6,068	223	millet not classified, .	. tons	96	1,249
romano promo, r	0,000	220	Straw,	. tons	69	967
Liquors and Beverages.	1	\$673	Fodder, barley	. tons	12%	76
Cider (sale), gals.	1,506	82	corn	. tons	2391	1,498
(use), gals.	3,713	881	dry	. tons	286	2,280
Wine (sale), gals.	150	200	oat	tons	14213	1,407
(use), gals.	6	10	rye Beets (for stock),	. tous	27 2,271	219 520
D H D T	1	500.011	Turnips (for stock),	. bu.	4,699	960
Poultry Products.		\$22,044	1 (,,			
Eggs, doz.	51,702	13,183	36. 6 3.67			40 500
fancy doz. Feathers, lbs.	$\frac{1,340}{265}$	3,525 25	Meats and Gan	i		\$8,563
Manure, hen and bird bu.	2,719	1,573	Beef,	. lbs.	34,956	2,272
Poultry, dressed : chickens, 1bs.	16,514	3,486	Mutton,	. lbs.	630	93
Poultry, dressed : turkeys, . lbs.	290	71	Pork,	. lbs.	66,850 20,375	$\frac{4,152}{2,034}$
Poultry, dressed : other than			Game, wild	. lbs.	25	12
chickens, geese, and tur-			January William			
keys, lbs.	1,084	181	Vegetables.			\$13,017
Wood Products.	1	\$5,100		. b'nch's	811	89
Ashes (sale), bu.	42	10	Asparagus,	. bu.	270	493
(use), bu.	358	78	string and shell	. bu.	41	59
Basket willow lbs.	4,000	160	Beet greens,	. հա.	6	3
Fence rails (sale),	750	60	Beets, table	. bu.	269	234
(use),	500	6	Cabbage,	. heads	15,948	954
Firewood (sale), cords	308	1,141	Carrots,	. bu. . heads	$\frac{2,486}{12}$	$\frac{1,003}{3}$
(use), cords	684	2,368	Cauliflower,	. heads	1,850	150
Hoop poles (sale),	4,400 58	708	Coru, green	. bu.	316	222
(ase), M ft.	161	264	Cucumbers,	. հա. (	20	13
Posts, fence (sale),	300	30		1	490	7
(use),	675	72	Dandelions,	. bu.	16	16
Railroad sleepers,	450	194	Lettuce,	. heads	3,310	139
Wooden Goods.	1. 1	\$261	Onions,	. bu.	471 92	463 78
	' '		Pease,	. bu.	4	78 7
Axe-handles (use),	6	1	green	. bu.	143	205
Baskets (use),	10 1,200	2 2 2 2 2 2 2 2 2 2 2 2 2 2 2 2 2 2 2 2	Potatoes,	. bu.	14,533	6,330
Brooms (sale),	60	$\frac{250}{8}$	Pumpkins,	. lbs.	26,050	162
Diagnes (saic),	00	0	Rhubarb,	. lbs.	2,420	49
041 71.		\$11	Squashes,	. lbs.	33,005	40 <b>5</b> 150
Oiner Trouncis.		¥	Tomatoes,	. bu.	168	
Other Products.	2	0	Turning table	3)17 1	505	961
Seeds, grass bu. Soft soap (use), bbls.	3 1	3 8	Turnips, table	. bu.	505	201 1,582

COUNTY OF WORCESTER. TOWN OF LANCASTER - Concluded.

PRODUCTS AND PROPERTY.	Quantity	Value	PRODUCTS AND PROPERTY.	Quantity	Value
Property.			Domestic Animals, etc Con.		
Land. acres	11.0101	\$387,630	Dogs,	51	\$700
Cultivated:	11,010%	\$001,000	Ducks,	34	2
Hay used for), acres	2,957%	139,850	Heifers,	186	4,18
Principal crops (used for), acres	6391		Hens and chickens,	9,054	9,69
Market gardens, acres	20 "	2,458	llogs,	249 212	2,56
Orchards, acres	74	4,551	Lumba	31	19,456
Seed gardens, acres Other cultivated, acres	378	440	Horses, Lambs, Milch cows,	692	29,92
Other cultivated, acres	157%	8,885	Oxen	16	1,13
TT 117 1 1			Oxen,	151	5
Uncultivated: Permanent pasture, acres	3,316	90,544	Pige,	258	1,39
	592	9,735	Sheep: other than merino or		
Other unimproved, acres Unimprovable, acres	87	722	Saxony,	33	14
Mines, quarries, pits, etc., acres	31,	80	Other animals,	-	703
miner, quarter, pres, ever, deres	1 4	1	11 11 77		5.11 500
Woodland:	1		Fruit Trees and Vines.		\$11,539
Over 50 years' growth, acres	1,321	31,030	Apple,	8,721	27,82
Of 30 years or less, acres	4,68914	62,510	Butternut,	38	6
From seeds or transplanted	1:0	750	Cherry,	61	21
seedlings, acres	150	139	Crab-apple,	12 32	105
Buildings.		\$340,832	Highway	1 31	15
V	1		Peach,	1.200	2,269
Dwelling-houses,	176	217,950	Pear,	1.022	2,669
Barns,	194 48	\$8,300 6,005	Plum,	1,785	3,59
Carriage-houses,	27	1.252	Quince,	742	1,95
Han hances	69	4,515	Shellbark,	248	832
Ice-houses.	5	900	Walnut,	44	14:
Ontbuildings	46	3,430	Grape vines,	1,146	1,389
Sheds,	84	6,260		1	
Shops,	13	945	A		
Granares. Hen-honses, Ice-honses. Outbuildings, Sheds, Shops. Other buildings,	-	11,175	Aggregates.		
		401.000	Products.		\$10,76
Muchines, Implements, etc.	• •	\$31,862	Animal products,		15,56
Carts, wagons, harnesses, etc.,	-	19,667	Dairy products,		47,47
Cultivators,	124	543	Food products,		1,93
Feed cutters,	32	342	Greenhouse products,		1,30
Harrows,	178	1,093	Hothouse and hotbed products, .		30
Hay cutters,	19 21	403 642	Animal products, Dairy products, Pood products, Greenhouse products, Hothouse and hotbed products, Liquors and beveages, Poultry products, Wood products,		22,044
Hay teuricis,	13	101	Wood products		5,10
Hay teaders, Horse powers, Horse powers, Inose takes, Implements, Manure spreaders, Mowing machines, Plows,	13	170	Wooden goods.		26
Horse takes.	75	1.311	Other products,		1
Implements,	_ ·	2,355	Cereals,		7,43
Manure apreaders,	6	380	Fruits, berries, and nuts,		3,94
Mowing machines,	74	2,675	Hay, straw, and fodder,		53,125
Plows,	276	1,441	Meats and game,		8,563
Seed Fowers,	14	101	Wooden goodes, Wooden goods, Other products, Cereals, Fruits, berries, and nuts, Hay, straw, and fodder, Meats and game, Vegetables,		13,01
Other machines,	-	600	Property.		8677,449
I omestic Animals, etc.	1	\$75,579			1
	22	159	Land,		319,833
Bees (swarms of),	34	2,571	Machines implements ate		31,865
Calves,	163	2,311	Domestic animals etc.		75,579
Colts,	103	450	Buildings, Machines, implements, etc., Domestic animals, etc., Fruit trees and vines,		41,539
Jones,		1 100			1,50

#### COUNTY OF WORCESTER. TOWN OF LEICESTER.

Products.		\$11,573	Dairy Products — Con. Cheese (sale), lbs.	10)	\$10
Calf skins,	30 62 2	18 14 4	(use), lbs. Cream, gals. Milk, gals.	185 862 200,265	35 750 38,465
Manure, cords Wool, Saxony lbs. Wool: other than merino	2,530 500	11,378 150	Food Products. Canned fruit (use), lbs.	1,459	\$979 353
or Saxony, lbs.  Clothing, Needle-work, etc.	31	\$3,024	Dried fruit (use), lbs. lce, tons l'ickles (use), bbls.	1,455 41 80 21,	138 17
Boots (including "work on"), pairs	3,209	3,021	Vinegar (sale), gals. (use), gals.	1,081 1,052	236 231
Dairy Products.		\$50,818	Greenhouse Products.		\$412
Butter (sale), lbs. (use), lbs.	22,432 15,104	6,970 4,588	Flowers, leaves, and vines, cut. Plants, flowering and other .		400 12

COUNTY OF WORCESTER. TOWN OF LEICESTER - Continued.

PRODUCTS AND PROPERTY.	Quantity	Value	PRODUCTS AND PROPERTY.	Quantity	Value
Hothouse and Hothed Product	s	\$110	Meals and Game.		\$3,545
Cabbage plants,	2,100	#1	Beef, lbs.	6,500	479
Tomato plants,	6,300	79	Pork, lbs.	41,009	2,576
			Veal, lbs. Game, wild	4,859 855	469 21
Liquors and Beccrages.		\$1,055		600	
Cider (sale), gals		452	Vegetables.		\$12,034
(use), gals	5,683	603	Asparagus, b'nch's		36
Nursery Products.		\$214	Beans, bu. string and shell . bu.	131	$\frac{241}{120}$
Shrubs,	100	159	Beet greens, bu.	2	2
Trees, ornanicutal	54	39	Beets, table bu.	200	227
Vines,	300	25	Cabbage, heads	17,395 626	1,057 346
Doubling Paulingto		\$7,735	Celery b'nch's		116
Poultry Products.	01.000		Corn, green bn.	4:55	461
Eggs, doz fancy doz		5,519 3	Cucumbers, bu.	1,000	73 10
Feathers, lbs.	70	19	Dandelions, bu.	65	105
Manuse, hen and bird bu-	1,697	884	Lettuce, heads	225	10
Poultry, dressed : chickens, lbs. Poultry, dressed : other than	6,440	1,270	Onious, bu. Parsnips, bu.	67 115	69 138
chickens, geese, and tur-			Pease, bu.	7.6	73
keys, lbs.	191	40	green bu.	2.7	273
Wood Products.	1.	\$18,864	Potato s, bu. Pumpkins, lbs.	10,029 163,730	6,041
	20	3	Rhubarb,	420	1,133
Ashes (sale), bu. (use), bu.	621	251	Squashes, lbs.	26.1 0	578
Charcoal (sale), Lu.	2,000	500	Tomatoes, bu. Turnips, table bu.	2.55	169 717
Firewood (sale), core (use), eou		5,995 3,014		1,3.70	'''
Lumber (sak), eoid	779	8,06)	Property.		1
(use), M f	5. 51 <sub>3</sub>	97	Land. acres	12,9731,	\$400,986
Posts, fence (sale),	3,006	601	Cultivated: Hay (used for), acres	1 0***	110.010
Railroad sleepers,	2,500	300	Principal crops (used for), acres	1,8551, 430 L	$\begin{bmatrix} 119,910 \\ 28,557 \end{bmatrix}$
	'		Market gardens, acres	21,	225
Cerculs.		\$4,241	Orehards, acres Seed gardenc, neres	78	4,595
Barley, bn.	620	484	Seed gardens, acres Other cultiv. t.d, acres	40.01.	75 14,262
Buckwheat, bu. Corn, Indian bu.	186 4,956	3,247		400	11,202
non bu.	11	22	Unceltivated: Permanent pasture, acres	8,870	71,454
Oats,	457	235	Other mimproved, acres	2.1	4,880
Rye, bu. Wheat, bu.	103	101	Unimprovable, acres	818%	
meat, ba.	11	1 11	Woodland:		1
Fruits, Derries, and Nuts.		\$4,332	Over to years' growth, . acres	1,566	61,435
Apples, bu.	5,148	2,599	Of 53 years or less, acres	4,720%	90,103
Blackberries, qts.	722	79	Duildings.		\$277,452
Blueberries, qts.	5,052	469	Dwelling-houses,	156	176,925
Butternuts, bu. Cherries, bu.	8 11g	8 5	Barna,	151	83,350
Chestnuts, bu.	1	2	Carriago-houses,	40	6,017 675
Citron,	1,000	10	Hen-benses,	4	280
Crab-apples, bu. Cranberries, bbb	2973	36 54	Ice-homes,	9	395
Currants, qts.	230	39	Outbuildings,	17 56	840 2,790
Grapes, bn.		255	Shops	17	2,480
Huckleberries, qts.	75	8	Other buildings,	-	3,700
Mangoes, bu.	208	58	Machines, Implements, etc.		\$21,143
Melone,	65 291	331	Carts, wagons, harnesses, etc.,	-	12,375
Plums, bu.	16	70	Cultivators,	67	389
Quinces, bu.	77	82	Feed cutters,	41 8.)	250
Raspberries, qts. Shellbarks, bu.	170	28 10	Harrows,	21	645 100
Strawberries, qts.	1,150	179	Hay tedders,	14	314
1		1	Horse hoes,	15 6)	88 999
Hay, Straw, and Fodder.		\$40,582	Implements,	- 07	2,055
Hay, clover ton	5712	830	Manure spreaders,	5	320
English ton	1,745	33,141	Mowing machines,	63 215	2,355 1,116
meadow ton		977	Seed sowers,	13	101
not classified, ton	3 1713	205	Other machines,	_	36
Straw, ton	23	275	Domestic Animals, etc.	1	\$58,352
Fodder, barley ton		807 2,033	Bulls,	21	\$58,552 562
oat ton		1,318	Calves,	81	804
rye ton	11	136	('olts,	9	648
Beets (for stock), bu.	1,303 732	452	Dogs,	59	811 1,782
Turnips (for stock), bu.		313		90	

COUNTY OF WORCESTER. TOWN OF LEICESTER - Concluded.

PRODUCTS AND PROPERTY	Quantity	Value	Products and Property. Quant	ty Value
Pomestic Asimur's, etc Con.				
Hens and chickens,	4,055	\$2,995	Aggregates.	-
Hogs,	E59	2,327	Products.	8159,518
Horses,	227	26,502	***************************************	
Milch cows,	4.5	17,918	Animal products,	11.57
Охен,	15	1,1:0	Clothing, needle-work, etc.,	. 11,021
Pigs,	198	877	Dairy products,	50,515
Savony,	53	1.112	Greenhouse products.	
Steers.	1 8	285	Hothouse and hothed products,	110
Other animals,	-	661	Liquors and beverages,	1.05
,			Nursery products,	. 21.
Fruit Trees and Vines.		\$10,123	Poultry products,	7.733
Apple,	10,693	7,115	Wood products,	
Butternut	10,00	13	Cereals,	4,24
Cherry,	273	183	Fruits, berries, and nuts,	4,333
Chestnut	30	5	Hay, straw, and todder,	4 5,5% 8,548
Crab-apple,	63	118	Meats and game,	
Hickory,	10	20	vegetables,	. 12,00
Peach,	1,051	888		
Pear,	900	1,151	$P_{toperty}$ .	763,050
Plum,	101	172		. 199,980
Quince,	138	92	Land,	
Shellbark,	1 6	- 6	Machines, implements, etc.,	
Walnut,	5	30	Domestic animals, etc.,	58,85
Grape vines,	305	323	Fruit trees and vines,	

#### COUNTY OF WORCESTER. TOWN OF LEOMINSTER.

Products.			Poultry Products - Con.		
Animal Products.		\$15,211	Poultry, dressed 'geese, . lbs.	16	\$3
	3	1	Poultry, dressed : turkeys, . lbs.	205	41
Beeswax (sale), lbs.	28	23		1	
Candles (use),	230	42	Wood Products.		\$10,230
Hides,	17	64	Ashes (use), bu.	209	73
Honey	41	109	Fence rails (sale),	400	20
Manure, cords Peits,	2,6431,	14,965	(use),	963	2.712
Wood: other than merino	-	9	(use), eords	901	3,172
or Saxony, lbs.	14	4	Lumber (sale), M ft.	213	2,502
			(use), M ft.	5912	531
Pairy Products.		\$50,805	Posts, fence (sale),	850 170	92
Butter (sale), lbs.	21,9 40	7,057	Railroad sleepers	2,707	24 1,094
(Une), lbs.	143.14	4,401	Ramoad steepers,	-,101	1,004
Cream, gals. Milk, gals.	205 207,621	2.09	Wooden Goods.		\$40
Mirk, gais.	1 201, 102	39,105	Hoops (sale),	1,500	8
Food Products.		\$1,799	Not classified (sale),	-	82
Canned fruit (use), lbs.	7,163	1,1::7	Other Products.		\$178
Catsup use , qts.	58	21			
Dried fruit use lbs.	2.)	1	Evergreen goods,	100	150
Horse radish, grated use), bot's lee, tons	871,		Hotbed mats (use), bu.	1 100	
Pickles (sale), bbls.	25	190	Soft soap (use), bbls.	1 1	2 24
Vinegar (sale), gals.	1,485	257	• ' ' '	1	
(use), gals.	561	134	Cereuls.		\$7,250
Greenhouse Products.		\$1,342	Barley, bu.	785	585
			Buckwheat, bu.	5.0	35
Flowers, leaves, and vines, cut. Plants, flowering and other .	_	515 827	Corn, Indian hu.	8,172	5,268 232
rants, nowering and other .	_	021	Oats, bu.	1.263	569
Hothouse and Hothed Products.		\$666	Rye, bu.	1.4	360
Cabbage plants,	26 311	99	Wheat, bu.	152	201
Celery plants,	4,328	ii	77 11 70 1 1 177		
Tomato plants,	26,700	556	Fruits, Berries, and Nuts.		\$11,250
Liquors and Bererages.	1	*** ***	Apples, bu.	14,023	4,968 126
		\$1,614	Blackberries, qts.	2,671	252
Cider (sale), gals.	4,197	367	Butternuts, bu.	2,77	19
Cider, boiled (use), gals.	10,415	1,011 50	Cherries, bu.	1744	45
Wine (use), gals.	135	186	Chestnuts, bu.	2212	68
-	1		Citron, ba.	100	1 15
Poultry Products.		\$6,772	Crab-apples, bu. Cranberries, bbls.	85	519
Eggs, doz.	21,464	4,811	Currants, qts.	1,549	249
fancy doz.	28	40	Gooseberries, qts.	85	4
Mannre, hen and bird . bu. Poultry, dressed: chickens, lbs.	1,161	542	Grapes, bu. (	420 7,910	883 276
	6,920	1,305	lbs. (		

County of Worcester. Town of Leominster — Concluded.

PRODUCTS AND PROPER	RTY.	Quantity	Value	PRODUCTS AND PROPERTY.	Quantity	Value
Fruits, Berries, and Nats	— Con			Buildings - Con.		
	qts.	350	\$33	Carriage-houses,	29	\$6,840
Melous,	. 4	32	- 6	Cider mills,	3	225
	. bu.	2,111	2,152	Granaries,	11	1,175
	. bu. . bu.	14 214	47 501	Greenhouses,	5 14	2,900 925
	qts.	1,905	275	Ice-houses,	5	285
Shellbarks,	. bu.	17	39	Outbuildings,	21	1,242
	qts.	6,853 115	769 12	Sheds,	73 21	8,705 1,710
Hay, Straw, and Fod	-		\$58,433	Other buildings,		2,800
		128	1,993	Machines, Implements, etc.	1	\$26,478
	tons tons	2,535	46,335	Carts, wagons, harnesses, etc.,		14,938
meadow	tons	23412	2,320	Cultivators,	144	557
	tons	43	619 1,343	Feed cutters,	23	133
	tons	9234 911 <sub>2</sub>	1,057	Hay cutters,	175 56	896 177
	tons	3112	332	Hay tedders,	22	583
	tons	26212	1,888 224	Horse hoes,	8	61
	tons	$\frac{26}{137}$	1,570	Horse rakes,	90	1,450 2,774
rye	tons	1112	131	Manure spreaders,	3	200
	bu.	2,095	397	Mowing machines,	93	2,801
Turnips (for stock),	bu.	1,238	221	Seed sowers,	379 18	1,713 128
Meats and Game.		·	\$4,792	Other machines,	-	67
Beef,	lbs. lbs.	10,659 50	678	Domestic Animals, etc.		\$66,468
Pork,	lbs.	54,969	3,741	Bees (swarms of),	25	149
	lbs.	3,490	360	Bulls,	14	503
Game, wild	lbs.	27	7	Calves,	131 20	1,156 1,535
Vegetables.			\$18,352	Dogs,	62	549
Asparagus,	b'nch's	1,535	157	Heifers,	100	2,096
Beans,	bu.	194	390	Hens and chickens,	8,308 211	3,877 2,907
	bu.	156 37	160 21	Horses,	253	23,705
	bu.	449	342	Milch cows,	655	25,163
Cabbage,	heads	46,958	2,511	Oxen,	45 146	3,572 721
	bu.	1,329 50	537	Steers,	16	403
	heads b'nch's	5,196	459	Turkeys,	34	58
Corn, green	bu.	344	441	Other animals,	-	74
Cucumbers,	bu. }	44	51	Fruit Trees and Vines.		\$74,317
Dandelions,	bn.	3,640 100	73 100	Apple,	15,343	50,309
	heads	10,512	431	Butternut,	100	81
	bu.	923	813	Chestnut,	123 137	350 235
	bu. bu.	15 16	12 20	Crab-apple,	37	84
	bu.	296	362	Hickory,	160	256
Peppers,	bu.	11	11	Pear,	5,100 3,289	3,877 11,417
	bu. Ibs.	11,976 $44,675$	6,760 449	Plum,	231	759
	lbs.	4,390	72	Quince,	2,194	3,764
Spinach,	bu.	74	92	Shellbark,	39 11	116
	lbs. bu.	63,675 938	934 800	Grape vines,	2,763	3,056
	bu.	424	177		<u>'</u>	
Not classified,	•		2,171	Aggregates.		
Property.				Products.		\$188,734
Colling Land.	acres	16,284%	\$559,808	Animal products,		15,211 50,805
Cultivated : Hay (used for),	acres	9.5051	217,469	Dairy products,		1,799
Principal crops (used for),		2,5651 <sub>6</sub> 45237	36,420	Greenhouse products,	: :	1,342
Market gardens,	aeres	36%	6,023	Hothouse and hothed products, .		666
	acres	5 781(	6,8%	Liquors and beverages,		$1,614 \\ 6,772$
	aeres aeres	3735	29,506	Poultry products,	: :	10,230
Uncultivated:		6	, ,	Wooden goods,		40
Permanent pasture,	acres	5,457%	115.579	Other products,	•	178 7,250
Other unimproved,	aeres	1.1803	13,792	Fruits, berries, and nuts,		11,250
Unimprovable,	acres	915 303	1,060 7,90ა	Fruits, berries, and nuts, Ilay, straw, and fodder, Meats and game,		58,433
	acres	500	1,500	Wegetables,		4,792 $18,352$
Woodland: Over 30 years' growth,	acres	663%	32,916			10,002
Of 30 years or less,	acres	4,7193	85,845	Property.		\$1,118,904
Not classified,	acres	357	6,385	Land,		559,808
			\$391,833	Buildings,		291,533 26,478
Buildings.						-1,110
Buildings.  Dwelling houses	. 1	227		Domestic animals, etc.,		66,463
Buildings.  Dwelling houses,	:		266,701 98,325	Domestic animals, etc., Fruit trees and vines,		66,463 74,317

COUNTY OF WORCESTER. TOWN OF LUNENBURG.

PRODUCTS AND PROPERTY.	Quantity	Value	PRODUCTS AND PROPERTY.	Quantity	Value
Products.			Wooden Goods.		\$528
Animal Products.		\$11,240	Axe handles (sale),	36	12
Beeswax (sale), lbs.	5	1	Barrels, half (sale),	10.)	40
Calf skins,	57	41	Baskets (sale),	99,000	6 464
Hides,	28 310	105 65	Hoops, half barrel (sale),	1,200	6
Honey, lbs. Manure, cords	2,685	11,026	OH on Boundaries		6250
Pelts,	5	2	Other Products.		\$359
Clothing, Needle-work, etc.	l	\$165	Chairs, cane scating	300 20	22
Mats (sale),	3	s	Roots and herbs, medicinal		
Assistance and a	77	150	and aromatic	-	25
Stockings (sale), pairs	15	7	flower	-	271
Dairy Products.		\$49,489	Soft soap (sale), bbls. (use), bbls.	8	8
Butter (sale), lbs.	29,532	8,235	(use), bbls.	,	31
(use), lbs.	16,424	4,338	Cereals.		\$5,800
Cheese (use),	225 411	28 574	Barley, bu.	236	197
Crem, gals. Milk, gals.	275,086	36,314	Corn, Indian bu.	6,261	4,195
			Oats, bu.	255 1,483	304 605
Food Products.		\$3,176	11ye,	569	477
Canned fruit (use', lbs. Catsup (use), qts.	9,022 137	1,426 47	Wheat, bu.	2)	22
Catsup (use), qts. Dried fruit (sale), lbs.	500	40	Emity Pamica and Vata		516 917
(use), lbs.	236	15	Fruits, Berries, and Nuts.	10	\$16,817
Ice, tons Maple molasses (use) gals.	273 6	397 6	Apples, bu. Barberries, bu.	18,573	7,220 3
Pickles (use), bbls.	16	230	Dhalibannia eta	2,189	206
Vinegar (sale), gals.	3,296 2,739	550	Blueberries, qts. Butternuts, bu.	15,853 72	1,191 34
(use), gals.	2,109	465	Dutternuts,	6815	128
Greenhouse Products.		\$170	Cherries, bu.	64	188
Flowers, leaves, and vines, cut.	_	132	Crab-apples, bu. Cranberries, bbls.	21 351 <sub>3</sub>	18 323
Plants, flowering and other .	-	38	Currants, qts.	1,535	176
Hothouse and Hothed Products.		\$63	Gooseberries,	92 251 5	8 317
	11,000	24	Grapes, bu	20,415	858
Cabbage plants,	3,500	25	Huckleberries, qts.	250	21
Tomato plants,	763	10	Melons, bu.	2,810	194 175
Liquors and Ecrerages.		\$1,274	Pears, bu.	833	785
Cider (sale), gals.	7,222	693	Piums, bu. Quinces, bu.	21	76 34
(mse) cals.	5,254	489	Raspberries, qts.	2,457	303
Cider, boried (use), gals.	56	26	Shembarks,	1.412	276
Wine (sale), gals. (use), gals.	13	7 59	Strawberries, qts. Thimbleberries, qts.	47,078 100	4,275
	1	1	I ministration quar	100	
Nursery Products.		\$1,205	Hay, Straw, and Fodder.		\$59,618
Shrubs,	500 1,219	250 605	Hay, clover tons	89	1,413
Trees, fruit	500	250	English tous	2,553	44,637
Vines,	150	100	meadow tons	425% 17%	4,140 227
Poultry Products.		\$12,493	not classified, tous	36	439
	31,556	8,668	Straw, tons	62	755 81
Eggs, doz.	10	5	Fodder, barley tons	966	3,243
fancy doz.	35	10	dry tons	111	1,061
Feathers, bs. Manure, hen and bird bu.	1,846	5 703	oattons	174 301g	2,453 361
Pountry, dressed : emckens, ros.	14,856	2,986	Beets (for stock), bu.	514	123
Poultry, dressed : geese, . lbs.	10	2	Turnips (for stock), bu.	3,253	725
Poultry, dressed : other than chickens, geese, and tur-			Meats and Game.		\$11,386
keys, lbs.	682	114	D 6	57,495	3,916
Wood Products.		\$11,444	Pork,	69,556	4,393
Ashes (sale), bu.	21	5	Veal, lbs.	21,419	3,077
(use), bu.	1,683	455	Vegetables.	1	\$13,261
Charcoal (sale), bu. Fence rails (sale),	2,700 300	224 21	Asparagus, b'nch'	1	479
(use), · · ·	85	2	Beans, bu.	354	594
Firewood (sale), cords	713	1,915	string and shell . bu.	365 8	338 4
(use), cords Hoop poles (sale),	1,030 58,000	2,754 175	Beet greens, bu. Beets, table bu.	351	157
Lumber (sale), M ft.	466	4,718	Cabbage, heads	23,542	1,313
	99	923	Carrots, bu.	653	315
(use), M ft.				50	7
Posts, fence (sale),	1,000 167 476	100 19 133	Cauliflower, heads Celery, b'nch' Corn, green bu.	s 1,030 622	7 83 489

COUNTY OF WORCESTER. TOWN OF LUNENBURG - Concluded.

PRODUCTS AND PROPERTY	Quantity	Value	PRODUCTS AND PROPERTY.	Quantity	Value
V cetables - Con.			Machines, Implements, etc Con.	1	
Cneumbers, bu.	205 1,500	\$10	Seed sowers,	11	87 10
Dandelions, bu, Lettuce, hads	7.535	100	Domestic Animals, etc.		\$51,30
Phiots bu.	195	185	Bees swarms of		
Parsnips, bu.	55	5)	Bulls,	31	1,11
'ease, lu.	6	6	Calves,	117	2,4
green bu.	304	213	Colts,	10	7,71
eppers; hu.	114	2	Colts,	58	őı
Potatoes, bu. Pumpkins, lbs.	7,948 70,125	4,313	Ducks,	29	
Pumpkins, lbs. Chubarb, lbs.	3,900	377 45	Geese,	8	
quashes, lbs.	52,100	620	Heifers,	213 9,4:1	4,9. 6,0
omatoes, bu.	489	325	Hogs.	140	2.17
'nruips, table bn.	1,178	542	Horses,	267	26.6.
Not classified,	-	2,400	Milch cows,	663	32,13
			Oxen	1 33	2,2
Property.			Pigeons,	175	1 1
Property.	1		Pigs,	214	1,6
Land. acres	16,978	\$499,170	Saxony,	14	
Cultivated:			Steers,	9	2.
lay used for) acres	3,2987.	161,195	Turkeys	18	:
rincipal crops (used for, acres	6491,		Other animals,	-	2
larket gardens, acres	1	7.5	77 17 77 1 177		
Surscries,	4	400	Fruit Trees and Vines.	• •	\$55,6
Prehards, acres	2009.4		Tipper	17,832	37,00
Seed gardens, acres Other cultivated, acres	$\frac{1}{26}$	1,051	Butternnt,	164	2.
other cultivated, acres	20	1,031	Cherry,	506 283	6
Uncultivated:			Crab-apple	7.0	1 3
Permanent pasture, acres	4.815	87,690	Hickory,	17	
Other unimproved, acres	1943	2,72)	Mulberry,	70	:
'nimprovable acres dines, quarries, pits, etc., acres	1 3		Peach	10.949	5,90
dines, quarries, pits, etc., acres	2	50	Pear. Pium,	2.7.9	4,7
Woodland:			Quince.	803 593	70
Over buyears' growth, . acres	2,2591;	197,305	Shelibark,	283	8-
Of to years or less, acres	5,475	93,215	Walnut,	33	9
From seeds or transplanted	1		Grape vines,	6,010	4,1-
seedlings, acres	311.	225			
Buildings.		\$208,00\$	Aggregates.		1
Owelling-houses,	235	179,550	Products.		\$198,48
Barns,	247	99,355	Animal products,		11.2
'arriage-houses,	38	4,490	Clothing, needle-work, etc.,		11.2
Sider milis,	10	855 225	Dairy products,		49,4
Francries,	20	1,090	Food products,		3,1
ce-houses,	12	453	Greenhouse products,		17
Outbuildings,	17	95.5	Hothouse and hothed products, .		1,2
Sheds,	51	3,092	Liquors and beverages,		1.2
Shops,	52	3.575	Poultry products,		12,49
Other buildings,	-	2,795	Wood products,		11,4
			Wooden goods,		5:
Mackines, Implements, etc.		\$30,839	Other products,		3.
arts, wagons, harnesses, etc.,	_	17,78)	Cereals,		5,50
'ultivators,	135	0.1	Praits, berries, and nuts,		16,8 59,6
feed cutters,	21	146	Meats and game,		11.3
larrows,	205	1,150	Vegetables,		13,2
lay cutters,	47 13	146 485			
Iay tedders,	34	193	Property.		8965,0
Iorse powers,	3	275	Land,		499.1
lorse takes,	58	1,633	Buildings,		298,0
mplements		3.04)	Machines, implements, etc.,		30,59
lowing machines,	96	3.371	Domestic animals, etc.,		81,36 55,6
Plows,	346	1,947	Fruit trees and vines,		

# COUNTY OF WORCESTER. TOWN OF MENDON.

Products.			Animal Products - Con.	
Animal Products.		\$8,303	Honey	\$43 8,154
Beeswax (sale), lbs. Calf sl.ins, Candles (use), lbs.	7 2 201	4 2 22	Pelts	18
Hides,	81	79	or Saxony, lbs. 45	10

CHUNGY OF WORCESTER. TOWN OF MENDON - Continued.

Photocra and The Corr.	Quant t	V '	Products and Prof	PLHIY.	Someth	Value
Carrier North and the		5733	Office Products =	Con.		
Posts in bulling us at			Soft soap sale	1.1.14.	7.1 5.11	\$219
Carp ting, rag sal yd Hats including no.kom., Show including no.kom.	irs 1,752	22.	Straw blaid,	. 11:4.	5 ()	3
Hats including conkern"	6,1 -6	4_5	Propert.			8 1,925
on ,	irs 1,275	I(1)	Barley,	. hu.	1.1	157
I the Products.		881,582	Buckwheat,	. 19.	4.70	4,150 3,150
Butter	. 10068	2,002	Oats. Pop : : :	. l i.	1.7	1.00
	10.2.8	2,67	Rye	. bu.	- 1.6	234
Che se ove,	is. 1 1,685	1,60	Fruits, Berries, an	7 11.45		£7,965
Mills, gai		24,303	Apples	. ba.	\$	2,976
Frat Palmes	1	80,000	Landerries.	. Fa.	1	. 4
Cannel fruit use	2.53	11.1	Blackberries,	. 4.	2,011	154
Catsur	. 113	55	Buttomats	. 1.35.		30
Dried taut s.b.,	2.5		Cherries,	. bu.	2.1	25 3
Ice, tot Pickles us blo	is 185 ls. 135	511.1	Crab apples,	. bet.	. 7	3 6
Vinegar (sale a	ls. 11,516	1,619	Cranberries.	. tible.	6.6	8,254 51
	ls. 1,815		Gooscherries,	4.14	25	3
Garage Periods.		\$10	Grapes,	· lon. /	7.55	100 180
Plants, they evil g and other		13	Huckleberries,	. Cls.	9,43	205
		1	Mangoes,	. (1).	2,21	259 279
Hotto v cal Exte l Produc		\$19	Peaches,	. In.	1	1
Cabbage pl. ats,	. 4,690	14	Pears	. bu.	1-1	1×7 5
Celery plants	142	5	Quinces,	. 1-01.	11	40
Ligares and Bergages.		80,675	Raspherries,	. gts.	23	100
Cider so		1.921	Strawberries,	. (! <sup>†</sup> ='.	1.457	179
U~ ,	D 17 1	57.7	Thimbleberries,	, Ç:=,	÷ )	ā
Cider, based as gal		4 5	Hay, Straw, and F	odder.	i	831,535
Wine , gal	s. 13	9.	Hay, clover	, tons	27	416
I as a Property.		\$50	English	. to: 4	1,255	21,150
Trees, fruit	20	5d	meadow nillet	. 1008	817 87	3,492 597
Vines,	: 5	3	not classified.	. 100.4	23	347
Port of Postars.		\$0,754	Straw,	. 10hs	61	726 212
Foras do:	z.   15,855		corn	. 1 155	. I. :	1, 38
farey do:	z. 10-3	179	dry	. tons	15	2,173
gaar, dei Feath a llis	z. 6	6 6	rye Beets 'for stock'	. this	23.	2:58
Manus et al. ad bled . But	. 83 91.5	402	Turnips (for stock).	. 1 n. . bn.	41	110 215
Eggs. do, fatey do: fatey do: feath co. family family but fountly as a check in the fountly as a check in the folion as a	10,005	1,714				
CHI DO GOLDEN COCCURATE TO CO		-	Meats and time			\$3,034
keys, lbs	245	56	Beef,	. 1bs.	27.015	1,803
Voo Product.		813,043	Pork,	. Pos.	71.71	0.796
Ashes 'u			Pork,	. 11 4. . 164.	9.0	130
Fence rans sale,	. 26)	. 80 53				
Firewood !	. 1	1	Vegetub'es.			541,269
Hoon not a facile	2.700		Asparagus,	binch -	121	12 156
Lumber sale , M	řt. 225	3,353	string and shell	. 111.		70
Posts, fence, sale),		175 12)	Beets, table	had-	15, 22	95 818
Pailrond sloover	1:/1	22	Carrots,	. bu.	295	157
Railroad sleepers,	. 7.\00 05	3,167	· Celery,	binch's	(2)	57 436
Wenter Goods.		1	Cucumbers,	. log. /	224 (	165
Axe handles [u-e],	. 6	\$16	Dandelions,	. bu.	1	128 I
		1	Lettuce,	. heads	2_1	4 50
Brooms used,				. bu.	51	52 57
Brooms used, pai Ox-bows sally, pai	r4 5	5 7	Parsnips		***	
Ox-bows sal  pai	r4 5	5 7 2	Pease,	. hu.	5	- 8
Ox-bows sai  pai Ox-yokes (use),	rs 5 rs 7 . 2	2	Pease,	. bu. . bu. . bu.	5 116 6	221 7
Ox-bows sal \ pai	rs 5 7	\$243	Pease, green	. hu. . bu. . hu. . bu.	5 116 6 11,291	8 221 7 6,575
Ox-bows sai  pai Ox-yokes (use),	rs 5 7	2	Pease,	. bu. . bu. . bu.	5 116 6	221 7

COUNTY OF WORCESTER. TOWN OF MENDON -- Concluded.

PRODUCTS AND PROPERTY.	Quantity	Value	PRODUCTS AND PROPERTY.	Quantity	Value
Vegetables Con.			Pomestic Animals, etc Con.		
Tomatoes, bu.	264	\$175	Calves	100	887
Turnus table hu	401	215	Colts,	3	19
Turmps, table bu. Not classified,	401	929	Dogs,	50	63
troventasined,	_	3-3	Heifers,	83	1,67
Property.	1		Heifers, Hens and chickens,	5.670	3,74
			Hogs,	137	1,58
Land. acres	11,105%	\$284,338	Horses	154	11,51
_Cultivated:			Horses	406	15,77
Hay (used for), acres	1,6921	82,209	Oxen.	58	3,72
Principal crops (used for), acres	5421 <sub>8</sub>	23,119	Pigeons, Pigs, Steers, Other animals,	80	,,,,
Market gardens, acres	1	150	l'igs.	103	84
Orenards acres	5658	3,101	Steers.	39	1,55
Other cultivated, , acres	10478	4,171	Other animals	_	27
Orchards acres Other cultivated, acres Cranberry bogs, acres	77	3,377		ì	
T71-1	i		77 14 77 1 1 1 1 1 1 1 1 1 1 1 1 1 1 1 1	1	
Uncultivated:	2,65816	49,445	Fruit Trees and Vines.		\$27,70
Permanent pasture, acres	920 %	15,781	Apple,	9,997	22,73
Other ammproved, acres Unimprovable, acres	2423 <sub>8</sub>	15,751	Butternut,	83	, s
Minus anamics with the	343	775	Cherry,	161	32
Mines, quarries, pits, etc., acres	94,7	113	Chestnut,	6	3
Woodland:			l Crahannle	43	9
Over 3) years' growth, . acres	5061;	20.234	Hickory,	5	1
Of 30 years or less, acres	4,2645		Mulberry,	11	2
From seeds or transplanted	4,20478	85,195	Hickory, Mullerry, Peach, Pear, Plum,	240	13
	4	120	Pear,	817	1,56
seedlings, acres	*	1	Plum,	61	14
Dutt.Hange		\$188,388	Quince,	218	26
Buildings.	]	l' '	Shellbark,	174	38
Dwelling-houses,	176	121,975	Walnut,	4	1.
Barns,	168	51,694	Grape vines,	701	1,92
Carriage-houses,	41	3,337		'	
Granacies,	36	2,125			
Hen-houses,	24	1,247			
Ice-houses,	6	470	Aggregates.		
Hen-houses, tec-houses, Outbuildings, Sheds, Shops, Shaughter-houses, Storchouses,	64	2,260			
sheds,	51	2,150	Products.		\$134,23
Shops,	23	1,365	Animal products,		8,33
Slaughter-houses,	3	275	Clothing, needle-work, etc.,		78
Storehouses,	5	565	Dairy products,		31,53
Other buildings,	-	925	Food products,		3,09
	1	470.000	Greenhouse products		1
Machines, Implements, etc.		\$19,329	Animal products, Clothing, needle-work, etc., Dairy products, Food products, Greenhouse products, Hothouse and hotbed products,		1
Carts, wagons, harnesses, etc.,	_	13,548	ii Liuuois and neverages		3,07
Cultivators,	88	285	Nursery products,		5
reed cutters,	12	88	Poultry products		6,39
1	98	605	Wood products,		16,34
lay entters,	41	141	Wood products, Wooden goods, Other products, Cercals,		1
lay tedders,	5	165	Other products,		24
Torse hoes,	6	28	Cereals,		3,92
forse rakes,	42	692	Frnits, berries, and nuts,		7,96
mplements,	-	1,598	Hay, straw, and fodder,		34,53
Manure spreaders,	3	275	Meats and game,		6,63
Mowing machines,	35	997	Cercals, Frnits, berries, and nuts, Hay, straw, and fodder, Meats and game, Vegetables,		11,26
Harrows, Hay enters, Hay tedders, Horse hoes, Horse rakes, Implements, Manure spreaders, Mowing machines, Plows, Soad sowers	197	877			
Seed sowers	S	51	Property.		\$562,27
Other machines,	-	29	Land,		254,33
		!	Buildings		188,38
Domestic Animals, etc.		\$42,513	Machines, implements, etc	• •	19,329
Bees (swarms of),	23	109	Machines, implements, etc., Domestic animals, etc., Fruit trees and vines,		42,51
Bulls,	8	180	Fruit trees and vines		27,70
	, ,	200			

#### COUNTY OF WORCESTER. TOWN OF MILFORD.

Products.  Animal Products.  Calf skins,	8 12 50 1,139	\$5,923 9 37 13 5,864 \$3,552	Food Products.   Canned fruit (sale),	780 60 321 10 6,365 4,757 1,123	\$4,651 117 6 155 1 3,447 744 181
Boots (including "work on"), pairs Hats (including "work on"), Quilts (sale),	- - 6	3,201 333 18	Hothouse and Hotbed Products. Cabbage plants, Tomato plants,	21,120 2,272	\$168 123 45
Dairy Products.  Butter (salc), !bs. (nse), lbs. Milk, gals.	10,876 10,494 184,391	\$33,908 2,984 2,753 28,171	Liquors and Beverages.  Cider (sale), gals.	2,658 5,798 239	\$1,138 308 641 189

County of Worcester. Town of Milford—Continued.

PRODUCTS AND PROPERTY.	Quantity	Value	PRODUCTS AND PROPERTY.	Quantity	Value
Poultry Products.		\$7,023	Vegetables — Con.		
Eggs, doz.	20,427	5,292	Beans, string and shell . bu.	195	\$211
fancy doz.	20	50	Beet greens, bu.	1	1
Feathers,	1,111	15 471	Beets, table bu. Cabbage, heads	561 42,454	293 1,459
Poultry, dressed : chickens, lbs.	6,254	1,080	Carrots, heads	430	1,439
Poultry, dressed : turkeys 1bs.	20	័ ខ	Celery, b'nch's	600	70
Poultry, dressed : other than			Corn, green bu.	623	515
chickens, geese, and turkeys,	760	112	Cucumbers, bu. /	902	80 12
• '			Dandelions, tu.	206	230
Wood Products.		\$7,491	Lettuce, heads	735	23
Ashes (sale), bu.	70	22	Onions, bu. Parsnips, bn.	343	347 55
Fence rails (use), bu.	1,045 350	317 18	Pease hn.	112	116
Firewood (sale), cords	9781	3,563	green bu.	188	209
(use), cords	606	2,011	Peppers, bu. Potatoes, bu.	9,146	18 5,564
Lumber (sale), M ft. Posts, fence (sale),	1,180	200 - 221	Pumpkins, lbs.	63,365	412
(use),	530	81	munaro, 108.	3,725	79
Railroad sleepers,	2,230	852	Spinach, bu. Squashes, lbs.	396 43,255	194 695
Shingles (sale), M	80	203	Tomatoes, bu.	485	270
Other Products.		\$7	Turnips, table bu.	1,192	475
Hops, lbs.	4	2	Not classified,	_	100
Soft soap (use), bbls.	i	5	Property.	1	
•			Coltinated. Land. aeres	8,72278	\$200,324
Cereals.		\$2,155	Cultivated:   Hay (used for), acres	1,332	62,592
Corn, Indian bu.	3,040	1,759	Principal crops (used for), acres	456	19,975
pop bu.	127	135	Market gardens, acres	1714	1,275
Oats, bu. Rye, bu.	136 263	70 191	Nurseries, neres Orchards, acres	331 <sub>4</sub>	2.010
			Seed gardens, acres	2	175
Fruits, Berries, and Nuts.		\$4,382	Other cultivated, acres	300%	14,425
Apples, bu.	4,871	1,652	Uncultivated:		
Barberries, bu.	8	8	Permanent pasture acres Other unimproved, acres	3,4061 <sub>4</sub> 4 '9	43,938
Blueberries, qts. Butternuts, bu.	400 17	30 9	Other unimproved, acres Unimprovable, acres	77%	5,095 1,400
Cherries, bu.	113,	23	Mines, quarries, pits, etc., acres	6412	1,625
Chestnuts, bu.	1	2	Woodland:		
Citron lbs. Crab-apples, bu.	1,320 12	15 12	Over 30 years' growth, acres	223	8,295
Cranberries , bbls.	104	546	Of 3) years or less, acres From seeds or transplanted	2,349 5 <sub>ε</sub>	38,519
Currants, qts.	468	42	scedings, acres	16	400
Currants, qts. Goosel erries, qts. Grapes, bu. }	585	1		-	
Grapes, bu.	2,105	710 91	Buildings.		\$221,310
Huckleberries, qts,	680	32	Dwelling-houses,	153 149	136,225 65,585
Mangoes, bu.	46 644	22	Carriage-houses,	25	5,735
Melons,	3-16	58 359	Cider mills,	3	325
Plums, bu.	11	44	Granaries,	15 20	1,900 957
Quinces, bu.	$\frac{2^{1}}{20}$	6	Hog-houses,	3	280
Raspherries, qts. Shellbarks bu.	13	5 22	lcc-houses,	4	2,275
Strawberries, qts.	6,394	683	Outbuildings,	25 56	1,380 2,923
Thimbleberries, qts.	54	10	Shops,	18	1,800
Har Storm and Endelen		A00.000	Slaughter-houses,	4	425
Hay, Straw, and Fodder.		\$29,263	Other buildings,	-	1,500
Hay, c'over tons English tons	48 9811 <sub>3</sub>	807 18,907	Machines, Implements, etc.		\$12,291
meadow tons	345	3,602	Carts, wagons, harnesses, etc.,	_	8,110
millet tons	9917	853	Cultivators,	77	306
not classified, tons Straw tons	321 <sub>3</sub> 161 <sub>2</sub>	313 260	Feed cutters,	40	166
Straw tons Fodder, barley tons	17	266	Harrows,	97 32	358 83
corn tons	182	2,136	Horse hoes,	S	50
oat tons	11537 2944	1,501 418	Horse rakes,	27	433
rye tons Beets (for stock) bu.	1,134	418	Implements,	29	1,098 844
Turnips (for stock), bu.	698	182	Plows,	171	629
			Seed sowers,	9	46
Meats and Game.		\$3,661	Other machines,	-	168
Beef, lbs.	6,050 40,066	361	Domestic Animals, etc.		\$38,015
	14,945	$\frac{2,501}{802}$	Bulls,	10	273
Pork,		002	Calves,	80	853
	11,040	1			
Pork,		\$12,015	Colts	9 .	1,300
Pork, lbs. Veal, lbs.	510	\$12,015 59	Colts,		1,300 695 22

COUNTY OF WORCESTER. TOWN OF MILITORD - Concluded.

PRODUCTS AND PROPERTY.	Quantity	Value	PRODUCTS AND PROPERTY.	Quantity	Value
Domestic Animals, etc. — Con. Heifers	69 5,656	\$1,621 2,830	Aggregates.		\$115,343
Hogs. Horses, Milch cows, Oxen. Pigeons, Pigs, Sheep other than merino or Saxony.	94 1 9 395 17 123 191	1,193 12,555 14,750 1,355 13 449 43 45	Animal products, Clothing, needle work, etc., Dairy products, Food products, Hothouse and hothed products, Liquors and beverages, Poultry products,		5,923 3,552 33,903 4,651
Other animals,  Fruit Trees and Vines.  Apple. Butternut, Cherry. Chestnut,	9,255 67 192 11	\$15,692 10,870 1_6 266 28	Other products, Cereals, Fruits, berries, and nuts, Hay, straw, and todder. Meats and game, Vegetables,		7
Crab-apple, Peach, Pear, Plum, Quince, Shellbark, Walnut, Grape vines,	57 612 1,285 1 59 93 62 25 827	102 441 2,124 49 153 153 47 1,310	Property.  Land, Buildings.  Machines, implements, etc., Domestic animals, etc., Fruit trees and vines.	 	

## COUNTY OF WORCESTER. TOWN OF MILLBURY.

Products.			Cereals.	1	83,347
Animal Products.		\$11.161	Barley, bu.	340	205
			Buckwheat, bu.	26	18
Hides,	3	12	Corn, Indian bu.	4.076	2,309
Honey, lbs.	20	30	рор	1.39	111
Manure, cords	2,470	11,075	Oats,	665	347
Pelts.	6	3 1	Rve bu.	271	247
Wool: other than merino or Saxony, lbs.	165	41	Wheat, bu.	10	10
			Fruits, Berries, and Nats.		\$6,210
Dairy Products.		\$43,505	Apples, bu.	0.105	4,585
Butter (sale),	16,099	4,789	Blackberries,	101	10
не,	7,156	2,056	Blueberries,	25	5
Cheese (use), lbs.	6)	9	Butternuts, bu.	28	19
Cream,	15)	113	Cherries, bu.	1.3	20
Milk, gals.	288,521	26,808	Chestnuts, bu.	1	2
		57.000	Citron,	5)	1
Food Products.		\$1,202	Crab-apples, bu.	13	. 13
Canned fruit (use), lbs.	845	183	Cranberries bbls.	10.2	84
Catsup (u-e,, qts.	20	-1	Currants qts.	355	Ş5
Ice, tons	123	295	Gooseberries qts.	45	5
Pickles (sale), bl. s.	40	36.1	Grapes, bu. t	273	282
(use ldds.	1 1,	9	Dis.	(° 1)	60
Vinegar sale),	8,155	352	Melons,	5.7	9
(use,, gals.	552	59	Pears hu.	5.3	856
		\$52	Plums, bu. •	1	2
Hothouse and Hothed Products.			Quinces, bu.	15	60
Cabbage plants,	15,200	39	Raspberries, qts.	2.0	15
Tomato plants,	800	13	Shellbarks bu.	26 75 1	46
•			Strawberries, qts.	751	99
Liquors and Bererages.		\$1,127	Thimbleberries, qts.	12	2
Cider (sale),	7.000	801 826	Hay, Straw, and Fodder.		\$39,525
(use), gals.	3,047	520	Hay, clover tons	146	1.999
Poultry Products.		\$4,860	English tons	1.270	24.750
		3,532	meadow tons	2:91.	2,970
Eggs, doz.	16,872		millet tons	2.3	345
fancy doz.	25 5	25 10	not classified tols	13	133
gain) doz.	523	154	Straw, tons	13	163
Manure, hen and bird . bu.	5,495	1.115	Fodder, barley tons	43	430
Poultry, dressed : chickens, 1bs.	0,400	1,115	corn , , tons	799	5,236
Wood Products,		\$6,632	out tons	1593.	1,577
*****	1		rve tous	251,	332
Ashes (use', bu.	5.8	10	Beets (for stock), bu.	397	139
Firewood (salz), cords	1,171	3,694 2,399	Turnips for stock bu.	4,201	1,211
(us.), cords	730 20,000	2,309	•		
Hoop poles (sale),	21,033	27.5	Meats and Game.		\$3,509
Lumber, (sal), Mft.	100)	15	Beef, lbs.	13,400	1,135
1 0505, 10100	50	5	Pork lbs.	37.145	1,972
Railroad sleepers,	658	163	Veal,	4,555	402

COUNTY OF WORCESTER. TOWN OF MILLBURY — Concluded.

PRODUCTS AND PROPERTY.	Quantity	Value	PRODUCTS AND PROPERTY.	Quantity	Value
Legetables.	·	\$14,872	Metchines, Implements, etc Con.		
Asparagus, b'nch's	50	5	Horse rakes,	43	\$645
Beans, bu.	170	020	Implements,	-	1,600
string and shell . bu.	108	116	Manure spreaders,	4	1130
Beet greens, bu.	5	1	Mowing machines,	42	1,563
Beets, table bu.	190	89	Plows,	189	930
Cabbage greens, bu.	10.0~5	0.017	Seed sowers,	8	50 150
Cabbage, heads Carrots, bu.	43,975 717	2,647 241	Other machines,	-	1.00
Cantiflower heads	50	1	Done stic Animals, etc.		\$40,569
Celery, binch's		63		22	870
Corn, green bu.	877	521	Bulls,	121	90
Cucumbers bu.	112	74	Colts,	12	93
D . 1 !!	6,300	18	Dogs,	57	500
Dandelions, bu. Lettnee, heads	200	1 6	Ducks,	20	13
Onions, heads	145	201	Gninea fowls,	11	
Parsnips, bu.	59	36	Heifers,	105	2,110
Pease, green bu.	104	112	Hens and chickens,	4,696	1,698 1,649
Potatoes, bu.	13,158	7,117	Hogs,	134	11,53
Pumpkius,	178,70)	765	Milch cows,	452	16,429
Rhubarb, lbs.	200	3	Oxen,	83	2,690
Squashes, lbs. Tomatoes, bu.	<b>53,</b> 00.0	709 651	Pigs	96	50.
Tomatoes, bu. Turnips, table bu.	938	:87	Sheep: other than merino or		
Not classified,	555	724	Saxony,	87	255
include in the contract of the	1		Steers,	16	56-
			Other animals,	-	113
Property.			Fruit Trees and Vines.		\$31,30
Land. acres	8,717	\$249,372	Apple,	20,971	23,919
Cultivated:	0,111	, Ç. 190 ; O (	Butternut,	97	20
Hay (used for), acres	1,82714	74,191	Cherry,	154	266
Principal crops (used for), acres	542	24,117	Chestnut	18	80
Market gardeus, acres	8	472	Crab-apple,	59	73
Orchards acres	78	2,955	Hickory,	156	25
Other cultivated, aeres	95	3,877	Mulberry,	706	77
Uncultivated:			Pear,	1,572	9,317
Permanent pasture, acres	2,92014	73,672	Plum,	119	20.
Other unimproved, aeres	233	3,648	Quince,	258	239
Unimprovable, acres	981.	1,50	Shellbark,	74	551
_		'	Walnut,	165	423
Woodland:			Grape vines,	513	961
Over 30 years' growth, acres	392	10,890			1
Of 30 years or less, acres	2,5234	54,240	Aggregates.		
Buildings.		\$171,050	nggregates.		
Dwelling-houses,	96	108,925	Products.		\$136,401
Barns,	101	50,655	Animal products,		11,161
Carriage-houses,	33	4,700	Dairy products,		43,80,
Cider mills,	3	1,400	Food products,		1,299
Granaries,	12	650	Hothouse and hothed products,		5:
Hen-houses,	5	900	Liquors and beverages,		1,127
Ice-houses,	4 20	355 930	Poultry products,		4,869 6,633
Outbuildings,	27	1,300	Wood products,		3.047
Shops,	-6	685	Fruits, berries, and nuts,		6,210
Other buildings,	1 -	550	Hay, straw, and fodder,		39,523
			Meats and game,		3,509
Machines, Implements, etc.		\$21,415	Vegetables,		14,875
Carts, wagons, harnesses, etc.,	-	14,570	Property.		\$513,709
Cultivators,	63	310			
Feed cutters,	9	38	Land,		249,37;
Harrows,	92	618	Buildings,		171,050
Hay cutters, Hay tedders,	25 6	113 130	Machines, implements, etc.,		21,415 40,569
Horse hoes,	8	64	Fruit trees and vines,		31,30
		J-1			0.,000

## COUNTY OF WORCESTER. TOWN OF NEW BRAINTREE.

Products Animal Produc			\$10,557	Clothing, Needle-work, etc. Carpeting, rag (sale), yds.	20	\$12 12
Calf skins,	lbs. cords	473 185 50 2,282 4 634	639 917 12 8,848 3 138	Dairy Products.   Butter (sale), lbs.   (usc), lbs.   Cheese (sale), lbs.   (use), lbs.	43,533 10,543 33,158 1,669	\$57,757 14,941 2,749 3,097 152

County of Worcester. Town of New Braintree - Continued.

PRODUCTS AND PROPERTY.	Quantity	Value	PRODUCTS AND PROPERTY.	Quantity	Value
Dairy Products - Con.			Hay, Straw, and Fodder.		\$54,076
Cream, gals.	5,016	\$2,207	Hay, clover tons	83	1,334
Milk, gals.	875,824	34,611	English tons meadow tons	1,834 412	30,834 4,113
Food Products.		\$1,521	millet tons not classified, tons	56 <b>1</b> 66	860 1.801
Canned fruit (use), lbs. Catsup (use),	4,745 32	614	Straw tons	156 ½	1,623
Catsup (use), qts. Dried fruit (use), lbs.	370 221	37 320	Fodder, barley tons corn tons	25 904	375 5,083
Hee, tons Maple molasses (use), gals. Pickles (use), bbls. Vinegar (sale), gals.	18	20	dry tons	429 2381 <sub>2</sub>	3.713
Pickles (use), bbls. Vinegar (sale), gals.	7 1,655	97 348	rye tons	67	683
(use), gals.	821	76	dry. tons out tons out tons ye. tons Beets (for stock), bu. Turnips (for stock), bu.	170 965	73 246
Hothouse and Hotbed Products.		\$5	Meats and Game.		\$17,727
Cabbage plants,	1,600 14	4	Beef, lbs.	60,160	4,035
Tomato plants,	14	1	Mutton, lbs. Pork, lbs. Veal, lbs.	$\frac{2,310}{117,665}$	205 8,373
Liquors and Beverages.		\$1,485	Veal, lbs.	49,099	5,114
Cider (sale),       .       .       .       gals.         (use),       .       .       gals.         Cider, boiled (sale),       .       .       gals.         Wine (sale),       .       .       gals.         (use),       .       .       gals.	13,697	835	Vegetables.		\$8,316
(use), gals. Cider, boiled (sale), gals.	8,741 57	532 50	Asparagus, b'nch's Beans, bu.	30	3
(use), gals.	54 1	46	string and shell . bu.	121½ 24	26
(use), gals.	24	20	Beet greens, bu.	7 30	2 19
		An con	Beets, table bu. Cabbage, heads Carrots, bu. Conn, green bu. Cucumbers, bu.	1,280	80
Poultry Products.	9,520	\$3,831 2,176	Carrots, bu.	90 58	24 35
Eggs, doz. Feathers, lbs. Manure, hen and bird . bu.	27	8	Cucumbers, bu.	51 5,000	26 50
Manure, hen and bird . bu. Poultry, dressed : chickens, lbs.	843 5,448	290 1,004	Lettuce, heads	25	1
Poultry, dressed : turkeys, . Ibs.	1,247	249	Parsnips, bu.	12 3	12 3
Poultry, dressed : other than chickens, geese, and tur-			Pease, green bu.	33 11,306	34
keys, lbs.	32	4	Pumpkins, lbs.	27,700	5,822 325
Wood Products.		\$6,350	Rhubarb, lbs.	150 10,370	10 123
1.1 ( )	1,523	278	Lettnee, heads   Onions, bu.	26	15
Fence rails (use),	60 155	5 669	Not classified,	297	127 1,330
Ashes (use),	1,152	4,090	I i		
Lumber (sale), M $tt$ . (use), $M$ $tt$ .	$\frac{6^{1}2}{51}$	94 765	Property.		
Posts, fence (use),	194 1,165	26 423	Land. acres Cultivated:	13,294	\$259,407
Hamoad steepers,	1,100	7-0	Hay (used for), acres	2,68314	80,686
Wooden Goods.		\$14	Principal crops (used for), acres Market gardens, acres	983 5	28,370 280
Axe handles (sale),	25 4	12 1	Orchards, acres Other cultivated, acres	$\frac{911_{2}}{22}$	2,649 756
(use), Hammer handles (sale),	6	1	Uneultivated:		130
Cerculs.		\$10,127	Permanent pasture, acres	5,852 <sup>1</sup> 4 488	84,483
Barley, bu.	643	566	Other unimproved, acres Unimprovable,* acres	378%	2,912 60
Buckwheat, bu. Corn, Indian bu.	$\frac{96}{12,287}$	76 <b>6,</b> 690	Woodland:		
pop bu.	23	34	Over 30 years' growth, . acres	725	29,000
Barley, bu. Buckwheat, bu. Corn, Indian bu. pop bu. Oats, bu. Rye, bu.	5,426 560	2,333 428	Of 30 years or less, acres	2,065	30,241
			Buildings.		\$168,675
Fruits, Berries, and Nuts.	01.050	\$6,336	Dwelling-houses,	114 132	97,115 60,530
Apples, bu. Barberries, bu.	21,352 1	5,868 2	Carriage-houses,	35	3,285
Blueberries, qts.	72 37	5 19	Cider mills,	12 12	325 779
		22	Hog-houses,	6 11	825 520
Butternuts, bu. Cherries, bu.	49				2,460
Butternuts, bu.		4 2	Outbuildings,	23	
Butternuts, bu. Cherries, bu. Chestnuts, bu. Citron, lbs. Crab-apples, bu.	49 1 206 53	4 2 26	Outbuildings,	23 28 7	1,650 545
Hatternuts, bu. Cherries, bu. Chestauts, bu. Citron, lbs. Crab-apples, bu. Cranberries, bbls. Currants, qts.	49 1 206 53 7°5 25	$\frac{4}{26}$ $\frac{26}{41}$	Outbuildings,	28	1,650
Batternuts, bu. Cherries, bu. Chestauts, bu. Citron, lbs. Crab-apples, bu. Cranberries, bbls. Currants, qis. Grapes, bu.	49 1 206 53 723 25 76	4 2 26 41 3 65	Outbuildings,	28 7	1,650 545
Butternuts, bu. Cherries, hu. Cherstauts, bu. Citron, lbs. Crab-apples, bu. Crab-herries, bbls. Currants, qts. Grapes, bu. Huckleberries, qts. Pears, bu.	49 1 206 53 7°5 25 76 574 160°2	4 2 26 41 3 65 53 133	Onthaildings, Sheds, Shops, Other buildings,  Machines, Implements, etc. Carts, wagons, harnesses, etc.,	28 7 - 	1,650 545 650 \$19,300 11,929
Butternuts, bu. Cherries, bu. Cherries, bu. Chestauts, bu. Citron, lbs. Crab-apples, bu. Crab-apples, bu. Cranterries, bbls. Currants, qts. Grapes, bu. Huckleberries, qts. Pears, bu. Plums, bu. Quances, bu.	49 1 206 53 723 25 76 574 160 2	4 22 26 41 3 65 53 133 18	Outhaildings, Sheds, Shops, Other buildings,  Machines, Implements, etc. Carts, wagons, harnesses, etc., Cultivators, Feed cutters,	28 7 - 	1,650 545 650 \$19,300 11,929 269 161
Batternuts,	49 1 206 53 7°5 25 76 574 160°2	4 26 41 3 65 53 133 18	Outbuildings, Sheds, Shops, Other buildings,  Machines, Implements, etc. Carts, wagons, harnesses, etc., Cultivators.	28 7 - 	1,650 545 650 \$19,300 11,929 269

<sup>\*</sup> The greater portion of this land of no marketable value.

# AGRICULTURAL PRODUCTS AND PROPERTY—Continued. COUNTY OF WORCESTER. TOWN OF NEW BRAINTREE—Concluded.

PRODUCTS AND PROPERTY.	Quantity	Value	PRODUCTS AND PROPERTY. Quantit	y Value
Machines, Implements, etc Co	n.		Fruit Trees and Vines - Con.	
Horse boes,	37	\$195	Crab-apple,	\$117
Horse rakes,	65	1.046	Hickory, 20	50
Implements,	-	923	Peach, 184	85
Mowing machines,	67	1.957	Pear,	984
Plows,	196	1,099	Plum, 48	102
Seed sowers,	8	102	Quince,	122
Other machines	_	290	Shellbark, 50	120
,,,,,,,,,,,,,,,,,,,,,,,,,,,,,,,,,,,,,,,			Walnut, 40	103
Domestic Animals, etc.		\$87,764	Grape vines, 191	467
Bees (swarms of),	4	20		
Bulls,	4.1	2,503	Aggregates.	
Calves,	221	5,049		
Colts,	23	3,090	Products.	\$178,114
Dogs,	44	395	Animal products,	10.557
Ducks,	31	21	Clothing, needle-work, etc.,	12
Heifers,	201	5,871	Dairy products,	
Hens and chickens,	2,788	1,386		1,521
Hogs,	147	1,983		
Horses,	207	20,430		1,485
Lambs,		112	Poultry products,	3,531
Milch cows,	\$37	41,560	Wood products,	6,350
Oxen,	34	2,330	Wooden goods,	14
Pigs,	274	2,065	Cereals,	10,127
Sheep: other than merino or	81	413		6,336
Saxony,	8	315		54,076
	103	177	Meats and game,	17,727
Turkeys,	100	44	Vegetables,	8,316
Other animals,	i -	44	Purs ut	\$564,262
Fruit Trees and Vines.		\$20,096	Property.	1 272 10-
				259,437
Apple,	5,808	26,050	Buildings,	168,675
Butternut,	7.4	95		19,300
Cherry,	194	6.17		87,76
Chestnut,	68	94	Fruit trees and vines,	29,086

## COUNTY OF WORCESTER. TOWN OF NORTHBOROUGH.

Products.	ł		Nursery Products.		\$310
		*****	1	200	
Animal Products.		\$16,824	Shrubs,	3,000	10 200
Candles (sale), lbs.	30	5	ornamental	500	100
Hides,	1	2	orania i i i		
Honey, lbs. Manure, eords	190	39 16,722			
Manure, cords Wool: other than merino	3,103	10,122	Poultry Products.		\$7,902
or Saxony, lbs.	200	56	Eggs, doz.	24,402	5,571
or Eddolf,	000		fancy doz.	24	9.1
Dairy Products.	ì	\$41,966	Feathers, Ibs.	39	5
· ·			Manure, hen and bird bu.	2,005	
Butter (sale), lbs.	6,608	1,897	Poultry, dressed : chickens, lbs.	5,301	971 11
(use), lbs. Cream gals.	5,830	1,731 22	Poultry, dressed : geese, lbs. Poultry, dressed : other than	10	11
Cream, gals.	375,318	38,316	ehickens, geese, and tur-		
min,	3,0,510	80,010	keys, lbs.	312	72
	1				
Food Products.		\$1,293			
Canned fruit (use), lbs.	4,896	609	Wood Products.		\$6,809
Catsup (use), qts.	29	9	Ashes (sale), bu.	20	4
Ice, tons	217	440	(use), bn.	1,035	257
Pickles (sale), bbls.	112		Fence rails (sale),	200	20 2,035
(use), bbls.	808	106	Firewood (sale' cords	400 840	3,193
Vinegar (sale), gals. (use), gals.	682	114	(use), cords Lumber (sale), M ft.	6514	972
(use), gais.	002	11-1	(use),	20	295
	1		Posts, fence (sale),	50	5
Hothouse and Hothed Products.		\$667	(use),	102	13
Cabbage plants,	14,000	126	Railroad sleepers,	20	15
Celery plants,	11,000	120		!	
Tomato plants,	12,895	421	Other Products.	1	\$72
•				1 1	
	1	4212	Hotbed mats (use),	24 5	52 20
Liquors and Beverages.		\$641	Soft soap (sale), bbls.	9	29
Cider (sale), gals.	3,994	328			
(usc), gals.	704	62	Cereals.	1	\$7,015
Cider, boiled (use), gals.	40	40	Barley, bu.	207	159
Wine (sale), gals. (use) gals.	220	171	Buckwheat, bn.	35	27
(use) gais.	10	1 111	Date wheat,	1	

## ${\tt AGRICULTURAL\ PRODUCTS\ AND\ PROPERTY-Continued.}$

COUNTY OF WORCESTER. TOWN OF NORTHBOROUGH — Continued.

PRODUCTS AND PROPER	17.	Quantity	Value	PRODUCTS AND PROPERTY.	Quantity	Value
Cereals - Con.				Property.		
	bu.	9,251 $161$	\$6,370	Land. acres	10,1313	\$325,13
	bu.	202	169 88	Cultivated:		'
Rye,	bu.	243	184	Hay (used for), aeres	2,290%	
	bu.	17	18	Principal crops (used for), acres Market gardens, acres	51914	26,470 1,200
				Orchards, acres	141 <sub>2</sub> 75	2,42
Fruits, Berries, and N	uts.		\$5,839	Other cultivated, acres	30	1,65
Apples,	bu.	7,867	2,646			<b>'</b>
Barberries,	bu.	45	45	Uneultivated:		
Blackberries,	qts.	1,796	179	Permanent pasture, acres	4,18112	99,77
Blueberries,	qts.	396 46	29 34	Other unimproved, acres	$216^{1}_{4}$	4,58
Butternnts,	bu.	7	22	Unimprovable, acres	73	26
Chestnuts	bu.	28	69	777 - 11 1	1	
Citron,	lbs.	3,350	34	Woodland: Over 30 years' growth, acres	0001	10.55
Crab-apples,	bu	19	11	Over 30 years' growth, acres Of 30 years or less, acres	3981 <sub>4</sub> 2,3323 <sub>4</sub>	18,57 $62,44$
ramoerries,	DOIS.	28	124	or oo years or less, acres	2,502/4	02,44
Currants,	qts.	$\frac{478}{62}$	47 6	Puillings		5017 60
Grapes,	bu. 1	325	315	Buildings.		\$217,62
	lus.	3,483	<b>1</b> 59	Dwelling-houses,	127	134,30
Huckleberries,	ats.	1,625	171	Barns,	138 28	70,70 4,40
Mangoes,		4.050	2 250	Granaries,	19	1,39
Melons,	bu.	$4,950 \\ 523\frac{1}{2}$	250 510	Hen-houses,	23	1,28
Plums	bu.	212	7	lce-houses,	1	21
Quinces,	bu.	28	110	Outbuildings,	13	42
Aninces, Raspberries, Shellbarks, Strawberries,	qts.	402	60	Sheds,	27	2,17 86
Shellbarks,	bu.	8	16	Other buildings,	2	1,87
Thimbleberries,	qts.	9,195 300	950 43			
i minibile berries,	qts.	500	40	Machines, Implements, etc.	1	\$25,01
Hay, Straw, and Fodd	lan		Ø51 695			16,73
-		4017	\$51,685	Carts, wagons, harnesses, etc., Cultivators,	102	43
	tons tons	40½ 1,794	61I 34,242	Feed cutters,	19	17
	tons	543	5,661	Harrows,	124	76
millet	tons	421,	620	llay cutters,	49	17
not classified,	tons	247.12	3,430	Hay tedders, Horse hoes,	22	53
Straw,	tons	14	198	llorse rakes,	17 54	10 83
Fodder, barley corn	tons	37 5954	280	Implements.	-	1,25
dry.		28412	1,896 2,195	Implements, Manure spreaders, Mowing machines,	7	46
oat		124	1,637	Mowing machines,	65	1,82
rye	tons	25	179	1'lows,	235	1,20
Beets (for stock),	bu.	180	87	Seed sowers,	16	10. 40
Turnips (for stock),	bu.	3,075	649	Other machines,	-	40
Meats and Game.			\$4,918	Domestic Animals, etc.		\$55,10
	lbs.	23,715	1,471	Bees (swarms of),	31	15
	lbs.	25,715	1,471	Bulls,	20	52
	lbs.	32,706	2,021	Calves,	145	1,07
Veal,	lbs.	14,875	1,411	Dogs,	38	23
				Ducks,	50	3.
Vegetables.			\$13,372	lleifers,	7,686	$\frac{2,62}{4,02}$
	b'neh's	8,326	808	Hogs,	93	1,04
Beans,	bu.	170	323	Horses.	166	14,12
string and shell .	bu.	229	216	Mileli cows,	763	28,39
Beet greens,	bu. bu.	21 400	11 219	Oxen,	29 100	2,14
Sects, table	heads	30,955	1,764	Pigeons,	94	38
farrots,	bu.	108	55	Sheep: other than merino or	0.7	•00
Celery,	b'neh's	700	18	Saxony,	43	20
lorn, green	bu.	545	404	Other animals,	-	12
Jucumbers,	bu. {	41 200	60 106			
	bu.	44,300 50	196 50	Fruit Trees and Vines.		\$35,429
Lettuce,	heads	23,486	1,201	Apple,	13,361	29,00
Onions,	bu. /	119	111	Apricot,	6	,
υ	'nch's 🚺	200	10	Butternut,	54	9
Parsnips,	bu.	32	28	Cherry,	151	20
Pease,	bu.	28 275	35 <b>2</b> 90	Chestnut,	126 82	27° 9
green	bu.	20	25	Crab-apple,	8	9
'otatoes,	bu.	8,909	4,471	Mulberry,	3	
'umpkins,	lbs.	39,424	157	Peach,	2,862	83
	lbs.	8,125	118	Pear,	1,663	3,20
Spinach,	bu.	100	100	Plum,	995	29
	lbs.	20,910	277	Quince,	429	597
	ha I	7 .103		Shallbark	1 30 1	
Comatoes,	bu.	1,491 284½	1,556 115	Shellbark,	13 13	88

COUNTY OF WORCESTER. TOWN OF NORTHBOROUGH — Concluded.

PRODUCTS AND PROPERTY.	Quantity	Value	PRODUCTS AND PROPERTY. Quantity	Value
Aggregates.			Aggregates - Con.	
Products.		\$159,313	Products - Con.	
Animal products, Dairy products, Food products, Hothouse and hothed products, Liquors and beverages,		16,824 41,966 1,293 667 641 310	Hay, straw, and fodder, Meats and game, Vegetables,  Property.	\$51,685 4,918 13,372 \$658,307
Other products,		7,902 6,809 72 7,015 5,809	Land, Buildings, Machines, implements, etc., Domestic animals, etc., Fruit trees and vines,	325,137 217,626 25,012 55,109 35,429

## COUNTY OF WORCESTER. TOWN OF NORTHBRIDGE.

Products.	!		Wood Products.		\$6,667
Animal Products.		\$3,542	Ashes (sale), bu.	97	23
Calf skins,	9	10	(use), bu.	177	44
Candles (sale) lbs.	100	5	Fence rails (use),	500 493	100 1.946
(man) His	120	8	Firewood (sale), cords (use), cords	411	1,356
Hides	17	46	Lumber (sale) M ft.	175	2,666
Honey	55	11	Lumber (sale), M ft. (use), M ft. Posts, fence (sale),	514	82
Manure, cords Pelts,	667	3,446	Posts, fence (sale),	280	50
Wool: other than merino	9	4	(nse),	230	30
or Saxony, lbs.	63	12	Railroad sleepers,	1,030	370
or gazony,		1.5	Wooden Goods.		\$20
Dairy Products.		\$21,104			
•			Axe handles (sale),	6	1
Butter (sale), lbs.	9,386	2,416	(use),	27	6 4
(use), lbs.	5,521 125	1,502 14	Ox-bows (sale), pairs (use), pairs Ox-yokes (sale),	4 1	1
Cheese (sale), lbs. (use), lbs.	50	6	Ov-vokes (sale)	6	ŝ
Cream, gals.	925	790	on your (care),.		
Milk, gals.	109,245	16,376	Other Products.		\$71
,			Harnesses (sale),	2	50
Food Products.		\$673	Hops,	30	4
Canned fruit (sale), lbs.	200	15	Hops, ibs. Seeds, grass bu.	10	12
(use), lbs.	538	67	Soft soap (use), · bbls.	1	5
Cateur (sala) ats	12	l ĭ	G 7		20.701
(use), qts.	68	11	Cereals.		\$2,784
(use),	25	3	Barley, bu. Buckwheat, bu. Corn, Indian bu. pop bu.	60	40
(use), lbs.	30	3	Buckwheat, bu.	51	53 2,168
Ice, tons	145 2	295 3	Corn, Indian bu.	3,430 52	2,168
Maple molasses (sale), gals. Pickles (use), bbls.	3	22	Oats bu.	634	300
Vinegar (sale), gals.	1,318		Oats, bu.	198	149
(use), gals.	367	51			
,,,			Fruits, Berries, and Nuts.		\$2,050
Hothouse and Hothed Products.	• •	\$8	Apples, bu.	1,937	772
Cabbage plants,	1,400	5	Blueberries, qts. Butternuts, hu.	50 40	5 26
Tomato plants,	111	3	Citron lba	1,210	5
•			Crab-apples bu.	1213	
Liquors and Erverages.	1	\$764	Cranberries, bbls.	135%	
Cider (sale), gals.	2,240	365	Citron,	201	21
(nse) gais.	1.098	96	Gooseberries, qts.	6	1
(use), gals. Cider, boiled (use), gals.	45	15	Grapes, bu. (	172 100	146 15
Wine (sale), gals. (use), gals.	150	150	Huckleberries, qts.	170	
(use), gals.	66	138	Mangoes, bu.	Š	
			Melons, bu.	200	
Nurscry Products.		\$100	Pears, bu.	69	90
Trees, fruit	70	100	Quinces, bu.	31/2	
Trees, truit		1	Shellbarks, bu. Strawberries, qts.	29 829	54 107
Poultry Products.		\$2,574	Strawberries, qts.	629	101
		1 - 1	Hay, Straw, and Fodder.		\$17,270
Eggs, doz.	9,003	1,968	II slaven tone	32	484
Eggs,	9 5	25 5	Hay, clover tons English tons	680%	
Feathers	30	3	English tons meadow tons	160 %	1,600
Manure, hen and bird . bu.	325	157	millet tons	19	282
Pountry, aressed : emekens, 10s.	2,104	415	not classified, tons	75	734
Poultry, dressed : other than			Straw, tons	13	158
chickens, geese, and tur-	10	1	Fodder, corn tons	1517 54点	
keys, lbs.					

## ${\tt AGRICULTURAL\ PRODUCTS\ AND\ PROPERTY-Continued}.$

County of Worcester. Town of Northbridge — Concluded.

PRODUCTS AND PROPERTY.	Quantity	Value	PRODUCTS AND PROPERTY.	Quantity	Value
Hay, Straw, and Fodder - Con.			Machines, Implements, etc.	Ϊ	\$9,498
Fodder, rye tons Beets (for stock), bu. Turnips (for stock), bu.	1012	\$147	Carts, wagons, harnesses, etc.,	_	5,773
Beets (for stock), bu.	98	28	Cultivators,	49	218
Turnips (for stock), bu.	652	220	Feed cutters,	12	60
Meuts and Game.		\$2,118	Harrows, Hay cutters, Horse hoes, Horse rakes.	49 19	258 78
		1	Horse boes	3	24
Beef, lbs.	8,046	490	Horse rakes,	27	461
Pork, lbs. Veal, lbs.	18,650 5,662	1,165 463	Implements,		860
(cai,	0,002	405	Mowing machines,	28	787
Vegetubles.		\$5,759	Plows,	115	569 413
Beans, bu.	89	157	Other machines,	_	416
string and shell . bu.	49	49	Domestic Animals, etc.		\$26,497
Beet greens, bu.	2	1	Bulls,	8	640
	60	47	I Calves	71	609
Cabbage, heads	8,614		Dogs.	20	222
Sees, table	76	35	Heifers,	54	1,118
orn green Duch	s 14 204	141	Dogs,	2,459	1,243
Incumbers but	42	22	Hogs,	133	1,27
		17	Horses, Milch cows, Oxen,	89	8,79
Dandelions, bu.	3	3	Milch cows,	232	9,50
Onions, bu.	9	10	Pigs,	25 140	1,84
'arsnips, bu.	4	3	Other animals,	140	49: 67
ease, bu.	7612		Other administry	_	1 0"
green bu.	196	239	Fruit Trees and Vines.	1	\$4,91
Potatoes, bu.	6,345	3,657		0.000	1
Compkins, lbs	35,825 240	107 31	Apple,	2,200 59	3,61
thubarb, lbs. quashes, lbs.	16,700	252	Cherry,	22	4
Comatoes, bu.	55	77	Chestnut,	36	2.
Fomatoes, bu. Furnips, table bu.	661	322	Crab-apple,	23	3
1 7	1		Hickory,	15	15
_			Peach	234	203
Property.			Pear,	182	355
7 t	E 5002	1100 105	Tlum,	16	40
Cultivated: acres	7,726%	\$189,165	Challbark	43 59	70
Hay (used for) seres	1,155	44,189	Plum, Quince, Shellbark, Walnut, Grape vines,	5	103
Hay (used for), aeres Principal crops (used for), acres	165%		Walnut, Grape vines,	214	358
darket cardens - aeros	31	1,595			1
darket gardens, aeres Nurseries, acres	1	50			1
Orchards, acres	3814	1,365	Aggregates.		
Nurseries, acres Orchards, acres Seed gardens, acres Other cultivated, acres	612		Products.		\$65,50
ther cultivated, acres	$1291_{2}$	4,340			
Uncultivated:			Animal products,		3,549 21,10
Permanent pasture acres	1,4751	26,864	Dairy products, Food products, Ilothouse and hotbed products, Liquors and beverages, Nursery products, Ponitry products, Wood products, Wooden goods, Other products, Cereals,		67
Other unimproved, acres	26816	3,251	Hothouse and hothed products	: :	";
Other unimproved, acres Unimprovable, acres	60	365	Liouors and beverages		76
lines, quarries, pits, etc., acres	3	120	Nursery products,		100
XX 11 1	1		Poultry products,		2,57
Woodland:	1.5002	50,000	Wood products,		6,667
Over 30 years' growth, acres of 30 years or less, acres	1,5833 2,8093	52,260	Wooden goods,		20
of so years or less, acres	2,00974	47,965	Other products,		0.70
Buildings.		\$118,273	Cereals,		2,784 $2,050$
•		1	Cereals, Frnits, berries, and nuts, Hay, straw, and fodder, Meats and game, Vegetables.		17,270
Owelling-houses,	95 89	73,765	Meats and game.		2,118
Carriage-houses,	21	31,770 3,093	Meats and game,		5,759
Eder mills.	3	350		•	'
ranaries,	14	850	Property.		\$348,34
ce-houses,	10	2,695	Land, Buildings, Machines implements etc		189,165
Ontbuildings,	42	2,355	Buildings,		118,273
Arriage-houses,  Cider mills,  Framaries,  ce-houses,  Outbuildings,  Sheds,  Shops,  Other buildings,	14	795	Machines, implements, etc., Domestic animals, etc.,		9,498
Shons	12	600	Domestic animals, etc.,		26,497
2.1	_	2,000	Fruit trees and vines,		4,915

## COUNTY OF WORCESTER. TOWN OF NORTH BROOKFIELD.

Products.			Clothing, Needle-work, etc.  Boots (including "work	\$1,370
Animal Products.  Calf skins,	22	10,391 <b>2</b> 3	on"), pairs Mittens (sale), pairs 5	1,365 5
Candles (use), lbs. Hides,	10 68	58	Dairy Products.	\$46,608
Honey, lbs. Manure, cords	24 2,5261g	$\frac{6}{10,243}$	Butter (sale), lbs. 28,516 (use), lbs. 15,991	7,744 4,214
Pelts,	1	1	Cheese (sale), lbs. 4,618 (use), lbs. 295	349 29
or Saxony, lbs.	246	58	Milk, gals. 230,496	34,272

COUNTY OF WORCESTER. TOWN OF NORTH BROOKFIELD — Continued.

PRODUCTS AND PROPER	RTY.	Quantity	Value	PRODUCTS AND PROPERTY.	Quantity	Value
Food Products.			\$581	Hay, Straw, and Fodder.		\$19,672
Canned fruit (use),		1,979	213	Hay, clover tons	82	1,262
	. qts. . Ibs.	31 30	7	English tons	2,021 295	36,041
	11	140	11	millet tons	26	358
Ice, Maple molasses (use), Maple sugar (use). Pickles (sale),	. gals.	109 7	145 5	not classified tons Straw, tons	61 <sup>1</sup> .	667 751
Maple sugar (use)	. lbs.	12	2 2	Fodder, barley tons	25	367
Pickles (sale), (use),	. DDIS.	132	5	dry tons	305 115	2,046
(use),	. gals gals.	385 275	91	oat tons	227	3,174
(use), .	. gam.	213	59	rye tons Beets (for stock), bu.	20% 815	268
Hothouse and Hothed Pr	oducts.		\$50	Turnips (for stock), bu.	5:rS	131
Cabbage plants,		1,600	13	Meats and Game.		\$7,585
Celery plants,		550 1,200	7 30	Beef, lbs.	010,03	2,658
		,,,,,,,,,,,,,,,,,,,,,,,,,,,,,,,,,,,,,,,		Mutton,	1,413 41,562	146 2,796
Liquors and Bercray	7(8.		\$951	Veal, lbs.	27,229	2,285
Cider (sale),	gals.	4,965 8,739	815 605	Vegetables.		\$7,088
Cider boiled (sale)	gals.	27	11	Asparagus, b'uch	's 380	35
	gals.	17 10	10	Beans, bu. string and shell . bu.	141 45	345 50
			4.7	Reet growns los	9	5
Pow'try Products.			\$4,501	Beets, table but Cabbage heads Carrots, but Celery, b'nch Corn, green but, but, but, but, but, but, but, but,	184 3,875	116 243
Eggs,	doz.	18,701	3,873	Carrots, bu.	222	90
Feathers,	bu.	52 658	929 1	Celery, b'nch	s 4,000 210	380 126
Poultry, dressed : chickens,	lbs.	4,845	7//8	Cucumbers, bu. !	5.3	107
Poultry, dressed : turkeys, . Poultry, dressed : other that	1	210	50	Dandelions	1,225	29
chickens, geese, and tur- keys,	lhe	25	5	Horse radish,		1 55
<i>x</i> (3 <i>x</i> )	105.		,	Onions,	78	67
Wood Products.			\$4,051	Dandelions. but, lors radish. Bis. Lettuce, heads Onions, lut. Parsnips, lut. Parsnips, lut. Potatoes, but. Potatoes, but. Radishes, lbs. Radishes, lbs. Tomatoes, but. Tormips, table bu. Not classified.	24	16
	bu.	25	5	green lu.	79	50
(u≤e),	bu. cords	554 2504g	103	Potatoes, bu. Pumpkins,	7,461	3,943 203
(use),	cords	726	2,457	Radishes, b'nch	s. 160	6
Lumber (sale),	M it.	8 2	155	Squashes, bu.	22,570 255	533 105
Posts, fence (sale),		160	52 7	Turnips, table bu.	311	142
(use), Railroad sleepers,		60 250	87 87	Not classified,	-	340
,			-	Property.		
Other Products.			\$11	Lunca. acres	11,952	\$302,574
Soft soap (use),	bbls.	2	11	Cultivated: Hay (used for), acres	3,07512	187,190
Cereals.			\$7,229	Principal crops (used for), acres	591	24,060
	bu.	815	269	Market gardens, acres Orchards, acres	6 2534	550 1,900
	bu.	8,108	5,451	Orchards, acres Seed gardens, acres Other cultivated,	1	220 1,535
pop	bu.	66	98		55%	1,000
	bu.	2,241 220	1,146 173	Uncultivated: Permanent pasture, acres	5,3865	84,510
				Other unimproved, acres Unimprovable, acres	1000	705
Fruits, Berries, and N	uts.		\$8,285	Mines, quarries, pits, etc., acres	351, 28	15 300
	bu.	25,840	7,478	Woodland:		
	3,11	7.21	18	Over 30 years' growth acres	348	12.620
Barberries,	bu. qts.	177	1.7			Doi: 0.20
Barberries,	qts. qts.	290	15	Of 50 years or less, acres	2,310%	08,969
Barberries, Blackberries, Blueberries, Butternuts, Therries,	qts. qts. bu. bu.	290 5 6	15 2 16	Of 30 years or less, acres	2,310%	\$252,063
Barberries, Blackberries, Blueberries, Blueberries,	qts. qts. bu. bu. ibs.	200 5 6 705	15 2 16 16	Of 50 years or less,	158	\$252,063 174,450
Barberries, Blueberries, Blueberries, Sutternuts, Herries, Eltron, Errb-apples, Errab-apples, Errab-apples,	qts. qts. bu. bu. tbs. bu. bbls.	200 5 6 705 35 7	15 2 16 16 25 34	Of 30 years or less, acres  **Baildings**.  Dwelling-houses,	158 197	\$252,063 174,450 68,250
Barberries, Blackberries, Blackberries, Butternuts, Herries, Eirron, Larb-arpples, Laranterries, Lurants, Looseberries,	qts. qts. bu. bu. ibs. bu.	200 5 6 705 35	15 2 16 16 25	Of 30 years or less, acres  **Baildings**  Dwelling-houses,	158 197 28 5	\$252,063 174,450 68,250 4,200 450
Barberries, Blackberries, Mucherries, Butternuts, Cherries, Pitron, Imbapples, Pramberries, Curnants, Looseberries, Prapes,	qts. qts. bu. bu. ibs. bu. bbls. qts. qts.	290 5 6 705 35 7 109 30 118	15 2 16 16 25 34 11 3	Of 30 years or less, acres  Buildings.  Dwelling-houses, Barns, Carriage-houses, Granaries, Lechouses, Outbuildings,	158 197 28	\$252,063 174,450 68,250 4,200
Barberries, Blueberries, Blueberries, Butternuts, Berries, Pitron, Imbapples, Iranberries, Inrants, Iooseberries, Irapes, Inekleberries, Welons,	qts. qts. bu. bu. bu. bu. bus. bu. gts. qts. qts. bu.	290 5 6 705 7 100 30 118 82 45	15 2 16 16 25 34 11 3 97 6	Of 30 years or less, acres  Buildings.  Dwelling-houses, Barns, Carriage-houses, Granaries, Ice-houses, Outbuildings, Sheds,	158 197 28 5 8 20	\$252,063 174,450 68,250 4,200 450 218 815 2,060
Barberries, Blueberries, Blueberries, Butternuts, Berries, Birron, Birron, Birron, Branberries, Branberries, Burrauts, Booseberries, Branberries, Branberries, Branbes, Branbes, Brekleberries, Belons, Belons, Bears, Bran	qts. qts. bu. bu. bu. bu. bu. gts. bu. bbls. qts. qts. bu. qts.	290 5 6 705 35 7 100 30 118 82 45 287	15 2 16 16 25 84 11 3 97 6 8 8 248	Of 30 years or less, acres  Buildings.  Dwelling-houses, Barns, Carriage-houses, Granaries, Lechouses, Outbuildings,	158 197 28 5 8	\$252,063 174,450 68,250 4,200 450 218 815
Barberries, Blackberries, Mucherries, Butternuts, Cherries, Pitron, Imbapples, Iranherries, Inrants, Iooseberries, Irapes, Inckleberries, Melons, Jeans, Pluns, Puines,	qts. qts. bu. bu. bu. bbls. qts. qts. bu. qts. bu. qts. bu.	290 5 6 705 35 7 100 30 118 82 45 287 3	15 2 16 16 16 25 31 11 3 97 6 3 213 1	Of 30 years or less, acres  Baildings.  Dwelling-houses, Barns, Carriage-houses. Granaries, Ice-houses, Outbuildings, Sheds, Shops, Other buildings,	158 197 28 5 8 20 33 14	\$252,063 174,450 68,250 4,200 4,50 218 815 2,060 1,170 450
Barberries, Blueberries, Blueberries, Butternuts, Butternuts, Berries, Butternuts, Buttern	qts. qts. bu. bu. bbs. hu. bbls. qts. bu. qts. bu.	290 5 6 705 35 7 100 30 118 82 45 287	15 2 16 16 25 34 11 3 97 6 3 243 4	Of 30 years or less, acres  Buildings.  Dwelling-houses, Barns, Carriage-houses, Granaries, Ice-louses, Outbuildings, Sheds, Shoos,	158 197 28 5 8 20 20 23	\$252,063 174,450 68,250 4,200 450 218 815 2,060 1,170

# AGRICULTURAL PRODUCTS AND PROPERTY—Continued. COUNTY OF WORCESTER. TOWN OF NORTH BROOKFIELD—Concluded.

PRODUCTS AND PROPERTY.	Quantity	Value	PRODUCTS AND PROPERTY. Quant	ity Value
Machines, Implements, etc.—Con.			Fruit Trees and Vines - Con.	
Feed cutters,	42	\$278	Chestnut	1 \$63
Harrows,	97	477	Crab-apple. 6	
Iay eutters,	31	111	Hickory,	
Tay tedders,	25	360	Peach,	
Iny tedders,	17	102	Pear, 1,06	
Iorse rakes,	72	938	Plum,	
	1 '2	1,480	Quince,	
mplements,	78	2,430	Shellbark,	
	234	1,001	Walnut,	
Plows,	6	54	Grape vines,	
Seed sowers,	0	197	Grape vines,	3 401
other machines,	_	101		
Domestic Animals, etc.	•	\$57,479	Aggregates.	
Bulls,	37	2,156	P 1 .	22.40 =05
Calves,	189	2,283	Products.	\$148,703
Colts,	30	1,605	Animal products,	. 10,391
Dogs,	71	417	Clothing, needle-work, etc.,	1,370
Ducks,	14	10	Dairy products,	46,608
leifers,	195	3,520	Food products,	. 581
Iens and chickens,	4,421	2,291	Hothouse and bothed products,	. 50
logs,	127	1,516	Liquors and beverages,	951
Iorses,	208	15,S95	Poultry products,	4,531
lambs,	11	86	Wood products,	4.051
filch cows,	659	23,182	Other products,	. 11
Oxen,	38	2,585	Cereals,	7,220
Pigs,	259	973	Fruits, berries, and nuts	8,283
Sheep: other than merino or			Hay, straw, and fodder,	49,672
Saxony,	53	515	Meats and game,	7,885
Steers,	16	382	Vegetables,	7,088
Purkeys.	20	37	regetables,	.   .,000
Other animals,	-	26	Property.	\$649,347
			Land,	302,574
Fruit Trees and Vines.		\$18,757	Buildings,	252,063
Apple,	8,744	15,268	Machines, implements, etc	18,474
Butternut,	3	10,208	Domestic animals, etc.,	
Cherry,	87	137	Fruit trees and vines,	

## COUNTY OF WORCESTER. TOWN OF OAKHAM.

Products.			Liquors and Beverages.		\$1,263
Animal Products.	1	\$6,554	Cider (sale), gals.	5,776	474
Beeswax (sale), lbs.	14	6	(use), gals.	8,495	643
Beeswax (sale), lbs. Calf skins,	280	358	Cider, boiled (sale), gals.	20	10
Candles (use), lbs.	18	2	Wine (sale), gals gals.	84	62
Hides,	34	121	Wine (sale), gals.	12	24
Honey, lbs.	835	151	(use), gals.	37	50
Manure, cords	1,471	5,792		1	
Pelts,	1,1,1	5	Poultry Products.		\$3,639
Wool, merino lbs.	15	š	Eggs, doz.	10,374	2,305
Wool; other than merino	10	ľ	Feathers, lbs.	30	4
or Saxony, lbs.	484	116	Manure, hen and bird . bu.	774	341
or canony,			Poultry, dressed : chickens, lbs.	4,509	791
01 414 37 31 7 4	!	A0.00=	Poultry, dressed : geese, . lbs.	32	5
Clothing, Needle-work, etc.		\$2,987	Poultry, dressed : turkeys, . lbs.	752	159
Boots (including "work			Poultry, dressed : other than		
on"), pairs	23,240	2,987	ehickens, geese, and tur-	1	
- //		0.00	keys, lbs.	210	34
Dairy $Products.$		\$26,628	•		
Butter (sale), lbs.	30,024	7.914	Wood Products.		\$16,226
(use), lbs.	11,320	2,725	Ashes (sale), bu.	4	1
Cheese (sale), lbs.	2,475	227	(use), bu.	1,014	219
(use), lbs.	1,270	122	Firewood (sale), cords	1,124	3,106
Cream, gals.	2,599	1.075	(use), cords	1,006	3,121
Milk, gals.	158,484	14,565	Lumber (sale), M ft.	589	7,812
<b></b>	,	,	(use), M ft.	31	479
Food Products.		\$1,572	Posts, fence (sale),	300	60
Canned fruit (use) lbs.	2,968	347	(use),	47	9
Canned fruit (use), lbs. Catsup (use), qts.	2,303	3	Railroad sleepers,	4,095	1,419
Dried fruit (sale), lbs.	90	5			• • • •
(use), lbs.	105	10	Other Products.		\$24
Horse radish, grated (use), bot's	3	l i	Soft soap (use), bbls.	4	24
Too tong	541	895	• • • • • • • • • • • • • • • • • • • •		
Ice, tons Maple molasses (sale), gals.	2	2	Cercals.		\$4,659
(use), gals.	30	35	Barley, bu.	259	204
Pickles (use) bbls.	21/2		Buckwheat, bu.	71	61
Vinegar (sale), gals.	981	156	Corn, Indian bu.	4,657	2,935
	427	80	pop bu.	411/2	55

COUNTY OF WORCESTER. TOWN OF OAKHAM - Concluded.

PRODUCTS AND PROPERTY.	Quantity	Value	PRODUCTS AND PROPERTY.	Quantity	Value
Crea's - Con.			$Building \varepsilon$ .		\$106,500
Oats, bu.	3,136	\$1,320	Dwelling-houses,	1]()	65,675
Rye, bu. Wheat, bu.	69 16	59 25	Barns,	122	34,925
Wheat, bu.	10	20	Carriage-houses,	18 8	1,229
Fruits, Berries, and Nuts.		\$2,898	Ice-houses,	5	180
Apples, bu.	9,240	2,201	Outbuildings,	18	644
Blackberries, qts. Blueberries, qts. Butternuts hu	180 667	18 65	Sheds,	30 14	1,550
Blueberries, qts. Butternuts, bu.	20	11	Other buildings,	-	1,400
Cherries, bu.	4	8			
Chestnuts, bu.	5	15	Machines, Implements, etc.		\$12,823
Citron,	150 28	1 13	Carts, wagons, harnesses, etc., Cultivators,	63	7,999 287
Cranberries, bbls.	5.23	33	Feed cutters,	21	119
Crab-apples, bu. Cranberries, bbls. Currants, qts.	211	22	Harrows,	7.5	479
Grapes, bu.	186 230	145 5	Hay cutters,	11 7	27 112
Huckleberries, qts.	527	40	Horse hoes,	12	41
Melons,	325	29	llorse rakes,	47	632
Pears, bu. Plums, bu.	154	146 13	Implements,	47	668 1,288
Raspberries, qts.	167	17	Plows,	91	838
Shellbarks, bu.	29	47	Seed sowers,	14	51
Strawberries, qts.	455	61	Other machines,	-	82
Thimbleberries, qts.	80	8	Domestic Animals, etc.	1	\$44,855
Hay, Straw, and Fodder.		\$30,282	Bulls,	49	1,224
Hay, elover tons	117%	1,697	Calves	108	994
English tons meadow tons	1,14012	19,529	Coits,	8 43	515 427
millet tons	20834 1132	1,994 160	Dogs,	22	14
not classified, tons	56	549	Heifers,	134	2,818
Straw, tons	10334	852	liens and chickens,	3,183	1,718
Fodder, barley tons corn tons	17 268	240 1,447	Hogs,	102 147	1,299 12,125
dry tons	21216	1,677	Lambs,	19	30
oat tons	11732	1,621	Mileh cows,	464	17,836
rye tons Beets (for stock), bu.	712	66	Oxen,	57 122	3,791 590
Turnips (for stock), bu.	1,902	447	Sheep: other than merino or	1	330
	_,		Saxony,	80	415
Meats and Game.		\$9,411	Steers,	16 34	520 55
Beef, lbs. Mutton, lbs.	43,359 710	2,733 58	Other animals,	0-4	514
Pork, lbs.	57,008	3,467			1
Veal,	26,821	2,660	Fruit Trees and Vines.		\$16,827
Game, wild lbs.	1,628	493	Apple,	4,904 50	14,141 59
Vegetables.		\$9,335	Cherry,	55	90
Beans, bu.	136	273	Chestnut,	43	81
string and shell . bu.	22	22	Crab-apple,	36 5	70 5
Beets, table bn. Cabbage, heads	86 485	52 26	Hickory,	4	2
Carrots, bu.	63	24	Peach,	372	285
Corn. green bu.	174	112	Pear,	390	993 99
Cucumbers, bu.	10 500	9	Plum,	87 15	11
Onions, bu.	68	68	Shellbark,	60	143
Parsnips, bu.	5	4	Walnut,	142	268
Pease, bu.	501/	68	Grape vines,	311	605
Potatoes, bu.	56½ 14,995	7,052			1
Pumpkins, lbs.	589,880	447	Aggregates.		
Rhubarb, lbs.	200	4	Products.		\$115,475
Squashes, lbs. Tomatoes, bn.	7,050 20	100	Animal products,		6,554
Turnips, table bu.	14214		Clothing, needle-work, etc.,		2,957
Not classified,		1,015	Dairy products,		26,628
Property.			Food products,	· · ·	1,572 1,263
- ·	** 0101	\$3.00,000	Poultry products		3,689
Land. acres	11,545,7	\$163,629	Wood products,		16.226
Hay (used for), acres	1,93314	41,493	Other products,		24 4,659
Principal crops (used for), acres	53932	12,923	Cereals,		2,898
Market gardens, acres Orchards, acres	87	1,057	Hay, straw, and fodder,		30,252
Other cultivated, acres	12	485	Fruits, berries, and nuts, Hay, straw, and fodder, Meats and game, Vegetables		9,411
Uncultivated:		100	Vegetables,		9,835
	4,19734	41,636	Proparty.		\$344,730
Danman variet sandrana como	1 5101	2,242	Land,		163,629
Permanent pasture, acres Other unimproved, acres	51814				
Permanent pasture, acres Other unimproved, acres Unimprovable, acres	513/4	58	Buildings,		
Permanent pasture, acres Other unimproved, acres Unimprovable, acres Woodland:	513/4	58	Buildings, Machines, implements, etc		12,823
Permanent pasture, acres Other unimproved, acres Unimprovable, acres		58	Buildings,		106,566 12,825 44,885 16,827

COUNTY OF WORCESTER. TOWN OF OXFORD.

PRODUCTS AND PROPERTY.	Quantity	Value	PRODUCTS AND PROPERTY.	Quantity	Value
Products.			Fruits, Berries, and Nuts.		\$5,054
Animal Products.		\$7,803	Apples, bu.	14,343	3,186
Beeswax (use), lbs.	4	1	Blackberries,	95	. 9
Calf skins,	35	38	Duttomusts	862	83
Recswax (use)	130 20	14 27	Cherries, bu.	6	16
Ioney, lbs.	340	82	Crab-apples, bu.	63	50
Manure, cords	1,877	7,534	Cranberries, bbls.	97	480
Wool: other than merino	10	5	Currants, qts.	209	25
or Saxony, lbs.	445	102	Gooseberries, qts. Grapes, bu. {	20 243	321
Dairy Products.		\$36,929	lbs.	60	321
Butter (sale), lbs.	16,522		Huckleberries, qts.	900	75
(use)	14,154	4,160 3,542	Melons, bu.	300 1	31
Cheese (sale),	200	20	Pears, bu.	179	282
(use), lbs.	899 596	91 451	Plums, bu. Quinces, bu.	4	11
(use), lbs. Cream, gals. Milk, gals.	153,142	28,634	Quinces, bu. Shellbarks, bu.	$\frac{5\frac{1}{2}}{24\frac{1}{2}}$	16 51
		! i	Strawberries, gts.	3,317	403
Food Products.		\$2,276		1	
Canned fruit (sale), lbs.	138	14 241	Hay, Straw, and Fodder.		\$38,702
Camed truit (sale), 10s. (use), 10s. Catsup (sale), qts. (use), qts. (use), 10s. Dried fruit (sale), 10s. (use), 10s. Manle molasses (use) gals	1,286 24	4	Hay, clover tons	69	963
(use), qts.	22	4	English tons meadow tons	1,6201/ 2191 <sub>2</sub>	27,504 2,148
Dried fruit (sale), lbs.	50 100	5 10	millet ions	36	496
Ice tous	867	1.582	not classified, tons	11412	1,491
majore members (dee); . giasi	3 2	3	Straw, tons Fodder, barley tons	97 10	1,340 144
Pickles (use), bbls. Vinegar (sale), gals.	646	15 110	corn tons	1741/2	
(use), gais.	1,365	288	dry tons	9	63
(,,	, , , , ,		oat tons	187 141/2	2,681 212
Greenhouse Products.		\$20	Beets (for stock), bu.	147	48
Plants, flowering and other .	-	20	Turnips (for stock), bu.	1,675	280
			Monte un 1 Com-		00.400
Hothouse and Hotbed Products.		\$7	Meats and Game.	1:	\$6,409
Tomato plants,	236	7	Beef, lbs.	19,165 3,500	1,647 340
			Pork, lbs.	57,262	3,500
Liquors and Beverages.		\$1,804	Tripe,	20	2
Cider (sale), gals.	6,902	663	Veal, lbs.	8,932	920
(lise), gals.	11,498 18	1,059 12	Vegetables.		\$8,762
(use), gals. ('ider, boiled (sale), gals. (use), gals.	53	32	Asparagus, h'nch	s 40	:
(use), gals. Wine (sale), gals. (use), gals.	8	20	Asparagus, b'nch Beans, bu.	17412	
(use), gals.	83	18	string and shell bu. Beets, table bu.	20 1131/2	22
Poultry Products.		\$7,275	Cabbage, heads Carrots, bu. Celery, b'nch Corn, green bu.	11,773	519
Eggs, doz.	21,819	5,220	Carrots, bu.	52	27
Eggs, doz. faney doz. Feathers, lbs. Manure, hen and bird . bu.	58	108	Corn, green bu.	s 315 315	39 220
Feathers, lbs.	36 1,070	6 460	Cucumbers, bu. /	116	80
Poultry, dressed : chickens, lbs.	8,574	1,470	Tottwas books	1,700	33
Poultry, dressed: turkeys, lbs.	56	11	Lettuce, heads Ouions, bu.	1,625 7432	47
Wood Products.		\$16,999	Parsnips, bu.	2	2
Ashes (sale), bu.	108	20	Ouions, bu. Parsnips, bu. Pease, bu. green bu.	11 76	19 109
	0.67	191		2	4
Fence rails (use), Firewood (sale), cords (use), cords Lumber (sale), M ft.	430	38 7,411	l'otatoes bu.	10,113	5,135
rirewood (sate), cords	2,532 1,155	7,411 3,225	Potatoes. bu. Pumpkins, lbs. Radishes, b'nch Rhubarb, lbs. Spinach, bu. Sonnshes. lbs.	8 282,250 8 25	775
Lumber (sale),	274	2.817	Rhubarb,	545	15
(use), Mft.	7412	911	Spinach, bu.	5	1 8
Posts, fence (sale),	650 460	140 36	Squashes, lbs. Tomatoes, bu.	64,845 88	559 66
Railroad sleepers,	7,000	2,210	Turnips, table bu.	160	67
Other Products.		6110	Not classified	-	527
		\$113			
Harnesses (use), bbls.	5 5	80 33	Property.		
1 ( ) //			Land. acres	14.3973/	\$314,32
Cereals.		\$7,267	Cultivated:		1
Barley, bu. Buckwheat, bu.	276	250 59	Hay (used for), acres	2,285 5701 <sub>2</sub>	108,140
Coru, Indian bu.	7,127	5,038	Principal crops (used for), acres Market gardens, acres	3612	25,825 1,280
рор	242	370	Nurseries, acres	361/2 11/2 871/2	100
Oats, bu. Rye, bu.	2,096 705	987 560	Orchards, acres Seed gardens, acres	87 1/2 6	6,200 300
Wheat, bu.	3	3	Seed gardens, acres Other cultivated, acres	22334	6,976
Willest,					

COUNTY OF WORCESTER. TOWN OF OXFORD - Concluded.

PRODUCTS AND PROPERTY.	Quantity	Value	PRODUCTS AND PROPERTY.	Quantity	, Value
Land - Con.			Domestic Animals, etc.—Con.		
Uncultivated: Permanent pasture, acres Other unimproved, acres Unimprovable, acres	1,155 553	\$47,396 13,767 2,720	Milch cows,	435 70 285	\$14,004 4,045 937
Mines, quarries, pits, etc., acres Woodland:	5	1,900	Saxony,	48 11 26	216 390
Over 30 years' growth, acres Of 50 years or less, acres	1,4631 <sub>5</sub> , 3,901	54,270 46,353	Turkeys, Other animals,	70	42 30
Euildings.		\$223,766	Fruit Trees and Vines.	7,754	\$16,022 11,825
Dwelling-houses, Barns, Carriage-houses,	155 172 42	140,500 64,860 4,260	Butternut,	133 5	111,025 111 247 25
Cider mills,	4 22 3	650 1,050 3,700	Crab-apple,	116 3 4	181 2 6
Ice-houses, Outbuildings,	17 72 24	773 3,410 1,633	Peach,	1,190 671 102	741 1,351 154
Shops, Other buildings,	11 -	950 <b>1,</b> 980	Quince, Shellbark, Wainut, Grape vince,	100 128 17	115 325 52
Machines, Implements, etc.		\$21,544	Grape vines,	433	887
Carts, wagons, harnesses, etc., Cultivators,	102 31	13,529 406 202 535	Aggregates.		
Harrows,	$\frac{116}{61}$	242 110	Products. Animal products,		\$139,419 7,803
Horse hoes,	21 4 82	161 250 1,093	Dairy products,		36,928 2,276
Implements,	78	1,096 2,181	Greenhouse products, Hothouse and hotbed products, Liquors and beverages,		20 7 1,804
Plows,	8 - 274	1,141 42 556	Poultry products, Other products,		16,999
Domestic Animals, etc.		\$45,218	Cerculs, Fruits, berries, and nuts, Hay, straw, and fodder,	• •	7,267 5,054
Bees (swarms of), Buils,	22 24 247	130 478 1.717	Meats and game,		38,702 6,409 8,762
Colts,	$\frac{17}{62}$	1,250 981	Property.		\$620,877
Heifers,	73 6,959 94	1,303 3,339 1,195	Land, Buildings, Machines, implements, etc.,		314,327 223,766 21,544
Horses,	188 39	14,630 531	Domestic animals, etc., Pruit trees and vines,		45,218 16,022

#### COUNTY OF WORCESTER. TOWN OF PAXTON.

Products.  Animal Products.  Calf skins,	150 4 1,321 8 240 143 20,941 7,205 8 112,021	\$5,873 50 18 13 5,213 4 47 28 \$22,205 5,055 1,020 8,14,322 \$551	Food Products—Con.  Vinegar (sale), gals. (use), gals.  Liquors and Bererages.  Cider (sale), gals. (use), gals. (use), gals. Cider, boiled (use), . gals. Wine (use), . gals.  Foultry Products.  Eggs, doz. fancy . doz. Manure, hen and bird . ha. Poultry, dressed rehickens, lbs. Poultry, dressed rehickens, lbs. Poultry, dressed tother than chickens, geese, and turkeys, bs.	150 205 2,528 3,225 25 5 12,444 6 6,666 2,740	\$26 46 \$551 232 307 9 3 \$3,915 6,106 6 267 500
Canned fruit (use),	1,895 34 132 245 6 1½	241 6 13 207 6 6 6	Wood Products   Ashes (use)   bu.   Charcoal (sale)   bu.   Fence rails (use)   Firewood (sale)   cords   (use)   cords	811 725 54 1,573 915	\$9,435 208 72 7 3,714 2,050

## ${\bf AGRICULTURAL\ PRODUCTS\ AND\ PROPERTY-Continued}.$

COUNTY OF WORCESTER. TOWN OF PAXTON - Continued.

PRODUCTS AND PROPERTY.	Quantity	Value	PRODUCTS AND PROPERTY.	Quantity	Value
Wood Products - Con.			Vegetables - Con.		
Lumber (sale), M ft.	2921∕2		Pumpkins, lbs.	212,100	\$601
(use), M ft.	16 86	165 22	Rhubarb, lbs. Squashes, lbs.	375 59,600	9 761
Posts, fence (use),	00		Tomatoes, bu.	55	41
Other Products.	1	\$10	Turnips, table bu.	210	104
Seeds, garden, field, and			Not classified,	-	320
flower lbs.	52	2			
grass bu.	$\frac{1}{2}$	2	Property.	1	
Soft soap (use), bbls.		6	Land. acres	9,290	\$151,923
Cereals.		\$2,585	Cultivated:	1 0011	45.005
Barley, bu.	544	411	Hay (used for), acres   Principal crops (used for), acres	1,604 <sup>1</sup> <sub>4</sub> 331	47,385 10,158
Buckwheat, bu. Corn, Indian bu.	2,562	11 1,565	Market gardens, acres	115	125
pop bu.	49	43	Orchards, acres Other cultivated, acres	13 <sup>3</sup> 4 257	750 5,340
Oats, bn.	955	469		2	,510
Rye, bu.	63	53	Uncultivated: Permanent pasture, aeres	3,528 1/2	35,097
Fruits, Berries, and Nuts.		\$2,231	Other unimproved, acres	314	2,685
Apples, bu.	3,999	1,484	Unimprovable, acres	142	550
Blackberries,	8	1	Woodland:		
Blueberries, ats.	3,087	287	Over 30 years' growth, . acres	483	13,443
Cherries, bu. Citron,	1,100	3 14	Of 30 years or less, acres	2,615	36,390
Crab-apples, bu.	28	22	71. ** **		400.050
Cranberries, bbls.	12	72 10	Euildings.		\$90,672
Currants, qts. Grapes, bu. ;	82 85	79	Dwelling-houses,	104 107	62,475 23,300
lbs.	SO	5	Carriage-honses,	10	975
Mangoes, bu. Melons,	20 50	6 3	lce-houses,	10	495
Pears, bu.	117	112	Outbuildings,	16 5	505 185
Quinces, bu.	11/2	5	Shops,	8	562
Raspberries, qts. Shellbarks, bu.	50	10	Other buildings,	-	2,175
Strawberries, qts.	920 2	117	Machines, Implements, etc.		\$15,841
			Carts, wagons, harnesses, etc.,		11,166
Hay, Straw, and Fodder.		\$22,664	Cultivators,	44	231
Hay, elover tons English tons	1,020	331 17,669	Feed cutters,	8 82	339
meadow tons	1561/2	1,479	Hay cutters,	22	82
millet tons	40	531	Hay tedders,	3	70
not classified, tous Straw, tons	6½ 36	60 339	Horse hoes,	9 41	60 585
Fodder, barley tons	21	258	Implements,	-	955
dry tons	109	734 40	Mowing machines,   Plows,	41 143	1,401
oat tons	71	921	Other machines,	-	201
rye tons	3	39			
Beets (for stock), bu. Turnips (for stock), bu.	232 775	79 184	Domestic Animals, etc.		\$30,506
rannips (ref secon), sar	1	101	Bnlls,	13	435
Meats and Game.	1	\$4,230	Calves,	98	909 230
Beef, lbs.	11,950	796	Dogs,	37	194
Mutton, lbs.	985	100	Guinea fowls,	9	1 102
Pork, lbs. Tripe, lbs.	33,120 110	2,059 10	Heifers,	132 3,219	1,493 1,768
Ve.1, 1bs.	13,397	1,264	Hogs,	64	749
Game, wild lbs.	5	1	llorses,	112 337	11,165 10,690
17		AT 170	Milch cows,	32	2,115
Vegetables.		\$7,479	Pigs,	78	273
Asparagus, b'nel Beans, bu.	1's $40 \\ 74^{1/2}$	5 137	Steers,	9	205 275
string and shell bu.	45	5,3	Carl annual,	_	1
Beet greens, bu.	2	$\frac{1}{74}$	Fruit Trees and Vines.		\$5,991
Beets, table bu. Cabbage, head	143 4,030	74 208	Apple,	3,602	4,839
Carrots, bu.	423	187	Cherry,	43	51
Cauliflower, head Corn, green bu.	300	60 264	Chestnut,	13 22	13 36
Corn, green bu. Cucumbers, bu.)	40	31	Mulberry,	1	1
· ·	100	1	Peach	151	53
Lettuce, head Onions, bu.	3 140 6	7	Pear,	314 12	701 12
Parsnips, bu.	13	8	Quince,	10	13
Pease bu.	190	8 183	Shellbark,	15	15 13
green bu.	182 9,110	4,410	Walnut,	8 253	244
Potatoes, bu.					

COUNTY OF WORCESTER. TOWN OF PAXTON — Concluded.

Products and Pr	OPEI	TY.	Quar	ntity	Value	PRODUCTS AND PROPERTY. Quantity Value
Aggre	gat	es.				${f Aggregates-Con.}$
Prod	ucts.				\$81,229	Products — Con.
Animal products,	:			:	5,873 22,205 551	Meats and game,
Liquors and beverages. Poultry products,					551 3,915	Property. \$294,99
Wood products,				,	9,435 10	Land,
Other products,					2,585	Machines, implements, etc., 15,8
Fruits, berries, and nur Hay, straw, and fodder			:		2,231 22,664	Domestic animals, etc.,

## COUNTY OF WORCESTER. TOWN OF PETERSHAM.

Products.			Poultry Products — Con.		
Animal Products.		\$9,252	Eggs, game doz.	6	\$3
Beeswax (sale), lbs.	3	1	Feathers, lbs. Manure, hen and bird . bn.	76 1,435	14 788
(use), lbs.	470	1	Poultry, dressed : chickens, 1bs.	6,529	1,057
Candles (sale)	470	501 10	Poultry, dressed : geese, . 1bs.	250	50
(use), lbs.	92	17	Poultry, dressed : turkeys, . lbs.	968	205
Caff skins,	110	486	Poultry, dressed : other than chickens, geese, and tur-		
Honey,	180 3,212	31	keys, lbs.	255	48
Pelts,	65	8,063 39			
Wool, Saxony lbs.	22	4	Wood Products.		\$9,299
Wool: other than merino			Ashes (sale), bu.	45	6
or Saxony, lbs.	555	99	(use), bu.	1,506 397	335 1,339
Clothing, Needle-work, etc.		\$762	Firewood (sale), cords (use), cords	1,716	6,223
Boots (including "work on"), pairs	1,100	400	Lumber (sale) M ft.	70	952
on"), pairs	4,315	317	(use), M ft.	32 Q 45	368
Hats (including "work on"), . Socks (sale), pairs	50	45	(use), M ft. Posts, fence (use),	17	8 68
Dairy Products.		\$40,459	Elizate (sine);	1 1	"
Butter (sale), lbs.	44,449	11.172	Wooden Goods.		\$91
(use), lbs.	19,915	5,017	Axe handles (use),	20	5
(use), lbs. Cheese (sale), lbs.	2,315	225	Barrels (use),	10	4
Milk,	2,087 217,372	216 23,829	Barrels (use),	90	65
MIIA,	211,012	20,023	Brooms (use)	8	2 2
Food Products.		\$1,750	Ox-yokes (sale),	2	2
Canned fruit (sale), lbs.	358	108	(use),	4	11
(use), lbs. Catsup (use), qts. Dried fruit (use), lbs.	2,003	291	Other Products.		\$578
United finit (use)	877 877	9 67	Chairs, cane seating	4,616	451
Horse radish, grated (use), bot's	26	5	Evergreen goods	4,019	23
lee, tons	124	539	Flax,	40	5
Maple molasses (sale), gals.	5212		Hops, lbs.	40	10
(use), . gals. Maple sugar (use), lbs.	125 75	137 10	Oii (sale), gals,     Souds gross   bu	3 5	6 5
Pickles (use), bbls.	5	28	Soft soap (use), bbls.	16	78
Vinegar (sale), gals.	1,772	313			
(use), gals.	848	188	Cereals.		\$10,297
Greenhouse Products.		\$44	Barley, bu.	1,263	942
Flowers, leaves, and vines, cut .	_	5	Buckwheat, bu. Corn, Indian bu.	10,397	34 7,148
Plants, flowering and other .	-	39	pop bu.	37	40
			Onts, bu.	3,165	1,450
Hothouse and Hothed Products.		\$4	Rye, bu.	802 39	642 41
Celery plants,	50 40	1	Wheat,	33	***
Tomato plants,	40	3	Fruits, Berries, and Nats.		\$6,802
Liquors and Beverages.		\$2,130	Apples, bu.	34,471	5,039
Cider (sale), gals.	6,485	382	Blackberries, qts.	445	53
(use), gals.	19,882	1,033	Blueberries, bu.	3,083	$\frac{271}{11}$
Cider, boiled (sale), gals. (use), gals. Wine (sale),	38 289	35 271	Dutermits   Dute	131g 14	31
Wine (sale), gals.	190	380	Chestnuts, bu.	4.12	12
(use), gals.	34	29	Citron, lbs.	95	4
		67	Cranberries	961/2 3	$\frac{64}{32}$
Nursery Products.		\$1,779	Currants,	322	44
Trees, fruit	617	1,775 4	Gooseberries, qts.	22	. 3
	1	*	Grapes, bu.	454 112	445 4
	ıl	\$6,312	Huckleberries, qts.	200	20
Poultry Products.					
Poultry Products.  Eggs, doz. faney doz.	17,926 10	4,144	Melons, bn.	385 270	44 268

County of Worcester. Town of Petersham — Concluded.

PRODUCTS AND PROPERTY.	Quantity	Value	PRODUCTS AND PROPERTY.	Quantity	Value
Fruits, Berries, and Nuts-0	Con.		Buildings - Con.		
Plums, bu		\$17	Shops,	29	\$1,490
Quinces, bu Raspberries,		25 20	Slaughter-houses,	4	375
Shellbarks, bu	. 2	1	Other buildings,	-	275
Strawberries, qt. Thimbleberries, qt.		389	Machines, Implements, etc.		\$36,968
			Carts, wagons, harnesses, etc.,	4	24,191
Hay, Straw, and Fodder. Hay, clover to		\$56,628	Cultivators,	104 16	453
English tor		863 43,779	Harrows,	145	64 994
meadow tor	s 321	3,117	Hay cutters,	23	83
not classified, tor		134 2,623	Horse hoes,	17	503 181
Straw, toi	is 124	1,304	Horse rakes,	64	1,215
Fodder, barley tor		154 1,5°0	Mowing machines,	75	3,268 3,357
ary tor	s 5	€0	l'lows,	349	1,624
oat tor		1,655 313	Other machines,	-	1,035
Beets (for stock), bu	1,062	314	Domestic Animals, etc.		\$70,609
Turnips (for stock), bu	1,374	432	Bees (swarms of),	33	152
Meats and Game.		\$12,613	Bulls,	39 183	935 1,697
Beef, lbs Mutton, lbs		2,659 167	Colts,	27	2,200
Pork, lbs		5,387	Dogs,	58 41	845
$egin{array}{cccccc} Veal, & . & . & . & . & . & . & . & . \\ Game, wild & . & . & . & . & . & . \\ egin{array}{ccccc} Ibs & . & . & . & . & . \\ \end{array}$		4,390	Caman	18	19 29
Came, wild 108	. 10	10	Guinea fowls,	8	4
Vegetables.		\$8,783	Hens and chickens,	169 5,130	3,492 2,787
Asparagus, b'n Beans, bu.	eh's 270 2081 <sub>3</sub>	33 325	110gs,	302	3,795
string and shell . bu.			Horses,	337 121	23,425
Beet greens, bu.	1	1	Milch cows,	577	20,597
Beets, table bu. Cabbage, her		109 289	Oxen,	80 52	5,823
Carrots, bu.	176	113	[  Pigs,	254	1,140
Carrots, bu. Cauliflower, her Celery, b'u Corn, green bu. Cucumbers, bu		7 9	Sheep: other than merino or Saxony,	140	767
Corn, green bu.	161	149	Steers,	61	2,085
Cucumbers, bu.	\$11 <sub>2</sub> 800	43 11	Turkeys,	202	299
Lettuce, hea	ds 255	14	Fruit Trees and Tines.		\$44,782
Onions, bu. Parsnips, bu.	721g 20	58 16	Apple,	13,890	38,417
rease, bu.	16	15	Butternut,	112	286
greeu bu. Potatoes, bu.		72 5,846	Chestnut,	180 350	259 679
Pumpkins, lbs		1,070	Crab-apple,	111	270
Rhubarb, lbs Squashes, lbs.		12 314	Hickory, Peach,	2 325	12 1,557
Tomatoes, bu.	66	57	Pear,	624	1,780
Turnips, table bu.	829	154	l'lum,	50 45	91 30
Property.			Shellbark,	26	33
Land. aer	es 24,152	\$355,132	Walnut,	193 668	398 970
Cultivated:					
Hay (used for), acre		107,365	Aggregates.		
Principal crops (used for), acr Market gardens, acr	8 1 1.	14,898 52			********
Orchards, acre Seed gardens, acre	953.	721 20	Products.		\$167,583 9,252
Seed gardens, acre Other cultivated, acre		2,650	Animal products,	: :	762
			Pairy products,		40,459
- Uncultivated : Permanent pasture, acre	s 10,814	110,188	Food products,	•	1,750 $44$
Other unimproved, acre Unimprovable, acre	s 6607,	5,204			4
Unimprovable, aere Mines, guarries, pits, etc., acre	s 901g	33 25	Nursery products.	: :	2,130 1,779
			Poultry products,		6,312
Woodland: Over 30 years' growth, . acre	s 1,236	41,932	Wood products,		9,299 91
Of 30 years or less, acre	s 5,1551 <sub>2</sub>	72,064	Other products,	: :	578
Buildings.		\$199,274	Cereals,		10,297
Dwelling bonson	211		Hay, straw, and fodder,	: :	6,802 56,628
Barns,	246	120,569 60,385	Hothouse and hothed products, Liquors and beverages, Nursery products, Poultry products, Wood products, Wooden goods, Other products, Cereals, Fruits, berries, and nuts, Hay, straw, and fodder, Meats and game, Vegetables,		12,613
Carriage-houses,	41	3,930	vegetables,		•8,783
Franaries,	16	630 1,130	Property.		\$706,765
Owelling-houses, Barns, Carriage-houses, Cider mills, Cranaries, Frist and saw mills, Og houses, Ce-houses,	6	4,600	Land,		355,192
Low Ironiana	12	550	Buildings,		199,274
ce-houses.	12	495 +	Macumes, unplements etc.		
Outbuildings,	12 20 57	495 1,780 3,065	Land, Buildings, Machines, implements, etc., Domestic animals, etc., Fruit trees and vines,	: :	36,968 70,609 44,782

COUNTY OF WORCESTER. TOWN OF PHILLIPSTON.

PRODUCTS AND PROPERTY.	Quantity	Value	PRODUCTS AND PROPERTY.	Quantity	Value
Products.			Cereals.		\$3,975
Animal Products.		\$5,463	Barley, bu.	694	579
Calf skins,	33	33	Buckwheat, bu.	23	23
Candles (use), lbs.	90	12	Corn, Indian bu.	3,112	1,918
Hides,	32 256	187 53	Oats, bu.	1,951	840
Manure, lbs.	1,057	5,205	Rye, bu.	481	406
Wool: other than merino			77 * 1 P		40.00
or Saxony, lbs.	31	23	Fruits, Berries, and Nuts.		\$3,392
Clothing, Needle-work, etc.		\$31	Apples, bu. Blackberries,	14,675 204	2,854
		11	Blueberries, qts.	1,812	116
Mittens (sale), pairs Rugs (sale),	14	20	Butternuts, bu.	4	1
trugo (suto))	_	-	Cherries, bu.	270	12
Dairy Products.		\$22,351	Crab-apples, bu.	43	43
Butter (sale), lbs.	19,165	4,933	Cranberries, bbls. Currants, qts.	5 40	36 5
(use), lbs.	9,986	2,532	Grapes, bu.	90	88
Cheese (sale), lbs. (use), lbs.	3,390 700	476 97	Melons,	540	26
Cream, gals.	522	413	Pears, bu.	119	114 5
Milk, gals.	93,814	13,900	Raspberries,	22	3
			Shellbarks, bu.	6	15
Food Products.		\$875	Strawberries, qts.	452	49
Canned fruit (use), lbs. Catsup (use), qts.	3,319 8	380	Hay, Straw, and Fodder.	1	\$21,236
Dried fruit (use), lbs.	225	16	l "	12	
Horse radish, grated (use), bot's	30	4	Hay, clover tons English tons	969	201 14,794
Ice, tons Maple molasses (sale), . gals.	56 33	83 30	meadow tons	195	1,599
(use), gals.	102	89	millet tons	161 <sub>4</sub> 69	271 682
Maple sugar (sale), lbs.	100	10	Straw, tons	67	785
(use), lbs. Pickles (use), bbls.	$170 \\ 4\frac{1}{3}$	17 30	Fodder, barley tons	8	102
Vinegar (sale), gals.	698	100	corn tons	1181 <sub>2</sub>	1,426 893
(use), gals.	842	114	rye tons	10%	116
Constant and Dog Instant		015	Beets (for stock), bu. Turnips (for stock), bn.	143	54 313
Greenhouse Products.		\$15	Turnips (for stock), bn.	1,587	313
Plants, flowering and other .	-	15	Meats and Game.	ĺ	\$4,004
Hothouse and Hothed Products.		\$11	Beef, lbs.	26,975	1,085
Cabbage plants,	1,500	10	Mutton, lbs.	445	31
Tomato plants,	20	1	Pork, lbs.	31,658	2,199
			Veal, lbs. Game, wild lbs.	9,702	967 22
Liquors and Beverages.		\$1,000			
Cider (sale), gals.	6,732	397	Vegetables.		\$8,037
(use), gals. Cider, boiled (sale), gals.	5,753 8	454 6	Beans, hu.	85	168
(use), gals.	197	116	string and shell . bu.	10	9
Wine (use), gals.	16	27	Bects, table bu. Cabbage, heads	111 46,197	1,825
Nursery Products.		\$142	Carrots, bu.	390	187
Trees, fruit	127	142	Corn, green bu. Cucumbers, bu. )	146 17	83 13
			}	600	5
Poultry Products.		\$3,205	Horse radish, lbs.	50	5 2
Eggs, doz.	9,733	2,003	Lettuce, heads Onions, bu.	100	37
Feathers, lbs. Manure, hen and bird . bu.	40 890	551	Parsnips, Im.	8	5
Poultry, dressed ; chickens, 1bs.	2,836	554 522	Pease, bu.	49	1 52
Poultry, dressed: turkeys, . Ibs.	551	108	Potatoes, bu.	9,283	4,375
Poultry, dressed : other than chickens, geese, and tur-			Pumpkins, lbs.	81,550	323
keys, lbs.	15	4	Rhubarb, lbs. Squashes, lbs.	150 43,875	5 832
			Tomatoes, bu.	25	16
Wood Products.		\$4,388	Turnips, table bu.	129	50
Ashes (sale), bu.	20	120			1
(use), bu. Fence rails (use),	742 100	129 5	Property.		
Firewood (sale), cords	20212	942	Land. acres	15,081	\$163,184
(use), cords	843 161 <sub>2</sub>	2,601	Lana. acres Cultivated:	10,031	4100,194
Lumber (sale), M ft. (use), M ft.	531 <sub>2</sub>	162 537	Hay (used for), acres	2,6675	29,094
Posts, fence (nse),	70 2	5	Principal crops (used for), acres	45514	7,835
OH P . 7 . 4	}	1.00	Market gardens, acres Nurseries, acres	$\frac{11^{4}}{2}$	225 40
Other Products.		\$69	Orchards, acres	5912	992
	3	1	Seed gardens, acres	614	142
Hops, lbs. Soft soap (use), bbls.	1112	68	Other cultivated, acres	6114	6,143

COUNTY OF WORCESTER. TOWN OF PHILLIPSTON—Concluded.

PRODUCTS AND PROPERTY.	Quantity	Value	PRODUCTS AND PROPERTY.	Quantity	Value
Land - Con.			Domestic Animals, etc.—Con.		
Uncultivated:			Oxen,	32	\$2,560
Permanent pasture, aeres	7 3701	\$55,409	Pige	162	519
Other unimproved, acres	483	2,479	Pigs, Sheep: other than merino or	102	010
Inimprovable,* acres	67712	50	Saxony,	31	127
miniprovable, acres	011/2		Steers.	18	670
Woodland:	1		Steers,	41	74
Over 30 years' growth, acres	4311,	46,403		1	1
of 30 years or less, acres	2,81334	14,372	Fruit Trees and Vines.		\$9,538
,		· ·	Apple,	6,315	8,469
Buildings.		\$76,255	Butternut,	12	15
Dwelling-houses,	100	49,430	Cherry,	58	56
Barns,	122	22,050	Crab-apple,	64	5.5
Carriage-houses,	20	905	Peach,	141	57
Granaries,	3	70	Pear,	329	626
Ien-houses,	5	175	Plum,	23	20
ee-houses,	6	80	Pemegranate,	3	1 :
Outbuildings,	5	375	Quince,	6	
Sheds,	14	460	Shellbark,	3	10
Shops,	14	1,100	Walnut,	9	15
ther buildings,	-	1,610	Grape vines,	255	206
. Machines, Implements, etc.		\$8,159		1	
'arts, wagons, harnesses, etc.,	-	4,585	Aggregates.		
'ultivators,	24	133	Products.		\$79,094
Feed cutters,	10	45	]		1 ' '
Iarrows,	56	435	Animal products,		5,463
lay cutters,	5	11	Clothing, needle-work, etc.,		31
lay tedders,	5	110	Dairy products,		22,351
lorse hoes,	12 25	85 455	Food products,		873
Iorse rakes,	25	495	Hothouse and hotbed products,		1 11
Implements,	31	962	Liquors and beverages,		1,000
Plows,	127	590	Nursery products,		14:
Seed sowers,	1 3	30	Poultry products,		3,20
Other machines,	-	223	Wood products,		4,38
other inachines,			Other products,		69
Domestic Animals, etc.		\$30,823	Cereals.		3,97
	1	79	Fruits, berries, and nuts,		3,39
Bees (swarms of),	18	215	Hay, straw, and fodder,		21,23
Bulls,	116	1.020	Meats and game,		4,90
Calves,	12	1,135	Vegetables,		8,03
Dogs,	29	154			
Heiters,	82	1,419	Property.		\$287,959
llens and chickens,	3,036	1.483	Land,		163.18
	96	1,207	Buildings		76,25
			11		
logs,	131	11,250	Machines, implements, etc		8,159
	131 20	11,250 101	Machines, implements, etc.,		

## COUNTY OF WORCESTER. TOWN OF PRINCETON.

Products.  Animal Products.  Beeswax (use), lbs. Calf skins, lbs. Candles (use), lbs. Hides, lbs. Honey, lbs. Manure, cords Pelts,	$\begin{array}{c} \cdot & \cdot \\ & 6 \\ 72 \\ 113 \\ & 15 \\ 337 \\ 3,4111_2 \\ 20 \end{array}$	\$13,603 3 37 16 62 72 13,323 12	Food Products — Con.  Maple molasses (use), gals.  Maple sugar (use), lbs.  Pickles (sale), bbls.  (use), bbls.  Vinegar (sale), gals.  (use), gals.  Greenhouse Products.	80 33 1 5 1,387 3,753	\$76 4 16 51 126 483 \$97
Wool: other than merino or Saxony, lbs.  **Dairy Products**  Butter (sale), lbs. (use), lbs. Cheese (use), lbs. Cream, gals. Milk, gals.	417 	78 \$48,102 8,027 2,616 16 1,095 36,348	Plants, flowering and other  Hothouse and Hotbed Products, Cabbage plants,  Tomato plauts,  Liquors and Bererages.  Cider (sale), gals, (use), gals, (use), gals, (use), gals,	3,950 3,445 1,104 11,874 10 205	97 \$117 21 96 \$1,362 167 982 6 107
Food Products.  Canned fruit (sale), lbs. (use), lbs. Catsup (use), qts. Dried fruit (use), lbs. Horse radish, grated (use), bot's lee, tous	85 7,287 52 185 28 572	\$2,600 10 962 11 17 4 840	(use), gals. (use), gals. (use), gals.  Poultry Products.  Eggs, doz. Feathers, lbs.	38 20,135	\$6,068 4,635 2

<sup>\*</sup> The greater portion of this land of no marketable value.

County of Worcester. Town of Princeton—Continued.

PRODUCTS AND PROPERTY.	Quantity	Value	PRODUCTS AND PROPERTY.	Quantity	Value
Poultry Products - Con.			Meats and Game - Con.		
Manure, hen and bird . bu. Poultry, dressed: chickens, lbs.	897 5,433	\$427 1,004	Pork, lbs. Veal, lbs.	41,830 27,519	\$2,59 <b>7</b> 2,785
Wood Products.		\$14,740	Vegetables.		\$9,725
Ashes (sale), bu.	124 1,342	293 293	Asparagns, b'nch'i Beans, bu.	550 170	85 338
	111/2	94	string and shell . bu.	167	199
Fence rails (use),            Firewood (sale),         cords           (use),         cords	100 5561g		Beet greens, bu. Beets, table bu.	287	171
(use), cords Lumber (side), M ft.	1,407 5851g	5,179 7,208	Cabbage, heads	4,280 507	337 173
Lumber (sale), M ft. (use), M ft. Posts, fence (use),	69 60	565 11	Celery, lench's	192	37 333
			Cabbage,         heads           Carrots,         bm.           Celery,         brach's           Corn, green         bn.           Cucumbers,         bu.           Horse radish,         lbs.           Lettuee,         heads           Onions,         bu.           Oyster plant,         bu.           Parsley,         bu.           Parsley,         bu.           Pease,         bu.           Potatoes,         bu.           Potatoes,         bu.	392 292	365
Wooden Goods. Axe handles (sale),	40	\$34 10	Lettuce, heads	16 950	3 40
(use),	10	4	Onions, bu.	136 23g	92
Hammer handles (use),	5 1	1 3	Parsley, bu.	1	1
Ox-yokes (sale),	3 4	15 1	Pease, bu.	33 7 14	26 10
Other Products.			green bu. Potatoes, bu.	170 11,145	186 5,579
Chairs, cane seating	• -	\$277 156	Pumpkins, lbs.	112,175 16	409
Hops, lbs. Soft soap (use), bbls.	11	3	Rhubarb, lbs.	710	20
Whiplashes (use),	19 10	116 2	Squashes, lbs.	74,707	1,007
Cereals.		\$5,674	Tomatoes, bu.	221 440	132 167
Barley, bu.	370	250	Potatoes, bu. Pumpkins, lbs. Radishos, b'nch's Rhubarb, lbs. Spinach, bu. Squashes, lbs. Tomatoes, bu. Turnips, table bu. Watercress, b'nch's	42	5
Buckwheat, bu. Corn, Indian bu.	69 10,663	54 4,441	Property.		
Oats, bu.	172 674	298 282	Land. acres	90.0961	\$402,980
Rye, bu.	295	235	Cultivated:	i	
Wheat, bu.	60	7á	Hay (used for), acres Principal crops (used for), acres	2,4633; 3841 <sub>p</sub>	114,103 17,457
Fruits, Berries, and Nuts.		\$4,714	Market gardens, acres Orchards, acres	30 1	$\frac{175}{2,000}$
Apples, bu. Barberries, bu.	10,933	2,641 2	Other cultivated, acres	34 🖫	678
Blackberries, qts.	444	44	Uncultivated:		
Blueberries, qts. Butternuts, bu.	6,600 33	524 12	Permanent pasture, acres Other unimproved, acres Unimprovable, acres	10,497 71513	141,159 9,705
Cherries, bu. Chestnuts, bu.	28 714	31 43	Unimprovable, acres Mines, quarries, pits, etc., acres	223	60G 100
Bineberries   qfs.	320 31	6 25	Woodland:		100
Cranberries, bbls.	78	379	Over 30 years' growth, . acres	1,1794	43,031
	$\frac{122}{20}$	11	Of 30 years or less, acres	5,888%	73,876
Grapes, bu.	152 50	152 8	Buildings.		\$292,075
Huckleberries, qts.	$\frac{507}{258}$	49 19	Dwelling-houses,	202 200	190,795 77,985
Melons, bu.	587	410	Carriage-houses,	66	$\frac{6,570}{885}$
Quinces, bu.	1812 4	70 14	Granaries,	7	445 3,400
Pears, bu. Plums, bu. Quinces, bu. Raspberries, qts. Sheilbarks, bu.	314 13	50 25	Grist and saw mills,	19	1,020
Strawberries, qts. Thimbleberries, qts.	1,508 11	201	Outbuildings,	43 51	2,749 2,026
	11		Shops,	20	3,700 500
Hay, Straw, and Fodder.	1071/	\$47,931	Stables,	3 5	400 1,350
Hay, clover tons English tons	13774 1,94714 38314	2,124 32,797	Other buildings,	_	250
meadow tons	$\frac{3831}{361}$	3,525 510	Machines, Implements, etc.	l	\$20,287
not classified, tons Straw, tons	90 56	1,060 584	Carts, wagous, harnesses, etc.,	_	11,254
Fodder, barley tons	30	425	Cultivators,	93 23	492 99
dry tons	771.14 4	3,070 28	Harrows,	141 40	849 164
out tons	$\frac{24334}{10\%}$	2,820 127	Hay tedders,	6	195
Beets (for stock), bu.	282	63 801	Horse powers,	11 5	71 190
• •	4,689		Horse rakes,	68	1,083 1,332
		\$15,426			
Meats and Game. Beef, lbs.	139,635	9,656	Manure spreaders,	74	355 2,404

COUNTY OF WORCESTER. TOWN OF PRINCETON — Concluded.

PRODUCTS AND PROPERTY.	Quantity	Value	PRODUCTS AND PROPERTY.	Quantity	Value
Machines, Implements, etc Con.			Fruit Trees and Vines - Con.		
Reaping machines,	3	\$76 47	Hickory,	20	\$31
Other machines,	-	309	Peach, Pear,	1,582 1,295	1,077 2,121
Domestic Animals, etc.		\$65,883	Plum, Quince,	239 131	265 122
Bees (swarms of),	19	101	Shellbark,	301	255
Bulls,	39 153	993 1,775	Walnut,	223 558	275 508
Colts,	19	S35	Grape vines,	903	508
Dogs,	42	527			
Ducks,	8	8 14	Aggregates.		
Goats,	3	8	Products.		\$170,473
Guinea fowls,	86	17			
Heifers,	126	2,480	Animal products,		13,603
Hens and chickens,	6,060	3,380	Food products.		2,60
Hogs,	162 193	1,864 16,455	Food products, Greenhouse products,		97
Lambs,	18	80	Hothouse and hothed products		117
Milch cows,	800	80,440	Liquors and beverages		1,362
Oxen,	63	4,540	Poultry products,		6,068 14,740
Pigeous,	20	10	Wooden goods,		14,,40
Pigs,	101	436	Other products,		277
Saxony,	85	410 1	Cercals,		5,674
Steers	57	1,460	Fruits, berries, and nuts,		
Turkeys,	9	11	Hay, straw, and fodder,		
• /			Meats and game, Vegetables,		15,426 9,725
Fruit Trees and Vines.		\$23,806	regetables,		9,72)
Apple,	11,150	18,081	Property.		\$905,001
Apricot,	ő	7	Land		402,980
Bûtternut,	154	180	Buildings,		2.02.075
Cherry,	534	418	Machines, implements, etc.,		
Chestnut,	102 62	275 79	Domestic animals, etc.,		
Crab-apple,	02	43	Fruit trees and vines,		25,806

## COUNTY OF WORCESTER. TOWN OF ROYALSTON.

Products.			Food Products-Con.		
Animal Products.		\$7,728	Maple molasses (sale), . gals.	219	\$331
Beeswax (use), lbs. Calf skins,	68	2 74	(use), gals. Maple sugar (sale),	1,058 1,020	436 137 103
Candles (use), lbs. Hides,	175 46 235	30 150 46	(use), lbs. Pickles (use), bbls. Vinegar (sale), gals.	555	69 100
Honey, lbs. Manure, cords Pelts,	1,878	7,276	(use), gals.	885	182
Wool, merino lbs. Wool, Saxony lbs.	110 60	20 12	Greenhouse Products. Plants, flowering and other .	-	\$5 5
Wool: other than merino or Saxony, lbs.	502	96	Hothouse and Hothed Products.		\$18
Clothing, Needle-work, etc.		\$163	Cabbage plants,	1,300 88	13 5
Boots (including "work on"), pairs	30	10	Liquors and Beverages.		\$1,822
Crocheted goods (sale), Hats (including "work on"), .	2,929	6 146	Cider (sale), gals. (use), gals. Cider, boiled (sale), gals.	9,965 13,576 210	478 710 173
Mittens (sale), pairs	4	1	(use), , gals,	286 155	219 219
Dairy Products. Butter (sale), lbs.	29,393	\$36,740	(use), gals.	17	23
(use), lbs. Cheese (sale), lbs.	16,608 437	4,013 52	Nursery Products. Trees, fruit	520	\$210 210
Cream,	925 2,119	97 1,612	Poultry Products.		\$3,919
Milk, gals.	149,406	23,502	Eggs, doz.	12,216	2,550 50
Food Products.		\$2,568	Feathers, lbs.	71	14
Canned fruit (sale), lbs. (use), lbs.	130 4,829	13 797	Manure, hen and bird . bu. Poultry, dressed : chickens, lbs.	5,800	278 986
Catsup (use), qts.	54	10	Poultry, dressed : geese, . lbs.	58	9
Dried fruit (sale), lbs. (use), lbs.	20 900	3 92	Poultry, dressed: turkeys, lbs. Poultry, dressed: other than	135	27
Horse radish, grated (use), bot's Ice, tons	197	289	chickens, geese, and tur- keys, lbs.	30	5

## ${\bf AGRICULTURAL\ PRODUCTS\ AND\ PROPERTY--Continued}.$

COUNTY OF WORCESTER. TOWN OF ROYALSTON - Continued.

PRODUCTS AND PROPE	RTY.	Quantity	Value	PRODUCTS AND PROPERTY.	Quantity	Value
Wood Products.			\$11,056	Vegetale's.		\$10,356
Ashes (sale),	. bu.	1,470	5 888	Asparagus, b'nch's Beans bu	. 3	6
Asnes (sale), (use), Bark, Fence rails (use), Firewood (sale) Hoop poles (sale) Lumber (sale) (use), Posts, fence (use),	. bu.	1,470	223	Beans, bu.	16.33	332
Bark,	. cords	100	79 89	string and shell . bu. Beet greens, bu.	30 3	::33 I
Firewood (sale	. cords	7531,		Roots table but	91';	
use	. cords	1,419	1.75.1	Caldenna hands	2.1.18	15.5
Hoop poles same	15.5	3,200	0.000	Carrots,	7.5	25
Lumber sale ,	. M ft.	5081 <sub>3</sub>	3,566 230	Corn, green bu. Cucumbers bu. )	155	
Posts, fence (use),		217	53	Cucumbers, bu./	155	60
Wooden Goods.			\$100	<b>1</b>	269	
Axe handles (use), .		10	3	Dandelions,   bu,   Lettuce,   heads   Onlons,   bu,   Oyster plant,   bu,   Parsnips,   lu,   Pease,   left.	1(0)	4
Baskets (sale),			10	Onions, bu.	Sul.	7.5
Hoops (sale),		1-1,000	70	Oyster plant, bu.	1 8	1
Ox-hows use', Ox-yokes (use)	. pairs	3 5	10	Parsnips, lu. Pease, bu.	111,	. 5 
Picture frames (use),		4	3	green bu.	51	61
Other Products.				Pease, lar, green but. Potators, lat. Pumpains, lis. Rhubarb, les. Squashes, lis. Temators, but. Temators, lar.	10,212	5,106
Chairs and senting		7,220	₹523 445	Pumpains, lis.	163,151	1,903
Chairs, cane seating . Hops, Oil (use),	. 1bs.	1,220	440	Sourishes. The	21,700	810
Oil (use),	. gals.	3	2	Tomatoes, bu.	7.11	63
- Roots and nerbs, medicina	1			I dilling, dione	810	143
and aromatic Seeds, garden, field, and		-	3		-	1,750
flower	. lbs.	50	12	Property		
flower grass	. bu.	412			07.000	5010 000
Soft soup (use),	. bbls.	11	50	Cultivated: acres	20,332	\$015,658
Cercals.			\$4,757	Hay (used for), acres	2,9731	65,505
Barley,	. bu.	933	659	Principal crops (used for), acres	300	10.553
Buckwheat,	. bu.	5.6	79	Market gardens, acres Orchards, acres	7.4	2,755
Corn, Indian	. bu.	5,14)	3,091	Orchards, acres Seed go lens, acres	91	
Oats Delta	. bu. . bu.	51 1,120	91 475	Other cultivated, acres	171	5,75
Oats,	. bu.	426	324	Uncultivated:		
Wheat,	. bu.	8	5	Permanent pasture, acres	9,1003	53,544
				Other unimproved, acres	757.5	2.655
Fruits, Berries, and .			\$4,692	Unimprovable, acres	€91.3	285
	. bu.	16,247	3,144	Woodland:		
Barberries,	. pu. . qts.	1,336	133	Over 30 years, growth, . acres	0,0101,	83,978
Blueberries,	. qts.	11,604	620	Of 3) years or less, acres	7,014 12	, ib4
Butternuts,	. bu.	43,	ti	Not classified, acres	89	1,270
Cherries,	. bu.	51,	13	Buildings.		\$192,083
Citron	. 1108.	180	5	Dwelling-houses,	173	120,605
Crab-apples,	. bu.	781,	50	Barns,	196	58,250 5,670
Cranberries,	. bbls.	36 137	211	Carriage-houses,	62	5,670 925
Crab-apples,	. cts.	6	11	Cider m'ds,	5 8	430
Grapes,	. 17U.	2311,	209	Grist and saw mills,	4	3,300
Huckleberries,	qts.	20	2	Hen-houses,	1	(50)
Mangoes,	· Du.	40	8 3	Ice-houses,	15	920 470
Melons, Pears, Pinms, Raspberries, Strawberries,	. bu.	104	96	Sheds,	99	3,903
Plnms,	. bu.	3	16	Shops,	12	660
Strawberries	. qus.	345 1,043	35 - 120 -	Slaughter-houses,	5 8	450 1,501
		'		Sugar-houses,	17	490
Hay, Straw, and Foo	der.		\$41,097	15 11 1		
iiij, cio.ci i	. tons	49%	762	M to bine s, Implements, etc.		\$22,008
	tons tons	1,620	28,443	Carts, wagons, harnesses, etc.,	62 -	14,139
millet	tons .	53212 312	4,948	Cultivators,	17	289 101
not classified, .	tons.	1 20 %	263	Harrows,	116	749
Straw,	. tons	5312	823	Hay cutters,	21	54
	tons tons	27 641	167 8,585	Horse powers,	14	117
dry	. tons	15416	1,190	Horse rakes,	65	1.086
oat	. tons	77.12	1,017	Implements,	-	1,45)
	tons bu.	320	61	Mowing machines,	71	2,200
	bu.	360	92	Plows,	261	202
Meats and Game.		•	\$7,060	Domestic Animals, etc.	· ·	\$51,325
	lbs.	63,914	2,511	Bees (swarms of),	13	80
Mutton,	lbs.	1,447 54,908	167 3,376	Bulls,	19 176	753 1,565
Tripe,	lbs.	10	1	Colts,	14	1,100
	lbs.	10,949	1,005	Dogs,	40	335
					!	

## ${\tt AGRICULTURAL\ PRODUCTS\ AND\ PROPERTY-Continued}.$

COUNTY OF WORCESTER. TOWN OF ROYALSTON — Concluded.

PRODUCTS AND PROPERTY.	Quantity	Value	PRODUCTS AND PROPERTY. Quantity	Value
Domestic Animals, etc. — Con. Ducks,	6	\$12	Aggregates.	
Heifers,	147	2.748	Products.	8100,144
Hens and chickens, Hogs, Horses, Lambs, Milch cows, Oxeu, Pigs, Sheep: other than merino or Saxony, Steers, Other animals,	4,632 159 186 31 425 54 205 147	2,276 1,830 17,031 101 15,415 4,292 696 584 2,397	Animal products, Clothing, needle-work, etc., Dairy products, Food products, Greenhouse products, Ilothouse and hothed products, Liquors and beverages, Nursery products, Poultry products, Wood products, Wooden goods,	7,729 168 56,740 2,568 18 1,820 3,910 11,056
Fruit Trees and Vines.		\$14,609	Wooden goods, Other products, Cereals,	100 523 4,75
Apple,	11,689 69 97 49 94	12,093 96 102 133 110	Fruits, berries, and nuts, Hay, straw, and fodder, Meats and game, Vegetables,	4,690
Mulberry,	86 86	4	Property.	\$508,478
Peach, Pear, Plum, Quince, Walnut, Grape vines,	598 51 7 7 516	96 1,172 80 9 17 697	Land, Buildings, Machines, implements, etc., Domestic animals, etc., Fruit trees and vines,	318,359 192,083 22,098 51,325

## COUNTY OF WORCESTER. TOWN OF RUTLAND.

Products.			Nursery Products.		\$125
Animal Products.		\$10,108	Shrubs.	150	25
Calf skins	58	60	Shrubs,	50	100
Candles (use), lbs.	269	68	Poultry Products.		\$5,740
TT: d	39	135		19,487	4.148
Honey, lbs.	50	9,767	Eggs, doz.	25	8
Manure, cords	2,23712	9,101	Feathers, lbs.	197	42
Wool: other than merino			Manure, hen and bird bu. Poultry, dressed ; chickens, lbs.	1,150 5,583	533 961
or Saxony, lbs.	320	64	Poultry, dressed : turkeys, . 1bs.	156	29
Clothing, Needle-work, etc.		\$1,240	Poultry, dressed : other than		
Boots (including "work		* /	chickens, geese, and tur-	121	19
on''), pairs	5,400	1,025	keys, lbs.	121	
Carpeting, rag (sale), . yds.	163	81	Wood Products.		\$12,702
Clothing (including "work	_	130	Ashes (sale), bu	62	19
on"),	8	4	(use), bu. Charcoat (sale), bu.	1,386 2,000	302 300
		\$39,118	Fence roils (use)	100	5
Dairy Products. Butter (sale), lbs.	47,153	12.267	Firewood (sale), cords	2,1361/2	4,495
(use), lbs.	15,388	3,915	(use), cords	1.446 5,000	3,003 20
Cheese (sale) 108.	3,008	237	Hoop poles (sale),	46416	3,638
(use), lbs.	495 423	49 362	(use), M ft.	621/2	721
Cream, gals. Milk, gals.	183,448	22,288	Posts, fence (sale),	125 50	
	1		(use),	505	185
Food Products.		\$914 804	• '		A
Canned fruit (uso), lbs. Catsup (µse), qts.	2,143 36	8 8	Other Products.		\$57 10
Dried fruit (use), lbs.	200	41	Seeds, grass bu. Soft soap (use), bbls.	5 12	47
Ice tons	163	300			
Maple molasses (use), gals. Pickles (sale), bbls.	20 1	15	Cercals.		
(use), bbls.	14		Barley, bu.	1,237 91½	990 78
Vinegar (sale), gals.	843	155	Buckwheat, bu. Corn, Indian bu.	6,456	
(use), gals.	429	79	pop bu.	42	57
Greenhouse Products.		\$24	Oats, bu.	2,232	1,070 196
Plants, flowering and other .	-	24	Rye, bu.		ì
T O I H-41 Due Juste		\$4	Fruits, Berries, and Nuts.		\$5,040
Hothouse and Hothed Products.	312	3	Apples, bu. Apricots, bu.	11,761	3,021
Cabbage plants,	36		Apricots, bu.	422	58
			Blueberries, qts.	7,941	729
Liquors and Beverages.			Butternnts, bu.	3 5	3 10
Cider (sale), gals.	3,775 10,083	331 828	Cherries, bu.	120	10
(use), gals. Cider, boiled (use), gals.	133	97	Crab apples bu.	16	12
Wine (use), gals.	4	10	Cranberries, bbls.	160	849
,, me (ase),	1		ll	1	

# AGRICULTURAL PRODUCTS AND PROPERTY—Continued. COUNTY OF WORCESTER. TOWN OF RUTLAND—Concluded.

PRODUCTS AND PROPE	RTY.	Quantity	Value	PRODUCTS AND PROPERTY.	Quantity	Value
Fruits, Berries, and Nut	s — Con.			Buildings — Con.		
Currants,	. qts.	195	\$20	Granaries,	9	\$850
	. qts.	10	1	Hen-houses,	4	150
Grapes,	. bu. /	80	65	lee-houses,	9	432
TT 111 '	lbs. (	300	6	Outbuildings,	14	455
Huckleberries,	· qts.	196	17	Sheds,	19	1,110
Melons,	· h	212 5	26 6	Shops,	21	1,835
Peaches, Pears, Pears, Plums, Raspberries, Shellbarks, Strawberries,	. bu.	47	44	Other buildings,	_	1,380
Plums	. bu.	2	6	Machines, Imp'ements, etc.	1	\$17,103
Raspberries,	. qts.	244	57	-	1	1
Shellbarks,	. bu.	13	21	Carts. wagons, harnesses, etc., Cultivators,	83	9,304 420
Strawberries,	. qts.	654	85	Feed cutters.	11	36
			212 512	Harrows	137	775
Hay, Strave, and Fod	'cle 7.		\$48,556	Hay cuttors	29	103
	. tons	101	1,637	Hay tedders,	5	150
	. tons	2,097	34,787	Horse hoes	11	78
meadow	. tons	44213 37	3,447	Horse rakes	77	1,222
millet uot classified, .	. tons		486		-	814
Strong.	tons tons	92 110 \	903 1,038	Mowing machines,	90 245	2,914
Fodder barley	tone	361	492	Plows,	6	1,01 <b>I</b> 20
corn	. tons	24013	2,070	Other machines,	1 -	256
millet not classified, Straw, Fodder, barley corn dry oat	. tons	253	1,950	one macamet,	1	
		10714	1,174	Domestic Animals, etc.		\$57,762
rve	. tons	7	81	Bulls,	45	1,126
Beets (for stock),	. bu.	410	120	Calves,	175	1,126
Beets (for stock), Turnips (for stock),	. bu.	1,726	341	Colts	18	1,595
		1	30 F00	Colts,	63	495
Meats and Game.			\$8,793	Ducks,	13	9
	. lbs.	41.932	2,560		191	3,430
	. lbs.	1,650	185	Heners, Hens and chickens,	5,723	3,000
	. lbs.	60,420	3,569	Hogs,	166	2.032
Tripe,	. Hbs.	24,660	30	Horses	208	17,990
Veal,	. lbs. . lbs.	220	2,879	Milch cows,	668 70	19,595 4,370
dame, which	. 105.	0	70	Oxen,	247	849
$\Gamma_{egetables}$ .			\$11,S78	Pigs, Sheep: other than merino or		0.23
Asparagus, Beaus, string and shell Beet greens, Beets, table Catbage, Carrots, Celery, Corn, green Cucumbers,	h'nob's	25	5	5470HZ,	93	732
Beans.	. buens	24714	501	Steers,	32	881
string and shell	. bu.	261	27	Turkeys,	69	109
Beet greens,	. bu.	261 <sub>2</sub> 3	2	Other animals,	-	93
Beets, table	. bu.	247	141	F - 14 T 7 17		517 100
Cabbage,	heads	4,606	214	Fruit Trees and Vines.		\$15,488
Carrots,	. bu.	428	200	$\Delta$ pple,	9,724	12,985
Celery,	. b'nch's	10	1	Buiternut,	39	72 187
Corn, green	. bu.	129	84	Cherry,	130 30	25
Cucumoers,	. Dn. /	32 1,272	15	Charle assets	79	99
	. bu.	1,2,2	12 1	Hickory, Peach, Pear,	48	40
Onions	bu.	82	32	Peach.	1,489	525
Downsiers	1.17	11	9	Pear,	648	758
Pease,	. bu.	- 83	42	Plum,	65	69
green	. bu.	1101,	117	Quince,	46	36
Peppers,	. bu.	38	28	Shellbark,	13	14
1 Otatoes,	. bu.	16,718	8,451	Walnut,	82	186 462
Pumpkins,	. Itis.	590,575	1,295	Grape vines	439	462
Rhubarb,	. 1bs. . 1bs.	385	14			
fr) A	. 108. . bn.	47,200 581 <sub>9</sub>	474 41	Accorates		
	bu.	472	172	Aggregates.		
		1	11-	Products.		\$151,997
Turnips, table						
Property.						
Property.	acres	99.0461/	2006 50T	Animal products		10,108
Property. $Land.$	acres	22,24615	\$286,527	Animal products,		1,240
Property.  Land. Cultivated: Hay (used for),	acres		i	Animal products, Clothing, needle-work, etc., Dairy products,		
Property.  Land. Cultivated: Hay (used for),	acres	3,3851	84,903	Animal products, Clothing, needle-work, etc., Dairy products, Food products. Greenhouse products.		$\frac{4,240}{39,118}$
Property.  Land. Cultivated: Hay (used for), Principal crops (used for), Market gardens,	acres acres acres	3,385% 618%	84,903 17,850 25	Animal products, Clothing, needle-work, etc., Dairy products, Food products. Greenhouse products.		1,240 39,118 914 24 4
Property.  Land. Cultivated: Hay (used for). Principal crops (used for), Market gardens. Nurseries.	acres acres acres acres	3,3851 6IS <sup>3</sup> 4 1	84,903 17,850 25 100	Animal products, Ciothing, needle-work, etc., Dairy products, Food products. Greenhouse products, Hothouse and hothed products, Liquors and beverages,		1,240 39,118 914 24 4 1,266
Property.  Land. Cultivated: Hay (used for). Principal crops (used for), Market gardens. Nurseries.	acres acres acres acres	3,385 \\ 615 \\ 615 \\ 1 25 \\ 25 \\ 4	84,903 17,850 25 100 1,725	Animal products, Clothing, needle-work, etc., Dairy products, Food products, Greenhouse products, Hothouse and hothed products, Liquors and beverages, Nursery products,	: :	1,240 39,118 914 24 4 1,266 125
Property.  Land. Cultivated: Hay (used for), Principal crops (used for), Market gardens, Nurseries, Orchards, Seed gardens,	acres acres acres acres acres	$egin{array}{c} 3,385 \ 018^{\frac{3}{4}} \ 1 \ 28^{\frac{1}{4}} \ 2 \end{array}$	84,903 17,850 25 100 1,725 110	Animal products, Clothing, needle-work, etc., Dairy products, Food products, Greenhouse products, Hothouse and hothed products, Liquors and beverages, Nursery products, Poultry products,	: :	1,240 $39,118$ $914$ $24$ $4$ $1,266$ $125$ $5,740$
Property.  Land. Cultivated: Hay (used for), Principal crops (used for), Market gardens, Nurseries, Orchards, Seed gardens, Other cultivated,	acres acres acres acres	3,385 \\ 615 \\ 615 \\ 1 25 \\ 25 \\ 4	84,903 17,850 25 100 1,725	Animal products, Ciothing, needle-work, etc., Dairy products, Food products. Greenhouse products, Hothouse and hothed products, Liquors and beverages, Nursery products, Poultry products, Wood products,	: :	1,240 39,118 914 24 4 1,266 125 5,740 12,702
Property.  Land. Cultivated: Hay (used for), Principal crops (used for), Market gardens, Nurseries, Orchards, Seed gardens, Other cultivated, Uncultivated:	acres acres acres acres acres acres	3,385 \\ 618 \\ 1 \\ 28 \\ 2 \\ 272 \\ 3 \\ 272 \\ 4 \\ 272 \\ 4 \\ 272 \\ 4 \\ 272 \\ 4 \\ 272 \\ 4 \\ 272 \\ 4 \\ 272 \\ 4 \\ 4 \\ 6 \\ 6 \\ 6 \\ 6 \\ 6 \\ 6	\$4,903 17,850 25 100 1,725 110 2,860	Animal products, Clothing, needle-work, etc., Dairy products, Food products. Greenhouse products, Hothouse and hothed products, Liquors and beverages, Nursery products, Poultry products, Wood products, Other products,	: :	1,240 39,118 914 24 1,266 125 5,740 12,702
Property.  Land. Cultivated: Hay (used for), Principal crops (used for), Market gardens, Nurseries, Orchards, Seed gardens, Other cultivated, Uncultivated: Permanent pasture,	acres acres acres acres acres acres acres acres acres	3,385% 615% 1 25% 2 272% 9,664%	\$4,903 17,850 25 100 1,725 110 2,860 \$1,108	Animal products, Clothing, needle-work, etc., Dairy products, Food products. Greenhouse products. Hothouse and hothed products, Liquors and beverages, Nursery products, Poultry products, Wood products, Other products, Other products,	: :	1,240 39,118 914 24 4 1,266 125 5,740 12,762 6,432
Property.  Land. Cultivated: Hay (used 10r), Principal crops (used for), Market gardens, Nurseries, Orchards, Seed gardens, Other cultivated, Uncultivated: Permanent pasture, Other unimproved,	acres acres acres acres acres acres acres acres acres acres acres	3,385% 618% 1 25% 2 272% 9,664% 1,050%	\$4,903 17,850 25 100 1,725 110 2,860 \$1,108 1,946	Animal products, Clothing, needle-work, etc., Dairy products, Food products. Greenhouse products, Hothouse and hothed products, Liquors and beverages, Nursery products, Pontry products, Wood products, Other products, Cereals, Fruits, berries, and nuts,	: :	$\begin{array}{c} 1,240 \\ 39,118 \\ 914 \\ 24 \\ 4 \\ 1,266 \\ 125 \\ 5,740 \\ 12,702 \\ 57 \\ 6,432 \\ 5,010 \\ \end{array}$
Property.  Land. Cultivated: Hay (used 10r), Principal crops (used for), Market gardens. Nurseries. Orchards. Seed gardens, Other cultivated, Uncultivated: Permanent pasture, Other unimproved, Unimprovable,	acres acres acres acres acres acres acres acres acres	3,385% 615% 1 25% 2 272% 9,664%	\$4,903 17,850 25 100 1,725 110 2,860 \$1,108	Animal products, Clothing, needle-work, etc., Dairy products, Food products. Greenhouse products, Hothouse and hothed products, Liquors and beverages, Nursery products, Pontry products, Wood products, Other products, Cereals, Fruits, berries, and nuts,	: :	1,240 39,118 914 24 4 1,266 125 5,740 12,762 6,432
Property.  Land. Cultivated: Hay (used for), Principal crops (used for), Market gardens, Nurseries, Orchards, Seed gardens, Other cultivated, Uncultivated; Permanent pasture, Other unimproved, Unimprovable, Woodland:	acres acres acres acres acres acres acres acres acres acres acres	3,385% 618% 1 25% 2 272% 9,664% 1,050%	\$4,903 17,850 25 100 1,725 110 2,860 \$1,108 1,946	Animal products, Clothing, needle-work, etc., Dairy products, Food products. Greenhouse products. Hothouse and hothed products, Liquors and beverages, Nursery products, Ponitry products, Wood products, Other products, Other products, Fruits, berries, and nuts, Hay, straw, and fodder, Meats and game.		1,240 39,118 914 24 1,266 125 5,740 12,762 57 6,432 5,910 48,556
Property.  Land. Cultivated: Hay (used for). Principal crops (used for), Market gardens. Orchards. Seed gardens. Other cultivated, Uncultivated: Permanent pasture, Other unimproved, Unimprovable. Woodland: Over 30 years' growth,	acres acres acres acres acres acres acres acres acres acres acres	3,385% 618% 1 25% 2 272% 9,664% 1,050%	\$4,903 17,850 25 100 1,725 110 2,860 \$1,108 1,946	Animal products, Clothing, needle-work, etc., Dairy products, Food products. Greenhouse products. Hothouse and hotbed products, Liquors and beverages, Nursery products, Poultry products, Wood products, Other products, Other products, Fruits, berries, and nut-, Hay, straw, and fodder, Weats and game, Vegetables,		1,240 39,118 914 24 4 1,266 125 5,740 12,702 57 6,432 5,910 48,556 8,793 11,878
Property.  Land. Cultivated: Hay (used lor). Principal crops (used for), Market gardens. Orchards. Seed gardens. Other cultivated, Uncultivated: Permanent pasture, Other unimproved, Unimprovable. Woodland: Over 30 years' growth,	acres acres acres acres acres acres acres acres acres acres	3,385% 618% 1 28% 2 272% 9,664% 1,050% 114	84,903 17,850 25 100 1,725 110 2,860 81,108 1,946 617	Animal products, Clothing, needle-work, etc., Dairy products, Food products. Greenhouse products. Hothouse and hothed products, Liquors and beverages, Nursery products, Ponitry products, Wood products, Other products, Other products, Fruits, berries, and nuts, Hay, straw, and fodder, Meats and game.		1,240 39,118 914 24 1,266 125 5,740 12,702 5,010 48,556 8,793
Property.  Land. Cultivated: Hay (used lor). Principal crops (used for), Market gardens. Nurseries. Orchards. Seed gardens. Other cultivated, Uncultivated: Permanent pasture, Other unimproved, Unimprovable, Woodland: Over 30 years' growth, Of 30 years or less.	acres acres acres acres acres acres acres acres acres acres acres acres	3,385%; 615%; 125%; 272%; 1,050%; 114  1,681 5,428%;	\$4,903 17,850 25 100 1,725 110 2,860 \$1,946 617 39,600 55,683	Animal products, Clothing, needle-work, etc., Dairy products, Food products. Greenhouse products. Hothouse and hothed products, Liquors and beverages, Nursery products, Ponitry products, Wood products, Other products, Other products, Fruits, berries, and nuts, Hay, straw, and fodder, Meats and game. Vegetables,  Property.		1,240 30,118 914 4 1,266 125 5,740 12,702 6,432 5,010 48,556 8,793 11,878 \$545,642
Property.  Land. Cultivated: Hay (used for). Principal crops (used for), Market gardens. Orchards. Seed gardens. Other cultivated, Uncultivated: Permanent pasture, Other unimproved, Unimprovable, Woodland: Over 30 years' growth, Of 30 years or less,  Buildings.	acres acres acres acres acres acres acres acres acres acres acres acres	3,385%; 615%; 125%; 272%; 1,050%; 114  1,681 5,428%;	84,903 17,850 25 100 1,725 110 2,860 81,108 1,946 617 39,600	Animal products, Clothing, needle-work, etc., Dairy products, Food products. Greenhouse products. Hothouse and hothed products, Liquors and beverages, Nursery products, Ponitry products, Wood products, Other products, Other products, Fruits, berries, and nuts, Hay, straw, and fodder, Meats and game. Vegetables,  Property.		1,240 39,118 914 4 1,266 1,256 5,740 12,702 5,740 12,702 8,793 11,873 \$545,642 286,527 168,762
Property.  Land. Cultivated: Hay (used 1 or), Principal crops (used for), Market gardens, Nurseries, Orchards, Seed gardens, Other cultivated, Uncultivated: Permanent pasture, Other unimproved, Unimprovable, Woodland: Over 30 years' growth, Of 30 years or less,  Buildings. Dwelling-houses,	acres acres acres acres acres acres acres acres acres acres acres acres	3,385 <sup>2</sup> , 615 <sup>3</sup> , 1 25 <sup>3</sup> , 2 2721, 1 9,664 <sup>3</sup> , 1,050 <sup>3</sup> , 114 1,681 5,428);	\$4,903 17,850 25 100 1,725 110 2,860 51,946 617 39,600 55,683 \$168,762 97,795	Animal products, Clothing, needle-work, etc., Dairy products, Food products. Greenhouse products, Hothouse and hothed products, Liquors and beverages, Nursery products, Ponltry products, Wood products, Wood products, Cereals, Fruits, berries, and nut-, Hay, straw, and fodder, Meats and game, Vegetables,  Property. Land, Buildings, Machines, implements, etc.,		1,240 39,118 914 24 1,266 125 5,740 12,702 5,010 48,556 8,793 11,878 \$545,642 286,527 168,702 17,103
Property.  Land. Cultivated: Hay (used for), Principal crops (used for), Market gardens, Norseries, Orchards, Seed gardens, Other cultivated, Uncultivated; Permanent pasture, Other unimproved, Unimprovable, Woodland: Over 30 years' growth, Of 30 years or less, Buildings. Dwelling-houses, Barns.	acres acres acres acres acres acres acres acres acres acres acres acres acres acres acres	3,385?; 6153, 1 2514, 2724, 2724, 1,0003, 1,681 5,4283, 176 204	\$4,903 17,850 25 10,1725 110 2,860 81,108 1,946 617 39,600 55,083 \$108,702 97,795 61,340	Animal products, Clothing, needle-work, etc., Dairy products, Food products. Greenhouse products, Hothouse and hothed products, Liquors and beverages, Nursery products, Poultry products, Wood products, Other products, Cereals, Fruits, berries, and nut-, Hay, straw, and fodder, Meats and game. Vegetables,  Property. Land, Buildings, Machines, implements, etc., Domestic animals, etc.,		1,240 20,118 914 1,266 125 5,740 12,702 5,010 48,556 8,793 11,878 \$545,642 286,527 16,702 17,102
Property.  Land. Cultivated: Hay (used 1 or), Principal crops (used for), Market gardens, Nurseries, Orchards, Seed gardens, Other cultivated, Uncultivated: Permanent pasture, Other unimproved, Unimprovable, Woodland: Over 30 years' growth, Of 30 years or less,  Buildings. Dwelling-houses,	acres acres acres acres acres acres acres acres acres acres acres acres acres acres acres acres	3,385 <sup>2</sup> , 615 <sup>3</sup> , 1 25 <sup>3</sup> , 2 2721, 1 9,664 <sup>3</sup> , 1,050 <sup>3</sup> , 114 1,681 5,428);	\$4,903 17,850 25 100 1,725 110 2,860 51,946 617 39,600 55,683 \$168,762 97,795	Animal products, Clothing, needle-work, etc., Dairy products, Food products. Greenhouse products, Hothouse and hothed products, Liquors and beverages, Nursery products, Ponltry products, Wood products, Wood products, Cereals, Fruits, berries, and nut-, Hay, straw, and fodder, Meats and game, Vegetables,  Property. Land, Buildings, Machines, implements, etc.,		1,240 39,118 914 24 1,266 125 5,740 12,702 5,010 48,556 8,793 11,878 \$545,642 286,527 168,702 17,103

COUNTY OF WORCESTER. TOWN OF SHREWSBURY.

Products	Value	Quantity	ETY.	PRODUCTS AND PROPE	Value	Quantity	l'RODUCTS AND PROPERTY.
Cardiea (use)	\$11,509		Nuts.	Fruits, Berries, and			
Cardidac (use)   1ba.	8,014	21,823			\$15,524		Animal Products.
Hides,	22	21		Blackberries		13	
Honey,   Das   150   Manure,   cords   2,810   15,411   Cherries,   bu.   16   Cherries,	71			Blueberries,		48	Candles (use), lbs.
Wool: other than merino   Dairy Products.	11	19	. bu.	Butternuts,		180	Honey lbs.
Wool: other than merino   Dairy Products.	14	5	. bu.	Cherries,			Manure, cords
(use)	2 39 10	500	. lhe	Citron	7.0	40	Wool: other than merino
(use)   bs.   3,800   1,001	14		. bu.	Crab-apples,	16	40	or Saxony, 108.
(use)	288		. bbls.	Cranberries,	\$57,155		Dairy Products.
(use)	88 248		· qts.	Granes		)	•
Cream, gals, with gals	619			Grapes,	1,064		(use), lbs.
Pears   Dear	280	4,376					Cream, gals.
Ce,	46		1.12	Melons,	53,137	457,564	Milk, gals.
Ce,			. bu.	Plums,	\$2,121		Food Products.
Ce,	14	5	. bu.	Quinces,			Canned fruit (sale) lbs.
Ce,	496	3,302	. qts.	Raspberries,	781	5,679	(use), lbs.
Ce,	2 163 474	1 633	ots.	Strawberries.			Catsup (use), qts.
Continue   Continue	186		. qts.	Thimbleberries,		185	(use)
Vinegar (sale),	A		7.7.	Trans Change and J. T.		292	Ice, tons
Yinegar (sale), gals, book gals, book gals, classes and Hotbed Products.   Straw, book gals, corn tons millet tons   Straw, book gals, corn tons gals, corn tons gals, corn tons gals, days gals, corn tons gals, corn tons gals, corn tons gals, days gals, corn tons gals, corn tons gals, corn tons gals, corn tons gals, corn tons gals, days g	\$47,869			1		40	Pickles (sale), bbls.
Mothouse and Hotbed Products	1,763	11012				175	Vinegar (sule) gals
Mothouse and Hotbed Products	30,963 4,352	43912					(use), gals.
Cabbage plants   9,075   74   Tomato plants   950   3   3   Endergoes   1,1071   1	766	72	. tons	millet			,
Tomato plants,   950   3	514		. tons	not elassified, .	\$77		Hothouse and Hothed Products.
Comato plants   Standard   Comato plants   Comato plants   Liquors and Bererages   Standard   Comato				Fodder, barley	74	9,075	Cabbage plants,
Cider (sale)	5,367	1,10712	. tons	corn	3	950	Tomato plants,
Cider (sale)	81	11	. tons	dry	\$1.065		Linions and Barerages
Cider, boiled (use), gals.   30   550   Meats and Game.   1,859   Meats and Game.   1,859   Meats and Game.   1,859   Meats and Game.   1,859   Meats and Game.   1,859   Meats and Game.   1,859   Minton, lbs.   550	2,235 587	186%		120	• /		
Cider, boiled (use), gals.   30   550   Meats and Game.   1,859   Meats and Game.   1,859   Meats and Game.   1,859   Meats and Game.   1,859   Meats and Game.   1,859   Meats and Game.   1,859   Minton, lbs.   550	108			Beets (for stock),			(use), gais.
Nursery Products	358	1,859	. bu.	Turnips (for stock), .		30	Cider, boiled (use), gals.
Nursery Products	\$7,408			Veate and Came	550	480	Wine (sale), gals.
Trees, fruit		00.050		70 0	\$510		Nursery Products.
Vines   South   Sout	2,022			Mutton.		1	
Poultry Products	2,271		. lbs.	I Oth,			
Poultry Products	3,073			Veal,	258	5,080	
Eggs	4	40	. 108.	Game, wild	<b>⇔</b> 010		Doulton Products
Manure, heu and bird   bu.   1,638   571   Poultry, dressed chickens, lbs.   5,551   1,037   Poultry, dressed chickens, lbs.   1,037   205   Poultry, dressed chickens, lbs.   1,037   205   Poultry, dressed chickens, geese, and turkeys.   bis.   205   East, table   bu.   1094   25   East, table   bu.   1094	\$10,989			Vegetubles.		1	
Manure, heu and bird   bu.   1,638   571   Poultry, dressed chickens, lbs.   5,551   1,037   Poultry, dressed chickens, lbs.   1,037   205   Poultry, dressed chickens, lbs.   1,037   205   Poultry, dressed chickens, geese, and turkeys.   bis.   205   East, table   bu.   1094   25   East, table   bu.   1094	43			Asparagus,			Feathers lbs.
Doultry, dressed : chickens, lbs.   5,551   1,013   205   Poultry, dressed : chickens, chickens, chickens, geese, and turkeys,   lbs.   30   5   Beets, table   bu.   196   27,520   Carrots.   bu.   196   27,520   Carrots	177		2	Beans,			Manure, heu and bird . bu.
F-nce rails (use),	121		. bu.	Beet greens.	1,013		Poultry, dressed : chickens, Ibs.
F-nce rails (use),	176		. bu.	Beets, table	205	1,037	
F-nce rails (use),	1,268	27,520	. heads	Cabbage,			
F-nce rails (use),	217 100		beads	Cauliflower.	5	30	
F-nce rails (use),	120	750	. b'nch's	Celery,	\$1.016		Wood Products
F-nce rails (use),	229	324	. bu.	Corn, green			
F-nce rails (use),	29 487		. Du. {	Cucumbers,			(use),
Firewood (sale), cords (1924) cords (1924),	237	317		Dandelions	3	80	Fence rails (use),
Lumber (sale),   M ft.   38   595   Parsilps,   bu.   20	884	18,276	. heads	Lettuce,	234		Firewood (sale), cords
Pease, green   Substitute   Pease, green   Substitute   Pease, green   Substitute	332 20			Contons			Lumber (sale) M ft.
Peppers   Depth   Peppers   Depth   Peppers   Depth   Peppers   Depth   Peppers   Depth   Peppers   Depth   Depth   Peppers   Depth   Depth   Depth   Peppers   Depth   Dept	68	6514	. bu.	Pease, green	14	1	(use), Mit.
Other Products.         \$89         Radishes, bracks         bracks         3,180           Hothed mats (use), Seeds, garden, field, and flower brown illower brown in lite brown in li	4	412	. bu.	Peppers,	9		Posts, fence (sale),
Other Products.         \$89         Radishes, bracks         bracks         3,180           Hothed mats (use), Seeds, garden, field, and flower brown illower brown in lite brown in li	4,831 164	87 100		Pumpkins.			(use),
Other Products.         \$89         Rhubarb,         lbs.         1,228           Hothed mats (use),         5         52         Squashes,         lbs.         24,265           Seeds, garden, field, and flower         1bs.         20         15         Tomatoes,         bu.         169           Turnips, table         bu.         542         Not classified,         542         Not classified,         -	147	3,180	. b'nch's	Radishes,		1,110	
Seeds, garden, field, and flower. lbs. 20 15 Not classified,	31	1,238	. lbs.	Rhubarb,	\$89		Other Products.
flower lbs. 20 15 Not classified,	355 133			Tomatoes.	52	35	Hothed mats (use),
millet bu. 2 2 2 Soft soap (use), bbls. 3 20	253			Turnips, table	15	0.0	Seeds, garden, field, and
Proporty	553	-			19	2	
Cereals \$10,274 Property.					20	3	
cereuts \$10,214 !!			1	Property.	010.071	!	Concella
Barley, bu. $\begin{vmatrix} 191 \\ 87 \end{vmatrix} = \begin{vmatrix} 152 \\ 61 \end{vmatrix}$ Cultivated: $\begin{vmatrix} Land. \\ acres \end{vmatrix} = \begin{vmatrix} 10,815\% \\ 26 \end{vmatrix}$	\$370,260	10,81538	acres	Land.			Buckwheat bu.
Corn, Indian bu.   13,288   8,716   Hay (used for) acres   2,157	119,971	2,157	acres			13,258	
pop bu. 216 293 Principal crops (used for), acres 831 26	51,169	S31 1 g	acres	Principal crops (used for),	293	216	pop bu.
Oats, bu. 1,786 791 Market gardens, acres 54	450	54		Market gardens,			Oats, bu.
Rye,         .         .         .         bu.         292         238         Orchards         .         .         acres         248           Wheat,         .         .         .         bu.         18         23         Other cultivated,         .         acres         9078	16,618 6,087					18	

# AGRICULTURAL PRODUCTS AND PROPERTY—Continued. COUNTY OF WORCESTER. TOWN OF SHREWSBURY—Concluded.

PRODUCTS AND PROPERTY.	Quantity	Value	PRODUCTS AND PROPERTY.	Quantity	Value
Land - Con.			Domestic Animals, etc Con.		
Uncultivated:			Hens and chickens	7,144	\$3,920
Permanent pasture, acres	4.5225	\$105,422	11098,	177	2,197
Other unimproved, acres	7.0	815	Horses,	251	23,330
Unimprovable, acres	25	50	Milch cows,	962	36,324
•			Oxen,	26	2,285
Woodland:			Pigeons,	28	16
Over 50 years' growth, . acres	296		Pigs,	163	657
Of 30 years or less, acres	2,520 %	55,615	Other animals,	-	20
Buildings.		\$228,795	Fruit Trees and Tines.		\$34,827
Dwelling-houses	159	135,065	Apple,	19,056	26,990
Barns.	165	60,215	Butternut.	37	41
Carriage-houses,	55	6,510	Cherry,	117	
Cider mills	9	1.035	Chestnut,	108	194
Granaries,	27	1,630	Crab-apple,	4.5	57
Grist and saw mills,	3	2.300	Hickory,	20	56
Ice-houses,	6	340	Peach,	2,527	1,962
Outbuildings,	60	8,455	Pear,	1,332	1,853
Sheds	97	6,690	Plum	165	117
Shops	16	1,150	Quince,	181	197
Storchouses,	4	710	Shellbark,	185	245
Other buildings,	-	395	Walnut	26 2,991	2,935
Machines, Implements, etc.		820,529	Grape vines,	2,991	2,955
Carts, wagons, harnesses, etc.,	_	18,794			
Cultivators.	139	529	Aggregates.		
Feed cutters.	35	465	D 1 4		*****
Harrows,	169	1.978	Products.		\$175,616
Hay cutters,	96	344	Animal products		15,524
Hay tedders	15	434	Dairy products,		57,155
Horse hoes,	` 10	49	Food products		2,121
llorse rakes,	67	508	Hothouse and hothed products,		77
Implements	-	2,210	Liquors and beverages,		1,065
Manure spreaders,	4	225	Nursery products,		510
Mowing machines,	70	2,165			7,010
Plows,	350	1,569	Wood products,		4,016
Seed sowers	15	130			89
Other machines,	-	548	Cereals, Fruits, berries, and nuts,		10,274
Domestic Animals, etc.	1	\$75,896	Hay, straw, and fodder,		11,509 47,569
			Meats and game,		7,408
Bees (swarms of),	18	10)	Vegetables,	· · ·	10,989
Bulls,	30	891	( getables,	• • •	10,030
Calves,	157	1,615	Property.		8739,307
Colts,	5	800			
Dogs,	41	351	Land,		370,260
Ducks,	75	45			225,795
Geese,	18	27			29,529 75,896
Guinea fowls,	32 197	3,302	Domestic animals, etc.,		
Heners,	151	0,002	Fruit trees and vines,		04,521

## County of Worcester. Town of Southborough.

Products.	Food Products - Con.	
Animal Products.	\$18,146 Vinegar (sale), gals.	894 \$155 2,952 577
Hides,	$egin{array}{c c} 4 & 14 & 14 \\ 205 & 54 & Hothouse and Hotbed Products. \end{array}$	\$79
Manure, cords Pelts,	3,672 18,927 Cabbage plants,	10,000 50 1,040 14 1,500 15
or Saxony, 1bs.  Duiry Products.	40 10 Liquors and Bererages.	\$1,245
Butter (sale),	7,226 2,006 (use), gals, 6,783 2,605 (ider (sale), gals, gals, 2,605 (ider, boiled (use), gals, 603,350 72,550 (use), gals, gals,	1,065   103 5,798   600 129   122 164   288 97   132
Food Products.	Poultry Products.	\$11,239
Canned fruit (sale), lbs.	4   1   Eggs, doz.	29,547 7,225 75 100 40 4 3,556 1,363 13,923 2,483 180 33

County of Worcester. Town of Southborough -- Continued.

PRODUCTS AND PROPERTY.	Quantity	Value	PRODUCTS AND PROPERTY.	Quantity	Valne
Poultry Products — Con.			Vegetables Con.		
Poultry, dressed : turkeys, lbs.	100	\$25	Beets, table bu.	369	\$320
Poultry, dressed : other than ehickens, geese, and tur-			Cabbage, heads	33,665 478	1,13 15
keys, lbs.	34	6	Cauliflower, heads	300	13
Wood Products.		\$5,807	Celeryb'nch's		38
			Cueumbers, bu. /	299 51	299 36
Ashes (sale), bu. (use), bu.	10 109	3 24	,	1,500	10
Fence rails (sale),	150	15	Horse radish, lbs Lettuce, heads	100 50	
Firewood (sale), eords	325 493	23 2,075	Onions, bu.	1,012	986
(use), eords	726	3,210	Parsnips, bu.	71	5(
Lumber (sale), M ft.	23	360	Pease, bu.	23 103	3: 129
Posts, fence (sale),	150 275	9 25	Peppers, bu.	1	
Railroad sleepers,	175	63	Potatoes, bu. Pumpkins, Ibs.	10,366 29,000	6,140
00 5 1			Rhubarb, lbs.	540	10
Other Products.		\$7	Squashes, lbs.	29,000 455	300 220
Soft soap (use), bbls.	2	7	Tomatoes, bu. Turnips, table bu.	392	169
Cereals.		\$6,418	* /		
Barley, bu.	120	87	Property.	1	
Buckwheat, bu.	15	17		i .	
Corn, Indian bu.	9,850 115	5,811 182	Land. aeres	9,900%	\$472,816
Oats, bu.	29	14	Cultivated: Hay (used for), acres	2,2583	138,38
Rye, bu. Wheat, bu.	314 6	301 6	Principal crops (used for), acres	755 1	39,71
Wheat,	0		Market gardens, acres	315	213
Fruits, Berries, and Nuts.		\$11,099	Orchards, acres Other cultivated, acres	27 L 330 L	16,82
Apples, bn.	24,915	7,583			
Barberries, bu.	240,2	1	Uncultivated: Permanent pasture, acres	4,4501/2	204,51
Blackberries, qts. Blueberries, qts.	249 260	25 22	Other unimproved, aeres	21	120
Butternuts, bu.	58	32	Unimprovable,* acres	5 1 s	-
Cherries, bu. Chestnuts, bn.	8 2	10	Woodland:		
Citron, lbs.	100	10	Over 30 years' growth, acres	344	15,073
Crab-apples, bu.	14	13	Of 30 years or less, acres	1,70412	55,87
Cranberries, bbls. Currants, qts.	323.1 <sub>3</sub> 655	1,037 65	Buildings.		5079.61
Grapes, bn. (	294	291		010	\$378,648
Hnekleberries, qts.	2,090 200	69 23	Dwelling-houses,	218 223	239,25
Melons,	290	23	Carriage-houses,	94	11,070
Pears, bu.	1,068	1,020	Cider mills,	28	1,256 1,26
Plums, bu. Quinces, bu.	18 <sup>1</sup> <sub>2</sub> 31 <sup>1</sup> <sub>2</sub>	65 87	Grist and saw mills,	5	7,550
Raspberries, qts.	40	1	Ice-houses,	16 82	2,20 3,68
Shellbarks, bu. Strawberries,	3,876	125 588	Outbuildings,	31	1,150
Thimbleberries, qts.	16	1	Shops,	21	1,57
•			Other buildings,	-	1,328
Hay, Straw, and Fodder.		\$66,617	Machines, Implements, etc.		\$31,17
Hay, clover tons	4934	893	Carts, wagons, harnesses, etc.,	ļ	20,37
English tons meadow tons	2,300 V 437 %	44,502 4,603	Cultivators,	131	1,150
millet tons	17612	2,488	Feed cutters,	31	29:
not classified, tons Straw, tons	17	315	Harrows,	193 102	1,15 379
Fodder, barley tons	$\frac{20\frac{1}{2}}{47\frac{1}{2}}$	882 556	Hay tedders,	34	77
corn tons	81615	3,160	Horse hoes,	15 5	14: 39:
dry tons	724 262	5,002 3,216	Horse rakes,	73	1,24
rye tons	71	804	Implements,	-	3,43
	1,563	368	Mowing machines,	91 315	$\frac{2,647}{1,547}$
Turnips (for stock) bu.	1,491	323	Seed sowers,	20	183
Meats and Game.		\$11,286	Other machines,	-	449
Beef, lbs.	96,192	6,533	Domestic Animals, etc.		\$88,790
Mutton, lbs.	108	16		11	\$55,750
Pork, lbs. Veal, lbs.	59,821 8,838	3,815 922	Bees (swarms of),	14 37	1,57
	0,000	شدق	Calves	148	1,78
Vegetables.		\$10,861	Colts,	15 72	1,200 508
Asparagus, b'nch	's 545	60	Ducks,	17	17
Beans, bu.	166	397	Heifers,	141	2,868
string and shell . bu. Beet greens bu.	51 22	69 21	Hens and chickens,	6,779 127	3,659 1,930
Beet greens, bu.	22	21	Hogs,	127	1,9

<sup>\*</sup> Of no marketable value.

# AGRICULTURAL PRODUCTS AND PROPERTY—Continued. COUNTY OF WORCESTER. TOWN OF SOUTHBOROUGH—Concluded.

PRODUCTS AND PROPERTY.	Quantity	Value	PRODUCTS AND PROPERTY. Quantity	Value
Domestic Animals, etc. — Con. Horses, Milch cows, Oxen, Pigeons, Pigs, Other animals,	279 994 20 93 223	\$26,259 46,020 1,340 27 1,303 230	Products.  Animal products, Dairy products, Food products, Illothouse and hotbed products,	\$220,904 18,140 70,667 1,433
Fruit Trees and Vines.  Apple. Butternut, Cherry, Chestnut, Crab-apple. Hickory, Mulberry,	17,753 149 310 183 63 12	\$79,534 67,224 337 569 790 106 6	Liquors and beverages, Poultry products, Wood products, Other products, Cereals, Fruits, berries, and nuts, Hay, straw, and fodder. Meats and game, Vegetables,	1,245 11,239 5,807 6,419 11,099 66,617 11,286
Peach, Pear, Plum, Quince, Shellbark, Waluut, Grape vines,	1,102 1,793 306 441 85 10 1,322	1,227 4,856 702 669 503 115 2,429	Land, Buildings, Machines, implements, etc., Domestic animals, etc.,	375,649

#### COUNTY OF WORCESTER. TOWN OF SOUTHBRIDGE.

Products.			Poultry Products.	\$3,731
Animal Products.		\$5,901	Eggs, doz. 11,327 Feathers, lbs. 57	2,42
Calf skins	72	67	Manure, hen and bird . bu. 652	248
Candles (use), lbs.	205	22	Poultry, dressed : chickens, 1bs. 6,419	
Hides,	26	90	Poultry, dressed :turkeys, . lbs. 61	1:
Honey, lbs.	390	76		
Manure, eords	1,221	5,394	Wood Products.	50.50
Pelts,	99	46		\$6,561
Wool, merino lbs.	67	1.1	Ashes (use), bu. 1,213	
Wool: other than merino or Saxony, lbs.	\$30	192	Firewood salch cords 1,050	
or sazony,	330	1.74	(use cords   964 Lumber (sale) M ft.   911	
			Lumber (sale), M ft. 911	
Dairy Products.		\$31,751	Railroad sleepers	
Butter (sale), lbs.	15.088	4,157	200	
(use), lbs.	9,054	2,250	00 - 7 - 1	Auto o
Cheese (sale), lbs.	200	21		\$236
(nse), lbs.	650	78	Hops, 10	1
Milk, gals.	156,158	25,212	Hotbed mats (use),	24
			Roots and herbs, medicinal	
Food Products.		\$805	and aromatic	10
- · · · · · · · · · · · · · · · · · · ·			Seeds, garden, field, and flower Ibs. 1	1
Canned fruit (use), lbs.	3,407	543	grass bu. 1	2
Catsup (sale), qts.	42	11	Soft soap (use), bbls. 17	198
(use), qts.	340	13	cort soup (use), bois.	1.0
Dried fruit (sale), lbs.	340 50	24		
(use), lbs.	50	41	Cercals	\$6,055
Maple molasses (use), gals.	5	7	Barley, bu.   358	249
Pickles (use), bbls.	i	5	Buckwheat, bu. 166	130
Vinegar (sale), gals.	890	153	Buckwheat bu. 166 Corn. Indian bu. 5,882	4,268
(use), gals.	1,015	204	pop bu. 1	86
•			Oats, bu. 2.416	1,057
	ļ		Rye, bu. 425	855
Greenhouse Products.		\$400		
Plants, flowering and other .	-	400	Fruits, Berries, and Nuts.	\$2,431
Tr. 1 1 1 1 1 1 1 1 1 1		240=	Apples, bu. 3,352 Blackberries, ats. 340	
Hothouse and Hothed Products.		\$465	Blackberries, qts. 340 Blueberries, qts. 380	
Cabbage plants,	20,000	120	Butternuts, bu. 23	
Celery plants,	20,000	120	Cherries, bu. 291	
Tomato plants,	15,000	225	Citron lbs. 700	- 6
			Crab-apples, bu. 16	17
Liquors and Beverages.	1	\$1,060	Cranberries, bbls. 5%	35
	1		Currants qts. 242	
Cider (sale), gals.	7,174	490	Gooseberries, qts. 100	
(use), gals.	6,334	511	Grapes, bu. 891. Melons	90 20
Cider, boiled (use), gals. Wine (use), gals.	46 15	43 16		447
Wine (use), gals.	1.0	10	Pears, bu. 1,130	411

# AGRICULTURAL PRODUCTS AND PROPERTY—Continued. COUNTY OF WORCESTER. TOWN OF SOUTHBRIDGE—Concluded.

		1		1	1 -
PRODUCTS AND PROPERTY.	Quantity	Value	PRODUCTS AND PROPERTY.	Quantity	Value
Fruits, Berries, and Nuts - Con.			Buildings - Con.		
Plums, bu.	12 <sup>1</sup>	\$15	Shops,	8	\$525
Quinces, bu. Raspberries, qts.	132	25	Other buildings,	_	3,905
Shellbarks,	18 1,510	34 212	Machines, Implements, etc.		\$15,183
			Carts, wagons, harnesses, etc.,	53	8,689 175
Hay, Straw, and Fodder.	1		Feed cutters,	11 62	199 460
Hay, clover tons English tons	511 <sub>2</sub> 1,2201 <sub>3</sub>	18.752	Hay cutters,	41	226 225
meadow tons	290 5	2,359 89	Horse hoes	9 20	157
not classified, tons	25	280	Horse powers,	43	415 649
Straw,	3712	20	Implements,	41	1,171 1,378
dry tons	291 1641 <sub>2</sub>	1,613 1,517	Plows,	153	681
oat tons	11234 313	1,520 218	Other machines,	7	64 664
Beets (for stock), bu.	322	66	Domestic Animals, etc.		\$37,695
Turnips (for stock), bu.	3,051	501	Bees (swarms of),	24	121
Meats and Game.		\$5,931	Bulls,	22 106	590 1,001
Beef, lbs.	26,100	1,681	Colts,	5	540
Mutton, lbs. Pork, lbs.	3,679 40,471	435 2,656	Dogs,	40 14	500 6
Veal,	11,577 120	1,137 22	Heifers,	88 3,434	1,474 1,615
Game, wild 108.	120		Hogs,	133	1,613
$V_{\epsilon}$ getables.		\$8,770	Horses,	117 62	11,475 247
Asparagus, b'nch's Beans, bu.	615 10013	52 192	Lambs, Milch cows, Oxen, Pigs,	439 67	11,910 4,365
string and shell . bu.	6	6	Pigs, Sheep: other than merino or	117	457
Beets, table bu. Cabbage, heads	129 15,650	1,046	caxony,	126	564
Carrots, bu. Cauliflower, heads	257 200	128 12	Steers,	40 51	968 65
Celery b'nch'	2,000	100	Other animals,	-	184
Cucumbers, bu.	339 49	115 38	Fruit Trees and Vines.		\$20,536
Lettuce, heads	3,250	3 51	Apple,	6,720	16,431
Onions, bu.	434	434	Butternut,	111 226	237 527
rease, green bu.	51 60	51 87	Crab-apple	49 6	100 3
Peppers, bu. Potatoes, bu.	10 8,434	4,188	Hickory, Mulberry, Peach, Pear,	4	8
Pumpkins, lbs. Rhubarb, lbs.	114,530 650	315 16	Pear,	839 714	591 1,639
Squashes, lbs.	18,120	177	Plum,	99 152	127 187
Tomatoes, bu. Turnips, table bu.	642 170	410 78	Shellbark,	105 16	321 43
Not classified,	-	1,162	Walnut	209	322
Property.				1	
Land. acres	10.350%	\$189,660	Aggregates.		
Cultivated: Hay (used for), acres	1,605%	49,245	Products.		\$102,206
Principal crops (used for), acres	46234 8		Animal products,		5,901 $31,751$
Orchards, acres Other cultivated, acres	33	995	Dairy products, Food products, Greenhouse products, Hothouse and hotbed products,		805
Uncultivated:			Hothouse and hothed products, .	: :	$\frac{400}{465}$
Permanent pasture, acres Other unimproved, acres	3,965% 5171.	39,775 8,400	Liquors and beverages, Poultry products,	: :	1,060 3,731
Unimprovable, acres	22	120	Wood products,		6,561 236
Weodland:			Other products,	: :	6,055
Over 30 years' growth, aeres Of 30 years or less, acres	1,3971 <sub>2</sub> 2,3381 <sub>4</sub>	34,610 35,405	Fruits, berries, and nuts, Hay, straw, and fodder,	: :	2,431 $25,109$
	_,555,,,		Meats and game,		5,931 8,770
Buildings.		3163,580	, egetables,		
Dwelling-houses,	81 96	100,100 49,925	Property.		\$426,654
Carriage-houses,	16 4	2,525 1,000	Land. Buildings, Machines, implements, etc.,	: :	189,660 $163,580$
Granaries,	15	1,225	Machines, implements, etc.,		15.183 87,695
Outbuildings,	23 20	2,100 2,275	Domestic animals, etc., Fruit trees and vines,		20,536
			1		

COUNTY OF WORCESTER. TOWN OF SPENCER.

PRODUCTS AND PROPERTY.	Quantity	Value	Products and Pro	PERTY.	Quantity	Value
Products.		1	Cereals.			\$9,557
Animal Products.		\$17,299	Barley,	. bu.	1,501	1,237
Animal Products.  Beeswax 'use', lbs. Calf skins	5	1	Buckwheat,	. lat.	142	116
Beeswax use), lbs. Calf skins	94	72	Corn, Indian	. bu.	8,331 109	5,512 167
Candles (use), lbs.	196	27	Oats, ,	. bu.	3,797	1,698
Honey, lbs.	123	si	Pcp	. bu.	651 10	512 15
Manure, cords	3,316	16,996	Wheat,	. 011.	10	15
Vool: other than merino	7	4	1			
or Saxony, lbs.	394	90	Fruits, Berries, and			i
	-	1	Halppies,	. bu.	20,977	5,088
Clothing, N edle-work, etc.		\$1,798	Blackberries,	. qts.	1,160 2,765	115 231
Boots (including "work on"), pairs Carpeting, rag sale),	11.776	1,737	Blueberries,	. bu.	11 12	7
Carpeting, rag (sale), yds.	-		Cherries,	. bu.	12	29 112
Mittens (sale , pairs	19	9	Cranberries.	. bbls.	137 26°,	146
Incina Droducts		\$69,693	Cherries. Crab-apples, Crab-pries. Cranberries. Currants, Grapes,	. qts.	1.101	139
Butter (sale) His.	53 959	15.019	Grapes,	. bu. }	2951 <sub>2</sub>	254
(use), lbs.	15,816	5,458	Huckleberries,	. 018.	400	7.0
Dutter (sale',	1,347	168	Mangoes, Melons, Pears, Plums, Quinces, Raspherries, Shelibarks, Strawberries, Thimbleberries,	. bu.	40	10
(use),	1.281	1 101	Melons,		500	20 457
Milk, gais.	320,306	47,059	Plums.	. ou.	14	40
		42	Quinces,	. bu.	i	2
Food Products.		\$2,522	Raspberries,	. qts.	581	110
Canned fruit (use), lbs.	5,079	971	Strawberries.	. ots.	5.241	41 718
Dried fruit sale)	110	10	Thimbleberries,	. qts.	206	52
Canned fruit (use),	448	43				
Horse radish, grated (use), bot's		-7.1	Hay, Straw, and F	odder.		\$55,604
Maple molasses (nse)	59	24	l' re			
Maple sugar (use), lbs.	150	18	Hay, clover English meadow millet	tons tons tons	2.038	1,862 37,286
Pickles (use), bbls.	1.080	146	meadow	. tons	5471	5,097
(use , gals.	1,001	204	millet	. tons	37 30 4	571 346
			Straw	. tous	15.1	2,090
Greenhouse Products.		\$602	Fodder, barley	. tons	33	484
Flowers, leaves, and vines, cut .	_	347	corn	. tons	459	3,054
Plants, flowering and other .	-	255	straw. Fodder, barley corn dry. oat rye. Beets (for stock), Turnips (for stock),	. 10118	9761	594 3,008
Hothouse and Hothed Products.		\$251	rye	. lons	36	414
Cabbage plants,	7,800 3,200	64	Beets (for stock),	. bu.	105	37
Celery plants,	3,200	31	lurnips (for stock), .	. Du.	2,401	761
i omato piants,	6,196	156				
Liquors and Beverages.		\$2,511	Meats and Gan			
Cider (sale), gals.	11,896	000		. lbs.	53,687 1,202	3,453 115
(use), gals.	17,572	1,418	Pork.	. 108.	93,973	5.684
Cider, boiled (sale), gals.	70	23 67	Mutton, Pork, Veal. Game, wild.	. lbs.	40,602	115 5,684 3,838
Cider (sale), (use),	17,572 25 70 5	7	Game, wild	. lbs.	3	1
Nursery Products.						
Trees, fruit	40	30	Vegetables.			\$13,219
Vines,	40 500	48	Asparagus, Deans, string and shell Beets, table Cabbage, Carrots, Celery.	. b'nch's	15	20-2
Poultry Products.		\$10,604	string and shell	. bu.	50	81)
Touting Trounces.	07.000	\$10,004	Beets, table	. bu. /	271	157
Eggs, doz. faney doz. Feathers, lbs. Manure, hen and bird bu.	31,962 37 20 1,500 10,190	8,188	Cabbage	b nch s v	100 517	1.917
Feathers, lbs.	20	2	Carrots,	. bu. /	316	166
Manure, hen and bird . bu.	1,500	563	G 1:	b'nch's v	25	1
Poultry, dressed : chickens, Ibs. Poultry, dressed : geese, . Ibs.	10,190 130	1,850 28	Celery	. bu.	500	93 408
	100		Cucumbers,	. bu. (	135	111
Wood Products.		\$11,118	7. 44	. (	850	18
$\Delta$ shes (sale), lm.	55	13	Lettuce,	. heads	1,048	15 51
(use', bu. Firewood (sale), cords	1,685 60035	337 2,340	Parsnips	. bu.	14	10
(use), eords	1,394	5,490	Pease, green	. bu.	130	157
Lumber (sale), M ft.	2654	2,404	l'eppers,	. bu.	15,144	S,004
(use), M ft.	37	504	l'umpkins,	. lbs.	594,150	967
Other Products.		\$94	Radishes,	. b'nch's	100	5
llops, lbs.	19	7	Rhubarb,	. lbs.	1,250 41,160	27 485
	1 40	,	Tomatoes,	. bu.	247	179
Seeds, garden, field, and	1					
Seeds, garden, field, and flower. Soft soap (use), bbls.	14	35 52	Turnips, table Not classified,	. bu.	293	111 447

COUNTY OF WORCESTER. TOWN OF SPENCER -- Concluded.

PRODUCTS AND PROPERTY.	Quantity	Value	PRODUCTS AND PROPERTY.	Quantity	Value
Property.			Domestic Animals, etc Con.		
Land. acres	19 30817	\$540,141	Colts,	22	\$1,240
Cultivated:	10,000,1	0010,111	Dogs, Ducks, Guinea fowls, Heifers, Hens and chickens, Hogs,	59	634
Hay (used for), acres	3,24134	147,761	Ducks,	95	80
Principal group (used for) agree	96614	43,324	Guinea fowls,	7	. 4
Market gardens, acres Nurseries, acres Orchards, acres Other cultivated, acres	23:	620 (	Heifers,	241	4,530
Nurseries, acres	107	300	Hens and chickens,	7,137	3,697
Orchards, acres	107	6,402	Hogs,	313	3,872
Other cultivated, acres	145	2,395	Horses,	251	19,915
Uncultivated:			Lambs,	23	110
Permanent pasture, acres	7.829	130,672	Horses, Lambs, Milch cows. Oxen, Pigs, Sheep: other than merino or	868 56	23,275
ores ther unimproved agree	194	1,366	Pige	381	3,273 1,240
Other unimproved, acres Unimprovable, acres	254	95	Sheen: other than merino or	901	1,40
Mines, quarries, pits, etc., acres	4	230	Saxony,	49	290
, q, p, c.o., deles			Steers	45	
Woodland:	1		Other animals,	-	28
Over 30 years' growth, . acres	1,319	77,980			
Of 30 years or iess, acres Not classified, acres	5,215	127,896	Fruit Trees and Vines.		\$25,705
Not classified, acres	30	1,100	Apple,	10,866	17,107
			Butternut,	46	80
Buildings.		\$261,016	Cherry,	131	21:
Dwelling-houses,	202	150,875	Chestnut,	161	183
Barus,	227	89,835	Crab-apple,	14,249	1,83
Barns,	47	4,964	Malbora.	78	24-
Cider mills,	4	400	Pough	725	5.75
Granaries,	23	2,045	Pear	1,465	$\frac{517}{3,257}$
Frist and saw mills,	3	540	Plum	191	408
Cider mills, Granaries, Grist and saw mills, Hen-houses, Hen-houses, tee-houses, Outbuildings, Sheds, Shops, Slaughter-houses, Stables, Storehouses, Other buildings,	38	1,415	Chestnut. Crab-apple. Hickory. Mulberry. Peach. Pear, Plum. Quince. Shellbark, Walnut. Grape vines.	86	85
Hog-houses,	6	350	Shellbark,	199	441
lce-houses,	17	920 650	Walnut,	24	46
Phode	5 79	1 159	Grape vines,	894	1,294
Shope	44	. 1,452 2,595		1	
Slaughter houses	8	2,525	Aggregates.		
Stables	4	175	Aggregates.		
Storehouses	5	1,075	Products.		\$215,655
Other buildings	_	1,200			1
, , , , , , , , , , , , , , , , , , , ,	1	-,	Animal products, Clothing, needle-work, etc., Dairy products,		17,299
Marking Townson to the		600.013	Clothing, needle-work, etc.,		1,79
Machines, Implements, etc.			Parry products,		69,690
Carts, wagons, harnesses, etc.,	-	18,425	Greenhouse products		2,522
Cultivators,	109		Hothouse and hothed products		60. 251
Feed cutters,	24	100	Lionors and beverages.		2,51
larrows,	147	883	Nursery products		7,
Tay cutters,	74 6	230	Dairy products, Food products, Greenhouse products, Hothouse and hothed products, Liquors and beverages, Nursery products, Poultry products, Poultry products,		10,60-
Harrows,	27	110 168	Wood products, Other products, Cercals, Fruits, berries, and nuts, IIny, straw, and fodder, Meats and game, Vegetables,		11,118
Torse nowers	5	435	Other products,		9-
Iorse rakes	91	1.316	Cereals,		9,55
Horse powers, Horse rakes, mplements, dowing machines,	31	1,572	Fruits, berries, and nuts,		7,587
Mowing machines.	108	3,120	Hay, straw, and fodder,		55,69-
Plows,	351	1,688	Meats and game,		13,121
Seed sowers,	3	15	regetables,		13,210
Seed sowers,	-	498	Properly.		  \$928,635
			Troperty.		
Domestic Animals, etc.		\$72,432	Land, Buildings, Machines, implements, etc., Domestic animals, etc., Fruit trees and vines,	: :	540,141
Bees (swarms of),	17	100	Maghinus implements ate		261,016 29,341
Sulls,	52	1,447	Domestic animals, etc.,		72,435
Calves,	288	2,485	Ernit trees and vines		25,708

## COUNTY OF WORCESTER. TOWN OF STERLING.

Products.  Animal Products.  Calf skins,		\$20,594 113 3 20 45 20,316 18 79 \$1,056	Dairy Products.	46,799 15,848 300 489,184 	\$70.622 12,870 4,123 280 53,846 \$2,466 1,367 6 8 1 582 22 78
--	--	---	-----------------	--	--

COUNTY OF WORCESTER. TOWN OF STERLING - Continued.

PRODUCTS AND PROPERTY.	Quantity	Value	PRODUCTS AND PROPERTY.	Quantity	Value
Food Products - Con.			Fruits, Berries, and Nuts - Con.		
Pickles (use), bbls.	5	\$38	Huckleberries, qts.	586	\$48
Vinegar sale), gals.	1,289	204	Melons,	255	24
(use), gals.	690	159	Peaches, bu.	12 5871,	
Greenhouse Products.		\$17	Plums, bu.	5	15
			Pears, bu. Piums, bu. Quinces, bu. Raspberries, qts. Shellbarks, bu. Strawberries, qts. Thimbleparties	6	23
Plants, flowering and other .		17	Raspberries, qts.	16 35 ½	57
Hothouse and Hothed Products.		\$96	Strawberries	8,100	803
Cabbage plants,	16,766	55	Thimbleberries, qts.	16	3
Tomate plants,	1,048	31			402.025
•			Hay, S'raw, and Fodder.		
Liquors and Beverages.		\$1,007	Hay, clover tons English tons	2,74812	2,457 44,898
Cider (sale), gals.	2,074	179	English tons meadow tons	2000	1,881
(use), gals. Cider, boiled (sale), gals.	8,181	851	millet tons	54	717
(use), gals. Cider, boiled (sale), gals. (use), gals.	20	10	not classified tons	443	5,015
Wine (use), gals gals.	31 12	20	Straw, tons Fodder, barley tons	125	1,350
· · · · · · · · · · · · · · · · · · ·	12	'	corn tons	1,415	729 4,216
Poultry Products.		\$10,836	dry tons	31912	2,763
Eggs doz.	35,237	7,823	dry tons out tons rye tons Beets (for stock), bu.	273	3,475
Eggs doz. Feathers, lbs.	103	16	Posts (for stock)	6012	428
Manure, hen and bird . bu.	1,925	957	Turnips (for stock), bu.	800 5,054	135 861
Poultry, dressed: chickens, lbs. Poultry, dressed: geese, . lbs.	10,857	1,819	Zarmpo (tor stock), ou.	0,004	1 001
Poultry, dressed : geese, 10s. Poultry, dressed : turkeys, 1bs.	118	28	Meats and Game.		\$10,134
Poultry, dressed : other than		]	Beef, hs.	61,053	0,909
chickens, geese, and tur-			Mutton, lbs.	253	27
keys, lbs.	1,310	206	Pork, lbs.	77,009	4,944
Wood Products.		\$12,021	Veal, lbs. Game, wild lbs.	11,522	1,149 15
	124	25	Game, with	100	1.0
Ashes (sale), bu. (use), bu. Fence rails (sale), Firewood (sale), cords (use), cords (use), cords	1,556	460	Vegetables.		\$11,611
Fence rails (sale),	1,000	80	Asparagus, b'nch's		54
Firewood (sale', cords	939	2,555	Asparagus, b'uch's Beans, bu.	199	572
(use), cords	1,72112	6,120	string and shell . bu.	128	164
Hoop poles (sale),	4,500 127	1,053	Beets, table bu.	67 11,302	60 649
Hoop poles (sale),	65	830	Cabbage, heads	656	190
Posts, fence (sale),	1,362	147	Carrots, bu. Celery. b'nch's Corn, green bu. Cucumbers, bu.	750	63
(use),	106	11	Corn, green bu.	430	257
Railroad sleepers,	2,115	752	Cucumbers, bu.	34	33
Wooden Goods.		\$123	Horse radish, lbs.	512 5	1
Axe handles (use),	10	3			7
Hammer landles (use)	6	1	Onions bu.	228	328
Hoops, barrel (sale),	15,000	71	Lettnee, heads Onions, bu. Parsnips, bu. Pease, green bu. Peppers, bu. Potatees, bu. Pumpkins, lbs. Rhul arb, lbs. Spinach, bu. Squashes, lbs. Tomatoes, bu. Turnips, table bu. Not classified,	2	1 160
Hoops, nail keg (sale),	15,000	45	Penners hu	136	100
Ox-yokes (use,,	1	3	Polatees, bu.	12,825	6,361
Other Products.		\$740	Pumpkins, lbs.	155,950	415
Chairs, cane seating	8,940		Khularb, lbs.	900	13 10
Corn, broom Ibs.	10	1	Sanishes	30,870	255
	37	1 4	Tomatoes, bu.	96	73
Soft soap (use), bbls.	2	7	Turnips, table bu.	1,062	331
Cereals.		\$11,755	Not classified,	-	1,773
	1.209		Duananter		
Barley, bu. Buckwheat, bu.	49	43	Property.		
Corn, Indian bn.	10 511	0.000	Land. acres	18,412	\$519,177
pop bu.	2041,	234	Cultivated:	1	
Buckwheat, bu. Corn, Indian bu. pop bu. Oats, bu.	1,964	815	Hay (used for), acres	3,50914	186,679
Rye, bn. Wheat, bu.	282 101	213 103	Principal crops (used for), acres Market gardens, acres	9301	51,556 485
· · · · · · · · · · · · · · · · · · ·	1	100	Orchards, acres	170%	9,150
Fruits, Berries, and Nuts.		\$7,777	Other cultivated, acres	15	470
Apples, bu.	15,761	5,000	Unaultivated		
Birberries, bu.	4	-1	Uncultivated: Permanent pasture, acres	8,2235/	147,850
Blackberries, qts. Blueberries, qts.	252 3,694	20 267	Other unimproved, acres	3043,	1.826
Blueberries, qts. Butternuts, bu.	3,034	13	Other unimproved, acres Unimprovable, acres	142%	10
Cherries, bu.	24	35	Mines, quarries, pits, etc., acres	2	20
Chestnuts, bu.	10	23	Woodland:		
Citron, lbs.	600	5	Over 30 years' growth, . acres	98514	49,055
Crab-apples, bu. Cranberries, bbls.	14½ 148	13 677	Of 30 years or less, acres	4,11614	72,046
	170	16	B 1111		\$316,790
Currenta ota	1110				
Currants, qts. Gooseberries, qts.	20	2	Buildings.	1	
Currants, qts.			Dwelling-houses,	221 247	182,575 113,620

# AGRICULTURAL PRODUCTS AND PROPERTY—Continued. COUNTY OF WORCESTER. TOWN OF STERLING—Concluded.

	1			Value
Buildings - Con.			Domestic Animals, etc Con.	
Carriage-houses,	43	\$5,805	Steers,	\$120
Cider mills	5	700	Steers,	62
Granaries,	17	1,725		
fee-houses,	9	000	Fruit Trees and Vines	\$52,752
Outbuildings,	39	3,035	Apple, 16,368	46,190
Sheds,	27	1,585	Butternut,	111
Shops,	45 3	3,845 850	Cherry, 187	432
Stables,	3	300	Chestnut,	228
Storehouses,	6	550	Crab-apple,	117
Other buildings,	-	1,300	Hickory,	21
	1	,	Peach,	784 3,493
Machines, Implements, etc.		\$32,222	1'lum,	296
Carts, wagons, harnesses, etc.,	-	19,353	Quince, 251	298
Cultivators,	127	511	Shellbark, 59	181
Feed cutters,	82	200	Walnut, 5	10
Harrows,	194	1,025	Grape viues, 512	589
Hay cutters,	63	215		
Hay tedders,	13	280		
Iorse hoes,	23 5	144 346		
Horse powers,	104	1,570	Aggregates.	
implements,	104	1,459		
Manure spreaders,	7	460	Products.	\$220,860
Mowing machines,	111	8,188	Animal products	20,594
Plows,	\$55	1,675	Animal products,	1,050
Seed sowers,	13	57	Dairy products	70,622
Threshing machines,	5	465	Food products,	2,466
Other machines,	-	1,166	Greenhouse products.	17 86
Immestic Animals, etc.		\$89,124	Hothouse and hotbed products, Liquors and beverages,	1,097
· · · · · · · · · · · · · · · · · · ·			Poultry products,	10.836
Bees (swarms of),	25	181	Wood products,	12,021
Bulls,	32	853	Wooden goods,	120
Calves	168	1,341 865	Other products,	120 740
Colts,	72	756	Cereals, ,	11,75
Guinea fowls,	16	7	Fruits, berries, and nuts,	7,777
Heifers,	198	8,553	Hay, straw, and fodder,	68,027
Ilens and chickens,	8,417	8,885	Meats and game,	10,133
logs	234	2,694	Vegetables,	11,611
Horses,	271	22,755	Property.	\$1,010,063
lambs,	14	55		
Milch cows,	1,128	41,527	Land,	519,177
Oxeu,	76 169	4,966 654	Buildings, Machines, implements, etc.,	
Pigs,	109	004	Domestic animals, etc.,	89,124

## COUNTY OF WORCESTER. TOWN OF STURBRIDGE.

Products.		,	Food Products - Con.		
Animal Products.		\$8,487	Catsup (sale), qts. (use), qts.	8 10	\$ 21
Calf skins,	64 126	61 14	Dried fruit (sale), lbs. (use), lbs.	100 85	6
Hides,	30	91	Horse radish, grated (use), bot's	11	3
Honey lbs.	545	111	Ice, tons	263	764
Manure, cords	1,8951 <sub>2</sub>	7,950 25	Maple molasses (sale), gals.	$\frac{5}{24}$	6 29
Pelts,	60	29	(use), gals. Pickles (sale), bbls.	115	13
or Saxouy, lbs.	1,021	235	(use), bbls.	112	14
•	1	***	Vinegar (sale), gals.	2,907	515
Clothing, Needle-work, etc.		\$26	(use), gals.	770	275
Shoes (including "work		26	Hothouse and Hothed Products.		\$5
ou"), pairs	_	20	Cabbage plants,	50	1
Dairy Products.		\$32,808	Celery plants,	100	1
Butter (sale), lbs.	32,444	8,340	Tomato plants,	130	· ·
(use), lbs.	11,009	2,777	Liquors and Beverages.		\$1,745
Cheese (sale), lbs.	845	96	Cider (sale), gals.	8,785	760
(use), lbs. Cream, gals.	495 1,994	59 1,488	(use), gals.	7,493	645
Milk, gals.	178,968	20,048	Cider, boiled (use), gals. Wine (sale), gals.	37 35	23 35
	,		(use), gals.	168	282
Food Products.		\$1,843		1 1	407
Canned fruit (sale), lbs.	54	8	Nursery Products.		\$25
(use), lbs.	1,335	200	Trees, fruit	30	25

COUNTY OF WORCESTER. TOWN OF STURBRIDGE - Continued.

PRODUCTS AND PROPERTY.	Quantity	Value	PRODUCTS AND PROPERTY.	Quantity	Value
Poultry Products.		\$4,052	Meats and Game.		\$7,789
Eggs, doz. Feathers, lbs. Manure, hen and bird . bu.	11,910	2,605	Beef,	37,195	2,300
Manure, hen and hird bu.	45 849	5 556	Mutton los.	57.014	405 3,527
Poultry, dressed : chickens, lbs.	5,500	Ç((+,")	Tripe	020	2
Poultry, dressed : chickens, lbs. Poultry, dressed : geese, . lbs. Poultry, dressed : turkeys, . lbs.	470	93 85	Dect   10s	18,694	1,501
Wood Products.		\$11.8!1	L'antoria.		\$10,783
	1.097	141	L'andre	100	14
(use), bu.	852	139	Beans, bu.	26714	534
Fence rails (use),	18 80	5	Beets, table bu.	11.91	95
Firewood sale , cords	1.013 1,174	3,101	Cabbage, heads	12,771	550 84
Lumber 'sale', M ft.	440	4,018	Celery, b'nch'	2674 611 1191 12,771 1(m)1 800	1 1
use), M ft.	5712	633	Com. green bu.	6.5	51t 51
Ashes (sale'), bu. (use'), bu. Bark, cords Fence rails (use'), Firewood sale, cords - use', cords Lumber 'sale', M ft. Posts, fence (sale), (use'), Railroad sleepers,	65 93	Į.	. Cucumoers,	1,875	1.
Railroad sleepers,	650	205	Lettuce, heads	1 50	14:
Wooden Goods.		\$10	Parships bu.	25	141
Axe handles (sale),	2	1	Pease,	5	26 4
thee),	28 5 1 5	0.7	Patrices	13,125 81,7.0	6,520
Hammer handles (use), Ox-yokes use),	1	2	Pun-plans,	51,7.0	, bug
Picture frames (sale),	5 3	0	Rhubarb,	890	1
Whipstocks (use),	14	2	Squashes,	20,778	345 58
-	1		Ceen, green bu. Cucumbers, bu. / Lettrice, heads Onlons, bu. Parships, bu. Pease, bu. Pitties lu. Pitt	458	1.0
Other Products.		\$35	Not classified	-	1,098
Hops, lbs. Oil (use),	15	9 1			
Soft soap use), bbls.	S 6	21	Property.		
Whiplashes (sale),	114	10	Land. acres	19,1113	\$262,001
Cereals.		\$6,475	Cultivated:	0.3203	
Barley bu.	1,292 202		Hay 'used for acres Principal crops used for , acres	617	10.11
Corn, Indian bu.	6,680		Man a recording a geres	85%	57.31 16.111 1,429
Pop bu.	2,457	7.004	Nurseries, acres Orchards, acres Other cultivated, acres	250% 250%	1,672
Barley.         bu.           Buckwheat,         bu.           Corn, Indian         bu.           pep         bu.           Oats,         bu.           Ryc,         bu.	243	211	Other cultivated, acres	540.3	10,450
Fruits, Berries, and Nuts.		\$3,225	Uncultivated: Permanent pasture acres	0.505	60,531
Apples, bu.	6,952	1 803	Other unimproved, acros	47512	2,700
Barberries, bu.	5	17	Mines, quarries, pits, etc., acres	204 46%	5 %
Blackberries, qts. Blueberries, qts.	454 1,989	192		100	000
Blackberries, que. Blueberries, qts. Butternuts, bu. Cherries, bu. Crab-apples, hu. Crab-apples, buls. Cranberries, bbls. Grapes, bu. Blueberries, bbls. Grapes, bu.	1.0	3	Woodland: Over 50 years' growth, acres	1,79134	37,170
Chestuuts bu.	51, 25	11	Of 50 years or less, acres	6,621	64,647
Crab-apples, hu.	25	20	Buil-lings.		\$219,100
Cranberries,	61 36			162	128,010
Grapes, bu. }	143		Darns,	147	73,950
Huckleberries, qts.	698	94	Carriage-houses	89	5,077
Mulone	272	84	Granaries,	12	4(n) 6.1
Plums, bu.	146	144	Other buildings.  Other buildings.  Sheds.  Other buildings.	11 24	1.50
Quinces, bu.	8 71/2 165	17 24	Sheds	8.1	5,600
Shellbarks, bu.	14	24	Other buildings	16	1,000 1,785
Plears, bu. Plums, bu. Quinces, bu. Raspberries, qts. Shellbarks, bu. Strawberries, qts. Thimbleberries dts	4,844 85	553 10			
Thimbleberries, qts.	00	10	Machines, Implements, etc.		\$19,521
Hay, Straw, and Fodder.		\$36,005	Carts, wagons, harnesses, etc.,	98	11,015
Hay, clover tons	34	529	Feed cutters,	65	204
English tons meadow tons	1,5721 <sub>2</sub> ; 416	27,609 3.066	Harrows,	93	50.3 110
millet tons	29	3,066 323	Hay tedders,	18	394
not classified, tons	4434 521 <sub>4</sub>	474 566	Horse hoes,	17 3	117 210
Fodder, barley tons	4	33	Horse rakes,	62	779
corn tons	84 15 25	656 230	Implements,	3	1,051 265
oat tons	841/2	1,119	Mowing machines,	66	2,251
rye tons Beets (for stock), bu.	14½ 371	165 127	Plows,	233	1,130 23
Turnips (for stock), bu.	1,537	419	Other machines,	1 -	164

COUNTY OF WORCESTER. TOWN OF STURBRIDGE -- Concluded.

PRODUCTS AND PROPERTY.	Quantity	Value	PRODUCTS AND PROPERTY.	Quantity	Value
Domestic Animals, etc.		\$50,781	Fruit Trees and Vines - Con.		
Bees (swarms of),	43	183	Shellbark,	42	\$142
Bulls,	29	736	Walnut,	54	92
l'alves,	220	1,785	Grape vines,	254	345
Colts,	10	670			1
Dogs,	57	604			ī
Ducks,	27	15	Aggregates.		1
Geese,	10	19	Aggiegates.		
Guinea fowls,	11	6	Products.		\$125,152
Heifers	153	2,719			'
Hens and chickens,	5,353	2,655	Animal products,		8,487
llogs,	199	2,290	Clothing, needle work, etc.,		26
Horses,	204 84	15,964 291	Dairy products,		32,808
Lambs	471	15,115	Hothouse and hothed products, .		1,843
Oxen,	80	4,638	Liquors and beverages,		1,745
Pigs,	156	647	Nursery products,	: :	25
Sheep: other than merino or	100	041	Poultry products,		4.052
Saxony,	249	1.065	Wood products,		11,841
Steers,	60	1,358	Wooden goods	: :	11, 31
Turkeys,	13	21	Wooden goods,		35
2 (1722) (1722)			Cereals,		6,468
Fruit Trees and Vines.		\$11,377	Fruits, berries, and nuts,		3,228
Apple,	10,785	8,286	Hay, straw, and fodder,		36,005
Apple,	76	76	Meats and game,		7,788
Cherry,	92	149	Vegetables,		10,783
Chestnut,	382	675	_		1.
Crab-apple,	41	82	Property.		\$563,712
Hickory,	16	37	Land,		262,930
Peach	443	315	Buildings,		219,103
Pear,	1,006	911	Machines, implements, etc.,		19,521
Plum,	164	129	Domestic animals, etc.,		50 803
Quince,	238	138	Fruit trees and vines,		11,377

#### COUNTY OF WORCESTER. TOWN OF SUTTON.

				1	
Products.	,		Nurscry Products.		\$115
Animal Products.		\$9,768	Shrubs,	400	10
Calf skins,	53	57	Trees, fruit	170	105
Candles (use), lbs.	15	5	T)		A10.000
Hides,	15	47	Foultry Products.	35,272	\$10,863
Honey, lbs. Mannre, cords	1,950	110	Eggs, doz.	30,2,2	8,516 5
Pelts,	30	9,392 15	game doz.	8	5
Wool: other than merlno			Feathers, lbs.	74	6
or Saxony, lbs.	600	142	Manure, hen and bird . bu.	1,637.12	626
Dairy Products.		\$43,387	Poultry, dressed : chickens, lbs. Poultry, dressed : turkeys, lbs.	7,565 37	1,680
v			Poultry, dressed: other than	0,	,
Butter (sale), lbs. (use), lbs.	32,603 14,296	9,116 3,895	ehickens, geese, and tur-		
Cheese (sale), lbs.	300	83	keys, lbs.	95	16
(use), lbs.	730	95	Wood Products.		\$11,530
Cream, gals.	788	707	Ashes (sale), bu.	60	14
Milk, gals.	222,846	29,541	(use), bu.	981	252
Food Products.		\$2,201	Charcoal (sale), bu.	450	70
Canned fruit (sale), lbs.	25	6	(use), bu. Fence rails (use),	120 10	12 1
(use), lbs.	1,464	238	Fence rails (use),	1,339	3,997
Catsup (use), qts.	83	16	Firewood (sale), cords (use), cords IIoop poles (sale),	1,168	3,405
Dried fruit (use), lbs. Horse radish, grated (use), bot's	225 13	22 2	Hoop poles (sale),	6,000	33
Ice, tons	402	951	Hop poles (sale), M ft.	2,800 17014	$\frac{11}{2,605}$
Pickles (sale), bbls.	11/2	13	(use), M ft.	6	67
(use), bbls.	5	28	Posts, fence (sale),	100	15
Viuegar (sale), gals. (use), gals.	5,698 291	872 53	(use),	33	1 011
(tise), gais.	201	95	Railroad sleepers,	2,550	1,044
Hothouse and Hothed Products.		\$15	Wooden Goods.		\$25
Cabbage plants,	710	4	Axe handles (sale),	18	4
Tomato plants,	898	11	(use),	10	2
I : I Demand and	}	\$2,375	Barrels (use),	30 5	15 3
Liquors and Beverages.			Hammer handles (use),	12	1
Cider (sale), gals. (use), gals.	19,692 5,170	1,601 527	, ,,		
Cider, boiled (sale), gals.	200	100	Other Products.		\$32
(use), gals.	20	9	Hops, lbs.	3	1
Wine (sale), gals.	100	100	Seeds, garden, field, and	5	5
(use), gals.	33	38	flower lbs.	1 9	D

#### AGRICULTURAL PRODUCTS AND PROPERTY — Continued.

COUNTY OF WORCESTER. TOWN OF SUTTON - Continued.

PRODUCTS AND PROPE	ERTY.	Quantity	Value	PRODUCTS AND PROPERTY.	Quantity	Value
Other Products — C	Con.			Property.		
Seeds, grass	. bu.	18	\$18	Land. acres	15,410%	\$352,072
Soft soap (use),	. bbls.	1	8	Cultivated:	0.1001/	110 540
Cereals.			\$9,069	Hay (used for), acres Principal crops (used for), acres	3,185¼ 591¾	119,543 24,967
Barley,	. bu.	435	363	Market gardens, acres	561	2,440
Buckwheat,	. bu.	2S	12	Nurseries acres	6.12	370
Corn, Indian	. bu.	12,042	6,648	Orehards, acres Seed gardens, acres Other cultivated, acres	881 <sub>4</sub> 11 <sub>2</sub>	3,575 $100$
Pop	. bu.	70	91	Other cultivated, acres	9114	2,510
Oats,	. bu.	332⅓ 332⅓	1,696 259			
,		002,2		Uncultivated: Permanent pasture, acres	4,37134	73,894
Fruits, Berries, and	Nuts.		\$8,853	Other unimproved, acres	45918	6,225
Apples,	. hu.	11.671	4,184	Other unimproved acres Unimprovable, acres	161	515
Barberries,	. bu	3.7	1	Mines, quarries, pits, etc., acres	37	390
	. qts.	167	17	Woodland:		
Blueberries, Butteruuts,	. qts.	1,125 18½	111 16	Over 30 years' growth, . acres	1,93314	43,650
Cherries,		12	20	Of 30 years or less, acres	4,425%	73,893
Chestnuts	hm	2	3	$Building \circ$ .	1	\$248,157
Citrou,	. 10s.	565 41	S 36	Dwelling-houses,	215	152,080
Cranberries,	. bbls.	538	3,111	Barns,	214	75,515
Currants,	. qts.	179	20	Carriage-houses,	53	5,935
Grapes,	· bu. {	218	212	Cider mills,	8	675
	. qts.	195 2,017	17 171	Granaries,	30	$\frac{1.705}{2.000}$
Melons,		631	80	Hen-houses,	14	1,330
l'ears,	. bu.	32912	360	Ice-houses,	20	1,315
	. bu. . bu.	41 <sub>2</sub>	14 13	Outbuildings,	59 48	$\frac{3,080}{2,555}$
	. bu.	42	78	Shops,	27	1,367
Strawberries,	. qts.	3,144	375	Other buildings,	-	600
Thimbleberries,	. qts.	62	6			
TT			4.3.040	Machines, Implements, etc.		\$29,618
Hay, Straw, and Fo			\$51,349	Carts, wagous, harnesses, etc.,	107	17,722
Hay, elover English	. tons	15414	2,348	Cultivators,	127 32	473 163
meadow	. tons	1,984 ½ 253¾	35,033 2,453		126	802
millet	. tons	21	339	Harrows,	54	199
not classified, .	. tons	1341/	1,598	Hay tedders,	16 17	407 139
Straw, Fodder, barley	. tons	10134 11	1,161 120	Horse powers.	3	160
corn	. tons	1613/	3,533	Horse rakes,	87	1,345
dry oat	. tons	131/2	132	Implements,	-	2,680
oat	. tons	26514 5	3,565 67	Mowing machines.	89 89	$\frac{155}{2,827}$
rye Beets (for stock),	. bu.	673	216	Plows,	338	1,858
Turnips (for stock), .	. bu.	2,911	784	Hay cutters, Hay tedders, Horse hoes, Horse powers, Horse rakes, Implements, Manure spreaders, Mowing machines, Plows, Seed sowers,	6	41
				Other machines	-	645
Meats and Game	·•		\$9,522	Domestic Animals, etc.		\$64,963
Beef,	. lbs.	44,363	3,110	Bees (swarms of),	28	160
Pork,	. ibs. . lbs.	64,811 400	3,967 32	Bulls,	26	609
Veal,	. lbs.	26,073	2,376	Calves, Colts, Dogs, Ducks, Guinea fowls, Heifers, Hens and chickens, Hogs,	124 6	1,125 390
Game, wild	. lbs.	185	37	Dogs,	56	665
**				Ducks,	19	18
Vegetables.			\$14,439	Guinea fowls,	17 148	2,950
	. b'neh's	20	. 2	Hens and chickens.	6,826	4,367
Beans,	. bu.	25334 269	488 308	Hogs,	207	2,605
Beet greens,	. bu.	7	6	Horses,	224	19,701
Beets, table	. bu.	239	162	Milch cows	114 568	$\begin{vmatrix} 453 \\ 19,821 \end{vmatrix}$
Cabbage,	. heads	34,667	1,695	Oxen,	105	7,429
Carrots,	. bu.	512 36	237 1	Pigs, ,	367	1,379
Corn, green	. bu.	\$26	647	Sheep: other than mermo or	125	1,407
Cucumbers,	. bu. [	2121/2	276	Saxony,	49	1,560
Dandelions,	. bu.	6,700 4	30 3	Other animals,	_	20
Lettuce,	. heads	196	9	Fault Tages and William		een 055
Onions,	. bu.	613	611	Fruit Trees and Vines.		\$21,955
Parsuips,	. bu.	6	5 259	Apple,	9,973	16,657
Pease, green Potatoes,	. bu.	210 14,290	S,032	Butternut,	55 129	220
Pumpkins,	. lbs.	282,530	827	Chestnut,	67	178
Radishes,	. b'nch's	20	1	Crab-apple,	38	70
Rhubarb,	. lbs.	1,394	30	Hickory,	124 16	255 21
Squashes,	. lbs.	28,330	374	Mulberry,		1,159
Tomatoes,	. bu.	833	245	Peach,	1,850	1.100

#### AGRICULTURAL PRODUCTS AND PROPERTY - Continued.

COUNTY OF WORCESTER. TOWN OF SUTTON — Concluded.

PRODUCTS AND PROPERT	т.	Quantity	Value	PRODUCTS AND PROPERTY. Quantity	Value
Fruit Trees and Vines— Plum,	: : : :	121 229 100 63 541	\$169 247 230 92 805	Cereals, Fruits, berries, and nuts,	1 1 1 1 1 1 1 1 1
Animal products, Dairy products, Food products, Hotbouse and hotbed produ Liquors and beverages, Sursery products, Poultry products,	: : : : : : : : : : : : : : : : : : :		9,768 43,087 2,201 15 2,375	Property.  Land, Buildings, Machines, implements, etc Domestic animals, etc., Fruit trees and vines,	\$716,768 352,075 248,157 29,619 64,968 21,958

#### COUNTY OF WORCESTER. TOWN OF TEMPLETON.

Products.			Nursery Products.		\$25
Animal Products.		\$7,296	Trees, fruit	200 300	10 15
Calf skins,	32	30			
Candles (sale), lbs. (use), lbs.	25 72	3 10	Poultry Products.		\$4,746
Hides,	18	62	Eggs, doz.	13,977	2.85
Honey, lbs. Manure, cords	140 1,499	7,028	Feathers lbs.	35	4
Pelts,	32	17	Manure, hen and bird bu. Poultry, dressed; chickens, lbs.	1,033 5,674	781 1,061
Wool: other than merino	450	118	Poultry, dressed : turkeys, lbs.	228	42
or Saxony, lbs.	459	118	Poultry, dressed : other than		
			chickens, geese, and tur- keys,	20	4
Clothing, Needle-work, etc.	1	\$325	Logic,		
Boots (including "work		005	Wood Products.		\$6,618
on''), pairs	75	325	Ashes (use), bn.	1.145	206
		,		2312	142
Dairy Products.		\$35,104	Firewood (sale), cords (use), cords	208	758 3,585
Butter (sale), lbs.	18,468	4,928	Lumber (sale),	1,131 215	3,589 1,750
(use), lbs. Cheese (sale), lbs.	13,259	3,366 162	(use), M ft. Posts, fence (sale),	11	125
(use), lbs.	1,369	150	()	75 93	9 13
Cream, gals.	417	352	(use),	80	10
Milk, guls.	156,764	26,146			4.00
			Other Products.		\$192
Food Products.		\$:65S	Seeds, garden, field, and	5	4
Canned fruit (use), lbs.	2,942	342 1	llower lbs. Soft coap (use), bbls.	21	188
Catsup (use), qts. Dried fruit (use), lbs.	230	15			
Horse radish, grated (use), bot's	7	1	Cereals.		\$2,510
Ice, tons Maple molasses (use), . gals.	26		Barley, bu.	645	540
Pickles (use) bbis.	3	14	Buck wheat hu.	49	37
Vinegar (sale), gals.	192	61	Corn, Indian bu.	2,045	1,300
(use), gals.	1,194	146	Oats, pop bu.	1021g	165 227
			Rye, bu.	203	151
$Greenhouse\ Products.$	١	\$90	Wheat, bu.	94	93
Plants, flowering and other .	-	90			
			Fruits, Berries, and Nuts.		\$3,670
Hothouse and Hothed Products.	+	\$15	Apples, bu.	12,494	2,561
Cabbage plants,	5,000	11	Blueberries, bu.	5,681	368
Celery plants,	5.0	1	Cherries, bu.	3912	105
Tomato plants,	112	3	Crab-apples, bu.	60	42
			Cranberries, bbls.	5 26	20
Liquors and Beverages.			Currants, qts. Grapes, bu.	91	89
Cider (sale), gals.	7,324	477	lbs.	25 12	1
(use), gals. Cider, boiled (sale), gals.	7,251	458 12	Mangoes, bu. Pears, bu.	302	230
(use), gals. Wine (use), gals.	1 75	44	Plums, bu.	1	2
Wine (use)	8	6	Quinces, bu.	1/2	2

#### AGRICULTURAL PRODUCTS AND PROPERTY—Continued.

County of Worcester. Town of Templeton — Concluded.

PRODUCTS AND PROPERTY.	Quantity	Value	PRODUCTS AND PROPERTY.	Quantity	Value
Fraits, Berries, and Nats — Con. Raspberries,	2,245	\$0 208	Encovings - Con. Sheds, She ps. Other buildings,	21	\$925 645 1,900
Hay, Straw, and Futler.   Hay, clover	18 1,324° c 159° 24 41 29° 4 8 246 86° 2 14 418 1,622	1,375 - 355   355   454   300	Muchines, Implements, etc. Carts, wagons, harnesses, etc., Caltivators. Feed cutters, Harrows, Hay cutters, Hay telders, Horse hoes, Horse rakes, implements, Mowing machines, Plows. Seed sowers, Other machines,	50 15 63 10 5 647 50 110 3	
Meats and Game.         Beef,	17,355 1,500 59,451 6,432 90	\$5,182 1,162 208 3,170 618 24	Domestic Animals, etc.  Bees (swarms of), Bulls, Culves, Colts, Dogs, Ducks,	11 15 95 8 47 14	758 495 291 8
Vegetables.           Asparagus,         b'nch's           Beaus,         bu.           string and shell         bu.           Beet greens,         bu.           Beets, table         bu.           Cabbage,         heads           Carrots,         bu.           Celery,         b'nch's           Corn, green         bu.           Cucumbers,         bu.	159 19 2 238 39,551	\$8,691  5 305 20 1 158 1,796 72 18 199 9	Geese, Heifers, Hens and chickens, Hogs, Horses, Milch cows. Oxen, Pigs, Sheep: other than merino or Saxony, Steers, Other animals,	22 83 4,190 169 158 351 33 245 104 9	36 1,408 2,110 2,101 13,315 10,465 2,200 593 370 155 153
Lettuce, heads Onions, t. bu. Parsnips, bu. Parsner, bu. Pease, bu. Peppers, bu. Potatoes, hu. Pumpkins, lbs. Rhubarb, lbs. Squashes, lbs. Tomatoes, bu. Turnips, table bu.	1,970 50 83 9 4 111 8,950 110,800 220 44,480 58 253	33 2 67 4 133 5 4,673 4,673 450 4563 54 103	Fruit Trees and Vines.  Apple, Butternut, Cherry, Crab-apple, Mulberry, Peach, Pear, Plum, Quince, Grape vines,	1	\$16,814 14,297 5 282 115 10 166 1,345 49 34 511
Property.			Aggragatos	!	
Land. acres	1	\$210,083	Aggregates.  Products.		\$103,728
Hay (used for), acres Principal crops (used for), acres Market gardeus, acres Orchards, acres Seed gardens, acres Other cultivated, acres	2,250% 343 651 63 223 67	9,781 2,801 2,059	Animal products, Ch thing, needle-work, etc Dairy products, Food products, Greenhouse products, Hothouse and hothed products, Liquous and beverages.		7,296 325 35,104 658 90 15
Uncultivated: Permanent pasture, acres Other unimproved, acres Unimprova <sup>1</sup> de,* acres	5,5793 <sub>s</sub> 508 4163 <sub>4</sub>	36,7±2 4,020	Nursery products, Poultry products, Weed products, Other products,		25 4,746 6,718 192 2,513
Woodland: Over 30 years' growth, Of 30 years or less, Ot classified, acres	9751. 3.0111. 828	30,121 47,601 14,500	Cereals. Fruits, berries, and nuts, Hay, straw, and todder. Meats and game, Vegetables,		5,616 27,611 5,182 8,691
Dwelling-houses, Barns Carriage-houses, Hen-houses, Outbuildings,	147 155 27 6 3	375	Property.  Land, Buildings, Machines, implements, etc., Pomestic animals, etc., Fruit trees and vines,	  	\$407,340 210,088 131,355 10,466 88,017 16,814

#### AGRICULTURAL PRODUCTS AND PROPERTY—Continued.

COUNTY OF WORCESTER. TOWN OF UPTON.

PRODUCTS AND PROPERTY.	Quantity	Value	PRODUCTS AND PROPERTY.	Quantity	Value
Products.			Other Products.		<b>\$</b> 150
Animal Products.		\$8,811	Hops, lbs. Soft soap (use), bbls.	4	1
Beeswax (sale), : lbs.		3	Soft soap (use), bbls.	28	149
Calf skins,	24 182	27 19	Cereals.	1	\$3,459
Hides	15	36	Barley, bu.	3	3
Hides,	248	61	Buckwheat, bu. Corn, Indian bu.	2005	$\frac{5}{2,589}$
Manure, cords Wool: other than meriuo	1,531	8,653	pop bu.	3,985 112½	179
or Saxony, 1bs.	70	12	Oats, bu.	384	183
			Rye, bu. Wheat, bu.	617	486 14
Clothing, Needle-work, etc.		\$1,129	Wheat, bu.		. 14
Boots (including "work			Fruits, Berries, and Nuts.	1	\$5,220
on"), pairs	2,220	511 307	Apples, bu.	5,493	1,964
Leggings (sale), pairs	4	7	Barberries, bu. Blackberries, qts.	51/2 46	6
Hats (including "work on"), Leggings (sale), Mats (sale), Quilts (sale),	3	12	Blueberries, qts.	300	25
Quiits (sale),	4	8	Butternuts, bu.	36 2	19
shoes (including "work pairs	1,992	284	Citron	500	2 5
		000.014	Blueberries, qts. Butternuts, bu. Cherries, bu. Citron, lbs. Crab-apples, bu. Cranberries, bbls.	34	28
Dairy Products.		\$32,314	Cranberries, bbls.	527	2,114
Butter (sale), lbs. (use), lbs.	17,972 12,701	4,032 3,445		832 84	75
(use), lbs. Cheese (sale), lbs.	168	21	Grapes, bu. (	1771/	15€
Cream, gals.	50	40	10s. \	7,285	148 40
Milk, gals.	191,682	24,776	Huckleberries, qts.	502 1,102	40 76
Food Products.		\$1,852	Pears, bu.	1671/2	150
Canned fruit (use), lbs.	1,743	191	Plums, bu.	8	17
Catsup (use),	58	11	Quinces, bu. Raspberries, gts.	21 <sub>2</sub> 95	17
Catsup (use), qts. Dried fruit (use), ibs.	50	5	Shellbarks, bu.	13	26
lee, tons Pickles (sale), bbls.	188	762 87	Strawberries, qts.	2,190	332
(use), bbis.	935	72	Hay, Straw, and Fodder.		\$29,507
Vinegar (sale), gals.	3,857	560	Hay, clover tons		
(use), gals.	1,041	155	English tons	4334 1,04734	19,783
Greenhouse Products.		\$585	meadow tons	329½ 12	3,106 197
Flowers, leaves, and vines, cut.		60	not classified, tons	1834	260
Plants, flowering and other .	_	525	Straw, tons	4.1	67.1
, , ,			Fodder, barley tons	31 <sub>2</sub> 304 <sup>3</sup> ,	52 2,074
Hothouse and Hothed Products.		\$278	dry tons	2712	322
Cabbage plants,	10,620	43	oat tons	27 ½ 124 ½	1,611
Celery plants,	2,300 11,620	39 196	rye tons Beets (for stock), bu.	37 384	230 139
Tomato plants,	11,050	100	Turnips (for stock), bu.	1,806	433
Liquors and Bererages.		\$1,392	Meats and Game.		\$5,073
Cider (sale), gals.	7,398	739	Beef, lbs.	19,880	1.405
(use), gals.	5,985	366	Pork, lbs.	41,823	2,561
Cider, boiled (use), gals.	25 194	10 172	Tripe, lbs.	18	1
Wine (sale), gals. (use), gals.	120	105	Veal, lbs. Game, wild lbs.	10,861	1,10:
		\$50			
Nursery Products.		1	Vegetables.	's 357	\$10,133
Trees, fruit	50	50	Asparagus, b'neh Beaus, bu.	8 357 157 <sup>1</sup> 4	308
Poultry Products.		\$8,619	string and shell . bu.	21732	199
Eggs, doz.	26,495	6,534	Beet greens, bu.	1	108
	51	7	Beets, table bu. Cabbage, heads	163 23,789	1,033
Manure, hen and bird . bu.	1,825	637 1,361	Carrots, bu.	2491/2	99
Poultry, dressed : chickens, lbs. Poultry, dressed : geese, lbs.	9,912	33	Celery, b'neh		133
Poultry, dressed : other than			Corn, green bu.	379 137½	335
chickens, geese, and tur-	319	47	(	2,360	2.
keys, ibs.	019		Dandelions, bu.	52 132	35
Wood Products.		\$20,074	Onions, bu.	89	79
Ashes (sale), bu.	75	17	Parsnips, bu.	68	5
(use), bu.	1,446	309	Pease, bu.	2 301 ½	355
Fence rails (sale),	150 53	37 22	Peppers, bu.	301 %	1
Firewood (sale), cords	2,049	6,844	Potatoes, bu.	9,602	5,52
(use), cords	1,219	3,620	Pumpkins, lbs.	104,175	555
Lumber (sale), M ft. (use), M ft.	3621g 681g		Rhubarb, lbs. Squashes, lbs.	5,609 23,770	9: 249
Posts, feuce (sale),	500	58	Tomatoes, bu.	202	14
(use),	1,265 8,374	130 3,974	Turnips, table bu. Not elassified,	1943/	580
Railroad sleepers,					

#### AGRICULTURAL PRODUCTS AND PROPERTY - Continued.

COUNTY OF WORCESTER. TOWN OF UPTON - Concluded.

PRODUCTS AND PROPERTY.	Quantity	Value	PRODUCTS AND PROPERTY.	Quantity	Value
Property.			Domestic Animals, etc Con.	i	1
Land. acres	10.5087	\$208,011	Guinea fowls.	25	\$1:
Cultivated:	1		Heifers.	121	2,10
Hay (used for), acres	1,752%	50,895	Hens and chickens	6,327	3.11:
Principal crops (used for), acres			Hegs,	98	1,113
Market gardens, acres	21 <sub>8</sub>	220	Horses, Milch cows,	156	15,22
Orchards, acres Other cultivated, acres	1 011	820	Milch cows,	377	13,633
mair cultivated, acres	1,014	20,742	Oxen,	38 42	2,270
Uncultivated:			Pies.	227	67
Permanent pasture, acres	2,9591	41,461	Pigs, Turkeys, Other animals,	43	5:
Other unimproved, acres	495?	3,529	Other animals,	_	230
Unimprovable, acres	64	204		1	
Mines, quarries, pits, etc., acres	34	102	Finit Trees and Vines.		\$14,600
• • • • • • • • • • • • • • • • • • • •			Apple	6,398	10,620
Woodland:			Apricot,	1 17	٠.
Over 30 years' growth, . acres	8833	35,413	Butternut,	46	. 73
Of 30 years or less, acres	3,27878	54,500	Cherry	55 62	109 179
			Crab-apple,	47	S0
Buildings.		8206,132	Hickory,	26	27
Owelling-houses,	144	123,655	Mulberry,	1	-
Barns,	148	54,770	Peach,	653	431
Carriage-houses,	45	6,265	Pear,	723	1,45
Cider mills,	6	1,000	Plum, Quince,	196	22
Granaries,	12	909	Shellbark,	99 31	91
den-houses,	25	1,365	Walnut,	28	41
Hog-nouses,	3	320 205	Grape vines,	739	1,179
Hen-houses, Hog-houses, Ice-houses, Outbuildings,	8 29	$\frac{295}{1,420}$	,	100	4,110
Sheds.	55	3,427			
Sheds,	35	5,515			
storenouses,	3	175	Aggregates.		i
Other buildings,	-	7,025	Products.		\$128,64
Machines Eurotements etc		512.000	Animal products		8,811
Machines, Implements, etc.		\$16,338	Clothing, needle-work, etc.,		1,129 32,314
arts, wagons, harnesses, etc.,	<del>-</del> 1	8,872	Dairy products,		1,85%
'ultivators,	95	851	Food products, Greenhouse products, Hothouse and hotbed products,		588
Harrows,	15 92	51 533	Hothouse and hothed products		278
Iay cutters,	78	321	Liquors and beverages,		1,39:
Iay tedders,	9	215	Liquors and beverages,		5(
lorse hoes,	12				8,61
Iorse rakes,	43	652	Wood products,		20,07-
mplements,		1,532	Careals		3,459
dowing machines	42	1,537	Fruits, berries, and nuts.		5,22
Plows,	220	950 62	Hay, straw, and fodder,	•	29,507
Other machines,	-	1,187	Meats and game,		5,97
,		-,,	Wood Products, Other products, Cereals, Fruits, berries, and nuts, Hay, straw, and fodder, Meats and game, Vegetables,		10,133
Domestic Animals, etc.		\$40,100			5405 105
Bees (swarms of),	28	122	Property.		\$485,195
Bulls,	10	300	Land,		208,011
Calves,	80	608	Buildings,		206,132
Colts,	5 46	280 327	Buildings, Machines, implements, etc., Domestic animals, etc.,		16,338 40,109
Dogs,	18	327	Fruit trees and vines,		14,605

#### COUNTY OF WORCESTER. TOWN OF UXBRIDGE.

Products.			Dairy Products - Con.		
Animal Products.  Calf skins,	8 15	\$10,925 9 5	Cheese (nse), lbs. Milk, gals.	210,331	\$24 41,246
Hides, lbs. Honey, lbs. Manure, cords Wool, Saxony lbs. Wool: other than merino or Saxony, lbs.	41 13 2,156 30 8	131 3 10,770 5	Food Products.  Canned fruit (sale), lbs. (use), lbs. Catsup (sale), qts. (use), qts. Dried fruit (sale) lbs. (use) lbs.	72 639 75 69 1,050	\$1,835 10 99 11 15 47 12
Dairy Products.  Butter (sale), lbs. (use), lbs. Cheese (sale), lbs.	27,033 17,202 70	\$53,240 7,226 4,737 7	Ice,	462 1½ 4,241 4,241 340	875 6 19 658 83

#### AGRICULTURAL PRODUCTS AND PROPERTY — Continued.

County of Worcester. Town of Uxbridge — Continued.

PRODUCTS AND PROPERTY.	Quantity	Value	PRODUCTS AND PRO	PERTY.	Quantity	Value
Greenhouse Products.		\$18	Hay, Straw, and F	odder.		\$47,864
Plants, flowering and other .	- 1	18	Hay, clover	. tons	1093	1,601
		\$190	English meadow	. tons	1.597 6004	30,244 6,003
Hothouse and Hothed Products.	4,880	14	millet	. tons	36	429
Cabbage plants,	7,185	176	not classified.	tons,	9 1 2 77	185 975
Liquors and Beverages.		\$1,427	Straw,	tons	8	80
Cider (sale), gals.	4,966	528	corn dry	. tons	317 1341 <sub>4</sub>	$\frac{2.027}{1.292}$
(use), gals.	6.513	720 9	oat rye	. tons	296 %	4,225
(use), gals. Wine (sale), gals. (use), gals.	13 92	170	Beets (for stock),	. tons	163 767	227 222
		010 500	Turnips (for stock), .	. bu.	1,136	354
Poultry Products.	31,286	\$10,586 7,544	Meats and Gar	ne.		\$6,797
Eggs, doz. fancy doz. Feathers lbs. danure, hen and bird	123	156	Beef,	. Ibs.	21,612	1,357
Ceathers	1.583	496	Pork,	. ibs. . lbs.	65,298 20	4,019
Coultry, dressed : chickens, 10s.	10.011	2.560	Veal,	. lbs.	14,501	1,844
Coultry, dressed: geese, . lbs. Coultry, dressed: turkeys, . lbs.	110	18 10		. 102.	150	73
			Tegetables.			\$17,381
Wood Products.	40	\$31,714	Asparagus,	. b'nch's	266 2354	41 483
(use), bu.	1,221	270	string and shell	. bu.	198	184
Ashes 'sale', bu.  Cence rails (use',  Cirewood (sale), cords (use), cords  aumher (rale), M ft.  Costs, fence (sale),  (use'), M ft.  Anilroad sleepers,  Shingles (sale), M	3,741	5 12,724	Beet greens, Beets, table. Cabbage, Carrots, Cauliflower, Celery, Corn, green Cucumbers,	. bu.	29414	190
(use), cords	1.61716	4,288	Cabbage,	. heads	25,462 992	1,099
umber (sale), M ft.	797	10,053 175	Carrots,	. bu. . heads	12	347
Posts, fence (sale),	1,250	187	Celery,	. b'nch's	74 659	500 500
(usc),	764 8,603	122 3,217	Cucumbers,	. bu./	89	67
Shingles (sale), M	187,5	667		,	4,178 10	26 10
Wooden Goods.		\$26	Dandelions, Lettuce,	. hu.	300	9
Axe handles (use),	11	4	Lettuce, Onions,	. bu.	115	113 29
Barrels (use),	4	2 3	Pease,	. bu.	49 28	29
1x-hows (use), pairs	18	1	green	. 1111.	283 1 <sub>2</sub> 3 1 <sub>2</sub>	302
Ox-hows (use), pairs	3	11	Peppers,	. hu.	22,232	11,874
licture frames (use),	10	5	Pumpkins,	. lbs.	130,550 3,640	638 95
other Products.		\$95	Spinach,	. hu.	4	
Harnesses (use), lbs.	3 10	35 2	Squashes,	. lbs.	77,798 275	658 198
Seeds, garden, field, and	-		Turnips, table	. bu. ·	9061/2	472
flower lbs. grass bu.	8 37	4 54	Property			
Cereals.		\$5,981	Land.		17,02878	\$386,666
Buckwheat, bn.	11	11	Cultivated:		3,0661	126,741
Corn, Indian bu.	7,092	4,726	Hay (used for), Principal crops (used for	. acres or), acres	810 t <sub>s</sub>	37,645
pop bu.	25 1/2 1,767	34 723	Market gardens	. acres	714	357 100
Oats, bu.	654	477	Nurseries, Orchards,	. acres	45%	2,495
Wheat, bn.	10	10	Other cultivated, .	. acres	65%	3,550
Fruits, Berries, and Nuts.		\$5,808	Uncultivated: Permanent pasture,	. acres	4,25334	64.256
Apples, bu.	5,56313	.1.	Other unimproved, .	. acres	39212	5,124
Blackberries,	756	76	Other unimproved, . Unimprovable, . Mines, quarries, pits, e	. acres	813 <sub>4</sub> 63	1,202 315
Barberries, bu. Blackberries, gts. Blueberries, gts. Blueberries, uts. Cherries, bu. Cherries, bu.	2,005 33	190 23		to, acres		010
	20	57	Woodland: Over 30 years' growth,	. acres	1,393	41,587
Thestuuts, bu.	11 <sub>2</sub> 415	4 10	Of 30 years or less, .	. acres	6,849.5	100,294
Trab-apples, bu.	46	47	Buildings.			\$357,288
Cramberries, bbls. Currants,	634 4,766	2,175 48	Dwelling-houses, .		244	238,620
dooseberries qts.	10	1	Barns,		257 66	90,720
Grapes, bu. lbs.	183 ½ 832	73	Cider mills,		6	6,675 1,350
Huckleberries, qts.	850	73	Granaries,		52 5	2,666 1,708
Melons, bu.	960 209	113 286	Grist and saw mills, . Ice-houses,		15	1,150
Plums, bu.	1612	50	Outbuildings,		133	6,676
Quinces, bu. Raspberries, qts.	525	28 106	Sheds,		63 22	3,187 2,008
Shellbarks, bu.	17	35	Slaughter-houses, .		3 4	300 1,530
Strawberries,	6,350	785 5	Stables,		-	700

#### AGRICULTURAL PRODUCTS AND PROPERTY—Continued.

COUNTY OF WORCESTER. TOWN OF UNBRIDGE — Concluded.

PROPECTS AND PROPERTY.	Quantity	Value	PRODUCTS AND PROPERTY.	Quantity	Value
Machines, Implements, etc.		\$28,610	Fruit Trees and Vines-Con.		
Carts, wagons, harnesses, etc.,	_	20,248	Cherry,	261	\$401
Cultivators,	142	450	Chestinit,	10	18
Feed cutters.	15	121	Crab-apple,	110	135
Harrows,	129	722	Hickory,	10	18
Hay cutters,	80	225	Mulberry,	3	2
Hay tedders,	9	325	Peach.	454	300
Horse hors,	9	58	Pear,	1,275	2.055
Horse rakes,	61	964	Plum,	162	166
Implements,	1 -	795	Quince,	1.65	323
Manur : spreaders	6	430	Shellbark,	43	112
Moving machines,	66	2.0.01	Walnut,	9	25
Ploys,	306	1,278	Grape vines,	895	953
Seed sowers	11	112	•		
Other machines,	-	553			
Pomestic Animals, etc.		\$59,891	Aggregates.		
Bees (swarms of),	22	101			
Buils,	19	527	Products.		\$193,987
Calves,	127	1,130			
Coit-,	14	(0.0)	Animal products,		10,925
Dog	52	542	Dairy products,		5 ,240
Ducas,	50	20	Food products,		1,835
Charles	13	23	Greenhouse products		18
Guna a fowls,	37	1;	Hothouse and Lethed products, .		190
Heners,	95	2,670	Liquors and beverages,		1,427
Hens and chickens,	9,552	5.5 47			10.586
Hogs,	297	4,202	Wood products,		31,714
Horses	210	17,165	Wooden goods,		
Lambs,	9	32	Other products,		95
Mitch cows,	552	19,678			5.981
Ozen,	95	6,235	Pruits, berries, and unts,		5,808
Pigeons,	6	1	Hay, straw, and tedder,		47,864
Pigs,	186	657	Meats and game,		6,797
Sheep, Saxony	8	40	Vegetal les,		17,351
Sheep: other than merino or	1				
Saxony,	3	23	71		1.010 (20
Steers,	27	850	Property.		\$849,470
Turkeys,	10	13	Land,		386,606
			Buildings,		
Fruit Trees and Vines.		\$17,017	Machines, implements, etc.,		
Apple,	11,876	12,472	Domestic animals, etc.,		59,891
Butternut	28	37	Fruit trees and vines,		

#### COUNTY OF WORCESTER. TOWN OF WARREN.

Products.			Liquors and Beverages - Con.		
Animal Products.		\$9,513	Cider, boiled (sale), gals. (use), gals.		\$18 23
Calf skins,	159 114	100 13	Wine (use), gals gals.		8
Hides,	1,979	9,172	Nursery Products.		\$4
or Saxony, lbs.	674	167	Trees, fruit	40	4
Dairy Products.		\$52,644	Poultry Products.		\$4,008
Butter (sale), lbs. (use), lbs.	9,964 7,268	2,605 1,866	Eggs, doz.	12,898	3,061
Cheese (sale), lbs.	10.000	835	Feathers,	20	7
(use), lbs.	542	52	Manure, hen and bird . bu.	559	208
Cream, gals.	5,950	4,212	Poultry, dressed : chickens, lbs.	3,591	669
Milk, gals.	372,590	43,074	Poultry, dressed: geese, . Ibs. Poultry, dressed: turkeys, . Ibs.	75 217	13 45
Food Products.		\$775	Poultry, dressed : other than chickens, geese, and tur-		
Canned fruit (sale), lbs. (use), lbs.	30 285	4 34	keys, lbs.	85	5
Dried fruit (use), lbs.	45	-1			
Ice, tons	170	380	Wood Products.	1	\$6,228
Maple molasses (use), gals.	6	4			
Pickles (use), bbls.	4.4	31 258	Ashes (sale), bu.	36 585	5 118
Vinegar (sale), gals. (use), gals.	1,665	258 60	Fence rails (use),	250	20
(use), gais.	300	00	Firewood (sale), cords		1,622
Liquors and Beverages.		\$2,487	(use), cords Lumber (use), M ft.	629	2,051 131
Cider (Fale), gals.	13,120	1.188	l'osts, fence (sale),	1,412	202
(use), gals.	13,100	1,250	(use),	50	5

#### AGRICULTURAL PRODUCTS AND PROPERTY — Continued.

COUNTY OF WORCESTER. TOWN OF WARREN — Continued.

PRODUCTS AND PROPERTY.	Quantity	Value	PRODUCTS AND PROPERTY.	Quantity	Value
Wood Products - Con.			Property.		
Railroad sleepers,	5,120 5	\$2,059 15	Land. acres	15,2143	\$283,835
eningles (sale), m		10	Cultivated: Hay (used for), acres	2,64112	94,930
Other Products.		\$20	Principal crops (used for), acres	58678 734	20,795
Seeds, grass bu.	11/2	2	Market gardens, acres Nurscries, acres	734 14	265
Soft soap (use), bbls.	5	18	Orehards, acres	261/8	10 940
Compala	1	\$9,077	Seed gardens, acres	1/2	50
Cereals.	1 010	\$25	Other cultivated, acres	93%	2,640
Barley, bu. Buckwheat, bu.	1,213 58	43	Uncultivated:		
Corn, Indian bu.	9,872	6,160	Permanent pasture, acres Other unimproved, acres	8,0415ε 412	110,985
pop bu. Pats, bu.	$\frac{712}{3,452}$	1,674	Unimprovable, acres	1583	3,110 100
Rve bu.	514	341	Mines, quarries, pits, etc., acres	1	500
Vheat, bu.	25	25	Woodland:		
	1		Over 30 years' growth, . acres	55414	12,710
Fruits, Berries, and Nuts.		\$4,370	Of 30 years or less, acres From seeds or transplanted	2,603	36,275
Apples, bu.	12,818	3,788	seedlings, acres	87	528
Blackberries, qts. Blueberries, qts.	100 50	9 3			
Hueberries, qts. Butternuts, bu.	15	9	Buildings.		\$214,47
Cherries, bn.	21	24	Dwelling-houses,	111	128,800
rab-apples, bu. rauberries, bbls.	13 42%	10 198	Barns,	130 16	73,050 1,850
Surrants, qts.	134	14	Cider mills,	7	97
Frapes, bu.  Huckleberries,	164	31 12	Granaries,	7	550
Iuckleberries, qts. Ielons,	33	3	Outbuildings,	19	1,810
Pears, bu.	130	133	Sheds,	52	4,870
Plums, bu.	17	44 12	Shops,	7	1,620
hellbarks, bu.	111/2	23	other bundings,		1,52
trawberries, qts.	315	57	Machines, Implements, etc.		\$16,333
			Carts, wagons, harnesses, etc.,	i -	9,249
Hay, Straw, and Fodder.		\$47,583	Cultivators,	65	243
Hay, clover tons	52	760	Feed cutters,	14 81	50 420
English tons meadow tons	2,272½ 396	37,306 3,784	Hay cutters,	35	179
millet tons	13	171	Hay tedders,	15	460
not classified, tons	1411/2	1,541	Horse hoes,	9 5	50 400
Straw, tons Fodder, barley tons	85½ 9	716 100	Horse rakes,	53	923
corn tons	170	1,497	Implements,	3	1,37- 30
dry tons	50 94	266 972	Mowing machines,	60	1,67
rye tons	2212	219	Plows,	213	94
Beets (for stock), bu.	126	51 200	Other machines,	-	1 5
Turnips (for stock), bu.	S16	200			401.00
25 / 20		40.054	Domestic Animals, etc.	. ".	\$64,93
Meats and Game.		\$9,954	Bulls,	41 135	1,26 1,11
Beef, lbs. Mutton, lbs.	78,311 1,325	4,950 154	Colts,	11	1,02
Pork,	49,186	3,005	Dogs,	28 19	13
eal, lbs.	25,611	1,845	Geese,	6	
T7 4 - 1 /		AG 505	Heifers,	153	2,91
Vegetables.	, 10	\$6,505	Hens and chickens,	4,366 182	2,04
Asparagus, b'nch Beans, bu.	's 10 80	160	Horses,	154	13,20
string and shell . bu.	6	11	Lambs,	970	31,36
Beet greens, bu. Beets, table bu.	3 59	33	Oxen,	98	6,77
Beets, table bu. Cabbage, head:	7,575	365	Pigs,	173	52
Carrots, bu.	27	10	Sheep: other than merino or Saxony,	132	51
Celery, b'ncl Corn, green bu.	's 300 29	$\frac{10}{27}$	Steers,	33	87
Cucumbers, bu.	7	9	Turkeys	27	16
Onions, bu.	100 57	50	· ·		
Parsnips, bu.	9	11	Fruit Trees and Vines.		\$11,01
Pease, green bu.	35	35	Apple,	4,690 13	9,40
Potatoes, bu. Pumpkins, lbs.	9,684 106,800	4,956 158	Butternut,	46	15
Rhubarb, lbs.	125	2	Chestnut,	20	9
Squashes, lbs. Tomatoes, bu.	3,550 20	50 16	Crab-apple,	18	2
Turnips, table bu.	159	71	Peach,	62	1 8
Tururps, table bu.		527		167	77

#### AGRICULTURAL PRODUCTS AND PROPERTY - Continued.

County of Worcester. Town of Warren — Concluded.

PRODUCTS AND PROPERTY.	Quantity	Value	PRODUCTS AND PROPERTY. Qu	nantity	Value
Fruit Trees and Vines — Con. Plum,	42 103 14 19 105	\$57 115 50 63 172	Aggregates — Con.  Products — Con.  Poultry products, Wood products, Other products, Cereals. Frnits, berries, and nuts, Hay, straw, and fodder, Meats and game,		6,229 20 9,077 4,370 47,5%
Aggregates.			Vegetables,	: :;	6,50
Products.		\$153,168	Property.	\$	3590,5%
Auimal products,	: :	9,513 52,644 775 2,487 4	Land, Buildings, Machines, implements, etc., Domestic animals, etc., Fruit trees and vines,		283,833 214,473 16,333 64,931 11,011

#### COUNTY OF WORCESTER. TOWN OF WEBSTER.

Products.			Wood Products -	Con.		
Animal Products.		\$3,720	Posts, fence (sale), .		600	£60
Caif skins,	11	12	(use), .		30	5
Hides,	4	6	Railroad sleepers, .		30	9
Honey, lbs.	100	25	Cereals.			50.005
Manure, cords	879	3,665				\$2,225
Wool: other than merino	20	10	Buckwheat,	. bu.	91	94
or Saxony, lbs.	60	12	Corn, Indian	. bu.	2,499	1,338
Dairy Products.		\$22,059	Oats, pop	. bu. . bu.	125½ 484	180 210
•		1	Rye,	. bu.	509	403
Butter (sale), lbs.	4,853	1,167	11,10,	. 011.	505	400
(use), lbs.	5,605	1,462	Fruits, Berries, and	Nuts.		\$3,058
Cheese (use), lbs. Milk, gals.	150 97,469	15 19,415	Apples,	. bu.	10 100	
milk, gais.	31,403	15,415	Blueberries.	. ats.	10,420 573	2,171
Food Products.		\$730	Butternuts,	. bu.	1433	
	1 100		Cherries,		2	6
Canned fruit (use), lbs. Catsup (use)	1,482 149	249 40	Crab-apples,	, bu.	42	54
Catsup (use), qts. Dried fruit (use), lbs.	260	26	Cranberries,	. bbls.	65%	298
Ice, tons	90	165	Currants,	. ats.	383	08
Pickles (sale), bbls.	i	5	Gooseberries,	. qts.	8	1
(use), bbls.	12%	102	Grapes,	. bu. }	125%	
Vinegar (sale), gals.	301	48	Huckleberries,	lbs. §	15 310	2 25
(use), gals.	473	95	Pears,	. qts. . bu.	129	25 168
			Plums,		4	111
Greenhouse Products.		\$1,200	Quinces,		6	24
Flowers, leaves, and vines, cut.		600	Strawberries	. qts.	345	61
Plants, flowering and other .	- !	600				
			Hay, Straw, and Fo	dder.		\$14,532
Hothouse and Hothed Products.		\$445	Hay, clover	. tons	32	317
Cabbage plants,	12,000	115	English	. tons	58912	10,853
Celery plants,	5,000	50	meadow millet	. tons	761/2	641
Tomato plants,	11,800	280	not classified,	. tons	19½ 1	314 15
**			Straw,	. tons	2734	354
Liquors and Beverages.		\$1,356	Fodder, corn	. tons	126	708
Cider (sale), gals.	5,982	395	oat	. tons	91	930
(use), gals.	10,322	820	rye	. tons	23	220
Cider, boiled (use), gals.	27	25	Beets (for stock), .	bu.	106	41
Perry (use), gals.	8 20	4 60	Turnips (for stock), .	. bu.	345	139
Wine (sale), gals. (use), gals.	66	52	Meats and Gam	e.		\$2,476
					0 000	
Poultry Products.		\$3,332	Beef,	. lbs.	8,890 23,934	614 1,611
Eggs, doz.	9.024	1,916	Pork,	. lbs.	2,700	251
Manure, hen and bird . bu.	929	375	, cai,	. 105.	2,100	201
Poultry, dressed : chickens, lbs.	5,083	1,028	Vegetables.			\$6,089
Poultry, dressed: other than		, ,		3. 1 1. 1.		60
chickens, geese, and tur-			Asparagus,	. b'nch's	91	011
keys, lbs.	72	13	string and shell		57.5	55
Was J. Don Jan A.		410 100	Beets, table		121	79
Wood Products.		\$10,163	Cabbage	. heads	18,855	1,651
Ashes (use), bu.	739	127	Carrots,	. bu.	61	36
Firewood (sale), cords	1,730	5,134	Celery,	. b'nch's	5,400	250
	557	1.320	Corn, green	. bu.	285	226
(use), cords			, a			
(use), cords Lumber (sale), M ft. (use), M ft.	317	3,432 76	Corn, green Cucumbers,	. bu.}	183 7,800	135 60

#### AGRICULTURAL PRODUCTS AND PROPERTY - Continued.

COUNTY OF WORCESTER. TOWN OF WEBSTER - Concluded.

PRODUCTS AND PROPERTY.	Quantity	Value	PRODUCTS AND PROPERTY.	Quantity	Value
V. getables — Con.			Domestic Animals, etc Con.		
Onions, bu.	200	\$169	Calves,	50	\$44
Parsnipe, bu.	2	110	Colts,	3	22:
Pease, green bu. Peppers, bu.	79 1½	113	Dogs,	34 13	25
l'otatoes, bu.	4,576	2,285	Heilers,	32	68
l'umpking, lbs.	110,700	340	Hens and chickens	2,071	1,11
Radishes, b'nch's	100 406	5 16	Hogs,	71	95
Rhubarb, lbs. squashes, lbs.	13,230	263	liorses,	82 191	4,76 7,05
l'omatoes, bu.	93	57	Oxen,	10	60
l urnips, table bu.	268	171	Pigeons,	20	2
Property.			Pigs,	144	50
Land. acres	0.0001	AT11 000	Other animals,	-	5
Cultivated:	0,005,4	\$144,828	Fruit Trees and Vines.		\$9,76
Hay (u-ed for), acres	781	41,590	Apple,	3,665	7,891
Principal crops (used for), acres	21414	12,002	Bufternut,	25	6
Orchards, acres Other cultivated, acres	167 <sub>8</sub>	950	Cherry,	34 5	59 19
ythricultivated; acres	. 40		Crab-apple,	. 43	9
Uncultivated:			Hickory,	7	20
Permanent pasture, acres	1,5643	32.169	Mulherry .	1	1
Other unimproved, acres Unimprovable, acres	171 89	1,589	Peach,	76 341	100 97
	1 112	- 63	Plum	49	7:
Woodland:			Quince,	49	12
Over 30 years' growth, acres Of 30 years or less, acres	3,75214		Shellbark,	1 35	
or so years or less, acres	0,1023	00,020	Grape vines,	170	65 26
Euildings.		\$92,145		1	201
Dwelling-houses,	77	58,750			
larns,	82	24,800	A		
arriage-houses,	13 11	1,400 1,120	Aggregates.		
ce-houses,	7	450	Products.		\$71,38
Dutbuildings,	22	1,590	Animal products,		3,720
heds,	31 10	2,010	Dairy products		22,059
Shops,	10	450 1,545	Dairy products, Food products, Greenhouse products,		730
other cananago,		1,010	Greenhouse products,	. ,	1,200
Machines, Implements, etc.		\$7,642	Hothouse and hothed products, Liquors and beverages,		1,356
Carts, wagons, harnesses, etc.,	-	4,983	Poultry products, Wood products, Cereals,		3,331
Cultivators,	47	179	Wood products,		10 169
Feed cutters,	5 39	$\frac{17}{152}$	Cereals,		2,228
lay cutters.	31	120	Cereals, Fruits, berries, and nuts, Hay, straw, and fodder, Meats and same.	: :	14,532
Iorse rakes,	19	247	Treatment Strates		2,476
	20	311	Vegetables,		6,089
Mowing machines,	93	705 376	Property,		\$271,363
Other machines,	-	552	Land,		144,828
- To			Buildings,	: :	92,143
Domestic Animals, $\epsilon^{t}\epsilon$ .			Machines, implements, etc.,		7,642
Bees (swarms of),	12		Domestic animals, etc.,		16,983
Bulls,	4	195	Fruit trees and vines,		9,763
County of	F Word	CESTER.	Town of Westborough.		
Products.			Food Products - Con.		
Animal Products.		\$19,568	Dried fruit (use), lbs. Horse radish, grated (use), bot's	175	\$16
Calf skins,	18	. 16		4,799	2,489
Hides,	26	110	Pickles (sale), bbls.	11/2	10
Manure, cords	4,471	19,442	(use), bbls.	16	59
Clothing, Needle-work, etc.		\$277	Vinegar (sale), gals. (use), gals.	5,139 567	669 109
Boots (including "work	0.00.		Greenhouse Products.		\$6
on"), pairs	3,024	277	Flowers, leaves, and vines, cut.		50
Dairy Products.		\$72,018	Plants, flowering and other .	_	18
Butter (sale), lbs.	9,165	3,004	,		
(use), lbs.	4,813	1,434	Hothouse and Hothed Products.		\$2
	64	6	Cabbage plants,	150	
'heese (use), lbs.			Tomato plants,	550	20
'heese (use), lbs.	521,268	67,574	Tomato plants,	000	
Theese (use), lbs. Milk, gals.			-		
'heese (use), lbs.	521,268	\$3,483	Liquors and Beverages. Cider (sale), gals.	4,297	\$73- 421

### AGRICULTURAL PRODUCTS AND PROPERTY—Continued. COUNTY OF WORCESTER. TOWN OF WESTBOROUGH—Continued.

PRODUCTS AND PROPERTY. Quantity Value PRODUCTS AND PROPERTY. Quantity Value Liquors and Bererages - Con. Hay, Straw, and Fodder - Con. gals. Cider, boiled (sale), . 12 \$9 Hay, millet . . tons 461, \$674 16 not classified. . tons Wine '-ale'), (use'), . 40 565 305 12 Straw, . 20 20 261, 60 . tons (use), . gals. 5 5 257 . tona 0,410 corn 1,727 Nursary Products. \$2.540 dry. 4001, 247 i 3,569 2,705 370 475 out. tons Trees, fruit. rye.
Beets (for stock),
Cabbage (for steck). tons 669 ornamental 10,000 2,000 Vines, . . . 2,298 606 . ha. 65 . tons 40 Turnips (for stock), . 6,209 1,484 Poultry Products. \$5,274 17,087 3,905 Meats and Game. \$5,348 reathers, doz.
doz.
doz.
doz.
doz.
Man ree ben and bird bu.
Poultry, dressed tehickens.
Poultry, dressed turkeys.
Po Arry, dressed tother the
chicago. 10 10 15 25,506 . lbs. 13,563 13,563 1,138 851 40 6 Veg. tables. \$15,761 chickens, geese, and tur-Asparagus, . . . . b'nch's 400 Beans, . . . string and shell 198 158 55 heys, Wood Pro beets. Beet greens, . . . \$4,562 Ashes .sale), . . Beets, table . Cabbage, . bu. 13 . heads  $^{27,199}_{-1,254}$ Fence rails sale), Carrots, 411 (use), Firewood (sale), 120 Corn, green . 620 . cords 508 1.853 59 81 . cords . M it. . M ft. (use), . 18,900 Lumber (sale), . 190 Dandelions, . 2 9 (Hre), Posts, fence (sale), (use), . 20 440 Lettuce, . . heads 301 28 749 t, 58 22 Onions. Parsnips. Railroad sleepers, 118 Pease, . . . green 361 Other Products. \$45 Peppers, . Hops, . . . field, and 13 2 11,460 8,351 lbs. Potatoes. Pumpkins, . lbs. 122 flower. . . lbs. 2212 Rhubarb, . grass . millet . 73,635 846 1.534 bu. Squashes, Tomatoes, bu. 635 . bbls. Soft soap (use), . 5 Turnips, table . bu. 417 Not classified. 25 \$12,230 Cereals. Barley, Buckwheat,. Corn. Iudian . hu. 103 91 Property. bu. 15 Cultivated: 18,51111,384 312 145 11,9587, \$402,735 . bu. acres Oats, pop . Rye, . . . bu. 170 147,131 42,518 863 . bu. Hay (used for), . . . acres Principal crops (used for), acres 2.763 58015 . bu. 376 284 Market gardens, . . .  $17^{14}$ . acres 200 Nurseries, . . . acres Fruits, Berries, and Nuts. \$6.634 . acres 9,421Orchards, . bu. 4,003 Other cultivated, 10,668 Apples. 10,494 . neres Barberries, . . bu. 265 10 Blackberries, Uncultivated: . qts. Uncultivated.
Permanent pasture,
Other unimproved,
Unimprovable, 4,77478 Bluelerries, . qts. 108,073 203 18 . acres 6,589 Butterunts, . . acres 68  $\frac{47}{23}$ Cherries, . bu. 16 . acres 59 847 Unimprovable, . . . acres Mines, quarries, pits, etc., acres Chestnuts, . bu. 1334 30 467 . lbs. Citron, . Crab-apples, 250 4 1013 9 Woodland: Over 50 years' growth, 772 1,700% 214 . acres 24,937 51,021 Cranberries, . bbls.  $\frac{561_3^2}{566}$ Of 30 years or less, . Currants, . gts. 65 . acres Gooseberries, . qts. 2134 Grapes, . Buildings. \$260,605 200 lbs. 8,193 729 235 164,545 Dwelling-houses, 168 Huckleberries, . uts. 57 176 80,005 3,760 Mangoes, . 6 37 3,565 Meions, 149 Cider milis, .  $\frac{240}{1,750}$ . bu. 30613 Pears, .  $\frac{281}{22}$ Granaries, Plums, . . bu. Hen-houses, . bu. 412 Quinces, Raspberries, 11 Ice-houses, . 1.1 1.8951,741 253 41 . qts. 19 Outbuildings, Shellbarks, . . bu. 15 Sheds, . . 1,290 7,494 . qts. Strawberries. 895 23 Shops. 10 100 Thimbleberries, . . qts. 150 415 Storehouses 5 3,730 Other buildings, . Hay, Straw, and Folder. \$69,948 \$30,556 Hay, clover .  $93\frac{1}{2}$ 1,599 Machines, Implements, etc. . tona  $2,404^{+2}_{-2}_{-2}_{-2}_{-2}_{-2}$ 15,975 574English Carts, wagons, harnesses, etc., . tons 45,618 meadow 5,014 Cultivators, . . . . . 138 . tons

### AGRICULTURAL PRODUCTS AND PROPERTY — Continued. COUNTY OF WORCESTER. TOWN OF WESTBOROUGH — Concluded.

PRODUCTS AND PROPERTY.	Quantity	Value	PRODUCTS AND PROPERTY.	Quantity	Value
Machines, Implements, etc.—Con.			Fruit Trees and Vines - Con.		!
Feed cutters	40	\$349	Mulberry,	4	\$21
Iarrows,	179	1,257	Peach,	802	732
lay cutters,	76	349	Pear,	1,341	4,184
Iny tedders,	18	494	Plum,	72	109
Iorse hoes,	14	120	Quince,	172	197
lorse powers,	4	270	Shellbark,	101	199
lorse rakes,	70	1,049	Walnut,	15	36
mplements,	- 1	2,163	Grape vines,	2,126	2,082
Jowing machines,	73	2,591		1 '	†
Plows,	304	1,565			4
Seed sowers,	26	209	A		
Other machines,	-	621	Aggregates.		
Domestic Animals, etc.		\$82,506	Products.		\$218,508
Bees (swarms of),	24	107	Animal products,		19,568
Bulls,	40	1,820	Clothing, needle-work, etc.,		277
'alves,	252	2,256	Dairy products,		72,018
Colts,	6	650	Food products,		
)ogs,	58	717	Greenhouse products,		65
)ucks,	88	43	Hothouse and hothed products, .		21
Ieifers,	343	6,552	Liquors and beverages,		734
lens and chickens,	5,342	2,930	Nursery products,		2,540
logs,	181	2,058	Poultry products,		
lorses,	239	22,362	Wood products,		4,562
lilch cows,	1,055	39,581	Other products,		45
)xen,	29	2,115	Cereals,		12,230
'igeons,	94	15	Fruits, berries, and nuts,		6,634
'igs,	313	1,052	Hay, straw, and fodder,		69,948
Other animals,	-	243	Meats and game,		5,348
	1		Vegetables,		15,761
Fruit Trees and Vines.		\$56,234			
Apple,	14,760	47,701	Property.		\$835,666
Butternut,	46	109	Land,		402,735
Therry,	192	318	Buildings,		
hestnut,	96	356	Machines, implements, etc.,	: :	
Crab-apple,	41	80	Domestic animals, etc.,	: :	
lickory,	18	110	Fruit trees and vines,	: :	

#### COUNTY OF WORCESTER. TOWN OF WEST BOYLSTON.

Products.			Greenhouse Products.		\$100
Animal Products.		\$8,732	Plants, flowering and other .	-	100
Calf skins,	16	21	Hothouse and Hothed Products.		\$114
Hides,	4	15	Cabbage plants,	9,200	40
lloney, lbs. Manure, cords	116	26 8,577	Tomato plants,	6,330	74
Pelts,	67	0,011			
Wool: other than merino	"		Liquors and Bererages.		\$990
or Saxony, lbs.	139	22	Cider (sale), gals.	815	84
• •		]	(use), gals. Cider, boiled (sale), gals.	6,241	573
Clothing, Needle-work, etc.		\$1,300	Cider, boiled (sale), gals. (use), gals.	27	7 18
Boots (including "work	1		Wine (sale), (use), gals gals.	179	296
on''), pairs	_	900	(use), gals.	4	12
on"), pairs Shoes (including "work	1		77 70 1	1 !	4.50
on''), pairs	-	400	Nursery Products.		\$50
	1		Shrubs,	500	50
Dairy Products.		\$37,683	Poultry Products.	1 ]	\$6,650
Butter (sale), lbs.	13,393	3,824	1		
(use), lbs.	5,401	1.412	Eggs, doz.	22,080	5,396 13
Cream, gals.	1,631	2,147	Feathers, lbs.	50	5
Milk, gals.	283,436	30,300	Manure, hen and bird . bu.	1,060	478
	1		Poultry, dressed : chickens, lbs.	3,832	677
Food Products.		\$505	Poultry, dressed: geese, . lbs.	100	18
Canned fruit (sale), lbs.	234	30	Poultry, dressed: other than		
(use), lbs.	515	92	chickens, geese, and tur-	050	20
Catsup (sale), qts.	4	1	keys, lbs.	350	63
(use), qts. Dried fruit (sale), lbs.	26 50	9 5	Wood Products.		\$4,938
(use), lbs.	125	6	Ashes (sale), bu.	35	5
Horse radish, grated (use), bot's	123	1 1	(use), bu.	325	64
Ice, tons	70	95	Firewood (sale), cords	746	1,349
Maple molasses (sale), gals.	30	36	(use), cords	575	1,747
(use), gals.	2	2	Lumber (sale), M ft.	69	1,076
Pickles (use), bbls.	11/2	11	(use), M ft.	421/2	544
Vinegar (sale), gals. (use), gals.	830 506	120 97	Posts, fence (use),	50 387	5 148
(use), gals.	300	91	Ramoad sieepers,	901	143

#### AGRICULTURAL PRODUCTS AND PROPERTY—Continued.

County of Worcester. Town of West Boylston — Continued.

PRODUCTS AND PROPERTY.	Quantity	Value	PRODUCTS AND PROPERTY.	Quantity	Value
Wooden Guads.		\$990	Vegetables - Con.		
Axe handles (use),	8	3	Rhubarb, lbs.	790	\$18
Barrels (use),	20 462	10 975	Squashes, lbs. Tomatoes, bu.	15,970	321
Baskets (sale),	1	9,5	Tomatoes, bu. Turnips, table bu.	648 706	478 416
•			Turnips, tasis		110
Other Products.		\$45	December		
Harnesses (use),	5	45	Property.		
Cerrals.		\$9,244	Land. acres	6,341%	\$210,900
	7.10		Cultivated:		
Barley bu. Buckwheat, bu.	142 56	121 46	Hay (used for), acres	1,630%	85,513
Corn, Indian bn.	13,687	8,046	Principal crops (used for), acres Market gardens, acres	483 534	25,554 360
pop bu.	170	238	Nurseries, acres	21/2	250
Oats, bu. Rye, bu.	1,172 435½	479 284	Nurseries, acres Orehards, acres Other cultivated, acres	10114	5,849
Wheat, bu.	30	30	Other cultivated, acres	22734	8,451
			Uncultivated:		
Fraits, Berries, and Nuts.		\$4,197	Permanent pasture, acres	2,1003/4	40,290
Apples, bu.	5,750	2,006	Other unimproved, acres Unimprovable, acres	296 <sup>1</sup> <sub>4</sub> 96	3,495 749
Blackberries, qts.	3,560 516	356 48	Chimpiotable, acres	1	143
Blueberries qts. Butternuts bu.	72	37	Woodland:		
Charries la	1	2 47	Over 30 years' growth, acres Of 30 years or less, acres	89 1,308½	6,530
Chestnuts, bu.	11 202	47 10	Ot 50 years of less, acres	1,000/2	33,859
Citron, lbs. Crab-apples, bu.	1,303 26	20	Buildings.		\$169,758
Cranberries, bbls.	16	84	Dwelling-houses,	128	100,290
Currants, qts.	957	93	Barns,	132	58,080
Chestnuts, bu. Citron, lbs. Crab-apples, bu. Cranbarries, bbls. Currants, qts. Gooseberries, qts. Grapes, bu. the	138 282	11 232	Carriage-houses,	28 11	3,995 767
	384	24	Hen-houses,	8	540
Huckleberries, qts.	1,020	92	Ice-houses	S	625
Melons,	170 279	9 257	Outbuildings,	27	771 1,395
Plums, bu.	1	4	Shops.	31	2,270
Oninees bu.	8	33	Other buildings,	-	1,025
Raspberries, qts. Shellbarks, bu. Strawbarries	532 34 16	43 68	Machines, Implements, etc.		\$22,774
Strawberries, qts.	6,806	710			
Thimbleberries, qts.	102	11	Carts, wagons, harnesses, etc., Cultivators,	99	13,157 520
Hay, Straw, and Fodder.		\$31,189	Feed cutters,	38	170
			Harrows,	126	906
Hay, elover tons English tons	84 1,22546	1,186 21,827	Hay cutters,	34	190 140
meadow tous	13915 3515	1,451	Horse hoes,	12	99
millet tons		548	Horse rakes,	48	855
not classified, tons Straw, tons	91½ 64	976 708	Implements,	3	1,425 120
Fodder, barley tons	161/	209	Mowing machines,	55	1,945
coru tons	42012	2,808	Plows,	228	1,299
dry tons	3 105%	36 1,093	Seed sowers, Other machines,	15	98 1,850
rye tons	201/2	217	other machines,	_	1,000
Beets (for stock), bu.	89	30	Domestic Animals, etc.		\$46,897
Turnips (for stock), bu.	2,607	600	Bees (swarms of)	16	90
Meats and Game.		\$4,051	Bulis,	24 139	615 832
Beef, lbs.	14,550	855	Colts,	111	585
Mutton lbs.	175	18	Dogs,	59	567
Pork, lbs. Veal, lbs.	33,158 10,384	2,087 1,091	Ducks,	14 27	13
(ai,	10,554	1,031	Heifers,	145	2,657
Vrgetables.		\$11,812	Hens and chickens,	5,876	3,023
Asparagus, b'nch'		2	llogs,	181 176	1,706
Beans, bu.		344	Milch cows,	540	15,200 19,974
string and shell bu. Beet greens, bu.	263	266 1	Oxen,	17	1,095
Beets, table bu.	7841.	710	Pigs,	86	384
Cabbage, heads	11,998	630	Other animals,	-	146
Carrots, bu. Celery, b'nch'	2,858½ 10	1,331 1	Fruit Trees and Vines.		\$19,985
Corn, green bu.	954	939	Apple,	10,117	14,441
Cucumbers, bu.	75	77	Apricot,	1	1
Onione, bu.	24,450 264	224 223	Butternut,	69 178	98 238
Parsnips, bu.	2	1	Chestnut,	148	238 225
Pease, bu.	43	47	Crab-apple,	107	115
green bu.	150	153	Hickory,	16	19
	1/2	1	Mulberry,	1	1
Peppers, bu. Potatoes, bu.	10.514	5,470	reach	3,044	2.118
	10,514 28,500	5,470 159	Peach,	3,044 970	2,118 1,118

### AGRICULTURAL PRODUCTS AND PROPERTY—Continued. COUNTY OF WORCESTER. TOWN OF WEST BOYLSTON—Concluded.

PRODUCTS AND PROPERTY.	Quantity	Value	PRODUCTS AND PROPERTY. Q	uantity	Value
Fruit Trees and Vines — Con. Plum,	191 320 107 16 877	\$196 276 189 43 907	Aggregates — Con.  Products — Con.  Poultry products,		4,938 990 45
Aggregates. Products. Animal products,		\$122,590 8,732	Cereals, Fruits, berries, and nuts, Hay, straw, and fodder, Meats and game, Vegetables,		9,244 4,197 31,189 4,051 11,812
Clothing, needle-work, etc., Dairy products, Food products,			Property.  Land, Buildings, Machines, implements, etc., Domestic animals, etc., Fruit trees and vines,		\$470,314 210,900 169,758 22,774 46,897 19,985

#### COUNTY OF WORCESTER. TOWN OF WEST BROOKFIELD.

Products.			Poultry Products.		\$3,982
Animal Products.	1	\$9,292	II	11.000	
			Eggs, doz. Feathers, lbs.	11,230 120	2,742 10
Calf skins,	187	269	Manure, hen and bird . bu.	784	344
Candles (use), lbs.	35 57	202	Poultry, dressed : chickens, lbs.	5,118	852
Hides,	73	6	Poultry, dressed : turkeys, lbs.	110	25
Manure, eords		8,780	Poultry, dressed : other than		
Pelts,	2,214	2	ehickens, geese, and tur-		
Pelts,	6216		keys, Ibs.	50	9
Wool: other than merino	/-		Wood Products.		***
or Saxony, lbs.	87	18			\$9,145
	1		Ashes (sale), bu.	93	19
Clothing, Needle-work, etc.	1	\$822	(use), bu.	725	244
Boots (including "work			Fence rails (sale),	233	25
on"), pairs	11,312	822	Firewood (sale), eords (use), cords Lumber (sale), M ft.	567 774	2,985 $2,467$
on ), pans	11,512	022	Lumber (sale) M ft	1324	2,144
			(use), M ft.	48	728
Dairy Products.		\$45,793	Posts, fence (sale),	200	30
Butter (sale), lbs.	27,441	6,935	(nse),	75	8
(use), lbs.	8,523	2,213	Railroad sleepers,	1,168	495
Cheese (sale), lbs.	14,000	1,130			
(use), lbs.	765	9,466	Wooden Goods.		\$93
Cream, gals. Milk, gals.	10,853 239,249	25,985	Axe-handles (sale),	300	60
шик,	209,240	0,850	Brooms (sale),	24	4
7 1 2 2 1 1			Ox-bows (use), pairs	1	2
Food Products.		\$1,384	Ox-yokes (sale),	6	15
Canned fruit (sale), lbs.	280	23	(use),	4 30	8
Catsup (sale), qts.	1,026	165	(use),	12	3
Catsup (sale), qts.	30	5	(use),	1	ľ
(use), qts.	25	5	Other Products.	١	\$49
Dried fruit (sale), lbs.	60 80	5 6	Corn, broom lbs.	150	12
(use), lbs.	420	655	Soft soap (use), bbls.	9	85
Ice, tons Maple molasses (use),	12	13	Whiplashes (use),	20	2
Pickles (sale), bbls.	11/2			-	_
(use), bbls.	1,2	4	Cereals.		\$10,992
Vinegar (sale), gals.	2,659	444	Barley, bu.	3751/	309
(use), gals.	225	43	Buckwheat, bu.	73	51
		1	Corn. Indian bu.	12,282	7,871
Greenhouse Products.		\$1,242	pop bu.	6	8
Flowers, leaves, and vines, cut .	_	875	Oats, bu.	3,897	1,909
Plants, flowering and other .	-	367	Rye, bu. Wheat, bu.	1,065 8	830
		1	Wheat, bu.	8	14
Hothouse and Hothed Products.	1	\$32	Fruits, Berries, and Nuts.		\$2,598
Cabbage plants,	5,000	30	Apples, bu.	5,244	1,730
Tomato plants,	75	2	Blackberries, qts.	262	34
£		_	Blueberries, qts.	70	6
Liquors and Beverages.	1	\$939	Butternuts, bu.	43	20
	1.00.		Chestnuts, bu.	1	2
Cider (sale), gals.	4,284	410 486	Crab-apples, bu. Cranberries, bbls.	33½ 67	32 263
(use), gals. Cider, boiled (sale), gals.	5,335	3	Currants,	83	263
(use), collect (water), gails.	29	28	Grapes, bu. ?	451/2	46
Wine (use), gals gals.	6	12	lbs.	54	5
,, Build	1		1	1	l .

#### AGRICULTURAL PRODUCTS AND PROPERTY - Continued.

County of Worcester. Town of West Brookfield — Concluded.

PRODUCTS AND PROPERTY.	Quantity	Value	Products and Property.	Quantity	Value
Fruits, Berries, and Nuts - Con.			Buildings — Con.		1
Huckleberries, qts.	235	\$22	Sheds,	83	\$2,150
Melons,	246	6	Shops,	10	575
Peaches, bu.	1	2	Other buildings,	-	3,675
Pears, bu. Plums, bu. Quinces, hu. Strawberries, gts. Thinhkhavios	58 9	114 26	Machines, Implements, etc.		\$15,484
Quinces, bu.	9	34	1		1
Shellbarks, bu.	i	l or	Carts, wagons, harnesses, etc., Cultivators,	64	8,936 295
Strawberries, qts.	1,314	244	Feed cutters,	21	127
Thimbleberries, qts.	20	2	Harrons	83	704
II Ch	1	A 10 000	Hay entters, Hay tedders, Horse hees, Horse rakes, Implements, Mowing machines,	27	92
Hay, Straw, and Fodder.		\$40,800	Hay tedders,	16	281
Hay, clover tons	75	1,081	Horse rukes	9 52	45 536
English tons meadow tons	1,702 504	26,521	Implements.	32	921
meadow tons	934	4,617 134	Mowing machines,	53	1,810
not classified, tons	201	2,035	1 10 1111,	170	594
Straw tons	135	1,247	Seed sowers,	4	55
Fodder, barley tons corn tons dry tons	14	100	Other machines,	-	385
corn tons	28514	2,162	Domestic Animals, etc.		\$56,411
oat tons	1814 16734	109 1,569	Bulls,	38	1,197
rye tons	51	475	Calves,	252	2,333
Beets (for steek), bu.	355	57	Colts,	13	1,015
Turnips (for stock), bu.	3,864	690	Dogs,	33	226
Manta and 7 Games		40.00	Ducks,	20 19	13
Meats and Game.		\$9,934	Geese,	19	22 7
Beef, lbs.	63,403	3,822	Heifers,	144	12,018
Mutton, lbs. Pork, lbs.	252	30	Hens and chickens,	3,097	1,676
	53,708 200	3,332   12	Hogs,	150	1,757
Tripe, lbs. Veal, lbs.	31,013	2,738	Horses,	265	5,230
	01,010	2,100	Lambs,	675	22,905
Vegetables.		\$7,152	Milch cows, Oxen,	73	5,015
Beans, bu.	79	139	Pigs,	261	809
string and shell . bu.	2432	36	Sheep: other than merino or		
Beet greens, bu.	1	1	Sazony,	14	108
Beets, table hu.	61	41	Steers,	39	1,835
Carrots, heads	13,223 34	500 12	Turkeys,	75	157 43
Corn, green bu.	332	229		1	
Cucumbers, bu. !	55	59	Fruit Trees and Vines.		\$10,085
· 1	2,500	17	Apple,	4,653	7,942
Lettuce, heads	950	46	Butternut,	36	66
Lettuce, heads Onious, bu. Parsnips, bu.	1412		Cherry,	64	113
Parsnips, bu. Pease, bu.	3 55	$\frac{2}{25}$	Chestnut,	4 45	9 89
green bu.	4	6	Hickory,	9	53
Peppers, bu.	2	2	Peach,	254	276
Potatoes, bu.	8,951	4,540	Peach,	355	820
Pumpkins, lbs. Rhubarb, lbs.	90,927	400	Plum,	96	113
Rhubarb, lbs. Squashes, lbs.	125 20,150	3 224	Quince,	69 15	121 45
Tomatoes, bu.	1141/2	82	Walnut,	7	11
Turnips, table bu.	70	35	Grape vines,	246	427
Not classified,	-	740	•	1	
Property.					
	10.0001	toro 000	Aggregates.		
Land. acres	12,360%	\$258,283	Products.		\$144,249
	2,305	85,985	Animal products,		9,292
Hay (used for) acres					822
Hay (used for), acres Principal crops (used for), acres		29,782	Clothing, necdie-work, etc.,		45,793
Principal crops (used for), acres	699	29,782 1,285	Dairy products,		
Principal crops (used for), acres			Clothing, needle-work, etc., Dairy products, Food products,	: :	1,384
Principal crops (used for), acres Orchards, acres Other cultivated, acres	699 2334	1,285	Food products,	: :	1,384 1,242
Principal crops (used for), acres Orchards, acres Other cultivated, acres Uncultivated:	699 233 <u>4</u> 16	1,285 800	Food products,	: :	1,384 1,242 32
Principal crops (used for), acres Orchards, acres Other cultivated, acres Uncultivated: Permanent pasture, acres	699 2334 16 6,6144	1,285 800 89,431	Commer, needle-work, etc., Dairy products, Food products, Greenbouse products, Hothouse and hothed products, Liquors and beverages, Poultry products,		1,584 1,212 82 950
Principal crops (used for), acres Orchards, acres Other cultivated, acres Uncultivated: Permanent pasture, acres	$699$ $2334$ $16$ $6,674^{4}$ $328$ $114^{4}$	1,285 800	Pood products, Greenbouse products, Hothouse and hotbed products, Liquors and beverages,		1,384 1,242 32
Principal crops (used for), acres Orchards, acres Other cultivated, . acres  Uncultivated: Permanent pasture, . acres Other unimproved, . acres Unimprovable,* . acres	$699$ $2334$ $16$ $6,674^{4}$ $328$ $114^{4}$	1,285 800 89,431	Food products, Greenbouse products, Hothouse and hotbed products, Liquors and beverages, Poultry products, Wood products, Wooden goods.		1,384 1,212 32 939 3,982 9,145 93
Principal crops (used for), acres Orchards, acres Other enltivated; Uncultivated: Permanent pasture, acres Other unimproved, acres Unimprovable,*	699 2334 16 6,6144 328	1,285 800 89,431 6,615	Food products, Greenbouse products, Hothouse and hothed products, Liquors and beverages, Poultry products, Wood products, Wooden goods, Other products,		1,384 1,212 82 939 3,982 9,145 93 49
Principal crops (used for), acres Orchards, acres Other entitivated, . acres  Unentitivated: Permanent pasture, . acres Other unimproved, . acres Unimproved, . acres Mines, quarries, pits, etc., acres Woodland:	609 2334 16 6,614 <sup>1</sup> 4 328 114 <sup>1</sup> 4 21 <sub>2</sub>	1,285 800 89,431 6,615 100	Food products, Greenbouse products, Hothouse and hothed products, Liquors and beverages, Poultry products, Wood products, Wooden goods, Other products, Cereals,		1,584 1,242 62 939 3,982 9,145 93 49 10,992
Principal crops (used for), acres Orchards, acres Other enltivated;	609 2334 16 6,614 <sup>1</sup> 4 328 114 <sup>1</sup> 5 21 <sup>2</sup>	1,285 800 89,431 6,615 100	Food products, Greenbouse products, Hothouse and hothed products, Liquors and beverages, Poultry products, Wood products, Wooder goods, Other products, Ernits, berries, and nuts,		1,584 1,242 52 969 3,982 9,145 93 40 10,992 2,598
Principal crops (used for), acres Orchards, acres Other enltivated; Permanent pasture, acres Other unimproved, acres Unimprovable,*	609 2334 16 6,614 <sup>1</sup> 4 328 114 <sup>1</sup> 4 21 <sub>2</sub>	1,285 800 89,431 6,615 100	Food products, Grecubouse products, Hothouse and hothed products, Liquors and beverages, Poultry products, Woode products, Wooden goods, Other products, Cereals, Fruits, berries, and nuts, Hay straw, and fodder,		1,584 1,242 60 900 2,982 9,145 90 49 10,992 2,598 40,500 9,904
Principal crops (used for), acres Orchards, acres Other enltivated;	699 2334 16 6,614 <sup>1</sup> 4 328 114 <sup>1</sup> 5 21 <sub>2</sub> 5093 <sub>1</sub> 1,7473 <sub>4</sub>	1,285 800 89,431 6,615 100	Food products, Greenbouse products, Hothouse and hothed products, Liquors and beverages, Poultry products, Wood products, Wooder goods, Other products, Ernits, berries, and nuts,		1,584 1,242 82 959 3,982 9,145 95 49 10,992 2,598 40,800
Principal crops (used for), acres Orchards,	609 2334 16 6,6144 328 1144, 272 5093 1,74734	1,285 800 89,431 6,615 100 13,625 30,660 \$184,585	Food products, Greenhouse products, Hothouse and hotbed products, Liquors and heverages, Poultry products, Wood products, Wooden goods, Other products, Cercals, Fruits, berries, and nuts, Hay, straw, and fodder, Weats and game, Vegetables,		1,584 1,242 32 959 3,982 9,145 03 49 10,992 2,598 40,800 9,934 7,152
Principal crops (used for), acres Orchards, acres Other cultivated; acres Uncultivated; Permanent pasture, acres Other unimproved, acres Unimprovable,* acres Woodland; Over 30 years' growth, acres Of 30 years or less, acres Baildings.  Dwelling-houses, Barns, acres	699 2334 16 6,614 <sup>1</sup> 4 328 114 <sup>1</sup> 5 21 <sub>2</sub> 5093 <sub>1</sub> 1,7473 <sub>4</sub>	1,285 800 89,431 6,615 100 13,625 30,660 8184,585 105,500 65,500	Food products, Greenhouse products, Hothouse and hothed products, Liquors and heverages, Poultry products, Wood products, Wooden goods, Other products, Cereals, Fruits, berries, and nuts, Hay, straw, and fodder, Meats and game, Vegetables,  Property.		1,584 1,212 32 969 3,982 9,145 06 49 10,902 2,598 40,800 9,904 7,152
Principal crops (used for), acres Orchards, acres Other enltivated; Permanent pasture, acres Other unimproved, acres Unimprovable,* acres Unimprovable,* acres Woodland:  Woodland: Over 30 years' growth, acres Of 30 years or less, acres Dwildings.  Dwelling-houses, Barns, Carriage-houses,	609 2334 16 6,614 <sup>1</sup> 4 328 114 <sup>1</sup> 4 272 5093 1,74734	1,285 800 89,431 6,615 100 13,625 30,660 \$184,585 105,500 65,500 2,475	Food products, Greenbouse products, Hothouse and hothed products, Liquors and beverages, Poultry products, Wood products, Wooden goods, Other products, Cereals, Fruits, berries, and nuts, Hay, straw, and fodder, Meats and game, Vegetables,  Property. Land,		1,584 1,212 30 939 3,982 9,145 49 10,992 2,598 40,800 9,904 7,152 \$524,798
Principal crops (used for), acres Orchards, acres Orchards, acres Other cultivated, acres Other cultivated:  Permanent pasture, acres Other unimproved, acres Unimprovadle,* acres Mines, quarries, pits, etc., acres Woodland: Over 30 years' growth, acres Of 30 years or less, acres Eaildings.  Dwelling-houses, Barns, Carriage-houses, Grimaries,	699 2334 16 6,6144 325 1144; 212 5093; 1,74734 111 116 19	1,285 800 89,421 6,615 100 13,625 30,660 \$184,585 105,500 65,500 2,475 1,070	Food products, Greenhouse products, Hothouse and hotbed products, Liquors and heverages, Poultry products, Wood products, Wooden goods, Other products, Cercals, Fruits, berries, and nuts, Hay, straw, and fodder, Meats and game, Vegetables,  Property.  Land, Buildings,		1,584 1,212 939 939 3,982 9,145 49 10,992 2,598 40,800 9,904 7,152 \$524,798 258,283 184,585
Principal crops (used for), acres Orchards, acres Other enltivated; Permanent pasture, acres Other unimproved, acres Unimprovable,* acres Unimprovable,* acres Woodland: Over 50 years' growth, acres Of 50 years or less, acres Euildings. Dwelling-houses, Granaries, Granaries, Grist and saw mills,	6,614 <sup>1</sup> 4 325 116 6,614 <sup>1</sup> 4 325 114 <sup>1</sup> 5 2 <sup>1</sup> 5 2 <sup>1</sup> 5 1,747 <sup>2</sup> 4 111 116 19 10 3	1,285 89,431 6,615 100 13,625 30,660 8184,555 105,500 65,500 65,500 2,475 1,070 2,100	Food products, Greenbouse products, Hothouse and hothed products, Liquors and heverages, Poultry products, Wood products, Wooden goods, Other products, Cereals, Fruits, berries, and nuts, Hay, straw, and fodder, Meats and game, Vegetables,  Property. Land, Buildings, Machines, implements, etc.,		1,684 1,212 969 3,982 9,145 96 10,992 40,800 9,934 7,152 \$524,798 258,283 184,585
Principal crops (used for), acres Orchards, acres Orchards, acres Other cultivated, acres Other cultivated:  Permanent pasture, acres Other unimproved, acres Unimprovadle,* acres Mines, quarries, pits, etc., acres Woodland: Over 30 years' growth, acres Of 30 years or less, acres Eaildings.  Dwelling-houses, Barns, Carriage-houses, Grimaries,	699 2334 16 6,6144 325 1144; 212 5093; 1,74734 111 116 19	1,285 800 89,421 6,615 100 13,625 30,660 \$184,585 105,500 65,500 2,475 1,070	Food products, Greenhouse products, Hothouse and hotbed products, Liquors and heverages, Poultry products, Wood products, Wooden goods, Other products, Cercals, Fruits, berries, and nuts, Hay, straw, and fodder, Meats and game, Vegetables,  Property.  Land, Buildings,		1,584 1,212 959 959 3,982 9,145 90 10,992 2,598 40,800 9,904 7,152 \$524,798 \$524,798

<sup>\*</sup> Of no marketable value.

#### AGRICULTURAL PRODUCTS AND PROPERTY - Continued.

COUNTY OF WORCESTER. TOWN OF WESTMINSTER.

PRODUCTS AND PROPERTY.	Quantity	Value	PRODUCTS AND PROPER	TY.	Quantity	Value
Products.			Other Products — Co	n.		
Animal Products.		\$12,891	Seeds, garden, field, and			
Calf skins,	63	54		lbs.	12	\$10
Candles (use), lbs.	40	4	grass	bu.	5	7
Iides,	48	216	Soft soap (use),	bbls.	4	20
loney, lbs.	220	10 500	Cereals.		۱	\$4,847
danure, cords	2,141½ 38	12,506 21		bu.	962	716
Vool: other than merino	30	21		bu.	65	59
or Saxony, lbs.	412	46	Corn, Indian	bu.	5,956	2,438
,				bu.	58914	708
Dairy Products.		\$42,659	Dats,	bu.	1,150½	52
Butter (sale), lbs.	33,060	8,752		bu. bu.	389 83½	31- 8'
(use), lbs.	17,554	4,377	1	ou.	00/2	
heese (sale), lbs.	50	5	Fruits, Berries, and A	Tuts.		\$10,05
(use), lbs.	330	38	Apples,	bu.	19,281	5,39
Cream, gals.	1,380	1,402		bu.	1	
dilk, gals.	182,967	28,085	Blackberries,	qts.	1,595	16
				qts.	37,025	2,30
$Food\ Products.$		\$3,141	Cherries	bu. bu.	6 9½	1
anned fruit (sale), lbs.	34	7	Chestnuts,	bu.	312	1:
(use), lbs.	4,847	747	Citron,	lbs.	465	1:
Catsup (use), qts.	6 10	2	Crab-apples,	bu.	72	6
Oried fruit (sale), lbs. (use), lbs.	542	63	Chestnuts, Citron, Crab-apples, Cranberries,	bbls.	102	59
ce, tons	808	1,122	Currants,	qts.	616 384	7 37
Iaple molasses (sale), gals.	180	205	Grapes,	lbs.	4,005	7
(use), gals.	76½	82	Huckleberries,	qts.	50	
laple sugar (use), lbs.	115	13	Melons,		112	
'ickles (use), bbls. 'inegar (sale), gals.	13 2,407	44 454	Pears,	bu.	78314	58
(use), gals.	1,860	401		bu. bu.	101/2	2
. ,,	,			qts.	762	11
Greenhouse Products.	l	\$15		qts.	1,596	22
				•	'	
lants, flowering and other .	-	15	Hay, Straw, and Fode	ler.	•	\$48,33
	İ	***		tons	8734	1,483
Hothouse and Hotbed Products.		\$97	English	tons	1,83714	33,908
abbage plants,	14,675	69	meadow millet	tons	373 6.1 <sub>2</sub>	3,759 120
Comato plants,	896	28	not classified,		52	646
			Straw,	tons	871/2	1,031
$Liquors\ and\ Beverages.$		\$2,671	Fodder, barley		48	69:
Cider (sale), gals.	8,682	1,111		tons	63334	3,123
(use), gals.	14,121	1,237		tous tous	113½ 104	1,260 1,595
Cider, boiled (sale), gals.	120	78		tons	2234	318
(use), gals. Vine (use), gals.	$\frac{263\%}{54}$	181 64	Beets (for stock),	bu.	47732	163
vine (use), gais.	94	0.4		bu.	935	24
Nursery Products.		\$628	Manta and Com.		l i	<b>610 FC</b>
rees, fruit	636	517	Meats and Game.			\$10,763
ornamental	31	111		lbs.	66,651	4,435
				lbs.	2,135 66,846	179 4,348
Poultry Products.	•	\$7,809		lbs.	18,571	1,794
eathers, doz.	21,892	4,761	Game, wild	lbs.	28	7,
eathers, lbs.	50	6	Frantables			<b>\$19.40</b> 6
auure, heu and bird . bu.	1,288	593	Vegetables.	1.11.1-		\$12,40
oultry, dressed: chickens, lbs. oultry, dressed: geese, . lbs.	11,945 140	2,365 29		b'nch's	$\frac{75}{22434}$	50
oultry, dressed : geese, . lbs.	227	55	string and shell .	bu.	105	12
				bn.	10	^~,
Wood Products.		\$37,562	Beets, table	bu.	37314	21
shes (sale), bu.	92	21	Cabbage,	heads	10,102	61
(use), bu.	2,304	547	Carrots	bu.	1,216%	45
ence rails (sale),	10	10	Corp green	b'neh's	60 416½	34
(use),	412	21	Corn, green	bu.	80	9:
irewood (sale), cords	4,21812	13,766		~{	1,010	10
(use), cords loop poles (sale),	1,537 1,400	3,760 14	Lettuce,	beads	430	13
umber (sale), M ft.	1,218	16,569	Onions,	bu.	701/2	7:
(use), M ft.	15334	1,901	Parsnips,	bu.	105	91
'oles, telephone	130	200	Pease,	bu.	10 194	19
osts, fence (sale),	5	1	Peppers,	bu.	21/2	228
(use),	470	54	Potatoes,	bu.	11,206	5,93
ailroad sleepers,	1,467	698	Pumpkins,		232,530	1,158
Other Products.		\$55	Rhubarb,	lbs.	1,157	34
			Squashes,	lbs.	45,710	647
lops, lbs.	23	8	Tomatoes,	bu.	126 946½	97 354
and aromatic	i	10	Not classified,	vu.	34072	1,351
		10	Not cinegified	- 1	*	

#### AGRICULTURAL PRODUCTS AND PROPERTY -- Continued.

COUNTY OF WORCESTER. TOWN OF WESTMINSTER - Concluded.

PRODUCTS AND PROPERTY. Quantity Value Products and Property. Quantity V. b. -

TROPECTS ASSOCIATION IS	· Camaran				
Property.			Domest'e Anima's, etc Con.		
Litud, acres	16,3633	\$340,917	Guinea fowls,	17	\$1. 11,17
Cultivated: Hay (used for), acres	2,688	122,025	Guinea (10.1), Helifets, Helifets, Hens and chickens, Hozs, Horses, Lambs, Milea cows, Oxen, Oxen, Pigs, Sheep; other than merino or Saxony,	0.104	3.76
Principal crops (used for), acres	5339 a	22,511	Hogs,	159	1.
Market gardens, acres Nurseries, acres	5,	75	Lambs.	1.5	
Nurseries, acres Drehards, acres Seed gardens, acres Other cultivated, acres	80	4,441	Milen cows	4.0	1 - 1
Seed gardens, acres Other cultivated, acres	41.3	2,502	Pigeons,	20	
		<u> </u>	Pigs,	247	
Uncultivated: Permanent pasture, acres	7,1401,	71.558	Savony,	55	
Other unimproved, acres Unimprovable, acres	1, 61 4	19,067	Strers,	45 18	1.1_
Mines, quarries, pits, etc., acres	15%	250 250	Steers, Turkeys, Other animals.	-	1
			Trait Trees on / Vines.		825,11
Woodland: Over 50 years' growth, acres	1,610	57,390	Apple		20.
Of 50 years or less, acres	2.13.01	26,355	Butternut,	1 igg	10
B &ddings.		8267.818	Butte nut,	17.4 17.4	51
Dwelling-houses,	231	177,475	Crab-apple.	1.2	20
Barns,	249	75,005 4,075	Hickory,	51	1
Granaries,	41	425	Peach,	1,38.1	95
Garmaries, Hondon, ses, Hondon, ses, Hondon uses, Hondon uses, Hondon uses, Outbundings, Shade	81	1,113	Chashud, Crab-apple, Hickory, Mulberry, Peach, Peac, Pium, Quince, Walnut, Grape vines,	1,38.1 2,110 100	0.7E 15
Items no uses,	28	200 (01) 805	Quince,	1950	
Outbuildings,	23 95	805	Walnut,	1,520	1,61
Shops,	26		Grape vines,	1,00	1,112
Slanghter-houses,	5	45.1 855			
Other bandings,			Aggregates.		
Machines, Implements, etc.			Products.		S193,51
Carts, wagons, harnerses, etc., Cultivators,	110	23,148 460	Animal products		12.80
Feed cutters,	18	102	Dairy products,		42.65
Harrows,	191 49	816 150	Food products.	1 1	3,14
Hay tedders,	6	195	Hothouse and leaded products,		1
Herse hoes,	1	250	Liquors and beverages,		2.67
Horse rakes,	73	1,202	Poultry products,		1.50
Implements,	- 4	8,270 210	Wood products,		37.5
Mowing machines	77	2,514	Cereals,		4.51
Feed catters, Harrows, Hay outters, Hay tedders, Horse hoes, Horse powers, Horse rakes, Implements, Marene spreaders, Mowing machines, Piows, Seed sowers, The sling machines.	315 15	1,597	Fruits, berries, and nuts,		10,0
The sling machines	4	160	Meats and game,		10.70
Other machines,	-	377	Animal products, Dairy products, Food products, Greenhouse products, Hothouse and hoched products, Liquous and howerages, Nurvery products, Poultry products, Other products, Other products, Fruits, horries, and mus, Huy, sraw, and fodder, Meats and game, Vegetables,		12,4%
Domestic Animals, etc.		\$60,751	Property.		\$701,90
Bees (swarms of	97 20	148 746	Land,		
Calves,	136	1,153	Machines implements, etc.,		04,26
Colts,	18 68	1,155	Buildings, Machines implements, etc., Demostic animals, etc., Fruit trees and vines,		60,73 28,15
170gs,	0.5	.51.5	Fillit trees and vides,		_ (1)
YTZJO')	of Wor	CESTER.	Town of Winchenbon.		
Products.			Pairy Products — Con.		
Animal Products.			Cream, gals. Milk, gals.	325 108,468	\$15 15,72
Calf skins	1 1	1		10 1,103	
Hides,	19	58	Toole Troitiers.		825
Honey, lbs.	50	11	Canned fruit (use), lbs. Catsup (use), qts.	810 6	4
Manure, cords Wool: other than merino	1,260	6,476	Dried fruit (use), lbs.	127	1
or Saxony, lbs.	119	23	Ice, tons Maple molasses (use), . gals.	45 314	5
(II 41 to a 17 11 7 1		410	Maple sugar (use), lbs.	100	1
		\$18	Pickles (use), bbis.	1,	ē
Clothing, Needle-work, etc.		18	Vinegar (sale), gals.	416 304	6 5
	380		(use), gals.	00±	
Hats (including "work on"), .	380				
Hats (including "work on"),  Dairy Products.  Butter (sale), lbs.		\$25,011 3,061	(use), gals.  Greenhouse Products.  Flowers, leaves, and vines, cut .		\$600

#### AGRICULTURAL PRODUCTS AND PROPERTY—Continued.

COUNTY OF WORCESTER. TOWN OF WINCHENDON - Continued.

PRODUCTS AND PROPERTY.	Quantity	Value	PRODUCTS AND PROPERTY.	Quantity	Value
Hothouse and Hothed Products.		\$59			\$2,928
Cabbage plants,	2,250	11	Beef, Ibs. Muttou, Ibs.	6,650	450
Celery plants,	200 2,123	2 46	Muttou, lbs.	70 37,728	2,308
			Pork, lbs,   Tripe, lbs,   Veal, lbs.	10	1
Liquors and Beverages.		\$1,197	Veal, lbs.	1,686	162
Cider (sale), gals. (use), gals. Cider, boiled (use), gals.	7,314 11,797	111	$\Gamma$ egetubles.		\$5,129
Cider, boiled (use), gals.	0	131			9
			Asparagus, b'nch's Beans, bu. string and shell . bu.	8514	190
Naršery Products.		\$41			38 44
Trees, fruit	58	41	Cabbage, heads Carrets, bu. Celery, b'nch' Corn. green bu. Cucumbers, bn./	2,727	200
Poultry Products.		\$3,496	Carrots, bu.	211 <sub>2</sub> 500	8 40
Eggs doz.	11,865	2,935	Corn, green bu.	68	64
Eggs, doz. Feathers, lbs. Manure, hen and bird . bu.	5	1	Cucumbers, bu. /	24	20
Poultry, dressed : chickens, lbs.	331 1,355	244 259	Lettuce heads	912	9 9
Poultry, dressed: turkeys, . lbs.	270	54	Onions, bu.	13	12
Poultry, dressed : other than chickens, geese, and tur-			Parsnips, bu.	5	5 21
keys, lbs.	18	3	green bu.	571,	61
			Potatoes, bu.	8,083	4,036
Wood Products.		\$5,607	Rhubarb, lbs.	128	174
Ashes (sale), bu.	10 97	3 22	Spinach bu.	54	27
Bark cords	1114	94	Squashes,	6,375	90
Firewood (sale), eords	531 770	2,394 2,297	Lettuce, heads Onions, bu. Parsnips, bu. Pease, bu. Potatoes, hu. Pumpkins, lbs. Rhubarb, lbs. Spinach, bu. Squashes, lbs. Tomatoes, bu. Turnips, table bu.	102	43
Hoop poles (sale),	2,000	3			
Lumber (sale), M ft.	70	749	Property.		
Ashes (safe), bu.  (use), bu.  Bark. cords  Firewood (safe), cords  (use), cords  Hoop poles (safe),  Lumber (safe), M ft.  (use), M ft.  Posts, fence (safe,	3 40	5υ 4.	Land. acres	18.031%	\$244,105
Other Products.		\$27	Cultivated:		
Seeds, garden, field, and	1		Hay (used for), acres Principal crops (used for), acres	2,575 2543 <sub>8</sub>	76,275 7,584
flower lbs.	45	11	Market gardens, acres	112	1,500
grass bu. Soft soap (use), bbls.	1 3	3 13	Orchards, acres Other cultivated, acres	390 %	9,596
				330 -2	9,500
Cereals.		\$1,798	Uncultivated:	- 0011/	50.710
Barley, bu.	122	76	Permanent pasture, aeres Other unimproved, acres	7,384 ½ 1,433 ½	53,719 7,651
Buckwheat, bu. Corn, Indian bu.	25 1,290	20 791	Other unimproved, acres Unimprovable, acres	321	66
pop bu.	34	55	Mines, quarries, pits, etc., acres	57	300
Oats, bu. Rye, bu.	1,007 600	426 430	Woodland:		
Kye,	600	450	Over 30 years' growth, acres Of 30 years or less, acres	1,400 4,4951	40,633 45,346
Fruits, Berries, and Nuts.		\$3,193	Of 50 years of less, acres	4,450	40,040
Amplea hu	10,469	2,138	Buil Jings.		\$133,074
Apples, Out. Blackberries, qts. Blueberries, qts. Blueberries, bu. Crab-apples, bu. Crab-apples, bu. Cranberries, bbls. Currants, qts. Grapes, bu.	110	10	Dwelling-houses,	148	93.925
Butternuts	5,040	321 1	Barns, Carriage-houses, Granavies, Hen-houses, Ice-houses,	164 13	35,065 1,075
Crab-apples, bu.	48	27	Granaries,	4	175
Currents bbls.	22 105	161 11	Hen-houses,	3 5	180 229
Grapes, bu. /	41514	431	Outbuildings,	9	205
100. )	25	1	Outbuildings, Sheds, Shops.	16	630
Huckleberries, qts.	64 18	5 2	Other buildings,	-	340 1,250
Melons	271/2	71			
Plums, bu. Raspberries, qts.	31 <sup>7</sup> 2 10	7	Machines, Implements, etc.		\$16,120
Strawberries, qts.	52	6	Carts, wagons, harnesses, etc., Cultivators,	40	10,376 159
			Feed cutters,	5	94
Hay, Straw, and Fodder.		\$33,714	Harrows,	115	585
Hay, clover tons	21	376	Hay cutters,	17	43 245
English tons meadow tons	1,422 228½	25,905 2,875	Horse powers,	4	170
millet tons	6	95	Horse rakes,	44	718 803
not classified, tons Straw, tons	37 45½	479 506	Mowing machines,	56	1,770
Straw, tons Fodder, barley tens	634	103	Plows,	202	972
corn tous	31914	2,109	Seed sowers,	4	47 138
dry tons	3 76	$\frac{45}{1,275}$	, and the second		
rye tons	916	155	Pomestic Animals, etc.		\$34,506
	12	9	Bulls,	16	877
wheat tous	105	- 66	Chalman		
wheat tous Beets (for stock) bu. Turnips (for stock) bu.	105 1,244	22 260	Calves,	85	696 515

#### AGRICULTURAL PRODUCTS AND PROPERTY—Continued.

COUNTY OF WORCESTER. TOWN OF WINCHENDON - Concluded.

PRODUCTS AND PROPERTY.	Quantity	Value	PRODUCTS AND PROPERTY.	Quantity	Value
Pomes" Arimais, etc Con.			Aggregates.		
Dogs, Geese, Heiters, Helers and chickens, Hors, Hoses, Lambs, Midch cows, Oven, Pies, Sheep; other than merino or Saxony, Steers, Turkeys,	07 16 87 0,362 172 164 1 204 204 1 104 72 1 15	\$0.80 24 1,5.85 1,633 2,9.78 14,297 69,454 1,829 420 207 1,87 207	Animal products, Clothing, needle-work, etc., Dairy products, Food products, Greethouse products, Hotherse and hothed products, Liquors and beverages, Nursety products, Poultry products, Wood products, Other products, Cereais,		\$\$9,666 6,565 18 25,011 281 60 59 1,195 41 3,40 5,607 1,708
Other animals		\$\$ \$ <b>7</b> ,855	Fruits, berries, and nuts, Hay, straw, and fodder, Meats and game,	: :	2.92
Apple. Batternut, Cherry, Crabapple. Peach, Pear, Plem, Grape vines.	6,860 2 10 21 107 25 25	0,500 27 15 422 55 184	Vegetables,  Property.  Land. Buildings. Machines, implements, etc., Demosite antima's, etc., Fruit trees and vines,		0,120 \$150,160 244,160 100,073 100,11 84,500 7,886

#### COUNTY OF WORCESTER. CITY OF WORCESTER.

Products.			Nursery Products - Con.		
Animal Products.		850.455	Trees, ornamental	_	\$1,500
	506	490	Vines,	-	205
** *		2 2 -	·		
Honey	730	1102 1	Poultry Products.		820,990
Manure, cords	7,926	84,572	Eggs, doz.	53,815	
Wool other than merino			fancy doz.	1-1	322
Wool other than merino or Saxony, lbs.	41	11	game doz.		50
		5-2- O 50-2	Feathers, lbs.	30	1.264
Dairy Products.		\$2,67200	Manure, hen and bird . bu.	3,427 25.057	5,300
Butter (sale), lbs.	7,064	2,420	Poultry, dressed : chickens, lbs. Poultry, dressed : geese, lbs. Poultry, dressed : turkeys, lbs.	312	53
(use), 10s.	1,440	4,51,4	Ponitry dressed turkeys lbs.	73	
Cream, gals.	3,991	3,546 195,976	Poultry, dressed: other than	,-	
Mirk, gals.	1,107,724	152,010	chickens, geese, and tur-		
Food Products.		\$5,657	keys, lbs.	178	40
Canned fruit (sale), lbs.	260	52			\$9,409
(use), lbs.	8,517	1,892 -		489	123
Catsup (sale), qts.	60	15	Fence rails (sale),	500	75
(use),	151 50	(11)	Firewood sale , cords	1,312	3,394
Dried fruit (sale),	50	4 8	(use , cords	1,054	4,036
Horse radish, grated (use), bot's	70 25	S	Lumber Sale , Mr.		853
lce tous	2.048	2.653	use), M ft. Posts, fence (sale),	45 220	558 33
lce, tons Pickles (use', bbls.	61;		(use ,	465	67
Vinegar sale), gals.	3,979	712	Railroad sleepers	\$15	270
(u-e), gals.	1.453	233			
Greenhouse Products.		\$27,650	Wooden Goods.		
Flowers, leaves, and vines, cut .	1 -	10,575	Barrels (sale',		21
Plants, flowering and other .		14,075	Barrels, half (sale),	12,600	18 30
,			Strawberry crates (sale),	120	9.0
Hothouse and Hotbed Products.		\$2,349			
Cabbage plants,	137,525	202	Other Products.		\$398
Cenery plants,	6.4,575	881	Hotbed mats (use),	65	77
Tomato plants,	140,575	1,706	Liniment (use), bot's	25	12
			Roots and heros, medicinal and aromatic	_	46
Liquors and Beverages.		\$3,124	Seeds, garden, field, and	_	40
Cider sale), gals.	20,165	1,974	flower lbs.	67	145
use) gals.	7,552	761	Soft soap (use), . , bbls.	20	108
Cider, boiled (use), gals.	119	63	• ` ` ′′		
Perry (sale), gals.	2 7	1 3	Cereals.		
(use), gals. Wine (sale), gals.	90	180	Barley, bu.	950	
Wine sale), gals. (use), gals.	76	142	Buckwheat, bu.	10	
(use), gais.		1	Corn, Indian hu.	31,516	
Nursery Products.	1	\$4,855	Oats, bu.	3,4154	584 1,944
Shrubs,	_		Rye, bu.	2,676	
Trees, fruit	_	2,350	Wheat, bu.	39	61
,					1

# AGRICULTURAL PRODUCTS AND PROPERTY—Continued. COUNTY OF WORCESTER. CITY OF WORCESTER—Continued.

Products and Property.	Quantity	Value	PRODUCTS AND PROPERTY.	Quantity	Value
Tech's, Berries, and Nas.		\$29,314			
Apples, bu.	15,232	7,622	Land. acres	18,240%	\$1,457,728
Blue dermes,	17.5 67 715	1,600	Cultivated: Hay (used for), acros	4,638	585,501
Blue cribe,	1001	143	Principal crops (used for), acres	1,5023	250,000
to the state of th	113	250 1	Market cardens acres	841.	17,512
Bithes   B	321 700	175 20	Nurscries, acres Orchards, acres Other cultivated, acres	22 1::21 <sub>q</sub>	6,887 16,425
Transpoles, bu.	1:29	123	Other cultivated, acres	406	57,428
Indiana, bbb.	10	1,711	Uncultivated:		
Good derries	1.04	41	Permanent pas u te acres	6,5704	868,159
Grapes,	8241	795	Permanent pas u.e. acres Other unimposed, acres	1,519	48,543
Huckleberrie qts.	10,253	839 10	Unimprovable acres Mines, quarri pi.s, etc., acres	174	2,020 4,075
Merche,	1.503	151			-,
Prous bu.	8,562 256	5,773	Woodland: Over "O years' growth, . acres	6001	71.885
Infrare a land	713	411	Of Dyears or less acres	2,300	\$5.140
Presidential contract of the c	8,051	1.1 16	,		50,000
She'thirks, bu. Strawbernes,	\$4,300	210 9,658			8525,530
Thimbleberries q.s.	1983	121	Dwelling-hous	320 849	455,950 272,500
			Carrage-houses	6.1	30,886
Hay, Spar and Folder.	1	S148.061	Cider mills	5 9.3	1.110
				38 51	20,815 20,675
Hay, clover tons	4,500	4,0°0   97,003	Grist and say mil's	3	10,053
meiov tous	1 8655		Hen-houses,	26 778	3,164 1,317
millet tons	137 2	2,010	Heth-notices, Hothed sushes, Lee-houses,	14	2.000
nor classified, tons	SHAP	4.512	Outly uldings. (Sheds, Shops, Shops, Shops, Shaghter-house.	29	2,001
Fodger, barky tons	1965	1.,05)	Shope	67 19	6,945 9,979
dry tons	2,5011, 7111	14,755 6,721	Slanghter-house.	7	8.71
oat tons	6551	6,365	£ (.(1)); ·	3	2,525
rve tons	115	1.52	Storcheuses.		7.59 3.500
Beets [for stock bu. Turnips (for stock bu.	0.585 9,7253	11-19			
	1		Ma 'times, Implements, etc.		\$78,553
Meals and trame.		\$23,954	Cart, wagens, harnesses, etc.,	-	48,875
	154.883	8,900	Cultivators	208 59	1,425 585
Beef, lbs.	2.57,17.7	15 856	Harrows,	341	2,370
Veal, 1bs.	26,200	0.014	Ilay entters.	113 44	44! 1,227
Game, wild	1(0)	51	Horse hoes,	37	1,200
			. Horse nower	9	100 700
Vegetabien.		\$74,074	Horse rakes, Implements,	140	2,14 8,990
Asparagus, b'uch's	20,865	2,391	Manur - spreade	16	1,180
Beans, , , bu.	363	560 1,772	Mowing machin	153 659	6,100 3,362
Beet greets, bu.	1,7494	113	Plows,	3	3,50.
Beets, table bu.	3,7731	2,701	Seed sowers,	66	470
Cabbage, heads Carrots, bu.	8,065	8,565 2,9 %	Other machines,	-	809
Carrots, bu. Carrots, heads Celery, b'nch'	2,074	207	Domestic Animals, etc.		\$207,260
Celery b'nch'	22,395	1,966	Bees (swiring of),	49	200
Cern, green bu. Cucumbers, bu. /	S,775 835	5,699 486	Tauls,	81	4.007
Carambers,	143,097	1,073	Calves,	265 20	5,830 3,935
Dandelions, bu.	197	119	1)0.54,	145	1,723
Egg plan',	120 109	19	pucks,	154 28	124
Lecks, bu.	168	84	Gerse,	105	50 71
Lettuce, heads Ohra, bu.	114,770	3,924	Heifers	324	10,893
Ohra, bu.	1,141	1,122	Hen: and chickens,	13,969 1,007	8,784 11,786
Oyster plant, bu.	28	65	Horses,	548	65,203
Parsley, bu. Parships, bu.	74 1,232	83 929	Lambs,	7	34
Pease, but.	91	16	Mileh co as	1,702 54	85,930 3,563
green bu.	1,684 5	1,890 136	Pigeons,	222	124
Peppers, bu. Potatoes, bu.	143 27,887	19,779	Pigs.	852	3,468
Pumpkins, lbs.	263,810	1,151	Sheep: other than merino or Saxony,	22	356
Radishes, b'nch' Rhubarb, lbs.	900 42,663	50 874	Other animals,		300
Spinach, bn.	4,912	1.983	Fruit Trees and Vines.	1	\$75,673
Squashes, lbs.	412,168	4,352	ll .	27,092	47,780
Tomatoes, bu. Turnips, table bu.	5,281 3,8241	5,077 1,893	Apple,	234	310
		2,397	Cherry,	578	803

#### AGRICULTURAL PRODUCTS AND PROPERTY - Continued.

COUNTY OF WORCESTER. CITY OF WORCESTER - Concluded.

Protects and Pre	PERTY.	quantity	Value	Problems (San A	Node Larv.	10yn. 	٠.	V ' · · ·
$T = \mathbb{C}(F) + ent(Vin$				$\Delta x_{ij} \phi_{ij}$	ota —	en.		
Chestruit,		281 281	8017 114					
		5, (3)	1 1		*4 + +			-1
		1 - 1	12. 39	War Charles				2 1
S W. 1 1 1		1, 21		Office that				3
		4,220						
i e promon				Strain Carter .				
71 4				200	1757.			17.57.3
								157,728 510
~.					rielen i			
0	rounts .			hard c				- 75

# $\label{eq:agricultural products and property-continued.}$ RECAPITULATION OF CITY AND TOWN AGGREGATES: PRODUCTS.

BARNSTABLE			I			Proi	CCTS			
Barnstable				Needle-	Dairy Products			and Hotbed	and	Nursery Products
3   Bourne,	1	BARNSTABLE.	\$51,596	\$2,425	\$172,136	\$12,586	\$42	\$63	\$992	\$2,411
Brewser			11,381	25	36,312		_			455
Definition   Color	4	Brewster.	515	_	1.252	-	-	-	-	_
Section   Sect	6	Dennis,	1,587	-	7,035	-	-	ł	_	_
9 Harwich,	S	Falmouth,	7,171	_		2,298	$\bar{2}$	3		43 366
11			270	-	11,050 1,040	241	_	36	10	220
33 Sandwich,					24,920	2,534	-	2		-
15   Varmouth   S25	13	Sandwich,		_	18,961		_	3	107	71 84
Table   September   Septembe	15	Wellileet,	3,028	- :	9,326		40	5	162	1,172
18		,		****		201.002	AW 100		****	20.500
19				\$606						\$2,593
22   Cheshire,   13,101   -   47,378   2,608   100   417   1,443   4   4   23   Dalton,   11,606   -   22,405   2,390   100   26   1,433   24   Egremont,   13,652   72   38,750   1,508   -   2   817   25   Fordia.   6,870   -   22,257   2,217   92   -   254   254   256   256   2,375   1,508   -   2   254   256   256   2,375   2,217   92   -   254   256   256   2,375   2,217   92   -   254   256   256   2,375   2,217   92   -   254   256   2,375   2	19	Alford,	5,792		20,521	925		-	541	730
Dalton   11,000   -	21	Cheshire,	13.101	-	47,378	2,603	100	417	1,443	407
25   Florida,	23	Dalton,	11,666		32,405	2,350	100	26	1,433	_
Timpeck   5,241	25	Florida,	5,879	-	22,297	2,217	92	-	254	50
Lancsborough   7,675   - 43,576   1,968   - 6   1,350   1,505   1,505   - 12,504   - 44,704   4,417   - 135   1,211   6   32   Mount Washington,   1,513   - 2,5050   - 2,5064   18   14   548   33   Mount Washington,   1,513   - 5,954   653   - 4   52   53   Mount Washington,   1,513   - 5,954   653   - 4   52   53   1,211   6   653   1,211   6   653   1,211   6   653   1,211   6   653   1,211   6   653   1,211   6   653   1,211   6   653   1,211   6   653   1,211   6   653   1,211   6   653   1,211   6   653   1,211   6   653   1,211   6   653   1,211   6   653   1,211   6   653   1,211   6   653   1,211   6   6   6   6   6   6   6   6   6	27		16,266 $5,241$	28	78,690 18,449		5	2		s
1	29		7,773 7,675	-	43,576	1,968	-	6	1.350	25 37
32   Monterey		Lenox,		i i	$\frac{39,969}{43,704}$		5 -		1,247 1,211	650
New Ashford,   2.436   10   7.222   709   -   753		Monterey, Mount Washington,		-	25,905 5,954		18			20
Solution   Solution	34				7,000	5,285	-	15		- 6
38 Peru,	36	North Adams, .	6,449	-	31,928 14,717	727	1,149		597	5
40 Richmond, . 7.110	38	Peru,	4,929	- i	16,656	1,040			287	400
## Savoy,	40	Richmond,	7.119	-	24,579	1,920	-	4	848	_
44 Stockbridge, 10,000 - 57,075 4,256 - 19 612 def Tyringham, 3,906 - 16,348 2,072 - 19 870 def Washington, 4,903 - 18,602 4600 541 47 West Stockbridge, 9,886 150 34,579 2,765 5 75 1,340 48 Williamstown, 15,596 - 84,555 3,788 20 127 2,461 2 Windsor, 8,209 23 35,446 2,483 - 6 918 2	42	Savoy,	5,615	125	24,224	2,182	-	<b>6</b> 0	505	18
46         Washington,         4,903         -         15,602         460         -         -         541           47         West Stockbridge,         9,886         150         34,579         2,765         5         75         1,240           48         Williamstown,         15,596         -         84,585         3,788         20         127         2,461         2           50         BRISTOL.         \$212,798         \$1,090         \$842,629         \$48,824         \$23,351         \$9,699         \$30,599         \$4.1           51         Acushnet,         11,585         -         28,332         *1,504         25         115         1,710         3           52         Attl-borough,         18,032         -         107,751         3,032         230         868         4,038         1           54         Dartmouth,         18,032         -         51,440         960         76         377         1,176           54         Dartmouth,         31,446         -         92,815         5,675         272         79         1,297         2           56         Easton,         7,568         63         33,357         1,986 <t< td=""><td>44</td><td>Stockbridge,</td><td>16,930</td><td>_  </td><td>57,075</td><td>4,256</td><td>-</td><td>19</td><td>612</td><td>-</td></t<>	44	Stockbridge,	16,930	_	57,075	4,256	-	19	612	-
48         Williamstown, 15,596         -         84,555         3,788         20         127         2,461         2           50         BRISTOL.         \$212,798         \$1,090         \$842,629         \$48,824         \$23,351         \$9,699         \$30,599         \$4.12           51         Acushnet, 15,092         -         107,751         3,062         200         868         4,038         1           52         Attleborough, 15,092         -         107,751         3,062         200         868         4,038         1           53         Berkley, .         7,116         75         31,401         960         76         377         1,176         3           54         Dartmouth, 31,446         -         92,815         5,675         272         79         1,297         9           55         Dighton, 6,472         53         21,412         3,585         755         1,184         1,010         1,56           56         Easton, 7,768         63         38,357         1,986         -         3         896           57         Fairhaven, 10,120         400         29,065         3,439         500         60         1,215         15	46	Washington,	4,903	-	18,602	460	_	-	541	=
50 BRISTOL. \$212,798 \$1,090 \$842,629 \$48,824 \$23,351 \$9,699 \$30,599 \$4.15 51 Acushnet, . 17.585 - 28,332 *1,504 25 115 1,710 33 52 Attleborough, . 15,032 - 107,751 3,032 250 868 4,038 1. 53 Berkley, . 7,116 75 31.401 960 76 377 1,176 54 Dartmouth, . 31.446 - 92,815 5,675 272 79 1,297 55 Dighton, . 6,472 53 21,412 3,585 755 1,184 1,000 1,56 56 Easton, . 7,68 63 83,357 1,986 - 3 896 57 Fairhaven, . 10,120 400 22,065 3,439 500 60 1,215 18 58 FALL RIVER, . 4,453 - 38,016 167 - 152 1,188 59 Frectown, . 7,106 10 17,275 343 - 30 2,789 10 60 Mansfield, . 12,522 - 22,466 1,584 714 68 881 88 61 New Bedford, . 12,522 - 22,466 1,584 714 68 881 88 62 Norton, . 4,512 - 18,211 1,967 - 806 63 63 Raynham, . 7,477 350 34,855 241 150 66 875 64 Rehoboth, . 21,124 139 70,932 3,548 5 29 2,576 64 Rehoboth, . 21,124 139 70,932 3,548 5 29 2,576 64 Rehoboth, . 21,124 139 70,932 3,548 5 29 2,576 65 Somerset, . 5,829 - 30,502 434 75 411 500 66 875 63 TAUNTON, . 11,122 - 50,141 6,551 20 29 2,576 66 Somerset, . 5,829 - 30,502 434 75 411 500 66 875 63 TAUNTON, . 11,122 - 50,141 6,551 20 29 2,140 33 60 Westport, . 13,413 - 65,663 1,000 5 32 1,913 60 60 Westport, . 13,413 - 65,663 1,000 5 32 1,913 60 60 Westport, . 13,413 - 65,663 1,000 5 32 1,913 60 60 Westport, . 13,413 - 65,663 1,000 5 32 1,913 60 60 Westport, . 12,97 66 8,558 613 1,000 5 32 1,913 60 60 Westport, . 12,97 66 8,558 613 1,000 5 42 2	48	Williamstown, .	15,596	-	84,585	3,788		127	2,461	242
51 Acushnet,		·					_			_
52 Attleborongh, 15,002 - 107,751 3,032 250 868 4,038 1.  53 Berkley, 7,1116 75 31,404 960 76 377 1,176  54 Dartmouth, 31,446 - 92,815 5,675 272 79 1,297  55 Dighton, 6,472 53 21,412 3,585 755 1,184 1,010 1,56  56 Easton, 7,68 63 33,357 1,086 - 3 896  57 Fairhaven, 10,120 400 22,065 3,430 500 60 1,215 18  58 FALL RIVER, 4,453 - 38,016 10 17,275 343 - 30 2,789 14  60 Mansfield, 12,522 - 22,466 1,584 714 68 881 88  61 New Bedford, 5,702 - 35,471 9,183 19,860 2,844 1,539 30  62 Norton, 4,512 - 18,211 1,967 - 806 63  63 Raynham, 7,477 350 34,855 241 150 66 875 464 Rehoboth, 21,124 130 70,932 3,548 5 29 2,576 64 Rehoboth, 21,124 130 70,932 3,548 5 29 2,576 65 Seekonk, 14,104 - 58,659 2,435 485 1,220 1,872 66 8,374 11,22 - 50,141 6,551 20 2,229 2,576 63 TAUNTON, 11,122 - 50,141 6,551 20 2,132 2,029 3,548 10 Westport, 13,413 - 65,633 1,000 5 32 1,913 34  70 DUKES. \$21,532 \$622 \$51,467 \$3,138 \$2,278 \$47 \$310 \$60 \$72 \$100 \$72				\$1,090						\$4,137
54 Dartmouth, 31.446 - 92.815 5.675 272 79 1.297 55 Dighton, . 6.472 53 21.472 3.585 755 1,184 1,010 1.56 Easton, . 7,568 63 33.357 1,086 - 3 896 57 Fairhaven, . 10,120 400 22.965 3.490 500 60 1,215 18 18 FALL RIVER, . 4,453 - 38.916 167 - 152 1,188 50 Freetown, . 7,106 10 17.275 343 - 30 2,789 10 60 Mansfield, . 12,522 - 22.466 1,584 714 68 881 881 81 New Bedford, . 12,522 - 35.471 9,183 19,860 2,844 1,559 30 10 10 10 10 10 10 10 10 10 10 10 10 10	52	Attleborough,	18,032		107,751	3,032	250	868	4,038	300 150
56 Easton,	54	Dartmouth,	31,446	-	92,815	5,675	272	79	1,297	92
58 EALL RIVER, 4,453 - 38,016 167 - 152 1188 50 Frectown, 7,106 10 17,275 343 - 30 2,789 11 60 Mansfield, 12,522 - 22,466 1,584 714 68 881 881 61 NEW BEDFORD, 5,702 - 35,471 9,183 19,860 2,844 1,559 33 62 Notion, 4,312 - 18,211 1,967 806 875 62 Notion, 7,477 350 34,855 241 150 66 875 64 Rehoboth, 21,124 139 70,952 3,548 5 20 2,576 65 Seckonk, 14,194 - 55,659 2,435 485 1,220 1,572 66 Somerset, 5,829 - 30,502 434 75 411 539 65 Seckonk, 12,905 - 56,575 2,009 159 2,132 2,029 63 TAUNTON, 11,122 - 50,141 6,551 20 29 2,140 36 17 Notice of the section of the	56		7,968		33,357	1,056	-	3	896	1,500
59 Frectown, . 7,106 10 17,275 343 - 30 2,789 10 69 Mansfield, . 12,522 - 22,466 1,584 714 68 881 881 81 8 81 8			10,120 4,453	400	38,016		500		1,188	192
61 New Bedford, 5,702 - 35,471 9,185 19,860 2,844 1,559 3 62 Norton,	59	Freetown,	7,106 12,522	10	17,275	343	714	30 68	2,789	166 864
63 Raynham, . 7,477 350 34,855 241 150 66 875 64 Rehoboth, . 21,124 130 70,932 3,548 5 29 2,576 65 Seekonk,	61	NEW BEDFORD, .	5,702 4,312	-	35,471	9,183		2,844	1,559	300 11
66 Seekonk, . 14,194 - 55,059 2,435 485 1,220 1,572 5 66 Somerset, . 5,829 - 30,502 434 75 411 589 6 67 Swansea, . 12,905 - 56,575 2,009 159 2,132 2,029 5 68 TAUNTON, . 11,122 - 50,141 6,551 20 29 2,140 33 69 Westport, . 13,413 - 65,653 1,090 5 32 1,913 5  70 DUKES. \$21,532 \$622 \$51,467 \$3,138 \$2,278 \$47 \$310 \$3  71 Chilmark, . 5,789 210 8,696 233 107 2  72 Cottage City . 1,297 66 8,353 613 1,963 42 2	63	Raynham,	7,477		34,565	241		29	875	50
67 Swansea,	65	Seekonk,	14,194	- 1	58,089	2,435	485	1,220	1,872	25 50
60 Westport, . 13,413 - 65,653 1,000 5 32 1,913 5  70 DUKES. \$21,532 \$622 \$51,467 \$3,138 \$2,278 \$47 \$310 \$6  71 Chilmark, 5,789 210 8,696 233 107 2  72 Cottage City 1,297 66 8,355 613 1,963 42 2	67	Swansea,	12,905	- 1	56,875	2,009	159	2,132	2,029	$\frac{25}{354}$
71 Chilmark, 5,789 210 8,696 223 107 2 Cottage City 1,297 66 8,353 613 1,963 42 2										58
72 Cottage City 1,297 66 8,358 613 1,963 42 2							\$2,278	\$47		\$90
73   Edgartown,   4,461   213   14,566   973   19   2   7	72	Cottage City,	1,297	66	8,353	613			2	25
	73	Edgartown,	4,461	213		973	19	2	7	3

<sup>\*</sup> See concluding paragraph of the  $\Lambda {\tt NALYSIS}.$ 

				Prob	TT.					
Products	Wood Products	Wooden Goods	Other Products	Cereals	Fruits, Berries, and Nuts	Hay, Straw, and Todder	Meats and Game	Vegeta- bles	Property.	
\$94,504	\$09,953	\$35	\$2,204	\$15,426	\$335,763	\$127,021	\$27,515	\$61,570	8850,175	1
14,869 1,852 460 1,319 2,056 9,429 7,292 13,258 21,493 444 8,501 5,001 13,380 844	8,182 3,682 434 191 191 1,426 9,022 6,502 536 3,196 6,502 1,043 1,128 20	.13	203 20 837 233 395 16 5 150 93 27 25	0,206 400 107 523 196 1,025 2,718 1,226 3,579 1,425 93 169 237	5,003 35,210 3,741 20,266	29,897 5,893 1,132 5,444 9,192 17,625 11,128 18,754 12,789 6,852 6,852 6,854	7,550 968 320 605 752 1,075 4,233 1,956 2,147 1,150 175 2,047 1,320 954 430	11,597 1,307 571 1,003 2,006 2,004 7,041 7,685 7,112 578 6,831 547 8,652 7,011 8,850 7,20		2 3 4 5 6 7 8 9 10 11 12 13 14 15 16
\$143,998	\$288,104	\$2,729	\$39,832	\$303,688	\$114,087	\$1,276,936	\$309,403	\$200,060	\$4,400,025	17
4.700 4.501 0.124 0.117 1,550 1,550 1,672 1,673 2,573 4,674 4,266 2,537 1,478 4,748 4,748 4,748 4,748 4,748 4,748 4,748 4,748 8,666 8,550 1,378 8,666 8,500 1,378 8,666 8,500	3,503 8,104 17,948 17,148 10,120 4,132 25,573 2,064 4,772 11,018 8,211 9,050 1,25		108 1,217 824 538 105 273 183 838 55 63	5,589 7,098 2,662 9,471 634 4,199 10,637 1,476 50,106 7,755 4,794 12,609 12,431 5,607 2,130 2,446 18,393 2,150 2,144 3,493 4,108 4,708 4,708 4,509 4,639	2,092 2,788 1,595 6,958 1,603 2,056 1,910 8,555 8,64 1,556 8,640 4,217 7,918 8,564 6,540 4,217 7,918 8,864 6,900 2,952 9,958 4,572 15,919	50,612 15,617 20,524 10,121 32,026 35,050 21,047 29,183 20,834 46,053 46,053 46,053 46,053 18,183 21,183 21,183 21,423 46,044 48,183 21,423 87,930 41,420 87,940 41,420 87,940 41,420 87,940 87	9,758 5,495 7,491 15,744 3,260 10,304 11,158 7,757 15,296 6,492 7,684 1,161 1,551 22,736 6,692 11,993 10,496 7,962 11,993 10,496 11,993 10,496 11,281 11,281 9,445 5,589 4,737 7,083	12,078 2,501 2,501 2,508 4,250 5,483 4,637 7,520 6,234 5,975 9,142 14,977 6,681 1,986 2,968 17,500 18,101 5,179 4,884 29,722 6,582 16,427 8,585 15,232 6,936 5,191 7,842 7,977 18,244 6,707	154,017 68,007 98,005 174,443 67,005 18,074 134,094 88,757 289,070 74,407 104,757 148,011 109,872 172,450 96,618 21,753 62,157 79,554 69,161 351,057 119,244 157,846 88,941 1253,027 182,075 88,091 153,681 153,681 153,681 153,681	24 25 26 27 30 30 31 32 33 36 36 37 37 40 41 41 44
\$348,111	\$247,910	\$7,512	\$14,516	\$118,980	\$263,194	<b>\$7</b> 45,300	\$112,359	\$413,596	\$3,444,914	50
9,418 24,616 16,829 33,867 18,55 10,049 14,459 3,754 7,456 3,250 3,250 14,297 7,657 10,858 35,256 51,218	14,475 52,544 5,576 18,625 7,172 25,739 2,890 5,889 18,549 9,910 2,016 10,634 11,402 21,558 11,104 555 7,303 20,741 10,482	11	60 576 21 2,956 66 902 1,250 95 200 175 18 21 281 204 7,403	8,005 7,257 15,027 15,027 8,420 2,486 4,058 2,452 1,742 1,657 2,161 1,503 9,732 5,742 8,440 14,60 25,847		25,6,0 34,0,0 36,4,0,1 36,4,0,1 36,4,0,1 36,5,0,1 36,5,0,1 36,5,0,1 36	3,772 16,991 3,789 19,772 5,563 3,519 1,776 2,550 2,947 8,029 5,513 1,985 8,051 6,241 8,794 10,517 5,263 21,816	15,526 27,063 11,244 47,655 22,452 9,529 17,181 15,521 9,517 7,569 12,058 4,083 8,242 33,529 45,118 21,446 45,541 18,511 45,454	S3.757	51 52 54 55 56 57 56 61 62 64 65 66 67 69
\$17,546	\$11,249	\$31	\$4,755	\$6,504	\$11,773	\$44,087	\$15,512	\$19,479	\$211,320	70
3,520 2,031 4,453	2,780 1,185 2,947	-	1,5% 20% 507	2,263 236 1,677	\$55 438 1,692	$^{12,575}_{3,207}_{10,766}$	4,474 (666 3,506	3,411 2,823 4,623	46,5 <u>22</u> 20,001 50,005	71 73 78

<sup>\*</sup> See concluding paragraph of the ANALYSIS.

# $\label{eq:agricultural products and property-Continued.}$ RECAPITULATION OF CITY AND TOWN AGGREGATES: PRODUCTS—Con.

					Prot	UCTS			
	COUNTIES, CITIES, AND TOWNS.	Animal Products	Clothing, Needle- work, etc.	Dairy Products	Food Products	Greenhouse Products	Hothouse and Hotbed Products	Liquors and Beverages	Nur ery Products
-	DUKES - Con.	•							
1 2 :	Gay Head, Gosnold, Tisbury,	\$236 2,942 6,807	\$7 126	\$1,073 1,152 17,622	\$16 - 1,303	\$296	- \$3	\$194	÷62
4	ESSEX.	\$274,616	\$23,200	\$1,225,577	\$19,220	\$44,915	\$5,664	\$44.667	\$20,418
5 6 7 8 9 9 10 1 12 1 1 1 1 1 1 1 1 1 1 1 1 1 1 1 1	Amesbury, Andover, Andover, Becerly, Boxford, Bradford, Bradford, Danvers, Issex, Georgetown, Geof ester, Groveinad, Hamilton, Haverhill, Isswift, Lawrenge, Lynnield, Manchester, Andolehead, Merriane, Methane,	5,591 22,258 13,076 110,001 6,172 13,443 4,590 4,075 8,258 12,794 11,725 3,573 3,500 11,084 6,578 11,795 11	175 218 7.518 3890 1,525 657 1.00 2,657 1.00 200 74 905 825 825 1,741 2,157 2,157 2,157 4,286	02.133 14.7 7	1,000 2,781 2,858 1,779 1,640 1,650 2,100 2,100 1,988 2,001 1,988 278 1,445 444 2,781 1,016 1,01	250 215 3,900 97 500 913 75 6,950 15 1,000 1,050 11,721 8,713 2,510 460 2,911 1,55 300 2,915 1,55 300 2,915 1,55 300 2,915 1,56 300 300 300 1,75 300 300 300 300 300 300 300 300 300 30	1 777 405 226 857 1,129 575 682 111 1112 533 82 65 65 14 698 11 2200 71 1 2200 1 1 220 1 1 1 1 22 1 1 1 1 1 1	406 8,471 554 1,704 2,118 1,251 1,255 1,257 1,106 2,559 2,509 1,550 2,511 689 2,617 1,430 2,755 1,554 2,617 1,431 1,431 1,431 1,441 1,451	50 527 27 1,260 528 29 29 115 140 3,900 30 30 72 200  72 200  150 160 170 170 170 170 170 170 170 17
40	FRANKLIN.	\$299,743	\$1,221	\$1,088,204	\$74,034	\$4,463	\$1,418	\$33,860	\$7,399
41 42 43 44 45 45 45 51 55 56 57 58 60 61 65 66	Ashfield, Berundson, Berundson, Buck, ad, Charlemont, Colrain, Conv. v. Deorfield, Berundson, Bertield, Berundson, Bertield, B	10,503 11,198 10,344 11,467 11,407 11,901 13,825 11,581 11,581 15,834 8,174 6,570 6,006 11,600 6,006 19,017 17,200 4,515 16,700 1,633 16,802 3,235 15,110	284 365 44 112 295 51 58 90 67 65 4 146 944 42 367 16 58 432 226 61 68	93,122 50,555 45,994 57,508 45,809 197,507 94,125 6,125 22,004 32,252 27,996 47,998 22,555 6,150 65,570 16,826 55,410 65,570 16,826 55,420 8,112 30,046 22,038 51,240 30,046	4,765 2,005 1,392 7,150 4,610 4,620 3,55 1,265 4,050 3,202 4,614 2,572 2,913 8,203 1,776 4,107 4,501 2,538 718 3,347 1,853 1,258 2,814	100 100 100 100 100 100 100 100	75 16 17 18 19 19 18 183 111 1 5 2 2 15 15 76 8 8 5 76 8 19 10 10 10 10 10 10 10 10 10 10 10 10 10	814 1,170 1,170 1,170 1,170 1,170 1,170 1,170 1,170 1,170 1,170 1,170 1,170 1,170 1,170 1,170 1,170 1,170 2,231	8 100 100 100 100 100 100 100 100 100 10
67	HAMPDEN.	\$226,917	\$1,780	\$950,20S	\$60,130	\$33,223	\$7,027	\$47,364	\$3,208
68 60 70 71 72 78	Agawam,	31,433 9,040 10,165 6,254 12,816 10,418	59 13 930 14 112	50,556 49,479 43,846 23,130 53,559 36,037	3,287 6,970 2,045 5,555 2,854 4,002	67 81 17 91 1,988	166 100 907 40	3,401 1,263 2,095 1,056 1,563 2,394	14 40 115 643

	Products												
Poultry Products	Word Products	Wooden Goods	Other Products	Cereals	Fruits, Berrys, and Nuts	Hay, Straw, Postcer	Meats and Grane	Ve eta					
\$180 400 6,863	\$485 50 3,852	\$14	\$205 295 1,926	\$420 199 1,709	\$2 8,780	\$1,290 2,875 14,271	\$308 411 54.87	\$5.55 5.50 1.50	\$1,97 \$9.2 77. 0	1 215			
\$225,150	\$150,831	\$717	\$21,151	\$92,004	\$269,574	\$1,082,957	6115,812	8700,755	74, (12,618				
0.002 11.145 12.221 5.216 4.855 0.005 4.835 6.006 4.835 6.006 12.00 1.006 1.00	9,156 4,211 8,063 4,720 2718 6,062 277 7,598 2,758 4,950 4,025 11,175 7,000 11,175	11 12 13 14 15 14 15 15 14 15 15 15 15 15 15 15 15 15 15 15 15 15	951 951 20 1889 20 1889 1055 1057 20 1,625 4,470 4,470 4,470 4,470 4,470 1,420 4,470 1,625	2.057 - 818 2.214 5.248 7.950 823 167 197 404 1.465 6.275 8.00 8.275 1.50 1.50 1.50 1.50 8.275 1.50 8.275 1.50 8.275 1.50 8.275 8.28 8.20 8.20 8.20 8.20 8.20 8.20 8.20	15.205   6,160   9,412   8,517   9,045   6,905   8,807   10,175   4,176   12, 68   2, 26   2, 26   1,270   2,004   12,70   2,004   12,70   2,004   12,70   2,004   12,70   12,70   12,70   12,70   12,70   12,70   12,70   12,70   12,70   12,70   12,70   12,70   1,014   1,70   1,014   1,70   1,014   1,70   1,014   1,70   1,70   1,014   1,70   1,014   1,70   1,014   1,70   1,014   1,70   1,014   1,016   1,170   1,014   1,016   1,	100   100	7.1 W 5.048 8.060 0.045 8.060 0.045 6.025 7.0210 7.	#88 bit   100 pt   10	10.00	17			
\$105,904	\$281,214	\$3,511	\$116,742		8170,579	8947,029	9020,757	£ 233,970	\$3,63,76				
5.144 4.516 8.128 8.649 4.104 2.756 8.707 7.06 6.748 8.707 2.726 2.102 4.008 6.000 7.552 4.018 4.018 4.018 4.018 4.018 4.018 4.018 4.018	\$3513 13,005 12,155 10,154 11,155 11,156 13,001 13,006 15,006 15,006 12,006 12,006 12,006	05	146 11,415 62,004 478 6,201 207 552 1,188 85 92 4,712 183 3,979 85	5,136 7,247 11,154 11,154 1,200 1,000 10,105 5,018 5,018 5,720 6,094 6,0472 4,114	4,248 11,422 11,422 11,422 11,422 11,422 4,413 6,415 6,415 6,415 6,415 1,056 10,430 6,410 9,232 6,640 8,640 9,232 6,640 7,446	6,556 89,772 27,573 58,046 46,844	14,857 11,014 11,02,7 11,02,7 11,02,7 11,02,0 2,03,74 41,05 6,7,7 10,00 6,7,7 10,00 11,00	5.0.1 5,512 5,512 5,512 5,515 6,755 21,115 1,056 1,057 1,540 7,850 6,111 6,068 2,317 11,025 11,025 16,170	157.052   2	2 5 5 5 5 5 5 5 5 5 5 5 5 5 5 5 5 5 5 5			
\$126,021	\$234,728	\$696	\$107,397	\$231,264	\$152,587	\$843,882	\$173,571	\$302,426	\$3,510,429	67			
13,638 4,815 4,848 3,489 8,460 4,365	7,148 18,760 13,186 15,999 8,957 17,767	60 34	27,713 265 771 320 59 2,541	24,214 3,731 10,191 2,886 16,145 4,466	3,16s 5,212 4,121 7,464	76,012 40,747 47,365 29,215 42,229 37,208	13,956 9,195 9,924 7,584 5,640 11,661	31,094 8,172 10,584 5,473 80,553 10,813	\$45,294 156,059 164,393 105,394 195,323 155,999	68 69 70 71 71			

	Garage Garage		Products									
	COUNTIES, CITIES, AND TOWNS.	Animal Products	Clothing, Needle- work, etc.	Dairy Products	Food Products	Greenhouse Products	Hothouse and Hothed Products	Liquors and Beverages	Nursery Products			
	HAMPDEN - Con.											
1 2 3 4 5 6	Hampden, Holland, HoLYOKE, Longmeadow, Ludlow, Monson,	\$7,564 2,085 7,421 17,403 8,009 11,708	\$95 6 173 15 - 130	\$34,315 6,870 49,082 61,386 52,594 59,473	\$1,754 479 1,080 1,564 2,175 3,242	\$36 5 - 82	\$7 6 3 12 94	\$2,831 550 1,498 1,923 3,129 4,131	\$42 73 36			
8 9 10 11 12 13	Montgomery, Palmer, Russell, Southwick, SPRINGFIELD, Tolland, Wales,	3,292 10,842 2,521 6,828 9,861 3,258 2,657	116 - 13 29	18,714 49,249 10,158 31,638 48,306 13,650 8,890	853 1,047 528 1,925 1,822 5,073 206	10 5 14 1,527 22,553 16	1,898	1,364 2,855 888 2,429 1,092 1,205	50 75 2 150 1,277 . 80			
14 15 16	Westfield, West Springfield, Wilbraham,	29,609 11,536 8,897	75 	113,890 58,255 38,131	7,772 3,680 2,217	3,638 3,080 13	$\begin{array}{c} 16 \\ 2,690 \\ 821 \\ 12 \end{array}$	1,035 3,940 3,593 2,229	350 8 246 27			
17	HAMPSHIRE.	\$252,950	\$3,335	\$1,050,825	\$68,379	\$12,440	\$3,296	\$35,764	\$8,351			
18 19 20 21	Amherst, Belchertown, Chesterfield, Cummingten,	30,502 19,481 7,646 5,789	15 136 -	144,407 79,978 27,193 28,044	3,400 6,105 8,668 5,650	712 205 55	1,178 90 2 -	2,613 5,930 1,083 466	1,291 19 37			
23 24 25 26	Easthampton, Enfield,	12,102 5,858 3,949 13,405 4,550	200 61 50 8 247	39,689 17,030 16,533 63,981 14,288	1,973 396 2,785 1,269 478	3,305 200 10 -	145 176 6 80	2,951 658 804 1,075 561	381 10 52 100			
27 28 29 30 31	Hadley, Hatfield, Huntington, Middlefield,	28,455 15,543 6,350 6,383	118 68 67	93,826   49,985   25,304   15,788	3,053 1,747 4,423 4,399	30 299 12	159 43 11 -	1,010 988 1,731 264	282 100 10			
32 33 34 35	NORTHAMPTON, Pelham, Plainfield, Prescott, Southampton,	18.606 3,614 4,070 2,603 15,320	313 53 781 686	$\begin{array}{c} 74,679 \\ 17,278 \\ 25,060 \\ 14,153 \\ 70,221 \end{array}$	189 1,228 3,204 1,228 1,082	7,500	160 8 25 68	2,475 $782$ $400$ $867$ $1,702$	5,350 21 58 575			
66 87 88 89	South Hadley, Ware, Westhampton, Williamsburg,	$\begin{array}{c} 13,244 \\ 9,917 \\ 4,806 \\ 9,207 \end{array}$	36 114 50 -	\$2,021 54,942 31,544 39,810	1,437 2,934 2,721 949	100	93 23 12 7	2,225 3,442 745 1,739	25 10 - 30			
10 11	Worthington, MIDDLESEX.	\$558,900	332 \$11,770	\$0,971 \$2,116,273	9,066 \$62,804	\$256,682	\$21,386	1,253 \$48,665	\$52,427			
12	Acton,	18,627	-	77,065	984	17	53	834	10			
13   14   15   16	Arlington,	3,729 9,425 5,961 2,995	12 370	11,680 36,384 16,841 10,187	36 1,287 1,639 746	$\begin{array}{c c} 2,200 \\ - \\ 1,000 \\ 2,290 \end{array}$	$ \begin{array}{r} 3,426 \\ 17 \\ 281 \\ 624 \end{array} $	101 1,229 839 127	8 3 81			
18 19 50	Bedford, Belmont,	11,468 5,009 16,851 6,838 10,171	1,718 24 362	44,623 19,014 53,906 31,019 25,546	316 270 1,006 620 251	8,225 28 4 510	1,062 334 3 51	677 1,854 742 119 902	750 550			
23456	Cambridge,	710 7,103 10,798 33,202 19,946	12 41 -	8,771 28,808 44,081 102,856 79,115	416 872 760 600	40,536 3 1,500 1,328 5	1,050 9 140 129	1,102 1,741 452 2,241	1,540 40 142 4,323			
7 8 9 0	Dunstable, Everett,	7,131 1,919 28,268 17,155	1,015	26.105 20,123 81,181 56,120	1,040 84 1,830 5,725	12,520 7,358 495	41 7 415 807 63	1,448 101 2,194 1,703	2,065 - 1,411 175 -			
1 2 3 4 5	Holliston,	11,656 10,202 5,857 28,520	210 655 1,017 23	29,883 47,561 26,278 108,349	2,599 856 2,053	30 445 10,500	330   29   65   1,328	239 5,190 269 1,885	1,175 - 500			
5 7 8	Lincoln, Littleton, LOWELL, MALDEN, Marlborough,	18,726 11,969 11,009 923 16,243	75 25 2,010	67,365 65,826 33,983 12,504 66,541	$\begin{array}{c} 2,711 \\ 1,174 \\ 1,350 \\ 4 \\ 1,671 \end{array}$	1,610 4 29,912 29,540 692	104 136 1,976	944 106 808 44 889	1,565 1,445 85			
0 1 2 3	Maynard, Medford,	6,150 2,992 1,391 10,249	15 100	22,370 15,984 14,410 28,142	148 5,643 134 120	10,100 20,552	1,007 98 91	41 13 135 25	150 50 -			
5 6	Newton, North Reading,	$ \begin{array}{c} 10,930 \\ 6,531 \\ 10,823 \end{array} $	2,101	48,361 24,045 41,247	2,683 2,144	13,643 2,910	692 9 49	531 1,842 829	195 200 -			

				Рворг	CTS					-
Poultry Products	Wood Products	Wooden Goods		Cereals	Fruits, Berras, and Nuts	Hay, Straw, and Fodder	Meats and Game	Vegeta- bles	Total Propters	
\$4.322 1,307 3,181 7,270 7,559 4,942 1,979 5,705 1,670 4,100 14,561 1,842 1,442 1,442 1,442 16,737 6,593	\$5,673 4,681 2,990 6,125 18,113 14,673 5,438 10,775 10,953 9,608 4,274 7,795 6,921 30,034 7,478 7,700	\$3 93 94 27 45 40 30 28 5 10 134 3	\$61 91 425 6,001 58) 50 14 11,433 452 991 48,194 6,973 82	\$7,444 2,496 16,568 19,942 9,423 1,923 1,923 1,023 1,297 1,290 1,200 1,201 1,204 1,205 1,207 1,206 1,415 14,415	\$9,548 1,072 3,940 6,392 8,752 8,441 2,295 5,375 2,224 4,508 12,705 1,762 1,292 1,2440 8,840 7,405	\$27,024 9,000 31,844 50,550 50,207 57,140 11,580 44,361 9,215 31,200 32,682 18,679 12,001 98,795 42,811 39,605	\$6,040 1,241 4,883 9,700 14,159 14,248 5,388 7,140 1,548 9,447 6,920 8,578 1,874 20,947 5,178 7,858	\$8,511 3,245 8,581 11,348 15,900 12,972 3,900 12,084 8,012 33,156 3,355 3,341 20,756 10,115	\$118,180 34,867 122,544 193,729 203,609 200,854 57,394 161,572 44,433 134,491 218,757 61,752 39,810 446,003 211,925 143,818	1
\$111,940	\$255,047	\$3,477	\$206,127	\$228,341	\$153,411	\$923,930	\$210,689	\$206,978	\$3,794,173	17
10,666 16,113 2,750 3,290 6,037 1,796 5,032 2,986 10,403 3,985 2,720 2,484 4,843 3,050 1,094 2,695 5,622 3,900 7,585 2,738 3,404 6,096	16,944 34,505 13,928 6,844 8,682 8,683 5,620 13,527 4,231 14,291 8,503 12,541 4,855 2,860 3,241 15,633 5,293 10,690 11,690 11,690 11,690	578 43 507 14 24 20 1,293 7 82 25 11 42 250 11 24 250 11 12 11 12 12 11 12 12 13	9.781 673 189 161 4.000 227 122 56.584 100,205 154 750 19,670 209 58 2,225 1,703 248	23,706 22,290 3,8-72 11,548 5,590 1,923 10,185 4,831 20,001 21,004 8,275 2,190 21,580 2,190 3,486 15,557 10,015 11,480 3,751 10,015 11,480 3,751 11,	23,275 18,935 4,882 2,825 6,155 3,148 1,982 8,542 2,520 6,963 3,912 5,697 2,034 4,019 2,024 4,019 2,024 13,650 8,233 4,366 4,759 4,550	94.103 82.403 24.833 27.646 85.655 24,900 14.084 44.971 19.453 85.486 45.971 24.800 19.738 81.333 17.454 48,207 51.313 50.905 18.242 35,117 36,427	15,041 10,424 5,150 6,229 7,053 10,515 4,009 21,404 8,000 4,552 8,117 14,441 4,948 4,949 9,500 8,315 8,942 4,552 9,500 8,315 8,942 4,552 8,754	10,585 24,389 5,557 3,920 14,949 8,775 5,505 11,603 3,395 83,730 16,733 7,046 4,594 27,020 5,488 3,499 23,379 13,384 5,433 6,963 6,973	400, \$20, 330, 681, 105, 502, 91,000, 154,058, 75,118, 57,678, 106,557, 62,441, 359,849, 273,568, 296,308, 77,871, 72,272, 208,683, 215,256, 191,680, 215,256, 191,680, 215,256, 191,680, 132,304, 132,304	18 10 20 21 22 23 24 25 26 26 27 28 29 30 31 32 35 36 37 39 40
\$303,975	\$302,858	\$7,098	\$14,848	\$162,375	\$508,209	\$1,814,826	\$286,311	\$1,501,468	\$8,030,965	41
6,384 2,256 4,300 2,258 6,541 2,331 5,753 3,723 2,953 2,953 2,753 3,711 10,165 7,100 1,144 3,448 2,700 2,104 4,175 4,778 11,824 4,778	7,026 100 10,532 3,143 6,090 4,341 48 11,008 5,892 2,862 2,862 10,810 1,100 1,203 11,2	400 585 130 6 27 - 922 24 11 284 - 208 - 7	6 4,825 523 523 523 523 523 523 523 523 523 5	3.230 363 5.332 2,792 1,115 2,981 1,762 2,923 8,77 1,310 3,945 5,110 5,408 8,773 8,238 8,775 8,104 1,675 1,905 1,200	16,516 10,860 14,155 2,107 2,230 6,447 34,351 21,036 6,468 4,770 11,803 3,950 14,464 3,905 19,20 10,458 6,515 16,525 6,114 5,588 6,837 10,550 14,503 11,277 4,898 4,720 18,822 18,822 18,722 18,822 18,722 18,722 18,722 18,722 18,722 18,722 18,722 18,722 18,724 3,437	50,132 6,436 6,198 31,656 12,623 41,110 25,155 55,337 24,651 27,222 26,083 39,354 82,312 56,703 30,5788 22,460 9,615 74,194 75,033 35,788 26,852 93,655 61,675 53,001 129,883 13,805 18,103 13,805 18,103 26,986 26,916 26,986 26,916 26,986 26,916 20,700 30,615	8,022 8,029 8,029 8,029 2,005 1,346 3,650 2,919 1,341 6,943 7,347 5,329 1,491 11,434 10,605 5,60	19,417 255,427 8,863 7,3810 3,810 117,766 141,314 28,745 6,605 44,066 8,267 6,373 14,943 555,021 45,918 27,519 13,614 10,613 10,613 10,613 10,613 21,853 51,207 32,855 9,574 23,5247 23,5247 24,675 11,410 50,233 8,603 5,515	200,633 334,470 138,604 80,604 46,664 139,023 248,1506 201,757 92,340 123,124 64,016 83,7,908 242,233 84,906 66,076 678,586 234,748 8112,319 145,224 94,523 835,682 226,882 226,882 226,882 236,882 236,882 236,882 174,768 65,151 65,151 65,151 65,151 65,151 65,151	42434444444444444444444444444444444444

	Counties, Cities, and Towns.	Animal Pranacts	Clothing, No che- work, etc.	Duiry Products	Products	Greenhouse Products	Hothouse and Hothed Products	Liquors and Beverages	Nursery Products
	MIDDLESEX-Con.								
1 2 3 4 5 6 7 8 9 10 11 12 13 14 15 16 17 18 19	Reading, Sherborn, Shirley, Somenwille, Stoneham, Stow, Sudbury, Tewksbury, Townsend, Tyngsborough, Wakefield, Waltham, Watertown, Wayland, Westford, Weston, Winnington, Winchester, Woburn,	7,100 1,360 1,566 10.444 31,976 12,271 6,617	868 210 	\$27,816 04,090 02,417 20,087 10,210 47,081 42,158 14,151 20,458 14,151 67,055 14,151 10,451 10,451 10,451 10,451 10,451 10,451 10,451 10,451 10,451	210 110 2,431 2,519	1,575	6 11 30	20 507	\$7,099 -3 20,875 -112 -314 -149 -35 -23 -129 -471 -82 -82 -82 -82 -83 -83 -83 -83 -83 -83 -83 -83
20	NANTUCKET.	\$9,051	-	\$27,242	\$120	-	\$1	-	-
21	Nantucket,	9,051	-	27,242	120	-	8	***	-
22	NORFOLK.	\$191,116	\$1,733	\$825,551		\$103,253	\$6,891	\$18,573	\$3,295
0450075000120010010001444444444444444444444444	Bellingham, Braintree, Brookline, Canton, Cohasset, Dedham, Dover, Foxborough, Franklin, Holbrook, Hyde Park, Medheld, Medway, Milton, Needham, Noriolk, Norwood, Quiacy, Randolph, Sharon, Stoughton, Walpole, Wellesley, Weymouth, Wrentham,	12,817 1,912	80   170   1	20,711 34,823 10:17 20,772 87,532 87,532 87,532 87,532 44,503 13,145 44,503 14,753 14,753 14,753 14,753 14,753 17,552	302 177 707	6,355 : 95.1 4,201	10 182 8 150 18	2.16	10 254 40 40 
49	PLYMOUTH.	\$154,616	86,093	\$555,017	\$27,643	\$8,988	\$1,905	\$17,434	\$9,358
500 511 522 533 544 555 560 661 662 663 660 771 72 73	Abington, Dridgewater, Brockrox, Carver, Duxbury, East Bridgewater, Halifax, Hanover, Hanson, Hill, Kingston, Lakeville, Marion, Marshfield, Mattapoisett, Middleborough, Pembroke, Plymouth, Plympton, Rockland, Seituate, South Abington,	5,820 20,073 7,479 15,518 4,762 4,058 8,840 5,626 8,797 5,172 5,560 2,828 9,012 6,282 15,827 5,143 5,807 7,273 6,616 1,317 5,016 3,517	428 222 1,400 357 610 440 547 1,271 1,271 36 250 276 276 119 10 85	15.740 32,141 16,227 14,192 16,67 10,757 10,757 20,210 13,400 22,807 1,496 12,678 26,831 8,159 23,934 15,258 74,106 19,330 21,651 10,232 22,877 10,049 24,225 22,573	567 971 204 1,607 1,463 743 794 836 476 234 42 2,520 42 2,520 42 2,520 42 2,520 60 1,028 42 2,520 1,038 1	20 1,165 1,165 510 2,201 5 902 225 630 33 630 36 715 110 25 15 12 	66 55 11 20 35 236 - 4 92 198 - 151 14 429 53 22 5 54 44 51	1,005 1,005 401 1,005 100 100 100 100 100 100 100 100 100	500 202 203 2,540 203 502 502 502 502 502 502 502 502 502 502

				Prop	- 18					
Poultry Products	Wood Products	Wooden Goods	Other Products	Cercuis	Berries, and	Hay, Straw, and Foolby	Meats don't	V 11-	Total Pode	
\$7,720 7,817 7,817 7,12 7,12 7,12 7,13 8,14 8,14 8,14 8,14 6,17 7,15 1,18 1,18 1,18 1,18 1,18 1,18 1,18 1	\$7.14s 6.25 5 14 57 15 15 17 17 17 17 17 17 17 17 17 17 17 17 17	215	\$51 60 11 (10 60 117 117 117 117 117 117 120 120 120 120 120 120 120 120	788 0,117 218 4,074 0,565	17,156 6,078 28,22 2,472 1,090 10,990 10,201 13,006	01.7 S2 (1.5 %) 11.6 %) 98.067 60.082 46.161 02.142 21.041 10.6 8 47,1 %)	5,007 44.00 107 7,740 15,800 4,770 2,762 2,100 2,100 8,650 7,647	07,025 57,075 8,121 7,081 7,081 0,081 20,280 11,020 01,041	101 / 4 2 S. 4 107,7 S 111,805 52,7 d 55, 7 d	
÷ /4	\$105	\$10	\$3,14	32,257	\$1,040	\$04,047	\$3,775	\$5,750	35.,51	
	103	19	3,1 1	2,257	15(1)	21,027	8,773	8,785	\$3,501	- 1
\$130,7±7	\$157,556	\$2,1,41	\$0,000	\$+,555	\$05,245	\$6.7,840	\$68,105	\$017,200	\$2,000, 400	2.
6,002 5,857 54,55 2,171 4,677 7,144 4,67 7,720 8,402 6,604 4,405 7,702 4,605 4		1,013 50 51 545 545 58	9 81 1 92 1 9 6 80 191 21 1 1 1 1	1,461	6,002 860 140 2,258 2,903 4,111 5,514 4,358 5,040 1,527 1,431	29,510	124 4,427 2,431	\$,000   9,0770   20,770   6,028   6,028   6,028   6,028   7,048   20,746   2,301   2,640   10,103   6,402   11,436   6,150   15,061   15,061   17,650   8,752   26,217   21,804	64.05× 192,234• 108,672 85,197	37
<b>\$1</b> 83,524	\$280,311	\$2,053	\$34,133	\$51,820	\$172,144	\$506,775	\$85,158	\$213,511	\$2,343,878	4:
2,711 7,161 5,563 9,410 1,483 4,430 7,423 10,386 2,510 4,774 10,214 1,630 11,635 5,733 26,879 7,769 8,297 7,486 11,380 8,320 8	3,957 13,745 8,702 12,109 8,423 9,500 14,131 16,316 9,003 2,588 17,908 1,504 13,081 13,081 14,803 2,914 3,917 4,302	487 	42 977 60 179 60 179 60 179 67 67 67 67 67 67 67 67 67 67 67 67 67	383 4,135 1,382 624 2,292 1,287 1,100 554 4,377 5,983 5,983 2,362 1,190 1,526 930 3,288 2,378 1,196 1,526 1,	1,642 4,429 3,650 49,155 7,407 2,581 3,280 2,887 4,933 5,021 11,203 1,630 8,571 2,950 10,651 3,110 8,943 3,186 11,233 4,89 4,89 3,186	10,276 83,572 83,491 9,703 17,933 13,654 13,735 13,839 25,450 2,149 19,163 33,403 4,061 11,713 14,713 14,713 12,233 14,919 4,364 4,364 4,364 4,364 4,364 4,364 4,364 4,364 4,364 4,364 4,364	1,090 8,215 1,510 8,267 3,674 2,307 1,812 4,510 4,007 1,812 4,510 8,588 8,588 2,557 9,014 1,305 1,305 1,305 1,305 1,305 1,400 1,301 1,305 1,400 1,400 1,501 1,505	4,933 13,508 7,554 5,722 5,573 3,945 6,773 5,412 6,930 11,531 10,591 10,590 6,295 21,320 5,217 8,248 4,453 9,756 1,085 22,406 3,846	48,046 141,378 143,801 105,791 80,577 65,956 65,949 83,248 67,196 83,449 4,277 58,501 133,680 17,999 125,254 68,441 305,851 68,059 8,1754 106,102 21,779 120,705 58,412	51 52 52 53 54 55 55 55 55 55 55 55 55 55 55 55 55

<sup>\*</sup> See concluding paragraph of the ANALYSIS.

					Proi	отств			
_	COUNTIES, CITIES, AND TOWNS.	Animal Products	Clothing, Needle- work, etc.	Dairy Products	Food Products	Greenhouse Products	Hothouse and Hotbed Products	Liquors and Beverages	Nursery Products
	PLYMOUTH - Con.					1			
1 2 3	South Scituate, Wareham, West Bridgewater,	\$5,312 3,930 7,254	-	\$23,549 8,957 33,660	\$281 577 408	\$49 30 30	\$91 - 91	\$295 142 447	=
4	SUFFOLK.	\$14,066	-	\$169,163	\$1,818	\$148,767	\$3,755	\$1,647	\$9,142
5 6	BOSTON,	9,578 738	-	136,843	1,634	148,757	462	1,608	9,000
8	Revere, Winthrop,	2,205 1,515	-	12,528 9,997 9,795	184	10	18 1,590 1,685	4 85	100 42
9	WORCESTER.	\$656,638	\$26,663	\$2,773,410	\$105,691	\$43,444	\$9,906	\$\$2,449	\$15,605
11123144 11667899912224567899911239412344456788999412344456788999412334445678899941233445678899941233445678899999999999999999999999999999999999	Ashburnham, Athol, Auburn, Barre, Berlin, Barre, Berlin, Blackstone, Bolton, Brookfield, Charlton, Clinton, Dana, Douglas, Dudley, Fitchburg, Gardner, Grafton, Hardwick, Harvard, Holden, Hubbardston, Lancaster, Leominster, Leominster, Leominster, Lunenburg, Mendon, Millbury, New Braintree, Northborough, Northbridge, Northbridge, Northbridge, Northbridge, Northbridge, Northbridge, Northbridge, Northbridge, Northbridge, Northbridge, Northbridge, Southbridge, Southbridge, Swengal, Southbridge, Swengal, Southbridge, Swengal, Southbridge, Starbridge, Sutton, Fetersham, Phillipston, Princeton, Royalston, Rutland, Shrewsbury, Sonthborough, Southbridge, Syencer, Sterling, Sturbridge, Sturbridge, Sutton, Templeton, Upton, Uybridge, Warren,	9,086 8,412 9,152 29,139 10,209 7,651 15,096 9,939 12,595 17,340 1,900 3,747 3,966 8,386 16,918 7,854 20,931 11,367 18,424 9,500 9,013 15,568 11,573 15,211 11,240 8,333 5,923 11,161 10,557 16,824 10,391 10,557 16,824 10,391 10,557 16,824 10,391 11,240 8,333 11,161 11,240 8,333 11,161 11,240 8,333 11,161 11,240 8,333 11,161 11,240 8,351 10,557 16,824 18,146 18,146 19,901 17,299 20,594 18,146 18,146 19,015 17,299 20,594 18,146 18,146 19,015 17,299 20,594 18,146 18,146 19,025 10,108 11,299 20,594 18,146 18,146 19,025 10,108 11,299 20,594 18,146 19,015 11,299 20,594	\$5 365 772 12 200 1,880 308 551 79 200 304 1511 110 121 825 783 3,552 1,370 2,987 1,63 1,240 1,798 1,056 3,024 1,798 1,056 1,120 1,798 1,056 1,120 1,798 1,056 1,120 1,798	30,303 43,252 47,164 75,967 34,710 60,276 60,276 63,475 54,690 84,973 12,618 10,986 21,460 49,335 97,414 40,084 77,484 77,484 77,484 77,485 54,792 47,548 48,603 48	\$06 1,884 940 2,413 2,101 3,985 2,258 1,134 2,162 3,406 4,264 1,264 1,264 1,264 1,264 1,264 1,264 1,264 1,264 1,264 1,264 1,264 1,261 1,292 1,522 2,530 1,522 1,522 1,522 1,522 2,530 1,522 1,523 1,52	7, 117, 155, 5, 5, 5, 5, 6, 6, 2, 6, 7, 7, 7, 7, 7, 7, 7, 7, 7, 7, 7, 7, 7,	29 160 508 40 171 103 130 103 120 200 23 577 312 23 577 110 666 63 397 111 117 116 67 87 77 44 117 117 118 86 66 56 56 56 56 56 56 56 56 56 56 56 56	1,112 1,705 439 2,157 692 1,510 1,015 1,839 1,282 2,072 2,072 2,072 439 934 1,515 673 3,075 1,614 1,274 3,075 1,188 1,127 1,455 1,189 1,263 1,060 1,060 1,060 1,065 1,263 1,065 1,264 1,274 2,130 1,000 1,362 1,266 1,065 1,245 1,266 1,065 1,245 1,245 1,245 1,251 1,245 1,266 1,067 1,245 1,245 1,245 1,245 1,245 1,245 1,245 1,242 1,242 1,242 1,392 1,427 1,447	\$15,000  40  720  20  112  270  20  155   155   20  210  214  1,205  53  310  190  125  142  210  125  53  78  25  15  78  78  78  78  78  78  78  78  78  7
60 61 62	Warren,	9,513 $3,720$ $19,568$	277	52,644 22,059 72,018	775 730 3,493	1,200 65	$\begin{array}{c} - \\ 415 \\ 21 \end{array}$	2,487 1,356 734	2,540
63 64 65 66 67	West Boylston, West Brookfield, Westminster, Winchendon, Worcester,	8,732 9,292 12,891 6,565 36,455	1,300 822 - 18 -	37,683 45,793 42,659 25,011 209,836	505 1,384 3,141 281 5,687	$ \begin{array}{c} 100 \\ 1,242 \\ 15 \\ 600 \\ 27,653 \end{array} $	114 32 97 59 2,349	990 939 2,671 1,197 3,124	50 628 41 4,855

	Products								
TOTAL PRODECTS	Vesetu- birs	Ments and Game	Hay, Straw, and Fodder	Praits, Berries, and Nuts	Cereals	Other Products	Wooden Goods	Word Products	Poultry Products
\$57,579 4 0490 100,043	\$15,046 3,264 12,502	\$0,862 917 2,869	\$17,411 10,068 28,815	\$2,450 3,750 4,279	\$1,776 416 3,676	\$1,524 64 326	- \$8	\$8,321 5,833 4,665	\$7,612 2,504 3,980
\$618,985	\$145,395	\$5,085	\$70,457	\$31,600	\$1,462	\$526	-	_	\$6,102
450,541 18,416 113,136 26,892	72,192 1.247 67,009 4,557	1,904 54 2,495 599	44,857 8,207 17,287 5,106	18,829 509 10,282 1,989	310 20 1,048 84	125 373 28	= =	-	4,451 65 623 963
\$9,885,744	\$715,532	\$480,490	\$2,595,411	\$395,505	\$381,288	\$11,435	\$3,576	\$668,595	\$420,106
111,454 143,553 182,052 289,758 129,851 175,523 127,437 189,157 265,657 23,154 65,994 175,451 185,295 294,558 492,476 2214,057 229,533 173,555 172,756 180,761 1159,518 1184,251 1156,343 1156,341 1156,343 1156,474 1157,114 1157,114 1157,114 1157,114 1157,114 1157,114 1157,114 1157,114 1157,1157,115 1	\$,174 9,706 19,391 13,199 9,877 14,448 11,434 7,222 19,247 16,693 2,684 6,010 2,599 19,092 10,754 13,702 13,261 11,269 13,261 11,269 12,015 14,872 8,346 13,352 13,261 11,269 12,015 14,872 8,346 13,352 13,261 11,263 12,015 14,872 8,346 13,352 14,872 8,346 13,352 14,872 8,183 8,703 8,703 8,703 1,708 10,708	7,071 4,825 2,291 21,892 4,693 4,693 10,695 10,624 14,400 6,71 12,667 12,667 12,667 1,261 13,691 14,782 16,737 1,261 18,545 11,261 18,545 11,261 11,2	31,110 20,731 20,731 20,505 30,507 26,005 43,906 43,906 43,906 41,617 6,556 42,978 42,978 42,978 42,978 42,978 42,978 42,978 46,321 46,321 46,321 46,321 46,321 46,323 46,323 46,324 53,433 30,525 54,678 31,789 47,938	5,443 6,034 3,473 13,157 6,509 6,250 7,389 6,250 6,180 8,015 2,450 6,270	2,997 3,224 3,234 4,008 4,158 6,725 6,799 8,188 12,502 6,799 10,875 8,479 2,906 8,984 6,738 3,756 7,431 11,755 2,752 4,639 10,207 4,639 10,207 4,639 10,207 4,639 10,207 11,755 5,674 4,757 10,127 11,755 6,4188 6,035 9,039 2,513 11,755 6,4188 10,227 11,755 6,4188 10,237 11,755 6,4188 10,237 11,755 11,755 11,755 11,755 11,755 12,235 11,235	426 23 5 476 99 17 134 44 334 44 304 304 304 305 15 438 309 243 37 71 111 111 111 110 578 80 247 740 358 257 70 268 277 294 4740 368 377 294 4740 378 899 577 296 4740 378 899 577 296 4740 378 899 577 297 298 298 298 298 298 298 298 298 298 298	14 40 20 20 20 20 20 20 20 20 20 20 20 20 20	9,852 19,305 7,308 14,307 7,053 10,045 9,200 14,900 21,490 21,490 11,420 9,690 10,724 11,781 13,575 11,888 5,100 11,444 16,230 11,488 6,392 6,363 11,488 14,476 16,226 16,292 4,916 5,807 6,661 11,115 12,021 11,151 12,021 13,151 14,502 15,502 15,502 15,502 15,502	4,591 4,194 6,874 8,956 8,996 6,7,259 4,841 8,713 13,086 6,725 13,086 17,978 10,128 22,044 8,016 17,978 10,128 22,044 10,128 10,

# AGRICULTURAL PRODUCTS AND PROPERTY—Continued. RECAPITULATION OF AGGREGATES: PRODUCTS. FOR THE STATE AND COUNTIES.

		Products								
	THE STATE,	Animal Products	Clothing, Needle- work, etc.	Dairy Products	Food Products	Greenhouse Products	Hothouse and Hothed Products	Liquors and Beverages	Nursery Products	
1	THE STATE	\$3,218,441	\$84,141	\$13,080,526	\$682,537	\$688,813	\$73,983	\$395,173	\$138,439	
2	Barnstable, .	51,596	2,425	172,186	12,586	42	63	992	2,411	
0	Berkshire, .	293,905	606	1,204,521	81,806	7,122	4,028	33,299	2,598	
4	Bristol,	212,798	1,090	842,620	48,824	23,351	9,699	50,590	4,137	
5	Dukes,	21,532	622	51,467	3,138	2,278	47	210	90	
6	Essex,	274,616	23,260	1,225,577	49,220	44,915	5,664	44,667	20,418	
7	Franklin	289,740	4,224	1,086,264	74,934	4,403	1,418	33,360	7,399	
s	Hampden	226,917	1,750	950,208	60,180	33,223	7,027	47,364	3,203	
9	Hampshire, .	252,950	0,005	1,050,825	68,879	12,440	2,256	35,764	8,351	
10	Middlesex, .	558,000	11,770	2,116.273	62,804	256,682	21,886	48,665	52,427	
11	Nantucket, .	9,051	-	27,242	120	-	8	-	-	
12	Norfolk,	191,116	1,783	825,854	35,444	103,253	6,891	18,573	3,295	
13	Plymouth, .	154,616	6,698	585,017	27,643	8,533	1,805	17,184	9,358	
14	Suifolk,	14,006	-	169,163	1,818	148,767	3,755	1,647	9,142	
15	Worcester, .	656,638	26,663	2,773,410	105,691	43,444	9,906	82,449	15,605	

# AGRICULTURAL PRODUCTS AND PROPERTY—Continued. RECAPITULATION OF AGGREGATES: PRODUCTS. FOR THE STATE AND COUNTIES.

-		Products											
1	TOTAL PRODUCTS	Vegeta- bles	Meats and Game	Hay, Straw, and Fodder	Fruits, Berries, and Nuts	Cereals	Other Products	Wooden Goods	Wood Products	Poultry Products			
	\$47,756,003	\$5,227,194	\$2,252,748	\$11,631,776	\$2,680,804	\$1,855,145	\$609,989	\$33,948	\$2,924,574	<b>\$2,227,</b> 799			
:	950,175	61,570	27,818	127,321	338,763	15,426	2,204	35	39,983	94,804			
:	4,400,025	293,363	309,403	1,276,936	114,087	303,688	39,832	2,729	288,104	143,998			
	3,444,914	413,896	112,359	745,300	263,194	118,989	14,516	7,512	247,910	348,111			
	211,320	19,479	15,512	44,987	11,773	6,504	4,755	31	11,249	17,546			
	4,412,618	788,588	145,312	1,082,955	269,574	92,001	21,151	717	150,881	225,159			
	3,909,993	233,970	323,797	947,329	173,579	212,172	146,742	3,511	281,244	105,904			
:	3,510,429	302,426	178,571	843,882	152,587	234,264	107,397	696	204,728	126,021			
1	3,794,173	266,978	210,689	923,930	153,411	228,341	206,127	3,477	255,047	111,843			
1	8,030,965	1,501,468	286,311	1,814,826	508,299	162,375	14,848	7,098	302,858	303,975			
1	83,501	8,785	3,778	24,027	1,040	2,257	3,101	19	108	3,965			
1	2,639,313	31 <b>7,2</b> 33	68,465	627,640	95,248	41,555	3,222	2,494	157,556	136,741			
1	2,343,878	213,511	85,158	506,775	172,144	51,820	34,133	2,053	283,311	183,524			
1	608,985	145,395	5,085	70,457	31,600	1,462	526	-	_	6,102			
1	9,385,744	715,532	480,490	2,595,411	395,505	381,288	11,435	3,576	668,595	420,106			

				PROPERTY			
COUNTIES, CITIES, AND TOWNS.	La	nd	Buildings	Machines, Implements, etc.	Domestic Animals, etc.	Fruit Trees and Vines	TOTAL PROPERTY
BARNSTABLE.	\$1,6	57,313	\$1,360,436	\$105,118	\$242,135	\$74,731	<b>\$3,</b> 439,733
Barnstable,	. 2	31,447	290,324	18,620	47,619	13,163	601,083
Bourne,	. 1	19,804 82,161	$\frac{49,320}{9,025}$	3,709 1,919	9,790 2,093	1,579 500	184,202 95,698
Chatham,		48,120	23,324	2,537	7,592	9	95,695 81,582
Dennis,	. 1	29,413 [	56,445	5,046	10,720	198	201,822
Eastham,		48,181	58,233	7,794	14,427	6,787	135,422
Falmouth, Harwich,	. 2	13,747   72 <b>1</b> 36	236,002 $126,550$	23,269 7,911	37,342 19,392	5,293 9,247	515,653 435,236
Mashpee,		72,136 17,487	6,405	856	1,475	874	27,097
Orleans,	.   1	12,364	222,075	11,067	34,609	15,617	395,732
Provincetown,	$ \cdot $ 1	$24,200 \\ 26,518$	5,740 $115,453$	850 7,924	$2,620 \ 22,756$	7,078	33,410 279,729
Truro,	.	31,067	35,489	5,849	12,123	4,394	88,922
Wellfleet,		40,306	69,351	5,402	13,947	9,992	138,998
Yarmouth,	- 1	60,362	56,790	2,365	5,630	-	225,147
BERKSHIRE.	\$10,2	21,355	\$6,793,048	\$718,598	\$2,036,682	\$520,886	\$20,290,569
Adams,		75,346	151,590	17,563	52,837	29,225	626,561
Alford,	. 1	63,223   28,735	$96,270 \\ 94,837$	14,011 15,568	$29,797 \\ 53,177$	22,891 7,753	326,192 300,070
Cheshire,	. 2	86,233	185,892	21,952	60,576	20,399	575,052
Clarksburg,	1	68,752	63,625	8,196	19,445	6,814	266,832
Dalton,		50,401 42,357	160,225 $195,762$	15,161 29,543	44,849 62,842	13,420 32,517	484,056 663,021
Florida,	. 1	03,239	64,065	11,219	30,562	3,772	212,857
Great Barrington,		53,070	626,578	48,145	131,963	38,937	1,698,693
Hancock, Hinsdale,		48,180 73,048	$\frac{118,270}{159,895}$	15,512 20,240	44,468 51,648	6,854 10,337	433,284 415,168
Lanesborough,	. 3	56,769	170,902	24,138	68,420	12,999	633,228
Lee,		06,287	222,392	62,667	175,335	13,745	880,426
Lenox,		$17,548 \mid 67,967 \mid$	650,836 120,188	37,270 13,865	93,908 42,982	17,010 4,068	1,216,572 349,070
Mount Washington,		78,716	36,715	4,958	10,769	1,785	132,943
New Ashford,		74,210	28,795	5,837	16,369	6,589	131,800
New Marlborough, . North Adams,		$89,738 \\ 24,159$	390,315 146,865	38,612 15,864	111,903 42,750	50,460 18,387	1,081,028 548,025
Otis,		29,029	97,010	14,172	36,575	8,211	284,997
Peru,		69,604	54,170	9,977	28,518	2,881	165,150
Pittsfield, Richmond,		56,504 00,185	620,509 153,095	51,814 19,111	162,114 48,805	26,425 $9,595$	1,817,366 530,791
Sandisfield,	. ] 2	31,620	211,730	29,158	72,850	21,943	567,301
Savoy,		88,855	53,406	14,623	32,454	3,550	192,888
Sheffield,		74,639 15,665	391,124 655,740	34,847 21,541	112,314 95,043	32,240 18,992	1,245,164 1,606,981
Tyringham,	. 1	65,895	116,575	10,335	38,625	4,508	335,938
Washington,		37,305	61,650	13,371	41,836	1,529	255,691
West Stockbridge, Williamstown,		97,110 55,493	245,750 318,030	14,838 42,052	54,741 $116,449$	22,471 43,412	734,910 1,175,436
Windsor,		91,473	130,242	22,438	51,758	7,167	403,078
BRISTOL.	\$6,4	61,194	\$5,598,728	\$528,958	\$1,111,254	\$338,494	\$14,038,628
Acushnet,		74,430	265,159	24,709	44,224	16,617	625,139
Attleborough,	. 5	08,760	532,250	52,307	99,189	40,681	1,233,187
Berkley,		97,997 85,366	280,828	31,102 63,708	44,920 131,256	16,058 23,247	580,905 1,610,208
Dighton,		90,536	606,631 $326,120$	32,812	44,902	16,437	710,807
Easton,	. 3	02,520	212,127	13,163	42,903	19,369	590,082
Fairhaven,		201,296 $23,302$	178,850 137,395	16,033 11,408	37,884 33,320	23,295 5,384	457,358 410,809
Freetown,		94,477	182,145	17,027	25,747	11,730	431,426
Mansfield,	. 1	90.486	206,150	16,245	29,800	8,045	450,726
NEW BEDFORD,	.   2	22,145 37,290		14,452	$\frac{32,153}{20,540}$	16,750 2,887	462,025 270,958
Norton,	.   :	260.493	187,225	11,314 13,555	40,264	19,918	521,455
Rehoboth,		519,762	423,901	48,804	109,223	15,052	1,116,742
Seekonk,		58,387 345,620	375,732 943,310	35,106 18 240	61,947 41,349	22,463 11,006	983,635 659,534
Swansea,		54,679	98,897 187,225 423,901 375,732 243,319 351,384	18,240 40,509	85,324	28,682	960,578
Taunton,	. 1 4	16,899 36,749	377,995 435,795	34,826 33,608	72,810 113,499	13,970 26,903	916,500 1,046,554
	Ġ.	187,424	\$372,588	\$37,866	\$102,050	\$20,192	\$1,020,120
DUKES.							
Chilmark,		128,706	86,464	7,184	26,473	3,902	252,729
		128,706 32,515 66,793	86,464 33,500 63,958	7,184 3,787 9,140	26,473 6,802 19,736	3,902 1,593 2,067	252,729 78,197 161,694

		Property							
Counties, Cities, and Towns.	Land	Buildings	Machines, Implements, etc.	Domestie Animals, etc.	Fruit Trees and Vines	TOTAL PROPERTY			
${\tt DUKES-Con}.$									
Posnold,	\$117,897 133,287	\$19,930 158,282	\$869 16,066	\$13,420 31,812	\$12,500	\$152,11 351,97			
ESSEX.	\$10,275,107	\$7,546,757	\$743,328	\$1,517,269	\$811,887	\$20,891,34			
Amesbury,		134,624	13,546	26,906	12,034	376,55			
Andover,		415,190 563,866	53,085 35,479	103,298 66,51 <b>6</b>	37,612 26,208	1,335,76 1,278,06			
Boxford,	354,738	183,915	26,080	53,209	22,390	640,33			
Gradford,	313,211 $427,344$	258,883 376,768	16,879 37,934	$44,444 \\ 68,172$	51,446 $26,989$	684,86 937,20			
Essex,	237,905	101,640	29,471	38,110	31,447	438,57			
Reorgetown,	$\begin{array}{c} 217,392 \\ 203,237 \end{array}$	229,102 $194,460$	14,318 25,912	33,243 40,868	39,071 33,581	533,12 498,05			
Froveland,	151,202	165,165	8,275	21,314	24,756	370,71			
Iamilton,	254,904	244,540	20,478	48,919	17,808	586,64			
IAVERHILL,	456,827 569,646	$\frac{415,263}{486,262}$	28,937 48,513	67,332 105,738	34,775 51,656	1,003,13 1,261,81			
AWRENCE,	162,330	111,530	6,558	15,697	11,685	307,50			
YNN,	137,921	85,630	4,632	11,570	5,696	245,45			
ynnneid,	157,150 $222,450$	95,565 $233,396$	12,349 9,096	27,644 13,951	11,614 9,766	304,52 488,65			
farblehead,	294,223	120,605	17,416	25,970	19,830	478,04			
ferrimac, Iethuen,	109,713 518,784	82,197 353,840	6,778 $44,569$	17,352 $91,542$	9,543 33,477	225,58 1,042,21			
Iethuen,	143,518	94,185	8,667	21,707	10,534	278,61			
Cahant,	44,450	15,650	1,160	3,124	-	64,38			
Sewbury,	597,290 284,830	$392,740 \\ 265,614$	40,510 17,565	$93,854 \\ 39,884$	45,729 $16,154$	1,170,12 $624,04$			
orth Andover,	503,202	273,728	30,532	83,823	29,132	920,41			
'eabody,	490,090 104,314	337,388 88,052	42,481 $10,111$	61,406 15,315	27,861 17,336	959,22			
lowley,	230,021	182,252	18,090	37,668	46,268	235,12 $514,29$			
ALEM,	215,021	109,914	8,536	22,779	6,550	362,80			
alisbury,	269,057 147,686	$146,703 \\ 85,528$	18,396 13,568	39,201 28,084	16,306 5,111	489,66 $279,97$			
Swampscott,	195,933	43,280	5,118	9,157	3,728	257,21			
Copsfield,	252,683 191,382	$\frac{194,064}{192,190}$	21,195 17,009	$\frac{46,942}{30,259}$	23,799 13,791	538,68 444,63			
Vest Newbury,	314,632	273,028	30,085	62,271	3,728 23,799 13,791 38,204	718,22			
FRANKLIN.	\$6,693,012	\$4,373,161	\$586,283	\$1,390,604	\$495,783	<b>\$13,</b> 538,84			
Ashfield,	251,152	224,691	30,928	80,363	23,639	610,773			
Buckland,	223,872 183,041	206,366 145,978	$28,374 \\ 20,549$	$\frac{52,590}{47,927}$	$14,162 \\ 24,767$	525,36 422,26			
Charlemont,	223,356	154,108	25,181	59,108	25,084	486,83			
olrain,	261,129 315,549	168,687 241,440	30,798 $25,609$	\$5,981 \$5,820	35,474 $20,913$	585,06 689,33			
Deerfield,	827,286	527,893	61,314	126,669	58,765	1,601,92			
Crving,	$\begin{array}{c} 129,544 \\ 271,041 \end{array}$	40,608 154,990	3,355 $22,539$	$\frac{10,528}{48,688}$	4,191 13,828	188,22			
reenfield,		226,728	35,367	79,368	47,500	511,08 882,76			
lawley,	109,167	81,835	18,621	40,545	7,297	257,46			
leath,	$\begin{array}{c} 127,980 \\ 182,544 \end{array}$	115,140 130,510	19,968 17,083	$\frac{49,514}{40,561}$	16,440 11,689	329,04 382,38			
eyden,	165,812	84,429	14,774	38,483	26,800	330,29			
lonroe,	53,476 309,786	24,470 $205,100$	$\frac{4,600}{27,602}$	*9,861 51,007	5,027	*97,43			
ew Salem	193,062	127,012	19,318	38,252	16,876 9,886	610,37 387,53			
orthfield,	451,694	372,836	25,896	82,142	30,788	963,17			
range,	510,656 103,887	$\begin{array}{c} 276,189 \\ 82,270 \end{array}$	35,625 $14,633$	55,447 32,133	23,416 $14,074$	901,33 246,99			
helburne,	308,344	170.888	27,318	95,466	19,626	621,64			
hutesbury,	95,260 282,969	45,255 $194,570$	8,366 22,036	14,769	4,257 11,388	167,90			
Varwick,	179,502	81,283	12,769	58,898 26,585	8,611	569,86 308,74			
Vendell,	$\begin{array}{c} 123,370 \\ 312,819 \end{array}$	61,453 228,432	8,525 25,234	19,501 60,398	7,245 14,040	220,09 640,92			
HAMPDEN.	\$7,404,612	\$5,103,719	\$592,063	\$1,264,151	\$422,462	\$14,787,00			
gawam,	719,763	485,461	58,061	111,324	53,597	* 1,428.20			
Blandford,	217,737 289,023	161,432	32,863 27 50.1	72,285 66,585	10,871	495,18			
	174,004	323,998 130,720	$27,504 \\ 20,737$	45,460	17,900 9,842	725,01 380,76			
					-17117				
Thester,	470,766 193,211	319,757 202,139	$31,564 \\ 25,757$	58,558 68,442	31,082 24,067	911,72° 513,61			

<sup>\*</sup> See concluding paragraph of the Analysis.

			PROPERTY			
COUNTIES, CITIES, AND TOWNS.	Land	Buildings	Machines, Implements, etc.	Domestic Animals, etc.	Fruit Trees and Vines	Total Property
HAMPDEN — Con.						
Holland,	\$62,594 . 383,015 . 472,944 . 374,683 . 319,384	\$48,888 292,483 331,095 212,919 186,153	\$6,868 20,700 31,328 35,874 29,343	\$13,880 66,030 72,842 54,075 71,899	\$3,911 18,968 17,585 15,682 19,274	\$136,141 781,196 925,794 693,233 626,053
Montgomery. Palmer, Russell, Southwick, Springfield, Tolland,	74,908 312,824 67,529 260,373 645,125	59,905 249,025 67,112 183,560 395,061	9,082 26,054 7,349 22,546 34,084	23,118 60,176 16,206 50,498 60,044	6,626 16,617 4,499 13,492 25,089	173,639 664,696 162,695 530,469 1,159,403
Tolland,	82,297 62,416 952,746 640,700 375,790	57,106 63,790 536,809 361,607 240,577	6,921 6,302 70,546 38,230 31,690	32,231 18,513 130,497 74,321 52,775	3,109 2,779 44,147 18,839 38,832	181,664 153,800 1,744,745 1,133,697 739,664
HAMPSHIRE.	\$6,361,096	\$5,164,547	\$596,140	\$1,292,879	\$375,840	\$13,790,502
Amherst,	698,909	564,203	40,431	120,312	39,650	1,463,505
Belchertown, Chesterfield, Cummington, Easthampton, Enfield,	. 512,280 . 146,386 . 151,606 . 289,081 . 139,135	550,321 122,662 129,210 259,817 115,655	58,925 39,504 14,699 22,442 15,870	116,960 42,415 44,107 46,667 33,150	67,957 10,010 7,846 10,843 4,489	1,306,443 360,977 347,468 628,850 308,299
Goshen, Granby, Greenwich, Hadley, Hatfield, Huntington, Middlefield, Northampton,	75,397 379,286 87,061 633,115	79,248 225,190 72,250 446,147	$\begin{array}{c} 13,295 \\ 29,680 \\ 12,251 \\ 55,278 \end{array}$	22,004 67,866 27,261 131,520	5,552 15,003 3,005 17,105	195,496 717,025 201,828 1,283,165
	. 433,677 . 142,288 . 111,244 . 560,717	439,372 135,921 86,068 389,335	29,721 19,097 11,903 44,240	67,256 40,019 38,232 91,954	11,777 11,369 9,150 16,068	981,803 348,694 256,597 1,102,314
Pelham,	. 123,210 . 104,357 . 103,081 . 326,550	87,540 75,830 79,825 286,355	15,552 11,029 10,896 30,669	23,945 34,916 26,535 67,795	10,400 3,828 11,112 13,758	260,647 229,960 231,449 725,127 783,409
South Hadley, Ware, Westhampton, Williamsburg, Worthington,	. 387,514 . 336,258 . 144,203 . 260,746 . 214,995	286,455 285,300 109,357 168,860 169,626	34,269 28,407 18,393 18,594 20,995	57,453 59,741 31,211 44,017 57,543	17,718 28,574 6,298 25,039 29,289	785,409 738,280 309,462 517,256 492,448
MIDDLESEX.	\$23,060,823	\$13,717,100	\$1,263,612	\$2,774,253	\$1,345,781	\$42,161,569
Acton, Arlington,	. 423,465 664,300	263,630 370,415	29,619 47,518	84,487 46,638	68,718 13,126	869,919 1,141,997
Ashby,	. 287,459 . 212,847 . 177,174	200,022 210,807 93,305	27,544 14,903 11,036	53,289 34,827 18,389	38,122 14,140 7,974	606,436 487,524 307,878
Bedford, Belmont, Belmont, Belmont, Billerica, Boxborough, Boxboro	302,719 712,035 470,686 167,606	228,248 325,545 346,779 112,150	20,907 42,459 40,829 12,682	54,050 52,560 84,256 38,398	18,258 55,025 27,832 32,170	624,182 1,187,624 970,382 363,006
Cambridge,	253,867 478,463 216,754 524,886	$\begin{array}{c} 172,885 \\ 66,775 \\ 124,278 \end{array}$	17,247 2,918 14,291 25,945	61,912 5,074 38,033 62,214	12,834 7,570 12,363 53,492	518,745 560,800 405,719 944,115
Concord,	. 667,064 . 725,586 . 199,308 . 466,925	277,578 437,041 289,047 115,915 96,015	51,411 34,717 14,055 6,058	113,467 82,870 36,477 14,925	$\begin{array}{r} 42,474 \\ 34,720 \\ 9,134 \\ 6,092 \end{array}$	1,311,457 1,166,940 374,889 590,015
Framingham, Groton,	. 702,945 . 690,264 . 296,176 . 256,517	622,954 480,802 198,875 247,203	40,896 47,547 17,240 18,266	109,814 91,676 40,420 52,695	48,791 107,130 16,055 14,630	1,525,400 1,417,419 568,766 589,311
Hndson, Lexington, Lincoln, Littleton,	. 276,580 . 605,227 . 430,048 . 358,408	163,877 673,186 307,665 249,179	51,815 37,687 26,278	32,521 137,955 78,176 80,503	28,116 28,131 31,730 54,800	515,697 1,586,314 885,306 769,168
LOWELL,	1,105,395 151,040 613,016 166,251	428,605 58,025 315,932 84,125	20,913 4,682 37,026 7,627	56,120 6,502 77,431 24,267 18,007	12,247 2,257 62,794 9,046	1,623,280 222,506 1,106,199 291,316
Medford, Melrose, Natick, Newton,	. 482,000 . 161,975 . 339,307 1,020,350	237,560 102,190 232,085 441,300	$ \begin{array}{r} 10,668 \\ 4,504 \\ 12,523 \\ 24,975 \\ 10,224 \end{array} $	42,806 57,627	3,186 4,210 14,045 25,720 16,792	751,421 290,346 640,766 1,569,972 483,943
North Reading, Pepperell,	241,706 280,697 315,229	176,131 252,767 213,244	19,224 24,720 11,292	30,090 56,273 28,615	16,792 19,476 10,501	483,943 633,933 576,881

## AGRICULTURAL PRODUCTS AND PROPERTY—Continued. RECAPITULATION OF CITY AND TOWN AGGREGATES: PROPERTY—Con.

	l .		PROPERTY			
Counties, Cities, And Towns.	Land	Buildings	Machines, Implements, etc.	Domestic Annuals, etc.	Fruit Trees and Vines	TOTAL PROPERTY
MIDDLESEX - Con.						
Sherborn,	\$382,747	\$289,959	\$25,175	\$63,630	\$47,479	\$808,990
Shirley,	258,576 1,281,669	219,606 94,425	20,226 4,168	37,047 15,036	34,503 2,230	$\frac{589.258}{1,397,328}$
Stoneham,	98,950	57,660	10,965	12,959	2,661	183,195
Stow,	363,581	191,628	24,636	57,367	33,521	671,036
Sudbury,	482,094 627,822	361,595 455,286	52,653 40,154	95,993 59,112	39,454 13,167	1,034,794 $1,195.841$
Townsend,		218,120	21,112	43,527	24,021	615,093
Tyngsborough,	198,400	145,554	12,848	30,658	20,164	407,651
Wakefield,	174,252 564,235	$\frac{118,325}{343,461}$	7,918 29,827	18,889 88,034	10,147 20,591	329,531 1,016,148
Wareheld, Watertown, Wayland, Westford, Westford, Wilmington, Winchester, Woburn,	406,500	137,050	9,645	15,210	16,276	554,681
Wayland,	320,286 424,177	251,285 $426,350$	20,237 38,646	57,768	15,795	665,371
Westiona,	546,230	499,185	34,832	67,564 77,119	43,344 26,337	1,000,081 $1,183,703$
Wilmington,	253,403	207,681	20,467	36,867	10,223	528,646
Winchester,	366,974	225,430	20,394	31,687	10,356	654,841
Woburn,	470,639	255,060	22,784	44,620	12,203	805,306
NANTUCKET.	\$124,228	\$90,686	\$12,906	\$30,887	* \$20	\$258,727
Nantucket,	124,228	90,636	12,906	30,887	20	258,72 <b>7</b>
NORFOLK.	\$7,972,836	\$5,619,675	\$416,122	\$965,563	\$291,652	\$15,295,848
Bellingham,	174,433	155,630	19.048	31,165	6,703	386,979
Braintree,	308,367	280,948	13,952	36,360	18,973	655,600
Brookline,	1,042,305 199,700	108,930 107,335	10,858 12,855	26,236 39,108	17,021 6,367	1,205,350
Cohasset,	217,698	164,645	11,002	28,138	10,148	865,845 481,63 <b>1</b>
Dedham,	354,673	212,370	32,668	73,751	17,651	721,113
Dover,	202,890 171,700	188,960 166,422	22,244 13,930	42,578 34,667	18,080 13,158	474,752 399,877
Franklin,	290,527	235,803	21,940	54,879	15,023	615,562
Holbrook,	77,370	81,770	3,999	14,457	2,518	189,114
Hyde Park,	92,150 208,808	43,340   220,420	1,287 14,551	5,934 38,146	200 8,851	142,971 490,776
Medway,	173,727	162,129	10,693	29,664	8,139	354,352
Millis,	174,121 758,278	115,319 381,456	11,395 20,105	34,664 57,780	9,144 11,214	314,646 $1,261,863$
Needham,	435,551	387,450	20,428	53,400	12,911	900,770
Norfolk,	160,506 $172,395$	155,880 117,140	15,419 12,214	30,549 23,830	10,441	872,795
Norwood,	503,093	179,565	18,425	47,084	0,665 5,030	832,244 758,197
Raudolph,	144,939	138,033	13,723	23,831	6,001	326,527
Sharon,	221,313 141,796	107,235 98,920	10,412 10,032	22,755 23,813	9,500 6,225	371,215 280,786
Walnole,	210,911	219,255	18,021	36,600	12,666	497,453
Wellesley,	702,276 363,431	617,230 404,960	16,407	32,740	12,790	1,381,473
Wrentham,	434,575	565,440	17,571 42,913	54,920 68,514	15,901 30,212	856,783 $1,141,654$
PLYMOUTH.	\$5,942,173	\$4,142,530	\$378,221	\$794,050	\$263,572	\$11,520,5 <b>46</b>
Abington,	150,741	103,622	8,200	19,822	6,733	250.118
Bridgewater,	221,229 342,980	214,493 207,398	17,206 21,179	38,256 46,823	10,927 5,354	502,111 623,734
Carver,	336,772	124,496	10,710	19,108	6,003	497,784
Duybury.	192,309	151,527	16,011	33,993	15,119	498,959
East Bridgewater,	110,511 151,866	103,057 91,052	11,103 8,333	20,369 19,543	6,215 5,996	251,315 276,820
Hanover,	202.517	181,413	15,726	29,886	8,788	438,610
Hanson,	237,713 237,507	163,173 180,850	11,737 12,243	30,064 35,929	7,625 10,052	450,312
Hull,	101,009	5,380	889	2,145	50	476.581 $109.464$
Kingston,	181,671 258,925	200,326	13,420	24,517	12,701	432,638
Marion,	112,704	167,644 62,880	17,314 4,316	35,359 7,682	12,547 2,870	491,789 $190,452$
Marshfield,	262,761	247,505	23,308	7,682 47,235	19,648	600,457
Mattapoisett,	206,245 694,862	$\frac{119,743}{476,925}$	$\begin{bmatrix} 13,991 \\ 59,729 \end{bmatrix}$	28,728 94,208	$\frac{4,756}{32,292}$	373,463
Pembroke,	223,219	183,877	12,438	29,075	11,416	1,340,016 460,025
Plymouth,	242,348	132,251 122,687	12,948	26,383	7,871 12,429	421,801
Rochester,	137,417 244,489	181,839	10,955 18,013	21,264 41,273	12,429 15,551	304,752 501,165
Rockland,	82,899	41,500	2,364	7,557	2,024	138,344
Scitnate,	304,683 <b>1</b> 56,035	190,481 141,743	$\frac{20,284}{7,205}$	35,687 20,922	20,069 7,915	571,20 <b>4</b> 333,8 <b>20</b>
	,	. 11,110	1,200	20,022	1,010	020,520

## $\label{eq:agricultural products and property-Continued.}$ RECAPITULATION OF CITY AND TOWN AGGREGATES: PROPERTY—Con.

PLYMOUTH					PROPERTY			
South Scituate,   \$176,005   \$135,837   \$12,004   \$29,519   \$7,580   \$200, Warcham,   \$157,510   \$65,837   \$7,153   \$12,469   \$3,886   \$225, West Bridgewater,   \$25,005   \$143,670   \$17,782   \$36,234   \$64,777   \$25,005   \$36,234   \$64,777   \$36,234   \$64,777   \$36,234   \$64,777   \$36,234   \$64,777   \$36,234   \$64,777   \$36,234   \$64,777   \$36,234   \$64,777   \$36,234   \$64,777   \$36,234   \$64,777   \$36,234   \$3			Land	Buildings	Implements.	Ammals,	Trees and	Total Property
Wortham,   137,310   06,831   7,513   12,469   3,886   225, West Bridgewater,   235,005   143,070   17,782   36,234   6,477   429, 429, 429, 429, 429, 429, 429, 429,	PLYMOUTH-Con.							
Boston	Wareham,	:	137,310	66,831	\$12,004 7,813 17,782	12,469	3,886	\$360,945 228,309 439,558
ChelsEa,   55,956   34,375   2,856   6,840   1,428   99,	SUFFOLK.		\$4,516,632	\$1,075,735	\$50,613	\$109,519	\$87,886	\$5,840,385
Ashburnham,	Chelsea,		53,950 362,725	34,375 126,545	2,895 15,824	6,840 18,909	1,428 38,894	4,711,194 99,488 562,897 466,806
Auburn	WORCESTER.		\$19,522,902	\$13,429,508	\$1,368,162	\$3,423,857	\$1,609,296	\$39,358,725
$ \begin{array}{cccccccccccccccccccccccccccccccccccc$	Ashburnham, Athol, Auburn, Barre, Barre, Berlin, Blackstone, Bolton, Boylston, Brookfield, Charlton, Clinton, Clinton, Dana, Douglas, Dudley, FitchEurg, Gardner, Grarton, Hardwick, Harvard, Holden, Hubbardston, Lancaster, Leicester, Leominster, Lunenburg, Mendon, Milford, Milbury, New Braintree, Northbridge, North Brookfield, Oakham, Oxford, Paxton, Petersham, Phillipston, Princeton, Royalston, Rutland, Shrewsbury, Sonthborough, Northbridge, Northbridge, Northbridge, Spencer, Sterling, Sterling, Sterling, Sturbridge, Warren, Webster, Westborough,		203.037 207.066 452.215 206.824 206.824 207.326 217.326 227.326 364,327 553,495 117.276 213.184 452,473 649.107 223.618 453,605 367,507 441.886 357,630 401.986 369.170 224.338 200.324 249.372 259.437 325.137 159.165 302.574 163,620 314,327 151,023 364,620 314,327 151,023 365,507 370,260 371,020 371	163,215 171,702 181,702 181,703 181,401 213,810 194,015 285,870 199,010 296,045 286,979 195,575 192,670 285,383 297,290 405,928 192,174 233,140 244,675 252,063 257,290 267,675 277,452 277,472 277,472 277,472 277,472 277,472 277,472 277,472 277,472 277,47	19,797 18,511 19,451 26,648 21,249 12,485 26,647 22,266 36,612 43,779 11,758 26,821 11,758 26,821 39,173 31,893 29,896 20,509 41,161 32,909 24,138 31,862 21,143 26,478 30,899 12,291 12,415 19,300 25,012 9,498 18,474 12,823 21,544 15,841 36,968 8,159 20,257 22,698 17,103 29,529 12,291 15,183 29,529 34,171 15,183 29,529 34,171 15,183 29,529 34,171 15,183 29,529 34,171 15,183 29,529 34,171 15,183 29,529 19,521 20,618 10,466 16,338 29,613 16,338 28,613 16,338 28,613 16,338 28,613 16,338 28,613	37,938 44,716 42,538 139,532 41,539 33,252 64,585 52,466 63,293 97,847 8,354 24,231 26,235 53,181 74,315 53,187 74,315 50,882 75,579 58,352 75,579 58,352 75,579 58,352 75,579 58,352 75,579 58,352 75,579 58,352 75,579 58,352 75,579 58,352 75,579 58,352 75,579 58,352 75,579 58,352 75,579 58,352 75,579 58,352 75,579 58,352 75,579 58,352 75,579 58,352 75,579 58,352 75,579 58,799 58,799 59,783 50,783 80	14,960 15,324 11,056 21,105 24,519 14,546 22,652 21,108 22,652 76,473 13,894 22,652 21,300 124,210 19,796 27,318 41,533 4	529,250 647.319 442,113 1,016,642 516,221 465,395 647.404 518,270 647.404 518,270 649,976 419,407 1,006,490 1,007,207 1,007,207 1,007,207 1,007,207 1,007 1,

## AGRICULTURAL PRODUCTS AND PROPERTY—Continued. RECAPITULATION OF AGGREGATES: PROPERTY. FOR THE STATE AND COUNTIES.

						PROPERTY			
THE STATE, AND COUNTIES.				Land	Buildings	Machines, Implements, etc.	Domestie Animals, etc.	Fruit Trees and Vines	Total Property
тне	ST	ΛTE	2.	\$110,700,707	\$74,418,218	\$7,397,990	\$17,055,153	\$6,658,482	\$216,230,550
Barnstable,				1,657,313	1,360,436	105,118	242,135	74,731	3,439,733
Berkshire,				10,221,355	6,793,043	718,598	2,056,682	520,886	20,290,569
Bristol, .				6,461,194	5,598,728	528,958	1,111,254	338,494	14,038,628
Dukes, .				487,424	372,588	37,866	102,050	20,192	1,020,120
Essex, .				10,275,107	7,546,757	743,328	1,517,269	811,887	20,894,348
Franklin,				6,693,012	4,373,161	586,283	1,390,604	495,783	13,538,848
Hampden,				7,404,612	5,103,719	592,063	1,264,151	422,462	14,787,007
Hampshire,				6,361,096	5,164,547	596,140	1,292,879	375,840	13,790,500
Middlesex,				23,060,823	13,717,100	1,263,612	2,774,253	1,345,781	42,161,569
Nantucket,				124,228	90,686	12,906	30,887	20	258,727
Norfolk, .				7,972,836	5,649,675	416,122	965,563	291,652	15,295,849
Plymouth,				5,942,173	4,142,530	378,221	794,050	263,572	11,520,54
Suffolk, .				4,516,632	1,075,735	50,613	109,519	87,886	5,840,38
Worcester,				19,522,902	13,429,508	1,368,162	3,423,857	1,609,296	39,353,72

## AGRICULTURAL PRODUCTS AND PROPERTY—Continued. PERCENTAGES OF VALUE OF PRODUCTS OF VALUE OF PROPERTY.

Counties, Cities, and Towns.	Total Products	Total Property	Percent- ages of Products of Property	COUNTIES, CITIES, AND TOWNS.	Total Products	Total Property	Percent ages of Product of Property
BARNSTABLE.	\$950,175	\$3,439,733	27.62	DUKES - Con.			
Barnstable,	177,262	601,083	29.40	Gay Head,	\$4,801	\$23,407	20.51
Barnstal le. Bourne, Brewster. Chatham, Dennis, Eastham, Falmouth, Harwich, Mashpee, Orleans, Provincetown, Sandwich, Truro,	71,159	184,202	38.63	Gosnold,	8,932	152,116	5.87
Brewster	19,921 18,136	95,698 81,582	29.82 22.23	Tisbury,	77,369	351,977	21.98
Dennis	54,767	201,822	27.14				
Eastham,	54,093	135,422	39.95	ESSEX.	\$4,412,618	\$20,894,348	21.12
Falmouth,	99,901 $132.570$		19.37	Amesbury,	72,624	376,556	19.29
Mashnee	18,250	435,236 27,097	30.46 67.35	Andover,	300,957	1,335,766 1,278,060	22.53
Orleans,	96,106	895,732	24.29	Beverly,	206,111 114,695	1,278,060 640,332	16.13
Provincetown,	19,560		58.55	Bradford,	108,294	684,863	17.91 15.81
Truro,	70,804 38,39.)	279,729 \$8,922	25.31 43.18	Amesbury, Andover, Beverly, Boxford, Bradford, Danvers, Essex, Georgetown, GLOCCESTER, Groveland, Hamilton,	266,349	937,207	28,42
Wellfleet,	44,289	135,993	31.86	Essex,	112,456	438,573 533,126	25.64
Wellfleet, Yarmouth,	84,953	225,147	15.52	GLOUGESTER.	94,796 134,981	498,058	$17.78 \\ 27.10$
				Groveland,	68,281	370,712	18.42
BERKSHIRE.		\$20,290,569	21.69	Hamilton,	106,121	586,649	18.09
A dume	154,017	626,561	24.58	HAVERHILL,	173,973 243,905	1,003,134 1,261,815	17.34 19.33
Alford.	63,907	326,192	21.12	Hamilton, Haverhill, Ipswich, Lawrence,	58,447	307,800	18.99
Adams, Alford, Becket, Cheshire, Clarksburg, Dalton, Egremont, Florida, Great Barrington,	98,095	300,070	32.69	LAWRENCE, LYNN; LYNNfield, Manchester, Marblehead, Merrimac, Methuen, Middleton, Nahant, Newbury, Newbury, Newbury, North Andover, Peabody,	40.848	245,452	16.65
Cheshire,	$\frac{174,343}{67,969}$	575,052 266,832	30.32 25.47	Lynnfield,	91,166 45,457	304,322 488,659	29.96 9.30
Dalton.	118,074	484,056	24.39	Marblehead.	88,263	478,044	18.46
Egremont,	134,694	489,091	90.21	Merrimac,	44,084	225,583	19.54
Florida,	88,737	212,857 1,693.693	41.69	Methuen,	259,243 77,783 11,690	1,042,212 278,611	24.87
Great Barrington, .	289,070 74,407	433,184	17.02 17.17	Middleton,	11,783	64,384	27.92 18.16
Oreat Barrington, Hancock, Hinsdale, Lanesborough, Lee, Lee, Lenox, Monterey, Mount Washington,	104,737	415.163	25.23	Newbury,	276,568	1,170,123	23.66
Lanesborough, .	148,011	633,228 880,426	23.37	NEWBURYPORT, .	125,762 197,098	624,047	20.15
Lee,	166,872		18.84 14.17	North Andover, .	197,098	920,417	21.41 23.80
Monterey.	96,368	1,216,572 349,070	27.72	Rockport.	228,305 48,634	285,128	20.68
Mount Washington.	21,753	132.943 131,800	16.35	Rowley,	114,443 77,206 103,176	959,226 235,128 514,299 362,800	22.25
New Ashford,	32,087	131,500	24.84 25.49	SALEM,	77,206	362,800	21.28
New Marlborough, North Adams	275,587 121,467	1,081,023 548,025	20.49	North Andover, Peabody, Rockport, Rowley, SALEM, Salisbury, Saugus, Swampscott, Topsfield, West Yewbury,	88.397	489,663 279,977	21.07 $31.61$
New Mariboroliga. North Adams, Otis, Peru. Pittsheld. Richmond, Sandistield, Sayov	79,554	284,907	22.16 27.92	Swampscott,	88,397 25,809	279,977 257,216	10.03
Peru.	60,161	165,150	36.43	Topsfield,	140,551	əə5,655	26.09
Pittsheld	351,957	1,817,366 530,791	19.57	West Newbury,	81,861 183,984	444.631 718,220	18.41 25.61
Sandisfield,	157,846	567,301	22.46 27.82	West Membary,	100,003	110,220	29.01
Savoy,	88,941	192,8-3	46.11	777			
Savoy, Sheffield	253,927 $182,078$	1,245,164 1,606,951	20.39 11.33	FRANKLIN.	\$3,939,393	\$13,538,843	29.10
Tyringham.	68,327	335,938	20.34	Ashfield,	231,894	610,773	37.97
Washington,	89,691	255,691	35.07	Bernardston	132,981	525,364	25.31
West Stockbridge, .	153,051	731,910	18.19	Buckland,	143,671	422,262	34.52
Williamstown, . Windsor,	285,469 121,271	1,175,436 403,078	24.29 30.08	Charlemont,	147,400 187,282	486,837 585,069	30.28 32.01
	121,011	100,010	00.00	Conway,	266,556	689,331	38.67
BRISTOL.	** *** ***	*** 4 000 200	0	Deerfield,	428,381	1,601,927	26.74
BRISTOL.	\$3,414,914	\$14,038,628	24.54	Gill	30,589 140,733	188,226 511,086	$16.26 \\ 27.54$
Acushnet,	128,657	625,139	20.58	Colrain, Conway, Deerfield, Erving, Gill. Greenfield, Hawley, Heath	253,335	882,767	28.70
A sal alanamanala	309,331	1,233,187	25.08	Hawley,	102,639	257,465	39.87
Attlesorough, . Berkley, . Dartmouth Dighton, . Easton, . Fairhaven, . FartL Riven, .	116,209 $362,407$	590,905 1,610.208	20.00 22.50	Heath, Leverett, Leyden, Monroe, Montague, Now Salem, Northifeld, Orange	110,279 108,573	329,042 382,387	33.51 28.39
Dighton,	179,182	710.507	25.21	Leyden,	94,855	339,298	28.72
Easton,	137.112	590,082	23.24	Monroe,	25,018	97,434	25.67
Fairhaven,	117,414	457,358	25.67	Montague,	181,637 102,240	610,371 387,530	29.70
Freetown,	102,260 83,787	410,509 431,426	24.89 19.42	New Salem,	217,967	963,176	26.38 22.63
Mansfield,	140,266	450,726	31.12	Orange,	193,861	901,333	21.51
NEW BEDFORD, .	127,944	462,025	27.69	Rowe,	69,065	246,997	27.97
Norton,	65,424 $116,533$	270,958 521,455	24.15 22.35	Shelburne, Shutesbury,	190,300 44,145	621,642 167,907	30.61 23.29
Rayuham, Rehohoth,	301,365	1,116.742	26.99	Sunderland,	197,398	569,961	34.64
Seekonk,	228,599	983,635	28.24	Warwick,	90,528	308,741	29.32
Somerset,	139,441	659,534	21.14 25.87	Wendell,	49,707 198,959	220,094 640,993	22.58 31.04
Swansea,	248,526 201,901	960,573 <b>916,</b> 500	22.03	" Hately,	198,959	640,923	01.04
Westport,	338,556	1,046,554	32.35	HAMPDEN.	\$3,510,429	\$14,787,007	23.74
DUKES.	\$211,320	\$1,020,120	20.71	Agawam,	345,294	1,428,206	24.18
			i	Blandford,	156,059	495,188	31.52
Chilmark,	46,522 23,391	252,729 78,197	18.40 29.91	Brimfield,	161,303 105,304	725,010 380,763	22.25 27.66
Cottage City,			29.91	Chester,	100.004		£ 6.000

## ${\bf AGRICULTURAL\ PRODUCTS\ AND\ PROPERTY-Continued}.$ PERCENTAGES OF VALUE OF PRODUCTS OF VALUE OF PROPERTY—Con.

COUNTIES, CITIES,	Total	Total	Percent- ages of Products	COUNTIES, CITIES,	Total	Total	Percent- ages of Products
AND TOWNS.	Products	Property	of Property	AND TOWNS.	Products	Preperty	Property
HAMPDEN - Con.	1			MIDDLESEX-Con.			
Granville, Ilampden, Holland, Holland, Holland, Holloke. Longmeadow, Ludlow. Monson. Montgomery, Palmer, Russell. Southwick. Springfield, Wales, Westfield, West Springfield, Wilbraham,	\$155,000	\$513,616	30.37	VENTON	\$190 SSB	\$1,569,972	12.09
Hampden,	118,189	525,608	22,49	North Reading, Pepperell, Reading, Sherborn, Shirley, Somerville, Stoneham, Stow, Sudbury, Tewksbury, Townsend, Tyngsborough, Wakefield, Watertown, Wayland, Weston, Wimington, Winchester,	103,269	483,943	21.34
Holland,	- 34,867 122,544	136,141 781,196	25.61 15.69	Reading	132,118	688,983 576,881	20.84 16.18
Longmeadow,	193,729	925,794	20.93	Sherborn,	150,929	865,990	18.66
Monson	200,854	690,233 626,053	29.29 32.08	Somerville,	97,582	569,258 1,397,828	18.03 6.98
Montgomery,	57,304	173,639	33.00 24.31	Stoneham,	47,361	183,195 671,006	25.85 $21.51$
Russell.	44,433	664,696 162,695	27.31	Sudbury,	208,024	1,004,794	25.90
Southwick,	131,431	530,469 1,159,403	25.34 18.87	Tewksbury,	197,738	1,195,841	16.54 18.15
Tolland,	61,752	181,664	33.99	Tyngshorough, .	82,764	407,654	20.30
Wales, Westfield.	39,810 446,093	153,800 1,744,745	25.88 25.57	Wakefield,	55,544 213,416	329,531 1,046,148	16.86 20.40
West Springfield, .	211,925	1,135,697	18.69	Watertown,	84,551	584,681	14.46
Wilbraham,	143,818	739,664	19.44	Wayland,	169,357 180,136	665,371 1,000,081	25.45 18.01
				Weston,	253,888	1,183,703	21.41
намренике.	\$3,794,173	\$13,790,502	27.51	Winchester,	151,388	525,646 654,841	14.38 23.11
Amherst	400,820	1,463,505	27.39	Woburn,	132,075	805,306	16.40
Belchertown,	330,681 105,502 91,009	1,306,443 360,977 347,468	25.31 29.23 26.19	NANTUCKET.	\$80,501	\$258,727	52.27
Amherst. Belchertown, Chesterfield, Cummington, Easthampton, Euffield, Goshen, Granby, Greenwich, Hadley, Hatfield, Huntington, Middlefield, NORTHAMPTON, Pelham Plainfield, Prescott, South Hadley, Ware, Westhampton, Williamsburg, Worthington,	154,038 75,118 57,678	628,850 308,299 195,496	24.50 24.36 29.50	Nantucket,	83,501	258,727	92.27
Granby, Greenwich,	196,857	717.925 201.828	27.39 30.93	NORFOLK.	\$2,639,313	\$15,295,848	21.47
Hadley,	089,840	1.288.165 981,503	30.38 27.86	Bellingham,	91,445	386,979	23.63
Huntington,	98.764	045,694	25.67	Braintree,	100,615	658,600 1,205,350	15.28
Middlefield,	71,675	256,59 <b>7</b> 1,102,314	27.93 26.83	Canton,	89,509 78,286 64,058	305,365	7.43 21.43
Pelham.	77,871	260,647	29.57	Cohasset,	64,358 192,294	431,651 721,113	14.91 26.67
Plainfield, Prescott	72,272 63,992	222,960 231,449	31.43 27.65	Dover,	108,672	474,752	22.89
Southampton,	208,653	725,127	28.78	Foxborough,	\$8,197 165,37I	399,577 618,502	22.06 26.73
Ware,	191,680	783,409 788,280	27.48 25.96	Holbrook	34,807	180,114	19.82
Westhampton,	97,946	309,462	31.65 25.19	Hyde Park,	25.314 95,759	142,971 490,776	17.71 19.51
Worthington,	132,394	517,256 492,448	26.88	Medway,	82,184	384,372	21.08
				Millis,	87,470 148,297	344,646 1,261,563	$\frac{25.08}{11.75}$
MIDDLESEX.	\$5,030,965	\$42,161,500	19.05	Needham,	132,275	909,770	14.54
			24.10	Norwood,	85,726 70,146	372,795 332,244	$\frac{23.00}{21.11}$
Arlington	334,470	1,141,107	29.29	Quincy,	136,940 60,873	758,197 326,527	$\frac{18.06}{18.64}$
Ashby,	138,604	600,406 457,524	22.56 16.53	Sharon,	70,006	371,215	18.86
Ayer.	46,604	307.878	15.16	Stoughton,	82,566 117,381	280,786 497,453	$\frac{29.51}{23.60}$
Belmont,	139,023 $243,156$	624,182 1,187,624	20.47	Wellesley,	98,093	1,381,473	7.10
Billerica.	201,737	970.392	20.79	Bellingham, Braintree, Brookline, Canton, Cohosset, Dedham, Dover, Foxlorough, Franklin, Holbrook, Hyde Park, Medifield, Medway, Millis, Milton, Needham, Norfolk, Norwood, Quiney, Randolph, Sharon, Stouchton, Walpole, Welesley, Weymouth, Wyrentham,	138,552 193,787	856,783 1,141,654	16.17 16.97
Acton. Arington. Arington. Ashiv. Ashiv. Ashind. Ayer. Bedford. Belmont. Billerica. Boxborough, Burlington. CAMBRIDGE, Carlisie. Chelmsford. Concord, Dracut, Dunstable, Everett, Ernminghem	123,124	363,063 51 <b>&gt;,74</b> 5	25.44 23.73	_,	-,		
Cambridge,	64,016	560,800 405,719	11.42 20.91	РГАМОСТИ.	\$2,343,878	\$11,520,546	20.35
Chelmsford,	160.009	944.115	13.95				
Concord,	337,808 aga aga	1,311,457 1,166,940	25.76 20.76	Abington,	$\frac{46,046}{141,378}$	289,118 502,111	15.93 28.16
Dunstable,	84,993	374,889	22.67	Abington, Bridgewater, Brockton, Carver	143,501	623,754	23.05
Everett, Framingham,	65,076   273,556	590,015 1,525,400	$\frac{11.20}{17.94}$	Carver,	105,791 80,577	497,784 408,959	$\frac{21.25}{19.70}$
Groton,	234,748	1,417,419	16.55	East Bridgewater, .	65,956	251,315	26.24
Holliston Hopkinton,	112,319 . 145,924	568,766 589,811	19.75 24.76	Halifax,	65,940 83,248	276,820 438,610	23.82 18.98
Hndson,	94,523 335,682	515,697 1,586,314	18.33 21.16	Hanson,	67,193 83,440	450.312	14.92
Lexington Lincoln	226,882	585,306	25.63	Hull,	4,277	476,581 100,464	$\frac{17.51}{3.91}$
Littleton, Lowell,	174,793 166,954	769,168	22.72 10.28	Kingston, Lakeville,	58,391 133,680	402,688 491,789	$\frac{13.50}{27.18}$
MALDEN	52,388	1,623,280 222,506	23.54	Marion,	17,909	190,452	9.40
Marlborough, Maynard,	232,514 65,171	1,105,199 291,316	21.02 22.87	Marshfield, Mattapoisett,	125,254 68,444	600,457 373,463	20.86 18.33
Medford,	66,809	751,421	8.89	Middleborough, .	306,581	1,349,016	22.73
Melrose, Natick,	59,931 96,815	290,346 640,766	20.64 15.11	Pembroke,	68,659 85,169	460,025 421,801	$\frac{14.93}{20.19}$
2007		,		,	1	,	

Dudley. FITCHBURG,

Grafton

Gardner, .

Hardwick,

Harvard, .

294,558

92,476

218.022

214,027

229,533

1,304,227

1,143,001

378,948 882,985

#### AGRICULTURAL PRODUCTS AND PROPERTY—Concluded. PERCENTAGES OF VALUE OF PRODUCTS OF VALUE OF PROPERTY - Con.

#### Percent-Percentages of Products ages of Products COUNTIES, CITIES, Total Total COUNTIES, CITIES, Total Products Products Property AND TOWNS. Property AND TOWNS. of Property Property PLYMOUTH-Con. WORCESTER-Con. \$173,575 172,726 180,761 \$642,062 717,494 877,442 \$304,752 501,165 136,344 17.63 21.23 15.97 Plympton, \$53,734 Holden, 106,402 21,779 Hubbardston, . 24.07 Rochester, Lancaster, 20.60 Rockland, Scituate, South Abington, South Scituate, 20.77 120,705 58,412 Leicester, 768,056 571,204 21.13 159,518 $17.50 \\ 24.26$ 1,118,904 188,734 16.87 333,820 Leominster. 965,077 87,579 360,945 Lunenburg, 198,488 20.57 Mendon, . 134,231 115,343 $\frac{562,273}{487,632}$ 23.87 Wareham, 40,490 228,309 23.65 Milford. West Bridgewater, . 103,043 439.558 23.44Millbury, . 136,401 513,709 26.55 New Braintree, 178,114 564,262 658,307 31.57 $\frac{24.20}{18.80}$ SUFFOLK. \$608,985 \$5,840,385 10.43 Northborough, 159,313 65,504 348,348 Northbridge, . North Brookfield, 148,703 649,347 22.90 450,541 4,711,194 9.56 BOSTON. . 33.50 22.46 27.54 23.71 Oakham, . 344,730 620,877 CHELSEA, 18,416 18.51 115,478 20.09 Oxford. . 113,136 562,897 139,419 Revere, 294,933 706,765 466,806 5.76 Paxton. 81,229 Winthrop. 26.892 Petersham, 167,583 $\frac{5}{27.47}$ $\frac{21.15}{21.15}$ 287.959 Phillipston, 79,094 WORCESTER. \$9,385,744 \$39,353,725 Princeton, 805,031 23,85 170,473 22.25Royalston, 133,144 598,473 529,256 Rutland, . Shrewsbury. 27.86 Ashburnham. . 111,454 21.06 151.997 545,642 $\substack{175,616\\220,904}$ 23.75Athol, 647,319 442,115 739,307 143,653 132,032 22.19 29.86 Southborough, 20.96 1,053,959 Auburn. 23.95 23.22 22.76 Barre, 289,738 1,016,642 28.50 Southbridge, . 102,206 426,654 516,221 465,305 647,404 215,658 Berlin, 120,881 23.42Spencer, . 928 625 24.50 27.11 Sterling, 229,860 1,010,065 Blackstone. 115,381 563,712 716,765 407,340 485,195175,523 127,437 Sturbridge, 125,152 Bolton. Sutton, Boylston, . 518,270 24.59 173,543 24.21 24.21 Templeton, $\frac{103,728}{128,648}$ 25.46 Brookfield, 189,187 781,385 24.23 Upton, 26.51 265,657 33,154 1,096,400 Charlton. . 24.28 22.23 25.25 18.70 27.21 22.55 149.127 xbridge, 193,887 Clinton, . 849,470 22.82 Dana. 65,904 260,976Warren. . 153,168 590.585 25.93 71,385 271,363 26.30 Douglas, 419,401 571,179 Webster. . 78,451 155,395

#### RECAPITULATION.

 $\frac{24.40}{24.69}$ 

27.17

20.08

Westborough, .

West Boylston.

West Brookfield.

Westminster, .

Winchendon, .

WORCESTER,

218,508

122 590

144,249

193,931

620,756

89,664

835,666

470,314

524,798 731,901

435,160

2,677,579

26.15

26.07

27.49

20.60

23.15

,	T	HE ST	гате,	AND	Cou	NTIES	s.		ļ	Total Products	Total Property	Percentages of Products of Property
		7	HE	ST	TE.					\$47,756,033	\$216,230,550	22.09
Barnstable,										950,175	3,439,733	27.62
Berkshire,.									-	4,400,025	20,290,569	21.69
Bristol, .										3,444,914	14,038,628	24.54
Dukes, .										211,320	1,020,120	20.71
Essex, .										4,412,618	20,894,348	21.12
Franklin, .										3,939,993	13,538,843	29.10
Hampden, .										3,510,429	14,787,007	23.74
Hampshire,										3,794,173	13,790,502	27.51
Middlesex,										8,030,965	42,161,569	19.05
Nantucket,										83,501	258,727	32.27
Norfolk, .										2,639,313	15,295,848	21.47
Plymouth, .										2,343,878	11,520,546	20.35
Suffolk, .										608,985	5,840,385	10.43
Worcester,										9,385,744	39,353,725	23.35

# AGRICULTURAL PRODUCTS. BY NAME.

[ 587 ]



#### AGRICULTURAL PRODUCTS BY NAME.

#### ANIMAL PRODUCTS.

#### MANURE.

Counties, Cities, and Towns.	Cords	Value	Counties, Cities, and Towns.	Cords	Value
BARNSTABLE.	17,671	\$50,214	BRISTOL - Con.		
Barnstable,	4,388	10,997	Norton, Raynham, Rehoboth, Seekonk, Somerset, Swansea, Taunton, Westport,	628	\$4,21
Barnstable Bourne, Stewster, 'hatham, Jennis, Castham, 'almouth, Iarwich, Iashpee, Drieans, 'rovincetown, andwich, 'ruro, 'Velldeet, 'armouth,	411	1,440	Raynham,	1,273%	7,14
Brewster,	311	515	Rehoboth,	3,43212	20.98
'hatham	580	1,160	Seekonk	2,069	14,02
Dennis.	948	1,887	Somerset,	1.097	5,817
Casthani.	1,569	4,882 7,120 4,535	Swansea.	2,1261	12,733
almonth	2,860	7,120	TAUNTON	1,94812	10,417
arwich.	1,142	4,535	Westport.	2,761	12,91
ashnee	135	270		2,101	12,01
rleans	1,894	4,901			
rovincetown	239	906	DUKES.	3,91512	\$12,20
andwich	1.283	4,694	DOKES.	0,81072	φ1±,±0.
ruro	729	3,052	Chilmark,	734	2,32
Validant	727	3,027	Cottage City	434	1,29:
ormouth	455	828	Cottage City	1,068	
armouth,	400	040	Cor Hood		3,585 22
			Goonald	591/2	
BERKSHIRE.	83,346	\$257,739	Gosnold,	185	320
DERKSHIKE.	55,540	\$201,109	lisbury,	1,435	4,45
dana	1,669	0 10-			
dams,		6,465	TOODE	47 04 00 .	4000
dans, Iford, eeket, heshire. larksburg. alton, gremont, lorida, reat Barrington, ancock, insdale,	1,869 2,106	5,345 5,888	ESSEX.	47,91634	\$270,89
eeket,					
nesnire	$\frac{3,319}{664^{1}_{2}}$	12,003	Amesbury,	$1,024\frac{1}{2}$	5,543
larksburg	66412	2,649	Andover,	3,296	22,220
aiton,	2,916	10,336	Beverly, Boxford, Bradford, Danvers,	1,67112	12,950
gremont,	3,433	12,616	Boxford,	1,77112	9,490
lorida,	1,318	4,788	Bradford,	1,567	5,880
reat Barrington,	5,841	14,492	Danvers,	$2,207\frac{1}{2}$	14,834
ancock,	1,202	3,131	Essex,	1,03632	14,834 6,402
insdale,	2,6441	6,685	Georgetown,	93612	5,171
anesborough,	2,955	6,672	GLOUCESTER,	935	4,716
ee,	2,504	14,707	Groveland,	74116	4,033
enox,	$2,976\frac{1}{2}$	11,974	Hamilton,	1,474	8,854
onterey,	1,324	4,706	HAVERHILL,	2,3021	12,678
enox, onterey, out Washington, ew Ashford, ew Marlborough,	1,324 484	1,455	Ipswich,	3,282	16,905
ew Ashford,	420	1.867	LAWRENCE.		2,750
ew Marlborough,	5,439	13,263	LYNN,	497 336	1.829
orth Adams	1,39612	5,426	Lynn,	934	1 1
tis,	1,786	5,032	Manchester,	984 288	2 097
eru.	2,187	3,930	Manchester, Marblehead, Merrimac, Methuen,	828	3 579
ttsfield,	6,913	22,282	Merrimac,		9,558
ehmond,	2,248	4,556	Methuen	0.7001	3,556 14,899 3,039
ndistield.	3,171	9,452		669	3,039
vov.	1,145	3,301	Nahant, Newbury, Newbury, Newburyport, North Andover, Powbody	9214	5,000
effield.	4,361	11,393	Newbury,	921 <sub>4</sub> 3,580 1,296	18,602
reat Barrington, anacock, insdale, anesborongh,	6,073	16,523	NEWBURYPORT	1 906	6,495
ringham.	1,062	3,402	North Andover	9 1101/	
ashington.	1,625	4,312	North Andover, Peabody, Rockport, Rowley, Salesbury, Salisbury, Sangus, Swampscott, Topsfield, Wenham, West Newbury,	2,419½ 1,438	195,44U
est Stockbridge	2,995	9,094	Rockport,	261	a,000
illiamstown	3,350	10 206	Powley	1 1501/	4,120
indear	1,949	12,206 7,788	SALEM	1,15312 845 1,372 810 200 1,619 1,05412 2 640	8,993 1,120 5,873 4,486 6,224 4,043
musor,	1,040	1,170	SALEM,	1 0 % 3	4,480
			Canana	1,542	0,224
BRISTOL.	40,334	\$209,579	Cwampactt	910	4,043
BRISTOL.	40,004	\$200,019	Townstald	200	910
oughnot	2 101	11.550	Wanham	1,649	10,065
enshuet,	3,401	11,579	Wenham,	1,05412	5,974
tleborough,	3,034	17,898	West Newbury,	2,620	16,610
erkley,	1,266	6,890			
artmouth,	6,797	31,215			
ignton,	1,131	6,326	FRANKLIN.	59,95913	\$280,069
iston,	1,36215	7,832			-
irhaven,	2,162	9,946	Ashfield,	*3,491	15,341
ALL RIVER,	930	4,428	Bernardston,	*3,491 2,458	10,523
	1,422	6,916	Buckland	2,258	9,322
reetown,					
ttleborough, cerkley, artmouth, ghton, ston, dirhaven, LL River, ansfield, ew Bedford, ew	1,806 1,686½	12,347	Ashfield,	2,46512	9,577

### ${\bf AGRICULTURAL\ PRODUCTS\ BY\ NAME--Continued}.$

MANURE — Continued.

Goshen,         828 Granby,         3,241 2,54112 2,54112 Greenwich,         3,241 1,236 1,236 1,236 1,237 1,238 1,248 1,248 1,258	line Counties, Cities, and Towns. Cords Value	Value	Cords	AND TOWNS.	Counties, Cities,
Decricids	MIDDLESEX — Con.		ĺ	- Con.	FRANKLIN
Erving, 313   3,155   Boxborough, 1,143   Greenfield, 2,4949   10,877   10,877   10,876   10,877   10,876   10,877   10,876   10,877   10,876   12,976   12,		\$16,527			Conway,
HAMPDEN.					Deerfield, .
HAMPDEN.		10.577	9 5401/		Erving,
HAMPDEN.	100		3 529		Ing
HAMPDEN.	7,290 Cartisle, 1,320 7,074	7.290	1.6721	: : : : : : : : : : : : : : : : : : : :	Hawley
HAMPDEN.	7.586 Chelmsford 1,775 10,105	7,586	2.01613		Heath
HAMPDEN.	6,229   Concord, 5,589   33,137	6,229	1,261		Leverett,
HAMPDEN.	7,210   Dracut,	7,210	1,718		Levden,
HAMPDEN.	1,451 Dunstable, 1,212 6,891	1,451	374		Monroe,
HAMPDEN.	1,518 Everett,	11,518	2,200		Montague,
HAMPDEN.	5,740 Framingham, 3,767 22,783	5,740	1,2491/2		New Salem,
HAMPDEN.	7,890 Groton,	17,890			Northfield, .
HAMPDEN.	6,957   Holliston,   1,963   11,549 3,837   Hopkinton,   2,035½   10,120	3 827			Prange,
HAMPDEN.	4,080   Hudson,	14.080	3.870		towe,
HAMPDEN.	1.875    Lexington,   4.494   28.383	1,875			Shutesbury
HAMPDEN.	6,649   Lincoln, 2,797   18,686	16,649	2,988 1/2		Sunderland, .
HAMPDEN.	5,105   Littleton,	5,105			Warwick,
HAMPDEN.	3,191   LOWELL, 1,884½ 10,849				Wendell,
HAMPDEN.	4,857   MALDEN,	14,857	2,549		Whately, .
HAMPDEN.	Marlborough, 3,116 16,111				
Tolland, 1,229	5,283 Maynard,	\$215,283	42,867		
Tolland, 1,229 2,780 2,582 4 2,562 Wayland, 2,290 Wastfield, 3,867½ 28,783 11,662 28,783 11,662 21,770 Williamgton, 7065% Westford, 1,754 Westford, 1,754 Westford, 2,770 Williamgton, 7065% Williamgton, 7065% Wosburn, 1,199½ HAMPSHIRE. 51,332¼ \$242.087	Medrord,	Ç-210,200	12,501	11	111111111111111111111111111111111111111
Tolland, 1,229	3,449 Natick. 1,67316 10,169	33,449	4,547	!	Agawam,
Tolland, 1,229	7,938   Newton	7,938	1,617		Blandford
Tolland, 1,229	9,140 North Reading, 1,035 6,509	9,140			Brimfield,
Tolland, 1,229	5,568 Pepperell, 2,058 10,731		1,162	1	hoetor
Tolland, 1,229	2,698   Reading,	12,698	2,268		Chicopee,
Tolland, 1,229 2,780 2,582 4 2,562 Wayland, 2,290 Wastfield, 3,867½ 28,783 11,662 28,783 11,662 21,770 Williamgton, 7065% Westford, 1,754 Westford, 1,754 Westford, 2,770 Williamgton, 7065% Williamgton, 7065% Wosburn, 1,199½ HAMPSHIRE. 51,332¼ \$242.087	9,613 Sherborn, 3,070 18,133	9,613	2,466		Granville,
Tolland,   1,229   2,758   Wayland,   2,290   Wastfield,   3,867½   28,783   Westford,   1,754   Westfield,   2,988   11,662   Westford,   2,770   Willmington,   7067¼   Willmington,   7067¼   Willmington,   7067¼   Woburn,   1,199½   MAMPSHIRE.   51,332¼   \$242.087   Willmington,   7067¼   Woburn,   1,199½   MAMPSHIRE.   51,332¼   \$242.087   Wastford,   2,770   Willmington,   7067¼   Willmington,   7067¼   Willmington,   7067¼   Woburn,   1,199½   MAMPSHIRE.   51,332¼   \$242.087   Wastford,   2,770   Willmington,   7067¼   Willmington,   2,068   MANTUCKET.   2,068   MANTUCKET.   2,068   Mantucket,   2,068	7,261 Shirley, 1,343 6,905	1,201			Hampaen,
Tolland, 1,229 2,780 2,582 4 2,562 Wayland, 2,290 Wastfield, 3,867½ 28,783 11,662 28,783 11,662 21,770 Williamgton, 7065% Westford, 1,754 Westford, 1,754 Westford, 2,770 Williamgton, 7065% Williamgton, 7065% Wosburn, 1,199½ HAMPSHIRE. 51,332¼ \$242.087	1,885 SOMERVILLE,				Horvorr
Tolland,   1,229   2,758   Wayland,   2,290   Wastfield,   3,867½   28,783   Westford,   1,754   Westfield,   2,988   11,662   Westford,   2,770   Willmington,   7067¼   Willmington,   7067¼   Willmington,   7067¼   Woburn,   1,199½   MAMPSHIRE.   51,332¼   \$242.087   Willmington,   7067¼   Woburn,   1,199½   MAMPSHIRE.   51,332¼   \$242.087   Wastford,   2,770   Willmington,   7067¼   Willmington,   7067¼   Willmington,   7067¼   Woburn,   1,199½   MAMPSHIRE.   51,332¼   \$242.087   Wastford,   2,770   Willmington,   7067¼   Willmington,   2,068   MANTUCKET.   2,068   MANTUCKET.   2,068   Mantucket,   2,068	6,004 Stow. 1,718 10,326				Longmendow .
Tolland,   1,229   2,758   Wayland,   2,290   Wastfield,   3,867½   28,783   Westford,   1,754   Westfield,   2,988   11,662   Westford,   2,770   Willmington,   7067¼   Willmington,   7067¼   Willmington,   7067¼   Woburn,   1,199½   MAMPSHIRE.   51,332¼   \$242.087   Willmington,   7067¼   Woburn,   1,199½   MAMPSHIRE.   51,332¼   \$242.087   Wastford,   2,770   Willmington,   7067¼   Willmington,   7067¼   Willmington,   7067¼   Woburn,   1,199½   MAMPSHIRE.   51,332¼   \$242.087   Wastford,   2,770   Willmington,   7067¼   Willmington,   2,068   MANTUCKET.   2,068   MANTUCKET.   2,068   Mantucket,   2,068	5,569 Sudbury,				Ludlow
Tolland,   1,229   2,758   Wayland,   2,290   Wastfield,   3,867½   28,783   Westford,   1,754   Westfield,   2,988   11,662   Westford,   2,770   Willmington,   7067¼   Willmington,   7067¼   Willmington,   7067¼   Woburn,   1,199½   MAMPSHIRE.   51,332¼   \$242.087   Willmington,   7067¼   Woburn,   1,199½   MAMPSHIRE.   51,332¼   \$242.087   Wastford,   2,770   Willmington,   7067¼   Willmington,   7067¼   Willmington,   7067¼   Woburn,   1,199½   MAMPSHIRE.   51,332¼   \$242.087   Wastford,   2,770   Willmington,   7067¼   Willmington,   2,068   MANTUCKET.   2,068   MANTUCKET.   2,068   Mantucket,   2,068	1,284 Tewksbury 2,003 12,190		3,307		Monson .
Tolland,   1,229   2,789   Wayland,   2,290   Wastford,   1,754   Westfield,   3,867½   28,783   Westford,   1,754   Westford,   2,770   West Springfield,   2,988   11,662   Westford,   2,770   Willmington,   7065%   Willmington,   7065%   Willmington,   7065%   Woburn,   1,199½   Tolland,   1,590   Tolland,   1,591   Tolland,   1,5	2,528 Townsend 1,423 6,489	2,528			Montgomery
Tolland,   1,229   2,789   Wayland,   2,290   Wastford,   1,754   Westfield,   3,867½   28,783   Westford,   1,754   Westford,   2,770   West Springfield,   2,988   11,662   Westford,   2,770   Willmington,   7065%   Willmington,   7065%   Willmington,   7065%   Woburn,   1,199½   Tolland,   1,590   Tolland,   1,591   Tolland,   1,5	0,209 Tyngsborough 841 4,880	10,209			Palmer,
Tolland,   1,229   2,789   Wayland,   2,290   Wastford,   1,754   Westfield,   3,867½   28,783   Westford,   1,754   Westford,   2,770   West Springfield,   2,988   11,662   Westford,   2,770   Willmington,   7065%   Willmington,   7065%   Willmington,   7065%   Woburn,   1,199½   Tolland,   1,590   Tolland,   1,591   Tolland,   1,5	2,826 Wakefield, 47412 2,944	2,326			Russell,
Tolland,   1,229   2,789   Wayland,   2,290   Wastford,   1,754   Westfield,   3,867½   28,783   Westford,   1,754   Westford,   2,770   West Springfield,   2,988   11,662   Westford,   2,770   Willmington,   7065%   Willmington,   7065%   Willmington,   7065%   Woburn,   1,199½   Tolland,   1,590   Tolland,   1,591   Tolland,   1,5	6,269 WALTHAM, 1,97112 11,222		1,114		Southwick
Westfield,   3,867.52   28,783   Westford,   1,103   West Springfield,   2,988   11,602   Willmington,   70634   Willmington,   70634   Willmington,   70634   Willmington,   70634   Willmington,   70634   Willmington,   70634   Willmington,   70634   Winchester,   563   Woburn,   1,19944   Westfield,   1,360   1,360   5,616   Woburn,   1,314   4,784   Easthampton,   2,393   11,983   Enfield,   1,360   5,616   Granby,   2,24112   12,945   Greenwich,   1,134   4,236   Granby,   2,24112   12,945   Greenwich,   1,134   4,236   Hadley,   3,414   28,023   Braintree,   1,258   Huntington,   1,429   5,099   Middlefield,   1,864   4,900   Middlefield,   1,864   4,900   Middlefield,   1,482   3,739   Dover,   1,684   Mostfiampton,   2,818   15,138   Mostfiampton,   2,216   Prescott,   605   2,457   4,578   Mostfiampton,   2,216   Mostfiampton,   2,216   Mostfiampton,   2,216   Mostfiampton,   1,220   4,463   Millis,   1,517   Millornok,   1,339   Worthington,   3,678   10,402   Millornok,   1,339   Worthington,   3,678   10,402   Millornok,   1,339   Millornok,   1,339   Millornok,   1,339   Millornok,   1,339   Millornok,   1,339   Millornok,   1,089   Millornok,   1,089   Millornok,   1,089   Millornok,   1,089   Millornok,   1,089   Millornok,   1,089   Millornok,   1,089   Millornok,   1,234   Millornok,   1,089   Millornok,   1,089   Millornok,   1,080	9,586 Watertown		1,892 12		SPRINGFIELD, .
Westfield,   3,867.52   28,783   Westford,   1,1059   West Springfield,   2,058   11,662   Wilmington,   70634   Wilmington,   70634   Wilmington,   70634   Wilmington,   70634   Wilmington,   70634   Wilmington,   70634   Wilmington,   70634   Wilmington,   70634   Wilmington,   70634   Wilmington,   70634   Woburn,   70634   71636   Woburn,   70634   Woburn,   70634   Woburn,   70634   71636   Woburn,   70634   Woburn,	2,789 Wayland, 2,200 15,334				Tolland,
HAMPSHIRE.	2,562 Westford, 1.754 12,100	2,002			Wales,
HAMPSHIRE.	8,783 Weston,				West Springfield
HAMPSHIRE.	$\begin{bmatrix} 1,662 \\ 8,546 \end{bmatrix}$   Wilmington,   $\begin{bmatrix} 706\% \\ 563 \end{bmatrix}$   $\begin{bmatrix} 4,452 \\ 3,632 \end{bmatrix}$		2,124		Wilhraham.
HAMPSHIRE.	Wohnen	0,010	2,121		** Doraman,
Amherst,					
Amnerst, 4,500	VANTUCKET 0.089 \$8.506			RE.	
Hadley,   3,414   28,023   Brookline,   741   Hatfield   2,482   15,509   Conton,   8589.5   Huntington,   1,429   5,996   Cohasset,   815   Holderled   1,864   4,900   Cohasset,   1,684   Pelham,   769.5   3,527   Foxborough,   814   Plaintield   1,482   3,739   Pranklin,   2,216   Pranklin,   2,216   Pranklin,   2,216   Southampton,   2,818   15,138   South Hadley,   2,444   13,201   Mediciled   1,151   Ware,   2,205   9,158   Millis,   1,617   Williamsburg,   1,772   8,986   Million,   1,339   Worthington,   3,678   10,402   Norfolk,   1,099   Norwood,   839   M1DDLESEX.   92,65714   8552,260   Randolph,   72334   Randolph,   72344		30,264	4,810		Amherst,
Hadley	7,333   Nantucket 2,068   8,596	7,383			Belchertown,
Hadley,   3,414   28,023   Brookline,   741   Hatfield   2,482   15,509   Conton,   8589.5   Huntington,   1,429   5,996   Cohasset,   815   Holderled   1,864   4,900   Cohasset,   1,684   Pelham,   769.5   3,527   Foxborough,   814   Plaintield   1,482   3,739   Pranklin,   2,216   Pranklin,   2,216   Pranklin,   2,216   Southampton,   2,818   15,138   South Hadley,   2,444   13,201   Mediciled   1,151   Ware,   2,205   9,158   Millis,   1,617   Williamsburg,   1,772   8,986   Million,   1,339   Worthington,   3,678   10,402   Norfolk,   1,099   Norwood,   839   M1DDLESEX.   92,65714   8552,260   Randolph,   72334   Randolph,   72344	1,209	1,209			Chesterneld,
Hadley,   3,414   28,023   Brookline,   741   Hatfield   2,482   15,509   Conton,   8589.5   Huntington,   1,429   5,996   Cohasset,   815   Holderled   1,864   4,900   Cohasset,   1,684   Pelham,   769.5   3,527   Foxborough,   814   Plaintield   1,482   3,739   Pranklin,   2,216   Pranklin,   2,216   Pranklin,   2,216   Southampton,   2,818   15,138   South Hadley,   2,444   13,201   Mediciled   1,151   Ware,   2,205   9,158   Millis,   1,617   Williamsburg,   1,772   8,986   Million,   1,339   Worthington,   3,678   10,402   Norfolk,   1,099   Norwood,   839   M1DDLESEX.   92,65714   8552,260   Randolph,   72334   Randolph,   72344	1,000	11 000	0.202		Cummington, .
Hadley,   3,414   28,023   Brookline,   741   Hatfield   2,482   15,509   Conton,   8589.5   Huntington,   1,429   5,996   Cohasset,   815   Holderled   1,864   4,900   Cohasset,   1,684   Pelham,   769.5   3,527   Foxborough,   814   Plaintield   1,482   3,739   Pranklin,   2,216   Pranklin,   2,216   Pranklin,   2,216   Southampton,   2,818   15,138   South Hadley,   2,444   13,201   Mediciled   1,151   Ware,   2,205   9,158   Millis,   1,617   Williamsburg,   1,772   8,986   Million,   1,339   Worthington,   3,678   10,402   Norfolk,   1,099   Norwood,   839   M1DDLESEX.   92,65714   8552,260   Randolph,   72334   Randolph,   72344					Enfield
Hadley				: : :	Goshen .
Hadley,   3,414   28,023   Brookline,   741   Hatfield   2,482   15,509   Conton,   8589.5   Huntington,   1,429   5,996   Cohasset,   815   Holderled   1,864   4,900   Cohasset,   1,684   Pelham,   769.5   3,527   Foxborough,   814   Plaintield   1,482   3,739   Pranklin,   2,216   Pranklin,   2,216   Pranklin,   2,216   Southampton,   2,818   15,138   South Hadley,   2,444   13,201   Mediciled   1,151   Ware,   2,205   9,158   Millis,   1,617   Williamsburg,   1,772   8,986   Million,   1,339   Worthington,   3,678   10,402   Norfolk,   1,099   Norwood,   839   M1DDLESEX.   92,65714   8552,260   Randolph,   72334   Randolph,   72344	2,945   Bellingham, 941   6,769				Granby,
Plaintield   1,482   3,739   Franklin   2,216   Prescott   605   2,457   Holbrook   186   Southampton   2,818   15,138   Hyde Park   186   South Hadley   2,444   13,201   Ware   2,005   9,158   Westhampton   1,220   4,463   Millis   1,617   Williamsburg   1,772   8,956   Milron   1,339   Worthington   3,678   10,402   Norfolk   1,089   Norwood   839   M1DDLESEX   92,6574   \$552,260   Quiucy   1,551   Randolph   723 ½	4,236   Braintree,   1,258   6,329	4,236	1,134		Greenwich, .
Plainfield   1,482   3,739   Franklin   2.216     Prescott   605   2,457   Holbrook   394     Southampton   2,818   15,138   Hyde Park   186     South Hadley   2,444   13,201   Medway   1,151     Ware   2.005   9,158   Medway   1,617     Westhampton   1,220   4,468   Millis   1,617     Williamsburg   1,772   8,986   Million   1,339     Worthington   3,678   10,402   Needham   1,749     Norrfolk   Norwood   830     MIDDLESEX   92,6574   8552,260   Quincy   1,551     Randelph   72342	or to the contribution and the contribution of	25,023	3,414		Hadley, .
Plainfield,   1,482   3,759   Franklin,   2,216   Prescott,   605   2,457   Holbrook,   186   Southampton,   2,818   15,138   Hyde Park,   186   South Hadley,   2,444   13,201   Medicid.   1,151   Medway,   1,642   Medicids,   1,647   Milliamsburg,   1,772   8,956   Milron,   1,339   Worthington,   3,678   10,402   Milron,   1,749   Norfolk,   1,080   Norwood.   839   M1DDLESEX.   92,6574   \$552,260   Quiucy,   1,551   Randolph,   72342   R	5,509   Canton,		2,482		Hatfield.
Plaintield   1,482   3,739   Franklin   2,216   Prescott   605   2,457   Holbrook   186   Southampton   2,818   15,138   Hyde Park   186   South Hadley   2,444   13,201   Ware   2,005   9,158   Westhampton   1,220   4,463   Millis   1,617   Williamsburg   1,772   8,956   Worthington   3,678   10,402   Needham   1,749   Norfolk   1,080   Norwood   839   M1DDLESEX   92,6574   \$552,260   Randolph   1,551   Ran	5,999   Cohasset,				Huntington.
Plainfield   1,482   3,739   Franklin   2.216     Prescott   605   2,457   Holbrook   394     Southampton   2,818   15,138   Hyde Park   186     South Hadley   2,444   13,201   Medway   1,151     Ware   2.005   9,158   Medway   1,617     Westhampton   1,220   4,468   Millis   1,617     Williamsburg   1,772   8,986   Million   1,339     Worthington   3,678   10,402   Needham   1,749     Norrfolk   Norwood   830     MIDDLESEX   92,6574   8552,260   Quincy   1,551     Randelph   72342	4,900 Dedham, 2,021 10,04.				Middlefield
Plainfield   1,482   3,739   Franklin   2.216     Prescott   605   2,457   Holbrook   394     Southampton   2,818   15,138   Hyde Park   186     South Hadley   2,444   13,201   Medway   1,151     Ware   2.005   9,158   Medway   1,617     Westhampton   1,220   4,468   Millis   1,617     Williamsburg   1,772   8,986   Million   1,339     Worthington   3,678   10,402   Needham   1,749     Norrfolk   Norwood   830     MIDDLESEX   92,6574   8552,260   Quincy   1,551     Randelph   72342	8,312 Pover,		3,578		NORTHAMPTON, '
$ \begin{array}{c ccccccccccccccccccccccccccccccccccc$	3,524 Franklin. 2,216 12,26	3.726	1 199		i cinam,
$ \begin{array}{c ccccccccccccccccccccccccccccccccccc$	2.457   Holbrook,	2 457			
South Hadley,     2,444     13,201     Mediteld.     1,151       Ware,     2.095     9,158     Medway,     1,042       Westhampton,     1,220     4,463     Millis,     1,617       Williamsburg,     1,772     8,986     Millon,     1,339       Worthington,     3,678     10,402     Needham,     1,749       Norfolk,     1,080       Norwood,     839       Quiucy,     1,551       Isandolph,     723½	5.138   Hyde Park				
Ware, Ware, Ware, Westhampton, 1,220       9,158       Medway, 1,617       1,617         Westhampton, 1,220       4,463       Millis, 1,617       1,617         Williamsburg, 1,772       8,986       Million, 1,339       1,749         Worthington, 1,749       Norfolk, 1,089       Norfolk, 1,089         Norwood, 839       Norwood, 1,551       1,551         Kandolph, 1,234       1,234	3,201   Medfield	13,201			
	9,158 Medway, 1.042 5.54	9,158	2.095		Ware,
Williamsburg, 1,772 8,986 Milron, 1,339 1,749 Northington, 3,678 10,402 Needham, Norfolk, 1,089 Norwood, 839 Quincy, 1,551 Randolph, 723 ½	1/469   Millis	4,463	1,220		
Norfolk,   1,089   Norwood,   839   Norwood,   1,551   Sandolph,   1,23½	8,986 Milton, 1,339 8,10	8,986	1,772		Williamsburg, .
MIDDLESEX. 92,657 <sup>1</sup> 4 \$552,260 Norwood	0,402   Needham, 1,749   10,458   Norfolk, 1,089   6,31	10,402	3,678		Worthington, .
MIDDLESEX. 92,65714 \$552,260 Quincy, 1,551 Randolph,					
Randolph,	1 7 7 7 0 000	5559.000	00 0551	17237	31117777
		\$552,260	92,651 4	E.L.	MIDDLE
		18 507	9 820		Acton
21(1011)	3.725   Stoughton, 805½ 4.450	3 725			Acton,
Ashby 1.870 9.240 Walpole, 1,484	9.240   Walpoie, 1,484 8,70	9.240			
Ashland. 1.151 5.946 Wellesley, 1,381	5,946 Wellesley, 1,381 8,436	5,946			
Aver	2,880 Weymonth, 1,579 9,52	2,880			
Bedford, 1,900 11,414 Wrentham, 2,12714					Bedford,

#### MANURE — Concluded.

OUNTIES, CITIES, AND TOWNS.	Cords	Value	Counties, Cities, and Towns.	Cords	Value
РЬҮМОИТН.	29,77212	\$152,002	WORCESTER - Con.		
bington	613	3,266	Hubbardston,	2.042	\$8,314
ridgewater,	5,120	20,572	Lancaster,	2,951	15,139
ROCKTON,	1,275	7,325	Leicester,	2,530	11,378
arver	1,022	3,497	Leominster,	2,64314	14,965
	929	4,689	Lnuenburg,	2,085	11,026
Ouxbury,	704	4,307	Mendon,	1,671	8,154
lalifax,	611	3,713	Milford,	1.139	5,86
lanover,	906	5.481	Willbury	2,470	11,075
lanson	60614	3,741	Millbury, New Braintree,	2,282	8,848
lingham,	864	4,707	Northborough,	3,103	16,723
luli,	21	95	Nonth builder	667	3,140
lingston,	933	5,157	North Brookfield,	2,52614	10,24
akeville,	877	5,366	Oakham.	1,471	5,79:
	449	2,520	Oxford,	1,877	7,53
	1,796	8,630	Paxton,	1,321	5,21
Iarshfield,	1,790	6,167	Petersham,	3,212	8,063
fattapoisett,	2,355	15,612	Phillipston,	1,057	5,20
	86212	5,076	Princeton,	3,41115	13,32
embroke,	1,365	5,763	Royalston	1,578	7,27
	55936	3,254	Rutland,	2,2373	9,76
lympton,	1,453	6,435	Shramahney	2,310	15,43
ochester,	266	1,317	Shrewsbury,	3,672	18.02
ockland,	1,0381	4,973	Southbridge,	1.221	5,39
cutate,	67112	3,485	Spencer,	3,316	16.99
outh Scituate,	1,064	5,238	Sterling,	3,865 16	20.31
Vareham,	890	3,910	Sturbridge,	1,89532	7,95
Vest Bridgewater,	927	7,196	Sutton,	1,950	9.39
vest bridgewater,	021	1,150	TO I - Law	1,499	7,02
	1		Unton.	1,531	8,65
SUFFOLK.	3,163	\$14,024	Templeton, Upton Uxbridge, Warren, Webster, Westborough, West Boylston, West Brookfield,	2,156	10,77
			Warren,	1,979	9,17
Boston	2,148	9,547	Webster,	879	3,66
'HELSEA,	183	738	Westborough,	4,471	19,44
Revere,	501	2,235	West Boylston,	1,719	8,57
Vinthrop,	331	1,504	West Brookfield,	2,274	8,78
			Westminster,	2,14112	12,50
			Winchendon,	1,260	6,47
WORCESTER.	137,06014	\$635,075	WORCESTER,	7,026	34,57
shburnham,	1,548	8,526		1	
thol	1,9131/2	7,779	DECL DIMITE	TION.	
Lubnrn,	2,819	9,130	RECAPITULA	T10N.	
arre	4,94434	28,686			
Berlin.	1,532	10,053	THE STATE.	643,80034	AD 000 1
lackstone,	1.247	7,311	THE STATE.	090,000%	\$3,090,1
Solton	2.860	14.913	Barnstable,	17,671	50,21
Soviston,	2,233	9.784	Berkshire,	83,346	257,73
rookfield,	3,975	12,193	Bristol,	40,334	209,57
Charlton,	4.030	16,825	Dukes,	3,91512	12,20
linton	369	1,895	Essex,	47,91634	270,89
Dana,	862	3,418	Franklin.	59,95912	280,06
Oouglas,	946	3,923	Hampden	42,867	215,28
Oudley,	2,049	8,008	Hampshire,	51,33214	242,08
TTCHBURG,	2,913	16,630	Middlesex,	92,65714	552,26
Pardner,	1,442	7,798	Nantucket,	2,068	8,59
Frafton,	4,110	20,690	Norfolk,	31,737%	190,07
lardwick,	2,65812	9,395	Plymouth,	29,7721/2	152,09
	1 5755278	10.000	Suffolk.	3,163	14,02
Iarvard,	3,641	13,036	Worcester,	137,06014	635,0

#### WOOL.

Corn	Counties, Cities, and Towns.				MERINO	Wool	SAXONY	WooL	WOOL: OT MERINO O	HER THAN R SAXONY	AGGREGATES		
	То	wns.				Pounds	Value	Pounds	Value	Pounds	Value	Pounds	Value
ВА	RNS	ТЛІ	BLE.			-	-	-	-	779	\$184	779	\$184
Barnstable, Falmouth, Sandwieh,		:	:	:	:	- -	-	-	-	390 63 326	93 13 78	390 63 326	93 13 78
В	ERK	SHI	RE.			14,889	\$3,738	10,120	\$2,791	65,863	\$15,145	90,872	\$21,674
Adams, . Alford, . Becket, .	:	:	:	•	:	16 -	3 -	480	_ 12I	\$56 1,357 2,816	166 343 623	856 1,373 3,296	166 346 744

## ${\tt AGRICULTURAL\ PRODUCTS\ BY\ NAME-Continued}.$

 ${\bf WOOL-Continued.}$ 

Counties, Cities, and	MERING	Wool	SAXONY	Wool		THER THAN	Aggr	EGATES
Towns.	Pounds	Value	Pounds	Value	Pounds	Value	Pounds	Valne
BERKSHIRE - Con.					-			
Cheshire,	-	_	_	_	1,602	\$324	1,602	\$324
Clarksburg,	150	\$42	4	\$2 15	15	3	19	5
Egremont,	218	48	50	15	4,017 2,104	738 551	4,217 2,322	795 599
Fiorida,	555	132	-	-	1,608	291	1,608	291
Hancock,	1,588	435	_	_	3,830 5,447	930 1,336	4,385 7,035	1,062 1,771
Hinsdale,	2,660	691	-	_	1,286 2,835	321 652	3,946 2,835	1,012
Lee,	140	32	-	-	1,466	411	1,606	652 443
Lenox,	200	52 -	112	33	782 1,991	298 420	1,094 1,991	383 420
Mount Washington,	_		-	-	18	5	1,991	. 5
New Ashford,	26	62	310	100	1,482 2,460	450 395	1,818 $2,469$	612 395
North Adams,	550	153		_	365	79	915	232
Otis,	345	96	89	23	2,933 2,041	567 622	2,933 2,475	567 741
Pittsfield,	1,453	411	- 1	-	3,050	711	4,503	1,122
Richmond,	250	68	7,934	2,241	2,650	448	8,184 $2,650$	2,309 448
Savoy,	-	-	641	120	1,452	288	2,093	403
Sheffield,		_		_	2,798 1,472	638 333	2,798 1,472	638 333
Tyringham,	74	-	150	46	988	252	1,138	298
Washington,	1,450	21 413	_	_	2,145 1,416	553 263	2,219 2,866	574 676
Williamstown,	4,514 700	922 157	350	90	7,452	1,921	12,316	2,933
				_	1,120	213	1,820	370
BRISTOL.	235	\$39	85	\$17	2,166	\$483	2,486	\$539
Berkley,		_	-	_	598 215	136 46	598 215	136 46
Dighton,	-	-	-	-	100	25	100	25
Fairhaven,		-		-	30	5	30 4	5 1
Raynham,	-	-	1	- 1	36 110	6 24	36	$\frac{6}{24}$
Seekonk,	-	-	_	-	25	8	110 25	8
Somerset,	8 227	2 37	20	2	100	25	8 : 347	2 64
TAUNTON,		-		-	420	89	420	89-
Westport,	-	-	65	15	528	118	593	133
DUKES.	158	\$41	-	-	33,906	\$8,765	34,064	\$8,806
Chilmark,	30	7	-	=	13,840 3,771	3,261 800	13,870 3,771	3,268 800
Gay Head,	-	-	-	-	40	9	40	9
Gosnold,	128	34	-	-	9,613 6,642	2,515 2,180	9,613 6,770	2,515 2,214
ESSEX.	775	\$156	190	\$43	6,507	\$1,618	7,472	\$1,817
Amesbury,	_	-	_	-	192	37	192	37
Andover,	600	100	_ 15	-	400	80 357	400 2,350	80 480
Boxford,	7	120		3 -	1,735 310	69	317	71
Danvers,	-	-	-	-	200 359	30 91	200 359	30 91
Georgetown,	4	1	[]	-	186	39	190	40
Hamilton,	-	-	-	-	125	28 39	125	28 39
Ipswich,		-	-	-	772	163	263 772	163
Merrimae,	-	-		-	50 35	13 80	50 35	13 80
Newbury,	-	- 1	7	4	583	325	590	329
Newburypour	40 25	8	-	-	20 120	26	60 145	12 32
Rowley,	-	-	-1	-	326	63	326	63
Salisbury,	93 6	$\frac{17}{2}$	46	8	215 215	41	354 221	66 <b>4</b> 6
Wenham, West Newbury.	-	=	122	28	189 212	48 41	311 212	76 41
FRANKLIN.	6,355	\$1,269	3,420	\$795	39,710	\$8,871	49,485	\$10,935
Ashfield,	2,298	439	_	_	2,410	476	4,708	915
Bernardston,	32	7	80	20	1,833	419	1,945	446

#### PRODUCTS BY NAME.

#### ${\bf AGRICULTURAL\ PRODUCTS\ BY\ NAME--Continued}.$

WOOL - Continued.

COUNTIES, CITIES,	AND		MERING	Wool	SAXONT	Wool	WOOL: 07 MERINO 0	HER THAN R SAXONY	Aggn	GATES
Towns.			Pounds	Value	Pounds	Value	Pounds	Value	Pounds	Value
FRANKLIN — C	on.									
Buckland,	:	:	350 200 398 -	\$70 36 77 -	471 135	\$101 26	3,718 5,159 5,707 2,435 140	\$694 1,067 1,270 460 95	4,068 5,359 6,576 2,570 149	\$764 1,103 1,448 456 95
Gill,	:	•	245	67 - -	112 50 279	31 12 60	538 713 2,295 1,817 240	75 148 1,097 328 44	538 825 <b>2,</b> 590 <b>2,</b> 096 240	75 179 1,176 388 44
Leyden,	:	•	- - - 80	20	375 - 900	69 - 234	1,601 62 300 1,059 2,262	248   25   59   185   454	1,601 437 300 1,059 3,242	348 94 59 185 708
Orange,		•	474 1,400	98 280	335 -	111	599 1,999 3,506 264 320	131 394 744 49 55	2,473 5,241 264 320	141 492 1,135 49 55
Wendell, Whately,	:	•	875 3 -	174 1 -	405 228	80 - 41	294 96 <b>34</b> 3	177 16 61	1,574 99 571	431 17 102
HAMPDEN.			659	\$162	810	\$324	13,369	\$3,271	14,838	\$3,757
Agawam, Blandford, Brimfield, Chester, Chicopee, Granville, Hampden, Holland, Holvoke. Longmeadow, Ludlow, Monson, Montgomery, Palmer, Russell, Southwiek, Tolland, Wales, Westfield, West Springfield, Wilbraham,			40 20 341 	52	323 35 141 10 	225 6 25 2 1 1 1 19 32	2,970 2,616 700 21 775 315 403 40 100 553 758 101 864 302 1,167 380 321 483 150	513 470 180 5 531 58 108 8 18 106 109 21 402 79 246 69 68 108	3,333 2,616 815 482 21 785 315 40 100 553 758 122 864 362 1,277 388 321 803	751 470 191 111 5 533 588 18 193 25 402 90 265 71 688 193
HAMPSHIRE			2,572	\$691	506	\$95	260 24,599	\$6,074	300 27,677	\$6,860
Amherst, Belchertown, Chesterfield, Cummington, Easthampton, Easthampton, Enfield, Goshen, Granby, Greenwich, Hadley, Hatfield, Huntington, Middlefield, Northampton, Pelham, Plainfield, Prescott, Southampton, Ware, Westhampton, Williamsburg, Worthington,			130 20 16 1,759 16 1,759 28 28	26 4 4 - 3 402 - 1 1 - 6 - 6	50 	9 - 12 - 1 - - - - - - - - - - - - - - -	873 4,577 890 2,279 700 151 150 150 1,212 13 703 3,011 1,145 810 687 247 447 1,298 926 2,934	168 1,832 205 518 124 34 84 179 261 1 1 155 806 220 30 181 124 46 91 124 46 91 198 562	873 4,627 890 2,285 60 700 2877 525 960 1,212 13 1,000 4,774 1,145 118 816 603 317 428 1,036 3,541	168 1,841 205 520 122 124 61 88 179 261 1 106 1,299 229 229 229 229 229 229 229 229 229
MIDDLESEX.			325	\$77	322	\$63	5,127	\$1,605	5,774	\$1,745
Ashby,	:		7	- -	123 - 7 -	23 - 2 -	75	15	123 7 7 75	23 2 2 15

## $\label{eq:agricultural products by name - Continued.} \\ \text{WOOL} - \text{Continued}.$

COUNTIES, CITIES, AND		MERINO	WOOL	SAXONY	Wool	WOOL: OT MERINGO		AGGRE	GATES
Towns.		Pounds	Value	Pounds	Value	Pounds	Value	Pounds	Value
MIDDLESEX - Con.				İ					
Boxborough,		48	\$11	-	-	8	\$2	56	\$13
Carlisle,	:	-	_	-	- 1	12 21	3 4	12 21	3
Dunstable,	÷	-	1	67	\$13	565	109	632	$\frac{4}{122}$
Framingham,		- 1	- 1	125	25	1,800	391	1,925	416
Groton,		36	7	-	-	790	192	826	199
Hopkinton, Hudson,	•	-	-	-	-	280	68	280	68
Littleton,	:		-	_ [	- 1	200 170	30 38	200 170	30 38
Marlborough,	÷	_ [	_	-	-	195	42	195	42
Pepperell,		25	3	-	-	37	7	62	10
Sherborn,			-	-	-	215	535	215	535
Shirley,	٠	107	32	-	-	270	64	377	96
Stow,	:	12	5	_	-	60	12	12 6)	5 12
Tewksbury,		_	- 1		_ !	2	2	9	2
Townsend,		90	17	-	- 1	100	18	190	35
Tyngsborough,		-	-	- 1		115	28	115	28
Westford,	٠	-	-	-	-	37	7	37	7
Wilmington,	٠		-	-	-	150	33 5	159 25	33 5
Windlester,	•	-	-	-	-	25	8	٠.,	ð
NANTUCKET.		-	-	-	-	1,658	\$355	1,658	<b>\$</b> 355
Nantucket,	٠	-	-	-	-	1,658	355	1,658	355
NORFOLK.		25	\$5	_	_	498	\$100	523	\$105
Dallin along		0"					,	100	
Bellingham,	:	25	5		-	75 200	15 40	100 200	20 40
Foxborough,	:	i - I		_		132	23	132	23
Franchin,		_	_	_ }	-	60	15	60	15
Medfield,	٠	- 1	-		-	6	I	6	1
Randolph,	•	-	-	-	-	25	6	25	6
PLYMOUTH.		833	\$168	60	\$14	3,121	\$686	4,014	\$868
Bridgewater,		-	-	_	-	92	18	92	18
BROCKTON,	•	-	-	- 1	-	24	5	24	5
Carver,	٠	10	4	12	3	164	31	161 22	31 7
East Bridgewater,	:	10	4	12	2	48	12	48	12
Halifax,	Ċ	_	_	_	- 1	376	75	376	75
Hanover,		-	-	-	-	175	46	175	46
Hingham,	•	-	-	- 1	-	934	217	934	217
Lakeville,	•	628	123	-	-	85 442	17 109	1,070	17 232
Mattapoisett,	•	025	125		-	56	9	56	-02
Middleborough,		- 1	-	- 1	_	164	31	164	31
Pembroke,		-		- 1	-	67	15	67	15
Plymouth,		~	.= !	-	-	100	20	100	20
Rochester,	٠	195	41		- 11	160	35	355 48	76 11
Scituate,	•	_ [	_	48	11	20	4	20	4
West Bridgewater,	:	- 1	-		-	214	42	214	$4^{\frac{1}{2}}$
WORCESTER.		912	\$202	1,4001,	\$334	15,590	\$3,251	17,9021,	\$3,787
Ashbarnham,		-	_	17	4	101	20	178	24
Athol,		-	- j	50	10	663	129	713	139
Barre,	•	85	7	- ()	4	518	100	562	111
Berlin,	٠	- 10	-	-	-	103	22 156	103 584	22 195
Broat field,	•	40 S	9	_	-	841 327	70	535	195 72
Dana,	:	200	60	_	- ;	778	121	973	151
Dudley,	:	25	6	-	-	- 1	_ 1	25	6
		-	-	-	-	36	7	36	7
		-	-	-	-	89	14	80	14
Finematra,		-	-		-	630	108 80	639	108
Gardner,		- 1		1)	2	197 282	63	407 2×2	52 63
Gardner,				-	-	282			00
Gardner,		- 1	~				15.1	69 1	1.0
Gardner, Grafton, Hardwick, Havard, Hotden,	:	_	-	-	15	62 876	15 165	62 1,053	15 199
Gardner, Grafton, Hardwick, Hovard, Holden, Hubburdston,		s <del>-</del> 7			15 113	876 115	165 22	1,053 665	199 135
Gardner, Grafton, Hardwick, Havard, Holden, Hubbardston, Lancaster,	:	s <del>-</del>	16	90	15 113 150	876 115 31	165 22 9	1,053 665 531	199 135 159
Gardner,	:	s <del>-</del> 7	16	00 55 )	113	876 115	165 22	1,053 665	199 135

#### WOOL — Concluded.

COUNTIES, CITIES, AND	MERINO	Woot	SAXON	Wool	WOOL: OT MERINGO				
Towns.	Pounds	Value	Pounds	Value	Pounds	Value	Pounds	Value	
WORCESTER - Con.									
Millbury,		_	_	_	165	\$41	165	*41	
New Braintree,	-	_	- {	-	634	133	634	138	
Northborough,	-1	-	- 1	-	300	56	300	56	
Northbridge,	.   -	-	_	_	63	12	63	12	
North Brookfield,		_	-	-	246	58	216	58	
Oakham,	. 15	\$3	- 1	_	484	116	499	119	
Oxford	.   -		-	_	445	102	445	102	
Paxton,	. 240	47	- 1	-	143	28	383	75	
l'etersham,	!	-	22	\$4	555	99	577	103	
Phillipsion,	.   -	-	- 1	· -	31	23	31	23	
Princeton,	-	_	-	-	417	78	417	78	
Royalston,	. 110	20	60	12	502	96	672	128	
Rulland	.   -	_	_	_	320	64	320	6-	
Shrewsbury,	.   -	_	- 1	- 1	40	16	40	11	
Southborough,	.   -	_	- 1	-	40	10	40	10	
Southbridge,	. 67	14	- 1	-	830	192	897	200	
pencer,	.   -	-	-	- 1	394	90	394	90	
Sterling,	-1	-	- !	-	380	79	380	79	
Sturbridge,	.   -	- 1	-	-	1,021	235	1,021	23	
Sutton,	.   -	- 1	- 1	-	609	142	609	14:	
l'empleton,	.   -	- 1	- 1	-	459	118	459	118	
pton,	. ! - !	-	-	-	70	12	70	1:	
Exbridge,	-	- !	30	5	8	2	38	•	
Warren,	.   -	-	- 1	- 1	674	167	674	16	
Webster,	-	-	- 1	-	60	12	60	1:	
West Boylston,	.   -	- 1	- 1	-	139	22	139	2:	
West Brookfield,	.   -	-	621/2	12	87	18	1491/2	36	
Vestminster,	-1	- i	- 1	-	412	46	412	4	
Winchendon,	.   -	-	-	_	119	23	119	23	
Worcester,	.   -	- 1	- 1	_ !	41	11	41	17	

#### RECAPITULATION.

THE	STA	TE.		27,738	\$6,548	16,91312	\$4,476	212,893	\$50,408	257,544 1/2	\$61,432
Barnstable, Berkshire, Bristol, Dukes, Essex, Franklin, Hampden, Hampshire, Middlesex, Nantucket, Norfolk, Plymouth, Worcester,				14,889 235 158 775 6,355 659 2,572 325 - 25 833 912	3,738 39 41 156 1,263 162 691 77 - 5 168 202	10,120 85 	2,791 17 43 795 324 95 63 - 14 334	779 65,863 2,166 33,906 6,507 39,710 13,360 24,599 5,127 1,658 498 3,121 15,590	184 15,145 483 8,765 1,618 8,871 3,271 6,074 1,605 355 100 686 3,251	779 90,872 2,486 34,064 7,472 49,485 14,838 27,677 5,774 1,658 523 4,014 17,90232	184 21,674 539 8,806 1,817 10,935 3,757 6,860 1,745 355 105 868 3,787

#### DAIRY PRODUCTS.

#### BUTTER.

_								For S	SALE	For	Use	AGGREGATES	
Coun	ries,	CITI	ES, A	T dz.	OWN	3.		Pounds	Value	Pounds	Value	Pounds	Value
	ВА	RNS	ТЛІ	BLE.				44,913	\$13,616	59,056	\$17,365	103,969	\$30,981
Barnstable,								13,973	4,568	13,631	4,131	27,604	8,699
Bourne, .								1,810	527	1,650	436	3,460	963
Brewster,								-	-	995	218	995	249
hatham,								625	176	1,700	426	2,325	602
Dennis, .								3,850	981	3,410	862	7,260	1,813
lastham,								992	300	3,935	1,194	4,927	1,484
'almouth,							.	3,330	916	6,490	2,273	9,820	3,130
farwich,								700	216	2,930	831	3,630	1,047
fashpee,								137	48	738	254	875	302
Orleans, .							,	10.578	3,219	12,470	3,710	23,648	6,929
and wich,							.	6,331	1,920	6,657	1,738	12,988	3,658
fruro, .								420	121	1,215	364	1,635	488
Vellileet,								1,267	374	1,610	483	2,877	857
Yarmouth,								900	250	1,625	425	2,525	675

BUTTER - Continued.

Company Charge the Bound	For	SALE	For	USE	Aggri	GATES
COUNTIES, CITIES, AND TOWNS.	Pounds	Value	Pounds	Value	Ponnds	Value
BERKSHIRE.	1,175,397	\$288,909	509,045	\$119,356	1,684,442	\$408,265
Adams, Alford, Becket, Cheshire, Cheshire, Christine, Charksburg, Dalton, Egremont, Florida, Freat Barrington, Hancock, Hancock, Hancock, Hancock, Hancock, Monterey, Mount Washington, New Ashford, New Marlborough, New Marlborough, New Marlborough, North Adams, Otis, Peru, 11	41,995	11,969	15,938	4,273	57,933	16,242
Allord,	32,161 22,490	7,597 5,293	10,253 16,490	2,507 3,817	42,414 38,980	10,104 9,110
Cheshire,	37,784	9,967	16,322	4,080	54,106	14,047
Jarksburg,	10,656	2,888	4,683	1.183	15,339	4,071
Dalton,	20,730	5,622	10,073	2,615	30,803	8,237
Egremont,	47,777 26,544	11,673 7,472	15,459 9,137	3,828 2,382	63,236 35,681	15,501
Freat Barrington.	83,657	20,161	32,306	7,401	115,963	9,854 $27,562$
Ianeock,	24,011	5,287	8,970	1,952	32,981	7,239
Iinsdale,	41,354	9,742	15.128	3,427	56,482	13,169
Lanesborough,	49,329 25,963	11,501	17,709	3,941 3,186	67,038 39,276	15,442
enov.	32,137	6,308 11,150	13,313 15,437	4,171	47,574	9,494 15,321
Monterey,	44,888	9,720	13,581	2,867	58,469	12,587
Mount Washington,	6,698	1,325	5,573	1,110	12,271	2,435
New Ashford,	9,978	2,395	3,875	912	13,853	3,307
New Mariborough,	76,296 25,282	16,973 7,300	31,606 11,315	6,561 3,110	107,902 36,597	23,534 10,410
Otis.	16,856	3,617	13,119	2,763	29,975	6,380
Peru,	22,336	5,123	9,090	2,035	31,426	7,158
Peru, Pittsfield, Richmond, Sandisfield, Savoy, Sheflield, Stockbridge, Pyringham, Washington, West Stockbridge, Williamstown, Windsor,	51,306	13,921	32,462	8,283	83,768	22,204
Richmond,	31,298	6,864	17,648	3,815	48,946	10,679
Sandisfield,	53,403	12,365	21,436	4,626	74,839 51,527	16,991 11,285
Savoy,	36,80 <b>6</b> 53,242	8,126 11,232	14,721 27,863	3,159 6,011	81,105	17,243
Stockbridge.	23,093	6,367	19,444	4,692	42,537	11,059
Cyringham,	28,108	5,854	9,260	1,960	37,368	7,814
Washington,	21,373	5,046	11,720	2,746	33,093	7,792
West Stockbridge,	23,036	5,743	20,447	5,121	43,483	10,864
Williamstown,	104,846	29,125	28,490	7,291	133,336 66,141	36,416 14,714
	49,964	11,183	16,177	<b>3,</b> 53 <b>1</b>		
BRISTOL.	164,246	\$51,456	131,036	\$38,081	295,282	\$89,537
Acushnet, Acutleborough, Berkley, Dartmouth, Dighton, Easton, Sairhaven, Fall River, Frectown, Manshield, New Bedford, Raynham, Rehoboth, Seekonk, Somerset, Swansea, Falnts, Falnts, Falnts, Frectown, Manshield, Frectown, Frectown, Frectown, Frectown, Frectown, Manshield, Frectown, Frec	8,862	2,796	5,934	1,732	14,796	4,528 6,323
Attieborough,	9,629	3,054	10,815	$\frac{3,269}{2,011}$	20,444 16,397	$\frac{6,323}{4,712}$
Derkiey,	9,032 17,532	2,701 5,782	7,365 9,531	2,814	27,063	8,596
Dighton,	6,915	2,046	8,734	2,393	15,649	4,439
Easton,	8,360	2,376	7,218	1,971	15,578	4,347
Fairhayen,	4,675	1,473	4,059	1,108	8,734	2,581
C'ALL RIVER,	2,165	746 1,993	2,957 5,401	875 1,799	5,122 12,010	1,621 3,792
Vanafiold	6,609 7,589	2,273	9,317	2,749	16,906	5,022
New Bedford,	1,048	283	1,401	380	2,449	663
Norton,	12,756	4,423	4,025	1,229	16,781	5,652
Raynham,	2,288	685	5,350	1,442	7,638	2,127
Rehoboth,	12,502	3,923	8,413	2,404	20,915	6,327 2,801
Seekonk,	. 4,559 . 1,489	1,578 410	4,086 2,936	1,223 808	8,645 4,425	1,218
Swansea.	14,327	4,607	9,859	2,970	24,186	7,577
Taunton,	8,430	2,552	10,153	2,932	18,583	5,484
Westport,	25,479	7,755	13,482	3,972	38,961	11,727
DUKES.	12,782	\$3,792	14,854	\$1,394	27,636	\$8,186
Chilmark,	2,585	777	5,427	1,583	8,012	2,360
Cottage City,	933	314	7.52	200	1,685	514
Edgartown,	3,465	1,060	2,508	929	5,973	1,989
Gay Read.	. 20	6	605	177	625 900	183 245
Gosnold,	5,479	75 1,560	4,962	170 1,335	10,441	2,895
risodry,	. 0,419					
ESSEX.	204,394	\$63,898	169,559	\$48,275	373,953	
Amesbury,	. 5,220	1,545	4,790	1,342	10,010	2,887 6,453
Andover,	9,726	3,633 999	10,291 2,476	2,820 910	20,017 5,141	1,909
Beverly,	2,665 9,644	2,807	7,153	2,062	16,797	4,869
Bradford,	2,181	702	4,968	1,472	7,149	2,174
Danvers,	2,068	562	7,581	2,564	9,649	3.126
Essex,	. 845	2:29	2,983	865	3,828	1,094
Georgetown,	. 11,006	2,954	7,208	1,920	18,214	4,874
GLOUCESTER,	. 300	, 100	1,500	513 1,243	1,800 11,008	613 3,057
Groveland,	6,532 9,335	1,814 3,524	4,476 7,304	2,183	16,639	5,707
	9,335	4,334	8,057	2.271	22,095	6,695
HAVERHILL,				1 1 1 1	U no sor	100000
HAVERHILL,	25,567	8,606	14,024	4,236 629	39,591 2,591	12,842 679

BUTTER — Continued.

	For	SALE	For	USE	AGGRE	GATES
Counties, Cities, and Towns.	Pounds	Value	Pounds	Value	Pounds	Value
ESSEX - Con.						
ZYNN,	50 4,500	\$12 1,445	1,159	\$307	50 5,659	\$12 1,752
fanchester,	-	21	555	170	555	170
farblehead,	75 3,310	904	375 2,735	100 831	459 6,015	124 1,735
dethuen,	9,122 1,351	2,262 357	11,976 2,323	3,241 574	21,098 3,674	5,506 931
Jiddleton,	-	- 1	300	90	300	90
Vahaut,	9,258 6,228	2,642 2,020	6,547 4,290	1,886 1,232	15,805 10,518	4,528 3,252
North Andover,	9,537	2,823	8,239	2,266	17,776	5,089
Peabody,	5,070	3,370	4,078 915	$\frac{1,186}{286}$	9,148 915	$\frac{4,556}{286}$
lowley,	24,325	7,275	12,118	3,324	36,443	10,599
Salem,	7,096	1,959	1,310 5,611	600 1,502	$1,440 \\ 12,707$	638 $3,461$
Saugus,	-	- 1,000	326	103	326	109
Swampscott,	8,061	2,235	375 7,734	146 1,977	375 15,798	$\frac{146}{4,212}$
Venham,	1,316	416	2,905	710	4,221	1,126
West Newbury,	15,695	4,257	10,426	2,705	26,121	6,962
FRANKLIN.	1,311,735	\$320,181	417,744	\$97,983	1,729,479	\$418,164
Ashfield,	143,941	36,866	24,642	6,278	168,583	43,144
Bernardston,	45,899 61,071	$\frac{10,572}{15,111}$	14,186 15,578	3,191 3,581	60,085 76,649	13,763 18,695
Charlemont,	46,236	11,0.99	16,024	3,704	62,260	14,803
Conway,	61,186 124,085	13,483 32,309	23,297 21,198	$5,017 \\ 5,237$	84,483 145,283	18,500 37,546
Deerfield,	108,551	25,960	37,857	8,704	146,408	34,664
Erving,	7,692 47,233	1,997 10,931	5,111 13,316	1,194 3,013	12,803 60,519	3,10 <b>1</b> 13,944
Freenfield,	62.913	16,080	17,285	4,333	80,198	20,413
Hawley,	45,838 51,487	10,823 11,301	13,419 14,334	$\frac{3,074}{3,029}$	59,257 65,821	13,897 14,330
Leverett,	42,214	9,985	11,875	2,820	54,089	12,895
_eyden,	36,782 5,715	8,953 1,364	9,931 4,022	2,372 1,007	46,713 9,737	11,325 2,571
dontague,	45,130	11,199	18,160	4,438	63,200	15,637
Vew Salem,	22,873 62,753	5,503 16,506	14,171 31,751	3,339 7,850	36,544 94,504	8,842 $24,446$
Frange,	33,111	8,157	18,061	4,525	51,172	12,682
Rowé,	0	3,997 $20,113$	11,664 15,563	2,380 3,581	29,094 96,494	6,377 23,63 <b>4</b>
Shutesbury,	5,657	1,342	7,401	1,705	13,058	3,047
Sunderland,	59,684 17,893	12,511 $4,472$	16,161 13,477	3,670 3,150	75.845 31,370	16,181 7,622
Wendell,	10,956	2,722	8,730	2,109	19,686	4,831
Whately,	61,974	16,825	20,530	4,679	85,504	21,504
HAMPDEN.	681,640	\$177,327	297,984	<b>\$74,4</b> 83	979,624	\$251,810
$\Lambda_{ m gawam}, \qquad \dots \qquad \dots \qquad \dots$ Blandford, $\dots \qquad \dots \qquad \dots \qquad \dots$	41,000	8,341 14,610	13,092	3,559   5,501	42,718 88,800	11,900 20,111
Brimfield,	41,046	10,503	24,127 14,680	3,791	55,726	14,294
Thester,	# m / # m m	5,976 3,707	14,856 9,799	3,289 2,455	40,241 23,595	9,265 6,162
Franville,	39,554	9,591	21,751	5,054	61,805	14,558
Hampden,	50,075	12,805	11,815	3,011 828	61,890	15,810
Holland,	5,453 19,402	$\frac{1,356}{6,782}$	3,305 6,086	1,814	8,758 25,488	2,184 8,590
Longmeadow,	21,476	6,635	13,767	3,641	88,248	10,246
Endlow,	55,653 55,569	14,893 14,421	16,688 18,806	$\frac{4,148}{4,506}$	72,341 74,375	19,044 18,927
Montgomery,	19,815	5,237	18,806 7,705	1,903 3,950	27,520 52,003	18,927 7,140 19,579
Palmer,	4,247	9,622 1,061	15,574 5,755	1,406	10,002	13,572 $2,467$
Southwick,	38,680	9,560 3,429	5,755 17,711 9,032	4,163	56,391 21,789	13,723 5,979
Tolland,	12,757 11,400	2,544	8,785	2,550 1,869	20,185	4,413
Wales,	5,984	1,453 20,917	6,909	1,621	12,893	$\frac{3,074}{30,747}$
West Springfield,	15,184	4,629	36,970 7,353	9,830 2,121	113,853 22,587	6,750
Wilbraham,	35,541	9,372	13,418	3,473	48,959	12,845
HAMPSHIRE.	909,165	\$233,441	358,550	\$88,345	1,267,715	\$321,786
Amherst,	46,192 96,035	12,737 25,068	30,059 38,949	$\frac{7,629}{9,792}$	76,251 134,984	20,366 34,860

#### BUTTER — Continued.

COUNTIES, CITIES, AND TOWNS.  HAMPSHIRE — Con.  Chesterfield, Jummington, Lasth.maplon, Difield, Joshen, Franby, Freenwich, Ladley, Latfield, Inntington, Iddlefield, VORTHAMPTON, Telham, Painfield, Frescott, Jouthampton, South Hadley, Vare, Vesthampton, Villiamsburg, Vorthington, Infington, Littleton, Lowell, Lington	Pounds  32,878 33,906 27,088 19,758 20,163 69,246 18,203 18,913 38,514 16,803 19,234 46,913 38,530 16,389 38,530 42,618 328,907 3,752 25,803 4,245 2,573 8,948 5,558 2,713	\$8,341 7,783 6,818 4,780 5,116 18,869 4,574 18,487 9,447 4,157 4,734 12,323 4,733 8,895 3,823 22,483 8,360 13,263 9,500 \$93,257 1,348 6,933 1,147 611 2,901	Pounds   13,137   12,029   13,190   8,728   7,634   7,634   7,634   25,615   19,580   12,706   8,566   20,615   11,863   10,535   9,754   21,753   10,459   14,539   11,245   15,201   17,667   255,385   4,188   2,161   11,880   5,555   1,984	\$3,324 2,622 3,341 2,151 1,818 3,811 1,869 7,136 4,550 3,013 2,027 5,282 2,781 2,392 2,777 5,481 2,813 3,762 2,793 4,055 3,826 \$68,086 1,114 577 3,065 1,485 487	Pounds  46,015 46,025 40,278 28,356 27,475 83,594 26,027 98,041 59,094 29,512 27,800 66,668 30,770 49,385 26,143 106,766 36,641 60,923 43,039 65,566 60,283 584,292 7,940 2,161 37,683 9,800 4,741	Value \$11,6 10,4 10,1,1 10,1,1 10,1,1 10,1,1 10,1,1 10,1,1 10,1 10,1 11,1 17,3,3 11,2 2,4 11,1 17,3,3 10,3 2,4 10,1 2,4 11,2 2,4 2,4 2,4 2,4 2,4 2,4 2,4 2,4 2,4 2
Chesterfield, Cummington, Casthampton, Casthampton, Casthampton, Chiffield, Coshen, Framby, Freenwich, Iadley, Iatfield, Iuntington, Iiddlefield, Corthampton, Cothampton, Con	83,066 27,088 20,163 69,246 18,033 69,423 69,433 69,433 89,514 16,803 18,913 38,539 16,939 16,939 38,539 16,939 31,794 48,204 48,204 42,616 328,907 3,752 25,803 4,245 75 8,948 8,9	7,783 6,818 4,780 5,116 18,960 4,574 18,487 9,447 4,157 4,734 12,223 4,733 8,895 7,358 11,723 8,360 9,560 \$93,257 1,348 6,033 1,147 611 129 13 2,601	12,029 13,190 8,728 7,312 14,348 7,634 28,618 19,580 12,706 20,615 11,863 10,535 9,754 21,753 10,459 14,539 11,245 15,201 17,667 255,385 4,188 2,161 11,880 5,555 1,984	2,622 3,841 2,151 1,818 3,811 1,869 7,136 4,559 3,013 2,027 5,282 2,781 2,392 2,077 5,481 2,813 3,762 2,793 4,055 3,826 \$68,086 1,114 577 3,035 1,485	46,025 40,278 28,476 27,475 83,591 26,027 98,041 59,094 29,512 27,800 66,668 30,779 49,385 26,143 106,766 36,641 60,923 43,039 63,566 60,283 584,292 7,940 2,161 37,683 9,800	10,4 10,1 6,9,9 22,6,6,4 25,6 6,4 25,6 18,9,9 7,1 6,7,5 7,5 11,2,2 5,9,2 27,9,9 10,1 11,1,1 13,3 8161,3
Dummington, Casthampton, Castha	83,066 27,088 20,163 69,246 18,033 69,423 69,433 69,433 89,514 16,803 18,913 38,539 16,939 16,939 38,539 16,939 31,794 48,204 48,204 42,616 328,907 3,752 25,803 4,245 75 8,948 8,9	7,783 6,818 4,780 5,116 18,960 4,574 18,487 9,447 4,157 4,734 12,223 4,733 8,895 7,358 11,723 8,360 9,560 \$93,257 1,348 6,033 1,147 611 129 13 2,601	12,029 13,190 8,728 7,312 14,348 7,634 28,618 19,580 12,706 20,615 11,863 10,535 9,754 21,753 10,459 14,539 11,245 15,201 17,667 255,385 4,188 2,161 11,880 5,555 1,984	2,622 3,841 2,151 1,818 3,811 1,869 7,136 4,559 3,013 2,027 5,282 2,781 2,392 2,077 5,481 2,813 3,762 2,793 4,055 3,826 \$68,086 1,114 577 3,035 1,485	46,025 40,278 28,476 27,475 83,591 26,027 98,041 59,094 29,512 27,800 66,668 30,779 49,385 26,143 106,766 36,641 60,923 43,039 63,566 60,283 584,292 7,940 2,161 37,683 9,800	10,4 10,1 6,9,9 22,6,6,4 25,6 6,4 25,6 18,9,9 7,1 6,7,5 7,5 11,2,2 5,9,2 27,9,9 10,1 11,1,1 13,3 8161,3
Dummington, Casthampton, Castha	83,066 27,088 20,163 69,246 18,033 69,423 69,433 69,433 89,514 16,803 18,913 38,539 16,939 16,939 38,539 16,939 31,794 48,204 48,204 42,616 328,907 3,752 25,803 4,245 75 8,948 8,9	7,783 6,818 4,780 5,116 18,960 4,574 18,487 9,447 4,157 4,734 12,223 4,733 8,895 7,358 11,723 8,360 9,560 \$93,257 1,348 6,033 1,147 611 129 13 2,601	12,029 13,190 8,728 7,312 14,348 7,634 28,618 19,580 12,706 20,615 11,863 10,535 9,754 21,753 10,459 14,539 11,245 15,201 17,667 255,385 4,188 2,161 11,880 5,555 1,984	2,622 3,841 2,151 1,818 3,811 1,869 7,136 4,559 3,013 2,027 5,282 2,781 2,392 2,077 5,481 2,813 3,762 2,793 4,055 3,826 \$68,086 1,114 577 3,035 1,485	46,025 40,278 28,476 27,475 83,591 26,027 98,041 59,094 29,512 27,800 66,668 30,779 49,385 26,143 106,766 36,641 60,923 43,039 63,566 60,283 584,292 7,940 2,161 37,683 9,800	10,4 10,1 6,9,9 22,6,6,4 25,6 6,4 25,6 18,9,9 7,1 6,7,5 7,5 11,2,2 5,9,2 27,9,9 10,1 11,1,1 13,3 8161,3
Infield, Joshen, Jeranby, Jerenwich, Jeranby, Jerenwich, Jedley, Jatheld, Juntington, Jiddlefield, Jordan Pron, Jelham - Jelinfield, Jerescott, Jouthampton, Jouth Hadley, Vare, Vesthampton, Villiamsburg, Vorthington, Juliangton, Juliangton, Jerington, J	19,758 20,168 20,168 20,168 20,168 30,514 18,503 30,514 16,800 18,903 38,850 16,350 16,350 26,182 46,534 31,704 48,305 42,616 328,907 3,752 25,803 4,245 75 8,948 8,548	6,518 4,780 5,116 18,800 4,574 18,487 4,157 4,157 4,157 4,157 4,157 4,734 12,323 4,733 22,483 22,483 22,483 9,569 83,257 1,348 6,033 1,147 1,147	8,728 7,312 14,348 7,634 7,634 28,618 19,580 12,706 8,566 20,615 11,863 10,535 9,754 21,753 10,459 14,539 11,245 15,201 17,667 255,385 4,188 2,161 11,880 5,555 1,984	2,151 1,818 3,811 1,869 7,136 4,559 8,013 2,022 2,781 2,392 2,077 5,481 2,813 3,762 2,793 4,055 3,826 \$68,086 1,114 577 3,035 1,485	27,445 83,591 26,027 98,041 59,094 29,512 27,800 66,668 30,779 49,385 26,143 106,766 36,641 60,923 43,039 63,566 60,283 584,292 7,940 2,161 37,683 9,800	6,9 6,9 22,6 6,4 25,6 6,4 25,6 13,9 7,1 16,7,7 17,6 7,5 5,9 27,9,9 19,1 11,1 17,3 13,2 8161,2
Joshen, Jramby, Jreenwich, Jadley, Jatheld, Inntington, Jindlefield, Jindlefield, Jorthampton, Jehann Jehann Jehann, Jehann Jeha	20,163 69,246 69,246 89,453 89,454 16,893 19,254 46,053 18,913 26,182 46,084 46,084 46,085 31,704 48,065 42,616 328,907 3,752 25,803 4,245 5,613 5,613 5,613 3,752 2,757 5,757 5,757 5,958 5,958 5,958 5,958	5,116 18,×60 4,574 18,×67 9,447 4,157 4,734 12,323 4,738 22,483 7,358 11,723 8,895 3,823 13,263 9,569 \$3,257 1,348 6,033 1,147 6,033 1,147 681 681 681 681 681 681 681 681 681	14,348 7,634 28,618 19,580 12,706 8,566 20,615 11,863 10,535 9,754 21,753 11,459 14,539 11,245 15,201 17,667 255,385 4,188 4,188 5,555 1,984	1,518 3,511 1,500 7,136 4,550 3,013 2,027 5,282 2,781 2,392 2,077 5,481 2,813 3,762 2,193 4,055 3,826 \$68,086 1,114 577 3,035 1,485	27,445 83,591 26,027 98,041 59,094 29,512 27,800 66,668 30,779 49,385 26,143 106,766 36,641 60,923 43,039 63,566 60,283 584,292 7,940 2,161 37,683 9,800	6,9 22,6 6,4 25,6 13,9 7,1,1 6,7 7,5 11,2 27,9 10,1 15,4 11,1 17,3 13,3 8161,3 2,4
iranby, iranby, ireenwich, Iadley, Iatfield, Iuntington, Iiddlefield, ORTHAMPTON, Pelham, Painfield, Prescott, Outhampton, Outh Hadley, Vare, Vesthampton, Villiamsburg, Vorthington, Arlington, Ishland,	69,246 18,033 39,514 16,893 19,234 46,033 18,913 38,839 16,389 85,013 26,182 26,182 26,182 26,182 26,182 26,182 26,182 26,182 26,183 42,616 328,907 3,752 25,803 4,245 4	18,860 4,574 18,487 9,447 4,157 4,734 12,223 4,733 8,895 3,823 22,483 8,360 13,263 9,500 \$93,257 1,348 6,933 1,147 611 129 13 2,601	14,348 7,634 28,618 19,580 12,706 8,566 20,615 11,863 10,535 9,754 21,753 11,459 14,539 11,245 15,201 17,667 255,385 4,188 4,188 5,555 1,984	\$,511 1,569 7,136 4,559 3,013 2,027 5,282 2,781 2,392 2,077 5,481 2,813 3,762 2,793 4,055 3,826 \$68,086 1,114 577 3,035 1,485	27,445 83,591 26,027 98,041 59,094 29,512 27,800 66,668 30,779 49,385 26,143 106,766 36,641 60,923 43,039 63,566 60,283 584,292 7,940 2,161 37,683 9,800	22,6 6,4 25,6 25,6 18,9 7,1 6,7,5 11,2 5,9 27,9 10,1,1 17,3,3 13,3 8161,3 2,4 5,9 9,9,9
ireenwich, laddey, latfield, luntington, lindley, latfield, luntington, linddlefield, lorend, leiham,	18,033 69,423 89,514 16,895 19,224 46,033 18,913 18,913 26,182 46,284 31,794 48,295 42,616 328,907 3,752 25,803 4,245 5,948 5,948 8,948 8,948 8,948 8,948	4,574 18,487 9,447 4,157 4,734 12,323 4,733 4,733 22,483 7,358 11,723 8,360 13,263 9,569 \$93,257 1,348 6,933 1,147 681 129 13 2,601	7,694 28,618 19,580 12,706 8,5666 20,615 11,863 10,535 9,754 21,753 10,459 11,245 15,201 17,667 255,385 4,188 2,161 11,880 5,555 1,984	1,509 7,136 4,550 3,013 2,027 5,282 2,781 2,392 2,077 5,481 2,813 3,762 2,793 4,055 3,826 \$68,086 1,114 577 3,035 1,485	26,027 98,041 59,094 29,512 27,800 66,668 30,779 49,385 26,143 106,766 36,641 60,923 43,039 63,566 60,283 584,292 7,940 2,161 37,683 9,800	6,4 25,6 13,9 7,1 6,7 17,6 7,5 11,2 5,9 27,9 10,1 15,4 11,1 17,3 13,3 13,3 \$161,3
ladley, latticely, latticely, latticely, latticely, latticely, longing latticely, longing latticely, longing latticely, longing latticely, latt	69,423 39,514 16,855 19,234 46,234 46,234 31,794 46,234 31,794 42,616 328,907 3,752 25,803 42,45 2,757 515 75 8,948	18,487 9,447 4,157 4,734 12,323 4,738 8,895 3,823 22,483 7,558 11,723 8,360 13,263 9,560 \$33,257 1,348 6,933 1,147 611 131 141 141 141 141 141 141 1	28,618 19,580 12,706 8,566 8,566 20,615 11,863 10,535 9,754 21,753 10,459 14,539 11,245 15,201 17,667 255,385 4,188 2,161 11,880 5,555 1,984	7,136 4,559 3,013 2,027 5,282 2,781 2,392 2,077 5,481 2,813 3,762 2,793 4,055 3,826 \$68,086 1,114 577 3,035 1,485	98,041 59,094 29,512 27,809 66,668 30,779 49,385 26,143 100,766 36,641 60,923 43,039 63,596 60,283 584,292 7,940 2,161 37,683 9,800	25.6 13.9 7.11,6,7 7.5,6,7 7.5,5,9 27,9 10,1,1 15.4 11,1 17,3,1 13,2 8161,3
latfield, luntington, liddlefield, luntington, liddlefield, lorrIMAMPTON, elblam . lainfield, rescott, outhampton, outh Hadley, Vare, Vare, Vesthampton, Williamsburg, Vorthington, . Williamsburg, Vorthington, . williamsburg, liddlefield, l	39,514 16,893 14,204 46,033 18,913 38,850 16,399 16,399 26,182 46,384 31,794 48,305 42,616 328,907 3,752 25,803 4,245 75 75 8,948	9,447 4,157 4,734 12,323 4,738 8,895 3,823 11,723 8,360 13,263 9,560 \$93,257 1,348 6,933 1,147 6,933 1,147 681 129 13	19,580 12,706 8,566 20,615 11,863 10,525 9,754 21,753 10,459 14,539 11,245 15,201 17,667 255,385 4,188 2,161 11,880 5,555 1,984	4,550 3,013 2,027 5,282 2,781 2,302 2,077 5,481 2,813 3,762 2,793 4,055 3,826 \$68,086 1,114 577 3,035 1,485	50,004 29,512 27,800 66,668 30,779 49,385 26,143 106,766 36,641 60,923 43,039 63,566 60,283 584,292 7,040 2,161 37,683 9,800	18,9 7,1 6,7,1 17,6 7,5 11,2 5,9,9 27,9 10,1 15,4 11,1 17,3 13,3 \$161,2
initingion, ididlefield, orritampton, elham, lainfield, rescott, onthampton, onth Hadley, Vare, Vesthampton, oth Hadley, Vare, Vesthampton, Villiamsburg, Vorthington, MIDDLESEX.  acton, rilington, shlv, shland, yee, edford, elmont, illerica, ookorongh, urlington, arlisle, helmsford, one ord, rracut, renatable, verett, rauningham, roton, folkinton, indson, dexington, indson, exington, indson, exington, intituteton, ittituton,	16,895 19,224 46,053 18,973 38,850 16,389 85,071 326,182 46,384 42,616 328,907 3,752 25,803 4,245 75 515 75 8,948	4,157 4,734 12,323 4,738 8,895 3,823 22,483 7,338 11,723 8,360 13,263 9,569 \$93,257 1,348 6,033 11,147 681 129 13 2,661	12,706 8,566 20,615 11,863 10,535 9,754 21,753 10,459 14,539 11,245 15,201 17,667 255,385 4,188 4,188 5,555 1,984	\$,013 2,027 5,282 2,781 2,392 2,077 5,481 2,813 3,762 2,793 4,055 3,826 \$68,086 1,114 577 3,035 1,485	29,512 27,800 66,668 30,779 49,385 26,143 106,766 36,641 60,923 43,039 63,506 60,283 584,292 7,940 2,161 37,683 9,800	7,1 6,7 17,6 7,5 11,2 5,9 27,9,1 10,1 15,4 11,1 17,3 13,3 8161,2
iddlefield, forthampton, elham, lainfield, rescott, outhampton, outh Hadley, Vare, Vesthampton, Villiamsburg, Vorthington, williamsburg, Vorthington,  MIDDLESEX.  acton,	19,234 46,033 38,830 16,389 85,013 26,182 26,182 26,182 26,182 26,182 26,182 26,182 42,616 328,907 3,752 25,803 4,245 4,245 4,255 4,245 4,255 4,245 4,255 4,245 4,255 4,245 4,255 4,	4,734 12,233 4,738 8,895 3,823 22,483 7,358 11,723 8,360 9,569 \$93,257 1,348 6,93 1,147 681 129 13 2,661	\$,566 20,615 11,863 10,535 9,754 21,753 10,459 14,539 11,245 15,201 17,667 255,385 4,188 4,188 5,555 1,984	2,027 5,282 2,781 2,392 2,077 5,481 2,813 3,762 2,793 4,055 3,826 \$68,086 1,114 577 3,035 1,485	27,800 66,668 30,770 49,385 26,143 100,766 36,641 60,923 43,039 63,506 60,283 584,292 7,940 2,161 37,683 9,800	6,7 17,6 7,7 11,2 5,9 27,9 10,1 15,4 11,1 17,3 13,5 \$161,3
ortiampton, elibam, lainfield, rescott, outhampton, outh Hadley, Vare, Vere, Vesthampton, Vorthington,  MIDDLESEX.  acton, rilington, shlund, yer, edford, elmont, illerica, oxborough, urlington, arlisle, helmsford, oneord, rraeut, runstable, verett, ramingham, roton, ioliston, lopkinton, littleton,	46,033 18,913 38,850 16,389 85,013 26,182 46,384 31,704 48,305 42,616 328,907 3,752 25,803 4,245 757 8,948 5,558	12,223 4,733 8,895 3,823 22,483 7,358 11,723 8,360 13,263 9,569 \$93,257 1,348 6,933 1,147 681 129 13 2,661	20,615 11,863 10,535 9,754 21,753 10,459 14,539 11,245 15,201 17,667 255,385 4,188 2,161 11,880 5,555 1,984	5,282 2,781 2,392 2,077 5,481 2,813 3,762 2,793 4,055 3,826 \$68,086 1,114 577 3,035 1,485	66,668 30,779 49,385 26,143 106,766 36,641 60,923 43,039 63,566 60,283 584,292 7,940 2,161 37,683 9,800	17.6 7.5 11,2 5.9 27,9 10,1 15.4 11,1 17,3 13,3 8161,3
lainfield, rescott, outhampton	38,550 16,389 85,013 26,182 46,984 48,305 42,616 328,907 3,752 25,803 4,245 2,757 515 8,948 8,558	\$,895 3,823 22,483 7,358 11,723 8,360 13,263 9,569 \$93,257 1,348 6,933 1,147 641 641 129 13 2,601	11,863 10,535 9,754 21,753 10,459 14,539 11,245 15,201 17,667 255,385 4,188 2,161 11,880 5,535 1,984	2,781 2,392 2,077 5,481 2,813 3,762 2,793 4,055 3,826 \$68,086 1,114 577 3,035 1,485	49,385 26,143 106,766 36,641 60,923 43,039 63,506 60,283 584,292 7,940 2,161 37,683 9,800	7,5 11,2 5,9 27,9 10,1 15,4 11,1 17,3 13,3 \$161,3
rescott. outh-ampton, outh Hadley, fare, foesthampton, filliamsburg, forthington,  MIDDLESEX.  cton, rlington, shby, shland, yer, edford, elmont, illerica, oxborough, urlington, arlisle, helmsford, oneord, rracut, runstable, verett, ramingham, roton, oliston, oliston, indson, midson, exington, indson, midson, exington, indson, indson, midson, exington, indson, intstittoton,	16,389 85,013 26,182 46,384 31,794 48,305 42,616 328,907 3,752 25,803 4,245 2,757 515 75 8,948 5,5558	3,823 22,483 7,538 11,723 8,360 13,263 9,569 \$93,257 1,348 6,033 1,147 611 13 2,601	9,754 21,753 10,459 14,539 11,245 15,201 17,667 255,385 4,188 2,161 11,880 5,555 1,984	2,392 2,077 5,481 2,813 3,762 2,793 4,055 3,826 \$68,086 1,114 577 3,035 1,485	26,143 106,766 36,641 60,923 43,039 63,566 60,283 584,292 7,940 2,161 37,683 9,800	5,9 27,9 10,1 15,4 11,1 17,3 13,3 \$161,3
outhampton, onth Hadley, Vare, Vesthampton, Villiamsburg, Vorthington,  MIDDLESEX	85,013 26,182 46,084 31,794 48,305 42,616 328,907 3,752 25,803 4,245 2,757 515 75 8,948 5,558	22,483 7,358 11,723 8,360 13,263 9,560 \$93,257 1,348 - 6,933 1,147 681 129 13 2,601	21,753 10,459 14,539 11,245 15,201 17,667 255,385 4,188 2,161 11,880 5,555 1,984	5,481 2,813 3,762 2,793 4,055 3,826 \$68,086 1,114 577 3,035 1,485	106,766 36,641 60,923 43,039 63,506 60,283 584,292 7,940 2,161 37,683 9,800	27,9 19,1 15,4 11,1 17,3 13,3 \$161,3
outh Hadley, Fare, Festhampton, Filliamsburg, Forthington,  MIDDLESEX.  cton, rlington, shland, yer, edford, elmont, illerica, ox borough, urlington, arlisle, helmsford, oncord, rraeut, runstable, verett, ramingham, roton, iolliston, iopkinton, indson, intstruction,	26,182 46,084 31,794 48,305 42,616 328,907 3,752 25,803 4,245 2,757 515 75 8,948 5,558	11,723 8,360 13,263 9,569 \$93,257 1,348 - 6,933 1,147 681 129 13 2,601	10,459 14,539 11,245 15,201 17,667 255,385 4,188 2,161 11,880 5,555 1,984	2,813 3,762 2,793 4,055 3,826 \$68,086 1,114 577 3,035 1,485	36,641 60,923 43,039 63,506 60,283 584,292 7,940 2,161 37,683 9,800	10,1 15,4 11,1 17,3 13,3 \$161,3 2,4 5
Care, Costhampton, Costhampton, Costhington,  MIDDLESEX.  cton, rlington, shby, shband, yer, edford, elmont, illerica, oxborough, urlington, arlisle, helmeford, oneord, raeut, unstable, verett, ramingham, roton, olliston, olliston, indson, indson, indson, exington, incl	46,084 31,794 48,305 42,616 328,907 3,752 25,803 4,245 2,757 515 75 8,948 5,558	11,723 8,360 13,263 9,569 \$93,257 1,348 - 6,933 1,147 681 129 13 2,601	14,539 11,245 15,201 17,667 255,385 4,198 2,161 11,880 5,555 1,984	3,762 2,793 4,055 3,826 \$68,086 1,114 577 3,035 1,485	60,923 43,039 63,506 60,283 584,292 7,940 2,161 37,683 9,800	15,4 11,1 17,3 13,3 \$161,3 2,4 5 9,9
Cesthampton, Cilliamsburg, Vorthington,  MIDDLESEX.  cton, rlington, shly, shly, shland, yer, edford, elmout, illerica, oxborough, urlington, arlisle, helmsford, oncord, raeut, unstable, verett, ramingham, roton, colliston, indson, intson	31,794 48,305 42,616 328,907 3,752 - 25,803 4,245 2,757 515 75 8,948 5,558	8,360 13,263 9,569 \$93,257 1,348 6,933 1,147 681 129 13 2,601	11,245 15,201 17,667 255,385 4,188 2,161 11,880 5,555 1,984	2,793 4,055 3,826 \$68,086 1,114 577 3,035 1,485	43,039 63,506 60,283 584,292 7,940 2,161 37,683 9,800	\$161,3 \$161,3 \$161,3 \$161,9
Williamsburg, Vorthington,  MIDDLESEX.  .cton, .rlington, .shly, .shland, .yer, .edford, .elmont, .illerica, .oxhorough, .urlington, .arlisle, .helmsford, .oncord, .oracut, .oracut, .oracut, .oraninghamroton, .lopkinton, .lopkinton, .lodson, .lopkinton, .lodson, .exincton, .incoln, .inco	48,305 42,616 328,907 3,752 25,803 4,245 2,757 515 75 8,948 5,558	13,263 9,569 \$93,257 1,348 6,933 1,147 681 129 13 2,601	15,201 17,667 255,385 4,188 2,161 11,880 5,555 1,984	\$68,086 1,114 577 3,035 1,485	63,506 60,283 584,292 7,940 2,161 37,683 9,800	17,3 13,3 \$161,3 2,4 9,9
cton, rlington, shly, shland, yer, edford, elmont, illerica, oxborough, nrlington, arlisle, helmsford, oneord, raeut, raunt, unstable, verett, ramingham. roton, olbiston, olpinton, indson, exington, indson, exington, indson, exington, indson, exington, indson, exington, inclon, indson, exington, inclon, intitteton,	42,616 328,907 3,752 25,803 4,245 2,757 515 75 8,948 5,558	9,569 \$93,257 1,348 	17,667 255,385 4,188 2,161 11,580 5,555 1,984	\$68,086 1,114 577 3,035 1,485	60,283 584,292 7,940 2,161 37,683 9,800	13,3 \$161,3 2,4 5 9,9
MIDDLESEX.  cton, rlington, shly, shland, yer, edford, elmont, illerica, oxborough, urlington, arlisle, helmsford, oneord, racut, ranstable, verett, ramingham. roton, ioliston, iopkinton, indson, in	328,907 3,752 25,803 4,245 2,757 515 75 8,948 5,558	\$93,257 1,348 6,933 1,147 681 129 13 2,601	255,385 4,188 2,161 11,880 5,555 1,984	\$68,086 1,114 577 3,035 1,485	584,292 7,940 2,161 37,683 9,800	\$161,3 2,4 5 9,9
cton, rlington, shby, shby, shkand, yer, edford, elmont, illerica, ox horough, urlington, artisle, helmsford, oncord, racut, unstable, verett, ramingham, roton, olliston, opkinton, mdson, exington, incoln, intiteton,	3,752 25,803 4,245 2,757 515 75 8,948 5,558	1,348 6,933 1,147 681 129 13 2,601	4,188 2,161 11,880 5,555 1,984	1,114 577 3,035 1,485	7,940 2,161 37,683 9,800	2,4 5,9
rlington, shbby, shband, yer, edford, elmont, illerica, oxborough, urlington, arlisle, helm-ford, oneord, racut, unstable, verett, ramingham, roton, olliston, ophinton, indson, exington, incoln, incoln, incoln, incoln, intitteton,	25,803 4,245 2,757 515 75 8,948 5,558	6,933 1,147 681 129 13 2,601	2,161 11,880 5,555 1,984	577 3,035 1,485	2,161 37,683 9,800	9,9
shby, shland, yer, edford, elmont, illerica, ox borough, urlington, urlisle, helmsford, oncord, raeut, unstable, verett, ramingham, roton, olliston, opkinton, undson, undson, undson, undson, undson, exington, incoln, ittleton,	4,245 2,757 515 75 8,948 5,558	1,147 681 129 13 2,601	11,880 5,555 1,984	3,035 1,485	37,683 9,800	9,9
shland, yeter, edford, elmont, illerica, oxlorough, urlington, arlisle, helmsford, oneord, raeut, unstable, verett, ramingham. roton, olliston, olliston, indson, exington, incoln, incoln, incoln, incoln, incoln, incoln,	4,245 2,757 515 75 8,948 5,558	1,147 681 129 13 2,601	5,555 1,984	1,485	9,800	
yer, edford, elmont, illerica, oxhorough, urlington, arlisle, helmsford, oneord, raeut, unstable, verett, ramingham. roton, olliston, indson, exington, incoln, indson, exington, intitteton,	2,757 515 75 8,948 5,558	681 129 13 2,601	1.984		4 711	
édford, édford, ellmont, illerica, oxborough, urlingtou, arlisle, helmsford, oneord, racut, unstable, verett, ramingham rotou, ollistou, opkintou, ndson, exington, incoln, incoln,	515 75 8,948 5,558	129 13 2,601			1 2.(2.)	1.1
illerica, oxborough, urlington, arlisle, helmsford, oncord, racut, unstable, verett, ramingham, roton, olliston, opkinton, undson, exington, incoln, ittleton,	8,948 5,558	2,601	1,228	315	1,743	
oxborough, urlington, arlisle, helmsford, oneord, rracut, unstable, verett, ramingham roton, iolliston, iopkinton, indson, exington, incoln, itticton,	5,558		3,651	1,226	3,726	1,:
urlington, nrlisle, helmsford, oncord, raeut, unstable, verett, ramingham. roton, olliston, opkinton, undson, exington, incoln, ittleton,	$\frac{5,558}{2,713}$		9,961	2,564	18,909	5,1
arlisle, helmsford, oncord, racut, unstable, verett, ramingham. roton, olliston, opkinton, ndson, exington, incoln, ittleton,	2,.13	1,682	2,238 1,245	525	7,796	2,:
helmsford, oncord, racut, unstable, verett, ramingham. roton, olliston, opkinton, undson, exington, incoln,		947	1,245	332	3,958	1,:
oneord, racut, runstable, verett, ramingham. roton, folliston, fopkinton, indson, exington, incoln, ittititon,	788 2,679	201 716	1,690	452	2,478 8,020	2,0
racut, vunstable, verett, ramingham roton, iolliston, ophinton, indson, exington, incoln, ittieton,	1,421	459	5,341 3,026	1,372 876	4,447	ī,:
unstable, verett, ramingham. roton, olliston, opkinton, indson, exington, incoln, ittititon,	1,954	510	4,205	1,177	6,159	1,
verett, ramingham. roton, olliston, lopkinton, indson, exington, incoln, ittieton,	20,143	5,663	4,865	1,203	25,008	6,8
roton,  colliston,  copkinton,  indson,  exington,  incoln,  ittleton,		· - l	610	168	610	1
ollistou, lopkinton, lidson, exington, intelon, ittieton,	24,040	7,890	11,376	3,420	35,416	11,
opkinton, indson,	17,779	4,736	11,005	2,771	28,784	7,5
ndson, exington, incoln, ittleton,	7,796	1,948	7,493	1,933	15,259	3,
exington, incoln,	18,821	5,641	12,433	3,341	31,254	8,9 5,
inteoln,	13,893	4,092	4,652	1,276	18,545 4,297	1,
ittleton,	2,203 790	750 225	2,097 3,002	981	3,792	1,
	6,448	2,010	2,802	708	9,250	2,
	765	188	5,194	1,421	5,959	1,0
ALDEN,	-	1.50	25	6	25	
larlborough,	12,801	3,481	9,715	2,620	22,516	6,1
laynard,	800	169	1.004	229	1,804	
edford,	- }	-	1,967	496	1,967	
lelrose,		-	875	244	875	
atick,	6,043	1,504	4,857	1,213	10,900	2,
EWTON,	1,044	274	3,324	882	4,368	1,
orth Reading,	1,806 39,267	542	3,455	971	5,261 54,658	1, 14,
epperell,	$\frac{39,267}{2,547}$	10,567 851	15,391 6,032	3,839 1,582	8,579	2,
herborn,	6,905	1,858	7,914	2,087	14,819	3,
hirley,	11,352	3,043	6,308	1,618	17,660	4,
OMERVILLE,	- 1		400	115	400	
toneham,	2,149	569	885	205	3,034	
tow,	9,575	2,707	5,325	1,557	14,900	4,
udbury,	5,059	1,548	5,035	1,292	10,094	2,
'ewksbury,	8,913	2,319	7,782	2,010	16,695	4,
ownsend,	15,956	4,244	12,383 3,272	3,105	28,339	7,:
yngsboreugh,	6,743	1,678		782	10,015	2,-
Vaketield,	515 250	$\begin{array}{c c} 200 \\ 62 \end{array}$	2,566	710 814	3,081	
VALTHAM,	520	208	2,803 210	52	730	
Vayland,	4,206	1,342	3,790	1,255	7,996	2,
Vestford,	7,403	1,988	9,638	2,372	17,071	$\frac{1}{4}$ ,:
Veston,	5,540	1,893	5,980	1,756	11,520	3,
Vilmington,	4,515	1,397	4,929	1,312	9,414	2,
Vinchester,	50	13	2,618	784	2,668	
Voburn,	1,065	290	2,990	728	4,055	1,0
NANTUCKET.		\$4,725	4,641	\$1,631	17,286	\$6,
Cantucket,	12,642		4,644	1,631	17,286	6,

## $\label{eq:agricultural products} \mbox{ BY NAME---Continued.}$ $\mbox{ BUTTER---Continued.}$

	For	SALE	For	Use	AGGRE	GATES
COUNTIES, CITIES, AND TOWNS.	Pounds	Value	Pounds	Value	Pounds	Value
NORFOLK.	129,083	\$39,412	118,442	\$33,687	247,525	\$73,099
NORFOLK.  Bellingham, Braintree, Brookine, Canton, Cohasset, Dedham. Dover, Foxborough, Franklin, Holbrook, Hyde Park, Medfield, Medway, Millis, Milton, Norfolk, Norwood, Quincy, Randolph, Sharon, Stoughton, Walpole, Wellesley,	129,083 12,351 225 1,500 1,812 1,220 12,130 5,889 10,823 15,063 15,863 9,186 2,742 3,449 4,423 9,025 1,970 677 2,702 3,385 6,561 2,098	\$39,412 3,649 73 750 662 416 4,233 1,825 3,449 4,616 2,622 727 874 1,433 2,718 550 225 824 1,074 1,792 619	118,442 6,483 6,483 1,575 4,020 4,343 2,084 4,202 5,837 13,608 200 4,977 7,539 8,225 1,906 4,443 5,875 823 618 8,530 4,336 8,637 8,027 4,110	\$33,687 1,540 271 512 1,127 615 1,246 1,702 0,980 188 68 1,524 1,990 877 446 1,347 1,492 204 1,503 1,022 2,121 1,300	247,525  18,834  1,105  3,075  5,503  14,214  10,091  16,660  28,674  200  10,785  16,725  5,967  5,355  8,866  14,909  2,793  4,207  7,038  7,276  14,591  6,208	\$73,000  5,4890  344  1,762  1,753  4,873  5,181  8,506  227  68  2,918  4,621  1,604  1,020  2,780  4,210  784  1,227  2,127  2,1066  3,913  1,928
Weymonth,	1,703 13,977	504 4,144	5,220 16,290	1,556 4,507	6,923 30,267	2,060 8,651
PLYMOUTH.	162,805	\$50,006	169,338	\$49,027	332,143	899,033
Abington, Bridgewater, Bridgewater, Brockton, Carver, Duxburv, East Bridgewater, Halfax, Hanover, Hanover, Hanson, Hingham, Hull, Kingston, Lakeville, Marion, Marshtield, Mattapoisett, Middleborough, Pembroke, Plymouth, Plympton, Rochester, Rockland, Scituate, South Abington, South Scituate, Warcham, West Bridgewater,	1,949 11,329 4,114 3,893 5,446 8,187 3,922 4,892 4,871 4,871 1,915 5,886 2,178 24,947 5,896 3,426 6,119 15,045 1,119 6,428 2,392 2,152 10,656	729 3,639 1,334 1,130 1,613 2,427 955 2,210 1,286 1,484 1,139 556 4,57 2,632 4,57 2,632 4,036 1,033 4,036 1,033 4,036 1,033 1,033 1,934 4,036 359 1,984 631 1,984 631 3,913 3,913	3,454 9,558 2,223 4,782 6,496 5,428 6,849 7,463 2,510 3,15 4,800 1,262 10,612 4,420 21,070 10,249 4,290 4,192 9,334 1,903 13,101 2,808 10,726 2,942 4,222	908 2,860 1,416 1,813 1,574 1,813 2,186 1,464 841 103 1,573 2,530 367 2,945 1,296 1,	5,403 20.887 6,537 8,675 11.942 13,615 10,171 14,605 10,215 7,381 750 6,715 2,857 17,710 2,857 16,108 45,457 16,108 7,716 6,588 42,277 8,022 2,179 8,022 19,529 5,200 22,676 5,494 14,878	1,727 6,490 2,023 2,546 4,486 4,306 2,758 242 1,959 5,005 824 5,577 2,013 13,673 4,652 2,299 2,299 2,254 1,363 1,363 1,363 1,363 1,465 1,263 1,363 1,465 1,263 1,363 1,465 1,4
SUFFOLK.	1,996	\$820	2,817	\$830	4,813	\$1,650
Roston,	1,686 50 260	727 15 78	2,817 - -	\$30 	4,503 50 260	1,557 15 78
WORCESTER.	1,347,636	\$300,623	689,744	\$182,065	2,037,380	\$548,688
Bróokfield, Charlton, Clinton, Dana, Douglas,	15,595 11,259 36,138 18,717 6,226 18,005 10,472	6,405 3,803 3,106 9,274 5,798 1,674 6,031 2,737 10,719 24,400 272 2,078 3,643 12,258	14,655 13,773 8,318 21,392 7,886 5,248 8,839 7,254 17,190 26,255 2,205 9,235 10,873 12,625	3,738 3,359 2,263 5,436 5,2987 1,415 2,534 4,534 6,744 6,21 2,151 2,768 3,081	19,577 57,530 26,603 11,474 26,844 17,726 54,785 116,824 3,270 18,200 24,351	10,148 7,162 5,159 14,710 8,085 7,089 8,565 4,568 11,158 81,1158 4,229 6,411 15,339

#### BUTTER — Concluded.

Company Charge and To-	For S	SALE	For	Use	AGGRE	GATES
COUNTIES, CITIES, AND TOWNS.	Pounds	Value	Pounds	Value	Pounds	Value
WORCESTER - Con.						
Fitchburg,	21,144	\$6,279	13,777	\$4,088	34,921	\$10,367
Gardner	6,980	1.873	4,885	1,052	11.865	2,925
Grafton,	8,924	2,678	9,719	2,763	18,643	5,441
Hardwick,	30,873	7.940	11,336	2.785	42,209	10,725
Harvard,		5,031	15,040	3,732	35,905	8,763
Holden,	29,187	7,457	14,403	3,693	43,590	11,150
Hubbardston	60,336	14,294	22,667	5,829	83,003	20,123
Lancaster	15.399	4.181	13,914	4,143	29,313	8,324
Leicester,	22,432	6,970	15,104	4,588	37,536	11,558
Leominster,	21,900	7.087	14,344	4,404	36,244	11,491
Lunenburg,	29,532	8,235	16,424	4,338	45.956	12,573
Mendon,	10.368	2,932	10,238	2,676	20,606	5,608
Milford	10,876	2,984	10,494	2,753	21,370	5,737
Millbury,	16,099	4,789	7,156	2,086	23,255	6,875
New Braintree,	43,533	14.941	10,843	2,749	54,376	17,690
Northborough,	6,608	1.897	5,830	1,731	12,438	3,628
Northbridge,	9,386	2,416	5,521	1.502	14,907	3,918
North Brookfield,	1	7.744	15,901	4,214	44.417	11,958
Oakham,	30,024	7.914	11,320	2,725	41,344	10,639
Oxford,	16,522	4,160	14,154	3,542	30,676	7,702
Paxton,	20,941	5,955	7,205	1,920	28,146	7,875
Petersham,	41,449	11,172	19,915	5,017	64.364	16.189
Phillipston,	19,165	4,933	9,986	2,532	29,151	7,465
Princeton,	30.582	8.027	10.148	2,616	40,730	10.643
Royalston,	29,393	7,464	16,608	4,013	46,001	11,477
Rutland,	47,153	12,267	15,388	3,915	62,541	16.182
Shrewsbury	9,540	2,844	3,890	1,064	13,430	3,908
Southborough,	1 - ' 1	2,096	6,783	2,030	14,009	4,126
Southbridge,	15,088	4,157	9,034	2,280	24,122	6,437
Spencer,	53,989	15,319	18,316	5,488	72,305	20,807
Sterling,	46,799	12,870	15,848	4,126	62,647	16,996
Sturbridge,	32,444	8,340	11,009	2,777	43,453	11,117
Sutton,	32,603	9,116	14,296	3,895	46,899	13,011
Templeton,	18,468	4,928	13,289	3,366	31,757	8,294
Upton.	17,972	4,032	12,701	3,445	30,673	7,477
Uxbridge,	27,033	7,226	17,202	4,737	44,235	11,963
Warren,	9,964	2,605	7,268	1,866	17,232	4,471
Webster,	4,853	1,167	5,605	1,462	10,458	2,629
Westborough,	9,165	3,004	4,813	1,434	13,978	4,438
West Boylston,	13,393	3,824	5,401	1,412	18,794	5,236
West Brookfield.	27,441	6,935	8,523	2,213	35,964	9,148
West Brookfield, Westminster,	33,060	8,752	17,554	4,377	50,614	13,129
Westminster,	11,729	3,061	11,611	2,946	23,340	6,007
Winchendon,				4,984	26,407	7.414
Worcester,	7,964	2,430	18,413	4,954	20,407	1,414

#### RECAPITULATION.

	тн	Е	STAT	ΓE.		6,487,341	\$1,707,463	3,198,198	\$823,608	9,685,539	\$2,531,071
Barnstable. Berkshire, Bristol, Dukes, Essex, Franklin, Hampden, Hampshire, Middlesex, Nantucket. Norrolk, Plymouth, Stiffolk. V orcester,						44,913 1,175,397 164,246 12,782 204,394 1,311,735 681,640 990,165 328,907 12,642 129,083 162,895 1,996 1,347,636	13,616 288,909 51,436 3,792 63,898 320,181 177,327 233,441 93,257 4,725 39,412 50,006 820 366,623	59,056 509,045 131,036 14,854 169,559 417,744 297,984 258,550 255,385 4,644 118,442 169,338 2,817 689,744	17.365 119,356 33,071 4,394 48,275 97,983 74,483 88,345 68,086 1,631 33,687 49,027 830 182,065	103,969 1,684,442 295,282 27,636 373,953 1,729,479 979,624 1,267,715 584,292 17,286 247,525 32,143 4,813 2,037,380	30,981 408,265 89,537 7 8,186 112,173 418,164 251,510 321,786 161,343 6,356 73,099 90,033 1,650 548,688

## AGRICULTURAL PRODUCTS BY NAME—Continued. CHEESE.

[In some of the towns showing very large quantities for sale, the choese made at factories from milk supplied by farmers has been returned undoubtedly as a product of the farm.]

			Tr.				For	SALE	For	Use	AGGRI	EGATE -
Counties, C	ITIES,	AND	· To	wxs.			Pounds	Value	Pounds	Value	Pounds	Value
BAR	NST.	ABL	E.				-	-	30	<b>\$</b> 5	30	\$5
Barnstable,							-	-	30	5	30	5
BEI	KSD	HRE	ε.				107,272	\$8,777	16,219	\$1,554	123,491	\$10,331
Adams,							220	22	340	35	560	57
Becket,		•			•		2,750	105	420	36	420	165
Cheshire, Egremont,	•	٠	•	•	•	•	2,730	165	100	10	2,750 100	103
Florida,	÷	:	÷	·			600	72	450	48	1,050	120
Great Barri <b>ngt</b> on,		•	•				11 010	0.45	175	17	175	17
Hancock, Hinsdale,	٠	•	٠	•	•	•	11,642 2,000	845 180	1,190 380	97 35	12,832 2,380	942 215
anesborough,	:	:	:	:	:		27,888	1,964	1,165	104	29,053	2,068
Lee,							-	1	160	22	160	22
Monterey,	•	•	٠	•	٠	•	1,400	140	760	78	2,169	218
Mount Washington, New Marlborough,	•	•	•	•	•	•	1,150	96	175 2,856	10 255	175 4,006	10 351
North Adams, .	•	:	:	÷	:	:	9,800	840	-	_	9,800	840
Otis,							-	-	535	46	535	46
Pittsfield,	•	•	•	•	•	•	6,500 7,285	780 779	200 2,849	24 287	6,700 10,134	804 1,066
Sandisfield,	•	•	•	•	•	•	963	96	875	92	1,838	158
Savoy,	:	:	:	:	÷		1,100	100	450	48	1,550	148
Stockbridge, .						•			155	28	155	28
Tyringnam, . West Stockb <b>ridge</b> ,		•	•	•	•	٠	2,950	273	500 25	52	3,450 25	325 2
Williamstown, .	:	:	:	:	:	:	5,000	500	1,479	146	6,470	646
Windsor,	•		•	•	•	•	26,024	1,925	989	82	27,013	2,007
В	RIST	oL.					569	<b>\$</b> 75	1,741	\$215	2,310	\$290
Acushnet,							-	-	30	3	30	3
Attleborough, .		•	•	•	•	•	10	1	40 80	6	50 80	7
Berkley, Dighton,	•	•	•	•	•	•	100	16	170	10 25	270	41
Easton,	:	:	·	•	:	÷	40	3	170	17	210	20
Mansfield,							_	-	80	8	80	8
Norton,	•	•	•	٠	•	•	_		302	5 36	50 302	5 36
Rehoboth, Somerset,	•	•	•	•	•	:	48	5	93	9	141	14
TAUNTON,	· ·	÷	÷	:	÷	÷	371	50	651	85	1,022 75	135
Westport,	٠	٠	•	•	٠	•	-	-	75	11	75	11
]	OUKI	ES.					30	\$4	285	\$42	315	\$46
Chilmark,								-	10	1	10	1
Edgartown,	•	•	•	•	•	•	30	4	155 120	23 18	185 120	27 18
Tisbury,	•	•	•	•	•	•	_	_	120		120	
	ESSE	X.					3,214	\$537	1,868	\$240	5,082	\$777
Amesbury,	٠	•	•	•	•	•	64	10	40	6 4	104 40	16
Boxford,	:	•	•	:	•	:	] =	_	40 25	3	25	3
Bradford,			·	·		·	-	-	50	8	50	8
Georgetown,							-	-	42	5	42	5
GLOUCESTER, .	•	•	•	•	٠	•	250	30	40 80	9	330 330	39
Groveland,	:	:	:	•	•	:	250	30	170	20	170	20
HAVERHILL, .					·	·	150	23	197	23	347	46
Ipswich,				•				l . <del>.</del>	20	2	20	2
Methuen,	•	•	•	•	•	•	500 225	40 29	340	54	500 565	40 83
Newbury, Rowley,	:	•	:	:	•	•	223	29	664	72	664	72
Salisbury,	·	·	·	·		:	_	-	60	10	60	10
West Newbury, .	٠	•	•	•	٠	•	2,025	405	100	20	2,125	425
	ANE	CLIN	₹.				2,514	\$268	7,746	\$818	10,260	\$1,086
FR				٠			-	-	70	8	70	8
Ashfield,							-	-	30 200	20	30	3
Ashfield, Bernardston,	:		•	•								
Ashfield, Bernardston, Buckland,	:	:	:	•	•	•	60	8			200 260	
Ashfield, Bernardston,	:	:	:	:	:	:	60 150	8 18	200 200 230	22 32	260 260 380	30
Ashfield, Bernardston, . Buckland, Charlemont, .	:	:	:		:	:			200	22	260	20 30 50 20 29

CHEESE — Continued.

Conve	ire f	'irre	2 437	ь то	W M O			For	SALE	For	Use	AGGRE	GATES
Count	.es, C	ALIES	, AN	J 10	n ns.			Pounds	Value	Pounds	Value	Pounds	Value
F	RAN	KLI	N —	Con.									
Erving,								55	\$7	_	-	55	87
Freentield, . lawley, .	•	٠	•	٠	•	٠	•	_	-	300 120	\$45 14	300 120	46 1-
leath,	·	:		:	:	:		280	36	100	13	380	49
Lontague, .								- 1	-	335	35	335	38
Yew Salem, . Yorthfield, .	:	:	:	:	:	:	:	1,308 575	132 57	$1,674 \\ 672$	$\frac{168}{78}$	2,982 1,247	300 133
range, .			·	·	·			50	5	1,130	112	1.180	117
lowe, hutesbury, .	•	٠	٠	٠	٠	٠	•	36	5	120 470	17 47	156 470	2: 4'
underland, .	÷	:	:	:	:		:	- 1	_	235	29	235	2
Varwick, .			•			•		- !	-	610	68	610	6
Vendell, . Vhately, .	:	:	:	:	:	:	:	_	_ !	280 540	$\frac{34}{24}$	280 540	3- 2-
	TT A	MPI	DEX					36,989	\$3,287	10,522	\$1,084	47,511	\$4,37
	,11.3	LALL J	OLL	•									
Agawam, . Blandford, .	:	:	:	:	:	:	:	9,371	15 964	50 1,558	$\frac{4}{152}$	235 10,929	19 1,110
Brimfield,				•				12,379	704	1,469	159	13,848	86
hester, . Franville, .		•	•	•	•	•		650 3,312	69 350	150 1,288	16 130	800 4,600	480
lampden, .	:	:	:	:	:	:	:	-	- 1	125	14	125	14
olland, .		٠	•	٠	•	•	•	49	6	774	74	823 230	86
ongmeado <b>w,</b> udlow, .	:	:	:	:	:	:	:	-	-	230 55	23 5	55	
onson, .								1,190	130	1,068	118	2,258	24
almer, .	٠	•	•	•	٠		:	4,265 5,383	480 546	850 2,155	$\frac{100}{214}$	5,115 7,538	586 766
Vales,	÷	:	:	:	:	:		25	5	500	50	525	5
Vilbraham, .	•	•	•	•	٠	•	•	180	18	250	25	430	43
	HA	MPS:	HIR	E.				10,986	\$1,167	9,808	\$1,050	20,794	\$2,217
mherst, . elchertown,		•	•		•	•		0.650	262	196 2,048	$\frac{19}{223}$	196 4,700	19 485
hesterfield,	:	:	:	:	:	:		2,652 325	49	2,048 475	55	800	10-
ummington,			•	•	•	•		530	53	780	77	1,310	130
asthampton, nfield, .	•	•	•	•	•	•	:	80 400	3 40	40 450	1 54	120 850	9.
oshen, .	÷	:	:	÷	·	:		-	-	300	40	300	40
rauby, .	•	٠	•	•	٠	•	•	600	60	65 630	4 62	1,230	125
reenwich, . ladley, .	:	:	:	:	:	:	:	230	39	100	12	330	51
untington, .		•	•		•			180	22	280	34	460	5
liddleifeld, . clham,	•	•	•	•	•	•	•	350 150	35 18	145 518	23 57	495 668	58 78
aintield, .	:	:	:	•	:	:	:	800	75	439	46	1,239	123
rescott						•		1,469	141	2,004	196	3,473	\$37 46
Vare, Vorthington,	:	:	:	:	:	:		3,220	370	903 435	94 53	4,123 435	- 46- -
	MIT	DLI	ESET	τ.	•	٠		3,860	\$762	1,725	\$166	5,585	<b>\$</b> 928
shby,			~~**					_		100	2	100	
shland, .	:	:	:	:	:	:	:		-	100	6	100	
ledford, .			•	٠	•	٠	٠	10	- 2	40	4	40 10	
arlisle, . Innstable, .	:	:	:	:	:	:	•	100	10	205	23	305	33
ramingham,			•	•		•		-	-	10	1 18	10	19
roton, . lopkinton, .	•	•	٠	•	•	•	:	_	-	150 50	6	150 50	12
ittleton,	:	÷	:	:	÷	:		-	- 1	50	5	50	ŧ
laynard, .		•	•	•		•	٠	3,750	750	50 60	5 9	3,810	759
epperell, hirley,	:	:	:	÷	:	:	:	3,700	190	175	14	175	14
Sudbury, .			•		•			- 1	- 1	195	19	195	19
'ewksbury, Vayland, .	•	•	•	•	•	:	:		-	60 470	6 47	60 470	47
Vinchester, .	:	·			:	:	:	-	-	10	ï	10	1
	NO	ORF	olk					100	\$9	320	\$36	420	\$4.
ellingham, .								-	-	10	1	10	
over,	•	•	•	•	٠	•	•	_	_	40 50	3 8	40 50	
`oxboroug <b>h,</b> Tillis,	:	:	:	:	:	:	:			45	5	45	
toughton, .		•		•	•	•	•	100	- 9	75 100	10 9	75 200	10
Veymouth, .								. 100	. 4				

CHEESE — Concluded.

	For	SALE	For	Use	AGGREGATIS		
COUNTIES, CITIES, AND TOWNS.	Pounds	Value	Pounds	Value	Pounds	Value	
PLYMOUTH.	1,846	\$257	2,111	\$296	8,957	\$555	
Bridgewater,	. 300	36	300	36	600	7:	
East Bridgewater,		-	330	-11	330	4	
Ialifax,	. 940	143	723	102	1,663	24.	
lanover,		-	75	10	7.5	11	
lanson,	146	20	100	14	246 60	3	
akeville,	100	12	63	17	163	2	
Harshfield,		13	90	iii	90	ī	
Pembroke,		_	30	15	30	1	
tochester,	100	8	-		100		
South Abington,	. 200	30	400	60	600	9	
WORCESTER.	108,878	\$10,017	30,491	\$3,321	139,369	\$13,338	
Ashburnham,		_	539	69	539	65	
Athol,	. 200	25	575	68	775	93	
Yuburn,	· <del>-</del>		300	30	300	3	
Barre,	. 9,478	989	2,859	297	12,337	1,25	
Solton,	170	1 -	112	9	112	1.0	
Brookfield,	226	17 33	1,090 2,921	112 351	1,260 3,147	12º 38	
Dana,	30	3	860	96	890	99	
Pouglas,		3	470	42	470	4:	
Dudley.	550	56	1,592	186	2,142	24	
ITCHBURG.			355	52	355	5	
fardner,	-	-	200	20	200	2	
lard wick,	. 19,413	1,680	1,688	166	21,101	1,81	
Iolden,	. 100	8	40	8	140	10	
Iubbardston,	. 755	68	170	17	925	8	
ancaster,	.   -	7.0	78	8	78		
Leicester,	. 100	10	185 225	35 28	285 225	4.	
Lunenburg,	1 1	_	45	28 7	45	25	
dillbury,	.		60	9	60		
New Braintree,	33,158	3,097	1.669	152	34,827	3,219	
Vorthbridge,	125	14	50	6	175	2	
North Brookfield,	4,618	849	295	29	4,913	37	
Dakham,	2,475	227	1,270	122	3,745	349	
Oxford,	. 200	20	899	91	1,099	11	
etersham,	. 2,315	225	2,087	216	4,402	44	
Phillipston,	3,390	476	700	97	4,090	57:	
Princeton,		-	160	16	160	10	
Royalston,	3,008	52 237	925 495	97	1,362	149	
Rutland,		257	495 650	49 78	3,503 850	280	
Spencer,	1,347	168	2.258	255	3,605	1 42	
turbridge.	845	96	495	59	1,340	15.	
utton,	300	83	730	95	1,030	129	
'empleton,	1,150	162	1,369	150	2,519	31:	
Jpton,	. 168	21	1 - 1	-	168	2	
Exbridge,	. 70	7	224	24	294	3	
Warren,	. 10,000	835	542	52	10,542	85	
Webster,	-		150	15	150	. 13	
Vestborough,	-		61	6	64	(	
West Brookfield,	14,000	1,130	765	64	14,765	1,19	
Westminster,	. 50	5	330	38	380	4:	

#### RECAPITULATION.

	THE	នា	(TAT	Ε.		276,258	\$25,160	82,866	\$8,827	359,124	\$33,987
Barnstable,						_	_	30	5	30	5
Berkshire,						107,272	8,777	16,219	1,554	123,491	10,331
Bristol,						569	75	1,741	215	2,310	290
Dukes, .						30	4	285	42	315	10
Essex, .						3,214	537	1,868	240	5,082	777
Franklin,						2,514	268	7,746	818	10,260	1,080
fampden,						36,989	3,287	10,522	1,084	47,511	4,371
lampshire,						10,986	1,167	9,808	1,050	20,794	2,217
Middlesex,						3,860	762	1,725	166	5,585	925
Norfolk,						100	9	320	36	420	4.7
Plymouth,						1,816	257	2,111	296	3,957	550
Worcester,						108,878	10,017	30,491	3,321	139,369	13,338

COUNTIES, CITIES, AND TOWNS.	Gallons	Value	COUNTIES, CITIES, AND TOWNS.	Gallons	Value
BARNSTABLE.	5,581	\$6,998	ESSEX — Con.		
Barnstable, Bourne. Eastham, Falmouth, Mashpee, Orleans, Sandwich, Wellfleet, Yarmouth,	357 707 30 828 50 622 2,390 571 26	462 935 38 1,288 50 622 2,975 598 30	Manchester, Marblehead, Merrimae, Newbury, North Andover, Peabody, Topsfield, Wenham, West Newbury,	$2\frac{1}{2}$ $280$ $4$ $41$ $470$ $240$ $305$ $212$ $555$	\$4 812 6 82 450 165 109 504 265
BERKSHIRE.	19,308¾	\$14,547	FRANKLIN.	17,5501/2	\$15,764
Adams, Becket, Cheshire, Clarksburg, Dalton, Florida, Hancock, Hinsdale, Lanesborough, Lenox, Monterey, Monterey, North Adams, Pittsfield, Richmond, Sandisfield, Sheffield, Tyringham, West Stockbridge,	241 165 242 101 500 840 1,665 15 1,088 3,262 647 3,213 34 2,157 201 96 2,617 505 75	337 155 210 162 424 420 1,356 924 42,499 532 2,227 59 2,048 65 1,095 283 60 482	Bernardston, Buckland, Charlemont, Colrain, Conway, Deerfield, Erving, Gill, Leverett, Monroe, Montague, New Salem, Northfield, Orange, Shelburne, Shatesbury, Warwick, Wendell,	67½ 1,270 862 1,722 5,385 418 125 33 160 200 438 563 500 15 4,598 87 885 222	67 802 996 1,344 5,346 4112 33 122 200 302 288 433 45 32 4,53 4 422 166
Williamstown,	716 300	652 250	HAMPDEN.	12,738	\$10,830
BRISTOL.	7,7011/4	\$8,015	Agawam, Brimfield,	1,843 1,289 595 395 244	1,744 $1,070$ $659$ $470$ $263$
Acushnet, Attleborough, Berkley, Dartmouth, Dighton, Easton, Fairhaven, Fratt River, Freetown, Mansfield, New Bedford,	1,144 74 159 435 34 292 693 50 537 1,616	1,437 93 184 451 47 171 1,133 20 587 823	Holyoke, Longmeadow, Ludlow, Monson, Montgomery, Palmer, Springfield, West Springfield, Wilbraham,	1,589 893 715 1,933 526 131 280 149 2,156	1,307 728 466 1,921 522 141 231 191 1,124
Norton,	366 117½	258 120	HAMPSHIRE.	73,126	\$39,33
Rehoboth, Seekonk, Somerset, Swansea, Taunton, Westport,	68 196 96 337 1,015 312	72 136 119 339 1,405 386	Amherst, Beichertown, Chesterfield, Enfield, Goshen, Granby,	40,263 5,780 1,309 2,325 888 230 1,925	$19,602 \\ 3,012 \\ 1,186 \\ 2,170 \\ 901 \\ 214 \\ 1,672$
DUKES. Chilmark,	1,170 375 4	\$1,159 283 4	Hadley, Huntington, Middlefield, Northampton,	72 500 776 1,185	119 500 945 1,170
Cottage Chy,	309 90 392	450 144 278	Plainfield, Southampton, South Hadley, Ware, Williamsburg,	12,781 175 4,817 100	5,806 173 1,749 113
ESSEX.	6,300,12	<b>\$6,53</b> 5	MIDDLESEX.	28,796	\$23,55
Amesbury, Andover, Beverly, Boxford, Bradford, Danvers, Essex, Georgetown, Groveland, Hamilton, HAVERHILL, Ipswich, Lynntield,	70 1,310 332 44 118 1,007 80 30 15 445 413 209 28	60 591 934 24 69 1,260 69 24 12 430 360 283 22	Aeton,	25,730 155 10,121 70 40 267 233 60 181 95 1,230 5,891 520	189 4,216 52 40 229 188 24 279 65 807 8,416

CREAM — Concluded.

Counties, Cities, And Towns.	Gallons	Value	Counties, Cities, and Towns.	Gallons	Value
MIDDLESEX — Con.			SUFFOLK.	415	\$61
Holliston,	11	\$11	Boston,	415	64
Iopkinton,	1,462	1,307			
Indson,	64 5	72 5	WORGESTER.	69,608	\$54,76
Littleton,	209	60	"ORCESTER.	09,008	\$94,10
LOWELL,	841	458	Ashburnham,	684	37
Marlborough,	564	538	Athol,	391	43
Medford,	692 50	874 50	Auburn, Barre,	665 2,588	2,36
NEWTON,	150	200	Bernn,	1,800	1,25
North Reading,	4	4	Blackstone,	563	54
Reading,	30 288	30 213	Bolton,	5,268	3,57
Shirley,	636	308	Brookfield.	$\frac{1,537}{2,739}$	1,32 2,28
Stow,	1,189	1,266	Charltou,	606	54
Sudbury,	33	46	Dana,	100	S
Fewksbury,	$\begin{array}{c c} 442 \\ 224 \end{array}$	389 169	Douglas,	28	2
Tyngsborough,	10	8	FITCHEURG,	457	54
Wakefield,	2 .	2	Gardner,	120	15
WALTHAM,	62	82	Grafton,	470	38
Wayland,	255 1,363	240 1,297	Harvard,	221 135	17 12
Weston,	947	498	Hubbardston.	70	3
Wilmington,	180	195	Lancaster,	5,531	2,81
Winchester,	120	140	Leicester,	862	75
Woburn,	100	132	Luneuburg.	205 411	20°
NANTUCKET.	205	4050	Mendon,	1,685	1,60
NANTUCKET.	205	\$252	Millbury,	150	Ť1
Nantucket,	205	252	New Braintree, Northborough,	5,016	2,20
			Northbridge,	$\frac{15}{925}$	79
NORFOLK.	13,493	\$13,237	Oakham,	2,599	1,07
D. 112		. ,	Oxford,	596	48
Bellingham,	809 96	655	Paxton,	$\frac{8}{522}$	(1)
Canton,	75	119 70	Princetou,	1,121	41; 1,09;
Dedham	8,200	8,030	Royalston,	2,119	1,61:
Foxborough,	3,480	3,577	Rutland,	423	36
Franklin,	63 10	38 10	Shrewsbury,	120 4	11
Medway,	150	120	Spencer,	1,261	1,40
Millis,	204	136	Sterling,	300	25
Needham,	40 30	. 30 24	Sturbridge,	1,994	1,45
Randolph,	49	49	Suttou,	788 417	70 35
Sharon,	166	226	Upton,	50	4
Stoughton,	25	20	Warren,	5,950	4,21
Wellesley,	40	23 110	West Boylston	1,631	2,14
wrentham,	56	110	West Brookheid,	10,853 1,380	9,46 1,40
PLYMOUTH.	7,1651/2	\$7,070	Winchendon,	325	25
ILIMOUIH.	1,100,2	\$1,010	Worcester,	3,901	3,84
Abington,	1	2			
Bridgewater,	151 50	160 33			
Carver,	40	65	RECAPITULATI	ON.	
Duxbury,	66	72			
East Bridgewater,	12212	132	m		
Halifax,	100	40	THE STATE.	263,158%	\$202,70
Hingham	1,009 75	827 40	Barnstable,	5,581	6,99
Kingston,	102	52	Berkshire,	19,308%	14,54
Lakeville,	943	949	Bristol,	7.701 3	8,01
Marion,	23 867	1,008	Dukes,	1,170 6,300 17	1,15 6,53
Mattapoisett,	103	149	Franklin,	17,550 %	15,76
Middleborough	1,399	1,186	Hampden,	12,738	19,83
Pembroke,	20	8	Hampshire,	73,126	39,33
Plymouth,	185 22	105 25	Middlesex,	28,796 205	23,55 25;
Rochester	686	842	Norfolk,	13,493	13,23
Scituate,	275	275	Plymouth,	7,16512	7,07
South Scituate.	192	216	Suffolk	415	64-
West Bridgewater,	734	846	Worcester,	69,608	54,76

COUNTIES, CITIES, AND TOWNS.	Gallons	Value	Counties, Cities, and Towns.	Gallons	Value
BARNSTABLE.	666,907	\$134,152	ESSEX.	6,853,303	\$1,106,092
Barnstable,	143,464	27,146	Amesbury,	84,835	15,400
Bourne,	22,147	4,280	Andover	486,471	71,433
Brewste <b>r,</b> Chatham,	5,020 20,600	1,004 4,160	Beverly,	303,719 153,517	54,889
Chatham, Dennis, Sastham, Calmouth, Harwich, dashpee, Previnectown, Sandwich, Fruro, Wellfleet	25,730	5,192	Boxford, Bradford, Danvers, Essex, Georgetown, GLOUCESTER, Groyald	170,834	20,788 28,46
dastham,	52,935	9,523	Danvers,	394,501	72,27
Calmouth,	76,403	16,430	Essex,	179,758	27,60
Iarwich,	49,224	10,003	Georgetown,	103,824	12,67
trionis	$\frac{3,440}{71,122}$	688	GLOUCESTER,	218,395	46,36
rovincetown	23,440	17,369 5,567	Hamilton,	87,398 137,833	15,95 21,73
Sandwich,	23,440 74,278	12,328	11	297,658	42,81
Fruro,	47,150	8,869	I Jaweith L. I jawich, I jawich, I.AWRENCE, I.YNN, I.Ynnfield, Manchester, Marthehead, Merrimae	321,070	52,07
	36,394	7,871	LAWRENCE,	68,967	11,64
Yarmouth,	15,560	3,722	LYNN,	75,904 226,638	15,55
			Manchester	59,982	38,91 10,22
BERKSHIRE.	7,489,503	\$771,378	Marblehead.	104,174	23,48
			Merrimac,	66,023	9,50
Adams,	261,540	33,266	Methueu,	599,619	82,06
Alford,	104,866 118,515	10,417 $12,616$	Methuen,	148,801	21,53
the hire	397,557	32,956	Namant,	24,648 329,982	7,69 49,01
larksburg,	129,290	22,817	NEWBURYPORT.	154,415	24,04
The hire,	167,947	23,744	Nahant, Newbury, Newbury, Newburyrort, North Audover, Peabody, Rockport, Iowley, Salem, Salisbury, Saugus, Swampscott, Topsfield, Wenham,	375,655	49,83
Egremont,	239,560	23,278	Peabody,	333,837	57,61
Clorida,	143,263 $474,822$	11,903	Kockport,	73,194	14,42
Iancock,	114,408	51,111 8,912	Rowley,	138,429 108,127	21,42 $25,82$
Instale.	193,469	17,000	Salisbury.	150,318	24,09
anesborough,	283,702	25,142	Saugus.	215,228	39,13
liusdale,	247,755	30,453	Swampscott,	30,044	7,28
	243,951	25,884	Topsfield,	230,546	36,49
Actions, 1600, 160	157,568 37,705	12,568 3,509	Wenham, West Newbury,	125,085 273,874	19,82
New Ashford.	52,470	3,915	West Newbury,	210,014	33,95
New Marlborough	643,512	51,965			
North Adams,	198,658	20,619	FRANKLIN.	5,147,410	\$651,19
	99,472	8,291			
Peru, Pittsfield, Nichmond, Sandisfield, Savoy, Shetlield, Stockbridge, Fyringham, Washington, West Stockbridge, Williamstown, Williamstown,	107,013	9,528	Ashfield,	468,027	49,97
'ittsfield,	441,350 155,220	78,288 13,608	Bernardston,	173,507 234,394	16,72 $24,42$
Sandisfield,	240,260	21,565	Charlemont, Colrain, Colrain, Conway, Deerfield, Erving, Gill, Greenfield, Hawley, Heath, Leverett, Leyden, Monroe, Montague, Now Salem, Northfield, Orange, Rowe, Shelburne, Shutesbury, Sunderland, Warwick, Wendell,	192,332	19,77
Savoy,	125,552	12,751	Colrain,	242,715	25,96
hetfield,	568,036	52,031	Conway,	383,776	64,46
stockbridge,	356,090	45,988	Deerfield,	396,665	59,01
Varhington	126,040 120,612	7,926 10,750	Erving,	35,497 205,169	4,40 23,45
West Stockhridge.	194,923	23,231	Greenfield.	312,893	48,66
Williamstown.	505,975	46,871	Hawley.	173,139	16,05
Windsor,	238,102	18,475	Heath,	218,379	17,87
			Leverett,	137,553	15,06
DDISTOI	4 417 400	AF44 F07	Leyden,	102,096	11,53
BRISTOL.	4,417,436	\$744,787	Montague	20,784 215,596	3,58 31,96
\cushmet,	150,462	22,364	New Salem.	110,009	14,24
	487,135	101,328	Northfield.	252,576	30,40
Berkley,	136,609	26,495	Orange,	261,636	52,71
Dartmouth,	561,426	83,769	Rowe,	95,776	9,92
Dighton,	93,796	16,885	Shelburne,	279,206	30,59
Easton,	93,796 147,639 147,234 166,251	28,819 25,351	Shutesbury,	36,021 196,529	$\frac{4,96}{22,80}$
FALL RIVER	166,251	36,375	Warwick.	88,979	14,82
Attleborough, Serkley, Dartmouth, Dighton, Easton, Fairhaven, Fairhaven, ALL RIVER, Freetown, Hansfield, NEW BEDFORD, NOrton,	69,007	12,896	Wendell,	63,008	8,24
Mansfield,	83,680	16,613	Whately,	251,148	29,51
NEW BEDFORD,	156,673	34,574			
	63,277	12,296	II A M DINTENT	5.010.040	A200 10
tayuham,	182,014	32,618	HAMPDEN.	5,046,248	\$683,19
Rehoboth,	491,927 303,977	64,497 $55,152$	Agawam,	624,257	75,89
Somerset,	303,977 167,510 343,333	29,151	Blandford,	264,638	28,25
Swansca,	343,333	48,959	Brimfield,	252,247	28,23 27,61
FAUNTON,	319,903	43,117	Chester,	125,849 260,481	13,78
Vestport,	345,583	53,529	Chicopee,	260,281	46,74
			Granville,	205,971 161,457	20,99 18,01
DUKES.	216,221	\$42,076	Hampden,	37,439	4,60
		4.20.0	HCLYOKE,	247,966	40,22
Chilmark,	35,077	6,052	Longmeadow,	410,868	49.81
Cottage City,	26,984	7,840	Ludlow	268,574	32,82
teretarina Louisia.	63,404	12,100	Monson	275.949	\$9,83 9,65
Edgartown,	1.045				
Fay Head,	4,045 4,680	899 763	Montgomery,	73,083 210,029	34,57

MILK — Continued.

Counties, Cities, and Tow	ns. Gallons	Value	Counties, Cities, and Towns.	Gallons	Value
HAMPDEN - Con.			MIDDLESEX Con.		
Southwick	. 192,668	\$17,915	WALTHAM,	567,927	\$83,684
Southwick,	230,482	42,186	Watertown	46,883	10,395
Tolland,	. 104,136	8,477	Wayland,	456,518	54,154
Wales .	. 33,094	5,530	Westford,	310,125	38,058
Westfield,	483,530	83,143	Weston,	503,604	70,535
West Springfield,	. 3:13,927	51,314	Wilmington,	96,979	16,540
Westfield,	. 202,381	24,119	Wayland, Westford, Weston, Wilmington, Winchester, Woburn,	111,542 156,672	18,378 25,056
памряние.	4,941,902	\$687,488	, , , , , , , , , , , , , , , , , , , ,		
Amherst,	. 512,069	104,420	NANTUCKET.	132,395	\$20,634
Belchertown,	407,917	41,621	None and a least	100.005	90.621
Chesterfield,	. 115,060	14,238	Nantucket,	132,395	20,634
Cummington,	. 126,685	12,509	i		
Easthampton,	237,482	29,526	NORFOLK.	4,357,260	\$739,473
Enlield,	96,606	7,835	NORFOLK.	4,001,000	\$100,410
Goshett,	72,393	8,658	Bellingham,	141,504	24,566
Grandy,	331,414 89,220	41,083 7,723	Production	160,628	33,923
Hadley	. 556,024	66,480	Brookline,	134,959	33,445
Hatfield.	. 187,433	35,088	Canton,	93,536	17,510
Huntington,	93.264	17,959	Colusset,	107,659	25,129
Middlefield,	. 80,903	8,469	Dedham,	465,098	72,805
NORTHAMPTON	. 330.185	56,129	Dover,	217,928	32,308
Pelham,	. 74,538	9,689	Foxborough,	127,631	22,682
Plainfield,	. 128,533	12,482	Holbrook	246,281 53,110	36,296 12,948
Belchertown, Chesterfield, Cummington, Easthampton, Easthampton, Efficield, Goshen, Granby, Greenwich, Hadley, Hatfield, Huntington, Middlefield, Northampton, Pelham, Plainfield, Prescott, Southampton, South Hadley, Ware, Ware, Westhampton, Williamsburg, Worthington,	68,498 280,489	7,916	Brookline, Canton, Colasset, Dedham, Pover, Foxborongh, Franklin, Holbrook, Hyde Park, Medfield, Medway, Mills, Milton, Needham, Norfolk, Norwood, Quiney, Randolph, Sharon, Stonghton, Wellesley, Wellesley, Weymouth, Wrentham,	18,360	4,050
South Hadler	1.10.000	36,451 71,675	Medicald.	208,108	27,974
Ware	. 440,000	37,244	Medway.	172,162	19,590
Wasthamatan	107,788	20,391	Mills	181,675	20,940
Williamsburg.	. 151,727	22,379	Milton,	209,261	43,510
Worthington,	184,555	17,523	Needham,	161,027	22,725
	102,000		Norfolk,	128,063	18,045
			Norwood,	187,426	27,394
MIDDLESEX.	14,381,132	\$1,930,448	Quincy,	366,502	67,966
1	501.010	-1171	Randolph,	59,943 69,994	13,442 13,745
Acton,	584,618	74,414 11,103	Sharon,	126,159	25,092
Arlington, Ashby, Ashland, Ayer, Bedford, Beimout, Billerica, Boxborough, Burlington, Cambarbee, Carlisle	. 48,185 200,938	22,193	Walvola	185,252	25,034
Ashland	122,489	14,151	Welleslay	111,606	15,438
Aver.	71,800	8,979	Weymouth.	186 402	41,085
Bedford.	430,935	44,175	Wrentham,	233,983	38,791
Belmont,	. 98,725	17,775		,	
Billerica,	445,249	48,512			
Boxborough,	. 249,974	28,624	PLYMOUTH.	2,336,105	\$478,361
Burlington,	156,292	24,213	15120012	_,,	*
CAMBRIDGE,	30,203	8,111	Abington,	58,447	14,011
Carnsie,	237,819	28,153	Abington, Bridgewater, Brockton, Carver,	119,556	25,410
Canaard	. 323,746 . 763,543	41,993 101,242	Brockton,	299,955	66,221 11,831
Draent	573,531	77,363	Carver,	58,154	11,831
Carlisle, Chelmsford, Concord, Dracut, Drastable, Framingham, Greton	174,357	18,399	Duxbury,	66,864	13,403
Everett	102,225	19,955	East Bridgewater,	61,437	14,493
Framingham,	. 383,213	61,451	Haillax,	45,612 68,658	7,654
Groton,	401,645	48,140	Hanover,	49,155	15,804 9,798
Holliston,	. 235,345	25,991	Hingham	91,386	20.002
Hopkinton,	271,969	37,263	Hull.	4,204	
Groton, (Holliston, Hopkinton, Hopkinton, Hopkinton, Hopkinton, Hopkinton, Lexington, Lincoln, Lincoln, Lowell, Malborn, Marborough, Maynard, Medford, Holliston, Lowell, Maynard, Medford, Hopkinton,	162,951	20,838	Carver, Duxbury, East Bridgewater, Haiffax, Hanover, Hanson, Hingham, Hull, Kingston, Lakeville, Marion, Marshfield, Mattapoisett, Middeborough, Pembroke, Plymouth, Plympton,	47,876	1,246 10,717
Lexington,	. 782,850	106,908	Lakeville,	121,340	20,760
Lincoln,	. 511,588	66,154	Marion,	14,857	2,297 16,438
Lattieton,	521,986	63,043 31,916	Marshfield,	14,857 97,877	
LOWELL,	. 219,120 . 47,580	12,498	Mattapoisett,	78.492	13,096
Marthorough	431,667	59,902	Middleborough,	313,058	59,247
Maynard.	159,663	21,937	Pembroke,	65,930	11,664
Medford,	91,157		Tlymouth,	76,574	18,647
Melrose,	62,423	14,166	Plympton,	35,701 96,210	7,154 15,160
Natick,	210,950	25,375	Rochester,	82,558	9,126
Newton,	239,288	47,005	Rockland,	84,922	18,410
North Reading,	157,658	22,523	South Abington,	92,361	21,120
Pepperell,	236, 151	26,032	South Scituate,	75.478	16,273
1 . [7]	143,836	25,353 29,982	Warehan,	88,821	7,470
Reading,				140 707	27,919
Reading,	549,292		West Bridgewater,	140,797	
Reading,	. 249,292 . 149,325	17,434	West Bridgewater,	140,191	
Reading,	. 249,292 . 149,325 . 103,996	17,434 23,522	West Bridgewater,	140,191	
Reading, Sherborn, Shirley, Sombaville, Stoncham,	. 249,292 . 149,325 . 103,996 . 83,543	17,434 23,522 12,145			\$166.869
Reading, Shorborn, Shirley, Southartlle, Stoncham, Stow,	249,292 149,325 103,996 83,543	17,434 23,522 12,145 41,551	SUFFOLK.	665,561	\$166,869
Reading, Sherborn, Shirley, Somenville, Stonehum, Stow, Stow, Sadbury,	249,292 149,325 103,996 83,543 318,514 586,095	17,434 23,522 12,145 41,551	SUFFOLK.	665,561 488,470	\$166,869 104,612
Reading, Sherborn, Shirkey, Soutgetlle, Stonehan, Stow, Sadbury, Tewksbury,	249,292 149,325 103,006 83,543 318,514 586,095 285,678	17,434 23,522 12,145 41,551 70,516 37,734	SUFFOLK.  BOSTON	665,561 488,470 74,873	134,612 12,513
Reading, Sherborn, Shirley, Somenville, Stonehum, Stow, Stow, Sadbury,	249,292 149,325 103,906 83,543 348,514 586,095 285,678	17,434 23,522 12,145 41,551	SUFFOLK.	665,561 488,470	134,612

#### AGRICULTURAL PRODUCTS BY NAME — Continued. MILK — Concluded.

Counties, Cities, and Towns.	Gallons	Value	Counties, Cities, and Towns. Gallons	Value
WORCESTER.	15,877,245	\$2,156,617	WORCESTER - Con.	
Ashburnham,	148,009	19,715	Shrewsbury,	\$53,137
Athal	190,725	35,560	Southborough, 603,350	72,539
Auburn,	250,716	41,019	Southbridge, 156,158	25,212
Dunna	653,390	57,658	Spencer,	47,059
Paulin	246,209	25,375	Spencer,	53,346
Pholostopo	164,763	28,069	Sturbridge,	20,048
Bolton,	400,534	48,129		29,541
Bolton, Boylston, Brookfield, Charlton, Clinton, Dana, Donglas,	228,846	27,583	Templeton,	26,146
Brookfield.	209,806	37,023	Unton	24,776
Charles	352,569	52,890	Uxbridge	41,246
Clinton		11,725		43,074
Chitton,	58,909	6,570	Webster 91,409	19,415
Dana,	92,980	15,003	Westhorongh	67,574
Douglas,	247,139	33,732	West Boylston, 283,436	30,300
Dudley,	434,223	86,449	West Brookfield, 239,249	25,985
FITCHBURG,	188,509	36,931	Westminster, 182,967	28,085
Gardner,	423,333	65,656	Winchendon, 108,468	18,724
Grafton,	1 -0 0 -0	45,224	WORCESTER, 1,107,724	198,076
Grafton,	466,444	46,761	WORKERSTEIN, T. T. T. T. T. T. T. T. T. T. T. T. T.	
Harvard,	277,392	36,257		
Holden,		34,541		
Hubbardston,	. 278,468	36,330	RECAPITULATION.	
Laneaster,		38,465		
Leicester,		39,105		
Leominster, Lunenburg,	297,621	36,314	THE STATE. 72,528,628 \$	10,312,762
Lunenburg,	275,086	24,308	THE STREET	
Mendon,	165,817		Barnstable, 666,907	134,152
Milford,	184,391	36,803	Berkshire, 7,489,503	771,378
Millbury,	233,521	34,611	Bristol 4,417,436	744,787
	375,324	38,316	Bristol,	42,076
Northborough,		16,376	Essex, 6,853,303	1,106,092
Northbridge	109,245		Franklin, 5,147,410	651,190
North Brookfield,		34,272		683,197
Northbridge	158,484	14,565	Hampden, 5,046,248 Hampshire,	687,488
Oxford	153,142	28,634	Middlesex,	1,930,448
	112,021	14,322	Nantueket,	20,634
Petersham,	217,372	23,829	Norfolk,	739,473
Phillipston	93,814		Plymouth,	478,361
	344,180		Suffolk 665,561	166,869
Royalston, Rutland,	149,406		Suffolk,	2,156,617
	. 183,448	22,288	II Woreester	_,,

#### FOOD PRODUCTS.

#### MAPLE MOLASSES.

						For	SALE	For !	USE	AGGREGATES	
Counties, Co	TIES,	AND	Tow	INS.		Gallons	Value	Gallons	Value	Gallons	Value
BER	KSII.	IRE				5,716	\$5,470	6,5431/2	\$6,089	12,259½	\$11,559
Adams, Alford, Becket. Cheshire, Clarksburg, Dalton, Egremont, Florida, Great Barrington, Hancock, Hinsdade, Lanesborough, Lee, Mount Washington, New Ashford, New Marlborough, New Marlborough, Otis, Peru, Pittsfield,						120 545 618 -7 15 709 1 136 122 377 55 53 28 362 *96 -140 140 200 492 507 10	122 472 613 - 27 19 680 1 121 131 119 46 55 57 35 364 96 96 130 140 140 496 441 131	163 11 437 468 38 191 15 169 42 253 256 359 125 264 156 120 388 63 257 225 200 111 417 12 343	163 12 180 408 38 191 15 165 143 217 254 186 62 254 221 1205 111 3337 150	283 11 982 1,086 38 218 30 878 437 422 481 162 319 239 84 482 484 63 629 365 340 131 90032 850	252 11: 655: 1,088 3: 21: 3: 3: 46: 46: 17: 17: 11: 24: 48: 48: 48: 48: 58: 35: 35: 36: 36: 46: 47: 48: 48: 48: 48: 48: 48: 48: 48: 48: 48

#### PRODUCTS BY NAME.

## $\label{eq:agricultural products by name} \begin{subarray}{c} \textbf{AGRICULTURAL PRODUCTS BY NAME} -- \textbf{Continued.} \\ \textbf{MAPLE MOLASSES} -- \textbf{Continued.} \\ \end{subarray}$

G								For S	SALE	For	Use	AGGRE	GATES
Countie	s, C	ITIES	, ANI	р То	WNS.			Gallons	Value	Gallons	Value	Gallons	Value
BE	RKS	SHIR	Έ-	Con.									
Tyringham, . Washington,								135 90	\$130	256 60	\$262 61	391 150	\$392 151
West Stockbrid:	Ţe,	:	:	:	:	:	:	- 90	90	1	1	150	11
Williamstown, Windsor, .	٠				٠		•	430 317	430 279	315 550	315 452	745 867	745 781
.,		•	•	•	•	•	•		2.10	000	102	00.	
	J	ESSE	EX.					-	-	17	\$25	17	\$25
Rowley, West Newbury,	:	:	:	:	:	:	:	-	-	1 16	1 24	1 16	1 24
	$_{\mathrm{FR}}$	ANK	LIN	τ.				10,86612	\$9,851	8,089	\$7,574	18,95512	\$17,425
Ashfield, .								884	641	809	433	1,693	1,074
Bernardston, Buckland, .	:	•	:	•	•	•	:	416 804	372 785	148 290	133 268	564 1,094	505 1,053
Charlemont, .						:	:	126	102	213	204	339	306
Colrain, .	٠		•		٠			2,005	1,678	1,232	1,121	3,237	2,799
Conway, . Deerfield, .	:	:	:	:	:	:	:	264 47	256 56	357 219	334 269	621 266	590 325
Erving,					•			51	51	39	39	90	90
Gill, Greenfield, .	•	•	٠	•	•	•		1,5	100	35	35	35	35
Hawley, .	:		÷	:	:	:	:	115 604	108 538	23 405	$\frac{23}{376}$	138 1,009	131 914
Heath,								993	744	591	621	1,584	1,365
Leverett, . Leyden, .	٠		•	•	•	•	٠	178 903	177 885	165 333	$\frac{161}{280}$	343 1,236	338
Monroe, .	:	:	:	:	:	:	:	122	116	89	86	211	1,165 202
Montague, .								811/2	91	286	293	36712	384
New Salem, . Northfield, .	•	•	٠	٠	•	•	•	29 224	$\frac{32}{224}$	312	330 93	341 317	362
Orange, .	:	:	:	:	:	:	:	479	506	93 501	515	980	$\frac{317}{1,021}$
Rowe,								844	818	430	432	1,274	1,250
Shelburne, . Shutesbury, .	٠	•	•	•	•	•	•	653	653	566	563	1,219	1,216
Sunderland, .	:	÷	:	:	÷	:	:	212	216	75 290	75 301	75 502	75 517
Warwick, .								515	510	316	309	831	819
Wendell, . Whately, .	:	:	:	:	:	:	:	177 140	173 119	214 58	206 74	391 198	379 193
	HA	MP	DEN	ί.				1,554	\$1,427	1,82012	\$1,478	3,3741/2	<b>\$2,905</b>
Agawam, .								_	_	6	6	6	6
Blandford, .	•	•	•					689	653	399	355	1,088	1,008
Brimfield, . Chester, .	:	:	:	:	:	:	:	* 11 460	14 413	90½ 555	117 330	101½ 1,015	131 743
Chicopee, .								- 1	-	5	4	5	4
Granville, . Hampden, .	•	•	•	•	•	•	٠	92	92	238	201	330	293
Holland, .	:	:	:	:	:	:	:	1	1	33 20	14 24	34 20	45 24
HOLYOKE, .								-	-	3	3	3	3
Longmeadow,	•			•	•	•	•	1	10	1 1	1	1 1	1
Ludlow, . Monson, .	:	:	:	:	:	:	:	13 5	16 7	$\frac{17}{22}$	20 26	30 27	36 33
Montgomery,							:	-	-	331/2	33	331/2	33
Palmer, .	•	•	•	•	•	•		4 2	6 2	141/2 21	14 18	$\frac{181_{2}}{23}$	20 20
					•	:	:	277	223	287	204	564	427
Russell, . Tolland, .												12	15
Tolland, . Wales,	:	:	:	:	:			-	-	12	15		
Tolland, . Wales, Westfield, .		:	:	:	:	:		_	-	30	30	30	30
Tolland, . Wales,	i.	:	:	:	:	:		-					
Tolland, Wales, Westfield, West Springfield Wilbraham, .	•	: : : MPSI	: : : ::	: : : E.	:			-	-	30 6	30 6	30 6	30 6
Tolland, Wales, Westfield, West Springfield Wilbraham,	•	: : MPSI	: : : : :	: : : E.				7,709	\$6,553 -	30 6 27 3,802	\$3,506   \$3,506	30 6 27 11,511	\$10,059
Tolland, Wales, Wastfield, . West Springfield Wilbraham, .  Amherst, . Belchertown,	•	: : MPSI	: : : : :	E.				7,709	\$6,553 - 46	30 6 27 3,802 19 125	\$3,506 \$3,506 17	30 6 27 11,511 19 171	\$10,059 17 168
Tolland, Wales, Westfield, West Springfiel Wilbraham,  Amherst, Belchertown, Chesterfield,	•	MPSI	: шк	E.			:	7,709 	\$6,553 - 46 2,480	30 6 27 3,802 19 125 563	\$3,506 17 122 531	30 6 27 11,511 19 171 3,533	\$10,059 17 168 3,011
Tolland, Wales, Westfield, West Springfiele Wilbraham, Amherst, Beichertown, Chesterfield, Cummington, Easthampton,	•	MPSI	: ::::::::::::::::::::::::::::::::::::	E. :			:	7,709	\$6,553 - 46	30 6 27 3,802 19 125 563 1,052 19	\$3,506 17 122 531 992 18	30 6 27 11,511 19 171 3,533 2,540 19	\$10,059 \$10,059 17 168 3,011 2,347 18
Tolland, Wales, Westfield, West Springfield Wilbraham,  Amherst, Belchertown, Chesterfield, Cummington, Easthampton, Enfield,	•	MPSI	: ::::::::::::::::::::::::::::::::::::	E.				7,709 46 2,970 1,488	\$6,553 \$6,553 - 46 2,480 1,355	30 6 27 3,802 19 125 563 1,052 19 20	\$3,506 \$3,506 17 122 531 992 18 21	11,511 19 171 3,553 2,540 19 20	\$10,059 17 168 3,011 2,347 18 21
Tolland, Wales, Wales, West Field, West Springfield Wilbraham,  Amherst, Belchertown, Chesterfield, Cummington, Easthampton, Enfield, Goshen,	•	MPSI	: : : : : : :	E.				7,709 	\$6,553 \$6,553 46 2,480 1,355	3,802 19 125 563 1,052 19 20 141	\$3,506 17 122 531 992 18 21 151	30 6 27 11,511 19 171 3,533 2,540 19 20 263	\$10,059 \$10,059 17 168 3,011 2,347 18 21 273
Tolland, Wales, Wales, West Springfield, Wist Springfield Wilbraham,  Amherst, Belchertown, Chesterfield, Cummington, Easthampton, Enfield, Goshen, Granby, Greenwich,	•	MPSI	: :: :: :: :: ::	E. :				7,709 46 2,970 1,488	\$6,553 \$6,553 - 46 2,480 1,355	30 6 27 3,802 19 125 563 1,052 19 20	\$3,506 \$3,506 17 122 531 992 18 21	11,511 19 171 3,553 2,540 19 20	\$10,059 17 168 3,011 2,347 18
Tolland, Wales, Wales, Westfield, West Springfiele Wilbraham, Amherst, Belchertown, Chesterfield, Cunmington, Easthampton, Easthampton, Enfield, Goshen, Greenwich, Hadley,	•		: :: :: :: :: ::	E				7,709  46 2,970 1,488	\$6,553 \$6,553 46 2,480 1,355 - 122 - 29 1	30 6 27 3,802 19 125 563 1,052 19 20 141 5 32	\$3,506 \$3,506 17 122 531 992 18 21 151 5 33 11	30 6 27 11,511 19 171 3,533 2,540 19 20 263 5 56 15	30 6 27 \$10,059 17 168 3,011 2,347 18 21 273 5 62 12
Tolland, Wales, Wales, West Springfield, Wist Springfield Wilbraham,  Amherst, Belchertown, Chesterfield, Cummington, Easthampton, Enfield, Goshen, Granby, Greenwich,	•	MPSI	: :: :: :: :: :: :: ::	E				7,709  -46 2,970 1,488 -122 -24	\$6,553 46 2,480 1,355 122	3,802 19 125 563 1,052 19 20 141 5 32	\$3,506 27 \$3,506 17 122 531 992 18 21 151 5 33	11,511 19 17,1 3,533 2,540 19 20 263 5 56	\$10,059 \$10,059 17 168 3,011 2,347 18 21 273 56

## $\label{eq:agricultural products by name -- Continued.} \\ \text{MAPLE MOLASSES} -- \text{Concluded.}$

(lerner		a		/D				For	SALE	For	USE	AGGREGATES	
Counti	ES, C	CITIE	s, an	ътс	WNS.	•		Gallons	Value	Gallons	Value	Gallons	Value
11.7	MP	SIIII	RE —	- Con									
Plainfield.								1,183	\$1,023	453	\$314	1,636	\$1,33
Prescott, .	·	·	÷	:	:	:	:	15	15	80	78	95	⊕1,55 9:
Southampton,							·	8	10	ii	12	19	2
Ware,								4	5	24	39	28	4
Westhampton,								77	79	196	195	273	27
Williamsburg,								16	14	33	29	49	4
Worthington,	٠	٠	•	٠	٠		•	1,345	963	525	446	1,870	1,40
	мп	ODL	ESE	х.				6	\$6	47	\$46	53	\$55
Ashby,								-	-	15	15	15	1
Groton,	•	•		•		•	•		-	1	1	1	
Marlborough,		•	•	•	•	•	•	- 1	_	2	2	2	
Shirley, Stow.		•	•	•	•	•	٠	-		8	7	8	
Townsend,	:	:	:	:	:	:	:	6	- 6	17	17	23	2
	PL:	ҮМС	HTI	т.				250	\$250	30	\$30	280	\$28
Rochester, .	,	1 110		•				250	250	30	30	280	·
tochester, .	•	·	•	•	•	•	•	250	250	30	30	280	28
WORCESTER.							1,115	\$1,164	1,79832	\$1,854	2,9131/2	\$3,01	
Ashburnham,								152	151	25	25	177	17
Athol, Auburu, .	•	•	•	•	٠	•	•	3 25	3	118	117	121	120
Barre,	•	•	•	•	•	•	•	13	13	25 60	40 62	50 73	80
Boylston, .	•	•	•	•	•	•	:	10	19 []	00 2	2	2	';
Brookfield, .		•	:	÷	•	:		_	_ [	16	16	16	1
Charlton, .								3	3	3	2	6	1
Dana,								9	9	9816	96	10712	10
ardner, .							.	-	- []	23	20	23	2
lardwick, .		•			•	•	•	8912	76	1341/2	154	224	23
Iubbardston,	٠	•	•	•	•	•	•	167	179	190	217	357	396
Junenburg, . New Braintree,	•	•	•	•	•	•	.	- 1	- 11	6	6	6	
Northbridge,	•	•	•	•	•	•	.	$\frac{1}{2}$	3	18	20	18 2	20
North Brookfiel	a.	•	•	•	•	•		- 1	2	7	5	7	
Oakham, .	٠,	:	•	:	:	:	:	2	2	30	35	32	3
xford, .								Ξ [	<u> </u>	3	3	3	Ĭ.
axton, .								_	- !!	6	6	6	į.
etersham, .								5212	55	125	137	17732	19:
hillipston, .								33	30	102	89	135	119
rinceton, .		•					•	<del>-</del>		80	76	80	76
loyalston,	•	•	•	•	•	•	•	319	331	4401/2	436	7591/2	76
tutland, . Southbridge,	•	•	•	•	•	•	•	_	-	20 5	15	20	1
pencer, .	•	•	•	•	•	•	•		-	26	7 24	26	2
terling,	•	•	:	•	•	•		30	22	79	78	109	100
turbridge, .	:	:	:		:	:		5	-6	24	29	29	38
empleton,								_	_ i	4	5	4	
Varren, .								-	- 11	6	4	6	
Vest Boylston,							. 1	30	36	2	2	32	38
Vest Brookfield	,							, <b>-</b>	[]	12	13	12	13
Vestminster,							.	180	205	761/2	82	$256\frac{1}{2}$	283
Vinehendon,								-	-	311/2	31	311/2	3:

#### RECAPITULATION.

		тш	e si	ГАТ	Ε.				27,21612	\$24,721	22,1471/2	\$20,602	49,364	\$45,323
Berkshire,									5,716	5,470	6,5431/2	6,089	12,25932	11,559
Essex, .	٠			•	•	•	•			<del></del>	17	25	17	25
Franklin,									10,8661	9,851	8,089	7,574	18,95514	17,425
Hampden,									1,554	1,427	1,820%	1,478	3,37416	2.905
Hampshire,									7,709	6,553	3,802	3,506	11,511	10,059
Middlesex,									6	6	47	46	53	52
Piymouth,									250	250	30	30	280	280
Worcester,	•	•		٠	٠	٠	٠	٠	1,115	1,164	1,7981/2	1,854	2,9131/2	3,018

## $\label{eq:agricultural products by name} \begin{tabular}{ll} \textbf{AGRICULTURAL PRODUCTS BY NAME} -- \textbf{Continued.} \\ \textbf{MAPLE SUGAR.} \end{tabular}$

	For	SALE	For	USE	Aggr	EGATES
COUNTIES, CITIES, AND TOWNS.	Pounds	Value	Pounds	Value	Pounds	Value
BERKSHIRE.	110,568	\$10,927	76,125	\$7,589	186,693	\$18,516
Adams, Alford, Becket, Cleshire, Clarksburg,	6,045 100	627	515 70 5,935 510 200	62 9 595 50 20	551 70 11,980 610 200	68 9 1,222 56 20
Dalton, Florida, Hancock, Hinsdale, Lanesborough, Lee,	2,725 775 3,100 290	278 78 325 36	90 6,285 895 2,935 2,805 740	9 614 88 257 331 84	90 9,010 1,670 6,035 3,095 740	9 892 166 612 367 84
Lenox,	8,720 40	844 4	250 5,632 15	25 543 9	250 14,352 55	1,387 13
New Ashford, New Mariborough, North Adams, Otts, Peru, Pittsfield,	4,768 288 19,766 930 150	555 29 1,697 99	5,087 212 8,770 1,950 540	66 544 21 870 180 41	661 9,855 500 28,536 2,880 690	66 1,099 50 2,567 279 59
Richmond, Sandisfield, Saroy, Sheffield, Tyringham, Washington,	54,264 575 160 3,200 350	5,402 49 18 361 35	35 10,001 8,850 70 2,875 1,015	1,098 709 8 301	35 64,265 9,425 230 6,075 1,365	$\begin{array}{r} 4 \\ 6,500 \\ 758 \\ 26 \\ 662 \\ 141 \end{array}$
West Stockbridge, Williamstown, Windsor,	560 3,726	60 402	1,000 8,132	6 106 803	1,560 11,858	6 166 1,205
FRANKLIN.	104,420	\$11,039	132,302	\$12,526	236,722	\$23,565
Ashfield, Bernardston, Buckland, Charlemont, Colrain, Conway, Deerfield, Erving, Greenfield,	13,779 3,790 8,664 295 12,325 8,974 1,300 40	1,304 332 871 29 1,397 988 185	18,540 2,935 3,735 5,803 17,930 12,147 1,450 295 300	1,674 257 343 490 1,539 1,361 193 29	32,319 6,725 12,399 6,098 30,255 21,121 2,750 335 300	2,978 589 1,214 519 2,936 2,349 378 34 26
Hawley, Heath, Leverett, Leyden, Monroe, Montague, New Salem, Northfield,	10,110 8,988 7,846 1,502 1,390 4,013 130 226	1,028 844 932 152 139 398 15	11,285 13,531 3,642 7,435 2,200 3,965 342 420	933 1,306 416 709 209 462 42 42	21,395 22,519 11,488 8,937 3,590 7,978 472 646	1,961 2,150 1,348 861 348 860 57 65
Orange, Rowe, Shelburne, Shutesbury, Sunderland, Warwick, Wendell,	12,805 1,352 4,830 500 1,120	43 1,330 150 - 654 48 130	2,752 10,968 5,310 200 2,627 1,690 630	281 1,033 415 20 310 144 68	2,992 23,773 6,662 200 7,457 2,190 1,750	324 2,363 565 20 964 192 207
Whately,	201	53	2,170	224	2,371	257
Blandford, Brimfield, Chester, Granville, HAMI DEX.	23,635 22,452 10,700	\$9,234 2,223 2,342 997	35,034 11,855 25 12,208 5,452 20	\$3,281 1,136 3 1,176 495	136,716 35,490 25 34,660 16,152 20	\$12,515 3,359 3 3,518 1,492
Holyoke, Ludlow, Monson, Monson, Mongomery, Russell,	10 10 -	1 1 -	4 30 10 400 145	1 3 1 40 15	4 40 20 400 145	1 1 4 2 40 15
Tolland, Wales, Westfield, West Springfield, Wilbraham,	44,855 20 - - -	3,668 2 - - -	4,675 50 40 20 100	387 7 4 2 10	49,530 70 40 20 100	4,055 9 4 2 10
HAMPSHIRE.  Amherst,	161,834 405 -	\$15,697 64 -	66,679 570 108	\$6,473 76 25	228,513 975 108	\$22,170 140 25

#### MAPLE SUGAR - Concluded.

COUNTIES, CITIES, AND TOWNS.	For	SALE	For	USE	AGGRE	GATES
COUNTES, CITIES, AND TOWNS.	Pounds	Value	Pounds	Value	Pounds	Value
HAMPSHIRE - Con.						
Chesterfield. Cummington, Goshen, Granby, Huntington, Middlefield, Plainfield, Southampton, South Hadley, Ware, Westhampton, Westhampton, Williamsburg, Worthington,	31,303 15,575 6,350 16,316 26,754 6,691 - - 7,695 1,450 49,205	\$3,127 1,506 635 	10,830 10,580 8,240 5 6,935 5,610 8,345 200 50 10 2,430 3,337 9,429	\$1,074 977 938 1 603 542 735 20 2 2 239 330 909	42,223 26,155 14,590 5 23,251 32,364 15,036 200 50 10 10,125 4,787 58,634	\$4,200 2,480 1,570 2,133 3,250 1,350 20 998 480 5,500
MIDDLESEX.	-	_	46	\$7	46	\$7
Chelmsford,	-	-	16 30	2 5	16 30	
WORCESTER.	1,564	\$189	1,933	\$213	3,497	\$40
Ashburnham, Athol, Gardner, Hardwick, Hubbardston, North Brookfield, Petersham, Phillipston, Princeton. Royalston, Spencer, Sterling, Westminster, Winchendon,	75 - 306 25 - 100 1,058 - -	9 - 31 2 - 10 - 187 - -	178 70 - 12 75 170 33 1,020 150 10 115	18 7 2 10 17 4 108 18 1 13 15	75 178 70 306 25 12 75 270 33 2,078 150 10 115	245 118 245 119 118

#### RECAPITULATION.

тн	E SI	TAT:	E.		480,068	\$47,086	312,119	\$30,089	792,187	\$77,175
Berkshire, Franklin	:		:	:	 110,568 104,420 101,682 161,834 1,564	10,927 11,039 9,234 15,697	76,125 132,302 35,034 66,679 46 1,933	7,589 12,526 3,281 6,473 7 213	186,693 236,722 136,716 228,513 46 3,497	$18,516 \\ 23,565 \\ 12,515 \\ 22,170 \\ 7 \\ 402$

#### VINEGAR.

			~						For	SALE	For	Use	AGGRE	GATES
Co	UNI	TIES,	CITIE	s, an	то	WNS.			Gallons	Value	Gallons	Value	Gallons	Value
		BAR	rst	ABI	LE.				518	\$109	191	\$37	709	\$146
Chatham, Falmouth, Mashpee, Orleans, Wellfleet,	:	:	:	:	:	:	:	:	320 90 108	60 27 22	4 92 - 5 90	$\frac{1}{15}$ $\frac{1}{1}$ $\frac{1}{20}$	4 412 90 5 198	$\begin{array}{c} 1 \\ 75 \\ 27 \\ 1 \\ 42 \end{array}$
		BEI	RKS	HIR	Ε.				15,322	\$2,602	32,0191/2	\$6,489	47,34112	\$9,091
Adams, Alford, . Becket, . Cheshire, Clarksburg, Dalton, .		:	:	:	:	:	:	:	422 181 830 20 799	72 27 188 4 140	761 439 235 1,074 <sup>1</sup> 2 319 757	187 75 42 281 64 175	1,183 439 416 1,904 <sup>1</sup> / <sub>2</sub> 339 1,556	259 75 69 469 68 315

Counties, Cities, and Towns.	For	SALE	For	USE	AGGREGATES	
COUNTIES, CITIES, AND TOWNS.	Gallons	Value	Gallons	Value	Gallons	Valu
BERKSHIRE - Con.						
Sgremont,	. 432	\$78	651	\$130	1,083	\$20
Torida,	. 256 . 952	43 168	780 2,570	137 502	1,036 3,522	18
Hancock,	. 40	10	473	95	513	10
Hinsdale,	. 47	8	1,170	269	1,217	27
Lanesborough,	. 200	48	819	178	1,041	22
Lee	662	111 57	1,507	297 187	2,169 1,268	40 24
Monterey,	. 315	57	698	131	1,013	15
Mount Washington,	·	-	282	57	282	1 6
New Ashford,	. 2,179	24 227	90 2,595	18 499	205	7:
New Marlborough,	2,119	_	553	184	4,774 553	13
itis,	394	7.7	1,070	209	1,464	20
'eru,	. 55	7	367	61	422	(
Pittsfield,	2,029	367 37	1,430	$\frac{266}{191}$	3,459	63
Richmond,	. 160	198	1,006 2,271	369	1,166 3,565	2: 56
Savoy,	. 95	20	959	187	1,084	20
heffield	. 1,643	317	1,553	295	3,196	61
tockbridge,	. 571	116	1,394	374	1,965	49
Tyringham,	. 226	40	728 170	135 32	954 170	17
Washington,	108	20	1,691	405	1,799	4
Williamstown,	. 810	127	894	183	1,704	31
Windsor,	. 136	14	1,744	324	1,580	30
BRISTOL.	29,344	\$5,806	14,567	\$2,737	43,911	\$8,54
Acushnet,	. 3,816	600	484	82	4,300	65
Attleborough,	2,221	606	2,044	363	4,265	90
Berkley,	1,206	183	2,050 728	391	3,256	5
Dartmouth,	. 1,110	206 351	1,048	165 200	1,838	5
Easton,	2,062	687	317	50	3,219 2,379	73
Fairhaven	. 740	113	108	23	848	13
FALL RIVER,	. 544	96	10	2	554	2
Freetown,	1,044	124 122	900	170	1,944	29 36
Mansfield,	653	97	1,275	239 2	1,928 640	36
Norton,	110	21	1,142	206	1,252	2:
Raynham,	. 322	48	260	28	582	1 7
Rehoboth,	. 1,984	315	518	97	2,502	41
Seekonk,	2,007 1,025	343 169	1,619 358	306 63	3,626 1,383	64 29
Swansea,	3,297	540	788	164	4,085	76
l'aunton,	3,285	979	663	142	3,948	1,12
Westport,	. 1,117	206	245	44	1,362	28
DUKES.	160	\$29	287	\$67	447	\$9
Chilmark,	. 160	29	27 260	5 62	27 420	9
risoury,	. 100	29	200	02	430	,
ESSEX.	54,727	\$9,106	11,682	\$2,395	66,409	\$11,50
Amesbury,	1,742	269 413	199 1,645	45	1,941	31
Beverly,	. 2,227 . 1,530	330	1,645	299 37	3,872 1,705	36
Boxford,	. 2,288	383	598	117	2,586	50
Bradford,	. 2,945	496	794	162	2,586 3,739	6
Danvers,	3,041	547	\$58	128	3,599	6
Essex,	. 1,060 1,428	214 238	430	107 68	1,490	3:
GLOUCESTER,	1,630	255 255	312 370	76	1,740 2,000	30
Froveland,	. 2,150	362	527	91	2,677	43
Hamilton	. 460	94	50	10	510	10
HAVERHILL,	4,507	726	632	115	5,139	8-
lpswich,	. 1,682 80	296 20	293 80	69 20	1,975 160	36
Lynnfield,	295	71	159	35	454	10
Manchester,	. 1,170	135	180	36	1,350	17
Marblehead,	370	61	26	5	396	
Merrimac,	1,040	160	100	15	1,140	17
Middleton,	3,154 S90	537 167	237 103	42 21	3,391 993	57
Newbury,	2,210	338	50	12	2,260	35
North Andover,	. 2,210 5,705	766	332	52	6,037	81
l'eabody,		876	95	21	6,793	89

COUNTIE	s, Citi	ES AN	р То	WNG			For	SALE	For	Use	AGGRE	GATES
	, СПП	25, AS	D 10	was.			Gallons	Value	Gallons	Value	Gallons	Value
F	ESSEX	— Co	n.									
Rockport, . Rowley, .							549	\$103	400	400	540	\$108
Salisbury, .	: :	•	:	•		•	997 880	204 208	422 224	\$89 132	1,419 1,104	293 340
Saugus, .				·	÷		32	5	76	17	108	22
Swampscott,							765	115	-	-	765	115
Topstield, . Wenham, .		:	:	٠		•	1,085 445	345 78	2,365	508 4	3,450 465	853
West Newbury,	: :	÷	:	÷	:	:	1,681	289	330	73	2,011	$\frac{82}{362}$
	FRAN	KLIN	٧.				13,467	\$2,200	28,853,1 <sub>2</sub>	\$4,776	42,320½	\$6,976
Ashfield,							293	35	303	42	596	77
Bernardston, Buckland, .		•	٠	•			246	48 22	1,358	212	1,604	260
Charlemont.			•	٠	•	:	141 311	44	268 202	51 38	409 513	73 82
Colrain, .		i.	:	:	:	:	260	40	2,043	289	2,303	329
Conway, .							947	144	1,064	147	2,011	291
Deerfield,							594	115	4,695	817	5,289	932
Erving, Fill,				•		•	170	39	192	200	362	79
	: :	•	•	•	•	•	497 298	109 70	1,561 1,197	290 117	2,061 1,495	399 187
lawley, .	. :		:	:	:	:	156	28	476	71	632	99
Ieath,					÷		80	21	980	118	1,060	139
							168	25	174	25	342	50
Leyden, .							185	22	332	64	517	86
Monroe, . Montague, .		•	٠	٠	•	•	764	116	287	54	1,051 2,441	170
New Salem, .		•	•	•	•	:	1,261 887	$\frac{170}{162}$	1,180 1,753½	168 333	2,6401/2	338 495
Northfield, .	: :	÷	:	:	:	:	501	92	2,799	542	3,300	634
Orange, .					·	·	336	75	1,445	255	1,781	330
Rowe,							50	5	369	42	419	47
Shelburne, .			•	٠			537	167	839	178	1,376	345
Shutesbury, . Sunderland, .		•		•	•	•	80 212	9 37	1,291 1,131	$\frac{257}{156}$	1,371 1,343	$\frac{266}{193}$
Warwiek,	: :		•	:	•		423	71	1,135	227	1,558	298
Wendell, .					Ċ		808	135	407	73	1,215	208
Whately, .		•		٠	•		3,262	399	1,369	170	4,631	569
	HAMF	DEN	•				34,839	\$5,307	30,343	\$4,622	65,182	\$9,929
Agawam, . Blandford, .							2,423 2,094	477 263	1,118	$\frac{291}{182}$	3,541 3,421½	768 445
Brimtield, .		•	•	•	•	٠	2,863	387	1,327 1/4 683	101	3,546	488
hester, .		÷	÷	:	:	:	557	82	99012	106	1,547½	188
Chicopee, .							277	67	700	149	977	216
Franville, .							1,871	279	2,227	348	4,098	627
lampden, . Iolland, .		•	•	٠	•	٠	3,449	379	659	83	4,108	462 190
HOLYOKE, .		•	•	•	•	•	1,062 693	159 114	177 298	$\frac{31}{62}$	1,239 991	176
Longmeadow,		:	:	•	•	•	520	94	1,979	236	2,499	330
Ludlow, .							258	$\tilde{3}\tilde{2}$	339	45	597	77
donson, .							2,275	415	1,556	293	3,831	708
Montgomery, Palmer, .		•	•	٠	•	•	1,784	247	606	87	2,390	334
Russell, .		•	•	•	•	•	1,040 252	161 44	922 273	154 40	1,962 525	315 84
Southwick, .		:	•	:	•	:	816	112	1,990	249	2,806	361
PRINGFIELD,			·	·			1,212	185	1,016	179	2,228	364
Folland, .							221	49	435	67	656	116
Wales,				•	•	•	460	72	152	23	612	95
Westfield, . West Springfield.		•	•	•	•	•	3,438	543	9,917	1,419	13,355 6,375	1,962 1,007
Vilbraham,		:	:	:	:	:	$\frac{5,998}{1,276}$	946 200	377 2,601	61 416	3,877	616
F	IAMPS	HIR	E.				28,757	\$4,551	23,2881/2	\$3,514	52,0451/2	\$8,065
Amherst, .						.	2,447	429	1,708	281	4,155	710
Belchertown,							2,141	264	2,395	397	4,536	661
		•	•	•	٠	.	998	183	1,686	226	2,684	$\frac{409}{227}$
Chesterfield,		•	٠	٠	•		330 911	59 128	1,186 396	168 73	1,516 1,307	201
Chesterfield, Cummington,		•	:	:	:	.	100	14	342	48	442	62
Chesterfield, Commington, Easthampton, Enfield,		•			:	.	1,000	104	1,351	197	2,351	301
Chesterfield, Cummington, Easthampton, Enfield, Goshen,						- :	770	119	270	45	1,040	164
Chesterfield, Commington, Easthampton, Enfield, Joshen, Franby,		:	•			- 1		89	143	25		111
Chesterfield, Commington, Easthampton, Enfield, Hoshen, Franby, Freenwich,		:	:			.	635				778	114
Chesterfield, Cummington, Easthampton, Entield, Hoshen, Franby, Freenwich, Hadley,		:	:	:	:	:	835	60	937	155	1,272	215
Chesterfield, Cummington, Easthampton, Enfield, Joshen, Franly, Franly, Judley, Hadley, Hatfield,		:	:	:	:	:	835 225	60 34	937 743	155 109	1,272 968	$\frac{215}{143}$
Chesterfield, Cummington, Easthampton, Entield, Hoshen, Franby, Freenwich, Hadley,		:	:	:	:	.	835	60	937	155	1,272	215

	For	SALE	For	USE	AGGE	EGATES
Counties, Cities, and Towns.	Gallons	Value	Gallons	Value	Gallons	Value
HAMPSHIRE - Con.						
Pelham, Plainfield, Plainfield, Prescott, Southampton, South Hadley, Ware, Westhampton, Williamsburg, Worthington, MIDDLESEX.	540 182 5,359 1,122 3,411 1,259 2,201 1,209 821 98,453	\$200 812 186 511 160 337 182 120	1,241 ° 633 1,124 649 445 1,910 2,054 180 1,228	\$279 123 92 106 73 211 266 28 176	1,781½ 815 6,483 1,771 0,856 3,169 4,255 1,389 2,049 123,032	\$479 156 904 292 581 371 603 210 296
Acton,	1,680	274 5	222	31	1,902 30	305 5
Arlington, Ashiby, Ashiby, Ashibund, Ayer, Bedford, Belmont, Billerica, Boxborough, Boxborough, Borfington, Carlisle, Chelmsford, Concord, Dracat, Dunstable, Everett, Framingham, Groton, Holliston, Holliston, Hopkinton, Hudson, Lexington, Lincoln, Lincoln, Littleton, Lowell, Marlborough, Marlborough, Maynard, Welrose, Natick, Newton, North Reading, Pepperell, Reading, Sherborn, Shirley, Stow, Sudbury, Fewksbury, Fewksbury, Fewksbury, Fewsbornd, Fyngsborough, Wakfield, Wakfield, Wakford, Wakford, Wakford, Wakford, Wakford, Wakford, Wakford, Wayaland, Wakford, Wakford, Wakford, Wakford, Wakford, Wayaland, Wakford, Wayaland, Wakford, Wayland, Wakford, Wayland, Wayland, Wayland, Westford, Weston, Wilmington, Winchester,	851 1,985 95 875 100 360 1,099 2,810 2,104 1,913 100 2,525 1,416 1,140 4,040 4,040 4,040 4,040 4,040 4,040 1,224 2,680 1,224 2,680 1,140 1,140 1,255 1,410 1,140 1,255 1,410 1,140 1,255 1,410 1,140 1,255 1,410 1,140 1,255 1,410 1,140 1,255 1,410 1,140 1,255 1,410 1,140 1,255 1,410 1,140 1,555 1,410 1,140 1,555 1,410 1,140 1,555 1,410 1,555 1,555 1,410 1,555 1	3 166 299 191 121 20 20 20 217 1,663 216 425 80 13 63 342 290 247 1,663 722 131 263 722 131 263 722 131 263 722 131 263 722 131 263 722 131 263 722 131 263 722 131 263 722 131 263 722 131 263 722 131 263 722 131 673 673 673 673 673 673 673 673 673 673	456 548 510 40 	77 95 98 5 23 35 35 35 35 152 29 152 29 152 29 152 29 152 29 152 29 152 152 152 152 153 154 154 155 156 157 157 157 157 157 157 157 157 157 157	1,307 2,533 605 915 100 585 124 496 1,343 3,747 1,032 2,235 120 9,534 1,823 2,640 5,177 9,534 1,823 2,640 5,177 9,534 1,823 1,	243 394 1177 126 20 87 23 115 23 546 655 62,253 124 1,249
NORFOLK.	43,947	\$6,921	8,714	\$1,648	52,661	\$8,569
Bellingham, Braintree, Brookline, 2anton, 2ohasset, Dedham, Dover, Foxborough, Franklin, Holbrook, Medlield, Medway, Millis, Millis, Millon, Needham, Norfolk,	\$99 476 4,280 700 1,044 400 4,860 525 810 215 675 3,825 1,640 8,330 650 1,214	110 85 852 133 298 80 513 89 164 51 120 409 255 950 134 173	403 10 20 214 290 208 133 220 - 285 192 420 54 517	67 1 4 57 84 36 29 44 - 43 40 71 11 88	1,302 476 4,290 720 1,258 690 5,068 1,030 215 960 4,017 2,060 8,300 704 1,731	177 85 853 137 355 164 579 119 208 51 163 449 326 950 145 261

Counties, Cities, and Towns.	FOR SALE		For	USE	AGGREGATES		
Cocarmo, Chien, AND TOWAS.	Gallons	Value	Gallons	Value	Gallons	Value	
NORFOLK - Con.							
Norwood,	736	\$131	16	\$3	752	\$134	
Randolph,	5,665	970	135	29	5,800	999	
Sharon,	1,140 1,303	196 251	343 361	64 93	1,483 1,664	260	
Walpole,	600	97	198	93 31	798	344 128	
Wellesley,	450	67	1,837	272	2,287	339	
Weymouth,	730	146	- 1		730	146	
Wrentham,	2,810	617	2,858	581	5,668	1,198	
PLYMOUTH.	32,783	\$5,919	6,897	\$1,366	39,680	\$7,285	
Abington,	110	24	-	_	110	24	
Bridgewater,	826 760	142 218	225 104	39 18	1,051 864	181	
Carver,	350	71	507	110	857	236 181	
Duxbury,	597	142	415	79	1,012	221	
East Bridgewater,	515	87	55	9	570	96	
Halifax,	40	10	8	3	48	13	
Hanover,	700	175	80	16	780	191	
Hingham,	847 579	174 110	10 105	$^{2}_{31}$	857 684	176 141	
Kingston,	716	140	471	101	1,187	241	
Lakeville,	9,571	1,639	715	141	. 10,286	1,780	
Marion,	30	6	10	1	40	ī	
Marshfield,	1,245	237	511	117	1,756	354	
Mattapoisett,	100 8,877	25	85 933	18 179	185	1 690	
Pembroke,	40	1,460	101	26	9,810 141	1,639 34	
Plymouth,	2,135	345	726	145	2,861	490	
Plympton,	973	178	396	60	1,369	238	
Rochester,	405	94	569	87	974	181	
Rockland,	100	30	15	4	115	34	
Scituate,	$\frac{685}{407}$	139 76	300	55	985 407	194	
South Scituate,	1,265	229	11	3	1,276	$\frac{76}{232}$	
Wareham,	40	8	**	- 1	40	8	
West Bridgewater,	870	152	545	122	1,415	274	
SUFFOLK.	6,100	\$935	5,040	\$767	11,140	\$1,702	
Boston,	4,950	755	5,020	763	9,970	1,518	
Winthrop,	1,150	180	20	4	1,170	184	
WORCESTER.	121,939	\$18,710	54,40312	\$9,969	176,34212	\$28,679	
WORCESTER.	121,000	" /					
Ashburnham,	746	141	919	174	1,665	315 488	
Ashburnham,	746 1,477	141 237	1,47112	251	1,665 2,948½	488	
Ashburnham,	746	141		$251 \\ 69 \\ 284$	1,665 2,948 <sup>1</sup> / <sub>2</sub> 4,031		
Ashburnham, Athol, Auburn, Barre, Berlin,	$746 \\ 1,477 \\ 3,610 \\ 1,629 \\ 1,128$	141 237 467 226 185	$\begin{array}{c c} 1,471\frac{1}{2} \\ 421 \\ 1,762 \\ 1,420 \end{array}$	$\begin{array}{c} 251 \\ 69 \\ 284 \\ 255 \end{array}$	1,665 2,948½ 4,031 3,391 2,548	488 536 510 440	
Ashburnham,	746 1,477 3,610 1,629 1,128 12,490	141 237 467 226 185 1,184	1,471½ 421 1,762 1,420 339	251 69 284 255 62	1,665 2,948½ 4,031 3,391 2,548 12,829	488 536 510 440 1,246	
Ashburnham, Athol, Auburn, Barre, Berlin, Berlin, Blackstone, Bolton,	$746 \\ 1,477 \\ 3,610 \\ 1,629 \\ 1,128 \\ 12,490 \\ 2,380$	141 237 467 226 185 1,184 390	1,471½ 421 1,762 1,420 339 674	$251 \\ 69 \\ 284 \\ 255 \\ 62 \\ 115$	1,665 2,948½ 4,031 3,391 2,548 12,829 3,054	488 536 510 440 1,246 505	
Ashburnham, Athol, Auburn, Barre, Berlin, Blackstone, Bolton, Boylston,	746 1,477 3,610 1,629 1,128 12,490 2,380 2,615	141 237 467 226 185 1,184 390 390	1,471½ 421 1,762 1,420 339 674 888	251 $69$ $284$ $255$ $62$ $115$ $169$	1,665 2,948 <sup>1</sup> 2 4,031 3,391 2,548 12,829 3,054 3,503	488 536 510 440 1,246 505 559	
Ashburnham, Athol, Auburn, Barre, Berlin, Berlin, Blackstone, Bolton,	746 1,477 3,610 1,629 1,128 12,490 2,380 2,615 1,410	141 237 467 226 185 1,184 390	1,471) <sub>2</sub> 421 1,762 1,420 339 674 888 1,276	$251 \\ 69 \\ 284 \\ 255 \\ 62 \\ 115$	1,665 2,948½ 4,031 3,391 2,548 12,829 3,054	488 536 510 440 1,246 505	
Ashburnham, Athol, Athol, Auburn, Barre, Berlin, Blackstone, Bolton, Bolton, Grokfield, Dariton, Dana	746 1,477 3,610 1,629 1,128 12,490 2,380 2,615 1,410 1,595 1,520	141 237 467 226 185 1,184 390 390 246 273 224	1,471½ 421 1,762 1,420 339 674 888 1,276 1,775 439	251 69 284 255 62 115 169 227 315 67	1,665 2,948½ 4,031 3,391 2,548 12,829 3,054 3,503 2,686 3,670 1,959	488 536 510 440 1,246 505 559 473 588 291	
Ashburnham, Athol, Auburn, Barre, Berlin. Bellin. Blackstone, Bolton, Goylston, Trookfield, Charlton, Jana	746 1,477 3,610 1,629 1,128 12,490 2,380 2,615 1,410 1,895 1,520 490	141 237 467 226 185 1,184 390 246 273 224 106	1,471½ 421 1,762 1,420 339 674 888 1,276 1,775 439 271	251 69 284 255 62 115 169 227 315 67 50	1,665 2,94834 4,031 3,391 2,548 12,829 3,054 3,503 2,686 3,670 1,959 761	488 536 510 440 1,246 505 559 473 588 291	
Ashburnham, Athol, Auburn, Barre, Berlin, Blackstone, Bolton, Boylston, Brookfield, Dharlton, Dana, Douglas, Dudley,	746 1,477 3,610 1,629 1,128 12,490 2,380 2,615 1,410 1,895 1,520 490 1,558	141 237 467 226 185 1,184 390 390 246 273 224 106 218	1,471½ 421 1,762 1,420 339 674 888 1,276 1,775 439 271 1,379	251 69 284 255 62 115 169 227 315 67 50 228	1,665 2,94832 4,031 3,391 2,548 12,829 3,054 3,508 2,686 3,670 1,959 761 2,937	488 536 510 440 1,246 505 559 473 588 291 156 446	
Ashburnham, Athol, Atholn, Auburn, Barre, Berlin. Blackstone, Bolton, Goylston, Tookfield, Charlton, Oana, Oonglas, Oudley, 'TYCHBURG,	746 1,477 3,610 1,629 1,128 12,490 2,380 2,615 1,410 1,595 1,520 490 1,558 3,980	141 237 467 226 185 1,184 390 246 273 224 106 218 826	1,471½ 421 1,762 1,420 309 674 8SSS 1,276 1,775 439 271 1,379 527	251 69 284 255 62 115 169 227 315 67 50 228 113	1,665 2,94832 4,031 3,391 2,548 12,829 3,054 3,503 2,686 3,670 1,959 761 2,937 4,507	488 536 510 440 1,246 505 559 473 588 291 156 446	
Ashburnham, Athol, Auburn, Barre, Berlin, Blackstone, Bolton, Soylston, Srookfield, Charlton, Dana Douglas, Dudley, Fardher,	746 1,477 3,610 1,629 1,128 12,490 2,380 2,615 1,410 1,895 1,520 490 1,558 3,980 196	141 237 467 226 185 1,184 390 390 246 273 224 106 218 826 38	1,471½ 421 1,762 1,420 339 674 8SSS 1,276 1,775 439 271 1,379 527 321	251 69 284 255 62 115 169 227 315 67 50 228 113 57	1,665 2,94832 4,031 3,391 2,548 12,829 3,054 3,503 2,686 3,670 1,959 761 2,937 4,507 517	488 536 510 440 1,246 505 559 478 588 291 156 446 939	
Ashburnham, Athol, Atholn, Auburn, Barre, Berlin. Blackstone, Bolton, Goylston, Tookfield, Charlton, Oana, Oonglas, Oudley, 'TYCHBURG,	746 1,477 3,610 1,629 1,128 12,490 2,380 2,615 1,410 1,895 1,520 490 1,558 3,980 196 3,100	141 237 467 226 185 1,184 390 246 273 224 106 218 826	1,471½ 421 1,762 1,420 339 674 858 1,276 1,775 439 271 1,379 527 321 313	251 69 284 255 62 115 169 227 315 67 50 228 113	1,665 2,948)2 4,031 2,548 12,829 3,054 3,503 2,686 3,670 1,959 761 2,937 4,507 3,413 3,5556	488 536 510 440 1,246 505 559 473 588 291 156 446	
Ashburnham, Athol, Athol, Atholn, Atholn, Atholn, Auburn, Barre, Berlin, Berlin, Blackstone, Bolton, Bolton, Brookfield, Dariton, Dana, Douglas, Douglas, Dudley, Fitchburg, Fardner, Frafton, Lardwick, Lardwick, Lardwick,	746 1,477 3,610 1,629 1,128 12,490 2,380 2,615 1,410 1,520 490 1,558 3,980 1,96 3,100 1,748 382	141 237 467 226 185 1,184 390 390 246 273 224 106 218 826 38 598 266 69	1,471½ 421 1,762 1,420 339 674 858 1,276 1,775 439 271 1,379 527 321 313 1,808 682	251 69 284 255 62 115 169 227 315 67 50 228 113 57 122 329 135	1,665 2,948)2 4,031 3,391 2,548 12,829 3,054 3,503 2,686 3,670 1,959 4,507 4,507 4,507 3,413 3,556 1,064	488 536 510 440 1,246 505 559 473 588 291 156 446 939 95 720 595 204	
Ashburnham, Athol, Auburn, Barre, Berlin. Blackstone, Bolton, Boylston, Brookfield, Darlton, Dana, Donglas, Dudley, Tittelburg, Farfton, Iardwick,	746 1,477 3,610 1,629 1,128 12,490 2,380 2,615 1,410 1,895 1,520 490 1,588 3,980 1,748 3,980 1,748 382 1,645	141 237 467 226 185 1,184 390 390 246 273 224 106 218 826 38 598 266 69	1,471½ 421 1,762 1,420 339 674 858 1,276 1,775 439 271 1,379 527 321 313 1,808 682 2,255	251 69 284 255 62 115 169 227 315 67 50 228 113 57 122 329 135 427	1,665 2,948); 4,031 2,548 12,829 3,054 3,503 2,686 3,670 1,959 7,61 2,937 4,507 3,413 3,556 1,064 3,900	488 536 510 440 1,246 559 473 588 291 156 446 939 95 720 595 204 722	
Ashburnham, Athol, Auburn, Barre, Berlin, Blackstone, Bolton, Boylston, Brookfield, Charlton, Dana, Douglas, Dudley, Firchburg, Farduer, Frafton, Lardwick, Larvard, Lolden, Lolbardston,	746 1,477 3,610 1,629 1,128 12,490 2,615 1,410 1,895 1,558 3,980 1,558 3,190 1,714 382 1,645 1,521	141 237 467 226 185 1,184 390 390 246 273 224 106 218 826 38 598 266 69 295	1,471½ 421 1,762 1,420 339 674 858 1,276 1,775 439 271 1,379 577 321 313 1,809 682 2,255 855	251 69 284 255 62 115 169 227 315 67 50 228 113 57 122 329 135 427 158	1,665 2,948)2 4,031 3,391 2,548 12,829 3,054 3,503 2,686 3,670 1,959 761 2,937 4,507 5,17 3,413 3,556 1,064 3,900 2,176	488 536 510 440 1,246 505 559 473 588 291 156 446 939 95 720 204 722 399	
Ashburnham, Athol, Atholn, Atholn, Atholn, Atholn, Auburn, Barre, Berlin, Berlin, Blackstone, Bolton, Boylston, Brookfield, Charlton, Dana, Douglas, Douglas, Dudley, 'Tremburg, Bardner, Frafton, Iardwick, Iarvard, Iolden,	746 1,477 3,610 1,629 1,128 12,490 2,380 2,615 1,410 1,595 1,520 490 1,558 3,990 1,748 3822 1,645 1,321 1110	141 237 467 467 185 1,184 390 390 246 273 224 106 218 826 38 598 266 69 295 241 222	1,471½ 421 1,762 1,420 339 674 888 1,276 1,775 439 271 1,379 527 321 313 1,808 682 2,255 856 602	251 69 284 255 62 115 169 227 315 67 50 228 113 57 122 329 135 427 158 118	1,665 2,94832 4,081 3,391 2,548 12,829 3,054 3,503 2,686 3,670 1,959 761 2,937 4,507 517 3,413 3,556 1,064 3,900 2,176	488 536 510 440 1,246 505 559 473 588 291 156 446 939 95 720 595 204 722 399	
Ashburnham, Athol, Auburn, Barre, Berlin. Bellin. Blackstone, Bolton, Boylston, Brookfield, Charlton, Dana. Douglas, Dudley. Firefiber G, Fardner, Fratton, Lardwick, Laryard, Lolden, Lubbardston, Lancaster, Lackete, Lac	746 1,477 3,610 1,629 1,128 12,490 2,615 1,410 490 1,558 3,950 1,640 1,748 382 3,951 1,748 382 1,621 1,621 1,631	141 237 467 226 185 1,184 390 390 246 273 224 106 218 826 38 598 266 69 295 241 22 236	1,471½ 421 1,762 1,420 399 674 888 1,276 1,775 429 271 1,379 527 321 313 1,508 682 2,255 602 1,052	251 69 284 255 62 115 109 227 315 67 50 228 113 113 122 329 135 427 158 118 118	1,665 2,948)2 4,031 2,548 12,829 3,054 3,503 2,686 3,670 1,959 7,61 2,937 4,507 3,413 3,556 1,064 3,900 2,176 712 2,433	488 530 510 440 1,246 505 559 473 588 221 156 446 939 95 720 595 204 722 399 140 467	
Ashburnham, Athol, Atholn, Atholn, Atholn, Atholn, Atholn, Atholn, Atholn, Barre, Berlin, Blackstone, Bolton, Bolton, Boylston, Brookfield, Daration, Dana, Douglas, Douglas, Douglas, Firchburg, Firchburg, Firthon, Iardwick, Iarvard, Iolden, Iubbardston, Lancaster, Lecester, Lecominster,	746 1,477 3,510 1,629 1,128 12,490 2,380 2,615 1,410 1,595 1,520 490 1,520 490 1,748 3,950 196 3,950 196 1,748 3,100 1,748 1,621 1,621 1,621 1,632 1,645 1,321 1,485	141 237 467 467 185 1,184 390 390 246 273 224 106 218 826 38 598 266 69 295 241 222	1,47134 421 1,762 1,420 339 674 888 1,276 1,775 439 271 1,379 527 321 313 1,808 682 2,255 865 602 1,052 564	251 69 284 255 62 115 169 227 315 67 50 228 113 57 122 329 135 427 158 118	1,665 2,948); 4,031 2,548 12,829 3,054 3,503 2,686 3,670 1,959 761 2,937 4,507 5177 3,413 3,556 1,064 3,900 2,176 712 2,433 2,049	488 536 510 440 1,246 505 559 473 588 291 156 446 939 95 720 595 204 722 399	
Ashburnham, Athol, Athol, Atholn, Atholn, Atholn, Auburn, Barre, Berlin, Berlin, Blackstone, Bolton, Bolton, Bookfield, Dariton, Dana, Douglas, Douglas, Douglas, Oudley, Pitchburg, Fardien, Fardien, Hardwick, Harvard, Holden, Hubbardston, Lancaster, Leicester, Lecominster, Lunenburg, Mendon,	746 1,477 3,610 1,629 1,128 12,490 2,380 2,615 1,410 1,595 1,598 3,996 3,100 1,748 382 1,645 1,311 110 1,345 3,296	141 237 467 226 185 1,184 390 246 273 224 106 218 826 38 598 266 69 295 241 22 236 257 550 1,649	1,47134 421 1,762 1,420 339 674 8SSS 1,276 1,775 439 271 1,379 527 321 313 1,808 682 2,255 802 1,052 564 2,739 1,813	251 69 69 284 255 62 115 169 227 315 67 50 228 113 57 122 329 135 427 128 129 131 427 431 444	1,665 2,9483; 4,031 2,548 12,829 3,054 3,503 2,686 3,670 1,959 761 2,937 4,507 517 3,413 3,556 1,064 3,900 2,176 712 2,433 2,049 6,035 13,169	488 556 510 440 1,246 559 473 559 221 156 446 939 95 720 595 204 722 399 140 467 391 1,015	
Ashburnham, Athol, Atholn, Atholn, Atholn, Atholn, Auburn, Barre, Berlin. Blackstone, Bolton, Boylston, Brookfield, Dariton, Dana, Douglas, Douglas, Dudley, 'Tremburg, Farfton, Iardwick, Iarvard, Iolden, Io	746 1,477 3,610 1,629 1,128 12,490 2,330 2,615 1,410 1,595 1,520 490 1,558 3,950 1,748 3,100 1,748 1,321 110 1,381 1,485 1,326 11,457	141 237 467 226 185 1,184 390 390 246 273 224 106 218 826 38 296 69 295 241 22 236 257 550 1,649	1,471½ 421 1,762 1,420 339 674 888 1,276 1,775 439 271 1,379 527 321 313 1,809 682 2,255 855 602 1,052 564 2,739 1,813 1,123	251 69 284 255 62 115 169 227 315 67 67 67 50 228 113 57 122 329 135 427 118 231 134 465 344 181	1,665 2,9483; 4,031 2,548 12,829 3,054 3,503 2,686 3,670 1,959 761 2,937 4,507 517 3,413 3,556 1,064 3,900 2,176 712 2,433 2,049 6,035 13,169	488 530 440 1,246 505 559 473 588 221 156 446 939 95 720 595 204 467 391 140 467 391 1,015 1,933	
Ashburnham, Athol, Auburn, Barre, Berlin. Bellin. Blackstone, Bolton, Boylston, Brookfield, Charlton, Dana. Douglas, Dudley. Firefiburg, Fardton, Hardwick, Harvard, Lolden, Lubbardston, Lancaster, Leicester, Leominster, Lumenburg, Mendon, Milford, Milflodry, Milford, Milflbury,	746 1,477 3,610 1,629 1,128 12,490 2,615 1,520 490 1,588 3,988 3,988 1643 1,748 382 1,645 1,621 110 1,881 1,881 1,856 1,586 4,157 3,155	141 237 467 226 185 1,184 390 390 246 273 224 106 218 826 69 295 241 22 236 257 550 1,649 744	1,47134 1,762 1,420 1,420 339 674 8SSS 1,276 1,775 439 271 1,379 527 321 313 1,809 682 2,255 602 1,052 604 2,739 1,813 1,123 552	251 69 69 284 254 255 62 1159 227 315 67 50 228 113 57 122 329 135 427 427 138 428 131 444 465 344 181	1,665 2,948)2 4,031 2,548 12,829 3,054 3,503 2,686 3,670 1,959 7,61 2,937 4,507 3,413 3,556 1,064 3,900 2,176 712 2,433 2,049 6,035 13,169 5,880 3,707	488 556 510 440 1,246 559 473 588 291 156 446 939 720 595 204 722 29 140 407 301 1,013 1,903 925 441	
Ashburnham, Athol, Atholn, Atholn, Atholn, Atholn, Atholn, Auburn, Barre, Berlin, Berlin, Blackstone, Bolton, Bolton, Brookfield, Barkon, Dana, Douglas, Doudley, Fitchburg, Fration, Iardwick, Iarvard, Iolden, Iubbardston, Lancaster, Leicester, Lecominster, Lunenburg, Mendon, Milford, Millbury, New Braintree,	746 1,477 3,510 1,629 1,128 12,490 2,380 2,615 1,410 1,595 1,520 490 1,558 3,980 196 3,980 1,748 3,100 1,748 3,100 1,748 3,100 1,748 4,757 3,155 1,655	141 237 467 226 185 1,184 390 390 246 273 224 106 218 826 38 266 69 295 241 222 236 257 550 1,649 744 382 383 3843	1,47134 421 1,762 1,420 339 674 858 1,276 1,775 439 271 1,379 527 321 313 1,808 682 2,255 865 602 1,052 1,052 564 2,739 1,813 1,123 552 321	251 69 284 255 62 115 169 227 315 67 50 228 113 51 122 329 427 118 231 134 445 344 181 59 76	1,665 2,948); 4,081 2,548 12,829 3,054 3,508 3,670 1,959 1,959 4,507 4,507 517 517 3,413 3,556 1,064 3,900 2,176 2,133 2,049 6,035 13,169 5,880 3,707 1,976	488 550 440 1,246 550 550 473 588 221 156 446 939 95 720 204 204 207 207 407 301 1,015 1,903 925 441	
Ashburnham, Athol, Auburn, Barre, Berlin. Blackstone, Bolton, Boylston, Brookfield, Charlton, Dana, Donglas, Douglas, Dudley, Treffberg, Fardron, Iardwick, Iarvard, Iolden, Iubbardston, Lancaster, Lecester, Lounenburg, Gendon, Milford, M	746 1,477 3,610 1,629 1,128 12,490 2,380 1,410 1,895 1,520 490 1,558 3,990 1,748 3822 1,645 1,321 1,481 1,381 1,485 1,321 1,485 1,321 1,485 1,321 1,485 1,321 1,485 1,321 1,485 1,321 1,485 1,321 1,485 1,321 1,485 1,321 1,485 1,321 1,485 1,321 1,485 1,585 1,655	141 237 467 226 185 1,184 390 390 246 273 224 106 218 826 38 598 266 69 295 241 22 236 257 550 1,649 744 382 383 383 384 383 384 383 384 383 384 383 383	1,471;4 421 1,762 1,420 339 674 858 1,276 1,775 429 271 1,377 321 331 1,808 682 2,225 664 2,739 1,813 1,123 552 321 1,123 552 321 682	251 69 284 255 62 115 169 227 315 67 50 228 113 57 122 132 135 1427 158 118 231 144 545 344 181 59 76	1,665 2,948); 4,031 2,548 12,829 3,054 3,508 3,670 1,959 4,507 517 3,413 3,556 1,064 3,900 2,176 2,433 2,049 6,035 13,169 5,880 3,707 1,976 1,490	488 536 510 440 1,246 505 559 473 588 201 156 446 939 95 720 399 140 467 391 1401 1,015 1,993 925 441 4220	
Ashburnham, Athol, Athol, Atholn, Atholn, Atholn, Atholn, Atholn, Barre, Berlin Blackstone, Bolton, Bolton, Brookfield, Dariton, Dana Douglas, Doudley, Fitchburg, Frufton, Iardwick, Iarvard, Iolden, Ilubbardston, Lancaster, Leicester, Leominster, Lunenburg, Mendon, Milford, Millbury, Vew Braintree, Northborough, Northbridge,	746 1,477 3,610 1,629 1,129 12,490 2,380 2,615 1,410 1,595 1,590 490 490 1,748 3,193 1,615	141 237 467 467 185 1,184 390 296 213 224 106 218 826 38 266 69 295 241 222 236 241 225 257 550 1,649 744 382 383 106 295 295 295 295 295 295 295 295 295 295	1,47134 1,762 1,420 339 674 858 1,276 1,775 439 271 1,379 527 321 313 1,808 682 2,255 602 1,052 1,654 2,739 1,813 1,123 552 321 682 321 682 321 682 363	251 69 284 255 62 115 169 227 315 67 50 228 113 57 122 329 125 427 158 134 446 181 59 76 114 59	1,665 2,9483; 4,031 2,548 12,829 3,054 3,503 2,686 3,670 1,959 4,507 517 3,413 3,556 1,064 3,900 2,176 712 2,433 2,049 6,035 13,169 5,880 3,707 1,976 1,490 1,715	559 510 440 1,246 559 473 559 221 156 446 939 95 595 294 720 595 294 722 399 140 467 391 1,015 1,933 925 441 225 241 242 253	
Ashburnham, Athol, Atholn, Atholn, Atholn, Atholn, Auburn, Barre, Berlin Blackstone, Bolton, Soylston, Srookfield, Charlton, Dana, Douglas, Dudley, 'Tremburg, Farfton, Iardwick, Iarvard, Iolden, Iubbardston, Lancaster, Leicester, Leicester, Leominster, Lunenburg, Mendon, Millbury, Vew Braintree, Vorthbrough, Northbrough, Northbridge, North Brookfield,	746 1,477 3,610 1,629 1,128 12,490 2,380 2,615 1,410 1,595 1,520 490 1,558 3,990 1,748 3,990 1,748 3,100 1,381 1,485 1,321 1,381 1,485 1,321 11,356 1,355 1,355 1,355 1,355 1,355 1,355 1,355 1,355 1,355	141 237 467 467 185 1,184 390 390 246 273 224 106 218 826 38 296 69 295 241 22 236 257 550 1,649 744 342 343 106 257 277 297 297 297 297 297 297 297 297 29	1,47134 421 1,762 1,420 339 674 8SS 1,276 1,775 439 271 1,379 527 321 313 1,809 682 2,255 855 602 1,052 644 2,739 1,813 1,123 552 367 367 278	251 69 284 255 262 115 169 227 315 67 67 50 228 113 57 122 329 135 427 118 231 134 465 344 465 341 151 59	1,665 2,948); 4,031 2,548 12,829 3,054 3,503 2,686 3,670 1,959 4,507 517 3,413 3,556 1,064 3,900 2,176 2,433 2,049 6,035 13,169 6,035 1,149 1,715 1,490 1,715 663	488 550 510 440 1,246 505 559 473 588 221 156 446 939 95 720 595 204 467 722 399 140 467 331 1,015 1,933 925 441 424 220 238	
Ashburnham, Athol, Athol, Atholn, Atholn, Atholn, Atholn, Atholn, Barre, Berlin Blackstone, Bolton, Bolton, Brookfield, Dariton, Dana Douglas, Doudley, Fitchburg, Frufton, Iardwick, Iarvard, Iolden, Ilubbardston, Lancaster, Leicester, Leominster, Lunenburg, Mendon, Milford, Millbury, Vew Braintree, Northborough, Northbridge,	746 1,477 3,610 1,629 1,129 12,490 2,380 2,615 1,410 1,595 1,590 490 490 1,748 3,193 1,615	141 237 467 467 185 1,184 390 296 213 224 106 218 826 38 266 69 295 241 222 236 241 225 257 550 1,649 744 382 383 106 295 295 295 295 295 295 295 295 295 295	1,47134 1,762 1,420 339 674 858 1,276 1,775 439 271 1,379 527 321 313 1,808 682 2,255 602 1,052 1,654 2,739 1,813 1,123 552 321 682 321 682 321 682 363	251 69 284 255 62 115 169 227 315 67 50 228 113 57 122 329 125 427 158 134 446 181 59 76 114 59	1,665 2,9483; 4,031 2,548 12,829 3,054 3,503 2,686 3,670 1,959 4,507 517 3,413 3,556 1,064 3,900 2,176 712 2,433 2,049 6,035 13,169 5,880 3,707 1,976 1,490 1,715	559 510 440 1,246 559 473 559 221 156 446 939 95 595 294 720 595 294 722 399 140 467 391 1,015 1,933 925 441 225 241 242 253	

#### VINEGAR — Concluded.

Harmena	Cemer		. T				For	SALE	For	USE	AGGREGATES	
COUNTIES,	CITII	S, AS	(D I	WNS.			Gallons	Value	Gallons	Value	Gallons	Value
WORG	EST	ER-	– Co:	n.								
Petersham							1,772	\$313	848	\$188	2,620	\$50
Phillipston,							60%	100	842	114	1,540	21
Princeton,							1,387	126	3,753	453	5,140	60
Royalston, .							555	100	555	182	1,470	28
Rutland							843	155	429	79 .	1,272	23
hrewsbury,							475	74	599	118	1,074	19
outhborough							854	155	2,952	577	3,836	73
outhbridge, .						٠,	890	153	1,915	204	1,905	0.
pencer,								385	1,001	204	2,990	59
terling,							1,259	204	690	159	1,979	31
turbridge,							2,907	515	770	27.5	3,677	74
utton							5,698	872	291	53	5,989	9:
Cempleton,							192	61	1,194	146	1,386	20
pton							3,557	569	1,041	155	4,898	7:
xbridge,						- 1	4.244	655	340	83	4.584	7.4
Varren,							1,665	258	360	60	2,025	:31
Vebster							301	48	473	95	774	1-
Vestborough, .							5,139	6ri9	567	109	5,706	7.7
Vest Boylston, .							830	120	506	97	1.336	21
Vest Brookfield,							2,659	411	225	43	2,554	45
Vestminster, .							2,407	454	1,860	401	4,267	8.7
Vinchendon, .							416	63	304	58	720	12
VORCESTER, .					·		3.979	712	1,483	233	5,462	94

#### RECAPITULATION.

	THE	E ST	ГАТ	E.		480,356	\$77,098	241,165	\$43,148	721,521	\$120,246
Barn-table,						518	109	191	37	709	146
						15,322	2,602	32,0191,1	6,489	47,0414	9,091
						29,344	5,806	14,567	2,737	43,911	5,543
Dukes, .						 160	29	297	67	447	96
Essex, .						 54,727	9,106	11,682	2,395	66,409	11.501
Franklin,						13,467	2,200	25,5531	4.776	42,3201;	6,976
						34.839	5,307	30,343	4.622	65.152	9,929
Hampshire,						28,757	4.551	23,28814	3.514	52,04513	5,065
Middlesex.						98,453	14,9 3	24,879	4,761	123,332	19,664
Norfolk,						43,947	6,921	8.714	1.648	52,661	\$,569
Plymouth,						 32,783	5,919	6,897	1.366	39,680	7,285
Suffolk.						 6.100	935	5.040	767	11,140	1.702
Worcester,						121,939	18,710	54,40312	9,969	176,3421.	28,679

#### LIQUORS AND BEVERAGES.

#### CIDER.

[The eider returned as a product of the farm is usually made for the farmer at a eider mill, and will be, necessarily, included in the returns of eider mills, under "Liquors: malt, distilled, and fermented," in the volume on Manufactures.]

(1			1		- 10-				For	SALE	FOR	USE	AGGREGATES	
Cot	NT	ies, (	ITIES	-, AN	D 10	WNS.			Gallons	Value	Gallons	Value	Gallons	Value
		BAR	NST	'ABI	LE.				3,224	\$727	1,457	\$217	4,681	\$944
Barnstable,									155	17	113	17	268	34
Bourne,									1,810	435	- 1	- '	1,810	435
Eastham,									100	20	125	22	225	4:_
Falmouth,								. '	385	95	594	71	979	166
Mashpee,									-	- 1	40	10	40	10
Orleans.									- 1	-	25	5	25	5
Sandwich,									520	96	50	11	570	107
Wellfleet,	٠	٠	•	٠	٠	٠	٠	٠	254	64	510	81	764	145
		BEI	RKS	HIR	E.				233,071	\$11,862	431,402	\$19,429	664,473	\$31,291
Adams.									10,633	719	7,371	447	18,004	1,166
Alford, .									583	24	10,528	505	11.111	529
Becket,.									9,540	392	14,607	536	24,147	925
Cheshire,									15,330	818	13,534	584	29,164	1,402
Clarksburg,									3,034	196	3,173	208	6,207	404
Dalton, .									14,383	803	8,965	454	23,348	1.257
Egremont,									10,850	343	10,168	443	21,018	786

CIDER — Continued.

Converge	Cimire		тол	mese o			For	SALE	For	USE	AGGRE	GATES
Counties,	CITIES	s, ANI	> 101	WNS.			Gallons	Value	Gallons	Value	Gallons	Value
BERI	smr	E-	Con									
Florida							2,082	\$188	847	\$66	2,929	\$254
Great Barrington, Hancock,		•	٠		٠		10,491	429	27,604	1,107 227	38,095	1,536
Hinsdale,		•		•	•		5,031 8,205	262 361	5,384 12,720	655	10,415 20,925	489 1,016
Lanesborough, .		:	:	:			11,080	473	18,554	847	29,634	1,320
Lee,							5,695	241	27,133	988	32,828	1,229
Lenox							5,852	360	13,993	817	19,845	1,177
Monterey, Mount Washington			•	•	•		2,144	84	10,717	448	12,861	532
Nount Washington	1, .	•	•	•		•	6.780	431	1,170 4,682	52 304	1,170 11,462	52 735
New Ashford, New Marlborough		•	•	•	•	•	16,303	575	48,543	1,812	64,846	2,387
North Adams, .				·	·		1,786	137	4,485	330	6,271	467
Otis,							3,136	132	13,236	440	16,372	572
Peru Pittsfield, Richmord,						•	5,483	180	2,526 19,771	85	8,009	265
Pittsneld,		•	•	•		•	19,322	1,407	19,771	1,044	39,093 16,522	2,451
Sandistield		:	•	•	•	•	6,040 14,139	306 676	10,482 23,858	519 881	37,997	825 1,557
				:			2,390	130	5,869	320	8,259	450
Shetheld,					·		9,785	369	18,830	634	28,615	1,003
Stockbridge, .							2,159	87	7,320	448	9,479	535
Tyringham,							5,592	259	14,458	482	20.050	741
Washington,		•	٠		•	•	3,440	127	10,356	411	13,796	538
Williamstown	, .	•	•	•	•	•	1,621	97 1,140	22,574 21,759	1,233 1,313	24,195 39,312	1,330 2,453
Savoy, Shetheld, Stockbridge, Tyringham, Washington, West Stockbridge Williamstown, Windsor,			:	:	:		17,553 2,609	1,140	15,885	789	18,494	2,4no 905
								510 525	110.005	\$14.0FF	050 000	500.010
	BRIST	OL.					109,839	\$12,565	142,827	\$14,277	252,666	\$26,842
Acushnet, Attleborough, .		•		•	•	•	9,088 10,657	1,409 1,610	1,755	253 1,189	10,843 20,395	1,662 2,799
		•	•			•	3,030	280	9,738 10,739	876	13,769	1,156
Berkley, Dartmouth,		Ċ	:	:	:	:	6,676	631	6,747	621	13,423	1,252
Dighton,							2,623	244	9,066	756	11,689	1,000
Easton,							1,236	133	7,967	760	9,203	893
Fairhaven,	•			•			11,417	1,173	431	42	11,848	1,215
FALL RIVER, .		•	•	•	•	•	7,742	802	3,842	386	11,584	1,188 2,189
Freetown, Mansfield		•	•	•	•	•	11,926 720	1,951 108	1,692 3,857	238 651	13,618 4,577	759
NEW BEDFORD, .	:	•	•			•	276	23	265	21	541	44
Norton,			Ċ				100	12	5,257	836	5,387	848
Raynham,							699	66	8,348	801	9,047	867
Rehoboth,							12,398	1,078	16,518	1,491	28,916	2,569
Scekonk,	•	•		•	•		5,344	582	12,458	1,280	17,802	1,862
Somerset, Swansea,				•	•	•	3,017 7,229	323 784	2,086 13,223	216 1,180	5,103 20,452	539 1,964
TAUNTON,	:		:		:	•	11,864	967	14,149	1,158	26,013	2,125
Westport,							3,797	389	14,659	1,522	18,456	1,911
	DUK	ES.					135	\$20	1,136	\$212	1,271	\$232
Chilmark,							5	1	223	42	228	43
Tisbury,	•	٠		٠	٠	٠	130	19	913	170	1,043	189
	ESSI	EX.					266,782	\$25,674	151,245	\$16,037	418,027	\$41,711
Amesbury,							1,834	221	909	107	2,743	328
Andover,							12,009	1,237	13,206	1,577	25,215	2,814
Beverly,	•		٠	•		•	3,848	406	4,017	448	7,865	854 1,608
Boxford, Bradford,		•	•	•	•	•	10,583	1,080	4,984	528 217	15,567 18,397	1,608
Danvers	•	•	•	•	•	•	16,259 8,158	1,689 850	2,138 3,897	376	12,055	1,226
Essex,	:	:				:	2,721	274	2,391	256	5,112	530
Georgetown, .							12,923	1,296	4,613	481	17,536	1,777
GLOUCESTER, .							7,254	833	2,418	352	9.672	1,185
Groveland,		•	•	•	•	•	6,946	730	4,275	439	11,221	1,169
Hamilton, HAVERHILL, .		•	•	٠	•	•	1,065	1 685	7,349	744 685	11,414 21,474	1,145 2,370
Ipswich,		•	:	•	•	•	14,746 5,758	1,685 589	6,728 6,513	688	12,271	1,277
LAWRENCE,		:	:	:	:	:	730	73	1,634	156	2,364	229
LYNN,					·	·	.50	-	44	5	44	5
Lynnfield,							250	38	1,510	182	1,760	220
Manchester,							4,204	420	1,315	145	5,519	565
Marblehead, .							1,068	164	603	67	1,671	231
	•	•	•	•		•	3,120	307	3,374	296	6,494	603 2,483
Merrimac,		•	•	•	•	٠	14,775	1,216	15,449	1,267 4	30,224	2,450
Methuen,			•	•	•	:	1,410 20,789	137 1,546	7,776	1,121	1,452 28,565	2,667
Methuen, Middleton,	•											
Methuen, Middleton,	•		•	•	•		1 100	218		682	5.947	900
Methuen, Middleton,		:	:	:	:	:	1,400 29,725	218 2,375	1,547 14,596	682 1,248	5,947 44,321	90 3,62

CIDER — Continued.

		ron:	SALE	For	Use	.\GGRE	GATES
Counties, Cities, and Towns.	-	Gallons	Value	Gallons	Value	Gallons	Value
ESSEX — Con.							
Peabody. Rockport. Rowley. SaleM. Salisbury. Saugus. Topsfield. Wenham. West Newbury.		38,960 1,330 8,209 325 5,199 150 6,086 4,100 17,758	\$3,896 123 846 37 702 18 514 197 1,646	3,494 1,490 9,508 597 1,534 968 8,717 5,008 5,301	\$435 120 959 75 222 110 875 586 593	42,454 2,820 17,807 922 7,033 1,118 14,503 9,108 23,059	\$4,241 243 1,796 112 924 125 1,389 783 2,209
FRANKLIN.		230,782	\$12,624	316,684	\$15,477	550,466	\$28,101
Ashfield, Bernardston, Buckland, Charlemont, Colrain, Conway, Deerfield, Erving, Gill, Greenfield, Hawiey, Heath, Leverett, Leyden, Monroe, Montague, New Salem, Northfield, Orange, Rowe, Shelburne, Shelburne, Shutesbury, Sunderland, Warwick, Wendell, Whately,		6.793 13,145 12,004 18,075 21,658 8,683 2,669 10,751 12,240 8,608 3,170 16,293 5,088 2,584 8,571 10,475 8,605 12,456 4,841 11,666	314 608 658 551 450 1,254 1,254 1,257 140 532 661 182 121 1,575 1,575 257 259 259 259 482 259 482 37 303 389 490 490 490 490 490 490 490 49	12,437 19,439 9,148 6,639 21,179 9,562 29,159 5,297 11,698 11,091 5,916 9,196 6,619 3,530 18,474 9,642 26,514 21,517 9,318 6,531 8,577 8,641 7,557 7,405 33,433	444 444 447 274 841 1739 207 504 572 219 310 504 315 171 1784 412 21,496 1,024 133 500 143 500 143 500 143 500 500 500 500 500 500 500 500 500 50	19,230 23,554 21,452 14,159 39,255 31,220 37,542 7,966 22,449 9,614 12,366 23,068 11,957 6,114 20,615 20,115 20,117 41,372 21,774 11,372 20,225 9,254 12,915 9,254 12,915 9,254 12,915 9,254 12,915 13,979 44,999	758 1,052 1,105 625 1,206 1,716 2,290 446 1,096 1,233 381 401 2,179 655 274 1,186 750 2,017 1,387 1,694 480 872 2,112
HAMPDEN.		410,206	\$23,035	366,080	\$20,63S	776,286	\$43,723
Agawam. Blandford, Brimfield, Chester, Chicopee, Granville, Hampden, Holland, Hollyoke, Longmeadow, Ludlow, Monson, Montgomery, Pulmer, Russell, Southwick, Springfield, Wales, Westfield, Westfield, West Springfield, Wilbraham,		22,221 10,355 8,393 12,229 12,049 26,326 21,419 36,326 28,550 47,701 13,295 29,667 29,667 3,797 17,557 12,340 14,732 14,732 14,732 14,732 10,643	1,493 + 456   645   550   937   1,110   1,723   1,012   609   1,739   2,519   733   1,0-50   588   1,617   949   948   2,602   783	21.087 15.508 21.584 10.573 7.445 26.658 14,955 5.940 22,754 20.995 23,956 9.228 22,524 15,234 10.857 18,147 10.274 43,184 12,077 23,619	1,766 743 1,255 498 529 1,144 775 3661 473 1,121 1,254 1,190 553 1,563 283 1,563 283 1,663 283 283 283 283 283 283 283 283 283 28	43,005 25,906 29,977 22,703 20,000 48,077 51,251 5,418 20,403 36,047 49,475 70,827 21,540 43,191 14,787 49,001 14,787 49,001 21,575 22,014 56,809 34,202	3,264 1,199 1,944 945 1,466 2,254 2,486 527 1,485 1,829 2,993 3,718 1,316 2,652 817 984 3,658 3,412 2,017
HAMPSHIRE.		314,578	\$18,019	260,830	\$12,600	575,408	\$30,619
Amberst, Belehertown, Chesterfield, Cummington, Easthampton, Eaffield, Goshen, Granby, Grenwich, Hadley, Hatfield, Huntington, Middlefield,		15,814 51,182 8,374 1,624 38,001 3,725 4,689 9,164 4,592 1,390 9,582 16,585 350	946 2,822 461 167 2,299 210 460 579 233 87 345 1,003 21	28,765 43,575 11,598 5,332 5,552 7,848 5,570 6,489 3,833 15,168 13,032 10,924 3,842	1,403 1,908 441 222 550 356 270 409 205 863 555 646	54,579 97,757 19,972 6,956 44,853 11,573 10,229 15,653 8,425 16,558 22,614 27,509 4,192	2,340 4,730 902 359 2,540 566 730 988 438 950 930 1,649 213

 ${\bf CIDER-Continued.}$ 

Companies Companies Towns	For	SALE	For	USE	AGGRE	GATES
COUNTIES, CITIES, AND TOWNS.	Gallons	Value	Gallons	Value	Gallons	Value
HAMPSHIRE - Con.						
NORTHAMPTON,	17,811	\$1,120	9,460	\$585	27,271	\$1,705
Pelham,	4,161 5,324	163 168	12,929 4,132	485 144	17,090 9,456	64S 312
Prescott,	8,877	405	8,579	359	17,756	764
Southampton,	17,195	1,350	4,472	290	21,667	1,640
South Hadley,	12,308 32,663	1,668	18,518 11,724	1,126 651	31,126 44,387	2,015 2,319
Westhampton,	7,315	440	4,554	267	11,869	707
Williamsburg,	25,792	1,336	6,792	373 270	32,584	1,709
Worthington,	15,060	847	7,242	210	22,302	1,117
MIDDLESEX.	245,932	\$22,559	203,244	<b>\$18</b> ,205	449,176	\$40,764
Acton,	5,606 865	388 96	3,276	219 5	8,882 905	607 101
Ashby,	4.368	410	5,330	400	9,698	810
Ashland,	4,114	476	2,691	289	6,805	765
Ayer,	432	28 406	947 2,805	84 271	1,379 6,965	$\frac{112}{677}$
Belmont,	$\begin{array}{cccccccccccccccccccccccccccccccccccc$	1,849	40	5	22,721	1,854
Billerica,	3,570	356	2,742	281	6,312	637
Boxborough,	5,608	598	1,952	$\frac{2}{254}$	7,560	85
Carlisle,	8,127	706	4,593	371	12,720	1,077
'helmsford,	12,106	936	4,609	347	16,715	1,28
oneord,		200	1,460	143	3,718	343 2,220
Oracut	13,578 7,787	1,064 559	14,078 10,261	1,156 750	27,656 18,048	1,30
Everett	200	20	213	26	413	4(
Framingham,	13,017	1,815	3,806	353	16,823	2,168
roton,	6,250 2,040	562 164	10,479 253	962 19	16,759 2,293	1,52- 183
lopkinton,	14,394	1,548	5,869	718	20,263	2,26
Hudson,	640	73	836	80	1,476	15
Lexington,	12,694	1,259	5,183	534 366	17,877	1,793 909
Lincoln,	8,392	543	3,942 1,921	93	12,334 1,921	98
Lowert,	1,592	126	4,378	430	5,970	55€
Malden,	1 400	140	440	$\frac{44}{525}$	440	665 665
Marlborough,	1,400	140 3	5,698 640	38	7,098 688	41
Medford,		_	144	13	144	13
Melrose,	-	-	1,329	135	1,329	133
Natick,	. 940 3,082	22 400	$\frac{44}{701}$	3 110	984 3,783	25 510
North Reading,	2,436	326	12,922	1,397	15,358	1,72
Pepperell,	1,371	95	11,332	723	12,703	818
Reading,	2,580 7,380	$\frac{256}{746}$	2,887 1,943	297 199	5,467 9,323	555 943
Sherborn,	3,726	354	6,276	624	10,002	978
OMERVILLE,	. 200	33	40	4	240	37
Stoneham,	. 997	95	882	87	1,879	185 648
Stow,	6,540 ( 1,223	539 164	1,609 14,463	109 1,437	8,149 15,686	1,60
Tewksbury,	4,093	347	5,086	427	9,179	77-
l'ownsend,	5,842	582	5,244	513	11,086	1,09 1.21
Tyngsborough,	. 12,142 . 936	790 93	6,176 1,160	426 116	18,318 2,096	1,21
Wakefield,	3,949	394	1,208	136	5,157	530
Watertown,		-	195	20	195	20
Wayland,	1,705	161	4,452	434	6,157	59.
Westford,	. 17,966 4,936	1,413 531	13,138 2,743	871 285	31,104 7,679	2,28 81
Wilmington,	1,716	173	7,066	693	8,782	86
Winchester,	2,897	358	1,721	173	4,618	531
Woburn,	3,318	362	1,961	208	5,279	570
NORFOLK.	79,032	\$8,895	69,074	\$8,161	148,106	\$17,056
Bellingham,	5,734	575	4,279	474	10,013	1,049
Braintree,	2,604	368	165	23	2,769	391
Brookline,	1,000	140 776	340 4,076	39 488	1,340 9,630	$\frac{179}{1,264}$
Canton,	5,554 $2,622$	776 284	1,235	198	3,857	48
Dedham,	16,543	2,037	3,348	437	19,891	2,474
Dover,	2,857	354	3,883	613	6,740	965
Foxborough,	0.000	157 384	1,768 5,414	209 686	3,210 8,667	366 1,070
Franklin,	942	175	155	31	1,097	206
		-	160	24	160	24

#### PRODUCTS BY NAME.

### AGRICULTURAL PRODUCTS BY NAME—Continued.

 ${\bf CIDER-Continued}.$ 

Commence Commence Management	Fe	R SALE	For	USE	AGGRE	GATES
COUNTIES, CITIES, AND TOWNS.	Gallons	Value	Gallons	Value	Gallons	Value
NORFOLK - Con.						
Medfield,	. 3,47	2 \$347	2,645	\$221	6,117	\$568
Medway,	: 40	0 45	1,492 1,020	204 102	1,492 1,420	204 147
dillis,	11,78		628	67	12,408	141
Needham,	. 35		730	104	1,087	156
Sorfolk,	1,49	$\begin{bmatrix} 2 & 181 \\ 0 & 149 \end{bmatrix}$	4,263 2,179	438 326	5,755 3,189	619 475
Quincy,	. 57	8 72	- 1	- (	57.5	72
Randolph,	3,03		2,637 6,797	339 642	3,284 9,827	459 948
Sharon,	3,50		5,944	759	9,748	1,282
Walpole,	2,21		3,873	392	6,091	615
Wellesley,	1,14	$\begin{bmatrix} 2 & & 127 \\ 3 & & 162 \end{bmatrix}$	414 430	52 53	1,556 1,583	179 215
Wrentham,	5,39		11,199	1,240	16,597	1,573
PLYMOUTH.	91,03	6 \$10,016	56,561	\$6,464	147,597	\$16,480
Abington,	. 52		763	111	1,257	190
Bridgewater,	2,86	8 346	5,243 1,303	559 145	8,105 ± 3,891 ±	\$54 491
Carver,	. 70	0   89	3,450	393	4,150	452
Duxbury	37		4,974 1,593	592 156	5,349 3,207	657 2 <b>7</b> 2
Halifax,		5 5	4,453	606	4,498	611
Hanson,	3,43	2 454	2,430 1,954	252 227	2,430 5,386	252 681
Hingham,	. 85	5 122	398	39	1,283	161
Kingston,	1,91	4 294	1,403	250	3,317	511
Lakeville,	24,70	7 2,313 0 27	3,340 955	364 92	28,047 1,225	2,677
Marshfield,	. 3,83	3 415	3,239	368	7,092	784
Mattapoisett,	1,66		1,294 6,618	129 718	2,954 26,153	283 2,810
Pembroke	2.39	0 410	1,835	151	4,225	591
Plymouth,	3,14	0 493	830	124	3,970	617
Plympton,	2,17	6 264 8 743	2,748 1,048	342 130	4,924 8,686	606 573
Rockland,	. 16	38	141	27	305	65
Scituate,	2,12 2,14	$\begin{array}{ccc} 2 & 296 \\ 1 & 268 \end{array}$	3,281	341 88	5,403 2,932	637 356
South Scitnate,	3,13	2 278	187	16	3,319	294
Wareham,	. 68		670	73	1,359	142 432
West Bridgewater,	2,78	291	1,320	141	4,100	405
SUFFOLK.	10,37		531	\$100	10,901	\$1,647
Boston,	10,10	00 1,512	475 56	96 4	10,575 56	1,608
Winthrop,	. 2	0 35	-	-	270	35
WORCESTER.	383,56	\$32,585	482,570	\$38,465	866,135	\$71,050
Ashburnham,	3,49		7,491 16,171	679 850	10,987 23,531	998 1,385
Aulurn,	5	51	5,671	388	6,206	439
Barre,	7,35		16,950	1,087	24.287	1,831
Berlin,	1,67		3,109 1,284	397 145	4.781 11,566	530 1,217
Bolton	3,00	99 399	4,958	446	7,967	845
Boylston,	. 14,19 2.51		3,592 10,874	327 917	17,787 13,384	1,730 1,134
Charlton,	13,6		26,372	2,003	40,059	3,689
Clinton,		6	180	14	240	20
Dana	5,9		9,908	404 604	15,845 8,270	697 652
Dudley,	7.50	00 602	11,475	942	19,068	1,544
Fitchburg	9,89		6,446 5,784	664 362	16,339 7,839	1,663 472
Grafton,	2,97	0 280	6,400	592	9,370	872
Hardwick,	28,63 2,53	1,485	16.813	\$34	45,468	2,319
Harvard,	2,5:	26 208 21 589	5,987 11,250	543 1,107	8,513 17,271	751 1,695
	4,79	340	11,027	759	15,822	9,099
			3,713	381	5,219	463
Lancaster,	1,50					
Lancaster,	1,56 4,13 4,19	23 452 17 867	5,683 10,415	603 1,011	9,806 14,612	1,055 1,878
Hubbardston, Lancaster, Leicester, Leominster, Lunenburg, Mendon,	1,50 4,1:	23   452 17   367 22   693	5,683	603	9,806	1,055

#### CIDER — Concluded.

Garage Garage Manager	For	SALE	For	USE	Aogre	GATES
COUNTIES, CITIES, AND TOWNS.	Gallons	Value	Gallons	Value	Gallons	Value
WORCESTER - Con.						
WORCESTER — Con.  Milford, Milford, Millbury, New Braintree, Northborough, Northbridge, North Brookfield, Oakham, Oxford, Paxton, Petersham, Phillipston, Princeton, Royalston, Royalston, Rutland, Shrewsbury, Southbridge, Southbridge, Spencer, Sterling, Sturbridge, Sutton, Pempleton, Upton, Uxbridge, Warren, West Boylston, West Boylston, West Boylston, West Boylston, West Boylston, West Boylston, West Boylston, West Boylston, West Boylston, West Boylston, West Boylston, West Boylston, West Boylston,	2,658 7,060 13,997 3,994 2,240 4,965 5,776 6,902 2,528 6,732 1,104 1,896 3,775 1,070 1,065 7,174 11,896 2,074 11,896 2,074 8,785 19,692 7,324 4,966 13,120 5,982 4,297 8,15	\$308 801 835 328 365 315 474 663 232 382 397 167 478 331 99 103 490 996 179 760 1,601 477 739 528 1,188 395 427	5,798 3,047 704 1,098 8,739 8,495 11,498 3,225 19,882 5,753 11,874 13,576 10,083 4,049 5,798 6,334 7,493 5,170 7,251 5,985 6,513 13,100 10,322 2,693 6,241	\$641 326 532 96 96 605 1,059 1,059 307 1,053 454 9823 710 823 394 645 11,418 881 453 366 720 1,250 1,2	8,456 10,107 22,438 4,698 3,338 13,704 14,271 18,400 5,753 26,367 12,485 12,978 23,542 13,558 5,119 6,863 13,508 29,468 11,055 16,278 24,862 14,575 13,353 11,479 26,220 16,304 6,990 7,056	\$949 1,127 1,307 461 920 1,117 1,722 539 1,415 851 1,149 1,188 1,159 493 1,001 2,414 1,060 1,405 2,128 930 1,105 1,248 2,128 1,218 1,218 1,218 1,218 1,218 1,218 1,218 1,218 1,218 1,218 1,218
West Brookfield, Westminster, Winchendon, Worcester,	4,284 8,682 7.314 20,165	410 1,111 444 1,974	5,335 14,121 11,797 7,552	486 1,237 747 761	9,619 22,803 19,111 27,717	896 2,348 1,191 2,735

#### RECAPITULATION.

	THE	s si	CAT	E.				2,381,552	\$180,178	2,483,641	\$170,282	4,865,193	\$350,460
Barnstable, .								3,224	727	1,457	217	4,681	944
Berkshire.								233,071	11,862	431,402	19,429	664,473	31,291
Bristol,								109,839	12,565	142,827	14,277	252,666	26,842
Dukes,								135	20	1,136	212	1,271	232
Essex,								266,782	25,674	151,245	16,037	418,027	41,711
Franklin, .								233,782	12,624	316,684	15,477	550,466	28,101
Hampden, .								410,206	23,085	366,080	20,638	776,286	43,723
Hampshire,	Ţ.				i.			314,578	18,019	260,830	12,600	575,408	30,619
Middlesex		Ċ						245,932	22,559	203,244	18,205	449,176	40,764
Norfolk.	•		•	- 1		-		79,032	8,895	69,074	8,161	148,106	17,056
Plymouth, .	•	•	·	•		•	•	91,036	10,016	56,561	6,464	147,597	16,480
Suffolk, .	•	٠	•	•	•	•	•	10,370	1,547	531	100	10,901	1,647
Worcester.	•	•	•	•	•	•	•	383,565	32,585	482,570	38,465	866,135	71,050
worcester		•	•	•	•	•	•	000,000	02,000	402,010	00,400	000,100	11,000

### POULTRY PRODUCTS.

#### EGGS.

Counties, Citi	ES	, AND	Tov	vns.	Dozen	Value	Counties, Cit	TIES	, AND	Tow	ns.	Dozen	Value
BARNS	Т.	ABL	Е.		393,431	\$78,924	BARNST	AΒ	LE-	- Coi	n.		
Barnstable, .					60,578	11,961	Truro, .					20,357	\$4,120
Bourne,				.	6,916	1,411	Wellfleet,		•	•	-	52,287	11,619
Brewster, .				.	2,150	430	Yarmouth,	•		•	- 1	1,950	328
Chatham, .				.	6,375	1,288					- 1		
Dennis,				.	10,000	2,000	í!			_	t		
Eastham				. !	46,080	8,407	BER	KS	$_{ m HIRI}$	c.	- 1	446,557	\$97,679
Falmouth, .				. 1	23,912	5,126					- 1		
					57,590	11,701	Adams, .					13,507	3,390
					540	134	Alford, .					16,710	3,362
Orleans, .					88,526	17,108	Becket, .					11,483	2,214
Provincetown			·		1,975	395	Cheshire,				. !	16,269	4,045
Sandwich.	•	·		- 11	14,195	2,896	Clarksburg,				.	4,019	962

#### PRODUCTS BY NAME.

# $\label{eq:agricultural products by name -- Continued.}$ $\label{eq:agricultural products by name -- Continued.}$

Counties, Cities, and Towns.	Dozen	Value	Counties, Cities, and Towns.	Dozen	Value
BERKSHIRE - Con.			ESSEX - Con.		
Dalton,	12,193	\$3,152	Middleton,	10,75412	\$2,531
Egremont,	17,132	3,816	Nahant,	220	55
Florida,	5,408 $33,572$	1,077 6,717	Newbury, Newburyort, North Andover, Peabody, Rockport, Rowley, Salesi, Salisbury, Saugus, Swampscott, Topsfield, West Newbury,	67,237 53,495	13,508 10,879
Hancock,	5,742	1,166	North Andover.	23,416	5,859
Hinsdale	10,229	2,216	Peabody,	43,166	10,936
Lanesborough,	11,514	2,315	Rockport,	6,082	1,520
Lee,	10,347	2,540	Rowley,	19,764	4,009
Lenox,	14,214	3,379	SALEM,	7,427 $22,222$	1,95 <b>6</b> 4,332
Mount Washington,	9,108 4,170	1,873 812	Salisbury,	8,691	2,257
	4,470	823	Swampscott	1,262	308
New Ashford, New Marlborough,	26,820	5,252	Topsfield,	25,293	5,547
North Adams,	13,288	3,279	Wenham,	23,452	4,473
)tis,	10,699 4,967	2,509 1,068	West Newbury,	28,494	6,187
Peru,	26,741	5,919			
Richmond,	20,323	3,981	FRANKLIN.	368,579	\$75,632
Sandisfield,	12,489	2,895			• ,
Savoy,	12,372	2,499	Ashfield,	17,117	3,430
Sheffield,	27,648	5,533	Bernardston,	17,790	3,621
Als,	$18,651 \\ 5,502$	4,104 1,143	Buckland,	10,372 13,576	2,229 2,595
Washington,	8,022	1,738		13,192	2,629
West Stockbridge	20,757	5,293	Colrain,	10,906	2,349
Williamstown,	22,991	5,493	Deerfield,	26,815	5,298
Windsor,	15,200	3,114	Erving,	3,111	652
			Gill,	26,443	5,328
BRISTOL.	1,022,143	\$233,359	Greenfield,	15,432 10,728	2,965 2,142
BRISTOE.	1,022,140	Φ200,000	Hawley,	8,854	1,740
Acushnet,	31,800	6,532	Leverett,	15,769	3,048
Attleborough,	79,480	19,331	Leyden,	8,772	1,701
Berkley,	61,221	14,955	Monroe,	2,181	456
Dartmouth,	132,177	26,989	Nontague,	14,090	2,957
Dighton,	66,567 26,023	15,703 6,956		$28,049 \\ 21,903$	5,683 4,441
Fairhaven.	51,300	10,500	Orange,	22,466	5,549
FALL RIVER,	15,548	3,453	Rowe.	6,404	1,332
Easton, Cairhaven, FALL RIVER, Freetown, Mansfield, NEW BEDFORD,	24,433	5,067	Shelburne,	10,997	2,362
Mansfield,	16,656	4,271	Shutesbury,	9,630	1,926
NEW BEDFORD,	23,875	5,479	Sunderland,	15,222 13,689	3,445
Norton,	$9,167 \\ 26,163$	2,587 6,490	Warwlek,	8,570	2,765 1,622
Rehoboth.	96,533	21,855	Wendell,	16,501	3,367
eekonk,	42,117	9,900	,	20,002	0,00.
comerset,	25,799	6,053			
Swansea,	75,316	15,853	HAMPDEN.	356,731	\$84,727
l'aunton,	46,203 171,765	10,491 40,894	Agawam,	. 38,912	9,178
resipore,	111,100	40,004	Blandford,	13,010	2,934
			Brimfield,	13,245	3,051
DUKES.	59,687	\$11,276	Chester,	10,645	2,470
Thilmark	11.000	0.080	Chicopee,	24,113	6,034
Chilmark,	14,638 3,613	2,676	Granville,	12,951	2,898
Edgartown,	13,240	$\frac{784}{2,859}$	Hampden,	12,468 4,339	2,902 962
Tay Head,	646	137	Погуоке,	8.713	2,288
Fosnold,	750	175	Longmeadow,	21,242	5,379
l'isbury,	26,800	4,645	Ludlow,	18,234	4,178
			Monson,	13,120	3,087
ESSEX.	737,08612	\$167,276	Montgomery,	6,161	1,374
	.0.,000/2	ψεσι,410	Montgomery, Palmer, Russell,	17,212 5,184	3,94 <b>0</b> 1,108
Amesbury,	14,005	2,863	Southwick	14,558	3,011
Andover,	34,078	8,342	Springfield,	39,425	10,944
Severly,	37,299	9,115	Tolland,	6,616	1,355
Boxford,	13,730 14,758	3,422 3,365	Wales,	4,453	984
Danvers,	24,104	5,365 5,871	Westfield,	32,320	8,191
Essex,	16,317	3,884	West Springfield,	22,156 17,654	4,136 4,323
leorgetown,	22,159	3,773	· · · · · · · · · · · · · · · · · · ·	11,094	4,020
LOUCESTER,	25,825	6,362			
roveland,	13,409	3,082	HAMPSHIRE.	359,140	\$79,054
Iamilton,	20,393	4,561	Ambanat	na 120	
	23,113 54,695	5,510 12,453	Amherst,	36,162	7,884
AWRENCE,	5,384	12,453 1,452	1 01 . 0 11 .	44,439 8,800	9,606 2,315
YNN,	2,070	472	Cummington,	12,610	2,313
ynnfield,	17,404	4,438	Easthampton	17,341	4,353
fanchester,	7,983	1,947	Enfield,	8,664	1,776
Marblehead,	6,844	1,846	Goshen,	7,047	1,237
Merrimae,	5,392 37,149	1,059 9,102	Granby,	14,901 11,508	3,406 2,348
	01.149		LATIFECTIVE CO	LL SUS	9 3.1N

# $\label{eq:agricultural products by NAME-Continued.} \begin{align*} AGRICULTURAL PRODUCTS BY NAME-Continued. \end{align*}$

Counties, Cities, and Towns.	Dozen	Value	Counties, Cities, and Towns.	Dozen	Value
HAMPSHIRE - Con.			NORFOLK - Con.		
	00.555	AT 001		10.011	40.45
Hadley,	30,575 $12,570$	\$7,281 2,390	Canton,	$\frac{12,314}{7,277}$	\$3,139 1,787
Huntington	9,177	1,667	Dedham,	14,203	3,762
Middlefield,	7,142	1,633	Dover,	20,050	5,193
Middlefield,	14,70I	3,563	Foxborough,	13,855	3,355
Pelham,	10,855	2,171	Franklin,	23,280	5,951
Plainfield,	7,681	1,641	Holbrook,	15,947	3,957
Prescott,	9,985	2,048	Hyde Park,	1,150	282
South Hadler	19,863 10,916	4,454 2,758	Medneid,	11,948 11,119	2,959
Ware,	21,442	4,680	Millio	10,300	$\frac{2,961}{2,616}$
Westhampton,	7,057	1,363	Millis,	10,519	2,928
Williamsburg.	12,067	2,902	Needham.	27,187	6,698
Williamsburg,	23,637	4,851	Norfolk,	23,708	4,655
, i		,	Norwood,	6,246	1,667
			Quincy, .	14,158	3,992
MIDDLESEX.	950,755	\$226,466	Randolph,	13,811	3,486
	21.041		Sharon	15,100	3,627
Acton,	24,314	5,260	Dedham Dover, Foxborough, Franklin, Holbrook, Hyde Park, Medfield, Medway, Millis, Milton, Needham, Norfolk, Norwood, Quiney, Randolph, Sharon, Stonghton, Walpole, Wellesley,	12,831	3,303
Arlington,	7,883 $19,868$	2,119 4,126	Walpole	27,727 $12,532$	6,645 3,445
Ashby,	15,006	3,612	Wellesley,	45,448	11,427
Aver.	6,579	1,445	Welfesley,	56,989	13,503
Bedford,	27,151	5,580		0 0,000	20,000
Belmont,	3,764	1,382			
Billerica,	19,657	4,761	PLYMOUTH.	657,062	\$146,189
Boxborough,	12,203	2,950			
Ashland, Ayer, Bedford, Bedmont, Billerica, Boxborough, Burlington, CAMBRIDGE,	8,808	2,568	Abington,	8,911	2,113
CAMBRIDGE,	150	45	Bridgewater,	25,175	6,014 4,280
Ot 1 C )	$\frac{14,475}{32,286}$	3,309 7,276	BROCKTON, Carver, Duxbury, East Bridgewater, Halifax, Ilanson, Ilingham, Iluli, Kingston, Lakeville, Marion, Marshfield, Mattapoisett, Middleborough, Pembroke, Plymouth, Plympton, Rochester, Rockland, Scituate, South Abington.	18,054 18,236	4,230
Carlisle,	26,306	5,719	Carver,	37,002	7,236
Draent	22,627	5,586	East Bridgewater.	11,639	2,870
Dunstable	11,829	2,495	Halifax	16,230	3,781
Everett	9,659	2,424	Hanover,	24,628	5,983
Framingham	25,986	6,309	Hanson,	37,069	8,823
Groton,	33,424	6,670	Hingham,	8,610	1,946
Holliston,	19,250	4,613	Hull,	62	15
Hopkinton	22,885	5,259	Kingston,	16,190 $41,579$	3,355
Hudson,	13,571	3,203	Lakeville,	6,141	8,388 1,235
Lexington,	33,929 25,705	8,380 5,960	Marion,	35,300	7,352
Littleton	25,795 $14,812$	3,514	Marshfield,	17,305	4,218
Lower	16,603	4,125	Middleborough,	110,334	22,721
MALDEN	1,846	486	Pembroke,	29,129	6,904
Marlborough,	27,562	6,865	Plymouth,	28,036	7,154
Maynard,	5,900	1,305	Plympton,	27,086	5,780
Medford,	5,644	1,569	Rochester,	33,836	8,290
Melrose,	3,890	1,048	Rockland,	$\frac{2,743}{40,833}$	689 8,377
Natick,	38,513	9,147	Scituate,	13,66I	3,297
NEWTON,	10,933 $19,567$	3,151 4,734	South Adugton	25,597	5,273
Popporell	$\frac{15,307}{21,724}$	4,350	Wareham,	9,280	1,999
Panding	$\frac{5}{26,275}$	6,456	Wareham,	14,396	3,246
Chemstora, Coneord, Dracut, Dracut, Dunstable, Everett, Framingham Groton, Holliston, Hopkinton, Hudson, Lexington, Littleton, Littleton, Littleton, Lowell, Marlborough, Marlborough, Marynard, Medford, Melrose, Newton, Newton, Newton, Newton, Newton, Newton, Newton, Newton, Newton, Newton, Newton, North Reading, Pepperell, Reading, Shirley, Somepwett	26,908	6 435		,	,
Shirley,	20,653	4,229		00.000	A- 10=
SOMERVILLE	1,907	547	SUFFOLK.	20,609	\$5,437
Stoneham,	7,428	2,117	Reamon	16 111	4,165
Stow,	20,025	5,092	Boston,	$\frac{16,144}{250}$	4,100
Sherborn. Shirley, Somerville Stomeham, Stow, Sudbury, Tewksbury, Fownsend, Fyngsborough, Wakefield, Waltham. Watertown. Wayland, Westford,	25,419	6,198		1,710	498
Tewksbury,	26,602	6,512	Winthrop,	2,505	709
Tangaharangh	19,818 $12,150$	3,915 $2,697$		. ,	
Tyngsborough,   Wakafield	19,270	4,762			
WALTHAM .	17,513	4,683	WORCESTER.	1,241,474	\$295,491
Watertown,	1,818	537			0.05
Wayland,	22,527	6,390	Ashburnham,	17,318	3,874
Westford,	29,644	6,833	Athol,	14,097 18,833	3,025 4,811
Weston	30,322	8,255	Auburn,	18,833 24,610	5,014
Wilmington,	14,646	3,528	Barre,	24,792	6,223
Winehester,	13,007	3,211	Blackstone,	17.622	4,480
Woburn,	10,424	2,774	Bolton,	25,123	5,675
			Boylston,	14,326	3,449
NANTUCKET.	10,009	\$2,239	Brookfield,	27,078	6,388
ALLIANT COMPLET	20,000	,	Charlton,	40,106	9,253
Nantucket,	10,009	2,239	Clinton,	6,732	1,401
	,		Dana,	9,949	2,036
	•		Douglas,	17,840	4,682
NORFOLK.	448,924	\$111,834	Dudley,	25,098	5,736
	,		FITCHBURG,	53,914 7 911	13,135 1,789
Bellingham	17,620	4,504	Gardner,	7,211 19,470	3,985
	20,960	a.293	Grafton,		2,975
Braintree,	2,645	5,293 699	Hardwick,	14,061	

EGGS — Concluded.

Counties, Cities, and Towns.	Dozen	Value	Counties, Cities, and Towns,	Dozen	Value
WORCESTER - Con.			WORCESTER - Con.		
Harvard,	32,427	\$9,443	Uxbridge,	31,286	\$7,544
Holden,	27,060	6,688	Warren,	12,898	3,061
Hubbardston,	31,295	7,791	Webster,	9,024	1,916
Lancaster,	51,702	13,183	Westborough,	17.387	3.90.
Leicester,	21,263	5,519	West Boylston,	22,050	5,006
Leominster,	24,464	4,841	West Brookfield,	11,230	2,742
Lunenburg,	31,556	8,668	Westminster,	21.592	4,761
Mendon,	15,855	4,045	Winchendon,	11,865	2,935
Milford,	20,427	5,292	Worcester,	53,815	13,435
Millbury,	16,872	3,532			
New Braintree,	9,520	2,176			
Northborough,	24,402	5,871			
Northbridge,	9,003	1,968	RECAPITUL	$XT10X_{\bullet}$	
North Brookfield,	13,701	3,373			
Oakham,	10,374	2,305			
Oxford,	21,819	5,220	THE STATE.	7,072,18733	\$1,615,582
Paxton,	12,444	3,136		.,,	• -,,
Petersham,	17,926	4.144	Barnstable,	393,431	78,924
Phillipston,	9,733	2,008	Berkshire,	446,557	97,679
Princeton,	20,135	4,635	Bristol,	1.022,143	233,359
Royalston,	12,216	2,550	Dukes,	59,687	11,276
Rutland.	19,487	4,148	Essex	737,08614	167,276
Shrewsbury	22,479	5.213	Franklin.	368,579	75,632
Southborough,	29,547	7,225	Hampden,	356,731	84,727
Southbridge,	11,327	2,423	1 77	359,140	79.054
	31,962	8,133	Harrin I	950,755	226,466
1. 11	35,237	7,823	37		
				10,009	2,239
turbridge,	11,840	2,608	Norfolk,	448,924	111.834
Sutton	35,272	8,516	Plymouth,	657,062	146,188
Templeton,	13,977	2,854	Suffolk,	20,609	5,437
pton,	26,495	6,534	Worcester,	1,241,474	295,491

#### DRESSED POULTRY.

COUNTIES, CITIES,	Сніс	KENS	GE	ESE	Ter	KEYS	OTHER I	POULTRY	AGGE	EGATES
AND TOWNS.	Pounds	Value	Pounds	Value	Pounds	Value	Pounds	Value	Pounds	Value
DARNSTABLE.	51,758	\$8,013	259	\$39	2,327	<b>\$</b> 378	3,372	<b>\$</b> 573	57,716	\$9,003
Barnstable, Bourne, Chatham, Deunis, Eastham, Falmouth, Harwich, Mashpee, Orleans, Provincetown, Sandwich, Truro, Wellfleet,	11,827 1,195 125 200 730 8,878 1,790 490 18,707 100 1,851 3,044 2,821	2,042 196 24 33 115 1,464 415 49 2,292 18 351 490 524	70 100 25	10	615 	126 - - 7 10 18 55 - 93 69	500 775 600 800  37 275 285	75 - 118 120 155 - 6 40 - 59	12,506 1,095 125 200 1,536 9,478 2,640 614 19,564 100 2,226 3,439 3,593	2,178 271 24 33 240 1,554 580 67 2,357 18 411 583 657
BERKSHIRE.	148,514	\$25,211	2,753	\$484	42,270	\$7,719	3,820	\$725	197,357	\$34,139
Adams, Alford, Becket, Cheshire, Clarksburg, Dalton, Egremont, Fforida, Great Barrington, Ilaneoek, Ilanesborough, Lee, Lenox, Mounterey, Mount Washington, New Ashford, New Marlborough, North Adams, Otis, Peru,	4,467 5,293 6,679 2,276 4,492 2,560 12,583 1,847 3,360 6,498 2,605 2,605 2,605 2,605 1,586 4,485 4,352 4,352 1,296	792 847 635 1,146 440 924 924 922 1,518 904 524 524 523 957 476 422 230 124 2,305 1,044 710	30 -72 -35 -35 -35 -147 -175 -236 -104 -56 -6 -100 -115 -480 	6 13 6 7 326 26 5 35 17 10 10 10 12 17	1,450 445 7244 1,793 261 1,011 880 238 3,377 2,043 360 1,678 238 1,207 - 2,611 3,204 752 332 464	79 134 325 42 203 157 42 575 49 350 144 45 211 221 150 52 83	98 158 - 193 330 150 146 244 - 105 60 87 15 - 15 - 310 9 6	15 29 - 34 63 25 25 25 35 16 5 - 45 2	5,947 5,683 4,857 8,665 2,574 5,418 2,971 16,812 4,228 3,770 5,337 5,337 5,337 3,488 1,586 3,351 1,586 4,790 1,700	1,130 926 926 1,506 489 1,194 1,148 504 2,453 731 583 966 655 230 551 2,955 1,196 764 257

# AGRICULTURAL PRODUCTS BY NAME — Continued. DRESSED POULTRY — Continued.

Counties, Cities,	Сию	KENS	GE	ESE	TUR	KEYS	OTHER I	POULTRY	Aggre	GATES
AND TOWNS.	Pounds	Value	Pounds	Value	Pounds	Value	Pounds	Value	Pounds	Value
BERKSHIRE - Con.										
Pittsfield, Richmond, Sandisfield, Savoy, Sheffield, Stockbridge, Tyringham, Washington, West Stockbridge, Williamstown, Windsor,	9,888 7,056 6,954 2,556 5,625 4,681 3,116 2,626 616 9,079 4,525	\$1,669 1,220 839 431 842 1,025 463 448 145 1,628 702	50 45 50 50 600 - - - 90 240	\$10 7 10 12 125 - - 14 33	2,070 632 618 204 1,822 545 1,306 585 620 9,773 355	\$364 113 108 70 324 123 258 114 155 1,720 66	513 20 9 620 420 - 50 190 87	\$106 3 2 124 105 10 	12,521 7,753 7,551 2,810 8,117 6,246 4,422 3,261 1,236 19,132 5,207	\$2,149 1,343 949 511 1,302 1,378 721 572 300 3,398 816
BRISTOL.	294,149	\$42,810	253,096	\$36,939	4,190	\$971	60,268	\$10,671	611,703	\$91,391
Acushnet,	8,980 23,843 5,993 11,126 9,202 3,153 12,806 810 8,902 166,876 3,000 2,891 20,021 15,935 4,816 10,460 6,264 28,159	1,646 4,041 976 1,898 1,693 825 2,381 131 1,573 9,618 577 320 484 4,916 629 1,822 933 5,183	100 100 100 100 100 100 100 100 2,630	15 212 2 20,000 12 22,000 18 18 22 16,000 516	197 59 - 881 90 - 41 - 746 - 24 744 - 491 120 806	52 10 199 18 - 10 170 - 170 - 170 - 179 - 118 24 186	792 108 1000 1,727 125 8,659 2000 400 520 520 1,728 32,230 6,899	130 17 18 328 24 1,694 36 50 50 645 176 193 6,036 1,197	9,969 24,001 6,168 14,030 9,417 11,512 13,057 80,057 207,276 3,000 2,410 3,315 34,926 17,663 4,816 12,150 126,614 38,494	1,828 4,068 1,009 2,637 1,675 2,519 2,428 134 1,893 29,698 577 415 531 5,788 3,330 629 2,155 22,093 7,084
DUKES.	21,170	\$3,362	455	\$87	3,638	\$737	1,053	\$164	26,316	\$4,359
Chilmark, Cottage City, Edgartown,	1,300 3,463 5,134 438 10,830	265 717 994  43 1,343	30 50 70 200 105	6 6 17 - 40 18	392 	78 	751 100 30 160 - 12	$   \begin{array}{r}     96 \\     40 \\     5 \\     21 \\     \hline     2   \end{array} $	2,473 3,618 5,444 160 1,388 13,233	445 763 1,058 21 251 1,812
ESSEX.	198,535	\$38,966	2,447	\$454	9,398	\$2,100	7,155	\$1,396	217,585	\$42,916
Amesbury, Andover, Beverly, Beverly, Boxford, Bradford, Danvers, Essex, Georgetown, GLOUCESTER, Groveland, Ilamilton, Ilaverhill, Ipswich, LAWIENCE, LYNN, Lynntield, Manchester, Marblehead, Mertimae, Methuen, Middleton, Newbury, NEWEURYPORT, North Andover, Peabody, Rockport, Rowley, Salebury, Sangus, Swampscott, Topsfield, Wenham, West Newbury,	2,385 9,080 8,841 5,104 15,415 1,262 12,213 6,435 8,085 5,085 5,095 4,561 12,854 652 2,292 996 1,175 8,393 3,043 10,398 10,392 4,501 1,925	406 1,856 2,143 809 1,115 2,600 783 1,052 1,478 1,449 1,188 825 2,409 136 6 1,232 116 567 319 181 1,691 1,691 3,153 3,286 1,075 6 1,075 6 1,076 4 416 5 530 184 456 1,375 970 1,609	569 110 310 162 27 71 200 720 60 60 50 138	1000	300 80 80 80 18 424 47 291	72 16 4 407 12 79 10 1,584 1,584 166 8	245 95 291 16 - 1,465 136 1,516 398 - 1,516 398 - 200 105 205 65 150 36 445 24 629	50 22 47 4 4 316 23 271 271 196 66 40 21 43 10 20 9 9 11 22 27 7 9	2,885 9,334 8,936 5,937 5,104 15,739 3,578 12,223 8,400 8,239 6,434 13,735 1,986 1,586 2,358 1,586 1,586 1,547 26,447 26,447 26,447 1,000 1,000 4,931 1,000	406 1,906 2,165 946 1,115 2,742 859 1,968 1,894 1,467 1,307 1,150 116 621 338 247 1,716 621 859 253 1,988 730 201 1,500 987 1,500

# $\label{eq:agricultural products by NAME-Continued.}$ $\label{eq:dressed poultry-Continued.}$

Counties, Cities,	Сшс	KENS	Gei	SE	Ten	KEYS	OTHER 1	OULTRY	Ageni	GATES
AND TOWNS.	Pounds	Value	Pounds	Value	Pounds	Value	Pounds	Value	Pounds	Value
FRANKLIN.	130,395	\$20,575	776	\$134	10,375	\$1,950	1,138	\$193	142,684	\$22,552
FRANKLIN.  Ashtield, Bernardston, Buckland. Charlemont, Colrain, Conway, Poerfield, Erving, Gill, Greenfield, Hawley, Heath, Leverett, Leyden, Montoe, Montoe, Montoe, Montagne, New Salem, Northfield, Orange, Rowe, Shelbarne, Shelbarne, Shutesbary, Sunderland, Warwick, Wendell, Whately,	130,095 6,319 5,229 5,694 4,598 8,272 2,7816 6,115 2,287 1,820 4,802 8,952 8,952 6,903 6,903 6,903 7,978 712 7,171 4,080 2,347 6,467	\$20,575 1,001 751 752 697 1,121 358 2,540 90 881 1,048 200 7555 621 60 914 1,1618 201 1,186 1,106 1,186 302 302	776 45 34 60 325 80 150 150	\$104	10,375 1,612 310	\$1,950 257 57 60 192 99 10 32 570 40 113 12 14 46 10 27 27 15 16 16 17 18 18 19 10 10 10 10 10 10 10 10 10 10	1,138	\$193 25 13 22 35 35 14 40 31 7 14 48 8	112,684 7,961 5,742 5,728 4,906 9,568 2,569 6,106 2,476 4,826 8,56 6,109 1,466 7,228 7,446 7,122 7,446 7,226 7,426 7,246 7,247 6,662	\$22,552 1,258 808 758 757 1,058 900 2,758 100 901 1,618 902 709 811 60 994 1,152 2337 1605 1,252 719 562 952
памерех.	154,642	\$27,733	1,346	<b>\$</b> 260	8,894	\$1,750	3,455	\$591	168,335	\$30,357
Agawam. Blandford. Brimfield, Chester, Chicopee, Granville, Hampden, Holland, Hollyoke. Longmeadow, Ludlow, Monson, Montgomery, Palmer, Russell, Southwick, SPRINGFIELD, Tolland, Wales, Westfield, West Springfield, Wilbraham,	18,979 7,985 6,101 3,681 7,207 7,611 2,613 7,081 6,177 761 1,797 8,567 2,633 6,309 2,035 5,249 10,568 1,924 1,700 19,103 8,037 8,195	3,195 1,317 1,195 594 1,558 1,053 1,053 1,260 4,566 1,161 340 8,20 2,215 2,65 2,787 1,445 1,594	50 82 164 72 40 217 51 45 114 15 175 75 10 96 20 106	9 14 41 12 8 8 87 7 7 20 33 - 15 22 10 4 4 4 21	170 169 574 404 407 451 75 904 1,027 1,005 35 365 503 581 455 455	36 32 122 5 60 91 15 206 111 193 8 6 8 4 80 119 125 51	19 	1 33 123 21 20 8 8 27 27 40	19,218 8,236 6,839 4,157 7,271 8,647 6,634 8,547 10,49 12,845 9,758 2,649 7,649 2,079 5,359 11,446 2,523 2,641 19,854 10,154 8,602	0,245 1,565 1,265 1,265 1,162 1,162 1,162 1,165 2,522 1,465 4,56 4,56 1,440 4,50 1,450 4,50 4,50 4,50 4,50 4,50 4,50 4,50
намряние.	115,315	\$20,361	620	\$111	11,883	\$2,147	1,676	\$281	129,494	\$22,900
Amherst, Belchertown, Chesterfield, Cummington, Easthampton, Enfield, Goshen, Granby, Greenwich, Hadley, Hattield, Huntington, Middlefield, NORTHAMPTON, Pelham, Plainfield, Prescott, Southampton, South Hadley, Ware, Westhampton, Williamsburg, Worthington,	10,712 17,961 1,662 2,281 5,221 1,500 2,060 10,742 4,846 3,713 4,787 3,505 2,966 4,920 1,005 2,195 1,005 2,195 7,124	1,811 3,507 224 1,238 222 160 970 332 1,930 661 703 582 1,132 443 110 247 667 943 2,166 579 368 1,072	25 113 - 40 310 - 50 10 72 - - - -	5 19 - - 4 62 - - 11 2 2 8 - - -	424 5,342 244 769 198 106 856 213 20 110 438 162 210 856 450 135 851	105 854 43 131 50 21 73 49 6 17 63 30 44 168 100 28 26 173 157	250 3311 40 	46 54 6 7 7 15 58 58 58 24 4 10 3 29	11,150 22,847 1,903 3,900 5,419 1,517 1,709 6,001 10,932 4,916 4,126 4,231 4,949 3,545 1,781 2,055 3,226 5,050 14,882 3,023 2,215 8,142	1,967 4,434 207 469 1,283 244 1,096 670 678 793 6655 1,171 444 278 900 2,343 589 371 1,258

# AGRICULTURAL PRODUCTS BY NAME — Continued. DRESSED POULTRY — Continued.

COUNTIES, CITIES,	Сиіс	KENS	GEI	ESE	TUR	KETS	OTHER I	OULTRY	AGGRE	GATES
AND TOWNS.	Pounds	Value	Pounds	Value	Pounds	Value	Pounds	Value	Pounds	Value
MIDDLESEX.	263,580	\$48,520	930	\$176	3,002	\$617	12,038	\$1,983	279,550	\$51,296
Acton,	3,395	582 70	-	-	-	-	57	9	3,452 423	591
Arlington, Ashby,	423 4,922	\$66	40	8	360	83	75	12	5,397	70 969
Ashland,	1,693	363		-	70	14	72	12	1,835	389
Ayer,	2,899 3,738	492 662		_	150	30	30 190	$\frac{6}{21}$	3,079 3,928	528 683
Belmont,	4,095	757	-	_	-	-	700	125	4.795	882
Billeriea,	3,582	712	-	- '	120	12	75	11	3,777 2,680	735
Boxborough, Burlington,	2,418 1,735	429 317	-	_		-	262	41	1,785	470 317
Carlisle,	2,146	366	-	_	-	-	126	20	2,272	386
Chelmsford,	11,308	2,084	-	_	50	11	81	15 10	11,445 5,467	$\frac{2,110}{997}$
Concord,	5,256 8,232	964 1,638	105	20	145 35	23 7	-	-	8,372	1,665
Dunstable,	3,522	568	-	-	298	69	200	33	4,020	670
Everett, Framingham,	895 8,257	123 1,715	50	7	250	50	60	10	955 8,557	$\frac{133}{1,772}$
Groton,	14,428	2,509	-		225	52	89	19	14,742	2,880
Holliston,	2,285	447	-	_	-	-	75	15	2,360 5,691	462 957
Hopkinton,	5,691 4,826	957 1,154	25	5	-	-	11 3	_	4,851	1,159
Lexington,	15,923	2,672	100	20	200	45	128	14	16,351	2,751
Lineoln,	9,140 4,361	1,523 844	80	16	50 28	15 5	729	111	9,270 5,118	1,554 960
Littleton, LOWELL,	4,561	948	190	- 35	55	13	75	12	5,114	1,008
MALDEN,	356	54	-	-	- 1	-	265	40	356	54
Marlborough, Maynard,	7,204 723	1,407 $124$		-	_	_	265	43	7,469 723	1,450 124
Medford,	1,085	255	-	-	· -	_			1,085	255
Melrose,	1,809	417	700	20	-	-	500	100	2,309 3,865	517 725
Natick,	3,765 3,216	705 634	100	20	-	_	300	45	3,516	679
North Reading, .	5,374	828	-	-	-	-	1,681	262	7,055	1,090
Pepperell,	1,874 4,369	278 824	-	_	237 34	42 6	150 622	$\frac{21}{179}$	2,261 5,025	341 1,009
Sherborn,	6,475	942	110	22	-	-	-	-	6,585	964
Shirley,	11,921	2,027	- !	-	190	46	610	99	12,721 210	2,172 40
Somerville, Stoneham,	210 942	40 203	_	-		_			942	203
Stow,	5,659	1.056	-	-	50	7	100	10	5,809	1,073
Sudbury,	8,251	1,538	30 50	6 8	1	-	426 150	70 . 22	8,707 8,308	1,614 1,400
Tewksbury, Townsend,	8,108 5,676	1,370 1,004	30	-	12	2	-		5,688	1,006
Tyngsborough,	5,352	868	- 1	-	310	58	1,765	050	5,662	926 1,210
Wakefield,	5,052 6,479	951 1,275	=	_	30	7	1,705	252	6,847 6,479	1,275
Watertown,	270	70	-	-	40	6	-	-	310	76
Wayland,	4,200	822	-	_	57	14	79	12	4,200 12,590	822 2,251
Westford,	12,454 5,174	2,225 1,074	50	9	97	14	515	100	5,739	1,183
Wilmington,	3,693	682	-	-	-	-	825 800	140	4,518	822
Winchester,	12,593 1,032	2,600 185	_	_	-	_	160		13,693 1,192	2,712 205
Woburn,	1,002	100	_	_		_			.,	
NANTUCKET.	4,667	\$1,158	20	\$4	580	\$146	75	\$19	5,342	\$1,327
Nantucket,	4,667	1,158	20	4	580	146	75	19	5,342	1,327
NORFOLK.	79,877	\$14,869	988	\$227	117	\$31	4,038	\$658	85,020	\$15,785
Bellingham,	5.051	955	-	_	-	_	410	72	5,461	1,027
Braintree,	1,405	296	-	_	-	-	-		1,405	296
Brookline,	*2,631	70 *523	800	200		1 :	318	54	393 3,749	70 777
Canton,	1,120	280	- 800	-00		_	160	30	1,280	310
Dedham,	4,496			-	-	-	336		4,832 7,218	989 1,415
Dover,	6,480 3,727	1,281	50 30	12 4		30	688	122	3,867	655
Foxborough, Franklin,	8,000	1,267	100	9	-	-	-	-	8,100	1.276
Holbrook,	150		-	-		_	1 -	_	150 225	25 34
Hyde Park, Medfield,	225 2,811	34 513	-	_	-	-	200	30	3,011	543
Medway,	1,100	194	-	-	-	-	40	6	1,140	200
Millis,	1 000		1 -	_	-	_	11 -	] _	1,645 1,886	308 554
Milton,	1,379	266		_	11	-	-	-	1,379	266
Norfolk,	4,224	696	-	-	-	_	378		4,602 1,935	756 353
Norwood, Quiney,		330 203		-		_	140		1,156	203
Randolph,	2,767		-	-	-	-	320	38	3,087	530
• ′		1	+1	1	[]	1	11	1	II .	1

<sup>\*</sup> See concluding paragraph of the ANALYSIS.

# $\label{eq:AGRICULTURAL PRODUCTS BY NAME-Continued.}$ DRESSED POULTRY—Continued.

Counties, Cities,	Cinc	KENS	Gr	ESE	Tun	KEYS	Отнев 1	POULTRY	Лесп	EGATES
AND TOWNS.	Pounds	Value	Ponnds	Value	Pounds	Value	Ponnds	Value	Pounds	Value
NORFOLK - Con.										
Sharon, Stoughton, Walpole, Weilesley, Weymouth, Wrentham,	1,233 1,360 4,632 1,198 3,480 16,133	\$220 274 750 195 781 2,800		83	- - - -	\$1 - -	108 108 860	\$10 21 - 128	1,283 1,567 4,170 1,198 3,480 17,001	\$230 275 771 195 781 2,996
PLYMOUTH.	96,204	\$16,977	562	\$109	5,196	\$1,077	6,181	\$893	108,143	\$19,056
Abington, Bridgewater, Brokton, Carver, Duxbury, East Bridgewater, Halifax, Hanover, Hanover, Hanson, Iringham, Kingston, Lakeville, Marion, Marshfield, Mattapoisett, Middleborough, Pembroke, Plymouth, Plympton, Rockhand, Scituate, South Abington, South Scituate, Wareham, West Bridgewater,	1,505 3,613 13,758 7,603 1,003 1,108 526 1,928 2,967 4,502 2,582 1,022 2,582 1,475 5,075 6,03 2,626 4,809 8,590 564 1,776 493 2,320 775 1,506	354 649 2,335 352 220 107 880 554 448 317 663 91 1,406 1,019 1,406 133 235 431 133 205	20 150 170 170 	10 10 22 22	160 160 160 160 160 170 170 170 170 170 170 170 170 170 17	16	216 60/ 250 185 214/ 1,700 100/ 87 230/ 353 692 	40 -7 -7 -7 -7 -7 -7 -7 -9 -9 -9 -9 -9 -9 -9 -9 -9 -9	2,081 3,096 11,295 10,214 2,125 10,214 2,125 1,108 900 3,628 2,417 5,085 3,502 1,134 18,215 5,772 605 2,749 2,606 2,606 2,606 2,606 2,606 2,606 2,522 2,527	394 600 2,365 1,490 372 220 169 709 323 1,009 679 194 3,019 1,107 2,005 111 1,117 2,005 111 422 152 431 154
SUFFOLK.	2,550	\$429	250	\$50		_	299	847	3,099	\$526
Boston,	1,500	213	-	-	_	_	189	27	1,689	240
Revere,	200 850	$\frac{40}{176}$	250	50	-	-	110	20	450 960	90 196
WORCESTER.	439,913	\$80,705	3,526	\$615	12,625	\$2,614	10,392	\$1,770	466,456	\$85,704
Ashburnham, Athol, Athol, Anburn, Barre, Berlin, Biackstone, Bolton, Boylston, Brookield, Charlton, Clinton, Dana, Douglas, Dudley, FirchBurg, Garduer, Grafton Hardwick, Halden, Habbardston, Lancaster, Lecester, Leeminster, Lunenburg, Mulford, Millbury, Northbridge, Northbridge, North Brookfield, Oakham, Oxford, Paxton,	3,079 4,433 7,463 8,463 8,463 8,6600 5,563 4,777 8,871 12,976 8,990 7,550 8,560 16,107 8,030 9,499 14,886 10,005 14,886 10,005 14,886 10,494 5,495 5,301 2,144 5,495 5,301 2,144 5,495 8,574 2,740	546 1,400 1,401 1,403 1,403 1,528 2,488 1,413 1,528 2,488 1,413 1,508 1,416 1,513 1,508 1,	280 	444 26 39 35 33 26 35 33 26 35 37 37 37 37 37 37 37 37 37 37 37 37 37	302 143 1,587 110 465 255 20 300 100 20 1,274 80 25 60 220 20 20 1,274 80 25 100 25 25 25 25 25 25 25 25 25 25 25 25 25	75 40 	919 200 400 100 160 853 240 207 128 875 10 158 10 11 1,054 191 1,054 1,0	162 30 70 22 23 34 35 21 138 - 24 - 7 7 31 181 40 - 114 36 112 - 4 72 1 15 36 112 - 4 7 7 8	4,300 4,7607 7,447 14,430 8,623 6,685 5,888 1,152 9,680 14,142 797 3,907 8,708 10,040 810 8,787 8,284 9,878 6,661 16,367 10,250 6,683 10,250 5,683 2,175	783 820 1,479 2,315 1,479 2,315 1,479 2,315 1,491 1,297 1,112 2,693 162 2,731 1,643 1,643 3,738 1,310 1,643 1,105 1,118 1,054 4,1481 1,054 1,118 1,054 1,18 1,18 1,18 1,18 1,18 1,18 1,18 1,1

# AGRICULTURAL PRODUCTS BY NAME—Continued. DRESSED POULTRY—Continued.

Counties, Cities,	Сніс	KENS	GE	ESE	Tur	KEYS	OTHER I	OULTRY	AGGRE	GATES
AND TOWNS.	Pounds	Value	Pounds	Value	Pounds	Value	Pounds	Value	Pounds	Value
WORCESTER-Con.										
Petersham, Phillipston, Princeton, Royalston, Rutland, Shrewsbury, Southborough, Southbridge, Spencer, Sterling, Sturbridge, Sutton, Templeton,	5,438 5,500 5,583 5,551 13,923 6,419 10,190 10,337 5,530 7,565 5,674	\$1,057 522 1,004 986 961 1,013 2,483 1,030 1,853 1,819 905 1,680 1,061	250 58 180 130 40 570	\$50 - 9 - 33 - 23 7 93	968 554 	\$205 108 27 29 205 25 12 - 28 85 9 42	255 15 30 121 30 34 - 1,310 95 20	\$48 4 5 19 5 6 - 206 - 16 4	8,002 3,405 5,433 6,023 5,860 6,618 14,237 6,480 10,320 11,805 6,570 7,697 5,922	\$1,36 63 1,00 1,02 1,00 1,22 2,54 1,04 1,87 2,06 1,08 1,70 1,10
Upton, Uxbridge, Warren, Wester, Westborough, West Boylston, West Boyokfield, West Brookfield, Westminster, Winchendon, Worcester,	9,912 12,344 3,591 5,083 4,967 3,832 5,118 11,945 1,355 28,087	1,361 2,360 669 1,028 854 677 852 2,365 259 5,800	200 110 75 100 140 312	83 18 13 - - 18 - 29	50 217 40 110 227 270 73	10 45 6 25 55 54 15	319 35 72 30 350 50 50 18 178	47 5 13 5 63 9 - 3 40	10,431 12,504 3,918 5,155 5,037 4,282 5,278 12,312 1,643 28,650	1,44 2,38 73 1,04 86 75 88 2,44 31 5,90

#### RECAPITULATION.

THE STATE.	2,001,269	\$349,689	268,028	\$39,689	114,495	\$22,237	114,958	\$19,967	2,498,750	\$481,582
Barnstable, Berkshire, Bristol, Dukes, Essex, Franklin, Hampden, Hampshire, Middlesex, Nantucket, Norfolk, Plymouth,	51,758 148,514 294,149 21,170 198,535 130,395 154,642 115,315 263,580 4,667 79,877	8,013 25,211 42,810 3,362 38,966 20,575 27,733 20,361 48,520 1,158 14,869 16,977	259 2,753 253,096 455 2,447 776 1,346 620 930 20 988 562 250	39 484 36,939 87 454 134 260 111 176 4 227 109	2,327 4,190 3,638 9,398 10,375 8,894 11,883 3,002 580 117 5,196	378 7,719 971 737 2,100 1,950 1,750 2,147 617 146 31	3,372 3,820 60,268 1,053 7,155 1,138 3,453 1,676 12,038 75 4,038 6,181 290	573 725 10,671 164 1,396 193 594 281 1,983 19 658 893	57,716 197,357 611,703 26,316 217,535 142,684 163,335 129,494 279,550 5,342 85,020 108,143 3,099	9,003 34,139 91,391 4,350 42,916 22,852 30,337 22,900 51,296 1,327 15,785 19,056 526
Suffolk,	2,550 439,913	80,705	3,526		12,625	2,614	10,592		466,456	85,704

### WOOD PRODUCTS.

#### FIREWOOD.

								For	SALE	For	USE	AGGR	EGATES
Counti	es, (	Citie	S, AN	ъ Тс	OWNS			Cords	Value	Cords	Value	Cords	Value
]	ВЛГ	RXST	ГАВ	LE.				4,420	\$19,425	4,224	\$17,939	8,644	\$37,364
Barnstable, Bourne	:				:	:		1,060 700	4,768 2,268	772 265	3,126 793	1,832 965	7,894 3,061
Brewster, . Dennis, .	:	:	:	÷				20 32	100 125	64 16	334 66	84 48	434 191
Eastham, . Falmouth, .			:	:	:	:	:	13 1,128	78 5,055	215 875	1,279 3,646	228 2,003	1,357 8,701
Harwich, . Mashpee, .	:		:	:	:	:	:	514 46	2,570 138	555 <b>1</b> 00	2,725 310	1,069 146	5,295 448
Orleans, Provincetown,	:	:	:	:	:	:	:	201	1,075	386 10	1,836	587 10	2,911 60
Sandwich, . Truro, .	:	:	:	:	:	:	:	651 13	2,898 88	688 141	2,142   773   831	1,339 $154$ $173$	5,040 861 1,093
Wellfleet, . Yarmouth, .	:	:	:	:	:	:		42	262	131 6	18	6	1,033
	BE	RKS	нк	Ε.				27,980	\$79,489	36,827	\$105,126	64,807	\$184,615
Adams, . Alford, .								55 26	275 78	620 749	2,577 2,194	675 775	2,852 2,272

#### FIREWOOD — Continued.

	FOR SALE	FOR USE	AGGREGATI.S
Counties, Cities, and Towns.	Cords   Value	Cords Value	Cords   Value
BERKSHIRE - Con.			
Becket,	954 \$3,27	1,282 \$9,19	
Cheshire,	812 2,35 341 74	1 855 4,19 5 440 1,66	
Clarksburg,	1,349 4,27		5 1,922 6,669
Egremont,	147 43		6    1,123   2,966
Florida,	3,161 11,10	7   893   3,15	6   4,054   14,263
Freat Barrington,	2,852 6,44		
Ianeock,	216 56		
Iinsdale,	747 2,52 303 87		1 1,355 3,625
Lanesborough,	1,564 4.74		
enov.	510 1,74		$6 \parallel -2,075 \parallel -6,397$
Honterey, fount Washington, fow Ashford, Yew Marlborough,	433 1,38		
Jount Washington,	52   15 78   22		
New Ashtord,	78 22 3,133 5,98		
New Marioorough,	324 1,36		
Otis,	202 60	1   1,671   3,26	0 1,963 3,861
eru,	262 62	$3 \parallel 1.132 \parallel 3.62$	7   1,394   4,250
Pittsfield,	1,432 4,41		9 2,706 8,896
Richmond,	671 1,84	6    - 787   - 2,34	
audisfield,	555 1,13 885 1,48		
Savoy,	59814 1,38	0 2,771 5,74	
tockbridge,	303 1,00	8 788 2,52	5 1,091 3,533
'yringham,	527 1,57	1 901 2,69	0   1,428   4,261
Washington,	2,840 8,58	2   874   2,19	
Vest Stockbridge,	757 2,18		4 1,497 4,344
Villiamstown,	$\begin{array}{c ccccccccccccccccccccccccccccccccccc$		
Windsor,	414.5 1,02	- 1,715	2,121 2 0,021
BRISTOL.	30,59513 \$114,03	3 17,437 \$55,10	5 48,03216 \$169,138
Acushnet,	1,879 5,66		0 2.670 S,203
Attleborough,	4,088 21,80	0   1.422   4.68	9 5,510 26,489
Berkley,	220 79	9 841 3.4	
Dartmouth,	2,397 7,49	0 2,217 5,47	
Dighton,	822 3,00 2,647 9,74		
Easton,	$ \begin{array}{c ccccc} 2,647 & 9,74 \\ 355^{1} & 1,19 \end{array} $		
Fairbayen	1,026 4,74		
Freetown,	1,570 4,93	2 556 2.08	
Mansfield,	1,203 4,60	7   821   2,93	9 2,024 7,546
New Bedford,	396 88		5 415 938
Norton,	1,165 4,64	0 546 1.7	$\begin{bmatrix} 2 & 1,711 & 6,372 \\ 4 & 3,115 & 9,023 \end{bmatrix}$
Raynham,	2,345 6,85 2,406 8,37		
Rehoboth,	1,360 6,38	1 758 2,79	
Somerset,	10 4	0 109 47	6 119 516
Swansea,	1,042 3,07	9 928 3,0	
Paunton,	2,905 8.60	0 1,644 3,91	
Westport,	2,759 11,19	8 1,765 6,7-	4,524 17,939
DUKES.	28112 \$1,44	6 1,66412 \$8,03	66 1,946 \$9,502
Chilmark,		3 538 2,3	1 557 2,394
Cottage City,	65 3-		
Edgartown,	79 43		
Gay Head,	-	-   76   4	$\begin{bmatrix} 6 \\ 6 \end{bmatrix} = \begin{bmatrix} 76 \\ 8 \end{bmatrix} = \begin{bmatrix} 416 \\ 16 \end{bmatrix}$
Fishury,	118% 50		
ESSEX.	17 007 000 00	12 001 5716	
	17,697 \$66,99		
Amesbury,	1,650 6,2		$\begin{array}{c ccccccccccccccccccccccccccccccccccc$
Andover,	214 1,10	$\begin{array}{c ccccccccccccccccccccccccccccccccccc$	78 2,855 13,52 59 539 2,66
Beverly,	1,046;		
Bradford,	224 9	4    389   1,6	13 613 2,58
Danvers,	351 1,23	24   305   1,19	95 656 2,41
	476% 2,3	9 496 2,8	16 97214 5,19
	1,036 3,6	0 700 2,6	$\begin{array}{c ccccccccccccccccccccccccccccccccccc$
Georgetown,			100 101
Georgetown,	353 1,89	$\begin{array}{c ccccccccccccccccccccccccccccccccccc$	58 H S2617 2 24
Georgetown,	353 1,89 512 1,9	83   31433 1.3	
Georgetown, GLOUCESTER, Groveland, Hamilton,	353 1,89 512 1,9 270 1,3 335 1,0	$\begin{vmatrix} 16 \\ 05 \end{vmatrix} = \begin{vmatrix} 630 \\ 270 \end{vmatrix} = \begin{vmatrix} 3,1 \\ 1,0 \end{vmatrix}$	11 900 4,490 88 605 2,183
GLOTGESTER, Groveland, Hamilton, HAYERHILL, Ipswich,	353 1,89 512 1,9 270 1,3 335 1,0 622 2,0	$egin{array}{c c c} 46 & 630 & 3,1 \\ 95 & 270 & 1,0 \\ 97 & 794 & 3,5 \\ \hline \end{array}$	14   900   4,490 88   605   2,183 71   1,416   5,660
Georgetown, GLOUCESTER, Groveland, Hamilton, HAYERUILL,	353 1,89 512 1,9 270 1,3 335 1,0 622 2,0	$egin{array}{c c c c c c c c c c c c c c c c c c c $	11 900 4,490 88 605 2,183

# $\label{eq:agricultural products} \mbox{ BY NAME} \mbox{$-$ Continued.}$ $\mbox{FIREWOOD} \mbox{$-$ Continued.}$

							For	SALE	For	USE	AGGRE	GATES
Counties,	CITIE	s, an	ъ То	WXS.			Cords	Value	Cords	Value	Cords	Value
ES	SEX-	– Co	n.									
Lynnfield, Manchester, Merrimac, Methuen, Middleton, Newbury, Newbury, Newbury, North Andover, Peabody, Rockport, Rowley, Salebury, Salebury, Saugus, Swampscott, Topsfield, Wenham, West Newbury,							1,319 384 600 1,060 422 600 2,154 1,017 15 1,400 6 29 1,036 108 82	\$6,143 2,108 1,000 4,378 1,543 2,728 1,543 2,725 5,226 115 3,176 3,176 148 4,159 486 420	248 10114 11 1,10032 476 407 155 987 473 79 1,120 6 412 94 4708 378 282	\$912 550 35 3,794 1,527 1,722 671 2,950 1,576 540 2,277 36 1,156 409 2,190 1,770 814	1,567 485½ 611 2,229½ 898 1,007 215 3,141 1,490 94 2,550 12 441 1,130 4 943 486 364	\$7,055 2,658 1,035 8,172 3,070 4,450 941 10,225 6,802 655 5,453 72 1,304 4,568 2,849 2,849 2,256 1,234
FI	RANE	LIN	ĭ.				13,281,4	\$42,221	33,05312	\$103,228	46,335	\$145,449
Ashfield, Bernardston, Buckland, Charlemont, Colrain, Conway, Deerfield, Erving, Gill, Greenfield, Hawley, Heath, Leverett, Leyden, Monroe, Montague, New Salem, Northfield, Orange, Rowe, Shelburne, Shelburne, Shutesbury, Sunderland, Warwick, Wendell, Whately,							566 203 691 849 <sup>1</sup> / <sub>4</sub> 554 661 677 428 410 1,100 910 421 <sup>1</sup> / <sub>2</sub> 857 807 87 600 461 <sup>1</sup> / <sub>4</sub> 510 389 320 245 133 35 1,173 302 101	2,291 843 2,907 3,292 1,954 2,125 1,295 7,755 4,520 3,236 3,236 1,420 1,521 2,022 1,314 1,306 1,490 1,376 795 889 340 112 2,370 112 2,370 723 400	1,812 1,230 1,095 1,080 1,896 1,466 1,466 1,667 408 1,048 1,048 1,267 1,212 1,073 801 383 1,270 2,045)/2 2,103 61,051 1,333 872 1,387 1,387 1,005 1,108	8,214 3,388 3,570 5,602 5,603 5,688 7,484 1,110 3,602 4,416 3,898 2,674 3,191 2,673 767 3,565 6,545 5,548 4,884 2,179 3,559 3,603 2,549 3,938 2,226 4,152	2,278 1,423 1,758 1,929; 2,450 2,127 2,344 836 1,494 2,148 2,117 1,633; 1,308 470 1,870 2,507 2,613 2,710 1,356 1,296 1,466 907 2,560 1,397 1,397 1,397	10,505 4,231 6,777 6,894 7,567 8,221 9,609 2,405 4,357 8,936 7,134 4,100 4,712 4,095 1,129 4,879 7,941 7,257 6,260 2,974 4,44 4,44 2,661 6,308 2,954 4,552
П	АМР	DEN	r.				21,556%	\$61,274	28,21312	\$73,207	49,77014	\$134,511
Agawam, Blandford, Blandford, Chester, Chicopee, Granville, Hampden, Holland, Holvoke, Longmeadow, Ludlow, Monson, Monstomery, Palmer, Russell, Southwick, Springfield, Wales, Westfield West Springfield, Wilbraham,							276 1,345 1,254 980 90612 42432 330 67314 837 495 3,473 1,523 413 1,681 2,234 955 542 22,480 909 552	744 8,240 8,929 2,963 3,240 1,188 811 1,589 1,115 1,799 1,066 8,586 1,065 1,706 2,862 1,706 1,706 4,945 1,706 4,945 1,706 1,505 1,424 1,831 1,851	1,078 2,160 1,703 1,655)½ 7,26 2,464 1,283 650 451 813 1,483 2,087 1,683 812 1,374 585 1,202 666 2,485 653 1,323	3,386 5,969 4,070 4,449 2,114 5,663 3,027 1,230 1,567 3,015 5,727 1,942 4,836 1,791 2,735 1,944 1,942 1,366 1,747 2,274 3,338	1,054 3,505 2,967 2,635 4,722 2,858 4,613 1,323 4,961 3,410 3,410 1,285 2,764 2,026 1,127 1,127 1,128 1,128 1,129 1,127 1,128 1,127 1,128 1,128 1,127 1,128 1,127 1,128 1,127	4,130 9,218 7,909 7,402 5,354 6,801 3,838 3,069 2,702 4,814 10,081 9,585 3,007 8,433 6,736 5,597 3,110 15,321 6,505 5,189
П.	AMPS	HIR	E.				24,786	\$74,626	29,216	\$83,043	54,002	\$157,669
Amherst, Belchertown, . Chesterfield, . Cummington, .	:	:	:	:	:	:	1,111 3,945 363 490	3,189 12,260 1,131 1,244	1,913 3,354 1,380 1,752	5,534 11,365 3,736 3,806	3,024 7,299 1,743 2,242	8,723 23,625 4,867 5,050

FIREWOOD — Continued.

Emiled, 223 756 S55 1,295 1,005 2,006 Coefficients	Corre	TIEG	Ciri	ro .	VI. T	OFF			For	SALE	For	Usu	AGGR	EGATLS
Bast hampton,	COLN	iles,	CIIII	co, A	Ι Ι	OWNS	•		Cords	Value	Cords	Value	Cords	Value
Enifield, 223 756 S55 11.065 1.055 2.001 Gorden, 259 111 746 2.165 1.002 3.000 Gorden, 3.751 8.751 1.252 2.456 1.002 3.000 1.102 1.1	II	АМІ	евии	RE-	— Co	n.								
Gesheck, 259 C11 746 2,163 1,003 3,925 C8 catchy, 3,722 S,722 C4,63 1,003 1,003 1,103 1,004 1,105 1,105 1,004 1,105 1,10					:		:		223			\$3,342 1,905		\$5,973 2,69 <b>1</b>
Greenwisch, 11112 332 718 1.028	Goshen, Granby	•			•	•	•			914	746	2,168	1,026	3,082
Hatfield,	Greenwich,	:	:	:	:	:	:			342		1,528	85914	1,870
Huntington,		•	•	٠	•	•	•			3,387				6,703
Natriamstron	Huntington,	:	:	:	:	:	:					3,095		4,920
Pellam.    609	Muddlefield, Nobthampto		•	•	•	٠	٠					2,922	1,400	3,836
Prescott, 244 504 1006 224 2345 1,270 2,519 8001 1 1,000 1 1,0	Pelham, .	.,,.	:	:	:	:	:		669	2,567	1,194	2,929	1,863	5,496
South Intelley, 1.375		•	•	•	:	:	•		593			2,809   2,845		
Ware,	Southampton.		·	:	÷	÷	÷		1,305	4,695	1,787	5,521	3,092	10,216
Westhampton,   2216   7.501   1.011   2.992   2.627   10.528   6.028   Worthington,   207   1.212   1.999   5.555   2.506   6.767   MIDDLESEX.   31,655   \$100,027   20,730   \$97,072   61,304   \$207,890   Acton,   1.201   4.601   360   1.104   1.651   5.795   Artington,   20   100   4.601   360   1.104   1.651   5.795   Artington,   20   100   4.601   360   1.104   1.651   5.795   4.605   1.207   3.483   3.602   3.483   3.602   3.483   3.602   3.483   3.602   3.483   3.602   3.483   3.602   3.602   3.483   3.602	South Hadley. Ware.	, ,	•	•	•	•	•							
MIDDLESEX.   31,655   \$100,027   29,739   \$97,972   \$61,594   \$205,899   \$4610,	Westhampton	, :	÷			÷	·		2.216	7,501	1,011	2,992	0,227	10,523
Acton,			:	:	:	:	:	:					$2,43314 \ 2,396$	
Acton,		М1	DDL	ESE	X.				31,655	\$109,927	29,739	\$97,972	61,394	\$207,890
Ashland, 317 1,178 255.16 1,423 70.25 2,601   Bedford, 527 711 445 1,506   Bedford, 757 2,553 200 1,044 1,156 3,507   Bedford, 757 2,553 200 1,044 1,156 3,507   Bedford, 757 2,553 200 1,044 1,156 3,507   Bedford, 757 2,553 200 1,044 1,156 3,507   Bedford, 757 2,553 200 1,044 1,156 3,507   Bedford, 757 2,553 200 1,044 1,156 3,507   Bedford, 1852 652 3.00 1,149 56514 1,531   Burlington, 335 1,125 400 1,623 704 2,738   Burlington, 335 1,125 400 1,623 704 2,738   Burlington, 335 1,125 400 1,623 704 2,738   Burlington, 403 1,643 1,136 4,042 1,644 5,600   Bedford, 403 1,643 1,136 4,042 1,644 5,600   Bedford, 403 1,643 1,136 4,042 1,644 5,600   Bedford, 403 1,643 1,136 4,042 1,644 5,600   Bedford, 403 1,643 1,136 4,042 1,644 5,600   Bedford, 403 1,643 1,136 4,042 1,154 5,600   Bedford, 404 1,156 1,150 1,15	Acton, .								1,291	4,661			1,651	5,795
Ashland, 317 1,178 255.16 1,423 70.25 2,601   Bedford, 527 711 445 1,506   Bedford, 757 2,553 200 1,044 1,156 3,507   Bedford, 757 2,553 200 1,044 1,156 3,507   Bedford, 757 2,553 200 1,044 1,156 3,507   Bedford, 757 2,553 200 1,044 1,156 3,507   Bedford, 757 2,553 200 1,044 1,156 3,507   Bedford, 757 2,553 200 1,044 1,156 3,507   Bedford, 1852 652 3.00 1,149 56514 1,531   Burlington, 335 1,125 400 1,623 704 2,738   Burlington, 335 1,125 400 1,623 704 2,738   Burlington, 335 1,125 400 1,623 704 2,738   Burlington, 403 1,643 1,136 4,042 1,644 5,600   Bedford, 403 1,643 1,136 4,042 1,644 5,600   Bedford, 403 1,643 1,136 4,042 1,644 5,600   Bedford, 403 1,643 1,136 4,042 1,644 5,600   Bedford, 403 1,643 1,136 4,042 1,644 5,600   Bedford, 403 1,643 1,136 4,042 1,154 5,600   Bedford, 404 1,156 1,150 1,15	Arlington, . Ashby,	:	:	:	:	:	:	- 1	$\frac{20}{1.753}$		1.267	3.493		100 8.448
Bellord,	Ashland, .								317	1,178	35514	1,423	7021/2	2,601
Bellmont,	Ayer, Bedford, .	:	:	:	:	:	:	- 4		2,771 2,853				4,467 3.897
Boxborough,         183½         682         350         1,149         563½         1,831           Burlington,         335         1,125         459         1,623         794         2,748           Carlisle         560         1,500         503         1,311         1,063         2,901           Chelmsford,         493         1,648         1,186         4,042         1,634         5,600           Oncord,         893         3,580         935         3,292         1,503         6,842           Oracut,         1,012         3,257         742         2,523         1,734         5,815           Outstable,         473         1,623         848         1,893         1,821         3,231           Framingham,         551         2,652         714         2,652         1,747         415           Framingham,         551         2,652         714         2,652         1,265         5,504           Fortion,         1,242½         3,570         1,520         6,253         3,052         1,025           Hollston,         1,258         4,298         914         3,404         2,172         7,72           Hollston,         1,250 </td <td>Belmont, .</td> <td></td> <td>•</td> <td>•</td> <td></td> <td>•</td> <td>•</td> <td></td> <td>-</td> <td>- 1</td> <td>8</td> <td>48</td> <td>8</td> <td>48</td>	Belmont, .		•	•		•	•		-	- 1	8	48	8	48
Barlington, 335 1,125 459 1,623 794 2,748 Zarlisle . 560 1,500 503 1,311 1,003 2,901 Chelmsford, 493 1,643 1,186 4,042 1,634 5,690 Concord, 883 3,580 905 3,292 1,593 6,842 Draeut, 1,012 3,257 742 2,523 1,754 5,815 Draeut, 200 100 57 315 77 415 5,815 Dramingham, 551 2,622 714 2,652 1,265 5,504 Gramingham, 551 2,622 714 2,652 1,265 5,504 Gramingham, 1,242½ 3,570 1,520 6,253 3,062¼ 10,129 Gramingham, 1,242½ 3,570 1,520 6,253 3,062¼ 10,129 Gramingham, 1,242½ 3,570 1,520 6,253 3,062¼ 10,129 Gramingham, 1,242½ 3,570 1,520 6,253 3,062¼ 10,129 Gramingham, 1,242½ 3,570 1,520 6,253 3,062¼ 10,129 Gramingham, 1,242½ 3,570 1,520 6,253 3,062¼ 10,129 Gramingham, 1,242½ 3,570 1,520 6,253 3,062¼ 10,129 Gramingham, 1,242½ 3,570 1,520 6,253 3,062¼ 10,129 Gramingham, 1,242½ 3,570 1,520 6,253 3,062¼ 10,129 Gramingham, 1,242½ 3,570 1,520 6,253 3,062 1,121	Boxborough,	:	:	:	:	:	:	- 1					2,859 56034	
Chelmsford,   498   1,648   1,156   4,042   1,634   5,690			•	•		•	٠	- 1	335	1,125		1,623	794	2,748
Dracut,   1,012   3,257   742   2,528   1,754   5,815	Chelmsford,	:	:	:	:	:	:	- 1						
Dunstable,		٠	•	•	•	٠	•			3,580				
Framingham,         551         2,022         7,14         2,652         1,265         5,00           Holliston,         1,242/2         3,870         1,820         6,253         3,062/2         10,129           Holliston,         1,258         4,293         914         3,404         2,172         7,702           Iongolin,         160         603         321         1,533         481         2,229           dexington,         252         975         346         1,115         508         2,000           incoin,         1,599         5,512         406         1,213         2,005         6,755           intetion,         276         763         809/3         2,198         1,076½         2,905           intetion,         276         763         809/3         2,198         1,076½         2,905           Marborough,         15         94         292         115         44         290           Marborough,         1,975         7,378         1,055         3,597         3,600         11,175           Maynard,         257         628         103         350         350         101           Medfrox,         135         <	Dunstable, .	:	:	:	:	:	:		473	1,623		1,608	1,321	
1,242  2		٠	•	•	•	•	٠			2 (52)	57 -1.1	315	1 265	
Hopkinton,   1,258   4,298   914   3,404   2,172   7,702   Hudson,   160   603   321   1,535   481   2,229   1,555	Groton, .						÷	- 1			1,820	6,253	3,06212	10,129
Hudson,   160   603   321   1536   481   2,220   Lexington,   252   975   346   1,115   598   2,000   Lincoln,   1,590   5,512   466   1,243   2,005   6,755   1,000   1,200		:	:	:	:	:	:		1.258	4.208				$\frac{247}{7.702}$
Lincoln	Hud-on, .			•				- 1	160	693	321	1,536	481	2,220
Carteleton   276   763   800   2   2,108   1,076   2   2,008   1,000   2   2,000   1,000   2   1,000	Lincoln, .	:	:	:	:	:	•		1,599				2,005	
MALDEN, 155 94 29 145 44 233 MarBorough, 1,975 7,378 1,055 3,797 3,060 11,175 Maynard, 257 628 103 350 360 987 Medford, 135 550 61 283 193 833 Natick, 10 40 44 133 54 175 Newtron, 155 1,012 123 651 308 1,663 North Reading, 1,604 4,813 451 1,302 2,085 6,115 2epperell, 291 943 1,651 4,927 1,042 5,570 Nirley, 591 3,460 1,563 5,068 1,954 8,537 Newtron, 1777 3,385 267 894 1,044 4,272 1,042 5,570 Nirley, 591 3,460 1,563 5,088 1,954 8,537 North Reading, 1,203 3,333 1,053 1,653 1,044 4,272 1,042 5,570 Nirley, 591 3,460 1,563 5,088 1,954 8,537 North Reading, 1,203 3,333 1,055 267 894 1,044 4,270 Nirley, 1,203 3,333 1,055 267 894 1,044 4,270 Nirley, 1,203 3,333 1,055 267 894 1,044 4,270 Nirley, 1,203 3,203 1,005 2,304 2,235 7,727 Nirley, 1,204 1,205	Littleton, .	•	٠	•	•	•	•	- 1	276	763	80012	2,198	1,07612	2,961
Marlborough, Maynard, Maynard, Maynard, Maynard, Maynard, Maynard, Medford, Medf	Malden, .	:	:	:	:	:	:	- 1			29	145		239
Medford		٠	•	٠	•	•	•					3,797		11,175
National State   Nati	Medford, .	:	÷	:	:	:	:	- 1	2.51	023	1331	505		505
New York   155	Melrose, . Valiek	•	٠	•	•	•	٠	- 1						
Pepperell	NEWTON, .	:	÷	÷	:	:	:	- 1	185	1,012	123	651	308	1,663
Reading         1,886         3,992         30212         1,151         1,68812         5,143           Sherborn         777         3,385         267         894         1,044         4,279           Shirley         591         3,469         1,563         5,068         1,954         8,537           Somerville         -         -         812         50         8 5         5,568         18           Stoneham         -         -         812         50         8 5         5,568         18         18           Stow         1,230         3,933         1,005         3,794         2,235         7,727         5,727         5,727         5,727         5,727         5,729         2,235         7,727         5,727         5,727         5,727         5,727         5,727         5,727         5,727         5,727         5,258         6,288         7,727         5,259         1,46812         4,095         2,23512         6,288         7,727         5,259         1,229         4,526         6,288         2,172         1,050         2,417         1,018         4,526         7,727         7,727         5,258         80         2,417         7,05         2,911         1,72		;, ·	•	•	•	•	•	•						
Shirley, 501 3,460 1,363 5,068 1,954 8,557 800 MERCHILE, 3 158 3 18 8 18 800 melam, 8 14 50 84 5	Reading, .		·		·		·		1,386	3,992	3021/	1,151	1,68812	5,143
SOMERVILLE,   -	Shirley	:	:	:	•		:	:			1 363			4,279 8,587
$\begin{array}{c ccccccccccccccccccccccccccccccccccc$	SOMERVILLE,			•					-	-	3	18	3	18
$\begin{array}{c ccccccccccccccccccccccccccccccccccc$		:	:	:	:	:	:	:	1,230	3.933			2.235	
$ \begin{array}{c ccccccccccccccccccccccccccccccccccc$	Sndbury, .			•	•	•	•		558	2,503	1,46814	4,095	2,32614	6,988
$ \begin{array}{c ccccccccccccccccccccccccccccccccccc$	Cownsend	:	:	:	:	:	:						1,229	4,520
$\begin{array}{c ccccccccccccccccccccccccccccccccccc$	$\Gamma_{ m yngsborough}$	, .	•	•	•		•	.	1,018	3,177	710	2,0-1	1.728	5,258
$ \begin{array}{c ccccccccccccccccccccccccccccccccccc$	WALTHAM	:	:	:	:	:	:						194	
Westford, Westford, Weston,	Watertown, Wayland	•	•	•	٠	•	٠		- 1	- 1	2	10	2	
Weston,	Westford, .	:	:	:	:	:	:	:	4613	195	1,9211/2	6,918	1,968	7,113
Winchester,		:	:	•			•		636	2,793		3,213		
NANTUCKET 23 \$98 23 \$98	Winchester,		:	:	:	÷	:		126	764	219	1,019	345	1,783
	woburn, .	•	•	٠	•	•	•	•	263	954	212	944	475	1,893
Nantucket,		NA	TU	CKE	T.				_	-	23	\$98	23	\$98
	Nantucket,								_	_	23	98	23	98

### ${\tt AGRICULTURAL\ PRODUCTS\ BY\ NAME-Continued.}$

FIREWOOD — Continued.

Contrary Commence Towns	FOR	SALE	For	USE	AGGR	EGATES
COUNTIES, CITIES, AND TOWNS.	Cords	Value	Cords	Value	Cords	Value
NORFOLK.	20,21913	\$72,936	11,143	\$36,971	31,362½	\$109,907
Bellingham,	6521,		72514		1,378	3,776
Braintree,	466	1,930	108	512	574	2,442
Brookline,	20 1,414	120 5,006	39 325	211 1,180	59 1,739	331 6,186
Canton,	359	1,703	261	1,109	620	2,812
TO 11	1,302	6,759	506	2,180	1,808	8,939
Dover,	53513	2,479	528	1,710	1,06312	4,189
Foxborough,	883 1,880	2,985	590 893	1,977	1,473	4,962 7,535
Holbrook,	1,743	4,826 5,402	98	2,709 422	2,773 1,841	5,824
Hyde Park,	24	124	38	186	57	310
Medfield,	151	653	430	1,463	611	2,116
Medway,	196	578	320	1,017	516	1,895
Millis,	535 260	2,048 1,240	446 178	1,178 915	981 438	3,226 $2,155$
Milton,	88	505	200	740	288	1,245
Norfolk,	1,139	2,882	948	2,178	2,087	5,060
Norwood,	396	1,903	253	1,119	649	3,022
Quincy,	<del>.</del>	- [	12	67	12	67
Randolph,	1,043	4,481	360	1,444	1,403	5,923
Sharon,	943 1,801	3,375 6,710	609 47533	2,135 1,695	1,552 2,276½	5,510 8,40 <b>5</b>
Stoughton,	881	2,899	840	2,231	1,721	5,130
Wellesley,	79	410	167	918	246	1,328
Weymonth,	1,130	5,039	433	1,927	1,563	6,966
Wrentham,	2,2681/2	6,620	1,365	3,931	3,63312	10,551
PLYMOUTH.	31,109	\$99,914	16,2411/2	\$49,869	47,35012	\$149,783
Abington,	625	2,177	368	1,127	993	3,304
Bridgewater,	1,534	5,615	851	2,544	2,385	8,159
Brockton,	1,209	4,623	219	1,002	1,428	5,625
Carver,	1,114	2,301	472	1,165	1,586	3,466
Duxbury,	761	2,487	681	2,600	1,442	5,087
East Bridgewater,	$1{,}115$ $710$	3,336 2,093	520 ½ 648	1,513 1,246	1,635½ 1,358	$\frac{4,849}{3,339}$
Hannax,	2.992	7,273	554	1,659	3,546	8,932
Hanson,	821	2,657	6261/2	1,938	1,447 1/2	4,595
Hingham,	453	1,733	182	650	635	2,383
Kingston,	1,005	3,195	590	2,093	1,595	5,288
Lakeville,	1,424	5,424 520	1,066	3,089 306	2,490 314	$8,513 \\ 826$
Marion,	$189\frac{1}{2}$ $955$	2,902	1241/2 870	3,410	1,825	6,312
Mattapoisett,	798	2,668	591	1,725	1,389	4,393
Middleborough,	8,017	28,691	2,358	7,131	10,375	35,822
Pembroke,	94512	2,033	775	2,142	1,72012	4,175
Plymouth,	1,091	4,386	456	1,690	1,547	6,076 $4,443$
Plympton,	1,022 1,690	2,972 4,300	577 1,169	$\frac{1,471}{2,823}$	1,599 2,859	$\frac{4,445}{7,123}$
Rockland,	339	914	71	245	410	1,159
Scituate,	155	775	675	2,659	830	3,434
South Abington,	427	1,405	272	984	699	2,389
South Scituate,	709	2,107	819	2,508	1,528	4,615
Wareham,	628 380	2,196 1,131	367 339	1,015 1,134	995 719	$3,211 \\ 2,265$
in est situage mater,		.,	330	.,		,
WORCESTER.	66,3031/2		62,422	\$196,580	128,725½	\$404,919
Ashburnham,	623	2,140 1,918	1,34312	$\frac{4,416}{2,917}$	1,966½ 1,754	6,556 4,835
Athol,	$\frac{671}{952}$	3,986	1,083 649	2,358	1,601	6,344
Auburn,	3401g	1,267	2,336	6,657	2,6761/2	7,924
Berlin,	445	1,574	728	2,825	1,173	4,399
Blackstone,	1,458	4,112	61612	1,737	2,07412	5,849
Bolton,	648	1,931	1,105	3,400	1,753	5,331
Boylston,	3,639	9,957	820	2,135	4,459	12,092
Brookfield,	$\frac{2,049}{2,660}$	6,518 8,249	1,224 1,202	3,936 5,277	3,273 3,862	10,454 $13,526$
Charlton,	185	796	112	442	297	1,238
Dana,	472	1,211	836	2,003	1,308	3,214
Douglas,	1,044	3,528	1,187	2,955	2,231	6,483
Dudley,	1,715	5,344	1,020	2,786	2,735	8,130
	2,435	9,087	1,343	5,212	3,778	14,299
FITCHBURG,	325	1,343 5,403	627 980	2,355 3,676	952 2,446	3,698 9,079
Gardner,		0.495 []	980		0.110	10,091
Gardner,	1,466		2.912 1	7.5023	j 5,146 i	
Gardner,	904	2,589	2,242 1,420	7,502 4,620	3,146 1,847	5,802
Gardner, Grafton,		2,589 1,182 9,734	$\frac{1,420}{2,024}$	4,620 5,511	1,847 5,560	5,80 <b>2</b> 15,245
Gardner, Grafton, Hardwick, Haryard,	904 427	2,589 1,182	1,420	4,620	1,847	5,802

### ${\bf AGRICULTURAL\ PRODUCTS\ BY\ NAME-Continued}.$

#### FIREWOOD — Concluded.

	_				For	SALE	For	U*SE	AGGRE	GATES
Counties, (	CITIES, A	ND TO	wss.		Cords	Value	Cords	Value	Cords	Value
WORCI	ESTER-	– Cor	1.							
Leicester, Leominster, Lunenburg, Mendon, Milford, Milford, Milford, Millbury, New Braintree, Northborough, Northbridge, North Brookfield, Oakham, Oxford, Paxton, Petersham, Phillipston, Princeton, Royalston, Rutiand, Shrewsbury, Southborough, Southbridge, Spencer, Sterling, Sturbridge,					1,643 963 718 1,507 978 <sup>1</sup> / <sub>2</sub> 1,171 1,171 155 433 493 2531/ <sub>4</sub> 2,532 1,78 397 2021/ <sub>4</sub> 7831/ <sub>5</sub> 2,1361/ <sub>5</sub> 78 493 1,050 6031/ <sub>2</sub> 939 1,013	\$5,995 2,712 1,915 4,888 3,560 4,888 3,660 2,035 1,946 1,175 3,106 7,411 1,339 942 1,354 1,713 4,495 2,415 2,415 2,416 2	957 904 1,030 1,199 606 730 1,152 843 411 726 1,006 1,155 915 1,716 843 1,407 1,449 1,446 855 726 964 1,394 1,721½	\$3,014 3,172 2,754 3,523 2,011 2,399 4,090 3,193 1,356 2,457 3,121 3,225 2,604 5,179 4,750 3,903 2,630 3,210 5,490 6,120 3,320	2,600 1,867 1,743 2,706 1,584½ 1,901 1,307 1,276 904 970½ 2,130 3,687 2,493 2,113 1,045½ 2,232½ 3,582½ 933 1,210 2,060 1,901 2,160 1,907 2,160 1,907 2,160 2	\$9,003 5,851 4,609 8,111 5,777 6,003 4,750 6,228 3,302 3,632 6,627 10,636 6,633 7,408 2,864 5,235 5,136 7,830 8,675 6,61
Sutton, Templeton,			:		1,013 1,339 208 2,049 3,741 419 1,730 508 746 567 4,218½ 531 1,312	3,191 3,997 788 6,344 12,724 1,622 5,134 1,853 1,340 2,985 13,766 2,394 3,394	1,174 1,168 1,131 1,210 1,617½ 629 557 605 575 774 1,537 770 1,054	3,320 3,405 3,585 3,620 4,288 2,051 1,320 2,338 1,747 2,467 3,760 2,297 4,036	2,187 2,507 1,339 3,268 5,358½ 1,048 2,287 1,203 1,321 1,341 5,755½ 1,301 2,366	6,51 7,40 4,37 10,46 17,01 3,67 6,45 4,19 3,09 5,45 17,52 4,69 7,43

#### RECAPITULATION.

	TH	E S'	ГАТ	E.				$289,885\imath_{4}$	\$950,628	284,108	\$881,888	573,99314	\$1,832,516
Barnstable,								4,420	19,425	4,224	17,939	8,644	37,364
Berkshire, .				•	•	•	•	27,980	79,489	36,827	105,126	64,807	184,615
Bristol, .				•		•		30,59514	114,033	17,437	55,105	48,0321/2	
Dukes, .					•			28112	1,446	1,6641/2		1,946	9,502
Essex								17,697	66,998	13,904	54,664	31,601	121,662
Franklin, .								13,2811	42,221	33,05312	103,228	46,335	145,449
Hampden, .								21,556 1	61,274	28,21312	73,237	49,77014	134.511
Hampshire.								24,786	74,626	29,216	83,043	54,002	157,669
Middlesex, .								31,655	109,927	29,739	97,972	61,394	207,599
Nantucket, .									′ -	23	98	23	98
Norfolk.			·			-		20,2194	72,936	11,143	36,971	31,3621/	
Plymouth.			·	- 1		- :	÷	31,109	99,914	16,24114		47,350%	
Worcester,	:	:	:	:	:	:	:	66,30312	208,339	62,422	196,580	128,7251	

#### LUMBER.

									For S	SALE	For	USE	AGGREGATES	
Cor	NT	ies, C	ATIES	5, AN	р то	WNS.			M feet	Value	M feet	Value	M feet	Value
		BAR	NST	ABI	Œ.				1	\$25	-	-	1	\$25
$\mathbf{Falmouth}_i$		•	•			٠	•	•	1	25	-	-	1	25
		BEI	RKS.	HIR	E.				4,46414	\$51,332	1,527%	\$19,717	5,991*	\$71,049
Adams, Alford, . Becket, . Cheshire, Clarksburg,	:	:	:	:	:	:	:	:	20 74 20 30	250 821 178 480	$egin{array}{c} 2 \\ 13 \\ 26 \\ 21 \\ 1\frac{1}{2} \end{array}$	30 251 338 178 23	2 33 100 41 31½	30 50 <b>1</b> 1,159 356 503

Commence Commence and Francis		For S	SALE	For	Use	AGGREG	GATES
Counties, Cities, and Towns.		M feet	Value	M feet	Value	M feet	Value
BERKSHIRE - Con.							
Dalton,		29314	\$2,837	1914	\$226	3121/2	\$3,063
Egremont,		$\frac{2^{\frac{1}{2}}}{144^{\frac{1}{2}}}$	30 1,268	25½ 38⅓	430 411	28 182*	460 1,679
Florida,	:	494 1	8,345	145	2,437	639	10,782
Hinsdale,	.	161/2	235	6	84	221/2	319
Lanesborough,	.	13 126	350 1,683	12½ 78	162 1,301	25½ 204	$\frac{512}{2,984}$
Lenox,		19	345	271/2	507	461/2	852
Monterey,		4761/2	3,992	80	836	55632	4,828
Mount Washington,	:	$\frac{1}{2}$	30	3 21/3	45 34	3	45 64
New Marlborough,		478	5,902	242	3,055	720 3	8,957
North Adams,	•	3	30	6	65	9 37214	95
Otis,		313½ 63	3,308 574	58% 36%	619 391	9912	3,927 965
Pittsfield,		. 72	726	99	1,525	171	2,251
Richmond,		1	40	36	590	37	630
Sandisfield,		660 296½	$\frac{5,910}{2,795}$	118 40	1,294 439	778 3361 <sub>2</sub>	7,204 $8,234$
Savoy,		75	7,664	96	1,573	171	2,237
Stockbridge,		60	1,025	27	252	87	1,277
Tyringham,		52 32	650	59	763 283	111 53	1,413 683
Washington,	:1	6	400 93	21 8	174	14	267
Williamstown,		380	7,317	28	415	408	7,732
Windsor,		241	1,054	151½	986	39212	2,040
BRISTOL.	7	3,983	\$37,982	2531/2	\$2,939	4,18612	\$40,921
Acushnet,		355	3,140	-	_	355	3,140
Attleborough,		46	690	21	315	67	1,005
Berkley,		26	355	13	209	39	564
Dartmouth,	•	456 6	4,361 140	12 2	124 40	468	4,485 180
Easton,		263	4,215	16	245	279	4,460
Fairhaven,	. ]	196	1,047	-	-	196	1,047
FALL RIVER,		40=17		1 1	10 258	50112	10 4,975
Freetown,	.	487½ 39	4,717 755	14 5	75	41	830
New Bedford,		129	819	2.	24	131	843
Norton,		234	3,390	1/2	7	23412	3,397
Raynham,	-	744.12 35	7,349 242	112 80	33 614	746 115	7,382 856
Seekonk,		1/2	15	19	387	1912	402
Taunton,		848	6,384	66	591	914	6,975
Westport,	.	67.12	363	1/2	7	68	370
DUKES.		-	-	21/2	\$12	21/2	\$12
Edgartown,	$\cdot  $	-	-	21/2	12	21/2	12
ESSEX.		$2,017\frac{1}{2}$	\$24,318	186†	\$2,283	2,203‡	\$26,601
Amesbury,		50	750	8	90	58	840
Andover,		615	7,098	44	278	659	7,376
Beverly,		-	-	2	30	2	30
Boxford,	.	66 1½	767 45	8 9	111   112	74 101 <sub>2</sub>	878 157
Bradford,		$32^{\frac{1}{12}}$	615	5	92	37.12	707
Georgetown,		19416	2,205	4	60	19312	2,265
Groveland,		3	45	1614	248 25	1914	293 25
Hamilton,	:	- 1	20	1 4	50	5	70
IIAVERHILL,	:	11/2	23	23	285	2412	308
	.	27.	425	-	-	27	425 50
Lynnfield,	. 1	305	3,060	2	50	305	3,060
Lynnfield,	- 1		1,175	4	42	11312	1,217
Lynnfield,		10914					800
Lynnfield, Manchester, Merrimae,		109½ 75	800	-	-	75	
Lynnfield, Manchester, Merrimae, Methuen, Middleton, Newbury,		75 175	800 2,100	- 1	-	175	2,100
Lynnfield, Manchester, Merrimae, Methuen, Middleton, Newbury, North Andover,		75 175 54	800 2,100 626	101/2	122	75 175 64½ 10	2,100 $748$ $169$
Lynnfield, Manehester, Merrimae, Methuen, Middleton, Newbury, North Andover, Peabody,		75 175 54 8 131	800 2,100	10½ 2 21	122 22 312	175 64½ 10 152	2,100 $748$ $169$ $2,064$
Lynnfield, Mauchester, Merrimae, Methuen, Middleton, Newbury, North Andover, Peabody, Rowley, Salisbury,		75 175 54 8 131 104	800 2,100 626 140 1,752 1,864	- 101/2 2 21 3	122 22 312 45	175 64½ 10 152 107	2,100 748 169 2,064 1,909
Lynnfield, Manchester, Merrimae, Merrimae, Methuen, Middleton, Newbury, North Andover, Peabody, Rowley, Salisbury, Salisbury, Saugus,		75 175 54 8 131 104 83	800 2,100 626 140 1,752 1,864 456	- 10½ 2 21 3 8⅓	122 22 312 45 164	$ \begin{array}{c c} 175 \\ 64\frac{1}{2} \\ 10 \\ 152 \\ 107 \\ 41\frac{1}{3} \end{array} $	2,100 748 169 2,064 1,909 620
Lynnfield, Mauchester, Merrimae, Methuen, Middleton, Newbury, North Andover, Peabody, Rowley, Salisbury,		75 175 54 8 131 104	800 2,100 626 140 1,752 1,864	- 101/2 2 21 3	122 22 312 45	175 64½ 10 152 107	2,100 745

<sup>\*</sup> Five-sixths. † Five-twelfths. † Eleven-twelfths. \$ See concluding paragraph of the Analysis.

### ${\tt AGRICULTURAL\ PRODUCTS\ BY\ NAME-Continued.}$

	For	SALE	For	Use	AGGRE	GATES
Counties, Cities, and Towns.	M feet	Value	M feet	Value	M feet	Value
FRANKLIN.	7,177	\$71,413	2,03914	\$22,568	9,21614	\$93,981
Ashfield, Bernardston, Buckland, Charlemont, Colrain, Corway, Deerfield, Erviug, Gill, Greenfield, Hawley, Heath, Leverett, Leyden, Mouroe, Moutague, New Salem, Northfield, Orange, Rowe, Shelburne, Shutesbury, Sunderland, Warwick, Wendell, Whately,	676 <sup>1</sup> 4 19 174 426 <sup>1</sup> 4 161 <sup>1</sup> 5 75 141 100 33 284 270 126 <sup>1</sup> 4 458 <sup>1</sup> 6 72 <sup>1</sup> 4 72 <sup>1</sup> 4 456 258 <sup>1</sup> 4 46 258 <sup>1</sup> 4 41 907 24 <sup>1</sup> 4 25	6,208 527 595 2,300 1,278 1,976 1,000 3,600 4,029 2,607 1,160 5,478 1,953 7,149 3,733 1,522 4,682 4,007 2,684 2,683 2,683 2,684 2,683 2,683 2,684 2,683 2,684 2,683 2,684 2,683 2,684 2,683 2,684 2,68	130 6815 79 13614 71 62 84 7 10014 127 7214 11014 46 35 27 7114 63 83 83 83 83 83 84 85 27 7114 62 84 74 85 87 714 86 87 87 88 89 80 80 80 80 80 80 80 80 80 80	1,467 826 928 1,315 1,192 709 1,123 80 1,481 1,790 795 202 319 694 607 3,494 435 827 78 544 654	80614 8712 233 563 23214 107 14113 4111 31212 237 53214 11814 22714 81614 82714 81614 82714 81614 82714 81614 82714 81614 8271	7,675 1,553 1,523 5,950 2,657 2,947 1,880 1,880 1,881 5,819 2,218 6,349 1,457 2,275 7,428 3,397 2,429 10,223 1,442 3,511 2,682 956 8,885 2,303 950
HAMPDEN.	3,432*	\$38,405	964*	\$12,018	4,09723	\$50,423
Agawam, Blandford, Brimfield, Chester, Chicopee, Granville, Hampden, Holland, HOLYOKE, Longmeadow, Ludlow, Monson, Monson, Montgomery, Palmer, Rnssell, Southwick, Springffeld, Tolland, Wales, Westfield, West Springfield, Wilbraham,	6434 588 144 565 91 29734 93 73 7 290 47 61 9014 4344 9345 510 2 310 34 4234	921 4,572 1,686 6,683 3,117 1,278 888 	15 20513 4043 12 1543 5943 43 1 2 22 22 3074 58 32 2214 58 3013 4 4 22014 70	240 1,980 482 142 142 539 616 10 28 39 431 402 300 741 840 120 120 3,253 3,253	7915 79375 18435 577 10945 357 136 74 29 29 2034 119 121 7513 1434 551 6 55043 34 11215	1,161 6,552 2,168 6,827 1,842 3,056 1,804 848 28 457 4,203 1,427 1,046 1,321 254 5,123 70 6,885 220 1,658
HAMPSHIRE.	3,688	\$43,652	989†	\$10,719	4,677†	\$54,371
Amherst, Belchertown, Chesterheid, Cummington, Easthampton, Eanfield, Goshen, Granby. Greenwich, Hadley, Hatfield, Huntington, Middlefield, Nonthampton, Pelham, Plainfield, Prescott, Southampton, South Hadley, Ware, Westhampton, Williamsburg, Worthington,	370 500 620 99 104 313 123 78 45 203 10 327,3 44 438 11,2 11 11 84 18 108,4 12 11 18 18 108,4 11,2 11	4,073 5,335 7,149 1,298 1,256 53 1,817 1,139 568 2,570 110 3,034 194 206 5,260 15 100 1,084 317 1,853 3,660 934 1,518	S514   21   2514   34   50   314   43   24   10   7   7   32   22   13   46   66   2   25   46   66   2   25   46   66   2   25   46   66   2   25   46   66   2   25   46   66   2   25   46   2   25   25   46   25   25   25   25   25   25   25   2	783   1,345   2110   427	455 4 500 761 120 129 13 173 811 4 8 8 3 2 2 4 9 2 1 1 1 4 6 8 5 1 1 1 6 4 0 122 2 3 6 0 8 7 2 2 8 8 7 2 2 8 8 7 2 2 8 8 7 2 2 8 8 7 2 2 8 8 7 2 2 8 8 7 8 7	4,556 5,335 4,94 1,418 1,683 406 2,317 1,171 1,046 0,183 351 4,092 468 410 5,497 114 1,615 647 2,032 4,367 9,547 9,547 9,547

<sup>\*</sup> Five-sixths.

				For S	SALE	For	Use	AGGRE	GATES
COUNTIES, CITIES, AND T	owns.			M feet	Value	M feet	Value	M feet	Value
MIDDLESEX.				5,263	\$54,970	71234	\$9,516	5,975%	\$64,486
Acton,				73 36	1,056		- 01	73 42	$\frac{1,056}{466}$
Ashby,	:	:		42	385 240	6	81	42	240
Ayer,	•	•		173	1,288	11	128	184	1,416
Bedford,	•	•		4	52	10 18	176 780	14 18	228 780
Billerica,	•	•		263	2,495	6	82	269	2,577
Burlington,	:	:		6	93	- 1	-	6	93
Carlisie,				12	177	2	30	14	207
Chelmsford,		•	•	45812	4,235	3612	336	495	4,571
Concord,	•	٠	:	$\frac{1}{47} \frac{1}{2} \frac{1}{2}$	$\frac{24}{621}$	5 54	150 665	61/2 1011/2	$\frac{174}{1,286}$
Dunstable,	:	:		18423	1,931	45	465	229 1/3	2,396
Framingham,				120	1.672	3914	626	15814	2,298
Groton,	•	•		242	2,248 24	87	1,051	329	$\frac{3,299}{24}$
Holliston,	•	•	.	3 436	4,110	23	256	459	4,366
Hndson,	:	:	:	29	476	9	107	38	583
Lexington,			.	-	-	2	58	2	58
Lincoln,				335	5,200	17.	150	335	5,200
Littleton,		•	:	28½ 1	337	111/2	153 150	10	490 15 <b>6</b>
LOWELL,	•	:	:	81	1,445	23	288	107	1,733
Maynard,				175	1,735	-	-	175	1,735
North Reading,		•		42334	4,241	43	521	46634	4,762
Pepperell,	•	•	٠	2312 110	$\frac{267}{1,022}$	2512	287	49 110	$\frac{554}{1,022}$
Reading,	•	:	:	9612	1,134		_	961,	1,134
Shirley,		•		5864	4,167	7213	597	658 3,	4,764
Stow,	•		•	35	410	12	134	47 220	$\frac{544}{2,931}$
Sndbury,	•	•	•	154 501	1,988 5,450	66 27	943 424	528	5,874
Tewksbury,	•	•	•	213	2,529	716	99	2201,	2,628
Tyngsborough,	:	·		1782	1,876	9	108	187°3	1,984
Wakcfield,				- "	· -	1	10	1	10
Wayland,	•	•	•	10.11	1 205	1	10 174	1 142*	10 1,479
Westford,	•	•	•	124½ 2	1,305 30	1812	25	3	55
Weston,	•	:	:	60	693	23	456	83	1,149
Woburn,		•		1/2	S	812	146	9	154
NORFOLK.				2,84214	\$30,852	208	\$2,668	3,05014	\$33,520
							100		2,067
Bellingham,	•	•	:	178 1	1,967 30	111/2	100	18912	2,001
Canton,	•	:	:	l î	22	16	8	11/2	30
Dedham,				3	60	1	25	1	85
Dover,	•	•	٠	10	200	2136	374	31½ 203¼	574 2,166
Foxborough,	•	•	:	183¼ 900½	1,889 9,968	20 9½	277 130	910	10,098
Franklin,		:	:	23212	3,366	57	609	28936	3,975
Medway,				2112	178	2	36	231/2	214
Millis,		•	•	423	4,440	41/2	70	4273/2	4,510 2,326
Norfolk,	•	•	•	$\frac{241!_{2}}{3}$	2,11 <b>1</b> 90	241/2	215	$\frac{266}{3}$	2,520
Norwood,	•	:	:		14	3	84	5	98
Sharon,	. :	•		113	1.109	31/2	40	11612	1,149
Stoughton,		•	•	23212	2,229	2	60	2341/2	2,289 1,764
Walpole,		•	٠	155	1,551 10	20	213	175 21/2	10
Weymouth,		:	:	139 139	1,618	2712	427	16612	2,045
Witch(hall)	•	•	·		,,,,,				
PLYMOUTH.				15,470	\$109,249	396	\$3,578	15,866	\$112,827
Abington,				211/2	540	2012	336	21½ 709	540 5,092
Bridgewater,		٠	•	688 13 368	4,756 2,876	5	90	373	2,966
	• •	•	:	1,145	8,179	8	121	1,153	8,300
Carver,			·	480	2,820	4	57	484	2,877
East Bridgewater,		•	•	526	4,206	112	297 142	638 996	4,503 9,218
Halifax,		•	٠	982 304	9,076 3,028	14	74	310	3,102
	• •	:	:	686	4,585	1 4	50	690	4,635
		:	÷	4	40	-	-	4	40
		•		490	2,882	16	143	506	3,025 8,460
Lakeville,		•	•	1,121	8,206	14	254 30	1,135 104	680
	•	•	•	102 972	5,883	301/2	313	1,002!3	6,196
in the first of th		:	:	316	1,810	12	95	328	1,905
Middleborough,		•	:	3,753	23,616	34	507	3,787	24,123
				<u> </u>	1	II	1	11	

	For	SALE	For	USE	AGGRE	GA11.5
Counties, Cities, and Towns.	M feet	Value	M feet	Value	M feet	Value
PLYMOUTH - Con.						
embroke,	2651,	\$1,508	_	1	2651.	\$1,50
'lymouth,	174	1,332	_	- 1	174	1,30
Hympton,	62812	1.155	213	\$07	631	4. 4
Cochester,	1,081	8,721	30	194	1,114	5,91
lockland,	. 76 10	(638	15	100	78 25	67
outh Abington,	300	1,971	1.7	-	500	1.95
outh Scitnate,	414	3,107	11	125	425	3.3
Vareham,	. 870	2,336	1	20	871	2,73
Vest Bridgewater,	. 159	1,616	521,	500	21113	2,17
WORCESTER.	15,0261,	\$170,465	1,77413	\$21,421	16,500° <sub>1</sub>	\$101,5
shburnham,	. 273	2,572	13	178	286	2,73
Athol,	977	13,625 460	1512	171	9921 <sub>3</sub> 37	13,79
Barre,	4681,	3,982	6115	604	529 1	4,6
erlin,	• 155	1,570	13	172	165	1.7
lackstone,	. 300	2,657	4	40	304	2,0
olton,	185	2,256	251,	274 194	210 ½ 100 ½	2,5 1,2
rooktield,	95	1,017 5,431	$\frac{14^{4}}{56}$	608	264	6,0
harlton,	. 785	6,952	451,	509	83313	7,5
linton,	. 35	350	6	65	41	4
ana,	36334	3,361	45%	401	40914	3.8
ouglas,	. 50 11313	483	13 41 <sup>1</sup> ;	158 630 ±	63 158	1,6
udley,	10412	1,040 1,479	4115	756	1493 <sub>2</sub>	2,2
ardner,	104.2	1,110	1	15	1	-,-
raiton.	. 2413	445	4	126	3212	5
ardwick,	. 226	2,209	52	498	278	2,6
arvard,	. 535 62014	5,555 6,849	1113	853 100 -	615 <sup>1</sup> 3 682	6.7
olden,	21513	2,148	1111	134	002	2.0
ancaster,	. 55	703	161	264	227 741,	- 1
eicester,	. 779	8,069	51,	97	7841.	8.1
cominster,	. 212	2,502	5012	501	2621	35.0
unenburg,	. 466	4,718	99	923	565	5.0
endon,	225	3,353	12	175	237 10	3,5
illbury,	10	275		_ (	1712	
ew Braintree,	. 613	91	51	765	571.	- 3
orthborough,	6513	972	20	295	851	1.1
orthbridge,	. 175	2,666	$\frac{51}{2}$	\$2	15012	2.7
orth Brookfield,	. 8 589	155 7,512	อโ	30 479	10 620	8,2
xford,	274	2,517	741,	911	34517	3.7
axton	2921/	2,897	16	165	3081,	3,0
etersham,	. 1 70	952	3212	368	102%	1,0
hillipston,	1612	162	5312	537	70	
rinceton,	55513 52813	7,208 3,866	69 21	565 230	65414 54913	7.7
utland,	46412	3,638	6213	721	527	4,:
rewsbury	. 38	595	1	14	39	,
outhborough,	. 23	360	-	-	23	:
outhbridge,	9113	930	1434	171	106	1,1
pencer,	2651 <sub>2</sub> 127	2,434 1,053	37 65	504 830	3021 <sub>2</sub> 192	2,9
nrbridge,	127	4,018	57.1g	633	50617	4.0
itton,	1700	2,605	6	67	17612	2,0
empleton,	. 1 915	1,750	11	125	226	1.5
pton	36214	3,943	681/2	1,120	431	5,1
xbridge,	. 797	10,053	13	175	810	10,2
Tarren,	317	3,432	101/2	131 76	$\frac{10^{1}}{321}$	1 3.5
Testborough,	513	95	2	20	112	3,
Test Boylston,	.   69	1,076	4214	544	11115	1.0
est Brookfield,	13214	2,144	48	728	150%	2,
estminster,	1,218	16,569	15334	1,901	1,371%	18.4
finchendon,	. 70 61	740 853	3 45	50 558	73 106	1,4
TORCESTER,	• 1 91	000	40	000	100	1, ·±

LUMBER: RECAPITULATION — Concluded.

									For	SALE	For	USE	Aggre	GATES
TII	E 2	STATE	E, AN	D Co	UNTI	ES.			M feet	Value	M feet	Value	M feet	Value
		тпв	s s	AT	Ε.				63,314*	\$632,663	9,05514	\$107,439	72,3691/3	\$740,102
Barnstable, Berkshire,									1 4,464',	25 51,332	1,527%	19,717	1 5,991†	$\frac{25}{71,049}$
Bristol, .	•	:	:	:	:	:	:		3,933	37,982	25312	2,939 12	4,18614	40,921
Essex, .	•	:	:	:	:	:	:	:	2,01732		2½ 186‡	2,283	2,203† 9,2161/	26,601
	:	:	:	:	:	:	:		7,177 3,432§	71,413 38,405	2,03912 964§	12,018	4,397% 4,677	93,983 50,423 54,373
Iampshire, Jiddlesex,			:	:	:	:	:	:	3,688 5,263	43,652 54,970	989∬ 712¾	10,719 9,516	5,97534	64,48
Yorfolk, Plymouth,		:	:	:	:	:	:	:	2,8424 15,470	109,249	208 396	2,668 3,578	3,050½ 15,866	33,520 112,82
Worcester,	•	•	•	٠	•	•	•	•	15,0264	170,465	1,7741/2	21,421	16,800%	191,886

#### RAILROAD SLEEPERS.

Counties, Cit	IES,	AND '	Tow	ss.	Number	Value	COUNTIES, CITIES, AND TOWNS.	Number	Value
BERK	SHI	IRE.			15,861	\$6,896	FRANKLIN — Con.		
Clarksburg, .					5,180	2,591	Warwick,	2,988	\$1,030
Egremont, .	÷	:	:	÷	100	40	Wendell,	3,831	1,211
Florida,	:	·	÷		675	276	Whately,	100	42
Great Barringto	n.	·	÷		2,540	943			
Monterey, .	-,				153	61			
New Marlborou	gh,				200	80	HAMPDEN.	89,375	\$33,032
North Adams,	-,				230	92			
Pittsfield, .					1,200	600	Agawam,	1,790	715
Sheffield, .					100	40	Blandford,	3,622	1,491
Stockbridge,.					283	110	Brimfield,	6,443	2,538
Tyringham, .					100	43	Chester,	1,834	759
Williamstown,					5,100	2,020	Chicopee,	3,716	1,387
							Granville,	17,573	6,315
							Hampden,	3,392	999
$_{ m BRI}$	sto	L.			18,385	\$9,640	Holland,	1,014	355
							HOLYOKE,	74	31
Attleborough,		•	•		4,155	2,816	Longmeadow,	500	235
Berkley,		•	•	•	200	100	Ludlow,	7,447	2,734
Dighton, .	•	•	•	•	544	252	Monson,	7,463	2,558
Easton,	•	•	•	•	8,700	4,345	Montgomery,	3,280	1,289 159
Freetown, .	•		•	•	440	220	Palmer,	660	$\frac{159}{2,076}$
Mansfield, .	•	•	•	•	1,435	594	Russell,	5,649 6,157	1,851
Norton,	•	•	•	•	225	92	Southwick,	2,221	688
Rehoboth, .	•	•	•	•	194	87	Wales,	15,614	6,506
Seekonk, .	•	•	•	•	1,040	475	Westfield,	776	301
Swansea, .	•	•	•	•	515	203 426	West Springfield,	150	45
Taunton, .	•	•	•	•	937	420	Wilbraham,	150	40
ES	SEX	ζ.			17	\$8	HAMPSHIRE.	71,555	\$26,472
Wenham, .					17	8	Amherst,	7,355	2,242
wennam, .	•	•	•	•	1 1	,	Belchertown,	12,134	3,948
							Easthampton,	1,600	701
FRA	XKI	JN.			75,869	\$24,899	Enfield	949	364
					1,	<b>4</b> ,	Granby,	500	150
Ashfield					250	112	Greenwich,	2,927	1,143
Bernardston,					4,778	2,024	Hadley,	9,183	3,408
Buckland, .					50	14	Huntington,	5,388	1,916
Charlemont, .					580	192	NORTHAMPTON,	3,805	1,618
Colrain					1,800	497	Pelham,	5,678	2,040
Conway, .					100	40	Prescott,	100	33
Deerfield, .					1,880	802	Southampton,	4,894	1,932
					2,925	1,241	South Hadley,	75	15
Erving,					20,930	5,420	Ware,	8,849	3,698
Erving, Gill,					3,446	1,296	Westhampton,	4,227	1,708
					200	77	Williamsburg,	3,891	1,556
Gill,					6,174	1,958			
Gill, Greenfield, . Hawley, . Leverett, .			•		300	64		04.000	010 770
Gill, Greenfield,	:				9,040	3,202	MIDDLESEX.	24,903	\$10,772
Gill, Greenfield,	:				755	308	1	600	300
Gill,	:	:				1,995	Ashby,	620	163
Gill, Greenfield, Hawley, Leverett, Leyden, Montague, New Salem, Northfield,	:	:	:		6,271				
Gill, Greenfield, Hawley, Leverett, Leyden, Montague, New Salem, Northfield, Orange,	•	•	:	:	202	80	Ashland,	358	
Gill, Greenfield, Hawley, Leverett, Leyden, Montague, New Salem, Northfield, Orange, Rowe,	•	•	:	•	202 614	80 187	Ayer,	100	4-
Gill, Greenfield, Hawley, Leverett, Leyden, Montague, New Salem, Northfield, Orange, Rowe, Shelburne,	:		:	•	202 614 955	80 187 424	Ayer,	100 1,083	380
Gill, Greenfield, Hawley, Leverett, Leyden, Montague, New Salem, Northfield, Orange, Rowe,			•	•	202 614	80 187	Ayer,	100	380 111 68

<sup>\*</sup> One-twelfth.

## $\label{eq:agricultural products by name -- Continued.}$ $RAILROAD\ SLEEPERS -- Concluded.$

Counties, Cities, and Towns.	Number	Value	Counties, Cities, and Towns.	Number	Value
MIDDLESEX - Con.			WORCESTER - Con.		
Framingham,	1,465	\$606	Dudley,	1,275	\$510
Groton,	8,736	3,681	FITCHBURG	2.000	626
Holliston,	1,900	860	Grafton,	3,293	1,232
lopkinton,	1,417	537	Hardwick,	3,207	1,190
Iudson,	336	143	Harvard,	122	59
Lincoln,	3,650	1.485	Holden,	3,502	1,377
Marlborough,	1,585	672	Hubbardston,	100	25
NEWTON,	200	80	Lancaster,	450	194
Pepperell	81	33	Leicester,	2.500	300
Sherborn,	850	852	Leominster,	2,767	1,094
Shirley,	865	270	Lunenburg,	476	133
Stow,	330	144	Mendon,	7,869	8,767
Sudbury	200	50	Milford,	2,230	552
Fownsend.	643	258	Milford,	658	168
Westford.	129	52	New Braintree,	1,165	423
restord,	1-0	02	Northborough,	30	15
			Northbridge,	1.030	370
NORFOLK.	13,012	\$4,856	North Brookfield,	250	87
nom one.	10,012	Ç-1,-100	Oakham,	4,095	1,419
Bellingham,	1,186	452	Oxford.	7,000	2,210
Dover	45	24	Rutland.	505	185
Foxborough.	1.036	453	Shrewsbury,	1,179	467
Tranklin,	790	326	Southborough,	175	63
Iedneld,	165	68	Southbridge,	200	80
Hedway,	100	50	Sterling,	2,115	732
Millis.	1.870	830	Sturbridge,	650	235
Vorwood,	190	48	Sutton,	2,550	1,044
landolph,	42	13	Upton,	8,374	3,974
Sharon,	1,125	373	Uxbridge,	8,603	3,217
Stoughton,	2,220	901	Warren,	5,120	2,059
Waipole,	743	397	Webster.	3,120	2,000
Wrentham,	3,590	921		300	118
wrentham,	3,090	321	Westborough,	387	148
	1		West Brookfield.	1,168	495
PLYMOUTH.	85	\$42	Westminster,	1,467	698
	i l	-	Westminster,	815	270
Brockton,	45	22	WORCESTER,	919	210
Rochester,	40	20			
WORCESTER.	114,062	\$43,946	RECAPITULAT	ION.	
Ashburnham,	544	197	CONTRACTOR A TOP	100 101	A100 F20
Athol,	824	344	THE STATE.	423,124	\$160,563
Auburn,	800	321		47.05	
3arre <b>,</b>	3,200	1,090	Berkshire,	15,861	6,896
Berlin	1,290	560	Bristol,	18,385	9,640
Blackstone,	3,113	1,234	Essex,	17	3.000
Bolton,	1,077	489	Franklin,	75,869	24,899
Boylston	3,665	1,382	Hampden,	89,375	280,68
Brookfield,	10,357	4,144	Hampshire,	71,555	26,47:
Charlton,	1,100	467	Middlesex,	24,903	10,77:
Hinton,	50	15	Norfolk,	13,012	4,850
		0 500	1 233	85	4.9
Dana,	9,801 234	3,768 90	Plymouth,	114,062	43,946

#### OTHER PRODUCTS.

#### TOBACCO. ·

Counties, Cities, and Towns.	Pounds	Value	COUNTIES, CITIES, AND TOWNS. Pounds	Value
DERKSHIRE.  Dalton. Egrement. Great Barrington, Hinsdale, Monterey, New Marlborough, Peru, Pittsfield, Sheffield. Tyringham, Windsor,	229,462 100 1,100 7,300 10 5,100 80,707 100 94,680 40,215 100	\$30,906 10 137 971 2 660 11,397 4 5 12,550 5,162 8	FRANKLIN — Con.  Charlemont, 3,000 Conway, 83,900 Deerfield, 482,569 Gill, 4,000 Greenfield, 485,000 Leverett, 10,850 Leyden, 295 Montague, 41,298 Northfield, 35,800 Sunderland, 182,430 Whately, 279,603	\$300 11,319 61,233 320 6,041 1,176 33 4,473 3,689 22,565 28,577
FRANKLIN.	1,174,845	\$140,006	ПАМРDEN. 912,112	\$102,266
Ashfield,	2,000 1,000	200 80	Agawam, 233,930 Chester,	27,522 7

### ${\tt AGRICULTURAL\ PRODUCTS\ BY\ NAME-Continued}.$

 ${\bf TOBACCO-Concluded}.$ 

COUNTIES, CITIES, AND TOWNS.	Pounds	Value	COUNTIES, CITIES, AND TOWNS. Pour	ds Value
HAMPDEN - Con.			HAMPSHIRE - Con.	
Granville,	23,350 1,500 56,400	\$2,282 200 5,995		\$2,201 500 \$2,800 1,680
Longmeadow, Monson, Palmer,	10 50	1 5	PLYMOUTH.	28 \$2
Southwick,	128,562 1,400	11,409 152	Hanson,	28 2
Tolland, Westfield,	3,000 406,030	345 47,780	WORCESTER. 1,	150 \$195
West Springfield,	57,805	6,568	Charlton, 1,	150 195
HAMPSHIRE.	1,893,006	\$201,554		
Amherst,	76,625	9,700	RECAPITULATION.	
Belchertown,	55 31,500 545,653	3,915 55,813	THE STATE. 4,210,	903 \$474,929
Hatfield,	929,993 1,800	99,938 324	Berkshire,	
NORTHAMPTON, Southampton,	186,900 82,850	18,935 8,726	Hampden,	$\begin{array}{c cccc} 112 & 102,266 \\ 006 & 201,554 \end{array}$
South Hadley,	2,700 230	270 46	Plymouth,	28 2 450 195

#### CEREALS.

#### BARLEY.

COUNTIES, CITIES.	AND	Tow	īs.	Bushels	Value	Counties, Cities, and Towns.	Bushels	Value
BARNST	BLE	2.		491	\$374	BRISTOL - Con.		
Barnstable,				36	33	Dighton	40	\$35
Eastham,				10	× .	Easton	. 26	20
Falmouth,				383	283		134	80
Orleans,				42	30	FALL RIVER	216	171
Sandwich,				20	15	Freetown,	. 5	
,						Mansfield,	20	20
						NEW BIDFORD,	50	10
BERKSI	HRE.			14,3821/	\$9,415	Raynham,	1	- :
				/ ~ T		Rehoboth	.1	:
Adams				721	418	Seekonk	16	0.0
		-		273	228	Somerset,	255	183
				594	427		66	49
Dalton		:		171	125	Westport,	2,290	1.961
Florida				299	170	,		-,0
Great Barrington.				6716	43			
Hancock,			Ċ	607	879	DUKES.	8514	873
Hinsdale				187	134			Ų.,
Lanesborons h			Ċ	1,344	906	Chilmark,	26%	26
				1,817	1,318	Edgartown,	53	4
Lenox		·		98	77	Gay Head,	. 8	- (
New Ashford				20	7			
New Marlborough				70	46		1	
North Adams, .				689	201	ESSEX.	4.211	\$3,616
Itia				134	144			4-7
	·		·	259	196	Amesbury,	112	83
				932	604		160	143
				1,002	602	73	87	75
			·	196	161	Boxford,	96	77
Savor,				208	178	Danvers,	20	21
				150	113	Essex,	294	25
Stockbridge, .				395	204		53	4
				40	20	GLOUCESTER	66	G-
Washiagton, .				267	228	Groveland,	56	55
				2,935	1,693	**	80	78
Windsor,				907	655	HAVERHILL,	221	223
,			-				507	42
						Lynnfield,	. 3	7
BRIST	OL.			4,716	\$3,814		. 8	5
				, ·		Merrimae,	112	7.7
Acushnet				85	75	3.1 .3	35	2
Attleborough				30	27	Middleton,	47	43
Berkley				10	10		681	485
Dartmouth,				1,468	1,098		245	188

# $$\label{eq:agricultural products} \begin{split} \text{AGRICULTURAL PRODUCTS BY NAME} & -- \text{Continued.} \\ \text{BARLEY} & -- \text{Continued.} \end{split}$$

Counties, Citii	es, and	Tows	s.	Bushels	Va!ue	COUNTY S. CITIES, AND TOWNS.	Bushels	Value
ESSEX	- Con.					MIDDLESEX - Con.		
North Andover, Peabody, .				217 110	\$158 94	Carlisle,	76 19	\$57 17
Rockport,		:		77	68	'Concord,	80	24
Rowley, .				29	26	Dra it.	4.5	
SALEM,		٠	.	10	9 97	Dunstable,	15 12	1.5
Salisbury, . Topsileld, .		٠	.	212	180	Francischam,	202	152
West Newbury,	: :	:		570	C113	Groton,	344	25.1
,						Holliston	62	59
120 4 82	11.1.157		- 1	5,2731,	00.715	Hopkinton,	5-) 80	85 7
64777	KLIN.		- 1	0,21012	\$0,11)	Hudson,	87	1.0
Ashfiell, .			.	454	340	Marliorough,	417	1184
Bucklar I,			.	104	73	Natics	45	47
Charlemout, . Colrain,		•	.	64 1,359	47 7: 9	NEWTON,	10 65	40
Jouway,		:		374	250	Sherborn,	271	557
reerfield,				22	13	Shirley,	6.5	<b>~</b> 1
Fill.			•		10	8101.	4.5	51
Preenfield, .		•	•	34	26 ] 151	Sudbury,	03 42	7.3
Iawley, . Icath		•	:	210 691	502	Towns n.l.	117	101
everett	: :	:	:	12	8	Towns rd,	12	12
evden	. :		.	2771/	163	Wayland,	15	12
Ion.o.				135	107	Westford,	83	26
Iontague		•		12 273	203 203	Weston,	27	25 4
New Sal m Northfield, .		•		165	125	Winehester,	5	5
Tange		:	:	184	128			
lowe,				863	222			
hed ame.				407	3.8	NORFOLK.	1,0071	\$371
lud. shury, .		•		28 117	13	D Barcham,	75	70
Varwick, . Vendell, .		•	:	16	12	Canton	10	10
Vhately,		Ċ	:	15	15	('disset	4	4
			1			I) lham,	170	105
11.4.311	OTITIST		}	3,1973	\$2,841	Foxberough.	95 27	21
11,3,311	1711111		1	9,121 1	Ç=90±1	Franklin,	16112	121
Agawam			.	60	15	Meddeld	104	103
Landford, .				1,109	~! J-	Madway,	5	4
Brimfield, .			.	602	4 5 (3) 1	Millis	5 46	3
Mester Micopec, .		•		482 25	711	Needbam,	25	15
Franville, .		÷		92	in	Sharen.	78	15 72 15
Iamaden, .				04	1.3	Staren. Walpole,	14	15
former.				103	27	W cr	20	15
015001.		٠		220 2	115	Weve buth,	19 108	15 53
tones mery.		•	:	45	110 87	Wieninani,	100	
Southwick, .	: :	:		80	23			
PRINGFIELD,			.	10	ă	PLYMOUTH.	485	\$004
Polland, .				De4	251	11.11	0.5	0.
Wales, Westiield, .				40 11.:	28	Bridgewater,	25 20	25 12
a cautout		•	.	11.;		Harland A.	77	1.4
			İ			Him. A. Himan,	15	9
27 ( 252)	SHIRE.			2,027	\$1,641	Lukevine,	\$7	3
11"7711,				43.11	.19	Will be ush	\7 2	100
				30 114	21 86	1 1 1 1 1 1 1 1 1 1 1 1 1 1 1 1 1 1 1 1	11	12
\mherst					(1)	P'yr.with,	26	18
Amherst Belchertown,		:		0.5				10
Amherst. Belchertown, Thesterfield, Tunnaington,		:		215	198	i Parister,	10	
Amherst. Belchertown, Thesterfield, Tunnaington, Enfield,		:		245	198	S. 1 rate	246	220
Amherst, Belchertown, Thesterfield, Tunnington, Infield, Foshen,		:		245 4 124	50	Pich ster		220
Amherst, Belchertown, Thesterfield, Tunnington, Enfield, Joshen, Tunington,				235 4 124 23	10	S. trate	246	220
Amherst, Belchertown, Thesterfield, Tunnington, Enfield, Foshen, Lunnington, Juddbenchl,				265 4 124 23 342	50	, South Schunte,	246	220 4
Amherst. Belchertown, Thesterfield, Tunnelington, Infield, 40-hen, Iumington, Juditacld, Climan, Juditacld,				265 4 124 23 342 41 271	20 10 20 40 245	SUFFÔLK.	266 10 65	200 4 852
Amherst, Belchertown, Theste, field, unmediagron, infield, ioshen, lumington, diddleaded, b. Heun, field, bressett,				255 4 124 23 342 44 271 447	20 20 40 42 247	, South Schunte,	246 10	200 4 852
Amherst, Belchertown, Theste field, Tunnidagton, Entield, ioshen, Itunington, Jaddeauld, 5, Hrom, Tainfield, Tressett, South, impron,				255 4 124 23 342 44 271 447 15	203 203 42 248 377 30	SUFFOLK.	266 10 65	200 4 852
Amherst, Belchertown, Cheste deld, Cummington, Infield, Toshen, Lundington, Middlendeld, Delreen, Claimfield, Pressect, South, impton, Ware,				255 4 124 23 342 41 271 447 15	20 200 42 245 245 374 30	SUFFOLK.	266 10 65 65	220 4 8 52 52
Amherst, Belchertown, Theste field, Tunnington, Enfeld, Toshen, Tunington, Maddeadh, D. Breen, Tainfield, Presect, South, mpton, Ware, Williamsburg,				255 4 124 23 342 41 271 447 15 9	20 200 42 248 248 20 20 20	SUFFOLK.	266 10 65	200 4 £ 52 52
Amherst, Belchertown, Theste field, Tunnington, Enfield, Toshen, Tunnington, Middleadh, Tunnington, Middleadh, Tunnington, Middleadh, Tunnington, Ware, Ware, Williamsburg,				255 4 124 23 342 41 271 447 15	20 200 42 245 245 374 30	Surffolk.  Suffolk.  Inston.  WORCESTER.  Ashbariam.	266 10 65 65 65 29.48 742	220 4 852 52 \$24,204 847
Amherst, delehertown, heste deld, tunndagton, andeld, ioshen, lumination, dableacht, b. Huan, tainfield, resect, tourhandton, Wirkansburg, Wirkansburg, Vorthington,				255 4 124 23 342 41 271 447 15 9 8 203	20 20 20 40 42 347 30 37 37 37	SUFFOLK.  Buston.  VORCESTER.  Ashburiam,	256 10 65 65 29,48 742 226	220 4 8.52 822,204 827,204 547
Amherst, Belchertown, Theste deld, Tunnidagton, Entield, Fosher, Itunington, Galleadh, Fosher, Talintleld, Tresect, South, and ton, Ware, Williamsburg, Worthington,				255 4 124 23 342 41 271 447 15 9	20 200 42 248 248 20 20 20	SUFFOLK.  ROSTOL.  VORCESTER.  Ashburiam,	256 10 55 (5) (29, (18) 7 (2) 206 20 (8)	\$220 4 \$52 \$22,004 \$47 175 643
Amherst, belehertown, theste field, tunningston, farield, ioshen, iosh				255 4 124 23 342 44 271 447 15 9 8 203 3,107	20 20 20 24 24 24 27 20 27 27 27 27 27 27 27 27 27 27 27 27 27	SUFFOLK.  ROSTOL.  VORCESTER.  Ashburiam,	256 10 65 65 65 29,48 732 226 628 2,088	\$220 4 \$52 \$22,204 \$47 \$75 \$1,58
Amherst, Belchertown, Cheste deld, Omnadagton, Enrield, Joshen, Lunington, Middleadd, Pallean, Maddleadd, Presect, Sainfield, Presect, William-burg, Worthington, MIDDI Acton,				255 4 124 23 342 41 271 447 15 9 8 200 8,107	200 200 402 248 807 80 7 171 \$2,551	SUFFOLK.  Baston.  VORCESTER.  Asburgtam, Allel. A. on. Besty	256 10 55 (5) (29, (18) 7 (2) 206 20 (8)	\$52 \$52 \$21,004 \$47 \$43 \$1,58 \$16
Amherst, Belchertown, Cheste field, Cummington, Emield, ioshen, Hundington, Middeachl, Palinea, Clainfield, Pressett, Southlampton, Ware, Williamsburg, Worthir gton, Acton, Ashby, Alyer,				255 4 124 23 342 41 271 447 15 9 203 8,187 84 657 6	\$2,551 \$22,551 \$22,551 \$2,551	Suffolk.  Suffolk.  Baston.  VORCESTER.  Ashburiam,	290 10 65 65 29,6187 7 52 2906 628 2,008 450 154 787	\$220 4 \$52 \$22,204 \$47 175 648 1, 58 165 \$69
Amherst, Belchertown, Cheste field, Cunnaington, Enrield, Goshen, Humington, Maddeachd, Palinan, Plainteld, Pressect, Southampton, Ware, Williamsburg, Worthir giten,				255 4 124 23 242 44 271 15 9 8 203 203 204 205 205 207 207 207 207 207 207 207 207	200 400 400 401 2457 200 857 200 857 200 807 607 607 607 607 607	SUFFOLK.  Baston.  VORCESTER.  Asburgtam, Allel. A. on. Besty	29, 450 29, 450 7, 22 20, 65 625 2, 65 450 1, 64	200 4 852 52 \$21,004

#### BARLEY — Concluded.

Counties, Cities, and Towns.	Bushels	Value	Counties, Cities, and Towns.	Bushels	Value
WORCESTER - Con.			WORCESTER - Con.		
± 137	. 162 400	\$129 330	Sturbridge,	1,292 435	\$262 363
	. 776	707	Templeton,	645	540
Gardner,	118	95 589	Upton,	1,213	825
Grafton,	276	198	Warren,	103	91
Harvard,	256	219	West Boylston,	142	121
	107	93	West Brookfield,	37512	309
	480	361 94	Westminster,	962 122	716 76
	620	484	Winchendon,	950	729
* · · · · · · · · · · · · · · · · · · ·	785	585	Work Estible,	300	1-0
Lunenburg,	236	197			
	159	159	RECAPITULATI	OX	
	340 643	305 566	RECATTION	ON.	
	643	159			
	60	40	THE STATE.	68,997	\$51,040
37	. 315	269		,	
	259	204	Barnstable,	491	374
	. 276 544	250 444	Berkshire,	14,352½ 4,716	9,415 3,814
	1,263	942	Bristol,	8514	72
	694	579	Essex,	4,211	3,616
	370	289	Franklin	5,2731/2	3,715
Royalston,	. 933	689	Hampden,	3,19734	2,341
	1,237	990	Hampshire,	2,027	1,641
Shrewsbury,	. 191 120	152 87	Middlesex,	3,137 1,007 14	2,551 851
,	358	249	Plymouth,	485	394
	1,531	1,237	Suffolk,	65	52
	1,209	995	Worcester,	29,91814	22,204

#### BUCKWHEAT.

COUNTIES, CITIES, AND TOWNS.	Bushels	Value	Countles, Cities, and Towns.	Bushels	Value
DERKSHIRE.	37,60912	\$20,022	BRISTOL - Con.		
Alford,	. 151 1,098 . 348 . 63 . 172 1,702	103 561 250 42 119 889	Dartmouth, Easton, Fairhaven, Freetown, Mansfield, Norton, Rehoboth,	10 23 3 61 25 3 20	\$10 25 2 45 15 1 13
Florida. Great Barrington, Hancock, Hinsdale, Lanesborough, Lee,	. 227 . 2,567 <sup>1</sup> <sub>2</sub> . 1,191 . 690 . 1,032 . 735	128 1,553 724 370 549 600	Swansea,	20 55 2251 <u>/</u>	\$165
Lenox, Monterey, Mount Washington, New Ashford, New Marthorough, North Adams, Otis, Peru, Pittsfield, Richmond.	. 670 965 1,055 319 4,077 118 338 . 809 2,507 . 2,826	484 545 557 158 1,329 88 272 503 1,562 1,498	Boxford, Groveland, Hamilton, Hawershill, Ipswich, Methnen, North Andover, West Newbury,	8 10 25 143 6 17 11 51 <sub>2</sub>	5 7 12 105 9 13 9
Sandisfield,	536	431 110	FRANKLIN.	2,023	\$1,389
Sheffield, Stockbridge, Tyringham, Washington, West Stockbridge, Williamstown, Windsor,	6,528 1,308 308 1,061 1,360 1,339 1,283	3,313 525 179 659 707 715 699	Ashfield, Bernardston, Buckland, Charlemont, Colrain, Conway, Deerfield, Erving.	30 35 30 63 110 6 264½ 113	22 26 32 47 77 5 112 95
BRISTOL.	232	\$226	Gill,	50 64 104	39 38 75
Acushnet,	: 11 16 5	11 14 5	Hawley, Heath, Leverett,	203 18	154 11

# $$\label{eq:agricultural products} \begin{split} \mathbf{AGRICULTURAL} & \ \mathbf{PRODUCTS} & \ \mathbf{BY} \ \mathbf{NAME} - \mathbf{Continued}. \\ & \ \mathbf{BUCKWHEAT} - \mathbf{Continued}. \end{split}$$

COUNTIES, CITIES, AND TOWNS.	Bushels	Value	COUNTIES, CITIES, AND TOWNS.	Bushels	Value
FRANKLIN - Con.			MIDDLESEX - Con.		
Leyden, Monroe, Montague, New Salem, Northfield, Orange, Rowe, Shelburne, Sunderland, Warwick, Whately,	70 126 246 152½ 119 16 87 38 7 18 53	\$63 62 165 122 78 17 67 34 4 11 33	Reading. Sherborn, Shirley, Stoneham, Stow, Sudbury, Tew ksbury, Townsend. Tyngsborough, Wakefield, Westford, Wilmington,	2 15 49 12 73 91 46 14 54 54 47 20	\$1 15 46 11 71 84 40 10 43 5 29
HAMPDEN.	8,830	\$6,051	NORFOLK.	204	<b>\$</b> 191
Agawam.  Blandford, Brimfield, Chester, Chicopee, Granville, Hampden, Holland, HOLVOKE, Lonemeadow, Ludlow, Monson,	437 ½ 160 ½ 201 136 225 539 ½ 216 172 ½ 106 562 1,041 662	336 124 186 104 186 391 149 149 80 382 597 521	Bellingham, Dover, Franklin, Medheld, Medway, Millis, Needham, Norfolk, Wrentham,	20 31 64 13 5 26 10 12 23	20 24 63 13 4 22 10 11 24
Montgomery,	14 35714	11 255	PLYMOUTH.	90	\$108
Russell, Southwick, Springfield, Tolkind, Wales, Westfield, West Springfield, Wilbraham,	78 1,334 555 88 170 947½ 123 674	40 710 376 62 140 706 91 452	Duxbury, East Bridgewater, Hallifax, Hanson, Marshfield, Rochester,	5 12 12 28 26 7	5 15 13 42 24 9
HAMDSHIRE	5.0001	<b>A1</b> 050	WORCESTER.	5,2131/2	84,221
HAMPSHIRE.  Amherst, Belchertown, Chesterfield, Cummington, Easthampton, Enfield, Goshen, Granby, Greenwich, Hadley, Hattled, Huntington, Middlefield, NORTHAMPTON, Pelham, Plainfield, Prescott, Southampton, South Hadley, Ware Westhampton, Worthington,	5,608 \( \frac{1}{2} \) 343 863 244 4321\( \frac{1}{2} \) 102 253 252 202 349 267 16 62 148 499 100 195 187 82 193 6 554	\$4,052 240 655 199 208 208 208 2155 216 138 262 155 12 40 40 164 266 152 125 148 149 60 158 139 60 158 4	Ashburnham, Athol, Auburn, Barre, Bolton, Boylston, Broskfield, Charlton, Clinton, Dana, Donglas, Douglas, Cardner, Gardner, Gardner, Grafton. Hardwick, Harvard, Holden. Hubbardston, Lancaster, Leicester, Leominster, Mendon, Millbury, New Braintree,	9 34 62 176 4 21 87 721 20 98 747 20 1212 255 287 47 117 68 49 186 50 17 26 96	9 277 55 143 4 21 74 564 16 96 96 96 205 217 225 244 44 44 141 355 13 18 6
MIDDLESEX.	98512	\$892	Northborough,	35 51 62	27 53 62
Acton, Ashland, Ayer, Carlisle, Chelmsford, Concord, Dunstable, Framingham, Groton, Hopkinton, Hudson, Littleton, Marlborough, Pepperell,	2 13 32 12 26 10 38 31 105 32 136 15 90	1 13 29 9 23 10 21 26 72 28 105 15 84	Oakham, Oxford, Paxton, Petersham, Phillipston, Princeton, Royalston, Rutland, Shrewshury, Southborough, Southbridge, Spencer, Sterling, Sturbridge,	71 77 13 44 23 69 86 911 <sub>2</sub> 87 15 166 142 49 202	61 59 11 34 23 54 79 78 61 17 130 116 43

#### BUCKWHEAT — Concluded.

Counties, Cities, and Tor	INS.	Bushels	Value	THE STATE, AND COUNTIES. Bushels Va	alne
WORCESTER - Con				RECAPITULATION.	
Sutton, . Templeton, . Upton, . Uxbridge, . Warren, . Webster, . Westhorough, . West Boylston, . West Boylston, . West Borokfield, . Westminster, . Winchendon, . WORCESTER,		28 49 5 11 58 91 15 56 73 65 25 10	\$12 87 5 11 43 94 14 46 51 59 20	Berkshire,         27,609 ½         2           Bristol,         232           Essex,         225½           Franklin,         2,023           Hampden,         8,830           Hampshire,         5,608 ½           Middlesex,         985½           Norfolk,         204           Plymouth,         90	37,347 20,022 226 165 1,389 6,051 4,082 191 108 4,221

#### INDIAN CORN.

Counties, Cities, and Towns.	Bushels	Valne	COUNTIES, CITIES, AND TOWNS.	Bushels	Value
BARNSTABLE.	16,500	\$11,759	BRISTOL - Con.		
1) 4 . 3 1 .	3,452	2,561	Dartmouth,	12,241	\$11,288
Barnstable,	624	402	Dishton	4,441	2,850
	195	137	Factor	3,286	2,020
Brewster,	710	510	Fairbayan	4,316	3.049
Chatham,	275	192	Faithaven, Faithaven, FALL River, Freetown, Mansfield, New Befford, Norton,	2,852	1,90
Dennis,	1.282	917	Frontown	2,006	99:
Edstrain,	2,775	1,975	Manafield	2,212	1,44
Fannouth,	1,251	897	NEW REDPORT	2,021	1,85
Denmis, Eastham, Falmouth, Harwich, Orleans, Sandwich, Truro,	102	72	Norton	1,994	1,27
Onlarge	3,691	2,667	Raynham,	1,624	1,02
Confinials	1,646	1,083	Rehoboth, Seekonk, Somerset, Swansea,	14,745	8,18
Tana	29	23	Seekonk	8,864	5,93
Wellileet	143	98	Somerset	8,576	5,54
Wellfleet,	325	225	Swansea	16,576	11.42
iaimouth,	1 020	220	TAUNTON	3,316	2,31
	1		TAUNTON,	21,036	18,39
BERKSHIRE.	251,786	\$115,024	Watton,	21,000	20,00
Adams,	3,442	1.914	DUKES.	7,202	\$5,46
Alford,	8,810	2,355	2 0 112101	.,,,,,,	¥-,**
Becket,	1,264	855	Chilmark,	2,326	1,76
(Thoulaine	12,579	3,734	Cottage City,	301	21
Clarksburg,	524	310	Tr. Louistowan	2,031	1,50
Dalton	5,098	1.648	Gay Head.	469	39
Egroment	17,720	5,605	Gosnold	260	19
Elorida	1,016	604	Gay Head, Gosnold, Tisbury,	1,815	1,38
Great Barrington. Hancock,	45,060	14,076	, , ,	· /	,
Hancock		2,420			
Hinsdale, Lanesborough, Lee,	4,223	1,426	ESSEX.	124,5381/2	\$74,00
Lanesborough	9,960	5,554			
Lee.	12,694	4,774	Amesbury,	3,183	1,64
Lee,	7,897	5,368	Andover,	15,309	6,13
Monterey	3,080	1,955	Beverly,	2,502	1,51
Mount Washington	645	243	Boxford	3,905	2,88
New Ashford,	1,935	1,134	Bradford,	5,097	3,44
New Marlborough,	13,082	7,397	Danvers,	3,306	1,82
North Adams, Otis,		1,598	Essex,	805	66
Otis,	1,324	919	Georgetown,	2,971	1,82
Perú,	676	431	GLOUCESTER,	510	21
Pittsfield,	17,665	11,582	Groveland,	2,715	1,95
Richmond,	5,745	3,440	Hamilton,	3,749	2,64
Ons, Peru, Pittsfield, Richmend, Samblsfield, Savoy, Sheffleld, Stootbridge	4,041	2,024	HAVERHILL,	7,10612	4,13
Savoy,	781	412	lpswich,	9,989	6,78
Sheffield,	22,417	11,411	lpswich,	1,280	73
Stockbridge,	14,946	6,534	LYNN,	210	15
Tyringham,	2,528	1,450		1,592	78
Tyringham, Washington, West Stockbridge,	1,565	1,041	f.ynnfield,	40	9
West Stockbridge,	12,289	6,684	Marblehead,	160	9
Williamstown,	9,788	5,451	Merrimae,	1,906	1,18
Windsor,	2,054	695	Methuen,	7,292	4,40
•	1		Middleton, Newbury, Newburyport, North Andover,	1,380	83
			Newbury,	8,421	5,50
BRISTOL.	127,450	\$90,911	NEWBURYPORT,	3,662	2,60
			North Andover,	5,951	3,23
Acushnet,	3,811	2,642		4,880	2,65
Attleborough,	9,724	6,390	Rowley,	3,160	2,19
	3,809	2,374	SALEM,	1,200	66

# AGRICULTURAL PRODUCTS BY NAME — Continued. INDIAN CORN — Continued.

Counties, Cities,	AND	Tov	vns.	Bushels	Value	COUNTIES, CITIES	s, and To	wns.	Bushels	Value
ESSEX —	Con					HAMPSHII	RE — Cor	n.		
Salisbury,				3,598	\$1,506	Westhampton, .			4,421	\$3,256
Topsfield,				4,710	3,027	Williamsburg, .			5,802	3,584
Wenham, West Newbury,		:	:	5,866 8,083	3,538 5,162	Worthington, .		•	3,885	2,826
	737				*****	MIDDL	ESEX.		214,406	\$129,014
FRANKI	4N.			268,86732	\$155,542	Acton,			4,961	2,649
Arhfield,	٠	٠	•	6,661	3,816	Arlington,			200	252
Bernardston, . Buckland,	•	٠		$\frac{11,772}{7,052}$	7,077 4,096	Ashby,		•	$\frac{5,556}{4,544}$	3,741
Charlemont, .	:	:		10,896	6,486	Aver.	: :		1,238	2,567 748
Colrain,				15,621	9,359	Ashland, Ayer, Bedford, Belmont, Billerica, Boxborough,			3,603	1,950
Conway,		•	•	14,686	8,900	Belmont,			120	75
Deerfield, Erving,	•	٠	:	50,061 1,228	24,857 697	Boxborough, .			2,254 2,815	1,155 1,725
Gill,	·	:		11,414	7,098	Burlington, .			778	616
Gill, . Greenfield, .				15,944	10,352	Carlisle,			2,048	1,098
Hawley,		•	•	5,384 6,2801	$\frac{2,784}{3,545}$	Chelmsford, .		• •	3,305	2,308
Heath, Leverett,	:	:	•	8,237	5,668	Draeut	•		7,901 4,674	4,571 9,301
Leyden, Monroe,			. !	6,511	3,815	Dunstable,			5,410	3,363
Monroe,	٠	•	.	255	170	Concord, Dracut,			22	15
монтадие, New Salem	•	•	:	13,653 3,679	7,864 3,038	Framingham, Groton,		• •	$\frac{13,464}{10,473}$	8,710 6,270
Montague, New Salem, . Northfield, .	·	:		19,780	7,714	Holliston,	: :		5,540	3,947
Orange,			.	3,276	3,972	Hopkinton, .			9,052	4,975
Rowe,	•	٠	- 1	1,825 14,404	992 8,628	Hudson,		• •	4,005 7,625	2,272
Shutesbury, .	:	:	:	1,148	668	Lexington, . Lincoln, .			4,815	3,297 2,988
Sundermand, .				18,939	11,683	Littleton,			7,088	4,526
Warwick,	٠	•	.	2,953	1,897	LOWELL,			1,451	1,029
Wendell, Whately,	:	:	:	$1,644 \\ 15,534$	994 9,372	Malden, Mariborough, .			150 10,502	90 6,623
				,	.,	Maynard,	: :		1,358	691
HAMPD:	IP NT			051.5001	A102.00	Medford,		· - j	310	305
man D	ESTA .			254,79332	\$162,837	Melrose,			$\frac{55}{4,595}$	34 3,219
Agawam,				36,397 12	20,141	Natick, Newton,	: :		1,270	688
Blandford, Brimfield,	•	٠		3,858	2,148	North Reading,			1,454	990
Chester,	:	•		$10.714\frac{1}{2}$ $2.639$	7,212 1,838	I i i i i i i i i i i i i i i i i i i i		٠ ١	$\frac{11,721}{1,212}$	6,456 752
Chicopee,				14,831	10,958	Sherborn.			5,459	4,121
Granville.		•	.	4,545	2,785	Shirley, Stoneham, Stow,			4,250	2,609
Hampden, Holland,		•	:	7,754 $2,065$	5,348 1,436	Stoneham,		•	1,030 7,556	726 4,000
Ногуоке	:	:	:	7,415 ½	5,656	Sudbury.	: :	:	11,254	6,585
Holyoke Longmeadow, . Ludlow,			.	14,995	9,765	Sudbury, Tewksbury, Townsend,		.	8,536	3,935
Monson,		•		18,577	12,607	Townsend, .		- }	3,134	1,768
Montgomery,	:	:		15,263 2,119	$\frac{6,067}{1,411}$	Tyngsborough, . Wakefield, .		1	3,604 961	2,112 581
Palmer,				12,772	7,995	WALTHAM, .	: :		3,554	2,603
Russell, Southwick,	٠	٠		976	615	Watertown, .		.	215	152
Springfield.	•	•		12,379 21,091	$7,314 \\ 16,077$	Wayland, Westford,		.	6,795 $4,301$	4,221 2,524
Springfield, . Tolland,	:	:		1,178	663	Weston	: :	:	5,378	5,203
wates,			.	1,994	823	Wilmington, .			1,338	832
Westfield, West Springfield,		•		33,159 16,411	$\frac{22,186}{11,052}$	Winchester, .			540 842	432
Wilbraham, .	:	:	:	14,160	8,785	Woburn,		•	042	611
						NANTU	CKET.		3,634	\$2,158
HAMPSH	IRE.			304,158	\$169,330	Nantucket, .			3,634	
Amherst,			.	39,807	19,040	Manageret, .		.	0,004	2,158
Belchertown, . Chesterfield, .		•	.	24,791 5,248	16,497	NORFO	11.77		50 175	*****
Cummington, .	:	:		3,516	2,544 2,273	NORFO	Jun.	- 1	56,417	\$36,649
Easthampton, .				15,215	8,274	Bellingham, .		. !	4,903	2,5.9
Enfield,		٠	.	6,846	4,310	Braintree,			4.13	213
Goshen, Granby			:	2,881 15,662	1,409 9,541	Canton, Cohasset,			1,464 1,198	774 792
Granby, Greenwich, .	·	Ĭ.	:	5,290	3,230	Dedham,	: :	:	2,572	1.904
Hadiey,			.	41,984	23,203	Dover,		. ]	2,952	2,047
Hatfield, Huntington, .	•	•	.	33,395 3,367	16,623 2,383	Foxborough, . Franklin,			2,971	1,464
Middlefield, .	:	:		1,766	1,107	Holbrook,		:	5,579 850	3,942 210
NORTHAMPTON,			.	27,585	14,912	Medfield,	: :		4,215	3,961
Peiham,			]	2,948	1,927	Medway,			2,509	1,652
Plaintield, Prescott,	:	:	:	3,377 4,375	2,021 2,483	Millis, Milton,	: :	.	3,493 225	2,099 125
Southampton, .			.	19,622	11,421	Needham,	: :		2,049	1,198
South Hadlor				12,974 16,271	8,122 8,341	Norfolk,		.	2,665	1,835
South Hadley, . Ware,									1,068	

### ${\bf AGRICULTURAL\ PRODUCTS\ BY\ NAME--Continued}.$

#### INDIAN CORN — Concluded.

Counties, Cities, and Towns.	Bushels	Value	COUNTIES, CITIES, AND TOWNS. Bushels	Value
NORFOLK-Con.			WORCESTER Con.	
Quincy,	35	\$21	Hardwick, 13,863	\$8,007
Randolph,	355	260	Harvard	7,496
Sharon,	1,247	872	Holden, 7,319	4,27
Stoughton,	1,311	926	Hubbardston,   3,129	2,16
Walpole,	2,396	1,524	Lancaster, 10,196	5,99
Wellesley,	2,803	1,643	Leicester, 4,956	3,247
Weymouth,	1,321	718	Leominster, 8,472	5,269
Sharon, Stoughton, Walpole, Wellesley, Weymouth, Wrentham,	8,233	5,142	Luneuburg, 6,264	4,195
			Mendon, 4,790	3,150
PLYMOUTH.	63,202	\$42,335	Milford, 3,040 Millbury, 4,076	1,759
	,	•	Millbury,	2,309
Abington,	550	338	New Braintree,   12,287 ½   Northborough,   9,251	6,690
Bridgewater,	4,732	3,277		6,370
Brockton,	1,550	1,117	Northbridge, 3,430 North Brookfield, 8,108	2,168
Carver,	790	523	Oakham, 4,657	5,481 2,935
Duxbury,	2,863	2,087	Oxford,	5,038
East Bridgewater,	1,444	980	Payton 9.569	1,563
Halifax,	1,328	879	Petersham,	7,14
Hanover,	1,337	914	Petersham,   10,337   Phillipston,   3,112   Princeton,   10,663	1,919
lanson,	554	370	Princeton, 10,663	1,44
Hanson, Hingham, Kingston, Lakeville,	1,870	1,102	Royalston. 5,140 Rutland, 6,456 Shrewsbury, 13,288 Southborough, 9,850	3,091
Laborilla	$\frac{1,460}{7,602}$	856 4,599	Rutland, 6,456	4,041
Lakeville,	595	396	Shrewsbury,	8,716
Marshfield	4,548	3,156	Southborough, 9,850	5,81
Mattanoisett	3,088	2,085	Southbridge,   5,882	4,269
Middleborough	8,654	5,549	Spencer, 8,331	5.81:
Pembroke,	1,505	1.049	Sterling,	9,35;
Plymouth,	1,905	1,339	Sturbridge, 6,680	4,680
Plympton	1,199	780	Suton, 12,042 Templeton, 2,045 Upton, 3,985 Uxbridge, 7,092 Warren, 9,872 Webster, 2,409 Westborough, 18,511 West Royston 13,687	6,64
Rochester	5,015	3,334	Templeton, 2,045	1,300
Rochester,	240	147	Uxbridge,	2,589
Scituate,	3,418	2,279	Warren,	4,720 6,160
South Abington,	489	421	Webster,	1,338
South Scituate,	2,135	1,463	Westborough,	11.38
Wareham,	486	369	West Boylston, 13,687	8,046
West Bridgewater,	3,845	2,921	West Brookfield, 12,282	7,871
			Westminster, 5,956	2,439
SUFFOLK.	15	\$10	Winchendon, 1,290	791
	-	·	WORCESTER, 31,816	16,416
Winthrop,	15	10		
WORCESTER.	454,42012	\$276,309	RECAPITULATION.	
Ashburnham,	2,411	1,578		
Athol,	3,025	1,714	THE STATE. 2,147,390 \$	31,271,349
Auburn,	3,006	1,843		
Barre,	19,380	10,704	Barustable, 16,500	11,759
Berliu, Blackstone, Blackstone, Bolton, Boylston, Brooktield,	6,754	4,049	Berkshire,	115,023
Blackstone,	3,375	2,043	Bristol, 127,450	90,911
Soulding	9,351	5,458	Dukes,	5,461
Doytston,	9,057	5,674	Bristoł,     127,450       Dukes,     7,202       Essex,     124,53812       Franklin,     268,86712       Hampden,     254,79312       Hampshire,     304,158       Middlesex,     214,406       Nantaykot     3,624	74,007
Sharlton	9,644 $12,210$	5,896 7,668	Franklin,   268,867 \( \frac{1}{2} \)	155,542 162,837
Sinton,	1,085	639	Hampshire	169,337
Cliuton,	3,225	2,162	Middlesex	129,01
Douglas,	4,275	2,110	Nantucket,	2.15
Dudley.	6,435	4,634	Norfolk,	36,619
Brookheid, Charlton, Clinton, Cana, Douglas, Douglas, Fireingurg, Gardner, Farston	7,197	4,524	Plymouth,	42,335
Zamluan	595	380	Suffolk,	10
Gardner,			Worcester,	276,309

#### POP CORN.

'ITI	ES, A	ND T	'own	s.	Bushels	Value	COUNTIES, CITIES, AND TOWNS. Bushels Value
ZNS	STAI	BLE			277	\$322	BARNSTABLE - Con.
			:	:	38 1	74 1	Truro
		•	:	:	$\frac{1}{2}$	$\frac{1}{4}$	BERKSHIRE. 1,42512 \$1,720
:				:	17 113	24 74	Adams,
	ins	RNSTA	ENSTABLE	ENSTABLE.		CNSTABLE. 277	ENSTABLE. 277 \$322

POP CORN — Continued.

Counties, Cities, and Towns.	Bushels	Value	Counties, Cities, and Towns.	Bushels	Value
BERKSHIRE - Con.			ESSEX — Con.		
Clarksburg,	12	\$18	Peabody,	561	\$649
Dakon,		63	Rowley,	86	1.1.4
Egremont,	17	15 1	Salem,	27 100	04 157
Great Barrington,	5013	61	Saugus,	10	1.74
Hancock,	7	S	Topstield,	122	207
Hinsdale,	60	75	Wenham,	4	
lanesborough	1612	.30	West Newbury	19	14
Lee	108	135 13			
Monterey	512	11	FRANKLIN.	2,011	\$2,174
Mount Washington,	15	15	T RESTRICTION	2,011 1	Ç-2,114
New Ashford,	9	15	Ashfield,	19	19
New Marlborough,	29	19	Bernardston,	35	43
North Adams,	199	288 33	Buckland,	4614	91
Pittsfield,	213	203	Charlemont,	27 25	31
Richmond	183	200	Conway.	321/2	å
andistield	13	15	Deerfield,	226	24:
Savoy,	2	2	Erving	4812	5]
Shettield,	311/2	32	Gill,	50	77
Stockbridge, Fyringham,	34 20	32 22	Greenfield	631(	10:
The state of the s	60	40	Hawley,	1 1 36	5]
Washington. West Stockbridge,	83	104	Leverett,	13	20
William-town,	102	148	Leyden,	14	19
Windsor	614	10	Mouroe,	12	15
			Montague	202	22
BRISTOL.	0.017	A1.000	New Salem,	501.	46
BRISTOL.	3,617	\$4,060	Northfield,	97 ±	14: 150
Acushnet,	81	89	Orange,	96 25	5.
Attleborough,	16112	208	Shelburne,	99	53
Berkley,	125	140	Shutesbury	12	
Dartmouth,	309	386	Sunderland	496	386
Dighton,	194	163	Warwick,	27	35
Easton,	161	223 297	Wendell,	2013	19
Fairnaven,	313 588	624	Whately,	257	204
Mansfield,	9	11			
New Bedford,	334	- 3	HAMPDEN.	5,521%	\$5,372
Vorton,	13	27			
Raynham,	219	293	Agawam,	121	124
Rehoboth,	12114	148	Blandford,	2	69 69
Somerset,	97612	1,022 17	Brimfield,	16 16 16 16 16 16 16 16 16 16 16 16 16 1	27
Swansea,	31	47	Chicopee,	177	193
ΓAUNTON,	17134	191	Granville,	53	5£
Westport,	121	171	Hampden,	614	7
	1		Holland.	19	39
DUKES.	5.01/	0.77	Holyoke,	78 25	102 30
DUKES.	561/2	\$77	Longmeadow,	816	516
Chilmark	3	7	Monson,	158	169
Cottage City,	1216	13	Moutgomery,	٠, ,	11
Edgartown,	16	22	Palmer,	160	124
3-o≈nold,	1	1	Russell,	6	11
Tisbury,	24	34	Southwick,	931	2.00
			SPRINGFIELD	2,252 23	2,280 28
ESSEX.	3,83715	\$5,043	Wales,	6	11
me delak	0, 0, 3	Q-0,040	Westfield,	1184	117
Amesbury,	118	132	West Springfield,	925	922
Andover,	136	144	Wilbraham,	341/2	34
Beverly,	2201	305			
Boxford,	58	60	HAMPSHIRE.	0.00*	30 100
Bradford,	320 222	490 221	HAMISHIKE.	2,995	\$3,466
Essex,	36	45	Amherst,	82	77
Georgetown,	3314	86	Belehertown,	75	99
iLOUCESTER,	613	9	Chesterfield	99	70
Froveland,	6112	67	Cummington	21	25
Hamilton,	77	118	Easthampton,	223	303
HAVERHILL,	255 1823	318 240	Euffeld,	2413	29 5
lpswich,	30	35	Granby,	151	133
Lynntield,	55	148	Greenwich,	73	58
Janchester,	34	72	Hadley	1,061	7.16
Merrimae,	85	86	, Hatfield,	167	119
Methuen	273	258	Huntington,	100	27
Middleton,	212	373	Middlefield	21	26
	111	149	NORTHAMPTON,	276	975
Newbury,		T T ~			
Newbury, Newburyport, North Andover,	70	117 341	Pelham,	$\frac{61_2}{49}$	- 6 50

POP CORN — Continued.

Counties, Cities, and To	owns.	Bushels	Value	COUNTIES, CITIES, AND TOWNS.	Bushels	Value
HAMPSHIRE - Con	1.			NORFOLK - Con.		
Prescott. Southampton. South Hadley, Ware. Westhampton,	: :	$\begin{array}{c} 3 \\ 56 \\ 2\frac{1}{2} \\ 269 \\ 48 \end{array}$	\$5 118 5 428 86	Randolph, Sharon, Stoughton, Wulpole, Wellesley,	81 38 4 5 24	\$72 98 8 11 37
Williamsburg,	: :	82 42	82 45	Weymouth,	176 534 ½	304 683
MIDDLESEX.		11,539½	<b>\$12,51</b> 5	PLYMOUTH.	1,467%	<b>\$</b> 2,087
Acton,		290 279	256 317	Bridgewater,	4812	83
Ashby,	: :	102	93	Brockton,	100 26	152 26
Ayer,		6812	118	Duxbury,	934	13
Bedford,		32 142	32 151	East Bridgewater, Halifax,	95 30½	72 42
Billerica,	: :	499	429	Hanover,	18	50
Boxborough,		163	111	Hanson,	1	3
Burlington,		48 15	52 15	Hingham,	$\frac{92}{37 \frac{1}{2}}$	108 84
Carlisle,		540	516	Kingston,	256	372
Concord,		535	512	Marshfield,	1511/2	209
Draeut,		1,173 102	1,084 143	Mattapoisett,	97 284	130 477
Everett,	: :	102	2	Pembroke,	13	14
Framingham,		36012	482	Plymouth,	43	36
Groton,		442 548	506 835	Plympton,	13 26	23 40
Holliston,	: :	152	190	Scituate,	20	1
Hudson,		52	70	South Abington,	10	24
Lexington,		72½ 25	32 18	South Scituate,	73 41	96 33
Lincoln, Littletou,	: :	77	102	West Bridgewater,	41	30
LOWELL,		125	157			
Marlborough,		242 12	283 12	SUFFOLK.	3	\$4
Maynard,	: :	553	503	Winthrop,	3	4
Melrese,		20	40		1	
Natick,		293 61	581 72			
Newton	: :	234	354	WORCESTER.	7,59614	\$11,045
Pepperell,		912	14	A obl. number	100	017
Reading,	•	66 96	77 136	Ashburnham,	162 266	217 596
Shirley	: :	114	172	Auhurn	53	129
SOMERVILLE,		8 26	8 30	Barre, Berlin,	158 207	185 240
Stoneham,	: :	95	95	Blackstone,	146	353
Sudbury,		490	783	Bolton,	21	31
Tewksbury,		734 • 148	651 171	Boylston,	43½ 98	$\frac{62}{158}$
Townsend,	: :	766	703	Charlton,	184	301
Wakefield,		14	29	Cliutou,	12 216	18 213
WALTHAM,		62 133	64 66	Dana, Douglas,	83	129
Wayland,	: :	594 %	460	Dudley,	271	404
Weston,		8715	101	Fitenburg,	169 14	261 11
Wilmington,		6701 <sub>2</sub>	55S 7	Grafton,	129	258
Woburn,	: :	162	229	Hardwick,	6612	69
				Harvard,	220 267	472 418
NANTUCKET.		2712	\$46	Hubbardston,	226	291
Nantucket,		2712	46	Lancaster,	131 14	153 22
Nantucket,		41.2	30	Leominster,	231	$23\bar{2}$
NORFOLK.		1,50112	\$2,031	Lunenburg,	$255 \\ 107\frac{1}{2}$	304 203
				Milford,	127	135
Bellingham,	: :	87	72	Millbury,	139 23	111 34
Cohasset,		15	21	Northborough,	161	169
Dedham,	· ·	84 126	107 160	North Brook field	52 66	74 98
Foxborough, Franklin,	: :	97	1:.6	North Brookfield,	4112	55 55
Medfield,		2112	30	Oxford,	242	370
Medway,		63	66 125	Paxton,	49	43
Millis	: :	893g	125	Petersham,	37 177½	209
Needham,		7	14	Princeton,	172	298
Norfolk,		25	43	Royalston,	51 42	91 57
Norwood,	: :	15 4	31 2	Rutland,	216	293
				, , ,		

# $\label{eq:agricultural products by Name} \textbf{--Continued.}$ $\begin{tabular}{ll} \textbf{POP CORN} & \textbf{--Concluded.} \end{tabular}$

Counties, Cities, and Towns.				s.	Bushels	Value	THE STAT	ſΕ,	AND	Coun	TIES	.	Bushels	Value
WORCES	ГEI	2 — C	on.						REC	API	TUL	AT	ON.	
Southborough, Southbridge, Spencer,					$\frac{115}{21^{1}i}$	\$182 36 167	TII	Е	STA	TE.			41,877	\$49,968
Sterling, .					20112	234	Barnstable,					.	277	322
Sturbridge, .					31	53	Berkshire,			•			1,42515	1,726
Sutton,					70	91	Bristol, .					.	3,617	4,060
Гетрleton, .					10212	165	Dukes, .				•	•	561	77
Tpton				•	11212	179	Essex, .						3,83713	5,043
Exbridge, .					$\frac{25\frac{1}{2}}{7\frac{1}{2}}$	31	Franklin,					.	$2,0113_4$	2,17-
Warren, .						9	Hampden,						5,521 %	5,371
Webster, .					125½	150	Hampshire,					- 1	2,995	3,466
Westboraugh,					170	312	Middlesex,					- 1	11,5391/2	12,515
West Boylston,					170	238	Nantucket,					. 1	271/	40
West Brookfield					6	8	Norfolk,						1,50112	2,033
Westminster,					58914	708	Plymouth,							2,08
Winchendon,					84	55	Suffolk,					. 1	3	
WORCESTER,					356	584	Worcester,					.	7,5964	11,045

#### OATS.

COUNTIES, CITIE	, AN	ъТ	ows	s.	Bushels	Value	COUNTIES, CITIES, AND TOWNS.	Bushels	Value
BARNST	AB	LE.			1,759	<b>\$</b> \$98	BRISTOL - Con.		
Barnstable, .					269	128	Easton,	40	\$20
		:		•	45	25	Fairhaven.	647	307
Bourne,	•	•	•	•	192	93	FALL RIVER.	722	286
Eastham,	•		•	•		262	Vanafald	20	200
Falmouth, . Iarwich, .	•	•	•	•	509		Mansfield,		
Iarwich, .				•	50	83	NEW DEDFORD,	400	170
Orleans, .					259	143	Norton,	74	30
Orleans, . Sandwich, . Wellfleet, .					350	178	Raynham,	150	75
Wellfleet					55	36	Rehoboth,	675	231
,							Carlagala	231	117
						i	Somerset, Swansea, Taunton, Westport,	4.967	2,35-
BERKS	HIR	E			302,248	\$129,988	Swansea	4,618	2.008
DERRE	1111				002,210	<b>\$120,000</b>	TAUNTON	79	39
4 3					6.566	2,784	Wastnort	12,601	5,15
Adams,	•		•	•	8,910	3,579	mesipon,	12,001	0,10.
Alford,		•			8,910				r
Becket,					2,701	1,234	LILLERG	1 000	4.20
Cheshire, .					10,580	4,820	DUKES.	1,206	\$62
Clarksburg, .					558	225			
Dalton, Egremont, .					4,708	1,956	Chilmark,		39
Egremont					17,435	6,996	Edgartown,	122	5
Florida					1,243	548	Edgartown,	375	18
Great Barrington	•		-		24,976	10,214		1	ĺ
Great Barrington Hancock,	,	•	•		8.654	4.085		i	ĺ
Himmlela	•	•	•	•	4.985	2,679	ESSEX.	9,765	\$4,79
Hinsdale, . Lanesborough,	•	•	•	•	13.820	5,708	Bioline.	3,100	G-TJ10
Lauesborougn,	•	•	•	•		4,530	A marchiner	97	43
Lee,	•	•	•	•	10,653		Amesbury,	665	32
Lenox,			•	•	12.742	5,514	Andover, Beverly,		
Monterey, .					6,677	2,596	Beverly,	127	8:
Mount Washingto	n,				2,938	1,205	Boxford,	683	37:
New Ashford,					2,902	1,112	Bradtord,	794	320
Monterey, Mount Washingto New Ashford, New Mariboroug	h.				16,391	7,612	Danvers,	200	12
North Adams,	-,				2,663	1,151	Essex	55	2
Otis	:				1,371	754	Georgetown,	93	4
				•	2,479	979	GLOUCESTER.	100	ĺ
Peru. Pittsfield, .	•	•	•	:	31,159	12,595	Groveland,	149	6
rusneid,	•	•	•			6,814	Hamilton,	157	10
Richmond, .	•	•		•	16,070	2,119	HAVERHILL,	1.242	54
Sandisfield, .			•	•	4,182		HAVERHILL,	216	10
Savoy,					760	200	Ipswich		
Sheffield, .					24,568	10.107	LAWRENCE,	120	5
Sandisheld, Savoy, Sheffield, Stockbridge, Tyringham,					15,547	6,022	Manchester,	2	i
Tyringham, .					2,726	1,336	Marblehead,	180	15
Washington					5.588	2,655	Merrimac	108	5
Washington, West Stockbridg Williamstown, Windsor,	а.	•			13,304	7,026	Methuen,	322	18
Williamstown	٠,	•	•	•	18,491	7,426	Middleton	60	1
Window,	•	•	•	•	5,541	2,547	Nowhurz	210	9
windsor, .		•	•	•	0,041	-,011	Newbury,	258	1 11
							New Lotter Court,	1.542	54
DOTO	mo-				20 1/201	A10.000	North Andover,	1,042	5-6
BRIS	LOI				29,91312	\$13,090	Rockport,		
							Rowley,	43	1
Acushnet, .					578/2		SALEM,	170	10
Acushnet, . Attleborough,							Salisbury,	183	9
Berkley, .					30	12	Topsfield,	660	39
Dartmouth.						1,780	Wenham,	260	12
Dartmouth, . Dighton, .		:	:		273	137	Rowley, SALEM, Salisbury, Topsfield, Wenham, West Newbury,	1,134	49
AZIGHUUH, .	•	•	•	•	210	1 191	,,	4,101	1

OATS — Continued.
-------------------

COUNTILS, CITIE	s, and	Tow	NS.	Bushels	Value	Counties, Cities, and Towns.	Bushels	Value
FRAN	KLIN.			69,084	\$31,050	MIDDLESEX - Con.		
Ashfield, .				881	379	Ashland,	122	\$5
Gernardston,				3,476	1,513	Ayer,	36	1
Buckland, .				521	224	Bedford,	80	5
Charlemont, . Colrain, .		•		1,190 4,696	450	Belmont, Boxborough,	70 40	2
Conway, .		:	:	2,618	1,127	Carlisle,	103	4
Deerfield, .				12,925	6,083	Chelmsford,	198	10
erving,				405	201	Concord,	131	Ę
Fill, Freenfield, .				4,432	2,013	Dracut,	170	- 8
reenheld, .			•	4,904	2,128	Dun-table,	281	1-
Iawley, . Ieath,			•	$\frac{1,467}{3,082}$	$\frac{597}{1,462}$	Framingham,	1,227 1,114	5- 49
everett	: :			741	305	Holliston,	70	4
eyden, .				3,091	1,302	Hopkinton,	160	
Ionroe, .				358	178	Hudson,	212	1
Leyden, Ionroe, Iontague, Vew Salem, Vorthield,				2,553	1,037	Lincoln,	30	
Forthfield, .		•		754 8,474	368 3,894	Littleton,	81 97	;
frange			•	955	755	Lowell,	311	1.
lowe,				1,236	601	Natick,	30	1
helburne, .				5,072	2,205	NEWTON,	10	
lowe,				252	123	Pepperell,	1,673	8
underland, . Varwick, .			٠	2,072	851	Sherborn,	401	1
Varwick, . Vendell, .		٠	•	1,759 90	798 40	Shirley,	123 278	1
Vhately, .			:	1,250	541	Sudbury,	632	0.
		•	•	2,200	011	Tewksbury,	760	3
НАМГ	DEN			38,003	\$17,360	Townsend,	188	1
11.1.11.1	~ 2441			90,000	Q11,000	Tyngsborough,	181	
gawam, .				1,402	654	Wayland,	17 209	
landford,				1,206	549	Westford,	150	
rimfield, .				3,183	1,587	II. Jane	36	
hester, . hicopee, .		•		1,255 1,942	507 858			
ranville, .				1.070	563	NANTUCKET.	25	ŝ
lampden, .				2,219	904	Intitude Charles		*
Iolland, .				1,026	480	Nantucket,	25	
lolyoke, . ongmeadow,				895	421		1	
ongmeadow,				3,185	1,287	NORFOLK.	1,2521;	\$70
udlow, . lonson, . lontgomery, almer, .		•	•	2,185 3,380	1,064 1,463			
lontgomery.		:		950	415	Bellingham,	87	
almer,				3,270	1,656	Foxborough,	2 144	
ussell				527	222	Franklin,	1514	
outhwick, .				1,630	733	Medway,	310	1
raingfield,			•	1,787	907 1 203	3 7:111	101	
dalmer,dussell,outhwiek,pringfield, Colland,Vales,		•	:	525 <b>2</b> 62	117	Norfolk,	47	:
Costfiold				2,099	1,043	Quincy,	100	
Vest Springfield	, .		:	852	865	Sharon,	20 178	1
Tilbraham, .				3,123	1,318	Wellesley,	28	1
						Weymouth,	50	:
HAMPS	HIRE.			52,517	\$23,277	Wrentham,	170	
mherst, .				4,784	2,190	D. **) **	4.6*3	.0.3.0
Selchertown,			:.	5,684	2,193 2,423	PLYMOUTH.	4,852	82.3
hesterfield,.				1,000	494	Bridgewater,	384	1
ummington,				1,992	943	Bridgewater,	6	1
asthampton,				2,594	959	Carver,	30	
Infield,				1,059	498	Duxbury,	65	
oshen, .		٠	•	357 1,511	176 744	Halifax	88	
ranby,				868	436	Hanover,	45 190	
adley,				5,328	1,972	Hanson,	10	
				5,260	2,212	Kingston,	80	
untington, .				616	271	Lakeville,	981	5
liddlefield, . ORTHAMPTON,			•	1,057	662 2,498	Mar-hfield,	480	2
elham.				5,718 442	2,413	Mattapoisett,	125	5
lainfield, .		:		1,426	6.6	Middleborough,	1,055	9
rescott, .				816	351	Plymouth,	150	
outhampton,				1,614	805	Plympton,	225	1
outh Hadley,				892	421	Rochester,	243	1
Vare,				3,455	1,612	Scituate,	20	
Vesthampton, Villiamsburg,		•	•	518 671	258 281	South Abington,	15	
Vorthington,			:	4,525	2,150	South Scituate,	100	
3,	,	-	•		-,-	Wareham,	515	2
MIDDL	ESEX			10,567	\$4.911		0.7	^
				106	52	SUFFOLK.	81	\$
Acton, Ashby,								

 ${\rm OATS} \leftarrow {\rm Concluded}.$ 

COUNTIES, CITIES, AND TOWN	s. Bushels	Value	Counties, Cities, and Towns.	Bushels	Value
WORCESTER.	98,44412	\$44,263	WORCESTER - Con.		
Ashburnham,	. 1,019	440	Shrewsbury,	1,786	\$79
Athol,	565	245	Southborough,	29	1
Auburn,	845	358	Southbridge,	2,416	1.03
Barre,	4.173	1,713	Spencer,	3,797	1,69
Berlin	421	216	Sterling,	1,964	81
Blackstone,	552	272	Sturbridge	2,457	1.09
Bolton	. 894	369	Sutton	3,770	1,6.
Boylston	1,520	694	Templeton,	496	22
Brookfield,	2,235	1.027	Upton,	354	18
harlton,	5,050	1.850	Uxbridge	1.767	72
linton	. 15	6	Warren,	3,452	1.67
Dana,	625	291	Webster,	454	21
Douglas	779	323	Westborough,	339	14
Ondley,	5,015	2,303	West Boylston,	1.172	47
Fitchburg	1,567	686	West Brookfield,	3,597	1,90
Gardner	188	90	Westminster.	1.1501/	52
Frafton.	2,074	874	Winchendon,	1,007	42
lardwick.	5,2461/	2,377	WORCESTER,	3,41513	1,94
larvard.	401	204	Honcesten,	0,410 2	1,01
Iolden,		625			
Iubbardston.	1,282	589			
aneaster,	756	369	RECAPITULATI	ON.	
deicester	1 1 1 1	235	1		
Leominster,		569			
unenburg,	1 -1 -1	605	THE STATE.	619,66713	\$273,31
lendon,		166	THE STATE.	013,001.7	\$210,01
	136	70	Barnstable	1,759	89
		347		302.248	129.98
	5.426	2,333			
Yew Braintree,				29,91314	13,09
orthborough,	. 202	88		1,206	62
Corthbridge,	634	300	Essex,	9,765	4,79
orth Brookfield,	. 2.241	1,146	Franklin,	69,084	31,05
akham,	3,136	1,320	Hampden,	38,003	17,36
xford	2,096	987	Hampshire,	52,517	23,27
axton,	955	469	Middlesex,	10,567	4,91
etersham,	. 3,165	1,450	Nantucket,	25	1
hillipston,	1,951	840	Norfolk,	1,25212	70
rinceton,	674	282	Plymonth,	4,852	2,31
loyalston,	. 1,120	475	Suffolk	31	2
Rutland,	2,232	1,070	Woreester,	98,44416	44,26

#### RYE.

COUNTIES, CITIES, AND TOW	Ns.	Bushels	Value	COUNTIES, CITIES, AND TOWNS.	Bushels	Value
BARNSTABLE.		2,450	\$1,995	BERKSHIRE - Con.		
Barnstable		433	410	Mount Washington,	172	\$11
Bourne,	.	64	62	New Ashford,	30	2
Brewster	.	30	30	New Marlborough	4.853	3,06
Chatham,	. !	13	12	North Adams,	70	4
Dennis,	.	5	4	Otis,	10	
Eastham,		320	243	Peru,	40	2
Falmouth,	.	185	153	Pittsfield	3,674	2,60
Iarwich,		324	272	Richmond,	571	-,00
Orleans,		914	662	Sandistield		20
Sandwich,		101	95	Savoy,	1	-
Truro,		45	37	Shetheld,	0.014	5.5
farmouth,		16	12	Stockbridge,		1.4
	- 1			Tyringham,	1 /400	27
	1			Washington,	1	
BERKSHIRE.		41,521	\$26,607	West Stockbridge,		1,07
		11,021	<b>Q2</b> 0,000.	Williamstown,		49
\dams,		330	211	Windsor.		7
Alford,		762	476		10	
Becket,		107	75			
Cheshire,		593	415	BRISTOL.	8,431	\$6,30
Harksburg,	•	120	81	DRIGIOE.	0,401	Ç-0,00
Dalton,		423	258	Acushnet,	512	36
Egremont,	:	4,058	2,497	Attleborongh,		53
Torida		50	25	Berkley.	1 1 1 1	4
Freat Barrington,		7,268	4,269	Dartmouth,	507	4:
Ianeoek		190	116	Dighton,	242	2
Insdale,		144	104	Easton,		1
Lauesborough,		220	162	Fairhaven,	529	3:
200	:	1,559	1,072		123	0
enox		1,346	975	FALL RIVER,		,
Lenox,		535	460	Mansfield.	181	1

 $\mathbf{RYE} \longrightarrow \mathbf{Continued}.$ 

COUNTIES,	Сіті	ES, A	ND '	Cown	s.	Bushels	Value	COUNTIES, CITIES, AND TOWNS.	Bushels	Value
BRI	STO	L-	Con					HAMPDEN.	56,634	\$39,873
New Bedf	en.					109	\$92	Agawam,	4,12912	2,910
Norton, .		Ċ	·	÷	Ċ	76	60	Blandford,	131,12	93
Raynham,						332	250	Brimfield,	857	716
Rehoboth,						1,402	1,048	Chester,	71	53
seekonk,			•	•		97412	750	Chicopee,	5,485 760	3,905
Somerset, Swansea,	•	•	•	٠	•	469 1,216	347 992	Granville,	1,248	551 1,010
TAUNTON,	:	:	:	:	:	35012	252	Holland,	3771	287
Westport,	:			·		167	166	HOLYOKE,	1,513	1,059
• '						ì		Longmeadow,	3,332	2,080
	*****	· · · · ·					4055	Ludlow,	6,449	4,463
	DO	XES.	•			277	\$257	Monson,	1,740 405	1,164
Chilmark,						8812	80	Montgomery,	2,345.4	310 1,756
Cottage City	· ·	:	•	•		1112	10	Russell,	172	129
Edgartown,		:	:	:		58 2	52	Southwick,	2,515	1,823
kay Head,						17	17	Springfield,	7,750	<b>5,</b> 630
lisbury,						102	98	Tolland,	23	22
						ţ		Wales,	112	85
						1	1	Westfield,	10,175	6,992
	ESS	EX.				5,406	\$4,258	West Springfield, Wilbraham,	3,135 3,908	$\frac{2,078}{2,758}$
Lux oak						0.5	0.5	11 HUI allalli,	0,000	601رش
Amesbury,			•	٠	٠	25	24			
Andover, Beverly,	٠	•	•		٠	517 96	411 76	HAMPSHIRE.	37,40412	\$25,714
Boxford,		:	:	:	:	89	76	Amburit	9.075	0.010
Bradford,	:					70	51	Amherst,	3,075 3,261	$\frac{2,059}{2,418}$
Danvers,						100	73	Belchertown,	75	2,418
Essex, .						47	45	Cummington,	130	107
Feorgetown					•	76	60	Eastlampton,	3,780	2,190
LOUCESTE					٠	28	20	Enfield	757	587
Froveland,		•	•	•	•	114	104 333	Goshen,	26	18
lamilton, Iaverhill		•	•	•	:	500 160	111	Granby,	3,764	2,626
		•		•	:	585	481		1,156 5,509	845
LAWRENCE,						6	5	Hadley	2,502	3,585 1,882
YNN, .						10	10	Huntington,	7,41	529
Lynnfield,						63	69	A 1 : 1 1 : (5 . 1 . 1	85	28
Manchester,					•	58	52	NORTHAMPTON,	4,198	2,708
darblehead			٠	•	٠	166	121	Pelliam,	343	312
Merrimac, Methuen,		•	•	•	٠	104 411	61 367	Phintield,	8012	69
Middleton,		•	•	•	٠	23	18	Prescott,	202	132
Newbury,	:	:	:	:	:	73	49	Southampton,	3,670 2,005	2,867 1,395
NEWBURYP	)RT,					87	65	Ware,	1,248	941
North Ando	ver,					142	119	Westhampton,	253	167
Peabody, −						490	· 402	Williamsburg,	185	117
lowley,				•		314	243	Worthington,	79	74
Salisbury,			•	•	٠	80 206	65			
Saugus.				•	•	205	155 235	Winds Dane		A40.000
Fopsfield, Wenham,	•		•	•	٠	203	146	MIDDLESEX.	15,66212	\$12,330
West Newb	nrv.	:	:	:	:	308	231	Acton,	224	175
	··· J ,	•	-	-	•	300	201	Acton,	127	111
								Ashby,	262	203
FI	LAN	KLI	N.			23,20312	\$14,367	Ashland,	74	56
							,	Ayer,	248	200
\shfield,						36135	347	Bedford,	SI	63
Bernardstor						1,243	796	Belmont,	280	209
3uckland,						159	143	Billerica,	235 125	171 94
Charlemont Colram	•	•		•	•	171	120 285	Boxborough,	303	220
Conway.		•	•	•	:	426 403	262	Barlington,	115	9
Deerfield,		:	:	•	:	5,000	3,243	Chel.nsford,	463	30
Erving, .	:	:		:		249	104	Concord,	562	443
3.411						3,19942	1.018	Dracut,	833	61:
treenticid.						1,356	925	Dunstable,	815	26
lawicy,						12	.9	Everett,	116	89
Ieath, .						69	43	Framingham,	755 651	61: 530
everett,	•	•	٠	•	•	910 <sup>1</sup> 2 430	618 237	Groton,	170	16
Jeyden, Monroe,		•	•	•	•	10	4	Hopkinton,	142	11
	:	•	:	:	:	1,918	1,077	Hudson,	3.1915	28:
		:	:	:	:	386	283	Lexington,	567	44
			:	·	:	2,506	1,837	Lincoln,	202	16
Yew Salem,						189	169	Littleton,	215	20
Vew Salem, Vorthfield,						50	45	LOWELL,	88	7
New Salem, Northfield, Drange, . Rowe, .					•	419	326	MALDEN,	50 558	4
New Salem, Northfield, Orange, . Rowe, . Shelburne,		•				92	72		5.35	46
New Salom, Northfield, Orange, . Rowe, . Shelburne, Shutesbury		:			•			Marlborough,		10
Montague, New Salem, Northfield, Orange, Rowe, Shelburne, Shutesbury Sunderland		:	:	:	•	1,494	8.1.4	Medford,	180	12
New Salem, Northfield, Orange, Rowe, Shelburne, Shutesbury		:	:	:						12- 2 6

RYE — Concluded.

Counties, Citie	ES, AND	Tow	NS.	Bushels	Value	Counties, Cilies, and Towns.	Bushels	Valto
MIDDLES	EX — 0	Con.				SUFFOLK.	1,921	\$1,571
				24	\$17	Возтов,	305	233
Pepperell, . Reading, .		•	•	2671/j 88	183 84	Chelsea,	1.488	20 L048
Sherborn, .		:	:	359	292	Winthrop,	10.3	1,013
Shirley,				43815	350	1		
SOMERVILLE,			•	30	21	WORCESTER.	28,72812	\$22,025
Stoucham, . Stow,		•	•	25 386	18 312	Ashburnham,	19912	158
Sudbury, .	: :	:	:	59413	567	Athol,	508	451 291
Tewksbury, .				1,549	1,130	Auburn,	1,006	720
Townsend, . Tyngsborough,			٠	316 2101 <sub>2</sub>	207 168	Berlin,	106	95
Wakefield, .	: :	•	•	210	171	Blackstone,	111	85
WALTHAM		·		590	413	Boston,	767 278	612 200
Watertown,			•	98	66	Brookfield,	676	47.1
Wayland, . Westford, .		•	٠	87 564	66 444	Charlton,	674	500
Weston,	: :	:	:	593	451	Dana,	869	612
Wilmington,				79	63	Donglas,	147 927	119
Winchester, . Woburn, .		•	•	66 <b>1</b> 36	51 114	Fireuburg,	625	581
woodin, .		•	•	1.00	114	Gardner,	30	24
						Grafton,	905	737
NANTU	CKET			43	\$12	Hardwick,	1,18243 343	872 252
						Holden,	679	449
Nantucket, .				43	42	Hubbardston,	342	272
						Laucaster,	1,019	779 101
NORE	OLE			5 105	<b>010</b> 50	Leominster,	456	260
NOLL	OLK.			5,135	\$4,053	Lunenburg,	509	477
Bellingham, .				248	194	Mendon,	206	234 191
Brookline, .				129	94	Milford,	274	247
Canton, Colasset			•	52 51	47 59	New Braintree,	560	428
Dedham, .			:	235	1.5	Northborough,	243 7	151
Dover,				857	271	Northbridge, North Brookfield.	198 220	149 173
oxborough,				93	71	Oakhaa,	69	59
Franklin, . Meddield, .		•	•	$\frac{256}{211}$	209 182	Oxford,	705	560
Medway, .	: :	:		858	601	Paston,	63	53
Millis,				262	211	Pe erslean,	802 481	642 403
Needham, . Norfolk		•		253 243	205 204	Princeton,	295	255
Norwood, .	: :	:		20	17	Royalston,	426	324
Juiney, .				56	20	Rutland,	2 through 202	196 238
landolph, .			·	7	4	Shrewsbury,	314	301
haron,			.	130 37	135	Southbridge,	425	335
Walpole, .		:	:	181	147	Spenger,	651	512
Wellesley, .				129	101	Sterling,	252 248	213 211
Weymouth, . Wrenthan, .		•		820 46813	617   370	Sulton,	20212	259
** rendition, .		•	.	403-2	910	Templeton,	20.5	1.1
			Ì			Uxbridge,	647	477
PLYMC	штп.		-	5,2951	\$1.459	Warren,	514	341
			- 1	0,200,0	Q 1,102	Webster,	500	4.0
Abington			.	50	45	We-thorough,	976	284
Bridgewater, Brockrox, .		•		779 123	564 <b>1</b> 05	West Bookfield,	1.0%	254
Carver,			:	80	153	We tminster,	1,000	314
Duxbury			.	12일달	110	Winchendon,	6:11	400
East Bridgewater	, .	•	.	156	203	Wohenster,	2,676	1,006
Ialifax, . Ianover, .		•		91	81 J 126			
Ianson		:		43	52	RECAPITULAT	10X.	
Hingham, .			-	19)	1 / 4		1	
Xingston, . Lakeville, .		•		503	$\frac{54}{504}$	THE STATE.	202,197 .	\$161,181
Marion		:		112	1.15	Barnstable,	2,100	1,295
Marshileld, .				242	1.0 )	. Bernshire,	41, 21	25.7
dattapoisett,		٠	-	115	.55	Bilifol,	8,1 1	6,517
diddleborough, Sembroke, .		•	:	577 128	555 101		5,4 3	4,258
Plymouth, .	. :	:	:	79	66	Fraddin,	23,2	14,867
Plympton, .			.	25	23	Hampelen,	56,0 1	0.573
Rochester, .		•		523	421	Hand Lire,	97,4 · · ·	25,714
Rockland, . Scituate, .		:		215	169	Mid Hes x	15,6325 43 5,195	12,550
South Abington,		:	:	2	1	Norfolk,	*75, 17377	4,053
				208	160	Plymouth,	5,2051,	4.452
South Scituate,								
South Scituate, Wareham, West Bridgewate		•	.	57 608	42 4.17	Suifella. Wordester,	1,921 28,724 (	1,874 22,025

# $\label{eq:agricultural products} \mbox{AGRICULTURAL PRODUCTS BY NAME} \mbox{$\longrightarrow$ Continued.}$ $\mbox{WHEAT.}$

COUNTIES, CITIES, AND TOWNS.	Bushels	Value	Counties, Cities, and Towns.	Bushels	Value
BARNSTABLE.	1681/2	\$78	HAMPDEN - Con.		
Easthan	150 16 212	60 15 3	Chester,	5 20 64 16	\$7 26 59 24
DERKSHIRE.	86912	\$906	Russell,	5 85 7 132	$\begin{array}{c} 7 \\ 140 \\ 7 \\ 133 \end{array}$
Adams, Alford. Bécket, Egremout,	60 60 20 35	60 105 20 35	HAMPSHIRE.	782	\$331
Allord. Allord. Egremont. Egremont. Great Barrington, Hancock, Hinsdale, Lee, New Marlborough, Oris	$ \begin{array}{c c} 102 \\ 3/2 \\ 6 \end{array} $	147 3 6 4	Amherst,	83 7 5	79 9 7
New Marlborough, Otis, Peru, Pittsfield.		70 32 40 18	Belchertown, Chesterfield, Cummington, Easthampton, Enfield, Hatfield, Northampton, Pelham, Proport	10 27 12 147 230	10 30 8 167 230
New Mariborough, Otis, Peru, Pitsifeld, Richmond, Sandisfield, Sheffield, Tyringham, Washington, Williamstown,	209 100 35 20	182 78 35 20	Pelham, Prescott, Southampton, Williamsburg,	40 10 163 18	58 10 177 18
Washington,	10 41	15 36	Worthington,	30 153½	28 \$162
BRISTOL.	100	\$81	Ashland,	100%	10
Acushnet, Attleborough, Dartmouth, TAUNTON,		18 16 35 12	Chelmsford,	3 2 13 4 4	3 2 20 4 5
DUKES.	5	\$9	Sherborn,	81½ 20 16	92 10 16
Cottage City,	3 2	3 6	NORFOLK.	57	\$75
ESSEX.	130	\$124	Brookline,	29 ½ 5 4½	37 10 7
Andover,	16 10 11 42	9 12 13 39	Sharon	15 3	15 6
	25 19 7	25 19 7	PLYMOUTH. Bridgewater,	92½ 8 5	\$99 12 5
FRANKLIN.	3,379	\$3,926	Brotkton, Duxbury, Hanson, Middleborough, West Bridgewater,	45 15 3 161/2	45 14 4 19
4 oluoin	202 6 54	472 7 80	West Bridgewater,	1.05736	\$1,221
Conway,	458 1,022 44	574 1,048 52	Ashburnham,	46	48 16
Conway, Deerfield, Erving, Gill, Greenfield, Heath, Leverett,	150 221 20 41	180 231 20 31	Athol,	16 25 6 10	31 8 15 13
Leyden, Montague,	62 80 6 462	50 97 12 523	Brookfield,	15 8 25 10	20 8 43 10
Orange,	30 45 130 143	30 64 137 155 16	Fitcheurg, Gardner, Grafton, Hardwick, Harvard,	12 35 15 20	7 35 15 20 2
Warwick,	16 97	117	Holden,	30 11 152	35 11 <b>2</b> 01
HAMPDEN.	366	\$430 4	Lunenburg,	20 10 17	22 10 18
Agawam. Blandford, Brimfield,	16 12	10 13	Oakham,	16 3	25 3

#### WHEAT - Concluded.

COUNTIES, CITIES,	AND	Tow	s.	Bushels	Value	THE STAT	Ε,	AND (	COUN	TIES	.	Bushels	Value
WORCESTE	R — (	Con.						REC.	API:	ГUL	ΛTΙ	ох.	
Petersham, Princeton, Royalston,			•	39 60 8	\$41 75 8	тці	Ξ 1	STA	ΓE.			7,160%	\$7,942
Shrewsbury, .				18	23	Barnstable,						16814	78
Southborough, .				6	6	Berkshire,						8691,	906
Spencer				10	15	Bristol, .						100	81
Sterling,				101	103	Dukes, .					.	5	9
l'empleton,				94	93	Essex, .						130	124
Upton,				9	14	Franklin,					.	3,379	3,920
Jxbridge,				10	10	Hampden,						366	430
Warren,				25	25	Hampshire,						782	831
West Boylston, .				30	30	Middlesex,					.	153 🐇	16:
West Brookfield,				8	14	Norfolk,						57	73
Vestminster,				8312	87	Plymouth,					. ]	921/2	99
Worcester,			.	39	61	Worcester,					- 1	1,057 1/2	1,22

## FRUITS, BERRIES, AND NUTS.

#### APPLES.

BARNSTABLE.					
	27,052	\$12,494	BRISTOL - Con.		
Barnstable,	4,245	1,736	Berkley,	17,382	\$3,48
Bourne,	1,982	897	Dartmouth,	19,289	5,73
Brewster,	130	62	Dighton,	10,764	2,53
Castham	1.546	886	Easton,	3,946	1.54
Falmouth	3,403	1,336	Fairhaven,	6,425	2,64
Iarwich,	984	615	Fairhaven,	4,166	1.76
fashpee,	185	54	Freetown	6,990	2,70
) mlanna	5,757	2,556	Mansfield	2,830	1,73
Sandwich,	5,030	1,926	NEW BEDFORD	4,017	1,76
Cruro,		538	Norton,	2,613	1,12
Wellfleet,	2,901	1,888	Raynham,	5,581	2,14
vermeet,	_,001	2,000	Rehoboth,	21,120	5,89
			Seekonk,	11,226	3,03
BERKSHIRE.	543,008.12	\$84,737	Somerset,	5,457	1.82
	1		Swansea	18,389	4.26
Adams,	9,926	2,767	TAUNTON	17,106	3,850
Alford,	15,180	1,766	TAUNTON,	19,097	7,15
Becket,	21,229	2,955	Westport,	10,001	1,10
'heshire	21,800	3,624	1	i	
Clarksburg,	1,990	662	DUKES.	9,931	\$3,53
Dalton,	13,620	1,548	DUKES.	9,551	\$0,00
Dalton,	14,034	1,727	Chilmark	1.998	490
lorida	6,057	1,266	Cottogo City	243	100
Freat Barrington	46,521	4,694	Edwards and	389	18:
tancock	0.211	1.502	Cottage City, Edgartown,		
Iinsdale,	18,135	1,833	listury,	7,301	2,758
Lanesborough,	6,64812	1,589			
.ee,	23,378	2,489	DOORY	440.000	AT 45 50
	5 847	1,412	ESSEX.	446,206	\$145,736
Iontercy,	12,097	1,037		0.1001	
fount Washington	986	100	Amesbury,	6,12213	1,899
New Ashford,		811	Andover,	20,865	8,44
New Marlborough,	40.626	5,210	Beverly,	7,401	2,31
North Adams,		2,335	Boxford,	20,021	6,000
North Adams,		2,465	Bradford,	15,328	5,935
Peru		753	Danvers,	15,151	6,395
Peru,	27,524	4,810	Essex,	3,714	1,088
Richmond	5,287	1,272	Georgetown,	17.668	4,80,
Richmond,	44,577	5,018	GLOUCESTER,	6,627	3,49
Savov,	10.116	753	Groveland,	7,62114	2.2%
hardeld	44.S35	5,750	Hamilton,	8,590	2,71
heffield,	13,300	2,249	HAVERHILL,	21,501	6,773
tockbridge,	17,935		Ipswich.	14,759	6.123
Cyringham,		1,955	LAWRENCE,	1,417	5S
vasnington,	7,997	869	LYNN,	391	153
vest Stockbridge,	20,179	3,275	Lynn,	3,202	1,146
villiamstown,	33,774	14,829	Manchester,	4,427	1,081
Vindsor,	14,021	1,377	Marblehead,	1,860	928
			Merrimae	6.404	1,548
BRISTOL.	199,760	\$61,822	Methuen.	27.066	8.491
BIGIOTO E.	100,100	401,022	Methuen,	6,882	2,069
Acushnet	11.512	5,030	Newbury,	70,316	17,115
Acushnet,	11,550	3,584	NEWBURYPORT,	12,125	4,755

APPLES - Continued.

Counties, Cities,	AND TOWNS.	Bushels	Value	Counties, Cities, and Towns.	Bushels	Valu <b>e</b>
ESSEX —	Con.			HAMPSHIRE - Con.		
North Andover,		18,320	\$7,172	NORTHAMPTON,	26,911	\$6,186
Peabody			4,516	NORTHAMPTON, Pelham, Planneld, Prescott, Southampton, South Hadley, Ware, Worthampton, Williamsburg, Worthington,	14,568	2,85
Rockport,			1,192	Plainheld,	10,215	1,870
Rowley,		33,559 2,307	11,539	Prescott,	11,927 $15,927$	2,630
Salisbury		12 580	1,113 4,466	South Hadley	33,621	4,169 8,600
Sanona		671	373	Ware.	17,387	6,30
Swampscott.	: : :	671 599	423	Westhampton	7,578	2,15
Topsfield.		17,697	5,763	Williamsburg,	29,803	8,35
Wenham,		7,797	2,561	Worthington,	25,932	3,53:
North Andover, Penbody. Rockport, Rockport, Rockport, SALEM, Sali-bury, Sali-bury, Sangus, Swampscott, Topsfield, Wenham. West Newbury,		31,125	9,558	_		
ED ANTEL	INT	661,638	\$138,589	MIDDLESEX.	560,511	\$190,046
Ashfield, Bernardston, Buckland, Charlemont, Colrain, Colrain, Conway, Decrifield, Erving, Gill, Greenfield, Hawley, Heath, Leverett, Leyden, Monroe, Monroe, Montague, New Salem, Northfield, Orange, Rowe, Shelburne, Shuderland, Warwick, Wendell,		38,917	7 491	Acton,	40,539 2,640	11,958 1,66
Romardston	· · ·	23,121	7,431 3,511	Arlington,	10,889	3,339
Buckland	· · ·	44,484	11,861	Ashland.	2,110	86
Charlemont.		37,050	9,542	Ayer,	1,744	64
Colrain,		67,287	16,969	Bedford,	7,524	2,999
Conway,		30,381	6,949	Belmont,	10,659	6,91
Deertield,		30,650	3,343	Billerica,	27,737	8,068
Erving,		9,978	2,293	Boxborough,	9,856	3,16
GIII,		24,884 23,472	4,380	Carantage	6,366	2,28
Greenneid, .		20,412	4,862 4,351	Carliele	$\frac{202}{7,776}$	$\frac{14}{2,09}$
nawiey, Houth		28,893 14,440	3,316	Arlington, Ashby, Ashby, Ashland, Ayer, Bedford, Belmont, Billerica, Boxborough, Burlington, Camerible, Carlisle, Chelmsford, Concord, Dracut, Dunstable, Everett, Framingham, Groton, Holliston, Holliston, Holliston, Lincoln, Lincoln, Lincoln, Lincoln, Littleton, Lowell, Malderose, Natick, Newton, North Reading, Peppereli, Reading, Soherborn, Shirley, Somerville, Stoneham, Stow, Sudbury, Tewksbury, Townsend, Tyngsborough, Waltham, Wastford, Waltham, Wastford, Waltham, Wastford, Waltham, Wastford, Waltham, Wastford, Waltham, Wastford, Wastford, Wastford, Wastford, Westford, Westford, Westford, Westford, Westford, Westford, Winnington, Winnington, Winnington, Winnington, Winnington,	24,222	7,82
Leverett.		19,132	5,172	Concord.	10,793	4,46
Levden	· · ·	12,52012	2,887	Dracut	13,129	5,77
Monroe,		2,846	830	Dunstable,	12,699	2,87
Montague,		27,380	6,458	Everett,	749	30
New Salem, .		22,363	4,125	Framingham,	17,017	3,23 12,73
Northfield, .		39,22612	8,091	Groton,	32,789	12,73
Orange,		39,729	3,092	illolliston,	9,779 $5,662$	2,90 1,86
Kowe,		10,990 24,320	2,855	Hudson	9,496	3,26
Shemmine, .		11,786	$6,050 \\ 1,264$	Levington	10,855	5,03
Sunderland		17,792	5,211	Lincoln.	12,277	5,22
Warwick		14,602	2,476	Littleton,	24,943	6,76
Wendell,		11,237	1,723	LOWELL,	4,497	2,39
Whately,		34,157	9,547	MALDEN,	234	126
• •				Marlborough,	25,974	8,43
				Maynard,	8,877	3,999 1,01
HAMPDI	SN.	559,8901	\$97,878	Mediord,	$2,346 \\ 919$	29
Agawam,		45,736	9,702	Natiek.	6,204	2,25
Agawam, Blandford, Brimfield,		18,424	1,833	NEWTON,	6,490	4,04
Brimfield,			4,135	North Reading,	10,172	2,65
		24,616	3,490	Pepperell,	5,894	1,85
Chicopee,		17,521	3,609	Reading,	4,580	1,34
Granville,		45,202	10,279	Sherborn,	26,985	8,32
Hampden,		46,168	8,204	Sampayara	6,273 $2,017$	1,51 1,10
Chester,		4,021 9,707	482 1,914	Stoneham.	1,246	50
Longmendow		30,044	5,606	Stow.	15,132	4,93
Ludlow.			6,253	Sudbury,	13,417	4,19
Monson,		37,515	6,195	Tewksbury,	8,602	2,65
Montgomery, .		11,230	1,691	Townsend,	13,217	3,93
Palmer,		$27,632\frac{1}{2}$	4,155	Tyngsborough,	15,176	3,96
Russell,		13,226	1,642	Wakefield,	2,425	81
Southwick, .		26,643	3,512	WALTHAM,	6,218	2,71 67
SPRINGFIELD, .		23,270	5,708	Waterlown,	$\frac{1,045}{5,741}$	2,54
Tolland,		14,354	1,021	Westford	30,167	8,75
wates,		8,178 35,030	977 5,678	Westford,	11,059	3,33
West Springfield		27,938	5,679	Wilmington,	5,945	1,63
Wilhraham		52,458	6,113	Winchester.	2,706	1,32
Ludlow, Monson, Montgomery, Palmer, Rneseli, Southwick, SPHINGFIELD, Tolland, Wates, Westfield West Springfield, Wilbraham,		52,400	5,119	Woburn,	4,501	2,29
HAMPSH	IRE.	530,698	\$121,478	NORFOLK.	77,752	\$33,27
Amherst,		72,336	20,488			
Belchertown, .			15,948	Bellingham,	4,007	1,51
Chesterfield,		21,231	3,941	Braintree,	3,580 1,411	2,23 77
Cummington, .		14,841	2,419	Brookline,	1,411 4,259	1,91
Easthampton, .		16,645	4,179 2,493	Canton,	3,137	1,83
Enfield,		11,117 8,926	2,493 1,616	Dedham,	3,562	1,35 1,77
Goshen, Granby,		00.050	7,919	Dover,	4,464	1,20
Greenwich,		3.1.000	1,824	Foxborough,	2,376	93
Hadley,		10.100	4,441	Franklin,	7,183	2,98
		16.538	3,396	Holbrook,	977	72
Hatfield,						i e
Hatfield, Huntington, . Middlefield, .		21,660 10,499	4,459 1,712		115 3,58 <b>6</b>	1,06

<sup>\*</sup> See concluding paragraph of the Analysis.

#### PRODUCTS BY NAME.

#### AGRICULTURAL PRODUCTS BY NAME - Continued.

#### APPLES — Concluded.

Counties, Cities, and To	wns.	Bushels	Value	COUNTIES, CITIES, AND TOWNS.	Bushels	Value
NORFOLK - Con.				WORCESTER - Con.		
Меdway,		2,218	\$677	Dana	12,447	\$1,67
Millis,		4.211	1,602	Pouglas,	4.253	76
Milton		3,600	2,070	Dudley,	5,926	1.583
Needham,		877	379	Fireubung,	14,588	5,790
Norfolk,		2,236	1,053	Gardner,	5,657	1,663
Norwood,	.	660	386	Grafton,	5,186	2,52
Quincy,		990	712	Hardwick,	56,276	11.969
Randolph,	•	2,443	1,196	Harvard,	24,014	7,99
Needham, Norfolk, Norfolk, Norwood, Quincy, Randolph, Sharon, Stoughton, Walpole, Wellesley, Weymouth, Wrentham,	•	3,597 4,421	1,074	Holden,	7,977 26,490	3,13 5,990
Walanta		2,781	1.206	Lancaster	3,934	1,37
Wellesley		1,526	768	Leicester.	5,148	2,599
Weymouth,		3,499	2,457	Leominster,	14,023	4,96
Wrentham,	.	6,003	2,260	Lunenburg,	18,573	7,22
		i		Mendon,	8,834	2,97
	- 1			Milford,	4,571	1,653
PLYMOUTH.		158,527.%	\$61,193	Millbury,	6,505	4,58
Abinatan	1	2,053	FQ.	New Braintree,	6,505 21,352 7,867	5,86
Abington,	•	9,303	9.005	Northbridge	7,867 1,907	2,649 77
Bridgewater, Bridgewater, Bridgewater, Carver, Duxbury, Last Bridgewater, Halifax, Hanson, Hingham, Hingham, Hill, Kingston, Lakeville, Marion, Marshfield, Mattapoisett, Middleborough, Pembroke, Plymputh, Plympton, Rochester,	•	4,581	9 045	North Brookfield	1,907 25,840	7,47
Carver.		4,735	1.377	Oakham.	9,240	
Duxbury		4,973	2,255	Oxford	9,240 14,343	3,18
East Bridgewater,	. 1	5,227	1,611	Paxton,	3,599	1,4%
Halifax,	.	3,6201/2	1,259	Petersham,	34,471	5,039
Hanover,	.	6,430	1,603	Phillipston,	14,575	2,85
Hanson,		5,750	2,039	Princeton	10,933	2,64
Hugham,		2,960 75	1,007	Royalston,	16,247	3,14
Fingston		4,073	1.477	Chramabarr	11,761 21,523	3,02 8,01
Lakeville.		16,972	6.969	Southborough.	24,915	7,583
Marion		1,646	284	Southbridge	3,352	1,28
Marshfield,		9,340	5,478	Spencer,	20,977	5,088
Mattapoisett,		4,100	1,176	Sterling,	15,761	5,000
Middleborough,		28,238	12,616	Sturbridge,	6,952	1,623
Middleborough, Pembroke, Plymouth, Plympton, Rochester, Rockland, Seituate, South Abington, South Scituate, Wareham,		6,232	1,627	Sutton,	11,671	4,18
Plymouth,		4,166 5,370	2,070	Templeton,	12,494 5,493	2,56
Rochester		11,986	2,075	Unbridge	5,5631/2	1,96 1,26
Rockland.		660	317	Warren	12,818	3,788
Seituate,		4,511	1,783	Webster	10,420	2,17
South Abington,		2,419	1,137	Westborough,	10,494	4,00
South Scituate,		3,296	1,457	West Boylston,	5,750	2,000
Wareham,		1,084	380	West Brookfield,	5,244	1,730
West Bridgewater,	•	4,727	1,828	Westminster,	19,281	5,399
	i	į		Winchendon,	10,169	2,139
SUFFOLK.		10,723	<b>\$5,</b> 563	Dana, Donglas, Donglas, Donglas, Donglas, Donglas, Donglas, Donglas, Donglas, Donglas, Gardner, Grafton, Hardwick, Harvard, Holden, Holden, Holden, Hubbardston, Lancaster, Leicester, Leominster, Lunenburg, Mendon, Milford, Milbury, New Braintree, Northbridge, Northbridge, Northbridge, Northbridge, Northbridge, Northbridge, Northbridge, Northbridge, Northbridge, Northbridge, Southornd, Petersham, Phillipston, Princeton, Royalston, Rutland, Shrewsbury, Southbridge, Southbridge, Spencer, Sterling, Sturbridge, Stuton, Templeton, Upton, Upton, Upton, Upton, West Broskfield, Wester, Westborough, West Boylston, West Brookfield, Westminster, Winchendon, Worcester,	15,232	7,625
Boston,		7,450	2,641			
CHELSEA,		10 1	60	RECAPITULA	ATION.	
Revere,		2,169	2,089			
Winthrop,	.	1,034	773	тпе зтате.	4,515,833	\$1,174,45
WORCESTER.		760,13514	\$218,109	Barnstable,	27,052	12,49
4 - la la santa de		10.010	2.010	Berkshire,	543,008 \	
Ashburnham,	•	12,649 21,806	3,048 4,486	Dristoi,	199,760	61,82 3,53
		0	1,734	Essex.	446.206	145.73
Barre.		46,8 1	11,462	Franklin,	661,638	1.8,58
Berlin,	!	7.049	2,250	Hampden,	559,89012	97,87
Blackstone,		4,003	1,646	Hampshire,	530,638	121,47
Bolton,		10,509	3,819	Middlesex,	560,511	190,04
Boylston,	•	10,551	4,198	Norfolk,	77,752	33.27
Autourn, Barre, Berlin, Blackstone, Bolton, Boylston, Brookfield, Charlton, Clinton,	• • [	8,581	2,226 6,354	Bristol, Dukos, Essex, Franklin, Hampden, Hampshire, Middlesex, Norfolk, Plymouth, Suffolk, Woreester,	158,52712	61,193
Clinton.		1.127	370	Woreester.	760 13514	5, 65 218,109
OHDIVIII		4,144	010		100,100.5	(U)

#### CRANBERRIES.

Counties, Cities, and Towns.	Barrels	Value	Counties, Cities, and Towns. B:	arrels Value
BARNSTABLE.  Barnstable,	55,898 8,599 8,094 3,000	\$315,492 47,375 48,564 15,000		1,600 \$5,000 6,030 35,013 471 2,355

CRANBERRIES - Continued.

COUNTIES, CITIES, AND TOWNS.	Barrels	Value	Counties, Cities, and Towns.	Barrels	Value
BARNSTABLE - Con.			FRANKLIN Con.		
Falmouth,	3,234	\$17,379	Buckland,	623	\$42
Harwich,	12,180 2,740	72,995 14,375	Charlemont,	1	7
Orleans,		5,746	Conway,	8 3	3 55
Provincetown,	1,472	8,834	Deerfield,	33,1/3	144
Sandwich,	2,389	14,334	Erving,	1/2	3
Truro,	479	2,669		7	53
Wellfleet,	143	853	Greenfield,	34	6
Yarmouth,	5,000	25,000	Hawley, Heath,	41/3	36 18
BERKSHIRE.	86*	\$543	Leverett,	511/3	201
D I 4		54	Leyden,	1/2	4
Florida,		6	Montague,	11	72
Monterey,		21	New Salem,	83	347
Mount Washington,	41/3	28	Northfield,	10 8½	$\frac{66}{72}$
New Marlborough,		4	Rowe,	7 7	48
Otis,	18	102 53	Shutesbury,	28	156
Sandisfield,	40	248	Sunderland,	6	27
Savoy,	21/2	22	Warwick,	20	125
Windsor,	123	10	Wendell,	19½ 6	103 43
	1		Whately,	0	40
BRISTOL.	4,156°5	\$21,672	HAMPDEN.	30512	\$1,699
Acushnet,	6%	_33	Agawam,	}	13
Attleborough,		9,713	Blandford,	$1\frac{2}{3}$ $14\frac{1}{2}$	82
Berkley,	400	608 402	Brimfield,	141/2	132
Dartmouth,	24	118	Chester	8	49
Easton,	363	2,083	Chicopee,	6	38
Fairhaven,		161	Granville,	55 23 <sub>3</sub>	342 19
FALL RIVER,	2	15	Holland,	631/2	306
reetown,	154	963	HOLYOKE,	3/3	1
Mansfield,	170 171	926 890	Longmeadow,	51/3	32
Raynham,	93	345	Ludlow,	15	71
Rehoboth,	139	700	Monson,	5	35
Seekonk,	133	593	Palmer,	173/2	85 6
Swansea,	57	324	Springfield,	$\frac{1}{2}$	12
l'aunton,	297	981	Tolland,	74%	339
Westport,	377	2,808	Wales,	1/2	3
DUKES.	9271/3	\$4,040	Westfield,	81/2 81/2	61
Chilmark,	311/3	100	Wilbraham,	9%	72
Cottage City,	10	41	HAMPSHIRE.	2721	\$1,366
Edgartown,	53	248	Amherst,	534	34
lisbury,	833	3,651	Belchertown,	131/3	76
n lang	5 3001	200 100	Chesterfield,	5	39
ESSEX.	5,139†	\$23,482	Cummington,	14	79
Amesbury,	20	106	Easthampton,	31/3	20
Andover,		$\frac{2,418}{225}$	Enfield,	7,	33 4
Beverly,		1,707	Goshen,	51/3	41
Box10rd,	6	33	Greenwich,	101 3	378
Danvers,	147	460	Hadley,	24	4
Essex,	63	297	Huntington,	$\frac{1}{3}$ $2\frac{2}{3}$	3
Georgetown,	254	1,149	Middlefield,	$\frac{2^{2}}{3}$	19
GLOUCESTER,	174	1,216	Pelham,	91/3	57 36
Groveland, Hamilton,	117	577 366	Plainfield,	423 13	
HAVERHILL,	17	92	Southampton,	23 23	
Ipswich,	614	3,169	South Hadley,	37	167
Lynnfield,	140	706	Ware,	9	59
Manchester,	94	576	Westhampton,	31/3	31
Marblehead,	1 22½	96	Williamsburg,	5 <sup>2</sup> 3 44	39 239
Merrimae,	204	1,001	Worthington,	44	200
	00017	985	MIDDLESEX.	12,318*	\$50,512
Newbury,		884		1431/3	617
NEWBURYPORT,	. 59	344	Aeton,	362	148
North Andover,	425	1,621	Ashland,	3623 2613	151
	3723 2054	217	Ayer,	4723	224
Roekport,		1,237 253	Bedford,	18623	888
	0000	460	Billeriea,	1,5291/3	7,434
	31/3	10	Boxborough	$\frac{50 \frac{1}{3}}{82}$	198 369
	302	1,393	Burlington,	172	841
Wenham,	196	793	Chelmsford,	20323	92
West Newbury,	3001/3	1,085	Concord,	393	1,698
DD ANTITI INT	99017	61.710	Draeut,	942/	474
FRANKLIN.	33014	\$1,716	Dunstable,	9123	341
Ashfield,	. 12	74	Framingham,	45 68	222 371
Bernardston,	. 13/3	11			

<sup>\*</sup> One-sixth.

CRANBERRIES - Concluded.

COUNTIES, CITIES, AND TOWN	s. Bar	rels	Value	Counties, Cities, and Towns.	Barrels	Value
MIDDLESEX - Con.				PLYMOUTH - Con.		
Holliston,		604	\$2,043	South Abington,	61/3	\$39
Hopkinton,	.	50714	1,776	South Scituate,	37	169
Indson,		84	300	Wareham,	56413	2,591
Lexington,	•	$\frac{21\frac{1}{3}}{167\frac{1}{3}}$	128 780	West Bridgewater,	5113	253
Littleton,		141	521	I Character		
OWELL,	.	53°3	164	WORCESTER.	6,478†	\$28,795
Marlborough,		64	878	Ashburnham,	17%	98
Maynard,	•	6623 5	$\frac{241}{25}$	Athol,	17.4	120
Melrose, Natick,		301/3	112	Barre,	$\frac{5}{7}$ 1 $_{\tilde{3}}$	24 55
NEWTON		313	18	Berlin,	364	186
North Reading,	. 1,	12713	4,189	Blackstone,	44223	1,957
epperell,		833	_ 33	Bolton,	309	1,269
Reading,		423 120 %	1,708 4,363	Boylston,	94 4432 <sub>3</sub>	$\frac{562}{1,702}$
herborn,		1403 1403	2,519	Charlton,	37	1,702
toneham,	:	1123	83	Clinton,	5.	4
tow		601	1,885	Dana,	5513	293
udbury,		567	1,875	Douglas,	67	376
ewksbury,	1	258 98	1,012	Dudley,	28	114
ndbury, ewksbury, ownsend, yngsborough.	•	51	488 195	Firchburg,	91 <sub>3</sub> 13	73 71
Vakefield,	. (	336	1,213	Grafton,	101	606
VALTHAM,		4	22	Hardwick,	312	19
Vayland,		17514	652	Harvard,	194	1,000
Vestford,		685 133	2,590	Holden,	53 t2	182
Veston,		3222g	594 5,537	Hubbardston,	43 50	219 225
Vinchester,	. 1,	1	4	Leicester,	9	54
Voburn,		3013	159	Leominster,	85	510
				Lunenburg,	3513	323
NANTUCKET.		59	\$261	Mendon,	942-3	3,254
antucket,		59	261	Milford,	104 19%	546 84
Nonpor II		2224	<b>\$</b> 00.0 <b>5</b> 0	New Braintree	73,1	41
NORFOLK.	+,0	826*	\$20,670	Northborough,	25	124
Bellingham,		70	301	Northbridge,	135%	740
raintree,	•	8323	473	North Brookfield,	5°3	34
rookline,	1	$6^{\frac{2}{3}}$ $161^{\frac{2}{3}}$	35 827	Oakham,	97	33 480
ohasset		123	10	Paxton,	12	72
Pedham,		12 <sub>3</sub> 1562 <sub>3</sub>	744	Petersham,	3	1.2
over,	.	134%	550	Phillipston,	5	36
oxborough,		365	1,602	Princeton,	78	379
ranklin,	-   - 3	39324	1,725	Royalston,	36 160	211 849
edway,		11/2	551	Shrewsbury,	50	288
illis,	1 :	3912	2,846	Southborough,	20217	1,037
lilton,	.	$12\frac{2}{3}$	50	Southbridge,	5°3	35
eedham,		156	512	Spencer,	$26^{2}_{3}$	146
orfolk,		596	2,517	Sterling,	148	677
forwood,		623	537 35	Sturbridge,	538	210 3,111
andolph,	.	73	297	Templeton,	5	20
haron,		377	1,535	Upton,	527	2,114
toughton,	.   ;	23614	878	Uxbridge,	634	2,175
Valpole,	.   .	2313	2,476	Warren,	42%	198
Vellesley,	:	39 23%	236 151	Webster,	65-3 561₃	298 214
rentham,	: :	327	1,451	West Boylston,	16	84
·				West Brookfield,	67	263
PLYMOUTH.	14,	307°3	\$70,657	Westminster,	102	590
bington,	.	9	46	Winchendon,	22	161
ridgewater,		147	719	Worcester,	10	41
ROCKTON,		48	328			
arver,		255	45,270	RECAPITULAT	10N.	
uxbury,	·   '	653 52	3,771   179			
ast Bridgewater		67	430	THE STATE.	105,1061/2	\$540,909
ast Bridgewater.	1		152		- 1	
alifax,		35		D . 11	55,898	315.492
alifax,		2084	1,334	Barnstable,	00,112.7	
Halifax,		2084	59	Berkshire,	56*	548
lalifax,		2084 823 2517	59 134	Berkshire,	\$6* 4.15637	21,672
lalifax, lanover, lanover, lanson, lingham, lingston, lakeville, land		2081/3 823 251/3 8723	59 134 524	Berkshire,	4,15623 92713	21,672 4,040
lalifax, lanover, lanover, lanson, lingham, lingston, lakeville, lakeville, land		2084 823 2517	59 134	Berkshire, Bristol, Dukes, Essex, Franklin,	5,139†	21,672 4,040 23,482
alifax, lanover, lanson, lingham, lingston, .akeville, larion, larshfield, fattapoisett,		2981/3 823 251/3 8723 2281/4 151 259	59 134 524 1,109 803 1,194	Berkshire, Bristol, Dukes, Essex, Franklin,	\$6* 4,156°3 927°3 5,139† 330°4 305°4	21,672 4,040 23,482 1,716 1,698
alifax, lanover, lanson, lingham, lingston, akeville, larion, larshfield, lattapoisett, liddleborough,		298 <sup>1</sup> / <sub>3</sub> 8 <sup>2</sup> / <sub>3</sub> 25 <sup>1</sup> / <sub>3</sub> 228 <sup>1</sup> / <sub>3</sub> 151 259 216	59 134 524 1,109 803 1,194 1,306	Berkshire, Bristol, Dukes, Essex, Franklin, Hampden, Hampshire,	56* 4,156°; 927°; 5,139† 330°; 305°; 273°;	21,672 4,040 23,482 1,716 1,698 1,366
lalifax, lanover, lanson, lingham, lingston, .akeville, larion, larshield, lattapoisett, liddleborough, lembroke,		298 <sup>1</sup> / <sub>3</sub> 25 <sup>1</sup> / <sub>3</sub> 27 <sup>2</sup> / <sub>3</sub> 228 <sup>1</sup> / <sub>3</sub> 151 259 216 266	59 134 524 1,109 803 1,194 1,306 1,216	Berkshire, Bristol, Dukes, Essex, Franklin, Hampden, Hampshire, Middlesex,	56* 4,156°; 927°; 5,139† 330°; 805°; 272† 12,315*	21,672 4,040 23,482 1,716 1,698 1,366 50,512
lalifax, lanover, lanson, lingham, kingston, akeville, larion, Jarshfield, fattapoisett, liddleborough, embroke, lymouth,		208 1/3 823 2513 8723 22813 151 259 216 22313	59 134 524 1,109 803 1,194 1,306 1,216 5,994	Berkshire, Bristol, Dukes, Essex, Franklin, Hampden, Hampshire, Middlesex,	56* 4,15623 92713 5,159† 35014 80514 2721 12,315* 59	21,672 4,040 23,482 1,716 1,698 1,366 50,512 261
lalifax, lanover, lanson, lingham, kingston, akeville, darion, darshifeld, fattapoisett, lilidleborough embroke, lympton,	1,	208 1/3 823 2513 222813 151 259 216 2266 22313	59 134 524 1,109 803 1,194 1,306 1,216 5,994 326	Berkshire, Bristol, Dukes, Essex, Frauklin, Hampden, Hampshire, Middlesex, Nantueket, Norfolk,	56* 4,1563; 9271; 5,159† 3504; 8054; 2721 12,315* 59 4,826*	21,672 4,040 23,482 1,716 1,698 1,366 50,512 261 20,670
lanover, lanson, lingham, Kingston, Lakeville, Marion, Marshfield, Mattapoisett, Mildleborough, Pembroke, Plymouth,	1,	208 1/3 823 2513 8723 22813 151 259 216 22313	59 134 524 1,109 803 1,194 1,306 1,216 5,994	Berkshire, Bristol, Dukes, Essex, Franklin, Hampden, Hampshire, Middlesex, Nantueket, Norfolk,	56* 4,15623 92713 5,159† 35014 80514 2721 12,315* 59	21,672 4,040 23,482 1,716 1,698 1,366 50,512 261

<sup>\*</sup> One-sixth.

<sup>+</sup> Five-sixths.

Counties, Cities, and Towns.	Bushels	Value	COUNTIES, CITIES, AND TOWNS.	Bushels	Value
BARNSTABLE.	2,548	\$2,679	ESSEX - Con.		
Barnstable,	688	608	Boxford,	2571/2	\$219
Bourne,	. 18	36 8	Bradford,	1,092 476½	1,150 404
Brewster,	$\begin{bmatrix} & 4 \\ 22 \end{bmatrix}$	21	Danvers,	257	245
Eastham,	366	178	Georgetown,	629	448
Faimouth	. 161	207	GLOUCESTER,	372	365
Harwich,	135	26.)	Groveland,	3481/2 2211/2	365 <b>1</b> 89
Orleans,	719	698	HAVERHILL.	2,348	2,128
Sandwich,	166	165	Ipswich,	1,44416	976
	. 26	51	LAWRENCE,	792 530	514 949
Wellileet,	. 297	404	Lynntield,	102	52
рересинов	0.0001	00.700	Manchester,	385	326
BERKSHIRE.	9,8691.1	\$8,736	Marblehead	391	255
Adams,	. 162	205	Merrimae,	98 ½ 891 ½	99 893
Alford,	. 348	308	Methuen	821/2	91
Becket,	. 20	11 279	Newbury,	1,138	1,106
Clarkshung	447	68	NEWBURYPORT,	2,353	2,086
Dalton,	421	203	North Andover,	357 838	353 858
Egremont,	. 392	290	Peabody	179	185
Florida	· 2312	29 486	Rowley,	1,171	477
Hancock.	68	35 35	SALEM,	800	536 349
Adams, Alford, Becket, Cheshire, Cheshire, Clarksburg, Dalton, Egremont, Florida, Great Barrington, Hancock, Hinsdale, Lanesborough, Lee, Lenox, Monterey, Mount Washington, New Ashford, New Marlborough, North Adams, Otis,	. 12	12	Bradford, Danvers, Essex, Georgetown. Georgetown. Glougester. Groveland, Hamilton. Haverhill. Ipswich, Lawrence. Law	337 145	349 134
Lanesborough,	. 300	226 371	Swampscott,	15	13
Lee,	. 449 568	371 457	Topsfield,	345	300
Monterey.	244	116	Wenham,	294	313 1,116
Mount Washington,	. 15	9	West Newbury,	831	1,110
New Ashford,	. 77	34			
New Marlborough,	. 443½ 519	229 1,233	FRANKLIN.	6,714%	\$4,622
Otis,	. 28	23	4.10.11	443	228
Peru,	. 1012	9	Ashfield,	152	135
Pittsfield,	. 961	489	Buckland,	341	182
Richmond,	$\begin{array}{c c} \cdot & 600 \\ 352^{3} \end{array}$	576 437	Charlemont,	312	210
Savoy,	. 4	3	Colrain,	$\frac{217}{208\frac{1}{2}}$	122 166
Sheffield,	. 490	417	Conway,	1,084	622
Sheffield,	452	700	Erving.	36	15
Tyringham,	. 244	125	Gill,	128	98
Wast Stockbridge	538	835	Greenfield,	322 80	248 62
West Stockbridge, Williamstown,	822	459	Hawley,	34	40
Windsor,	. 11	7	Leverett.	356	199
			Leyden,	303	233
BRISTOL.	8,11412	\$6,929	Monroe,	36 449 %	30 446
Asushnot	. 444	503	Nontague,	18034	188
Acushnet,	309	323	Northfield.	536	240
Berkley,	. 21412	175	Orange,	1091/2	132
Dartmouth,	. 528	549	Rowe,	26 389	18 231
Dignton,	318	333 153	Shutesbury.	71	39
Fairhaven.	375	464	Sunderland.	3861/2	416
FALL RIVER	. 171	153	Ashleis, Bernardston, Buckland, Charlemont, Colrain, Conway, Deerfield, Erving, Gill, Greenfield, Hawley, Heath, Leverett, Leydon, Monroe, Montague, New Salem, Northfield, Orange, Rowe, Shelburne, Shelburne, Shntlesbury, Sunderland, Warwick, Wandall	54	83 47
Freetown,	17612	136	Wendell,	48 412	202
Mansheld,	186 3101/2	224 328	whatery,	112	
Berkley, Dartmouth, Dighton, Easton, Fairhaven, Fairhaven, FALL RIVER, Freetown, Mansield, New Bedford, Norton, Raynham, Reboloth, Seekonk, Somerset, Swansea,	21	20			22.00
Raynham,	11412	137	HAMPDEN.	7,31814	\$6,505
Rehoboth,	1,457	I,190	Agawam,	1,209	834
Seekonk,	1,06212		Agawam		119
Swansea,	7431g	652	Brimfield,	318	260
Taunton,	. 1651/2	166	Chester,	296	206 567
Westport,	. 603	591	Chicopee,	581 1,049	610
			Hampden,	177	172
DUKES.	37114	\$401	Holland,	43	44
	10713	88	HOLYOKE	119 67	113 78
Chilmark	. 101.5	34	Ludlow,	271	285
Chilmark,	2314			231	200
Cottage City,	23 <sup>1</sup> 3 74 <sup>3</sup> 4		Il Monson.		
Cottage City,	F 4 2		Monson,	61	62
Cottage City,	: 743, 165,2	213	Montgomery,	61 104	128
Cottage City,	. 743,	213	Montgomery,	61 104	62 128 74 182
Cottage City, Edgartown,	74% 165% 21,053%	\$18,878 \$18,878	Montgomery,	61 104 6913 23114 580	128 74 182 603
Cottage City,	: 743, 165,2	\$18,878 \$18,878 271 892	Montgomery, Palmer, Russell, Southwick,	61 104 6913 23114	128 74 182

PEARS — Continued.

COUNTIES, CITIES, AND TOWNS	Bushels	Value	COUNTIES, CITIES, AND TOWNS.	Bushels	Value
HAMPDEN - Con.			MIDDLESEX - Con.		
Westfield,	6081	\$915	Weston,	9.6	\$56
West Springfield.	. 666	683	Wilmington		16
Wilbraham,	. 295	265	Winchester	1,401 415	1,10
HAMPSHIRE.	5,00612	\$4,460	, , , , , , , , , , , , , , , , , , , ,	413	400
Amherst,	. 6131;	557	NANTUCKET.	134	\$:
Belchertown,	450	307	Nantucket	137	
Chesterfield,	. 65	29		1	
Commington,	. 66	49 136	NORFOLK.	7.5001	50 00
Entield,	. 68	94	SORPOLK.	7,5631,	\$8,65
foshen,	. 21	27	Bellingham	24 13	2
Granby,	. 169	191 51	Braintree,	622 1,747	2,21
Iadley,	. 398	254	Canton,	266	31
Tatheid,	. 237	193	Cohasset,	118	6
Iuntington,	. 1681 <sub>2</sub> 911 <sub>2</sub>	141 87	Dedham,	259 151	25 17
NORTHAMPTON,	. 746	726	Foxborough	331 1/2	35.
Pelham,	. 70	50	Franklin,	106	13.
`lainfield,	22 99	19 81	Holbrook,	127 55	110
outhampton,	. 71	68	Medfield.	72	6. 9:
outh Hadley,	. 850	792	Medway,	7112	\$
Vare,	1741 <sub>2</sub> 167	ISI 140	Millis,	34 758	1,25
Vilhamsturg,	131	111	Needham,	266	296
Vorthington,	• 1631 <sub>2</sub>	146	Norfolk,	96	107
			Norwood,	211 230	201 19-
MIDDLESEX.	41,645	\$39,673	Randolph,	2131/2	26
			Sharon	51	33
Actor,	$\begin{array}{c c} \cdot & 176^{1} \\ 1,228 \end{array}$	177 1,329	Stoughton,	300 99	380
Ashby,	. 1,228 . 205	210	Wellesley,	342	119 430
Ashland,	. 296	272	Weymouth,	653	46
Ayer,	105 <sup>1</sup> ; 195 <sup>1</sup> ;	134 186	Wrentham,	32916	445
Gelmont,	9,542	9,063			
Biderica,	. 709	646	PLYMOUTH.	4,9861,	\$4,983
Boxborough,	314 730	273 475	Abington,	211/	30
AMBRIDGE,	1,215	1,467	Abington,	341/2 369	371
Carlisle,	. 35	35	Brockton,	184	223
Chelmsford,	7121g 8001g	<b>∓</b> 96 600	Carver	161 161	80 170
Praeut,	273	23)	East Bridgeweter,	2161;	21:
Junstable,	. 53	59	Halifax,	5712	58
verett,	. 369 1,64943	373   1,576	Hanover,	207 79	227 87
Froton,	3024	397	Hingham,	5411	513
olliston,	.   291	291	Kingsten,	177	216
ter term	176	148 491	Lakeville,	111 42	158 50
ezington,	1,331	1,341	Marshfield,	418	363
incoln,	659	616	Mattapoisett,	67	70
ittleton,	315	307 594 ,	Middlebotough	381	523 70
[	585½ 148	148	Plymonth,	871 <sub>2</sub> 163	290
larlborough,	1,222	1,058	Plympton	891,	107
laynard,	28	39 490	Rochester,	157	155
felrose,	225	156	Rockland,	41 424	309
fatick,	623	687	South Abington,	171	144
ewton, orth Reading,	3,416 224	3,537 183	Sonth Scituate,	531 24	219
epperell,		100	West Bridgewater	203	40 197
leading,	501	443		-	
herborn,	00 - 1	189	CUPPOLE	11.500	<b>33</b> 1.000
nirley,		260 704	SUFFOLK.	11,526	\$14,990
OMERVILLE,	210	193	Boston,	6,285	6,508
toneham,	33832	264	CHELSEA,	190	235
toneham,		692	Revere,	4.346 7∪5	7,479 763
toneham, tow,			· · · · · · · · · · · · · · · · · · ·	100	.03
toneham,	212	180 181		] [	
toneham, tow, udbury, ewksbury, 'ownsend, 'yugsborough,	212 124 61	181 57	H.O.L.		* or
toneham, tow, udbury, 'ewksbury, 'ownsend, 'yugsborough, 'akefield,	212 124 61 275	181 57 236	WORCESTER.	26,654%	\$25,518
toneham, tow, udbury, ewksbury, ownsend, 'yugsborough,	212 124 61 275 1,512	181 57 236 1,572 3,025	WORCESTER.	19014	
toneham, tow, udbury, ewksbury, ownsend, lyngsborough, Vakefield, VALTHAM,	212 124 61 275 1,512 3,430	181 57 236			\$25,518 191 080 162

#### PEARS — Concluded.

Counties, Cities, and Towns	. Bushels	Value	Counties, Cities, and Towns.	Bushels	Value
$\label{eq:condition} \text{WORCESTER} - \text{Con}.$			WORCESTER - Con.		
Barre,	. 794	\$616	Southborough,	1.068	\$1,020
Berlin,	. 424	446	Southbridge,	1,130	447
Blackstone,	. 334	178	Spencer,		457
Bolton,	. 321	319	Sterling,	53714	501
Boylston,	. 384	327	Sturbridge,	146	144
Brookfield,	. 421	376	Sutton,	32916	360
Charlton,	334	303	Templeton,	302	230
Clinton,	. 17	29	Uptou,	16716	159
Dana,	. 44	45	Uxbridge,	209	286
Douglas,	. 115%		Warren,	130	133
Dudley,	. 157	162	Webster,		168
FITCHBURG,	1,952	2,040	Westborough,	30612	281
Gardner,	. 132	146	West Boylston,	279	257
Grafton,	. 645	861	West Brookfield,	58	114
Hardwick,	34912		Westminster,		587
Harvard,	1,085	1,049	Winchendon,	2712	71
Holden,	. 476	474	Worcester,	3,762	3,563
Hubbardston,	31734				
Laneaster,	. 284	285			
Leicester,	. 291	331	RECAPITULAT	ION.	
Leominster,	. 2,111	2,152			
Lunenburg,	. 833 181	785 187	CHELLY CLU + LUZ		
Milford.	181		THE STATE.	153,373%	\$147,013
	. 500	l 559 l 856	Barnstable,	0.540	0.000
Millbury,	16016		1 ** 1 1 1	2,548	2,679
Northborough,	52316	510			8,736
Northbridge,	. 69	90	Bristol,	8,11412	6,929
North Brookfield,	287	243	1 **	3714 21,0534	401 18,878
Oakham.	184	146		6.714%	4.622
Oxford,	179	282		7,318%	6,505
Paxton.	. 117	112		5,00614	4,460
Petersham,	. 270	268	Middlesex,		39,673
Phillipston	. 119	114	Nantucket,	134	95,019
Princeton	587	410	Norfolk,	7.56313	8,637
Royalstou,	. 104	96	Plymouth,	4,98613	4,983
Rutland,	47	44	Snffolk,	11.526	14,990
Shrewsbury,	47814	397	Worcester,	26,654%	25,518
	- 410,4	051		20,004/4	20,010

#### STRAWBERRIES.

Counties, Cities, and Towns	. Quarts	Value	COUNTIES, CITIES, AND TOWNS.	Quarts	Value
BARNSTABLE.	30,321	\$4,198	BERKSHIRE - Con.		
Barnstable,	16,040	1,944 24	Richmond,	6,768 901	\$817 160
Dennis,	. 800	160	Sandisheld,	82	8
Eastham,	476	82	Savoy,	5,220	650
Falmouth,	6,452	967	Stockbridge,	1,803	117
Harwich,		456	Tyringham,	2,070	226
Mashpee,	700	117	West Stockbridge,	724	91
Orleans,	. 430	66	Williamstown,	245	37
Saudwich,	2,063	251	Windsor,	400	40
Truro,	281	49			
Wellificet,		72 10		j	
iarmouth,	. 100	10	BRISTOL.	1,544,482	\$144,921
BERKSHIRE.	42,495	\$4,998	Acushnet,	29,422	2,746
			Attleborough,	29,544	2,390
Adams,	. 400	50	Berkley, Dartmonth,	37,660	3,947
Alford,	. 296	34	Dartmonth,	8,210	926
Becket,	. 314	39	Dighton,	538,053	48,450
Cheshire,	. 6	2 45	Easton,	12,739	1,591 709
Dalton,	4,312	439	Freetown,	7,146 40,908	3,533
Florida	140	18	Mansfield.	5,585	1,008
Great Barrington,	3,990	544	NEW BEDFORD,	€,921	786
Hinsdale,	. 416	46	Norton.	2,192	394
Lee,	. 1,311	170	Raynham,	19,540	2,100
Lenox,	3,214	496	Rehoboth,	314,452	26,325
Mount Washington,	. 82	11	Seekonk,	69,376	6,136
New Marlborough,	2,288	231	Somerset,	234,384	26,042
North Adams,	. 880	98	Swansea,	146,795	12,878
Otis,	. 639	75	Taunton,	29,032	3,533
Pittsfield,	5,694	554	Westport,	12,523	1,427

# AGRICULTURAL PRODUCTS BY NAME—Continued. STRAWBERRIES—Continued.

COUNTIES, CITIES, AND TOWNS.	Quarts	Value	COUNTIES, CITIES, AND TOWNS.	Quarts	Value
DUKES.	6,565	\$928	HAMPDEN - Con.		
Chilmark,	. 815	96	Montgomery,	770	\$98
Cottage City,	. 425	63	Palmer,	3,135	394
Edgartown,	. 1,295 . 4,030	198 571	Russell,	$\frac{25}{5,152}$	5 499
Tisbury,	. 4,000	311	Springfield,	34,029	3,085
		ł	Tolland,	254	26
ESSEX.	447,053	\$49,449	Wales,	103	32
Amesbury,	44,628	4,484	Westfield,	10,716 $11,739$	1,380 1,381
	. 11.365	1,461	Wilbraham,	1,467	160
Beverly,	. 8,276	1,012		,	
Boxford	7,005	716	TAMPOUNDE	112 102	***
Bradford,	3,768 8,189	398 1,011	HAMPSHIRE.	112,406	\$10,298
P	41,300	3,904	Amherst,	7,310	689
	1,703	264	Beichertown,	3,803	420
GLOUCESTER,	31,120	3,590	Chesterfield,	30	4
Groveland,	3,409 7,215	1,077	Cummington,	1,058 9,335	103 739
Haverhill,	12,432	1,333	Enfield,	2,002	273
pswich,	. 5,099	607	Goshen,	169	10
LAWRENCE,	8,003	982	Granby,	1,432	138
Lynofield,	10,600 6,229	1,456 963	Greenwich,	22,811	1,681
family have h	100	25	Hatfield,	456	1,681
fethuen,	7,652	1,046	Huntington,	893	93
Iiddleton,	1,695	203	Middlefield,	310	3
Newbury, Newburyport,	55,436 9,715	5,443 975	Northampton,	3,800	380
	1,100	167	Plainfield,	100 56	10
Poolude	49,375	5,758	Prescott,	40	3
Rockport,	1,150	172	Southampton,	9,658	895
Rockport,	5,662	571	South Hadley,	34,538	3,263
Balisbury,	. 630 8,500	68 680	Ware,	3,180 10,488	544 858
Saugus,	12,044	1,180	Williamsburg,	69	6
wampscott,	. 75	15	Worthington,	732	79
Copstield,	860	96			
West Newbury,	3,770 78,943	485 8,896	MIDDLESEX.	881,548	\$92,108
			Aeton,	11,274	1,031
FRANKLIN.	76,258	\$8,841	Arlington,	20,055	2,693
Ashfield,	2,048	204	Ashby,	17,524 320	1,781 48
Bernardston,	1,312	162	Ayer,	4,934	549
Buckland,	1,145	155	Bedford,	14,790	1,431
Charlemont,	265 1,034	30	Belmont,	42,287	5,330
Conmore	3,190	114 299	Billerica,	14,481 578	1,200 57
Deerfield,	4,964	740	Burlington,	5,522	578
ining,	170	18	Carlisle,	4,078	392
Gill,	4,639	505 629	Chelmsford,	17,711	1,980
freenneid,	5,365 2,110	232	Concord,	147,533 3,500	14,080 408
Ieath,	437	48	Dunstable,	918	94
everett,	470	49	Everett,	4,750	544
Leyden,	577	72	Framingham,	22,265	2,535
Ionroe,	12,391	1,770	Holliston.	4,098 2,100	475 270
New Salem,	5,121	512	Hopkinton,	5,502	604
Forthfield,	694	83	Hudson,	9,297	1,029
Orange,	13,660	1,630 291	Lexington,	17,967	1,729
hutesbury,	2,596 800	78	Lincoln,	123,072 4,498	11,953 438
underland,	5,052	517	LOWELL,	7,050	890
Varwick,	385	56	MALDEN,	1,160	119
Vendell,	312	35	Marlborough,	9,790	1,055
	7,511	611	Maynard,	1,846 350	188 55
HAMPDEN.	183,448	\$18,903	Melrose,	23,830 5,550	2,300 603
			NEWTON,	17.875	2,356
	63,126	6,492	North Reading,	26,831	2,244
Dulmatical d	1,460 236	170 35	Pepperell,	5,734	499
This are an '	18,136	1,754	Sherborn,	$\frac{1,463}{20,760}$	178 2,499
Franville,	3,876	437	Shirley,	2,552	29-
Talland	5,149	523	SOMERVILLE,	1,400	22
Tor more	12 780	1 281	Stoneham,	12,580	1,539
	12,780	1,284 270	Stow,	8,070 18,775	916 $1,749$
Longmeadow,	2.632				
adless.	2,752 4,821 3,335	363 466	Tewksbury,	32,229 35,975	3,473 3,105

# AGRICULTURAL PRODUCTS BY NAME—Continued. STRAWBERRIES—Continued.

COUNTIES, CITIES, AND TOWNS.	Quarts	Value	Counties, Cities, and Towns.	Quarts	Value
MIDDLESEX - Con.			NORFOLK - Con.		
Tyngsborough,	1,376	\$151	Wellesley,	2,431	\$367
Wakefield,	6,100	741	Weymouth	2,180	396
WALTHAM,	20,161	2,258	Wrentham,	3,647	495
Watertown,	620	63	,		
Wayland,	17,125	2,191			
Westford,	19,062	2,007	PLYMOUTH.	161,603	\$10 TOO
Weston,	70,914	7,523	PLIMOUTH.	161,603	\$18,782
Wilmington,	1,786	225	Alimeter	3,503	594
Winchester,	3,750	558	Abington,		280
Woburn,	7,480	880	Bridgewater,	1,574	
	.,		BROCKTON,	2,510	330
	i		Carver,	19,958	2,026
NANTUCKET.	513	\$125	Duxbury,	4,120	605
	1		East Bridgewater,	1,424	200
Nantucket,	513	125	Halifax,	4,733	694
	010	1	Hanover,	3,650	682
		i	Hanson,	3,869	738
NORFOLK.	106,841	\$13,904	Hingham,	1,974	356
2.020.	100,011	ψ10,002	Kingston,	586	80
Bellingham,	2,401	253	Lakeville,	23,523	2,095
Braintree,	22,196	2.244	Marion,	1,055	146
Brookline,	1,000	142	Marshfield,	7,704	956
Canton,	2,000	300	Mattapoisett,	1,381	158
Cohasset,	3,450	511	Middleborough,	<b>25,</b> 330	2,510
Dedham.	15,885	1.978	Pembroke,	213	34
Dover,	2,730	336	Plymouth,	1,692	257
Foxborough,	514	69	Plympton,	2,347	343
Franklin,	5,502	673	Rochester,	24,579	2,648
Hyde l'ark,	125	15	Rockland,	438	92
Medfield,	4,672	579	Seituate,	4,810	561
Medway,	5,843	799	South Abington,	1,955	238
3,511.	630	81	South Scituate,	2,900	387
Millis,	1,748	1,012	Wareham,	1,350	183
NT 11	15,716	1,834	West Bridgewater,	14,425	1,589
37	6,140	627		1	
	2,015	259			
	1,695	259 259	SUFFOLK.	22,161	\$3,564
Randolph,	1,695	259	SUFFULK.	22,101	\$0,004
	608	101	Boston,	22,105	3,553
Stoughton,		563		22,103	3,555
Walpole,	3,549	963	Winthrop,	1 90	1,1

#### HAY, STRAW, AND FODDER.

#### HAY.

					CLO	VER	Eng	LISH	MEA	DOM
	Counties, Cities, An	D T	OWNS		Tons	Value	Tons	Value	Tons	Value
1	BARNSTAB	LE.			43	\$797	2,9391/4	\$55 <b>,</b> 406	1,113	\$12,470
2	Barnstable,				18	300	850	14,965	321	8,515
3	Bourne,			.	1	18	150	2,961	74	80:
4	Brewster,			.	- 1	- 1	351/2	660	4	40
5	Chatham,			.	-	- 1	97	1,926	2	20
6	Dennis			.	- 1	- {	134	2,600	77	81
7	Eastham			.	2	40	119	2,330	57	703
8	Falmouth,			.	10	188	517	10,196	34	45
9	Harwich,			.	1	20	206	4,142	114	1,65
10	Mashpee,			.	- i	- 1	1034	215	111/2	14
1	Orleans,			.	4	66	191	3,476	19	14
12	Provincetown, .			. 1		-	20	415	2	3
13	Sandwich,			. 1	4	110	341	6,370	187	1,74
14	Traro,			.	3	55	116	2,095	1271/2	1,53
15	Wellfleet,			.	- 1	-	84	1,655	82	86
16	Yarmouth,		٠	-	-	-	68	1,400	1	
17	BERKSIIII	æ.			3,32514	\$35,956	43,109½	\$564,881	31,100¾	<b>\$361,28</b>
18	Adams,				57.14	1,050	1,253	24,204	1,219	19,65
19	Alford,			. 1	178	1,457	8461/2	9,369	150	1,69
20	Becket,				13	128	1,217	12,195	430	2,86
21	Cheshire,				9	72	2,482	38,120	418	3,95
22	Clarksburg,				281/2	458	549	9,518	4271/2	6,16
23	Dalton.			.	37	469	1,643	23,531	124	1,20
24	Egremont,				311	2,749	1,675	18,567	5231/2	5,80
25	Florida.			.	27	324	1,042	15,130	28	27
26	Great Barrington,				278	2,448	2,685	27,768	2,1161/2	21,44

# AGRICULTURAL PRODUCTS BY NAME—Continued. STRAWBERRIES—Concluded.

Counties, Citi	ES,	AND '	Fow:	NS.	Quarts	Value	Counties, Cities, and Towns.	Quarts	Value
WORC	ES'	TER.			315,016	\$35,846	WORCESTER - Con.		
Ashburnham,					372	53	Shrewsbury,	4,603	£471
Athol					1,640	170	Southborough,	3,876	588
Anburn, .					3,382	451	Southbridge,	1,510	212
Barre,					1,118	179	Spencer,	5.241	718
Berlin,					8,437	968	Sterling,	8,100	800
Blackstone					10,381	1,335	Sturbridge,	4.844	58;
Bolton,					1,994	287	Sutton,	3,114	375
Boylston, .			Ċ		2,186	229	Templeton,	2,215	23.
Brooktield,				- 1	3,568	676	Upton,	2,190	33:
harlton,		•	·	:	1,017	129	Uxbridge,	6,350	785
Clinton,	•	•	•	٠,	460	65	Warren,	315	57
Dana,	•	•	•	:	745	100	Webster,	345	61
Douglas, .	•	•	•	•	1.650	255	Westborough,	7,494	895
Oudley, .		•	•		1,122	169	West Boylston,	6,806	710
FITCHBURG.			•	•	6,875	790	West Brookfield.	1,314	21
			•		1,297	115	1 111	1,596	22.
	٠	•	•	•	6,365	603	Westminster,	1,550 52	22.
Fratton,			•	• 1	1.804	296	Winchendon,	84,300	9,658
lardwick,			•	٠ ا	9,220	947	Worcester,	64,600	8,055
Iarvard, .	•	•		•		816			
Iolden.	•	•	•	•	8,971	339			
lubbardston,		•	٠	.	2,784		RECAPITULATI	OX	
ancaster,			•	• ]	7,462	911	RECALITORATI	.011.	
eicester, .		•	•	.	1,150	179			
Leominster, .					6,853	769			
Lunenburg, .				.	47,078	4,275	THE STATE.	3,930,710	\$406,893
				.	1,457	179			
filford, .					6,304	683	Barnstable,	30,321	4,198
fillbury, .					750	99	Berkshire,	42,495	4,998
New Braintree,					309	49		1,544,482	144,92
Northborough,					9,195	950	Dukes,	6,565	55
Northbridge,				.	829	107	Essex	447,053	49,449
North Brookfiel	ı.				1.837	282	Franklin,	76,258	8,84
Oakham					455	61	Hampden	183,448	18,95
Oxford					3,317	403	Hampshire,	112,406	10,298
axton					920	117	Hampshire,	881,548	92,138
Petersham,	Ċ				3,700	389	Nantucket,	513	12
Phillipston,			•	:	452	49	Norfolk.	106,84 t	13,90
Princeton,	•	•	•	•	1,508	201	Plymouth,	161,603	18,78
Royalston,					1,043	120	Suffolk,	22,161	3,56
			•	•	654	85	Worcester,	315,016	35,840
tutiand, .	•		•	- 1	004	00	norceater,	010,010	00,040

### HAY, STRAW, AND FODDER.

#### HAY.

MIL	LET	SA	LT	Not CL	ASSIFIED	AGGR	EGATES	1
Tons	Value	Tons	Value	Tons	Value	Tons	Value	1_
20%	\$319	4,003/2	\$35,814	227	\$1,918	8,3461/2	\$106,724	1
4 - - - - - - - - - - - - - - - - - - -	68 4 - - 98 - 135 - 14	768 88 30½ 106 105 577 213 283 29½ 614 120 414½ 210 375 70	6,935 749 305 1,039 1,085 4,544 2,078 2,810 3,356 1,210 3,356 1,826 3,306 696	27 	232 	1,988 31314 70 205 316 840 79814 605 51144 837 142 97014 49414 576	25,012 4,594 1,005 2,985 4,499 8,027 13,321 8,699 661 9,391 1,655 11,783 5,939 6,149 2,101	2 3 4 5 6 7 8 9 10 11 12 13 14 15 16
190 9% - 1% 6 4 1	\$2,150 158 - 23 120 40 10		1111111111	25 80 1,647 139 27 62 10 34734 35034	\$118,024 328 875 12,760 1,500 301 570 90 3,624 3,490	89,620 2,564 1,254½ 3,307 3,049½ 1,038 1,870 2,520 1,445½ 5,430	\$1,082,294 45,395 13,394 27,946 43,667 16,560 25,811 27,222 19,359 55,155	17 18 19 20 21 22 23 24 25 26

	Counties, Cities, and Towns.	CLO	VER	End	LISH	MEA	DOW
_	Courting, Citizet, and Towns,	Tons	Value	Tons	Value	Tons	Value
	BERKSHIRE - Con.						
1	Hancock,	2312	\$258	263	\$3,247	1,070	\$12,414
2	Hinsdale,	2312	255	630	7,239	529	4,895
3 4	Lanesborough,	41 2341/2	$\frac{477}{2,740}$	413 959	4,615 14,092	2,636	33,574
5	Lenox,	217 12	2,848	2,379	35,961	*1,966¼ 668	22,071 9,468
6	Lenox, Monterey, Mount Washington, New Ashford, New Mayborough	57	550	795	8,111	1,128	11,263
7	Mount Washington,	3	24 40	307	3,228	56	560
9	New Ashford, New Marlborough, North Adams, Otis.	$\frac{4}{226\frac{1}{2}}$	2,213	505 1,537½	6,027 21,870	2,768	1,287 25,503
10	North Adams,	2112	186	1,155	22,149	9131/2	14,971
11		46	460	1,667	16,660	551	3,378
12 13	Peru,	493	6,307	1,476	13,892 38,919	258	2,185
14	Peru, Pittsfield, Richmond, Sandisfield,	40	618	2,796 325	4,516	2,607 1,804	34,089 27,683
15	Sandisfield,	9934	1,026	2,672	28,041	7041/2	5,084
16 17	Savoy,	19	219	1,890	19,273	117	1,075
18	Stock bridge.	$\frac{330\frac{1}{2}}{269}$	2,103 3,316	1,625½ 1,337	17,206 20,015	3,185 1,806	31,752 23,191
19	Tyringham,	2012	189	65432	7,466	1,500	23,131
20	Washington,	4	32	422	4,795	1,059	9,881
21 22	West Stockbridge,	1481/2	2,074 784	1,05932	17,743	984	14,063
23	Windsor,	56 1/2 7 1/2	82	4,365 484	65,789 5,625	584 160	8,263
-	Williams, T. T. T. T.	.1/2	0.2	401	0,020	100	1,579
24	BRISTOL.	40934	\$6,941	26,585	\$494,207	4,94414	\$53,932
25	Acushnet,	$22\frac{1}{4}$ $46\frac{1}{2}$ $7\frac{1}{2}$	353	1,09612	19,730	50	432
26 27	Attleborough,	4612	894	1,893	33,357	709	7,378
28	Berkley,	68	117 1,149	877 3,927	16,373 65,589	224½ 187	3,254 1,987
29	Dartmouth, Dighton, Easton, Fairhaven, Fall River, Freetown, Mansfuld	64	95	1,073	20,343	2441/2	2,472
30	Easton,	16	307	1.0891/	21,762	519	5,386
31 32	Fairhaven,	13	167	947½ 600¼ 434¼	16,931	21	219
33	Freetown.	10 12	185 175	43.11	12,284 7,341	17¾ 56	201 600
34	Mansfield,	4	70	7391/2	13,212	219	2,420
35	Mansfield,	6	90	891	17,162	5	54
36	Norton,	-	- }	456	8,460	231	2,748
37 38	Raynham,	10	153	1,058 2,30514	21,990 41,014	278 906 <sup>1</sup> 4	2,655 9,109
39	Seekonk,	1912	269	1,630	32,453	4454	5,247
40	Somerset,	7314	1,410	1,205%	23,537	341/2	452
41 42	Swansea,	56	909	1,814	34,382	240	2,801
43	Taunton,	4 1/2 35	76 522	1,618¼ 2,929	31,848 56,439	506½ 50	5,796 721
44	DUKES.	33¾	\$547	1,46914	\$24,391	53934	\$5,765
	CIT : I			1 '			
45 46	Chilmark,	14%	219	4831/2	7,376	23432	2,611
47	Edgartown,	5	87	82 <sup>1</sup> 4 275½	1,411 4,714	24½ 120¼	365 1,073
48	Gay Head,	-	- 1	55	802	20	230
49	Gosnold,			95	1,750	30	400
50	Tisbury,	14	241	478	8,338	110%	1,086
51	ESSEX.	684	\$11,121	37,26734	\$685,867	8,726	\$85,133
52	Amesbury,	11/2	24	86714	15,275	1551/4	1,498
53	Andover,	57	966	2,377	47,178	671	8,611
54	Beverly,	24	419	1,308	24,856	1391/2	1,690
55 56	Boxford,	3314 26	521 306	887½ 1,098½	16,855 18,566	609 178	4,696 1,696
57	Danvers,	34!4	600	1,67834	83,394	3151/4	3,010
58	Essex,	~ '	-	90412	18,470	331/2	373
59	Georgetown,	3814	607	68714	13,009	238	2,253
60 61	GLOUCESTER,	31 1/2	491	834 612	15,326 10,914	194	62 1,838
62	Hamilton,	5	100	9561/2	19,158	625	6,534
63	HAVERHILL,	98	1,535	2,151	38,842	2694	2,836
64	Ipswich,	18	300	2,76234	54,079	36912	3,362
65 66	LAWRENCE,	181/2 18	294 360	420 196	8,185 4,013	421/4	526 30
67	Lynnfield,	2	36	429	8,963	27234	2,492
68	Manchester,	16	305	42434	8,491	163/2	197
69	Marblehead,	21/2	50	553	10,712	834	116
70 71	Merrimac,	17 34	240 548	504 2,4651/2	8,185 47,964	148 473	1,500 4,715
72			266	4761/2	9,193	350	3,146
73	Nahant,		-	13	260	-	-
72	Middleton,	171/2		4761/2	9,193	350	

<sup>\*</sup> See concluding paragraph of the ANALYSIS.

Mii	LLET	SA	LT	Not CL	ASSIFIED	Aggri	GATES	Π
Tons	Value	Tons	Value	Tons	Value	Tons	Value	
23/4 85 6 - 3 1/4 - 22/4 - 22 2 2 1 - - - - - - - - - - - - - -	\$25 703 60 - 31 360 - 310 25 22 8 - - - 95 150			142 1,593 268 20 44 468½ 75 99 63 13½ 32 136 337 45 559½ 129 207 7 609 1,682 41 294 2,642	\$1,540 16,334 3,337 200 656 4,338 1,035 1,074 474 474 474 475 307 1,070 3,510 5,16 3,449 1,863 2,158 44 6,034 15,875 317 3,358 26,895	1,49814 2,77542 3,538 3,18914 4,59842 4,414 1,718 4,59842 2,126 1,870 6,235 2,216 3,8374 2,156 5,348 3,419 1,284 3,167 2,241 5,31214 3,19342 3,19342	\$17,450 28,723 42,003 39,128 49,636 24,322 4,817 8,429 50,095 17,147 83,135 37,622 22,438 56,219 46,566 13,689 30,583 34,292 78,344 34,181	1 2 2 3 4 4 5 6 6 7 7 8 9 10 11 12 13 14 15 16 16 17 18 19 20 21 22 23
816	\$12,443	1,112%	\$9,581	1,806	\$18,900	35,673%	\$596,004	24
65 ½ 84 28 123 21 ¼ 49 ½ 19 ¼ 8 27 9 ¼ 50 10 ¼ 70 ¼ 111 14 20 ¼ 20 ½	759 1,489 488 2,032 349 835 141 60 60 364 145 877 177 678 815 1,849 133 475 449 335	57 133½ 239 100 146 5 140 - 13 21¼ 47 109½ 88 84½	547 -1,148 1,868 973 -1,292 50 863 -90 -139 260 490 1,034 87 740	12½ 22 23 23 21 2 3 4 17 1,517½ 18 5 20 33 - 17 39 10	137 343 326 271 346 35 28 100 163 15,224 260 202 55 189 349 - 154 608 110	1,9034 2,75442 1,2637 1,466 1,67542 1,493 6404 2,489 7154 2,489 2,890 715344 3,335 2,260 1,33442 2,267 2,263 3,135	21,958 43,461 21,706 72,896 24,578 28,325 18,778 29,506 9,506 31,071 18,526 11,587 25,378 51,419 40,427 26,022 39,565 33,864 58,867	25 26 27 28 29 31 32 33 34 35 36 37 38 40 41 42 43
11/2	\$24	28614	\$2,503	791/2	\$674	2,410	\$33,904	44
1 - - - - -	15 5 - 4	54 36 7134 1 20 10334	386 369 550 7 240 951	26½ 1 40½ 1 - 10¾	263 5 309 10 - 87	814 <sup>1</sup> 4 143 <sup>3</sup> 4 513 <sup>1</sup> 4 77 145 716 <sup>3</sup> 4	10,870 2,150 6,738 1,049 2,390 10,707	45 46 47 48 49 50
68914	\$7,831	11,105%	\$103,876	2,186	\$23,079	60,55814	\$916,907	51
8 \( \) 73\( \) 73\( \) 17	105 1,123 569 226 - 491 105 82 412 60 407 145 185 271 - 250 75 15 - 108 286 -	186 -433/2 -511/4 1,187 43 730 61 446 -1,787 -7 231/2 201/4 3 361/2	751 401 - 568 12,510 410 7,676 610 4,588 16,839 877 306 199 38 352	2 66 4 134 27½ 59 117½ 49¼ 25½ 20¼ 151 331¼ 12 3 7½ 49½ 203½ 5 14¼ 49½ 203½ 5	10 1,074 75 1,290 355 919 1,132 598 413 299 290 1,656 2,563 136 136 14 - 302 489 3,053 47	1,2204 3,2443 1,583 1,6803 1,330 2,1754 2,2534 1,6303 1,6303 1,6303 2,084 2,084 2,084 2,084 2,084 2,37 7,503 4,4834 4,8344 5,824 7,55 8,215 8,654 1,3	17,663 58,952 28,010 23,588 20,923 38,982 32,680 16,909 23,889 14,212 31,077 45,014 77,328 7,412 19,412 19,412 10,766 56,388 12,938 12,938 260	52 53 54 55 56 57 58 59 69 61 62 63 64 65 66 67 67 67 70 71 72 73

	COUNTY CANADA AND FORMS	CLO	VER	Eng	LISH	MEADOW	
	Counties, Cities, and Towns.	Tons	Value	Tons	Value	Tons	Value
	ESSEX Con.						
1 2 3 4 5 6 7 8 9 10 11 12 13	Newbury. Newbury. Newburny. Newburny. North Andover, Peabody, Rockport, Rowiey, Salisbury, Salisbury, Sangue, Swampscott, Topsfield, Wenham, West Newbury,	63/2 2 86 6 	\$103 36 1,366 120 216 - 200 82 - 586 31	1,602 1,234 2,552 1,428 ½ 355 ½ 845 692 ½ 1,575 390 203 1,147 683 ½ 2,000	\$28,796 21,959 41,448 28,736 6,659 14,723 13,146 18,981 8,006 4,230 20,828 12,227 34,240	397 110 734 426½ 8 227½ 5 150½ 50½ 12 721 296 470¾	\$4,099 1,263 7,053 3,199 117 75 1,618 557 140 6,093 2,965 4,879
14	FRANKLIN.	2,174	\$27,926	43,838;4	\$637,619	7,01934	\$76,929
15 16 17 18 19 20 21 22 23 24 25 27 28 29 31 32 33 34 35 36 37 38 39 40	Ashfield, Bernardston, Buckland, Charlemont, Colrain, Conway, Deerfield, Erving, Gill, Greenfield, Hawley, Heath, Leverett, Leyden, Monroe, Montague, Northfield, Orange, Rowe, Shelburne, Shelburne, Shutesbury, Sunderland, Warwick, Wendell, Whately,	5 78 1/2 106 1/2 106 1/2 127 133 281 11 164 120 1/2 28 47 46 1/2 29 8 14 24 8/2 29 8 14 29 8 8 8 6 208 11 55 1/2	52 926 1,405 1,438 1,452 1,745 3,652 2,203 1,885 669 686 710 24 1,718 3,633 3,224 1,718 3,633 3,224 1,777 2,438 2,622 2,438 2,640	2,963½ 1,451 1,677½ 1,880 2,145 3,163 8,288 2,800 1,499 1,325 1,503 1,499 1,325 1,325 1,496 2,703½ 1,160½ 2,703¼ 1,466 2,703¼ 1,466 8,703¼ 1,916 841 678¾ 2,258¼	42,206 26,009 23,652 30,405 27,310 41,353 48,557 5,081 23,576 43,730 16,478 18,687 16,238 16,774 3,951 21,619 38,369 33,850 3,850 8,894 28,848 28,848 28,848 9,153 33,296	290 235 12 80 449 144 2,101 12 131 444 260 15 305 147½ 2412¼ 184 413 24 34 31 81 27 270½ 98 499	2,888 2,473 146 966 2,963 1,488 29,176 2,722 5,986 2,252 1,596 1,805 1,444 1,951 2,077 4,263 2,400 4,317 549 232 2,107 4,524
41	HAMPDEN.	79834	\$11,393	29,86314	\$491,390	8,469	\$83,296
42 43 44 45 46 47 48 49 50 51 52 53 54 55 56 60 63	Agawam, Blandford, Brimtield, Chester, Chicopee, Granville, Ilampden, Ilolland, IloLvoke, Longmeadow, Ludlow, Monson, Moutgomery, Palmer, Russell, Southwick, Spitfnoffeld, Wales, Westfield, West Springfield, Wilbraham,	8834 1904 2834 4414 2734 16 4442 27 1443 2214 7036 1042 1042 544 944	1,400 212 1,673 335 936 485 334 714 404 195 541 905 22 588 114 187 150 878 712	2,392½ 236 2,015½ 494 1,254½ 1,585 1,263½ 364 870 2,594 1,629½ 2,508 534½ 1,673 399 1,418¼ 851½ 1,236 550½ 2,908½ 1,395 1,590¾	43,119 2,714 32,491 5,867 23,948 21,246 61,75 15,593 33,852 34,844 43,557 7,003 28,174 5,622 21,934 15,411 13,482 9,450 22,936 27,064	696% 351 521 337 245½ 448½ 313½ 455½ 203 341½ 474½ 712 149½ 519½ 502 224 209 185 810¼ 368½ 347	8,363 2,101 5,109 2,621 3,000 3,669 2,798 1,380 2,801 1,386 4,286 4,286 4,286 4,286 2,476 2,476 2,476 2,476 2,478 2,611 1,731 10,965 5,487
64	HAMPSHIRE.	1,077½	\$14,309	39,8991/4	\$592,386	13,360½	\$160,307
65 66 67 68 69 70 71 72 73	Amherst, Belchertown, Chesterfield, Cummington, Easthampton, Enfield, Gosheu, Granby, Greenwich,	141 9934 9 11 2934 39 18 2 3134	1,865 1,366 85 132 452 572 232 18 516	4,45734 3,550 1,432 2,026 1,6604 1,993 727 1,756 754	72,997 56,875 16,070 23,712 26,159 18,508 8,256 30,190 13,197	416 888¼ 186¼ 242½ 240 210 85 641 249¼	3,795 7,219 1,918 1,354 3,066 1,626 667 6,148 2,195

HAY — Continued. MILLET SALT NOT CLASSIFIED AGGREGATES Tons Value Tons Value Tons Value Tons Value \$985 \$30,343 5,5541/2 \$64,533 27 \$207 3,409 113 1,876 3,510 23 79 7614 214 2  $\frac{22}{497}$ 505 3,597 27,091 51,4853 1,055 52 45 682 25 291 1.557 2,0071/2 34,585 4 5 2,007% 411% 2,027% 778% 2,911%  $\frac{1232}{927}$ 28 12 528 7,497 21,944 48 1.15 7,859 264 10,258 208 24 134 678 7 17 100 29 45 570 14,155  $\frac{265}{211}$ 31,677 12,851 1,115% 331/2 295 3,564 31  $\tilde{9}$ 141/2 451 80112 310 215 2,242 1,0544 4,370 10 4 1,757 29,325 16,878 340 61 11 130 1.336 17 236 6 83 12 21.13 339 727 2,577% 40,538 6,960 \$73,246 60,224 \$818,458 232 \$2,738  $472\frac{1}{6}$   $174\frac{1}{2}$ 5,169 3,735 50.355 15 40 5134  $\frac{1,748}{4,562}$ 1,9903/ 31,319 16 163 2,391 2,410 3,481 255 591 30,020 17 101/2 3,471 8,111 155 333 36,435 18 760 39,806 19 20 21 22 41/2 66 527 7,106 3,97112 51,758  $2,541 \\ 926$ 91/2 142239 5,89814 84.068 66 6,232 414 2 26 215 2,266 2,020 29,373 23 1891/<sub>2</sub> 2111/<sub>2</sub> 3,558 1,998½ 2,111½ 4 61 2,839 2,137 54,501 21.256 $\frac{24}{25}$  $\frac{26}{27}$   $\frac{28}{28}$ 808 66614 6,494 26,814 54  $\frac{2!}{2}$ 68 944 1,57812 19,711 621/2 16 472 1,596,4 19,416 1,943 588 29 231 5,918 7 27 250 2,317½ 1,772 3,545 2,066 117 1,475 34,705 30 2 24,340 47,885  $\frac{31}{32}$ 38 380  $2\overline{0}$ 339 3,965 2212 358 90 38,941 33 18,218 35,869 9,810 1,058 8 998 1,967 34 2.970 3,5 49  $\frac{423}{24}$ 5,478 21835 36 791% 2,199% 1,177 826% 914 8 4734 607 31,898 37 140 \_ 38 37½  $\frac{543}{447}$ 16,370 10,543 38 8 111/2 121 316 2,8491 38,897 40 \$4,429 \$684,850 304\* 8,2171/4 \$94,342 47,652% 41 26% 3,4552/ 328 251 4,142 57,352 42 3,216 154<sup>1</sup>⁄<sub>2</sub> 1,771 28<sup>1</sup>⁄<sub>2</sub> 11 31,600 3,823 36,638 43 2,914½ 2,633¾  $3\frac{1}{2}$ 51 1,774 41,098 44 3 24 18,105 26,952 29,131 33,240 45  $1,623\frac{1}{2}$ 5114 46 801 446 21 235 7341/2 7,605 2,83013 47 712 11 51 111 450 1,623 48 49 90 23,035 59613 8,238 22,170 41,751 1,312 \\ 3,269 \\ 2,152 \\ 3,381 \\ 2 4112 730 153 2,332 50  $\frac{126}{231}$ 297 18 10 4,084 51 1534 39,316 51,743 240 52 24 250 941/2 1,124 53 1,621 1,251 84512 2,3844 4 55 135 10,376 541612 270 105 34,886 8,529 55 642 56 2½ 43½ 8616 1,033 1,978% 1,250% 1,774 772% 38 15% 27,161 57 2,070 1,757 751 124 20,822 17,497 58 118 10 59 1 3 55 231/2 284 11.670 60 51/2  $\frac{72}{267}$ 561 10,028 4,339 17 2,038 14 78,059 33,613 61 3,211 2133 207 62 2 34 2,011 63 6134 89931,573 15112 \$1,930 3,777% \$42,430 58,26614 \$811,362 64 17 1/2 2 1/4 14 1/4 1 1/4 4 1/2 6,600 5,500% 236 468 65 85,493 26 2523/2 4,793 <sup>1</sup> 2,262 3,601 69,057 tiß 23.034188 620 4,764

18

83

90

105 60

1013

ĩ

125 76½ 25 847½

24

1,086

1,032

326 3,245 337

2.406

1,372

1.188

2.431

2,010%

 $26.302 \\ 30,792$ 

21,422

 $\frac{12,505}{36,753}$ 

68 69

<sup>\*</sup> Eleven-twelfths.

# ${\tt AGRICULTURAL\ PRODUCTS\ BY\ NAME-Continued}.$

	Counties, Cities, and Towns.	Сго	VER	Eng	LISH	MEA	POW
	COUNTED, CITED, AND TOWNS	Tons	Value	Tons	Value	Tons	Value
Ī	HAMPSHIRE - Con.						
1	Паdley,	99	\$1,315	4,229	\$67,193	382½	\$4,271
	Hatfield,	1024	1,386	946	14,106	1,568	19,147
ŀ	Huntington,	48.2	571	1,607	19,764	101	1,050
ı	Middlefield,	32	344	1,442	14,315	1431/2	834
ļ	NORTHAMPTON,	17	220	5251/2	8,238	4,150	61,673
ı	Pelham,	201/3	253	92234	13,884	149	1,107
ļ	Plainfield,	2412	256	1,246	15,172	1291/2	1,227
ļ	Prescott,	39¼ 88	463 1,204	1,136 2,058½	16,320	195½ 218	1,469
ı	South Hadley,	35	409	2,038,52	33,508 42,749	1621/2	2,629 1,517
l	Ware,	1161/2	1,833	1,9471/2	35,254	529	5,009
l	Westhampton,	8	95	91212	11,341	396	3,704
١	Williamsburg,	13	150	321	4,721	1,812	26,649
Ì	Worthington,	53.14	572	2,8771/2	29,548	265	2,034
	MIDDLESEX.	1,945½	\$30,083	64,64432	\$1,179,920	19,005¾	<b>\$199,</b> 328
1	Acton,	77	1,157	2,063	34,637	_	_
1	Arlington,	8	140	234 1/2	4,555	24	256
	Ashby,	78!4	1,182	1,370	24,516	3381/2	3,404
l	Ashland,	56	893	6801/2	13,823	238	12,559
1	Ayer,	1514	260	533	9,584	54	502
ĺ	Bedford,	$\frac{2\frac{1}{2}}{7}$	46	1,2921/2	25,086	730	7,481
١	Belmont,	7	119 115	952½ 1,932	19,715 37,683	148 667½	1,779 6,838
1	Billerica,	8 30	413	797	12,935	412	4,000
	Burlington,	9	152	9381/2	19,625	330	3,608
ı	Cambridge,			1612	330	20	220
١	Carlisle,	28	455	847	14,230	771	7,222
Į	Chelmsford,	52	815	1,407	23,806	521	4,668
ł	Concord,	591/2	809	2,91534	53,038	1,124	10,927
l	Dracut,	1391/2	1,675	2,140	39,988	374	4,120
	Dunstable,	2634	345	86812	13,582	484	3,854
ŀ	Everett,			320	5,361	2134	183
l	Framingham,	79	1,346	2,7091/2	52,806	335	4,671
ĺ	Groton,	713/2	1,118 432	$\frac{2,923\frac{1}{2}}{1,200}$	52,781 23,635	5193/2	4,856 4,728
l	Holliston,	26	819	1,0891/2	19,746	470½ 431½	4,559
ł	Hopkinton,	56½ 30	423	1,055	15,802	267 1/2	2,660
l	Hudson,	146	2,650	3,20034	62,439	5501/2	5,656
1	Lexington,	34	370	1,597	28,626	577	6,074
ŀ	Littleton,	47	617	2,056	34,651	337	3,340
ł	LOWELL,	461/2	743	1,114	21,830	177	2,075
١	MALDEN,		-	115	2,184	-	-
١	Marlborough,	6414	930	2,279	40,982	573	5,887
l	Maynard,	1	15	685	12,939	111	1,042
١	Medford,	-	-	346.	6,800	51/2	55
١	Melrose,		- 1	130	2,516	14	149
1	Natick,	*1	9	950	18,058	232	2,114
١	NEWTON,	40	745	871½ 606	19,450 11,350	190 497½	1,954 5,025
ļ	North Reading,	110	45 1,578	1,701	28,924	27534	2,820
١	Pepperell,	110 13	251	633	11,408	283	2,579
	Reading,	15	280	1,6561/2	27,617	7191/2	6,67
1	Shirley,	691/2	1,141	1,074	18,822	2961	2,898
	Somerville,	8 2	154	1511/2	3,049	5	50
ļ	Stoneham,	2	20	372	6,710	55	550
	Stow,	35	526	1,560	26,039	3551/2	4,26
١	Sudbury,	3012	504	2,1621/2	34,420	1,4571	14,650
1	Tewksbury,	50	855	1,615	29,935	53212	5,128
1	Townsend,	8312	1,296	1,12212	21,115	2371/2	2,27
1	Tyngsborough,	84	1,152	799	13,298	3131/2	2,986 969
l	Wakefield,	2	1 016	371	7,536 30,823	100 307½	3,22
1	WALTHAM,	57 7	1,046 125	1,625½ 409	8,135	12	13
1	Watertown,	4	70	1,516½	28,881	615	6,06
1	Wayland,	4234	590	1,773	29,479	722	5,93
	Westford,	84	1,527	2,075	39,807	61812	6,008
-	Wilmington,	414	70	478	9,060	3501/2	3,59
	Winchester,	1 2	20	441 87232	8,804 16,969	58 145	626 1,43
-	Woburn,			(included)	\$13,892	1361/2	\$2,123
	NANTUCKET.	411/2	\$800 800	645 645	\$13,892 13,892	136½	2,120
	Nantucket,	411/2					
	NORFOLK.	203	\$3,780	19,770%	\$382,814	7,463¾ 313¾	\$77,320 3,251
ļ	Bellingham,	191/2	343	65134 820½	16,628	14914	2,14
1	Braintree,		- 1	0.0/2	10,020	410,3	٠, ٢٠

<sup>\*</sup> See concluding paragraph of the ANALYSIS.

#### PRODUCTS BY NAME.

# AGRICULTURAL PRODUCTS BY NAME—Continued.

Mir	LET	SAI	т.	NOT CLA	SSIFILD	Aggri	GATES	
Tons	Value	Tons	Value	Tons	Value	Tons	Value	
31/2 7 19 5 6 6 6 131/2 11 15/2	\$07 72 277 02 - 96 90 197 119 159	-	-	101 509 40 292 46 35 <sup>1</sup> / <sub>5</sub> 117 <sup>1</sup> / <sub>5</sub> 20 164 41 202 69 77	\$1,528 7,202 881 2,445 4410 557 1,159 193 1,414 700 5,218 642 881 561	4,815 5,12544 1,80344 1,90943 4,157744 1,517744 1,517744 2,51476 2,51876 1,30844 2,51676 2,223 3,25744	\$74,144 41,811 21,838 17,938 70,818 15,643 17,814 18,444 38,851 45,655 45,511 15,901 32,401 32,874	1 2 3 4 5 6 7 8 9 10 11 12 13 14
2,141	\$28,809	955	\$7,717	3,033,13	\$40,285	91,725%	\$1,486,142	15
2.141 9014	\$-5,500  1.275 270 191 189 969 1,611 272 347 2,062 841 122 222 1,023 4,023 4,023 1,024 1,020 1,027 1,030 1,041 1,120 1,1	22 	240 240 550 316 2,544 2,544 2,544 2,544 2,544 3,755 3,755 3,755 3,755 3,755 4,7156	105   105   106   107	1,524 1,310 43 172 644 1,108 504 1,251 517 261 464 1,251 517 261 464 1,154 828 810 884 1,007 1,508 1500 884 2,458 1,272 190 89 1,247 890 80 1,247 880 301 1,588 785 887 368 887 368 887 368 894 2,458 1,007 1,008 80 1,008 80 1,008 80 1,008 80 1,008 80 1,008 80 1,008 80 1,008 80 1,008 80 1,008 80 1,008 80 1,008 80 1,008 80 1,008 80 80 80 80 80 80 80 80 80 80 80 80	2,93544 29114 1,1094 6314 2,1474 1,1854 2,1474 1,1854 2,1474 1,1694 2,1474 1,430 1,530 1,430 1,530 1,430 1,530 1,430 1,530 1,430 1,530 1,430 1,5	58,393 5,245 50,682 27,599 10,707 54,226 22,288 46,249 20,210 24,821 866 22,680 56,090 47,458 18,700 81,247 30,255 18,700 82,684 19,998 76,317 42,294 49,303 15,227 10,365 8,126 23,445 18,199 86,373 23,495 18,170 23,445 18,199 86,373 23,629 4,077 7,676 62,617 4,077 86,717 25,827 7,676 82,119 86,717 25,827 7,676 87,676 48,973 86,717 25,827 9,155 86,717 25,827 9,155 86,717 26,827 9,155 86,717 27,676 87,939	16 17 18 20 20 21 22 26 27 22 26 27 29 30 31 32 20 40 40 41 42 43 44 45 46 47 47 49 40 40 40 40 40 40 40 40 40 40 40 40 40
4	5	136	1,186	210	3,164	1,169/4	21,170	71
1,293¾	\$20,461	1,2891/2	\$13,715	752}2	\$10,529	30,77314	\$508,619	72
421 <u>%</u> 173 <u>%</u>	699 315	117	1,138	9 75	74 820	1,036/4 1,179/2	17,102 21,047	73 74

	G	CLO	VER	Eng	LISH	МЕА	DOW
	Counties, Cities, and Towns.	Tons	Value	Tons	Value	Tons	Value
_	NORFOLK - Con.						
$\frac{1}{2}$	Brookline,	-	-	595 795	\$12,085 17,990	33.14 33.14	\$428
3	Cohasset,	_	_	44014	8 815 1	96	3,091 1,164
4	Pedham,	a <del>.</del>		1,20913	15,335	699	6,971
5 6	Dover,	24 13	\$422 272	81314 62812	17,335 12,872	299 16834	3,050 1,944
7	Franklin,	3	39	1,16212	22,215	54012	5,276
8 9	Holbrook,	-	-	2214	2,673	17	184
10	Hyde Park,	9	160	89 813	1,635 16,219	62 602	674 6,227
11	Medway,	1734	305	70712	13,660	320	3,247
12 13	Millis,	3 13	55 246	778 96537	14,658 20,817	423 15714	4,273
14	Needham,	4312	855	95712	19,156	504	1,937 4,905
15	Nortolla	4	71	617	11,357	40013	4,184
16 17	Norwood,	-	-	500 1/2 646 1/2	10,229 $12,680$	501 2014	5,242 168
15	Randolph,	_	-	50914	10,341	14713	1,459
$\frac{19}{20}$	Sharon	7	130	428 585	8.214 11,704	126	1,309
21	Walpele,	3 -	60	1,030	19,642	1691 <u>4</u> 553	$\frac{1,699}{5,721}$
22	Weliestey,	2012	420	1,151	22,434	171	1,664
23 24	Weymouth,	5 18	86 316	1,069 1,556	20.5×8 30,748	1874 <u>\$</u> 5034 <u>\$</u>	1,955 5,151
-1	,, telitimin,	10	510	1,500	50,143	000 2	5,1.11
25	PLYMOUTH.	24314	\$3,728	17,36512	\$337,840	6,85012	\$66,576
26 27	Abington,	5 6	93 105	$\frac{4431}{1,242}$	7,778   23,315	91 2984	862 3,010
28	Brockton,	10	116	1,125	22,898	272	2,667
29 30	Carver,	2	36 155	3711/3 548	6,379 10,821	22913 96	2,229
31	Duxbury,	11 31 <sub>2</sub>	55	498	9,777	221	$\frac{1,077}{2,307}$
32	Halifax,	5	91	46812	9.123	25514	2,468
33 34	Hanover,	$\frac{2}{9}$	30 174	712 5551 <sub>2</sub>	14,232 10,797	204 147	2,089 1,500
35	Hingham,	6	118	839	16,983	124	1,286
36	Huil.	-		95	1,960	10	40
37 38	Kingston,	$\frac{204}{7}$	405 117	452 78634	8,771 15,113	116	1,160 10,598
39	Marion,	214	18	126	2,540	161%	164
40	Marshield,	5 23	96 379	931 64834	17,313	6941 <u>4</u> 49	6,868 425
41 42	Mattapoisett,	64	6.0	1.940	12,316   38,686	929	9,199
43	Pembroke,	1115	210	58337	11,484	131	1,256
44 45	Plympton,	7 115	107 28	$\frac{542^{1}}{463}$	$\frac{10,437}{9,107}$	5713 20413	820 1,951
46	Plymptou,	111,	185	660	12,683	199	1,970
47	Rockland,	-	200	171	3,618	23 297 1	300 2,893
48 49	Scituate,	12	220	879 4651/2	17,209 9,153	123	1,322
50	South Scituate,	2 5	35	62012	12,141	255	2,461
51	Watelam	5 12	76 235	301 897	6,099	74 455⅓	930 4,924
52	West Bridgewater,	1	200	051	17,707	400.2	4,024
53	SUFFOLK.	7	\$140	2,0311/2	\$40,140	157	\$1,606
				1,393	28,846	123	1,226
$\frac{54}{55}$	Boston,	_	-	1,555 79	1,615	2	30
56	Revere,	- 1		455	10,592	32	350
57	Winthrop,	<b>∼7</b>	140	10412	2,090	-	-
58	WORCESTER.	4,913	\$74,301	100,59714	\$1,786,073	18,83234	\$179,343
1		·		, .			
59 60	Ashburnham,	5434 32	852 501	1,254½ 1,631	21,806 30,034	243 231	2,116 2,148
61	Auburn,	1154	1,703	1,1011/2	19.351	97	869
62	Barre,	23714 8134	3,570 813	3,944 94014	65,693 18,223	510 8481g	4,275 3,754
$\frac{63}{64}$	Berlin,	22	363	98437	18,330 27,039	211	2,587
65	Bolton	124	1,846	1,553	27,039	48214	4.479
66	Boylston,	$\frac{10512}{26}$	1,493 492	1,23212 1,51512	21,136 27,963	345 590	$\frac{3,482}{5,657}$
67 68	Brookfield,	129	1,820	2,706	47,580	46237	4,431
69	Clinton,	15	259	264	4,975	48	408
70	Dana,	38 12!4	463 148	681 849	9,965 <b>1</b> 5,463	348 7613	$\frac{3,092}{509}$
70 71 72 73	Douglas,	15015	1,989	1,67312	28,783	238	2,446
73	FITCHBURG,	13712	2,231	2,195	43,160	178	1,885

# ${\bf AGRICULTURAL\ PRODUCTS\ BY\ NAME-Continued}.$

Mir	LET	SA	LT	NOT CL.	ASSIFIED	AGGRE	GATES	
Tons	Value	Tons	Value	Tons	Value	Tons	Value	
5 28 115 115 12 32 30 50 4 4 12 60 42 42 42 42 42 176 4 56 4 56 4 56 4 56 4 56 4 56 4 4 4 4	\$10.0 215 184 1,534 859 474 820 60 1,104 1,118 1,228 1,210 2,810 2,810 2,810 502 1,210 60 1,210 60 1,210 60 1,210 60 1,210 60 1,210 60 60 1,210 60 60 60 60 60 60 60 60 60 60 60 60 60	288 149 	\$040 2,580 5,659 5,659	19 2 16 4 1103 1207 644 120 10 38 14 12 10 38 14 15 15 16 16 17 16 18 18 18 18 18 18 18	\$202 17 213 24 157 146 948 119 557 100 85 81 326 24 615 884 195 449 702 801 702 801	68012 1,15513 1,1904 855 1,2314 1,034 1,115 1,504 1,45842 1,080 1,4114 1,080 1,4114 1,080 1,4114 1,080 1,4114 1,080 1,4114 1,080 1,4114 1,080 1,4114 1,080 1,4114 1,080 1,4114 1,080 1,4114 1,1114 1,080 1,4114 1,11	\$13,215 21,010 11,956 24,164 21,850 25,007 25,007 25,007 25,017 18,450 26,753 26,753 26,753 26,753 21,991 16,440 16,705 21,991 12,992 10,607 14,434 27,907 27,468 26,307 25,307 2	1 2 3 4 4 5 6 7 7 8 8 9 10 11 12 13 11 15 11 17 18 19 20 21 22 23 24
45914	\$7,505	1,8181,	\$16,370	43812	\$5,760	27,175%	\$437,500	25
9 10 <sup>4</sup> 4 48 6 <sup>3</sup> 4 12 7 12 <sup>1</sup> 3 12 <sup>1</sup> 3 17 <sup>1</sup> 4 11 10 61 <sup>1</sup> 4 21 21 24	107 149 791 105 305 307 112 173 223 278 278 105 167 107 243 721 140 183 1,061 60 306 77 384 4 468	251 	2,336 	544 24 9 2112 12 9 12 13 14 39 14 4 4 4 19 14 4 10 	120 676 845 77 201 102 820 154 887 211 827 211 855 144 1,119 95 106 95 14 95 15 95	544 (2) 1,479 618 (4) 943 (4) 943 (4) 950 (4) 745 950 (4) 747 (4) 1,125 (4) 1,125 (4) 2,004 (4) 2,004 (4) 2,004 (4) 2,002 1,100 898 (4) 0,002 1,48 (4) 0,001	\$,000 27,275 26,817 8,826 14,055 12,240 11,806 17,453 12,148 20,156 2,061 12,067 26,873 8,484 27,020 14,875 49,744 13,468 12,888 11,284 16,001 3,073 22,044 10,508 10,508 22,044 10,508 22,044 10,508 22,044 10,508 22,044 10,508 22,044 10,508 22,044 23,058 24,058 24,058 25,058 26,058	266 277 255 200 201 201 202 202 202 202 202 202 202
85	\$1,214	7031/2	\$7,319	114	\$979	3,128	\$54,401	53
72 7 - 6	1,024 119 71	163 51 337 182½	1,437 - 338 3,388 - 2,156	10 37 54 13	110 384 345 140	1,761 176 878 818	32,643 2,486 14,675 4,597	54 55 56 57
1,767%	\$25,431	-	-	4,581%	\$53,041	130,692	\$2,118,249	58
23 \\ 7 \\ 8 \\ 15 \\ 63 \\ 12 \\ 26 \\ 1 \\ 6 \\ 7 \\ 8 \\ 19 \\ 19 \\ 19 \\ 19 \\ 19 \\ 19 \\ 19 \\ 19 \\ 19 \\ 19 \\ 19 \\ 10 \\	414 131 720 111 229 955 985 167 229 392 12 86 79 147 240		-	225 6814 9 2614 22014 41 10214 6714 4 50 2714	1,188 716 2,130 9×4 136 354 2,475 501 2,340 45 845 30 774 573	1,659 1,950/5 1,950/5 4,952/4 1,449 1,250/4 2,257/4 1,919 2,184/2 3,516 331 1,110/2 2,129 2,557	26,376 83,530 22,643 75,579 24,013 22,071 84,703 34,803 56,563 56,563 14,471 16,229 94,144 47,889	59 60 61 62 63 64 65 66 67 68 69 70 71 72 73

#### HAY — Concluded.

	COUNTIES, CITIES, AND TOWNS.	Cro	VER	ENGL	ISH	MEAL	oow
	COUNTES, CITIES, AND TOWNS.	Tons	Value	Tons	Value	Tons	Value
	WORCESTER - Con.						
1	Gardner,	1514	8282	1.082	\$19.616	911/2	885
2	Grafton,	149	2,376	1.8504	36,208	49113	4,83
3	Hardwick	175%	2,557	2,88334	47,930	57513	5,01
4	Harvard,	130	1,722	2.564	45,349	49816	4,28
ŝ	Holden.	11936	2,911	1,556	28,590	380	3,28
6	Hubbardston	7914	1,151	1,95034	33,653	27734	2,25
ř	Lancaster,	7712	1.122	2.307	41,146	1649	1,45
ś	Leicester,	57%	830	1.745	33,141	81	97
9	Leominster.	128	1.993	2.535	46,335	23434	2.32
Ď.	Lunenburg,	89	1,413	2,553	44,637	4251	4,14
1	Mendon,	27	416	1,255	24,150	347	3,49
2	Milford.	48	807	98146	18,937	345	3,60
3	Millbury,	146	1,909	1,270	24,780	25914	2,97
1	New Braintree.	88	1,334	1,504	30,834	412	4,11
5	Northborough,	4016	611	1.794	34,242	543	5,66
6	Northbridge,	32.2	484	680%	12.049	160%	1,60
7	North Brookfield.	82	1,262	2.021	36,041	395	3,6:
,	Oakham.	11734	1.697	1,1401	19,529	2084	1,99
,	Oxford,	69	963	1,62012	27,504	21912	2,14
)	Paxton.	2114	331	1,020	17,669	1561	1,47
1	Petersham,	5616	863	2,44734	43,779	321	3.11
2	Phillipston,	12	201	969	14,794	195	1.59
3	Princeton,	13714	2,124	1,94714	32,797	38314	3,59
1		4934	762	1,620	28,443	53214	4,9
	Royalston,	101	1.637	2,097	34.787	44212	3,4
5		11016	1,763	1,796	30,963	4394	4.3
7	Shrewsbury,	4934	898	2,300%	44,502	43732	4,6
	Southborough,		691	$\frac{2,500}{1,220^{12}}$	18,752	290	2,3
3	Southbridge,	$\frac{51!_2}{120}$	1,862	2,038	37,256	54714	
)	Spencer,	16814	2,457	2,74812	44,898	223	5,09 1,8
	Sterling,		528	4,14313	27,699	416	
I	Sturbridge,	34		1,57212	35,033		$^{3,6}_{2,4}$
2	Sutton,	15415	2,348	1,95412		253%	
3	Templeton,	18	291	1,32412	21,006	1591/2	1,3
ţ	Upton,	43%	626	1,047%	19,753	32912	3,1
,	L'xbridge,	10937	1,601	1,597	30,244	600!4	6,0
3	Warren	52	760	2,27214	37,306	396	3,7
ī	Webster,	32	317	58912	10,853	7614	6
3	Westborough	93.12	1,599	2,40412	45,648	5081	5,0
)	West Boylston	84	1,186	1,22512	21,327	13912	1,4
)	West Brookfield,	75	1,084	1,702	26,521	504	4,6
I	Westminster,	8734	1,483	1,53714	33,908	373	3,7
2	Winchendon,	21	376	1,422	25,905	22812	2,3
3	Worcester,	27714	4,380	4,963	97,993	36513	3,98

#### RECAPITULATION.

44 THE	STATE.	15,899	\$221,822	430,026	\$7,289,829	127,71914	\$1,365,411
45 Barnstable,		43 3,32514 40934 3334 654 2,174 79814 1,07772 1,94574 41)2 203 24314 1,4913	797 \$5,956 6,941 11,121 27,926 11,393 14,399 30,083 800 3,788 3,728 140 14,001	2,039¼ 43,109½ 20,555 1,409¼ 43,535¼ 43,535¼ 20,533¼ 64,644½ 64,644½ 17,265½ 10,759¾	55,406 564,881 494,207 24,391 685,867 637,619 491,390 592,386 1,179,920 13,892 382,814 337,840 43,143 4,143 1,786,073	1,113 31,100% 4,944% 8,726 7,019% 8,409 13,380% 19,005% 1,403% 6,830% 157 18,832%	12,470 861,293 53,932 5,765 55,133 76,929 160,307 199,328 2,123 77,320 66,576 1,606 179,343

#### HAY — Concluded.

Ми	LET	SAI	.T	Nor CLA	SSIFIED	AGGRE	TATES	
Tons	Value	Tons	Value	Tons	Value	Tons	Value	
14 51 18 52 27 42 19 6 43 17 5 23 56 42 4 19 26 11 5 26 11 5 26 40	\$240 749 250 734 317 675 225 90 619 227 597 333 345 860 620 232 153 169 496 496			6 67 83342 3332 90 1715 924 924 925 9214 13 166 21715 6114 614 614 614	\$100 704 834 2,418 42 1,121 1,249 205 1,343 459 347 313 1,801 3,429 734 607 549 1,401 60	1,208% 2,600 9,736% 3,778 2,4121 2,657 1/2 2,663 1/4 1,407 3,603 1/4 1,430 1/4 1,7111% 2,566 1/4 9,071 1/4 2,555 1/3 1,534 2,659 1/4 1,244 1/4	\$21,039 44,576 56,615 54,304 35,170 55,852 45,195 35,243 52,610 50,856 29,002 24,012 30,187 38,942 44,364 15,099 41,957 23,029 32,602 20,070	
8 1614 3614 317 37 72 17612 5 37 54	134 271 510 35 486 766 2,488 80 571 717	-	-	218 69 90 25 <sup>1</sup> / <sub>2</sub> 92 43 17 25 30 <sup>3</sup> / <sub>4</sub>	2,623 682 1,060 268 903 514 315 280 346 5,015	3,05114 1,26114 2,59484 2,25114 2,76012 2,461 2,98114 1,592 2,773 3,637	50,516 17,547 40,016 34,451 41,260 38,358 52,806 22,171 45,162 54,968	21 22 24 25 25 25 25 25 25 25 25 25 25 25 25 25
20 21 24 12 36 13 19 <sup>1</sup> / <sub>2</sub> 46 <sup>1</sup> / <sub>4</sub> 85 <sup>1</sup> / <sub>4</sub> 6 <sup>1</sup> / <sub>4</sub>	828 339 355 197 429 171 314 674 548 134 120 95	-		44 1/2 154 1/2 41 18 3/4 9 1/2 141 1/2 1 40 91 1/2 201 52 37	474 1,598 454 260 185 1,541 15 568 976 2,035 646 479	2,057 2,54814 1,567 1,45184 2,85212 2,875 7,1834 3,09212 1,576 2,49184 2,35636 1,711444	32,690 41,771 23,484 23,972 38,462 43,502 12,140 53,503 25,488 34,391 30,916 29,230	31 35 35 35 35 44 41 41

#### RECAPITULATION.

8,052*	\$115,379	21,440	\$198,081	44,278	\$486,371	647,414°;	\$9,676,893	4
2034	319	4,003/2	35,814	227	1,918	0.01017	100 501	
		4,005,2	50,314			8,346/2	106,724	4
190	2,150			$11,894\frac{1}{2}$	118,024	89,620	1,082,294	4
816	12,443	1,11237	9,581	1,806	18,900	35,67334	596,004	4
112	24	286L	2,503	7925	674	2,410	33,904	43
5891	7,831	11,1051	103,876	2,186	23,079	60.5581	916,907	49
232	2,738		´ -	6,960	73,246	60,224	818,458	5
304†	4,429	-	-	8,21714	94,342	47,652°{	684,850	5
15112	1,930	-	-	3,7771/2	42,430	58,2661	811,362	5
2,141	28,509	955	7,717	3,03312	40,285	$91,725\frac{1}{4}$	1,486,142	5
1,1	5	136	1,185	210	3,164	1.1691,	21,170	ā.
1,293%	20,461	1,28912	13,715	75212	10,529	30,7731,	508,619	5.
45914	7,535	1,8184	16,370	43513	5,760	27,1751	437,809	5
85	1,214	73312	7,319	114	979	3.128	54,401	ă.
1,767%	25,491	- 1	· -	4,58137	53,041	130,692	2,118,249	5

<sup>\*</sup> Five-twelfths.

<sup>†</sup> Eleven-twelfths.

# AGRICULTURAL PRODUCTS BY NAME—Continued. CORN, DRY, AND OAT FODDER.

[The aggregate value, for the State, of corn, dry, and out fodder is 91 per cent of the total value of all fodder.]

					T 0			
COUNTIES, CITIES, AND TOWNS.	('o		Di		O.			GATES
	Tons	Value	Tons	Value	Tons	Value	Tons	Value
BARNSTABLE.	73434	\$4,603	241½	\$1,984	424	\$4,299	1,4001,	\$10,886
Barnstable,	106 4914	611 380	97	870	80 25½	1,064   324	283 7434	2,545 $704$
Chatham,	3	15	_	-	3	38	3	38
Dennis,	90	509	=	-	11	153	101	15 662
Falmouth,	32 111	281 812	4	32	66 55	855	102	1,168
Harwich,	2	40		_	51/2	346 65	166 732	1,158 105
Orleans,	$\frac{2612}{150}$	224 750	1291/2	1,037	43 88	476 440	199 238	1,737 1,190
Sandwich	70	456	- 1	-	2932	357	9912	813
Truro,	67 1/2 5 1/2	250 55	<u>-</u>	- 1	16 1!2	159 22	8312	409 77
Yarmouth,	22 2	220	11	45	-		33	265
BERKSHIRE,	12,58634	\$54,810	3,4741/2	\$25,557	2,137	\$19,077	18,19834	\$99,224
Adams,	425%	2,429	164	1,724	85	1,281	67434	5,434
Alford,	204 63½	437 377	_	-	5 164	959 959	209 2271 <sub>≤</sub>	477 1,336
Cheshire,	$675 \\ 127\frac{1}{2}$	2,405 600	20212	1,161	46 59 <sup>1</sup> 4	850 588	9231	4,416
Clarksburg,	895	4,245	5914 8814	578 583	18	286	$\frac{246}{1,001}$	1,766 $5,114$
Egremont,	96316 7134	2,119 500	51 <sub>2</sub>	- 53	661/2	559	96312 14332	2,119 1.112
Great Barrington, .	1,483	8,202	8364	5,988	46312	3,717	2,782%	17,907
Hancock	72 256	461 901	110½ 46	824 289	8 <sup>1</sup> / <sub>4</sub> 36 <sup>1</sup> / <sub>2</sub>	111 366	19034 3384	1,396 1,556
Lanesborough,	12512	876	24712	1,937	1912	336	39212	3,149
Lee,	451 1,034	1,979 4,379	_ :	-	104 ½ 23	925   254	555½ 1,057	2,904 4,633
Monterey,	28414	1,028	56	316	2412	155	36434	1,499
Mount Washington, New Ashford,	17 49	154 160	49	460	8 6	64	25 104	218 690
New Marlborough, .	55512	2,807	42512	2,122	22	229	1,003	5,158
North Adams, Otis,	402 46	$\frac{1,755}{242}$	137 13	1,352 80	64 56	1,018 439	603 115	$^{4,125}_{761}$
Peru,	174	325	- 1		11	76	185	401
Pittsfield,	1,396 85 <sup>1</sup> 4	4,825 653	165 13534	997 1,096	237 36	1,192 306	1,798 257	$\frac{7,014}{2,065}$
Sandistield,	23034	1.216	15	98	32	303	27734	1,617
Savoy,	$198\frac{1}{2}$ $422\frac{1}{2}$	1,059 2,213	5 315,4	1,618	125½ 35	1,059 209	329 773	$\frac{2,197}{4,040}$
Stockbridge,	356	3,682	-	- }	6012	643 206	41612	3,725
Tyringham,	88.½ 55	466	30	355	22 34	365	14016 89	1,039 831
West Stockbridge, .	146	747 2,840	307	3,030	42½ 200	217 2,082	1881/2	964
Williamstown, Windsor,	1,000 233	\$10	61	627	200	172	1,507 316	7,952 1,609
BRISTOL.	6,90734	\$50,334	2,12034	\$17,855	2,673	\$35,940	11,70112	\$104,129
Acushnet,	203	2,031	76	934	209	2,208	488	5,173
Attleborough,	344 206	2, 463 1,512	1801g 37	1,759 279	207 491/2	3,334 603	7311/2	8,056 2,484
Dartmouth,	1,009 <sup>1</sup> g	6,332	18	127	483	6,987	20212 1,51012 31732	13,446
Dighton	174 1931 <sub>4</sub>	1,174 1,922	931 <u>4</u> 15	645 214	5012 6812	1,076	31734 27634	2,516 3,212
Fairhaveu,	139	1,121	_	- !	129	1,903	205	3,027
Fall River,	1,65712 69	9,915 496	4534 6534	473 654	15234 3214	2,330 331	1,856 158	12,718 1,484
Mansfield	123	1,590	1912	184	4934	648	1924	2,422
New Bedford,	6812 6912	823 904	1516	12 123	553 <sub>2</sub> 53	836 683	126 138	1,671 $1,710$
Raynham	204	1,460	151g 101g	84	751/2	1,189	290	2,724
Rehoboth	682 930	3,491 7,147	3601 <sub>4</sub> 25	3,034 196	233.4	2,945	1,27513 1,175	9,135 10,288
Somerset	4814	463	164	1,404	231/2	339	236	2,206
Swausea,	48913 248	4,167 2,343	41634 501;	3,070 415	155 1041/2	2,176 1,410	1,05014	9,413 4,168
Westport,	5912	477	525,12	4,248	52132	3,551	9061/2	8,276
DUKES.	187	\$1,187	271½	\$2,254	2431/2	\$3,266	702	\$6,707
Chilmark,	914	85	$\begin{array}{c} 74\frac{1}{4} \\ 20\frac{1}{2} \end{array}$	643	3134	422 273	115¼ 54	1,150 586
Cottage City, Edgartown,	$\frac{15}{45}$	141 404	714	172 577	1812 8514	1,106	202	2,087
Gay Head,	1½ 11	17 104	612	60	8 21	113 317	16 32	190 421
Gosnold,	10434	436	99	802	79	1,035	28234	2,273
	1						1	

# AGRICULTURAL PRODUCTS BY NAME—Continued. CORN, DRY, AND OAT FODDER—Continued.

Counties, Cities,	Cot	; N	Di	Υ	0)	1	And	6.4165
and Towns.	Tons	Value	Tons	Vidue	Tons	Value	Tons	Value
ESSEX.	13,018/4	\$69,533	1,983%	\$15,510	2,20012	\$25,000	17,205 %	\$113,076
Amesbury, Andover, Beverly, Boxford, Bradford, Danvers, Essex, Georgetown, GLOUCESFER, Groveland, Hamilton, HAVERHILL, Ipswich, LAWRENCE, LYNN, LYNN, LYNN, Marblehead, Merrimac, Methuen, Middleton, Nahant, Newbury, NEWBURYPORT, North Andover, Peabody, Rockport, Rowley, Salem, Salem, Sammssout, Top-field, Wenham, West Newbury,	220.14 630 674 1149 075 626.14 135.14 428.14 548 690.14 198 174.14 831 22 1.206 2.258 194 1.544	1,084 8,230 2,871 1,488 1,202 1,414 2,207 8,114 2,207 8,114 1,607 8,114 1,607 1,451 1,607 1,451 1,102 1,451 1,102 1,451 1,400	2514 87 25 111 9814 512 61 14014 512 116614 2412 1414 1414 913 18014 18014 913 18014 913 18014 913 18014 913 18014	201 1,000 274 450 60 1,020 53 53 53 53 53 53 53 54 1,033 1,0	201 122 7 1 122 7 1 100 1 2 1 100 1 2 1 1 1 1 1 1 1 1 1 1	470 4,035 1,115 1,044 1,647 1,647 1,647 1,647 1,048 4478 1,048 1,0	28 (74) (98) 821 3 940 4 570 5 650 7 202 5 1481 949 5 250 167 4 961 5 401 961 2 201 1 961 2 401 961 2 401 2 401 2 401 2 401 2 402 4 403 4 404 4 405 4 406 4 407 4 407 4 407 4 408 4 409 4 400 4	1, \$15 \$,858 4,200 6,193 8,444 4,352 1,552 1,552 6,763 1,197 1,750 6,219 2,560 2,060 1,074 1,175 2,560 2,355 5,188 7,419 1,120 1,175 1,151
FRANKLIN.	5,996	\$32,578	6,306%	\$38,679	2,32412	\$21,679	14,62714	\$90,906
Ashfield, Bernardston, Buckland, Charlemont, Colrain, Conway. Deerfield, Erving. Gill, Greenfield, Hawley, Heath, Leverett, Leyden, Monroe, Montague, Northfield, Orange, Rowe, Shelburne, Shelburne, Shutesbury, Sunderland, Warwick, Wendell, Whately,	152 3884/ 447 207 174 1754/ 703 15 50034/ 163 1404/ 153 200 121 91/ 5841/ 594/ 591/ 591/ 14 1701/ 121 121 14 1701/ 121 125 65	1,167 1,461 1,912 820 820 825 1,712 8,285 1,712 8,285 1,451 1,451 1,613 728 868 87222 478 1,099 1,184 619 072	175 1104g 2021g 405% 405% 405% 1074g 1172 152 374 118 217 233 1714 614 614 6004 471 644 50004 115 55336	1,088 557 1,681 2,172 2,555 550 6,224 1,290 1,421 907 41 1,432 1,218 2,218 2,218 2,218 2,218 3,510 2,218 3,510 2,218 3,510 2,218 3,510 2,218 3,510 2,218 3,510 2,218 3,510 2,218 3,510 2,218 3,510 2,218 3,510 2,218 3,510 2,218 3,510 2,218 3,510 2,218 3,510 3,5	1744 527 127% 125% 447 58 54% 66 1021% 573% 501% 501% 501% 501% 501% 501% 501% 501	2,012 5,006 1,042 1,422 475 990 974 611 640 959 1,910 1,827 1,827 1,741	501 1, 1,025 1, 877 4, 741 2, 847 2, 1,914 201 4, 400 4, 1,140 3, 125 1, 600 1, 600 1, 600 1, 100 1, 600 1, 100 1, 600 1, 100 1, 600 1, 100 1, 600 1, 100 1, 600 1, 100 1, 600 1, 100 1, 600 1, 100 1, 600 1, 100 1, 600 1, 100 1, 600 1, 100 1,	4,267 7,024 4,435 4,414 8,336 8,252 10,433 155 5,012 8,024 2,135 8,416 1,0.8 2,171 1,0.8 4,200 1,0.0 1,0.0 1,0.0 1,0.0 1,0.0 1,0.0 3,501
намропу.	7,04734	\$30,150	5,884	\$12,755	1,76637	\$18,889	14,0031,	\$91,500
Agawam, Blandford, Brimfield, Chester, Chicopee, Granville, Hampden, Holland, Holtyoke, Longmeadow, Ludlow, Monson, Montgomery, Palmer,	1,041 19683 57 47543 65 119 5643 81843 47043 1,08634 244 52 54443	5,002 445 553 395 2,669 404 656 2,074 5,439 1,735 195 3,146	652 133 241 974 4514 153 1834 514 28142 2024 043	4.710 6.01 2.171 526 5,509 1,658 1,658 1,657 2,075 5,172 1,682	1041s 20114 127 6034 63 10934 514s 2145 127 904 1404s 24 12034	1,704 2,012 1,715 695 744 877 468 510 1,452 1,144 494 1,409 256 1,202	1.017 4117. 5 6 3. 2.117. 1.012. 3.37 1.230 8 3. 1,230 8 3. 1,435 3017. 5017. 5017.	11,539 8,118 4,439 1,616 6,652 2,369 2,471 1,121 5,613 5,093 9,496 5,144 451 6,420

CORN, DRY, AND OAT FODDER—Continued.

COUNTIES, CITIES,	Co	RN	Dr	Y	O.	ΛT	AGGRI	EGATES
AND TOWNS.	Toes	Value	Tons	Value	Tons	Value	Tons	Value
${\rm HAMPDEN-Con.}$						-		
Russell,	2014	\$124	16	\$104	11	\$114	4724	\$342
Southwick	1511 <sub>2</sub>	999	20934	1,305	15	163	37644	2,467
Springfield,	28014 1834	1,594 157	401	2,939	$\frac{55}{24\frac{1}{2}}$	668 272	73634 4334	5,201 429
Wales,	1812	154	_	_	5234	470	713.	624
Westfield,	69534	2,523	1,037	8,709	95	885	1.S273/	12,117
West Springfield, Wilbraham,	$\frac{321}{265}$	1,705 1,390	$\frac{5483_4}{314^{14}}$	3,289 2,369	65 61	654 801	935년 640년	5,648 4,560
HAMPSHIRE.	3,35514	\$19,337	5,8501 <sub>4</sub>	\$37,445	1,63034	\$18,169	10,83614	\$74,951
Amherst,	$390\frac{1}{4}$	2,089	30536	1,557	1321/2	1,531	828 4	5,477
Belchertown,	276	2,032	594	4,528	153	2,515	1,023	9,075
Chesterfield,	60½ 55	479 473	42	252	58 26 %	592 231	$\frac{160\frac{1}{2}}{81\frac{3}{4}}$	1,323 754
Easthampton,	1981	1,078	1	26	5914	687	26134	1,791
Entield,	24	171	144	1,436	10812	1,069	276 2	2,676
Joshen,	8737	652	1114	90	62	633	161	1,375
ranby,	$\frac{511}{24^{4}}$	1,949 185	493 140	3,456 1,407	47 4734	407 579	$\frac{1,051}{212^{1}_{4}}$	5,812 2,171
ladley	99	655	1,348	7,890	1231/2	1,434	1,57013	9,979
latfield,	253 14	1,234	61314	3,129	$52\frac{1}{2}$	648	949	5,011
Inntington,	200	923	10912	476	75	845	384 1/2	2,211
liddlefield,	$65\frac{3}{4}$ $134\frac{1}{2}$	346 638	801 <sub>2</sub> 877	537 5,491	$\frac{2612}{6534}$	206 653	$17234 \ 1,07734$	$\frac{1,089}{6,782}$
Pelham,	67	468	8412	565	32	400	18313	1,433
lainfield,	71	660	- 1	- 1	751/2	745	14612	1,405
rescott,	$\begin{array}{c} 48\frac{1}{2} \\ 123\frac{3}{4} \end{array}$	343	105	689	31	390	18412	1,422
Southampton,	83	888 831	$\frac{12^{12}}{342^{12}}$	2,794	54 281/	513 330	19034 454	1,486 3,955
Vare,	255	1,764	16	96	11012	1,241	3811/	3,101
Vesthampton,	79	635	137	634	964	606	31234	1,875
Williamsburg,	42 176	311   533	$\frac{239}{15134}$	1,438 869	63½ 101	630 934	34414 42834	$\frac{2,379}{2,336}$
MIDDLESEX.	24,05234	\$128,362	4,1013	\$31,779	6,55714	\$76,813	34,711%	\$236,954
Acton,	844	4,694	231	1,751	255	3,358	1,360	9,803
Arlington,	$\frac{89}{301.4}$	558		000	1573/	2,236	93	593
Ashby,	172	1,606 1,673	291/2	262	15734 130	1,554	$\frac{4881_2}{302}$	$\frac{4,104}{3,227}$
Lyer,	9512	489	4714	372	40	593	18234	1,454
Bedford,	304	1,661	13034	1,267	160	1,613	594 4	4,541
Belmont,	150 817	732 5,296	001/	643	$\frac{534}{123\frac{1}{2}}$	95 1,510	15534	827 7,449
Sillerica,	42212	1,668	90½ 72½	554	10512	1,160	1,031 6001g	3,382
Burlington,	69.12	488	10	88	12	172	9112	748
AMBRIDGE,	2	18	.=		1	10	3	28
Carlisle,	217 1,102	1,004 4,448	87 94	456 681	88 165	960 2,028	392 1,361	2,420 7,157
Chelmsford,	1,17334	5,501	20214	1,514	24012	2,917	1,61634	9,932
Oracut,	76813	2,615	107	654	267	3,271	1,14212	6,540
Punstable,	224	1,023	14412	1,042	75	873	44315	2,938
Everett,	$627^{-1}$	313    4,757	$\frac{1}{101^{12}}$	12 966	$\begin{array}{c} 9 \\ 245 \frac{1}{2} \end{array}$	3,287	87 <sup>1</sup> 2 974	397 9,010
`ramingham,	1.122	4,718	404	2,610	198	2,906	1,724	10,234
Iolliston,	364	1,705	77	512	19013	2,310	63113	4,527
lopkinton,	949	4,670			22312	2,089	$1,172\frac{1}{2}$	6,759
Iudson,	724 1,142	4,092 8,232	1834 202	146	961g 1981g	1,360 2,523	\$39 \(\frac{1}{4}\) 1,542 \(\frac{1}{2}\)	$\frac{5,598}{12,475}$
exington,	469	3,756	94	1,720   1,029	20812	2,736	77112	7,521
littleton,	863	3,220	179	1,707	360	3,260	1,402	8,187
OWELL,	181	1,175	= 1	.7	68	903	249	2,078
falden, larlborough,	98 967 1 g	670 4,495	6 5534	\$1 440	24034	3,053	104 1,264	751 7,993
farnorough,	14834	938	8312	717	67	893	29954	2,548
Iedford,	1881	1,905	- 1		391/2	407	228	2,312
felrose,	112	492		-	27	170	139	662
Tatick,	776	3,059	137	876	83 55	879 806	996 323	4,814
VEWTON,	268 70	1,318   724	5114	484	51	664	17214	$\frac{2,124}{1,872}$
Pepperell,	25912	1,767	91.4	- 1	19914	2,880	48834	4,647
Reading,	23412	1,193	112	18	5634	593	29234	1,804
herborn	351	1,941	2	10	1261/2	1,551	47912	3,502
hirley,	67734 115	3,459 610	15214	1,251	107 40	1,506 200	93634 $155$	6,216 810
toneham,	345	2,585	_	-	40	535	38714	3,120
Stow,	4181.	2,555	15037	1,105	9912	1,190	66812 1,55314	4,850
	760	3,871	37834	3,111	41434	3,638	1,553 1	10.620
Sudbury,	686 73734	2,840 4,254	$\frac{227}{26!2}$	1,433 228	1981/2 73	1,521 977	1,111 <sup>1</sup> 2 837.4	5,794 <b>5,4</b> 59

# AGRICULTURAL PRODUCTS BY NAME—Continued. CORN, DRY, AND OAT FODDER—Continued.

COUNTIES, CITIES,	Co	RN	Di	(Y	0	AT	AGGRE	GATES
AND TOWNS.	Tons	Value	Tons	Value	Tons	Value	Tons	Value
MIDDLESEX - Con.								
Tyngsborough,	13112	\$1,038	8913	\$525	10214	\$1,088	32312	\$2,651
Waketield,	104 <sup>1</sup> 2 603	584 3,518	151 <sub>2</sub> 61	186 451	23 95	1,360	143 759	5,329
Watertown,	66	487	01	401	12	165	78	652
Wayland,	57313	2,859	130 1/2	1,230	14814	1,533	85217	5,622
Westford,	774 1,001½	2,639 5,957	58 1/4 48 1/2	495 485	254 2261 <sub>6</sub>	2,692 3,119	$\begin{array}{c c} 1,0863_4 \\ 1,2761_2 \end{array}$	5,826 9,501
Wilmington,	76	805	76 2	495	46	622	198	1,022
Winchester,	110 99	1,207 550	9 17 1/2	20 152	531/2 371/2	395 399	152½ 154	1,622 1,101
NANTUCKET	49	\$376	6814	\$538	761;	\$1,196	19334	\$2,110
Nantucket,	49	376	6814	538	7612	1,196	19334	2,110
NORFOLK.	9,8504	\$53,413	70913	\$6,135	1,82214	\$24,456	11,882	\$\$4,004
Bellingham,	23012	1,818	-	-	12134	1,646	35214	3,461
Braintree, Brookline,	375 190	1,866   835		-	10 8½	107 150	385 1951;	1,973 985
lanton	22417	1,073	1	5	36	539	261 %	1,617
Cohasset,	641 <sub>2</sub> 867	3,389	591;	799	20 218 %	190 2,412	1,145	6,600
Pednam,	3611/	1,851	100	1,038	1081 <sub>2</sub>	1,511	570	4,400
'oxborough,	30512	1,145		- 1	37	625	34216	1,770
'ranklın, lolbrook,	509 250	3,920 1,250	50	496	209	3,212	768 259	7,588 1,355
Hyde Park,	5	20	_	-	5	50	10	70
ledfield,	19034	1,122	16	160	83	1,123	289  %	2,405
Iedway,	101 88614	778 2,327	69 5 37 5	663 375	106 101	1,427 1,389	$\frac{276^{+}_{2}}{1,024^{+}_{-4}}$	2,568 4,091
lilton,	832	4,575	- 2	- 1	35	421	865	4,995
eedham,	334	1,858	8013	691	83	1,212	4971,	3,761
forfolk,	226 % 369	1,342 921	120 21	662 197	69 ½ 39	972 471	416 429	2,976 1,589
nincy,	367	2,910	-	-	109	1,250	476	4,160
andolph,	157	1,068	-	-	10	145	167	1,213
haron,	516 510 1	$\frac{4,557}{2,700}$	21,	15	2434 44	327 522	54034 557	4,884 3,246
Valpole,	3001	1,303	117	828	72	842	48913	2,973
Vellesley,	$479\frac{1}{2}$	2,345	30	252	9312	1,293	603	3,890
Veymouth,	172 525] <sub>4</sub>	982 6,978	5	44	15 156≒	230 2,285	187 687	1,212 9,307
PLYMOUTH.	3,01412	\$23,857	784	\$7,726	1,113	\$15,602	4,91112	847,185
Abington,	99	531	24	207	15	195	138	933
Bridgewater, BROCKTON,	194 758 1g	1,572 4,348	64 1/2 3 1/2	627 31	85 731 <sub>2</sub>	1,150 935	34344 8504a	3.649 5,314
arver,	2544	270	21131	22 I	17	215	64	706
Ouxbury,	2013	214 416	5342	572	36 43	588 404	109 \(\frac{1}{4}\)	1,404 520
ast Bridgewater,	101 3914	465	29	283	51%	775	120 🖅	1,523
anover,	29 1 22 1 39 1 39 1 39 1 39 1 39 1 39 1 39 1 39	318	50	562	15	267	8712	1,147
lanson, lingham,	29 ¥ 377	3,843	21	95	$\frac{20}{9^{+}i}$	303 153	703 <sub>1</sub>   8861 <sub>2</sub>	646 3,996
Iuli,	-	-	-	-	4	88	4	88
ingston,	14	160	110	90	19	388	42	583
akeville,	\$61 <sub>2</sub>	919 103	140	1,465 110	103 111 <sub>4</sub>	1,126 169	3291g 301 <sub>4</sub>	3,510 382
Iarshtield,	159	1,071	34	359	39	617	232	2.047
fattapoisett	67	358	10	48	71	963	145	1,369
Iiddleborough, ! 'embroke, !	$\begin{bmatrix} 241^{+}_{-2} \\ 25 \end{bmatrix}$	3,214 236	1681g 18	1,678 214	205 61g	3,054	$\frac{615}{49}\frac{+}{3}$	8,006 660
lymouth,	45	388	18	132	43	601	106	1,121
lympton,	131/2 58	141 413	91/2	57 208	341g 991g	555	57.15 190.25	813 2,191
ochester,	16	95	33	208	9915	1,510	190/2	2,191
citnate,	78	424	-	-	18	249	96	673
outh Abington,	96 92	582 584	241/2 311/2	213 359	16 17	213 249	1361 <u>4</u> 1401 <u>4</u>	1,013 1,192
Vareham,	812	80	31 2	20	1613	204	27 39313	304 2,540
Vest Bridgewater,	34412 1,02812	\$5,382	5	80	41 1171g	\$1,125	1,146	2,940 86,507
Dogmov.	923	4,478	_	-	10413	965	1,0274	5,443
CHELSEA,	53	530	_	-	3	36	56	506
	27	128	-	-	9	114	$\begin{array}{c} 36 \\ 26 \stackrel{\cdot}{}_{2} \end{array}$	212
Revere,	$25^{+}_{-2}$	246	_	_	1	10		256

# ${\tt AGRICULTURAL\ PRODUCTS\ BY\ NAME-Continued.}$

CORN, DRY, AND OAT FODDER - Concluded.

COUNTIES, CITIES,	Co	nv	Di	Y	0.	AT	AGGRE	GATES
AND TOWNS.	Tons	Value	Tons	Value	Tons	Value	Tons	Value
WORCESTER.	30,17334	\$169,035	7,22214	\$58,575	9,72316	\$122,888	47,1191/8	\$350,498
Ashburnham,	12934	1,430	3512	363	13134	1,971	297	3,764
Athol,	88812	2,275 3,362 4,783	94	810	9712	1,532	1,080	4,617
Auburn,	508	3.362	1 - 1		236	2,868	744	6,230
Barre,	757.14	4.783	4781/2	3,491	33914	3,719	1,57014	11,993
Berlin,	436	1,861	20712	1,668	101	1,408	74412	4,937
Blackstone	9714	832	201,2	7,505	115	1,675	21214	2,507
Bolton,	332	2,578	208	1.550	168	1.830	738	5.958
Boylston,	670	3,174	10	160	133	1,471	813	4,80
Brookfield,	279	1,786	123	1,068	129	1,915	531	4,769
Charlton,	420	2,775	11516	1.015	3111/4	4,741	847	8,53
Clinton,	311/2	247	24	146	201/2	218	76	611
Dana,	106	730	6316	330	51	668	2201/2	1,728
Donglas,	78	699	411/2	331		1,797	244	2,827
Dudley,	423	2,127			1241/2			
Fitchburg	1 50014		194	1,580	139	1,958	756	5,66
	1,58314	11,993	$291^{1}_{2}$	3,106	274 1/2	3,808	2,14914	18,90
Garduer,	833	4,327	112	25	6312	1,077	898	5,429
Grafton,	84334	7,964	- 1		30914	3,699	1,158	11,663
Hardwick,	55412	4,325	*91/2	77	185%	2,095	74934	6,49
Harvard,	998	3,156	344	1,790	357	4,064	1,699	9,010
Holden,	461	2,512	- 1	-	287	3,193	748	5,705
Hubbardston,	37034	2,407	11634	925	12118	1,817	60858	5,149
Lancaster,	23912	1,498	283	2,280	14212	1,407	668	5,18
Leicester,	221	2,038	-	!	110	1,318	331	3,35
Leominster,	2621/2	1,888	26	224	137 16	1,570	426	3,68
Lunenburg,	966	3,248	114	1,061	174	2,453	1.254	6.76
Mendon,	132	1,338	4712	391	14914	2,173	32834	3,90
Milford,	182	2,136		_	115%	1,531	29734	3,667
Millbury,	799	5,236	!	_	159	1,877	95812	7,113
New Braintree,	904	5,083	429	3,713	23812	3,338	1,5711/2	12,13
Northborough,	59514	1,896	28416	2,195	124	1,637	1,004	5,728
Northbridge,	15434	892	254 2	2,100	5434	726	2091/2	1,618
North Brookfield.	305	2.046	115	899	227	3,174	647	6.119
Oakham	268	1,447	21214	1,677	11734	1,621	598	4,74
Oxford,	174%	1,332	9 2	63	187	2,681	3701/2	4,070
Paxton,	109	734	4	40	71	921	184	1,69
Petersham,	21234	1,580	5	60	11034	1,655	328	3,598
Phillipston	1181	1,330	- 1	00	71	893	18914	2,319
Princeton,	7711	3,970	1 1	28	24334	2,820	1,01914	5,91
D 1. 4	641		15414	1,190		1,017	873	5,79
Rutland,	24016	3,535		1,190	7712		60034	5,79
	1.10715	2,070	253		10714	1,174		
Shrewsbury,		5,367	11	81	18634	2,235	1,30514	7,68
Southborough,	8161/2	3,160	724	5,002	262	3,216	1,8021	11,37
Southbridge,	291	1,613	16412	1,517	11234	1,520	568,14	4,65
Spencer,	459	3,054	7534	594	2761/2	3,008	81114	6,65
Sterling,	1,415	4,216	31912	2,763	273	3,475	2,00712	10,45
Sturbridge,	8412	656	25	230	8412	1,119	194	2,00
Sutton,	46134	3,533	1312	132	26514	3,565	74012	7,23
Γempleton,	246	1,577	- 1	-	8612	1,163	3321/2	2,74
Upton,	30434	2,074	2732	322	12416	1,611	45634	4,00
Uxbridge,	317	2,027	13414	1,292	29634	4,225	748	7,54
Warreu,	170	1,497	50	266	94	972	314	2,73
Webster,	126	708	-	_ [	91	930	217	1,63
Westborough,	1,72734	6,410	49212	3,969	24734	2,705	2,46712	13,08
West Boylston,	4201	2,808	3 2	36	1051	1,093	529	3,93
West Brookfield.	9851	2,162	1816	109	16734	1,569	4711/	3,84
Westminster,	62334	3,123	11312	1,260	104	1,592	85114	5,97
Winchendon,	31914	2,109	3	45	76	1,275	39814	3,42
Worcester,	2,891.4	14,755		6,721	555,14	6,105	4,166	27,58
1) Unicestelli,	4,001.4	14,100	71912	الشارات	1 00074	0,100	1 4,100	41,00

#### RECAPITULATION.

THE STATE.	117,5021,	\$645,960	39,01834	\$284,605	32,842%	\$394,432	189,363 <i>7</i> s	\$1,324,997
Barnstable, Berkshire Bristol, Dukes, Essex, Franklin, Hampden, Hampshire, Middlesex, Nantucket, Norfolk,	7343 12,5863 6,9073 187 13,0181; 5,996 7,0473 3,3554 24,0523 49	4,603 54,810 50,334 1,187 69,533 32,578 33,153 19,337 128,362 76 53,413	24112 3,47412 2,12034 27113 1,98324 6,30634 5,884 5,85014 4,10134 6814 70912	1,984 25,337 17,855 2,254 15,510 36,679 42,788 37,445 31,779 538 6,135	424 2.137 2,673 243½ 2,233½ 2,324½ 1,76634 1,630¾ 6,557¼ 1,822¾	4,299 19,077 35,940 3,266 28,033 24,679 18,889 18,169 76,813 1,196 24,456	1,400 14 18,198 14 702 17,235 34 14,627 14 14,698 12 10,836 14 34,711 34 11,882	10,886 99,224 104,129 6,707 113,976 93,936 94,830 74,951 236,954 2,110 84,004
Plymouth, Suffolk,	3,014 <sup>1</sup> 1,028 <sup>1</sup>		784	. 7,726	1,113 117½	15,602 1,125	4,911½ 1,146	47,185 6,507
Suffolk, Worcester,	1,0281 30,1733		7,22214	58,575	9,723%		1,146 47,119%	6,507 350,498
			1					

<sup>\*</sup> See concluding paragraph of the Analysis.

# $\Lambda {\tt GRICULTURAL\ PRODUCTS\ BY\ NAME--Continued.}$

#### MEATS.

[The aggregate value, for the State, of beef, pork, and yeal is 96 per cent of the total value of all meats.]

Counties, Cities,	13	LEP	P	ZHO	Vi	.AL	Ageni	GATES
AND TOWNS.	Pounds	Value	Pounds	Value	Pounds	Value	Pounds	Value
BARNSTABLE.	70,679	\$5,097	250,968	\$21,030	14,646	\$1,325	0.79,293	\$27,450
Barnstable, Bourne,	23,810 1,200 = = =	1,666 110 - - -	72,023 12,846 3,200 6,250 7,600 14,680	5,428 839 320 605 752 1,034	4,555 ±20 = = 501	585 10 - - - 41	101,588 14,266 3,200 6,250 7,600 15,161	7,479 969 320 605 752 1,075
Falmouth,	4,870 - 26,275	283 	45,400 27,360 3,850 31,555 2,500	8,219 1,955 284 2,245 175	6,670 75 - 580	651 7 31	57,440 27,435 - 0,850 58,510	4,180 1,962 2×4 4,101
Fandwich,	12,274 2,750	1,012 2)1 -	24,226 14,321 12,027 4,300	1.795 1.072 877 430	575 510 710	51 47 63 -	2,500 37,075 17,581 12,737 4,300	175 2,858 1,320 940 430
BERKSHIRE.	1,603,323	\$101,057	1,821,222	\$115,850	1,045,854	\$74,151	4,470,009	\$291,658
Adams, Alford, Becket, Cheshire, Charksburg, Dalton, Egremont, Florida, Freat Barrington, Lancock, Hinsdale, Lancsborough, Lee, Lenox, Mount Washington, New Maribor ugh, North Adams, Dris, Deru, Pittslield, Richmond, Sandisfield, Savoy, Sheffield, Stockbridge, Lyringham, West Stockbridge, Washington, West Stockbridge, Williamstown, Williamstown, Williamstown,	61,504 14,523 57,639 90,603 22,218 81,525 87,559 68,945 46,502 24,965 85,223 25,160 102,733 44,565 30,227 3,849 4,566 100,066 27,220 37,332 16,580 101,715 28,525 34,681 30,136 50,286 43,519 20,187 66,618	3,261 901 0,232 5,568 1,537 5,250 2,370 4,420 2,958 1,546 4,100 2,058 11,477 2,953 2,27 205 1,066 1,212 1,066 2,446 2,446 2,150 2,150 2,17	50,983 55,466 45,919 75,167 22,145 47,376 84,665 140,827 33,443 41,539 57,137 78,264 44,372 50,955 8,957 16,492 123,768 46,516 42,755 24,710 117,540 56,346 56,350 48,915 39,046 56,350 48,915 39,046 56,350 60,757 183,560 56,256	2,075 2,132 3,421 4,325 1,346 2,918 4,420 2,137 8,463 1,040 2,914 8,691 4,890 2,847 2,769 973 8,123 2,661 1,461 9,709 8,330 4,309 2,342 2,167 2,342 2,167 3,780 2,342 2,1780 3,301 3,310 2,342 2,1780 3,305	35,552 31,437 4,753 72,537 6,440 21,442 66,151 8,047 89,150 17,505 42,939 9,243 33,447 6,875 790 9,559 45,129 10,003 9,559 45,129 36,426 36,550 16,164 122,998 51,701 13,441 4,630 14,630 12,968	2,199 1,887 395 4,486 386 386 4,279 650 2,755 1,216 1,280 9,573 2,552 367 1,925 4,925 1,92	152,429 81,426 10,5342 208,367 50,863 153,867 177,735 226,479 75,813 144,147 148,940 175,826 100,180 117,679 19,672 22,652 90,838 90,070 40,849 264,443 121,797 143,650 100,253 259,184 159,062 96,524 96,524 96,524 268,521 105,532 204,268	9,155 4,920 4,920 11,954 8,200 11,954
BRISTOL.	498,090	\$30,089	1,101,528	\$68,135	151,426	\$12,605	1,721,040	\$111,102
Acushnet, Attleborough, Berkley, Dartmouth, Dighton, Easton, Fairbaven, Fairbaven, Frectown, Hansheld, Norton, Laynham, Lethoboth, Seekonk, Somerset, Swansea, FAUNTON, Westport,	5,715 69,198 8,450 96,392 16,450 15,715 11,550 1,700 6,100 8,015 8,007 29,008 2,500 15,499 20,816 61,943 9,236 95,215	570 4,857 558 4,475 749 11.95 750 618 1,817 163 445 975 1,878 4,288 561 6,638	52,978 66,948 42,561 90,665 63,960 04,671 47,412 20,794 26,242 35,962 33,850 22,906 27,440 115,315 71,145 29,471 85,261 65,050 149,618	5,022 4,741 2,755 4,358 2,218 2,812 1,585 2,239 2,411 1,480 1,682 7,112 4,336 2,332 4,336 2,332 9,152	4,875 9,543 8,135 12,142 1,756 1,459 8,1707 1,900 4,005 1,350 4,650 8,375 195 8,533 54,674	000 954 374 707 190 68 31 427 140 	69,568 145,080 54,106 51,106 55,106 51,206 51,754 97,100 45,877 48,757 48,757 49,019 40,982 126,453 90,019 40,982 161,089	
DUKES.	57,300	\$0,724	101,061	\$6,774	15,419	\$1,275	173.7 (9)	\$11,773
Thilmark, Tottage City, Edgartown, Fay Head, Tosnold, Fisbury,	21,697 950 7,967 1,400 22,295	1,631 68 492 84 -	22,290 10,612 25,036 3,154 2,900 37,060	1,514 665 1,768 200 184 2,410	911 2,231 6,480 240 5,524	71 193 510 21 471	47,931 13,793 39,183 4,554 3,140 64,888	0,219 926 2,770 917 208 4,003

 $\label{eq:measure} \textbf{MEATS} \leftarrow \textbf{Continued.}$ 

Counties, Cities,	BE	EF	Po	rk	VE	AL	AGGRE	GATES
AND TOWNS.	Pounds	Value	Pounds	Valne	Pounds	Value	Pounds	Value
ESSEX.	583,323	\$42,617	1,162,762	\$80,489	220,214	\$20,841	1,966,299	\$143,947
Amesbury,	12,611	1,006	30,821	2,013	7,582	819	51,014	3,838
Andover,	97,294 8,395	7,996 647	67,776 29,055	$\frac{4,409}{2,895}$	5,063 785	1,425 51	170,133 38,235	13,830 3,593
Boxford,	26,450	1,774	41,417	2,804	23,786	2,235	91,653	6,813
Bradford,	33,140	2,107	28,528	1,850	12,289	1,047	73,957	5,004
Danvers,	57,820	3,973	48,862	3,372	10,084	687	116,766	8,032
Essex,	3,100	168	35,365	2.188	9,437	679	47,902	3,035
Georgetown,	34.562	2,324	44,013	2,751 2,691	13,660	1,355	92,540	6,430
HLOUCESTER,	17,100	1,240	35,198	2,691	3,375	221	55,673	4.152
Froveland,	11,797	877	28,132	1,941	6,987	689	46,916	3,597
Hamilton,	2,750 22,532	191 1,576	28,262 68,021	1,858 4,605	2,337	170	33,349 96,122	2,219 6,855
pswich,	5,000	396	74,166	5,307	5,569 2,780	674 190	81,946	5,893
LAWRENCE,	1,660	96	16,020	1,034	830	83	18,450	1,213
LYNN,		-	11,400	666	-	- 1	11,400	666
Lynnfield,	2,500	155	12,520	841	_	-	15,020	996
Manchester,	513	59	12,678	873	1,058	69	14,249	1,001
Marblehead,	2,700	210	13,649	928	1,328	113	17,677	1,251
Merrimae,	0.500	*05	20,287	1,348	7 005		20,257	1,348
Methuen,	6,500	405	76,699 21,185	4,739 + 1,485	1,605	155	84,804	5,299 2,684
Middleton, Newbury,	$9,505 \\ 63,472$	$\frac{640}{4,962}$	41,408	1,48a 4,620	6,095 32,680	559 1,889	36,785 137,560	$\frac{2,084}{11,471}$
Newburyport,	5,980	430	40.628	2,491	5,250	524	51,858	3,445
North Andover,	53,680	4,087	52,778	2,817	9,940	1,283	116,398	8,187
Peabody,	4,950	297	29,716	1,997	1,090	99	35,756	2,393
Rockport,	300	15	10,255	771	400	50	10,955	836
Rowley,			47,839	3,337	620	62	48,459	3,399
SALEM,	773	54	39,884	3,182	420	30	41,077	3,266
Salisbury,	36,110	2,673	26,973	2,412	9,208	860	72,291 7,820	5,945
Sangus,	1,800	118	6,020	370	-	-	1,125	488 74
Swampscott, : Fopsfield,	27,765	1,809	1,125 $37,726$	$\frac{74}{2,730}$	17,232	1,649	82,723	6,188
Wenham,	5,650	399	27,912	1,826	2,062	130	35,624	2,355
West Newbury, .	26,674	1,933	56,439	3,264	26,662	3,044	109,775	8,241
FRANKLIN.	2,046,291	\$149,001	2,001,591	\$127,003	339,461	\$23,361	4,387,343	\$299,365
Ashfield,	55,899	3,844	141,565	8,997	9,248	710	206,712	13,551
Bernardston,	86,083	5,594	64,614	4,862	9,499	587	160,196	11,043
Buckland,	51,237	3,616	81,371	4,915	9,493	708	142,101	9,239
Charlemont,	72,630	5,883	71,241	4,273	10,323	748	154,194	10,904
Colrain,	123,610	8,382	104,489	5,968	14,275	868	242,374	15,218
Conway	233,494	16,710	115,569	6,787	13,898	1,318	362,961	24.815
Deerfield,	248,202	20,321	197,183	15,701	12,221	1,383	457,606	37,405
Erving,	11,508 50,790	787	14,060	842	7,299 22,455	506	32,867 131,141	2,135 8,773
Fill,	332,520	3,452 24,563	57,896 77,242 60,730	$\frac{3,847}{4,514}$	30,172	1,474 1,812	439,934	30,889
Hawley,	38,645	2,871	60.730	3,631	6,700	416	106,075	6,918
Heath,	24,437	1,664	81,690	4,834	820	60	106,947	6,558
Leverett,	28,818	1,861	63,923	3,727	17,225	1,039	109,966	6,627
Leyden,	100,441	7,883	63,025	3,908	9,367	623	172,833	12,414
Monroe,	8,950	248	13,360	819	1,007	75	18,317	1.142
Montague,	93,587	7,135	74,084	4,565	10,344	622	178,015	12,322
New Salem,	18,826	1,272	62,908	3,961	2,050 37,439	182 2,225	83,784	5,415 $21,463$
Northfield, Orange,	159,211 $7,050$	10,881	136,239 64,892	8,357 5,037	15,097	1,295	332,889 87,639	6,538
Rowe,	14,963	1,038	64,892 41,745	2,692	4,006	260	60,714	3,990
Shelburne,	183,485	13,460	98,339	5,793	21,202	1,786	303,026	21,039
Shutesbury,	8,523	611	98,339 31,776	1,899	12,384	779	52,683	3,289
Sunderland,	43,440	2,724	100,769	6,002	37,801	2,248	182,010	10,974
Warwick,	15,450	1,035	38,858	2,462	8,498	600	62,806	4,097
Wendell, Whately,	12,400 27,092	807 1,853	24,105 119,918	1,489 7,121	2,701 13,937	178 859	39,206 160,947	2,474 9,833
HAMPDEN.	811,576	\$53,691	1,343,268	\$89,736	363,691	\$31,329	2,518,535	\$174,756
Agawam,	47,764	3,324	131,614	7,280	20,010	3,309	199,388	13,913
Blandford,	36,032	2,255	70,546	5,871	8,255	834	115,133	8,960
Brimfield,	25,781	1,522	99,663	8,006	435	34	125,879	9,562
Chester,	57,700	3,626	52,793	3,491	2,942	254	113,435	7,371
Chicopee,	27,765	1,501	59,178	3,569	7,710	551	94,653	5,621
Granville,	65,407	4,054	84,893	4,718	33,397	2,460	183,697	11,232
Hampden,	18,211	1,120	53,177	3,195	17,384	1,725	88,772 31,684	$\frac{6,040}{2,189}$
Holland,	4,900 $19,889$	$\frac{296}{1,620}$	22,357 30,700	1,556 2,798	4,427 6,649	337 432	57 938	1.850
LULIUNE,	43,945	3,521	55,961	4,378	17,294	1,480	57,238 117,200	4,850 9,379
		0,0-1	51,000	4,426	42,556	4,190	201,784	13,686
Longmeadow,	87.268	5.070	11.2000					
Longmeadow, Ludlow,	87,268	5,070 5,079	71,960 96,419	6.172	36,785			14,035
Longmeadow,	87,268 72,412 25,020	5,079 1,964	96,419 26,848	6,172 1,597	36,785 13,853	2,784 1,680	205,616 65,721	14,035 5,241
Longmeadow, Ludlow, Monson,	87,268 72,412	5,079	96,419	6,172	36,785	2,784	205,616	14,035

Counties, Cities,	Ве	EF	P	n:K	V	AL	AGGR	EGATES
AND TOWNS.	Pounds	Value	Pounds	Value	Pounds	Value	Pounds	Value
IIAMPDEN - Con.								
Southwick. Seringfield. Tolland. Wales. Westfield. West Springfield. Wilbraham.	24,904 28,820 28,710 2,792 111,703 16,973 36,500	\$1,509 1,590 1,563 171 8,263 1,068 2,206	48,023 63,089 25,301 19,723 156,118 50,057 50,055	\$4,420 4,207 1,411 1,275 9,422 3,171 3,128	54,677 13,994 8,364 3,286 37,565 10,570 20,832	\$3,361 1,126 513 240 2,819 929 2,019	127,601 100,403 57,375 25,801 305,386 77,600 107,387	\$9,290 6,923 3,487 1,686 20,504 5,168 7,353
HAMPSHIRE.	1,042,516	\$73,754	1,674,912	\$100,922	420,714	\$31,566	3,138,142	\$206,242
Amherst, Belchertown, Chesterfield, Cummington, Easthampton, Easthampton, Enfield, Goshen, Greenwich, Handley, Hatfield, Huntington, Middlefield, Northampton, Pelham, Plainfield, Prescott, Sonthampton, South Hadley, Ware, Westhampton, Williamsburg, Worthington,	90,934 67,964 29,236 60,830 17,918 38,395 7,250 79,027 8,350 141,265 39,900 27,146 64,881 85,200 16,202 28,675 19,248 11,940 31,730 22,600 19,851 66,410 55,515	0,306 5,177 1,850 4,163 1,265 2,640 470 7,198 503 10,275 1,655 1,601 1,233 1,753 1,233 1,233 1,544 1,233 1,544 1,544 1,347 1,347 1,354	150,765 151,250 50,132 30,523 80,884 40,101 29,740 111,920 33,816 190,618 42,552 31,130 120,836 37,716 44,977 39,310 115,327 65,070 61,561 43,679 62,003 55,271	8,353 9,315 2,900 2,577 4,590 2,492 1,556 6,613 2,050 10,518 5,005 2,659 2	53,615 58,719 6,330 6,330 8,878 6,185 6,185 75,855 15,905 1,749 4,574 5,333 16,405 5,416 17,359 8,666 41,259 32,523 5,729 11,552 6,329	3,298 4,852 744 744 308 1,756 315 5,173 1,853 200 339 137 224 443 1,102 493 1,622 2,479 3,265 3,448 844 552	295,314 277,903 85,698 115,291 104,987 100,798 41,016 206,832 61,161 320,416 185,703 71,447 71,447 78,168 78,168 78,168 78,168 75,917 105,693 135,099 116,693 139,999 139,999 119,115	17,957 19,578 5,152 7,284 6,223 6,888 2,644 18,984 4,504 21,002 8,000 4,437 7,586 14,203 4,318 4,318 4,318 5,244 8,315 8,556 4,311 8,315 8,556 4,311 8,950 7,860
MIDDLESEX.	1,085,055	\$72,264	2,088,197	\$137,595	658,165	\$64,259	3,831,417	\$274,118
Acton. Acton. Ashby. Ashland, Ashby. Ashland, Ayer. Bedford, Bedford, Belmont, Billerica. Boxborough, Burlington, Cavibrica. Carlisle. Chelmsford, Concord, Dracut. Dunstable, Everett. Framingham, Groton. Holliston. Holliston. Hopkinton, Littleton, Lincoln, Littleton, Lincoln, MalDen. MalDen. MalDen. MalDen. Marlborough, Medford, Medrose, Natick. Newton. North Reading, Pepperell. Reading, Sherborn. Shirley, SomeEnville, Stoneham, Stow. Sudbury, Townsend,	40,000  22,175 8,987 8,400 3,800 4,250 20,128 2,600 28,638 9,300 47,960 15,325 10,550 52,249 40,107 7,950 39,380 27,962 37,272 18,200 26,775	3,017 1,510 543 230 232 286 1,205 1,735 617 1,735 62,533 507 2,744 2,740 2,744 2,744 2,744 2,744 1,633 3,045 1,634 1,644	28,369 45,936 71,982 23,030 14,055 27,024 48,715 83,024 16,111 29,870 8,300 18,887 70,244 82,437 70,244 82,437 70,244 63,582 72,200 63,650 63,650 63,650 65,566 65,166 13,436 8,050 65,166 13,436 8,050 65,166 13,436 8,050 65,166 13,436 8,050 65,166 13,436 8,050 65,166 13,436 67,747 22,400 31,700 37,398 54,036 62,939 63,636 62,939 65,636	1,882 2,992 4,433 1,334 1,977 1,786 8,659 2,984 1,902 1,807 4,600 1,113 4,674 4,633 2,682 2,224 1,872 5,767 8,872 2,661 8,672 2,661 8,672 2,681 8,672 1,415 025 2,219 3,238 1,349 3,957 1,415 8,672 2,661 8,672 2,661 8,672 2,661 8,672 2,661 8,672 2,661 8,672 2,661 8,672 2,661 8,672 2,661 8,672 2,661 8,672 2,661 8,672 2,661 8,672 2,661 8,672 2,661 8,672 2,661 8,672 2,661 8,672 2,661 8,672 2,661 8,672 2,661 8,672 2,661 8,673 3,541 3,969	38,865 400 34,768 2,800 3,234 18,220 6,510 6,510 6,510 6,510 33,230 34,255 10,410 25,755 10,410 25,755 10,410 36,290 4,255 8,632 1,655 4,491 58,061 8,062 19,270 18,270 18,270 9,988 9,945	4,023 36 2,504 206 2,504 207 831 1,652 487 56 1,107 1,402 1,554 570 13 3,363 3,391 1,445 1,554 1,576 1,514 3,225 1,091 3,518 746 3,518 746 4,170 821 1,976 1,814 4,66 4,170 8,25 1,976 1,814 1,976 1	108,194 46,236 128,925 34,877 17,455 49,401 48,715 40,508 50,939 108,257 112,649 75,343 119,005 186,357 112,649 75,343 142,122 65,604 80,232 67,929 111,347 76,030 80,150 74,060 80,150 74,060 80,150 74,060 6,220 198,704 68,336 68,236 5,200 198,704 74,600 66,220 198,704 68,356 51,229 144,500 55,777 71,592 66,373 1,600 3,170 105,486 205,436 82,327 76,632	8,922 8,925 8,447 2,175 2,549 3,649 3,440 1,250 1,250 6,935 7,747 1,144 14,057 14,057 14,055 5,603 8,955 5,603 8,955 5,603 4,774 14,575 4,475 3,779 3,777 4,777 4,777 4,777 4,777 4,777 4,777 4,777 4,777 4,777 4,777 4,777 4,777 4,777 4,777 4,777 4,777 4,777 4,777 4,777

MEATS — Continued.

Counties, Cities,	ВЕ	EF	Po	r <b>k</b>	VE.	AL	AGGRE	GATES
AND TOWNS.	Pounds	Value	Pounds	Value	Pounds	Value	Pounds	Value
MIDDLESEX-Con.								
Wakefield,	12,900 2,327 29,550 32,792	\$905 142 - 2,055 1,683	14,918 52,464 1,050 23,830 64,100	\$1,018 2,759 61 2,824 4,159	2,520 15 29,927 18,065	\$207 1 3,771 1,758	30,933 54,836 1,050 83,307 114,957	\$2,130 2,902 61 8,650 7,600
Weston, Wilmington, Winchester, Woburn,	100,277 21,654	6,722 1,439 -	87,815 26,195 13,200 51,769	5,929 1,904 846 4,659	26,515 7,352 800 1,275	2,774 807 67 104	214,607 55,201 14,909 53,044	15,425 4,150 913 4,763
NANTUCKET.	10,000	\$611	22,808	\$1,982	6,785	\$568	39,590	\$3,161
Nantucket,	10,000	611	22,808	1,982	6,785	568	39,593	3,161
NORFOLK.	220,796	\$14,477	704,517	\$45,245	86,616	\$8,374	1,011,929	\$68,006
Bellingham, Braintree, Brookline, Canton, Cohasset, Doddham, Dover, Foxborough, Franklin, Holbrook, Hyde Park, Medileld, Medway, Millis, Milton, Nordolk, Norwood, Quiucy, Randolph, Sharon, Stoughton, Walpole, Wellesley, Weymouth, Wrentham,	10,196 23,150 1,000 1,000 1,200 1,200 1,200 1,200 44,226 44,226 32,571 6,862 31,119 - 7,873 - 2,200 1,850 1,850 2,660 17,785 12,310 14,823	706 1,355 50 - 143 48 655 3,118 - 2,121 442 1,893 - 552 - 127 115 185 1,150 777 1,040	28,804 15,185 21,184 50,611 7,350 52,485 32,844 20,403 56,008 5,530 2,201 24,212 22,673 29,513 35,960 60,263 32,244 9,204 12,464 64,065 15,241 12,589 26,101 16,285 31,605 45,943	1,901 1,572 1,178 8,028 412 3,058 1,913 1,382 2,286 311 124 1,927 1,493 1,802 2,205 3,306 604 861 3,306 604 1,917 1,821 1,621 1,621 1,621 1,621 1,621	4,806 2,220 3,085 350 673 5,829 150 2,639 4,870 5,005 285 720 3707 1,507 1,507 6,396 5,670 1,900 3,132 21,289	493 203 - 213 306 - 66 473 11 238 - 315 496 528 336 - 842 72 331 336 611 162 319 2,132	43,806 40,555 22,184 53,096 10,000 53,685 33,517 34,953 80,384 8,189 2,291 60,263 34,405 60,263 38,720 9,921 12,834 59,972 18,503 34,885 40,556 40,565 18,185 47,047 82,065	3,100 3,130 1,238 3,271 5,01 1,006 1,979 2,510 1,415 560 124 4,423 2,431 4,223 2,223 3,369 2,790 676 802 3,859 1,313 2,624 3,282 1,155 3,120 6,693
PLYMOUTH.	271,692	\$19,584	845,562	\$55,302	90,251	\$9,163	1,207,505	\$84,049
Abington, Bridgewater, Brockton, Carver, Duxbury, East Bridgewater, Halifax, Hanover, Hanover, Hanover, Hanosu, Hingham, Hull, Kingston, Lakeville, Marion, Marshfield, Mattapoisett, Middleborough, Pembroke, Plympoth, Plympton, Rockland, Seituate, South Abington, South Abington, South Scituate, Warcham, West Bridgewater,	600 41,999 11,955 1,450 7,650 14,571 5,029 28,150 2,900 8,255 9,285 11,514 883 49,508 1,600 9,697 6,922 5,650 2,800 4,477 3,500 12,849 15,400 1,700 13,515	36 3,041 785 95 535 1,142 349 2,104 226 674 	14,382 51,104 23,478 23,233 32,213 29,844 21,636 34,591 22,938 52,708 6,600 19,374 50,365 11,878 44,450 38,813 119,384 41,450 38,813 119,384 115,142 18,555 39,651 5,743 40,246 15,042 41,113 16,720 18,412	900 3,205 1,469 1,400 2,115 1,960 1,256 2,105 1,586 3,067 400 1,294 3,656 803 3,002 2,334 8,855 2,525 926 1,157 2,410 2,730 1,034 1,034 1,034 2,527 777 1,202	18,053 224 240 5,495 6,254 3,646 1,185 - 3,629 750 230 15,438 2,288 3,218 1,310 518 2,544 1,135 1,335 2,986 104 1,770 350 4,238	555 1,875 3 3 3 4 549 632 445 108 657 70 244 1,560 131 500 1,027 111 175 29 505	15,536 111,136 35,7-77 24,923 45,1393 45,1393 50,672 23,311 63,926 25,833 67,828 6,630 32,288 62,029 12,931 100,336 42,701 132,239 47,174 21,310 23,003 45,233 45,233 17,770 36,165	1,090 8,121 2,287 1,519 3,674 2,080 4,317 1,512 4,428 4,00 2,341 4,532 880 2,557 9,829 3,116 1,315 1,589 2,830 4,484 4,1045 3,848 917
SUFFOLK.	-	-	80,122	\$4,961	1,460	\$124	81,582	\$5,085
Boston, CHELSEA, Revere, Winthrop,	-	- - -	30,131 1,200 41,526 7,265	1,831 84 2,498 548	860 - 600	73 _ 51	30,991 1,2 0 41,526 7,865	1,904 84 2,498 599

#### MEATS — Concluded.

Counties, Cities,	Bi	LF	Pe	жк	Vi	:AL	Agene	GATES
AND TOWNS.	Pounds	Value	Pounds	Value	Pounds	Value	Pounds	Value
WORCESTER.	2,377,992	\$152,066	3,315,234	\$208,153	1,176,168	\$112,228	6,869,391	\$472,147
Ashburnham,	22,975	1,584	39,912	2,445	33,409	3,043	96,296	7,072
Athol, , , .	20,749	1,445	39,361	2,348	7,513	672	67,623	4,465
Auburn,	3,100	163	30,920	1,906	2,618	922	26,668	2.291
Barre,	145,589	9,845	91,554	5,795	61,770	6,094	295,913	21,734
Berlin,	20,085	1,270	31,407	1,916	14,730	1,481	66,222	4.667
Blackstone,	18,926	1,081	33,201	1,750	20,725	2,032	72,855	4,913
Bolton	45,250	2,682	55,421	4,351	35,950	3,623	136,624	10,656
Boylston,	15,560	701	54,687	3,292	14,430	1,153	81 677	5,179
Brookfield,	49,817	2,874	67,192	4,937	29,205	2,621	146,217	10,435
Charlton,	48,056	2,061	144,141	8,357	35,056	3,781	227,233	14,152
Ulinton,	1,300	86	4,762	342	2,005	109	8,067	627
Dana,	12,861	860	37,076	2,308	7,523	637	57,460	3,855
Douglas,	7,453	453	53,715	3,273	9,733	855	70,901	4,551
	52,675	3,415	70,663	4,442	28,561	2,733	151,899	10.640
Dudley	86,687	6,971	60,248	3,840	29,222	2,133	176,157	10,649
Fitchburg,	32,250	2,236	30,026	1.825	1,155	2,919	63,431	4,178
Gardner,			61,972					
Grafton,	64,991	4,127		3,446	6,905	610	133,868	8,183
Hardwick,	88,329	5,739	76.234	4,629	42,379	3,904	206,942	14,272
Harvard,	68,401	4,880	61,937	3,831	78,507	7,996	208,845	16,757
Holden,	16,454	1,065	53,845	3,317	30,662	2,232	100,961	6,614
Hubbardston,	44,205	3,041	74,518	4,628	31,549	3,121	150,272	10,790
Lancaster,	34,956	2,272	66,850	4,152	20,375	2,034	122,181	8,458
Leicester,	6,500	479	41,039	2,576	4,359	469	51,898	3,524
Leominster,	10,659	678	54,969	3,741	3,490	360	69,118	4,779
Lunenburg,	57,495	3,916	69,556	4,393	21,419	3,077	148,170	11,386
Mendon,	27,645	1,803	56,376	3,796	9,336	887	93,357	6,486
Milford,	6,050	361	40,066	2,501	14,945	802	61,061	3,664
Millbury,	18,433	1,135	37,845	1,972	4,855	402	61,133	3,509
New Braintree,	60,160	4,035	117,665	8,373	49,099	5,114	226,924	17,522
Northborough,	23,715	1,471	32,706	2,021	11,875	1,411	71,296	4,903
Northbridge,	8,046	490	18,650	1,165	5,662	463	32,358	2,118
North Brookfield, .	39,949	2,658	44,362	2,796	27,229	2,285	111,540	7,739
Oakham,	43,359	2,733	57,008	3,467	26,821	2,660	127,188	8,860
Oxford,	19,165	1,647	57,262	3,500	8,932	920	85,359	6,067
Paxton,	11,950	796	33,120	2,650	13,397	1,264	58,467	4.119
Petersham,	42,551	2,659	89,491	5,387	44,139	4,390	176,181	12,436
Phillipston,	26,975	1,685	31,689	2,199	9,702	967	68,365	4,851
Princeton,	139,635	9,656	41,830	2.597	27,519	2,785	208,984	15,038
Royalston,	63,914	2,511	54,908	3,376	10,949	1.005	129,771	6,892
Rutland,	41,932	2,560	60,420	3,569	21,660	2,379	127,012	8,508
Shrewsbury,	32,859	2,022	36,277	2,271	31,601	3,073	100,737	7,366
Southborough,	96,192	6,533	59,821	3,815	8,838	922	161,851	11.270
Southbridge,	26,100	1,681	40,471	2,656	11,577	1,137	78,148	5,474
Spencer,	53,687	3,483	93,973	5,684	40,602	3,838	188,262	13,005
Sterling,	61,053	3,999	77,039	4,944	11,522	1,149	149,614	10,092
Sturbridge,	37,195	2,306	57,314	3,526	18,694	1,501	113,203	7,333
Sutton,	41,363	3,110	64,811	3,967	26,073	2,376	135,247	9.453
l'empleton,	17,355	1,162	59,451	3,170	6,432	618	83,238	4,950
Upton,	19,880	1,405	41,523	2,561	10,861	1,102	72,564	5,068
Uxbridge,	21,612	1,357	65,298	4,019	14,501	1,344	101,411	6,720
Warren,	78,311	4,950	49,186	3,005	25,611	1,845	153,108	9,800
Webster,	8,890	614	23,934	1,611	2,700	251	35,524	2,476
	25,596		38,608	2,485	13,863	1,133	78,067	5,048
Westborough,		1,725						
West Boylston,	14,580	855	33,158	2,087	10,384	1,091	58,122	4,033 9,892
West Brookfield, .	63,403	3,822	53,708	3,332	31,013	2,738	148,124	
Westminster,	66,651	4,435	66,816	4,348	18,571	1,794	152,068	10,577
Winchendon,	6,650	450	37,728	2,308	1,686	162	46,061	2,920
VORCESTER,	154,833	8,930	237,179	15,696	26,236	2,294	418,248	26,920

#### RECAPITULATION.

		1							1
THE STA	TE.	10,668,941	\$718,932	16,546,752	\$1,063,180	4,570,870	\$391,169	31,786,563	\$2,173,281
		, ,	• ′	1	' '	' '	' '	' '	
Barnstable,		70,679	5,097	283,968	21,030	14,646	1.325	369,293	27,452
Berkshire.		1,603,323	101,657	1,821,222	115,850	1,045,854	74,151	4,470,599	291,658
Bristol.		453,389	30,389	1,101,528	68,138	131,426	12,605	1,721,343	111,432
Dukes, .		57,309	3,724	101,061	6,771	15,419	1,275	173,789	11,773
Essex, .		583,323	42,617	1,162,762	80,459	220,214	20,811	1,966,299	143,947
Franklin, .		2,046,291	149,001	2,001.591	127,003	339,461	23,361	4,387,343	209,365
Hampden, .		811,576	53,691	1,343,263	89,736	363,691	31,329	2,515,535	174,756
Hampshire,		1,042,516	73,751	1,671,912	100,922	420,714	31,566	3,138,142	206,242
Middlesex,		1,085,055	72,264	2,088,197	137,595	658,165	61,259	3,831,417	274,118
Nantneket.		10,000	611	22,898	1,982	6,785	568	39,593	3,161
Norfolk, .		220,796	14,477	701,517	45,215	86,616	8,371	1,011,929	68,096
Plymouth, .		271,692	19,584	845,562	55,302	90,251	9,163	1,207,505	81,049
Suffolk			_	80,122	4,961	1,460	121	81,582	5,085
Worcester,		2,377,992	152,066	3,315,231	208,153	1,176,168	112,228	6,869,394	472,447
·		' '		11					

# AGRICULTURAL PRODUCTS BY NAME—Continued. $V \to G \to T \to B \to E \to S.$

#### ASPARAGUS.

COUNTIES, CITIES, AND TOWNS.	Bunches	Value	Counties, Cities, and Towns.	Bunches	Value
DARNSTABLE.	15,938	\$1,244	FRANKLIN.	3,834	\$404
Barnstable,	753	83	Bernardston,	30	3
Dennis,	600	60	Buckland,	100	10
Eastham,	12,150	884	Colrain,	175	23
Harwich,	375 710	88 57	Conway,	$\frac{125}{230}$	6 34
Orleans,	1,500	65	Erving,	230	2
Wellfleet,	50	7	Greenfield,	497	61
			Leyden,	65	8
	į (		Montague,	640	74
BERKSHIRE.	8,326	\$1,130	Northfield,	290	32
	,	<b>4.2,</b>	Orange,	47	4
Adams,	275	70	Sunderland,	90 1,325	8 123
Alford,	30	6	Warwiek,	200	16
Dalton,	50 24	5 2			
Great Barrington,	1,413	169			
Lanesborough,	56	3	HAMPDEN.	41,060	\$3,190
Lee,	50	12			
Lenox,	892	142	Agawam,	4,537	257
North Adams,	100	10	Brimfield,	20	907
Pittsfield,	4,081	597	Chicopee,	3,510 40	297 4
Sheffield,	110	11	Holand,	$\frac{40}{2,075}$	166
Stockbridge,	1,175	96 2	Longmeadow,	65	7
Williamstown,	50	5	Ludlow,	16	1
Williamstown,	00		Monson,	580	58
			Monson,	1,300	130
BRISTOL.	52,398	\$5,226	Kussen,	11 055	1
Bittis I Oli.	02,000	φυ,υ	SPRINGFIELD,	11,855 25	894
Acuslinet,	1,682	181	Wales,	5	5 1
Attleborough,	658	78		355	34
Berkley,	197	21	West Springfield,	16,568	1,323
Dartmouth,	1,547	161	Wilbraham,	100	10
Dighton,	8,004	690			
Easton,	260 6,751	$\frac{27}{659}$			
FALL RIVER,	1,000	150	HAMPSHIRE.	27,242	\$1,940
Freetown,	126	12	A sur b sur A	0.550	10-
New Bedford,	2,200	260	Amherst,	2,572 184	195 20
Norton,	75	12	Chesterfield.	40	4
Raynham,	4,347	350	Cummington,	55	6
Rehoboth,	20	2	Easthampton,	1,293	90
Seekonk,	16,467	1,673 574	Goshen,	100	10
Swansea,	5,550 2,230	225	Greenwich,	25	. 2
Taunton,	1,284	151	Hadley,.	4,460	347
	-,		Hatfield,	320 75	30 7
			Northampton,	4,030	316
DUKES.	47	\$7	Southampton,	290	31
D G IIII S.		4.	South Hadley,	11,428	696
Cottage City,	12	2	Ware,	300	27
Tisbury,	35	5	Williamsburg,	2,070	159
	[ [				
ESSEX.	42,792	\$4,332	MIDDLESEX.	832,143	\$65,825
	215			40.755	0.440
Amesbury,	645	66	Acton,	49,157	3,448
Andover,	2,518	212	Arlington,	1,750 270	$\frac{147}{32}$
Beverly,	4,130 1,140	471 117	Ashby,	459	56 56
Bradford,	7,095	731	Ashland,	140	44
Essex,	5.585	511	Bedford,	12,520	1,022
Georgetown,	5,585 250	30	Belmont,	20,500	1,724
Georgetown,	810	103	Billerica,	525	45
Groveland,	112	13	Boxborough,	4,363	311
Haverhill,	3,510	351	Burlington,	53,490	$\frac{4,429}{3}$
Ipswich,	425	44	Carlisle,	$\frac{40}{2,830}$	259
Manchester,	500 150	53	Chelmsford,	399,921	25,581
Methuen,	3,649	302	Draeut,	360	24
Newbury,	785	68	Dunstable,	1,250	125
NEWBURYPORT,	1,725	211	Everett,	24,402	2,119
North Andover,	1,774	183	Framingham,	8,994	761
	1,700	194	Groton	3,335	277
	25	2	Holliston,	2,350 415	104
Rowley,					54
Rowley,	2,450	252	Hopkinton,		
Rowley,	2,450 100	10	Hudson,	1,570	139
Rowley,	2,450				

ASPARAGUS — Concluded.

Counties, Cities, and Towns.	Bunches	Value	COUNTIES, CITIES, AND TOWNS.	Bunches	Value
• MIDDLESEX — Con.			PLYMOUTH - Con.		
Littleton,	1,330 10,208	\$140	Wareham,	50	\$10
Lowell,	7,000	1,005 562	West Bridgewater,	2,509	294
Maynard,	1,250	105	244		
fedford,	1,050	115 782	SUFFOLK.	5,947	\$846
atick,	7,825 1,300	140	Boston,	3,827	633
EWTON,	9,775	844	Revere,	2,000	200
forth Reading,	2,843 245	294 23	Winthrop,	120	13-
eading,	980	98 98			
hirley,	2,135	200	WORCESTER.	107,507	\$10,005
OMERVILLE,	2,000 262	200	Ashburnham,	. 10	1
toneham,	450	17 43	Athol	90	8
udbury,	26,633	1,991	Auburn,	1,207	135
ewksbury,	3,755	302	Barre,	270	30
ownsend,	8,150 220	689 26	Blackstone,	41,684 3,990	3,072 452
akefield.	755	110	Bolton,	1,000	120
akefield,	3,798	521	Boylston,	4,150	414
atertown,	17,180	1,439	Brookfield,	1,820	195
ayland,	12,578 463	1,190   50	Gardner,	2,094	234 6
estord,	21,151	2,387	Grafton,	2,015	185
Tilmington,	837	108	Hardwick,	525	32
inchester,	22.729	3,966	Harvard,	1,280 386	130 24
Johnson,	19,521	2,531	Hubbardston,	50	3
			Lancaster,	811	89
NANTUCKET.	1,900	\$197	Leicester,	150	36
			Leominster,	1,535 5,212	157 479
antucket,	1,900	197	Mendon,	120	12
			Milford,	510	59
NORFOLK.	41,261	\$3,921	Millbury,	50 30	5 3
	71,-01	Q0,921	Northborough,	8,326	808
ellingham,	107	10	North Brookfield,	350	35
raintree,	1,497 1,920	134	Oxford,	40	5
notine,	925	173 118	Paxion,	40 270	5 33
ohasset,	174	17	Princeton,	550	85
edham,	8,750	796	Royalston,	82	6
over,	102 140	13 26	Rutland,	25 520	5 43
anklin,	50	8	Southborough,	545	60
edfield,	249	32	Southbridge,	615	52
edway,	4,348 5	352 1	Spencer,	15	I
illus,	6,809	570	Sturbridge,	450 100	54 14
eedham,	1,510	202	Sutton,	20	2
orwood,	7,897	757	Templeton,	50	5
nincy,	3,270 290	260 44	Upton,	357 266	36 41
haron,	220	39	Warren,	10	-11
'alpole,	420	55	Webster,	600	60
'ellesley,	1,195	146	Westborough,	4,677	402
eymouth,	478 905	62 106	West Boylston,	25 75	9
	300	100	Winchendon,	25	2
PLYMOUTH.	16,716	\$1,816	Worcester,	20,865	
bington,	913	100	RECAPITULAT	10X	
ridgewater,	597	93	1001111111		
nockton,	100 360	10 56	THE STATE.	1 107 111	\$100,116
nxbury,	166		THE STATE.	1,197,111	\$100,116
ашах,	64	25 7	Barnstable,	15,938	1,244
anover,	445	72	Berkshire,	8,326	1,130
anson,	7,682	$\frac{4}{732}$	Bristol,	52,398 47	5,226 7
ingston,	210	26	Essex,	42,792	4,382
akeville,	710	37	Franklin,	3,834	404
arshfield,	312	39	Hampden,	41,060	3,190
iddleboroughembroke,	100	20 8	Hampshire,	27,242 832,143	1,940 65,825
lymouth,	573	81	Middlesex,	1,900	197
ochester,	787	79	Norfolk,	41,261	3,921
eituate,	20	2	Plymouth,	16,716	1,516
	900 1				
onth Abington,	388 550	41 80	Suffolk,	5,947 107,507	846 10,038

# $\label{eq:agricultural products} \begin{array}{c} \text{AGRICULTURAL PRODUCTS BY NAME--Continued.} \\ \text{BEANS.} \end{array}$

Counties, Cities, and Towns.	Di	RY	STRING AN	D SHELL	Aggregate
Cocarina, Cirina, And Towns.	Bushels	Value	Bushels	Value	Value
BARNSTABLE.	1,50512	\$3,431	2,775	\$4,049	\$7,480
Barnstable,	312	656	153	227	883
Brewster,	46 37	86 74	15	23	109 74
Chathau,	23	48	29	77	125
Eastham	200	414	330	613	1,027
Falmouth,	229	450	241	121	571
Mashpee,	$\frac{292}{19\frac{1}{2}}$	539 39	726	994	1,533 39
Orleans,	41	99	22	26	125
Provincetown,	20 285	30 357	105 47	120 51	150 408
Truro,	133	279	584	878	1,157
Wellfleet	169	855 5	520	911	1,246
BERKSHIRE.	2,365%	\$4,427	6661/2	\$970	\$5,397
Adams,	48	92	3	3	95
Alford,	35	67	2	5	72
Becket,	$\frac{3012}{22}$	89 49	10	19	89 68
Clarksburg,	2112	44	15	20	64
Dalton,	19 66	48 125	21/2	3 6	51 131
Florida,	4	8	38	70	78
Great Barrington,	213½ 30½	398 61	1731/2	255 4	643 65
Hinsdale,	2315	46	ĩ	2	48
Laneshorough,	4212 139	94 163	8½ 18½	15 23	109 186
Lenox,	82	215	106	113	334
Monterey,	7214 13	145 25	8	15 40	160 65
New Ashford,	93	186	15	40	186
New Marlborough,	110	237	512	11	248
Otis,	69 45 .	200 92	40	40	240 92
Peru,	36	88	2	4	92
Richmond	200 13942	417 334	83 14	156 12	573 346
Sandisfield	50	28 73	2	2	30
Savoy,	44 143	$\frac{73}{240}$	6 21	12 33	85 273
Stockbridge,	161	113	8	9	122
Tyringham,	89 81 <sub>2</sub>	169 20	6	9	178 20
West Stockbridge,	26.12	36	2	4	40
Williamstown,	279 10	511 24	66	74 5	585 29
BRISTOL.	3,42815	\$6,601	7,509,4	\$6,626	\$13,227
Acushnet,	195	364	582	519	883
Attleborough,	180	385	321	267	652
Berkley,	100 598	206 1,202	266 2,138	272 1,757	478 2,959
Dighton,	155	304	136	125	429
Eastou,	264 195	349 389	247 284	295 286	644 675
FALL RIVER,	17	34	300	325	359
Freetown,	$\frac{176}{12334}$	279 248	270 82	218 86	$\frac{497}{334}$
New Bedford,	7734	168	326	343	511
Norton,	9012	179	30	37	216
Raynham,	87 23514	167 424	86 184	100 168	267 592
Seekonk,	266	454	1,518	1,156	1,610
Somerset,	64 289,14	127 635	24 3031/3	35 265	162 900
Taunton,	150 156	305 382	14234 269	157 215	462 597
DUKES.	42234	\$939	4101/2	\$508	\$1,447
Chilmark,	86%	203	7	9	217
Cottage City,	46 148	101 324	81½ 87	108 114	209 438
Gay Head,	5	12	- 1	-	12
Gosnold,	137	294	230	272	5 566
,		201			

# ${\tt AGRICULTURAL\ PRODUCTS\ BY\ NAME-Continued}.$

BEANS — Continued.

COUNTIES, CITIES, AND TOWNS.	101		STRING AV		Aggregate Value
	Bushels	Value	Bushels	Value	
ESSEX.	6,810-3	\$12,507	12,44612	\$11,568	\$24,405
amesbury,	. 0 274%	544	49	47	591
ndover,	461 a	\$4.0 406	1,257 566	9:14 - 536	1,783 942
everly,	25114	566	500	438	914
oxtord,	164	311	1,18812	850	1,164
radford,	1154	202	1,823	1,101	1,093
sex,	95	206	300	928	584
eorgetown,	. 319	585	21614	291	876
LOUCESTER,	$76\frac{1}{2}$	152	700	782	934
roveland,	. 97	250	1091/2	96	316
amilton,	. 158	277	14715	163	440
AVERHILL	. 573	786	850	245	981 698
swich,	26012 28	505	221 260	193 173	220
AWRENCE,	. 6	56 12	115	123	135
YNN,	2.117	190	367	420	610
rnnfield,	77	81	202	205	292
arblehead.	69	101	148	128	200
errimae,	6214	78	24	28	106
ethuen,	. 3651	693	219	183	876
iddleton,	110 %	179	190	161	340
ewbury,	110 ½ 757½	1,532	336	372	1,90.
EWBURYPORT,	. 304	610	657	701	1,31
orth Andover,	826	515	457	406	92
eabody,	. 136	228	893	950	1,17
ockport,	. 57	69	581	755	81: 47:
owley,	. 19314	381	9512	97 132	14
LEM,	. 418	831	145 9	18	849
lisbury,	2.20	207	303	222	429
ngus,	, ,	201	75	68	69
opstield,	336	605	196	162	76
enham,	17114	256	175	178	43-
est Newbury,	. 408	619	41	49	668
FRANKLIN.	4,226	\$7,543	1,277%	\$1,415	\$8,958
	00	50	1	1	51
shfield,	6014	182	42	31	213
rekland,	. 95/2 86	164	19	13	17
narlemont,	: -	-	214	5	1.
drain,	.   57	110	35	34	14-
onway,	1701/	341	14	23	369
eerfield,	. 1,371	1,556	26	31	1,58
rving,	. 41	85	2	6	91
ill,	22212	418	2211/2	148	56
reenfield,	17534	370	166	243	61
awley,	. 4	6	1	1	0.31
eath,	.   105	206	114	3	20: 35
everett,	15612	351 216	10 58½	7 85	30
eyden,	110/4	56	42	50	10
onroe,	$\begin{array}{c c}  & 110 \frac{1}{4} \\  & 28 \frac{1}{2} \\  & 212 \frac{1}{2} \end{array}$	431	70	60	49
ew Salem,	49	92	1832	27	11
orthfield,	3924	869	142	126	99
range,	. 1924	706	139	206	91
we,	. 251/2	51	3	4	5
elburne,	. 4912	88	2432	32	12
intesbury,	., 191/2	32	1	1	3:
inderland,	. 132	206	184	216	42
arwick,	. 170	375	53	55	43
endell,	11234	202 380	14	1 1	20 38
•					
HAMPDEN.	2,780	\$5,257	2,8731/2	\$3,230	\$3,51
gawam,	. 2231/2 . 36	387 65	542 1	566 2	95
landford,	. 180	348	14	22	37
landford,		193	4	4	19
rimfield,	. 101	100	285	352	52
rimfield,	. 101	168		- 1	17
rimfield,	. 101 801/2 . 79	175	-		
rimfield,	. 101 . 80½ . 79 . 76	175 148	28	24	17
rimfield, hester, hicopee, ranville, ampden, olland,	. 101 . 80½ . 79 . 76 . 93	175 148 180	28 31/2	24	17 18
rimfield,	. 101 . 80½ . 79 . 76 . 93 . 47½	175 148 180 80	28 31/2 42	24 7 62	17: 18: 14:
rimfield, hester, hieopee,	. 101 . 80½ . 79 . 76 . 93 . 47½ . 62½	175 148 180 80 149	28 31/2 42 26	24 7 62 25	17: 18: 14: 17:
rimfield, hester, hicopee, ranville, ampden, olland, olvoke, ongmeadow, udlow,	. 101 . 8032 . 79 . 76 . 93 . 4712 . 6222 . 202	175 148 180 80 149 403	28 31/2 42 26 181	24 7 62 25 187	17: 18: 14: 17: 59:
rimfield, hester, history hester, history hist	101 801/2 79 76 93 471/2 62/3 202	175 148 180 80 149 403 393	28 31/2 42 26 181	24 7 62 25 187 250	17: 18: 14: 17: 59: 64:
landford, rimfield, hester, hieopee, riranville, lampden, lolland, lolLvoke, .ongmeadow, .udlow, lonson, longomery, almer,	. 101 . 8032 . 79 . 76 . 93 . 4712 . 6222 . 202	175 148 180 80 149 403	28 31/2 42 26	24 7 62 25 187	17: 18: 14: 17: 59:

# ${\tt AGRICULTURAL\ PRODUCTS\ BY\ NAME-Continued}.$

 ${\tt BEANS--Continued}.$ 

	DR	Y	STRING AN	D SHELL	Aggregate
COUNTIES, CITIES, AND TOWNS.	Bushels	Value	Bushels	Value	Value
HAMPDEN Con					
HAMPDEN — Con.	50	\$117	23	\$26	\$143
Russell,	. 2334	46	-	-	46
PRINGFIELD,	. 3181/2	494	551	648 16	1,142 98
Folland,	4012	82 104	121/2	7	111
Vales,	. 454	973	23414	254	1,227
Westfield,	150	261	5561g	636	897
Vilbraham,	. 77%	141	78	82	223
HAMPSHIRE.	2,43514	\$4,783	1,2381/2	\$1,402	\$6,185
	01117	408	49	42	450
	. 295	559	10612	131	690 164
Chesterfield,	. 72	144	9 2	20	102
difficulty and the state of the	48 68	98 136	33	45	181
lasthampton,	100	190	21	23	213
June (city)	. 59	117	18,12	28	145 58
	. 31	57 213	20	18	231
Freenwich,	. 121½ 356	678	41	46	724
ladiey.	. 356	110	143/2	31	143
tathera,	. 25	48	- 1	-	48
	. 65½	122		421	12: 70
ORTHAMPTON,	. 85	286 130	330 6	15	149
elham,	711/2	63	2	3	6
minicia,	441/2	80	8	7	8'
rescott, · · · ·	. 78	208	55	57	26. 50.
odenim / con,	. 97	176	340	329 176	53
Vare.	. 18914	357 68	177	1.0	6
reschampton,	. 39½ 130	274	5	5	279
· Dillienie o e · E ·	130	261	-	-	26
, orthington,		A17 501	51 220	\$37,182	\$54,71
MIDDLESEX.	10,36534	\$17,534	51,320	60	45
	187	398 135	76 8,467	5,870	6,00
Imagroup, .	105	297	4612	49	34
	. 255	505	103	130	63 36
	.   101	222	139	141 104	31
Bedford,	. 124	210	3,663	2,872	2,87
Belmont,	48514	764	1,264	854	1,61
Billerica,	101	174	75	85	25
Boxborough,	471/2	96	949	673	76 55
Cambridge,		-	760 294	559 214	49
Carlisle,	. 160	282 779	478	341	1,12
Chelmstord,	. 451 238½	321	1,283	739	1,00
Concord, · · · · ·	354	693	46	75	76
Oracut,	21513	387	28	29	41 27
Everett.	. 8	16	334	257 558	1,01
Framingham,	. 176½	455 1,010	642	65	1,07
roton,	520½ 127	224	301	195	41
Holliston,	19314	372	139	154	5:
Topkinton,	6212	128	176	187	1,60
Lexington,	. 119	229	2,180½ 1,855	1,378 1,418	1,91
Lincoln, · · · ·	615	493 356	1,555	700	1,05
Littleton,		167	266	179	3-
LOWELL,	73/2	18	102	89	10
Malben,	. 96	200	120	105	30
Maynard,	. 43	116	12 144	16 129	17
Medford,	. 69	42 44	15532	147	19
Melrose, · · · · · ·	149	262	150	128	39
Natick, · · · · · ·	254	311	4,005	3,324	3,68
Newton.	. 124	237	106	112	3.
North Pauling	000	520 215	27 ½ 253	35 215	4:
North Reading,		915		212	5
North Reading,	. 108				
North Reading,	. 108 187	358	311 5314	45	
North Reading, Pepperell, Reading, Sherborn, Shirley,	. 108 187 . 269		1,797	1,291	1,29
North Reading, Pepperell, Reading, Sherborn, Sherborn, Shirley, Somerville,	108 187 269 2	358 539 3 75	1,797 482	1,291 356	1,29
North Reading, Pepperell, Pepterell, Sherborn, Shirley, Somervulle, Stoneham,	$\begin{array}{c c} & 108 \\ 187 \\ 269 \\ 2 \\ 40^{1} \\ 215 \end{array}$	358 539 3 75 362	1,797 482 162	1,291 356 210	1,29 45 5
North Reading, Peppereil, Reading, Sherborn, Shirley, Somerville, Stoneham, Stow,	. 108 . 187 . 269 . 2 . 40 <sup>1</sup> / <sub>2</sub> . 215 . 415 <sup>1</sup> / <sub>2</sub>	358 539 3 75 362 785	1,797 482 162 1,059	1,291 356 210 644	1,29 45 57 1,42 2,43
North Reading, Pepperell, Reading, Sherborn, Shirley, Somervulle, Stonehan,	. 108 187 269 2 4014 215	358 539 3 75 362	1,797 482 162	1,291 356 210	1,29 45 5

# PRODUCTS BY NAME.

# $\label{eq:agricultural products by Name-Continued.}$ BEANS—Continued.

Al market (harman and Market)	D	RY	STRING A	ND SHELL	Argregate
Counties, Cities, and Towns.	Bushels	Value	Bushels	Value	Value
MIDDLESEX — Con.					
Tyngsborough	2491 <sub>á</sub>	\$436	21	\$26	\$462
Wakefield,	104	209	141	136	345
WALTHAM,	50	100	2,118	1,858	1,091
Watertown,	300 150	265	1,461	1,291	$\frac{1,641}{765}$
Westford,	34634	1,054	862	577	1,631
Weston,	9512	97	1,090	700	797
Wilmington	179	314	228	184	498
Winchester	72 117	96 228	5,537	3,209	3,305
wowin,	411	2-7	3,388	2,441	2,669
NANTUCKET.	S5!: <u>{</u>	\$75	152	\$184	\$259
Nantucket,	3512	75	152	184	250
NORFOLK.	3,15634	\$5,322	6,375	\$6,841	\$12,163
Bellingham,	130	271	7813	62	833
Braintree,	31 4	5S 8 8	132 1,819	103 1,567	161 1,575
Canton,	17	30	15	15	45
'oliasset,	3612	82	237	188	270
Dedham,	78	149	212	81	230
Pover,	137 149 - (	276 309	107 2261 <u>4</u>	93 267	369 576
ranklin,	572	715	170	198	576 913
Iolbrook,	3	6	50	25	31
Iyde Park,	3	5	20	15	20
Iedfield,	14313 19113	294 351	73	82 83	376
lillis,	116	234	8112	4	434 238
liiton	21	39	414	299	338
cedham,	42	49	1,281	1,516	1,565
Torfolk	106	207	18	16	223
orwood	55号 16	107 26	9 468	868	116
andolph,	4134	90	6612	105	894 195
haron,	89	164	61	92	256
toughton,	24	47	74	104	151
Valpole,	9214 12914	181	39	28	219
Vellesley,	779 1291 <sub>2</sub>	271 626	166 126	157 121	428
Vrentham,	34834	727	433)4	483	747 1,160
PLYMOUTH.	3,781	\$7,656	4,14114	\$4,663	\$12,319
Abington	1714	47	7	7	54
Bridgewater,	202	520	139	154	674
arver,	561 <u>2</u> 661 <u>2</u>	97 133	143 77	129 114	226 247
Ouxbury,	180	370	120	137	507
ast Bridgewater,	101	224	451	38	262
alifax,	174	850	11412	124	474
lanover,	27 75	68 152	40 1354	68	196 531
lingham,	13314	365	71	109	474
[ull,	-	-	10	10	10
lingston,	72	121	65	82	203
akeville,	$\frac{309}{24\frac{1}{2}}$	702 52	323	440	1,142
tarion,	202	621	204	251	52 872
lattapoisett,	222	252	155	150	402
		1,627	7.54	820	2,417
fiddleborough,	775		6.5	68	256 243
fiddleborough,	69	218			
fiddleborough,	775 69 43 49	218 84	146	159	
fiddleborough, embroke, lymouth, lymouth,	43 49	218 84 100	146 67	80	180
iddleborough, embroke,	43 49 215 15	218 84 100 447 30	146 67 325 32		
tiddleborough, tembroke,	43 49 215 15 18I	218 84 100 447 30 855	146 67 325 32 191	80 290 61 189	180 746 94 544
liddleborough, embroke, lymouth, lymptou, cochester, cockland, cituate, outh Abington,	69 43 49 215 15 181 84	218 84 100 447 30 855 71	146 67 325 32 191 58	80 299 61 189 78	180 746 94 544 149
iddleborough, embroke, lymouth, lympton, ochester, ockland, cituate, outh Abington, outh Scituate,	69 43 49 215 15 181 34 165	218 84 100 447 30 355 71 364	146 67 325 32 191 58 522	80 299 61 189 78 573	150 746 94 544 149 937
tiddleborough, embroke, lymouth, lympton, cochester, lockland, cituate, outh Abington, outh Scituate, Vareham,	69 43 49 215 15 181 84	218 84 100 447 30 855 71	146 67 325 32 191 58	80 299 61 189 78	180 746 94 544 149
fiddleborough, 'embroke, 'lymouth, 'lympton, tochester, tockland, eithante, eouth Abington, onth Scituate, Varehann,	69 43 49 215 15 181 34 165 5914	218 84 100 447 30 855 71 364 78	146 67 325 32 191 58 522 69	80 299 61 189 78 573 65	180 746 94 544 149 937 143
fiddleborough, embroke, embroke, embroke, embroke, elymouth, elympton, elympton, elochester, elockland, eightness, elituate, elituate, elituate, elouth Abington, elouth Scituate, elympton, elympton, elympton, elympton, elympton, elympton, elympton, elympton, elituate, elympton, elympto	60 43 49 215 15 181 34 165 59 <sup>1</sup> / <sub>2</sub> 120	218 84 100 447 30 355 71 364 78 208	146 67 325 92 191 58 522 69 268	50 299 61 189 78 573 65 276	180 746 94 544 149 937 143 484 \$3,200
fiddleborough, embroke, embroke, elympton, tochester, tockland, cituate, outh Abington, outh Scituate, Vareham, Vest Bridgewater,  SUFFOLK.  coston, tielsea,	60 49 49 215 15 181 84 165 3917 123	218 84 100 447 30 355 71 364 78 208 \$59	146 67 325 325 327 191 58 522 69 268 5,008 4,132	\$0 290 61 189 78 573 65 276 \$3,141 2,672 43	180 746 94 544 149 937 143 484
fiddleborough, embroke, embroke, embroke, embroke, elymouth, elympton, elympton, elochester, elockland, eightness, elituate, elituate, elituate, elouth Abington, elouth Scituate, elympton, elympton, elympton, elympton, elympton, elympton, elympton, elympton, elituate, elympton, elympto	60 49 49 215 15 181 64 165 69½ 120	218 84 100 447 30 355 71 364 78 208	146 67 325 325 321 191 58 522 69 268 5,008 4,132	\$0 290 61 189 78 573 65 276 \$3,141 2,672	180 746 94 544 149 937 143 484  \$3,200

### BEANS — Concluded.

Counti		Crmrn	c	ın m				Dr	RY	STRING AN	D SHELL	Aggregate	
COUNTI	uo, '	CITIL	S, A.	(D 10	, n 22	•		Bushels	Value	Bushels	Value	Value	
	wo	RCE	STI	ER.				10,049,4	\$19,845	7,418	\$8,068	\$27,913	
Ashburnham,							.	134	263	38	40	203	
Athol,			- :				.	170	351	331/4	64	415	
Auburn, .			Ĭ.					204	262	95	124	886	
Barre,		i.		·			- 11	27612	636	8034	69	705	
Berlin.	-	· ·	i.			Ĭ.	- 1	177	355	48	49	404	
Blackstone,							. 1	152	433	99	99	532	
olton, .								280	571	73	85	656	
oviston								188	338	98	101	439	
rookfield.							. 1	214	396	101	86	452	
harlton, .							1	252	469	7	14	483	
linton.		·						3112	63	6i	73	136	
Dana,								138	265	36	98	363	
Douglas, .								79	139	241/2	19	159	
oudley, .								124	228	18	27	255	
ITCHBURG.								21613	584	655	643	1.227	
ardner.								54 ~	119	7	13	137	
rafton, .								177	358	109	119	477	
Iardwick, .		-						16014	273	8412	95	369	
Iarvard			·					472	930	270	386	1,316	
Iolden, .				-			. 1	203	405	295	288	693	
lubbardston,		Ť.						222	467	10	10	47.7	
aucaster, .			Ĭ.	· ·				270	493	41	59	552	
eicester	•	•	•	•	•	•		131	241	89	120	361	
eominster,		•		Ĭ	Ċ			194	390	156	160	550	
unenburg,	•	•	•	•	•	•	: 1	354	594	205	338	932	
Iendon, .			·	•	•	·	.	84	186	56	70	256	
filford, .	•	•	•	·	•	•	:	137	283	195	211	494	
fillbury, .	•	•	·	•	·			170	380	108	116	496	
ew Braintree,	•	•	•	•	•		- 1	1211/2	249	24	26	273	
orthborough,		•	•	•	•	•	. 1	170	323	229	216	539	
orthbridge,	•	•	•	•	•	•	- :	89	157	49	49	206	
orth Brookfie	ı.i	•	•	•	•	•	٠,۱	144	345	45	50	395	
akham, .	, ,	•	•	•	•	•	٠,	136	273	22	22	295	
xford, .	•	•	•	•	•	•	:	17436	338	20	22	360	
axton.	•	•	•	•	•	•	:	7412	137	45	53	190	
etersham,	•	•	•	•	•	•	- 1	20812	325	5012	66	391	
hillipston,	•	•	•	•	•	•	: 1	85	168	10 2	9	177	
rinceton, .	•	•	•	•	•	•	٠,	170	338	167	199	537	
ovalston.	•	•	•	•	•	•	٠,١	16014	332	301/	36	368	
utland, .	•	•	•	•	•	•		24714	501	2612	27	529	
hrewsbury,		•	•	•	•	•	: 1	\$6	177	10912	121	298	
outhborough.	•	•	•	•	•	•	: 1	166	397	51	69	466	
outhbridge,	•	•	•	•	•	•	: 1	10014	192	6	6	198	
pencer	•	•	•	•	•	•	:	201	392	80	80	47:	
terling, .	•	•	•	•	•	•	:	199	372	128	164	536	
turbridge,	•	•	•	•	•	•		267.14	534	6114	98	635	
atton	•	•	•	•	•	•	: 1	25334	488	269	308	796	
empleton,		•	•	•	•	•	.	159	338	19	20	358	
oton,	•	•	•	•	•	•		15714	308	217.14	199	507	
xbridge, .		•	•	•	•	•	- 1	23514	483	136	184	66	
Jarren.	•	•	•	•	•	•		80	160	6	11	171	
ebster,	•	•	•	•	•	•		91	110	57 14	55	163	
estborough,	•	•	•	•	•	•	•	115	196	170	158	354	
	•	•	•	•	•	•	•	201	344	263	266	610	
Test Boylston,		•	٠	•	•	•	•	79	139	2414	36	178	
est Brookfiel	ц,	•	•	•	•	•	• •	99137	507	105	127	634	
Vestminster,	٠	٠	•	•	•	•	•	22434			38	229	
Vinchendon,	٠	٠	•	•	•	•	•	8514	190	231/2			
VORCESTER,					•		.	303	560	1,74934	1,772	2,332	

### RECAPITULATION.

	TH	E S'	ГАТ	E.				51,74434	\$96,339	103,645	\$89,847	\$186,180
Barnstable,								1,50514	3,431	2,775	4,049	7,480
Berkshire, .								2,36534	4,427	6661/2	970	5,397
Bristol, .							•	3,4281/2	6,601	7,50914	6,626	13,227
Dukes, .								42234	939	41012	508	1,447
Essex								6,81012	12,837	12,44612	11,568	24,405
ranklin							. :	4,226	7,543	1,27734	1,415	8,958
Tampden,								2,780	5,287	2,87314	3,230	8,517
Iampshire,								2,43514	4,783	1,23812	1,402	6,183
Iiddlesex,		- 1						10.36534	17,534	51,320	37,182	54,710
Nautucket.						i.		3516	75	152	184	259
Vorfolk.		· ·		· ·				3,156%	5,322	6,375	6,841	12,163
Plymouth,	•	•						3,781	7,656	4,14412	4,663	12,319
Suffolk, .	•	•	·		÷	·		79	59	5,008	3,141	3,200
Vorcester,	:	:	:	:	:	÷	:	10,04914	19,845	7,448	8,063	27,913

# $\begin{tabular}{ll} \textbf{AGRICULTURAL PRODUCTS BY NAME--Continued.} \\ \textbf{CABBAGE.} \end{tabular}$

Counties, Cities, and Towns.	Heads	Value	Counties, Chies, and Towns.	Heads	Value
BARNSTABLE.	41,686	\$2,815	ESSEX - Con.		
Barnstable,	4,480	255	Beverly,	379,680	\$25,061
Bourne,	250	25	Boxford,	27,171 $12,144$	1,099 606
Dennis, Casthann, Calmouth, Harwich, Lashpee, Orleans, Provincetown, Landwich, Ornico, Cruco,	2,000 1,874	120 158	1 1 1 1 1 1 1 1 1 1 1 1 1 1 1 1 1 1 1 1	387,102	15,050
Talmouth,	6,472	413	Handers, Essex, Georgetown, GLOCEESTER, Groveland, Hamilton	105,095	5,110
Iarwich,	4,862	882	Georgetown,	13,139	537
lashpec,	250 600	25 81	GLOUGESTER,	53,200 8,691	3,057 440
Provincetown,	1,220	97	Hamilton	21,975	1,004
andwich	1,696	105	HAVERHILL,	24,476	957
Cruro,	15,172	1,006	Ipswich,	49,942	
l'ruro,	2,810	228	LAWRENCE,	17,650 48,050	857 1,852
L. L. L. CHILD II	201005	*** 007	Lynnfield,	16,240	904
BURKSHIRE.	204,925	\$15,897	Manchester,	52,291	2,257
Adams,	21,750	1,457	Marblehead,	152,100 3,500	6,797 80
	330	15	Methnen.	147,979	6,227
Beeket,	431	27	Middleton,	45,145	2,016
Theshire.	18,200 400	963 20	Newbury,	58,501	2,736
Palton.	7,500	287	NEWBURYPORT,	33,350	1,608
Egremont,	3,310	182	Penhody	58,017 227,770	2,804 10,123
lorida.	5,165	249	Rockport,	62,750	3,039
reat Barrington,	10,215 485	534 25	Rowley,	7,636	410
linsdale.	950	57	SALEM,	25,800	1,161
anesborough,	1,220	55	GLOUGESTER GROVELANDR HAMEROR HAMERITAL Ipswich LAWRENCE LYNN LYNNfield Manchester, Marblehead, Merrimae, Methienen, Middleton, Newbury, Newbury, Newbury, Newberryport, North Andover, Peabody, Rockport, Rowley, Salebil, Salisbury, Sangus, Swanpscott Topsfield, Wenham, West Newbury,	16,974 75,400	701 3,365
Mord, seeket, heshire, harksburg, halton, gremont, lorida, lreat Barrington, lancoek, linsdale, anesborough, see, senox, onterey, ont Washington,	20,862	942	Swampscott.	62,000	3,917
enox,	14,020 1,270	780   68	Topsfield,	16,931	800
Monterey	435	21	Wenham, West Newbury,	53,554	2,180
New Ashiord,	320	13	West Newbury,	29,210	1,410
New Ashford,	14,517	981			
North Adams,	18,706 1,319	1,586	FRANKLIN.	165,699	\$8,169
Otis,	\$00	99		00"	
Pittsfield.	87,681	3,721	Ashfield,	225 360	21 19
Richmond,	7,110	381	Bernardston,	5,475	225
Sandistield,	1.822	133	Buckland,	265	14
Savoy,	520 15,635	1,041	Colrain,	2,460	150
Stockbridge	3,939	316	Conway,	2,933	173
Lyringham,	10,800	472	Freing	17,725 720	660 34
Washington,	575 7,145	33	Gill.	20,350	794
West Stockbridge,	7,145	356	Greenfield,	14,705	699
Dtis,  2eru,  2eru,  2ittsfield,  Nichmond,  Sandfsfield,  Savoy,  Sheffield,  Stockbridge,  Fyringham,  Washington,  West Stockbridge,  Williamstown,  Williamstown,  Windsor,	17,650 52	1,013 3	Hawley,	145	
, industry .	1		Heath,	3,949 3,200	219 289
BRISTOL.	1,121,910	\$43,618	Levden.	1,940	10:
		(, .0,010	Monroe,	5,335	226
Acushnet,	11,967	766	Montague,	20,091	83
Attleborough,	26,020	1,573	New Salem,	500 7,174	30 35
Dartmouth.	160,251	6,201	Orange,	3,546	599
Dighton,	97,512	3,826	Rowe,	765	4
Easton,	7,211	422	Shelburne	6,024	313
Acushnet, Attleborough, Berkley, Dartmouth, Dighton, Easton, Fairhaven, Fairhaven, Freetown, Mansileld, New Bedford, Norton, Raynham, Rehoboth, Seekonk, Somerset, Swaussea, Taunton,	7,026	539	Buckland, Charlemont, Colrain, Conway, Decrifeld. Erving, Gill, Greenfield, Hawley, Heath, Leverett, Leyden, Monroe, Montague, New Salem, Northfield, Orange, Rowe, Shelburne, Sunderland, Warwick, Wendell, Whately,	34,100	1,69: 24
Freetown.	7,304	1,750 748	Wendell,	4,226 751	3
Mansfield,	4,185	216	Whately,	8,725	30
New Bedford,	14,650	726			
Norton,	1,590	183 202	HAMPDEN.	525,812	\$23,77
Reboboth	0,250 86.435	3,177	HAMIDEN.	020,312	Q40,11
Seekonk,	188,395	7,121	Agawam,	42,773	1,82
Somerset,	49,782	1,769	Blandford,	225	1
Swansea,	243,529	6,780	Brimtield,	6,05.7 3,870	91 16
Taunton,	14,293 131,270	1,283 6,104	Chester,	106,899	16 5,65
	131,210	0,104	Granville,	3,495	24
DUKES.	7,630	\$471	Hampden,	2,431	13
	,	1	Holland,	759 27,802	1,18
Chilmark,	800	60	Holyoke,	19,965	93
Cottage City,	895	53	Ludlow,	8,240	39
Edgartown,	1,914 4,021	121 237	Monson,	14,487	89
	3,021	-91	Montgomery,	510	1.01
Tisbury,			Palmer,	23,511	1,01
Tishury,	0 650 050	\$107.950		1 157	
	2,652,250	\$127,859	Russell,	1,157 1,599	8
Tishury,	2,652,250 19,500 342,196	\$127,859 900 15,685	Russell,		

CABBAGE — Continued.

Counties, Cities, and Towns.	Heads	Value	Counties, Cities, and Towns.	Heads	Value
HAMPDEN — Con.			MIDDLESEX - Con.		
Wales,	2,075	\$196	Wayland,	49,450	\$2,459
Westfield,	28,150 $135,375$	1,086 5,645	Westford,	13,336	$\frac{470}{2,430}$
Wilbraham,	3,537	164	Wilmington,	49,188 10,504	2,430 552
,	0,00.	201	Winchester,	236,380	9,570
HAMPSHIRE.	309,820	\$16,932	Woburn,	185,850	8,019
Amherst,	11,731	594	NANTUCKET.	3,788	\$153
Belchertown,	37,127	2,083		0.00	
Chesterfield,	392 340	18 31	Nantucket,	3,788	153
Easthampton,		408	i!		
Enfield,	3,930	198	NORFOLK.	627,615	\$31,814
Goslien,	2,385 9,920	236 409	Braintree,	5,131	270
Grenwich,	2,830	125	Brookline,	68,533	3,500
ladley,	47,676	2,967	Canton,	18,140	1,390
latfield,	52,480	2,669	Cohasset,	5,415 76,830	$\frac{274}{3,894}$
Huntington, Middlefield, Northampton	1,279 2,500	67 175	Dedham,	22,950	1,125
NORTHAMPTON	26,800	981	Foxborough,	12,111	581
l'elham.	3,090	74	Franklin,	39,772	2,029
Plainfield,	560 17,850	1,585	Holbrook,	9,300 4,100	390 248
Southampton	3,720	176	Medfield,	2,423	136
Southampton,	44,846	2,182	Medway,	12,228	717
Ware,	24,185	1,528	Millis,	4,260	209
Westhampton,	1,870 5,855	99 268	Militon,	19,255 56,060	$\frac{1,122}{3,162}$
Worthington,	150	12	Needham,	22,028	488
, , , , , , , , , , , , , , , , , , , ,			Norwood,	10,350	730
MIDDI BODA	0.015.045	2707 423	Qnincy,	102,400	$\frac{4,600}{872}$
MIDDLESEX.	3,815,847	\$181,462	Randolph,	18,259 32,142	1,077
\cton,	10,355	488	Stoughton,	8,050	430
Arlington,	545,400	30,418	Walpole,	21,772	1,314
Ashby,	9,495 36,468	456 1,118		$\frac{4,269}{33,005}$	346 1,913
Ashland,	1,059	82	Weymouth,	18,832	997
Bedford,	13,980	746	, , , , , , , , , , , , , , , , , , , ,		
Belmont,	259,900	14,984	DI MINORITA	915 900	A17 00 I
Billerica,	120,541 8,325	4,733 369	PLYMOUTH.	315,390	\$17,294
Burlington,	138,100	5,423	Abington,	8,148	435
Jambridge,	44,200	1,960	Bridgewater,	10,024	661
Carlisle,	3,502	. 133	Brockton,	19,310 920	1,078 73
Chelmsford,	26,652 15,400	965 842	Carver,	2,509	181
Dracut,	368,330	16,522	East Bridgewater,	3,605	237
Dunstable,	7,555	285	Halifax,	6,632	289
Everett,	76,700 59,037	3,665 3,439	Hanover,	5,250 8,004	24 <b>4</b> 335
Groton,	23,594	1,218	Hingham,	16,116	1,327
Iolliston,	18,105	1,142	Kingstou,	2,150	179
Topkinton,	19,973	829	li Lakeville	31,667	1,639 $24$
Indson,	8,650 209,900	407 9,188	Marion, Marshfield, Mattapoisett, Middleborough, Pembroke, Plymouth, Plympton,	435 6,780	439
incoln,	33,775	1,805	Mattapoisett,	7,942	294
Littleton,	7,372	460	Middleborough,	39,540	2,059
OWELL,	211,840	11,139	Pembroke,	1,496	78 319
Malden,	3,600 39,950	207 1,879	Plymouth,	4,864 700	60
Maynard	4,500	254	Rochester,	5,579	262
dedford,	15,640	496	Rockland, :	900	59
Iclrose,	16,098	905	Scituate,	69,316 3,900	$\frac{3,616}{169}$
Natick,	9,000 144,811	612 6,697	South Abington,	32,608	2,053
Newton,	8,100	435	Wareham,	3,928	294
Pepperell,	8,385	395	West Bridgewater,	23,067	890
Reading,	29,381	1,275			
Sherborn,	9,111 2,206	427 95	SUFFOLK.	414,483	\$20,631
SOMERVILLE,	51,000	2,570	Boston,	142,550	6,123
Stoneham,	21,725	1,330	CHELSEA,	800	40
Stow,	8,954	3,893	Revere,	243,083	13,006
Sudbury,	59,731 373,445	14,356	Winthrop,	28,050	1,462
l'ownsend,	3,395	206		1 000 100	****
Tyngsborough,	9,311	301	WORCESTER.	1,202,932	\$65,601
Wakefield,	14,386 51,202	862 2,885	Ashburnham,	3,306	213
Watertown,	108,700	4,868		1,472	76
		.,	II I		

 ${\bf CABBAGE -- Concluded}.$ 

COUNTIES, CITIES, AND TO	WNS.	Heads	Value	Counties, Cities	s, and '	rowns.	Heads	Value
WORCESTER - Con				WORCEST	ER – C	Con.		
Auburn,		110,610	\$5,164	Southborough,			33,665	\$1,13
Barre,		2,773	187	Southbridge,			15,650	1,010
Berlin,		11,755	606	Spencer, .				1,31
Blackstone,		28,837	1,743	Sterling, .			11,302	649
Bolton.	.	13,325	504	Sturbridge,			12,771	55
Boylston,	- :	4,540	303				34,667	1.69
Brookfield,	.	12,070	801				39,551	1.79
Charlton,		12,434	775				23,759	1,03
Clinton,	٠,	7,650	421	Uxbridge,			25,462	1,098
Dana,		12,430	\$76	Warren,			7,575	36
Pouglas,	•	2,405	91	Webster,			18,855	1,65
Dudley,	:	13,405	729	Westborough,			27,199	1,300
Sitcheurg,	:	55,035	3,192	West Boylston.			11,998	63
Gardner,	.	3,100	212	West Brookfield,			13,223	50
Frafton,	•	52,970	4.122	Westminster.			10,102	61
Iardwick,	•	4,983	290				2,727	20
Iardwick,	•	10,880	628	Worcester,	: :		135,068	8,56
Intervard,	•	35,025	1,871	WORCESTER, .	•		155,005	0,00
							1	
Inbbardston,	• 1	6,705	503	l .				
ancaster,	•	15,948	954	19	ECAP	ITULA	TION	
eicester,	•	17,395	1,057	1	1130111	110111	11011.	
zeominster,		46,958	2,511					
unenburg,	•	23,542	1,318	mun or	n . mm		31 100 01F	
Iendon,	•	15,822	816	THE ST	TATE.		11,499,817	\$556,51
lilford,	.	42,454	1,459					
lillbury,	.	43,975	2,647	Barnstable,			41,686	2,84
New Braintree,		1,280	80	Berkshire,			294,925	15,89
Vorthborough,	.	30,955	1,761				1,121,910	43,61
Vorthbridge,		8,614	473				7,630	47
Vorth Brookfield,	. [	3,875	243	Essex,			2,652,250	127,85
Dakham,	.	485	26	Franklin,			165,699	8,16
Oxford,	. 1	11,773	519	Hampden,				23,77
axton,		4.030	208	Hampshire, .			309,820	16,93
etersham,	- 1	5,074	289					181,46
hillipston,	- 11	46,197	1,825					151,10
rinceton,		4,280	337				627,615	31.81
Royalston,	.	2,438	136	Plymouth				17,29
	٠,	4,606	214	Suffolk.			414,483	20,63
	.	27,520	1,268	Worcester, .			1,202,932	65,60
hrewsbury,	•	0200	1,000	i wordester,	•		كەن50ركان ر1	05,00

### CARROTS.

Counties, Cities, and Towns	Bushels	Value	Counties, Cities, and Towns	Bushels	Value
BARNSTABLE.	5,332	\$2,224	BERKSHIRE - Con.		
Barnstable, Bourne, Chatham, Dennis, Eastham, Falmouth, Harwich, Orleans, Provincetown, Sandwich, Truro, Welkileet, Yarmouth,	991 102 205 718 1,671 496 20 6 162 20 162 20 162 210	327 4 60 111 333 632 306 10 3 58 181 99 100	Mount Washington, New Ashford, New Marlborough, North Adams, Otis, Pern, Pittsfield, Richmond, Sandisfield, Savoy, Sheffield, Stockbridge, Tyringham, Washington,	12 280 910 87 71 77 3,025 609 ½ 634 197 308 860 15	\$5 84 389 89 36 32 1,203 194 253 70 118 297 6
BERKSHIRE.	16,095	\$6,439	Williamstown,	1,788 249	453 85
Adams,	1,025 606 250	456 236 115	BRISTOL.	14,483	<b>\$4,5</b> 12
Clarksburg, Dalton, Egremont, Florida, Great Barrington, Hancock, Hinsdale, Lanesborough, Lee.	30 89 45 524 1,421 1701/2 40 488 289	12 38 14 213 629 60 14 196 187	Acushnet, Attleborough, Berkley, Dartmouth, Dighton, Easton, Fairhaven, FALL RIVER, Freetown,	495 689 117 3,435 188 232 3,228 430 1614	197 121 47 1,322 52 73 838 175
Lenox,	. 1,667 285	825 109	Mansfield,	67 444	$\frac{29}{210}$

# ${\tt AGRICULTURAL\ PRODUCTS\ BY\ NAME-Continued}.$

CARROTS — Continued.

Counties	, Citi	ES,	AND	Tow	NS.	Bushels	Value	Counties, Cities, and Towns.	Bushels	Value
BR	ISTO	L-	- Cor	1.	_			HAMPDEN.	10,07612	\$4,685
Norton,						673/2	\$35	Agawam,	4111/2	199
Raynham,			•			76	30	Blandford,	375	153
Rehoboth,	•		•	•	٠	280	44	Brimfield,	79	34
Seekonk, Somerset,	•	•	•	•	•	1,532 357	310 95	Chester,	412	173
wansea.	:	:	:	:	:	1,894	640	Granville,	1,352½ 50	$\frac{578}{24}$
CAUNTON,						140	45	Hampden,	119	45
Westport,						700	182	Holland,	30	15
								HOLYOKE,	702	277
	DUI	KES	3.			1,984	\$653	Longmeadow,	341	157
							-	Monson,	274 804	122 411
hilmark,	•	•	•	•	٠	65	32	Montgomery,	6	2
Cottage Cit Edgartown	у,	•	•	•	•	491 731	184 224	Palmer,	85	27
Josnold,	, .	•	•	•	:	2	1	Russell,	8	4
l'isbury,	:	:	:	:	:	695	212	Southwick,	873/2	19
,								SPRINGFIELD,	2,228 103	1,096
	ESS	EX				100,805	\$25,307	Wales,	52	50 35
	1300		•			190,000	420,000	Westfield,	554	208
Amesbury,						1,554	504	West Springfield,	1,886	996
Andover,				•	•	3,152	1,205	Wilbraham,	167	60
Beverly,	•			٠	•	3,672	1,122		]	
Boxford, Bradford,	•		•	•	•	207 1,833	91 646	HAMPSHIRE.	7,979	\$3,369
Danvers,		:	:	:		28,904	6,053	mant Silike.	1,515	фо,оо9
lssex,			:	:	·	63	17	Amherst,	1,120	429
deorgetow						836	289	Belchertown,	226	127
LOUCESTE		•				414	146	Chesterfield,	22	9
troveland,	•	٠	•	•	•	109 605	49 205	Cummington,	184	60
Iamilton, Laverhili	•	•	•	•	•	785	321	Enfield,	370 199	136 96
pswich,	·, ·	:	:	:	:	831	346	Goshen,	524	270
AWRENCE	, .					316	158	Granby,	18	12
YNN,						560	150	Greenwich,	452	212
ynntield,			•	•	• ,	115	60	Hadley,	1,048	281
fanchester			•	•	•	341 4,763	139 1,350	Hatfield,	8 15	5 7
Aarbiehead Jerrimae,		•	•	•	٠	205	79	Middlefield,	250	80
dethuen,	:	:	•	:	. :	2,226	698	NORTHAMPTON,	1,092	497
liddleton,	·	Ċ		·		914	245	Pelham,	32	13
lewbury,						8,052	1,782	Plainfield,	158	62
YEWBURYF			•	•	٠	1,753	418	Prescott,	6	3
North And	over,	•	•	٠		832	$729 \\ 5,492$	South Hadley,	902 555	545 173
Peabody, Rockport,	•	•	•	•	•	27,198 2,520	779	Ware,	300	165
Rowley,	:	:	·	:	·	385	139	Westhampton,	77	20
ALEM, .						1,925	411	Williamsburg,	16	5
lalisbury,					•	38\$	130	Worthington,	405	162
augus,	. •	•	•	•	•	2,055	542		1	
Swampscot Popsfield,	ι,	•	•	•	٠	1,375 497	314 195	MIDDLESEX.	53,963	\$21,425
Venham,	:	:	:	:	:	183	50			<b>4-1,12</b> 0
Vest Newl	oury,					1,237	453	Acton,	51	19
	• '					1		Arlington,	9,203	3,852
	D 4 37	777	TNT			11044	04.550	Ashby,	19 261	9 109
F	RAN	KL.	TTA •			11,044	\$4,578	Ashland,	261 84	109 35
shfield,						153	57	Bedford,	64	32
Bernardsto:	n,				:	36½	19	Belmont,	3,260	1,542
harlemont						14	7	Billerica,	178	118
olrain,		٠			•	27	9	Boxborough,	5 105	27
Conway,	•	٠	٠	•	•	82 217	29 82	Burlington,	5,105 22	1,613 10
Deerfield, Erving, .	•	•	•	•		10	8	Chelmsford,	268	99
dill.	:	:	:	:	:	128	64	Concord,	1,716	533
reenfield,						218	118	Draeut,	175	78
Iawley,						35	11	Dunstable,	87	39
Ieath, .		٠	•		•	514	206	Everett,	530	178
everett,	•	•	•	•	•	49 115	22 77	Framingham,	1,721 583	776 162
∠eyden, Ionroe,	•	•	•	•		185	72	Groton,	199	88
Iontagne,	•	:	:	:		448	213	Hopkinton,	189	92
Vew Salem	, .					115	51	Hndson,	168	83
Northfield,						81	42	Lexington,	1,027	326
Orange,		•	•	•	•	3031/2	302	Lincoln,	451 6	176 3
Rowe, .		•	•	•	٠	135	61 67	Littleton,	1,189	234
Shelburne, Shutesbury		•	•	•	:	155 157	59	MALDEN,	140	70
Sunderland	, •	:	:	:		7,188	2,770	Marlborough,	1,273	524
Warwick,					·	148	2,770 77	Maynard,	12	7
Wendell,			•			330	104	Medford,	1,197 124	505 51
Whately,						200	51	Melrose,	124 1	al

CARROTS — Concluded.

Counties, Cities, and Towns.	Bushels	Value	Counties, Cities, and Towns.	Bushels	Value
MIDDLESEX — Con.			SUFFOLK.	5,812	\$2,16
Natick,	415	\$158	Boston,	4,367	1,60
NEWTON,	4,750	1,642	Revere,	1,430	55
North Reading,	30	10	Winthrop,	15	10
Pepperell,	39 1,084	$\frac{14}{382}$	WORCESTER.	20.00017	611.70
Sherborn,	236	177		36,9084	\$14,76
Shirley,	63	40	Ashburnham,	176	7.9
SOMERVILL	830	415	Athol,	$\frac{146}{529}$	7.
Stoucham,	601	222	Barre	1,460	24 49.
stow,	$\frac{17}{205}$	9	Barre,	233	11
Sudbury,	1,512	97 649	Blackstone,	461	247
Cownsend,	1,692	466	Bolton,	2,359	555
lyngsborough,	101	38	Boylston,	365 758	16 36
Vakefield,	435	182	Charlton,	1	50
VALTHAM,	979	456	Clinton,	28	1
Vaterîown,	3,320 1,876	1,308 873	Dana,	137	55
Vestford,	310	130	Douglas,	1191/2	ō;
Veston,	1,445	538	Dudley,	75	36
Vilmington,	138	68	Gardner,	1,094 174	55; 6:
Vinchester,	1,594	587	Grafton,	203	97
Voburn,	2,949	1,574	Hardwick,	40312	183
AT A STORE CHARGO	000	100	Harvard,	115	49
NANTUCKET.	286	\$99	Holden,	637	201
Vantucket,	286	99	Hubbardston,	$\frac{38912}{2,486}$	16 1,00
			Leicester,	626	340
NORFOLK.	$24,598\frac{1}{2}$	\$9,047	Leominster,	1,329	557
Bellingham,	202	sa	Lunenburg,	653	31
Braintree,	1,836	360	Mendon,	805 430	18
Brookline,	3,413	1,331	Millbary,	717	$\frac{213}{241}$
anton,	419	159	New Braintree,	90	2.
Cohasset,	235 407	100 138	Northborough,	108	55
Pover,	4,319	1,461	Northbridge,	76	33
'oxborough,	185	72	North Brookfield,	222	90
ranklin,	626	249	Oxford,	63 52	2- 27
Iolbrook,	175	75	Paxton,	423	187
Iyde Park,	200 190	50 88	Petersham,	176	117
ledway,	160	61	Phillipston,	390	187
fillis,	6	3	Princeton,	507	17:
lilton,	3,474	1,558	Royalston,	48 428	25 200
leedham,	2,109	720	Shrewsbury,	555	217
Torfolk,	148 11	66 4	Southborough,	478	159
uiney,	3,589	1,284	Southbridge,	257	128
andolph,	14	9	Spencer,	316	16
haron,	72	36	Sturbridge,	686 1903 <u>4</u>	196 8-
toughton,	24	12	Sutton,	512	23
Valpole,	710 1,144	278 470	Templeton	169	7:
Veymouth,	543	206	Upton	2491/	99
Vrentham,	3871/2	174	Uxbridge,	992 27	347
			Warren, Webster,	61	36
PLYMOUTH.	9,12912	\$3,345	Westborough,	1,254	411
binatan			West Boyleton,	2,85812	1,331
Abington,	353 1,084½	$\frac{165}{226}$	West Brookfield,	34	1:
BROCKTON,	232	104	Westminster,	1,216%	454 8
Ouxbury,	255	125	Winchendon,	8,00S	2,93
Last Bridgewater,	31	12		0,000	4,000
Ialifax,	20	10	DEG L DIMITY : MY	037	
Ianover,	6 36	3 23	RECAPITULATI	ON.	
lingham,	1,671	548	(DIVID		
Lingston,	484	236	THE STATE.	298,49534	\$102,646
akeville,	181	80	Barnstable,	5,332	2,224
farion,	27	8	Berkshire,	16,095	6,439
farshfield,	1,352 8281 <sub>2</sub>	523 315	Bristol,	14,483	4,542
Iddleborough,	369	161	Dukes,	1,984 100,805	658 25,307
embroke,	651/2	32	Franklin,	11,044	4,578
lymouth,	101	63	Hampden,	10,07632	4,687
lympton,	15	4	Hampshire,	7,979	3,369
Rochester,	75	32	Middlesex,	53,963	21,425
Coekland,	52 431	188		256	9,047
outh Scituate,	265	101	Plymouth,	$24,598\frac{1}{2}$ $9,129\frac{1}{2}$	3,34
			62 66 13	21.20 2	0,010
Vareham,	185	74	Suffolk,	5,812	2,168

# $\label{eq:agricultural products} \begin{array}{c} \text{AGRICULTURAL PRODUCTS BY NAME--Continued.} \\ \\ \text{CELERY.} \end{array}$

COUNTIES, CIT	ies, A	SD To	owns.	Bunches	Value	Counties, Cities, and Towns.	Bunches	Value
BARNS	TAB	LE.		575	\$62	ESSEX - Con.		
Eastham, . Falmouth, .	:	:	: :	50 100	8 10	Topsfield,	250 920	\$25 160
Wellfleet, .		•		425	64	77.	1	
BERK	SHIR	E.		49,329	\$3,293	FRANKLIN.	87,323	\$2,498
Adams				10,800	435	Bernardston,	225 750	25 39
Becket Egremont, .		:	: :	50	5	Colrain	100 160	10
Great Barringto	n,	:	: :	350 3,523	21 439	Conway Deerfield, Erving. Gill, Greenfield,	1,260	81
Lee,	•			1,053	77	Gill.	100 1,232	10
Monterey, .	:	:	: :	12,942 100	948 18	Greenfield,	6,581	340
Mount Washing New Marlborou	ton,			90 325	9 26	Leyden, Montagne, New Salem, Northfield, Orange, Shelburne	1,420	110
North Adams,	gn,	:	: :	4,700	162	New Salem,	20 300	43
Pittsfield, . Riehmond, .	•			7,825 100	535 5	Orange,	50	5
Sandistield, .	:	:	: :	172	10	Shelburne,	500 1,675	50 109
Shellield, . Stockbridge.	:	:	: :	524 1,900	25 226	Warwick,	5,100	157
Tyringham, .	:	:	: :	300	15	Whately,	. 17,800	1,435
Washington, West Stockbrid	ge.	:		1,200 1,950	60 <b>1</b> 33			
Great Barringte Lee, Lenox, Monterey, Mount Washing New Marlborou North Adams, Pittsfield, Riehmond, Sandistield, Sheflield, Stockbridge, Tyringham, Washington, West Stockbrid Williamstown,	•	•	: :	1,425	144	HAMPDEN.	49,736	\$4,822
						Agawam,	749 85	70
BRI	STOL	•		130,882	\$8,326	Chicopee,	9,701	685
Attleborough,				225	32	Granville,	240 350	17 22
Berkley,				6,800	545	HOLYOKE, Longmeadow,	. 530	28
Dighton, .	:	:	: :	1,350 660	47 41	Monson, Palmer, Springfield,	80 700	8 64
Fairhaven, .	•	•		2,400	510	SPRINGFIELD,	24,780	2,793
Fall River, Freetown, .	:	:		8,000 200	500 16	Westneid	2,765 9,720	244 880
Mansfield,	•			150	12	West Springfield, Wilbraham,	36	2
New Bedford	, .	:		64,200 300	2,898 30			
Attleborough, Berkley, Dartmouth, Dighton, Fairhaven, Farle River, Freetown, Mansfield, New Bedford Norton, Rehoboth, Seekonk, Somerset, Swansea,		•		120	10	HAMPSHIRE.	9,589	\$1,012
Somerset, .	:	:	: :	3,225 185	214 18			
Swansea, .		•		23,122	1,817	Amherst,	2,600	220 49
TAUNTON, . Westport, .		:	: :	300 19,645	43   1,593	Goshen,	445	36
						Granby, Hadley,	1,150 390	178 34
DП	KES.			310	\$33	llatfield,	790 12	95 1
	KLEG.			[ ]	-	NORTHAMPTON,	2,200	220
Cottage City, Tisbury,	•	٠		200 110	20 13	Pelham,	20 110	12
incury, .	•	•	• •	110	10	Southampton, South Hadley,	100	11
TOO	SEX.			700.054	A= 040	South Hadley,     Ware,	472 500	34 90
	EA.			100,054	\$7,849	Westhampton,	100	10
Amesbury, .	•			625	37 313	Worthington,	300	20
Beverly, .	:	:	: :		714			
Andover, Beverly, Boxford, Bradford, Danvers, Georgetown, GLOUCESTER, Groveland, HAYERBILL.	•	•	• •	1,750 $2.450$	117 169	MIDDLESEX.	1,769,408	\$106,091
Danvers, .		:	: :	19,726	1,354	Acton,	3,208	137
Georgetown,	•	•	: :	356 4,000	35 390	Arlington,	841,866 450	46,767 30
Groveland, .	:	:	: :	150			10,090	410
Haverhill, . Ipswich, .	•	•		85 594	5 57	Bedford, Belmont,	400 413,388	32 25,064
LAWRENCE, .	:	:	: :	1,900	166	Billerica,	1,470	132
LYNN,	•	•		5,900 9,400	500 853	Burlington,	0.000	3,762 1,533
Manchester	:	:	: :	2,200	187	Cambridge,	4,350	367
Marblehead, .		•		72 19,994	1,009	Concord,	1,700 600	98 60
Marblehead, . Merrimae, .		:	: :	100	1,059	Draeut,	45	6
Marblehead, . Merrimae, . Methuen, . Middleton, .	:			10	1 128	Everett,	9,604 7,192	585 <b>5</b> 18
Marbiehead, . Merrimac, . Methuen, . Middleton, . Newbury, .	:					Framingham,	4,192	
Marblehead, . Merrimae, . Methuen, . Middleton, . Newbury, . Newburyport, North Andover,		:		$\frac{1,150}{3,432}$	273	Groton,	2,455	206
Manchester. Marblehead, Merrimac, Methuen, Middleton, Newbury, Newbury, North Andover, Peabody,		:	: :	3,432 4,290	273 461	Groton,	250	27
Marblehead, . Merrimae, . Methuen, . Middleton, . Newbury, . Newburyport, North Andover,			: :	3,432	273	Groton,	250 1,600	

CELERY — Concluded.

Counties, Cities, and Towns.	Bunches	Value	COUNTIES, CITIES, AND TOWNS.	Bunches	Value
MHDDLESEX - Con.			SUFFOLK.	119,637	\$8,70
Lincolu,	. 507	\$26	Boston,	22,347	2,35
	225 12,910	1,151	Revere,	97,140	6,57
darlborough,	5,075	403	Windirop,	150	1
laynard,	1,060	155			
fedford,	13,960	836	WORCESTER.	85,887	\$6,45
F	29,032 1,875	2,390 173	Auburn,	15,700	*2
YEWTON,		1,121	Barre,	675	i ii
North Reading,	. 12	1	Berlin,	3:10	2
epperell,	200	20	Bolton,	12	1
Reading,	3,615 200	$\frac{201}{24}$	Brookfield,	5,500 $125$	14
hirley,		14	Clinton,	400	40
OMERVILLE,	80,625	5,032	Dana,	340	2
toneham,	22,200	1,170	Douglas,	130	1
tow,	30 4.600	$\frac{3}{150}$	Dudley,	3,913	38
'ewksbury,	7,400	528	Gardner,	360	31
Vakefield,	820	75	Grafton,	2,415	19:
VALTHAM,	14,680	968	Hardwick,	Iu5	1:
Vatertown,	44,000 690	2,184 60	Harvard,	100 610	10
Vestford,	300	38	Hubbardston,	60	4
Veston,	1,000	70	Lancaster,	1,850	15
Vilmington,	584	69	Leicester,	1.208	11
Vinehester,		6,442	Leominster,	5,196	459
Voburn,	21,255	1,699	Lunenburg,	1,030 980	8:
NANTUCKET.	150	\$13	Milford,	600	71
MANICCKEI.	150	\$19	Millbury,	573	6:
Tantucket,	150	13	Northborough,	700	1
			Northbridge,	14 4,000	33
NORFOLK.	65,786	\$3,693	Oxford,	315	30
w			Petersham,	100	6
Bellingham,	100 250	. 8	Princeton,	192	37
rookline,	44,660	$\frac{25}{1,871}$	Royalston,	15 10	1
anton,	225	25	Shrewsbury,	750	120
edham,		341	Southborough,	500	3.
oxborough,	550 30	65 4	Southbridge,	2,000	100
rankiin,	1,100	65	Sterling,	1,450 750	6:
ledfield,	450	18	Sturbridge,	300	1
lillis,	6,030	1	Sutton,	36	1
lilton,		603 100	Templeton,	150	13:
forwood,	490	54	Upton, Uxbridge,	3,269 74	10.
andolph, , ,	120	13	Warren,	300	141
haron,	525	43	Webster,	5,400	250
toughton,	355 100	32 12	Westborough,	320 10	2
Vellesley,	1,500	90	West Boyiston,	60	
Veymouth,	3,740	277	Winchendon,	500	41
Trentham,	515	46	Worcester,	22,395	1,96
PLYMOUTH.	22,291	<b>\$1,</b> 980	DIO COMPANY	.037	
bington,	65	11	RECAPITULATI	.ON.	
ridgewater,		$\frac{20}{250}$	THE CTATE	0.110.05*	5151 07
uxbury	3,400 760	250 70	THE STATE.	2,440,957	\$154,879
alifax,	40	5	Barnstable,	57.5	S.
anover,	100	12	Berkshire,	49,329	3,290
lanson,	125 68	12	Bristol,	130,882 310	8,324
ingston,	770	104	Dukes,	100,054	7,84:
akeville,	450	4.5	Franklin,	97,828	2,49
larsbfield,	1,800	250	Hampden,	49,736	4,825
lattapoisett,	256	22	Hampshire,	9,580	1,01:
liddfeborough,	1 1000 1	344 20	Middlesex,	1,769,408 150	106,091
Rockland,	775	79	Nantucket,	65,786	3,69.
outh Scituate,		35	Plymouth,	22,291	1,980
Vareham,	8,092	6S9	Suffolk,	119,637 85,887	8,737 6,150

# AGRICULTURAL PRODUCTS BY NAME — Continued. GREEN CORN.

	CITIES,	AND T	own	s.	Bushels	Value	Counties, Cities, and Towns.	Bushels	Value
BAI	RNSTA	BLE.			2,227	\$2,566	ESSEX - Con.		
Barnstable,					279	248	Beverly,	4,382	\$2,382
Bourne,					132	131	Boxford,	994	568
Dennis, .					40	16	Bradford,	1,300	829
Eastham, Falmouth,		•	•		134 281	$\frac{245}{281}$	Danvers,	3,529	2,021
Harwich,	: :	•	:	:	585	733	Georgetown,	1,420 900	933 449
Orleans,		:		.	16	7	GLOUCESTER,	2,719	1,606
Provincetow				.	51	74	Groveland,	597	612
Sandwich,				.	107	101	Hamilton,	279	233
Truro, .		•		•	370	352	HAVERHILL,	1,595	949
Wellfleet,		•	•	٠	232	378	Ipswich,	633 1,001	* 502
					1		LYNN,	1,797	1,041
BE	RKSHI	RE.		- 1	11,594	\$7,382		1,334	906
A . 3				ı	07.7	7.50	Lynnfield,	269	306
Adams, .		•	•		217	159	Marblehead,	939	661
Alford, . Becket, .			•	.	25 27	15 16	Merrimae,	2,\$30	1 719
Cheshire,	: :	:	:		734	664	Middleton,	843	1,718 529
Clarksburg,					410	229	Newbury,	861	828
Dalton, .					231	175	NEWBURYPORT,	2,263	1,986
Egremont,				.	9	6	North Andover,	1,695	808
Florida, .	· ·	•	•	-	1 222	61	Peabody,	3,631	1,850
Great Barrii Hancock,	agion,	•		-	1,333 3	1,275 3	Rockport,	1,232 302	690 150
Hinsdale,		:	:		67	67	SALEM,	4,451	2,637
Lauesborou:	gh,		:		87	80	Salisbury,	146	- 128
Lee, .				.	264	141	Saugus,	2,258	1,139
Lenox, .				.	474	402	Swampscott,	404	259
Monterey,			•	•	19	15	Topsfield,	828	483
Mount Wash		•	•	.	5	10	Wenham,	993	469
New Ashfor New Marlbo		•	•	•	5 145	5 88	West Newbury,	175	94
North Adan		•	•		918	801		1 1	
Otis, .				.	101	100	FRANKLIN.	8,97514	\$4,904
Perú, .					33	10			
Pittsfield,				.	4,528	1,778	Ashfield,	2	2
Richmond,		•	•	.	472	362	Bernardston,	174	106
Saudisfield,		•	•	.	44 28	45 17	Buekland,	67 86	47 54
Savoy, . Sheffield,	•	•	•	.	346	199	Colrain,	254	182
Stockbridge		:	:	:	126	74	Conway,	60	42
Tyringham,				. ]	21	18	Deerfield,	880	280
West Stock	bridge,			.	167	91	Erving,	53	21
Williamstow	rn, .		•	.	670	469	Gill,	296	193
Windsor,		•	•		19	7.	Greenfield,	651	543
				ŀ			Hawley,	68	$\begin{array}{c} 1 \\ 27 \end{array}$
Е	BRISTO	L.		1	31,5591/2	\$20,708	Leverett,	150	130
				ļ	, ,	. ,	Leydeu,	331%	243
Acushnet,				.	913	490	Monroe,	132	125
Attleboroug	h, .		•	.	2,792	1,319	Montague,	898	521
Berkley,		•	•	.	1,187	1,064 3,423	New Salem,	2 0951	1,278
Dartmouth,		•	•	.	3,615 510	479	Northfield,	3,08514 391	465
			:	:	494	546	Rowe,	16	12
Dignton, Easton					932				
Easton, .	: :	:		.		848	Shelburne,	73	54
Easton, . Fairhaven, Fall River		:	:		827	516	Shelburne,	73 8	4
Easton, . Fairhaven, Fall River Freetown,		:	:		827 917	516 655	Shelburne,	73 8 938	$\frac{4}{247}$
Easton, . Fairhaven, FALL RIVER Freetown, Mansfield,	i, .	:	:		827 917 402	516 655 181	Shelburne,	73 8 938 94	4 247 93
Easton, . Fairhaven, FALL RIVER Freetown, Mansfield, NEW BEDFO	i, .	:	:		827 917 402 761	516 655 181 745	Shelburne,   Shutesbury,   Sunderland,   Warwick,   Wendell,   Wendell,   Shelburne,   Shelbur	73 8 938 94 11	4 247 93 6
Easton, . Fairhaven, FALL RIVER Freetown, Mansfield, NEW BEDFO Norton, .	i, .		:		827 917 402 761 192	516 655 181 745 86	Shelburne,	73 8 938 94	4 247 93
Easton, . Fairhaven, FALL River Freetown, Mansfield, NEW BEDFo Norton, . Raynham,	i, .				827 917 402 761 192 206	516 655 181 745 86 213	Shelburne,   Shutesbury,   Sunderland,   Warwick,   Wendell,   Wendell,   Shelburne,   Shelbur	73 8 938 94 11	4 247 93 6
Easton,. Fairhaven, FALL RIVER Freetown, Mansfield, NEW BEDFO Norton,. Raynham, Rehoboth,	i, .		:		827 917 402 761 192 206 1,409	516 655 181 745 86 213 1,191	Shelburne,   Shutesbury,   Sunderland,   Warwick,   Wendell,   Wendell,   Shelburne,   Shelbur	73 8 938 94 11	4 247 93 6
Dighton, Easton, Fairhaven, Fall River Freetown, Mansfield, New Bedfo Norton, Raynham, Rehoboth, Seekonk,	i, .				827 917 402 761 192 206	516 655 181 745 86 213 1,191 6,321 259	Shelburne, Shutcsbury, Sunderland, Warwick, Wendell, Whately,  HAMPDEN.	73 8 938 94 11 177	\$12,570
Easton, Fairhaven, Fairhaven, FALL RIVER Freetown, Mansfield, NEW BEDFO Norton, Raynham, Rehoboth, Seekonk, Somerset, Swansea,	i, .				827 917 402 761 192 206 1,409 12,156 454! 2,719	516 655 181 745 86 213 1,191 6,321 259 1,635	Shelburne, Shutcsbury, Sunderland, Warwick, Wendell, Whately,  HAMPDEN.	73 8 938 94 11 177 16,870½ 3,469½	\$12,570 2,815
Easton, Fairhaven, Fairhaven, FALL RIVER Freetown, Mansfield, NEW BEDFG Norton, Raynham, Rehoboth, Seekonk, Somerset, Swansea, TAUNTON,	i, .				827 917 402 761 192 206 1,409 12,156 454\frac{2}{2},719	516 655 181 745 86 213 1,191 6,321 259 1,635	Shelburne, Shutesbury, Sunderland, Warwick, Wendell, Whately,  HAMPDEN.  Agawam, Blandford,	73 8 938 94 11 177 16,870½ 3,469½	\$12,570 2,815 25
Easton, Fairhaven, Fairhaven, FALL Rivers Freetown, Mansfield, New Bedfor Norton, Raynham, Rehoboth, Seekonk, Somerset, Swansea, TAUNTON,	i, .				827 917 402 761 192 206 1,409 12,156 454! 2,719	516 655 181 745 86 213 1,191 6,321 259 1,635	Shelburne, Shutcsbury, Sunderland, Warwick, Wendell, Whately,  HAMPDEN.  Agawam, Blandford, Brimfield,	73 8 938 94 11 177 16,870½ 3,469½ 61 145½	\$12,570 2,815 25 125
Easton, Fairhaven, Fairhaven, FALL Rivers Freetown, Mansfield, New Bedfor Norton, Raynham, Rehoboth, Seekonk, Somerset, Swansea, TAUNTON,	i, .				827 917 402 761 192 206 1,409 12,156 454\frac{2}{2},719	516 655 181 745 86 213 1,191 6,321 259 1,635	Shelburne, Shutcsbury, Sunderland, Warwick, Wendell, Whately,  HAMPDEN.  Agawam, Blandford, Brimfield, Chester.	73 8 938 94 11 177 16,870½ 3,469½	\$12,570 \$12,570 \$2,815 \$25 \$216
Easton, Fairhaven, Farl Rivers Freetown, Mansfield, New Bedfo Norton, Raynham, Rehoboth, Seekonk, Swansea, Faunton, Westport,	ord, .				827 917 402 761 192 206 1,409 12,156 454\frac{2}{2},719 471 602	516 655 181 745 86 213 1,191 6,321 259 1,635 316 421	Shelburne, Shutcsbury, Sunderland, Warwick, Wendell, Whately,  HAMPDEN.  Agawam, Blandford, Brimfield, Chester, Chicopee, Granville,	73 8 938 94 11 177 16,870½ 61 145½ 543 1,632 16	4 247 93 6 175 \$12,570 2,815 25 125 216 1,073 13
Easton, Fairhaven, Farl Rivers Freetown, Mansfield, New Bedfo Norton, Raynham, Rehoboth, Seekonk, Somerset, Swansea, Taunton, Westport,	i, .				827 917 402 761 192 206 1,409 12,156 454\frac{2}{2},719	516 655 181 745 86 213 1,191 6,321 259 1,635	Shelburne, Shutcsbury, Sunderland, Warwick, Wendell, Whately,  HAMPDEN.  Agawam, Blandford, Brimfield, Chester, Chicopee, Granville, Hampden,	73 8 938 94 11 177 16,870½ 3,469½ 61 145½ 543 1,632 16 139	4 247 93 6 175 \$12,570 2,815 25 125 216 1,073 13
Easton, Fairhaven, Fall River Frectown, Mansfield, NEW BEDFO Norton, Raynham, Rehoboth, Seekonk, Somerset, Swansea, TAUNTON, Westport,	DUKES	3.			827 917 402 761 192 206 1,409 12,156 454\frac{1}{2} 2,719 471 602 2,248	516 655 181 745 86 213 1,191 6,321 259 1,635 316 421 \$1,903	Shelburne, Shutcsbury, Sunderland, Warwick, Wendell, Whately,  HAMPDEN.  Agawam, Blandford, Brimfield, Chester, Chicopee, Granville, Hampden, Holland,	73 8 938 94 11 177 16,870½ 3,469½ 61 145½ 543 1,632 16 139 136	4 247 93 6 175 \$12,570 \$2,815 25 125 216 1,073 13 94
Easton, Fairhaven, Fairhaven, Fairhaven, Fairhaven, Fact River Freetown, Mansfield, New Bedfo, Norton, Raynham, Rehoboth, Seekonk, Somerset, Faunton, Westport, Chilmark, Cottage City	DUKES				\$27 917 402 761 192 206 1,409 12,156 454;/2 2,719 471 602 2,248 38 440	516 655 181 745 86 213 1,191 6,321 259 1,635 316 421 \$1,903	Shelburne, Shutcsbury, Sunderland, Warwick, Wendell, Whately,  HAMPDEN.  Agawam, Blandford, Brimfield, Chester, Chicopee, Granville, Hampden, Holland, Holland,	73 8 938 94 11 177 16,870½ 3,469½ 61 145½ 543 1,632 16 139 136 757	4 247 93 6 175 \$12,570 2,815 25 125 126 1,073 13 94 91
Easton, Fall Rivers Fairhaven, Fall Rivers Freetown, Mansfield, New Bedfo, Norton, Rehoboth, Seekonk, Somerset, Swansea, TAUNTON, Westport,	DUKES	3.			827 917 402 761 192 206 1,409 12,156 454½ 2,719 471 602 2,248 38 440 1,106%	\$16 655 181 745 8213 1,191 6,321 259 1,635 316 421 \$1,903	Shelburne, Shutcsbury, Sunderland, Warwick, Wendell, Whately,  HAMPDEN.  Agawam, Blandford, Brimfield, Chester, Chicopee, Granville, Hampden, Holland, Holtonke, Longmeadow,	73 8 938 94 11 177 16,870½ 3,469½ 61 145½ 543 1,692 16 139 136 757 586	4 247 93 6 175 \$12,570 2,815 25 216 1,073 13 94 495
Easton, Fairhaven, Fairhaven, Fairhaven, Freetown, Mansfield, New Bedfo Norton, Raynham, Rehoboth, Seekonk, Somerset, Swansea, TAUNTON, Westport,	DUKES	3.			\$27 917 402 761 192 206 1,409 12,156 454;/2 2,719 471 602 2,248 38 440	516 655 181 745 86 213 1,191 6,321 259 1,635 316 421 \$1,903	Shelburne, Shutcsbury, Sunderland, Warwick, Wendell, Whately,  HAMPDEN.  Agawam, Blandford, Brimfield, Chester, Chicopee, Granville, Hampden, Holland, Hotyoke, Longmeadow, Ludlow,	73 8 938 94 11 177 16,870½ 61 145½ 61 145½ 543 1,632 16 139 136 757 586 854	4 247 93 6 175 \$12,570 2,815 216 1,073 13 94 495 350 764
Easton, Fall Rivers Fairhaven, Fall Rivers Freetown, Mansfield, New Bedfo, Norton, Rehoboth, Seekonk, Somerset, Swansea, TAUNTON, Westport,	DUKES	3.			827 917 402 761 192 206 1,409 12,156 454½ 2,719 471 602 2,248 38 440 1,106%	\$16 655 181 745 8213 1,191 6,321 259 1,635 316 421 \$1,903	Shelburne, Shutcsbury, Sunderland, Warwick, Wendell, Whately,  HAMPDEN.  Agawam, Blandford, Brimfield, Chester, Chicopee, Granville, Halland, Holland, Holland, Ludlow, Monson,	73 8 938 94 11 177 16,870½ 3,469½ 61 145½ 543 1,632 16 139 136 757 586 854 1,370	4 247 93 6 175 \$12,570 2,815 25 126 1,073 13 94 95 350 764 439
Easton, Fairhaven, Fairhaven, Fairhaven, Freetown, Mansfield, New Bedfo Norton, Raynham, Rehoboth, Seekonk, Somerset, Swansea, TAUNTON, Westport,	DUKES	:			827 917 402 761 192 206 1,409 12,156 454;2 2,719 471 602 2,248 38 440 1,108;2 663;4	\$16 655 181 745 86 213 1,191 6,321 1,635 316 421 \$1,903 38 429 759 677	Shelburne, Shutcsbury, Sunderland, Warwick, Wendell, Whately,  HAMPDEN.  Agawam, Blandford, Brimfield, Chester, Chicopee, Granville, Hampdeu, Holland, Holtvoke, Ludlow, Monson, Montgomery,	73 8 938 94 11 177 16,870½ 3,469½ 61 145½ 543 1,632 16 139 136 757 586 854 1,370	4 247 93 6 175 \$12,570 2,815 25 216 1,073 94 995 350 764
Easton, Fairhaven, Farl Rivers Freetown, Mansfield, NEW BEDFO Norton, Raynham, Rehoboth, Seekonk, Somerset, Swansea, TAUNTON, Westport,	DUKES	:			827 917 402 761 192 206 1,409 12,156 454½ 2,719 471 602 2,248 38 440 1,106%	\$16 655 181 745 8213 1,191 6,321 259 1,635 316 421 \$1,903	Shelburne, Shutcsbury, Sunderland, Warwick, Wendell, Whately,  HAMPDEN.  Agawam, Blandford, Brimfield, Chester, Chicopee, Granville, Hampden, Holland, Holtyoke, Longmeadow, Ludlow, Monson, Montgomery, Palmer, Russell,	73 8 938 94 11 177 16,870½ 3,469½ 61 145½ 543 1,692 16 139 136 757 586 854 1,370 153 125 230	4 247 247 93 6 6 175 8 12,570 2,815 25 216 1,073 13 94 495 3500 764 439 127 103 141
Easton, Fairhaven, Fall River Freetown, Mansfield, New Bedfo Norton, Raynham, Rehoboth, Seekonk, Somerset, Swansea, TAUNTON, Westport,	DUKES	:			827 917 402 761 192 206 1,409 12,156 454;2 2,719 471 602 2,248 38 440 1,108;2 663;4	\$16 655 181 745 86 213 1,191 6,321 1,635 316 421 \$1,903 38 429 759 677	Shelburne, Shutesbury, Sunderland, Warwick, Wendell, Whately,  HAMPDEN.  Agawam, Blandford, Brimfield, Chester, Chicopee, Granville, Hampden, Holland, Holvake, Ludlow, Monson, Montgomery, Palmer,	73 8 938 94 11 177 16,870½ 3,469½ 61 145½ 543 1,632 16 139 136 757 586 854 1,370 153 125	4 247. 93 6 175 \$12,570 2,815 25 216 1,073 13 94 91 495 350 764 439 127 103

# ${\bf AGRICULTURAL\ PRODUCTS\ BY\ NAME--Continued}.$

GREEN CORN — Continued.

COUNTIES, CITIES, AND TOWNS	Bushels	Value	COUNTIES, CITIES, AND TOWNS.	Bushels	Value
HAMPDEN - Con.			MIDDLESEX - Con.		
Tolland,	105	\$82 39	Watertown,	2,730 5,639	\$1,730 2,880
Westfield,	. 1,036	992	Westford,	1,37712	568
West Springfield,	$2,856 \frac{1}{2}$	2,546 125	Weston,	9,154 658	5,202 401
Wingramini,	. 104	120	Winchester,	8,749	5,590
HAMPSHIRE.	9,836	\$5,817	Winchester,	6,200	3,712
	, i				
Amherst,	. 287 536	$\frac{210}{490}$	NANTUCKET.	853	\$959
Chesterfield,	. 18	9	Nantucket,	853	959
Cummington,	. 54	30 90		j	
Entield,	. 64	37	NORFOLK.	53,841	\$23,233
Goshen,	. 51	39 50		1 1	
Granby,	. 41	26	Bellingham,	2,302 758	1,100 296
Hadley,	. 679	382	Brookline,	3,212	1,778
Hatfield,	. 129 423	76 260	Canton,	315	220
NORTHAMPTON,	1,134	873	Cohasset,	494	289 1,661
Pelham,	. 15	5	Dedham,	3,871 514	231
Plainfield,	8	4 5	Foxborough,	734	478
Southampton,	. 218	122	Franklin,	7,356 250	3,565 125
South Hadley,	5,081	2,397	Hyde Park	240	136
Ware,	687	575 16	Medfield,	204	101
Williamsburg,	. 179	117	Medway,	5,699 4,084	1,724 1,598
Worthington,	. 6	4	Milton,	1,227	682
			Needham,	2,983	1,317
MIDDLESEX.	164,07912	\$85,074	Norfolk,	8,829 190	2,299 80
m122 112211			Quiney,	3,246	1,098
Acton,	1,123	491	Randolph,	149	114
Arlington,	3,204 821g	2,072 41	Sharon,	506 181	$\frac{426}{202}$
Ashland,	. 442	285	Walpole,	2,028	1,075
Ayer,	. 129	109	Wellesley,	1,164	519
Bedford, Belmont,	6,266	2,797 $2,507$	Weymouth,	1,630 1,675	937 1,182
Billerica,	. 13,788	8,120	Withtham,	1,010	1,102
Boxborough,	. 102 7,579	9 117		! !	
Cambridge,	320	3,417 195	PLYMOUTH.	12,0671	\$9,784
Carlisle,	. 2,033	715	Abington,	192	206
Chelmsf <b>or</b> d,	2,543	1,203 4,360	Bridgewater,	571	736
Draeut,	9,200	163	Brockton,	1,103	663
Dunstable,	. 39	28	Carver,	117 385	109 258
Everett,	. 1,135 2,444	659 1,508	East Bridgewater,	382	294
Groton,	401	336	Halifax,	265	236
Holliston,	. 1,421	783	Hanover,	151 17732	181 134
Hopkinton,	538	202 340	Hingham,	489	498
Lexington,	14,616	5,559	Iluli,	25	25
Lincoln,	. 11,081	4,931	Lakeville,	109 563	114 536
Littleton,	226 1,824	30 721	Marion,	18	22
MALDEN,	360	163	Marshfield,	736	631
Marlborough,	. 519	421	Mattapoisett,	220 1,408	212 1,226
Maynard,	379 910	112 581	Pembroke,	59	56
Medford,	290	202	Plymouth,	124	143
Natiek,	. 823	477	Plympton,	83	78 516
Newton,	6,776	4,373	Rochester,	745 137	$\frac{516}{152}$
North Reading,	. 278 189	155 111	Scituate,	930	569
Reading,	. 820	543	South Abington,	126	102 882
Sherborn,	. 1,385 . 492	843 273	Wareham,	1,045 213	165
Shirley,	636	452	West Bridgewater,	1,694	1,040
Stoneham,	. 546	520			
Stow,	. 1,098	668	CILEDOT II	0.001	AF 400
Sudbury,	. 11,130	4,910 2,837	SUFFOLK.	9,361	\$5,639
Townsend,	. 285	149	Boston,	7,781	4,888
	. 241	177	CHELSEA,	30	18
Tyngsborough,			II TO	770	205
Tyngsborough,	. 468½ 10,319		Revere,	770 780	395 388

# $\label{eq:agricultural products by NAME-Continued.} \\ \text{GREEN CORN-Concluded.}$

Counties, Citie	ES, A	AND '	row	NS.	Bushels	Value	COUNTIES, CITIES, AND TOWNS. Bushels	Value
WORCE	EST	ER.			39,454	\$28,657	WORCESTER - Con.	
Ashburnham,					196	156	Shrewsbury,	\$22
Athol,					240	227	Southborough, 299	29:
Auburn.					2,189	1,164	Southbridge, 339	11 11
Barre,					410	335	Spencer, 500	40
Berlin, .					295	258	Sterling, 430	25
Blackstone, .		Ċ		·	1,292	1,085	Sturbridge,	25 51
Bolton,				÷	403	257	Current	
Beylston, .	•	•	Ċ		358	302	Templeton,	64
Brookfield			•	:	2,159	1,248		19
Charlton, .			:		393	275		33
Clinton, .			•	•	223	223		50
Dana,			•	•	572	572	Warren, 29	2
				•			Webster, 285	22
Douglas, .				•	94 775	SU	Westborough, 1,412	93
Dudley, .						639	West Boylston, 954	93
Этсивика, .					3,536	2,898	West Brookfield,	22
					46	41	Westminster, 4161/2	34
trafton, .				•	763	409	Wincheudon, 68	6-
Iardwick,				.	4301/2	353	WORCESTER, 8,775	5,69
Harvard, .				.	347	205		,
Iolden,				.	883	712		
Iubbardston,				. 1	209	100		
				.	316	222	RECAPITULATION.	
eicester, .				.	498	461		
Leominster, .				. í	344	411		
Juneuburg, .			Ċ		622	489	THE STATE. 412,560 4	239,05
Iendon, .				.	623	436	112,000 4 6	200,00
filford, .		•	•		623	515	Barnstable, 2,227	2,56
fillbury, .		•	•	: 1	877	521	Berkshire,	7,3S
New Braintree,	•	•	•	٠,	58	~~~~~~~~~~~~~~~~~~~~~~~~~~~~~~~~~~~~~~	Bristol,	20,70
orthborough,	•	•	•	.	545	404		
orthbridge,	•	•	•	٠,	204	141		1,90
North Brookfield	•	•	•	. !	213	126		29,81
		•	•	.			Franklin,	4,90
		•	•	.	174	112	Hampden, 16,870 12	12,57
xford,		•	•	.	315	220	Hampshire, 9,836	5,81
axton,			•	. 1	380	264	Middlesex, 164,0791/2	85,07-
etersham, .					161	149	Nantucket, 853	959
hillipston, .				.	146	83	Norfolk, 53,841	23,233
rinceton, .				.	382	333	Plymouth, 12,06752	9,78
Royalston, .		:			155	114	Suffolk, 9,361	5,689
Rutland, .				- 1	129	84	Worcester, 39,454	28,657

#### CUCUMBERS.

Corn	TIES,	CITIE	s, an	<b>р</b> То	wns.		Bushels	Value	Number	Value	Aggregate Value
	BAF	RNST	ABI	LE.			26912	\$306	47,975	\$522	\$828
Barnstable, Bourne, Chatham, Eastham, Falmouth, Mashpee, Orleans, Pruvincetown Sandwich, Truvo, Yarmouth, Yarmouth,			:	:			19 -2 -4012 -3 17 -10 111 47 20	19 - 2 45 - 1 14 - 20 119 56 30	\$00 750 1,800 13,650 2,250 2,200 800 14,875 10,850	8 14 - 18 - 155 - 25 22 10 153 117	27 14 2 18 45 155 1 39 22 30 272 173
	BE	RKSI	HIRI	E.			1,421	\$1,391	93,745	<b>\$</b> 525	\$1,916
Adams, Alford, Becket, Cheshire, Clarksburg, Daltou, Egremont, Torida, Great Barring Hancock, Husdale, Lanesborough	ton,	:			:	:	 25 8 16 10 24 11 8 14 335 6 7	16 9 13 15 32 8 6 11 335 6 9	6,775 600 	41 3 - - 4 7 3 26 1 - 161	57 12 13 15 32 12 13 14 361 7 9

### PRODUCTS BY NAME.

# $\label{eq:agricultural products by NAME-Continued.} A GRICULTURAL PRODUCTS BY NAME-Continued.$

Counties	, Citii	es, An	р То	wns.			Bushels	Value	Number	Value	Aggregate Value
BER	квш	RE —	Con								
Lee, Lenox, Montercy, .		:	:	:	:		20 131 18	\$13 156 18	2,300 200 1,120	\$12 2 9	\$25 158 27 22
Mount Washingte New Ashford, New Marlborougl		:	:	:	:	:	25 4 2413	22 4 33	300 2.5 0	$\frac{5}{2}$	6 52
		:	:	:	:	:	2413 74 179 30	201 20 20	3,000	20	103 210 20
Pittsfield, . Richmond, .		:	:	:	:	:	129 27 23	111 25 21	5,390 50	5.3	164 26 21
Sandisfield, . Savoy, Sheffield,	:	:	:	:	:		44 74*3	36 52	2,100 4,900	23 33	59 §5
Stockbridge, Fyringham, . West Stockbridge	· · · · · · · · · · · · · · · · · · ·	:	:	:	:		8 8 3	11 8 4	600	3	11 11 4
	: :	:	:	:	:		120 3	100 3	16,150 100	1	192 4
	BRIS	TOL.					3,10015	\$2,428	154,366	\$1,476	\$3,904
Acushnet, . Attleborough,	: :	:	:	:	:	:	235 64 <b>1</b> 169	183 221 292	1,550 21,040 5,400	19 175 44	202 3.6 886
Berkley. Dartmouth, . Dightou, .	: :	:	:	:	:	:	236 33 75	97 33	25,951 1,250	187 13	254 46
Caston, Cairhaven, . CALL RIVER,	: :	:	:	:	:	:	75 1884 250	61 94 279	1,600 $3,420$ $11,000$	22 83 94	53 177 873
rcetown, dansfield, YEW BEDFORD,	: :	:	:	:	:	:	5814 114 608	78 2 599	14,718 425 17,000	224 8 120	302 10 719
Norton, Laynham,	:	:	:	:	:	:	20 35	20 33	300 200	3 1	23 34
Rehoboth, . Seekonk, . Somerset, .		:	:	:	:	:	93 81 1354	60 70 105	4,514 26,558 6,130	24 303 66	84 373 171
Swansea, . Parnton		:	:	:	:	÷	\$5½ 83 97	64 72 65	5,529 4,000 2,900	51 15 24	115 87 89
Westport, .		ES.	•	•	•	,	52214		13,655	\$143	\$645
Chilmark, .							21	9	325	4	13
Cottage City, Edgartown, Gay Head, Tisbury,	· ·	:	:		:	•	9113 53 - 927	88 79 26	1,250 75 12,085	13 1 125	\$3 92 1 451
	ESS	EX.					4,815	\$3,883	1,182,711	\$5,777	\$9,660
Amesbury, . Andover, .							$\frac{15}{1,035}$	16 571	3,075 9,050	24 7:2	40 643
Beverly, . Boxford, .		:	:	:	:	:	56 75½	84 55	20,400 10,000	888 118	472 173
Bradford, . Danvers, . Essex,	· ·	:	:	:	:	:	135 150 35	140 214 42	8,730 251,725 3,750	112 371 33	5×5 5×5 75
teorgetown, thoucester, troveland,		:	:	:	:	:	48 531/2 1051/2	40 92 106	10,203 21,000 4,903	35 160 124	75 261 250
lamilton, LAVERHILL,		:	:	:	:	:	16 370	15 234	1,475 118,100	15 440	(5) 674
lpswich, . Lawrence, . Lynn,		:	•	:	:	:	76½ 78 125	38 43 115	3,191 14,000 15,000	21 160 75	59 203 190
Lynnfield, . Manchester, .		:	:	:	:	:	513 7	5 6	500 508	5 5	10 11
Marblehead, Merrimae, . Methuen, .	:	:	:	:	:	:	4 16 5831 <u>/</u>	11 536	25,550 - 66,900	834	148 11 1,972
Middleton Newbury Newburyport,	: :	:	:	:	:	:	107 536	128 276 221	110,050 <b>5</b> 2,556	111 277	209 553 221
North Andover, Peabody, .	: :	:	:	:	:	:	235 73 321	90 533	15,315 30d,650	178 1,043	268 1,376
Rockport, . Rowley, .	: :	:	:	:	:	:	137 10	199	26,200 <b>7,</b> 100	147 197	346 204

# $\label{eq:additive} \begin{tabular}{ll} AGRICULTURAL & PRODUCTS & BY & NAME — Continued. \\ CUCUMBERS — Continued. \\ \end{tabular}$

Counties, Cities, and Towns,	Bushels	Value	Number	Value	Aggregate Value
ESSEX Con.		-			
Salem. Salisbury, Saugus, Swampscott, Topsfield, Wenham,	61 13 7 10 83 <sup>1</sup> / <sub>2</sub> 135	\$45 10 7 22 60 87	25,000 3,000 12,700 1,750 25,100 4,500	\$40 72 209 23 316 12	\$85 82 216 45 876 99
West Newbary,	30	91	1,400	5	36
FRANKLIN.	13,114	\$7,944	131,530	\$210	\$8,154
Ashfield, Bernardston, Buckland, Charlemont, Colrain, Conway, Deerfield, Erving, Gill, Greenfield, Hawley, Heath, Leverett, Leyden, Monroe, Montague, Northfield, Orange, Rowe, Shelburne, Shutesbury, Sunderland, Warwiek, Wendell, Warwiek, Wendell, Whately,	4 619 89 9 9 22 994 4 2,597 149 4 81 9 120 6 107 1/2 52 7,780 43 16 183 6 163 18 6 1	4 095 38 8 50 21 572 4 1,515 102 3 66 5 74 7 65 38 13 15 105 31 22 3	1,000 114,000 114,000 2,400 600 	20) 11117 15 6 18 4 5 4 2 6 8	4 1935 58 8 59 22 989 4 1,5500 198 65 57 4 25 69 43 4,286 62 23 66 114 39 22 2 3
HAMPDEN.	3,94312	\$3,762	122,070	\$793	\$4,555
Agawam, Blandford, Brindfield, Chester. Chicopee, Granville, Hampden, Holland, Holvoke. Londrow, Monson, Montgomery, Palmer, Russeld, Southwick. Spitheffeld, West Springfield, West Springfield, Wilbraham,	573 2.77 2712 28.6 28.6 28.6 28.6 75 75 75 75 24 77 211 145 203 102 460 340 107	577 237 120 348 224 75 68 68 55 43 175 177 24 41 18 19 593 21 84 453 453 83	13,000  14,800 13,200 27,800 27,800 3,850 8,500 1,100 1,250 5,750 1,100 1,250 25,300 2,040 1,00 8,700	114 	691 237 120 64 458 334 75 112 64 74 179 191 23 49 28 29 390 78 84 454 545 83
HAMPSHIRE.	1,864	\$1,170	42,983	<b>\$</b> 409	\$1,603
Amherst, Belchertown, Clusterfield, Cummington, Easthampton, Easthampton, Enfield, Goshen, Goranby, Greenwich, Hadley, Hadley, Hatheld, Huntington, Middle field, Northampton, Pelham,	\$512 154 16 42 522 35 87 16 5 18 4812 16 4 187	81 150 150 26 56 56 56 21 30 12 5 100 37 18 37 147 48	955 1,725 2 350 5,200 620 2,500 1,750 550 300 50	11 15 - 3 23 3 - 13 - 13 - 15 - 23 3 8 - 13 - 13	92 165 13 29 79 24 30 25 5 110 42 20 42 42 42 42 49

## PRODUCTS BY NAME.

## AGRICULTURAL PRODUCTS BY NAME -- Continued.

### CUCUMBERS — Continued.

Согити	es, C	CITIES	s, an	о То	wns.			Bushels	Value	Number	Value	Aggregate Value
11.4	MР	зпи	:E —	Con								
Plainfield, .								15514	\$152	500	\$12	\$164
Prescott, . Southampton,	•	٠	٠	•	•		•	39 72	19 43	1,600	14 7	50 50
South Hadley,	:	:	:	:	:	:	:	1712	21	19,000	230	251
Vare,								224	162	7,395	96	273
Vesthampton,			•		•		٠	8	5 4	-	-	5
Villiamsburg, Vorthington,	:	:	:	:	:	:	:	9	8	-	-	3
	MII	DLE	ESEI	.2				41,094	\$41,417	9,324,547	\$67,915	\$109,332
Acton,								253	175	151,400	273	443
Arlington, .		•	•	٠	•		٠	7,907 49	10,152 73	1,391,850 100	28,789 1	38,941
Ashby, Ashland, .			•	•	•	•	:	5312	49	2,550	16	65
Ayer,	:	:	:	:	:	:	:	141	196	- 1	-	196
Bedford, .								1,121	972	162,350	1,255	2,227
Belmont, .								6,565	6,697	494,022	8,357	15,054
Billerica, .		•	•	•	•	•	•	194	150	2,000	3	153
Boxborough, Burlington, .	•	•	•	•	•	•	:	94 234	74 154	10,700	11 46	85 200
'AMBRIDGE,	:	:	:	:	:	:	:	50	39	- 1	40	39
arlisle.								294	230	1,500	11	241
helm-ford,.								189	129	17,500	163	292
oncord, .		•	•	•	•		•	1,653	1,211	947,554	2,861	4,072
Pracut, . Funstable, .	٠	•	٠	•	٠	٠	٠	56	42 24	900	6	42 30
Nerett	•	•	•	•	•	•	:	35 188	64	900	0	64
ramingham.	:	•	:	:	:	:	:	836	394	88,469	1,421	1,515
roton, .	:	:	:		:	:		178	169	600	3	172
Iolliston, .								80	65	-	-	65
Iopkinton, .				•				7812	61	3,250	14	7.5
Iudson, .	•	•	٠	•	•	•	•	56	45	21,600	1,003	1,048
exington,	•	•	•	•	•	•	:	843 6,095	$\frac{1,148}{5,027}$	174,032	1,234	2,882 5,027
ittleton, .	:	:	:	:	:	•	:	34413	333	13,900	56	359
LOWELL, .					:			1,053	1,952	5,075	90	2,042
IALDEN, .								10	7	- 1	-	1 7
Iarlborough,								243	241	72.465	817	1,058
faynard, .	•	•	•	•	•	•	•	9		6,000	6	14
dedford, . delrose, .	•	•	•	•	٠	•	•	347 152	553   378	19,886	515	1,093
Natick,	:	:	:	:	•	•	:	27	200	5,010	120	149
NEWTON, .			:					1,643	1,509	54,962	508	2,377
North Reading,								$\frac{50^{1} \%}{20^{1} \%}$	35	622,750	731	766
Pepperell, .					•	•		2012	22			22
Reading.	•	•	•	•	•	•	•	16	16	12,700	32	43
herborn, . hirley, .	•	•	•	•	•	•	٠	16 90	11 93	500	2	11 95
OMERVILLE,	:	•	•	:	:	•	:	2,106	1,090	56,000	1,510	2,600
toneham, .		:	•			•	·	80	149	36,765	399	543
tow,								29	18	42,175	72	90
udbury, .				•				735	515	296,952	6,806	7,321
ewksbury,.	•	•	•	•		•		1,111	464	3,000	21	485
l'ownsend, . Lyngsborough,	•	•	•	•	•	•	•	20 2561 <sub>2</sub>	12 282	260 900	2	14 293
Vakefield, .	:	•	•	•	•	:	•	1312	15	21,050	11 213	229
VALTHAM,	•	:	:	:	:	:	:	1,527	1.256	902,100	1,058	2.574
Vatertown, .								910	1,408	2,000	200	1,608
Vayland, .								712	6.17	665,5□0	1,955	2,659
Vestford, .	•	•	•	•	•	•		52612	292	124	2	254
Veston, Vilmington,	•	•	•	•	•	•	•	455	292 23	2,741,050 82,401	3,821 127	4.113
Vinchester,	•	•	•	•	•	•	•	1,571	1,816	90,830	1.604	150 3,420
Voburn, .	:	÷	:	:	:	:	:	425	511	99,655	1,550	1,891
2	7.A.2	TTU	CKE	т.				218	<b>\$</b> 403	43,210	<b>\$</b> 389	\$792
Nantucket, .								318	403	48,210	389	792
	NO	ORFO	)LK.	,				4,903	\$4,118	610,943	\$2,043	\$6,161
Bellingham, .								575	176	4(6)	2	178
Braintree, .								68	64	_	-	61
Brookline, .			•	•				225	165	37,000	319	1-1
Canton, .	•		•	•			•	86	7.7	1000	- '	77
Cohasset, . Dedham, .	•	•	•	•	•	•	•	19 150	248 248	1,000 200,000	200	5/1
Dover,	:	•	:	:	:	•	•	104	38	14,500	36	448 74
	•	•	•	•	•	•		1.74		14,000	00	(-1

# $\label{eq:agricultural products by Name-Continued.} A GRICULTURAL \ PRODUCTS \ BY \ NAME-Continued.$ CUCUMBERS—Continued.

COUNTIES, CITIES, AND TOWNS.	Bushels	Value	Number	Value	Aggregate Value
NORFOLK Con.					
Foxborough, Franklim, Hyde Park, Medfield, Meddield, Medway, Millis, Milton, Needham, Norfolk, Norwood, Quiney, Randolph, Sharon, Stoughton, Walpole, Wellesley, Weymouth, Wrentham,	58 48 54 48 30 17 74 1,834 13 277 131 49 357 28 17 42 800 109	\$54 38 53 72 33 14 130 943 18 507 104 50 689 28 20 72 398 88	4,000 200 200 30,605 25,657 171,200 1,300 3,900 13,600 2,100 3,300 4,975 5,821 13,100 78,400 4,185	\$37 1 6 67 -149 174 111 8 220 13 13 13 40 40 43 615 88	\$91 39 53 78 100 14 279 1,117 29 515 324 63 702 59 60 115 1,013 126
PLYMOUTH.	1,69112	\$1,742	52,656	\$624	\$2,366
Abington, Bridgewater, Brocktox, Carver, Duxbury, East Bridgewater, Halifax, Hanover, Hanson, Hingham, Kingston, Lakeville, Marshfield, Mattapoisest, Middleborough, Pembroke, Plymouth, Plympton, Rochester, Rockland, Scitnate, South Abington, South Scituate, Wareham, West Bridgewater,	5 41 86 20 27 5 47 2 68312 65 56 4712 72 55 86 2012 25 9 313 - 4 155 168 4 267	2 52 113 19 28 4 46 1 63 91 63 91 63 92 17 50 9 250 9 250 - 20 - 2	500 4,300 2,200 550 2,500 10,450 - 768 2,359 1,214 472 1,490 1,279 1,982 560 2,750 576 5,935 1,000 1,700 600 1,700	15 55 22 11 13 - 116 - 7 23 11 7 12 14 23 2 2 14 23 5 5 5 5 6 6 13	17 107 135 30 41 4 162 1 70 114 74 66 91 47 115 19 84 18 335 2 69 103 875
SUFFOLK.	1,748	\$4,326	152,550	<b>\$</b> 3,427	\$7,753
Boston. CHELSEA, Revere,. Winthrop,	1,174 30 530 14	3,460 30 825 11	126,450 26,000 100	3,026 - 400 1	6,486 30 1,225 12
WORGESTER.	7,186	\$5,997	659,780	\$3,827	\$9,824
Ashburnham. Athof, Athorn, Barre, Berlin, Blaekstone, Bolton, Boylston, Brookfield, Charlton, Clinton, Duna, Donglas, Dodley, FITCHBURG, Gardner, Grafton, Hardwick, Harvard, Holden, Hublardston, Lancaster, Laicester,	20 147 114 61½ 33 203 145 106 318 85 85 85 87 38 1.99 577 341 8 891 26.1½ 288 61 70½ 76	23 155 126 47 52 198 140 110 190 51 8 26 131 38 495 13 427 219 281 52 58 13	200 300 6,100 975 2,770 1,150 61,700 800 3,000 - 1,000 400 22,804 - 5,200 1,518 13,920 3,100 50 490 1,000	1 5 17 9 31 110 77 6 317 10 6 3 3 228 - 20 14 49 30 1 7 10	24 190 143 56 63 308 217 116 507 51 12 26 137 41 723 13 447 233 330 82 59 20 83

## PRODUCTS BY NAME.

## AGRICULTURAL PRODUCTS BY NAME — Continued.

### CUCUMBERS — Concluded.

Counties, Cities, and Towns.	Bushels	Value	Number	Value	Aggregate Value
WORCESTER - Con.					
Leominster,	. 44	\$51	3,640	\$73	\$124
Lunenburg,	. 205	190	1,500	40	230
Mendon,	. 226	165	12,600	128	293
Milford	8815	80	932	12	92
Millbury,	. 112	74	6,300	18	92
New Braintree,	. 51	26	5,000	50	76
Northborough,	. 71	60	44,800	196	256
Northbuidge,	. 42	22	1,700	17	59
North Brookfield,	. 53	107	1,225	29	130
takham,	. 10	9	500	1	[]
ratord,	. 116	80	1,700	33	118
axton	. 40	31	100	1	3:
'eter-ham,	5113	43	800	11	54
Phillipston,	. 17	13	600	5	1.
rinceton,	292	365	-	-	365
loyalston,	. 69	60	360	-1	64
Butland,	. 32	15	1,272	12	27
hrewsbury,	. 54	29	225,300	487	516
outhborough,	. 51	35	1,500	16	51
Southbridge,	. 49	38	300	3	41
Dencer,	. 135	111	850	18	129
terling,	. 34	33		4	87
Sturbridge,	. 63	53	1,875	15	6.
Sutton,	21213	276	6,700	30	300
empleton,	713	9	1,970	33	4:
oton	157 13	82	2,360	24	100
xbridge,	. 89	67	4,178	26	6:
Varren,	. 7	9	100	I	10
Velster,	. 183	135	7.800	60	197
Vestborough,	. 81	59	18,900	190	249
Vest Boylston,	. 75	77	24,450	224	301
Vest Brookfield,	. 55	59	2,500	17	74
Vestmin-ter,	. 80	92	1,010	16	108
Vinchendon,	24	20	912	9	20
Vorcester.	835	486	143,097	1.073	1,559

### RECAPITULATION.

	THE	ST	ATI	Ε.				\$5,885 t <sub>3</sub>	\$79,389	12,640,751	\$58,110	\$167,499
Barnstable, .								20913	30 <b>6</b>	47,975 93,745	522 525	\$28 1,916
Berkshire, . Bristol,	:	:	:	:	:	:	•	$\frac{1,421}{3,100^{12}}$	$\frac{1,391}{2.428}$	154,366	1,476	3,904
Dukes,		•		•			•	$\frac{5221\frac{7}{3}}{4.815}$	502 3,583	13,685 1,182,711	5,777	9,660
Essex, Franklin, .	:	:	:	:	:	:		13,114	7,944	131,530	210	8,154
Iampden, . Iampshire, .		:	٠	٠	•	•	: 1	3,94813 1,364	3,762 1,170	122,070 42,983	793 439	4,555 1,609
liddlesex, .	:	:	:	÷	:	:	:	41,394	41,417	9,324.547	67,915	109,332
Nautucket, . Norfolk	:	:	:	:	:	:	:	318 4,993	403 4,118	48,210 613,943	389 2,043	792 6,161
lymouth, .			•	•				1,69112	1,742 4,326	52,656 152,550	624 3,427	2,366 7,753
Vorcester,	:	:	:	:	:	:	: 1	1,748 7,186	5,997	659,780	3,527	9,824

## LETTUCE.

COUNTIES, CITIES, AND TOWNS.	Heads	Value	Counties, Cities, and	Towns.	Heads	Value
BARNSTABLE.	11,385	\$506	BERKSHIRE +	Con.		
Barnstable, Bourne, Falmouth, Provincetown, Sandwich, Truro, Welfifiect,	6,150 25 940 125 275 2,750 1,120	8 6	Cheshire, Clarksburg, Dalten, Egremont, Florida, Great Barrington, Hancock, Hinsdale,		124 150 130 200 50 6,690 40 300	\$\frac{7}{1} 8 4 2 129 2 6
BERKSHIRE.	43,324 9. 200 560	\$1,241 10 7	Lee, Lenox, Mount Washington, New Marlborough,	: : :	165 15,949 100 1,020	4 438 6 4

LETTUCE — Continued.

COUNTES, CIT	ES, AND	Tow	NS.	Heads	Value	Counties, Cities, and Towns.	Heads	Value
BERKSIII	RE - C	Con.				FRANKLIN - Con.		
North Adams, Pittsfield,	: :	:	:	2,875 8,510	\$61 390	Wendell,	20 80 <b>0</b>	\$1 24
Richmond, . Sandisfield, . Sheffield, .		:	:	$\begin{array}{c} 20 \\ 171 \\ 2,500 \end{array}$	1 13 44	HAMPDEN.	99,370	\$4,621
Stockbridge, Williamstown, Windsor, .	: :	:	:	700 2,860 10	45 52 1	Agawam,	1,156 182	65 11
		•	•			Chicopee,	12,900 20	575 1
	TOL.			77,272	\$2,244	Hampden,	20 200	1 11
Acushnet, Attleborough,	: :	:	:	415 12,250	450	Ludlow,	120 250	7 9
Berkley, . Dartmout <b>h, .</b>	: :	:	:	7,050 225	152 8	Monson, Palmer,	665 1,870	25 59
Dighton, . Easton,	: :	•		3,700	58 19	Springfield,	54,165 35	2,208 3
Fairhaven, .	: :	·		100	4	Wales,	55	4
FALL RIVER, Freetown, .	: :	:	:	$24,070 \\ 1,200$	761 33	Westfield,	6,942 20,390	440 1,189
Mansfield, .				56	3	Wilbraham,	400	13
New Bedford, Norton,		•	•	10,120 55	281			
Rehoboth, .	: :	·	÷	150	4	HAMPSHIRE.	30,598	\$968
Seekonk, . Somerset, .	•	٠	•	1,750 3,800	48 123	Amherst,	1,850	
Swansea, .	: :	:	÷	6,737	179	Belchertown,	319	88 19
TAUNTON, .		٠	•	1,114	49	Chesterfield,	45	4
Westport, .		•	•	4,150	44	Cummington,	50 725	2 21
DIII	7770			0.050		Enfield.	1,212	101
·DUF	LES.			3,972	\$84	Goshen,	250 2,050	4 22
Cottage City,				2,550	44	Hadley,	1,045	32
Edgartown, . Tisbury, .	•	•	•	500 922	17 23	Hatfield,	240 175	6 5
,		•	•	322	20	NORTHAMPTON,	6,960	292
ESS	EX.			172,676	\$5,453	Prescott, Southampton, South Hadley,	50 700 11,642	18 244
Andover, . Beverly, .				4,730	173	Ware,	3,215	105
Boxford, .	: :	:	•	1,904 616	$\frac{137}{76}$	Williamsburg,	50 20	2 1
Bradford, .		•	•	13,750	237			
Danvers, Georgetown,	: :	:	:	$18,560 \\ 280$	613 7	MIDDLESEX. 2	,918,944	\$71,740
GLOUCESTER,		•	•	6,284	211	Acton,	50	. ,
Groveland, . Havernill, .	: :		•	1,300 200	25 7	Arlington, 1	,742,520	38,636
lpswich, .				1,450	39	Ashby,	112	3
LAWRENCE, . Manchester, .		•	•	1,504 1,012	46 17	Ashland,	13,287 18,000	143 300
Merrimae, .	: :	:		100	5	Belmont,	329,866	12,042
Methuen, Newburyport,		•		79,380 4,000	2,128 194	Billerica,	12,050 32,030	403 1,005
North Andover,	: :	:	:	8,356	102	Chelmsford,	10,120	274
Peabody,		•	.	4,400	350	Concord,	150 80	5 2
Rockport, . Rowley, .	: :	:		150 500	20	Dunstable,	200	8
SALEM,				4,450	258	Everett, Framingham,	288	6
Sangus, . Fopsfield, .		•	:	19,400 350	790 13	Groton,	7,115	212 1
		٠	Ť		-	Helliston,	500	25
FRAN	KLIN.			12,517	\$378	Hopkinton,	625 90	31 4
						Lexington,	2,623	170
Bernardston, Charlemont, .	: :	•		225 100	9 5	Littleton,	81,194	$\frac{4}{2,560}$
Conway, .	: :	÷		775	17	Marlborough,	7,344	352
Deerfield, . Erving,		•	.	20 75	1	Maynard,	$\frac{2,050}{30,240}$	100 422
Gill,	: :	:		150	6	Melrose,	12,000	432
∃reenñeld, .			.	600	22 55	North Reading,	190	6
Leverett, . Monroe, .		:	:	1,750 1,500	55 15	Pepperell,	3,700	112
Iontague, .				2,000	57	Sherborn,	40	4
		•	:	25 85	$\frac{2}{7}$	Shirley,	$\frac{130}{32,744}$	6 1,151
New Salem, .				00	4	**************************************		
New Salem, . Orange, . Rowe,	: :	•	.	65	3	Stoneham,	29,400	528
New Salem, . Orange, .		•	:	65 800 1,527	3 38 55		29,400 590 2,200	528 9 128

### LETTUCE — Concluded.

Counties, Ciries, and Towns	s. Heads	Value	COUNTIES, CITIES, AND TOWNS.	Heads	Value
MIDDLESEX - Con.			WORCESTER.	330,092	\$9,416
Townsend	. 50	\$2	Ashburnham,	70	3
WALTHAM,	49,216 157,200	2,355	Athol	2,510	120
Watertown,		3,701	Auburn,	104,566	1,102
Wayland,	100	10	Barre,	827 660	40 23
Westford,		43		600	17
Winchester,	1,335	4,640	Bolton,	262	11
Woburn,	47,775	1,436	Boylston,	215	16
	, , , , , , , , , , , , , , , , , , , ,	1 1	Brookfield,	13,820	515
NANTUCKET.	1,000	\$48	Charlton,	2,200	2 23
			Douglas,	50	1 2
Nantucket,	1,000	48	Dudley,	50	1
			Firchburg,	10,570 1,420	393 45
NORFOLK.	353,586	\$8,912	Hardwick,	1,340	49
NORFOLK.	333,300	\$3,512	Harvard,	20	i
Bellingham,	. 10	1	Holden,	112	5
Brookline,	. 126,600	2,638	Hubbardston,	40	3
Canton,	100	5	Laneaster,	3,310	139
Cohasset,	. 775	95	Leicester,	225	10
Dover,	200 225	9	Leominster,	10,512	431
Franklin,	1,000	30	Lunenburg,	7,508	109
Medifield,	762	28	Miltord,	735	23
Medway,	4,575	159	Millbury,	200	6
Millis,	. 67	4	New Braintree	25	1
Milton,	3,073	80	Northborough,	23,456	1,201
Needham,	79,520	965	North Brookfield,	1,875	55
Norfolk,	1,130	11 16	Oxford,	1,625 140	47
Randolph,	150	-4	Petersham,	255	11
Sharon,	51,300	2,020	Phillipston,	100	2
Stoughton,	. 300	1.0	Princeton,	980	40
Walpole,	. 81,100	2,728	Royalston,	100	4
Weymouth,	1,725	76	Shrewsbury,	18,276	884
Wrentham,	. 424	20	Southbridge,	3,250	2 51
			Spencer,	1,048	15
PLYMOUTH.	25,039	\$854	Sterling,	175 90	7 3
Abington,	3,293	119	Sturbridge,	196	9
Bridgewater,	2,250	92	Templeton,	50	2
Brockton,	550	12	Upton,	132	8
Carver,	. 98	3	Uxbridge,	300	9
Duxbury.	750	58 1	Westborough,	440	9 46
East Bridgewater,	768	43	West Brookfield,	950 430	1.5
Halifax,	50	i	Winehendon,	157	8
Hanson.	200	10	WORCESTER,	114,770	3,921
Hingham,	. 1,124	46	1	,	,
Kingston,	140	12			
Lakeville,	. 35	2	RECAPITULAT	TON.	
Marshfield,	\$90 8,030	16 239	ILECAT I CENT		
Middleborough,	8,030	239		1	
Plymonth,	500	10	THE STATE.	4,206,815	\$109,869
Rochester,	. 75	5			
Rockland,	. 20	1	Barnstable,	11,385	506
Scituate,	. 500	15	Berkshire,	13,824 77,272	1,241
South Abington,	1,000	15	Bristol,	3,972	2,244
South Scituate,	3,230 50	88	Dukes,	172,676	5,458
Warcham,	1,375	61	Essex,	12,517	379
TICS. Dilugowater,	1,0,1,7		Hampden,	99,370	4,621
	1		Hampshire,	30,598	969
SUFFOLK.	127,040	\$3,404	Middlesex,	2,915,941	71,71
_			Nantucket,	1,000	Q 1/10
Boston,	61,090	1,403	Norfolk,	353,586 25,039	S,012 851
CHELSEA,	. 15,000 49,800	1,560	Plymouth,	127,040	3,404
Revere,	. 49,800 1,150	36	Worcester,	330,092	9,116
Winthrop,					

# $\label{eq:agricultural products} \mbox{ BY NAME} - \mbox{Continued}.$ ONIONS.

		-		_					
Counties, Citi	ES, A	r dz.	rows	s.	Bushels	Value	COUNTIES, CITIES, AND TOWNS.	Bushels	Value
BARNS	TAI	BLE.			904	\$978	ESSEX - Con.	1	
Barnstable, .				.	368	375	Bradford,	103	893
Bourne,				.	20	50	Danvers,	30,603	24,304
Dennis,				.	25	15	Essex,	220	199
Eastham, . Falmouth, .	•	•	•	:	10 152	159	Georgetown,	20712 443	233 448
Harwich, .	•	:	:	:	59	51	Groveland,	117	100
Mashpee, .				.	20	20	Hamilton,	156	140
Orleans				.	30	25 19	HAVERHILL,	569	471
Sandwich, .	•			.	20	19	Ipswich,	1,645 638	1,547
Truro, Wellfleet, .	٠	•	•	. }	138 62	$\frac{153}{102}$	LAWRENCE,	1.435	597 1,291
wenneet, .	•	•	•		0-	102	Lynntield	960	884
						1	Lynn,	45413	425
BERK	SHII	RЕ.			4,662	\$3,785	Marblehead,	1,78)	1,577
Adama					200	200	Merrimac,	190 1,775	$160 \\ 1,657$
Adams, Alford,	•	•	•	:	200	203	Middleton.	7,290	6.115
Becket,	:	:	÷		8	8	Newbury,	31,169	25,968
Cheshire				.	227	284	NEWBURYPORT,	4,071	3,502
Clarksburg, .				-	2	2 5 :	Middleton, Newbury, Newbury, North Andover, Penbody, Rockport,	1,544	1,492
Dalton	•	•	•		180	193	Rockport,	19,612 493	14,7×8 551
Egremont, . Florida, .	-	•	•	.	6	195	Rowley,	#20 #05	772
Great Barringto	n,	:	:	:	31914	<b>2</b> 35	SALEM,	2,510	2,280
Hancock, .					35	31	Salisbury,	66	64
Hinsdale, .				.	3	4	Sangus,	1,533	2,422
Lanesborough,	•		•	•	$\frac{12}{101\frac{1}{2}}$	13	Swampscott,	1,450 777	1,235 $862$
Lee, Lenox,	•	•	٠	•	177	177	Wenham,	264	391
Monterey,	:	:	•	:	85	85	West Newbury,	3,040	2,885
New Ashford,					31	28			
New Marlborou				.	61	45	777 4 37777 737	00.0731	001.101
North Adams,	•	•	•	•	235 3	191	FRANKLIN.	38,91212	\$24,194
Otis, Peru,	•	•	•	٠	7	7	Ashfield,	20	16
Pittstield.	:		:	: 1	799	521	Bernardston,	73	50
Pittsfield, . Richmond, .					29	27	Buckland,	3	3
Savoy,				-	1	1		2	2
Sheffield,	٠	•	•	•	1,547	933 22	Colrain,	$\frac{11^{12}}{25}$	10 21
Stockbridge, Tyringham,	•	•	•		30 111	81	Deerfield,	224	268
West Stockbrid:	σe.	:	:		50	45	Gill,	149	74
Williamstown,		:	:	:	379	549	Greenfield,	31312	214
Windsor, .					6	6	Heath,	4212	42
				1		i	Leverett,	345 2713	262 23
BRIS	STOI	L.			13,703	\$13,463	Leyden,	i	1
11					27.0	240	Montague,	3,25112	2,271
Acushnet,	•	•	•	.	656 115	643 124	New Salem,	64	49
Attleborough, Berkley,	•	٠	•		303	304	Northfield,	475	433
Dartmouth,	:	:	:		1,764	1,905	Orange,	2412	25
Dighton, .				:	2,571	2,352	Rowe,	1 232	151 151
Easton				.	174	174	Shelburne	32,952	19,871
Fairhaven, .		٠		- 1	1,259	1,256	Warwick,	3612	31
FALL RIVER,	•	•	٠	.	$822 \\ 261\frac{1}{2}$	1,115   256	Wendell,	5	3
Freetown, . Mansfield, . New Bedford Norton, .	:	:	•	:	20175	200 5	Whately,	604	373
NEW BEDFORD	, .		:		459	412			
Norton,					103	98	HAMPDEN.	7,858	\$6,306
Raynham, . Rehoboth, .			•		141	130			
Rehoboth, .	٠	•	•	٠	264 176	210 160	Agawam,	237	240
Somerset	•	•	•	•	176 8351;	759	Blandford,	61	61 250
Swansea.		•	•	:	2,023	2,000	Brimfield,	3631 <u>2</u> 36	359 25
Raynham, Rehoboth, Seekonk, Somerset, Swansea, TAUNTON, Westport,			:	÷	157	184	Chicope+,	2,16714	1,57
Westmont					1,308	1,346	Granville,	8 1	
westport, .							Hampden,	59.12	45
Westport, .	KES				168	\$192	Holtand	98	94 6
					,		HOLYOKE		65
DU		•	•	•	8 32	8 36	Ludlow,	0~4	289
DU Chilmark, .	•	•	•	:	36	36	Monson,	291	257
DU Chilmark, . Cottage City,	:	-	:	:	3	3	Montgomery,	004	011
DU Chilmark, Cottage City, Edgartown,	:	:			89	109	Palmer,		215
DU Chilmark, . Cottage City,	:	:		•			Russell,		102
DU Chilmark. Cottage City, Edgartown, Gay Head,	:	:	•	•					
DU Chilmark Cottage City, Edgartown, . Gay Head, . Tisbury, .	٠	:	•	•	193,7591/	\$104.418	Southwick,	1 007	337
DU Chilmark Cottage City, Edgartown, . Gay Head, . Tisbury, .	SEX		•	•	123,752}2	\$104,418	Springfield,	391 12	12
DU Chilmark, . Cottage City, Edgartown, . Gay Head, . Tisbury, .	٠		•		813½	755	Springfield,	391 12	12 23
Chilmark Cottage City, Edgartown, . Gay Head, . Tisbury, .  ES Amesbury, . Andover, .	٠	:	•	:	813½ 1,744	755 1,554	Springfield, Tolland, Wales, Westfield,	391 12 23 157	337 12 23 135
DU Chilmark. Cottage City, Edgartown, Gay Head, Tisbury,  ES Amesbury,	٠	· · · · · · · · · · · · · · · · · · ·			813½	755	Springfield,	391 12 23 157	12 23

ONIONS — Continued.

Counties, Chins, and To	WNS.	Bushels	Value	Counties, Cities, and Towns,	Bushels	Value
намряшке.		14,621	\$10,394	NORFOLK.	6,00913	\$5,393
Amherst,		3,559	2,779	Bellingham,	319	274
Belchertown, Chesterfield		428 261 <sub>2</sub>	353 23	Braintree,	520 406	414
Cummington,		153	126	Cohasset,	465	1,25 4,35
Easthampton,		775	594	Dedham,	104	(6)
Entield,		16	14	Dover,	147	15.5
Goshen,	•	14 549	12 383	Foxboro .gh,	11 247	12 2_5
Greenwich,		140	117	Hyde Park,	300	000 000
Hadley		3,627	$2,154 \pm$	Meditical.	154	157
Hatfield,		GII	400	Modway.	701/2	67-9
Huntington,	•	18 155	$\frac{14}{111}$	Millis	9 213	158
Northampton,		2,825	1,909	Needham,	200	191
Pelham,		52	27	Norfolk, Norwood,	159	170
Plainfield,	•	2 211	128	Norwood,	177 122	177 193
		271	215	Randolph.	40	40
South Hadley		538 .	453	Sharon	954	96
		460	409	Stoughton,	26	55
Westhampton,		3 110	3 76	Wellesiey. Weymouth.	791°,	78 629
Worthington,		95-2	83 .	Wrentham,	742	697
				, , , , , , , , , , , , , , , , , , , ,		
MIDDLESEX.		61,7501 <sub>2</sub>	\$55,968	TLYMOUTH.	9,313	\$5,554
Acton		18,124	198 15,453	Abington,	25	25
Λ-h <sup>1</sup> y		262	212	Bridgewater,	345	23 048
Ashland,		368	358	Brockton,	81	83
Aver,	•	1523	17	Carver,	2	2
Bedford, Belmont,	•	$\frac{4}{5,505}$	7,5 11	Duxbury, East Bridgewater,	12 212	12 211
Billerica,		115	111	Halifax.	150	149
Boxborough,		106	162	Hanover, , .	17	17
Burlington		4,001	3,257 725	Hingham,	524	579
Carlisle		105	98	Kingston,	20 556	20 553
Chelmstord	.	99311	202	Marion	25	25
Concord,	. !	54512	588	Marshfield	414	399
Draeut,		2,226 ° 934g	2,103 64	Mattapoisett	497	501
Everett,	: 1	564	487	Middleborough,	483	454 61
Framingham,	-	2,123	1.978	Plymouth,	320	287
Groton,		144	146	Rochester,	97	02
Holliston, Hopkinton,	.	188 8841g	158 882	Scituate	$\frac{3.262}{1,157}$	2.810
Hudson,		360	4:01	Wareham.	102	1.156 92
Lexington,	.	3,252	4,940	West Bridgewater	951	813
Lineoln,	.	62	50			
Littleton,	•	147 850	$\frac{153}{731}$	SUFFOLK.	20,330	202 ( 110
MALDEN,	:	30	30	SCIFOLK.	-0,000	\$20,142
Marlborough,	.	463	442	Boston,	3,452	84,041
Maynard, Medford,	.	751 <sub>2</sub> 457	\$7 10.1	Revere	16,796	15.749
Melro-e,	•	494	404 €2	Winthrop,	52	52
Natick,	:	2013	19 11			
NEWTON	- 1	1,966	1,608	WORCESTER.	14,759%	811.088
North Reading,	•	450 275	350 274	Ashburnham,	67	61
Pepperell,	:	203	165	Athol,	10	30
Sherborn,	.	92	94	Auburn,	165	135
Shirley,		51	50	Barre,	159	183
Somerville,	•	2,010 271	1,525	Berlin,	78 1.064	108 1,050
Stow	:	130	137	Blackstone,	247	1,030
Sudbury,	:	352	3.12	Boylston,	161	159
Tewksbury,	.	2,643	2,118	Brookfield,	1,052	565
Fownsend,		530 229	405 197	Charlton,	150 9	183 11
Wakefield,	:	48	4 >	Dana,	18 (	16
WALTHAM,	.	232	229	Douglas,	23/	3
Watertown,	.	1,469	1,335	Dudley,	10 +	19
Westford,	•	943	815 72	Gardner,	509 ( 561 <sub>3</sub>	567 31
Wilmington,	:	72	76	Gardner,	1,154	1,238
Winchester,	.	1,121	1,062	Hardwick,	451	200
Woburn,	.	3,416	3,021	Harvard,	182	241 239
37.1.37/07/2017/09	1	-		Holden,	226 277	247
NANTUCKET.	- 1	79	\$80	Lancaster,	471	463
Nantucket,		79	89	Leicester,	67	69

ONIONS — Concluded.

COUNTIES, CITIES, AND TOWNS.	Bushels	Value	Counties, Cities, and Towns. Bushels Value
WORCESTER - Con.			WORCESTER - Con.
Leominster, Lunenburg, Mendon, Milford, Milbury, New Braintree, Northborough, Northbridge, North Brookfield,	923 195 56 342 145 12 119 9	\$813 185 52 347 201 12 111 10 67	Webster,         200         \$1           Westborough,         749½         7           West Boylston,         264         2           West Brookfield,         14½         12           Westminster,         70½         12           Winchendon,         13         13           Worcester,         1,141         1,12
Oakham,	68 74½	68 70	RECAPITULATION.
Paxton. Petersham, Phillipston, Princeton, Royalston, Rutland, Shrewsbury, Southborough, Southborough, Senthborough, Sterling.	6 72½ 48 136 80½ 32 356 1,012 434 49 328	6 58 37 92 75 32 332 986 434 51	THE STATE.     316,88214     \$268,20       Barnstable,     904     99       Berkshire,     4,662     3,7       Bristol,     13,703     13,40       Dukes,     168     19       Essex.     123,752½     104,62       Franklin,     38,912½     24,15       Hampden,     7,858     6,3       Hampshire,     14,621     10,3
Sturbridge, Sutton, Templeton, Upton, Uxbridge,	179 613 83 89 115	149 611 67 79 113	Middlesex,   61,780½   55,90   Nantucket,   79   Norfolk,   6,039½   5,30   Plymouth,   9,313   8,51   Suffolk,   20,330   20,1

#### GREEN PEASE.

		1				
Counties, Cities, An	ND TOWNS.	Bushels	Value	Counties, Cities, and Towns.	Bushels	Value
BARNSTAB	LE.	1,30112	\$1,787	BRISTOL.	11,862	\$11,457
Barnstable		266	385	Acushnet	564	52I
Bourne,		0017	62	Attleborough,	972	1,063
Eastham,		39	76	Berkley,	374	381
Falmouth,			132	Dartmouth,	2,354	2,080
Harwich,		323	422	Dighton,	245	269
Orleans,		4	6	Eastou,	193	254
Provincetown, .		35	44	Fairhaven,	493 433	488 500
Sandwich,			148	FALL RIVER,	4061/	500 342
Truro,		296 110	346 166	Freetown,	0015	78
Weilineer,		110	100	New Bedford,	223	223
		1		Norton.	82	72
BERKSHIR	TR.	2,6863/2	\$3,559	Raynham,	1254	117
DEMONIN	,134	2,000/2	φο,σσσ	Rehoboth,	1.030	1,000
Adams,		75	80	Seekonk,	2,32544	2,241
Beeket,			20	Somerset,	81	84
Cheshire,			196	Swansea,	713	637
		20	30	TAUNTON,	194	248
Dalton,		13	26	Westport,	954	859
Egremont,		19	25			
Florida,			38			
Great Barrington,		588	704	DUKES.	61434	\$729
Hancock,			4		0014	200
Hinsdale,		6	10	Cottage City,	9312	106 157
Lanesborough, .			13	Edgartown,	$\frac{113^{1}4}{408}$	466
Lee,		84½ 322	122 535	Tisbury,	409	400
Lenox,			115			
Montercy, Mount Washington,			113	ESSEX.	15,5961/2	\$19,244
North Adams, .		245	338	ESSEA.	10,000/2	Q10,21E
Otis,		4.0	68	Amesbury,	176	193
Peru,		10	11	Andover,	1.44746	2,619
Pittsfield		494	620	Beverly,	726	684
Richmond,		2.6	27	Boxford,	682	706
Sandisfield,		13	17	Bradford,	1,135	1,372
Savoy,		2	2	Danvers,	1,755	1,687
Sheffield,			162	Essex,	171	227
Stockbridge, .			39	Georgetown,	256	337
Tyringham,			16	GLOUCESTER.	620	966
West Stockbridge,			10	Groveland,	26412	321
Williamstown, .			315	Hamilton,	151	170 57 <b>6</b>
Windsor,		6	6	HAVERHILL,	692	916
		1		i i	1	

# $\label{eq:agricultural products by name -- Continued.}$ GREEN PEASE -- Continued.

COUNTIES, CITIES, AND TOWNS	Bushels	Value	Counties, Cities, and Towns,	Bushels	Value
ESSEX - Con.			HAMPSHIRE - Con.		
Ipswich,	. 225 . 155	\$258 160	Goshen,	30 23	\$30
LAWRENCE,	. 325	378	Granby,	43	13 42
LYNN	. 479	651	Hadley	87	109
Manchester,	. 197	257	Hattield,	37	47
darblehead,	. 229	327	Huntington,	24	25
derrimac,	. 37	41	Middlefield,	4	5
dethuen,	521	571 229	Northampton,	245 52	260 40
Newbury,	410	601	Plaintield,	5	40
NEWBURYPORT,	948	1,301	Prescott,	4	3
North Andover	. 782	757	Southampton,	62	68
Peabody,	806	955	South Hadley,	493	50.
loekport,	• 5701 <sub>2</sub>	889	Ware,	378	489
Rowley,	: 370	156 525	Williamsburg,	5	
Salisbury,	. 37	46			
augus,	493	521	MIDDLESEX.	49,552	\$11,270
swamp-cott,	. 160	207		2.00	
Fopsfield,	. 160	156	Acton,	163	151
Venham,	232	279	Arlington,	2,898 63	3,114
West Newbury,	. 74	91	Ashland,	177	19:
121) 4 37177 737	,	41 101	Ayer,	92	117
FRANKLIN.	1,36012	\$1,536	Bedford,	1,330	1,291
Bernardston,	. 2	3	Belmont,	1,233	1,257
Buckland,	36	44	Billenca,	1,430 20	1,223
'harlemont,	. 1	1	Burlington,	870	1.048
Polrain,	. 26	31	CAMBRIDGE,	230	230
onway.	. 29	42	Carlisle,	510	410
Peerfield,	. 72	91	Chelm-ford,	817	757
Crving,	· 1 601/2	68	Concord,	1,0551/2	970
Freenfield,	. 197 2	238	Draeut,	117	111
Iawley,	. 2	2	Danstable,	$\frac{291_{2}}{588}$	33 586
leath,	2512	17	Framingham,	38812	45
Leverett,	. 68	65	Groton,	162	187
leyden,	391/2	50	Holliston,	43	43
donroe,	. 50 105	$\frac{60}{125}$	Hopkintou,	21112	259
New Salem,	. 54	59	Hudson,	145	168
Northfield,	. 47	46	Lexington,	1,889 2,351	1,735 2,519
Orange,	. 133	138	Littleton,	83	2,51
lowe,	. 3	3	Lowell,	218	258
Sheiburne,	. 21	22	MALDEN,	64	64
Sunderland,	279	321	Marlborough,	117	200
Vendell,	104	107	Maynard,	69 239	$\frac{63}{241}$
	1 1	-	Medford,	2481g	241 282
HAMPDEN.	4,28534	\$4,741	Natick,	333	342
11.1.1.1 1/1944.	±50.50.72	Quita1	Newton,	3,799	3,782
Agawam	. 71912	849	North Reading,	511	524
frimfield,	. 53	76	Pepperell,	309	334
hester,	. 31	19	Reading,	394	460
!hicopee,	. 446	491	Sherborn,	340 1981/2	267 209
Franville,	: 2	2 13	SOMERVILLE,	600	66:
Iolland,	36	47	Stoneham,	304	35
Iolyoke,	113	113	Stow,	463	42
Longmeadow,	. 166	183	Sudbury,	1,193	1,23
udlow	. 279	271	Tewksbury,	1,902	1,45
donson,	. 129	176	Townsend,	61	6. 13
donson, dontgomery, Palmer,	. 59	71	Tyngsborough,	138 339	49
Almer, Anssell.	. 99	100	Wakefield,	1,221	1,36
Southwick,	. 85	21 85	Watertown,	2,011	2,20
SPRINGFIELD,	1,076	1,199	Wayland,	827	62:
Folland,	. 13	20	Westford,	743	67
Wales,	. 38	25	Weston,	1,264	1,431
Westfield,	. 285	316	Wilmington,	290	320
West Springfield,	. 562	617	Winchester,	2,855 2,564	2,929 2,568
Wilbraham,	. 57	47	Woburn,		
HAMPSHIRE.	2,63314	\$2,727	NANTUCKET.	331	\$509
Amherst,	. 519	401	Nantucket,	881	509
Belchertown,	. 208	218		1	
Chesterfield,	. 13	14	NORFOLK.	10,266	\$11,925
Cummington,	. 9	7	D. W. A	100	eo.
Easthampton,	3481/2	361	Bellingham,	162	205
Enfield,	. 44	70	Braintree,	151	237

# $\label{eq:agricultural} \mbox{AGRICULTURAL PRODUCTS BY NAME} \mbox{$-$ Continued.}$ $\mbox{GREEN PEASE} \mbox{$-$ Concluded.}$

Counties, Cities, and Tov	VNS.	Bushels	Value	Counties, Cities, and Towns.	Bushels	Value
NORFOLK - Con.				WORCESTER - Con.		-
Brookline,		1,155	\$1,214	Boylston,	99	\$1
auton,		133	183	Brookfield,	470	59
'ohasset,		125	191	Charlton,	30	
Dedham,		1,588 585	1,575 723	Clinton,	83 147	1
Pover,		843	420	Donglas,	331;	. 10
ranklin,	:	361	454	Dudley,	98	-
Iolbrook,		210	277	FITCHBURG.	1,136	1,1
Iyde Park,		98	102	Gardner,	$201_{3}$	1
ledfield,		91	67	Grafton.	276	3
ledway,	•	205 251 <sub>2</sub>	218 28	Hardwick,	103	1.
lillis,	•	770	1,109	Harvard,	84 893	1
cedham.	:	1,073	988	Hubbardston.	1421/2	1:
orfolk,	:	162	194	Laneaster,	143	2
orwood,		190	195	Leicester,	227	2
Quiney,		627	705	Leominster,	296	30
landolph,		164	231	Lunenburg,	304	2
haron,	•	101	153	Mendon,	156	2
tonghton,	•	252 505	2.11 571	Milford,	188 104	20
Vellesley,	•	280	362	New Braintree,	33	1
Veymouth,	:	381	660	Northborough	275	2
Vrentham,		49513	537	Northbridge,	196	2
		_		North Brookfield,	79	
				Qakham,	5612	
PLYMOUTH.		6,378	\$8,576	Oxford,	76	10
bington,		110	161	Paxion	182 98	1:
ridgewater,		1581 <sub>2</sub>	240	Petersham,	49	
ROCKTON,		351	404	Princeton,	170	1
arver,	•	122	193	Royalston,	54	
uxbury,		169	224	Rutland,	11044	1
ast Bridgewater,		169	208	Shrewsbury,	6514	
alifax,		625	751	Southborough,	103	1:
anover,	•	$\frac{252}{239} \frac{1}{2}$	426 296	Southbridge,	60 130	1
ingham,	•	453	688	Spencer,	136	1.
ingston,		140	237	Sturbridge,	841,	- 1
akeville,		209	279	Sutton,	210	2.
arion,		8	12	Templeton,	111	1:
arshfield,		343	412	Upton.	30112	3.
attapoisett,		188	188	Uxbridge,	28314	30
iddleborough, embroke,	•	488 91	694 124	Warren,	35 79	1
lymouth,	•	52	84	Webster,	300	3
lympton,	: 1	178	269	West Boylston,	150	1
ochester,		184	177	West Brookfield,	4	
ockland,		166	210	Westminster,	194	2:
rituate,		373	475	Winchendon,	5714	
outh Abington,	.	125	177	Worcester,	1,68712	1,8
outh Scituate,	•	543 86	901 110			
est Bridgewater,	٠ ا	555	718			
est miligewater,	.	000	,10	RECAPITULATI	ON.	
SUFFOLK.	ĺ	4,141	\$4,132			
		0.005		THE STATE.	113,330½	\$125,27
OSTON,		$\frac{2,995}{24}$	$\frac{2,842}{41}$	Barnstable,	1,30114	1,78
evere,		1,055	1,183	Berkshire,	2,68312	3,55
inthrop,	: 1	67	61	Bristol,	11.862	11,43
.,	-			Dukes,	614%	71
****				Essex,	15,596!41	19,24
WORCESTER.		11,32134	\$13,073	Franklin,	1,36012	1,5
abbranhon		7.4	00	Hampden,	4,28512	4,74
shburnham,	.	74	66   241	Hampshire,	2,633 <sup>1</sup> / <sub>2</sub>	$\frac{2,79}{41,27}$
uburn,	.	$\frac{1291_{2}}{607}$	736	Middlesex,	40,552 331	±1,20
arre,	:	99	101	Nantucket,	10,266	11,99
erlin,		71	67	Plymouth,	6,378	8,57
lackstone,	.	310	330	Suffolk,	4,141	4,13
		238	409		11,32134	13,07

# $\label{eq:agricultural products by name} \textbf{--Continued.}$ POTATOES.

Counties, Cities, and Towns.	Bushels	Value	Counties, Cities, and Towns.	Bushels	Value
BARNSTABLE.	25,472	\$17,719	ESSEX.	409,646	\$250,663
Barnstable,	5,452	4,027	Amesbury,	8,202	3,797
Bourne,	700	503	Andover.	28,800	16,567
Brewster,	390	194	Beverly,	21,351	11,364
Chatham,	825 1,050	423 523	Bruffard	11,635 8,456	6,451 4,801
Dennis,	2,022	1,402	Danvers,	8,577	21,624
Falmouth,	4,332	3,369	Essex,	6,609	4,164
Harwich,	$\frac{2,446}{194}$	1,577	Bradford, Danvers, Essex, Georgetown, GLOUGESTER,	9,247 7,434	4,913 4,854
Mashpee,	2,274	174 1,417	Groveland,	6,643	3,954
Orleans,	121	83	Hamilton,	11,711	6,902
Sandwich,	3,061	2,167	HAVERHILL,	13.042	8,920 10,815
Truro. Welhleet,	1,301 746	592 599	Ipswich,	20,815 4,090	2,299
Welhleet,	558	722 276	Lynn,	2,550	1,755
,		1	Lynn, Lynnfield, Manchester,	3,569	2,354
BERKSHIRE.	368,537	\$176,756	Manchester,	3,638 15,269	2,247 9,522
	000,001	Ç.1.0,100	Marblehead,	4,501	2.442
Adams,	13,292	6,743	Methnen,	22,915	11,513
Alford,	$\frac{4,655}{11,174}$	1,934 5,615	Middleton,	9,725	4,927
Becket,	16,245	7,897	Newbury	21,985 11,564	$\frac{12,904}{6,522}$
Cheshire,	5,894	2,858	Newburyport,	13,816	8,094
Dalton,	5,518	2,791	Peabody	24,935	14,762
Egremont,	8,206 9,583	3,589 4,560	Rockport, Rowley, SALEM, Salisbury,	10,352	5,562
Florida, Great Barrington, Hancock, Hinsdale, Lanesborough,	50,955	9,225	Rowley,	9,170 3,848	4,660 2,283
Hancock,	16,303	7,493	Salisbury,	12,251	4.967
Ilinsdale,	11,432	4.674	Saugus, Swampscott, Topsfield,	6,381	4,095
Lanesborough,	9,950 $9,945$	$\frac{4.769}{5.165}$	Swampscott,	2,325	1,524
Lenox	9,047	5,557	Topsfield,	12,324 9,155	7,929 5,144
Lenox	8,700	4,131	West Newbury,	12,152	6,232
Mount Washington,	4,152	1,713			
New Ashford,	$\frac{5,075}{20,727}$	2,302 10,271	FRANKLIN.	233,58833	\$114,315
North Adams,	10,618	6,355		2.7.7502	4.227,010
Otis,	6,719	3,259	Ashfield,	10,852	4,503
Peru	$\frac{7,511}{28,045}$	3,509 13,673	Buckland,	10,802 5,712	5,529 3,526
Richmond.	9,938	4,841	Charlement.	6,995	3,265
Richmond,	13,138	6,730	Buckland,	10,803	5,286
Savoy, Sheffield, Stockbridge, Tyringham. Washington, West Stockbridge,	16,436	6,853	Conway. Deerfield. Erring.	9,320	4,583
Sheffield,	$\frac{22,059}{9,601}$	10,216 4,612	Peerneid,	25,032 2,582	$\frac{12,247}{1,295}$
Tyringham,	5,806	5,174	Gill	8,082	3,907
Washington,	12,457	6,221	Greenfield,	11,958	5,509
West Stockbridge,	11.237	5,924	Hawley,	9,765 11,063	4,058 5,397
Williamstown,	$\frac{12,087}{11,758}$	5,037 5,035	Heath,	6,479	3,199
, , indeed,	11,,,,,	0,000	Leverett,	7,454	8,543
BRISTOL.	324,971	\$180,605	Monroe,	0,089	1.492
DATE FOE	021,011	Ç130,000	Montague,	14,512 6,630	7,100 $3,244$
Acushnet,	10,749	5,660	Northfield,	13,470	6,675
Attleborough,	18,360	12,365	Orange,	7,885	4,278
Berkley,	7,346 39,326	3,891 20,386	Rowe,	7,953	4,247
Dighton	14,352	8,680	Shelburne,	9,212 5,363	4,428 2,449
Easton,	7,594	4.573	Shutesbury,	6,72333	3,154
Fairhaven,	12,268	6,122 5,444	Warwick	7,030	3,547
FALL RIVER,	10,184 3,678	1,900	Wendell,	4,161	2,052
Mansfield	4,984	3,375	Whately,	11,111	5,502
NEW DEDFORD,	4,093	2,553			
Norton,	2,338 7,879	1,807 4,422	HAMPDEN.	311,849	\$150,965
Rehoboth,	33,162	19,128		02.017	12.010
Seekonk,	25,568	15,585	Agawam,	38.247 13,949	18,219 5,447
Somerset,	22,080	11,962 22,525	Brimtield	14.275	6,858
Swansea,	$\frac{46,686}{12,478}$	6,565	Chester,	5,876	3,377
Westport,	41,532	23,362	Chicopee,	24.281	12,285 6,107
	,		Granville,	12,505 13,631	6,121
DUKES.	17,417	\$9,439	Holland,	4,523	2,216
			HOLYOKE	9,457	4.833
Chilmark,	$\frac{5,764}{1,572}$	2,695 1,162	Ludlow,	17,125 18,926	7,×60 9,330
Cottage City,	$\frac{1,573}{3,062}$	1,666		16,789	7,692
Gay Head,	781	430	Montgomery,	5,087	2,602
Gosnold,	\$50	410	Palmer	13,658 3,963	7,040 1,949
Tisbury,	5,388	3,046	Russell,	1 41 190.3	1.3343

# AGRICULTURAL PRODUCTS BY NAME — Continued. POTATOES — Continued.

Counties, Cities, and Towns.	Bushels	Value	Counties, Cities, and Towns.	Bushels	Value
HAMPDEN - Con.			MIDDLESEX - Con.		
Southwick,	14,204	\$5,529	Wakefield,	3,011	\$1,818
SPRINGFIELD,	19,149	9,702	WALTHAM,	11,360	6,620
Tolland,	$\frac{4,471}{4,429}$	2,252 2,489	Watertown,	1,795 12,267	1,039 6,680
Westfield,	21,956	11,270	Westford.	17,592	8,433
Wales, Westfield, West Springfield, Wilbraham,	17,965	9,475	Weston,	14,883	8,054
Wilbraham,	17,088	8,262	Wilmington,	6,888	3,939
			Watertown, Wayland, Westford, Weston, Wilmington, Winchester, Woburn,	4,678 12,349	3,189
HAMPSHIRE.	<b>333,</b> 555½	\$162,799	Wobarn,	12,019	7,951
Amherst,	20,111	9,986	NANTUCKET.	3,434	\$2,459
Belchertown,	28,029	13,900 3,581	Nantucket,	0 101	0.170
Cummington.	7,347 7,400	3,196	Nantucket,	3,434	2,450
Easthampton,	19,135	9,527			
Enfield,	3,731	1,918	NORFOLK.	166,893	\$106,747
Goshen,	6,142	3,001	D. W I	0.000	
Granby,	18,311 3,516	9,162 1,768	Bellingham,	8,879 $4,042$	5,379 2,709
Greenwich,	47,908	23,092	Brookline,	4,470	3,024
Hatfield,	28,183	11.833	Canton,	2,782	1,807
Huntington,	7,862	3,907	Cohasset,	3,235	2,127
Middlefield,	6,493	2.994	Dedham,	13,632	8,147
NORTHAMPTON,	33,048 6,590	16,234	Dover,	6,784 5,056	4,397
Chesterfield, Chesterfield, Chesterfield, Easthampton, Enfield, Goshen, Granby, Grenwich, Hadley, Hatfield, Huntington, Middlefield, Northampton, Pelham. Plainfield, Prescott, Soutbampton, South Hadley, Ware,	5,83914	3,044 2,952	Brookline, Canton, Cohasset, Dedham, Dover, Foxborough, Franklin, Holbrook, Hyde Park, Medfield, Medway, Millis, Millon, Needham,	5,056 <b>14,</b> 33 <b>7</b>	3,116 8,147
Prescott,	4,725	2,265	Holbrook,	900	600
Southampton,	19,194	9,430	Hyde Park,	1,140	680
South Hadley,	24,230	12,305	Medfield,	3,849	2,580
Ware,	12,220 7,337	7,133	Medway,	6,784 4,291	3,932
Westhampton,	7,939	3,607 4,080	Millis,	$\frac{4,291}{5,342}$	3,737 3,230
Williamsburg,	8,265	3,884	Needham,	9,434	6,183
, , , , , , , , , , , , , , , , , , , ,	-,	0,001	Norfolk,	7,041	4,000
MIDDLEGEZ	555 CTO	*******	Norwood,	3,165	2,105
MIDDLESEX.	<b>5</b> 57,679	\$296,955	Quincy,	5,671	5,033
Acton,	19,051	9,179	Sharon	3,224 7,372	1,985 5,014
Arlington	5,408	3,461	Milton, Needham, Norfolk, Norwood, Quiney, Randolph, Sharon, Stoughton, Walpole, Wellesley, Weymouth,	4,056	2,647
Ashby,	12,218	6,053	Walpole,	12,073	7,367
Ashland,	5,661	3,300	Wellesley,	6,324	3,720
Ayer,	3,020 9,882	1,464 5,259	Weymouth,	7,619	5,177
Belmont,	3,742	9 12/9	Wrentham,	15,391	9,904
Billerica,	16,194	8,228			
Boxborough,	9,989	4,438	PLYMOUTH.	143,158	\$86,662
Ashland, Ayer, Bedford, Bedford, Billerica, Billerica, Boxborough, Burlington, CAMBRIDGE, Carliele	15,075	9,176	43.	0.471	
Caneridge,	208 7,718	119 3.711	Abington,	2,151 13,614	1,440 7,307
Chelmsford,	12,172	6,045	Bridgewater,	5,458	3,864
Concord,	26,292	13,308	Carver,	1,720	1,151
Dracut,	42,673	21,306	Carver,	2,841	1,650
Dunstable,	$\frac{4,845}{1,535}$	2,281 1,018	Duxbury,	3,293	1,938
Everett,	17,100	10,444	Hanax,	5,131 3,440	2,923 2,140
Groton.	12,092	6,003	Hanson,	4,000	2,140
Holliston,	10,268	5,869	Hingham,	6,778	4,473
CANDRIDGE, CArlisle, Chelmsford, Concord, Dracut, Junstable, Everett, Framingham, Groton Holkinton, Holkinton, Ludson, Lexington, Lincoln, Littleton, Lowell, Malden, Malden, Marborough,	9,840	5,475	Hanover, Hanson, Hanson, Hull, Kingston, Lakeville, Marion, Marshfield, Mattapoisett, Middleborough, Pembroke, Plymouth,	50	50
Hudson,	5,892 27,093	3,563 13,307	Kingston,	1,982	1,393
Lexington,	17,281	9,582	Marion	7,396 1,077	$\frac{4,392}{563}$
Littleton,	13,125	5,311	Marshfield,	7,720	5,137
LOWELL,	9,305	5,318	Mattapoisett,	4,251	2,152
MALDEN,	1,862	1,121	Middleborough,	4,251 14,765	9,340
Marlborough,	17,592	10,583	Pembroke,	3,165	1,857
Maynard,	4,040 2,124	1,922 1,501	Plympton	6,150 1,945	4,260 1,141
Melrose,	770	532	Plympton,	6,741	3,847
Natick,	7,179	4,364	Rockland,	1,061	644
NEWTON,	12,046	7,925	Scituate.	21,030	10,898
North Reading,	7,472 7,330	4,035 3,625	South Abington, South Scituate,	1,597 8,974	1,303
Pepperell,	5,524	3,023	Wareham,	8,974 1,212	5,803 804
Sherborn,	8,252	5,350	West Bridgewater,	5,256	3,773
Shirley,	$8,252 \\ 5,715$	2,883	l l l l l l l l l l l l l l l l l l l	.,	,
SOMERVILLE,	1,052	767	CHIPPOTA	00.015	270 510
Stoneliam,	3,200	1,9%	SUFFOLK.	29,217	\$19,546
Stow,	9,309 $20,263$	$\frac{4,794}{10,147}$	Boston,	14,652	10,278
Sudbury	(10) شاران		BOSTON,		98
Sudbury,		14,076	CHELSEA,	125	
Sudbury, Tewksbury, Townsend, Tyngsborough,	30,708½ 5,720 5,018	14,376 $2,948$ $2,457$	CHELSEA,	12,432 2,008	7,963 1,207

### POTATOES — Concluded.

Counties, Cit	ies,	AND	Tov	vns.	Bushels	Value	COUNTIES, CITIES, AND TOWNS. Bushels Value
WORG	ES	TER			659,138	\$348,565	WORCESTER - Con.
Ashburnham,				.	9,951	4,983	Shrewsbury, 8,463 \$1,8
Athol, .				.	8,917	4,587	Southborough, 10,306 6,1
Auburn, .				. 1	9,707	5,381	Southbridge, 8,434 4,1
Barre, .				. 1	17,784	8,533	Spencer,
Berlin, .				. i	6,981	3,325	Sterling, 12,325 6,3
Blackstone,				٠. ا	9,590	6,281	Sturbridge,
Bolton, .				. 1	10,783	5,510	Sutton. 14,200   8.00
Boylston, .				.!	7,764	4,160	Templeton,
Brookneld,				. 1	12,792	6,638	Upton, 9,602 5,5
Charlton, .				. 1	21,897	11,573	Uxbridge,
Clinton					1,871	923	Warren, 9,684 4,9.
Dana					4,177	2,611	Webster, 4,576 2,2
Douglas, .					8.058	3,577	Wastlerand 11 ten 9 9
Dudley, .		- :			13,595	6,827	West Boylston, 10,514 5,4
FITCHBURG,	:		-		15,761	6,263	West Brookheld, 8,951 4,5
Gardner, .	•	·			3,417	1,789	Westminster,
Grafton, .		•	•	: 1	15,584	9.143	Winchendon, 8,083 4,0
lardwick,.		:	•	: 1	12,377	6.000	West Boylston, 10,514 5,4 West Brookfield, 8,951 4,5 Westminster, 11,255 5,9 Winchendon, 8,083 4,0 Worcester, 27,887 19,7
Harvard, .				: 1	14,713	7.382	11.51
Holden,		•	•	: \	16,939	8,781	
Hubbardston,		•	•	:	11,443	5,809	
Lancaster, .		·	•		14,533	6,330	RECAPITULATION.
Leicester, .		•	:	:	10,929	6.041	
Leominster,	•	•	•		11,976	6,760	
Lunenburg,	•	:	•		7,948	4,313	THE STATE. 3,584,505 \$1,904,2
Mendon, .	•	•	•		11,261	6.575	3,004,000
Milford, .				- 1	9,146	5,564	Barnstable,
Millbury, .			:		13,158	7,117	Berkshire,
New Braintree	. •	:		:	11,306	5,822	Bristol,
Northborough.	,	•			8,909	4,471	-
Northbridge,	•	•	•		6,345	3,657	Dukes,
North Brookfie		•	•	.		3,913	
			•	•	7,461 $14.995$	7,052	Franklin,
Oakham, . Oxford, .	•	•	٠	•	10,113	5,135	Hampden,
Oziora, .	•	•	•				Hampshire,   333,55512   162,7
Paxton,	٠	•	٠	•	9,110	4,410	Middlesex,
Petersham,					10,122	5,846	
Phillipston,				• ]	9,233	4,375	Norfolk,
Princeton,					11,145	5,579	Plymouth,
Royalston,			•	- 1	10,212	5,136	Suffolk,
Rutland, .					16,718	8,451	Worcester, 659,138 348,5

#### PUMPKINS.

COUNTIES, CITIES, AND TOWNS.	Pounds	Value	COUNTIES, CITIES, AND TOWNS.	Pounds	Value
BARNSTABLE.	501,128	\$3,096	BERKSHIRE - Con.		
Barnstable	66,845	364	Lee,	520,100	\$1,661
Bourne,	20,200	82	Lenox,	216,520	355
Brewster,	10,400	32	Monterey,	214,700	221
Chatham	5,200	26	Mount Washington,	40,000	4.7
Dennis,	300	3	New Ashford,	15,000	():
Eastham,	103,200	446	New Marlborough,	842,450	1,305
Falmouth,	74,975	582	North Adams,	153,188	160
Harwich	46,900	459	Otis,	120,000	20
Masbbee,	2,500	17	Peru,	45,500	15.
Orleans,	106,388	459	Pittsfield,	603,950	2,54.
Provincetown,	1,900	19	Richmond,	177,000	21-
Sandwich	11,720	136	Sandisfield,	590,300	7.40
Truro,	34,350	395	Savoy,	26,500	7.
Wellfleet,	16,250	166	Shetfield,	183,310	133
· '	,		Stockbridge,	344,200	7.0
	1		Tyringham,	15,500	191
BERKSHIRE.	8,740,548	\$14,445	Washington,	7,000	21
	. ,		West Stockbridge,	22 1,000	431
Adams,	270,400	362	Williamstown,	417,200	953
Alford	274,600	172	Windsor,	73,500	93
Becket, , , , , , ,	80,800	155		,	
Cheshire,	600,000	631			
Clarksburg	127,100	160	BRISTOL.	2,112,767	\$12,130
Dalton,	265,200	265			• ,
Egremont,	553,400	430	Acushnet,	61,640	400
Florida,	60,100	190	Attleborough,	120,525	96:
Great Barrington,	1,196,900	886	Berkley,	55,730	25
Hancock,	90,110	153	Dartmouth,	521,913	2,91:
Hinsdale,	270,800	366	Dighton,	31,200	160
Lanesborough,	89,220	414	Easton,	64,500	380

# $$\label{eq:agricultural products} \begin{split} \text{AGRICULTURAL PRODUCTS BY NAME} &- \text{Continued.} \\ \text{PUMPKINS} &- \text{Continued.} \end{split}$$

COUNTIES, CITIES,	AND '	Fow	NS.	Pounds	Value	Counties, Cities, and Towns.	Pounds	Value
BRISTOL-	– Con					FRANKLIN - Con.		
Fairhaven, .			.	150,600	\$1,071	Wendell,	80,260	\$319
FALL RIVER, . Freetown,	٠	٠	.	46,000   47,720	296 263	Whately,	20,300	67
Mansfield,	÷	:		39,050	395	HAMPDEN.	2,680,932	Ø7 910
New Bedford,	•	٠		60,100	229	Agawam,	1	\$7,319
Norton, Raynham,	•	•	•	24,625 $49,660$	241 431	Blandford,	168,600 210,600	630 382
Rehoboth,	:	:	:	87,154	1,137	Brimfield,	275,200	523
Seekonk,				96,200	491	Chester,	74,700	154
Somerset, Swansea,	•	•	:	68,300 163,020	445 794	Granville,	$\begin{array}{c} 198,290 \\ 178,520 \end{array}$	826 304
TAUNTON,	·		:	170,715	356	Hampden	79,700	229
Westport,	•	٠	. [	245,115	926	Holland,	177,150 25,007	232
DUTT	~		- 1			Longmeadow,	98,900	165 219
DUKE	S.		- 1	188,100	\$564	Ludlow,	249,250	636
Cottage City, .			.	14,100	26	Monson,	221,650 22,850	473
Edgartown,		•	. [	73,900	167	Palmer,	115,660	76 295
Gay Ilead, . Gosnold,	•	٠		6,100 7,500	29 77	Russell,	15,409	59
Tisbury,	:	:	:	86,500	265	Southwick,	10,200 50,800	63 274
•						Tolland,	160,000	325
ESSE	۲.			479,251	\$2,664	Wales,	36,900	93
Amesbury, .			1	15 100	07	Westfield,	123,320 131,635	932 255
Andover,	:	:	:	15,400 28,903	87 241	Wilbraham,	47,600	174
Beverly, Boxford,	•			5,400	29			
Boxford, Bradford,	•	•	•	13,650	141	HAMPSHIRE.	1,948,233	\$7,194
Danvers,	:	:		55,100 13,610	189 110	Amherst,	76,163	282
Essex,			.	5,202	38	Belchertown,	357,140	1,378
Georgetown, . GLOUCESTER, .	•	٠	•	40,280 17,000	52	Chesterfield,		345 211
Groveland, .	:	:		13,071	158 80	Cummington,	100,850	770
Hamilton,				2,800	16	Enfield	161,200	561
Haverhill, . Ipswich,	•		.	52,775 17,200	355 80	Goshen,	92,150 7,200	489 46
LAWRENCE, .	:	:	:	300	3	Greenwich,	74,000	319
Lynnfield,			.	4,380	26	Hadley,	70,210	83
Manchester, . Merrimac,	•	•	•	500 5,300	- 8 - 85	Huntington,	12,035 61,100	118 723
Methuen		:		14,900	76	Middlefield,	79,600	107
Middleton, .				2,000	10	NORTHAMPTON,	91,000	75
Newbury, . Newburyport,	•	•		19,900 $29,100$	92 290	Pelham,	74,750 55,600	293 90
North Andover,	:	:	:	4,630	20	Prescott,	76,700	292
Peabody,	•	٠		2,300 1,200	19	Southampton,	40,300 8,800	184
Rockport, Rowley,	•	•	:	18,000	7 114	Ware,		41 368
SALEM,				5,000	5	Westhampton,	51,400	142
Salisbury,	•	•	•	$\frac{14,450}{6,200}$	68	Williamsburg,	5,150 139,950	15 252
Sangus, Topsfield,	:	:	:	61,300	22 207	Worthington,	103,500	202
Wenham,	•			3,500	45	MIDDLESEX.	1,870,005	\$10,941
West Newbury,	•	٠	•	5,900	28	Acton,	53,500	232
FRANK	LIN			2,060,129	A10.401	Ashby,		201 282
PIGHT	LIIV.			2,000,129	\$10,464	Ashland,		174
Ashtield,				32,130	165	Bedford,	5,600	25
Bernardston, . Buckland,	٠	•		56,100 139,100	238 247	Belmont,	1,000 9,950	25 59
Charlemont, .	:	:	:	100,950	224	Billerica,		639
Colrain,				58,200	491	Burlington,	20,300	114
Conway,	•	•	:	148,240 61,960	459 368	Carlisle,	7,300 58,650	80 316
Erving,	:	:		11,400	39	Concord,	25,950	
Gill,				50,400	185	Dracut,	7,850	640 77
Greenfield, Hawley,	•	•		165,525 31,460	336 170	Dunstable,	00.0=0	103 105
Heath,			:	119,800	437	Groton,	76,350	641
Leverett,	•	٠	٠	89,862	244	Holliston,		76 550
Leyden, Monroe,	:	:	:	89,350 28,000	386 43	Hopkinton,	\$4,575 11,470	550 431
Montague,				104,360	330	Lexington,	19,859	850
New Salem, . Northfield, .	•	•	٠	$163,250 \\ 42,132$	329 556	Lincoln,	5,500 6,260	39
Orange,	:	:	:	$\frac{42,132}{123,400}$	556 <b>8</b> ,522	Littleton,	43,575	55 248
Rowe,				83,300	179	MALDEN,	6,000	30
Shelburne, . Shutesbury, .	•	•	٠	55,350 102,100	167 137		\$6,320 1,050	801 5
matter country .	•	:	:	14,150	54	Medford,	10.000	50
Sunderland, Warwick,	•	•		89,050	772	Melrose,	11,800	50

### PUMPKINS — Concluded.

Counties, Cities, and Towns.	Pounds	Value	Counties, Cifies, and Towns.	Pounds	Value
MIDDLESEX - Con.			SUFFOLK.	36,000	\$181
Natick,	38,000	\$211	Boston,	32,000	161
NEWTON,	50,000	274	Winthrop,	4,000	20
North Reading,	26,625 $2,500$	132	Man diagram	0.010.21.7	5.10 F.10
Reppereil, Rading, Rading, Sherborn, Shirley, Somerville, Stomeham, Stow,	19,600	83	WORCESTER.	8,340,157	\$29,568
Sherborn,	4,550	21	Ashburnham,	82,400	356
Shirley,	30,500	204	Athol,	109,275	483
Somerville,	4,000 $22,200$	20 126	Auburn,	36,910 313,900	$\frac{201}{621}$
Stoneham, Stow, Stow, Studbury, Tewksbury, Townsend, Tyngsborough, Wakefield, WALTHAM, Wayland, Westford, Westford, Wimington, Winchester, Woburn,	19,600	71	Barre,	40,700	157
Sudbury,	50,300	212	Blackstone,	28,180	805
Tewksbury,	38,900	279	Bolton,	27,450	153
Townsend,	$47,250 \mid 53,175 \mid$	370 357	Brookfield.	40,700   131,600	$\frac{246}{621}$
Wakefield,	5,700	38	Charlton,	545,280	951
Waltham,	33,540	266	Clinton,	2,651	18
Wayland,	25,200	94	Dana,	96,800	169
Westford,	51,185 43,000	267 550	Douglas,	88,870 210,740	255 618
Wilmington,	33,000	154	FITCHBURG.	171,275	923
Winchester,	14,050	123	Gardner,	6,400	41
Woburu,	13,500	80	Grafton,	142,100	799
			Hardwick,	294,075 53,240	608 245
NANTUCKET.	105,090	\$556	Holden.	232,900	245 645
Nantucket,	195,090	556	Athol, Auburn, Barre, Berlin, Bilackstone, Bolton, Boylston, Brooklield, Charlton, Clinton, Dana, Douglas, Dudley, Frrenburg, Gardner, Grafton, Hardwiek, Harvard, Holden, Hubbardston, Laucaster, Leeminster, Lemenburg, Mendon, Milford, Millbury, New Braintree, Northbridge, Northbridge, Northbridge, North Brookfield, Oakbam, Oxford,	278,670	1,005
Nantueket,	100,000	•	Laucaster,	26,050	162
NORFOLK.	874,477	\$5,951	Leicester,	169,730 44,675	1,158 449
MARCOLIE.	011,111	40,001	Lunenburg.	70,125	377
Bellingham,	71,230	533	Mendon,	74,390	483
Braintree,	6,800	44 244	Milford,	63,365	412
Canton,	44,400 3,225	25	Millbury,	$\frac{178,700}{27,700}$	765 325
Dedham.	10,000	83	Northborough.	39,424	157
Dover,	18,300	87	Northbridge,	35,825	107
Foxborough,	50,475	250 267	North Brookfield,	95,200	303
Franklin,	26,000 12,000	207 55	Oakham,	589,880 282,250	$\frac{447}{779}$
Braintree, Canton, Cohasset, Dedham, Dover, Foxborough, Franklin, Holbrook, Mediield, Medway, Millus, Millus, Millus, Millon, Norfolk, Norwood, Quincy, Randolph, Sharon, Stoughton, Wellesley, Wellesley, Weymouth,	40,200	1,027	Oxford,	212,100	601
Medway,	77,615	113	Petersham,	165,700	1,070
Millis,	42,500	245 23	Petersnam, Phillipstou, Princeton, Royadston, Ruthand, Shrewsbury, Southborough, Southbridge,	81,550	323
Milton,	4,300 15,000	112	Princeton,	112,175 169,150	400 1,993
Norfolk.	50,700	163	Rutland.	390,575	1,295
Norwood,	4,700	35	Shrewsbury,	37,100	164
Quincy,	2,900 18,375	23 116	Southborough,	29,000	250
Randolph,	11,250	161	Southbridge,	114,530 594,150	315 967
Stoughton,	49,820	411	Spencer, Spencer, Sterling, Sturbridge, Sturbridge, Sutton, Tempicton, Uraton	155,950	415
Walpole,	66,136	195	Sturbridge,	81,730	303
Wellesley	16,300 100,900	124 686	Sutton,	282,530	827 450
Wreutham,	131,351	929	Templeton,	110,800 104,175	552
Treatment,	,		Uxbridge,	130,550	638
PLYMOUTH.	1,090,730	\$7,662	Warren,	106,800	158
THIMOUTH			Webster,	110,700 19,050	340 122
Abington,	16,300	122	Tempreou, Uptou, Uxbridge, Warren, Webster, Westborough, West Brookfield, West Brookfield,	28,500	159
Bridgewater	50,920 55,100	312 126	West Brookfield,	90,927	400
Brockton,	55,250	577		232,530	1,158
Duxbury,	55,600	345	Wincheudou,	59,625 263,810	164 1,151
Carver, Duxbury, East Bridgewater, Halifax, Hanover, Hanson,	36,200	239	WORLESTER,	200,510	1,1-71
Halifax,	48,900 2,300	301 20	DEG LIMBUR	mi ox	
Hanson.	33,325	208	RECAPITULA	CHON.	
Hingham,	29,410	249			A
Kingston,	29,420	336	THE STATE.	30,527,527	\$112,735
Lakeville,	97,275 22,780	936 145	Barnstable,	501,128	3,096
Marion,	43,750	226	Berkshire,	8,740,518	14,445
Mattapoisett,	77,230	346	Bristol,	8,740,518 2,112,767	12,130
Middleborough,	106,110	996	Dukes,	155,100	564 2,664
Pembroke,	6,350 16,700	186	Essex,	479,251 2,060,129	10,464
Plymouth,	43,150	401	Hampden,	2,680,982	7,319
Rochester,	36,060	193	Hampshire,	<b>1,</b> 948,233	7,194
Rockland,	8,500	50	Middlesex,	1,370,005 105,090	10,941
Scituate,	48,700 58,550	289 346	Nantucket,	871,477	556 5,951
South Abington, South Scituate,	74,750	393	l'lymouth,	1,090,730	7,662
Wareham,	14,500	120	Suffolk,	36,000	181
West Bridgewater,	23,600	148	Worcester,	8,340,137	29,568
	1		1		

# $\label{eq:agricultural products by NAME-Continued.}$ SQUASHES.

Counties, Cities, and Towns.	l'ounds	Value	Counties, Cities, and Towns.	Pounds	Value
BARNSTABLE.	66,505	\$1,000	ESSEX.	3,980,723	\$39,574
Barnstable,	6,500	127	Amesbury,	6,800	6.5
Bourne,	1,100	12	Andover,	111,580	1,400
'hatham,	200	3	Beverly,	437,920	4,681
Dennis,	10,000	60	Eoxford,	32,125	426
Eastham,	8,100	46	Bradford,	54,275	576
Calmouth	7,655	131	Danvers,	292,641	3,109
larwich,	7,275	147	Essex,	106,440	984
Orleans,	3,125	61	Georgetown,	12,850	225
'rovincetown,	700	14	GLOUCESTER,	150,400	913
andwich,	2,400	38	Groveland,	12,110	159
Truro,	12,550	235 1 120 1	Hamilton,	11,975 41,910	108 540
Vellileet,	6,900	1.00	Inswich	37,567	539
	1		Ipswich,	12,820	10:
			LYNN,	\$2,200	625
BERKSHIRE.	274,736	\$4,735	Lynnfield,	7,330	67
_			Manchester,	70,500	613
Adams,	6,520	112	Marblehead,	951,200	8,80
Alford,	600	11	Merrimae,	1,235	14
Becket,	6,630	80	Methnen,	108,200	1,263
Theshire,	7,450 5,560	136 110	Middleton,	43,200	2,22
Harksburg,	6,700	137	Newbury,	151,000	1,07
	705	13	NEWBURYPORT,	59,800	59
Morida	9,700	158	North Andover,	32,525	27
Freat Barrington,	15,775	394	Peabody	292,935	3,05
Iancock,	1.136	27	Rockport,	212,150	1,92
C 1 . 1	4,560	60	Rowley,	32,050 51,700	34 58
ansdate,	1,020	29	Salem,	171,100	1,19
.ee,	7,843	161	Sangus,	149,950	1,13
enox,	55,355	575	Swampscott,	128,000	1,09
Iontercy,	4,350	54	Topsfield,	33,280	41
Iount Washington,	100	2	Wenham,	17,400	21
Sew Ashford,	250	5	West Newbury,	12,255	23
New Marlborough,	1,315	23	The state of the s		-
Yorth Adams,	68,783	1,096			
Otis,	400	13	FRANKLIN.	506,964	\$6,45
'eru,	1,670	32			
Pittsfield,	16,381 4,203	613 76	Ashfield,	3,000	5
Richmond,	900	24	Bernardston,	13,075	17
Sandisfield,	3,300	115	Buckland	25,300	27
Savoy,	4,100	78	Charlemont,	16,550	20
Stockbridge,	2,120	55	Colrain,	8,600	13
Tyringham,	710	11	Conway,	7,910	10
Washington,	500	10	Deerfield,	105,240	1,17
West Stockbridge,	900	23	Erving,	6,850 21,945	7 56
Williamstown,	33,650	461	Greenfield,	26,032	27
Windsor,	1,550	38	Hawley,	3,320	
			Heath.	18,385	34
	1		Leverett,	4,644	7
BRISTOL.	971,506	\$11,215	Leyden,	10,950	11
		• •	Leyden,	2,570	-1
Acushnet,	6,890	169	Montague,	45,130	47
Attleborough,	72,260	1,391	New Salem,	10,615	10
Berkley,	32,400	315	Northfield,	34,400	30
Dartmouth,	101,055	1,224	Orange,	7,975	2
Dighton,	84,050	830	Rowe,	5,950 7,243	1
Caston,	9,810	156	Shelburne,	11,725	1
Pairhaven,	38,765	970		43,095	3
FALL RIVER,	20,600	409	Sunderland,	27,205	6:
reetown,	12,215	231		14,155	1
lansfield,	16,235	202	Wendell,	22,100	1
NEW BEDFORD,	13,610	132	1,1111111,	22,100	1.
Yorton,	11,230	118			
Raynham,	18,400	163 685	HAMPDEN.	702,959	\$8,5
Rehoboth,	61,297			1	_
Seekonk,	104,590 $26,575$	1,017 $511$	Agawam,	167,563	1,5
omerset,	291,827	2,007	Blandford,	5,540	
Swansea,	14,050	233	Brimfield,	17,810	2
l'aunton,	85,647	452	Chester,	1,300	1.0
incorport,		402	Chicopee,	77,019	1,0
			Granville,	6,290	1
T-111111	00.000	4000	Hampden,	14,260 5,204	1
DUKES.	38,066	\$662	Holland,	19,580	1
21. 11	3,825	59	HOLYOKE,	26,933	3
Chilmark,		124	Ludlow,	16,705	2
Cottage City,	8,200	124 270	Monson,	24,585	
Edgartown,	14,191 525	7	Montgomery,	1,700	1
Gay Head,	300	6	Palmer,	19,795	3
	11,025	196	Russell,	5,070	,
Tisbnry,					

 ${\bf SQUASHES--Continued.}$ 

Counties, Cities,	AND TOV	vns.	Pounds	Value	Counties, Cities, and Towns.	Pounds	Value
HAMPDEN	- Con.				MIDDLESEX - Con.		
Southwick, .		.	3,060	\$46	Tyngsborough,	16,020	\$219
PRINGFIELD, .			149,490	1,442	Wakefield,	6,250	
Polland,			4,005	99	WALTHAM,	192,550	1,615
Vales, Vestfield,		•	$\frac{4,570}{64,590}$	48 788	Watertown,	199,800 53,603	2,350 497
Vest Springfield,		• 1	53,200	542	Wayland,	38,016	738
Vilbraham, .	•	:	14,720	298	Weston,	108,300	1,212
· Horaban,		1	,		Wilmington,	13,900	156
HAMBEH	IPE		287,668	\$4,252	Winchester,	1,351,000 365,475	5,128 3,957
HAMPSH Amberst,	HE.		33,135	\$4,202			
Belchertown, .	: :		84,528	616	NANTUCKET.	13,620	\$320
Thesterfield, .			8,775	174	Nantucket,	13,620	320
'ummington,		•	1,575	32	Namedoret,	10,020	020
Casthampton, .		•	4,990 1,950	106 52			
Entield, Foshen,		•	10,680	140	NORFOLK.	1,835,712	\$17,113
tranby		: 1	2,000	31	D 10: 1	0.1.000	600
reenwich, .		.	3,965	88	Bellingham,	22,960 37,515	208 422
ladley,		.	47,650	475	Braintree,	160,600	1,227
latfield		•	24,150	341	Canton,	44.250	577
luntington, .		•	12,446	169 20	Cohasset,	7,650	105
liddlefield, . forthampton,	• •		1,360 19,400	20 239	Dedham,	146,700	957
elham	: .		5,324	190	Dover,	19,450	175
laintield,	: :		2,300	19	Foxborough,	25,600	349
rescott,		.	2,820	44	Franklin,	242,900 18,400	1,890
outhampton, .		.	5,248	73	Hyde Park.	12,000	125
outh Hadley,			28,926	312 275	Medfield,	12,700	130
Vare, Vesthampton, .	• •	.	17,732 6,200	375 86	Holbrook,	40,900	410
Villiamsburg, .			8,600	94	millio,	11,345	109
Vorthington, .	: :	.	3,919	151	Milton,	38,520	951 1,210
5 . ,			1		Needham,	123,955 122,600	1,210 572
					Norwood,	11,600	143
MIDDLES	SEX.		7,702,711	\$66,728	Quiney,	42,400	411
					Randolph,	26,665	340
Acton,			24,150	247	Sharon,	187,969	1,469
Arlington,		•	1,463,325 67,855	11,558 755	Stoughton,	22,700 79,312	302 6 <b>6</b> 3
Ashby, Ashland,		:	92,225	289	Walpole,	19,935	512
lver	: :	: !	9,485	170	Weymouth,	292,250	2,801
Bedford,			20,150	172	Wrentham,	64,845	699
Gelmont,			1,031,085	11,257		]	
Billerica,			58,950	877	DI WILOTIMIA	1000	A. 00.
Boxborough, .		•	3,550 575,500	37 3,732	PLYMOUTII.	499,088	\$6,331
Burlington,	•	•	000,86	344	Abington,	18,187	285
Carlisle,	: :	:	5,350	57	Bridgewater,	19,075	16
Chelmsford, .	. :		83,732	863	Brockton,	11,435	20
oncord,		•	41,200	394	Carver,	2,150	37
)racut,		•	35,375 5,605	652   84	Daxbury,	17,450	18: 19:
)unstable, . Everett,		•	5,805 71,500	535	East Bridgewater,	15,016 13,100	19
Framingham,		•	153,500	1,578	Hanover,	8,650	10
Froton,			23,555	404	Hanson,	18,300	22
Iolliston,			16,800	182	Hingham,	59,065	66
lopkinton, .			23,443	264	Kingston,	9,720	143
Indson, .			2,045	827	Lakeville,	2,675	5
exington, .		٠	162,610	1,497 1,231	Marion,	200 14,560	22
.incoln, .ittleton,		•	153,520 23,425	$\frac{1,251}{272}$	Marshheld,	8,150	8
OWELL,	: .	•	74,575	914	Middleborough,	36,055	63
JALDEN,			5,000	90	Pembroke,	1,000	1
Jarlborough, .			50,240	597	Plymouth	4,800	11
Jaynard,			3,400	25	Plympton,		5/
Medford,			100,750	969	Rochester,	3,925	11
delrose,		•	31,200	406 310	Rockland,	9,800	143 1,38
Natick,		•	30,550 160,900	1,528	Scittate,	109,600 7,650	1,35
NEWTON, North Reading,	• •	:	21.075	207	South Abington,	E 0 11 (a)	513
epperell,	: :	:	5,300	76	Wareham,	8,415	93
Reading,	. :		29,360	270	West Bridgewater,	42,340	50
Sherborn,			112,200	814	,		
			5,725	110	SUFFOLK.	986,180	\$8,13
		•	102,000 109,220	980 1,105	BUFFULK.	550,150	φ 3,100
SOMERVILLE, .				1,103	Dogmosz	212,730	2,820
Somerville, . Stoucham,			7 995				
Somerville, . Stoucham, Stow,	: :		7,835 259,462		Boston,	250	:
Shirley. SOMERVILLE, Stoucham, Stow, Sudbury, Tewksbury,		:	7,835 259,462 111,390	2,188 1,595		250	4,481 835

 ${\tt SQUASHES--Concluded}.$ 

COUNTIES, CITIE	s, A	ND .	Γow	NS.	Pounds	Value	Counties, Cities, and Towns. Pour	ids Value
WORCE	STI	ER.			2,490,627	\$31,180	WORCESTER - Con.	
Ashburnham, .					26,500	351	Shrewsbury 34	,265 \$35
Athol,					45,526	642		,000 30
					195,475	1,606		.120 17
					21,960	271	Spencer, 41	,160 48
					35,460	418		,870 28
			Ť		22,906	321	Sturbridge, 20	778 34
			•	٠,	13,150	171	Sutton,	37
Boylston,	•	•	•	. 1	14,400	195		,480 56
Brookfield, .	:	•	•	. !	74,264	894	Untop	,770 249
Charlton,			:	.	26,824	352		
Clinton,	•	•			9,400	107	Warner	
ninton,	•	•	•	٠ ا		120		,550 50
Dana,	•	•	•	•	9,605		Webster,	,230 263
Douglas,	•	•	•		7,898	128	Westborough,	,635 1,33-
Dudley,					14,525	178	West Boylston, 15.	,970 32:
ITCHBURG, .					90,423	1,338	West Brookfield, 20	150 22-
Gardner,					18,000	538	Westminster, 45	710 64
Grafton,					67,250	762		375 90
lardwick,				. 1	21,920	270	Workester, 412.	168 4,352
larvard,					13,000	282		
Holden,					53,958	739		
Aubbardston, .					55,349	743		
lancaster,					33,005	405	RECAPITULATION.	
Leicester,	·		:	- 1	38,490	578		
Leominster, .	•		•		63,675	934		
unenburg, .	:		:		52,100	629	THE STATE. 20,357.	095 \$206,517
fendon,	•		•		28,515	357	20,557,	055 \$500,511
diiford,	•		:	- 1	43,255	695	Barnstable, 66.	505 1,003
fillbooms	•				53,000	709		
fillbury,	•		٠	.			Berkshire,	
Yew Braintree,	•				10,370	123	Bristol,	
orthborough, .			•	.	20,910	277		066 66:
vorthbridge				.	16,700	252	E-sex, 3,980,	723 39,87
orth Brookfield	, .			.	22,570 7,050	583	Franklin, 506.	
Dakham,				.	7,050	100	Hampden,	
exford,					64,845	559	Hampshire, 287,	668 4,259
Paxton, Petersham				.	59.600	761	Middlesex, 7,702,	711 66,729
etersham, .					13.848	314	Nantucket, 13,	620 320
Phillipston, . Princeton,				. 1	43,875	832	Norfolk, 1,835,	712 17,113
rinceton				. 1	74,707	1.007	Norfolk,	
Royalston, .					21,760	310	Suffolk, 986.	
Rutland,			:	:	47,200	474	Worcester, 2,490,	
	•		•		T1,200	212	· · · · · · · · · · · · · · · · · · ·	01,10

#### TOMATOES.

COUNTIES, CITIES, AND TOWNS.	Bushels	Value	Counties, Cities, and Towns.	Bushels	Value
BARNSTABLE.	6261/2	\$512	BERKSHIRE - Con.		
Barnstable,	42	36	Monterey,	21	\$19
Bourne,	22	42	Mount Washington,	10	10
Chatham,	3	3	New Marlborough,	26	20
Dennis	10	8	North Adams,	604	454
Eastham,	9	8	Otis,	5	5
Falmouth,	105	104	Peru	14	8
Harwich,	75	41	Pittsfield,	449	485
Orleans,	3514	14	Richmond,	69	39
Provincetown,	16	8	Sandistield,	37	11
Sandwich	66	74	Savov	9	4
Truro,	171	130	Sheffield,	47	52
Wellfleet,	72	41	Stockbridge,	560	178
,			Stockbridge, Tyringham,	24	19
			Washington,	2	1
BERKSHIRE.	3,8931/	\$3,061	Washington,	13	9
			Williamstowu,	325	308
Adams	48	43	Windsor,	6	4
Alford,	302	302			
Becket	12	12			
Cheshire,	67	53	BRISTOL.	16,434	\$10,523
Clarksburg,	5	5			
Clarksburg,	33	29	Acushnet,	394	239
Egremont,	9	8	Attleborough,	611	458
Florida,	2012	11	Berkley,	148	87
Great Barrington,	59732	336	Dartmouth,	905	531
Hancock,	4	3	Dighton,	1,676	857
Lanesborough,	35	31	Easton	142	112
Lee,	9332	101	Fairhaven,	171	97
Lenox,	446	504	FALL RIVER,	916	336

### AGRICULTURAL PRODUCTS BY NAME — Continued.

### ${\bf TOMATOES -- Continued.}$

COUNTIES, CITIES, AND TOWNS	Bushels	Value	COUNTIES, CITIES, AND TOWNS.	Bushels	Value
BRISTOL - Con.			FRANKLÍN — Con.		
Freetown, Mansfield, New Bedford, Norton, Raynham, Rehoboth, Seekork, Somerset, Swansea,	. 107 . 125 . 1,132 . 8 . 91 . 407 . 0,162 . 4,063 . 1,879	\$66 217 260 6 70 214 1,891 2,756 1,343	Rowe, Shelburne, Shutesbu y, Sunderland, Warwieß, Wendell, Whately,	22 41 38 877 190 20 13	\$11 30 20 604 126 15
TAUNTON,	. 313	177 106	HAMPDEN.	12,308	\$8,402
DUKES.	164	\$109	Agawam, Blandford, Brimfield, Chester,	1,684 9 881 <sub>2</sub> 7	95 <u>2</u> 7 89 6
Chilmark,	. 32 . 68 . 60	2 21 63 47	Chicopee, Granville, Hampden, Holland, Hotxoke, Longmeadow,	1,843 9 17 19 252 48	1,874 9 9 19 126 28
ESSEX.	29,864	\$14,865	Ludlow, Monson, Montgomery,	274 228 31	130 140 31
Amesbury, Andover, Beverly, Beverly, Boxford, Bradford, Danners, Essex, Georgetown, Glotteester, Groveland, Limiting	. 169 4,0×1 1,109 1,102 1,319 2,959 1,278 153 764 71 35	91 1,543 574 564 817 1,273 754 93 411 40	Palmer. Russell, Southwick. Spiringfield, Tolland, Wales. Westield, West Springfield, Wilbraham,	243 59 37 3,947 1442 34 22942 3,147 5742	159 43 82 1,721 12 85 189 3,254
Hamilton,	. 748 . 189	281 142 292	HAMISHIKE.	3,185	<b>\$2,</b> 564
LAWRENCE, LLYNN, LLYNN, Lynnield, Manchester, Marblehead, Merrimae, Methmen, Middleton, Newbury, Newbury, North Andover, Peabody, Rockport, Rowley, Salisbury, Salisbury, Sangae, Swampscott, Topsfield, Wenham, West Newbury,	555 506 510 568 498 90 972 818 855 1,322 1,540 3,926 566 216 1,560 150 228 150 228 129 228 239 249 249 249 249 250 260 270 270 270 270 270 270 270 270 270 27	124 245 235 405 43 645 312 505 845 879	Amherst, Belchertown, Chesterfield, Cummington, Eastfrumpton, Entield, Goshen, Granby, Greenwich, Hadley, Hatheld, Unutifield, United, United, United, United, United, United, United, United, United, United, United, United	108 157 43 38 137 46 46 46 46 50 56 420 56 124 1,200 332 24	118 0822 075 075 075 075 075 075 075 075 075 075
Ashfield,	. 5 26	5 13	MIDDLESEX.	165,224	\$74,008
Bernardston, Buckland, Charlemont, Colrain. Conway, Deerfield, Erving, Gill. Greenfield, Hawley, Heath. Leverett, Leyden, Monroe, Montague, New Salem, Northfield, Orange,	201 522 523 626 62 65 124 222 417 81 120 120 120 632 633	20 20 20 317 48 44 70 210 44 11 72 18 13 157 500 510	Acton, Arington, Arington, Ashland, Ayer, Bedford, Balmont, Billeriea, Bo, borough, Burlington, CAMDRIDGE, Carlisle, Chelmsford, Concord, Dracut, Dunstable, Everett,	136 182 20,871 519 221 3,588 1,050 344 1,276 197 181	106 16,157 61 170 97 76 11,825 288 77 1,725 430 82 601 118 59 34 1,617

### ${\bf AGRICULTURAL\ PRODUCTS\ BY\ NAME--Continued.}$

TOMATOES —	Continued.
------------	------------

Counties, Cir	TES,	AND	Tow	NS.	Bushels	Value	Counties, Cities, and Towns.	Bushels	Value
MIDDLE	SEX	х—С	on.				PLYMOUTH-Con.		
Framingham,					1,866	\$1,307	Brockton,	241	\$152
Groton,					720	531	Carver,	1412	18
Holliston, .				•	317	191	Duxbury,	32	28
Hopkinton, . Hudson, .	•	•		•	210½ 203	121 164	East Bridgewater,	120	88
Lexington, .	•	•	•	•	6,698	$\frac{164}{2,738}$	Halifax,	S1 5	52 3
Lincoln, .	:	:	:		1,249	554	Hanson,	79	81
Littleton, .					1,344	786	Hingham,	628	319
LOWELL, .					1,836	874	Kingston,	34	30
Malden, . Mariborough,					40	18	Lakefield,	83	79
Mariborough,				•	719	922	Marion,	10	3
Maynard, . Medford, .	•		•	٠	5,005	50 2,198	Marshfield,	291 85	165
Melrose, .	•	•	•	•	483	263	Middleborough,	108	52 91
Natick,	:	:	•	:	340	125	Pembroke,	19	15
NEWTON, .				i.	10,331	5,057	Plymouth,	39	37
North Reading,	, .				863	297	Plympton,	8	7
Pepperell, .					25	11	Roehester,	71	35
Reading, .	•			•	1,440	683	Rockland,	42	30
Sherborn, . Shirley,	٠	•	•	•	5,254 236	1,599	Scituate,	1,344	618
Somerville,	•	•	•	•	14,665	$\frac{159}{4,052}$	South Abington,	30 920	23 571
Stoneham, .	•	:	•	:	1,663	880	Wareham,	25	25
Stow,	:	:	:		14512	78	West Bridgewater,	828	544
Sudbury, .					1,232	639			0.11
Tewksbury					5,773	2,381		i l	
Townsend, .	•				35	19	2		
Tyngsborough,	•	•	•		106	41	SUFFOLK.	18,693	\$7,250
Wakefield, . Waltнам, .	•	•	•		5 5 1 6	208			
Watertown, .	•	•	•	•	5,516 7,130	$3,208 \\ 3,562$	Boston,	10,640	4,302
Wayland, .	•	:	:	•	416	698	CHELSEA,	850	410
Westford, .		Ċ		- :	1,759	839	Revere,	5,948	2,002
Weston, .				.	2,317	1,105	Winthrop,	1,255	53 <b>6</b>
Wilmington,				.	427	266		l i	
Winchester, .			•	.	15,796	772		l i	
Woburn, .	•	•	•		6,356	3,116	WORCESTER.	24,05134	\$18,869
NANT	TIOT	יוים:			5.0		Ashburnham,	54	43
7/17/1	CCF	7.6.1.			56	\$68	Athol,	9312	77
							Auburn,	1,298	817 127
Nantucket, .	٠	•	•	•	56	68	Berlin,	160 <sup>1</sup> 4 1	84
					1		Blackstone,	805	518
3707							Bolton,	97	65
NOR	FOL	ıK.			39,29812	\$18,551	Boylston,	389	. 314
				ĺ	1		Brookfield,	866	614
Bellingham, .				•	199	118	Charlton,	53 25	45 25
Braintree, .		•	•	•	1,573	714	Clinton,	593/6	25 36
Brookline, . Canton,	•	•	•	•	4,151 124	2,022	Douglas,	41	26
Cohasset, .	•	•	•	•	169	94 102	Dudley,	143	100
Dedham, .	•	•	•		1.006	527	FITCHBURG,	1,162	1,131
Dover	:			:	1,189	396	Gardner,	39	49
Foxborough,					329	146	Grafton,	378	206
Franklin, .				.	3,249	1,658	Hardwick,	9661/2	860
Holbrook, .				.	300	160	Harvard,	876	363 320
Hyde Park, .		•	•		630	398	Holden,	498 17134	127
Medfield, . Medway, .		•	•		97	54	Lancaster,	168	150
Millis,	•	•	•	.	2,162 53	893 19	Leicester,	235	169
Milton,	•	•	•	:	1,909	1,072	Leomiuster,	938	800
Needham, .	:		•		6,679	2,842	Lunenburg,	489	325
Norfolk, .	:		:	:	2,711	873	Mendon,	264	175
Norwood					241	156	Milford,	485	270
Quincy, .				.	5,396	2,229	Millbury,	505	651
				.	251	234	New Braintree,	26	15
Randolph, .					2,064	596	Northbridge	1,491 55	1,556 77
Randolph, . Sharon,		•	•	.	8312	84	Northbridge,	255	105
Randolph, . Sharon, . Stoughton, .		•	٠	.	1,301 757	685 319	Oakham,	20	13
Randolph, . Sharon, . Stougnton, . Walpole, .		•	•		2,338	1,977	Oxford,	88	66
Randolph, . Sharon, . Stougnton, . Walpole, . Wellesley, .	•		•	: 1	2,555	183	Paxton,	55	41
Randolph, . Sharon, . Stougnton, . Walpole, . Wellesley, . Weymouth, .	:		•	.	~31	100	Petersham,	66	57
Randolph, Sharon, Stougnton, Walpole, Wellesley, Weymouth,	:						Phillipston,	25	16
Candolph, Sharon, Stoughton, Walpole, Wellesley, Weymouth,	:	٠		J					
Randolph, Sharon, Sharon, Shougnton, Walpole, Wellesley, Weymouth, Wrentham,	: !!!	ur			5.2461/	\$3.915	Princeton	221	132
Randolph, . Sharon, . Stougnton, . Walpole, . Wellesley, . Weymouth, .	: : :	тн.			5,3461/2	\$3,215	Royalston,	7313	63
Randolph, . Sharon, . Stougnton, . Walpole, . Wellesley, . Weymouth, . Wrentham, .	: : 10Uʻ	тн.					Royalston,	7313 581 <sub>2</sub>	63 41
Randolph, Stougnton, Stougnton, Walpole, Wellesley, Weymouth, Wrentham,	10U	тн.	•	:	5,346½ 128 81	\$3,215	Royalston,	7313	63

### AGRICULTURAL PRODUCTS BY NAME — Continued.

### TOMATOES — Concluded.

Counties, Cities	, A	ND T	,0MJ	s.	Bushels	Value	Counties,	CH	1ES, /	and T	'ow?	ss.	Bushels	Value
WORCESTE	н	C	on.						REC	APF	rui	ΑТ	10N.	
Southbridge, . Spencer,				:	642 247	\$440 179	тп	Е	$\overline{STA}$	TE.			322,056%	\$161,30
Sterling,					96	73	Barnstable,						62613	51:
turbridge,					70	53	Berkshire,						3,5931	3,06
					833	215	Bristol, .						16,434	10,52
l'empleton,				. '	58	31	Dukes, .						164	139
pton					202	144	Essex, .						29,864	14.86
xbridge,				. 1	275	198	Franklin,						2,912	2.18
Varren,				.	20	16	Hampden,						12,308	8,43
Vebster,				.	93	57	Hampshire,						3,185	2,56
					846	635	Middlesex,						165,221	74,06
Vest Boylston, 🕠				٠. ا	648	478	Nantucket,						56	6
Vest Brookfield,				. ]	11412	82	Norfolk,						39,29843	18,55
Vestminster, .				.	126	97	Plymouth,						5,846131	3,21
					50	39	Suffolk,						18,693	7,25
Vorcester, .				.	5,281	5,077	Worcester,						24,051%	18,86

### TABLE TURNIPS.

Counties, Cities,	AND T	row:	NS.	Bushels	Value	COUNTIES, CITIES, AND TOWNS.	Bushels	Value
BARNSTA	BLE			17,634	\$7,488	BRISTOL - Con.		
Barnstable,				3,928	1,437	Berkley,	2,138	\$1,054
Bourne,	•	•	:	661	206	Dartmouth,	7,349	2,612
Brewster,	•	•	•	12	11	Dighton,	1,779	518
Chatham,			·	60	36	Easton,	1,457	690
Dennis	•	٠	•	100	60	Fairhaven,	5,695	2,455
Easthani.	•	•	•	5,648	2.276	FALL RIVER.	3.060	1,123
Falmouth,	•	٠	•	1,779	547	Freetown.	628	300
Harwich,	•	•	•	1,477	877	Mansfield,	225	120
Mashpee,	•	•	•	84	21	New Bedford,	47	28
Orleans,	•	•	•	665	276	Norton,	563	200
Sandwich	•	•	•	682	277	Raynbam.	1.292	768
Truro,	•	•	•	2.310	1,340	Rehoboth.	3,769	1.567
Welltleet	•	•	•	183	99	Seckonk,	6,331	2,769
Yarmouth,	•	•	•	45	25	Somerset,	1,979	771
ramouth,	•	•	•	10	-0	Swansea,	7,909	1,741
						TAUNTON,	1,688	809
BERKSHI	PF			19,425	\$7,664	Westport,	19,447	5,898
Distancini	1113.			13,420	φ1,00±	Westport,	15,441	0,000
Adams,				1,835	856			
Alford,	٠	٠		40	11	DUKES.	3,737	\$1,679
Becket,	•	•	•	239	97		-,	<b>4-7-1</b>
Cheshire,	•	•		1,420	673	Chilmark,	98	42
Clarksburg	•	•	•	110	47	Cottage City,	375	151
Dalton,	•	•	•	369	161	Edgartown,	1.084	472
Egremont,		•		8	2	Gay Head,	67	32
Florida,	•	•	•	4,708	1,668	Tisbury,	2,113	982
dreat Barrington,		•		64536	159	1100001,	-,	
Hancock,	•	•		42	34			
Hinsdale,	•	•	•	629	240	TIGGTIT		
Lanesborough, .	•	•	•	1321/2	5.5	ESSEX.	40,071	\$16,365
Lee,	•	•	•	385	163		2 045	000
Lenox,	•	•	•	424	157	Amesbury,	1,645	639
Monterey,	•	•	•	927	125	Andover,	5,210	1,856
Mount Washington,		•	•	13	5	Beverly,	964	445
New Marlborough,	•	٠	•	1,378	831	Boxford,	854	435
North Adams, .	•	•	•	555	234	Bradford,	51	16
is	•	•		212	100	Danvers,	2,223	774
Peru,	•	•	٠,	856	441	Essex,	1,839	788
Pittsfield,		•	•	1,542	678	Georgetown,	3,458	1,366
tichmond,		•	٠,	20	4	GLOUCESTER,	500	217
Sandistield,	•	•		480	204	Groveland,	146	65
Savoy		•		364	135	Hamilton,	638	373
Shettield,		•	.	211	70	HAVERHILL,	1,719	775
Stockbridge, .			.	16	7	Ipswich.	1,757	733
Fyringham,	•	•	.	169	90	LAWRENCE,	818	321
Washington, .		•	.	243	121	LYNN,	235	.75
Williamstown, .			.	808	310	Lynnfield,	1,048	490
Windsor,				1,244	483	Manchester,	288	134
				1		Marblehead,	492	201
			- 1			Merrimac,	40	20
BRISTO	L.		- 1	69,686	\$25,453	Methuen,	1,623	700
						Middleton,	410	150
Acushnet,				1,943 2,387	896	Newbury,	876 832	375 284
Attleborough, .					<b>1,</b> 133	NEWBURYPORT,		

### ${\tt AGRICULTURAL\ PRODUCTS\ BY\ NAME--Continued.}$

### TABLE TURNIPS — Continued.

COUNTIES, CITIES, AND	Towns.	Bushels	Value	COUNTIES, CITIES, AND TOWNS.	Bushels	Value
ESSEX - Con.				HAMPSHIRE - Con.		
North Andover, Peabody, Rockport, Rowley, SaleM, Salsbury, Saugus, Swampscott, Topsfield, Wenham, West Newbury,			\$247 1,629 505 94 186 196 541 50 997 313 375	Huntington, Middlefield. NORTHAMPTON, Pelham, Plainfield, Prescott, Southampton, South Hadley, Ware, Williamsburg, Worthington,	154 145 1,105 114 72 102 444 238 676 1724 210	\$69 666 294 53 61 44 164 76 304 72 93
FRANKLIN.		8,70812	\$3,291	MIDDLESEX.	60,621	\$20,862
Ashfield, Bernardston, Coharlemont, Colrain, Conway, Deerfield, Erving, Gill, Greenfield, Hawley, Heath, Leverett, Leyden, Monroe, Montagne, New Salem, Northfield, Orange, Rowe, Shelburne, Shutesbury, Sunderland, Warwick, Wendell, Whately,		399 152 902 242 660 254 31 258 287 115 200 236 1,290 301 291 107 246 111 578 287 115 107 246 111 278	129 35 196 106 116 108 118 122 121 45 102 41 84 103 511 197 115 886 62 95 54 91 91 92 94 94 94 94 94 94 94 94 94 94	Acton, Arlington, Arlington, Arlington, Ashby, Ashland, Ayer, Bedford, Belmont, Billerica, Boxborough, Burlington, Carlisle, Chelmsford, Concord, Dracut, Dunstable, Everett, Framingham, Groton, Holliston, Hopkinton, Hudson, Lexington, Littleton, Littleton, Lowell, Maldeen,	651 1,634 1772 403 85 376 410 1,567 40 4,209 146 495 1,870 9,498 87 162 810 274 1,050 537 4,240 537 4,040 537 1,400 512	241 586 48 167 25 105 166 325 18 1,700 66 128 979 2,768 38 57 397 105 371 295 81 1,170 483 38 381 1,170 485 2,500 2,500 3,500
HAMPDEN.		21,3741	\$7,117	Marlborough, Maynard, Medford,	619 100 272	271 45 71
Agawam, Blandford, Brindfield, Chester. Chicopee, Franville, Hampden, Hoffwer, Longmeadow, Londow, Monson, Monson, Montgomery, Talmer, Rissell, Southwick, Speriver feld, Wales, Westfield, West Springfield, Wilbraham,		3,231 448 111 498 1,150 498 44 41 847 974 871 991 251 530 236 <sup>1</sup> 2 293 2,247 617 188 2,536 4,250 482	\$05 109 47 221 1423 159 12 14 200 256 229 256 89 200 65 62 22 204 55 612 1,461 165	Metrose, Natick. Newton. North Reading, Pepperell, Reading. Sherborn, Shirley. Somedynlle, Stoneham, Stow, Sudbury, Townsend. Tyngsborough, Walcheld, Walltham, Wayland, Westford, Westford, Winchester, Woburn,	62 1.710 3,855 690 56 551 625 75 550 82 2,066 4,403 534 534 534 534 534 534 534 53	20 679 1,473 264 144 190 239 32 237 31 42 1,185 1,771 222 135 218 415 218 137 147 142 1,400 2,710
HAMPSHIRE.		6,88612	\$2,681	N. A. NYMYL CHATAM		
Amberst		528 643	115 394	NANTUCKET.	3,356 3,356	\$1,141 1,141
Thesterfield, Tumnington, Easthampton, Infield, Foshen,		350 68 377 179 62	121 34 150 78 26	NORFOLK.	19,5141	\$8,062
Franby,		25 176 965 81	11 77 218 61	Bellingham, Braintree,	54713 655 855 75	273 255 286 35

### AGRICULTURAL PRODUCTS BY NAME — Continued.

TABLE TURNIPS — Concluded.

Counties, Cities, and Towns	Bushels	Value	Counties, Cities, and Towns.	Bushels	Value
NORFOLK - Con.			WORCESTER - Con.		
Dedham	. 1,756	\$634	Chariton,	403	\$169
Dover,	956	360	Clinton,	126	52
Foxborough,	. 721	311	Dana,	17212	82
Franktin,	2,007	989 125	Douglas,	181 550	55
Hyde Fark,	403	205	Pudley,	1.692	207 923
Medway,	365	206	Gardner,	119	200
Millis,	. 48	21	Grafton,	732	307
Milton,	1,003	819	Hardwick,	244	105
Needham,	3,514	1,041 394	Harvard,	299	113
Norwood	. 896 492	154	Holden,	1,684	272 412
Quinev,	751	249	Lancaster,	505	201
Randolph,	. 185	91	Leicester,	1.496	717
Sharon,	. 744	332	Leominster,	424	177
Stoughton,	. 160	95	Lunenburg,	1,178	542
Walpole,	339 1,016	160 204	Mendon,	401 1,192	215 475
Weymouth,	. 1,016	345	Milibury,	938	357
Wrentham,	931	478	New Braintree	297	127
*			Northborough,	254%	115
DI MACCIMIT	00.010	010 001	Northbridge,	661	322
PLYMOUTH.	30,810	\$12,994	North Brookfield,	311 14213	142 43
Abington,	. 942	499	Oxford,	160	67
Bridgewater,	1,775	870	Paxton,	210	104
Brockton,	. 883	481	Petersham,	329	154
Carver	. 380	190	Phillipston,	129	50
Duxbury	. 1,630	701 53	Princeton,	440 319	167 143
East Bridgewater,	1,827	956	Rutland,	472	172
Hanover,	. 125	61	Shrewsbury,	542	253
Hanson,	.   789	385	Southborough,	392	169
Hingham,	. 754	323	Southbridge,	170	.78
Kingston,	588	296 708	Spencer,	2.33 1,062	111 331
Marion,	. 1,428 277	132	Sterling,	458	196
Marshfield,	1,359	556	Sutton,	465	191
Mattapoisett,	1,860	728	Templeton,	253	103
Middleborough,	. 3,624	1,812	Upton	1941,	89
Pembroke,	442	921	Uxbridge,	906½ 159	472 71
Plymouth,	2,109 394	197	Warren,	268	171
Rochester,	1,652	677	Westborough,	417	163
Rockland,	. 181	106	West Boylston,	706	416
Scituate,	. 760	431	West Brookfield,	70	35
South Abington,	354	182	Westminster,	9467 <sub>2</sub> 102	354
South Scitnate,	4,754	616 354	Winchendon,	3,8241 <sub>2</sub>	
Wareham,	1,035	538	WORLESTER,	0,5=4.2	1,700
	2,000			<del></del>	
SUFFOLK.	5,832	\$14,892	RECAPITULAT	TON.	
Boston,	4.854	14,580			
CHELSEA,	. 20	10	THE STATE.	339,720	\$146,761
Revere	. 950	200		17.201	
Winthrop,	. 8	2	Barnstable,	17,684 19,425	7,489 7,00
			Berk-hire,	69,686	25,450
WORCESTER.	32,061	\$14,072	Dukes,	3,737	1,679
onone in.	52, 01		Essex,	40,071	16,36
Ashburnham,	. 177	76	Franklin,	8,70812	5,29
Athol,	67012	282	Hampden,	21,3741	7.11
Aubura,	. 824	105	Hampshire,	6,5861 <sub>2</sub> 60,621	2,68
Barre,	329 322	245 95	Middlesex,	3,556	1,14
Blackstone,	914	420	Norfolk,	19,514-2	<.u6
Bolton	. 240	98	Plymouth,	30,810	12,09
	. 144	78	Suffolk,	5,832	14,893
Brookfield,	. 859	424	Worcester,	32,064	14,073

### AGRICULTURAL PRODUCTS BY NAME — Continued.

RECAPITULATION. FOR THE STATE.

[The "Quantity" and "Value" columns in this Recapitulation are State aggregates for all the Products given by Name. Products marked with an asterisk are given in detail by towns on pages 587-729, ante. In the consideration of these State aggregates, reference to the explanatory notes on pages 3-6 of this Volume will often be found of value.]

CLASSIFICATION OF PRODUCTS.	Basis	Quantity	Value	Average Value	Number of Cities and Towns making return	Number of Persons making return	Average Value to each Person
Animal Products.			\$3,218,444	-	-	_	_
Beeswax (sale),	pounds	673	242	\$0.36	65	97	\$2.49
(use),	pounds	296 12,707	96 12,818	$0.32 \\ 1.01$	56 258	63 2,203	$\frac{1.52}{5.82}$
Candles (sale),	pounds	1,913	249	0.13	36	42	5.93
Hides,	pounds	29,514 7,493 94,258	4.063 27,048	0.14 3.61	180 247	$\frac{1,198}{2,067}$	3.39 13.09
Honey,	pounds cords	94,258 643,80034	17,737 3,090,189	$\frac{0.19}{4.80}$	277 348	$\frac{1,102}{37,825}$	16.10 81.70
Pelts,		6,944	4,570	0.66	170	558	8.19
Wool, merino*	pounds pounds	27,738 16,91314	$\frac{6,548}{4,476}$	$0.24 \\ 0.26$	75 62	167 157	39.21 28.51
other than merino or Saxony,*	pounds	212,893	50,408	0.24	227	2,121	23.77
Clothing, Needle-work, etc.			\$84,141	_	-	-	_
Blankets (sale),	pairs	2	4	\$2.00	1	1	\$4.00
Boots (including "work on"), Cardigan jackets (sale),	pairs	187,160	34,073 6	$0.18 \\ 3.00$	41	112	304.22 6.00
(including "work		_	225	0.13	_	5	
on ''),	yards	1,774 14,900	4,427	0.13	3 50	68	$45.00 \\ 65.10$
Clothing (including "work on"), . Crocheted goods (sale),		-	7,579 508	-	32 23	110 45	$68.90 \\ 11.29$
Gaiters (sale),	pairs .	200	350	1.75	1	1	350.00
Gloves (sale)	pairs	107,384	$\frac{1}{8,403}$	$0.50 \\ 0.078$	1 48	397	$\begin{array}{c} 1.00 \\ 21.17 \end{array}$
Knit goods (sale),	· . ·	-	196	-	9	10	19.60
Leggings (sale),	pairs	74 531	18 304	$0.24 \\ 0.57$	$\frac{2}{27}$	3 34	$\frac{6.00}{8.94}$
Mittens (sale),	pairs	3,047 184	668 403	$\frac{0.22}{2.19}$	45 21	94 22	7.11
Rugs (sale),	: :	114	285	2.50	17	24	11.88
Shirts (sale), (including "work on"),		175 3,300	131 160	$0.75 \\ 0.048$	12	. 15	$8.73 \\ 40.00$
Shoes (including "work on"),	pairs	189,330	25,080	0.13	36	162	154.81
Skirts (sale),	pairs .	130 1,220	110 601	0.85	$\frac{7}{24}$	8 35	$\frac{13.75}{17.17}$
Stockings (sale),	pairs pairs	802 2,402	433 76	$0.54 \\ 0.032$	30 2	37 2	$\frac{11.70}{38.00}$
Yarn (sale),	pounds	75	64	0.85	9	10	6.40
(use),	pounds	39	216	0.92	2	7	5.14
Dairy Products.			\$13,080,526	-	-	-	-
Butter (sale),*	pounds pouuds	6,487,341 3,198,198	1.707,463 \$23,608	\$0.26 0.26	331 342	17,341 26,635	\$98.46
Cheese (sale),*	pounds	276,258	25,160	0.001	100	340	74.00
(use),*	pounds gallons	82,866 263,15834	5,527 202,706	0.107	173 252	2,882	$\frac{11.36}{70.34}$
Milk,*	gallons	72,528,628	10,312,762	0.14	348	35,127	293.58
Food Products.			\$632,537	-	-	-	-
Canned fruit (sale),	pounds pounds	11.104 SS1,976	2,422 131,252	\$0.17 0.15	92 319	$154 \\ 12,171$	$$15.73 \\ 10.78$
(use),	quarts	1,136	217	0.19	31	58 [	5.71
(use),	quarts gallons	12,938½ 100	2,826 75	0.22 0.75	246	1,292	$\frac{2.19}{75.00}$
Dried fruit (sale),	pounds	22,108	1,802	0.082	104	202	8.92
(use),	pounds bottles	73,191 $35,467$	6,736 3,051	0.092	244 13	2,032 20	3.31 152 <b>.5</b> 5
lue,	bottles tons	1,056	172	$0.16 \\ 1.25$	75 298	131 3,227	$\frac{1.31}{67.48}$
fce-cream (sale),	gallons	174,27458 650	217,771 895	1.38	2	2	447.50
Lard (sale),	pounds gallons	$\frac{2,000}{27,216}$	230 24,721	0.10	95	779	$\frac{200.00}{31.73}$
(use),*	gallons	22,1474	20,602	0.93	138	2,018	10.21
Maple sugar (sale),*	pounds pounds	480,068 312,119	47,056 30,059	0.098	97	1,544	52.38 $19.49$
l'iekles (sale),	barrels barrels	1,561† 1,511†	10,234 11,759	6.56 6.49	148 271	259 2,713	$\frac{39.51}{4.33}$
Sausages (sale),	pounds	1,500	180	0.12	1	1	180.00
Sorghum molasses (sale), (use),	gallons gallons	122 257	70   131	0.57 0.51	4 7	10	17.50 13.10
		480,556	77,008	0.16	310	3,092	24.93
Vinegar (sale),*	gallons gallons	241,165	43,148	0.18	306	7,633	5.65

# AGRICULTURAL PRODUCTS BY NAME — Continued. RECAPITULATION. FOR THE STATE — Continued.

Classification of Products.	Basis	Quantity	Value	Average Value	Number of Cities and Fowns making return	Number of Persons making return	Average Value to each Person
Greenhouse Products.			\$688,813		-		
Flowers, leaves, and vines, cut Plants, flowering and other		_	882,925 805,888	_	104 228	802 1,107	\$1,267.96 276.31
Hothouse and Hothed Products.			\$73,983	_	_	_	-
Asparagus plants, Asparagus roots, Cabbage plants, Cauliflower plants, Celery plants, Pepper plants, Tobacco plants, Tomato plants,		500 20,000 5,977,371 2,000 1,159,694 3,800 115,000 1,894,829	3 50 24,558 20 12,392 61 120 36,779	\$0.006 0.003 0.004 0.01 0.011 0.016 0.001 0.019	1 1 255 1 138 2 2 266	1 863 1 267 3 4 1,020	\$3.00 50.00 28.46 20.00 46.41 20.33 30.00 36.05
Liquors and Beverages.			\$395,173	-	-	_	-
Brandy, cider	gallons gallons gallons gallons gallons gallons gallons gallons gallons	2,381,552 2,483,641 7,877 ½ 21,672 282 85 15,260 ½ 8,538 ¾	180,178 170,282 4,585 11,675 21 18,056 10,141	\$2.00 0.076 0.069 0.58 0.54 0.12 0.25 1.18	$\begin{array}{c} 1\\ 317\\ 328\\ 100\\ 211\\ 2\\ 4\\ 102\\ 219\\ \end{array}$	6,319 17,848 241 1,926 2 4 159 723	\$200,00 28.51 9.54 19.02 6.06 17.50 5.25 113.56 14.03
Nursery Products.			\$138,439	-	-	-	_
Shrnbs,		455,901 149,779 358,633 114,703	21,807 53,146 49,210 14,276	\$0.048 0.35 0.14 0.12	65 165 84 95	86 306 109 131	\$253,57 173,68 451,47 108,98
Toultry Products.			\$2,227,799	-		-	
Eggs,* fancy game Feathers. Manure, hen and bird Poultry, dressed: chickens,* Poultry, dressed: trikeys,* Poultry, dressed: turkeys,* Poultry, dressed: other than chickens	dozen dozen dozen pounds bushels pounds pounds	7,072,18714 19,055 941 19,364 871,97314 2,001,260 268,028 114,495	1,615,582 22,135 1,143 3,521 153,836 349,689 22,237	\$0.228 1.11 1.21. 0.18 0.41 0.17 0.15 0.19	348 145 20 220 343 340 134 208	34,786 261 21 745 22,978 18,745 254 977	\$46.44 \$4.81 54.43 4.73 6.69 18.66 156.26 22.76
ens, geese, and turkeys,*	pounds	114,958	19,967	0.17	225	797	25.05
Wood Products.  Ashes saic'. (use').  Bark, Basket willow (sale), Bean poles (sale), (use), Butts, white onk Charcoal (sale), (use'). Fence rails (sale), (use'). Firewood (sale), (use'). Frost blocks. Hoop poles (sale), (use'). Hop poles (sale), (use'). Logs (sale), (use), Logs, box-board (sale), (use), Logs, sale, (use), Logs, sale, (use), Logs, sale, (use), Logs, sale, (use), Logs, sale, (use), Railroad sleepers, Shingles (sale), (use), Railroad sleepers, Shingles (sale), (use), Railroad sleepers, Shingles (sale), (use), Railroad sleepers, (for powder), (for pulp),	bushels bushels cords pounds  cords bushels bushels bushels  cords cords  M  feet M feet cords / cords / cords / cords  feet M feet  M feet  M feet  cords  cords  cords  cords  cords  cords  cords  cords  cords  cords  cords  cords	9,104 278,371 1,75274 6,425 6,050 513 3 290,528 250 90,981 89,131 298,8854 284,108 28,17 50,084 1,022 1,50 1,	\$2,924,574 2,158 70,482 8,944 8,356 76 8 12 30,311 24 6,218 9,50,528 881,888 250 4,021 10 308 9 5,725 5,725 5,725 10 110 40,528 107,459 107,459 107,459 108,467 110,467 110,567	\$0.24 0.25 5.10 0.055 0.013 0.016 4.00 0.104 0.068 0.075 3.28 3.10 0.065 0.005 0.005 0.005 0.005 0.005 0.005 0.005 0.105 0.005 0.105 0.005 0.105	183 313 57 4 4 3 1 51 4 91 179 326 8 338 1 65 65 65 10 1 274 257 7 2 2 3 3 1 4 2 1 2 1 2 1 2 1 2 1 2 1 3 1 3 1 3 1 3 1	558 23,434 263 5 4 4 155 546 6,708 26,158 197 6 28,15 197 6 199 6 28,15 197 6 197 6 197 6 197 6 197 197 197 197 197 197 197 197 197 197	\$5.87 \$.01 71.20 19.00 2.67 12.00 22.67 12.00 22.57 12.22 141.72 20.44 1.67 20.44 1.67 20.44 1.50 240.56 113.00 21.24 45.00 45.00 12.40 45.00 12.40 45.00 12.40 45.00 12.40 14.17 16.10 17.4

# AGRICULTURAL PRODUCTS BY NAME—Continued. RECAPITULATION. FOR THE STATE—Continued.

CLASSIFICATION OF	PRODUCTS.	Basis	Quantity	Value	Average Value	Number of Cities and Towns making return	Number of Persons making return	Average Value to each Person
Wooden G	oods.			\$33,948	_	_	-	_
Anchor stocks (sale)			147	130	\$0.89	3	5	\$26.00
Axe handles (sale), .		: :	$\frac{4,708}{2,175}$	1,409 664	0.30 0.31	89 133	139 337	10.14 1.97
Barrels (sale),		: :	122	97	0.80	6	8	12.13
(use) Barrels, cranberry (s	ale).	: :	211 97	71 104	$\frac{0.34}{1.07}$	13 3	14 7	5.07 14.86
(u	ise),		13	19	1.46	1	2	9.50
Barrels, half (sale), . Basket rims (sale), .	: : :	: :	5,2S2 4,700	1,112 179	0.21	7	12 1	92.67 179.00
Baskets (sale),			229,058	5,701	0.025	38	54	105.57
(use), Brooms (sale),	: : :		6,649 37,894	109 6,310	$0.016 \\ 0.17$	22 21	24 30	4.54 210.33
Brushes (sale),		: :	213 23,654	47 1,820	$0.22 \\ 0.077$	18 18	2:2 47	$\frac{2.14}{38.72}$
(use),			367	95	0.26	8	Ð	10.56
Buckets, ship Clothes driers (sale),		: :	$\frac{450}{2}$	887 3	$0.75 \\ 1.50$	1	1	337.00 3.00
(use),			4	4	1.00	3	3	1.33
Die bloeks (sale), . Flails (sale),	: : :	: :	500 144	500 96	1.00 0.67	1 1	1	500.09 96.00
Hammer handles (sal		: :	1,432 238	102 40	0.07	12 16	12 19	$\frac{8.50}{2.11}$
Hoops (sale),		: :	908,479	6,635	0.007	30	77	86.17
Hoops, barrel (sale),		: :	250 202,290	14 1,191	0.055	5 14	5 30	2.50 39.70
(use),		: :	395	10	0.025	3	6	1.67
Hoops, half-barrel (s lloops, nail keg (sale	aie),	: :	7,700 1,172,100	$\frac{39}{4,759}$	.005	3 19	, გი	13.00 5.53
Ladders (sale), Mopsticks (sale),	· · · ·	dogon .	6 24	. 9 50	1.50	1 1	1	9.00
Ox-bows (sale), .		dozen pairs	125	99	$\frac{1.25}{0.79}$	15	16	6.19
Ox-yokes (sale),		pairs	111 170	93 595	0.84 3.50	38 30	42 35	2.21 17.00
(use),		: :	180	411	2.28	63	93	4.42
Pails, stable Picture frames (sale)		: :	150 129	150 58	0.45	1 7	17	150.00 8.29
(use)		: :	47	20	0.43	5	6	3.33
Rounds, ladder (sale Sleds (sale),	),	1: :	. 400	<b>4</b> 50	$0.01 \\ 25.00$	1 1	1 1	4.00 50.00
Spokes, wagon (sale)			3,000	105 90	0.085	1	1	105.00 90.00
Strawberry crates (s. Whipstocks (sale),		: :	120 1,680	158	$0.75 \\ 0.094$	12	15	10.53
(use), . Not classified (sale),			303	48 431	0.16	23 5	36 6	1.33 71.83
			1					11100
Other Proc				\$609,989		_	_	
Boxes, palm-leaf (sal Braid, palm-leaf (sal		yards	218 3,000	26 15	\$0.12	3	3	\$8.67 15.00
Buttresses, lightning	rod		400 320,349	260 13,741	$0.65 \\ 0.042$	1 1	1 50	$260.00 \\ 274.82$
Carrageen		pounds	38,716	2,844	0.073	7	74	88.43
Collars, husk		dozen	5	3,513 52	10.40	7	94 1	37.37 52.00
Conductor irons, .			8,000	320	0.04	1	1	320.00
Corn, broom Evergreen goods, .		pounds	50,525	2,037 4,180	0.04	16 37	47 65	43.34 64.31
Flax,		pounds	40	5	.125	1	1	5.00
Grape cuttings, Harnesses (sale),		: :	80,000 17	$\frac{420}{301}$	.005 17.71	1 5	1 5	420.10 $60.20$
Hops.		pounds	63 13,967	1,084 2,632	17.21 0.19	16 108	25 181	$\frac{43.36}{14.54}$
Horse powders (sale		pounds	300	225	0.75	1	1	225.00
Hothed mats (sale), . (use), .		•	234 3,362	309 4,989	1.32 1.48	9 38	11 90	28.09 55.43
Jewelry chains (sale	), : : :	yards	18,000	450	0.025	1	4	112.50
Liniment (sale), (use),		bottles bottles	4,867 121	1,348 64	$0.28 \\ 0.53$	16 13	17 14	79.29 4.57
Manure, sea		cords	25,546	44,645	1.75	58	934	47.80 6.00
Mats, hnsk	), : : :	: :	16,800	6 150	0.75 0.009	1 3	1 3	50.00
Oil (sale) (use)	),	gallons	1,481	1 786	0.250 0.53	1 8	2 15	.50 52.40
(nse),		gallons	111	27	0.34	9	10	2.70
Ointment (sale), Roots and herbs, r	nedicinal and		-	50	-	1	1	50.00
aromatic			15,029	5,338	0.36	53	56	95.02
Seeds, garden, field, grass		pounds bushels	53,8691 <sub>4</sub> 27234	$\frac{23,025}{453}$	0.44 1.66	13 <b>3</b> 53	270 71	87.50 6.38
millet		hushels	283	90	0.32	6	6	15.00 50.00
Soft soap (sale),		pounds barrels	$\frac{1}{451?_3}$	2,174	80.00 4.81	1 33	37	58.76
. , , ,		+	· · · · · · · · · · · · · · · · · · ·		1	1		

# AGRICULTURAL PRODUCTS BY NAME—Continued. RECAPITULATION. FOR THE STATE—Continued.

CLASSIFICATION OF PRODUCTS.	Basis	Quantity	Value	Average Value	Number of Cates and Towns making return	Number of Persons making return	Average Value to each Person
other Products - Con.							
Soft soap_use),	barrels	3,8173	\$17,295 1,46	\$1.49 0.013	224	2,980	\$5.80 15.73
Straw braid (sale),	yards	25,880 100	100	1.00	ī	22	100.00
	pounds	4,210,903	474,929	0.113	50	1,273	371.62
Webs, palm-leaf Wheat straw, bleached Whipashes (sale), (use),		3,700	171	0.016	I	3	57.00
Wheat straw, bleached	pounds.	615 1,009	368 367	0.60	1 5	1 9	365.00 40.79
(use),	: :	171	25	0.15	9	11	2.27
(braiding),		2,500	20	0.012	1	1	30.00
Window shades,		79	118	1.49	1	1	118.00
Cereals.			\$1,855,145	-	-	-	-
Barley,*	bushels	68,997	51,040	\$0.74	246	1,915	\$20.6
Buckwheat,*	bushels bushels	61,021 <sup>1</sup> 3 2,147,390	37,347 1,271,349	0.61	227 335	2,881 23,663	16.0; 55.1;
Corn, pop	bushels	41,877	49,968	1.19	304	3,018	16.56
Dats,*	bushels	619,66713	273,318	0.44	291	8,059	33.91
live, · · · · · · · · · · · · · · · · · · ·	bushels	$232,107\frac{1}{2}$	164,131	0.71	332	6,820	24.04
Wheat,*	bushels	7,16012	7,942	1.11	106	510	23.30
Fruits, Berries, and Nuts.			\$2,680,804	-	-	-	-
Apples.	bushels	4,545,800	1,174,451	\$0.26	341	04,078	\$34.16
Apricots,	bushels	1,07234	13 1,263	1.73 1.18	108	6 309	2.17 4.09
Blackberries,	quarts	382,163	38,624	0.101	279	1,996	19.33
Blueterries,	quarts	656,297	52,767	0.077	258	2,975	17.74
Butternuts,	ushels	10,89614	5,509	0.51	234	2,053	2.68
Therries	bushels bushels	$\frac{5,0301_{2}^{2}}{1,7071_{2}^{2}}$	11,048 4,970	$\frac{2.20}{2.91}$	274 148	1,718 745	6.43 6.67
The structs, The structs, Trab-apples, Traberries, Traberries, Traberries, Traberries,	pounds	139,982	2,215	0.016	192	482	4.6
Crab-apples,	bushels	11,4884	7,914	0.69	302	2,513	2.8
ranberries,	barrels	105,106 \(\frac{1}{2}\)	540,909	5.15	294	6,254	86.49
Jurgants	quarts	315,588	28,631 2,911	0.09	:05	3,119	9.1.
grapes,	bushels,	31.704 51,852	58,650	0.092	174 330	8,517	9.16 6.59
	Sabinoq	1,420,264	58.222	0.041	280	1,911	30.00
(hothouse),	pounds)	300	150	0.50	1	1	150.00
Huckleberries,	quarts bushels	214,508 10,7841g	17.757	0.083	239	1,573	11.20
Metons.	busnels	622,637	3,773 47,637	0.55	62 278	2,085	22.83
Peaches,	bushels/	1,570%	1,639	1.20	85	275	5.90
Peaches. hothouse),	dozen (	7.5	200	2.67	1	1	200.00
Pears.*	bushels	155,578%	147,013	0.96	342	13,195	11.1-
Plums,	bushels bushels	5,948† 5,40612	12,381 11,770	2.08	252 244	2,255 1,766	5.6) 6.6)
Raspherries,	quarts	335,691	32,841	0.698	270	1.246	26,30
Shellbarks,	bushels	4.60012	8,068	1.75	205	1,435	5.60
Strawberries.*	quarts	3,930,710	406,895	0.104	325	5,303	76.73
immoleoernes,	quarts	22,794	2,583	0.113	129	206	8.4
Hay, Straw, and Fodder.			\$11,631,776	-	-	-	
Hay, clover *	tons	15,899 430,026	221,822 7,280,820	\$13.95 16.95	306 348	4,953 87,659	\$45.71 195.63
meadow *	tons	127,719%	1,365,411	10.69	342	18,635	73.2
millet *	tons	8,0521	115,879	14.33	292	0.01-5	38.7
salt *	tons	21,440	198,081	9.24	91	2,357	84.70
thot classified,*	tons	44,278 27 1418	456,371 288.574	10.98 10.63	329	5,181 9,598	93.89
Fodder, barlev	tons	27,141§ 5,144	257,514	10.65	334 266	1.503	50.0
corn *	tons	117.50214	645,960	5.50	344	14,692	43.9
dry *	tons	39,018 %	284,605	7.29	270	11.220	25.3
rape	tons	32,842%	594,482	12.01	343	11,943	83.00
rye	tons	5 7,601	25 71,798	5.00 9.45	305	2,596	25.00 27.00
sorghum	tons	21	95	4.52	1	- 8	11.89
wheat	tons	714	114	15.20	2	2	57.00
Maslin, . ,	tons	16 <sup>1</sup> / <sub>2</sub> 43	210 316	14.55 7.85	3	17	80.00 18.50
Beets for stock),	bushels	293,55013	78,704	0.27	327	2,558	31.01
Cabbage (for stock).	tons	23	140	5.00	2	2	70.00
Turnips (for stock),	bushels	606,3151,	135,052	0.22	\$40	6,411	21.0
Meats and Game.			\$2,252,748	-	-	-	
Beef,*		10,668,941	718,902	\$0.067	307	6,197	\$116.01
	pounds	951,179	73,587	0.077	192	1,063	69.1
Mutton,				0.010			
Mutton, Pigs, dressed Pork,*	pounds pounds	3,500 16,546,752	170 1,063,180	0.049 0.064	347	$\frac{1}{25,302}$	170.00 42.00

<sup>†</sup> Eleven-twelfths.

# AGRICULTURAL PRODUCTS BY NAME — Continued. RECAPITULATION. FOR THE STATE — Concluded.

Meats and G Veal,* Game, wild . Vegeta Artichokes, . Asparagus,* Beaus,* string and s	.bles		Con.								
Game, wild .  Vegeta  Artichokes, .  Asparagus,* .  Beaus,* .  string and :		•	:			1					
Artichokes, . Asparagus,* . Beaus,* . string and				•	pounds pounds	4,570,870 21,934	\$391,169 $4,666$	\$0.086 0.212	317 113	10,758 261	\$36.36 17.88
Asparagus,* . Beaus,* string and							\$5,227,194	-	-	_	_
Beaus, string and	:				bushels	135	178	\$1.32	3	3	\$59.33
string and	•				lunches	1,197,111	100,116	.083	255	1,562	64.09
	shell	*	•		bushels bushels	51,74434 103,645	96,339 89,847	1.86 .87	339 332	$13,357 \\ 6,672$	$\frac{7.21}{13.47}$
Beet greens, .					bushels	24,4334	7,318	.30	174	415	17.63
Beets, table .				. !	bushels /	147,40414	78,839	.53	338	7,898	9.98
Brussels sprouts,				.	bunches (	48,318 25	1,920   100	.039 4.00	20 1	33	58.18 100.00
Diussels spiouts,		•	•		bunches	200	30	.15	1	1	30.00
Cabbage greens,				. '	bushels	15.500½	5,024	.32	28	58	86.62
Cabbage,*			٠	٠,	heads	11,499,517	556,518	.048	339	9,342	59.57
Carrots,* .	•	•	•		bushels / bunches i	295,49534 11,310	102,646 285	.025	336 5	4,163	$\frac{24.66}{40.71}$
Cauliflower, .				. !	heads	250,673	21,046	.083	137	300	70.15
Celeriac,				. ]	roots	700	14	.02	1	1	14.00
Celery,*	•	•	•		bunches pounds	2,440,957	154,879	.063	250	1,029	150.51
Chiccory, Cives,			:	. !	bunches	9,955 1,240	623 85	.062	5 2	5	$124.60 \\ 42.50$
Corn, green *.					bu-hels	412,5601	239,056	.58	339	9,438	25.33
Corn salad,					quarts	190	10	.10	1	1	10.00
Cucumbers,* .	•	•	•	•	bushels !	\$5,5\$5 <sup>1</sup> 2 12,640,751	79,389 88,110	.92 $.006$	320 277	4,945 1,714	$16.05 \\ 51.42$
Dandelions, .					bushels	83,461	55,067	.66	146	505	109.04
Egg plant, .						593	23	.038	2	• 2	11.50
Endive,					heads	100	5	.05	1	1	5.00
Horse radish, . Kale,	•	•	٠	:	pounds bushels	315,728 1,590	8,795 715	.027	63 5	113	77.83 119.17
Kohl rabi, .	:	:	:	:	bushels /	1,550	118 8	1.00	1	1	3.00
					roots	800	20	.025	1	1	20.00
Leeks,					bushels	778	57	.073	3	3	19.00
Lettuce,* . (hotbed),	•		•	•	heads heads	4,206,815 90,500	$\frac{109,869}{2,209}$	.026	265 2	1.173	$93.66 \\ -1.100.00$
Martynias,	:	:	:		bushels	785	1.500	1.91		Ę.	214.29
Mushrooms, .					pounds	3,211	1,751	.55	6	7	250.14
Okra,				•	bushels bushels	910 00014	020.004	1.50 .85	$\frac{2}{326}$	$\frac{2}{4,025}$	3.00
Onions,*		•	•	•		316,882¼ 18,174	$268,264 \\ 515$	.928	10	4,025	66.65 46.82
(for setting	ont	),			bushels	135	600	4.44	2	•2	300.00
Oyster plant, .					busnets /	1,344	1,346	1.00	35	56	
Donalar.					bunches (	$\frac{400}{9,611}$	6,581	.05	2 55	$\frac{2}{127}$	10.00 $51.52$
Parsley,			•	•	bunches	180	9	.05	1	1	9.00
Parsnips, .					bushels	48.975	30,541	.62	297	1,825	16.73
Pease,					bushels	7,280½ 113,330½	8,251	1.14	213	738	11.22
green * Peppers,	•	•	٠	:	bushels bushels	113,330½ 12,212¾	125,273 7,225 1,904,225 112,735	$\frac{1.11}{.59}$	328 174	6,914 493	$18.12 \\ 14.51$
Potatoes #		:	:	÷	bushels	3,584,505	1,904,225	.53	347	35,757	53.21
Pumpkins,* .					pounds	30,527,527	112,735	.003	333	9,632	11.70
Radishes, .		•	٠	٠	bunches bushels	537,253 20	16,372 10	.03 .50	120 1	255 1	64.20 10.00
Bluck Rhubarb, .	:	•	:	•	pounds	1,885,946	33,505	.017	300	2,218	15.11
Sorrel,			:	:	bushels	20	40	2.00	1	1	40.00
Spinach					bu-hels	119,832	49,528	.41	124	431	
Squashes,* .	•			٠	pounds bunches	20,357,095 168	206,517	.01	343 1	10,639	19.41 7.00
Tarragon, . Tomatoes,* .	:	:	:	:	burchels	322,0563	164,307	.51	338	6, 31	24.05
(hothou	ise),		:	Ċ	pounds	200	135	.68	1	1	135.00
Turnips, table *					bushels /	339,720	146,761	.43	337	7,003	20.96
Watercress					bunches (	1,300 404	55 33	.042	3	5 6	11.00 5.50
Not classified,			:	:	· · ·	+04	341,926	001	265	17,379	19.65

### AGRICULTURAL PRODUCTS BY NAME — Concluded.

### RECAPITULATION OF AGGREGATE VALUES, BY CLASSIFIED TITLES. FOR THE STATE.

[For a recapitulation of aggregate values, by classified titles, for Agricultural Property, see page 818.]

CLASSIFICATION OF PRODUCTS.													Aggregate Value		
THE STATE.										\$47,750,083					
Animal products,															3,218,414
lothing, needle-work, etc.															81,111
Dairy products,	٠.														13,080,520
∃ood products, '															632,537
Food products, Freenhouse products,														. 1	688,813
Tothouse and hothed prod	uets,														73,983
														. /	395,17
-															138,439
Poultry products,															2,227,79
Vood products,															2,921,57
Vooden goods,															33,94
Other products,															600,98
Cercals															1,855,14
Fruits, berries, and nuts,															2,680,80
lay, straw, and fodder, .															11,631,77
Meats and game,															2,252,749
Vegetables,													i.		5,227,19

#### PRINCIPAL AGRICULTURAL PRODUCTS, WITH ACREAGE. FOR THE STATE.


[The whole number of persons making return of the quantities raised of the seventeen principal crops presented below did not make corresponding return as to the acreage devoted to each crop; the proportion of the returns of acreage was highly satisfactory, however, for 91+ per cent of the producers raising the seventeen crops supplied the figures showing the number of acres used for each crop. The aggregate quantities and values for each of the seventeen crops were naturally less when only those returns were included that contained acreage, but this loss was small, for in the acreage showing 90+ per cent of the aggregate quantity and 95+ per cent of the aggregate value, of the seventeen crops, as given on pages 739 to 734, for the State, are represented.

That the acreage showing is thoroughly representative and correct is shown by the fact that the average values per bushel, ton, pound, etc., as derived from the State figures on pages 739-734 were very nearly identical with the average values derived from the acreage returns.

Only one presentation of "average yield per acre" needs explanation, that being the product per acre—174.71 bushels—for "Onions." This figure being but little over helf of the average yield per acre reported in 1875 the returns were examined and the small average explained. In the towns in which onions are cultivated as a special crop the return per acre ran comparatively very high. Thus, in Danvers the average yield per acre, for onions, was foun to be 375 bushels; in Newbury, 313 bushels; in Peabody, 325 bushels; in Sunderland, 552 bushels; and in Revere, 358 bushels. In these five towns, representing a little more than one-fifth of the acreage returned as devoted to onion culture, the product was 131,644 bushels or very nearly half the product for the entire State, the average yield per acre for the five towns combined being 375 bushels. For the remainder of the State, an average of but 117 bushels per acre is secured. Averages always denoting the mean, or middle figure, the State average of 174.71 bushels per acre is explained and sustained for it is the mean, or middle figure between the high and low figures previously indicated.

Of the total acreage of cultivated land in the State, or 959,260% acres, the acreage returned for the seventeen crops amounted to 753,193+, or 80,20 per cent of the whole cultivated area. The average value of yield per acre, for the seventeen crops, for the State, was \$19,15, on an average value per acre for all cultivated land of \$65,76, or a gross return of 39+ per cent per acre.]

		Puo	pter	s,				Acreage	Basis	Average Yield per Acre	Average Value of Yield per Acre
Barley,							.	2,219.75	bushels	25.61	\$21.61
Buckwheat,							!	4,202.21	bushels	13.22	8.75
'orn, Indian .							.	48.885.19	bushels	43.62	25.82
ranberries, .							. !	2,900.19	barrels	19.21	57.58
lay, elover .								11,850.11	tons	1.46	19.45
Hay, English .								393,082.85	tous	1.07	18.13
Hay, meadow .							.	137,257.04	tons	0.92	10.08
lav, millet .								5,399.82	tons	1.56	22.42
lay, salt								23,009.48	tons	0.93	9.50
lay, not classified								48,110.11	tons	0.82	9.04
Dats,	•						. 1	18,235.40	bushels	33.73	14.95
Duions,							. !	1,580.44	bushels	*171.71	140.47
Potatoes,							. 1	33,858.31	bushels	103.12	51.45
Rye,							1	18,350.70	bushels	12.94	9.05
Strawberri <b>e</b> s								1,321.64	quarts	2,106.94	202.27
l'obacco,							.	2,673.68	pounds	1,548.70	179.65
Wheat,								253.95	bushels	16.06	16.35



### AGRICULTURAL PROPERTY.

BY NAME.

### AGRICULTURAL PROPERTY BY NAME.

LAND.
CULTIVATED LAND.

	COUNTIES, CITIES,	HAY (U	sed for)		AL CROPS d for)	MARKET	GARDENS	NUR	SERIES
	AND TOWNS.	Acres	Value	Acres	Value	Acres	Value	Acres	Value
1	BARNSTABLE.	4,918%	\$180,372	1,8735	\$108,525	473/2	\$1,700	1334	\$1,615
2	Barnstable,	1,68814	40,544	49312	36,553 2,370	37	1,060 180	-	-
3	Bourne,	29912	11,930 2,150	641 <sub>2</sub> 451 <sub>4</sub>	2,510	-	-	-	-
5	Brewster,	13212	6,110	72	2,935	-	-	_	-
6	Dennis,	176	10,000 6,481	158 <sup>1</sup> / <sub>2</sub> 33 <sup>3</sup> / <sub>8</sub>	12,615 658	-	_	1/2	25
8	Eastham,	11514 55334	34,620	29634	20,156	2	200	412	1,200
9	Harwich,	224	11,610	6114	7.712		_		-
10	Mashpee,	237g 585	16,066	31578	7,746	_	-	-	-
$\frac{11}{12}$	Orleans,	11	760		~	41/2	260	1	30
13	Sandwich,	681 <sup>1</sup> 4 195	23,620 6,514	22734 2314	6,847 740	_	_	113	55
14 15	Truro,	10612	4,235	776	263	-	-	614	305
16	Yarmouth,	87	5,300	67,5	7,210	-	~	-	
17	BERKSHIRE.	98,29634	\$3,732,086	27,29814	\$1,238,351	184%	\$27,987	42	\$3,160
18	Adams,	2,3925	143,664	5023g	35,251	714	523	5	150
19	Alford,	1,40934	44,225	720	23,326 4,857		_	-	-
20	Becket,	4,235 3,67134	39,828 <sup>1</sup> 118,637	348 75558	26,806	-	-	-	-
21 22	Cheshire,	1,059	61,941	173	10,424	41/2	450 -	_	_
23	Dalton, · · ·	$1,852\frac{1}{8}$ $2,497\frac{1}{4}$	90,380 92,778	389 1/8 1,492 1/3	23,679 <b>54</b> ,991		-	-	-
$\frac{24}{25}$	Egremont, Florida,	2,238	30,444	221 3g	3,724	1 -	5,780	-	_
26	Great Barrington, .	4,828%	297,617 68,662	2,255 <sup>7</sup> 8 764 <sup>1</sup> 4	118,175 22,478	481/2	0,100	-	-
27 28	Hancock, Hinsdale,	. 2,420 3,14334	70,482	$430^{1}i$	9,369	- 1	-	-	-
29	Lanesborough,	3,965	148,682	95514	42,136 55,880	31/2	1,200	314	113
30	Lee, · ·	. 2,819 3,15234	175,449   170,601	85034 80634	45,983		1,449	1314	1,607
$\frac{31}{32}$	Lenox,	2,64234	63,408	574%	15,181	- 1	-	-	_
33	Mount Washington,	70912	$\frac{12,120}{25,347}$	307 229	6,466 5,166	-	_	-	-
34 35	New Ashford, New Marlborough,	. 1,11634 4,5591 <sub>4</sub>	138,207	2,0793	58,006		0.100	11/4	125
36	North Adams, .	. 1.949 5	136,924	372 3377 <sub>8</sub>	30,150 4,653		2,462	1 -	-
37		. 2,95178 2,823	$\frac{39,908}{25,156}$	2661 <sub>a</sub>	2,473	-			700
38 39		5,640	364,130	2.608	177,010	5734	11,418	934	250
40	Richmond,	. 2,53634 4,5854	105,605 76,757	953% 6161°			-	- 2	20
41 42		. 3,31512	23,652	255	2,644		550	_	
43	Sheffield,	5,108 ¼ 3,018 ¼	199,825 314,455	3,252½ *975¾	117,059 108,599		-	-	-
44 45		. 3,018 4 1,945 1 <sub>2</sub>	69,402	34012	12,802		_	1 -	_
46	Washington,	3,005	30,012	1,048	5,173 78 514	-	_	-	i -
47		. 2,398 5,897	171,220 321,742	1,426	78,514 75,731		4,155	4 2	75 20
48 49		4,378%	60,826	4523,	7,479	-		1 -	20
50	BRISTOL.	33,708	\$2,080,681	12,0721	\$826,976	66134	\$77,058	283	\$4,880
51		1,30233	81,897	567 3 <sub>8</sub>	36,869	634	620 856		_
52	Attleborough,	2,296	132,638	98034 3431	(1 66,971	10 <sup>1</sup> 4 30 <sup>1</sup> 5	2,585	-    -	-
53		. 1,378 5 3,975 1	286,380	1.3573	98,943	156	13,100	6	900
54 58		1,5431	91,580	592	41,257 17,565	714	3,058 365		1
56	Easton,	1,6421, 6783	81,593 78,975	293 3741,	31,583	4414	4,323	-	-
57 59		5551	67,677	9783	46.295	8 1 8 1 8 1 6	3,590 777		-
50	Freetown,	. 938	45,545 73,978	3261 2763	$\{1, 21, 59\}$	91/2	100	)   6	1,500
6		. 1,423 5687		1483	26,03	4734	12,780	)    3	1,000
0.	I TIEW DEDITORD,		1	11				11	

<sup>\*</sup> See concluding paragraph of the ANALYSIS.

### AGRICULTURAL PROPERTY BY NAME.

 $\begin{array}{c} L~A~N~D~. \\ \\ CULTIVATED~LAND. \end{array}$ 

ORC	HARDS	SEED C	GARDENS	OTHER C	CLTIVATED	CRANBE	RRY BOGS	Т	OTAL	
Acres	Value	Acres	Value	Acres	Value	Acres	Value	Acres	Value	
39334	\$19,726	73%	\$161	1,857	\$183,770	2,407.12	\$591,544	11,51912	\$1,087,413	1
2213 1214	1,420 675	1/2	20	212 521 <sub>4</sub>	52,802 3,570	58½ 270 300	25,075 67,572 60,000	2,51214 7021 <sub>2</sub> 38514	157,474 86,297 64,870	3 4
- 25 28	1,211 2,848	4 - 1/2	100	48 33 3481 13434	760 1,160 13,988 15,947	150 400 - 30 <sup>1</sup> 4	30,000 80,000 18,460	406½ 767½ 522¾ 1,050	39,905 103,775 22,369 93,431	5 6 7 8
2914 4 14934	1,405 163 6,606	-	-	326 19 12434	49,382 5,700 <b>17,</b> 312	42112	144,597	1,001 10832 1,178 172	$\begin{array}{c} 206,994 \\ 14,007 \\ 47,780 \end{array}$	9 10 11
20 21 % 6514 4	1,975 770 2,268 385	23/2	35	18 217 1895 1411 <sub>2</sub> 43	550 9,169 4,733 7,246 <b>1,4</b> 60	13812 120 1834 - 500	20,715 39,875 5,250 100,000	172 1,276 39934 3331 <sub>8</sub> 701½	$\begin{array}{c} 22,255 \\ 81,507 \\ 18,062 \\ 14,352 \\ 114,355 \end{array}$	12 13 14 15 16
3,27978	\$178,487	46	\$1,385	14,434.38	<b>\$</b> 399,356	-	-	143,5767c	\$5,580,702	17
78/4 95/2 17 111/4 5 67/4 113 72/4 100/4 85 119 60/4 122/2 15/4 210/8 51/4 210/8 10/8 10/8	6,647 3,253 304 4,062 195 3,312 5,300 4,625 1,550 6,320 701 10,403 4,574 2,129 11,547 2,129 4,723 14,540 2,940 4,723 4,723 4,723 4,723 4,723 4,723 4,723 4,723 4,725 2,940 5,495 2,940 5,495 2,940 5,495 2,940 5,495 2,940 5,495 2,940 5,495 2,940 5,495 2,940 5,495 2,940 5,495 2,940 5,495 2,940 5,495 2,940 5,495 2,940 5,495 5,495 2,940 5,495	2334	250	8324 16134 1013 877 45 4 1,634 171 2,6214 4674 20038 4074 20038 420	2,277 2,843 85 86 803 1,795 49,763 119,205 4,010 194 8,790 12,479 4,038 1,149 200 20,107 3,550 1,366 368 65,967 11,500 63,166 11,500 63,166 368 65,967 11,500 11,103 63,200 3,200 3,200 1,103 3,200 3,			3,061% 2,002 4,010/2 4,548 1,2573 2,700% 3,060% 3,500% 4,220% 4,352% 3,565% 4,220% 3,565% 3,710% 3,065% 3,270% 4,367 3,566% 3,710% 4,367 7,557% 4,954%	188,802 73,802 74,805 74,805 74,805 117,506 202,802 05,928 251,895 251,492 251,591 88,848 19,866 81,414 270,202 174,802 287,242 287,244 46,725 98,88,700 98,88,700 88,7740 88,7740 88,7740 88,7740 88,7740 88,7740 88,7740 88,7740 88,7740	19 19 20 21 22 26 27 28 29 20 31 32 26 36 37 38 39 44 44 45 44 45 44 45 44 45
1,623	\$120,463	14%	\$1,938	6,629	\$359,644	i -	-	54,746%	\$3,451,640	50
15238 144 14438 203 8878 19 31 44 13514 32	17,187 955 8,910 14,298 6,160 1,505 2,475 5,479 12,920 2,992 2,240	11/2	1,405 75 200	470 505 5034 556 3614 332 22814 10714 77414 6714 101	17,382 85,556 2,885 19,521 3,015 14,740 23,010 22,828 19,190 3,029 17,580		-	2,400 <sup>1</sup> , 3,806 1,947 <sup>1</sup> , 6,240 <sup>1</sup> / <sub>2</sub> 2,200 <sup>3</sup> / <sub>4</sub> 1,350 <sup>3</sup> / <sub>3</sub> 1,001 <sup>1</sup> / <sub>4</sub> 2,184 1,806 885 <sup>3</sup> / <sub>8</sub>	153,905 239,976 107,175 402,305 145,979 116,228 140,379 147,582 99,828 97,496 164,900	51 52 53 54 55 56 57 73 60 61

### ${\tt AGRICULTURAL\ PROPERTY\ BY\ NAME-Continued.}$

CULTIVATED LAND — Continued.

	Counties, Cities,	HAY	(used for)	Princip (us	PAL CROPS ed for)	MARKE	T GARDENS	Nu	SERIES
	AND TOWNS.	Acres	Value	Acres	Value	Acres	Value	Acres	Value
	BRISTOL - Con.								
1 2 3 4 5 6 7 8	Norton. Raynham, Rehoboth, Seekonk. Somerset, Swansea, TAUNTON, Westport,	4,299¾ 2,051¼ 1,267¾ 1,927	\$26,241 66,206 159,704 163,211 149,271 133,246 134,649 132,180	23514 30514 1,298% 8567% 595 1,31814 545 1,34834	\$6,019 16,275 56,598 72,765 66,991 100,345 27,610 55,780	$\begin{array}{c} 2\\ 14\frac{1}{2}\\ 11\frac{3}{4}\\ 200\frac{1}{8}\\ 16\frac{1}{4}\\ 30\\ 26\frac{1}{2}\\ 15\frac{3}{4} \end{array}$	\$75 1,775 611 22,103 4,405 3,450 1,423 772	21/2 - 1/2 63/4 1 41/2	\$10 175 - 40 780 50 310
9	DUKES.	2,5111/2	\$89,345	660 <sup>3</sup> g	\$19,181	401 <sub>8</sub>	\$3,005	14	\$25
10 11 12 13 14 15	Chilmark, Cottage City, Edgartown, Gay Head, Gosnold, Tisbury,	$\begin{array}{c} 917\frac{1}{2} \\ 120\frac{1}{2} \\ 541\frac{1}{4} \\ 107\frac{1}{4} \\ 128 \\ 696\frac{1}{2} \end{array}$	$\begin{array}{c} 31,457 \\ 6,456 \\ 16,360 \\ 1,953 \\ 4,070 \\ 20,199 \end{array}$	224 <sup>1</sup> 4 39 <sup>3</sup> 4 171 <sup>1</sup> 5 53? <sub>8</sub> 19 <sup>1</sup> 4 151 <sub>12</sub>	5,964 1,849 4,621 637 725 5,385	8% 9% 9% -	1,292 351 - 1,362		- - - - 25
16	ESSEX.	49,79512	\$3,943,489	10,372 i	\$1,098,584	1,58034	\$214,866	155%	\$23,159
17 18 20 21 22 22 23 24 25 26 27 22 26 27 28 29 20 30 40 41 42 43 44 44 45 46 47 48 49 50 51	Amesbury, Andover. Beverly, Boxford, Boxford, Danvers. Essex, Georgetown, Georgetown, Groveland, Hamilton, Haverill, Ipswich, Lawrence, Lynn, Lynnfield, Manchester, Marblehead, Merrimae, Methuen, Middleton, Nahant, Newbury, Newbury, Newbury, Newbury, Newbury, Rowley, Salisbury, Salisbury, Salisbury, Sangas, Swampscott, Topsfield, Wenham, West Newbury,	1,006/s 2,776 1,405/s 2,405/s 1,928/s 1,971/s 827/s 827/s 2,631 639/s 938 1,950/s 2,627/s 5,271/s 345/s 2011/s 644 342/s 436/s 1,067/s 2,414 908/s 2,414 908/s 2,414 908/s 1,012/s 2,828/s 1,361/s 1,3	63,562 213,354 199,655 87,143 146,980 92,100 92,100 95,54 76,200 96,340 215,050 96,340 215,050 42,090 41,695 50,544 122,272 45,670 213,485 26,090 174,656 192,272 45,670 174,656 192,272 45,670 174,656 192,300 181,615 50,175 72,791 94,018 104,953 57,947 108,554 110,828 74,050 134,508	25834 75734 413 4 371 4 324 4 570 2 214 3 429 2 550 3 350 3 429 3 550 3 439 4 223 3 7 19 4 7 588 2 223 3 166 3 7 7 184 3 7 184 3 186	17,042 61,322 67,149 17,136 36,950 64,903 24,940 15,874 28,662 18,704 27,993 35,1024 17,362 22,225 7,400 71,418 4,017 77,737 18,871 18,871 18,970 2,143 22,704 18,970 22,725 14,709 32,704 18,970 32,704 18,970 32,704 18,970 32,704 18,970 32,704 18,970 32,704 18,970 32,704 18,970 32,704 18,970 32,704 18,970 32,704 18,970 32,704 18,970 33,716 17,996 28,515 31,156 15,517 28,025 32,057	04 22676 22015 177 26016 2616 25 1 12 2 3816 16 19 114 5016 34 2015 1574 2015 1574 24 22 26 26 26 26 26 27 27 27 28 28 28 28 28 28 28 28 28 28 28 28 28 28 2	4,710 22,865 2,625 1,630 35,126 3,305 1,132 4,325 4,525 1,266 4,650 13,400 150 9,541 3,578 1,110 3,425 1,368 1,100 2,5680 1,905 8,930 5,000 9,947 5,000 2,48	1 1 1 1 1 1 1 1 1 1 1 1 1 1 1 1 1 1 1	1,700 150 300 187 1,100 
52	FRANKLIN.	56,24112	\$2,206,317	15,532 1/8	\$793,942	147%	\$11,325	21,3%	\$1,008
53 54 55 56 57 57 58 60 61 62 63 64 65 66 67 68 69 70 71	Ashfield, Bernardston, Bunkhand, Charlemont, Colrain, Corway. Deerfield, Erving. Gill, Greenfield, Hawley, Heath, Leverett, Leyden, Monroe, Montagne, New Salem, Northfield, Orange, Rowe,	3,806 1,8284 1,80324 2,206 3,6584 2,796 3,6114 434 1,55642 2,455 2,0334 2,3554 2,0334 1,6184 2,0334 1,6184 2,034 1,8214 2,6437 1,8214 2,873 2,873 2,255	92,664 74,052 76,217 99,622 81,692 90,537 317,991 11,177 82,325 224,383 29,976 34,693 51,255 11,055 97,031 40,112 152,930 161,880 28,216	501 657 349 442 634 5304 2,5344 6002 980 2254 8314 851 4054 1,3022 10 2712	13,668 28,851 16,822 21,231 16,321 21,774 208,166 3,612 39,626 67,515 5,298 6,815 17,655 13,091 2,534 42,165 8,125 87,810 160 4,262	Signature   Sign	430 300 85 20 750 1,082 2,416 ————————————————————————————————————	11/3	193 

# $\label{eq:agricultural property by NAME-Continued.} A GRICULTIVATED LAND-Continued.$

Orci	HARDS	SEED C	ARDENS	OTHER C	CLTIVATED	CRANBE	REY BOGS	Te	TAL	
Acres	Value	Acres	Value	Acres	Value	Acres	Value	Acres	Value	_
21 <sup>1</sup> 4 25 <sup>1</sup> 4 102 <sup>1</sup> 4 106 <sup>1</sup> 4 55 128 <sup>1</sup> 4 103 <sup>1</sup> 4 200	\$\$10 2,005 5,612 10,004 5,634 8,536 4,649 8,082	-1-4 -1-4 11-2	\$25 20 75	268 10512 324 37932 119 1,097 1121 82512	\$4,080 5,282 10,574 20,407 18,547 53,669 4,567 39,873		-	1,390 1,886 (7 6,036 (7 8,594 (2,090 4,533 8,203 (5,602 (4	\$38,144 91,743 230,099 288,530 245,648 299,371 170,298 207,002	1 2 3 4 5 6 7 8
24612	\$6,538	416	\$30S	452%	\$16,801	-	-	3,916	\$105,203	9
$\begin{array}{c} 92\frac{1}{7}\\ 7\frac{1}{4}\\ 14\\ 1\frac{1}{8}\\ -131\frac{5}{8} \end{array}$	1,431 308 590 18 - 4,101	234 - - 134	213 - - 95	$\begin{array}{c} 49\% \\ 31\% \\ 147\% \\ 81\% \\ 27 \\ 188\% \end{array}$	710 2,826 4,211 56 1,190 7,808	-	-	1,2841 2000 8844 17114 1741 <sub>2</sub> 1,192	39,562 14,034 26,163 2,664 5,925 47,885	10 11 12 13 14 15
1,726%	\$212,547	29134	s22,509	5,310	\$405,385	-	- ,	69,2323	\$5,920,539	16
2007 1007 1007 1007 1007 1007 1007 1007	1,670 7,455 15,950 8,120 16,085 6,490 3,375 6,679 3,575 11,515 7,685 5,545 11,280 4,055 41,975 11,738 500 6,422 11,305 4,250 6,422 11,305 4,250 6,427 10,150 11,250 6,427 11,305 4,105 4,105 4,105 4,105 11,3	20 20 20 1033 75 84 10533 5	400 180 5,000 5,000 6,404 1,080 5,280 910 925	182 1,445°3 1,945°3 1,51°3 1,524°3 2,28°3 1,18°1 1,19°3 1,17°3 1,17°3 1,18°3 1,	8,537 61,027 17,485 8,123 8,490 81,220 4,335 9,165 6,252 25,195 81,712 9,738 1,696 4,098 3,820 4,098 8,820 1,174 4,098 3,820 1,100 1,100 1,100 1,144 3,592 3,251 8,592 8,592 9,195 8,592 1,195 8,592 1,195 8,592 1,195 8,592 1,195 8,592 1,195 8,592 1,195 8,592 1,195 8,592 1,195 8,592 1,195 8,592 1,195 8,592 1,195 8,592 1,195 8,592 1,195 8,592 1,195 8,592 1,195 8,592 1,195 8,592 1,195 8,592 8			1,497.84 5,177.78 2,244.84 2,944.86 1,687.18 3,06.5.44 1,168.18 1,48.18 1,48.18 1,48.18 1,48.18 1,48.18 1,48.18 1,48.18 1,48.18 1,48.18 1,48.18 1,48.18 1,36.1	90,911 349,598 322,774 113,147 205,495 200,264 129,535 160,050 117,582 317,520 403,340 122,046 100,257 65,120 52,062 50,120 50,1	17 15 19 20 21 22 24 25 26 26 27 28 29 30 31 32 24 25 26 30 41 42 44 44 45 47 47 48 49 40 47 47 48 49 40 40 40 40 40 40 40 40 40 40 40 40 40
<b>1,</b> 56212	\$58,582	6	\$123	7,60873	\$155,887	-		81,1201,	\$0,241.184	52
13 1724 48 61% 85 426 156 413 41 74 514 3774 10 534 157 2814 8034 67 6014	405 890 99: 841 1.143 5,985 11,930 225 1,869 6,690 250 210 75 3,973 935 1,943 4,505	116	28	104 14 26 37 21 18 702 18 702 176 88 35 35 104 4 39 5 1 14 1,006 % 12 836 13 689 3 14 12	2,515 1,128 618 1,975 4,105 38,177 2,845 2,680 757 7,499 756 26 10 25,763 26 18,157 20,735 225			4,820 2,647) 2,220 4,402 4,402 4,402 5,127 2,134 4,514 2,514 2,617 2,605 1,606 8,616 4,601 1,606	117,084 205,684 25,454 42,655 79,487 65,812 169,940 49,152 202,150 203,880	58 59 60 61 62 63 64 65 67 67 67 67

### AGRICULTURAL PROPERTY BY NAME — Continued.

CULTIVATED LAND — Continued.

16   Ποινοκε,   998½   127,102   708¾   66,768   3½   2,000     17   Longmeadow,   2,233½   153,128   1,318½   64,697   3   216     18   Ludlow,   1,859¼   95,799   2,997½   22,326   2½   200     19   Monson,   3,374½   103,174   22,325   4,470   -   -     20   Montgomery,   979½   23,343   225   4,470   -   -     21   Palmer,   2,222   76,435   1,138½   40,572   21¼   3,440     22   Russell,   871½   17,433   172½   2,982   ½ 97     23   Southwick,   2,213¾   69,637   1,418   30,643   5½   125     24   Springfield,   1,061½   102,718   2,287½   143,847   108½   15,050     25   Tolland,   2,515½   22,103   47¼   603   -   -     26   Wales,   1,027   19,725   29¼   610   -   -     27   Westfield,   3,3036¼   338,815   3,088   235,503   5   1,000     28   West Springfield,   1,559¼   228,808   943¾   116,588   118¾   29,954     29   Wilbraham,   1,970¼   121,827   1,453½   53,761   6½   306      30   IIAMPSHIRE   53,980½   \$2,332,834   20,039¾   \$982,439   325¼   \$22,387     31   Amherst,   4,532¾   339,334   1,641¾   106,246   13½   1,990     32   Belchertown,   4,758¼   155,071   2,144¼   58,586   4   200     33   Chesterfield,   2,552¼   46,440   2,13½   5,555   1,40     34   Cummington,   2,830½   56,322   236%   6,007   -     35   Easthampton,   1,424¼   104,915   1,065%   53,376   7½   875     36   Enfield,   1,635¾   43,005   438   12,960   -       37   Goshen,   1,410¼   23,200   188¾   3,541   -         38   Granby,   2,199   113,930   1,330½   4,750   2   200     39   Greenwich,   1,333¼   16,544   461¾   4,544   14½   40     40   Hadley,   3,310   261,800   2,857¾   192,170   5   550     41   Hadleid,   1,801   150,121   1,885   150,121   1,885   17,485   17,455   10,400     45   Plainfield,   2,203½   38,576   274%   6,338   7,488   -       47   Prescott,   1,559½   33,537   13,438   16   3,439   16     48   South Haddley,   1,685½   15,1512   39,50   10,52½   34,535   44   45   45   45   45   45   45	s Value
Shelburne,	-
Shelburne,	-
Sunderland,   1,308½   111,526   1,084½   82,638   19½   3,345   5   Wendell,   1,805½   21,975   255¼   4,338   10   120   120   10   120   10   120   10   1	-
Table   Company   Compan	\$15
HAMPDEN.	-
S   Agawam,   2,673½   232,047   2,049½   144,615   667½   9,000   9   Blandford,   4,714½   61,643   498   6,744       -   -   -   -   -   -	
9 Blandford,	
11   Chester,   3,012 \( \)   50,555   123,665   1,580 \( \)   234\( \)   3,448   3,576   13   Granville,   3,690 \( \)   85,558   566\( \)   15,274   3\( \)   3\( \)   62   14   Hampden,   1,555\( \)   74,179   772\( \)   24,748   3\( \)   4   100   152\( \)   3   4   100   152\( \)   4   14   100   155\( \)   4   14   100   155\( \)   4   14   100   155\( \)   4   14   100   155\( \)   4   14   100   155\( \)   4   14   100   155\( \)   4   14   100   155\( \)   4   15   100   155\( \)   4   15   100   15   100   15   100	350
12   Chicopee,   1,180%   127,605   1,580½   123,104   152%   3,576   13   Granville,   3,690%   85,583   506½   15,274   31½   3,576   15   Holland,   1,555½   13,011   227½   3,991     -   -   -       15   Holland,   955½   13,011   227½   3,991   -   -       16   Holvoke,   998½   127,102   708½   66,68   3½   2,000     17   Longmeadow,   2,223½   153,128   1,318½   64,697   3   216     18   Lollow,   1,859¼   95,790   2,097½   42,266   2½   200     19   Monson,   3,374½   103,174   771½   23,837   16½   1,915     20   Montgomery,   979½   22,313   225   4,740   -     -       21   Palmer,   2,222   76,435   1,188   30,643   5½   215     22   Russell,   871½   102,718   2,387%   143,847   108½   15,050     23   Southwick,   2,213¼   60,037   1,418   30,643   5½   125     24   Springfield,   1,064½   102,718   2,387%   143,847   108½   15,050     25   Tolland,   2,515½   22,106   474½   603   -   -       26   Wales,   1,027   19,725   29¼   610   -   -     27   Westfield,   3,0364¼   233,815   3,088   235,503   5   1,000     28   West Springfield,   1,550¾   228,808   943¾   116,588   118¾   229,954     29   Wilbraham,   1,970¼   121,827   1,453½   53,761   6½   306      30   HAMPSHIRE   53,980½   \$2,332,834   20,039¾   \$982,439   325¼   \$22,387   13     31   Amherst,   4,522¼   339,334   1,641½   58,556   4   200   10     32   Belehertown,   4,758¼   155,071   2,144¼   58,556   4   200   10     33   Chesterfield,   2,562¼   49,440   243½   6,555   4   200   10     34   Cummington,   2,836½   53,22   238½   53,376   7½   875   10   10   10   10   10   10   10   1	
Hampden,	g 125
15   Holland,   955   13,011   2273   3,991   -   -       16   Holvoke,   993   127,102   703   66,768   34   2,000     17   Longmeadow,   2,233   153,128   1,318   64,697   3   216     18   Ludlow,   1,559   95,790   2,997   42,286   21   200     19   Monson,   3,374   103,174   77,124   23,837   1634   1,945     20   Montgomery,   9794   23,343   225   4,740   -   -     17   Almer,   2,222   76,435   1,318   4,05,72   2114   3,440     21   Palmer,   2,222   76,435   1,318   4,05,72   2114   3,440     22   Russell,   8712   69,637   1,418   30,643   54   125     23   Southwick,   2,2133   69,637   1,418   30,643   54   125     24   Springfield,   2,5151   22,103   474   463   -   -     25   Tolland,   2,5151   22,103   474   463   -   -     26   Wales,   1,027   19,725   29   476   610   -   -     27   Westfield,   3,0364   333,815   3,088   235,503   5   1,000     28   West Springfield,   1,559   228,808   943   116,588   118   42,954     29   Wilbraham,   1,970   121,827   1,453   53,761   64   306    30   HAMPSHIRE   53,980   \$2,332,834   20,039   \$982,439   325   \$22,387    31   Amherst,   4,532   339,334   1,641   16,586   4   200     32   Belchertown,   4,758   136,071   2,144   45,556   4   200     33   Chesteriled,   2,5652   43,005   438   12,196   -       34   Cummington,   2,8364   56,322   2367   6,007   -         35   Ensiledd,   1,655   43,005   438   12,196   -         36   Grably,   2,199   113,980   1300   188   3,851   -         37   Goshen,   1,444   104,915   1,065   438   12,196   -           38   Granby,   2,199   113,980   1300   188   3,851   -           40   Hadley,   1,3363   16,584   461   48,844   145   40       41   Huntington,   1,363   16,584   461   48,844   145   40       42   Huntington,   3,259   255,795   1,504   121,213   174   1,940       45   Pelham,   1,4264   31,195   3204   37,195   500       46   Plainfield,   2,2934   38,876   274   603   60,378   554   8,255       47   Prescott,   1,550   13,552   135,573   1502   14,432   16   3,430       48   South Hadley,   1,6	200
17   Longmeadow,   2,233½   153,128   1,318½   64,697   3   216     18   Ludlow,   1,859½   95,799   2,007½   42,286   214   200     19   Monson,   3,374½   103,174   771½   23,837   162¼   1,945     20   Montgomery,   979½   23,343   225   4,740   -   -     17   Palmer,   2,222   76,435   1,183½   24,9572   21¼   3,440     22   Russell,   871½   17,483   172½   2,982   5½   97     23   Southwick,   2,213¾   60,637   1,418   30,643   5½   125     24   Springfield,   1,064½   102,718   2,387½   143,847   108½   15,050     25   Tolland,   2,515½   22,103   47¼   603   -       26   Wales,   1,027   19,725   20¼   610   -       27   Westfield,   3,036¼   338,515   3,088   235,503   5   1,000     28   West springfield,   1,559¼   121,827   1,453½   53,761   6½   306     30   HAMPSHIRE,   53,980½   \$2,332,834   20,039¾   \$982,439   325¾   \$22,387     31   Amherst,   4,5622¼   339,334   1,441¼   58,586   4   200     32   Belchertown,   4,4758¼   155,071   2,144¼   58,586   4   200     33   Chesterield,   2,562¼   43,440   243½   6,555   ¼   3     34   Cummington,   2,836¼   56,322   2367¼   6,007   -     -     35   Easthampton,   1,424½   104,915   1,065¾   3,351   -     -     37   Goshen,   1,540¼   20,300   183½   3,501   -     -     38   Granhy,   2,199   13,890   13,890   4,854   14½   40     41   Halley,   3,339   265,795   1,504¼   121,237   5   500     41   Hattield,   1,801   159,121   1,888¼   167,195   1½   112     42   Huntington,   1,263¼   31,553   35,876   274½   6,008   -         43   Frescott,   1,426¼   31,195   325¼   42,535   4½   1940     44   Plaimfield,   2,263¼   38,876   274½   6,008   -           45   Plaimfield,   2,293¼   38,876   274½   6,008   -           47   Prescott,   1,550½   33,553   35,507   5,008   5,74%   19.90       48   South Hadley,   1,683½   154,772   808   63,788   55¼   8,925   100	4 25
19   Monson	2 100
20   Montgomery   979½   23,343   225   4,740   -   4,0572   21¼   3,440   22   Russell   871½   17,483   1,133½   2,982   21¼   3,440   23   Southwick   2,213¾   60,037   1,418   30,643   5½   125   125   101and   2,515½   22,108   377½   143,847   108½   15,050   125   Tolland   2,515½   22,108   371½   603   -   -   20   Wales   1,027   19,725   20¼   610   -   -   27   Westfield   3,036¼   338,815   3,088   225,503   5   1,000   23   West Springfield   1,559¼   121,827   1,453½   53,761   61½   306   30     184MPSHIRE   53,980½   \$2,332,834   20,039¾   \$982,439   325¼   \$22,387   31   Amherst   4,532¾   339,334   1,641¾   58,586   4   200   32   Belchertown   4,758¼   156,071   2,144¼   58,586   4   200   33   Chesterfield   2,565¼   44,400   431½   56,555   3,4   34   Cummington   2,2836¼   56,322   236½   6,007   -   -   -   -   -   -   -   -   -	] -
22   Russell	_
SPRINGFIELD   1,064½   102,718   2,387%   143,847   108½   15,050   1   25   Tolland   2,2515½   22,108   47½   603   -     -     20   Wales   1,027   19,725   29½   619   -     -     27   Westfield   3,0304   233,815   3,088   235,503   5   1,000   28   West Springfield   1,559¼   228,808   943½   116,588   118¾   29,994   29   Wilbraham   1,970¼   121,827   1,453½   53,761   6½   306     30   IIAMPSHIRE   53,980½   \$2,332,834   20,039½   \$982,439   325¾   \$22,387   13   Amherst   4,552¼   339,334   1,641½   106,246   13½   1,990   32   Belchertown   4,755¼   155,071   2,14¼¼   58,586   4   200   10   30   Chesterfield   2,562¼   46,440   243½   6,555   ¼   3   34   Cummington   2,383¾   56,322   236%   6,007   -   -   -   -   -   -   -   -   -	-
30 HAMPSHIRE. 53,980\( \) \\$2,332,834 \\ 20,039\( \) \\$982,439 \\ 325\( \) \\$22,387 \\ 13 \\ 31 Amherst,  \( 4,532\) \\ 4 \\ 339,334 \\ 1,641\( \) \\ 106,246 \\ 13\( \) \\ 1,990 \\ 32 \\ Belchertown,  \( 4,585\) \\ 4 \\ 155,071 \\ 2,1444\\ 4 \\ 58,586 \\ 4 \\ 200 \\ 34 \\ Cummington,  \( 2,565\) \\ 4 \\ 40 \\ 241\\ 4 \\ 6,555 \\ 4 \\ 30 \\ 34 \\ Cummington,  \( 2,864\) \\ 236\\ 4 \\ 40,005 \\ 38 \\ Easthampton,  \( 1,655\) \\ 4 \\ 300 \\ 36 \\ Enfield,  \( 1,655\) \\ 4 \\ 3,605 \\ 38 \\ 6 \\ 6 \\ 183\\ 4 \\ 3,605 \\ 38 \\ 6 \\ 6 \\ 183\\ 3 \\ 3,601 \\ 38 \\ 6 \\ 6 \\ 19\\ 30 \\ 30 \\ 6 \\ 6 \\ 141\\ 4 \\ 40 \\ 133\\ 4 \\ 4,854 \\ 401\\ 4 \\ 485\\ 401\\ 4 \\ 485\\ 401\\ 4 \\ 401\\ 4	6,400
30 HAMPSHIRE. 53,980\( \) \\$2,332,834 \\ 20,039\( \) \\$982,439 \\ 325\( \) \\$22,387 \\ 13 \\ 31 Amherst,  \( 4,532\) \\ 4 \\ 339,334 \\ 1,641\( \) \\ 106,246 \\ 13\( \) \\ 1,990 \\ 32 \\ Belchertown,  \( 4,585\) \\ 4 \\ 155,071 \\ 2,1444\\ 4 \\ 58,586 \\ 4 \\ 200 \\ 34 \\ Cummington,  \( 2,565\) \\ 4 \\ 40 \\ 241\\ 4 \\ 6,555 \\ 4 \\ 30 \\ 34 \\ Cummington,  \( 2,864\) \\ 236\\ 4 \\ 40,005 \\ 38 \\ Easthampton,  \( 1,655\) \\ 4 \\ 300 \\ 36 \\ Enfield,  \( 1,655\) \\ 4 \\ 3,605 \\ 38 \\ 6 \\ 6 \\ 183\\ 4 \\ 3,605 \\ 38 \\ 6 \\ 6 \\ 183\\ 3 \\ 3,601 \\ 38 \\ 6 \\ 6 \\ 19\\ 30 \\ 30 \\ 6 \\ 6 \\ 141\\ 4 \\ 40 \\ 133\\ 4 \\ 4,854 \\ 401\\ 4 \\ 485\\ 401\\ 4 \\ 485\\ 401\\ 4 \\ 401\\ 4	40
30 HAMPSHIRE. 53,980\( \) \\$2,332,834 \\ 20,039\( \) \\$982,439 \\ 325\( \) \\$22,387 \\ 13 \\ 31 Amherst,  \( 4,532\) \\ 4 \\ 339,334 \\ 1,641\( \) \\ 106,246 \\ 13\( \) \\ 1,990 \\ 32 \\ Belchertown,  \( 4,585\) \\ 4 \\ 155,071 \\ 2,1444\\ 4 \\ 58,586 \\ 4 \\ 200 \\ 34 \\ Cummington,  \( 2,565\) \\ 4 \\ 40 \\ 241\\ 4 \\ 6,555 \\ 4 \\ 30 \\ 34 \\ Cummington,  \( 2,864\) \\ 236\\ 4 \\ 40,005 \\ 38 \\ Easthampton,  \( 1,655\) \\ 4 \\ 300 \\ 36 \\ Enfield,  \( 1,655\) \\ 4 \\ 3,605 \\ 38 \\ 6 \\ 6 \\ 183\\ 4 \\ 3,605 \\ 38 \\ 6 \\ 6 \\ 183\\ 3 \\ 3,601 \\ 38 \\ 6 \\ 6 \\ 19\\ 30 \\ 30 \\ 6 \\ 6 \\ 141\\ 4 \\ 40 \\ 133\\ 4 \\ 4,854 \\ 401\\ 4 \\ 485\\ 401\\ 4 \\ 485\\ 401\\ 4 \\ 401\\ 4	
30 HAMPSHIRE. 53,980\( \) \\$2,332,834 \\ 20,039\( \) \\$982,439 \\ 325\( \) \\$22,387 \\ 13 \\ 31 Amherst,  \( 4,532\) \\ 4 \\ 339,334 \\ 1,641\( \) \\ 106,246 \\ 13\( \) \\ 1,990 \\ 32 \\ Belchertown,  \( 4,585\) \\ 4 \\ 155,071 \\ 2,1444\\ 4 \\ 58,586 \\ 4 \\ 200 \\ 34 \\ Cummington,  \( 2,565\) \\ 4 \\ 40 \\ 241\\ 4 \\ 6,555 \\ 4 \\ 30 \\ 34 \\ Cummington,  \( 2,864\) \\ 236\\ 4 \\ 40,005 \\ 38 \\ Easthampton,  \( 1,655\) \\ 4 \\ 300 \\ 36 \\ Enfield,  \( 1,655\) \\ 4 \\ 3,605 \\ 38 \\ 6 \\ 6 \\ 183\\ 4 \\ 3,605 \\ 38 \\ 6 \\ 6 \\ 183\\ 3 \\ 3,601 \\ 38 \\ 6 \\ 6 \\ 19\\ 30 \\ 30 \\ 6 \\ 6 \\ 141\\ 4 \\ 40 \\ 133\\ 4 \\ 4,854 \\ 401\\ 4 \\ 485\\ 401\\ 4 \\ 485\\ 401\\ 4 \\ 401\\ 4	1,200
31 Amherst, 4,5324 339,334 1,641	
32   Belchertown,	
33   Chesterfield,   2,56214   46,440   24314   6,555   34   3   34   Chesterfield,   2,56214   56,522   23674   6,007   -   -   35   Easthampton,   1,42442   104,915   1,06524   53,376   724   875   36   Enfield,   1,65534   43,005   438   12,196   -     -   38   Granby   2,2199   113,080   1,33044   40,766   2   200   39   Greenwich,   1,33624   16,584   46134   4,854   1442   40   40   Hadley   3,319   261,800   2,57724   192,170   5   550   41   Hattield   1,801   159,121   1,88842   167,195   142   112   112   112   114	$\begin{array}{c c} & 590 \\ \hline 2 & 1,325 \end{array}$
35   Easthampton,	~ ·
$ \begin{array}{c ccccccccccccccccccccccccccccccccccc$	500
38 Granby	_
$ \begin{array}{c ccccccccccccccccccccccccccccccccccc$	-
$ \begin{array}{c ccccccccccccccccccccccccccccccccccc$	1,050
$ \begin{array}{c ccccccccccccccccccccccccccccccccccc$	$\begin{vmatrix} 475 \\ 12 \end{vmatrix} = 170$
$ \begin{array}{c ccccccccccccccccccccccccccccccccccc$	125
46 Plainfield, 2,29344 38,876 274.54 6,393	120
48 Southampton,	_
49 South Hadley,	100
	_
$\begin{array}{c ccccccccccccccccccccccccccccccccccc$	_
53 Worthington, 3,975½ 87,279 375½ 9,664	20
54 MIDDLESEX. 79,855½ \$7,978,001 22,430¾ \$2,001,434 2,825% \$1,574,002 13	\$119,835
55 Aeton 2,606 151,412 388 23,344 17 1,725	250
$\begin{array}{c ccccccccccccccccccccccccccccccccccc$	100
58 Ashlaid	200
60   Bedford, 1.977   111.037   551   36,728   1648   1,390	200
$\begin{array}{cccccccccccccccccccccccccccccccccccc$	_
63 1 Boxborough	_
64 Durlington,	=
67 Chelmsford 1 99917 144 283 5401 43 595 23 2.873	275
$\begin{array}{c ccccccccccccccccccccccccccccccccccc$	3,800
68 Concord,	650 50
	4,000 1,000
72 Framingham,   2,978¼   276,131   902½   72,732   64¾ 11,196	

# $\label{eq:local_add_eq} \textbf{AGRICULTURAL PROPERTY BY NAME} \ -- \textbf{Continued.}$ $\textbf{CULTIVATED LAND} \ -- \textbf{Continued.}$

Orc	HARDS	SEED C	ardens	OTHER C	ULTIVATED	URANBE	ERY BOGS	To	OTAL	
Acres	Value	Acres	Value	Acres	Value	Acres	Value	Acres	Value	
58 5 65 21 834 125)	\$1,907 200 6,241 700 130 5,015	31/2	- - - \$65 -	379½ 424 501 802 871	\$7,378 10,363 5,782 7,312 13,062		- - - -	3,420 1,6721/ 2,902 % 2,655 % 2,1853/ 4,087%	\$124,749 23,591 214,113 32,975 28,107 190,544	1 2 3 4 5 6
1,378	\$86,736	344	\$2,598	15,3683	\$436,625	-	-	86,862,3	\$4,016,315	7
167 -1 11/2 126/3 221/4 221/4 239 65 41 1427/2 26%/4 1131/2 28%/4 79/4 35/4 35/4 70/2	12,440  1,171 22 9,641 1,250 314 11,055 4,405 2,350 4,067 929 - 6,150 580 2,478 13,550 454 1,238 1,310 9,531 3,787	1014	920 	2,001/4 60 808/4 1107 772 121/4 950/4 212/2 2353/4 3,005/4 3,005/4 22 2340/4 86/4 121/4 86/4 121/4 240/4 240/4 240/4 25777/4	88,103 242 0,872 557 35,270 355 14,368 11,936 62,173 8,052 209 7,015 8,164 46,918 9,50 2,409 2,409 6,350 68,353 43,968			7,064% 5,2724 5,040% 3,4124 3,4124 1,2214 2,001% 4,428% 4,005% 1,055% 4,6437% 4,6437% 4,6314 2,006 1,2324 6,4084 3,15386 6,08334	488,170 68,629 129,153 65,612 299,381 101,949 114,655 17,511 227,785 264,482 202,808 141,060 29,302 113,697 21,307 21,307 21,203 24,203 24,203 24,214 454,419 223,649	8 9 10 11 12 13 14 15 16 17 18 19 20 21 22 23 24 25 26 27 29
1,4685%	\$53,451	19%	\$805	11,47834	\$204,389	-	-	87,450%	\$3,630,660	30
72.4 59 48 35 36.4 30.1 30.1 30.1 31.1	5,151 2,044 1,125 1,960 1,275 559 293 1,510 2,632 3,160 1,775 1,752 2,235 5,044 3,477 2,251 5,044 3,471 2,516 1,133	834	150 405 	2041,4 8711,8 493,4 106 8277,6 218 83 2,171 1,5711,6 4271,8 4271,8 1071,2 1071,2 1071,2 1,021,4 250 83 301,4 6 4595,6	15,710 13,655 2,100 2,300 22,891 2,575 218 57,250 37,250 30,933 20,841 475 7,750 1,013 1,310 10,803 2,515 420 230 230 5,055			6,559%; 7,954%; 2,90334 3,214%; 3,2714 1,844%; 5,787 1,0124; 7,790%; 4,1513; 2,4234 4,9344; 3,460%; 2,7043%; 2,1434; 2,1434; 2,1434; 2,1434; 2,1434; 2,1434; 2,1434; 2,1434; 2,1434; 2,1434; 2,1434; 2,1434; 2,1434; 2,1434; 3,1635; 1,435%; 2,1635; 1,435%; 2,1635; 1,435%; 2,1635; 1,435%; 2,1635; 1,435%; 2,1635; 1,435%; 2,1635; 1,435%; 2,1635; 1,435%; 2,1635; 1,435%; 2,1635; 1,435%; 2,1635; 1,435%; 2,1635; 1,435%; 2,1635; 1,435%; 2,1635; 1,435%; 2,1635; 1,435%; 2,1635; 1,435%; 2,1635; 1,435%; 2,1635; 2	469,171 231,293 55,972 65,754 184,767 59,651 27,917 197,656 22,855 517,142 350,376 49,740 50,305 855,834 41,573 44,575 162,219 243,362 243,362 105,226 105,226	31 32 33 34 35 36 37 38 39 40 41 42 43 44 45 51 50 51 51 52 53
5,192	\$598,018	3634	\$8,881	13,342%	\$1,663,060	1	\$500	123,83158	\$13,943.551	54
445½ 11 70% 52 49 77½ 102 134 115½ 2½ 64 240¼ 46¼ 48¾ 48¾ 48¾	39,633 5,318 5,274 4,680 3,080 6,895 52,920 11,045 11,151 7,795 1,000 3,762 22,191 10,460 5,975 2,225 4,000 12,268	5	5,326	355% 17 136 74 831,4 67,7 61 74 31,4 1951,4 403,4 504 800,4 228,8 351,14 493,4 803,4	20,448 9,150 6,172 5,117 1,914 5,917 21,829 7,755 2,296 15,502 337,129 1,908 50,159 21,808 23,880 2,917 39,675 67,536		500	3,903°4 1,037°4 2,020°8 1,558°4 2,602°2 1,422°3 1,422°3 1,030°4 1,030°3 2,030°3 3,816°4 2,012°4 356°4 4,844°4	211,812 562,428 130,188 94,633 56,563 160,197 641,433 234,654 475,563 78,349 263,306 397,378 450,047 59,521 267,141 440,863	55 56 57 58 59 60 61 62 63 64 65 67 65 69 70 71

# $\label{eq:continued} \begin{tabular}{ll} AGRICULTURAL & PROPERTY & BY & NAME — Continued. \\ CULTIVATED & LAND — Continued. \\ \end{tabular}$

	Counties, Cities,	Hay (	used for)		al Crops d for)	MARKE	r Gardens	Nur	SERIES
	AND TOWNS.	Acres	Value	Acres	Value	Acres	Value	Acres	Value
	MIDDLESEX - Con.								
1 2 3 4 5 6 7 8	Groton,	3,021 1,631½ 1,485¾ 1,043 2,431¾ 1,557½ 1,819¾ 924¾	\$248,973 79,705 65,165 69,635 262,023 115,197 111,108 406,435	703 509 % 596 % 408 % 793 % 672 % 747 % 153 %	\$55,202 27,105 23,597 27,999 80,927 48,760 41,287 58,614	1 3½ 22 30½ 49¼ 5 128	\$100 340 3,290 3,025 5,950 450 131,637	1 5½ ½ - 2 - 2 - 431	\$200 1,000 100 - 200 - 8,300
9 10 11 12 13 14	Malden. Marlborough, Maynard, Medford, Melrose, Natick,	81 2,449½ 774½ 400½ 113 1,172¾	34,754 193,434 63,320 228,315 38,800 96,462	4058 871 9938 8012 4315 39818	16,176 75,828 7,889 37,820 15,195 34,510	22 6 25 11½ 3½	7,030 900 8,700 9,700 250	1/2 -	2,000
15 16 17 18 19 20	Newton North Reading, Pepperell, Reading, Sherborn, Shirley.	876¾ 1,258% 2,404¾ 644¾ 2,199½ 1,503%	403,682 51,664 86,143 84,920 128,285 75,795	34212 24014 557 19636 49034 36856	125,345 15,038 19,158 26,550 35,380 21,330	183 % - 25 1 \( \) 11 1 \( \)	2,630 1,120	21 ½ 8½ - 19 ½ -	16,955 500 - 1,800 -
21 22 23 24 25 26 27	Somerville, Stonehum, Stow, Sudbury, Tewksbury, Townsend, Tyngsborough,	$ \begin{array}{c} 133^{12} \\ 298 \\ 2,096^{12} \\ 3,364^{12} \\ 2,072^{12} \\ 1,797^{12} \\ 1,384^{32} \end{array} $	891,460 28,395 115,581 184,481 175,790 78,212 48,173	$123^{\circ}4$ $313$ $1,125$ $713$ $423^{\circ}8$ $281^{\circ}8$	12,050 17,793 58,794 59,952 21,530 11,455	104½ 15 185% 4 159 11½ 4	245,438 1,500 1,015 330 23,560 685 200	14 334 - - - 2	75,000 800 - - - 180
28 29 30 31 32 33	Wakefield, WALTHAM, Watertown, Wayland, Westford, Westford,	295% 1,611% 259% 2,320% 2,356 2,541%	42,157 266,224 194,330 138,428 106,116 188,602	12134 417 86% 628 76434 8394	18,817 68,010 41,520 39,822 31,827 70,260	134 100 133 8 2938 25	200 21,715 85,200 683 552 1,875	1012	1,075
34 35 36	Wilmington,	1,06414 3914 1,034½	44,369 98,890 153,293	228% 206 237%	13,190 60,833 35,063	118 <sup>1</sup> 4 162	32,362 22,957	1 -	1,000
37 38	NANTUCKET.	1,040	\$33,951	35912	\$7,193	451/3	\$2,225 2,225	-	-
	Nantucket,	1,040	33,951	35932	7,193	45%		-	-
39 40	NORFOLK.	$25,128\frac{1}{4}$ $1,367\frac{1}{4}$	\$2,771,676	5,789% 5824	\$430,768 15,972	68978	\$339,773	2918	\$11,475
40 41 42 43 445 446 47 49 50 51 52 53 54 55 56 66 62 63 64 65	Bellingham, Braintree, Brookline, Canton, Cohasset, Dedham, Dover, Foxborough, Franklin, Holbrook, Hyde Park, Medfield, Medway, Millis, Milton, Needham, Norfolk, Norwood, Quiney, Randolph, Sharon, Stoughton, Walpole, Wellesley, Weymouth, Wrentham,	1,25074 1,25074 1,25014 1,02014 151134 94112 76212 81174 1,72512 94014 889312 94014 1,00111 1,13014 50714 1,00111 1,13014 1,00111 1,13014 1,00111 1,13014 1,00111 1,13014 1,00111 1,13014 1,00111 1,13014 1,00111 1,13014 1,00111 1,13014 1,00111 1,13014 1,00111 1,0011 1,00111 1,0011 1,0011 1,0011 1,0011 1,0011 1,	3,001 148,165 466,175 72,980 53,634 97,531 40,977 57,563 87,639 26,037 40,903 40,512 366,025 125,177 37,677 49,510 24,513 24,513 24,513 24,513 24,513 24,513 25,733 48,667 73,576 206,517 136,978 119,781	5824 424 424 5004 5804 203 807 4 111 11114 434 498 1974 89 892 11704 1351 38 8194	2,425 58,125 58,125 58,125 50,552 24,563 11,468 45,202 41,128 400 7,569 3,921 10,638 10,638 18,027 21,950 10,057 10,057 10,058 12,138 12,138 12,138 12,138 12,138 12,138 12,138 12,138 12,248 12,248 12,259 14,259 14,259 14,259 14,259 14,259 14,259 14,259 14,259 14,259	8 1	1,625 258,021 2,102 530 4,050 4,050 1,025 6,600 1,025 6,600 2,50 1,490 2,50 8,750 9,384 975 19,605 8,339 125 3,000 1,016 5,805 10,050 50	1 1 55%	3,875 1,400 500 50 200 1,250 4,700
<b>6</b> 6	PLYMOUTH.	26,276%	\$1,390,643	4,7161,	\$262,537	42214	\$35,533	69	\$4,989
67 68 69 70 71 72	Abington. Bridgewater, Brockrov, Carver, Duxbury, East Bridgewater,	56834 1,5553 1,2513 547,4 91434 78932	56,705 67,635 124,292 19,322 38,457 33,183	$\begin{array}{c} 117\%\\ 425\%\\ 100\\ 162\%\\ 62\%\\ 147\%\\ \end{array}$	12,403 20,560 7,646 4,701 1,513 7,324	10 5 7 12 34	10 888 370 445 82	1 - - - 434	100

# $\label{eq:agricultural property by name} AGRICULTURAL \ \ PROPERTY \ \ BY \ \ NAME — Continued.$ CULTIVATED \ LAND — Continued.

Orci	IARDS	SEED C	ARDENS	OTHER CI	TAILVATED	CRANDE	RRY BOGS	То	TAL	
Acres	Value	Acres	Value	Acres	Value	Acres	Value	Acres	Value	
008 % 157 00 157 00 120 157 1 157 1 268 1 157 1 268 1 157 1	\$53,562 10,997 1,500 7,200 3,760 7,710 7,710 22,091 77,292 20,346 3,531 1,900 8,680 92,907 6,796 1,115 8,905 1,917 2,525 1,574 2,525 1,574 1,574 1,574 1,574 1,575 1,785 6,680 9,220 9,230 1,135 1,751 1,751 1,750	13 12 13 12 1 1 1 1 1 1 1 1 1 1 1 1 1 1	\$100 100 1,180 1,000 	269 12 651 26 483 2 471 12 557 4 563 4 408 2 100 5 97 25 204 4 408 2 100 5 28 2 27 2 28 2 28 2 114 4 12 3 12 3 12 3 13 4 10 3 10	\$15,872 20,555 19,689 24,116 53,525 49,155 6,052 159,725 35,329 90,300 23,950 90,300 23,950 55,515 90,738 2,138 7,178 10,635 30,537 6,113 38,559 900 20,198 4,445 77,793 37,700 1,475 22,493 35,886 4,315 13,668 11,670 11,671			4,3031a 2,6571g 2,665 2,0651g 3,2331g 2,03714 1,4761g 4,011 g 1,6111g 1,5021g 1,6121g 3,23231 1,6021g 1,0321g 1,0321g 1,0321g 1,0321g 1,0321g 1,0321g 1,0321g 2,3131g 2,3131g 2,3131g 2,3131g 2,3131g 2,3131g 2,3131g 2,3131g 2,3131g 3,801 1,8051g 2,3131g 2,3131g 3,801 1,8051g 2,3131g 2,3131g 3,801 1,8051g 2,3131g 2,3131g 3,801 1,8051g 2,3131g 3,801 1,8051g 2,3131g 3,801 1,8051g 2,3131g 3,801 1,8051g 2,3131g 3,801 1,8051g 3,801 3,	\$353,699 129,542 101,482 102,490 144,549 227,972 181,588 833,093 83,690 373,485 89,545 194,817 710,124 75,153 115,594 115,518 116,518 147,220 170,132 249,835 849,775 110,487 06,618 86,917 599,345 927,750 185,175 197,516 220,282 75,305	1 2 3 4 5 5 6 7 7 8 9 10 11 1 1 1 1 1 1 1 1 1 1 1 1 1 1 1 1
93 93 934	7,820 5,385	1 -	1,000	2121 <sub>2</sub> 3203 <sub>4</sub>	50,270 51,955	-	-	9651 <sub>4</sub> 1,787	258,175 268,653	35
-	-	4	\$300	1423 a	<b>\$6,004</b>	-	-	1,590%	\$49,673	::7
-	-	4	300	1421,	6,004	-	-	1,59034	49,673	38
640,4	\$71,614	16	\$1,764	6,84634	\$704,126	-	-	39,140	\$4,331,196	39
1824 1914 1914 18 9714 23 26 9914 1914 1914 1914 1914 1914 1914 191	879 1,475 4,975 1,500 4,012 258 2,150 650 2,055 650 2,055 4,570 3,650 2,285 650 2,285 670 3,650 670 600 975 705 2,800 15,187 3,660 1,602	4	1,411	113 207 0814 54 19914 6014 21334 16816 26318 42214 42214 557 371 5448 24916 48114 3 10078 482 44078 60878	1,372 27,115 56,884 3,807 22,690 7,115 9,407 11,860 12,895 2,710 10,900 23,301 10,900 24,195 24,195 70,370 24,195 70,370 24,195 60,250 60,177 57,844 82,829			2,0814 1,5537; 1,255 1,2558; 1,5547; 1,5598; 2,8144; 2,854 1,65173 1,7194; 1,7194; 1,4594; 1,4594; 1,4594; 1,4594; 1,4594; 1,4594; 1,4594; 1,4594; 1,4594; 1,4594; 1,4594; 1,4594; 1,4594; 1,4694; 1,6944; 1,6944; 1,6945; 1,6944; 1,6945;	65,475   101,555	404444455446666666666666666666666666666
1,819%	\$98,202	106%	\$7,889	4,754%	\$265,151	1,347%	\$242,766	89,512%	\$2,307,710	60
· S <sup>1</sup> / <sub>2</sub> 57 51 84 84 38/ <sub>4</sub>	1,568 2,528 3,737 2,528 3,939 2,366	2 - 1	400	$\begin{array}{c} 21 \\ 5534 \\ 2821_1 \\ 605 \\ 2013_4 \\ \hline 13_4 \end{array}$	1,057 1,585 38,704 1,467 9,743 850	744% 80%	189,817 03,834	716 2,0951, 1,607 4,6041, 1,3801, 9891 <sub>2</sub>	1 87.35-I	

# AGRICULTURAL PROPERTY BY NAME — Continued. CULTIVATED LAND — Continued.

_	COUNTIES, CITIES,	ILAY (	used for)	Princis (use	PAL CROPS ed for)	MARKE	T GARDENS	NU	SERIES
	AND TOWNS.	Acres	Value	Acres	Value	Acres	Value	Aeres	Value
	PLYMOUTH - Con.								
1 2 3 4 5 6 7 8 9 10	Halifax, Hanover, Hanson, Hingham, Hull, Kingston, Lakeville, Marion, Masshfield, Mattapoisett, Middleborough, Pembroke,	91434 1,04234 1,19214 79514 79514 72934 1,388 215 1,34234 73412 3,42714 1,09314	\$25,016 51,920 57,496 65,755 65,000 30,190 41,478 12,325 61,263 47,920 140,363 39,567	10078 10034 13734 16012 414 7438 32734 7112 22512 20738 59334 59334	\$3,196 4,880 7,787 13,088 8,000 6,802 9,987 4,322 5,902 15,195 24,595 2,855	78 7 114 3918 1 914 20 - 62 1318 7718 1112	\$18 662 87 4,022 2,000 865 1,215 2,207 960 4,270	334 - 412 - - - 46	\$115 200 - - - - 3,100 25
13 14 15 16 17 18 19 20 21	Plymouth, Plympton, Rochester, Rockland, Scituate, South Abington, South Scituate, Wareham, West Bridgewater,	601 89634 1,099 14534 1,220/2 616/4 1,094/2 510/6 1,481	36,579 25,715 38,600 13,680 76,462 70,538 49,117 17,115 84,950	21114 12914 403 3214 34144 9814 21198 10714 8412	14,388 4,795 14,899 3,000 34,772 10,361 11,276 3,570 4,410	614 2 31 414 338 5712 5112	415 40 930 465 437 4,287 9,975	3 -1 -1 -21/2 1 	500 - 50 - 62 250 50 -
22	SUFFOLK.	1,67934	\$1,867,377	21234	\$337,659	681	\$648,732		\$226,884
23 24 25 26	Boston,	1,138 83½ 325¾ 132½	1,559,777 41,990 145,300 121,300	20934 - 114 134	334,284 - 675 2,700	30334 4 3194 54	462,057 4,800 129,450 52,425	3812	226,884
27	WORCESTER.	143,161%	\$6,163,740	33,24114	\$1,599,289	693%	\$62,367	89	\$11,341
23 3 3 3 3 3 3 3 3 3 3 3 3 3 3 3 3 3 3	Ashburnham, Athol, Aubnrn, Barre, Berhm, Blackstone, Bolton, Boylston, Brookfield, Charlton, Clinton, Dana, Donglas, Dudley, FITCHBURG, Gardner, Grafton, Hardwick, Harvard, Holden, Hubbardston, Lancaster, Leominster, Leicester, Leominster, Lunenburg, Mendon, Milloury, Northbridge, Northbrid	2,6114 4,950 124 1,114 14 4,950 124 1,100 12 1,100 12 1,100 12 1,100 12 1,500 12 1,500 12 1,500 12 1,100	84,040 102,400 94,034 171,994 56,133 67,573 77,651 73,097 129,055 150,995 20,300 36,143 91,274 226,657 80,476 111,509 103,055 172,005 83,729 87,150 139,553 119,910 217,469 161,195 82,290 62,502 74,191 180,556 107,757 44,159 137,159 137,159 144,159 147,355 107,765 20,094 144,159 144,159 154,095 84,903 119,911 138,335 119,911 138,335 119,911 138,335 119,911 138,335 149,911 138,335 149,911 138,335 149,911 138,335 149,911	3314 22614 331 4314 331 403 403 403 407 45174 45174 45174 651744 65174 65174 65174 65174 65174 65174 65174 65174 651744 65174 65174 65174 65174 65174 65174 65174 65174 651744 65174 65174 65174 65174 65174 65174 65174 65174 651744 65174 65174 65174 65174 65174 65174 65174 65174 651744 65174 65174 65174 65174 65174 65174 65174 65174 6517	16,912 12,027 31,934 11,024 20,110 14,755 35,275 15,433 600 48,720 6,595 7,484 12,306 27,282 71,576 10,615 44,985 24,607 34,914 22,513 21,017 35,780 28,557 28,557 28,557 28,557 29,575 20,470 20,470 20,470 10,588 11,808 7,335 11,487 10,588 17,580 23,119 25,585 11,4808 7,535	3½ 9 814 4½ 674 10 1 1 22½ 20½ 1½ 1½ 1½ 1½ 1½ 1½ 1½ 1½ 1½ 1½ 1½ 1½ 1½	390 855 825 150 347 908 480 3,300 1,250 1,250 1,600 2,453 225 6,028 75 1,203 1	12 	\$0 50 50 1,600 50 14 800 50 12 14 800 50 100 100
70 71 72 73 74 75	Southbridge, Spencer, Sterling, Sturbridge, Sutton, Templeton,	1,605% 3,241% 3,509% 2,160% 3,188% 2,283%	147,761 186,679 57,815 119,543 61,499	966½ 930¼ 617½ 591½ 343	43,324 51,556 16,211 24,967 9,731	234 714 3812 5618 3818	620 485 1,420 2,440 2,301	- 1 1 61/2	300 10 370

### PROPERTY BY NAME.

# $\label{eq:continued} \mbox{AGRICULTURAL PROPERTY BY NAME--Continued.}$ $\mbox{CULTIVATED LAND--Continued.}$

Onei	IARDS	SEED C	ARDENS	Отнев Си	LTIVATED	CRANBE	RRY BOGS	То	TAL	-
Acres	Value	Acres	Value	Acres	Value	Acres	Value	Acres	Vlue	
7514 27 4015 02 1904 1904 14734 39 30914 17734 46734 11142 10 6114 2224 35 1944 3231	\$2,570 2,000 3,004 2,564 2,791 7,473 1,157 9,073 2,505 10,460 4,135 4,030 1,729 4,304 1,350 6,094 8,256 9,905 9,905 9,905 3,240	15 9 18 18 24 7 0934	\$5 	165 ½ 65 46¼ 121° 3057 ⅓ 457 ⅓ 3057 ⅓ 457 ⅓ 3058 ⅙ 100 ⅙ 32 ¼ 32 ¼ 32 ¼ 34 ¼ 39 ⅓ 39 ⅓ 30 ⅙ 201 ½ 201 ½	\$1,364 0,465 2,606 7,610 10,700 13,950 18,025 7,835 20,400 8,701 16,653 2,080 2,080 43,675 2,757 1,655 8,265 15,570	2134 4524 45246	\$240 9,150 9,225	1,26114 1.21814 1,427 1,10214 1,0205,4 2,25534 2,11634 2,11634 1,17618 5,00014 1,515 1,2241 2,1024 2,1037 7,7814 1,4357 7,7814 1,556	\$05,254 62,917 70,970 96,859 75,000 48,542 70,873 31,754 97,465 74,415 219,558 55,646 85,185 85,250 71,858 20,685 66,780 20,910 118,645	1 2 3 4 5 6 6 7 8 9 10 11 12 13 14 15 16 17 1 19 21 21
23414	\$440,845	-	-	67	\$88,070	-	-	2,91034	\$3,609,567	22
13014 814 52 43	327,945 3,000 40,950 68,050	-	-	8312 1116 2112 12	\$1,520 2,200 3,350 1,000		- - -	1,854 1973/ 7193/ 2013 <sub>4</sub>	2,992,467 51,900 \$19,725 245,475	23 24 25 26
4,235%	\$237,677	51	\$2,938	12,2997;	\$486,380	77	\$3,877	193,84822	\$8,567,065	27
46*44 40574 44 45574 64 45574 64 45574 64 45574 64 45574 64 41 65 4444 65 64 10 65 4444 65 64 10 65 65 65 65 65 65 65 65 65 65 65 65 65	4,088 4,448 2,500 2,005 2,005 2,500 4,032 6,545 6,002 2,000 1,000	1 3 73/4 1 1 1 1 2 1 1 1 1 1 1 1 1 1 1 1 1 1 1	200 60 275 	\$5   200   1   1   1   1   1   1   1   1   1	2,945 10,554 1,058 1,008 1,008 1,008 1,008 1,008 1,008 1,009 1,200 1,200 1,200 1,200 1,200 1,200 1,200 1,200 1,200 1,200 1,200 1,200 1,200 1,000	2	3,377	6.1811 0.296 0.008 4,0.75 3.081 3,075 s 2.109 4 4,600 1 4,600 1 4,023	2,925 27,958 51,677 129,226 515,072 68,504 187,295 141,122 247,732 120,504 191,005 107,604 207,905 110,400 101,202 105,642 110,504 110,504 125,741 120,541	57.500 40 1424 844 466 1474 496 151 553 44 556 657 57 666 152 854 556 657 657 657 657 657 657 657 657 657

# $\label{eq:agricultural property by NAME-Continued.} \\ \text{CULTIVATED LAND-Concluded.}$

	COUNTIES, CITIES,		HAY (used for)		Principal Crops (used for)		MARKET	GARDENS	Nurseries	
	AND TOWNS.	-	Acres	Value	Acres	Value	Aeres	Value	Acres	Value
1 2 3 4 5 6 7 8 9	WORCESTER — Co	on.	1,752% 3,060¼ 2,641½ 751 2,763 1,630¾ 2,305 2,575 4,638	\$50,895 126,741 94,930 41,590 147,131 \$5,519 \$5,985 122,225 76,275 \$65,501	524 81048 58678 21444 88058 483 699 53058 25436 1,83278	\$125 37,645 20,795 12,302 42,513 25,554 20,752 22,813 7,884 250,333	217 714 734 734 514 676 112 8415	\$220 357 265 863 360 - 690 1,500 17,512	1 1 2 2 2 5 2 2 2 2 2	\$100 10 200 250 75 5,837

### RECAPITULATION.

_							1					
11	THE	STA	TE.		623,521%	\$37,010,507	177,210%	\$10,881,033	8,861%	\$3,088,826	793° <sub>3</sub> .	\$421,166
12	Barnstable				4,91874	180,372	1,873%	108,525	4716	1,700	13%	1,615
13	Berkshire,		•	•			07,01078					
				•	98,29034	3,732,086	27,293,4	1,238,351	1845%	27,987	42	3,160
14	Bristol, .				33,708	2,080,681	12,0721	825,976	66134	77,058	2813	4,580
15	Dukes, .				2,5114	89,345	660 3 g	19.181	$40\frac{1}{8}$	3,005	1,	25
16	Essex, .				49,7951	3,943,489	10,3721	1,095,554	1,580 %		155	23,159
17	Franklin,				56,2413	2.206,317	15,5321	793,942	14737	11,325	21	1,003
18	Hampden,				46,926	2.289,905	22,60814	1,174,205	5161	67,803	30%	8.440
19	Hampshire				53,98014	2,332,534	20,0393	982,439	325%	22,387	137 %	4,355
20	Middlesex,				79,85516		22,43934	2,001,434	2,8257	1,574,062	135	119,835
21	Nantucket.	, .			1,040	33,951	35912	7,193	451	2,225	-	_
22	Norfolk, .				25,12814	2,771,676	5,7897	430,768	6897		2913	11.475
23	Plymouth,				26,2763	1.390,643	4,71614	262,537	42214	35,533	69	4,989
24	Suffolk				1,679%	1,867,877	21234	337,659	681	648,702	3817	226,884
25	Worcester,				143,16134	6,163,740	33,241	1,599,239	69334	62,367	89	11,341
					1		-				1	

#### UNCULTIVATED LAND AND WOODLAND.

[The column headed "Unimprovable, etc." includes the land occupied by "Mines, Quarries, Pits, etc.," amounting for the State to 5,382% acres, valued at \$166,989.]

				UN	CULTIVAT	ED LAN	D		
	COUNTIES, CITIES, AND TOWNS.	PERMANEN	T PASTURE	OTHER U	MPROVED		ROVABLE,	То	TAL
		Acres	Value	Acres	Value	Acres	Value	Acres	Value
1	BARNSTABLE.	16,520%	\$236,935	4,259%	\$41,316	4,3927	\$23,518	25,172.4	\$301,709
2 3 4 5 6 7 8 9 10 11 12 13 14 15 16	Barnstable, Bourne, Brewster, Chatham, Dennis, Eastham, Falmouth, Harwich, Mashpee, Orleans, Provincetown, Sandwich, Truro, Weilfleet, Yarmouth,	8,80224 630 915 97514 821,4 8855 2,17834 9414 2,49534 8 1,870 821 898 1,14774	38,615 8,125 2,955 4,170 12,233 14,105 48,132 15,105 08,805 16,252 5,639 8,971 29,277	90014 9017 15 574 90814 496 118 340 	6,438 1,650 570 100 5,553 8,509 7,115 420 4,412 2,844 2,554 5,691	78% 7 19 10 67 244 931 36034 1,257% 84 49 188% 864%	58 170 980 *- 2,370 820 3,485 6,430 1,515 440 1,299 406 330 1,922 3,302	4,85034 673 804 478 90334 1,7034 1,7034 1,443 1,447 % 2,8594 1,477 % 2,227.14 1,3618 2,3558 1,3414	45,111 9,978 3,935 5,040 14,703 20,508 55,126 28,530 43,685 1,515 19,502 8,523 16,584 26,679
17	BERKSHIRE.	172,91813	\$2,148,526	22,4597	\$156,114	15,015	\$48,816	210,393	\$2,353,756
18 19 20 21 22 23 24 25 26	Adams, Alford, Becket, Cheshire, Clarksburg, Dalton, Egremont, Florida, Great Barrington,	4,311 2.855 10,75013 6,51713 1.02276 5,82238 2,915 3,266 4,756	101,712 48,989 49,451 66,351 98,529 58,791 78,709 12,267 90,764	1014 7444 1,6494 30424 3674 1664 130 2514 68934	1,249 6.925 2,411 875 2,286 918 2,577 645 10,586	22314 15 867 45134 55 11935 22915 20715 75634	2,795 14 794 813 300 230 525 410 4,525	4,63514 3,61415 13,276 7,27334 2,345 6,10815 3,27415 3,72414 6,202	105,786 55,928 43,656 68,069 41,115 59,939 81,901 13,322 105,875

### AGRICULTURAL PROPERTY BY NAME - Continued.

#### CULTIVATED LAND — Concluded.

ORCHARDS		SEED GARDENS		OTHER CU	LTIVATED	CRANDEL	REY BOGS	Ton	TAL
Acres	Value	Acres	Value	Acres	Value	Acres	Value	Acres	Value
$18\frac{1}{4}$ $45\frac{1}{3}$ $26\frac{1}{3}$	\$920 2,495 940	- 1;	=   \$50	1,014 % 65 % 93 %	\$20,742 2,550 2,640	=	-	2,700% 8,995% 8,856	872,802 170,888 11,0730
$ \begin{array}{c c} 167_{8} \\ 212 \\ 1014 \end{array} $	1,960 9,421 5,849		-	46 3185 227 4	980 10,668 8,451	-	-	1,055 4,205 <sup>1</sup> <sub>2</sub> 2,451	56,802 210,801 125,977
23 T 80 T 102 T	1,285 4,442 835 16,425	1:	35	16 417 3901 <sub>2</sub> 406	2,502 2,502 9,506 57,425	-	-	3,04334 3,357 3,228 7,114 %	117,552 152,810 96,390 913,336

### RECAPITULATION.

23,79934	\$2,182,836	698	\$51,599	100,602:	\$5,417,654	3,8027	\$838,187	<b>9</b> 39,26043	\$59,891,808	11
39337	19,726	715	161	1,857	183,770	2,4071;	591,544	11,519%	1,087,413	12
3,2791	178.437	46	1,385	14.43437	399,356	- 1	_	145,576?	5,580,762	, 13
1,628	120,463	14 17	1,958	6,609	239,644	-	-	54,74 1%	3,451,640	14
246:	6,538	412	305	452 \	16.801		-	3,916	185,208	15
$1.726$ $\pm$	212.547	2913	1 22,509	5,310	405,085 11	- ,	_	69,20237	5,900,580	16
1.50213	55,552	tì	123	7.6087	155,587	- 1	- '	81,120	3,260,184	17
1.578	\$6,736	241,	2,598	15,368	436,025	-	_	86,832	4,016,315	18
1,4880	58,451	19%	803	11,478%	234,380	_	-	\$7,4501.1		19
5.192	595,018	96%	5,881	13.842	1,633,069 +	1	500	123,831	13,943,881	20
_		4	300	1421	6,004			1.500	49.673	1 21
6401,	71.614	16	1,704	6.8463	704,126	_	-	80,140	4,331,106	200
1,810	95,202	1064	7,550	4,754	265,151	1,347%	242,766	39,51217	2,307,710	23
2341,	440,845	100 4	1,500	67	\$8,070	1,011 8		2.913	3,6 (4,567	24
$4,235\frac{1}{4}$	207,677	51	2,008	12,2907	486,386	77	3,377	193,54833	8,567,065	25
1,200 4	201,011	01	1003	1=,=00	4.00000	""	0,011	100,34373	0,001,000	-5

### UNCULTIVATED LAND AND WOODLAND.

[The column headed "Unimprovable, etc." includes the land occupied by "Mines, Quarries, Pits, etc.," amounting for the State to  $5.382^{s}_{o}$  acres, valued at \$106.080.]

				W001	OLAZD					1
	0 YEARS'		RS' GROWTH	FROM SEED: PLANTED S		Хот С	LASSIFIED	. То	TAL	
Acres	Value	Acres	Value	Acres	Value	Acres	Value	Acres	Value	
4,592	509,410	42,54213	\$193,95)	517.3	\$4.741	-	-	47,65214	\$205,131	1
779 2 2 5 2 5 5 2 0 5 6 7 7 8 4 2 1 0 1 5 7 1 4 4 1 1 1 1 1 1 1 1 1 1 1 1 1 1 1 1	11,176 867 2000 125 34,787 12,120 500 450 475 2,140	3,450.4/ 11,335.4/ 1,323 275 570.1/ 615 4,146.4/ 225 1,460.4/ 221 664.4/ 1,657.3/	17,686 22,662 18,556 8,175 10,635 5,119 30,403 22,492 11,749 350 11,749 25,659 8,671 7,105 19,328	10534 208 	1,940 2,280 336 125	-		4,203 11,020 1 1,020 2 1,023 275 870 4 6202 1 2,414 1 25 2,002 3 15 14,750 404 803 1 1,037 4	28,802 23,529 13,516 8,175 10,935 5,304 65,190 36,492 20,940 4,90 25,509 4,182 9,370 19,328	2 3 4 5 6 7 8 9 10 11 12 13 14 15 16
46,42334	\$\$53,639	125,296%	\$1,275,660	824	<b>\$7,1</b> 59	21,175%	\$150,8 <del>7</del> 9	193,719	\$2,280,837	17
1,295 200 <sup>4</sup> 3 1,140 774 <sup>4</sup> 2 786 <sup>4</sup> 2 395 5,06032 1,494	41,812 6,06) 9,975 22,859 20,188 22,420 21,265 40,923 63,760	3,908°3 1,545°12 7,397 4,525°12 1,046°3 4,385°14 1,826°12 3,572°5 6,450°18	29,386 27,493 30,000 44,911 13,336 48,451 23,014 12,946 138,468	533 10 117	2,055 60 8,270	3,1241 <sub>2</sub> 200	19,308	5,2033 1,746 8,447 5,300 4,9137 5,7044 2,4214 8,6431,4 8,0614	\$\$1,198 03,460 40,005 67,761 52,832 72,926 57,624 53,929 205,498	18 19 20 21 22 23 24 25 26

# $\label{eq:agricultural property by NAME-Continued.} \\ \text{UNCULTIVATED LAND AND WOODLAND-Continued.}$

_				UN	CULTIVAT	ED LAN	TD		
	COUNTIES, CITIES, AND TOWNS.	PERMANE	NT PASTURE	OTHER U	NIMPROVED		ROVABLE,	То	TAL
_		Acres	Value	Acres	Value	Aeres	Value	Acres	Value
	BERKSHIRE-Con.								
1 2 3 4 4 5 6 6 7 8 9 10 11 12 13 14 15 16 17 18 19 20 20 20 20 20 20 20 20 20 20 20 20 20	Hancock, Hinsdale, Lanesborough, Lee, Lenox, Monterey. Mount Washington, New Ashford, New Marlborough, North Adams, Otis, Peru, Pittsfield, Richmond, Sandisfield, Savoy, Shetfield, Stockbridge, Tyringham, Washington, West Stockbridge, Williamstown, Windsor,	4,40524 7,32315 6,50034 4,373 4,06336 4,97634 1,53636 2,287 7,10734 3,190 5,775 6,13234 4,247 4,779 4,	50,054 86,377 91,045 78,084 34,382 10,534	374/2 267 165/2 164 6323/4 1,3952/4 47 2,0054/4 2,0584/6 388 647 5,5761/2 547 2,0103/4 2,0103/4 2,0103/4 2,0103/4 2,0103/4 2,0103/4 2,0103/4 2,0103/4 3,0103/4 4,0103/4 3,0103/4 4,0103	\$1,580 67 2,070 2,165 13,227 5,369 270 	29124 22613 268 61814 1,36314 1,36314 1,36314 1,36314 1,02314 1,02314 1,02314 1,02314 1,02314 1,0314	480 1,405 5,073 3,477 1,506 200 1,822 2,014 490 125 8,480 1,255 840 4,585 2,200 1,230 729 450	5,072 7,517 6,98634 4,805 5,3147 7,7353 2,1157 2,372 10,52534 8,7821 5,1711 5,3447 6,097 4,2093 4,2093 4,2093 8,312 9,3144 9,3944 9,3944	\$57,438 50,601 88,552 98,283 94,788 41,257 11,059 14,561 81,950 72,346 32,458 19,761 255,797 91,890 62,115 17,412 113,190 204,355 20,804 94,755 155,215 47,494
24	BRISTOL.	49,85014	\$984,435	13,648%	\$259,559	6,3777	\$69,269	69,8763	\$1,313,263
25 6 7 8 9 0 1 2 2 3 3 4 5 5 6 7 9 9 0 4 2 2 9 4 4 4 9	Acushnet, Attleborough, Berkley, Dartmouth, Dighton, Easton, Fairhaven, Fath River, Freetown, Mansfield, New Bedford, Norton, Raynham, Rehoboth, Seekonk, Somerset, Swansea, TAUNTON, Westport,	1,203 ½ 3,983 2,178 ½ 5,019 ½ 2,527 ½ 618 ¾ 800 1,373 ½ 1,917 ¼ 563 ¾ 2,170 ¼ 1,798 6,258 ¾ 1,814 ¼ 1,311 ¾ 3,852 ¾ 6,071 ¼	19,515 89,499 25,185 130,135 37,509 45,745 18,499 22,659 43,174 35,075 36,765 37,078 65,954 65,956 65,956 66,561 68,561	1701/ 1,0771/2 90814 1,815 1714/2 932 4961/4 2201/4 110 5471/2 2717 2,1777/2 1,410/4 1371/4 2681/2 1,078)2	1,838 24,505 28,715 17,307 32,116 11,235 6,580 10,990 4,320 2,841 8,650 9,624 22,942 22,674 32,258 11,340 3,708 9,844 8,072	497 247 ½ 7578 523 353½ 380 260½ 380 260½ 321 442¼ 100¼ 62½ 165 1,018	6,767 2,645 1,010 4,925 530 6,335 3,605 2,180 515 3,024 4,502 1,320 2,261 10,268 3,233	1,871 5,308 3,1574 8,2571 3,0055 3,7021 1,2771 1,5504 1,9664 2,4514 3,260 8,9057 3,33574 4,2653 4,6053 8,16734	28,120 116,649 54,910 152,367 70,155 63,315 58,117 27,487 49,039 44,575 54,311 45,644 105,810 89,532 79,551 81,198 79,716
44	DUKES.	20,39812	\$198,761	4,8364	\$16,199	1,557	\$4,958	26,79134	\$219,918
45 46 47 48 49 50	Chilmark, Cottage City,	6,574 864 ½ 4,347 ¼ 618 ½ 4,088 ½ 3,905 ¾	68,253 12,016 28,047 3,625 48,248 38,572	$\begin{array}{c} \textbf{1,364!4} \\ \textbf{165!}_{4} \\ \textbf{601!4} \\ \textbf{91!4} \\ \textbf{670} \\ \textbf{1,944} \end{array}$	3,286 1,001 1,602 158 1,660 8,462	94 147½ 943 49¾ - 322¾	1,018 968 1,214 569 - 1,189	$8,032^{1}4$ $1,177^{1}4$ $5,891^{1}4$ $75934$ $4,758^{1}4$ $6,172^{1}2$	72,557 14,015 30,863 4,052 49,908 48,223
51	ESSEX.	76,9133	\$2,227,391	9,387,12	\$281,838	11,821%	\$234,816	98,1223	\$2,744,045
52 53 54 55 56 57 58 59 60 61 62 63 64 65 66 67 69 70	Amesbury, Andover, Reverly, Boxford, Bradford, Danvers, Essex, Georgetown, Georgetown, Georgetown, Hamilton, Hawernill, Hawenill, Lawrence, Lynn, Lynnfield, Manchester, Marbichead, Merrimae,	1,689.4 4,9039.4 1,581 4,7001.6 2,058.6 2,058.6 2,054.6 3,507.4 3,507.4 3,507.4 3,507.4 4,813.6 4,813.6 286 1,534.6 1,	55,691 159,845 107,093 92,951 75,918 85,611 35,520 48,301 41,910 35,781 71,954 94,868 107,165 20,554 20,550 25,610 29,150 45,223 30,851	4312 967 40113 44412 9888 158 359 20014 38515 20014 4312 22512 14014 23	1,210 21,642 57,444 6,559 1,662 9,664 3,960 7,346 5,305 4,693 5,660 7,895 12,117 8,800 10,550 12,966 1,102	58 20114 553½ 49 17 558¼ 1,245 553¼ 1,377 8 733¼ 36 1,4353¼ 4 18 15¾ 39½ 15 15	2,576 2,762 2,762 2,725 394 121 3,790 32,250 34 14,330 605 500 14,654 1,700 2,750 9,145 100	1,759.4 6,132 2,035.5 5,194 2,174.14 2,960.1, 2,84.53 4,905.12 1,749.4 3,966.1 3,966.1 1,749.4 445 220.1 1,105.4 435 437.4 1,681	59,477 184,249 147,262 99,004 77,731 99,065 71,730 55,981 61,545 40,569 77,709 103,263 133,936 31,034 24,187 31,260 57,464 32,033

# $\label{eq:agricultural property by name-continued.}$ $\label{eq:agricultural property by name-continued.}$ $\label{eq:agricultural property by name-continued.}$

				W001	LAND					
	0 YEARS'		ARS' GROWTH LESS	FROM SEEDS		Not Ci	ASSIFIED	То	TAL	
Acres	Value	Acres	Value	Acres	Value	Acres	Value	Acres	Value	
1,91034	\$26,797	1,387	\$11,360	_	_	6,385	\$52,810	9,68234	\$90,967	1
1,1431 <sub>2</sub> 808	24,890 22,330	2,462½ 4,763	15,662 38,659	-	-	_	·	3,606 5,571	40,552 60,989	3
631	16,983 44,991	3,491% 1,525	36,969 40,178	-	-	119	2,410	4,241% 3,0291,	56,862 85,169	4 5
1,204 ½ 570	17.820	2,815	23,823	139	<b>\$1,224</b>	-	-	3.521	42,867	6
222 914	4,000 8,970	2,400 % 1,425	$\frac{20,695}{4,915}$	_	Ξ	6,505 1,578	23,096 14,350	9,127 % 3,917	47,791 $28,235$	8
2,08234 1,5651 <sub>8</sub>	54,853 35,050	7,2211 <sub>2</sub> 2,300%	82,643 41,871		_	-	_	$9,304\frac{1}{3}$ 3,866	137,496 $76,921$	10
$\frac{3,57134}{1,828}$	25,839 $14,370$	5,344.4 1,500 <sup>1</sup> 4	24,012 7,231	-	_	_	-	8,916 3,3284	$\frac{49,851}{21,601}$	11
1,257 317	43,651 8,250	2,65912 1,568	68,217 27,425	-		853	18,000	3,916) 2,733	111,868 53,675	13
3,7887	42,143	6.625 54	33,680	-	-	10	300	10,424 %	76,123	15
$2,186\frac{1}{4}$ $1,225$	14.457 $40,266$	9,21134 $7,20034$	29,837 114,848	5	350	-	-	11,398 8,43034	$\frac{44,294}{155,464}$	16 17
53712 597	23,215 18,600	3,29737 1,666	99,386 19,800	-	_		-	3,805A 2,263	122,601 33,400	18
1,147 36534	16,862 6,655	11,208 2,538	58,264 37,468	-	_	=	-	12,355 2,9033 <sub>4</sub>	75,126 44,123	20 21
4,00314	46,410	3,190	23,720	-	-	2,401	16,700	9,5944	86,830	22
2,65834	47,044	4,627/4	27,052 \$1,159,987	20	200 \$10,650	5,9791/	\$107,448	7,306	74,296	21
15,241,12	\$418,206	76,862%		27612	\$10,000		\$101,445	98,35978	\$1,696,291	
451 1,433	12,190 $44,627$	4,1245/6 6,166	80,215 107,308	5	200		-	4,575% 7,604	92,405 $152,135$	25 26
302 2,627	6,375 <b>6</b> 2,636	2,332 10,8371/2	39,037 133,003	15½ 113	500 5,055	-	_	2,64913 13,57713	45,912 $200,694$	27
5991 <u>4</u> 864	23,190 33,967	3,131 7 8 4,944	50,971 88,260	66½ 15	250 750	-	_	5,797% 5,823	74,411 122,97 <b>7</b>	29
340	7,660	1,310 %	21,491	35	3,100	-	-	$1.6851_{2}$ $2.6071_{4}$	32,251 22,603	31 32
$\frac{45334}{1,058}$	3,378 15,395	$2,153\frac{1}{2}$ $4,915\frac{1}{2}$	19,225 51,767	-		_	-	5,97316	67,162	33
$\frac{23514}{20}$	4,930 700	3,037 421 <sup>1</sup> / <sub>2</sub>	$\frac{38,121}{12,870}$	3 -	50	611/2	850	3,336% $441%$	43,951 13,570	34 35
292 1,449	7,455 46,098	$\frac{2,47313}{3,362}$	37,230 76,968	21/2 1	150 40	-	-	$\frac{2,76737}{4,812}$	44,835 123,106	36
$\frac{1,32034}{491\frac{1}{2}}$	32,565 22,055	6,6883 2,20934	96,605 53,830	8	200	3,384 1,302	51,483 34,440	11,401 ½ 4,002 ¾	180,853 110,325	39
24 160	-780	77134	19,641	-	_	1,232		795%	20,421 66,206	40
1,614	4,155 60,467	$3,074$ $5,682\frac{1}{2}$	41,336 101,791	10	40 245	1,202	20,675	$\frac{4,467}{5,306}$	162,503	42
1,507	29,583	9,227,4	90,318	1	70	-	_	10,735),	119,971	43
4,69234	\$78,568	5,86934	\$47,210	1031/4	\$1,581	432	\$4,944	11,097%	\$132,303	41
76 67	2,100 1,232	1,322 489	14,323 3,859	11 221 <sub>2</sub>	164 375	-	_	1,409 57812	16,587 5,466	45
193	2,136	1,430% 116%	7,024 1,210	4334	637	-	-	1,667 <sup>1</sup> / <sub>2</sub> 116 <sup>1</sup> / <sub>2</sub>	9,797 1,210	47
3,448 90834	62,064 $11,036$	-	20,794	26	405	432	4,944	3,448	62,064 37,179	49
		2,51112						3,87734		51
10,936	\$549,188	34,00613	\$921,254	751/2	\$629	4,186%	\$139,452	49,20478	\$1,610,523	1
3193.7 790	18,306 52,575	49516 3,64834	18,417 109,254		_	1,054	2,335 30,875	$862\frac{1}{4}$ $5,49234$	39,058 192,734	50
308 1,471 4	$\frac{32,300}{72,540}$	927 3,351¾	83,655 68,997	19	150	-	_	1,235 4,842	115,955 141,687	54
631 <u>1</u> 91 <u>12</u>	8,230 9,365	515); 391	21,845 18,650	-	_	_	-	5781 <sub>2</sub> 4821 <sub>2</sub>	30,075 28,015	56
293	16,650	8871/2	19,990	-	_	-	-	1,1804	36,640	58
603/2 105	26,935 3,340	1,681½ 892	34,446 20,770	_	_	-	= :	2,255 997	61,381 24,110	60
393 <u>14</u> 588	15,307 18,305	1,101¾ 1,247	23,121 27,465	_	-		_	1,495 1,835	38,428 45,770	61
166 383	9,710 11,563	1,247 774 931 %	26,325 20,801	_	_	_	_	940 1,314 5	36,035 39,364	63 64
23 22	2,950 1,100	146½ 178	6,300		_	-	-	1691g 200	9,250 4,500	65
315	22,200	1,0211/2	3,400 23,870 51,190	-	-	$4974_{2}$	14,700	1,534 778½	60,770 84,055	67
35534	32,575 -	423	51,480	-	_	-		-	-	69
462	15,760	229	5,795	_	-	95	3,203	786	24,758	70

# $\label{eq:agricultural property by NAME-Continued.} \\ \text{UNCULTIVATED LAND AND WOODLAND-Continued.}$

				UN	CULTIVAT	ED LAN	D		
	COUNTIES, CITIES, AND TOWNS.	PERMANE	T PASTURE	OTHER U	NIMPROVED		ROVABLE,	То	TAL
		Acres	Value	Acres	Value	Aeres	Value	Acres	Value
	$E \sim EX - Con.$								
1 2 3 4 5 6 7 8 9 10 11 12 13 14 15 16	Methuen. Middleton, Nahmt, Newbury, Newbury, Newburyront, North Audover, Peabody, Rockport, Rowley, SaleM, Salisbury, Saugus, Swampscott, Topsfield, Wenham, West Newbury,	3.560 1.316 41 5.856 1.8364 5.75112 1.782 308 8.45234 1.04444 2.50234 427 4234 4.067 1.730 4,155	\$109,490 22,930 6,900 148,531 62,505 122,802 72,445 71,140 55,136 51,732 71,949 17,525 39,625 57,556 43,490 123,100	613 5674 2 545 12314 61313 23614 1814 23312 9014 1904 295 714 73 2204	\$16,493 7,630 1,600 17,050 4,750 16,659 11,495 240 3,131 19,212 3,214 6,897 1,100 708 1,710 4,247	55 13 4,506 200 274 1351 1012 34 7232 2 5012 16 5134	\$356 130 101,396 6,145 3,591 5,525 1,120 17,636 340 1,084 5,897 75 328 330 792	4,228 1,8964 43 11,207 2,160 4,679 2,156% 479 4,8787 1,1481 <sub>2</sub> 2,7261 <sub>2</sub> 2,7261 <sub>2</sub> 2,7261 <sub>2</sub> 1,819 4,4271 <sub>2</sub>	8,500 266,977 73:400 143,352
17	FRANKLIN.	152,25914	\$1,466,564	21,602	\$109,950	10,03214	\$48,935	183,893%	\$1,655,449
19 20 1 20 20 20 20 20 20 20 20 20 20 20 20 20	Ashfield, Bernardston, Buckland, Charlemont, Colrain, Conway, Decrifeld, Erving, Gill, Greenfeld, Hawley, Heath, Leverett, Leyden, Monroe, Montazue, New Salem, Northfield, Orange, Rowe, Sheiburne, Sheiburne, Shutesbury, Sunderland, Warwiek, Wendell, Whately,	13,4154g 5,90314 5,580 g 5,980 g 11,505 g 11,505 g 15,408 g 1,634 g 4,534 g 4,534 g 4,534 g 4,534 g 4,534 g 4,534 g 4,534 g 1,655 g 1,655 g 1,655 g 1,655 g 1,655 g 1,655 g 1,655 g 1,655 g 1,655 g 1,660 g 1,640 g 1,640 g 1,640 g 1,640 g 1,640 g 1,640 g 1,640 g 1,655 g 1,640 g 1,640 g 1,655 g 1,640 g 1,655 g 1,640 g 1,640 g 1,655 g 1,600 g 1,655 g 1,600 g 1,655 g 1,	86,711 60,862 50,865 48,782 90,285 126,857 126	197 203 34074 1,00134 2,07584 216 14023 162 200 210 210 210 210 210 210 210 210 21	\$14 2,507 4,022 4,520 13,085 2,870 18,087 1,059 1,654 9,024 9,024 9,024 1,656 1,656 1,745 1,745 1,745 2,505 1,744 22,505 1,745 2,572 4,668 1,429 1,429 1,425 1,425 1,425 1,425 1,425	554 1 *2 ½ 490 ½ 621 ½ 1,012 ½ 621 ½ 1,012 ½ 124 ½ 300 204 151 ½ 1,312 ½ 1,312 ½ 1,312 ½ 1550 ½ 257 ½ 257 100 167 ½ 1408 173 ¼ 408 173 ¼ 408 173 ¼ 250	352 2,052 471 1,014 1,503 1,965 791 946 1,562 8,332 410 198 *	13,9661; 6,4207; 7,676 15,6891; 16,7207; 8,2767; 4,0181; 4,0181; 4,0181; 6,039; 7,3351; 1,5577; 6,311; 8,4522; 6,311; 8,4522; 6,4311;	87,877 63,451 55,358 64,275 105,583 151,092 144,927 16,743 84,286 38,053 49,810 63,914 8,600 67,654 31,254 31,254 31,80 115,042 20,233 20,635 70,396
44	HAMPDEN.	111,132,4	\$1,480,932	31,363%	\$364,358	9,305%	\$32,716	154,801%	\$1,578,000
45 46 47 48 49 50 51 52 53 55 60 60 61 62 66 66 66	Agawam, Blandford, Brimfield, Chester, Chicopee, Granville, Hampden, Holland, Holtyoke, Longmeadow, Ludlow, Monson, Montgomery, Palmer, Russell, Southwick, Springfield, Wales, Westfield, West Springfield, Wilbraham,	8,433°5 12,000°3 9,400°4 9,502°3 0,572°5 8,076 2,8877/3 2,000°2 8,219 2,632°5 0,674°3 2,743°3 6,438 2,153°7 4,908°3 4,908°3 7,84°3 7,84°3 2,960°3 8,618°2 8,618°2	106,433 63,569 87,460 54,143 51,223 50,342 48,611 21,755 74,458 104,881 61,945 91,153 20,100 68,422 12,860 76,241 106,440 11,464 14,165 13,225 84,334 75,080	1,8001g 2,60713 400 2,64434 4,30034 1,554 1,911g 55312 918 1,236 9522 1,0119 5443 1,0774 1,0774 2,463 3404 882 1,604 882 1,604 882 1,604	23,873 7,863 2,224 7,064 64,165 8,255 1,490 10,444 29,443 22,465 5,949 1,914 9,036 26,713 5,632 931 85,631 98,773 2,248	2061 241 2514 514 514 505 205 58 1617 2205 471 209 3693 471 5693 471 5693 471 5693 471 5693 471 5693 471 5693 471 571 571 571	3,490 116 1,550 1,222 1,223 14 *- 114 2,215 4,855 4,855 6,99 29 3,165 5,56 6,794 1,400 190	5,430% 14,090 10,481½ 12,5541½ 5,566½ 12,5601¼ 3,905 12,5601¼ 4,077% 11,005 11,750 17,730% 3,213 8,781½ 5,671½ 5,671½ 14,033¼ 14,033¼ 14,033¼ 5,671½ 3,213 8,781½ 5,671½ 3,213 8,781½ 5,671½ 3,213 8,781½ 5,671½ 3,508¾	143,796 71,854 91,294 61,429 116,710 142,611 50,461 22,713 90,227 130,149 84,620 98,100 98,100 15,040 85,306 196,318 25,892 15,100 230,650 124,507 77,518
67	HAMPSHIRE.	129,573 <i>7</i> 5	\$1,361,648	17,566!3	\$146,816	8,2231/8	\$19,977	155,36312	\$1,528,441
68 69 70	Amherst,	6,93334 10,56734 6,76534	148,166 121,758 44,882	643 % 2,290 % 8.00 %	7,860 14,795 5,676	$72\frac{3}{4}$ $793\frac{1}{8}$ $340\frac{1}{2}$	\$65 3,999 523	7,6501/ 13,6601/ 7,906//	156,891 140,582 51,081

# AGRICULTURAL PROPERTY BY NAME — Continued. UNCULTIVATED LAND AND WOODLAND — Continued.

					LAND	Wool				
	TAL	Tı	ASSITIO	NOT CL		PROM SEEDS	ns' Growth LESS		O YEARS'	
	Value	Acres	Value	Acres	Value	Acres	Value	Acres	Value	Acres
- 2	\$59,125 54,618	3,01713 1,8713	\$23,060 17,180	507 1031,	-	-	\$50,590 33,018	2,2271 <sub>2</sub> 1,6221 <sub>2</sub>	\$12,535 4,420	253 96
5 6 7 8 9	2,404	1,481 259 4,7525 2,6772 189 2,6393 2,6393 17 1,414	13,300 22,517 12,842	953% 375	\$120 150 200	3 5 4814	27,252 6,970 80,884 34,805 24,708 430 15,687	1,064 215 3,5021 1,6501 1,0061 8	13,475 1,700 40,845 20,290 2,955 12,542 060 21,150	414 945; 505 138 316; 9
12 13 14 15 16	25,663 1,600 20,602 27,822 12,548	755 <sup>2</sup> 4 10 1,100 <sup>4</sup> 5 1,254 <sup>1</sup> 5 454 <sup>1</sup> 4	-	-		-	17,393 19,137 16,815 5,954	06134 904 8534 <sub>2</sub> 2404 <sub>4</sub>	5,670 1,000 10,465 11,007 6,594	$\begin{array}{c} 1231_{2} \\ 10 \\ 2651_{2} \\ 401 \\ 185 \end{array}$
20 21 22 21 22 22 24 25 25 26 26 27 27 28 29 29 20 20 20 20 20 20 20 20 20 20 20 20 20	50,508 51,499 22,196 64,859 82,806 110,822 94,942 94,942 95,771 75,1771 95,650 95,509 72,492 112,653 112,653 112,653 112,653 121,650 1	142,8067, 6,517 4,55,67 21,96,67 5,1007 5,1007 5,1007 5,2457 5,2457 6,4157 2,4257 2,4157 6,4157 2,4157 3,4758 4,4754 4,7747 5,7507 5,7507 5,445 10,025 12,7507 2,715 5,445 12,75507 12,	\$32,055 729 2,600 - - - - - - - - - - - - -	3, \$141 <sub>2</sub> 25 6 00 1,70 0 <sub>2</sub> 40 1,70 0 <sub>3</sub> 1,080	\$9,296 1,250 10 10 150 1,000 1,555 4,855	9163g	\$584,522  15,446  36,199  15,532  18,589  40,846  29,778  59,994  20,326  22,494  11,807  7,299  33,831  11,636  6,050  36,094  54,174  53,791  137,490  10,035  48,052  21,525  52,521  22,041	3,406½ 2,277 2,476½ 2,877¼ 1.144 1,593 2,954½ 1,202 4,453¼ 910½	\$51,500  20,812 15,244 15,544 25,580 14,194 22,548 50,828 65,616 68,067 40,025 23,853 23,244 24,475 24,475 24,455 65,079 65,079 65,079 66,070 17,624 16,631 16,631 16,631 16,630 24,650	55,229 (c)  5,990  7,7234  1,100 (4)  2,501 (4)  7,70 (6)  1,205 (4)  7,70 (6)  2,118 (7)  8,122  2,240 (2)  8,05 (6)  1,05 (6)  1,05 (6)  1,05 (6)  1,05 (6)  1,07 (4)  1,07 (4)  1,07 (7)  4,58 (4)  2,05 (7)  4,58 (4)  2,05 (7)  4,58 (4)  2,05 (7)
44	\$1,710,201	104,2247	\$30,450	1,953	\$17,705	1,89213	\$808,650	71,89834	\$560,000	25,480%
61 62 63 64	77,576 46,963 74,073 48,051 77,061 22,576 65,006 87,255 80,210 22,863 97,221 51,157 64,020	2,844; 0,456; 5,8164; 8,5614; 8,5614; 8,4724; 4,022; 1,7024; 4,022; 1,6374; 4,044; 5,1174; 4,044; 5,1174; 1,014;	3,065 3,753 4,665 17,265	221 1/2 1,117 1,117 1 1,117 1 1,117	75 16,905 815	1,527	56,352 31,425 31,425 21,413 35,213 20,407 58,000 14,003 24,013 55,548 62,567 64,567 64,567 62,567 16,635 55,359 21,885 94,233 94,233 54,879 45,873	2,240% 4,544% 5,490 8,0774 1,300 4,285% 4,724% 1,735% 1,284% 4,8478	01,445 41,755 25,520 18,017 28,244 18,755 44,085 44,085 44,085 16,119 7,538 18,174 56,985 18,374 6,975 54,885 5,460 25,750	64013 5,426 4 1,130 2,708 5 4,002 747 7 507 4 507 1 614 495 907 905 7 905 7 470 1,486 7 1,486 7 1,486 7 1,486 7 1,486 7 1,486 7
67	\$1,201,995	85,000%	-	-	\$407	33	\$722,381	61,34313	\$479,207	27,5827
63 69 70	72,847 140,402 39,333	$\frac{2,6561}{7,49437}$ $\frac{5,3741}{2}$	-	-	100 200	- 2 13	31.043 90,312 13,910	$\frac{1,311}{6,018}$	41,804 49,599 25,223	1,3445 1,474 2,958 4

# AGRICULTURAL PROPERTY BY NAME — Continued. UNCULTIVATED LAND AND WOODLAND — Continued.

=				UN	CULTIVAT	ED LAN	D		
	Counties, Cities,	PERMANEN	T PASTURE	OTHER U	NIMPROVED		ROVABLE,	Тоз	TAL
_		Acres	Value	Aeres	Value	Aeres	Value	Acres	Value
	HAMPSHIRE - Con.								
1 2 3 4 5	Cummington, Easthampton, Enfield, Goshen, Granby,	7,617% $1,848$ $4,090%$ $4,374%$ $4,690$	\$42,757 49,856 36,975 22,645 103,965	201 861½ 408½ 204¾ 1,103	\$885 11,715 4,185 861 6,807	44½ 97 19½ 327 195	\$86 1,430 *- 555 600	$7,86256$ $2,806\frac{1}{2}$ $4,518\frac{1}{2}$ $4,906\frac{1}{4}$ $5,988$	\$43,728 63,001 41,160 24,061 111,372
6 7 8 9 10 11	Greenwich, Hadley, Hatfield, Huntington, Middlefield, NORTHAMPTON,	$egin{array}{c} 4,217 \ 2,62634 \ 1,47213 \ 6,56713 \ 7,256 \ 5,02414 \ \end{array}$	19,746 68,909 23,208 40,941 32,229 73,516	389 686½ 394¾ 482¼ 156 821	1,125 7,007 12,137 3,264 420 9,450	90 30 3054 1,098 887 754	300 400 2,216 216 120 2,500	4,696 $3,34314$ $2,17214$ $8,14734$ $8,299$ $5,92034$	21,171 76,316 37,561 44,421 32,769 85,466
12 13 14 15 16 17 18 19	Pelham, Plainfield, Prescott, Southampton, South Hadley, Ware, Westhampton,	3,56416 6,63434 4,157 6,09576 2,8014a 6,85814 5,58756	25,295 29,853 31,855 69,986 98,054 95,180 36,792	148 <sup>1</sup> 4 88 <sup>1</sup> 2 60 3,082 <sup>3</sup> 8 803 <sup>1</sup> 4 2,731 <sup>1</sup> 4	245 295 447 23,003 11,223 6,419 16,742 820	499 78 461 25534 45 38644 1,3474	2,038 95 582 905 1,490 367 340	4,21134 6,80114 4,678 9,434 3,65014 8,05814 9,96618	27,578 29,743 32,884 93,894 110,767 101,966 53,874
20	Williamsburg,	9,006 <sup>1</sup> 3 10,731 <sup>1</sup> 2	92,285 53,265	94 288	1,435	100 675 <b>%</b>	350 *-	9,290½ 11,695¼	93,455 <b>54</b> ,700
21	MIDDLESEX.	111,3917.	\$3,644,858	31,177	\$863,452	5,8421 <sub>8</sub>	\$129,487	148,411	\$4,637,797
22 23 24 25 26 27 8 29 30 31 32 33 44 35 36 44 37 44 37 44 37 45 56 36 56 56 56 56 56 56 56 56 56 56 56 56 56	Acton, Arlington, Arlington, Ashby, Ashland, Ayer, Bedford, Belmont, Billerica, Boxborough, Burlington, CAMBRIDGE, Carlisle, Chelmsford, Coucord, Dracut, Dunstable, Everett, Framingham, Groton, Ilopkinton, Ilopkinton, Iludson, Lexington, Limcoln, Littleton, Lowell, Malder, Marlborough, Maynard, Medford, Melrose, Natick, Newton, Noth Bending	3,193 260 6,00814 2,03014 1,03014 1,85174 90714 8 1,339 2,44014 3,339 1,443 3,3295 4,433 3,2285 4,133 4,236 4,1014 1,966 4,104 1,966 4,104 1,966 4,104 1,966 4,104 1,966 4,104 1,966 4,104 1,966 4,104 1,966 4,104 1,966 4,104 1,966 4,104 1,966 4,104 1,966 4,104 1,966 4,104 1,966 4,104 1,966 4,104 1,966 4,104 1,966 4,104 1,966 4,104 1,966 1,968	72,039 57,814 65,628 41,549 23,838 52,990 45,090 45,090 58,835 50,122 24,350 25,109 77,7,92 102,056 45,874 103,875 124,749 108,026 61,47 70,760 155,360 58,392 205,859 205,859 24,640 13,775 59,451 159,579	59614 26 83234 2,14124 675 304 30 4,176 534 2,31134 6964 110 875 4404 25834 68 828 7504 6965 1413 7413 7413 7413 7413 7413 7413 7413	8,774 10,558 8,033 30,058 8,033 30,059 22,150 9,295 43,077 600 9,295 43,077 8,655 21,933 2,455 8,779 9,295 8,850 9,863 4,335 9,475 24,338 17,675 15,271 9,820 11,040 3,720 38,720 38,720 38,720 38,720 38,720 38,720 38,720 38,720 38,720 38,720 38,720 38,720 38,720 38,720 38,720 38,720 38,720 38,720	51 12 1243/4 327 557, 11-2 261 133 2163/4 1124-1 121 131 236 14-3/4 1124-1 121 235-1 167/2 2053/4 167/2 167/	1,210 1,625 4,556 1,056 600 795 280 4,088 880 3,900 5,025 2,803 3,504 1,225 2,210 1,350 1,050 2,470 1,525 4,375 700 3,000 3,000 13,490 4,505	3,840;4 298 6,966 4,499;4 1,732;4 2,211;4 3,159 5,466 2,977;4 4,635;4 4,210;4 4,210;4 4,516;4 2,214;8 5,130;4 2,214;8 2,468;4 2,218 5,130;4 2,468;4 2,518 6,878;6 1,067 1,07 1,07 1,07 1,150 4,837;4 2,418 5,419;4 1,967 1,97 1,97 1,97 1,97 1,97 1,97 1,97 1,9	82,923 70,027 74,116 72,685 51,268 61,036 60,297 71,336 2,900 36,851 89,250 127,523 163,961 125,5027 197,640 125,809 178,165 73,872 20,054 27,790 34,972 84,972 84,972 84,972 84,972 85,040 71,001 71,001
55 56 57 58 59 60 61 62 63 64 65 66 67 68 69 70	North Reading, Pepperell, Reading, Sherborn, Shirley, SOMERVILLE, STONEHUM, STONEHUM, Stown, Stown, Stown, Sudbury, Townsend, Tyngsborough, Wakefield, WALTHAM, Watertown, Wayland, Westford,	1,0834 4,03534 782 2,8884 3,009 177 2,7207 3,0384 2,550 4344 1,3214 99 1,5524 4,14144	25,165 72,691 43,185 73,399 55,572 7,058 20,725 73,701 66,434 41,608 37,023 33,085 54,100 54,100 53,688 76,216	549 % 524 % 606 % 482 ¼ 853 ¼ 634 % 634 % 634 % 674 ¾ 1,458 2,132 % 472 % 425 ¾ 1,516 ½ 1,516 ½	2,963 5,800 54,225 13,105 17,663 22,780 525 11,260 13,840 83,197 16,016 4,552 18,949 7,725 4,150 7,700 21,100	31 \\ 2 \\ 111 \\ 74 \\ 54 \\ 86 \\ 4 \\ 130 \\ 4 \\ 243 \\ 187 \\ 243 \\ 217 \\ 2 \\ 66 \	475 355 2,490 945 318 650 953 2,015 3,980 2,879 1,170 130 15,800 942 3,002	1,4493/ 4,670/3 1,463/8 3,424/2 3,945/8 20/4 4021/8 3,690/4 3,890/3 4,363/2 5,905/2 9110/3 1,7715 1,7715 1,277/4 2,340/4 6,724/8	28,603 78,846 79,920 87,449 73,858 21,900 86,014 82,280 124,048 60,506 42,745 52,155 105,925 58,250 61,710 100,327
72 73 74 75	Westord,	2,646 1,347 52434 1,2014	79,483 29,238 52,870 85,090	1,516/2 295 1,730 <sup>1</sup> \$ 91 <sup>1</sup> \$ 715	21,103 6,290 25,968 4,094 26,016	124 66% 85 46	8,825 2,055 3,035 552	3,065 3,1437, 701 <sup>1</sup> 4 1,962 <sup>1</sup> 4	94,598 57,261 61,899 111,658

# AGRICULTURAL PROPERTY BY NAME — Continued. UNCULTIVATED LAND AND WOODLAND — Continued.

				W(001	DLAND					
	30 years' rowth		us' Growth		SORTRANS- SELDLINGS	Nor C	LASSIFIED	To	TAL	
Acres	Value	Acres	Value	Acres	Value	Acres	Value	Acres	Value	
3,0051, 107 507 1,072 636 792 255 533 ½ 1,211 ½ 2,457 383 850 2,3267 381 199 400 ¾ 1,284 ¼ 4,163	5,715 16,415 9,744 21,110 22,350 12,405 14,-62 20,096 20,395 13,165 23,381 10,244 11,202 5,800 29,230	877 1,107 ½ 2,104 % 2,207 1 4,857 3 4,857 3 4,955 ½ 1,771 ½ 1,782 ½ 4,153 6 6 15 1,740 ½ 4,181 4 2,684 4 3,717 4 8,512 ½ 2,055 1 1,026 ½	\$9,194 55,598 21,909 13,675 48,848 21,185 27,212 31,178 28,031 7,775 70,825 34,945 4,439 15,380 56,168 27,495 51,780 50,270 6,714	17	\$40			3,9721; 1,3014; 2,471; 6,2793 4,290 2,1014; 2,3017; 4,025; 4,025; 4,725; 4,725; 4,7164	\$42.124 41.313 55.324 28.119 70.258 43,545 59,657 45,739 48,127 25,179 80,417 48,110 27,829 25,621 70,407 55,663 62,035 51,500	1 2 3 4 4 5 6 6 7 7 8 8 9 10 11 12 13 14 15 16 17 18 19 20
<b>26,513</b> %	\$1,257,576	119,92814	\$3,041,087	65½	<b>\$3,3</b> 90	5,56812	\$177,092	$152,0757_8$	\$4,479,145	21
596 11 803 466 1,06642 994 941 378 171 171 171 1804 504 4187 5097 2414 1523 1,1207 6 6 6797 2414 1,2037 467 1,417 64 1,2037 4817 1,417 64 1,1337 1,417 64 1,417 64 1,417	30,725 2,577 28,445 12,763 39,305 0,569 3,509 31,556 12,607 11,565 61,435 31,964 27,105 21,090 71,684 9,030 10,856 33,270 33,260 16,705 23,128 10,475 13,160 38,310 66,830 20,975 21,469 11,033 42,759 42,680 42,680 42,680 42,680 42,583 42,753 42,680 43,583 42,753 42,680 43,583 42,753 42,680 43,583 42,753 42,680 43,583 42,753 42,680 43,583 42,753 42,680 43,583 42,753 42,680 43,583 42,753 42,680 43,583 42,753 42,680 43,583 42,753 42,680 43,583 43,583 42,753	2,314 185 3,214 1,303 1 1,315	51,940 29,268 54,710 32,093 49,925 116,855 26,288 36,427 87,199 110,895 105,399 110,895 105,399 110,895 105,399 110,895 105,399 110,895 105,399 110,895 110,895 110,895 110,895 110,895 1110,995	38	2,100	740 	13,065	3,650 106 4,0174 1,7744 2,581 2 3,105 6 97 6,5742 1,687 4,739 4 5,483 4,948 4 12 4,948 4 12 4,948 4 12 3,556 2 4,656 3 1,556 3 1,556 3	95,730 31,845 45,529 60,033 81,186 14,685 130,941 38,835 60,016 142,460 142,460 2,144 126,273 158,470 32,144 126,273 158,470 22,144 126,273 158,470 32,174 26,273 158,470 20,175 20,275	222 22 26 27 52 28 28 28 28 28 28 28 28 28 28 28 28 28

# AGRICULTURAL PROPERTY BY NAME—Continued. UNCULTIVATED LAND AND WOODLAND—Continued.

-			UNCULTIVATED LAND								
	Counties, Cities, And Towns.	PERMANES	T PASTURE	OTHER U	NIMPROVED		ROVABLE,	To	ral .		
		Acres	Value	Acres	Value	Acres	Value	Acres	Value		
1	NANTUCKET.	5,61614	\$63,939	921.4	\$7,197	4034	\$399	6,578,4	\$71,535		
2	Nantucket,	5,6164	63,939	9214	7,197	40%	299	6,57814	71,535		
3	NORFOLK.	39,922%	\$1,248,217	15,318½	\$604,398	2,612	\$75,290	57,8527 <sub>8</sub>	\$1,927,905		
4 5 6 7 8 9 10 11 12 13 14 15 16 17 18	Bellingham, Braintree, Brookline, Canton, Colmsset, Dedham, Dover, Foxborough, Franklin, Holbrook, Hyde Park, Medheld, Medway, Millis, Milton, Needham,	2,02034 1,1472 90834 1,43873 1,8773 2,318 1,8773 44 2,906 2,035 1,918 62134 98273	86,771 51,275 146,450 25,088 55,943 66,957 49,697 25,023 46,806 14,995 5,400 51,959 38,728 34,500 103,080	27814 44734 5414 27434 452 901 543 22334 20334 20334 498 740 12 21434 1,34734	4,250 24,735 4,500 7,212 31,640 23,918 8,922 3,911 14,500 6,660 15,440 15,675 45,525 85,131	77 5 45 3078 14812 9 9 3838 9912 4 153 27 40 1,011 1534	1,770 100 615 685 1,385 105 1,075 560 2,245 130 29,200 29,200	2,37614 1,50478 19815 1,92184 2,92778 2,92778 2,92778 835578 835678 448 2,560 2,60815 1,54712 2,246	42,800 76,110 150,950 33,515 88,268 92,260 59,054 30,012 61,665 5,600 69,644 48,878 50,495 177,805		
20 12 12 13 13 13 13 13 13 13 13 13 13 13 13 13	Norfolk, Norwood, Quincy, Randolph, Sharon, Stoughton, Walpole, Wellesley, Weymouth, Wrentham,	2,025 \\ 1,448 \\ 829 \\ 655 1,730 \\ 1,034 \\ 2,346 730 \\ 2,012 \\ 4,365 \\ 4,365 \\ 4	24.444 52.781 61,150 14,422 27,727 22,473 81,716 62,242 82,738 61,526	655% 886% 206 1493/ 439 64 1,964 1,450 222 1,0635%	6,601 19,923 16,575 5,089 12,089 1,543 19,172 101,502 11,663 18,393	7834 141 <sub>2</sub> 325 22 61 55 147 14 17 17834	534 578 580 27,110 150 811 1,386 1,126 3,160 180 1,542	2,755 2,34976 80012 82634 2,20934 1,15034 4,417 2,19444 2,25116 5,90836	155,591 21,723 73,084 104,835 19,661 49,627 25,402 52,024 256,904 94,581 81,461		
30	PLYMOUTH.	46,106%	\$880,509	14,27358	\$213,236	2,887	\$37,565	62,7173	\$1,131,310		
31 23 33 44 5 5 6 7 7 8 8 9 4 4 4 4 4 4 5 5 6 5 5 5 5 5 5 5 5 5 5 5	Abington, Bridgewater, Brockton, Carver, Duxbury, East Bridgewater, Halifax, Hanover, Hanson, Hingham, Hull, Kingston, Lakeville, Marion, Marshileld, Mattapoisett, Middleborough, Pembroke, Plymouth, Plympton, Rochester, Rockland, Scituate, South Abington, South Scituate, Warcham, West Bridgewater,	568 2,181 1,034% 1,418% 1,887% 1,105 1,3031½ 1,380% 7 1,483% 2,614% 8850% 8850% 4,244% 8850% 1,381 2,2427 700% 1,481 1,171% 1,107%	26,098 31,771 61,301 14,358 27,287 16,465 14,050 27,583 21,880 75,343 14,000 25,643 30,988 15,285 58,572 24,675 71,975 26,200 16,007 24,689 10,945 08,722 16,057 24,689 10,945 08,572 25,112 25,114 22,810	71 1524 218 46734 106 1,0004 277 288 186% 720 99°( 2,089°) 255/a 1,001 005% 515% 651% 651% 651% 651% 1,108%	1,182 1,304 11,605 6,407 8,606 1,011 9,999 2,479 6,000 6,848 5,588 8,230 4,230 4,230 4,230 10,707 3,206 9,317 12,225 4,713 15,103 15,188 2,470 18,710 1,940 8,055	67 12 27 50 36 1313 2073 73 196 6 104 4414 4074 4414 131 19 6514 19 6514 19 6714 30	1,200 270 1,398 520 405 65 420 805 1,605 3,650 12,000 1,627 190 2,145 550 884 355 195 415 195 1160 1,610 1,627 1,637 1,6	7.06 2,205.12 1,979.3 1,933.3 1,234.12 2,831.1 2,831.2 1,744.1 1,744.1 2,887.13 3,670.3 4,670.3 4,931.2 1,156.7 2,470.3 2,470.3 2,470.3 2,470.3 2,470.3 2,470.3 2,470.3 2,470.3 2,470.3 2,470.3 2,470.3 2,470.3 2,470.3 2,470.3 2,470.3 2,470.3 2,470.3 2,575.3 3,612.3 2,470.3 2,575.3 3,612.3 2,575.3 3,612.3 2,575.3 3,612.	28,480 38,345 74,334 21,345 36,358 17,541 24,460 31,167 29,485 85,841 26,000 35,853 40,283 16,110 103,574 22,663 48,557 22,163 141,145 28,492 41,760 26,540 37,915		
58	SUFFOLK.	52912	\$387,005	205½ 53¼	\$81,595	41314	\$22,930	1,148 <sup>1</sup> 4 408 <sup>1</sup> 5	\$491,620 429,090		
59 60 61 62	Boston,	3411/2 8 162 18	857,820 1,000 17,975 10,300	122 27.12 27.12	69,895 650 8,000 3,050	1334 8 27214 119	1,375 400 14,255 6,900	18 <sup>1</sup> / <sub>4</sub> 556 <sup>1</sup> / <sub>2</sub> 164 <sup>1</sup> / <sub>2</sub>	2,050 40,230 20,250		
63	WORCESTER.	323,6084	\$4,530,667	32,694%	\$382,993	12,242	\$61,216	368,5445	\$5,274,876		
64 65 66 67 68	Ashburnham, Athol,	9,906 8,386 <sup>1</sup> / <sub>4</sub> 2,304 <sup>1</sup> / <sub>4</sub> 12,492 <sup>5</sup> / <sub>8</sub> 2,9793/ <sub>4</sub>	75,382 71,005 45,908 155,022 61,002	8651/2 1,168 511 561 1833/4	7,655 14,667 6,417 2,438 2,902	2051 <u>/</u> 5053 <u>/</u> 34 / <sub>4</sub> 361 / <sub>2</sub> 25	165 640 265 682 51	$10,977  10,658  2,849\frac{1}{2}13,415\frac{1}{3}3,188\frac{1}{2}$	83,202 86,312 52,590 158,142 63,955		

### PROPERTY BY NAME.

# AGRICULTURAL PROPERTY BY NAME—Continued. UNCULTIVATED LAND AND WOODLAND—Continued.

					DLAND	W001				
	TAL	To	LASSIFIED	Хот С	SORTRANS- SELICLINGS		ARS' GROWTH		30 years' Rowth	
10	Vaiue	Acres	Value	Acres	Value	Acres	Value	Acres	Value	Acres
,020	\$3,0	156	-	-	-	-	\$1,500	20	\$1,520	136
,020	3,0	156	-	-	-	-	1,500	20	1,520	136
,735	\$1,713,7	66,667	\$107,649	5,01278	\$1,375	61	\$1,129,702	50,879%	\$414,979	10,7131
,95,8 ,500 ,746 ,619 ,467 ,557 ,762 ,509	73.7 50,00 43,8 71.7 42,6 101,40 60,50 56,70 80,50	3,292 1,99677 21472 2,039 1,79577 3,404 3,01614 3,387 4,61614	28,165 19,685 47,194	1,14 % 64213 1,624	150	3	54,285 12,013 19,840 49,406 12,799 46,378 50,192 45,292 69,941	2,696 680 123 1,764 7947% 1,709 2,76314 2,8071 <sub>2</sub> 4,3151 <sub>5</sub>	23.950 22,250 10,135 7,895 10,435	596 1731 9113 275 358 161 253 57913 296
,550 ,077 ,500 ,124 ,669 ,562 ,794 ,594	24,13 27,55 58,00 45,50 51,13 65,60 115,50 24,50 38,55	1,104 2501/2 2,1741/3 1,8551/3 2,3121/4 509 3,0461/3 3,7721/3 7711/4	9,725 9,295 9,793	254 254 	4:00 - - - - - - -	31	(995) 27,550 40,252 30,214 35,520 37,600 63,353 49,611 12,356 38,870	585 250 13 1,800 13 1,468 13 1,901 474 1,917 14 1,917 14 1,917 14 1,427 12 1,427 13 1,427 13 1,427 13 1,427 13 1,427 13	4,065 12,815 6,900 15,505 28,000 51,976 9,155 2,445	179 284 183 411 13 125 1,129 3 345 55
,852 ,915 ,001 ,001 ,007 ,707	45,14 115,55 50,91 57,93 150,39 50,77 151,78	1,944 6,20637 2,70531 2,710 1,168 2,724 8,170	13,792	- - - - - - - - - - - - - - - - - - -	625	25	37,765 74,077 45,822 46,776 86,612 28,747 104,434	1,755 4,565 <sup>1</sup> 4 2,568 <sup>3</sup> 4 2,454 1,023 <sup>1</sup> 4 1,489 <sup>1</sup> 4 6,283	7,398 41,805 5,007 10,255 63,785 13,580 47,322	189 1,641 <sup>1</sup> 4 197 256 <sup>1</sup> 4 445 <sup>1</sup> 4 602 1,887 <sup>1</sup> 4
1	\$2,500,10	140,08034	\$425,263	23,954	\$21,463	814	\$1,248,697	98,317	\$807,730	<b>2</b> 5,973° <sub>3</sub>
516   6 579   6 579   6 529   6 576   6 578   6 578   6 578   6 578   6	50,40 95,51 92,97 97,14 08,02 48,53 92,11 198,75 187,09	2,265 5,0507 2,965 17,01134 3,8704 2,92813 3,8941, 6,0111 <sub>3</sub> 2,6421 <sub>4</sub>	5,555 31,083 22,255	41713 1,21170 890	18 10,519	691	26,823 75,554 72,950 57,122 20,553 23,132 36,324 43,376 64,799 25,790	1,46734 4,4917 2,52334 15,76338 2,250 1,45113 1,99978 2,22434 3,50234 1,62213	23,610 19,644 29,029 40,019 32,912 9,234 24,806 43,122 70,439 32,037	797 4 507 441 4 1,248 4 1,202 4 213 684 3 849 2 2,121 3 1,019 3
\$10   4 7222   4 7355   4 657   4 100   4 100   4 901   5 844   5 844   5 841	97,27 147,78 64,81 61,72 192,70 999,60 190,01 197,77 72,90 142,82 28,40 40,02 65,46 80,86 78,76	5.7183 4 9,534 3,1101 3,615 (3 4,4891) 10,000 17,50812 4,405 10,489 914 1,25913 1,111 (2,2000) 4,207 2,500	15,550 62,925 28,559 4 1,057 87,829 20,218 50,000 28,646	1,207.15 4,273 1,495 2,772 4,455.15 1,482.15 4,106 670.15 	2,250 400 350 250 250 	76 82 8 5 	44,455 50,356 20,540 20,540 23,448 38,665 172,057 32,256 102,956 32,752 68,554 3,770 23,457 24,555 25,740 66,555 35,410	3,29014 4,936 2,4757 1,941 11,15534 2,0737a 17,014 2,44814 5,27314 16214 1,09714 9,995 1,59674 1,52474	87,486 84,508 85,270 93,260 171,243 16,465 4,629 19,989 27,980 2,795 5,527 11,735 36,725 14,005 16,275	1,242 1,525 1,1595 1,13642 96832 5,413 462 59443 1,1094 1,1094 1,2094 1,
145 5	\$415,44	65012	-	-	\$2,800	1	\$111,795	32334	\$200,950	322,4
175   5	412,17	539 14	-	-	2,800	4	108,925	2184	300,450	317
	2,77 50	1011;	-	-	-	-	2,770 139	$\frac{104^{1}i}{1}$	400	534
961 6	\$5,680,96	284,887%	\$30,585	1,650%	<b>\$2,1</b> 85	29912	\$3,553,501	222,42314	\$2,094,687	60,508%
350 - 6 846 - 6 104 + 6	101,53 180,38 47,84 105,10 62,00	7,2751/ 7,5231/ <sub>4</sub> 2,4861/ <sub>3</sub> 5,1863/ <sub>8</sub> 2,596/ <sub>4</sub>	7,530	3467 <sub>8</sub>	- - -		64,330 73,425 34,952 45,121 48,011	5,47317 4,767 17 1,949 17 3,370 14 2,259 78	87,230 106,955 12,894 52,453 14,320	1,802 2,755½ 536¾ 1,469¼ 336¾

# AGRICULTURAL PROPERTY BY NAME—Continued. UNCULTIVATED LAND AND WOODLAND—Concluded.

	UNCULTIVATED LAND									
COUNTIES, CITIES, AND TOWNS.	PERMANEN	PASTURE	OTHER UN	IMPROVED		OVABLE,	Total			
	Acres	Value	Aeres	Value	Aeres	Value	Acres	Value		
WORCESTER-Con.										
Blackstone,	1,6901/2	\$29,405	61114	\$16,120	127	\$1,776	2,428%	\$47,30		
Bolton,	$4,262\frac{1}{2}$	73,934	52418	9,071	781 <sub>2</sub>	822	4,86518	83,8:		
Boylston,	$3,512\frac{1}{2}$	56,142	192	1,640	120	1,175	$3,824\frac{1}{5}$	59,28		
Brookfield,	6,054	76,123	302	4,531	210	605	6,572	81,2		
Charlton,	10,11912	137,778	1,19534	11,313	462%	1,785	11,778	150,83		
Clinton,	77636	19,695	8	400	1212	1,450	797	21,5		
Dana,	3,129	18,523	32112	925	204	105	$3,654\frac{1}{2}$	19,5		
Douglas,	3,33234	23,116	384	2,287	981έ	1.515	3,81478	26,9		
Dudley,	4,80134	53,270	38814	4,955	62	260	5,342	58,48		
FITCHBURG,	5,84934	132,788	237	7,121	163	3,985	6,24934	143,89		
Gardner,	$5,120\frac{1}{4}$ $5,394$	60,688 156,941	1,141	12,724	55 269		6,316!4	73,4		
Grafton, Hardwick,		126,532	243 2,224 1/	5,810 19,003	5431 <sub>8</sub>	3,895 452	5,906 12,3357g	166,6		
Harvard,	9,568 6,61634	115,187	52034	4,868	949.4	685	7,528	145,98		
Holden,	7,517½	87,191	\$20% \$37	7,424	1053	710	8,46014	120,74 $95,33$		
Hubbardston,	10,370	80,432	357	2.157	459	150	11,186	82,73		
Lancaster,	3,316	90,544	592	9,735	9014	802	3,9984	101.0		
Leicester,	3,370	71,454	221	4,880	3181	2,490	3,9091	78,8		
Leominster.	5,4575	115,579	1,1801	13,792	394 5	8,960	$7,032\frac{3}{8}$	138,3		
Lunenburg.	4,815	87,690	194 %	2,720	10	50	5,0193	90.4		
Mendon.	2,65834	49,415	920 %	15,784	27738	1.865	3,8563	67.0		
Milford,	3,4061	43,938	429	5,095	1421	3.025	3,977	52,0		
Millbury,	2,9201	73,672	233	3,648	9817	1,280	3,251 12	78.6		
New Braintree	5,8521	84,483	488	2,912	37834	60	6,719	87.4		
Northborough, .	4,1811	99,773	2164	4,582	73	260	4,4703	104,6		
Northbridge,	1,47512	26,864	26812	3.251	63	485	1,807	30,6		
North Brookfield, .	5,3864	84,510	1061	705	661/2	315	$5,559\frac{1}{4}$	85,5		
Oakham,	4,1973	41,636	51814	2,242	51334	58	$5,229\frac{1}{4}$	43,9		
Oxford,	4,10912	47,396	1,155	13,767	558	3,720	5,8221	64.8		
Paxton,	3,528 12	35,097	314	2,685	142	550	3,984 1	38,3		
Petersham,	10,814	110,188	66978	5,294	9512	58	11,5793	115,5		
Phillipston,	7,37912	55,409	483	2,479	67712	50	8,540	57,9		
Princeton,	10,497	141,159	71512	9,705	230	706	11,44214	151,5		
Royalston,	9,1091/8	56,544	75758	2,685	69138	285	10,5581	59,5		
Rutland,	9,664 5	81,108	1,050%	1,946	114	617	10,8291	83,6		
Shrewsbury,	4,522 %	105,422	70	815	25	50	4,617 5	106,2		
Southborough, .	4,45012	204,517	21	120	518	*-	4,476 %	204,6		
Southbridge,	3,96534	39,775	51712	8,400	22	120	4,50514	48,2		
Spencer,	7,829	130,672	194 30437	1,366	258	325 30	8,281	132,3		
Sterling,	8,22858 6,825	147,850 60,581	47516	$\frac{1,826}{2,799}$	$\frac{144\%}{2504}$	1,155	8,67734	149,7		
Sutton,	4,37134	73,894	459 %	6,225	198	905	7,55034 5,0287	64,5 $81,0$		
Templeton.	5,5793	36,702	598	4.020	41637	*_	6,5941	$\frac{81,0}{40.7}$		
TT 1	2,95914	41,461	495%	3,529	98	306	3,553	$\frac{40,7}{45,2}$		
Upton, Uxbridge,	4,25331	64,256	5921	5,124	14437	1.517	4,791	70,8		
Warren,	8,041 %	110,985	412	3,110	159 %	600	8,613	114.6		
Webster.	1,5643	32,169	171	1,589	89	38	1,8243	33.7		
Westborough,	4,7747	108,073	442	6,589	6337	1,314	5,2805	115,9		
West Boylston,	2,1003	40,290	29614	3,495	96	749	2,493	44,5		
West Brookfield,	6,614	89,431	328	6,615	117	100	7,0594	96,1		
Westminster,	7,1491	74,858	1,46417	19,067	33214	437	8,946	94.3		
Winchendon,	7,38413	53,719	1,43313	7,651	891	366	8,9071	61,73		
Worcester,	6,5795	363,159	1,3291	48,313	30212	6,395	8,2111	417,80		

#### RECAPITULATION.

54	THE STA	TE.	1,259,740%	\$21,160,477	219,713%	\$3,559,321	90,21234	\$809,892	1,569,667	\$25,529,690
55 56 57 53 59 60 61 62 63 64 65 66 67 68	Barnstable, Berkshire, Bristol, Dukes, Essex. Franklin, Hampden, Hampshire, Middlesex, Nantucket, Norfolk, Plymouth, Suffolk, Worcester,		16,5204 172,91818 49,85014 20,30832 76,91818 152,25914 114,13214 129,57832 111,99128 5,6104 39,92218 46,10612 52032 323,60814	236,935 2,148,526 934,135 193,761 1,466,564 1,490,932 1,361,648 3,644,853 63,930 1,248,217 880,500	4,2591; 22,4597; 13,648% 4,8361; 9,3871; 21,6023; 31,3635; 17,5661; 31,177 9211; 15,3181; 14,2735; 2051; 32,6943;	41,316 156,414 259,559 16,199 281,838 139,950 364,358	4,3927; 15,015 6,3777; 1,557 11,52134 10,03214 9,30534 8,2231; 5,82231; 4034 2,612 2,337 41344 12,242	23,518 48,816 69,269 4,958 234,816 48,935 32,716 19,977	25,17214 210,393 69,87634 26,70134 183,89338 154,80138 148,411 6,5784 62,71714 1,1484 368,54444	2,353,756 1,313,263 219,918 2,744,045 1,655,449 1,878,006 1,528,441 4,637,707 71,535 1,927,005 1,131,310 401,620

# $\label{eq:agricultural property by NAME-Continued.}$ $\label{eq:agricultural property by NAME-Concluded.}$ $\label{eq:agricultural property by NAME-Concluded.}$

					LAND	W001				
	AL	TOTAL		Not CL		FROM SEED	es' Growth		YEARS'	OVER SC GRO
	Value	Acres	Value	Acres	Value	Acres	Value	Acres	Value	Acres
270 1	\$98,270	3,97912	_		_	_	<b>\$</b> 75,727	3,50613	\$22,540	573
386 2	77,380	3,974	-		_	-	67,351	3,6161	10,035	857 5
371 3	62,371	3,173	-	-	-	-	52,561	2,908	9,810	265
103 4	102,003	4,332 4		- 1	-	-	61,200	3,36014	40,803	972
	$\begin{array}{c} 192,867 \\ 24,805 \end{array}$	$\frac{7,484\frac{3}{8}}{1,029\frac{1}{8}}$	-		_	_	$132,004 \\ 17,205$	6,0205 <sub>8</sub> 847	60,863 7,600	1,46334
	59,759	5,63234		-		1 - 1	36,546	4,65234	23,213	980
	134,589	12,013	_	-	\$165	11	127,269	11,738	7,155	294
	74,762	4,800 %	- i	- 1	-	-	49,807	3,75912	24,955	1,04034
	190,141	5,134	- i	-	-	-	123,166	3,945	66,975	1,189
	51,642	2,148		-	- [	-	30,192	1,647	21,450	501
	99,814 78,398	3,890 L	_ [	-		-	91,864 38,368	3,81114	7,950 40,030	$\frac{79}{1,5437_{\hat{6}}}$
	123,411	5,457		- 1	_	_	67.066	3,743 <sup>1</sup> <sub>4</sub> 4,342 <sup>1</sup> <sub>4</sub>	56,348	1,1143
	129,014	8,0384			_		73,949	5,6291,	55,065	2,409
	149,653	9,301	- 1	-	-	-	77,140	6,42612	72,513	2,87412
	94,590	$6,160^{4}$	-	-	750	150	62,810	4,689.4	31,030	1,321
	154,538	6,28634			-	-	90,103	4,720%	64,435	1,566
	125,146	5,74014	<b>\$6,</b> 385	357		- 0114	85,845	4,7193	32,916 107,305	66378
	200,745 $101,114$	7,769 $4,774?$	-	_	225   120	31 ½ 4	93,215 80,760	5,478 4,264%	20,234	$2,259\frac{1}{2}$ $506\frac{1}{4}$
	47,014	2,5885	I (		400	16	38,319	2,349%	8,295	223
	65,130	2,9154	-	-	-	-	54,240	2,52314	10,890	392
241   24	59,241	2,790	-	-	-	-	50,241	2,065	29,000	725
	81,011	2,731	-	-	-	-	62,441	2,33234	18,570	39814
225   26	100,225	4,3931	- [	-	-	-	47,965	2,80934	52,260	1,58338
	51,589 60,695	$\frac{2,658}{4,097}$		-	-	_	38,969 $34,189$	2,310 <sup>1</sup> 4 3,305 <sup>1</sup> 4	$\frac{12,620}{26,506}$	348 791%
	100,623	5,36112		-	-		46,353	3,901	54,270	1,46312
	49,833	8,00,8	-	_	- 1	- 1	86,390	2,615	13,443	483
996 31	113,996	$6,391\frac{1}{2}$	- 1	-	-	_	72,064	5,1551/2	41,932	1,236
	60,775	3,245	-	-	-	-	14,372	2,81334	46,403	43114
	116,907	6,568		-	- [	-	73,876	$5,388\frac{1}{2}$	43,031	1,17912
	170,912 $95,283$	$\frac{11,2457_8}{7,109\frac{1}{2}}$	1,270	89	-	-	85,664 55,683	7,5441 <sub>8</sub> 5,4281 <sub>2</sub>	83,978 $39,600$	3,6123. 1,681
	69,678	2,81634	- 1	_	-	_	55,615	2,5203	14,063	296
	70,948	2,01813	_	-	-	_	55,873	1,7041	15,075	344
15 38	70,015	3,735%	- 1	-	-	-	35,405	2,33814	34,610	1,3971/2
	206,976	6,564	1,100	30	- !	- 1	127,896	5,215	77,980	1,319
	121,101	5,10112	-	-	-	-	72,046	4,1164	49,055	98514
	101,817 $117,543$	8,4123 <u>4</u> 6,359	-	-	-	_	64,647 73,893	6,621 $4,42534$	37,170 43,650	1,791% 1,933 <sup>1</sup> 4
	92,022	4,815	14,300	S28		_	47,601	3,01112	30,121	97516
	89,913	4,1624	11,000	-		_	54,500	3,2787	35,413	88338
	144,881	8.2425	-	- 1	-	- 1	103,294	6,8495	41,587	1,393
	49,510	3,244%	-	-	525	87	36,275	2,603	12,710	55414
	54,200	3,780%	-	-	-	-	53,325	$3,752\frac{1}{4}$	875	2812
	75,958	2,472%	-	-	-	-	51,021	1,70034	24,937	772 ~ 89
	40,389 41,285	$1,397\frac{1}{2}$ $2,257\frac{1}{2}$	-	-	_	-	33,859   30,660	$\frac{1,308\frac{1}{2}}{1,747\frac{3}{4}}$	$\frac{6,530}{13,625}$	50934
	93,745	4,059 \$	<u> </u>	_	_		36,355	$2,449\frac{1}{2}$	57,390	1,610
	85,979	5,895 G		_	- 1		45,346	4,49512	40,633	1,400
	156,525	2,923,3	-	_	_ !	1	85,140	2,3007a	71,385	62212

### RECAPITULATION.

						,				_
317,297	\$8,770,459	$992,5633_4$	\$15,189,962	5,913	\$83,471	73,72832	\$1,205,317	1,389,501%	\$25,279,200	54
4,592	69,410	42,54213	193,980	51734	4,741	-	_	47,652%	268,131	5.5
46,42334	850,639	125,296%	1,275,660	824	7,159	21,17544	150,379	193,7197,	2,286,807	56
15,24116	418,206	76,869%	1,159,987	2761/	10,650	5,97913	107,448	03,3597	1,696,291	57
4,6921,	78,563	5,569 17	47.210	1031	1,581	433	4,944	11,0074	132,303	58
10,936	549,188	31,006%		75 16	629	4,186%	139,152	49,2017		59
55,22914	851,596	\$2,8463	881,522	91613	9,296	3.81414	32,055	142,8067		60
28,480%	563,393	71,89834	898,653	1,89233	17,795	1,953	50,450	101,2217		61
27,53278	479,207	61,3433	722,381	33	407	_	· -	SR,969 G	1,201,995	62
26,51358	1,257,576	119,9281	3,041,087	6512	3,390	5,568!	177,092	152,075%	4,179,145	63
136	1,520	20	1,500		_	· _ ~	_	156	3,020	6.1
10,71332	444,979	50,879%	1,129,732	61	1,375	5,012%	137,649	66,667	1,713,735	65
$25,9737_B$	807,730	98,317	1,218,697	844	21,463	23,9547	425,263	149,089%	2,503,153	66
32237	300,850	32334	111,795	4	2,800	-	_	65013	415,445	67
60,50837	2,094,687	222,42814	3,553,504	29912	2,185	1,650%	30,585	284,8873	5,680,961	68
		1		/~	,		· ·			

# ${\bf AGRICULTURAL\ PROPERTY\ BY\ NAME--Continued.}$ TOTAL CULTIVATED LAND, UNCULTIVATED LAND, AND WOODLAND.

COUNTIES, CITIES,	CULT	IVATED	UNCUL	TIVATED	Woo	DLAND	Aggr	REGATES
AND TOWNS.								
A.D 1011.15.	Acres	Value	Acres	Value	Acres	Value	Acres	Value
D. C. C. C. C. C. C. C. C. C. C. C. C. C.								1
BARNSTABLE.	11,5191/2	\$1,087,413	25,17214	\$301,769	47,65214	\$268,131	84,344	\$1,657,313
Barnstable,	2,5124	157,474	4,350%	45,111	4,233	28,862	11,096	231,447
Bourne,	7021 <sub>2</sub> 3881 <sub>4</sub>	86,297	673	9,978	11,62034	23,529	12,996%	119,804
Brewster,	38814	64,870	334	8,935	1,323	13,356	1 2,045 5	82.161
Chatham,	40612	39,905	478	5,040	275	3,175	1,159%	48,120
Dennis, Eastham,	767½ 522¼	103,775 22,369	903 <sup>1</sup> 4 1,703	14,703 20,598	87014	10,935 5,304	2,541 2,84834	129,413
Falmouth,	1,050	93,431	3,443	55,126	623 6,20212	65,190	10,6951/2	48,181 213,747
Harwich,	1,001	206,994	1,504	28,650	2,41414	36,492	4,919,4	272,136
Mashpee,	1083	14,007	1,47956	2,230	325	1,250	1,913	17,487
Orieans,	1,178	47,730	2,889%	43,685	2,092%	20,949	6,1591/2	112,364
Provincetown,.	172	22,285	92	1,515	18	400	282	24,200
Sandwich,	1,276	81,507 18,062	$\frac{2,227\frac{3}{4}}{1,364\frac{5}{8}}$	19,502 8,523	14,750	25,509 4,482	18,25334 *2,19838	126,518
Truro,	39934 3331 <sub>8</sub>	14,352	0.9991	16,584	434 8331/	9,370	3,555%	31,067 40,306
Yarmouth,	7011/2	114,355	2,3881 1,341½	26,679	1,63734	19,328	3,68034	160,362
•	, , , ,	1	2,011,2	],,,,,	1,001/4	10,020	1 0,000,4	(00,002
BERKSHIRE.	143,5767g	\$5,580,762	210,393	\$2,353,756	193,71974	\$2,286,837	547,68934	\$10,221,355
A	9.00127	100.000	1.00*17	105 500			1	
Adams, Alford,	3,0614 2,592	188,362   73,832	4,635 \(\frac{1}{2}\) 3,614 \(\frac{1}{2}\)	105,786 55,928	5,203% 1,746	81,198 33,463	12,903 5g	375,346 163,223
Becket,	4,61012	45,074	13,276	43,656	8,447	40,005	7,7521 <sub>2</sub> 26,3331 <sub>2</sub>	128,735
Cheshire,	4,518	150,403	7,273 %	68,069	1 5.300	67,761	11 - 17,12134	286,233
Clarksburg,	1,287 4	74,805	2,345	41,115	4.91374	52.832	8,54614	168,752
Dalton,	$2,309\frac{1}{2}$ $5,741\frac{1}{2}$	117,536	6,1081	59,939	5,704 3	72,926	14,122%	250,401
Egremont,	5,74112	202,832	3,27416	81,901 13,322	5,704 <sup>3</sup> 4 2,421 <sup>1</sup> 2 8,643 <sup>1</sup> 6	57,624	11,437 1/2	342,357
Florida,	2,7031	35,988	3,72434	13,322	8,6431	53,929	15,071	103,239
Great Barrington, .	9,774 kg 3,549	541,697	6,202	105,875		minutain 1	$24,037\frac{1}{2}$ $18,303\frac{3}{4}$	853,070 248,180
Haucock, Himsdale,	3,6661/2	99,775 81,895	5,072 7,817	57,438 50,601	9,6823 3,606	90,967 $40,552$	15.08942	173,048
Lanesborough, .	5.5063:	205,928	6,986%	89,852	5,571	60,989	15,08912 18,06412	356,769
Lee,	4 99012	251,642	4,805	98,283	4.24137	56,362	13,2674	406,287
Lenox,	1 4 3593/	237,591	5.31474	98,283 94,788	$3,029\frac{1}{2}$	85,169	12,6963	417,548
Monterey,	3,565 1/2	83,843	7,7353.	41,257	3,524	42,867	14,8251	167,967
Mount Washington,	1,1001/2	19,866	2,115%	11,059	9,127 %	47,791	12,344	78,716
New Ashford,	1,433	31,414	2,372	14,561	3,917	28,235	7,722	74,210
New Marlborough, .	10,299 % 2,409%	270,292 174,892	10,5253 3,3284	81,950 72,346	9,30414 3,866	137,496 76,921	30,129 14 9,603 1 <sub>2</sub>	489,738 324,159
North Adams, Otis,	9 5005/	46,720	1 8 7894/1	32,458	8,916	49,851	21,231 %	129,029
Pern,	3,27914	28,242	7 9881/	19,761	3,32814	21,601	13,895.%	69,604
l'ittsfield,	8,8961	588,839	9,3811	255,797	3,91612	111,868	22.1933.	956,504
Richmond,	3,669	154,630	1 5.17124	91,880	2,738	53,675	11.57814	300,185
Sandisfield,	5,6631	93,382	15.9117/	62,115	10,4241/2	76,123	31,432%	231,620
Savoy,	$3,740^{1}_{4}$	27,149	1 - 6.09737	17,412	11,398	44,294	21,2351	88,855
Sheffield,	11,9714	405,976	8,59337	113,199	8,43034	155,464	28,99534	674,639
Stockbridge,	4,367	438,709	4,20934	204,355 41,755	$\frac{3,835}{2,263}$	122,601 38,400	12,412 11,285	815,665 $165,895$
Tyringham, Washington,	2,3643 <u>4</u> 3,458	85,740 35,375	6,6571 <sub>4</sub> 8,312	26,804	12,355	75,126	24,125	137,305
West Stockbridge, .	3,5297	258,202	3,71416	94,785	2,90334	44,123	*10,14734	397,110
Williamstown, .	7,587 %	410,448	9,39916	158,215	9,5044	86,830	26,581	655,493
Windsor,	4,984/4	69,683	9,30012 10,91438	47,494	7,306	74,296	23,204 %	191,473
							022.0001	** 107 701
BRISTOL.	54,746%	\$3,451,640	69,876%	\$1,313,263	98,5597;	\$1,696,291	222,98314	\$6,461,194
Acushnet,	2,49914	153,905	1,871	28,120	4,575 5	92,405	8,9457	274,430
Attleberough,	3,896	239,976	5,308	116,649	7,604	152,135	16,898	508,760
Berkley,	$1.947\frac{1}{8}$	107,175	$3,157\frac{1}{4}$	54,910	2,61914	45,912	7,75376	207.997
Dartmouth,	6,24912	432,305	8,25712 3,005	152,367	13,5771	200,694 74,411	28,0841 <sub>2</sub> 9,0931 <sub>4</sub>	785,366 290,536
Dighton,	2,2905 2,2953 4	145,970 116,228	3,792 <sup>1</sup> 4	70,155 63,815	3,7975% 5,823	122,977	11,909	302,520
Fairhaven,	1,356%	140,370	5,1924 1 9771/	28,675	1.68514	\$2,251	4,319%	201,296
FALL RIVER,	1,001 4	147,582	1,277 ½ 1,559 ¼	53,117	1,68512 2,60714	22,603	5,167 4	223,302
Freetown,	2,184	99,828	1,99614	27,487	5,97313	67,162	1 - 10.153 %	194,477
Mansfield,	1,806	97,196	2,4514	49.039	5,9731} 3,3363}	43.951	7.591	190,486
NEW BEDFORD, .	885%	164,000	71934	44,575	44116	13,570	2,0465	222,145
Norton,	1,390	38,144	3,260	54,311	2,767%	44,835	7,41734	137,290
Raynham,	1,886%		2,406	45,644	4,812	123,106 180,853	$\begin{array}{c c} 9,1043_4 \\ 26,3463_6 \end{array}$	260,493 $519,762$
Rehoboth,	6,036% 3,594%	233,099 $288,530$	8,9087g 3,3571 <sub>4</sub>	105,810 89,532	11,401½ 4,002 ½	150,855	10,9543g	488,387
Seekonk,	2,090	245,648	1,5111/2	79,551	7953	20,421	4,3974	345,620
Swansca,	4,533	299,371	4,265	89,102	4,467	66,206	13,265	454,679
TAUNTON,	3,203%	173,208	4,60536	81,188	7,30612	162,503	15,1154	416,899
Westport,	5,60234	237,062	8,167%	79,716	10,735%	119,971	24,50534	436,749
DUKES.	3,916	\$135,203	26,791%	\$219,918	11,097,4	\$132,303	41,805	\$487,424
Chilmark,	1,2841 <sub>0</sub> 2002 <sub>8</sub>	39,562	8,03214	72,557	1,409	16,587	10,72538	128,706
Cottage City,	20078	13,034	1,1774	14,015	5781/2 1 6671/	5,466	1,965% 8,4431	32,515 66,793
Edgartown,	884°, 171'4	26,133 2,664	5,891½ 759¾	30,863 4,352	1,667½ 116½	9,797 1,210	1,047 5	8,226
Gay Head, Gosnold,	1741 <sub>2</sub>	5,925	4.75812	49,908	3,448	62,061	8,381	117,897
Tisbury,	1,192	47,885	$4,758\frac{1}{2}$ $6,172\frac{1}{2}$	48,223	3,87734	37,179	11,24214	133,287
	,	I // /	<u> </u>	i	1		1	l

### ${\bf AGRICULTURAL\ PROPERTY\ BY\ NAME-Continued.}$ TOTAL CULTIVATED LAND, UNCULTIVATED LAND, AND WOODLAND—Con.

Counties, Cities,	CULT	IVATED	Uncur	TIVALED	Wor	DLAND	A.a.	BLGATES
AND TOWNS	Acres	Value	Acres	Value	Acres	Value	Acres	Value
ESSEX.	69,23238	\$5,920,539	98,1223	\$2,744,045	49,2047	\$1,610,523	216,559 %	\$10,275,107
Amesbury, Andover,	1,49734 5,17778	90,911 349,598	1,78934 6,132	184,249	86214 5,49234	39,058 192,734	4,149% 16,802%	726,581
Beverly,	2,24214 2,94458	322,774 113,147	2,03556 5,194	147,262 99,904	1,235 4,842	115,955 141,687	5,51278 12,980 8	1 550,091
Bradford,	1.681%	205,405	2,174%	77,731	5781	30,075	4,433 % 6,538 %	313,211
Danvers,	3,095 <sup>3</sup> / <sub>4</sub> 1,1637 <sub>8</sub>	300,264 129,535	2,960 4 2,845 4	99,065 71,730	4821 <u>5</u> 1,1803 <u>5</u>	28,015 36,640	6,53813 5,1901a	427,344 237,905
Georgetown,	1,451%	100,030	11 - 2.4663	55,981	2,285	61,381	H 6,20343	1 217,392
Gloccester, Groveland,	$92334 \\ 1,48978$	117,582	4,905 1 1,749 1,	61,545	H 997	21,110	6,8264	201.237
Hamilton,	2,545	72,205 131,425	1 - 3.96637	40,569 77,709	1,495 1,855	58,428 45,770	4,7341 <sub>3</sub> 8,346 \	151,202 254,994
HAVERIHLL,	3,273	317,529	3,217	103,263	940	36,035	7,460	456,827
lpswich,	6,205% 527%	403,346 122,046	7,105½ 415	133,936 31,034	1,3115g 1695g	32,361 9,250	14,6253g 1,1423g	569,64 <b>6</b> 162,330
LYNN,	31312	109,237	230½ 1,195½	24,187	200	4,500	1! 711	137,924
Lynnfield, Manchester,	856 4991 <sub>4</sub>	65,120 87,115	$1,195^{12}_{-435}$	31,260 51,280	1,834 778½	60,770 84,055	3,8851 1,71231	157,150 222,450
Marblehead,	82812	236,759	43714	57,464	-	· -	1.2655	291,223
Merrimac, Methuen,	1,204 <sup>1</sup> 4 3,389 <sup>1</sup> 4	52,902 303,320	1,681 4,228	32,053 126,339	786	24,758	3,6714	109,713
Middleton	1,3664	58,210	1,89614	30,690	3,017½ 1,871¾	89,125 54,618	10,63434 5,1341 <sub>8</sub>	518,784 143,518
Nahant,	3414	35,950	43	8,500	-	-	77%	44,450
Newbury, Newburyport, .	3,005 2,03934	$283,466 \\ 202,670$	11,207 2,160	266,977 73,490	1,481 259	46,847 8,76)	15,693 4,458%	597,290 251,530
North Andover, .	3,82514	237.971	4,679	143,352	1 75034	121,879	13,257	501.202
Peabody, Rockport,	2,4864 5074	322,930 93,250	2,15634 479	89,765 8,500	2,577! <sub>2</sub> 186' <sub>2</sub>	77,395 2,564	$7,220\frac{1}{2}$ 1,173	$\frac{490,090}{104,314}$
Rowley,	2,6964	94,381	1.9797/	75,903	2,6361/2	59,737	10,2115	230,021
Salisbury,	$\frac{763\frac{1}{2}}{2,099}$	$142,947 \\ 143,622$	$1,148\frac{1}{5}$ $2,726\frac{1}{5}$	$71,281 \\ 76,247$	17	790 49,188	1,929 $6,239$ $1,929$	215,021 $269,057$
Saugus,	86478	94,301	79438	30,319	78514	23.063	2.444 %	147,686
Swampscott, Fopstield,	260 \(\frac{1}{3}\)	154,133 134,489	$\frac{261}{4,221\frac{1}{2}}$	40,800	10	1,000 29,602	531 %	195,933
Wenham,	1,68014	118,030	1,819	88,592 45,500	1,19914 1,25414	29,602 27,822	8,729 G 4,753 G	252,683 191,382
West Newbury, .	2,98414	173,936	4,42712	128,148	43114	12,548	7,846	314,632
FRANKLIN.	81,1201 <sub>á</sub>	\$3,260,184	183,8035	\$1,655,449	142,806%	\$1,777,379	407,S20 %	\$6,693,012
Ashfield,	4,320	106,737	13,96612	87,877	6,517	56,538	21,80312	251,152
Bernardston, Buckland,	$\frac{2,617}{2,229}$	106,931	6,42034	65,451	4,58914	51,490	13,65746	220.872
Charlement,	$2,7177_8$	95,457 122,312	6,917 <sup>1</sup> , 7,676	55,388 54,275	2,600 \(\frac{1}{2}\)	22,196 46,769	11,747 ¼ 15,494 ¼	183,041 223,356
Colrain,	4,43212	103,616	15.689%	105,533	5,100% 3,942¼	54,980	24.061%	261,129
Deerfield	$\frac{3,9695}{7,1261}$	131,521 571,537	16,720° 8 8,270° 4	$\begin{array}{c} 131,692 \\ 144,927 \end{array}$	3,18317 3,246%	52,336 110,822	24,173% 18,652	315,549 827,286
Erviug	7561.1	17,859	2.08637	16,743	5,496131	94,942	8,3391	129,544
Gill,	$\frac{2,404}{3,574}$	127,984 303,681	4,618% 5,286%	84,286 111,949	2,0811 <sub>4</sub> 2,4251 <sub>8</sub>	58,771 78,171	$\begin{array}{c} 9,1033_1 \\ 11.2364 \end{array}$	271.041 493,804
lawley,	2,53412	35,451	10,0512	38,053	6,41612	35,660	19,00243	109,167
leath,	$\frac{2,875}{2,617}$	$\frac{42,655}{79,487}$	9,386 ~ 3,008	49.816 30,281	3,478% 7,032 %	35,509 72,776	15,740 <sup>1</sup> 4 12,658	127,980 182,544
Leyden,	2,565 .	65,312	7 23547	63,914	2,010	36,586	11,910%	165, \$12
Monroe,	1,050% 3,956%	13,674 169,940	1,88734 6,53837	8,600 67,354	3,90834 4,714 5	31,202 $72,492$	6,847 ¼ 15,200¾	50,476
New Salem, !	3,091	49,452	5,6684	31,357	10.92837	112,253	19,688	309,786 $193,062$
Northfield,	5,0813g 3,640∮g	262,150	7.1133/	75,793	6,7835	113,661	19,0083	451,601
Rowe,	$2,604\frac{3}{2}$	206,380 33,663	7,80612 6,31114	112,646 31,880	5,423 12,7961/	191,630 38,341	16,8701° 21,7121°	510,656 $103,887$
Shelburne,	3,420 1,672½	124.749	8,4823	118,902	2,715	64,693	14,6173	308,344
Sunderland,	2,9023	23,891 214,113	3,900 \frac{1}{2}	14,812 29,233	8,498 3,00617	56,557 39,623	14,071 8,105%	95,26 <del>0</del> 282,969
Warwick,	2,655 4	32,975	6.297 5	29,655	$12,550\frac{1}{4}$	116,892	21,5125	179,502
Wendell,	2,185 <sup>3</sup> ; 4,087βε	28,107 190,544	5,236\(\frac{1}{2}\) 5,072\(\frac{1}{2}\)	24,656 70,396	10,155 2,807	70,607 51,879	17,577 11,9673g	123,370 312,819
HAMPDEN.	86,862 %	\$4,016,315	154,80156	\$1,878,006	104,22473	\$1,510,291	345,8887	\$7,404,612
Agawam,	7,06434	488,170	5.439 %	143,796	2,99414	87,797	15,388%	719,763
Blandford, Brimfield,	5,27213 5,04034	68,629   120,153	14,999 10,481½	71,854 91,291	$\begin{array}{c c} 9,974\frac{1}{2} \\ 6,456 \end{array}$	77,254 77,576	30,245 T 21,975 T	217,787 289,023
Chester,	3,4121	65,612	12,55423	61,429 116,710	5,8161	46,963	21,780%	171,004
Thicopee, Franville,	3,8121g 4,428 V	299,381 101,949	$5,8647_{\rm g}$	116,710 42,611	1,8503 8,5611	54,675	11,529 ° 25,550° 25	470,766
lampden,	5,244 1,22113	114,655	$\frac{12,5601}{3,908}$	50 461	5,472%	48,651 77,664	12,6241	193,211 212,780 62,591
Holland,	• • • • • • • • • • • • • • • • • • •	17,511 227,785 234,482	3,3117.	22,713 90,227	2,286 1,7621 <sub>6</sub>	22,370	6,8523	62,501
Longmeadow,	$\frac{2.0014}{4,005}$	234,482	2,601 \(\frac{1}{4}\) 4,293 \(\frac{1}{4}\)	130,149	4,082	65,003 108,313	6,3651. 12,3813	383,015 472,944
Ludiow,	7 6963331	202,808	1 4.077 5	84,62)	5,63736	87,255 80,210	12,3813g 17,4111g	374,683
Monson,	4,615 % 1,253 ¼ 3,890 ¼	141,069 29,302	11,0985 3,713 U	98,105 21,743	7,151% 8,374%	80,210 20,863	22,926% 9,841%	4.28,916 74,903
Palmer,	3,8901	133,657	3,71313 7,73014	81,963	4,984	23,863 97,22 <b>4</b>	16,605	$\frac{312,824}{67,529}$
Russell,	1,079%	21,332	3,273	15,010	5,127 %	31,157	9,45014	01,529

#### AGRICULTURAL PROPERTY BY NAME - Continued.

### TOTAL CULTIVATED LAND, UNCULTIVATED LAND, AND WOODLAND - Con.

Counties, Cities,	CULT	IVATED	UNCUL	TIVATED	Woo	DLAND	Aggr	EGATES
AND TOWNS.	Acres	Value	Aeres	Value	Aeres	Value	Acres	Value
HAMPDEN - Con.								
	1	4						
Southwick, Springheld,	4,588% 4,631%	\$111,047 329,533	8,7843/ 5,6711/4	\$85,306 196,318	4,869 <sup>1</sup> <sub>4</sub> 2.934 <sup>1</sup> <sub>4</sub>	\$64,020	18.2423% 13,23634 17,5584 7,3094 27,3664 0,3664	\$260,373 645,125
Tolland,	2,696	24,203	9,24812	25,892	5,614	119,274 32,202 23,305	17.55814	82,297
Wales,	1,2321/2	24,011	3,343	15,100	2,733%	23,305	7,30914	62,416
Westfield,	$6,408\frac{1}{4}$ $3,153\frac{1}{8}$	582,978	14,03314	230,650	6,92434	$\begin{array}{c} 149,118 \\ 61,774 \end{array}$	27,36614	962,746
West Springfield, . Wilbraham,	6,08334	454,419 223,649	3,918 <sup>3</sup> g 3,859 <sup>3</sup> 4	124,507 77,518	$2,29434 \\ 3,403$	74,623	9,3661 <sub>4</sub> 13,346½	640,700 375,790
памряніке.	,	\$3,630,660	1	\$1,528,441		\$1,201,995	331,723	\$6,361,096
Amherst, Belchertown,	6,5593/g 7,9545/g	469,171 231,296	$7,650\frac{1}{6}$ $13,660\frac{1}{2}$	156,891 140,582	2,656½ 7,494¾	72,847 140,402	16,865 58 29,109 78	698,909 512,280
Chesterfield,	2,9033	55,972	7.906 %	51,081	5,3741	39,333	16,1847	146,386
Cummington,	3,2143/8	65,754	7,862%	43,728	3,97212 1,30412	42,124	15,049.5	151,606
Easthampton, Enfield,	3,373½ 2,327¼	184,767 59,651	2,806½ 4,518½	63,001   41,160	1,30412	41,313	7,48412	289,081
Goshen,	1,841%	27.917	4,90614	24,061	2,471 1 3 3,279 1 6	$38,324 \\ 23,419$	9,316%	139,135 75,397
Granby	5,787	197,656	5,988	111,372	5,493	70,258	10,027 17,268	379,286
Greenwich,	1,9121/4 7,7905/8	22,355 517,142	4,696	21,171	4.290	43,535	10.8981/	87,061
Hadley,	7,790%	517,142	3,34314	76,316	2,1911	39,657	13,3251	633,115
Hatfield Huntington,	$4,151\frac{1}{8}$ $2,423\frac{1}{4}$	350,376 49,740	2,172 <sup>1</sup> 4 8,147 <sup>3</sup> 4	37,561 44,421	2,30478 4,054	45,740 $48,127$	8,62834 14,625	$\begin{array}{c} 433,677 \\ 142,288 \end{array}$
Middlefield,	2.917%	50,305	8,299	32,769	4,239	28,170	15,455%	111,244
NORTHAMPTON, .	4,93434	385,834	5,92034	85,466	4,42512	89.417	15,281	560,717
Pelham.	3,46034	47,522	4,2113/	27,578	5,003	48,110	12,6751/2	123,210
Plainfield, Prescott,	2,704 5/8 2,143 1/2	46,794 44,573	6,801 <sup>1</sup> ,4 4,678	29,743 32,884	$2,941\frac{3}{8}$ $2,288\frac{1}{2}$	27,820 25,624	$12,447\% \\ 9,110$	104,357 103,081
Southampton,	5,065	162,219	9,434	93,894	4,716 1	70,437	19,215,4	326,550
South Hadley, .	2,94914	243,362	3,65014	110,767	2,8834	33,385	9,4823/	387,514
Ware,	4,431%	169,567	8,05814	101,966	4,127½ 4,796¾	64,725	16,617 %	336,258
Westhampton, Williamsburg,	1,438 % 2,062	34,666 105,226	9,666½ 9,290½	53,874 93,455	$\frac{4,796\%}{3,413}$	55,663 62, 65	15,901½ 14,765½	$144,203 \\ 260,746$
Worthington,		108,795	11,69514	54,700	5,1891/2	51,500	21,988 1/2	214,995
MIDDLESEX.	123,831 %	\$13,943,881	148,411	\$4,637,797	152,075%	\$4,479,145	424,318½	\$23,060,823
Acton,	3,90534	244,812	3,84014	82,923	3,650	95,730	11,396	423,465
Arlington,	1,037¾ 3,326¾	562,428	298 6,966	70,027	$196$ $4,017\frac{1}{4}$	31,845	1,53137	664,300
Ashby, Ashland,	1,55814	130,18 <b>8</b> 94,633	4,49914	74,116 $72,685$	1,774	83,155 45,529	14,309% 7,831%	$287,459 \\ 212,847$
Ayer,	85414	56,563	1,732%	51,268	2,58134	69,343	5,168 1/2	177,174
Bedford,	2,6921/2	160,197	2,21134	61,036	3,195%	81,486	8,099%	302,719
Belmont, Billerica,	$\frac{1,422}{3,1554}$	641,430 234,660	438 3,91234	55,920 85,115	97 6,374½	14,685 150,911	1,957 13,442½	712,035 470,686
Boxborough,	1,343.4	68,414	3.159	60,297	1,617	38,895	6,1191/2	167,606
Burlington,	1,929	118,915	3,466	71,336	1,887%	63,616	7,28234	253,867
CAMBRIDGE,	12934 2,06078	475,563	1834	2,900	4.70014	101.551	148½ 9,146¾	478,463
Carlisle, Chelmsford,	3,618	78,349 263,306	$2,346\frac{1}{2}$ $2,977\frac{3}{4}$	36,851 89,250	$\frac{4,739}{5,183}$	101,554 $172,330$	12,078%	216,754 524,886
Concord,	5,295	397,078	4,2103	127,523	4.91937	142,463	14,4251	667,064
Dracut,	3.81634	450,047	4,65514	163,961	3,132%	111,578	11,6041/8	725,586
Dunstable,	2,0421g 35644	59,521	4,245%	55,027	4,9484	84,760 2,144	$11,236$ $946\frac{1}{2}$	199,308 466,925
Everett, Framingham,	4,844,4	267,141 440,863	578 <sup>1</sup> 4 3,274 <sup>7</sup> g	197,640 135,809	2,544 %	126,273	10,66334	702,945
Groton,	4,3331/2	353,699	6,87878	178,165	6,368%	158,400	17,580%	690,264
Holliston,	2,98714	139,542	3,85578	73,872	3.856%	82,762	10,69934	296,176
Hopkinton, Hudson,	$\frac{2,605}{2,06534}$	101,482 132,240	5,130 <sup>4</sup> 2 2,468½	69,826 81,285	4,655% 1,953%	85,209 63,055	12,391 18 6,487 1/2	256,517 $276,580$
Lexington,	3,859%	414,340	3,47234	181,813	2,02234	99,074	9,3551/2	695,227
Lincoln,	3.233%	227,972	2,518	78,350	3,581	123,726	9.332%	430,948
Littleton,	2,93734	181,588	5,051%	102,128	3,592	74,692	11,58118	358,408
LOWELL,	1,47614	\$35,003 \$8,250	1,067 150	220,054 27,790	935 341%	52,338 35,000	3,478 <sup>1</sup> 4 6673	1,105,395 151,040
Marlborough,	4,04114	321,073	4,837 3 g	162,172	3,95914	129,771	12,817%	613,016
Maynard,	1,016%	83,690	9421,	34,972	1,2701/2	47,589	3,22912 1,63512 86614	166,251
Medford,	728	373,485	47814	88,040	4 233 4	20,475	1,63512	482,000
Melrose,	$213\frac{1}{4}$ $2,198\frac{1}{4}$	89,545 194,817	374 14 1,856 78	52,145 71,091	278½ 1,870%	20,285 73,399	5,9251/2	161,975 339,30 <b>7</b>
Natick,	1.50233	719.121	943	202,219	488	99,010	2,9337	1,020,350
North Reading, .	1,61438	75,136	1,449%	28,603	4,616%	137 967	7,681%	241,706
Pepperell,	3,2323/	113,594	4,670 12	78,846	3,236	88,257 77,869	11,139 <sup>1</sup> 4 4,780 <sup>1</sup> / <sub>2</sub>	280,697
Reading,	1,61478 3,23234 1,05234 3,59114	135,440 214,519	1,4633 3,4241	99,920 87,449	2,26434 3,114	80,779	10,130	313,229 382,747
Sherborn, Shirley,	1,988	105,763	3.94874	73,353	4,159%	79,460	10.09634	258,576
SOMERVILLE,	268	1.251.831	$20^{4}i$	29,838	_	- 1	28814	1,281,669
Stoneham,	4841/2	47,220 170,532	40212	21,900	57278	29,830	1,45946	98,950
Stow,	3,065%	170,532   $249,835$	3,3961 3,8903	86,014 82,259	3,698% 4,976%	107,035 149,970	10,160 <sup>2</sup> 5 13,48334	363,581 482,094
Sudbury,	4,6164 4,05834	249,855 343,775	4,36314	124,948	4,549	159,099	12.971%	627,822
Townsend,	2,443	113,437	5,90514	60,503	5,957	134,073	14,30514	308,013
Tyngsborough, .	1.835%	66,618	2,9297	42,745	3,90612	89,03 <b>7</b> 35,180	8,67214 2,46212	$198,400 \\ 174,252$
Wakefield,	624%	86,917	910%	52,155	927	00,100	2° نـ 40 ± ° و	112,000
		. ,	<u> </u>			<u> </u>		

### AGRICULTURAL PROPERTY BY NAME -- Continued.

#### TOTAL CULTIVATED LAND, UNCULTIVATED LAND, AND WOODLAND—Con.

MIDDLESEX-Con									
MIDDLESEN-Con.						Woo			
Waterman   2,000   127,700   127,70	AND TOWNS.	Acres	Value	Acres	Value	Acres	Value	Aeres	Value
Waterlown	MIDDLESEX-Con.								
Wayland.   3,096°   18,173   22,44°   31,70°   24,85°   72,46°   72,46°   32,97°	Waltham,	2,31513	\$399,345	1,715	\$105,925			5,06212	\$564,235
Westord,   4,109½   107,606   55,725%   100,227   8,441½   106,231   13,295%   421		59018	327,750	12778	58,250	39	20,500		406,500
Weston   3,884   20,072   3,060   3,160   4,361   10,300   10,215   360   4,061   10,250   4,061   4,061   10,250   4,061		3,000 3	180,1,3	5 7015	100 227	2,455 %	72,403	1,595 %	320,286 421,177
Withington,   1,6883   7,340   23,173   1,745   23,173   1,745   23,173   1,745   23,173   1,745   23,173   1,745   23,173   1,745   23,173   1,745   23,173   1,745   23,173   2,174   23,174		3 801	200 202 1	3.065	91.598	1 35112	161 340	11 21712	546,230
Winchester,   9654   284,175   7014   61,909   6114, 44,900   2,9074   59,000		1.5281/	73,305		57,261	4,901 5	122,837	9,578 %	253,103
NANTUCKET.		96514	258,175	7014	61,899	641%	46,900	1 - 2.307  %	366,974
Nontrolat.		1,787	268,653	1,962%	111,658	1,457 12	90,328	5,20634	470,639
NORFOLK   39,14916   \$4,231,196   57,85276   \$1,927,995   66,667   \$1,713,735   163,660   \$7,972   \$1,972   \$1,972   \$1,973   \$1,921   \$1,972   \$7,6110   \$1,972   \$1,973	NANTUCKET.	1,59034	\$49,673	6,57814	\$71,535	156	\$3,020	8,325	\$121,228
Bellingham,   2,0814   57,014   2,376   42,800   3,292   73,719   7,710   174   Braintree,   1,555   887,555   1885   150,550   24412   43,800   63,945   1,042   63,043   63,945   1,042   63,043   63,945   1,042   63,043   63,945   1,042   63,043   63,945   1,042   63,043   63,945   1,042   63,043   63,945   1,042   63,043   63,945   1,042   63,043   63,945   1,042   63,043   1,042   63,043   1,042   63,043   1,042   63,043   1,042   63,043   1,042   63,043   1,042   63,043   1,042   63,043   1,042   63,043   1,042   63,043   1,042   63,043   1,042   63,043   63	Nantucket,	1,590¾	49,673	6,57834	71,535	156	3,020	8,325	- 124,228
Bellingham,   2,0814   57,014   2,37615   42,800   3,292   73,710   7,71015   174   Braintree,   1,5637   182,270   1,0915   1,010   1,0907   50,003   5,117   5,000   5,117	NADEOLE	20.11017	# L 221 10C	57 9507/	\$1,027,005	ee eer	01 mag mos	100 000	å= n=0 000
Braintree, 1,555° 182219 1,591° 1,6110 1,997° 6,0083 5,117° 3,101		2.08117		0.95617				7.7101:	\$7,972,836 174,433
1870akine   32-75   841,353   1885		1,553%		1.59453		1,9967	50.038	5,1153.	308,367
Dedham   1,555  160,349   2,576   30,041   30,041   10,157   351   100,000   1,259   84,026   1,606°   30,012   3,577   56,502   6,253   151   150,000   1,259   84,025   1,606°   30,012   3,577   56,502   6,253   151   150,000   1,000°   3,000°   4,610°   2,550   6,253   151   150,000   1,000°   3,000°   4,610°   2,550   6,253   151   150,000   1,000°   4,610°   2,550   6,250   1,500°   4,610°   2,550   6,250   1,500°   4,610°		92048	847,555	1981	150,950	21412	43,800	[[ 938 <i>4</i> 6]	1,042,305
19-cham   1,555   160,949   2,576   20,044   3,0164   0,537   7,5765   30,000   3,0000   3,	Canton,	1,259	94,439	1,22812	33,515	2,039	71,746	4,526%	199,700
Dedham		872%	86,811	1,92134	88,268	1,795,36			217,698
Foxborough, 1,2394		1,553/2	160,946	2.927%	92,260	3,494		7,97478	354,673
Franklin		1,000	84 926	1.6063/	30,054 20,012	0.0104		6.253	202,890 171,700
	Franklin.	2,9147		3,93534	61.666	4 61617	80,703	11, 1663/	290,827
	Holbrook	282		8351%		1.134	94 155	2,25136	77,370
$\begin{array}{c ccccccccccccccccccccccccccccccccccc$		285	59,000	48	5,600	25043	27,550	58316	92,150
$\begin{array}{c ccccccccccccccccccccccccccccccccccc$	Medfield	1.65124	86,087	3,90212	69,644	2,17412	53,077	7,72812	208,808
$\begin{array}{c ccccccccccccccccccccccccccccccccccc$	Medway,	1,745%	79,340	2,560	48,878	1,885%	45,509	6,1914	173,727
Neetham   1,7194   181,295   2.346   188,891   3,046*2   13,362   7,111*3   435. Norfolk   1,9334   69,987   74,717   2.349%   73,084   8791   24,596   8,409*4   103,000*4   748   74,717   2.349%   73,084   8791   24,596   8,409*4   103,000*4   74,400*4   64,804   2.369.4   40,627   6.266*4   1,944   45,163   3,541*4   144,610*3   14,400*4   64,804   2.239*4   40,627   6.266*4   1,944   45,163   3,541*4   144,610*3   14,400*4   6.3475   1,1334   22,402   2,765*4   50,949   4,921*4   144,610*3   4,921*4   4,921*		1,603 5	72,505	2,69812	50,495		51,124	6,61414	174,124
$ \begin{array}{c ccccccccccccccccccccccccccccccccccc$		1,45938	541,873	1,8471	177,805		65,600	$3,905.7_{8}$	788,278
Norwood		1,719%	181,298	2,340	138,891	3,046%			435,551
$\begin{array}{c ccccccccccccccccccccccccccccccccccc$		7 1955	71.717	2,755	72.021	0,11212			160,506 172,39 <b>5</b>
$\begin{array}{c ccccccccccccccccccccccccccccccccccc$		1 97114		8601	104 835	7711		0.00317	508,093
Sharon .				8263		1 011 4			144,939
Stoughton   1,005   65,475   1,1334   25,402   2,7554   50,910   4,9214   110,856   4,447   52,024   1,4682   150,307   5,2674   702   Weymouth   1,695 $\frac{3}{8}$   212,007   2,251 $\frac{1}{8}$   01,851   2,724   50,773   6,770   366,707   702		1,44017	64,804	2,2393,	40,627	6.20637		9,886%	221,313
$ \begin{array}{c ccccccccccccccccccccccccccccccccccc$		1.005	65,475	1,153%	25,402	2.765%		4,92126	141,796
Welesley,		2,24414	101,856	4,417	52,024	2,710%	57,031	9.3713.	210,911
$\begin{array}{c ccccccccccccccccccccccccccccccccccc$		1,604%		2,1944		1 16812		5,267 %	702,276
PLYMOUTH. 30,512¼ \$2,307,710 62,717⅓ \$1,131,310 140,080⅓ \$2,503,153 251,319⅓ \$5,942, Abington. 716 71,823 706 28,489 2.265 50,438 3.687 150, Bridgewater, 2,095¼ 92,368 2.295⅓ 33,315 5,000⅙ 95,516 9,321⅙ 221, 225 2.276 74,534 2.295 92,973 6,641⅙ 342, 2.276 2.276 1,033⅓ 21,345 17,011⅙ 97,132 20,519⅓ 332, 2.2831 36,338 3,704 68,029 76,622 192, 2.281 24,424 1,224½ 17,541 2.281 24,499 3,803 92,113 7,972⅓ 154, 14,000 1,427 70,930 1,573⅓ 29,485 0,014⅓ 137,236 93,315 11,621⅙ 137,236 93,315 12,672 11,611⅙ 11,621⅙ 137,236 93,839 1,573⅓ 29,485 0,014⅓ 137,236 93,315 2.57, 11,611⅙ 11,621⅙ 137,236 93,839 1,573⅓ 29,485 0,014⅓ 137,236 93,315 2.57,827 6,601⅓ 237, 11,611⅙ 11,621⅙ 137,236 13,836 1,625⅙ 35,888 15,111⅙ 11,621⅙ 137,236 13,836 1,625⅙ 35,888 15,111⅙ 11,621⅙ 137,236 13,836 1,625⅙ 35,888 15,111⅙ 11,621⅙ 137,236 13,836 1,625⅙ 35,888 15,111⅙ 11,621⅙ 137,236 13,836 1,625⅙ 35,888 15,111⅙ 11,621⅙ 137,236 13,836 1,625⅙ 35,888 15,111⅙ 13,636 14,138		1,695%				2,724		6,0701 <sub>0</sub>	363,431
Abington.	Wientham,	4,200 8	201,000	0,000%	61,401	0,170	101,100	13,511,8	401,010
Bridgewater, 2,09544 92,368 1,095 1	PLYMOUTH.	39,51217	\$2,507,710	62,717.5	\$1,131,310	140,08934	\$2,503,153	251,319	\$5,942,173
$\begin{array}{c ccccccccccccccccccccccccccccccccccc$		716	71,823	706		2,265	50,433		150,741 221,229
Carver, 1,604   218,295   1,933 $\frac{3}{4}$   21,345   3,870 $\frac{4}{4}$   62,921   1,933 $\frac{3}{4}$   21,345   1,7611 $\frac{3}{4}$   62,925   7,632   192, 2810   1,938 $\frac{3}{4}$   2,381   36,538   3,870 $\frac{4}{4}$   63,921   7,632   192, 2810   1,938 $\frac{3}{4}$   1,938 $\frac{3}{4$		1,697	175.667	1,979		2,000%	99,070	6.6413	342,980
$\begin{array}{c ccccccccccccccccccccccccccccccccccc$		1,6041		1,9333	21,345			20,519	336,772
East Bridgewater.   989 \cdot   44,124   12,244 \( 24,124 \)   17,541   23,281 \( 24,124 \)   2,812 \  2,812 \  2		1.38037		2.381	36,358	2.8704		7,632	192,309
$ \begin{array}{c ccccccccccccccccccccccccccccccccccc$		98912	44,124	1,2241/2	17,541	2,32814		4.51914	110,541
$\begin{array}{c ccccccccccccccccccccccccccccccccccc$		1,264 %	35,284	2,81115		3,8951		7,9721%	151,866
$\begin{array}{c ccccccccccccccccccccccccccccccccccc$		1,24814	62,927	1,744		3,91314		6,935 🐇	202,547
$ \begin{array}{c ccccccccccccccccccccccccccccccccccc$		1,427	70,930	1,510%		0,01412		9,815	237,713
$\begin{array}{c ccccccccccccccccccccccccccccccccccc$		6.13	75,000	2,554		2,0124	37,527	0,0,7173	101,000
$ \begin{array}{c ccccccccccccccccccccccccccccccccccc$		1.0263				5.71837	97 971	8.7275	181.671
$\begin{array}{c ccccccccccccccccccccccccccccccccccc$		2,2533	70,853	3,670 %	40,283	9,834		15,7581	258,925
$\begin{array}{llllllllllllllllllllllllllllllllllll$		763%		498%		3,19633	61.810		112,704
$ \begin{array}{c ccccccccccccccccccccccccccccccccccc$		2,116%	97,465	5,931%	103,574	3,6153	61,722	1 11 663 H	262,761
$\begin{array}{c ccccccccccccccccccccccccccccccccccc$		1,1761 <sub>8</sub>	74,415	1,156	20,005	4,48014	192,735	6.81957	206,245
$\begin{array}{c ccccccccccccccccccccccccccccccccccc$		5,3934	219,338	7,58415		19,452%		52,330%	694,862
$\begin{array}{c ccccccccccccccccccccccccccccccccccc$		1,515	55,646			6,999 %			223,219
$ \begin{array}{c ccccccccccccccccccccccccccccccccccc$		1,224.6	85,150	2,5051		17,608		21,5105	212,313
$ \begin{array}{c ccccccccccccccccccccccccccccccccccc$		9.2023	71.858	2,21128	20,200			15 177 S	137,417
$ \begin{array}{c ccccccccccccccccccccccccccccccccccc$		005.8	20.585	1 020	27,101		25 -111	9.133	82,899
$ \begin{array}{c ccccccccccccccccccccccccccccccccccc$		1,980%	162,044	3,31853	114.145	1.25043	28,494	6,5793	301,683
$ \begin{array}{c ccccccccccccccccccccccccccccccccccc$		7791	87,222	91238	28,492	1,1113,	40,321	2,5031,	156,035
$ \begin{array}{c ccccccccccccccccccccccccccccccccccc$	South Scituate,	1,135%	68,780	2,582	41,760	1 2,9001,	65,165	6,9151,	176,005
BOSTON, 1,851 2,002,467   4081 $\frac{1}{3}$ 429,000   5391 $\frac{1}{4}$ 412,175   2,801 $\frac{3}{4}$ 3,833   CHELSEA,				2,355% 1,504%	$\begin{array}{c} 26,540 \\ 37,915 \end{array}$	4,597 2,890		7, 11315 6,250%	137,310 205,095
BOSTON, 1,851 2,002,467   4081 $\frac{1}{3}$ 429,000   5391 $\frac{1}{4}$ 412,175   2,801 $\frac{3}{4}$ 3,833   CHELSEA,	SUREOUN	0.01317	\$3,600,567	7 1 181	\$ 101 620	6501	\$115.115	1 -10	51.510.000
Chelsea, . $107\%$ 51,900   18\% 2.050   -   -   126\% 53							. /	9 8013	\$1,516,602 3,800,732
		1073	51,900	18 %	2,050	-	_	126	53,950
Revere,		71934	319,725			10413	2,770	1,3803	362,725
$ \begin{array}{c ccccccccccccccccccccccccccccccccccc$		23132	245,475			634	500		266,225

# AGRICULTURAL PROPERTY BY NAME — Continued. TOTAL CULTIVATED LAND, UNCULTIVATED LAND, AND WOODLAND — Con.

COUNTIES, CITIES,	CULT	IVATED	' Uncul	TIVATED	Woo	DLAND	Aggr	EGATES
AND TOWNS.	Acres	Value	Acres	Value	Acres	Value	Acres	Value
WORCESTER.	193,84812	\$8,567,065	368,544%	\$5,274,876	284,887%	\$5,680,961	847,28012	\$19,522,902
Ashburnham,	3,131	108,575	10,977	83,202	7,2751g	101,560	21,3531/2	293,037
Athol,	2,830	130,374	10,058	86,312	7,523%	180,380	20,41114	397,066
Auburn,	2,15212	136,914	2,849%	52,590	2,4861/2	47,546	7,48812	237,350
Barre,	6,39812	218,969	13,4151	158,142	5,18638	105,104	25,000	482,215
Berlin	1,95014	80,538	3,15812	63,955	2,59634	62,331	7,765	206,824
Blackstone,	2,102	94,307	2,42,34	47,301	3,87912	98,270 77,386	8,4101,	239,878
Bolton,	3,073% 2,768	120,013	4,865%	\$3,827	3,974	62,371	11,91234	251,226
Boylston,	3,333	105,641 181,065	3,824½ 6,572	59,257 81,259	3,173	102,003	9,76512	227,269 364,327
Brookfield,	6,189%		11,778	150,551	4,3321 <sub>4</sub> 7,48438	192,867	14,237 <sup>1</sup> 4 25,45134	553,495
Charlton,	355%	29,925	797	21,545	1.029 1/2	24,805	2,18434	76,275
Dana,	2,39414	37,958	3,65414	19,553	5,632 3	59,759	11,5911/2	117.270
Douglas,	2,15734	51,677	3,8147	26,913	12,043	134,589	18,015%	213,184
Dudley,	3,543	129,226	5,342	58,485	4,50014	74,762	13,685	262,473
FITCHBURG,	3,6761	315,072	6,24934	143,894	5,134	190,141	15,060	649,107
Gardner,	1,366	98,564	6,31614	73,412	2.148	51,642	9,8301/	223,618
Grafton,	4,267%	98,564 187,235	5,906	166,646	3,5004	99,814	14,0631	453,695
Hardwick,	5,594,78	141,122	12,0057g	145,957	5.28718	78,398	23,21774	365,507
Harvard,	4,80734	237,732	7,528	120,740	5,457	123,414	17,79214	481,886
Holden,	3,48312	120,392	8,460%	95,325	8,00814	129,014	19,982	344,731
Hubbardston,	4,140%	120,624	11,156	82,739	9,301	149,653	24,62738	353,016
Lancaster,	3.551%	191,959	3,9984	101,081	6,16014	94,590	14,010%	387,630
Leicester,	2,777	167,624	3,90914	75,824	6,25634	154,538	12,9731	400,986
Leominster,	3,5115	296,031	7,0023 5,01934	138.331	5,740 <sup>1</sup> , 7,769	125,146	16,2841,	559,808
Luneuburg,	4,159%	207,965	5,019%	90,460	1,769	200,745	16,97538	499,170
Mendon,	2,473% 2,156%	116,130 101,252	3,856 %	67,094 52,058	4,774%	101,114 47,011	11,1051	284,338 200,324
Milford, Millbury,	2,550%	105,642	9 0571	78,600	2,588 % 2,91514	65,130	8,7227 <sub>8</sub> 8,717	249,372
New Braintree,	3,785	112,741	3,251 <sup>1</sup> 2 6,719	87,455	2,790	59,241	13,294	259,437
Northborough,	2,0205	139,511	4,47034	104,615	2,731	81,011	10,1313	325,137
Northbridge,	1,526.4	58,340	1,807	30,600	4,3931	100,225	7,72678	189,165
North Brookfield, .	3,73412	165,455	5,55914	\$5,550	2,65814	51,589	11,952	302,574
Oakham,	2,522	58,998	5,22934	43,936	4,097	60,695	11,848%	163,629
Oxford,	3,210%	148,821	5,82212	64,883	5,3641/2	100,623	14,09734	314,327
Paxton,	2,207 1/2	63,758	3,98415	38,002	3,098	49,533	9,290	151,923
Petersham,	6,181	125,596	11,579%	115,540	6,391%	113,996	24,152	355,132
Phillipston,	3,296	44,471	8,540	57,938 151,570	3,245	60,775	15,081	163,184
Princeton,	2,915%	134,503	11,44212	151,570	6,568	116,907	20,926½ 25,832	402,980
Royalston,	3,528	87,932	10,555%	59,514	11,24578	170,912	25,832	318,358
Rutland,	4,30778	107,573	10,829 % 4,617 %	83,671 106,287	7,109½ 2,516¾	95,283 69,678	22,24614	286,527 370,269
Shrewsbury,	3,381 3,375 <i>%</i>	194,295 197,231	4,01.78	204,687	2,04812	70,945	10,815% 9,900%	472,516
Southborough, Southbridge,	2,10912	71,350	4,50514	45,295	0,735%	70,015	10,35012	189,660
Spencer,	4,463,4	200,802	8,251	132,363	6,564	206,976	19,30514	540,141
Sterling,	4,63234	245,370	8,67734	149.706	5,1011	121,101	15,412	519,177
Sturbridge,	3,145%	96,578	7,550%	64,535	8,41234	101,817	19,1113/	262,930
Sutton,	4,023	153,505	5,025%	81,024	6,359	117,543	15,410%	352,072
Templeton,	0.70712	77 334	6,5941	40,722	4,815	92,022	14,20614	210,088
Upton,	2,79356	72,802	3,558	45,296	4.16214	89,913	10,50878	208,011
Uxbridge,	3,995,4	170,888	4,791	70,897	8,2425	144,881	17,028%	386,666
Warren,	3,356%	119,630	8,613	114,695	3,24414	49,510	15,2141	283,835
Webster,	1,05818	56,832	1,824°g		3,78034	54,200	6,66314	144,828
Westborough,	4,20512	210,801	5,280%	115,976	2,47234	75,958	11,9587	402,735
West Boylston, .	2,451	125,977	2,493	44,534	1,39712	40,389	6,34112	210,900
West Brookfield, .	3,045%	117,852	7,05914	96,146	2,25713	41,285 93,745	12,36012	258,283 349,917
Westminster,	3,357.7	152,810	8,946	94,362	4,0501/2 5,8951/3	93,145 85,979	16,363% 18,031%	244,105
Winchendon,	3,228 <sup>3</sup> / <sub>8</sub> 7,114 <sup>3</sup> / <sub>4</sub>	96,390 913,336	8,907 ½ 8,211 ¼	61,736 417,867	2,923%			1,487,728
Worcester,	1,114%	910,000	8,21174	411,001	2,92078	100,020	13,-43/8	1,7231,123

#### RECAPITULATION.

$\begin{array}{c ccccccccccccccccccccccccccccccccccc$	THE STATE.	909,2601; \$59,891,808	1,569,667	\$25,529,690	1,089,501%	\$25,279,209	3,808,429,4	\$110,700,707
	Berkshire, Bristol, Dnikes, Essex, Franklin, Hampden, Hampshire, Middlesex, Nantueket, Norfolk, Plymouth, Suffolk,	$\begin{array}{cccccccccccccccccccccccccccccccccccc$	210,393 69,87634 26,76134 98,1223a 183,89356 155,50631a 148,411 6,5783a 57,8527 02,7171 1,1483	2,358,756 1,513,263 219,915 2,744,045 1,655,449 1,578,006 1,528,441 4,637,797 71,535 1,927,905 1,191,310 491,620	193,7107, 98,3597, 11,09714, 40,2047, 142,8067, 88,0002, 152,0752, 156,607, 149,08034, 65012,	2,286,837 1,606,291 1:2,308 1,610,523 1,777,879 1,510,291 1,201,995 4,479,145 3,020 1,713,735 2,503,153 415,445	547,689% 222,983% 41,805 210,559% 407,820% 345,888% 331,729 424,318% 8,925 165,600 251,910% 4,712	10,221,355 6,401,104 487,424 10,275,107 6,603,012 7,404,612 6,601,096 23,000,823 124,228 7,072,836 5,942,173 4,516,692

#### AGRICULTURAL PROPERTY BY NAME - Continued.

### PERCENTAGES OF CULTIVATED LAND, UNCULTIVATED LAND, AND WOOD-LAND, OF TOTAL LAND, ON BASIS OF ACRES.

The percentages for each city, town, etc., aggregate I @ per cent, or the entire farm land area.1

COUNTIES, CITIES,	PERCE	NTAGES OF ACRES		Coungies, Cities,	Princi	OF ACILS	
AND TOWNS.	Culti- vated	Unculti- vated	Wood- land	and Towns.	Culti- vated	Uncul'i- Vated	Wood- Jand
BARNSTABLE.	14	30	56	DUKES Con.			
Barnstalie,	23	39	38	Edgartowa,	10	70	20
Bourne	. 5 19	5 16	(i.) G)	Gay Heal,	13	73 57	11 41
Chatham	. 35	41	24	Tisbury,	11	5	34
Dennis,	. 18	56 69	22				ĺ
Falmouth,	. 15	52	55	ESSEX.	32	45	23
Harwich	. 29	31	49				
Mashpee Orleans	. 6	7.7 47	17 34	Amesbury	.06 31	43 36	21 33
Provincetown,	. 61	83	6	Beverly,	41	5.7	22
Sandwich,	. 18	12	81	Boxtord,	23	40	37
Truro,	. 15	62 67	20 24	Bradford,	38 47	4.5	13
Yarmouth,	. 19	36	45	Essex,	2.2	55	23
				Georgetown,	23 13	40 72	147
DERKSHIRE.	26	09	35	GLOVETSTER,	31	37	15 82
		1		Hamilton	39	43	22
Adams,	$\frac{24}{31}$	36 47	40 22	HAVERHILL.	41	43 49	13
Becket	. 18	50	32	L'AWRENCE	4.5	0.0	15
heshire,	. 27	42	31	Linn	45	51	27
Clarasturg Dalton.	. 15 . 16	27 43	58 41	Lynnfield, Manchester,	2.2 2.1	3I 25	47 46
Egremont,	. 50	29	21	Marblehead,	65	85	-
Florida. Freat Barrington.	. 15	25 26	57 83	Merrimae,	93 92	46 40	21 28
Iancock,	. 19	28	53	Middleton,	27	37	33
linsdale	. 24	52	24	Nahait	44	56	-
Lanesberough,	. 30 . 32	39 36	31 32	Newschyport,	19 46	71 48	10 6
enoz	. 34	42	24	North And wer,	2.3	35	36
Monterey. Mount Washington,	24 9	52 17	24 74	Peabody	34	30	96
New Ashford.	. 15	31	51	Rockport	4.1 28	41	16 26
New Mariborough,	. 34	85	01	SALET	4.)	59	1
North Adams,	. 25 17	35 41	40 42	Salistary,	#3 55	33 33	23 32
Peru,	. 24	52	24	Swampscott,	49	49	2
Pittsfield,	. 40	42	15	Top-sfeld,	38	48	1.4
Sandisfield.	32	45 49	23 · 33	Wênham,	25 28	38 56	27
avov.	.   17	29	54	ner new outy,	1		
Shemleld Stockbridge	. 41	80 84	29 31	FRANKLIN.	20	45	25
Fyringham,	21	59	20	1			0.0
Washington,	. 14	35	51	Ashfield,	18 19	56 47	26 34
West Stockbridge, . Williamstown,	. 55	86 85	29 36	Buckland,	19	59	0.0
Vindsor	21	47	32	Charlemont,	18 13	49	93 16
				Conway,	17	69	14
BRISTOL.	25	31	41	Deerne'd,	. 38	44	18
Acushnet	. 1 28	21	51	Erving,	9 23	25 51	06 23
Attleborough,	. 23	82	4.5	Greenfield,	32	47	21
Berkley,	. 25	$\frac{41}{50}$	34 48	Ilawley,	13	53 60	34
Dighton,	. 25	33	42	Leverett,	21	-24	55 55
Caston	1.5	32	49	Leyden,	21	62	17
ALL RIVER	. 31 . 19	50 50	39 51	Mourague,	15 26	28 43	57 31
Freetown,	. 21	20	59	New Salom,	16	29	55
dansfield, New Bedford,	. 24	52 \$5	44	Northfield,	27	37 46	26
Norton,	. 19	44	62 67	Orange,	12		92 59
laynham,	. 21	26	53	Shelburge	23	29 58	19
eekonh.	· 23	34 31	43 26	Shutesbury, Sundercond,	12 36	29 26	69 3 <b>3</b>
omerset	. 43	34	18	Warwick,	12	29	59
Swansea,	. 34	32 21	34	Wendell	12	80	58
Westport,	· 21	31 33	48 44	Whately,	51	42	54
DUKES.	9	2.		HAMPDEN.	25	45	30
	1			Agawam,	46	35	19
Chilmark,	12	75 60	13	Blandford,	17	50	33
conage ony,	.   11	60	29	Brimfield,	23	48	29

#### AGRICULTURAL PROPERTY BY NAME - Continued.

PERCENTAGES OF CULTIVATED LAND, UNCULTIVATED LAND, AND WOODLAND, OF TOTAL LAND, ON BASIS OF ACRES—Continued.

Counties, Cities,	PERCE	OF ACRES		Counties, Cities,	Perce	OF ACRES	AGES ON BASIS	
AND TOWNS.	Culti- vated	Unculti- vated	Wood- land	AND TOWNS.	Culti- vated	Unculti- vated	Wood- land	
HAMPDEN - Con.				MIDDLESEX - Con.				
Chester, Chicopee, Granville, Hampden, Holland, Holyoke, Longmeadow, Ludlow, Monson, Montgomery, Palmer,	16 33 17 26 18 31 32 44 20 15 23	57 51 49 31 49 41 35 24 49 45 47	27 16 34 43 33 28 33 32 31 40 30	Melrose, Natick, Newton, North Reading, Pepperell, Reading, Sherborn, Shiriley, Somerwille, Stoncham,	25 57 51 21 29 22 35 20 93 33	43 31 32 19 42 31 34 39 7	32 32 17 60 29 47 31 41	
Russell, Southwick. Springerield, Tolland, Wales, Westfield, West Springfield, Wibraham,	11 25 35 15 17 24 34 46	85 48 43 53 46 51 42 29	54 27 22 32 37 25 24 25	Stow, Sudbury, Tewksbury, Townsend, Tyngsborough, Wakefield, WALTHAM, Watertown, Wayland, Westford, Westford,	34 31 17 21 25 46 78 39 23	20 34 41 34 87 84 17 30 81 27	36 37 35 42 45 38 20 5 31 46 39	
HAMPSHIRE.	26 39	47	27 16	Wilmington,	16 42 34	33 30 38	51 28 28	
Belchertown,	27 18 21	47 49 52	26 33 27	NANTUCKET.	19	79	2	
Easthampton, Enfield,	45 25 18	58 48 49	17 27 83	Nantucket,	19	79	2	
Granby,	33 18 59	35 43 25	32 39 16	NORFOLK.	24	35	41	
Hatfield, Huntington, Middlefield, Northampton, Pelham, Plainfield, Prescott, Southampton, South Hadley, Ware, Westhampton, Williamsburg, Worthington,	24 27 22 24 26 31 27 29 14 23	25 56 54 39 33 55 51 49 39 48 61 63 53	27 28 27 29 40 23 25 25 20 25 25 26 27 24	Bellingham, Braintree, Brookline, Canton, Cohnsset, Dedham, Dover, Foxborough, Franklin, Holbrook, Hyde Park, Medfield, Medway, Millis,	27 30 56 28 19 19 20 26 13 49 21 25 24 88	31 21 27 42 37 39 26 24 37 39 41 41 41	42 89 23 45 89 44 42 54 40 43 28 31 35 15	
MIDDLESEX.	29	35	36	Milton,	24 23	33 32	43 45	
Acton, Arlington, Ashlay, Ashland, Ashland, Ayer, Bedford, Belmont, Billerica, Boxborough, Burlington,	34 68 23 20 17 33 73 24 22 26	34 19 49 57 33 27 22 29 52 26	32 13 28 23 50 40 5 47 26 48	Norwood, Quiney, Randolph, Sharon, Stoughton, Walpole, Westesley, Weymouth, Wrentham,	19 44 22 14 20 24 30 25 23	59 30 23 23 24 47 42 34 32	22 26 55 63 56 29 28 41 45	
Cambridge,	88 22 30	12 26 25	52 45	PLYMOUTH.	16	25	59	
Chelmsford, Concord, Dracut, Dunstable, Everett, Framingham, Groton, Hopkinton, Hopkinton, Lucoln, Lincoln, Littleton, Lowell, Malden, Malden, Maynard, Medford,	30 37 33 18 25 25 22 41 25 24 26 31 32 45	25 29 40 38 61 31 30 36 41 88 87 27 44 31 23 23 23 29	45 34 27 44 1 24 36 36 38 30 22 38 31 27 51 31 39	Abington, Bridzewater, BrockTon, Carver, Duxbury, East Bridgewater, Halifax, Hanover, Hanson, Hingham, Hull, Kingston, Lakeville, Marion, Marshfield, Mattapoisett, Middleborough,	19 22 25 8 18 22 16 18 15 17 83 12 14 17 18 17 17	19 25 80 9 81 27 35 20 43 17 22 23 11 51 17 23	62 53 45 83 51 51 49 57 65 40 	

#### AGRICULTURAL PROPERTY BY NAME — Continued.

### PERCENTAGES OF CULTIVATED LAND, UNCULTIVATED LAND, AND WOODLAND, OF TOTAL LAND, ON BASIS OF ACRES—Concluded.

Counties, Cities,	Punce	OF ACRES		Counties, Cities,	PERCE	NTAGES OF ACRES	
and Towns.	Culti- vated	Unculti- vated	Wood- land	and Towns.	Culti- vated	Unculti- vated	Wood- land
PLYMOUTH - Con.				WORCESTER - Con.			
Pembroke,	14	22	64	Northborough,	29	-14	27
Plymouth,	- 6	13	81	Northbridge,	20	23	57
Plympton,	14	29	57	North Brookfield,	31	47	22
Rochester,	14	18	68	Oakham,	21	44	35
Rockland,	10	48	42	Oxford,	22	41	37
Scitmate,	30	51	19	Payton,	24	43	33
South Abington,	28	32	40	Petersham,	26	48	26
South Scituate,	21	37	42	Phillipston,	22	57	21
Wareham,	10	32	58	Princeton,	14	55	31
West Bridgewater,	30	24	46	Royalston,	14	42	44
				Rutland,	19	49	32
SUFFOLK.	62	24	14	Shrewsbury	31 34	43 45	26 21
SUFFOLK.	0.2	24	1+	Southborough,	20	44	36
BOSTON	66	15	19	Southbridge,	23	43	34
CHELSEA,	86	14	19	Sterling.	25 25	47	28
Revere,	52	40	8	Sturbridge,	16	40	11
Winthrop,	57	41	9	Sutton	26	33	41
** manop,		^.	_	Templeton,	20	46	34
				Upton,	$\overline{26}$	31	49
WORCESTER.	23	43	34	Uxbridge,	21	23	13
				Warren,	().)	57	21
Ashburnham,	15	51	34	Webster,	16	27	57
Athol,	14	49	37	Westborough,	35	44	21
Auburn,	29	38	33	West Boylston,	39	89	22
Barre,	25	54	21	West Brookfield,	25	57	13
Berlin	26	41	33	Westminster,	20	5.5	25
Blackstone,	25	29	46	Winchendon,	18	49	33
Bolton,	26	41	33	Worcester,	39	45	16
Boylston,	28	39	33				
Brookfield,	23	46	31				
Chariton,	24	46	20	RECAPITU	L ATTO	J	
Clinton,	16	37	47	RECALITO.	1177 1 1 1 0 7	ν.	
Dana,	20 12	31	49				
Douglas,	12 26	21 39	67 35	THE STATE.	24	40	36
Dudley,	26	39 42	35 34	THE STATE.	24	4.1	00
Fitchburg,	14	64	22 22	Barnstable,	14	30	56
Grafton,	80	42	28	Berkshire,	26	39	35
Hardwick,	24	53	23	Bristol,	25	31	44
Harvard,	27	42	31	Dukes,	9	64	27
Holden.	18	42	40	Essex.	32	45	23
Hubbardston,	17	45	38	Franklin.	20	45	35
Lancaster,	27	29	44	Hampden	25	45	80
Leicester,	21	30	49	Hampshire,	26	47	27
Leominster,	22	43	35	Middlesex,	29	35	36
Lunenburg	25	29	46	Nauturket,	19	79	2
Mendon,	22	35	43	Norfolk,	24	35	41
Milford,	25	45	30	Plymouth,	16	25	59
	29	37	34	Suffolk,	62	24	14
Millbury,	28	51	21	Worcester,	23	43	34

### AGRICULTURAL PROPERTY BY NAME—Continued. BUILDINGS.

[" Hotbed sashes" are included in this table as a part of the total number of buildings, the market gardeners having so returned them. The aggregate value, for the State, of 34,782 hotbed sashes is \$\$9,452.]

	Counties, Cities, and Towns.	Dwelling- houses	Barns	Carriage- houses	Cheese- houses	Cider mills	Gran- aries	Green- houses	Grist and Saw mills	Hen- houses	Hog- houses
1	BARNSTABLE.	1,089	1,052	257	1	3	165	8	9	34	
2	Barnstable,	187	201	51	1	_	63	2	1	29	_
3	Bourne,	37	44 11	15 9	_	_	17	_	_	_	_
5	Chatham,	21	27	11	-	-	3	-	_	-	-
6	Dennis,	42 55	40 61	11 22	-	-	5		1	1	į -
S	Falmouth,	128 115	$\frac{116}{112}$	32 18	-	-	24	3	2 4	2	-
9 10	Harwich,	13	113	-	_	_	_	-	-	_	_
$\frac{11}{12}$	Orleans,	249	198	31	_	_	6 1	-	1	2	-
13	Sandwich,	94	92	39	-	2	45		=	_	-
14 15	Truro,	49 69	49 64	11	-	1	1 -		_	_	]
16	Yarmouth,	14	19	6	-	_	-	2	-	-	-
											[
17	BERKSHIRE.	4,153	6,805	698	88	50	442	48	54	122	150
18 19	Adams,	92 79	147 87	$\begin{vmatrix} & 11 \\ 26 &  \end{vmatrix}$	15	1	31 3	_	$\frac{1}{2}$	7	12
20	Becket,	140	244	27	3	2	1	-	1	20	40
21 22	Cheshire,	115 66	234 67	6 3	11	1 -	50 5	1	-	9	2
$\frac{23}{24}$	Dalton,	89 111	117 132	11 49	_	2 2	13 7	2	5	10 5	16 11
25	Egremont,	85	106	13	-	1	2	_	2 2	1	-
26 27	Great Barrington, . Hancock,	250 78	349 161	51 17	1 7	2	51 20	6	7 1	3 -	1
28	Hinsdale	105	151	20	7	-	4	-	- 1	-	-
29 30	Lanesborough, Lee,	131 123	225 190	19 18	1 7	2	2S 8	-	2 -	2	5 -
::1	Lenox,	153	184	39	1	1	23	5	1	2	-
32 53	Monterey,	114 38	191 39	21 7	_	1 -	3	_	3 -	1 1	3
3 £	New Ashtord,	84	60	1	1	4	10	-	- 8	1 3	4
85 86	New Mariborough, . North Adams,	276 82	444 182	35 10	$\frac{1}{8}$	_	18 18	6	-	7	10
37 38	Otis,	134	197 125	12 6	2	1	7	_	3 -	_	- 1
39	Peru,	84 256	353	45	3	7	51	18	2	7	-
40 41	Richmond,	131 186	188 361	19 40	5	1 3	8 5	-	_	1 14	1 8
42	Savoy,	147	197	16	6	-	1	-	4	2	8
43 44	Sheffield,	255 171	378 210	45 15	1 -	4	16 15	5	1 3	3	1
45	Tyringham,	83	132	6	-	2	1	-	-	1	2
46 47	Washington,	97 131	$\frac{164}{165}$	9 5	-	1 -	5	3	_	-	1
43	Williamstown,	198	\$55	75	15	6 2	34 4	2	1 5	16	23 1
49	Windsor,	119	220	21	-	1	4	_	, ,	1	1
50	BRISTOL.	3,517	3,559	1,346	1	48	1,133	86	40	425	3
51	Acushnet	143	151	52	-	3	29	5	1 1	50 18	-
52 : 53	Attleborough, Berkley,	278 184	276 183	73 74	_	6	44 27	3	2	25	-
54	Dartmouth,	452	414	186	_	5	188 79	5 11	15 4	10 23	-
55 56	Dighton,	181 139	195 <b>1</b> 36	90 48	-	2	29	1	4	49	-
57	Fairhaven	106 91	113 75	28 16	_	1 3	14 31	1	_	4 6	-
58 59	Fall River, Freetown,	98	100	37	-	3	18	1	4	40	1
60 61	Mansfield,	133 67	119 71	31 15	_	_	4 2	13 27	1	-	_
62	Norton,	60	61	24	-	-	10 25	2	1	6 23	_
63 64	Raynham,	122 369	128 372	29 143	_	3	112	1	2	62	_
65	Seekonk,	198	215	78	-	5 1	68 64	5 4	i -	$\frac{2}{6}$	-
66 67	Swansea,	130 225	134 242	48 95	1	4	96	6	4	17	_
68	TAUNTON	214 342	229 345	104 175	-	8	76 214	_	1 -	31 53	2
69	Westport,										
70	DUKES.	421	414	80	2	2	149	6	3 1	34	_
71 72	Chilmark, Cottage City,	110 30	127 21	35 5	_	_	57 7	3	-	6	-

### AGRICULTURAL PROPERTY BY NAME — Continued. BUILDINGS.

["Hotbed sashes" are included in this table as a part of the total number of buildings, the market gardeners having so returned them. The aggregate value, for the State, of 34,782 hotbed sashes is \$89,452.]

Hotbed sashes	Ice- houses	Out- build- ings	Sheds	Shops	Slaugh- ter- houses	Stables	Store- houses	Sugar- houses	Tobacco barns	Other build- ings	Whole number of Build- ings	Value of all Buildings	
	40	1,490	281	145	7	4	38	_	_	9	4,662	\$1,360,436	1
	7 4	80 16 4 39 59 125 125 140 2 62 10 69 80 88 88	52 8 9 18 10 43 41 3 3 32 2 11 9 30 12	12 5 - 3 - 11 16 29 3 3 4 - 8 9 11	1 1 2 -	1133-	14			1	700 148 33 113 170 300 512 470 34 1,183 30 367 213 306 83	290,294 49,329 9,025 23,324 56,445 55,233 206,002 126,550 6,405 5,740 115,453 35,459 69,351 56,790	2 3 4 5 6 7 8 9 10 11 12 13 14 15 16
-	497	1,041	1,779	393	43	225	77	187	66	16	16,434	\$6,793,043	17
	8 4 1 1 9 1 10 19 3 3 57 7 7 5 5 25 55 12 2 5 5 5 12 2 6 3 3 9 9 4 4 26 6 5 5 5 5 47 7 12 1 1 8 8 24 3	36 17 19 11 3 5 30 11 110 66 65 28 8 33 30 8 8 8 8 8 11 13 7 66 68 17 7 7 7 9	14 41 48 48 39 5 53 97 71 39 107 8 53 57 45 73 11 11 12 12 12 15 55 147 61 140 444 35 33 46 46 57 35	9 3 5 39 5 2 4 15 18 9 2 6 13 3 3 3 1 5 29 6 23 13 13 29 29 29 23 13 21 29 21 20 21 21 21 21 21 21 21 21 21 21 21 21 21	2 2 1 2 2 2 2 2 5 5 1 3 3 1 1 1 1 2 1 1 2 1 3 3	7 13 4 4 1 1 1 2 1 2 2 2 7 7 7 1 1 1 2 2 7 7 7 7	1 3 8 - 3 3 2 2 3 4 1 2 - 4 S 3 4 - 5 1 8 2 1 - 1 3 3 3		1 2	1 2 2 1 1 1 1 1 1 1 1 1 1 1 1 1 1 1 1 1	386 203 501 502 168 333 456 295 1,046 589 472 623 460 123 123 124 1,062 312 525 261 1,040 574 488 949 592 488 949 125 1488 1488 1488 1488 1488 1488 1488 148	151,590 96,270 94,537 185,892 66,625 160,225 160,225 155,762 64,065 626,578 118,270 159,895 170,992 222,392 650,836 120,158 36,715 28,795 390,315 146,865 97,010 54,170 620,509 153,095 211,730 631,124 655,749 6116,575 61,650 245,750 318,630 150,242	15 19 20 21 22 22 24 25 26 27 28 29 30 31 32 33 34 40 41 45 46 47 49
86	136	2,989	1,404	483	31	53	98	-	-	13	15,451	\$5,598,728	50
566	2 8 8 6 6 31 100 7 7 5 1	\$6 91 231 546 431 24 136 65 71 43 18 13 159 195 180 285 180	68 142 56 193 44 40 25 52 40 5 28 21 151 97 62 47 145	14 32 50 50 50 28 7 7 2 6 35 35 31 44 44 28 28 13 19 35 35 35 35 35 35 36 36 37 37 37 37 37 37 37 37 37 37 37 37 37	5 1 1 1 1 1 2 2 2 1 1 1 2 2 2 2 2 2 3 3 3 3	1 2 2 3 3 1 1 5 5 1 1 3 3 1 1 1 7 7 2 2 4 4 6 6	1 16 8 5 1 2 2 14 1 6 6 9 7 7 100 9			1 1 2 2 1 1 5 5 5 7 2 2 2	611 990 857 2,144 1,126 519 444 558 428 477 213 235 392 1,410 914 660 1,057 1,081 1,472	905,159 532,250 250,828 606,631 225,120 212,127 178,855 182,445 206,150 176,525 98,537 187,225 423,001 335,702 243,319 331,384 377,905 405,795	51 52 53 54 55 56 57 58 59 60 61 62 63 64 65 66 67 68
-	14	582	92	73	-	23	47	-	-	1	1,943	\$372,588	70
=	1	209 27	35 9	34 4	-	3 5	13 1	=	=	=	626 119	86,464 33,500	71 72

### AGRICULTURAL PROPERTY BY NAME -- Continued.

	Counties, Cities, And Towns.	Dwelling- houses	Barns	Carriage- houses	Cheese- houses	Cider mills	Gran- aries	Green- houses	Grist and Saw mills	Hen- houses	Hog- houses
1 2 3 4	DURES—Con.  Edgartown, Gay Head, Gosnold, Tisbury,	75 27 8 171	83 19 7 157	13 2 1 24	2 -	- - - 2	30 9 1 45	3 -	1 - 1	7 - 1 18	
5	ESSEX.	3,720	3,970	1,123	4	74	560	143	23	513	38
6 7 8 9 10 11 12 13 14 15 16 17 18 19 20 21 22 22 23 24 25 26 27 28 30 31 32 33 33 34 40 40 40 40 40 40 40 40 40 40 40 40 40	Amesbury, Andover, Beverly, Boxford, Bradford, Danvers, Essex, Georgetown, GLOUESTER, Groveland, HAMERHILL, Ipswich, LIWRENCE, LYNN, LYMINIER, Marblehead, Merrimae, Methuen, Middleton, Nahant, Newbury, Newbury, Newbury, Rockport, Rowley, Salebury, Sangus, Swampscott, Topsfield, Wenham, West Newbury,	92 224 184 113 119 167 78 164 86 105 107 176 32 219 47 64 48 49 56 222 221 135 124 142 39 145 25 101 105 105 105 105 105 105 105 105 10	87 225 174 121 122 168 91 154 106 114 183 278 32 25 51 60 67 67 54 282 272 6 243 39 141 147 159 169 169 179 189 189 189 189 189 189 189 189 189 18	25 48 34 47 426 46 31 25 70 49 66 6 6 14 14 48 24 11 45 80 8 8 42 9 23 33 45 45 45 46 47 49 49 49 49 49 49 49 49 49 49 49 49 49	1 1	4 6 2 2 2 2 2 2 4 1 1 5 2 2 - 6 6 - 4 3 3 1 3	22 14 15 16 17 10 11 11 12 24 26 10 17 16 16 17 17 26 10 17 26 10 11 11 11 11 11 11 11 11 11	1 8 8 9 9 1 1 5 17 7 7 7 7 7 12 2 2 2 2 7 7 7 7 7 6 6	3 -	1 277 1266 4 4 14 18 28 28 28 271 2 2 2 2 11 1 2 2 2 11 1 1 1 1 1 1 1	3 8 5 6 6
41	FRANKLIN.	3,835	4,212	626	6	79	678	13	1	120	7
42 43 44 45 46 47 48 49 50 51 52 53 54 55 56 66 66 66 66 66 66 67	Ashfield, Bernardston, Buekland, Charlemont, Colrain, Conway, Deerfield, Erving, Gill, Greenfield, Hawley, Heath, Leverett, Leyden, Monroe, Montague, Northfield, Orange, Rowe, Shelburne, Shelburne, Shutesbury, Sanderland, Warwick, Wendell,	157 146 171 166 314 39 115 115 115 129 148 90 31 155 221 241 243 202 107 97	279 154 177 160 207 201 309 43 129 138 141 157 219 255 220 125 119 147 161 114 175	12 36 27 20 28 37 4 34 34 36 5 25 5 25 5 17 7 4 4 6 16 32 32 31 31 31 31 31 31 31 31 31 31 31 31 31		2 1 4 4 4 4 2 1 2 3 3 6 6 4 4 1 2 3 3 4 4 4 4 4 4 4 4 4 4 4 4 4 4 4 4 4	36 2 38 31 41 12 7 22 6 49		2 1 3 3 3 1 - 1 7 4 8 8 1 3 - 2 5 5 5 1 1 - 9 - 9 - 9 - 9 - 9 - 9 - 9 - 9 - 9	4 8 8 8 8 8 2 2 1 1 1 9 9 4 4 1 1 3 3 1 7 7 4 4 1 1 1 1 1 1 1 1 1 1 1 1 1 1 1	- - - - 1
68	HAMPDEN.	3,612	4,349	513	7	108	287	69		87	18
69 70 71 72 73	Agawam, Blandford, Brimfield, Chester, Chicopee,	314 187 195 134 179	324 279 213 209 169	25 22 15	3 1 -	4 8 3 8 5	26 26 2		6 7 2	15 1 9 - 2	2

### PROPERTY BY NAME.

### ${\bf AGRICULTURAL\ PROPERTY\ BY\ NAME-Continued}.$

Hotbed sashes	Ice- houses	Out- build- ings	Sheds	Shops	Slaugh- ter- houses	Stables	Store- houses	Sugar- houses	Tobacco barns	Other build- ings	Whole number of Baild- ings	Value of all Buildings	
- - - -	3 - 4 6	119 33 2 192	15 4 1 28	14 1 - 20	-	5 - 1 9	5 - 1 27	- 1 - 1 -	-	- - 1	375 95 28 700	\$63,958 10,454 19,950 158,282	1 2 3 4
-	136	1,526	1,492	690	31	103	121	- :	-	57	14,324	\$7,546,757	5
	59-44-6-23-81-421-1-62-52-10-199-1-83-55-19-1-2	74 42 113 25 53 35 13 51 10 69 52 77 7 3 35 15 11 11 12 25 26 69 13 83 20 116 31 44 48 48 105	17 199 41 105 41 55 41 287 79 122 77 84 110 26 88 88 88 48 98 19 12 28	19 20 20 20 20 20 20 20 20 20 20 20 20 20	231 121111 1313 13111111111111111111111	17 7 15 14 22 22 1 1 2 2 2 2 1 2 2 2 1 5 5	1 - 12 2 2 5 3 7 7 1 1 - 5 6 1 - 2 3 - 5 3 1 9 3 10 8 5 2 2 1 - 2 1 1			2 2 2 45 45 7 1 1 1 1	551 762 415 445 562 563 563 662 662 662 662 662 663 662 663 663	134,624 415,100 562,866 183,915 258,883 876,768 101,649 229,102 104,470 165,105 244,549 445,262 111,549 85,660 95,565 233,396 120,505 82,197 353,840 94,185 357,560 302,749 265,614 273,728 367,588 83,052 182,252 102,914 146,703 85,528 49,280 194,054 192,100 273,028	6 7 8 9 10 11 12 13 14 15 16 17 18 19 20 20 20 20 30 32 20 20 30 32 30 40
-	314	483	1,517	349	25	67	66	550	496	3	13,510	\$4,373,161	41
	14 21 29 25 25 25 25 21 25 22 21 21 24 23 4 23 4 25 25 25 25 25 25 25 25 25 25 25 25 25	8 122 7 7 14 8 9 9 9 128 2 10 0 5 2 5 13 14 6 6 11 19	78 86 28 25 58 40 94 43 8 24 44 45 38 8 53 134 41 62 60 62 129 61 62 119	22 12 11 18 16 29 12 17 5 14 14 17 3 28 29 21 21 21 16 10 8 8 10 8 10 10 10 10 10 10 10 10 10 10 10 10 10	112112211111111111111111111111111111111	1 1 8 2 2 3 3 1 3 7 19 1 3 5 5 2 2 1 1 1 1 1 2 5	-22 -22522336 -2 -1 132 -1 1 1 27 1 1 6	10 10 10 25 54 17 2 2 20 62 31 31 31 16 16 17 44 25 20 62 17 2 10 10 10 10 10 10 10 10 10 10 10 10 10	1 7 7 7 3 6 6 6 2 3 1 143 3 1 2 1 2 3 5 1 1 2 3 5 1 1 2 5 1 2 5 1 1 1 2 5 1 1 1 2 5 1 1 1 1	1	704 5506 468 469 627 604 1,055 127 470 471 490 488 371 112 587 606 876 618 490 876 611 491 612 614 491 614 614 491 614 614 614	224,691 145,978 154,108 168,687 241,140 527,893 40,698 154,990 226,728 81,855 115,140 120,5100 24,470 205,100 127,012 372,836 276,180 82,270 170,883 45,255 104,573 61,453 228,132	42 43 44 45 46 47 48 50 52 53 54 55 60 61 62 63 64 65 67
990	481	739	1,341	248	24	94	56	91	331	7	13,504	\$5,103,719	68
-	62 22 26 26 13	123 29 27 25 77	208 123 30 40 51	19 15 13 7 6	2 3 2 -	23 1 1 1 4	8 3 1 -	20 1 37	106 1 - - 6	1 1 - -	1,854 783 578 507 569	485,461 161,482 325,998 134,720 319,757	69 70 71 72 73

### AGRICULTURAL PROPERTY BY NAME — Continued.

	Counties, Cities, AND TOWNS.	Dwelling- houses	Barns	Carriage- houses	Cheese- houses	Cider mills	Gran- aries	Green- houses	Grist and Saw mills	Hen- houses	Hog- houses
	HAMPDEN — Con.										
1	Granville,	221	325	24	1	14	2		1	2	1
$\begin{vmatrix} 2 \\ 3 \end{vmatrix}$	Hampden,	165 58	157 68	7 9	-	$\frac{4}{2}$	7 6	-	3 2	- 2	-
4	HOLYOKE,	83	92	16	_	4	10	-	í	4	ĩ
5 6	Longmeadow, Ludlow,	$\frac{163}{172}$	210 184	29 20	- 1	$\frac{2}{2}$	1 17	-	1 4	5 6	- 1
7	Monson,	210	246	36	-	12	18	-	3	2	2
8 9	Montgomery, Palmer,	68 160	85 187	6 34	-	5 4	$\frac{2}{26}$	1	1 -	7	1 3
10	Russell,	79	90	9	-	2	2	-	3	-	
$\frac{11}{12}$	Southwick,	187 184	233 210	29 19	-	6 2	7 23	- 37	2	3	_
13	Tolland,	80	177	8	- 1	4	3	-	6	1	
14 15	Wales,	$\frac{76}{351}$	$\frac{82}{423}$	7 35	ī	$\frac{2}{7}$	1 14	7	5	3	_
16	West Springfield, .	173	188	34	_	3	19	13	-	17	_
17	Wilbraham,	173	198	26	1	5	12	-	2	8	5
18	HAMPSHIRE.	3,571	4,939	493	7	70	450	25	46	98	4
19 20	Amherst, Belchertown,	324 364	359 401	49 86	1 -	5 4	62 79	3 4	$\frac{1}{2}$	2 25	1
21	Chesterfield,	123	142	16	- [	2	2	_	6	-	-
22 23	Cummington, Easthampton,	117 132	159 136	5 18	1	$\frac{2}{2}$	14 14	- 5	1 -	3 2	-
24	Enfield,	89	94	11	-	1	18	4	1	_	-
23 24 25 26 27 28	Goshen,	76 151	$\frac{82}{172}$	6 14	-	1	19		2 -	-	_
27	Greenwich,	77 288	$\frac{82}{310}$	9 35	- 1	- 1	6 70	-	2 1	4 5	- 1
29	Hatfield,	181	196	21	-	2	40	1	1	- 1	
30 31	Huntington, Middlefield,	114 71	$\frac{141}{126}$	36 9	1	10	6 1	-	3 -	10	_
32	NORTHAMPTON,	204	214	12	-	6	14	7	1	-	-
33 34	Pelham, Plainfield,	131 102	$\frac{144}{140}$	11 7	-	4 1	23 6	-	$\frac{3}{2}$	5 7	
35	Prescott,	111	115	17	-	3	8		2	1	-
36 37	Southampton, South Hadley,	191 155	$\frac{204}{154}$	18 16	3	$\frac{3}{4}$	$\frac{14}{23}$		3 2	$\frac{7}{2}$	1
38 39	Ware,	173 110	199 110	32 27	-	4 3	22 4	1	3 3	1 4	1
40	Westhampton, Williamsburg,	121	131	8	-	7	1	-		-	-
41	Worthington,	166	228	30	-	5	4	-	7	17	-
42	MIDDLESEX.	6,462	6,420	1,646	9	132	463	537	60	723	45
43 41	Acton, Arlington,	198 102	197 72	39 11	-	3 -	5	18	4	19 6	-
45	Ashby,	199	200	22	-	2 1	5	3	4	6	-
46 47	Ashland,	105 49	93   57	27 12	-	-	$\frac{11}{2}$	4 7	1	5 -	-
48	Bedford,	102	103	28	_	- 1	3	26	-	8	- 4
49 50	Belmont, Billerica,	77 219	$\begin{array}{c} 70 \\ 210 \end{array}$	16 44	1	5	1 4	- 20	1	7	-
51	Boxborough,	66 <b>107</b>	85	26 16	-	1	3	3	2	11	- 1
52 53	Burlington, CAMBRIDGE,	12	97 8	1	_	_	-	82	= =	-	2
54	Carlisle,	93 143	101 155	29 63	-	5 7	4 18	1 6	2	6 9	_
55 56	Chelmsford, Concord,	179	177	41	-	2	13	3	1	17	1
57 58	Dracut,	138 101	167 108	34 41	-	1 3	12 27	-	$\frac{1}{2}$	14 7	1_
59	Everett,	40	40	4	_	-	1	18	1	7	2
60	Framingham, Groton,	$\frac{206}{205}$	$\frac{208}{208}$	71 39	1	4 5	47 26	34 1	2 4	5 6	- 2
62	Holliston,	116	115	19	- 1	2 8	15 8	$\frac{1}{2}$	- 2	- 2	-
63 64	Hopkinton,	206 73	185 78	25 22	- '	5	7	10	-	21	=
65 66	Lexington,	174 117	164 119	55 49	-	$\frac{2}{4}$	8 6	9	1 3	30 26	-
67	Lincoln, Littleton,	147	152	46	-	1	4	_	~	7	-
68 69	LOWELL,	121 14	118 14	33 2	_	1 -	3 -	35 34	-	8 -	3 1
	Marlborough,	174	185	72	1111	9 1	20 5	10	2	26	6
70 71 72 73	Maynard,	48 30	58 32	8 5		1	2	16	-	5	-
73 74	Melrose,	29 103	28 98	4 14	1	1 1	1 10	30	- 1	16 -	-
75	Natick,	121	107	23	-	2	4	34	-	-	1
76	North Reading,	112	107	26		3	10	-	1	51	_

#### AGRICULTURAL PROPERTY BY NAME — Continued.

llotbed sashes	Ice- houses	Out- build- ings	Sheds	Shops	Slaugh- ter- houses	Stables	Store- houses	Sugar- houses	Tobacco barns	Other build- ings	Whole number of Build- ings	Value of all Buildings	
990	18 10 3 16 21 44 36 5 5 25 1 40 21 3 3 3 3 89 29 18	21 8 13 10 28 6 - 16 39 22 45 164 9 5 40 18	105 277 16 49 43 66 37 38 65 43 100 47 23 122 122 66 30	25 8 6 4 16 16 15 7 6 6 15 9 2 2 1 31 3	1 - 2 - 1 - 1 - 2 - 1 - 1 - 2 - 2 - 2 -	2 2 2 5 5 5 7 10 6 4 3 3 5 1 12 3 3 3	3 1 1 2 2 3 16 1 5 4 2	14	9 1 3 23 1 2 1 5 5 5 3 4 - 92 23 1	3 2	789 400 185 301 551 540 631 244 568 729 738 350 193 1,181 1,586 515	\$202,139 194,122 48,888 292,483 331,095 212,919 186,153 59,905 249,025 67,112 67,112 63,790 536,809 361,607 240,577	1 2 3 4 5 6 7 8 9 10 11 12 13 14 15 16 17
-	392	406	1,548	277	15	65	72	331	494	12	12,415	\$5,164,547	18
	36 53 8 10 24 10 3 21 6 37 35 20 2 7 9 2 2 5 27 24 13 21 21 21 20 21 21 21 21 21 21 21 21 21 21 21 21 21	55 43 11 14 13 8 8 10 12 12 14 9 9 3 18 10 21 31 31 31 31 31 31 31 31 31 31 31 31 31	83 206 35 57 54 15 14 33 7 7 7 7 127 7 46 42 17 46 95 104 159 149 24 133	15 39 9 8 9 5 7 9 3 28 18 14 3 6 6 6 8 13	111111111111111111111111111111111111111	55   15   11   1225   42   133143	55371 12112 1117 13 1431 5431 4	2 1 72 52 52 6	37 3 1 32 1 4 4 1 133 1 52 1 1 10 10 3 9 9 12 1 1 1 1 1 1 1 1 1 1 1 1 1 1 1 1	1 6 6 7 7 7 7 7 7 7 7 7 7 7 7 7 7 7 7 7	1,047 1,321 431 445 447 451 451 451 257 437 199 1,080 791 1,080 651 293 320 655 482 665 482 334 701	564,203 550,321 122,662 129,210 259,817 115,655 79,248 225,190 446,147 439,372 135,921 86,008 87,540 75,830 79,825 286,355 286,355 286,355 286,355 286,355	19 20 21 22 23 24 25 26 27 28 29 30 31 32 33 34 35 36 37 38 39 40 41
32,563	298	1,388	2,342	743	77	124	122	1	-	59	54,214	\$13,717,100	42
22,093 	8 11 11 11 11 11 11 35 88 88 88 17 10 22 55 33 94 41 11 11 11	35 12 12 12 14 16 16 16 15 35 11 25 25 20 90 948 48 28 23 35 26 8 8 17 7 7 7 9 9 9 9 9 11 11 11 11 11 11 11 11 11 11	31 39 29 21 11 33 65 45 70 19 4 22 96 65 33 34 13 88 840 28 95 50 130 53 75 88 15 88 88 88 84 13	18 6 19 16 7 10 11 11 11 11 11 10 9 6 17 24 15 17 8 8 5 12 12 12 12 11 14 14 15 17 17 18 18 18 18 18 18 18 18 18 18 18 18 18	1 2 1 1 1 1 1 1 1 1 1 1 1 1 1 1 1 1 1 1	2 3 11 12 -4 -3 -8 6 -4 -2 8 3 -1 15 2 -3 1 -3 1 -4 -3 -1 -3 -1 -3 -1 -1 -1 -1 -1 -1 -1 -1 -1 -1 -1 -1 -1	3 11 			2 3 1 - - - - - - - - - - - - - - - - - -	565 22,377 516 325 163 325 163 310 9,759 620 284 569 564 128 763 609 345 605 605 605 424 646 75 743 743 743 743 743 743 743 743 743 743	263,630 370,415 290,025 210,897 93,305 228,218 325,5445 346,779 112,150 172,855 66,775 124,278 277,578 437,041 289,047 115,915 622,954 480,802 108,875 247,203 163,877 673,186 307,465 247,203 163,877 673,186 307,465 247,203 163,877 673,186 247,203 163,877 673,186 247,203 163,877 673,186 247,203 163,877 673,186 247,203 163,877 673,186 247,203 163,877 673,186 247,203 162,954 428,605 428,605 428,605 428,605 441,300 102,190 202,685 441,300 176,131	43 44 45 46 47 48 50 51 52 53 54 55 60 61 62 63 64 65 66 67 70 71 72 73 74 75 76

#### AGRICULTURAL PROPERTY BY NAME - Continued.

						i			Grist		
	COUNTIES, CITIES, AND TOWNS.	Dwelling- houses	Barns	Carriage- houses	Cheese- houses	Cider mills	Gran- aries	Green- houses	and Saw mills	11en- houses	Hog- houses
	MIDDLESEX - Con.										
1	Pepperell,	183	178	21	-	3.	20	- 9	-	32	-
3	Reading,	117 138	117 155	24 40	1	1 6	5 11	1	1 2	41	1 -
5	Shirley, Somerville,	133 19	136 16	21	_	3	7	1 16	3 -	9	1
6	Stoneham	33	28	14	1	1	$\frac{2}{12}$	12 3	=	3	- 2
7 8	Stow, Sudbury,	134 195	143 195	60 79	1	5 4	30	21	3	43	2
9	Tewksbury, Townsend,	167 185	177 186	72 31	_	3 6	8 9	4	3 3	13 13	1 1
11	Tyngsborough,	88	81	36	-	1	22	-	2	5	1
12 13	Wakefield,	57 120	54 123	8 32	_	2	7	9	-	41 14	ī
14 15	Watertown,	20 118	19 124	4 28	- 1	- 4	- 4	16 5	-	3	-
16	Westford,	269	287	62	1	5	18	2	1	58	-
17 18	Weston,	178 151	173 126	51 37	-	2	9	8 -	1 3	43 61	2 - 8
19 20	Winchester, Woburn,	83 148	66 120	17 35	_	1	2 1	29 10	- ī	8 5	8
٥-	Woodin,	140	120	55	-	1		10			
21	NANTUCKET.	68	92	19	-	-	17 17	-	-	2 2	-
22	Nantucket,	68	92	19	-	-			_		_
23 24	NORFOLK.	2,782 145	2,657 144	670 43	1	53 5	256 23	181	17	305	57
25	Bellingham, Braintree,	103	89	31	-	7	5	9	-	5	2
$\frac{26}{27}$	Brookline,	29 70	31 66	10 21	_	3 -	16	5	-	1 25	13
28 29	Cohasset,	63 104	68 126	17 38	-	2	10 13	3 10	2	9	3
30	Dover,	93	102	35	-	2	15	8	-	9	1
31 32	Foxborough, Frauklin,	105 178	102 178	25 50	=	2	6 10	17	1	17 12	-
33	Holbrook,	49 12	43 7	4 4	] =	1	10	_	- 4	11	-
34 35	Hyde Park,	101	95	40	-	3	20	-	-	8	=
36 37	Medway,	108 65	105 65	21 30	-	1	18	13	_	2 -	-
38 39	Milton,	104 191	89 175	22 14	-	4 2	2	23 21	_	8 22	5 6
40	Norfolk,	99	112	25	-	1	15	3	-	9	-
$\frac{41}{42}$	Norwood, Quiuey,	56 58	59 55	15 21	1 -	2 -	6 2	6 10	1 -	1	4
43 44	Randolph,	78 74	82 79	11 21	-	1 1	6 2	1 4	-	32	13
45	Stoughton,	67	75	18	-	2	17	_	-	47	3
46 47	Walpole,	120 181	133 111	38 19	-	2	14 3	3 28	1	$\frac{7}{25}$	_
48 49	Weymouth, Wrentham,	189 340	151 315	34 63	_	2 4	33	7 3	2 4	19 31	6
49		940			_						
50	PLYMOUTH.	2,975 64	2,783	751 6	-	44	<b>3</b> 99	43	61	518	6
$\frac{51}{52}$	Abington, Bridgewater,	124	134	61	-	2	53	-	] -	57	1
53 54	Brockton,	119 127	114	41 19	-	4	8	4	ī	18	1 -
55	Duxbury,	134	123 76	16 30	-	3	18 13	3	3	17 22	=
56 57	East Bridgewater, . Halifax,	73 102	100	33	_	1	6	1	7	1	-
58 59	Hanover,	111 132	78 119	20 16	_	5	17	1	2 -	21 176	_
60	Hingham,	74	75	23	-	2	12	8	_	17 1	2 -
$\frac{61}{62}$	Hull,	139	128	17	-	-	17	2	7	1	-
63 64	Lakeville,	150 36	158 31	42 8	_	4	29 2	_	3 2	4 2	=
65	Marshfield,	144	147	22 27	-	-	18	4	2 4	15	1 1
66 67	Mattapoisett, Middleborough,	91 331	87 323	147	-	6	72	4	15	22	-
68 69	Pembroke, Plymouth,	158 99	137 98	24 26	-	4 2	20 11	3	_	41	-
70	Plympton,	130	121 158	19 38	_	2	9	_	- 4	16	-
70 71 72	Rochester, Rockland,	166 18	20	5	-	1	20	=	2	4	=
73	Scituate,	131	143	28	-	3	1 20		<u> </u>	*	

### PROPERTY BY NAME.

#### AGRICULTURAL PROPERTY BY NAME - Continued.

Hotbed sashes	Ice- houses	Out- build- ings	Sheds	Shops	Slaugh- ter- houses	Stables	Store- houses	Sugar- houses	Tobacco barns	Other build- ings	Whole number of Bund- nugs	Value of ad Buildings	:
570	24 3 6 4 - 3 10 17 11 10 - 9 10 4 6 8 17 2 17	26 23 107 29 5 5 46 39 8 29 5 14 8 6 6 33 26 11 43 54	62 44 9 20 6 6 6 6 90 79 34 44 16 65 70 70 70 70 70 23	38 21 10 25 2 3 18 316 84 15 11 15 2 13 36 13 23 86 13 86 13 86 13 86 86 86 86 86 86 86 86 86 86 86 86 86	2 2 2 2 1 1 2 3 1 1 2 1 1 1 2 1 1 1 1 2 1 1 1 1	54-11-3621-55221366-21	0000411404001-0016001	1			6 0 0 416 491 396 65 112 496 7771 600 576 342 203 405 999 580 607 553 405	\$252,767 215,244 250,050 219,606 91,425 57,600 191,628 361,505 455,286 218,420 115,504 118,025 341,461 147,050 251,235 425,350 440,185 207,681 225,430 255,060	1 2 3 4 4 5 5 6 7 8 9 10 11 12 13 14 15 16 17 18 19 20
-	7	82	25	15	3	5	-	-	-	8	343	\$90,686	21
~	7	82	25	15	3	5	-	-	-	8	343	90,686	22
400	98	709	695	350	24	76	39	-	-	9	9,379	\$5,649,675	23
400	672 47 13444-24447 5515667 137	35 24 116 32 25 21 20 21 21 20 21 21 21 21 21 21 21 21 21 21	24 39 14 118 57 32 57 27 27 25 31 19 19 21 23 33 33 33 35 54	27 9 1 9 8 13 132 22 6 6 19 12 10 6 6 19 13 7 7 13 7 20 36 34 3	3 4	336111211214521431111111055	1 1 2 1 1 3 2 2 1 1 3 2 2 4 4 4 3 3			3 1 1 2 2 2	400 312 519 205 403 305 307 317 242 327 491 385 184 292 293 294 203 203 205 205 207 407 407 407 407 407 407 407 4	155,630 250,948 1-8,939 107,335 104,645 242,570 158,960 166,422 255,803 81,770 43,540 162,129 115,129 115,129 115,129 115,130 334,456 387,450 179,565 187,635 198,030 107,235 08,020 219,255 017,235 0	24567789031223445567389944123444567489
-	136	1,893	993	513	14	246	67	-	-	9	11,461	\$4,142,530	5C
	-9 -15 -6 -3 -5 -3 -3 -1 -11 -12 -3 -3 -10 -6 -13 -13 -19 -4 -5 -7 -9	3 10 38 74 86 4 4 53 46 30 41 11 125 551 85 70 86 33 5 97	12 94 47 86 48 46 17 27 27 33 - 50 6 25 194 46 17 30 46 17 30 33	\$177 25 15 15 15 15 15 15 15 15 15 15 15 15 15	111111111111111111111111111111111111111	30 5 3 4 6 1 3 25 16 11 13 15 15 14 1 2 2 2 2 1 2 1 2 1 2 1 2 1 2 2 2 2	11 11 14 5 - 3 - 3 - 1 2 8 1 4 6 6 6 2			1 3 3 5 5 5 5 5 5 5 5 5 5 5 5 5 5 5 5 5	173 553 401 432 454 452 292 3857 300 561 517 703 107 550 200 1,793 360 434 523 52 481	103,622 211,496 207,398 121,496 151,527 103,057 91,082 151,413 160,173 180,850 200,326 107,614 62,840 247,505 119,743 476,025 122,647 122,647 122,647 122,647 146,000 147,600 147,600 147,600 147,600 147,600 147,600 147,600 147,600 147,600 147,600 147,600	51 52 54 55 56 57 58 59 60 61 62 63 64 65 66 67 67 67 77 77

### $\label{eq:agricultural property by Name-Continued.} A GRICULTURAL \ PROPERTY \ BY \ NAME-Continued.$

	Counties, Cities, and Towns,	Dwelling- houses	Barns	Carriage- houses	Cheese- houses	Cider mills	Gran- aries	Green- houses	Grist and Saw mills	Hen- houses	Hog- houses
	PLYMOUTH - Con.										
1 2 3 4	South Abington, South Scituate, Wareham, West Bridgewater, .	71 103 67 78	43 99 56 65	10 20 17 34	-	1 1	6 5 1 20	5 1 2 2	2 - 5	60 - 5 4	-
5	SUFFOLK.	260	198	33	-	4	1	208	-	6	_
6 7 8 9	Boston,	156 8 45 51	123 9 36 30	6 5 11 11	- - -	1 - - 3	- 1 -	202 1 2 3	-	- 5 1	-
10	WORCESTER.	9,644	10,225	2,177	17	239	904	122	118	643	63
11 12 13 14 15 16 17 18 19 20 21 22 23 24 25 20 20 21 22 23 33 34 44 45 46 47 48 49 50 50 50 50 50 50 60 60 60 60 60 60 60 60 60 6	Ashburnham, Athol, Auburn, Barre, Berliu, Barre, Berliu, Blackstone, Bolton, Brockfield, Charlton, Clinton, Dana, Douglas, Dudley, FitchBurg, Gardner, Grafton, Hardwick, Harvard, Holden, Hubbardston, Lancaster, Leominster, Lemenburg, Mendon, Milbury, New Braintree, Northbrodge, Northbrodge, Northbrockfield, Oakham, Oxford, Paxion, Petersham, Petersham, Princeton, Royalston, Rutland, Shrewsbury, Southbrough, Southbridge, Southbridge, Synchion, Frinceton, Royalston, Rutland, Shrewsbury, Southbrough, Southbridge, Synchion, Frinceton, Royalston, Rutland, Shrewsbury, Southbridge, Synchion, Rutland, Shrewsbury, Southbridge, Synchion, Rutland, Shrewsbury, Southbridge, Synchion, Weister, Weister, Westborough, Westborough, Westborough, Westborough, Westborough, Westborough, Westborough, Westborough, Westborough, Westborough, Westborough, Westborough,	191 148 94 261 136 125 161 119 195 326 327 171 211 221 172 171 221 223 176 156 227 285 176 153 96 114 127 285 104 127 285 104 127 178 178 176 159 188 176 159 188 176 178 178 178 178 178 178 178 178 178 178	192 171 98 305 140 129 172 124 186 839 300 143 163 220 177 164 227 177 231 221 225 258 149 161 182 217 122 177 2246 122 217 224 165 223 296 204 247 244 154 257 147 244 257 147 244 257 147 244 257 147 244 257 147 244 257 147 244 257 147 244 257 147 244 247 244 257 247 244 257 247 244 257 247 244 257 247 244 257 247 244 257 247 244 257 247 244 257 247 244 257 247 244 257 247 244 247 244 257 258 257 247 244 258 257 247 244 245 257 247 244 245 257 247 244 245 257 247 244 245 257 247 244 245 257 247 244 245 257 247 244 245 257 247 246 247 247 247 248 257 257 257 257 257 257 257 257 257 257	28 411 126 31 31 367 411 35 367 411 35 311 32 511 32 511 32 511 32 511 32 511 32 511 32 511 32 511 32 511 411 411 411 411 411 411 411 411 411	1 2 - 1 1 - 1 - 1 1 - 1 1 - 1 1 - 1 1 - 1 1 - 1 1 - 1 1 - 1 1 - 1 1 1 - 1	26133348888-33365148743113023344234-61655193444568-66672312	5 4 4 4 30 12 22 22 19 6 25 3 3 12 22 22 20 - 36 6 20 5 6 1 27 7 8 11 4 36 15 22 11 2 22 20 16 8 22 11 6 8 22 11 6 8 22 21 12 20 20 20 20 20 20 20 20 20 20 20 20 20	11121	41 - 21632 - 4 - 34 - 2 - 2511611122 11221131624441355 - 32223 - 2521113	11 11 6 44 11 11 20 3 3 3 3 5 1 23 3 3 5 5 1 1 3 20 6 6 11 1 20 4 20 20 5 5 1 1 1 4 4 4 1 1 1 1 3 3 8 8 2 2 1 1 1 4 4 8 8 8 8 8 8 8 8 8 8 8 8 8 8 8	1 1 1 1 1 1 1 1 1 1 1 1 1 1 1 1 1 1 1 1
66 67 68	West Brookfield, Westminster, Winchendon, Worcester,	231 148 323	249 164 349	44 13 65	/ -	1 5	6 4 36	1 4 51	3	31 3 26	6 - 1

### AGRICULTURAL PROPERTY BY NAME—Continued.

Hotbed sashes	lee- houses	Out- build- ings	Sheds	Shops	Slaugh- ter- houses	Stables	Store- houses	Sugar- houses	Tobacco barns	Other build- ings	Whole number of Build- ings	Value of all Buildings	
-	1 1 4 2	4 56 17 43	11 10 17 31	13 11 1 1 15	2	25 5 1 8	1 - 3 1	- - -	- - -	- - - -	250 314 191 316	\$141,743 135,837 66,831 143,970	
-	2	30	69	15	-	3	7	-	-	1	837	\$1,075,735	
-	2 -	17 1 3 9	42 5 10 12	2 1 6 6	-	2 - 1	- 6 1		-	1	553 30 126 128	742,490 34,375 126,545 172,325	9
773	585	1,718	2,594	1,117	94	84	104	30	-	29	31,280	\$13,429,508	10
778	11 28 5	20 14 33 48 35 29 30 30 35 31 10 20 35 42 46 46 47 21 17 64 42 20 23 43 42 23 39 23 39 24 25 46 47 48 49 40 40 40 40 40 40 40 40 40 40	19 106 21 119 35 41 46 23 34 49 49 105 8 27 79 16 84 84 84 84 85 86 27 79 16 86 27 17 97 18 86 87 18 86 87 18 86 87 18 86 87 18 86 88 88 88 88 88 88 88 88 88 88 88 88	7 21 3 35 23 23 23 24 45 45 49 45 16 22 21 18 19 19 19 19 19 19 19 19 19 19 19 19 19			25141311-31111-121-32222251-31542-5661123222-5-21-3	1		11 12 2 2	488 541 272 923 484 582 441 582 407 586 31,009 687 686 680 691 693 694 490 670 686 693 694 490 670 686 687 688 687 688 687 688 688 688 688	163,215 171,702 131,710 131,710 1313,401 213,810 164,812 236,870 296,045 286,979 58,575 102,095 154,300 206,052 465,159 102,670 282,583 192,211 253,140 340,5928 297,1452 391,833 298,008 171,050 164,675 217,650 164,675 217,650 164,675 217,676 228,766 238,768 248,767 181,955 266,781 286,768 286,768 286,768 286,768 286,768 286,768 286,768 286,768 286,768	'

#### AGRICULTURAL PROPERTY BY NAME - Continued.

#### BUILDINGS — Concluded.

#### RECAPITULATION.

	THE STATE, AND COUNTIES.	Dwelling- houses	Barns	Carriage- houses	Cheese- houses	Cider mills	Gran- aries	Green- houses	Grist and Saw mills	Hen- houses	Hog- houses
1	THE STATE.	46,109	50,275	10,462	143	906	5,904	1,489	547	3,630	391
2	Barnstable,	1,089	1,052	287	1	3	165	8	9	34	i _
3	Berkshire,	4,153	6,305	698	88	50	442	48	54	122	150
4	Bristol,	3,517	3,559	1,346	1	48	1,133	86	40	425	3
5	Dukes,	421	414	80	2	2	149	6	3	34	-
6	Essex,	. 3,720	3,970	1,123	4	74	560	143	23	513	38
7	Franklin,	3,835	4,212	626	6	79	678	13	64	120	7
8	Hampden,	. 3,612	4,349	513	7	108	287	69	52	87	18
9	Hampshire, .	. 3,571	4,039	493	7	70	450	25	46	98	4
10	Middlesex,	. 6,462	6,420	1,646	9	132	463	537	60	723	45
11	Nantucket,	. 68	92	19	- (	-	17	-	-	2	-
12	Norfolk,	. 2,782	2,657	670	1	53	256	181	17	305	57
13	Plymouth,	. 2,975	2,783	751	i -	44	399	43	61	518	6
14	Suffolk,	. 260	198	33	-	4	1	208	-	6	-
15	Worcester,	. 9,644	10,225	2,177	17	239	904	122	118	643	63

### RECAPITULATION — NUMBER AND VALUE OF DWELLING-HOUSES. FOR THE STATE AND COUNTIES.

	1	HE S	STATE	, AN	ь Со	UNTII	Es.					Number	Value	Average Value
			THE	ST	ATI	E.						46,109	\$46,558,956	\$1,009.75
Barnstable,												1,089	957,175	878.95
Berkshire,	•											4,153	4,112,259	990.19
Bristol, .												3,517	3,556,342	1,011.19
Dukes, .												421	256,574	€09.44
Essex, .												3,720	4,683,105	1,258.90
Franklin,											.	3,835	2,577,277	672.04
Hampden,											.	3,612	3,191,897	883.69
Hampshire,				٠								3,571	3,107,070	870.08
Middlesex,											٠.	6,462	8,555,603	1,323.99
Nantueket,												68	45,950	675.74
Norfolk, .											.	2,782	3,760,902	1,351.87
Plymouth,												2,975	2,718,381	913.74
Suffolk, .												260	699,100	2,688.85
Worcester,				•		•		•	•	•		9,644	8,337,321	864.51

### AGRICULTURAL PROPERTY BY NAME — Continued.

#### BUILDINGS — Concluded.

#### RECAPITULATION.

Hotbed sashes	Ice- houses	Out- build- ings	Sheds	Shops	Slaugh- ter- houses	Stables	Store- houses		Tobacco barns	Other build- ings	Whole number of Buid- ings	Value of all Buildings	
34,812	3,136	15,081	16,172	5,416	388	1,172	914	1,190	1,387	203	199,757	\$74,418,218	1
_	40	1,490	281	145	7	4	38	-		9	4,602	1,360,436	2
_	497	1,011	1,779	393	43	225	77	187	66	16	16,434	6,793,048	3
86	136	2,989	1,404	483	31	53	98	-	-	13	15,451	5,595,728	4
-	14	582	92	73	-	23	47	-	-	1	1,943	372,558	5
-	136	1,526	1,492	690	31	103	121			57	14,321	7,516,757	6
-	314	483	1,517	349	25	67	66	550	496	3	13,510	4,373,161	7
990	481	739	1,341	248	24	94	56	91	331	7	13,501	5,103,719	8
	392	406	1,548	277	15	65	72	331	494	12	12,115	5,164,547	10
32,563	298	1,388	2,342	743	77	124	122	1	_	59 8	54,214	13,717,100 90,686	11
400	1	82	25	15	3	5 76	39	-	-	9	9,379	5,649,675	12
400	98	709	695 993	350 518	24 14	246	67	_	-	9	11,461	4,142,530	13
-	136 2	1,898 30	69	15	14	240	04	_		1	837	1,075,785	14
773	585	1,718	2,594	1,117	94	84	104	30		29	31,280	13,429,508	15
110	1 200	1,110	2,004	1,111	34	04	104	30	_		31,200	10,120,000	10

### $\begin{array}{c} {\bf RECAPITULATION-NUMBER\ AND\ VALUE\ OF\ BARNS.} & {\bf FOR\ THE} \\ {\bf STATE\ AND\ COUNTIES.} \end{array}$

	Т	HE S	TATE	, ANI	Cot	UNTIE	s.			Number	Value	Average Value
		7	гне	ST	ATE	Ξ.				50,275	\$20,547,431	\$408.71
Barnstable,										1,052	284,498	270.4
Berkshire,										6,305	2,007,786	318.1
Bristol, .										3,559	1,459,160	409.99
Dukes, .										414	69,977	169.03
Essex, .										3,970	2,143,393	509.9
Franklin,										4,212	1,321,189	313.6
Hampden,									.	4,349	1,476,178	339.4
Hampshire,									.	4,039	1,542,513	381.9
Middlesex,										6,420	3,674,127	572.2
Nantucket,										92	35,200	382.6
Norfolk, .										2,657	1,324,705	493.5
Plymouth,										2,783	951,441	341.8
Suffolk, .										198	196,050	990.1
Worcester,										10,225	4,061,214	397.1

[The ralue only of "carts, wagons, harnesses, etc.," "implements," and "other machines" is shown in this table. This value together with the value of machines specified by number is included in the column which shows the value of all machines, implements, etc.]

					Num	IBER			
_	Counties, Cities, and Towns.	Cultiva- tors	Feed cutters	I1arrows	Hay cutters	Hay tedders	Horse hoes	Horse powers	Horse rakes
1	BARNSTABLE.	541	52	530	92	10	23	3	148
2 3 4 5 6 7 8 9 10 11 12 13 14 15 16	Barnstable, Bourne, Brewster, Chatham, Dennis, Eastham, Falmouth, Harwich, Mashpee, Orleans, Provincetown, Sandwich, Truro, Wellfleet, Yarmouth,	94 26 13 14 30 41 75 36 5 102 2 50 19 24 7	11 1 1 1 3 8 5 1 4 -6 4 3	101 14 9 21 30 32 85 40 5 90 2 59 14 12 16	10 3 -2 1 2 8 4 1 39 7 5	5 1 3 1	7 1 6 3 - 1 3 - 1	1	32 12 1 8 9 4 36 2 -1 1 1 20 3 3 6
17	BERKSHIRE.	2,187	825	3,082	1,079	220	691	142	1,973
18 199 201 221 232 24 25 26 27 28 29 331 32 33 34 43 45 46 47 48 49	Adams, Alford, Becket, Cheshire, Clarksburg, Dalton, Egremont, Florida, Great Barrington, Hancock, Hinsdale, Lanesborough, Lee, Lenox, Monterey, Mount Washington, New Ashford, North Adams, Otis, Peru, Pittsfield, Riehmond, Sandisfield, Savoy, Sheffield, Stockbridge, Tyringham, Washington, West Stockbridge, Williamstown, Windsor,	62 63 33 79 19 36 87 30 171 65 52 84 87 55 10 13 30 171 27 27 30 177 77 30 177 77 30 177 45 45 45 45 45 46 46 47 47 47 47 47 47 47 47 47 47 47 47 47	5 12 10 13 1 1 10 34 2 77 7 6 39 22 22 12 7 7 39 22 22 14 108 46 58 8 46 53 22 9	90 49 106 97 43 54 114 66 214 66 77 90 109 109 109 109 109 123 185 72 78 54 214 100 103 105 88 54 109 109 109 109 109 109 109 109	38 19 37 51 16 28 16 15 56 15 46 21 70 40 1 51 23 43 21 71 22 25 30 39	7 2 - 3 3 7 7 2 15 5 9 9 18 21 5 5 10 1 - 2 4 4 19 4 - 3 18 1 1	13 23 5 43 - 16 31 3 3 6 33 19 20 5 22 20 5 21 13 4 4 7 6 22 13 14 14 15 16 16 16 16 17 18 18 18 18 18 18 18 18 18 18 18 18 18	1 3 1 1 1 1 1 4 2 2 5 4 3 3 - 6 2 1 7 7 13 4 2 8 8 16 7 7 1 1 1 5 5 12 7	53 37 57 70 19 28 66 36 125 55 55 70 60 69 48 17 20 48 34 14 60 61 60 61 62 61 61 62 61 61 61 61 61 61 61 61 61 61
50	BRISTOL.	2,528	392	2,192	475	284	241	34	1,242
51 52 53 54 55 56 57 58 59 61 62 63 64 65 66 67 68 69	Acushuet, Attleborough, Berkley, Dartmouth, Dighton, Easton, Fairhaven, Fath River, Frectown, Mansfield, New Bedford, Norton, Raynham, Rehoboth, Seekonk, Somerset, Swansea, TAUNTON, Westport,	94 207 106 290 155 73 85 68 50 40 72 271 151 114 213 217	17 28 7 36 14 7 1 1 1 1 1 1 1 6 2 7 1 0 5 3 1 4 4 0 5 3 1 4 1 4 7 1 1 1 1 1 1 1 1 1 1 1 1 1 1 1	88 196 78 263 100 62 77 48 46 66 50 44 60 223 160 77 190 141 223	12 85 30 36 18 22 12 5 14 21 9 7 7 14 57 64 6 21 36 6	17 19 6 45 4 7 6 8 1 7 25 10 10 10 12 20 21 23 24 17	7 24 6 6 28 5 17 11 4 6 7 4 6 7 9 34 10 26 9 21	1 4 4 4 3 1 3 1 3 1 2 2 2 2 1 1 7 1 1 -	53 99 49 172 50 35 47 22 24 33 28 45 114 71 57 98 127

[The value only of "carts, wagons, harnesses, etc.," "implements," and "other machines" is shown in this table. This value together with the value of machines specified by number is included in the column which shows the value of all machines, implements, etc.]

		NUM	BER				VALUE		Value of all	
Manure spreaders	Mowing machines	Plows	Reaping machines	Seed sowers	Thresh- ing machines	Carts, wag- ons, har- nesses, etc.	Implements	Other machines	Machines, Implements, etc.	
3	168	794	1	54	7	\$70,872	\$11,676	\$863	\$105,118	1
1	39 14 2 8 12 12 35 1 1 7 9 15 8	137 35 11 25 32 58 114 62 4 137 3 79 36 42 19	1	12 14 12 83 83 7 15 24 21 3	2 2 3 3 7 7 7 7 7 7 7 7 7 7 7 7 7 7 7 7	11,608 2,264 1,530 1,425 3,110 5,681 16,446 6,100 705 6,288 5,475 4,600 1,225	2,404 275 95 250 510 919 2,963 895 50 2,609 85 560 262 454 245	18 61 	18,020 1,709 1,919 2,557 5,046 7,704 23,299 7,911 856 11,007 7,924 5,849 5,442 2,365	2 3 4 5 6 7 8 9 10 11 12 13 14 15 16
33	2,038	4,790	65	133	104	\$459,293	\$48,541	<b>\$</b> 13,080	\$718,598	17
4 	53 42 28 66 19 31 76 150 61 62 78 55 85 16 23 108 40 21 30 150 61 40 21 37 57 57 57 57 57 57 57 87 88 80	105 94 168 133 62 67 170 314 110 136 120 101 147 140 128 30 353 118 92 227 97 340 143 196 149	1 1 1 1 1 1 1 1 1 1 1 1 1 1 1 1 1 1 1	3134433755175112229931143333871117	1 4 1 1	10,590 8,980 11,198 12,655 15,605 6,389 30,474 9,536 14,235 15,500 53,119 21,556 8,573 3,740 25,324 10,257 8,540 6,358 20,607 12,531 15,323 10,156 20,758 20,607 12,531 15,323 10,156 20,758 10,932 6,657 8,849 7,334 23,630 11,479	972 1,033 448 1,365 816 1,670 655 2,599 917 868 1,483 1,337 3,825 2,503 922 3,043 586 2,503 926 8,343 7596 1,427 1,520 687 966 986 1,182 879	28 35 45 176 1,404 3,265 160 1,242 105 677 1,884 24 5 75 356 61 315 255 1,179 30 40 220 251 335 40 220 255 277 410	17,563 14,011 15,568 21,952 8,196 8,196 8,196 15,161 29,543 11,219 48,143 15,512 20,240 24,178 62,667 37,270 13,865 4,958 4,958 4,958 4,958 4,958 14,172 9,977 51,814 12,111 22,158 14,623 34,847 10,335 11,541 10,335 11,541 10,335 11,541 10,335 11,543 11,535 12,541 10,335 11,541 10,335 11,541 10,335 11,541 10,335 11,541 10,335 12,541 10,335 12,541 10,335 12,541 10,335 12,541 10,335 12,541 10,335 12,541 10,335 12,541 10,335 12,541 10,335 12,541 10,335 12,541 10,335 12,541 10,335 12,541 11,5	18 19 20 20 21 22 23 25 26 27 28 29 31 32 33 33 34 43 40 41 42 43 44 45 46 47 49
44	1,222	4,615	11	225	11	\$354,501	\$40,667	<b>\$4,2</b> 92	\$528,958	50
171411311114411334424411	54 107 55 164 41 40 47 23 20 31 29 28 58 103 65 40 98 105 111	178 405 205 510 269 204 133 115 96 129 96 113 116 491 111 188 332 318 411	1 1 2 - 1 4 4	9 12 19 33 19 11 13 4 7 4 11 2 8 8 10 26 3 20 7	1 2 - 1 1 1 1 1 1 1 1 1 1 1 1 1 1 1 1 1	16,680 36,116 22,045 45,297 24,595 6,214 10,440 8,148 10,990 10,995 8,380 7,622 7,518 34,751 23,914 11,896 27,950 22,997 18,413	1,983 3,067 2,936 2,756 2,969 1,585 1,264 2,547 1,132 1,840 574 1,211 3,553 2,090 1,211 1,842 3,286 4,203	53 793 322 698 283 405 10 122 167 125 100 10 85 205 359 376 53 67	24,709 52,307 31,102 63,708 32,812 13,163 16,033 11,408 17,027 16,245 14,452 11,314 13,555 48,801 40,509 34,826 33,608	51 52 53 54 55 56 57 58 59 60 61 62 63 64 65 66 67 68

-						Nux	ABER			
_	Counties, Cities, and Towns.		Cultiva- tors	Feed cutters	Harrows	Hay eutters	Hay tedders	Horse hoes	Horse powers	Horse rakes
1	DUKES.		197	19	264	29	-	35	1	94
$\frac{2}{3}$	Chilmark,	:	48 20	6 1	63 21	6 3	_	9 2	-	43 2
<b>4</b> 5	Edgartown,	•	44 7	8	67	4	-	8	1	13
6	Gosnold,	:	4	_	11 4	_		1	_	2 3
7	Tisbury,	•	74	4	98	16	-	15	-	31
8	ESSEX.		2,680	458	2,977	1,047	316	420	56	1,329
9 10	Amesbury,	:	62 174	4 29	86 237	19 92	10 21	8 35	$\frac{2}{2}$	33 88
$\frac{11}{12}$	Beverly,	٠	101	23	115	54	12	20	4	62
13	Boxford,	:	88 75	18 12	95 81	43 28	13 5	5 1	4 2	$\frac{46}{36}$
14 15	Danvers,	٠	136 76	22 5	147 60	50 8	29	$\frac{32}{12}$	1	61
16	Georgetown,	:	62	5	66	45	18	10	-	$\frac{42}{26}$
17 18	GLOUCESTER,	٠	52 54	4 2	50 51	10 27	6	7 9	2	$\frac{18}{20}$
19	Hamilton,	:	78	12	83	34	5	17	6	47
20 21	Ilaverhill,	:	152 157	48 26	162 178	44 54	13 19	18 29	1 5	77 97
22	LAWRENCE,	•	29	6	35	17	4	2	- 1	10
23 24	Lynnfield,	:	12 38	3 15	15 44	6 16	3 5	2 9	1	$\begin{smallmatrix} 4\\16\end{smallmatrix}$
$\frac{25}{26}$	Manchester,	.	21	3	24	10	6	2	-	16
27 28	Marblehead,		59 41	13 2	58 52	20 15	17	20 3	1	$\frac{20}{19}$
28	Methuen,		168	27	253	113	21	21	-	82
29 30	Middleton,		51	12	53	14	4	10	3	11 1
$\frac{31}{32}$	Newbury,	$\cdot$	144 80	30 4	150 71	24 18	6	10	3	60
- 33	North Andover,		112	14	141	56	$\frac{6}{22}$	28	5	$\frac{32}{75}$
34 35	Peabody,		153 22	39 1	131 28	27 5	22 1	24 12	2 1	56 7
36	Rowley,	$ \cdot $	70	9	77	33	3	13	1	31
37 38	Salem,	:	28 70	10 4	34 87	$\frac{15}{20}$	9	5 4	1 3	15 51
39	Sangus,		38	10	37	13	7	6	-	17
40	Swampscott,	:	17 73	3 11	18 71	6 43	5 12	6 8	3	9· 35
42 43	Wenham,	•	70	12	61	28	3	11	1	28
40	West Newbury,		114	20	126	39	5	17	2	81
44	FRANKLIN.		2,333	816	2,775	636	321	268	77	1,515
45 46	Ashfield,		108 95	36 40	103 98	16 39	21 10	8 12	9 2	83 55
47	Buckland,	.	66	53	95	4	15	2	4	48
48 49	Charlemont,	:	81 106	59 29	106 146	6 15	23 8	5 9	1 8	64 93
50 51	Conway,		97 235	25 159	$\frac{106}{264}$	30	25	19	3 10	$\frac{86}{142}$
52	Erving,		30	4	30	37 4	48 1	74	10	13
53 54	Gill,	:	96 117	35 79	99 126	27 28	21 26	14 17	7	$\frac{51}{92}$
55	Hawley,		69	18	75	11	8	2	-	55
56 57	Heath,		63 96	12 29	97 110	23 27	5	4	1_	67 43
58	Leyden,	$ \cdot $	59	33	75	9	9	2	1	48
59 60	Monroe,	:	10 119	43	25 133	$\frac{2}{21}$	11	1 25	- 5	$\frac{14}{62}$
$\frac{61}{62}$	New Salem,		73	13	98	24	2	$\begin{smallmatrix}2\\24\end{smallmatrix}$	5 2	34
63	Northfield,	:	237 95	46 8	209 117	57 37	18 4	24 5	3	$\frac{102}{64}$
64 65	Rowe,	.	42	6 36	75 97	12 28	5 21	-6	3 2	54 64
66	Shutesbury,		75 36	3	54	15	- 1	- 1	- 1	15
67 68	Sunderland,		114 45	13 11	146 86	71 20	17 3	20	3 3	64 31
69	Wendell,		50	17	60	17	- 1	4	1	14
70	Whately,		119	9	140	58	15	11	2	57
71	HAMPDEN.		2,136	957	2,583	1,075	301	337	48	1,233
72 73	Agawam,		234 70	76 12	252 136	133 63	46	47 11	3 5	11 <b>6</b> 84
				1.0		- 55		**		

		Num	век				VALUE		Value of all	
Mannre spreaders	Mowing machines	Plows	Reaping machines	Seed sowers	Thresh- ing machines	Carts, wag- ons, har- nesses, etc.	Implements	Other machines	Machines, Implements, etc.	
2	103	283	-	11	3	\$27,791	\$2,119	\$189	\$37,866	1
2 - 7 - 7 - 7 - 7	32 8 16 - 4 43	69 22 61 13 11 107	1111	2 2 3 - 4	2 1	4,752 3,008 6,778 570 445 12,238	422 220 537 89 25 826	25 164	7,184 3,787 9,140 820 869 16,066	2 3 4 5 6 7
97	1,435	5,677	7	595	18	\$509,514	\$47,830	\$8,658	\$740,025	8
4 8 4 6 6 12 1 2 7 3 2 1 2 2 - 4 1 1 1 2 7 - 1 1 3 1 2 7 - 1 3 1 2	37 108 57 57 34 44 20 20 56 74 70 17 12 24 26 18 3 64 31 90 59 17 17 17 17 17 18 18 18 18 18 18 18 18 18 18 18 18 18	116 465 208 108 108 155 283 133 146 126 118 305 123 80 62 380 111 3 288 130 273 273 273 273 273 273 273 273 273 273	1 2 2	111 34 23 14 10 10 11 14 11 12 17 16 6 7 13 6 6 82 2 7 13 2 7 13 6 6 6 17 7 7 7 7 7 7 7 7 7 7 7 7 7 7 7	1 1 - 1 1 - 1 1 - 1 1 - 1 1 - 1 1 - 1 1 - 1 1 - 1 1 - 1 1 - 1 1 1 - 1 1 1 - 1 1 1 - 1	8,520 34,714 26,190 17,418 10,358 25,352 21,553 9,556 19,660 5,434 13,197 18,154 4,190 2,885 8,715 6,645 11,345 3,855 5,239 27,715 12,237 20,624 31,521 13,623 5,435 12,251	604 4,254 1,699 1,679 1,495 2,204 2,192 2,217 2,478 961 1,154 1,762 2,193 2,193 2,193 619 619 617 635 534 661 677 6,538 1,394 1,644 1,261 1,361	60 1,565 257 70 400 230 316 146 135 5 147 190 422 26 8 68 68 787 80 - - 591 110 76 754 30 126 80 107 80 107 87 80 107 80 107 80 107 80 80 80 80 80 80 80 80 80 80 80 80 80	13,546 53,955 55,479 26,080 16,879 37,534 29,471 14,318 25,912 8,275 29,478 48,513 6,558 4,632 12,349 9,096 17,416 6,778 44,569 8,607 1,160 40,510 17,565 30,532 42,481 10,111 18,090 8,536 13,568 5,118 21,195 17,009 30,085	9 10 11 12 13 14 15 16 17 19 20 22 24 25 26 27 28 29 29 30 31 35 36 37 38 40 40 41 42 42 43 44 44 44 44 44 44 44 44 44 44 44 44
40	1,814	4,122	17	155	31	\$378,004	\$39,346	\$5,490	\$586,283	41
21144-3551-3551-3551-3551-3551-3551-3551-	116 60 70 75 113 100 163 68 98 68 79 57 54 49 82 68 49 82 122 66 49 82 12 12 12 17 16 17	161 164 142 149 206 206 168 301 148 164 192 112 135 111 220 83 111 248 83 131 149 149 166 161	3 3 1 1 1 1 1 1 1 1 1 1 1 1 1 1 1 1 1 1	3 7 5 1 3 4 4 3 2 1 4 4 13 5 5 2 7 7 4 1 5 5	111166 - 1188	20,407 20,500 13,551 15,552 20,245 15,566 35,908 1,820 14,722 22,144 12,873 11,952 8,931 14,952 18,151 14,955 26,222 8,930 16,827 6,214 12,716 7,135 5,952 14,925	2,340 1,779 1,245 1,753 1,953 1,953 1,958 1,233 1,759 1,024 1,297 1,039 1,180 2,955 2,055 3,66 3,050 983 1,752 888 2,174 1,512 536 3,787	195 48 82 167 1566 71 1,036 251 234 136 310 804 43 216 412 149 99 160 18 18 18 19 403	30,928 28,374 20,549 25,181 30,798 25,559 25,559 35,567 18,621 19,968 17,033 14,774 4,650 27,692 11,603 27,692 11,603 27,618 8,666 92,036 12,769 21,618 8,066 92,03	45 46 47 48 49 50 51 52 53 54 55 56 60 61 62 66 67 69 70
36	1,320	4,771	44	200	23	\$396,276	\$41,855	\$12,089	\$592,063	71
3 1	121 74	366 245	3 -	$\frac{21}{7}$	3 -	40,565 20,116	1,977 2,314	713 3,772	58,061 32,863	72 73

_					Nux	IBER			
	Counties, Cities, and Towns.	Cultiva- tors	Feed cutters	Harrows	Hay cutters	IIay tedders	Horse hoes	Horse powers	Horse rakes
	HAMPDEN - Con.								
1 2 3 4	Brimfield,	106 48 134 45	18 21 56 63	125 75 140 122	54 29 79 21	7 1 19 4	19 3 16 3	1 4	71 46 47 60
5 6 7 8	Hampden,	79 26 74 128	71 10 45 103	82 31 80 140	28 19 20 25	9 - 7 31	7 5 5 32	3 - 2 1	40 20 34 90
9 10 11 12 13	Ludiow, Monson, Montgomery, Palmer, Russell,	161 100 22 •111 14	8 44 5 53 15	157 140 41 128 39	99 59 22 65 13	28 17 - 10 2	16 12 4 10	2 3 - 3	67 81 14 53 16
14 15 16 17 18	Southwick,	114 161 19 21	13 114 11 8	145 148 33 27	84 21 15 24	19 8 2 1	17 31 2	3 1 -	67 41 25 11
19 20	Westfield,	215 141 113	31 94 8 <b>6</b>	264 141 137	159 28 15	42 26 17	51 24 22	6 8 3	124 64 62
21	HAMPSHIRE.	2,522	807	2,890	862	436	263	39	1,597
22 23 24 25 26	Amherst,	236 261 71 57 109	125 178 11 10 46	280 260 111 76 124	39 113 27 11 22	58 22 7 8 27	20 39 2 2 26	2 1 3 - 1	149 136 66 60 72
27 28 29 30	Enfield,	61 47 130 54	17 7 17 16	75 58 144 67	28 13 79 16	13 1 45 3	6 1 7 1	3 2 1	47 28 80 24
31 32 33 34 35	Hadley,	252 203 54 36 184	27 71 21 7 36	270 188 73 54 234	99 48 31 30 56	40 39 5 4 47	28 23 2 3 18	$egin{array}{c} 1 \\ 2 \\ 2 \\ 1 \\ 1 \end{array}$	142 83 43 35 114
36 37 38 39	Pelham,	62 37 48 126	19 8 10 57	78 62 52 140	27 6 13 23	1 3 - 33	4 2 2 35	1 2 - 5	37 48 28 70
40 41 42 43 44	South Hadley,	120 153 55 85 81	12 93 4 8 7	137 134 68 96 109	62 31 27 14 47	41 10 8 17 4	15 18 4 2 3	3 1 2 1 4	78 77 41 55 84
45	MIDDLESEX.	4,502	891	5,519	1,950	548	537	108	2,121
46 47 48	Acton,	104 90 106	19 6 18	188 51 157	57 35 32	12 1 10	26 11 9	5 1 4	71 4 59
49 50 51 52	Ashland,	65 34 92 80	37 7 19 11	77 46 103 80	27 27 45 27	3 - 15 15	8 5 14 10	1 1 -	21 18 42 26
53 54 55 56 57	Billerica,	141 41 49 4 61	23 13 7 2 6	161 75 59 3 86	$\begin{array}{c} 41 \\ 15 \\ 24 \\ 2 \\ 21 \end{array}$	12 6 8 1 2	11 15 16 - 7	1 - 1 4	54 33 30 1 31
58 59 60	Carlisle,	122 201 120 60	23 28 10 13	159 205 160 97	50 44 50 24	5 38 27 8	15 17 7 8	6 6 1 2	55 106 83 33
$62 \\ 63 \\ 64 \\ 65$	Everett,	23 170 162 87	2 49 17 10	19 217 196 124	10 79 102 73	3 24 26 8	3 24 24 5	5 8 1	9 88 98 31
66 67 68 69	Hopkinton, Hudson, Lexington, Lincoln,	90 57 138 113	65 11 28 10 23	111 78 188 141 161	34 28 37 20 40	6 9 29 15 16	2 8 6 14 22	3 6 2 5	26 24 62 51 78
70 71 72 73 74	Littleton,	110 68 6 150 31	23 38 2 26 5	161 87 10 170 35	17 5 70 14	6 1 21 7	2 - 12 7	3	25 4 73 19
75	Medford,	18	16	30	9	5	3	2	9

#### PROPERTY BY NAME.

		Num	BER				VALUE		Value of all	
Manure spreaders	Mowing machines	Plows	Reaping machines	Seed sowers	Thresh- ing maclunes	Carts, wag- ons, har- nesses, etc.	Implements	Other machines	Machines, Implements, etc.	
3 	72 49 56 47 45 20 38 90 17 62 19 80 52 20 16 125 64 78	270 153 214 183 80 209 275 246 60 255 76 59 484 257	3 	7 22 23 4 4 1 1 7 1 1 5 8 8 8 1 1 1 2 2 3 3 3 1 1 1 5 5 0 6 6	1 2 2 2 1 1 2 1 4 4 8 2	\$17,266 12,816 20,623 18,644 10,930 4,347 14,115 19,765 26,168 19,138 7,033 16,336 5,163 14,604 20,954 4,663 51,457 25,450 21,638	\$0.444 0.953 1.889 2.819 1.605 771 974 1.747 2.146 2.722 480 1.026 452 988 2.903 2.003 2.003 2.003 2.003 2.156 2.215	\$251 108 704 105 96 71 86 219 278 26 278 26 278 279 1 2,791 8 555 1,395 488	\$27,504 29,737 31,561 29,757 18,960 6,868 20,700 31,328 35,874 20,333 9,082 26,064 7,349 22,516 31,084 6,921 6,921 6,922 70,546 81,530 81,690	1 2 3 4 4 5 6 6 7 7 8 9 10 11 12 13 14 15 16 17 18 19 20
38	1,761	4,494	16	114	14	\$382,934	\$43,405	\$5,868	\$596,140	21
23 3 1 1 3 3 3 1 2 1 6 6 3 1 2 6 6 1 1 1 1 2 2 3 3 1 1 1 1 1 1 2 3 3 1 1 1 1	161 161 161 67 60 60 48 82 43 146 146 94 53 36 110 49 94 73 108 42 54 87	382 520 168 106 204 144 85 249 243 129 95 139 149 291 119 290 116 290 118 118	1 1 6 2 2 3 3 3 7 7 7 1 1 1 1 1 1 1 1 1 1 1 1 1 1	16 8 - 22 15 4 1 2 5 5 7 7 1 2 13 1 1 4 1 8 9 2 2 2 2 4	1 1	21,834 40,045 23,484 9,945 12,503 10,557 5,920 20,025 8,638 20,578 17,901 13,049 7,570 10,803 7,108 7,641 18,082 23,241 18,985 16,619 11,839 12,312	2,978 8,792 10,012 275 1,207 604 4,444 731 053 2,326 8,78 1,253 8,78 1,253 8,78 1,253 1,124 141 742 1,758 1,309 1,002 1,100 1,100 1,567	544 480 60 62 225 50 209 209 40 42 487 414 26 90 1,712 46 10 25 363	40, 031 58,925 59,504 14,699 22,442 15,870 13,205 29,680 12,231 55,278 29,721 19,097 11,003 44,230 14,230 16,866 30,669 34,269 28,407 18,364 20,965	22 23 24 25 26 26 27 28 33 34 35 36 36 37 38 40 41 42 43 44
155	2,464	10,994	18	739	14	\$875,154	\$86,598	\$17,961	\$1,263,612	45
4 13 1 -1 5 -5 -0 0 10 12 0 0 11 11 4 4 5 5 6 6 -7 -7 -7 -7 -7 -7 -7 -7 -7 -7 -7 -7 -7	76 44 74 30 23 52 27 66 34 105 105 105 105 105 105 105 105 105 105	343 287 291 167 81 185 185 308 124 9 195 287 494 49 49 382 372 372 131 267 147 397 147 397 147 398 499 499 499 499 582 372 491 147 397 147 398 499 499 499 499 499 499 499 499 499 4	1	10 67 9 4 15 16 16 22 26 15 15 28 15 15 16 15 28 15 16 3 3 16 3 16 3 17 18 18 18 18 18 18 18 18 18 18 18 18 18	1 1 2 2 1 1 1 1 1 1 1 1 1 1 1 1 1 1 1 1	19,725 91,263 19,403 19,403 19,403 19,403 14,160 24,300 27,302 7,915 12,635 2,390 10,070 17,893 35,596 20,118 8,765 4,420 23,744 11,994 10,735 11,167 8,428 37,506 27,618 16,714 15,333 28,595 24,157 4,740 8,290	2,136 3,552 1,416 1,444 705 1,433 2,705 4,166 644 824 155 707 1,001 1,945 2,128 1,025 1,030 3,253 1,030 1,136	108 0,050 60 338 45 353 16 055 5 12 57 162 555 10 172 700 47 410 314 2,187 450 243 3 15 1,117 101 85	29,619 47,518 47,541 14,993 11,055 20,997 42,459 40,829 12,682 17,247 2,918 14,291 25,945 51,411 64,717 14,655 6,058 40,896 14,696 14,696 14,696 14,697 26,218 4,682 20,218 4,682 20,218 4,682 7,627 10,668	46 477 497 497 497 497 497 497 497 497 497

					NUX	BER			
	COUNTIES, CITIES, AND TOWNS.	Cultiva- tors	Feed cutters	Harrows	Hay cutters	Hay tedders	Horse hoes	Horse powers	Horse rakes
1 2 3 4 5 6 7 8 9	MHDDLESEX — Con.  Meirose,	14 72 81 49 99 60 113 61 13 25	1 7 32 3 9 4 25 18 3 15	21 82 104 49 158 69 151 99 35	53 51 32 39 32 89 65 3	3 8 19 2 7 7 16 5	3 19 7 4 4 11 13 2	1 1 1 2 5 - 3 1	4 29 34 23 73 11 69 43 2
11 12 13 14 15 16 17 18 19 20 21 22 23 24	Stow, Sudbury, Tewksbury, Townsend, Tyngsborough, Wakefield, WaltHAM, Watertown, Wayland, Westford, Weston, Wilmington, Winchester, Woburn,	103 142 145 102 63 87 96 29 98 154 152 71 54	30 45 30 9 8 3 22 6 3 23 9 2 28 12	124 207 158 131 90 29 116 22 103 104 179 69 55	30 29 52 65 29 18 39 6 19 64 77 46 12 38	19 12 13 6 1 4 22 6 10 12 22 4 2 3	14 38 18 13 6 1 15 6 4 14 16 7 3 8	3 3 3 2 2 - 1 - 2	61 88 60 24 26 10 46 11 50 67 62 15 5 32
25	NANTUCKET.	53	6	62	14	3	9	2	45
26	Nautucket,	53	6	62	14	3	9	2	45
27	NORFOLK.	1,529	383	1,914	809	205	209	41	902
25 29 30 31 32 33 34 35 36 37 38 39 40 41 42 43 44 45 46 47 48 49 50 50 50 50 50 50 50 50 50 50 50 50 50	Bellingham, Braintree, Brookline, Canton, Cohasset, Dedham, Dover, Foxborough, Franklin, Holbrook, Hyde Park, Medfield, Medway, Millis, Milton, Needham, Norfolk, Norwood, Quincy, Randolph, Sharon. Stoughton, Welesley, Weymouth, Wrentham,	1,529 92 34 40 72 61 135 6 6 63 62 51 55 83 77 34 42 25 56 34 92 92 169	13 12 3 8 9 21 20 15 1 1 1 20 20 6 6 6 11 9 22 31 12 20 6 21 20 20 20 20 20 20 20 20 20 20 20 20 20	104 555 255 500 433 1133 899 79 1566 21 77 80 87 777 86 94 99 90 51 51 31 31 31 31 31 31 31 31 31 31 31 31 31	35 8 13 28 9 52 53 25 25 36 4 4 32 21 22 21 22 26 17 17 22 35 35 36 43 31 21 21 22 34 35 36 36 36 36 36 36 36 36 36 36 36 36 36	13 6 8 9 32 7 4 7 7 2 - 3 4 6 19 12 5 1 14 12 2 3 7 7 10 13 6	11 9 10 5 8 14 6 9 23 3 1 10 7 7 6 6 7 5 6 4 12 1 1 6 6 7 7 1 6 1 1 1 1 1 1 1 1 1 1 1 1	5122 - 23 <b>14 1</b> 112122 12213223	29 27 12 33 17 56 45 206 4 2 2 46 27 33 32 29 36 26 16 17 18 17 18 17 20 23 36 66 66 66 66 66 67 67 67 68 68 68 68 68 68 68 68 68 68 68 68 68
54	PLYMOUTH.	1,490	240	1,619	320	168	<b>24</b> 3	18	698
55 56 57 58 59 60 62 63 64 65 66 67 69 70	Abington, Bridgewater, Brockron, Carver, Duxbury. East Bridgewater, Halifax. Hanover, Hanson, Hingham. Hull, Kingston. Lakeville, Marion, Marshtield, Mattapoisett, Middleborough, Pembroke,	29 91 54 51 51 48 43 35 46 29 98 47 64 248 52	4 23 22 2 6 6 14 5 5 7 9 14 11 16 10 15 5 3 16	30 113 82 22 29 70 48 37 44 49 2 2 55 93 4 111 62 255 33	12 33 12 6 12 14 21 5 13 17 4 4 14 12 - 25 2 18	6 10 17 - 6 4 1 1 15 6 10 2 2 2 2 2 2 2 - 14 3 3 7 7 1	6 11 17 5 6 8 8 4 4 8 3 13 1 11 16 - 20 5 18 5 5	4 -3 31 5 5 11	9 56 46 45 5 32 28 16 23 32 22 19 39 46 25 75 8 15

#### PROPERTY BY NAME.

		NUS	IBER				VALUE		Value of all	
Manure spreaders	Mowing machines	Plows	Reaping machines	Seed sowers	Thresh- ing machines	Carts, wag- ons, har- nesses, etc.	Implements	Other machines	Machines, Implements etc.	
1 1 1 1 6 6 2 2 1 10 3 3 3 - 2 3 1 10 10 10 11 10 11 10 11 10 11 10 10 1	3 31 39 25 92 62 50 3 12 98 67 44 40 17 52 85 76 16 18	33 162 198 145 343 116 305 203 34 62 242 354 354 375 136 67 192 378 227 163 115 115	1 1 1 1	3 79 10 4 4 13 10 14 14 9 7 7 27 47 13 5 5 18 13 4 18 18 19 19 19 19 19 19 19 19 19 19 19 19 19	1	\$2,095 7,539 15,889 15,294 15,796 15,772 3,180 7,880 14,996 40,655 29,099 13,982 8,591 15,424 19,888 7,725 12,989 28,355 25,035 15,006 15,006 15,003 16,933 16,570	\$237 1,126 2,087 1,279 1,579 2,209 1,711 311 609 3,195 2,026 2,359 2,359 1,372 2,686 400 1,468 2,760 1,754 401 1,468 2,760 1,754 401 1,754 401 1,754 403 1,754 403 1,754 404 1,756	\$380 5 70 116 21 10 138 - 235 255 34 124 35 35 15 255 10 388 15 25 10 388 11 20 20 20 20 20 20 20 20 20 20	\$4,564 12,675 24,975 16,174 24,775 20,275 20,275 20,275 4,488 10,965 24,656 52,650 40,174 21,112 11,112 12,218 20,277 88,446 31,852 20,277 88,446 20,277 20,	1 2 3 4 4 5 5 6 7 7 9 10 11 12 13 15 17 18 12 12 12 22 24
-	34 34	76 76	-	10 10	1	\$8,205 8,205	\$641 641	\$129 129	\$12,906 12,906	25 26
48	851	3,560	4	240	4	\$282,673	\$25,853	\$4,548	\$416,122	27
2 6 3 1 5 1 1 4 4 2 2 2 1 1 3 3 4 1 3 3	34 25 18 37 20 59 47 31 57 3 3 43 29 40 33 33 27 26 27 26 27 28 29 20 21 21 22 23 23 23 23 24 27 28 28 29 20 20 21 21 21 21 21 21 21 21 21 21 21 21 21	187 97 75 105 103 248 441 161 133 32 159 141 121 152 179 121 86 90 113 125 209 125 209 125 330	1	7 8 10 6 6 9 16 6 21 2 2 2 2 6 6 11 6 8 15 5 5 5 10 5 6 8 12 14	1 1 1 1 1 1 1 1 1 1 1 1 1 1 1	14,098 9,610 8,320 8,750 7,226 22,225 15,112 9,568 700 9,649 5,990 6,050 14,103 15,155 13,672 9,347 6,615 11,649 31,939	1,586 807 348 867 492 2,202 1,133 1,045 1,698 270 15 698 792 609 330 896 1,959 721 962 1,320 714 795 1,702 1,702 2,146	10 145 35 78 33 660 366 41 208 10 50 15 362 100 - 208 414 155 - 210 206 10 733	19,048 13,052 10,558 12,555 11,002 22,068 22,244 13,959 21,940 3,999 1,287 14,551 10,003 11,395 20,105 20,428 15,419 12,214 18,425 18,723 10,412 10,002 18,021 16,437 17,571 42,010	28 29 30 30 31 32 33 34 35 56 66 67 38 40 41 42 43 44 45 50 51 52 53
45	859	3,359	5	193	6	\$247,258	\$28,127	\$4,657	\$078,221	54
1 8 8 1 1 1 1 1 1 2 2 1 1 3 3 2 2 1 7 7 1	14 61 65 12 42 42 25 25 22 18 32 24 40 24 40 33 103 26	66 226 156 87 121 118 91 116 107 14 91 191 206 111 493 116	1	3 21 14 2 7 5 8 8 3 1 11 - 8 5 - 1 11 - 13 - 14 - 15 - 16 - 16 - 17 - 17 - 18 - 18 - 18 - 18 - 18 - 18	1	5,469 10,040 11,549 8,645 10,000 7,555 5,295 9,896 7,715 6,940 9,507 12,203 3,025 14,023 10,448 36,339 8,249	703 1,272 1,921 611 1,339 615 818 1,222 1,691 926 10 948 641 1,089 1,742 339 2,017 1,301	155 55 78 20 239 ———————————————————————————————————	8,200 17,206 21,179 10,710 16,011 11,103 8,233 15,726 11,7-7 12,243 889 13,120 17,244 4,316 23,308 13,901 50,729 12,438	555 57 58 59 60 61 62 63 64 65 67 70 71

Correspond Com					NU	IBER			
COUNTIES, CITI TOWNS.		Cultiva- tors	Feed cutters	Harrows	Hay cutters	Hay tedders	lIorse hoes	llorse powers	Horse rakes
PLYMOUTH	- Con.								
1 Plymouth, 2 Plymouth, 3 Plympton, 3 Rochester, 4 Rockland, 5 Sciluate, 6 South Abington, 7 South Scituate, 8 Wareham, 9 West Bridgewater		39 43 99 10 88 27 53 11 36	6 2 5 6 14 5 3 2 7	48 57 96 13 90 28 54 13	5 9 5 16 10 21 2	9 2 3 14 5 6 - 12	8 6 4 1 28 7 10 3	1 2	31 18 34 6 42 11 33 5 38
10 SUFFOL	к.	130	52	139	31	18	15	2	44
11 Boston,		77 3 29 21	39 1 6 6	90 3 29 17	15 1 6 9	9 1 8 -	$\frac{6}{7}$	2 -	$\begin{array}{c} 21 \\ 2 \\ 16 \\ 5 \end{array}$
15 WORCEST	ER.	5,457	1,388	7,324	2,597	683	822	148	3,457
Ashburnham, Athol, Barre, Barre, Barre, Botton, Brockfield, Clinton, Clinton, Clinton, Donglas, Donglas, Donglas, Donglas, Andron, Gardner, Grafton, Gardner, Grafton, Hardwick, Harvard, Ha		54 64 64 80 147 95 81 135 82 90 158 21 41 72 93 160 125 87 124 125 87 124 135 87 125 87 124 135 83 162 49 163 163 163 163 163 163 163 163 163 163	12 26 14 15 14 15 16 16 17 17 18 16 17 18 17 18 18 16 18 18 18 18 18 18 18 18 18 18 18 18 18	155 115 115 111 225 108 83 171 110 111 208 23 65 76 125 200 77 197 191 115 164 153 178 199 175 191 191 191 191 191 191 191 191 191 19	30 30 30 30 30 15 68 48 46 42 37 61 53 53 53 53 53 53 53 54 61 55 61 52 53 54 61 61 61 62 63 63 64 64 64 65 66 67 68 69 69 69 69 69 69 69 69 69 69	4 4 4 7 17 14 13 18 11 9 1 1 1 1 1 1 1 1 1 1 1 1 1 1 1 1	5 6 23 23 16 25 25 25 25 25 26 27 11 12 25 25 8 8 8 24 6 6 8 8 8 27 17 12 11 11 10 15 20 27 23 17 17 6 12 29 9 17 17 6 12 9 9 9 17 17 12 11 11 12 20 27 23 23 23 24 25 25 25 25 25 25 25 25 25 25 25 25 25	14-9-24213-2-123628-332-3-111-2-1412254-2554553321252412449	40 36 41 110 420 66 43 153 153 153 153 153 153 153 153 153 15

		ХU	1B1.R				VALUE		Value of all	
Manure spreaders	Mowing machines	Plows	Reaping machines	Seed sowers	Thresh- ing machines	Carts, wag- ons, har- nesses, etc.	Implements	Other machines	Machines, Implements, etc.	
1 3 2 2 - 1 5	39 23 41 7 48 16 39 6	93 91 174 24 181 72 145 23 120	1 1	12 3 6 1 9 3 7 2 15	1 -	\$5,502 7,417 12,520 \$29 14,183 4,657 7,220 4,975 8,681	\$727 1,065 795 579 927 585 1,233 2,260 1,511	\$118 105 170 - 70 87 113 - 1,908	\$12,018 10,075 18,013 2,364 20,284 7,205 12,004 7,813 17,782	123446149
2	54	324	-	50	-	\$39,822	\$2,700	\$51	\$50,613	19
2 -	38 3 11 2	$\begin{array}{c} 201 \\ 12 \\ 70 \\ 41 \end{array}$	-	$\begin{array}{c} 26 \\ 1 \\ 21 \\ 2 \end{array}$	= = =	20,162 2,610 12,555 4,495	1,460 30 792 418	10 35 6	26,349 2,895 15,824 5,545	11 12 13 11
157	3,758	14,775	31	575	70	\$~64.010	\$105,760	\$16,349	\$1,068,162	15
1 2 2 7 7 4 3 5 5 6 1 1 1 3 2 2 3 3 3 3 3 3 3 3 3 3 3 3 3 3	58 57 45 116 51 51 52 53 71 53 74 145 52 78 103 65 69 745 65 69 745 65 69 745 75 76 77 77 77 77 77 77 77 77 77	241 255 168 499 216 217 228 246 518 134 240 241 241 241 241 242 243 244 244 244 244 244 244	1 1 1 1 1 1 1 1 1 1 1 1 1 1 1 1 1 1 1 1	25 8 11 115 120 14 8 13 11 6 9 14 10 27 6 8 3 11 6 9 14 10 18 11 8 9 8 8 6 14 8 2 2 3 7 2 6 15 12 12 12 12 12 12 12 12 12 12 12 12 12	2	10,000 12,240 12,240 12,240 12,240 12,240 12,240 12,1455 1,050 13,553 15,543 15,543 15,543 15,543 15,543 15,543 16,745 16,755 16,755 16,755 17,750 11,250 11,774 15,555 17,750 11,250 11,750 11,250 11,750 11,250 11,750 11,250 11,750 11,250 11,750 11,250 11,750 11,250 11,750 11,250 11,750 11,250 11,555 11,250 11,555 11,250 11,555 11,250 11,555 11	1.114 1.595 1.546 5.154 1.656 1.646 1.656 2.668 2.668 2.622 7.85 2.680 2.644 1.209 2.455 2.680 2.655 2.655 2.674 2.248 2.655 2.655 2.674 2.248 2.655 2.655 2.674 2.248 2.655 2.655 2.674 2.248 2.655 2.674 2.248 2.655 2.674 2.1480 2.251 2.50 2.251 2.50 2.251 2.50 2.251 2.50 2.251 2.50 2.251 2.50 2.251 2.50 2.251 2.50 2.251 2.50 2.251 2.251 2.250 2.251 2.250 2.251 2.250 2.251 2.250 2.2	50 26 205 537 873 183 40 235 500 788 3 484 746 15 70 28 351 28 351 28 60 61 62 60 63 64 63 64 65 66 66 67 68 69 60 60 61 61 63 64 65 66 66 67 68 69 60 60 60 60 60 60 60 60 60 60	19,797 18,511 19,451 20,447 21,249 11,445 22,266 35,612 43,752 10,607 11,758 26,521 20,173 13,893 29,896 44,161 20,200 44,164 20,478 20,570 12,294 21,445 18,500 12,294 21,445 18,500 12,294 12,455 18,500 12,294 11,103 20,500 12,294 11,103 20,012 20,105 11,105 20,012 20,105 11,105 20,013 11,105 20,014 12,523 11,105 20,014 12,524 11,105 20,014 12,525 11,105 20,014 12,521 11,105 20,014 12,521 11,105 20,014 12,521 11,105 20,014 12,521 11,105 20,014 12,521 11,105 20,014 12,521 11,105 20,014 12,521 11,105 20,014 12,521 11,105 20,014 11,105 20,014 11,105 20,014 11,105 21,174 11,105 21	161779915285555555555555555555555555555555555

#### RECAPITULATION.

									NU	IBER			
	THE AND (	STAT				Cultiva- tors	Feed cutters	Harrows	Hay cutters	Hay tedders	Horse hoes	Horse powers	Horse rakes
1	THE	THE STATE.					7,286	33,870	11,016	3,513	4,113	719	16,398
2	Barnstable,					541	52	530	92	10	23	3	148
3	Berkshire,					2,187	825	3,082	1,079	220	691	142	1,973
4	Bristol, .					2,528	392	2,192	475	284	241	34	1,242
5	Dukes, .					197	19	264	29	-	35	1	94
6	Essex, .					2,680	458	2,977	1,047	316	420	56	1,329
7	Franklin, .					2,333	816	2,775	636	321	268	77	1,515
8	Hampden,					2,136	957	2,583	1,075	301	337	48	1,233
9	Hampshire,					2,522	807	2,890	862	436	263	39	1,597
10	Middlesex,					4,502	891	5,519	1,950	548	537	108	2,121
1	Nantucket,			٠		53	6	62	14	3	9	2	45
2	Norfolk, .		•	•	•	1,529	383	1,914	809	205	209	41	902
13	Plymouth,		•	•	٠	1,490	240	1,619	320	168	243	18	698
14	Suffolk,		•	•	٠	130	52	139	31	18	15	2	44
15	Worcester,			٠		5,457	1,388	7,324	2,597	683	822	148	3,457

#### DOMESTIC ANIMALS, ETC.

[The domestic animals, etc., given as "other animals" in the presentation of Products and Property by Towns, pages 1-565, are distributed under their proper details in this table.]

	Counties, Cities, and Towns.	Bulls	Calves	Heifers	Milch Cows	Oxen	Steers	Asses	Colts	Horses	Mules	Ducks	Geese
1	BARNSTABLE.	74	458	475	1,725	68	99	1	30	1,026	2	671	32
2	Barnstable,	15	87	105	338	16	30		9	203	_	86	11
$\bar{3}$	Bourne,	3	39	16	67	2	3	_	2	51	2	3	-
4	Brewster,	-	-	11	14	1	-	_	-	10	-	-	_
ð	Chatham,	1	3	26	60	-	6	-	-	31	-	-	-
6	Dennis,	-	1	36	72	9		-	_	37	-		-
7	Eastham,	.7	43	30	136	1	15	1	1	68	-	73	-
8	Falmouth,	10	54 12	46 23	223 107	22	9	1 -	5 5	139 95	-	41 39	~
10	Mashpee,	1	5	23	10,	_		_	-	10		59	-
11	Orleans,	10	98	94	225	-	31	_	2	144		236	19
12	Provincetown.	2	- 20	1	34	_	-		-	10	_		-
13	Sandwich,	10	74	21	190	16	5	-	2	89	-	6	_
14	Truro,	5	21	26	116	-	-	-	_	65	-	29	-
15	Wellifeet,	6	18	25	89	-	-		1	54	-	153	2
16	Yarmouth,	1	3	12	44	1	-	-	3	20	-	-	-
17	BERKSHIRE.	935	6,742	5,064	18,810	1,005	1,734	2	1,208	6,274	20	1,554	629
18	Adams,	29	161	178	611	8	7	_	25	140	_	10	3
19	Alford,	13	71	97	250	2	2	_	25	107	-	6	2
20	Becket,	24	259	216	453	121	176	- 1	38	143	1	62	20
21	Cheshire,	28	176	150	864	12	21	-	99	158	-	131	26
22	Clarksburg,	8	53	37	255	2	11	-	10	65	-	16	2
23	Dalton,	25	142	96	380	8	25	-	31	127 379	-1	150	36 13
$\frac{24}{25}$	Egremont, Florida,	26 17	180 142	104 102	524 279	16 22	4 54	_	36 21	102	2	9	11
$\frac{25}{26}$	Great Barrington,	77	903	215	1,233	62	70	-	47	421			40
27	Hancock,	36	158	121	382	6	31	_	28	138		73	46
28	Hinsdale,	32	268	176	524	38	81	_	50	163	_	40	19
29	Lanesborough, .	38	241	207	814	16	31	-	33	204	4	101	10
30	Lee,	35	211	154	583	38	46	-	114	284	-	59	5
31	Lenox,	26	198	103	569	21	28	2	46	228	-	95	6
32	Monterey,	20	165	171	442	24	31	-	31	154	-!	17	32
33	Mount Washington,	9	43	31	101	4		-	2 15	51 52	-	21	-
34	New Ashford, .	6 64	39 367	46 230	$151 \\ 1,532$	4 56	5 17	-	40	376	_	124	104
35 36	New Marlborough, . North Adams,	14	130	230 76	1,552	14	2		10	137	-	13	9
37	Otis,	18	144	183	310	86	132	[	25	118	1	47	4
38	Peru.	18	170	121	317	33	75	-	20	123		ii	_
39	Pittsfield.	56	361	293	1,125	28	195	- 1	86	487	-	159	57
40	Richmond,	13	151	113	371	8	22		23	178	-	11	52
41	Sandisfield,	46	324	244	715	137	139	-	51	192	-	26	18
42	Savov,	27	144	161	576	33	27	-	26	156	-	11	-

#### RECAPITULATION.

	Value of all		VALUE		1	Number							
	Machines, Implements, etc.	Other machines	Implements,	Carts, wag- ons, har- nesses, etc.	Thresh- nig machines	Seed sowers	Reaping machines	Plows	Mowing machines				
1	\$7,397,990	\$94,224	\$525,113	\$4,896,397	306	3,294	219	62,634	17,911	705			
2	105,113	863	11,676	70,872	7	54	1	794	168	3			
3	718,598	13,080	48,511	459,298	104	133	65	4,790	2,038	38			
4	525,958	4,292	40,667	354,501	11	225	11	4,615	1,222	44			
5	37,806	189	2,119	27,791	3	11	-	283	103	2			
(	745,828	8,658	47,800	509,514	18	595	7	5,677	1,435	97			
. 7	586,283	5,490	39.346	378,001	31	155	17	4,122	1,814	40			
8	592,063	12,059	41,855	396,276	23	200	44	4,771	1,320	36			
9	596,140	5,868	43,405	352,934	14	114	16	4,494	1,761	38			
10	1,263,612	17,961	86,598	875,154	14	739	18	10,994	2,464	155			
11	12,906	129	611	8,205	1	10	-	76	34	- 1			
1.2	416,122	4,548	25,853	282,673	4	240	1 1	3,560	851	48			
12	378,221	4,657	28,127	247,258	6	193	5	3,359	859	45			
14	50,613	51	2.700	39,822		50		324	54	2			
15	1,368,162	16,349	105,760	864,010	70	57 š	31	14,775	3,788	157			

#### DOMESTIC ANIMALS, ETC.

[The domestic animals, etc., given as "other animals" in the presentation of Products and Property by Towns, pages 1-565, are distributed under their proper details in this table.]

Guinea fowls	Hens and Chickens	Pea Fowls	Pigeons	Tur- keys	Lambs	Sheep	Hogs	Pigs	Bees (swarms of)	Dogs	Goats	Value of all Domestic Animals, etc.	
39	63,065	-	615	269	103	347	847	1,009	35	205	1	\$242,135	1
22	8,566 1,834	-	12 4	22	28	195	181	172	8	26	-	47,619	2 3
-	493	_	-	_	_	-	3ა 7	29	1 -	13	-	9,790 2,093	4
-	1,140 1,726	-	-	-	_	-	40 46	33 61	_	2	-	7,592 10,720	5 6 7 8
9	4,799 5,545	-	22	3	29	73	133	148 166	3 3	13 29	-	14,427 37,342	8
-	9,560 114	-	326	36	-	-	91 12	81	_	8	-	19,392 1,475	10
-	15,917 247	-	155	13	-	-	60 6	95 28	20	23 1	1	34,600 2,620	11 12
3	3,537	-	14	34	46	79	73	99	_	59	-	22,756	13
4	2,510 7,122	_	27 55	90 71	_	-	38 43	63	_	6 11	-	12,123 13,947	14 15
-	255	-	-	-	-	-	30	19	-	2	-	5,630	16
472	112,692	17	578	7,335	5,714	17,211	7,465	7,773	1,260	1,435	93	\$2,036,682	17
10	3,090 2,734	-	30	221 18	15 96	234 271	136 73	198 69	65 30	53 17	1	52.807	13 19
19	2,822	-	_	55	194	861	154	203	20	40	1	29,797 53,177	20
-	3,081 1,671	-	-	133 27	29	393 4	311 41	319 59	22 20	43 23		60,576 <b>1</b> 9,445	21 22
$\frac{4}{26}$	2,485 3,501	2 -	_	167 93	70 403	463 718	183 163	1,372	27	30 21	-	44,549 62,842	23 24
2 54	1,863 8,296	-	5 105	42 785	158 529	171 881	93 473	155 586	2 49	28 70	1 -	30,562 131,963	25 26
6	2,432 2,55 <b>5</b>	-	14 20	258 67	710 173	1,363 674	156 91	179 179	17	35 31	-	44,468	27 28
13	3,718	-	2	231	346	561	237	200	21	61	_	51,648 65,420	29
$\frac{45}{15}$	3,563 3,388	1	19 50	66 106	251 86	258 198	993 144	273 245	81 12	38 72	85	175,335 93,908	30 31
8 31	2,686 588	_	25	263	117	361	146	148 45	31 12	33 16		42,982 10,769	32 33
64	1,024 7,480	_	_	350 778	72 108	375 522	34 361	59 340	6 89	20 82	-	16,369 111,903	34 35
21	3,020 2,536	4	20 37	49 134	108 205	212 464	118	187 98	125 85	39 34		42,750	36 37
8	1,929	-	2 .	61	74	376	64	67	-	19	-	36,575 25,518	38
8	4,506	-	10	190	353	1,463	296	81	9	33	2	48,805	39 40
9	3,416 3,151	=	-	45 80	128 84	398	106 94	191	71 43	42 85	_	72,850 82,454	$\frac{41}{42}$
73 8 9 -	7,578 4,506 3,416	-	1	45	128	1,019 1,468 398	296 296 106	496 81 194	71	109 33 42	2	16 4 7	32,114 18,805 12,850

### AGRICULTURAL PROPERTY BY NAME - Continued.

DOMESTIC ANIMALS, ETC. — Continued.

	COUNTIES, CITIES, AND TOWNS.	Bulls	Calves	Heifers	Milch Cows	Oxen	Steers	Asses	Colts	Horses	Mules	Ducks	Geese
	BERKSHIRE—Con.												
1 2 3 4 5 6 7	Sheffield, Stockbridge, Tyringham, Washington, West Stockbridge, Williamstown, Windsor,	71 31 21 16 18 38 35	368 218 152 226 88 244 245	301 168 171 203 89 221 286	1,484 7::6 375 584 ::68 1,099 556	54 12 35 40 12 18 30	118 72 38 187 	-	40 27 21 47 31 83 27	400 263 109 118 164 346 191	- - 2 -	70 13 44 44 23 98 70	51 14 5 - 17 3 24
s	BRISTOL.	228	1,379	1,580	10,294	708	129	4	105	6,509	8	. 3,899	10,263
9 10 11 12 13 14 15 16 17 18 19 20 22 22 22 22 22 22 27	Acushnet, Attleborough, Berkley, Dartmontth, Dighton, Easton, Fairhaven, FALL RIVER, Frectown, Mansfield, Norton, Raynham, Rehoboth, Seekouk, Somerset, Swansea, TAUNTON, Westport,	16 17 17 21 6 16 6 6 3 4 6 7 12 22 11 6 23 11	65 138 107 51 58 65 144 28 35 35 140 81 121 84 139	67 153 108 149 26 143 46 84 44 57 15 55 106 183 95 31 118 94	205 850 295 1,208 231 1,529 243 250 164 210 276 366 1,054 601 597 860	6 14 8 182 18 182 18 182 16 10 11 14 48 28 26 26 34 20 82 189	14 5 12 22 7 2 2 7 4 6 6 15 4 7 17 6 6 24	1	6 14 27 12 8 5 2 2 2 6 6 1 2 2 9 8 5 2 2 5 7	193 599 181 540 207 2,166 133 123 118 105 92 189 478 289 133 320 275 453	2	29 48 104 453 57 16 290 13 61 76 61 206 60 119 365 845 962	10 21 54 162 2 8 19 4 50 5 20 16 6 5 8,000 1,802
28	DUKES.	23	294	204	681	108	135	-	18	348	-	283	119
29 . 30 31 32 33 34	Chilmark. Cottage City, Edgartown, Gay Head, Gosnold, Tisbury,	4 1 7 5 6	82 27 89 17 11 68	52 5 52 11 14 70	128 79 211 25 37 201	32 22 28 6 20	66 29 9 3 28	-	11 - - 3 - - 4	88 35 61 13 8 140		38	\$4 
35	ESSEX.	518	2,268	2,689	14,384	1,117	227	_	217	5,141	6	1,854	225
$\begin{array}{c} 6678994123445678901234555555555666233442444567890123455555566666667890 \end{array}$	Amesbury, Andover, Beverly, Boxtord, Bradford, Danvers, Essex, Georgetown, GLOTCESTER, Groveland, Hamilton, HAVERHILL, Hpswich, LAWRENCE, LYNN, Lynnfield, Manchester, Manblehead, Merrimae, Methuen, Middleton, Nahant, Newbury, Newbury, Newbury, Rockport, Rowley, Salisbury, Saugns, Swampscott, Topsfield, Wenham, West Newbury,	10 34 11 12 15 16 17 17 18 18 18 18 18 18 18 18 18 18 18 18 18	50 165 54 42 53 40 50 42 52 145 164 15 16 17 16 33 11 18 32 195 50 173 51 173 51 173 51 173 51 173 51 175 79 175 79 175 79 175 79 79 79 79 79 79 79 79 79 79 79 79 79	444 161 98 124 856 89 71 173 171 173 175 177 177 177 177 177 177 177 177 177	206 964 580 582 387 717 256 381 204 119 345 107 1,101 264 47 47 587 1106 379 202 203 409 449 449 274 660	266 822 828 828 828 828 828 828 828 828	6 6 6 14 21 11 8 8 9 18 1 1 1 1 1 1 1 1 1 1 1 1 1		7 8 8 20 8 8 4 4 2 2 6 6 4 4 9 9 1 1 - 26 6 9 9 1 1 1 5 5 - 2 1 1 5 1 5 1 5 1 5 1 5 1 5 1 5 1 5 1 5	103 811 250 190 171 136 153 89 161 242 242 76 51 42 76 53 80 90 217 128 222 222 56 142 222 56 142 142 142 142 143 144 144 144 144 144 144 144 144 144	3 3 3 3 3 3 3 3 3 3 3 3 3 3 3 3 3 3 3 3	12 90 1111 101 271 277 356 51 53 155 155 17 10 10 41 10 46 12 18 18 19 28 28 28 28 28 28 28 28 28 28 28 28 28	1 2 25 28 28 29 21 27 7 7 7 7 7 7 8 8 1 17

#### PROPERTY BY NAME.

# $\label{eq:AGRICULTURAL PROPERTY BY NAME $\leftarrow$ Continued.$$ DOMESTIC ANIMALS, ETC. $\leftarrow$ Continued.$

	Hens and Chickens	Pea fowls	Pigeons	Tur- keys	Lambs	Sheep	Hogs	Pigs	Bees (swarins of)	Dogs	Goats	Value of a,l Domestic Autorits, etc.	
13 9 10 	7,022 4,194 1,690 2,265 3,749 6,273 8,186	4	62 34 7 5	871 179 107 59 221 1,205 94	184 71 107 182 81 482 62	584 846 981 559 538 1,879 845	603 796 119 72 157 732 92	545 234 118 74 146 391 171	17.8 5 27 	58 57 89 35 84 100 58	- - - - - -	\$112,314 95,043 38,625 41,856 54,741 116,449 51,758	1 2 3 4 5 6 7
375	227,518	2	948	1,117	231	785	3,760	0,457	557	1,191	23	\$1,111,251	4
18 7 8 9 14 15 8 20 0 15 15 15 16 1 8 8 37 11 19	9,706 14,018 10,088 28,257 10,152 5,361 9,739 3,543 6,949 6,254 4,584 2,705 5,900 23,708 10,857 7,101 11,017 83,278		25 60 61 75 90 58 1 16 26 16 26 17 95 95 90 95 95	19 5 30 699 4 	16 16 16 40 40 	1 20 146 146 146 146 146 146 146 146 146 146	161 163 170 269 269 106 140 33 711 204 42 82 811 188 98 242 343 560	110 264 176 455 189 100 140 126 79 164 178 51 288 155 195 255 192 388	82 4 6 5 7 8 9 8 8 9 8 8 9 8 8 9 8 8 9 8 8 9 8 8 9 8 8 9 8 8 9 8 8 9 8 8 9 8 8 9 8 8 9 9 8 9 9 8 9 9 8 9 9 8 9	28 117 55 98 54 47 28 28 27 48 28 27 48 29 37 101 65 85	1 - 2 8 1 1 - 2 2 8 4 4 - 1 2 2	44,924 99,189 44,920 131,256 44,903 67,884 63,889 25,747 29,890 62,153 20,540 40,294 109,922 61,947 41,949 85,921 72,810 115,499	9   19   11   12   15   14   15   16   17   18   20   21   22   24   25   26   27
12	14,082	-	58	388	2,474	9,008	243	160	-	79	-	\$102,050	28
9 - 3	3,482 1,154 2,864 292 415 5,875	-	19 - - 12 27	85 19 2 62 220	783 	0,195 6 1,132 13 2,920 1,772	68 16 67 9 9 74	13 42 52 1 23 59	-	21 4 16 5 6 27	-	26,478 6,802 19,756 3,807 13,420 37,812	29 30 31 32 33 34
298	164,025	9	3,237	437	342	1,776	5,135	4,633	475	1,300	16	\$1,517,260	55
- 10 16 16 18 1 1 5 9 9 5 5 20 - 2 24 5 8 8 - 6 6 5 5 5 5 5 5 5 5 5 5 5 5 5 6 6 7 7 7 8 7 8 7 8 7 8 7 8 7 8 7 8 7 8	5,058 8,497 9,174 3,400 4,819 7,987 3,160 6,005 4,538 4,538 4,538 6,710 4,1,409 1,581 1,801 2,244 2,108 9,558 8,470 6,963 5,829 8,631 1,102 4,611 4,61	1 1 2 2 1 1 1 1 2 1 1 1 1 1 1 1 1 1 1 1	135 168 250 85 1111 500 54 46 1100 58 20 20 20 20 20 20 20 41 41 41 41 41 42 42 43 44 45 46 46 46 46 46 46 46 46 46 46 46 46 46	5 12 13 14 15 16 17 18 19 10 11 10 11 11 12 13 14 14 14 14 14 14 14 14 14 14	13 	42 40 47 20 50 51 40 40 88 27 122 	88 5111 180 126 398 95 105 106 580 311 51 52 48 37 34 34 36 37 37 96 173 175 295 156 170 170 170 170 170 177	68 544 168 284 264 204 204 119 158 65 169 420 242 29 29 42 295 58 2 21 266 166 166 166 176 45 189 199 199 199 199 199 199 199	18 8 8 8 8 9 4 4 4 1 1 2 4 4 4 1 1 5 1 2 2 2 2 2 2 2 2 2 3 1 1 2 4 4 4 1 1 5 1 2 2 2 2 2 2 3 3 1 1 2 4 4 4 1 1 5 1 2 2 2 2 2 2 3 3 3 3 3 3 3 3 3 3 3 3 3	18 108 64 74 49 45 51 10 31 51 61 61 61 61 62 7 7 7 7 7 22 5 64 64 68 14 29 68 14 17 17 18 19 19 10 10 10 10 10 10 10 10 10 10	1 1 2 2 2 2 2 2 2 2 2 2 2 2 2 2 2 2 2 2	26,906 103,298 66,716 58,209 44,444 46,172 58,110 67,832 10,738 15,077 11,570 27,644 13,951 25,970 17,832 91,542 21,707 81,24 90,854 86,823 61,106 15,015 15	59 60 61 62 63 64 65 66 67 68

# AGRICULTURAL PROPERTY BY NAME — Continued. DOMESTIC ANIMALS, ETC. — Continued.

	Counties, Cities, and Towns.	Bulls	Calves	Heifers	Milch Cows	Oxen	Steers	Asses	Colts	Horses	Mules	Ducks	Geese
1	FRANKLIN.	600	4,661	4,169	12,368	1,244	2,052	_	535	4,411	8	704	114
1 2 3 4 5 6 7 8 9 10 11 12 13 14 15 16 17 18 19 20 21 22 23 24 25 26 26 27 27 28 29 29 20 20 20 20 20 20 20 20 20 20 20 20 20	Ashfield, Bernardston, Buckland, Charlemont, Colrain, Conway, Deerfield, Erving, Gill, Greenfield, Hawley, Heath, Leverett, Leyden, Monroe, Montague, New Salem, Northfield, Orange, Rowe, Shelburne, Shutesbury, Sunderland, Warwick,	33 25 13 33 35 40 9 28 25 24 23 14 17 6 21 42 23 34 11 11 21 21 21 21 21 21 21 21 21 21 21	4,661  391 170 179 182 227 350 336 29 132 221 152 217 118 113 42 176 149 127 246 149 137 296 143 96 71	315 185 124 143 263 325 305 23 165 191 140 183 90 135 48 168 75 228 156 98 257 32 147 85	12,368 872 387 465 412 598 1,007 1,143 665 362 3855 89 469 329 662 461 134 709 270	1,244 30 48 54 142 80 40 18 26 83 44 57 56 21 21 23 33 54 32 80 92 92 92 92 92 92 92 92 92 92 92 92 92	2,052 83 54 20 84 206 59 168 87 167 79 140 46 101 26 38 25 80 27 106 230 8 8 8 8 26		535 22 15 18 86 33 41 15 12 19 10 10 11 13 12 15 15 10 10 10 10 10 10 10 10 10 10 10 10 10	4,411 232 170 1114 158 250 233 457 151 197 130 136 136 136 139 177 318 205 99 177 90 192 109 93	2 2 2	704 34 46 -2 19 10 147 -12 47 31 -7 -7 -7 -5 -2 2 2 2 19 10 10 11 -1 -1 -1 -1 -1 -1 -1 -1 -1	114 5 2 - 10 10 - 8 9 19 - 11 - 4 6 13 13
27 28	Wendell,	11 38 511	214 3,345	3,044	654	1,208	150 957	-	11 433	200	11	877	200
29 30 31 32 33 34 35 36 37 38 39 40 41 42 43 44 45 50 50	Agawam, Blandford, Brimfield, Chester, Chicopee, Granville, Hampden, Holland, HoLYOKE, Longmeadow, Ludlow, Monson, Montgomery, Palmer, Russell, Southwick, Springfield, Wales, Westfield, West Springfield, Wilbraham,	33 36 38 20 23 22 11 6 21 20 31 40 9 45 5 5 5 42 22 21	227 280 291 191 82 225 168 50 106 127 124 251 68 172 87 171 88 136 50 231 137 213	168 215 168 80 199 48 79 164 136 277 44 176 30 186 50 188 48 270 123	1,115 751 767 368 442 601 394 127 483 707 836 851 206 612 106 587 455 314 142 915 628 514	30 135 110 89 2 147 20 39 -6 26 126 28 62 41 65 2 9 38 101 3 48	4 146 38 172 139 45 19 94 40 22 10 37 3 69 20 45 -14		26 46 12 29 14 24 12 5 17 16 16 29 24 6 8 25 5 40 11 36	420 211 222 125 212 209 180 45 153 259 260 233 67 206 65 229 264 80 80 471 268 226	6	78 30 50 50 33 53 14 18 56 28 28 29 10 14 127 43 21 26 83 108	1 8 22 7 28 8 9 - 8 12 30 5 6 6 - 12 12 17 -
51	памряніке.	463	3,810	3,640	12,447	924	1,396	-	452	4,649	10	694	118
52 53 54 55 56 57 59 60 61 62 63 64 65 66 67 71 72 73 74	Amherst, Belchertown, Chesterfield, Cummington, Easthampton, Easthampton, Enfield, Goshen, Granby, Greenwich, Hadley, Hadley, Hadfield, Hunnington, Middlefield, NORTHAMPTON, Pelham. Plainfield, Prescott, Southampton, South Hadley, Ware, Westhampton, Williamsburg, Worthington,	47 60 17 24 10 9 11 13 41 13 9 11 26 5 11 15 19 12 28 29	343 361 192 174 125 39 108 135 61 151 146 160 210 36 157 93 107 173 87 167 265	313 311 173 182 187 197 98 109 88 265 126 125 198 47 122 93 248 80 183 105 155 210	1,269 1,413 302 204 464 341 211 875 1,245 443 224 676 215 849 250 658 731 698 273 309 494	66 75 71 47 10 38 23 26 125 6 55 38 30 32 26 41 14 43 19 36 58	21 71 131 134 13 99 24 18 36 68 67 103 85 67 103 85 67 22 20 22 59 147		27 74 15 26 9 4 12 8 10 34 25 12 25 28 8 17 8 19 13 4 4 25 26 26 4 27 28 28 26 26 26 26 26 26 26 26 26 26 26 26 26	392 425 144 145 184 117 81 249 140 414 321 1137 106 86 122 109 250 217 227 128 187	2 2 2	36 134 18 6 14 6 14 65 16 13 44 4 25 26 38 26 33 26 33 26 44 15	2 42 12 

# AGRICULTURAL PROPERTY BY NAME — Continued. DOMESTIC ANIMALS, ETC. — Continued.

-				-								1	1
Guinea towls	Hens and Chickens	Pea fowls	Pigeons	Tur- keys	Lambs	Sheep	Hogs	Pigs	Eces (swarms of)	Dogs	Goats	Value of all Domestic Animals, etc.	
276	97,668	7	237	1,030	1,454	11,526	5,261	6,573	684	979	11	\$1,590,601	I
8 30 13 14 11 1 23 3 15 14 22 6 6 6 7 14 11 14 5 5 4 30 9 9 3	4,290 4,299 3,172 4,085 5,300 8,361 8,190 4,085 2,886 2,529 2,537 2,589 8,11 4,326 6,633 6,6530 5,398 1,909 4,435 2,193 3,253 3,453 2,944 4,125	3 1	12 22 20 110 25 - - - - - - - - - - - - - - - - - -	52 27 10 47 55 114 - 13 110 25 22 88 17 12 53 18 29 78 29	403 1777 140 359 3868 205 25 212 114 199 32 28 2189 75 24 35 240 34 187 924 8 16 82 9	732 515 784 1,165 1,850 761 503 70 127 291 497 291 497 509 160 70 177 596 138 802 1,284 1,284 233 175	302 164 118 162 337 503 60 206 206 226 226 119 90 226 128 44 196 199 224 199 224 100 200 119 201 218	484 225 281 300 158 426 667 51 287 288 180 231 164 334 188 120 319 89 158 273	61 23 41 73 52 64 23 32 10 55 55 13 14 	49 45 29 36 55 82 18 30 20 20 *14 43 27 61 44 22 43 30 20 31 49 49 49 40 40 40 40 40 40 40 40 40 40 40 40 40	1 1 2 2	\$0,363 52,500 47,927 59,108 85,951 126,660 10,528 48,588 79,363 40,514 40,514 40,561 38,183 *9,861 51,007 38,2552 52,112 55,447 52,133 95,466 14,769 58,895 26,585 19,501 60,398	2 3 3 4 5 6 6 7 7 8 8 9 10 11 12 13 14 15 16 17 18 19 20 21 22 22 24 25 26 27
405	106,896	27	1,051	1,070	1,104	3,399	4,325	4,901	778	1,108	11	\$1,264,151	28
30 8 6 12 18 12 3 23 33 50 12 25 1 1 1 2 2 2 2 2 2 3 3 4 2 2 3 4 2 2 4 2 2 4 2 4 4 4 4 4 4 4 4 4 4 4 4 4	11,741 4,328 5,907 6,386 6,386 4,114 4,307 1,292 8,205 6,016 5,128 5,520 1,487 5,575 1,261 4,545 8,207 1,757 1,564 8,509 7,332 5,215	8	103 - 12 2 189 32 4 8 32 77 730 5 10 11 13 358 - 145	27 67 97 66 8 36 83 1 -65 55 70 -160 3 14 13 51 62 96 58 38	17	62 627 2002 619 3 145 75 107 1 177 135 176 39 181 57 337 41 114 104 104 13 80	442 204 319 135 189 164 174 58 146 180 239 255 81 211 45 178 62 58 368 294 205	308 215 357 140 293 258 179 90 89 91 57 292 339 96 323 97 341 221 114 92 481 266 153	62 51 18 24 23 27 41 19 16 85 63 17 6 44 23 22 33 22 63 22 63 24 25 63 26 26 27 41 41 41 41 41 41 41 41 41 41 41 41 41	85 88 46 31 54 61 30 19 54 49 71 95 26 28 28 101 52 40	1	111,324 72,255 66,555 45,460 58,558 68,442 44,392 13,880 66,030 72,842 54,075 71,899 23,118 60,176 66,206 50,498 60,044 32,231 18,513 130,497 74,321 52,775	29 30 31 32 33 34 35 36 37 38 40 41 42 43 44 45 47 48 49 50
112	96,192	6	514	1,379	1,764	5,027	4,698	6,548	506	912	9	\$1,292,879	51
4 18 18 11 11 16 6 2	9,413 11,787 2,297 2,558 3,925 1,984 2,965 4,370 2,661 1,584 2,661 1,584 2,661 1,584 2,766 1,902 2,796 5,423 3,472 4,932	6	32 194 	58 366 47 131 8 10 61 20 3 4 14 6 34 33 35 14 70 9 4 333	51 33 82 146 14 10 10 12 35 48 73 301 60 334 40 29 80 16 16 10 41 157	160 183 165 452 11 114 50 98 167 293 303 303 241 926 240 40 136 116 181 14 7 321 275 530	548 498 79 62 228 70 50 517 85 470 227 470 227 126 52 473 37 115 119 368 200 167 61 144 202	731 617 163 141 221 138 90 267 169 656 442 237 120 252 223 212 148 285 276	09 48 19 22 4 4 22 36 35 5 6 6 14 23 22 2 63 9 10 29 15 8 16	79 140 22 18 28 10 19 50 10 58 36 40 20 45 616 18 51 52 58 45 36 35	1 1 1 3 3	120,312 116,960 42,415 44,107 46,667 33,150 22,004 67,866 27,231 131,520 67,236 40,010 38,232 91,954 23,945 34,916 26,535 57,443 39,741 31,211 44,017 57,543	52 53 54 55 56 57 58 60 61 62 63 64 65 66 67 68 69 70 71 72 73

<sup>\*</sup> See concluding paragraph of the ANALYSIS.

### AGRICULTURAL PROPERTY BY NAME—Continued. DOMESTIC ANIMALS, ETC.—Continued.

	Counties, Cities, and Towns.	Bulls	Calves	Heifers	Milch Cows	Oxen	Steers	Asses	Colts	Horses	Mules	Ducks	Geese
1	MIDDLESEX.	\$40	4,162	4,206	28,839	569	124	4	335	9,195	11	2,583	716
2	Acton,	41	136	168	1,100	20	2	-	6	234	- !	8	_
3	Arlington, Ashby,	26	7 73	106	92 560	22	9	_	1 17	$\frac{214}{224}$	- 1	24	-
5	Ashland,	9	63	62	322	8	-		12	131	1	31	
6 7	Ayer,	22	62 85	34 118	143 703	10 4	2	_	1	74 158	- 1	24	.)
8	Belmont,	2 22	15 210	11 184	165 884	4	-	-	20	181 304	-	28 80	- 16
9 10	Billerica Boxborough,	24	89	131	504	1 1	10	_	4	106	_	30	8
11 12	Burlington, Cambridge,	10	24 12	26 2	315 49	14	-	-	4	185 18	-	45	11
13	Cambridge, Carlisle	16	102	107	471	12	6	_	2	112	-	-	_
14 15	Chelmsford, Concord	16 46	103 161	91 189	$\frac{675}{1,402}$	8	-	_	9 6	$\frac{223}{296}$	_	140	15
16	Dracut,	27	155	112	1,136	18	2	-	12	282	- 1	16	14
17 18	Dunstable, Everett,	15 2	131	104 22	550 164	26	6	-	10 2	130 57	-	11 30	1 -
19	Framingham,	30	151	177	849	22	12	-	19	309		26	-
$\frac{20}{21}$	Groton,	42 12	174 73	168 75	833 459	26 12	$\frac{2}{1}$	_	16 3	$\frac{287}{144}$	_	77	3
22	Hopkinton,	12	120	105	675	20	4	-	12	235		110	1
23   24	Hudson, Lexington,	19 35	59 59	74 134	1,320	18 4	15	1	$\frac{2}{24}$	129 326	4	205	մ 6
25	Lincoln,	23	118	84	972	2	-	-	10	239	- 1	30	4
26 27	Littleton, LOWELL,	31 9	153 71	175 35	1,017	8	-	-	15 3	221 177		13 41	$\frac{2}{18}$
25	MALDEN	-	5	4	73	-	-	-	-	14		- 00	19
29 30	Marlborough, Maynaid,	28 6	$\frac{166}{26}$	149 78	993 342	36 11	4	-	4	284 65	2	22	4
31	Medford	$\frac{7}{2}$	13	10	146 122	2	-	-	2	65 29	-	48 36	1
32 33	Melrose, Natick,	$1\tilde{2}$	5 66	10 62	356	-	-		- 5	140	-	35	_
34	NEWTON,	9 8	56 43	30 23	357 305	6 11	- 2	-	1 1	143 115	-	23 25	3
35 36	North Reading,	22	81	97	638	20	5	_	14	242	Ξ,	24	10
37 38	Reading,	3 17	28 113	39   124	341 560	12 12	- 4	2	$\frac{2}{12}$	102 223	3	15 22	22
39	Shirley,	21	103	101	877	15	9	- 1	2	139	-	64	<u>1</u>
$\frac{40}{41}$	Somerville, Stoneham,	8	1 5	5 10	125 139	_	-	_	1	37 40		21	2
42	Stow,	21	219	114	713	22	20	-	. 3	158		10	
43 44	Sudbury,	29 15	98 98	110 121	1,549 558	30 30	-	1	12	$\frac{293}{230}$	-	57 66	_
4.5	Townsend,	12	80	86	397	16	2		20	197	-	25	$\frac{2}{1}$
46 i 47	Tyngshorough,	11 4	56 10	62	378 157	16	-		3 7	104 59	-	8 59	-
48	WALTHAM,	23	80	85	873	8	-	-	6	240	1	89	16
49 50	Watertown, Wayland,	2 13	7 51	12 86	$\frac{79}{764}$	10	4	-	4	72 193		1	4
51	Westford,	17 30	92 126	107 85	696 963	20 22	1	-	3 13	$\frac{296}{297}$	_	93 85	5 12
52   53	Weston,	8	37	45	211	3	2	_	3	130	_	66	-
$\frac{54}{55}$	Winchester,	5 7	35 44	18 23	162 319	2 6	-	-	2 1	118 171	-	661 40	500
99	Woburn,	'	44	0	513		-	_		1		10	
56	NANTUCKET.	14	67	64	322	16	20	-	5	100	-	193	8
57	Nantucket,	14	67	64	322	16	29	-	5	100	-	193	8
58	NORFOLK.	261	1,310	1,401	8,809	208	39	1	102	3,529	13	1,079	206
59	Bellingham,	11	53	75	530	11	2	_	2	132	-	44	-
60	Braintree,	1	13	30	29°) 244	- 2		-	1	141 76	-	36	29 2
$\frac{61}{62}$	Brookline, Canton,	8 7	21 31	16 47	179	2		_	7	125	_	- 83	2
63	Cohasset,	15 22	21 102	54 135	159 761	16 14	2	-	3 6	182 196	_	SS 33	10
64 65	Dedham,	10	71	68	473	10	_	_	, 1	150	3	45	6
66 67	Foxborough	14 15	92 71	84 130	261 558	32	1 3	-	1-1 17	115 202	_	66 75	3 6
68	Franklin Holbrook	1	19	16	96	6	-	_	_	48	=	8	10
69 70	Hyde Park,	1 9	11 61	2 51	83 404	2 5	20	_		16 133	-	S 65	3
7.1	Medfield,	6	62	80	342	9	-	-	6	119	-	-	_
72	Millis.	15 16	55 53	52 56	61 I 397	6 6	-	1	4 3	99 153	_	6 40	3 -
73 74	Needham,	7	104	83	361	2	_		4	231	1	28	2
75 76	Nortolk	12 11	70 39	41 18	322 306	12	2	-	1	127 81	- 1	24	_
77	Quincy,	11	23	20	494	-	-	-	2	111	-	16	-
	1	1	1	1	1					-	!		

## AGRICULTURAL PROPERTY BY NAME — Continued.

DOMESTIC ANIMALS, ETC. — Continued.

Guinea towls	Hens and Chickens	Pea fowls	Pigeons	Tor- keys	Lambs	Sheep	Hogs	Pigs	Boos swarms	Dogs	Goats	Value of all Domestic Anamals, etc.
509	254,808	2	5,418	331	319	1,091	13,501	11,522	982	2,859	30	÷2,774,2 65 1
13	5,826 22,777 5,445 1,915 6,855 2,976 2,787 6,151 6,585 4,474 1,512 6,538 4,496 6,472 5,544 1,643 4,496 6,472 5,544 1,643 4,496 6,472 5,544 1,643 4,496 6,472 5,544 1,538 1,490 6,472 6,538 1,490 6,412 6,538 1,490 6,538 6,578 6,578 6,578 6,578 6,578 6,578 6,578 6,578 6,578 6,578 6,578 6,578 6,578 6,579 6,579 6,579 6,579 6,779 6,779 6,779 6,779 6,779 6,779 6,779 6,799		197 48 49 110 120 76 120 120 120 120 120 120 120 120 120 120	15 80 15 15 15 15 15 15 15 15 15 15 15 15 15	10. 10. 10. 10. 10. 10. 10. 10. 10. 10.	116	140	1.000 1.0000 1.0000 1.0000 1.0000 1.0000 1.0000 1.0000 1.0000 1	18 24 25 24 25 26 24 26 24 26 24 26 24 26 24 26 24 26 24 26 24 26 26 24 26 24 26 26 26 26 26 26 26 26 26 26 26 26 26	66 44 66 67 66 44 2 67 7 64 7 64		84,187 2 40,038 3 50,128 3 50,128 3 51,139 6 51,139 7 52,130 7 52,130 7 52,130 7 52,130 7 52,130 7 52,130 7 52,130 7 52,130 7 52,130 7 52,130 7 52,130 7 52,130 7 52,130 7 52,130 7 52,130 7 52,130 7 52,130 7 52,130 7 52,130 7 53,130 7 54,130 7 55,130 7 55,130 7 56,130 7 56,130 7 57,
13	3,815	-	- }	-	230	415	115	55	24	14	-	\$30,887   56
13	3,515	-	-	-	230	415	115	55	24	14	- 1)	30,887 57
215	115,102	- !	1.986	103	58	206	6,456	- 1	364	1,045	27	\$065,560 55
2 -7 -7 -7 -14 -29 -7 -10 -1 -1 -1 -1 -1 -1 -1 -1 -1 -1 -1 -1 -1	5,9×4 4,291 2,836 2,133 4,273 5,382 6,049 7,3×9 2,664 407 0,345 2,262 2,467 6,779 6,779 2,137 2,137		08 108 15 15 15 15 15 15 15 15 15 15 15 15 15	36 11 2 	20   2   3   1   5   7   2   2   2   2	14 - - 30 - 27 15 - - 1 - - - 30 - - - - - - - - - - - - - - -	122 203 45 501 47 1,164 65 164 120 201 126 82 75 657 1,062 124 47 42 250	107 403 184 40 540 188 63 113 55 4 60 55 170 171 171 101 15 406	3 21 1 2 2 5 4 14 17 11 12 4 4 3 25 5 4 4 14 17 11 4 4 4 4 4 4 4 4 4 4 4 4 4	82 42 6 6 8 2 9 8 2 2 4 5 6 6 8 6 8 6 8 6 8 6 8 6 8 6 8 6 8 6 8	1 1 1 1 1 1 1 1 1 1 1 1 1 1 1 1 1 1 1 1	St.105   59   50   50   50   50   50   50

# AGRICULTURAL PROPERTY BY NAME — Continued. DOMESTIC ANIMALS, ETC. — Continued.

	Counties, Cities, and Towns.	Bulls	Calves	Heifers	Mileh Cows	Oxen	Steers	Asses	Colts	Horses	Mules	Ducks	Geese
-	NORFOLK - Con.												
1	Randolph,	3	15	21	123	_	_	_	_	102	_	43	3
2 3	Sharou, Stoughton,	4	7 22	24 24	186 238	12 7	-	-	2 5	100 89	-	18 61	- 41
4	Walpole,	13	59	53	448	6	-	_	3	169	-	17	-
5 6	Wellesley,	9	94 51	53 57	$\frac{259}{366}$	4	- 2		3	100	9	118	13
7	Weymouth, Wrentham,	22	110	111	560	29	7	_	11	210 322	-	113 80	41 30
8	PLYMOUTH.	190	1,036	1,165	5,512	620	209	-	89	3,245	6	1,993	348
9 10	Abington, Bridgewater,	4 12	13 57	36 53	139 314	2 44	21	_	1 2	80 143	-	13 27	- 2
11	Brockton,	12	42	38	385	12	-	-	ĩ	149		345	31
12 13	Carver,	6	22	32	133	16	7	-	1	92	-	14	-
14	Duxbury, East Bridgewater, .	7 9	37 26	39 26	158 165	14 30	15	_	3 1	146	_	157 43	36 3
15	Halifax,	1	22	25	124	18	8	-	1	91	-	46	3
16 17	Hanover,	5 5	66	45 25	198 120	26 9	4	_	10	108 150	1	10 114	13 45
18	Hingham,	11	50	41	211	10	4	-	5	116	1	15	12
$\frac{19}{20}$	Hulf,	1 5	1 23	2 14	14 128	$\frac{2}{21}$	6	_	$\frac{2}{4}$	106		124	13
21	Lakeville,	5	48	91	282	39	16	=	9	174	-	62	22
$\frac{22}{23}$	Marion,	19	2	20	41	8	4	-	-2	27	-	6	3
$\frac{23}{24}$	Marshfield, Mattapoisett,	7	73 33	108 34	320 159	56 41	42	_	6	166 105		158	23 46
25	Middleborough, .	19	160	163	703	100	51	-	10	379	-	91	13
$\frac{26}{27}$	Pembroke, Plymouth,	3	34 18	38 18	171 197	14 19	2	_	1 3	128 135	_	126 156	38
28	Plymouth, Plympton,	4	30	20	108	12	_	] [	4	96	-	241	24
$\frac{29}{30}$	Rochester,	7	74	82	236	36	-	-	4	168	_	99	7
31	Rockland, Scituate,	12	7 40	16 47	59 247	23	3	-	8	188	2	69	2
32	South Abingtou, .	5	22	19	214	-1	1	-	-	72	-	8	2
33 34	South Scituate,	9 7	57 14	76 16	187 212	30	_	_	1	133 54	1	16 4	8 -
35	West Bridgewater,.	13	49	41	284	30	21	-	*8	114	î	14	-
36	SUFFOLK.	7	35	46	937	8	-	-	2	388	-	30	20
37	Boston,	5	23	23	690	8	-	-	-	229	-		-
38 39	Chelsea, Revere,	2	1 5	7 14	76 94	_	_	-	1	18 84	] [	10 10	_
40	Winthrop,	=	6	2	77	-	-	-	i	57	-	10	20
41	WORCESTER.	1,620	8,659	8,403	35,768	2,630	1,125	7	671	11,704	6	1,715	440
42	Ashburnham,	25	111	143	374	61	16	-	11	153	-	29	16
43 44	Athol,	17	92 88	119 103	495 444	34	29	-	14 2	166 147	-	83 5	-
45	Barre,	77	362	353	1,309	122	46	-	55	341	-	88	10
46 47	Berlin, Blackstone,	15 6	99 138	70 42	596 315	16 30	14	_	5 3	157 134	-	11 38	37
48	Bolton,	38	133	134	794	11	2	-	9	225	-	4	-
49 50	Boylston, Brookfield,	15 24	101 160	127 149	611 531	15 56	44	] [	5 15	187 209	-	13 34	16 4
51	Charlton,	54	306	310	934	111	40	-	15	357	-	51	1
52	Clinton,	1	11	13	97	2 26	07	_	7	34 111	_	3 7	15
53   54	Dana,	11 12	72 42	73 32	179 298	34	27 9	-	4	158	_	28	-
55	Dudley,	25	163	134	548	66	44	-	9	166	-	40	5
56 57	FITCHBURG, Gardner,	18 18	156 42	144	741 407	32 29	1 8	_	13 8	252 104	_	-	2
58	Grafton,	51	229	237	957	45	14	-	12	222	1 -	185	-
59 60	Hardwick,	63	262	271 211	1,040	100 28	23 2	_	21 5	268 288	_	4 25	_
61	Harvard, Holden,	47 29	248 137	184	1,138 531	24	9	-	15	238	-	45	16
62	Hubbardston,	34	166	157	633	39	20	l -	19 4	240	-	61	28
	Lancaster, Leicester,	34 21	166 84	186 90	692 435	16 15	8	6	9	212 227	-	34 4	
63		14	131	100	655	45	16	-	20	253	-	4	34
63 64 65	Leominster,			213	666	33	39	-	10	267 154	-	29	8
63 64 65 66	Leominster, Lunenburg,	31	117		206	5.9						6	10
63 64 65 66 67 68	Leominster,	31 8 10	100 80	83 69	406 395	58 17	-	-	9	149	-	34	10
63 64 65 66 67 68 69	Leominster, Lunenburg, Mendon, Milliord, Milliorry,	31 8 10 22	100 80 121	83 69 105	395 452	17 33	16	_	9 12	149 134	-	34 20	_
63 64 65 66 67 68 69 70	Leominster, Lunenburg,	31 8 10 22 44	100 80 121 224	83 69 105 201	395	17	16 8	-	9	149		34 20 31 50	16
63 64 65 66 67 68 69	Leominster, Lunenburg, Mendon, Milliord, Milliorry,	31 8 10 22	100 80 121	83 69 105	395 452 837	17 33 34	16	=	9 12 23	149 134 207		34 20 31	_

<sup>\*</sup> See concluding paragraph of the ANALYSIS.

## PROPERTY BY NAME.

# AGRICULTURAL PROPERTY BY NAME — Continued. DOMESTIC ANIMALS, ETC. — Continued.

Guinea fowls	Hens and Chickens	l'ea fowls	Pigeons	Tur- keys	Lambs		H (zs	P.gs	Iters (swirms (ef)	Dogs	Goats	V (b) fall Dom stee Audrices,	
4 - 2 - 19 10 60	3,091 3,158 2,885 5,015 0,547 0,020 15,112	-	80 60 10 88 596 270	7	3	4 1	276 86 155 71 144 026 173	652 10 193 110 133 293 163	23 23 16 4 5 16 81	42 29 33 44 52 69 93	1 3 3 14 -	\$0.45.4 02.755 20.813 36.60 32.740 74.920 68.514	1 2 2 2 2 2 2 2 2 2 2 2 2 2 2 2 2 2 2 2
245	151,192	2	3,765	549	297	1,063	2,574	2,901	560	860	8	\$701.	-
15 5 33 5 33 8 4 16 2 - 17 14 50 - 35 18 - - - - - - - - - - - - - - - - - -	3,763 5,498 6,860 3,250 7,811 3,252 5,124 5,475 10,022 3,040 90 7,415 1,673 1,673 1,673 1,673 1,674 4,664 5,776 6,503 3,272 5,193 2,218 3,006	22	104 	87 	11 12 22 5 5 81 14 25 3 17 18 17 42 42 27	30 6 422 5 5 8 28 28 60 100 1900 1900 1900 1900 1900 1900 19	50 77 174 65 105 107 81 80 90 90 90 111 111 162 203 86 50 47 7 126 31 10 162 203 85 50 47 126 31 85 85 85 85 85 85 85 85 85 85 85 85 85	182 154 88 47 61 52 65 58 587 174 30 120 362 110 312 110 51 51 59 51 59 51	90 25 100 17 13 90 22 33 10 10 21 22 33 50 20 53 20 53 64 23 33 64 24	18 47 51 120 46 17 20 13 41 41 22 35 54 14 20 13 40 14 15 15 41 41 41 41 41 41 41 41 41 41 41 41 41	3 3 1 1 1 1 1 1 1 1 1 1 1 1 1 1 1 1 1 1	19,522 58,255 46,823 19,148 30,401 19,546 30,664 35,929 21,457 24,517 35,059 47,205 20,173 26,183 20,173 21,264 41,270 7,557 35,687 20,922 22,510 12,460 06,234	9 10 11 12 12 14 15 16 17 18 19 20 21 22 23 24 25 26 27 28 31 32 33 34 35
1	5,302	1	194	-	-	26	466	1,346	12	85	-	\$109,519	36
- 1	3,123 122 708 1,349	1	25 20 30 119	- - -	-	26 - - -	213 10 204 39	911 12	6 - 5 1	50 6 11 18	-	74,948 6,849 18,909 8,827	35 39 40
817	338,427	15	2,192	1,556	1,294	3,224	10,513	11,974	1,232	3,146	29	\$3,420.857	41
2 51 5 2 2 2 5 5 12 2 5 5 9 29 29 41 4 22 2 4 5 6 10 17 17 17 17 17 17 17 17 17 17 17 17 17	3,190 4,444 5,098 6,317 7,485 6,447 6,748 6,252 4,847 6,713 13,404 1,627 2,957 5,921 5,027 9,034 4,935 8,308 9,401 5,670 5,458 6,618 4,405 8,308 9,401 5,450 4,405 2,459 4,421	11	4 23 22 27 7 34 34 55 45 52 33 11 12 61 12	22 47 193 1 1 1 1 1 2 38 45 45 39  30 97 33 30 97 33 30 13 43 44 45 45 45 45 45 45 45 45 45 45 45 45	16 82 82 83 8 8 8 8 8 8 8 8 8 8 8 8 8 8 8	49 93 6 6 83 177 22 23 121 121 116 114 70 70 70 155 166 156 68 116 68 116 68 116 68 116 68 116 68 116 68 68 68 68 68 68 68 68 68 68 68 68 68	101 176 955 282 100 279 257 168 468 211 108 95 270 106 200 106 106 107 107 147 147 147 95 133 127	177 159 152 227 200 8327 200 188 180 466 205 129 120 137 245 245 245 245 245 246 146 226 246 247 247 248 248 248 248 248 248 248 248 248 248	1 9 6 46 20 20 20 11 124 44 44 44 44 45 20 20 20 20 20 20 20 20 20 20 20 20 20	39 50 37 88 40 56 57 42 88 66 20 88 42 88 88 66 20 88 88 66 20 88 88 68 68 68 68 68 68 68 68		37,908 44,716 42,508 100,5 2 50,252 64,508 52,400 61,503 70,514 24,201 70,218 7	<b>42</b> # # # # # # # # # # # # # # # # # # #

ullet See concluding paragraph of the Analysis.

# AGRICULTURAL PROPERTY BY NAME — Continued. DOMESTIC ANIMALS, ETC. — Continued.

	Counties, Cities, and Towns.	Bulls	Calves	Heifers	Milch Cows	Oxen	Steers	Asses	Colts	11orses	Mules	Ducks	Geese
	WORCESTER-Con.												
1	Oakham,	49	108	134	464	57	16	_	8	147	4	22	3
2	Oxford,	24	247	73	435		11	-	17	188	_	8	
3	Payton,	13	98	132	337		9	-	6	112	-	_	-
4	Petersham,	, 39	183	169	577		61	-	27	337		41	18
5	Phillipston,		116	82	253		18	_	12	131	_	-	_
6	Princeton,		183	126	809		37	-	10	193	-	8	10
7	Royalston,	19	176	147	425			-	14	186	-	6	7
8	Rutland,		175	191	668		32	-	18	208		13	10
9	Shrewsbury,	30	157	197	962		-	-	5	251	_	75	18
0	Southborough, .	87	148	141	994		2	1	15	279	-	17	-
1	Southbridge,	22	106	88	439		40	-	5	117	-	12	6
2	Spencer,	52	288	241	868		45	-	22	251	- 1	95	11
3	Sterling,	32	168	198	1,128		7	-	10	271	- 1	-	12
1	Sturbridge,		220	153	471		60	-	10	204	-	27	10
5	Sutton,		124	148	568		49	-	6	224	-	19	1
6	Templeton,		95	83	351		9	-	8	158	-	14	22
7	Upton,		80	121	377		6	-	5	186	_	18	-
8	Uxbridge,	19	127	95	552		27	-	14	210	'	50	13
9	Warren,	41	135	153	970		33	-	11	154	- 1	19	6
20	Webster,	4	50	32	191			-	3	82		3	-
21	Westborough,	40	252	343	1,055		4	-	- 6	239	_	88	-
2.5	West Boylston, .	24	139	145	540		4	-	11	176	- 1	14	1
2::	West Brookfield, .	38	252	144	675			-	13	265	-	20	19
14	Westminster,	29	136	170	499			-	18	200	-	5	5
25	Winchendon,	16	85	87	294		15	-	- 6	164	-	4	16
26	Worcester,	81	265	324	1,702	54	-	-	20	548	2	154	28

#### RECAPITULATION.

	THE STA		 Bulls	Calves	Heifers	Milch Cows	Oxen	Steers	Asses	Colts	Horses	Mules	Ducks	Geese
1	THE ST.	ATE.	6,284	38,226	36,150	162,847	10,433	8,246	19	4,202	61,004	103	18,129	13,438
2	Barnstable,		74	458	475	1,725	68	99	1	30	1,026	2	671	32
3	Berkshire,		935	6,742	5,064	18,810	1,005	1,734	2	1,208	6,274	20	1,554	629
4	Bristol, .		228	1,379	1,580	10,294	708	129	4	105	6,509	8	3,599	10,263
5	Dukes, .		23	294	204	681	108		-	18	348	2	283	119
6	Essex, .		518	2,268	2,689	14,384	1,117	227	-	217	5,141	6	1.854	225
7	Franklin, .		600	4,661	4,169	12,368	1,244		-	535	4,411	8	704	114
8	Hampden,		511	3,345	3,044	-11,951	1,208	957	-	433	4,485	11	877	200
9	Hampshire,		463	3,810	3,640	12,447			-	452	4,649	10	694	118
10	Middlesex,		840	4,162	4,206	28,839			-4	335	9,195	11	2,583	716
11	Nantucket,		14	67	64	322			-	5	100	-	193	8
12	Norfolk, .		261	1.310	1,401	8,809			1	102	3,529	13	1,079	203
13	Plymouth,		190	1,006	1,165	5,512		209	-	89	3,245	6	1,993	348
14	Suffolk, .		7	35	46	937		-	-	2	388		30	20
15	Worcester,		1,620	8,659	8,403	35,768	2,630	1,125	7	671	11,704	6	1,715	440

### PROPERTY BY NAME.

# $\label{eq:agricultural property by NAME-Continued.} \\ \text{DOMESTIC ANIMALS, ETC.--Continued.}$

Guinea fowls	Hens and Chickens	Pea fow Is	Pigeons	Tur- keys	Lambs	Sheep	Hogs	Pigs	Bees (swarms of)	Dogs	Cloats	Value of all Domestic Animals, etc.	
3 9 9 8 8 36 3 5 14 7 7 16 11 17 16 25 12 13 37 14 17 16 15 17 16 17 16 17 17 16 17 17 17 17 17 17 17 17 17 17 17 17 17	3,183 6,050 3,219 5,130 3,036 6,660 4,632 5,723 7,144 6,779 3,434 7,197 8,417 7,333 6,826 4,190 6,327 9,882 4,366 2,071 5,342 5,876 6,342 5,876 6,342 1,366 2,071 5,342 5,876 3,097 6,194 3,302 13,960		6   -0   10   20   15   20   20   21   20   20   21   20   20	34 26 202 41 9 - 51 4 203 13 10 27 - 65 - 13 13 85 7	19 39 14 121 20 18 31 7 4 9 62 23 14 14 13 9 62 24 14 13 13 15 16 7 16 16	88 50 43 149 31 85 160 98 - 3 158 49 09 240 125 105 14 11 156 14 11 156 168 72 72 72 72 72 72 72 72 72 72	102 94 64 64 61 162 96 162 159 166 177 127 127 127 129 207 169 207 169 207 181 181 181 181 150 139 162 182 171 181 181 150 160 160 160 160 160 160 160 160 160 16	122 285 78 254 162 101 205 223 163 223 381 166 367 245 227 186 173 144 86 261 245 104 105 106 106 107 107 108 108 109 109 109 109 109 109 109 109 109 109	8 22 2 33 18 19 18 18 14 24 24 25 43 28 22 1 1 12 24 16 6 2 27 1 1 13 49 18 14 16 6 2 37 14 18 14 16 6 2 37 14 18 14 18 18 18 18 18 18 18 18 18 18 18 18 18	43 62 87 52 42 40 63 41 40 57 57 57 57 47 48 28 38 59 38 59 38 59 41 41 41 41 41 41 41 41 41 41 41 41 41	2 1 2 2 1 1 1 1 1 1 1 1 1 1 1 1 1 1 1 1	\$41,855 45,218 50,506 70,009 30,823 51,025 57,762 75,806 88,790 07,797 40,109 59,751 64,963 08,017 40,109 59,891 16,955 82,506 46,897 56,411 60,751 64,501 34,506	10 11 11 11 11 11 11 11 11 11 11 11 11 1

#### RECAPITULATION.

Guinea fowls	Hens and Chickens	Pea fowls	Pigeons	Tur- keys	Lambs	Sheep	Hogs	Pigs	Bees (swarms of)	Dogs	Goats	Value of all Domestic Animals, efc,	
3,849	1,750,817	SS	20,793	15,567	18,384	55,140	65,749	69,680	7,467	15,218	258	\$17,055,153	1
29	63,065	_	615	269	103	347	847	1,009	35	205	1	242,105	-2
472	112,692	17	578	7,335	5,714	17,211	7,465	7,773	1,260	1,405		2,086,682	- 3
375	227,518	2	948	1,117	231	785	3,760	3,457	557	1,191	23	1,111,254	-1
12	14.082	_	58	383	2,474	9,035	243	190	-	7.9	-	102,050	à
298	164,025	9	3,237	437	342	1,776	5,135	4,633	475	1,300	16	1,517,269	- 6
276	97,668	7	237	1,030	4,454	11,526	5,261	6,573	684	979	11	1,390,604	
465	106,896	27	1,051	1.070	1,101	3,399	4,325		776	1,108	11	1,264.151	
112	96,192	6	514	1,379	1,761	5,027	4,698	6,548	506	912	9	1,292,879	9
509	254,838	2	5,418	334	319	1,001	13,891	11,322	982	2,859	30	2,774,253	10
13	3,818	-	-	~	230	415	115	55	21	14	_	30,887	11
215	115,102	-	1,986	103	58	206	6,456	6,888		1,045	27	965,568	12
245	151,192	2	3,765	549	297	1,069	2,574	2,991	560	860	- 8	794,050	13
1	5,302	1	194	-	-	26	466	1,366	12	85	-	109,519	14
817	338,427	15	2,192	1,556	1,291	3,224	10,513	11,974	1,232	3,146	29	3,423,857	15

### AGRICULTURAL PROPERTY BY NAME — Continued.

## DOMESTIC ANIMALS, ETC.—Continued.

## RECAPITULATION — NUMBER AND VALUE OF HORSES. FOR THE STATE AND COUNTIES.

	,	Тне :	Stati	E, AN	р Со	UNTII	ES.			Number	Value	Average Value
			ТПІ	E ST	'ATI	E.				61,004	\$5,693,838	\$93.33
Barnstable,										1,026	97,266	94.80
Berkshire,									.	6,274	652,127	103.94
Bristol, .										6,509	416,328	63.96
Dukes, .										348	29,942	86.04
Essex, .									.	5,141	526,464	102.40
Franklin,									.	4,411	414,468	93.96
Hampden,										4,485	403,320	89.93
Hampshire,										4,649	428,618	92.20
Middlesex,										9,195	980,006	106.58
Nantucket,										100	10,720	107.20
Norfolk, .										3,529	342,809	97.14
Plymouth,										3,245	310,934	95.89
Suffolk, .										388	46,815	120.6
Worcester,										11,704	1,034,021	88.3

# RECAPITULATION — NUMBER AND VALUE OF MILCH COWS. FOR THE STATE AND COUNTIES.

		,	Гне	STAT	E, AN	D Co	UNTI	ES.					Number	Value	Average Value
				тні	e st	ATI	Ξ.						162,847	\$6,156,130	\$37.80
Barnstable,												.	1,725	65,881	38.19
Berkshire,													18,810	655,923	34.87
Bristol, .													10,294	364,255	<b>35.3</b> 9
Dukes, .													681	21,418	31.45
Essex, .													14,384	574,094	39.91
Franklin,			Ĭ.	·	Ċ								12,368	451,715	36.52
Hampden,		•	•	·	·								11,951	438,987	36.73
Hampshire,		•	٠	·	Ť								12,447	446,592	35.88
		•	•	•	•								28,839	1,143,523	39.65
	•	•	٠	•	•	•	•	•	·				322	8,680	26.96
Nantucket,	•	•	•	•	٠	•	•	•	•				8,809	364,014	41.32
Norfolk, .	٠	•	٠	٠	•	٠	•	٠	•	•	٠		5,512	224,319	40.70
Plymouth,	•	٠	•	•	•	•	•	•	•	٠	•	•	937	43,758	46.70
Suffolk, .	•	٠	٠	٠	٠	•	٠	•	•	•	•		35,768	1,352,971	37.83
Worcester,	٠	•	•	٠	٠	•	•	٠	•	•	•	•	55,100	1,002,011	

## ${\bf AGRICULTURAL\ PROPERTY\ BY\ NAME -- Continued}.$

#### DOMESTIC ANIMALS, ETC. — Concluded.

## RECAPITULATION — NUMBER AND VALUE OF SHEEP. FOR THE STATE AND COUNTIES.

	,	Гне	STAT	E, AN	ь Со	UNTI	ES.	 		Number	Value	Verage Value
			ти	e si	ATI	Ε.				55,140	\$203,577	\$0.69
Barnstable,										847	1,323	3.81
Berkshire,										17,211	64,664	3.76
Bristol, .										785	2,766	8.52
Dukes, .									.	9,038	19,944	2.21
Essex, .										1,776	8,401	4.73
Franklin,										11,526	42,228	3.66
Hampden,									. [	3,399	12,362	8,61
Hampshire,										5,027	18,597	3.70
Middlesex,										1,091	8,154	7.47
Nantucket,										415	1,728	4.10
Norfolk, .										206	799	8.55
Plymouth,										1,069	4,614	4.32
Suffolk, .										26	78	3.00
Worcester,										3,224	17,919	5.50

## RECAPITULATION—NUMBER AND VALUE OF HENS AND CHICKENS. FOR THE STATE AND COUNTIES.

		Тне	STAT	E, AN	ть Со	UNTI	ES.			Number	Value	Average Value
			тн	E ST	TATI	E.				1,750,817	\$959,568	\$0,56
Ba <del>r</del> nstable,										63,065	28,643	0.48
Berkshire,										112,692	55,960	0.50
Bristol, .										227,518	121,396	0.53
Dukes, .										14,082	6,093	0.43
Essex, .					٠.					164,025	95,333	0.51
Franklin,										97,668	46,632	0.48
Hampden,										106,896	55,230	0.52
Hampshire,										96,192	52,107	0.54
Middlesex,										254,838	152,075	0.60
Santucket,										3,818	2,094	0,55
Norfolk, .										115,102	67,278	0.58
Plymonth,										151,192	84,300	0.56
Suffolk, .									-	5,302	3,518	0.66
Worcester,										338,427	189,209	0.56

# $\label{eq:agricultural property by name} \textbf{--Continued.}$ FRUIT TREES AND VINES.

					Nu	MBER OF	FRUIT	TREES				
	Towns.	Apple	Apri- cot	Butter- nut	Cherry	Chest- nut	Crab- apple	Fig	Ilick- ory	Mul- berry	Nec- tarine	Peach
1	BARNSTABLE.	14,615	7	_	271	11	204	1	_	80	-	2,216
2	Barnstable,	2,448	_	-	3		25	-	-	2	-	300
3	Bourne,	901 40	_	_	14	5	4	_	_	_	_	30
5	Chatham,	10	-	_	-	_	2	_	_	-	_	_
ī	Eastham,	974	-	~	22	-	10	-	-	29	-	155
3	Falmouth,	2,009 1,078	_	_	27 55	2	19 13	1	_	3 12	_	315 136
1	Mashpee, Orleans,	217 2,760	<del>-</del> 5	_	11 74	_	25 73	_	_	28	-	10 949
2	Provincetown,* .	-	-	-	~	-	-	-	_	-0	_	-
3	Sandwich,	2,454 537	2	_	2 19	3	14	_	_	6	_	65 97
5	Wellfleet, Yarmouth,*	1,183	_	_	11	1	10	_	_	-	-	159 -
7	BERKSHIRE.	238,673	107	1,950	3,305	2,732	2,051	-	851	37	1	2,214
8	Adams,	7,588	1	8	114	-	91	_	-	1	1	492
	Alford Becket,	5,160 6,266	10	20 15	298 11	_	9 8	_	15	_	_	115 3
l	Cheshire	7,432	-	30	16 68	33	45 50		12	-	_	- 6
3	Clarksburg, Dalton,	2,011 5,814	-	57	12	300	115	_	_	-	-	4
1	Egremont, Florida	6,017 $3,225$	3	40 6	413 23	49	12 12	_	23	1 -	_	277 8
6 7	Great Barrington, .	14,485 3,427	2	125 368	519 26	94 332	114 17	_	72 4	14	-	208 6
3	Hancock,	7,673	_	1		-	20	_	-	-	-	4
	Lanesborough, . Lee,	7,056 $11,552$	20	129	19 89	15 50	36 78	_	1	1	_	1 43
l	Lenox,	7,403	2 25	60	103 40	36 2	215 20	_	9	2	-	145 20
3	Monterey,	$3,140 \\ 955$	-	-	10	-	4	-	-	-	-	4
1	New Ashford,	2,279 15,260	_	30 451	198	301	32 105	-	284	15	_	121
6	North Adams, .	3,781	-	21 1	190 23	_	54 33	-	_	_	_	63
3	Otis,	10,769 4,391	_	4	4	-	34	-	-	-	-	1
9	Pittsfield, Richmond,	15,591 5,553	2	203	105 128	260	192 460	_	_	_	_	102
1	Sandisfield,	15,415	2	46 12	74 25	55	60 24	-	1	_	-	78
3	Savoy,	4,748 13,908	6	150	325	274	72	~	161	1	-	246
5	Stockbridge, Tyringham,	9,272 4,078	30	87	167 63	514	54 22	-	187	2	_	143
6	Washington,	1,359	-	2 25	123	3 400	23	-	65	-	-	3
7 8	West Stockbridge, . Williamstown, .	9,896 11,003	_	63	102	9	32	Ξ	15	-	-	87
9	Windsor,	12,166	-	14	17	3	8	-	2	-	-	
0	BRISTOL.	117,390	65	227	2,609	868	518	2	289	80	12	17,949 706
52	Acushnet, Attleborough,	9,437 12,247	2	7 29	248 115	129	29 36	_	6	6	_	336
3	Berkley,	7,823 9,877	2	40	157 319	29	43 92	_	1 5	6 9	_	213 913
5	Dighton,	6,007	_	29	146	-	35	-	4	2	_	5,203 143
6	Easton,	4,137 3,192	_	5 3	144 177	27	28 10	_	_	-	_	473
8	FALL RIVER,	3,937 5,735	_	3	39 174	1	1 18	-	4	5	_	2,448
59 30	Freetown, Mansfield,	3,700	12	55	76	2	46	-	2	3	6	217 278
61 62	New Bedford, .	1,756 1,540	_	1	43 2	500	10	_	200		-	284
63 64	Raynbam, Rehoboth,	3,439 7,720	_	16	12 84	6 9	23	_	10	3 5	_	881 539
65	Seekonk,	5,412	-	5	149	2	34	-	2	5	-	899 514
36 37	Swansea,	3,476 7,683	2 3	3 24	\$8 242		19 27	_	25		-	1,249
68 69	TAUNTON, Westport,	8,717 11,495	42 2	1 4	97 397	151 5	24 30	2	21	23	2	2,038
70	DUKES.	7,697	_	_	96	-	147	-	25	-	-	872
71	Chilmark,	1,598	-	-	47	_	30	_	-	-	_	70
72	Cottage City,	367	-	-	7	_	24	-	-	-	-	172

<sup>\*</sup> No fruit trees and vines returned.

## 

		NUMBER	op Fru	TREES	_		Yalaa	GRAPE	VINES	Value of	_
Pear	Plum	Pome- granate	Quince	Shell- bark	Walnut	Total Number	Value of Fruit Trees	Number	Value	ail Fruit Trees and Vines	
7,190	210	_	2,346	_	4	27,155	\$67,932	3,692	\$6,799	\$74,701	1
1,756 45	9 4	-	469 110	_	-	$\frac{5,012}{1,113}$	12,620 1,557	477 19	543 22	13,163 1,579	2 3
s		-	-	-		40	500 9	-	- :	500 9	4 5
25 345	6	-	186	-	-	31 1,727	180 6,214	6 191	18 578	198 6,787	- 6 7
1,047 307	34 24	-	238 241			3,692 1,869	4,998 7,248	351 1,088	295 1,999	5,293 9,217	9
2,614	11 31	- 1	51 393	=	-	6,927	346 14,542	128 836	528 1,075	15,617	. 11 . 12
499 122	$\frac{3}{25}$	= :	86 210	-	- 4	3,123 1,034	6,921 3,922	157 138	157 472	7,078 4,391	13 14
367 -	63	-	362	-	_ _	2,189	8,875	801	1,117	9,992	15 16
17,729	7,039	3	1,447	22	155	278,346	\$510,119	5,903	\$10,767	\$520,886	17
722	290	-	43	-	- 23	9,351 6,274	28,852	159 136	373 228	29,225 22,891 7,753	18 19
399 76 578	128 89 209	-	97 2 5	- 1		6,470 8,365	22,663 7,737 20,106	6 157	16 293	7,753 20,899	$\frac{13}{20}$
178 492	82 138	-	12	-		$\frac{2,407}{6,932}$	6,723 12,495	55 284	91 925	6,814 18,420	1 22 23
603 89	$\frac{226}{26}$	3 -	102 5	5	27	7,801 3,396	32,110 3,771	229 1	407 1	32,517 3,772	24 25
1,464 159	344 91	-	178 3	-	11	17,630 4,433	37,263 6,807	812 25	1,674 47	38.997 6,854	26 27
47 651	$\frac{65}{213}$	-	$\frac{2}{15}$	-	-	7,812 8,066	10,335 12,928	2 34	71	10,337 12,999	28 29
1,145 1,273	289 305	-	108 84	-	2	13,484 9,639	13,414 16,222	245 398	331 788	13,745 17,010	30
281 59 113	$\frac{111}{26}$	-	13	=	2	3,659 1,058 2,482	3,948 1,774 6,570	119 10 14	120 11 19	4,068 1,785 6,589	33 34
862 754	327 267	-	60	2	16	18,002 5,133	49,758 18,387	375	702	50,460 18,357	35
215	199 68	-	17 4	-	-	11,261 4,583	7,703 2,855	214 31	508 26	8,211 2,581	37 38
1,329 650	221 127	-	89 34	1	-	18,114 6,965	26,092 9,466	246 92	333   129	26,425 9,595	39 40
574 147	$\frac{171}{27}$	_	49 1	1	2	16,528 4,986	21,326 3,532	198 17	617 18	21,943 3,550	41 42
1,463 1,071	498 289	_	297 139	8 -	63 4	17,472 11,881	31,329 18,167	576 486	911 825	32,240 18,992	43 44 45
373 12 661	163 57	=	26 1 20	=	-	4,776 $1,434$ $11,251$	4,395 1,526 22,248	104 4 112	113 3 223	4,508 1,529 22,471	46
1,153 59	$^{35}_{1,896}$	=	20 13	4	1	14,585 12,316	42,468 7,149	719	944 18	43,412 7,167	48 49
22,798	1,534	_	5,083	279	425	170,128	<b>\$</b> 317,770	19,638	\$20,724	\$338,494	50
1,005 1,422	39 273	-	177 1,091	- 29	18 112	11,680 15,827	15,287 40,074	1,469 1,468	1,330 607	16,617 40,681	51 52
989 2,411	60 132	=	179 448	37	13	9,566 14,238	15,582 22,362	653 1,216	476 885	16,058 28,247	53   54
1,146 518	48 26	-	633	66 18	4 10	13,883 4,987	15,592 18,312	9×6 424	845 1,057	16,437 19,369	55 56
894 728	147	-	306 21	5 -	-	5,207 4,817	21,505 5,208	555 153	1,490 176	20,295 5,684	57 58
704 606	52 74	-	125 90	16	153 33	9,414 4,938	9,281 7,310	8,947 551	2,449 785	11,730 8,045	59 60
1,549 173	14 6	-	113 18	6	1	3,758 2,787	15,450 2,707 17,957	1,123	1,300 180	16,750 2,887	61
648 1,959	45 47	=	134	14 10 3	1 9	5,199 10,533 8,693	14,719	2,352 305 1,099	1,961 2,878	19,918 15,652 22,463	63 64 65
1,719   1,419	128 103 130	-	326 398 398	1	39	6,031 11,675	19,585 10,218 26,782	559 1,677	1,900	11,006 28,682	66
1,851 1,020 2,037	91 111	-	139 346	74	26 5	10,950 16,495	13,700 25,839	859 543	270 1,061	13,970 26,903	68
1,399	41	-	1,341	-	3	11,621	\$19,134	910	\$1,058	\$20,192	70
308 128		-	221	-	_	2,274 711	3,844 1,474	54 67	58 119	3,902 1,593	71 72
128	1 3	1	°	<u> </u>		''1	1,717	0,	113	1,0,00	1.2

# AGRICULTURAL PROPERTY BY NAME — Continued. FRUIT TREES AND VINES — Continued.

					Nu	MBER OF	FRUIT	TREES				
	Counties, Cities, and Towns.	Apple	Apri- eot	Butter- nut	Cherry	Chest- nut	Crab- apple	Fig.	Hick- ory	Mul- berry	Nec- tarine	Peach
1 2 3 4	DUKES—Con.  Edgartown,	703 82 - 4,947	= = =	~	11 - - 31	-	23 - - 70	- - -	- - 25	-	-	99 _ 531
5	ESSEX.	251,313	34	557	3,077	488	1,544	17	860	160	4	12,818
6 7 8 9 9 1 1 1 1 2 1 3 1 4 4 1 5 5 6 1 1 1 1 2 2 1 2 2 2 2 4 2 5 6 6 2 7 8 8 3 3 3 3 3 3 4 5 3 6 7 3 8 3 9 9 4 0	Amesbury, Andover, Beverly, Boxford, Bradford, Danvers, Essex, Georgetown, GLOUCESTER, Groveland, Hamilton, HAVERHILL, Ipswich, LAWBENCE, LYNN, Lynnfield, Manchester, Marblehead, Merrimac, Middleton, Niddleton, Niddleton, Nahant,* Newbury, Newbury, Newbury, Rockport, Rockport, Rowley, Salisbury, Saugus, Swampscott, Topsfield, Weoham, West Newbury,	4,635 18,100 4,865 9,362 9,321 7,720 3,022 10,466 3,047 5,595 5,344 14,987 1,743 472 2,116 1,498 3,067 4,716 15,373 3,694 7,720 8,393 1,043 3,697 1,720 8,393 1,043 3,697 1,720 8,393 1,043 3,697 1,720 8,393 1,043 3,697 1,720 1,15,427	3 - 12 - 3 - 1 3 - 1 3 - 1	749 66 103 466 77 45 25 15 70 11 	78 491 1366 128 181 55 96 444 126 54 4201 93 37 4 500 25 111 31 382 266 -7 68 38 127 228 93 59 96 16 -113	117 1180 22 11 41 41 5 - 19 11 3 2 2 - - - - - - - - - - - - - - - - -	201 54 78 96 33 14 57 63 18 104 24 80 11 14 189 23 21 21 21 21 21 22 23 24 24 25 26 26 27 27 28 29 20 20 20 20 20 20 20 20 20 20	14	40 159 6 8 11 130 31 24 - - - - - - - - - - - - - - - - - -	8 4 4 3 3 4 4 5 6 6 5 1 1 1 1 2 0 2 0 2 2 2 1 1 5 2 2 1 1 1 5 6 6 6 7 6 7 6 7 6 7 6 7 6 7 6 7 6 7 6		406 536 459 323 302 716 427 270 190 193 65 1,461 1,800 69 104 484 51 1- 594 419 20 275 66 - 128 233 2,091 1427 66 66 66 66 68 68 68 68 68 68
41	FRANKLIN.	222,941	3	4,463	1,544	3,975	1,444	_	1,698	23	2	10,032
42 43 44 45 46 47 48 49 50 51 55 55 56 60 61 62 63 64 65 66 67	Ashfield, Bernardston, Buckland, Charlemont, Colrain, Conway, Deerfield, Erving, Gill, Greenfield, Hawley, Heath, Leverett, Leyden, Monroe, Monroe, Montague, New Salem, Northfield, Orange, Rowe, Shelburne, Shelburne, Shutesbury, Sunderland, Warwick, Wendell, Whately,	1,468 7,833 16,233 1,542 20,961 13,552 20,961 3,046 5,950 9,475 6,920 8,383 5,162 6,770 3,327 8,566 6,398 10,841 17,316 7,367 10,385 6,685 6,685 6,685 6,996	1	336 117 309 830 202 302 47 186 143 29 21 78 152 235 89 60 254 43 68 74 137	107 12 232 49 26 78 79 20 36 33 13 25 25 20 114 134 8 8 113 36 27 74 45	112 326 140 122 301 499 82 69 205 58 - - - - 104 460 558 - - 452 20 20 55 20 66 91 460 66 91 460 66 91 460 66 91 460 66 91 460 66 91 460 66 91 460 66 91 460 66 91 460 66 91 460 66 91 460 660 660 660 660 660 660 660 660 660	50 32 96 41 29 144 90 58 97 7 63 45 37 7 115 86 55 37 77 115 72 91 81 81 81 81 81 81 81 81 81 81 81 81 81		1 6 522 72 12 138 30 -2 3 4 4 -2 5 5 -2 13 8 3 1 1 113	1 3 11 - 2 3	2	784 52 438 865 725 768 233 56 271 23 24 21 143 1,183 1,183 1,103 5 5 5 5 5 1,155 218 324
68	HAMPDEN.	197,342	63	3,002	2,980	5,537	1,745	2	447	24	3	11,270
69 70 71	Agawam, Blandford, Brimfield,	13,520 7,226 9,526	6 - -	143 3 107	393 12 96	669 535	216 27 51	=	51 50	- -	·- -	893 112 69

## PROPERTY BY NAME.

# $\label{eq:agricultural property by name-continued.} \\ \text{FRUIT TREES AND VINES-Continued.}$

		NUMBE	of Fru	IT TREES			Value	GRAPE	VINLS	Value of	
Pear	Plum	Pome- granate	Quince	Shell- bark	Walnut	Total Number	of Fruit Trees	Number	Value	Fruit Trees and Vines	
241 8 - 714	12 	- - -	106 3 - 1,003	- - -	3	1,195 93 - 7,348	\$1,858 100 - 11,858	243 - - 546	\$209 - - 672	\$2,067 100 12,559	$\begin{array}{c} 1\\2\\3\\4\end{array}$
49,906	3,108	2	2,997	1,505	1,695	330,085	\$789,022	20,299	\$22,865	\$811,887	5
796 1,643 2,040 611 3,459 1,565 1,565 1,565 1,565 1,565 1,567 1,580 1,567 1,580 1,58	58 157 102 93 181 46 58 84 88 135 268 244 22 244 22 29 71 33 30 50 51 11 12 12 15 15 16 16 17 17 17 17 17 17 17 17 17 17 17 17 17		777 80 109 12: 244 388 61: 564 533 11 116 6339 42: 21 22: 21 237 44 1233 45 11 1232 7 7 11 567	114 4 2 108 194 466 210 122 54 137 188 - - - - - - - - - - - - -	50 9 10 32 22 164 125 18 10 100 144 479 479 479 14 36 36 3 3 192 115 105 105 105 105 105 105 105	6,302 21,454 8,923 10,860 14,125 10,239 4,971 13,040 4,971 7,489 6,553 22,245 24,115 3,730 4,466 2,711 2,323 3,927 5,388 18,735 4,109 23,646 8,204 18,418 12,221 2,929 13,535 10,934 1,509 5,160 13,578 15,509 5,160 13,578 15,509 5,604	10,946 25,270 21,694 50,181 26,227 30,687 32,783 22,988 17,602 33,688 50,727 11,290 9,457 19,815 9,355 92,887 10,675 45,280 45,280 45,783 45,783 45,783 45,783 45,783 45,783 45,783 45,783 45,783 46,440 16,122 23,255 6,440 16,122 23,255 6,440 16,122 23,255 16,566 3,728 23,255 16,566 3,728 23,255 16,566	734 1,744 672 561 855 628 249 1,156 626 1,080 727 772 772 772 376 143 124 8 182 202 202 347 1,257 606 475 475 470 475 470 471 471 471 471 471 471 471 471 471 471	1,088 1,008 938 696 1,315 762 760 1,447 858 789 206 1,087 929 939 339 15 158 1,390 479 449 709 606 1,667 1,353 545 110 184 45	12,034 37,612 26,208 22,300 51,446 26,989 31,447 33,551 24,756 17,808 34,775 51,656 11,654 9,766 19,830 9,543 33,477 10,534 21,752 45,729 16,134 20,182 27,841 17,336 46,238 6,550 16,336 5,511 3,725 23,740 13,791	6
1,253 12,835	87 3,010	_	52 6,515	131 956	24 854	17,926   270,295	\$483,739	11,796	\$12,041	38,204 \$495,783	40
660 387 1,015 730 649 547 1,211 200 251 648 293 196 281 503 805 572 700 805 536 201 664 174 522 221 221 221 221 221 221 221	211 51 145 231 143 143 1247 100 57 124 108 52 70 3 216 158 102 75 89 100 53 219 100 28 80		662 12 413 359 359 539 559 5776 40 222 255 38 120 210 210 210 210 210 210 210 210 210	8 132	20 346 466 208 108 108 55 8 2 2 5 13 35 58 25 14 17 25 14 25 14 25 25 25 25 25 25 26 27 27 28 28 28 28 28 28 28 28 28 28 28 28 28	4,400 8,932 15,776 4,420 33,161 16,775 16,394 5,653 7,474 10,772 7,612 8,818 6,009 7,990 3,500 11,109 9,079 13,198 19,918 7,517 11,106 5,640 5,673 8,751 7,344 8,710	23,129 13,574 24,266 24,061 25,262 20,183 56,815 4,134 13,568 46,757 7,193 16,228 11,566 26,615 4,967 16,255 9,518 20,469 22,213 13,886 13,886 13,886 14,211 10,710 13,761	606 290 570 704 1,905 1,205 39 195 36 197 111 113 36 458 631 1,043 602 233 110 7 1,029 213 110 111 112 113 114 115 115 115 116 117 117 117 117 117 117 117 117 117	510 288 501 423 212 739 1,950 57 230 713 104 212 123 185 69 591 308 1,328 1,228 1,228 742 46 678 188 105 279	23,639 14,162 21,767 25,084 35,474 29,913 58,765 4,191 13,828 47,500 7,297 16,410 11,659 26,800 5,027 16,73 14,074 14,074 14,074 14,074 14,257 11,388 8,611 7,215 11,040	42 43 44 45 46 47 48 49 50 51 52 53 54 55 56 67 66 67
15,702 1,884 481 765	5,428 282 345 357	6 - - 5	4,616 727 210 90	2,370 321 - 94	415 58 - 4	250,952 19,167 8,416 11,749	\$407,677 51,216 10,753 17,460	8,906 1,344 122 303	\$14,785 2,381 118 440	\$422,162 53,597 10,871 17,900	69 70 71

# $\label{eq:agricultural property by name-continued.} \\ \text{FRUIT TREES AND VINES-Continued.}$

HAMPDEN   Col.   Datter   Cheery   Crab   Fig.   High   Spring   Fig.   Cheery   C						Nu	MBER OF	FRUIT	TREES				
Chester   S.475   - 14		COUNTIES, CITIES, AND TOWNS.	Apple			Cherry			Fig				Peach
2 Chicopec, S. 5,307 2 8 90 186 cft0 159 - 190 2 - 1 4 1		HAMPDEN - Con.											
21	2 3 4 5 6 7 8 9 10 11 12 13 14 15 16 17 18	Chester, Chicopee, Granville, Hampden, Holland, Holyoke, Longmeadow, Ludiow, Monson, Montgomery, Palmer, Russell, Southwick, Springfield, Waies, Westfield, West Springfield,	8,367 21,233 10,634 2,983 7,883 6,834 8,420 12,214 5,059 9,704 3,458 10,849 7,014 5,505 4,648 12,211 10,429	25 -1 11 4 1 -5 3	80 84 123 67 197 13 164 225 106 177 52 134 35 51 7 867 82	186 218 104 31 252 48 229 155 46 141 31 108 190 16 23 326 141	619 1,626 166 3 149 4 9 397 137 48 - 144 94 490 220	159 50 51 256 40 129 57 19 49 123 63 123 18 136	1	83 5 10 19 7 9 25 5 26 - 8 12 2 - 47	5 4 4 3	2	706 147 627 880 170 417 49 706 1,279 261 2,487 81 460 2555 88 15 794 201 573
Belchertown	20	HAMPSHIRE.	210,609	70	1,268	1,914	1,860	983	-	1,007	4	-	11,096
45 Acton,	22 23 24 25 26 27 29 30 31 32 33 34 35 36 37 39 40 41	Belchertown, Chesterfield, Cummington, Easthampton, Easthampton, Easthampton, Granby, Greenwich, Hadley, Hatfield, Huntington, Middlefield, NORTHAMPTON, Pelham, Plainfield, Prescott, South Hadley, Ware, Westhampton, Williamsburg,	26,219 11,008 11,119 7,138 3,608 5,585 4,115 3,700 8,531 6,648 10,285 4,720 5,821 7,493 12,786 6,750 10,203 4,929 14,057	50	302 61 29 25 26 29 4 97 32 2 98 99 - 56 32 90 56 84 80 81	575 27 855 85 830 30 25 177 18 127 161 61 122 166 85 147 106 55	345 9 1 42 - 1 52 106 61 - 102 13 - 4 - 7 161 147 157 40 50 50 50 50 50 50 50 50 50 5	210 44 30 26 18 45 14 19 30 39 31 44 9 25 43 33 34 45 46 108 108 118 119 119 119 119 119 119 11		223 - 32 26 11 - 47 9 44 20 113 10 - 14 31 13	1		1,977 2,296 127 144 323 140 58 213 224 750 286 355 7 7 899 671 205 423 423 1,441 99
46 Arlington,	44	MIDDLESEX.	465,746	76	1,654	7,412	5,923	2,704	-	665	111	5	89,189
72 Mariborough, 24,427 - 77 414 72 101 - 4 3 - 4,73 Maynard, 3,505 - 1 32 - 15 74 Medford, 1,305 2 12 42 3 12 - 5 4 -	46 47 48 49 50 51 52 55 56 60 62 63 66 67 68 60 770 772 73	Arlington, Ashlay, Ashland, Ashland, Ayer, Bedford, Belmont, Billerica, Boxborough, Burlington, CAMERIDE, Carlisle, Chelmsford, Concord, Draent, Dunstable, Everett, Framingham, Groton, Holliston, Hopkinton, Hudson, Lexington, Littleton, Littleton, Lowell, Malden, Maynard, Maynard,	2,214 8,500 7,177 3,167 8,605 5,441 14,880 11,186 8,028 15,445 9,164 14,937 5,029 14,813 21,824 8,423 9,765 10,916 11,031 11,031 11,230 16,533 4,132 27,524 24,427 3,505	14 25		26 552 71 68 728 104 63 177 34 140 402 362 47 99 98 181 189 249 60 47 47 444 43 36 40 47 47 48 48 49 49 40 40 40 40 40 40 40 40 40 40 40 40 40	1,071 186 45 120 8 16 33 105 105 3 24 4 250 1,515 30 31 1 1 1 389 11 1 889 11 18	3 22 41 41 24 41 77 18 44 77 19 19 19 19 19 19 19 19 19 19 19 19 19		112 	3 -1 1 1  6 6 1  13 7 2 2 2  8 4  3		2,718 34 14,061 170 1,113 2,037 762 4,361 1,360 1,344 43 1,508 1,508 1,508 1,242 43 333 121 2,975 563 691 308 446 5,327 2,115 2,115 2,115 1,971

### PROPERTY BY NAME.

# AGRICULTURAL PROPERTY BY NAME—Continued. FRUIT TREES AND VINES—Continued.

		NUMBE	r of Fru	IT TREES			Value	GRAPE	VINES	Value of	=
Pear	Plum	Pome- granate	Quince	Shell- bark	Walnut	Total Number	of Fruit Trees	Number	Value	all Fruit Trees and Vines	
024 852 845 492 182 860 288 803 717 168 236 858 236 960 1,417 111 1,111 1,272 722	195 86 442 111 8 8 522 99 233 130 230 156 254 452 316 94 53 455 175 433	1	118 375 287 287 27 287 19 67 136 119 49 74 45 281 247 26 470 559 265	22 41 159 227 34 63 13 401 16 32 188 14 65 1 188 28 413	1 30 3 27 13 45 47 61 3 15 - 14 11 1 13 30 30 34	9,850 10,965 25,627 13,106 3,491 10,770 7,513 11,286 6,315 13,955 4,183 13,579 9,670 4,903 17,111 18,346 14,374	\$9,698 29,664 23,515 25,693 3,831 18,296 17,297 15,465 18,966 6,947 16,255 4,379 13,141 23,833 3,046 2,743 40,591 17,566 38,109	274 965 598 201 57 437 359 262 270 81 246 91 300 439 47 26 1,066 1,144 334	\$144 1,418 552 321 672 283 217 308 217 308 2120 351 1,256 36 3,556 1,273 723	\$9,842 31,982 24,957 25,554 3,911 15,968 16,552 19,274 6,626 16,617 4,499 15,492 25,199 2,779 44,147 18,859 38,832	1 2 3 4 4 5 6 6 7 8 9 10 11 12 13 14 15 6 16 17 18 19
12,658	3,194	5	3,544	627	905	249,744	\$364,938	9,529	\$10,902	\$375,840	20
1,085 1,551 1855 571 921 226 80 289 164 837 287 350 796 206 148 624 361 1,819 446 221 451	476 365 65 145 101 22 2 35 50 35 447 78 120 110 55 91 67 111 94 202 232 67 50 176	5	568 387 65 60 125 12 28 129 1160 52 133 777 25 83 201 60 179 271 79	88 42 10 10 114 12 23 253 253 10 1 11 10 15 11 10 15 20 1 1 1 1 10 15 15 15 15 15 15 15 15 15 15 15 15 15	120 102 35 17 33 9 15 15 15 15 10 110 33 34 15 15 5 5 5 7 17	21,297 32,667 11,591 12,184 8,913 4,142 5,931 4,935 3,738 11,647 1,738 9,742 1,738 11,467 9,263 14,467 9,263 11,467 12,120 12,120 12,120 17,114 17,118	37,484 65,728 9,862 7,723 10,211 4,418 6,827 14,789 2,981 16,673 11,687 11,687 14,855 10,153 3,783 10,983 13,614 17,100 27,818 6,131 24,790 29,023	2,615 1,522 1,522 125 306 24 108 314 30 334 228 197 124 1,524 196 35 321 104 649 076 122 153 185	2,166 2,229 148 123 632 71 225 214 234 432 440 205 113 1,213 247 45 178 1618 756 164 249 266	39,650 67,957 10,919 7,846 10,843 4,459 5,552 15,003 3,005 11,717 11,569 9,150 16,068 10,400 3,823 11,112 18,753 17,718 28,574 6,288 25,009 29,280	21 22 23 24 25 26 27 28 29 30 31 32 33 34 43 55 36 37 40 41 42 43
79,871	7,111	1	8,432	2,262	1,048	672,210	\$1,234,013	145,109	\$111,768	\$1,345,751	44
1,640 1,339 1,018 873 278 778 10,835 1,474 608 437 1,220 253 1,005 1,335 942 2611 1,236 2,512 1,172 994 863 1,557 2,604 1,980 1,467 303 3,698 3,698 1,992 768	281 11 404 404 32 102 105 183 90 0155 157 318 157 32 230 274 32 296 100 125 162 238 78 162 163 163 164 165 165 165 165 165 165 165 165	-	50 117 555 148 13 116 1,526 2455 181 5 77 100 00 118 3 89 57 500 221 48 36 211 299 354 79 28 33 14 49	30 224 118 118 6 6 31 22 2 4 1 1 8 377 - 399 76 	-	29,756 3,834 25,277 9,417 4,976 11,509 18,502 21,219 13,715 7,844 16,164 6,661 22,230 22,195 30,007 10,210 11,727 13,445 15,250 20,550 17,00 20,550 17,00 20,550 20	65,569 12,017 24,489 12,703 7,673 17,751 54,508 23,347 29,917 12,538 5,570 12,052 20,451 24,443 32,663 8,692 5,577 105,425 105,425 105,426 26,474 30,148 30,188	3,533 685 28,228 1,507 528 1,500 242 10,005 4,242 244 2,000 18,760 1,205 663 317 1,905 1,181 1,654 1,702 1,181 1,654 1,702 1,331 3,832 2,40 3,531 3,83	3,149 1,109 13,633 1,435 301 4477 4,475 2,253 2,000 311 18,031 2,057 2,057 2,157 2,557 2,157 2,157 2,157 1,638 1,157 1,582 2,101 1,793 1,582 2,101 1,793 1,582 2,101 1,793 1,582 1,103 1,157 1,582 1,103 1,157 1,582 1,103 1,148	68,718 13,126 38,122 14,140 7,974 18,258 55,025 27,832 32,170 12,834 7,570 12,834 43,720 9,134 6,092 48,791 107,139 16,055 14,630 28,131 31,730 54,890 12,247 2,257 62,794 9,046 3,186	45 46 47 48 49 50 51 51 52 53 54 55 50 61 62 63 64 63 64 67 71 72 73

## ${\tt AGRICULTURAL\ PROPERTY\ BY\ NAME-Continued.}$

### FRUIT TREES AND VINES - Continued.

					Nr.	MBER OF	FRUIT	Trees				
	Towns.	Apple	Apri- cot	Butter- nut	Cherry	Chest-	Crab- apple	Fig	llick- ory	Mul- berry	Nec- tarine	Peach
1 2 3 4 4 5 5 6 6 7 8 9 10 11 12 13 14 15 16 17 18 19 20 21	MIDDLESEX-Con. Melrose, Natick, Newton, North Reading, Pepperell, Reading, Shirley, Somerville, Stoneham, Stow, Sudbury, Townseud, Tyngsborough, Wakefield, Waltham, Wayland, Westford, Westford,	1,754 4,167 4,249 5,570 9,513 8,995 15,440 17,769 13,048 17,442 6,942 2,192 2,192 2,192 6,558 3,1,072 6,576 6,576 10,209	1	1 8 12 23 22 23 21 90 4 46 106 36 74 47 25 68 28	733 377 415 102 655 400 243 1100 219 219 221 6 6 266 152 34 65 600 456	1 1 237 11 159 6 6 13 285 7 341 103 10 7 476 16 6 2 18 33 63 63 3	4 16 36 63 35 26 13 89 1 21 21 54 105 88 91 64 20 33 9 10 104		23 24 25 63 63 15 17 17 15 8 8		5	600 6 520 155 925 83 11,092 965 162 1,287 1,202 4,725 45 224 4,935 60 60 60 278 5,990
22 23 24	Wilmington,	4,606 3,273 4,028	-	20 10 2	73 117 57	15 5 8	88 57 25	-	160	1 -	-	135 733 468
25 26	NANTUCKET.	-	-	-	30 30	-	-	_	-	-	-	_
27	NORFOLK.	82,946	32	276	2,080	387	1,842	_	74	17	-	4,736
28 20 31 32 33 34 43 35 40 41 44 44 45 47 48 49 50 51 52 53	Bellingham, Braintree, Brookline, Canton, Cohasset, Dedham, Dover, Foxborough, Franklin, Holbrook, Ilyde Park, Medfield, Medway, Millis, Milton, Norfolk, Norwood, Quincy, Randolph, Sharon, Stoughton, Walpole, Wellesley, Weymouth, Wrentham,	3,580 4,036 705 2,286 2,104 4,396 3,398 4,027 7,251 120 2,908 3,592 2,918 65,540 1,358 650 1,902 2,378 2,503 4,037 3,708 8,124 10,076	20	15 6 -1 11 12 17 10 0 67 63 3 3 3 3 3 7 7 7 8 8 5 7	61 251 104 89 43 85 64 114 128 88 84 55 51 109 25 130 109 105 23 105 22 274	- 4 1 - 1 94 40 1000 1 1 6 - 2 1 1 - 6 1 1 - 577 24	69 16 20 15 6 8 8 59 36 16 4 4 10 29 42 - - 8 18 18 18 19 10 6 29 5 5 5 5 5 5 6 10 10 10 10 10 10 10 10 10 10 10 10 10		10 	1 2		70 152 31 40 177 24 539 147 32 2 761 181 77 222 294 42 94 72 10 26 44 183 903 224
54	РЬҮМОСТИ.	84,788	12	79	984	112	364	-	474	63	6	10,274
55 56 57 58 59 60 61 62 63 64 65 66 67 68 69 70	Abington, Bridgewater, Brockton, Carver, Duxbury, East Bridgewater, Halifax, Hanover, Hamson, Hull, Kingston, Lakeville, Marion, Marshfield, Mattapoisett, Middleborough,	1,075 3,947 2,236 3,396 3,396 3,166 2,136 3,045 2,236 2,975 7,221 753 5,637 2,410 12,239	1	13 	29 34 6 6 44 18 20 10 33 50 7 7 101 14 121	1 12 1 1 - - 8 8 42 - 4 4	32 233 15 44 6 18 2 14 6 - 37 14 6 12 2 38 23		-6 6 6 -3 3 3 -10 2 2 4 429 5 1	- 2 2 1 8 - 1 1 1 1 1 3		120 361 22 305 446 4 120 68 107 348 - 930 596 102 2,182 153 1,116

# AGRICULTURAL PROPERTY BY NAME — Continued. FRUIT TREES AND VINES—Continued.

		NUMBER	e of Fet	IT TREES	3		Value	GRAPE	Vines	Value of	
Pear	Plum	Pome- granate	Quince	Shell- bark	Walnut	Total Number	of Fruit Trees	Number	Value	all Fruit Trees and Vines	
623 1,435 5,002 625 1,448 9445 807 1,133 400 475 768 2,000 782 1,148 248 248 1,149 2,680 1,023 1,402 3,155 482 9,235 1,682	129 51 46 100 190 22 58 156 156 127 45 51 127 45 51 11 16 62 62 62 63 75 75 11 12 77 86 77 78 78 78 78 78 78 78 78 78 78 78 78		65 66 68 132 733 226 97 22 4 54 54 7 119 53 69 233 227 53 224 44 54 54 53 69 53 69 53 69 53 69 53 53 69 54 54 54 54 54 54 54 54 54 54	577 133 409 771 166 607 4 4 4 43 5 5 198 100 244 11 21 24 1 7 1 7 3 3	14 25 33 106 3 254 2 2 3 3 3 3 3 3 3 3 3 3 3 3 3 3 3 3 3	3,008 5,778 11,981 6,555 12,880 5,292 27,760 12,750 14,750 16,516 21,772 8,130 18,901 7,475 8,696 8,696 6,771 12,696 8,696 6,447	\$3,977 11.140 20.840 16.020 17.030 9,301 30,533 52,237 2,140 21.545 21.114 19,550 9,630 19,055 16,237 15,444 40,750 24,487 9,630 10,191 11,538	349 1,108 602 2,620 1,490 8,934 1,045 121 655 8,146 4615 8,22 443 1,613 25 1,021 5,360 2,307 609	\$233 2,005 1,821 706 1,200 7,943 1,506 130 167 6,522 617 1,500 7,007 65,521 65,	\$1,210 14.045 25.729 16,752 19,475 10,561 47,479 33,803 2,230 2,661 13,167 24,021 16,147 20,164 16,147 20,501 16,276 15,705 43,344 23,337 10,228 10,356 12,203	1 2 3 4 4 5 6 6 7 8 9 10 11 12 13 14 15 16 17 12 12 12 12 12 12 12 12 12 12 12 12 12
4	-	-	-	-	-	34	\$20 20	i - 1	-	\$20 20	25 26
	1 001	ĺ	0.090		507			20, 122	\$99.109	\$291,652	27
21.791 420	1,331 126	-	2,032 119	516 12	597 2	118,607 4.778	\$260,549 6,252	20,138 427	\$22,103 451	6,703	28
1,883 1,397 542 433 844 561 1,441 406 889 890 478 272 2,520 11,652 401 302 425 561 433 401 301 403 403 403 403 403 403 403 403 403 403	111 310 48 43 43 63 83 30 14 40 19 22 56 57 67 71 83 219		116 10 5 30 6 43 203 50 9 1 150 50 20 20 20 41 12 19 29 66 42 350 179 057	122 9 9 27 3 3 3 3 3 4 24 25 133 17 7 9 9 34 12 2 12 2 4	5 4 13 13 1 1 2 4 4 7 7 1 1 2 3 3 3 1 3	6,682 2,274 4,722 6,671 1,300 4,302 4,303 4,303 4,303 6,621 1,502 1,503 5,107 4,303 5,107 4,303 5,107 4,303 5,107 4,303 5,107 4,303 5,107 4,303 5,107 4,303 5,107 4,303 5,107 4,303 5,107 4,303 5,107 4,303 5,107 4,303 5,107 4,303 5,107 6,621 6,621 6,621 6,631	16,945 16,564 5,663 9,915 17,082 17,426 12,465 13,851 2,394 4,54 7,337 8,982 10,854 12,19 9,489 6,454 1,841 5,613 9,000 5,862 11,808 11,502 13,583 28,077	1,316 1,325 1,443 424 202 433 831 110 6 480 2,003 130 1553 437 740 115 235 257 250 1,869	2,028 157,704 1,143 5500 693 1,172 124 4 4 307, 802 2 390 7511 952 2011 2011 388 500 363 858 858 8,288 2,318	18,079 11,021 10,148 17,651 13,080 13,158 15,023 2,518 8,150 9,144 11,244 10,441 6,665 5,050 6,004 9,500 6,225 12,500 15,901 09,212	29 30 31 32 33 36 36 36 37 36 40 41 42 43 44 45 46 47 47 48 49 50 51 52 53
15,634	942	1	1,451	493	347	116,021	\$242,971	19,847	\$20,601	\$263,572	54
96 1,163 452 386 712 558 281 454 432 1,019 704 628 133 1,264 202 2,274	45 15 11 118 20 110 1 44 19 		7 49 39 18 18 13 21 35 56 118 9 66 73 218	1 61 23 3 5 6 6 6 1 1 3 3 18 8 2 7 2 7 2 2 2 7	20 	1,202 5,671 2,429 4,153 5,264 2,873 3,647 2,881 8,951 4,907 9,215 1,648 9,359 2,655 16,315	4.177 10.196 4.826 5.880 14.238 5.867 7.076 9.612 5.00 12.030 12.144 2.843 18,444 4.636 20,501	1,320 923 335 594 459 364 759 136 457 358 601 368 23 959 2,604	2,556 731 525 809 881 378 607 311 549 440 27 1,204 120 2,701	5,996 8,738 7,625 10,052 50 12,704 12,547 2,870 19,648	55 56 57 58 59 60 61 62 63 64 65 65 67 67 71

# AGRICULTURAL PROPERTY BY NAME—Continued. FRUIT TREES AND VINES—Continued.

					Nu	MBER OF	FRUIT	TREES				
	Counties, Cities, And Towns.	Apple	Apri- cot	Butter- nut	Cherry	Chest- nut	Crab- apple	Fig	Hick- ory	Mul- berry	Nec- tarine	Peach
	PLYMOUTH-Con.											
1 2 3 4 5	Pembroke, Plymouth, Plympton, Rochester, Rockland,	4,125 2,472 3,892 8,006 262	5 6	1 2 5 -	29 44 65 81	3 13 11 -	4 24 6 29		1 1 1 1	1 -		419 649 205 523
6 7 8 9 10	Scituate,	2,478 1,242 1,919 965 1,521	-	2 - 1	94 17 9 9 17	3 - 6	11 6 1 4 14	-	5	11 12 20 20 2	6	639 296 418 107 38
11	SUFFOLK.	7,749	6		232	9	22	4	-	2	5	4,127
12 13 14 15	Boston, Chelsea, Revere, Winthrop,	4,502 164 1,576 1,507	1 5 -	-	158 7 17 50	9 -	7 - 5 10	1 3	-	2 - - -	5	2,382 5 1,515 225
16	WORCESTER.	605,729	44	5,163	10,109	6,853	18,533	7	1,428	205	14	100,053
17 18 19 20 21 22 22 25 26 27 28 29 30 31 32 33 33 34 44 45 46 47 48 49 49 49 49 49 49 49 49 49 49 49 49 49	Ashburnham, Athol, Auburn, Barre, Berlin, Barre, Berlin, Blackstone, Bolton, Boylston, Brookheld, Charlton, Clinton, Dana, Douglas, Dudley, FTTCHEURG, Gardner, Grafton, Hardwick, Harvard, Holden, Hubbardston, Lancaster, Leominster, Leicester, Leominster, Lunenburg, Mendon, Milford, Milbury, New Braintree, Northbroough, Northbridge, North Brookfield, Oakham, Oxford, Paxton, Petersham, Phillipston, Princeton, Royalston, Rutiand, Shrewsbury, Southborough, Southborough, Southbridge, Spencer, Sterling, Sturbridge, Syencer, Sterling, Sturbridge, Sutton, Templeton, Uxbridge, Warren, Webster,	6,805 9,524 4,431 18,771 11,500 7,480 1,762 9,195 7,732 13,291 1,626 5,367 7,925 16,118 3,231 13,861 16,962 27,717 11,310 11,112 8,724 10,693 16,346 17,842 19,997 9,255 20,971 5,868 13,361 2,200 8,744 4,904 7,754 4,904 7,754 11,689 6,315 11,150 11,689 9,724 13,890 6,315 11,150 11,689 9,724 13,890 6,315 11,150 11,689 9,724 10,056 11,753 6,720 10,886 10,785 6,720 10,886 11,753 11,753 11,753 11,753 11,753 11,753 11,753 11,753 11,753 11,753 11,753 11,753 11,753 11,753 11,753 11,753 11,756 11,753 11,756 11,753 11,756 11,753 11,756 11,753 11,756 11,753 11,756 11,753 11,756 11,757 11,753 11,756 11,753 11,756 11,753 11,756 11,756 11,753	17	9 755 322 46 46 149 232 1109 126 129 126 139 127 144 154 154 154 154 154 154 154 155 111 146 167 169 112 111 146 169 1111 146 169 1111 146 169 1111 146 169 189 189 189 189 189 189 189 189 189 18	39 202 41 184 162 208 116 60 208 219 313 419 38 106 109 27 61 278 123 506 161 192 154 194 151 194 151 192 157 133 433 433 433 180 588 384 97 130 226 131 187 192 123 433 433 443 434 446 446	72 70 173 72 315 166 218 180 70 117 223 1,566 143 144 12 100 137 2×6 6 14 34 43 43 350 102 49 300 108 183 105 108 183 101 108 120 109 108 120 120 120 120 120 120 120 120 120 120	23 177 54 157 85 81 80 83 111 14 97 83 84 97 83 12 132 145 132 145 157 82 93 93 93 93 93 93 157 94 95 96 97 97 98 97 98 98 98 98 98 98 98 98 98 98	44	20 144 6 -13 30 55 55 25 41 -1 -33 10 10 160 17 -1 -1 -1 -1 -1 -1 -1 -1 -1 -1	700 TIL TIL TIL TIL TIL TIL TIL TIL TIL TIL	14	377 369 2,314 572 2,883 3,449 1,857 602 2,474 1173 7,264 5,172 13,743 6,173 306 6,1,290 1,872 13,743 6,173 240 612 2,474 1,872 1,190 10,903 10,913 1,5100 11,907 11,907 11,102 11,102 11,103 11,489 11,1532 11,100 11,489 11,1532 11,100 11,489 11,100 11,102
69 70 71 72 73 74	Westborough, . West Boylston, . West Brookfield, . Westminster, . Winchendon, . Worcester, .	14,760 10,117 4,653 12,924 6,863 27,092	1 - - -	69 36 129 2 234	178 64 392 10 578	148 4 174 326	107 45 152 8 281	-	16 9 1 - 27	21 5	-	3,044 254 1,383 29 5,903

# AGRICULTURAL PROPERTY BY NAME — Continued. FRUIT TREES AND VINES — Continued.

		NUMBER	R OF FRU	IT TREES			Value	GRAPI	VINES	Value of	
Pear	Plum	Pome- granate	Quince	Shell- bark	Walnut	Total Number	of Fruit Trees	Number	Value	all Fruit Trees and Vines	
343 583 478 691 84 1,074 427 575 115 442	24 27 43 61 12 32 33 13		6 65 86 366 23 4 - 18 61	16 6 3 - 8 - 10 208	- - - - - - 9	4,970 3,870 4,800 9,785 358 4,872 2,042 2,945 1,244 2,344	\$11,189 7,279 12,112 11,475 1,943 18,686 7,402 7,375 3,815 6,191	198 508 166 7,130 86 834 280 101 50 159	\$227 592 517 4,076 84 1,383 513 205 71 286	\$11,416 7,871 12,429 15,551 2,024 20,669 7,915 7,580 3,886 6,477	1 2 3 4 5 6 7 8 9
31,996	139	1	234	7	-	44,583	\$85,146	1,410	\$2,740	\$87,886	11
8,563 387 21,682 1,364	105 15 9 10	- - - I	12 7 160 55	2 5 -	-	$\begin{array}{c} 15,742\\ 586\\ 24,980\\ 3,225 \end{array}$	31,973 1,425 38,629 13,119	865 15 324 206	1,707 3 265 765	33,680 1,428 38,891 13,884	12 13 14 15
67,478	12,791	6	11,875	4,822	3,059	848,169	\$1,519,533	89,799	\$89,763	\$1,609,296	16
437 938 723 1,198 894 1,383 700 966 1,398 1,27 286 2,266 2,729 1,877 1,877 1,700 1,080 1,080 2,729 2,729 1,877 1,877 1,255 1,663 390 671 314 624 322 1,295 648 1,332 1,793 714 1,465 1,536	130 188 54 170 493 192 628 877 181 95 30 97 29 63 900 63 3900 212 247 258 144 1,735 104 231 841 150 119 48 905 161 50 233 239 65 165 165 165 165 165 165 165 165 165	1 2 2	12 34 4 97 76 154 281 163 124 155 155 155 155 155 155 155 155 155 15	2 22 22 28 88 1 102 711 35 35 148 3	4 2 2 1711 18 110 110 110 110 110 110 110 110 11	7,919 11,606 7,976 21,972 16,516 9,640 8,108 12,638 10,164 18,294 1,829 9,950 29,889 3,616 22,881 12,637 146,557 19,235 13,288 13,880 13,278 24,161 11,791 1	14.742 14.145 9.768 43,039 30,427 13.8537 35,061 16.729 20,039 31.457 2,753 6,554 13,654 21,070 57,724 20,555 114.308 18,951 26,502 40,150 6,504 11,291 14,363 14,567 14,567 14,568 22,5755 14,582 28,619 34,7702 4,557 14,582 28,619 34,7702 4,557 14,582 21,516 5,747 43,812 22,619 34,7702 4,557 15,026 6,222 15,146 5,747 43,812 21,000 16,002 13,420 16,003 13,420 16,003 13,420 16,003 16,003 16,003 16,003 16,003 16,003 16,003 16,003 16,003 16,003 16,003 16,003 16,003 16,003 16,003 16,003 16,003 17,171 18,006 54,152 19,078 9,658 9,658	237 804 1,326 5,317 1,043 766 552 400 655 316 153 397 10,586 1,585 20,033 790 11,46 20,763 6,010 701 827 791 11,515 11,416 21,418 21,41	227 1,169 1,288 1,507 2,372 1,015 615 505 1,069 813 159 240 682 20,680 99 3,414 9,521 615 816 1,389 1,290 1,319 467 727 358 451 605 887 424 970 427 427 1,616 1,719 1,729 1,729 1,729 1,721 1,616 1,729 1,731 1,741 1,742 1,741 1,742 1,741 1,741 1,742 1,741 1,741 1,742 1,741 1,741 1,742 1,741 1,74	14,969 15,324 11,956 44,546 32,799 14,578 38,676 6,715 6,715 6,715 6,715 18,894 21,309 124,219 19,796 27,318 41,539 10,123 74,317 55,640 27,705 15,692 35,429 4,915 18,757 16,022 4,915 18,757 16,022 11,377 11,011 9,753 25,755 16,817 11,609 11,488 31,827 12,955 14,695 15,488 31,827 19,534 20,538 31,827 19,534 20,538 31,827 19,534 20,538 31,827 19,534 20,538 31,827 11,377 11,011 9,753 11,377 11,011 9,753 11,955 16,514 11,605 17,705 11,955 16,514 11,605 17,101 11,011 9,753 10,955 10,515 10,955 10,515 10,955 10,9	177 188 199 201 222 233 244 225 265 266 267 268 269 269 269 269 269 269 269 269 269 269

# AGRICULTURAL PROPERTY BY NAME — Continued. FRUIT TREES AND VINES—Continued.

							Nu	MBER OF	FRUIT	TREES				
	THE STAT	,		Apple	Apri- cot	Butter- nut	Cherry	Chest- nut	Crab- apple	Fig	Hick- ory	Mul- berry	Nee- tarine	Peach
1	THE STA	TE.		2,507,538	519	18,669	36,643	28,705	32,101	33	7,818	806	52	276,846
2	Barnstable,			14,615	7	-	271	11	204	1	i -	80	_	2,216
3	Berkshire,			238,673	107	1,980	3,305	2,732	2,051	-	851	37	1	2,214
4	Bristol, .		٠	117,390	65	227	2,609	868	518	2	289	80	12	17,949
5	Dukes, .	•	•	7,697	-	-	96	~	147		25	-	-	872
6	Essex, .	•	•	<b>251,</b> 313	34	557	3,077	489	1,544	17	860	160	4	12,818
7	Franklin, .	•	•	222,941	3	4,463	1,544	3,975	1,444	_	1,698	23	2	10,033
8	Hampden,		•	197,342	63	3,002	2,980	5,537	1,745	2	447	24	3	11,270
10	Hampshire,	•	•	210,609	70	1,268	1,914	1,860	983	-	1,007	4	-	11,096
11	Middlesex,	•	•	465,746	76	1,654	$7,412 \\ 30$	5,923	2,704	_	665	111	5	89,189
12	Nantucket, Norfolk, .	•	•	82,946	32	276		337	1,842	-	74	17	-	4.500
13	Plymouth,	•	•	84,788	12	79	2,080 984	112	364	-	474	63	6	4,736
14	Suffolk, .	•	•	7,749	6	13	232	9	22	4	4/4	2	5	10,274 4,127
15	Worcester,	•	٠	605,729	44	5,163	10,109	6,853	18,533	7	1,428	205	14	100,053
10	wordester,	•	٠	000,129	44	0,105	10,109	0,000	10,000	' '	1,420	200	14	100,000

## RECAPITULATION — NUMBER AND VALUE OF APPLE TREES. FOR THE STATE AND COUNTIES.

	Т	не S	TATE	, ANI	Cot	JNTIE	s.				Number	Value	Average Value
			THE	ST	'ATI	Ξ.					2,507,538	\$4,972,896	\$1.98
Barnstable,											14,615	41,655	2.85
Berk <b>shir</b> e,											238,673	434,862	1.82
Bristol, .									٠		117,390	238,729	2.03
Oukes, .					٠						7,697	13,557	1.76
Cssex, .			,								251,313	635,273	2.53
Franklin, .								,			222,941	413,244	1.85
Iampden,	•		٠	٠							197,342	321,707	1.63
Iampshire,											210,609	309,181	1.47
Iiddlesex,							٠				<b>4</b> 65 <b>,</b> 746	958,509	2.06
Vantucket,			٠								-	-	-
Vorfolk, .						٠				.	82,946	192,840	2.32
Plymouth,										$\cdot$	84,788	189,180	2.23
uffolk, .											7,749	30,643	3.95
Voreester,											605,729	1,193,516	1.97

# AGRICULTURAL PROPERTY BY NAME — Continued. FRUIT TREES AND VINES — Continued.

		NUMBER	R OF FRU	IT TREES			Value	Gram	VINES	Value of	
Pear	Plum	Pome- granate	Quince	Shell- bark	Walnut	Total Number	of Fruit Trees	Number	Value	all Pruit Trees and Vines	
356,991	45,878	25	51,913	13,859	9,507	3,387,903	\$6,311,563	256,976	\$346,919	\$6,658,482	
7,190	210	_	2,346	-	4	27,155	67,932	3,692	6,799	74,731	. :
17,729	7,039	3	1,447	22	155	278,346	510,119	5,(0)3	10,767	520,886	:
22,798	1,534	-	5,083	279	425	170,128	317,770	19,638	29,724	555,494	
1,399	41	l - i	1,341	-	3	11,621	19,134	910	1,058	20,192	
49,906	3,108	2	2,997	1,505	1,695	330,085	789,022	20,209	22,865	511,557	
12,835	3,010	-	6,515	956	854	270,295	483,739	11,796	12,014	495,783	
15,702	5,428	6	4,616	2,370	415	250,952	407,677	8,506	14,785	422,462	
12,658	3,194	5	3,544	627	905	249,744	364,988	9,529	10,902	375,840	
79,871	7,111	1	8,432	2,262	1,048	672,210	1,234,013	145,109	111,768	1,345,751	1
4	1 001	-	0.000		507	34	20			20	1
21,791	1,331		2,032	516	597	118,607	269,549	20,138	22,103	291,652	1
15,634	942	1	1,451	493	347	116,024	242,971	19,847	20,601	263,572	1
31,996	139	1	234	4 600	2.050	44,533	85,146	1,410	2,710	57,588	1
67,478	12,791	6	11,875	4,822	3,059	848,169	1,519,588	89,799	89,763	1,609,296	Į I

## RECAPITULATION—NUMBER AND VALUE OF PEACH TREES. FOR THE STATE AND COUNTIES.

		Т	не S	TATE	, AND	Cot	NTIE	s.			Number	Value	Average Value
				тні	E ST	AT	E.				276,846	\$192,346	\$0.70
Barustable,											2,216	3,415	1.54
Berkshire,											2,214	2,502	1.04
Bristol, .											17,949	12,441	0.69
Dukes, .											872	948	1.03
Esscx, .											12,818	11,334	0.55
Franklin, .											10,032	5,533	0.58
Iampden,											11,270	6,562	0.58
Tampshire,											11,096	8,800	0.79
diddlesex,											89,189	44,663	0.50
Nantucket,						-					-	-	-
Vorfolk, .											4,736	5,662	1.20
Plymouth,											10,274	8,177	0.80
uffolk, .											4,127	2,426	0.59
Vorcester,	•										100,053	79,763	0.80

# AGRICULTURAL PROPERTY BY NAME — Continued. FRUIT TREES AND VINES — Concluded.

## RECAPITULATION — NUMBER AND VALUE OF PEAR TREES. FOR THE STATE AND COUNTIES.

		7.	Гне 5	STATI	e, an	D Co	UNTI	es.			Number	Value	Average Value
				тин	sr.	ATE	: <b>.</b>				356,991	\$750,018	\$2.10
Barnstable,											7,190	17,173	2.39
Berkshire,											17,729	41,702	2.35
Bristol, .				,							22,798	49,938	2.19
Dukes, .					٠						1,399	2,856	2.04
Essex, .											49,906	110,053	2.21
Franklin,											12,835	26,784	2.09
Hampden,											15,702	34,508	2.20
Hampshire,										.	12,658	21,486	1.70
Middlesex,											79,871	163,040	2.04
Nantucket,										.	4	5	1.25
Norfolk, .											21,791	54,425	2.50
Plymouth,											15,634	37,353	2.39
Suffolk, .	,										31,996	50,415	1.58
Worcester,										.	67,478	140,280	2.08

## RECAPITULATION—NUMBER AND VALUE OF GRAPE VINES. FOR THE STATE AND COUNTIES.

		Т	HE S	STATE	, AN	D Co	UNTII	is.			Number	Value	Average Value
			,	THE	ST	ATE	2.				356,976	\$346,919	\$0.97
Barnstable,											3,692	6,799	1.84
Berkshire,	•		•								5,903	10,767	1.82
Bristol, .	•	•							٠	.	19,638	20,724	1.06
Dukes, .	•									.	910	1,058	1.16
Essex, .											20,299	22,865	1.13
Franklin, .							-				11,796	12,044	1.02
Hampden,			•							.	8,906	14,785	1.66
Hampshire,										.	9,529	10,902	1.15
Middlesex,			٠								145,109	111,768	0.77
Nantucket,											-	-	-
Norfolk, .											20,138	22,103	1.10
Plymouth,											19,847	20,601	1.04
Suffolk, .											1,410	2,740	1.94
Worcester,											89,799	89,763	1.00

## PROPERTY BY NAME.

# $\label{eq:agricultural property by name-continued.}$ RECAPITULATION. FOR THE STATE.

CLASSIFICATION OF PROPERTY.	Basis	Quantity	Value	Average Value	Number of Cities and Towns making return	Number ef Persons making return	Average Value to each Person
Land.	acres	3,898,42914	\$110,700,707	-	-	-	_
Cultivated: Hay (used for), Principal crops (used for), Market gardeus, Nurseries, Orchards, Seed gardens, Other cultivated, Cranberry bogs,	acres acres acres acres acres acres acres	623,521 <sup>1</sup> <sub>8</sub> 177,210 <sup>2</sup> <sub>8</sub> 8,801 <sup>2</sup> <sub>8</sub> 793 <sup>2</sup> <sub>8</sub> 23,799 <sup>3</sup> <sub>4</sub> 638 100,602 <sup>1</sup> <sub>3</sub> 3,532 <sup>7</sup> <sub>8</sub>	37,010,507 10,881,033 3,088,826 421,166 2,182,836 51,509 5,417,654 838,187	\$59.36 61.41 318.55 500.52 91.72 80.83 53.85 218.68	349 341 270 134 336 85 340 19	43,043 53,649 5,230 299 11,214 175 14,180 635	\$859.85 323.37 956.29 1,408.58 194.65 294.85 382.06 1,319.98
Uncultivated: Permanent pasture, Other unimproved, Unimprovable, Mines, quarries, pits, etc.,	acres acres aeres acres	1,259,740°8 219,71378 84,830°8 5,382%	21,160,477 3,559,321 642,903 166,989	16.78 16.20 7.58 31.02	848 843 821 216	38,717 14,177 6,438 796	546.54 251.06 99.56 209.79
Woodland: Over thirty years' growth, Of thirty years or less, From seeds or transplanted seedlings, Not classified,	acres acres acres acres	317,297 992,563,4 5,913 73,728,4	8,770,459 15,189,962 83,471 1,235,317	27.64 15.30 14.12 16.75	332 339 74 68	14,067 83,305 303 2,676	628.48 456.09 275.48 461.63
Euildings.			\$74,418,218	-	-	-	-
Dwelling-houses, Barns, Bee-houses, Brecding-houses, Carriage-houses, Carriage-houses, Charcoal kilus, Cheese-houses, Cider mills, Engine-houses, Grauaries, Green-houses, Grist and saw mills, Hon-houses, Hop-houses, Hop-houses, Hop-houses, Hop-houses, Hop-houses, Hothed sashes, Lee-houses, Outbuildings, Poultry-houses, Pumping-houses, Sheds, Shops, Slaughter-houses, Stables, Storehouses, Sugar-houses, Tobacco barns, Tool-houses, Watertanks, Windmills,		46,109 50,275 2 1 10,462 4 143 906 3 5,904 1,489 547 3,630 391 34,812 3,136 48 15,081 98 1,172 9,146 1,1887 1,172 914 1,190 1,287	46.558,956 20,547,431 7.50 1,500 1,426,004 450 16,023 189,031 1,560 370,896 877,282 430,575 211,377 85,773 1,050 89,452 249,611 7,290 676,101 5,220 1,033,270 1,050 1,033,270 1,050 1,033,270 1,050 1,	\$1,009.76 408.79 37.50 1,500.00 136.36 112.50 112.50 112.50 112.50 112.50 62.82 659.18 757.16 58.20 150.31 525.00 63.83 102.53 245.40 50.87 42.64 50.27 200.00 63.89 102.53 245.40 50.42 1,000.00 103.52	348 348 348 2 1 347 2 59 270 3 320 179 212 278 110 11 312 39 345 145 15 16 17 19 19 24 39 30 30 30 30 30 30 30 30 30 30	41,599 40,686 2 2 1 9,929 3 5,733 613 515 2,429 965 3,020 466 8,615 5,149 5,149 5,149 5,149 5,149 1,157 1,107 1,107 1,107 1,107	\$1,119.23 505.02 37.50 1,509.00 113.08 225.00 112.84 229.57 520.00 64.69 1,431.13 836.07 87.02 161.02 525.00 941.60 79.67 158.48 78.48 78.48 78.48 78.48 107.85 246.04 441.95 182.58 1,000.00 300.00 300.58
Machines, Implements, etc.			\$7,097,090	-	-	-	-
Carts, wagons, harnesses, etc., Cultivators, Feed cutters, Harrows, Hay cutters, Hay tedders, Horse hoes, Horse powers, Horse rakes, Hot air engines, Implements, Manure spreaders, Mowing machines, Plows, Reaping machines, Seed sowers, Steam engines, Threshing machines, Other machines,		28,285 7,286 98,870 11,016 9,513 4,119 16,598 3 7,05 17,911 62,604 219 3,294 20 3,06	4,8/6,307 126,406 45,250 210,079 47,596 93,069 93,127 45,583 250,160 1,050 523,118 52,596 590,044 022,598 11,278 26,006 12,575 11,478 26,006 12,575 11,478 26,006	\$1.47 6.62 6.20 4.66 26.66 7.81 63.40 15.80 350.00 75.03 82.91 5.16 5.16 5.16 5.16 8.08 8.08	348 343 341 347 342 346 346 346 241 346 345 346 345 346 345 346 345 346 345 346 346 346 346 346 346 346 346 346 346	33,642 24,827 6,792 25,857 10,543 3,441 3,928 705 688 16,719 30,978 208 2,967 208 2,967 208 8,50	\$145.54 5.09 7.10 8.12 4.54 27.22 8.18 64.66 16.50 15.91 76.88 05.81 10.422 8.97 546.74 52.66 94.82
Domestic Animals, etc.			\$17,055,153	905.71	11	-	\$110.55
Asses,	: :	7,467	1,249 38,125	\$65.74 5.11	11 306	1,721	\$113.55 22.15

# AGRICULTURAL PROPERTY BY NAME — Concluded. RECAPITULATION. FOR THE STATE — Concluded.

Classification of Property.	Basis	Quantity	Value	Average Value	Number of Cities and Towns making return	Number of Persons making return	Average Value to each Person
Domestic Animals, etc. — Con.							
Bulls,		6,284	\$237,090	\$37.73	339	5,090	\$46.58
Calves,		38,226	377,964	9.89	345	14,970	25.25
Colts,	1	4,202	361,305	85.98	314	2,775	130.20
Dogs,		15,218	157,492	10.35	346		12.05
Ducks,	• •	18,129	12,170	0.67	313	1,964	6.19
Geese,		13,438	17,015	1.27	215	657	25.90
Goats,		258	1,407	5.45	75	132	10.66
Guinea fowls,		3,819	2,191	0.57	257	822	2.67
Heifers,		36,150	764,295	$21.14 \\ 0.55$	348	15,503	49.30
Hens and chickens, fancy	• •	1,750,592 225	959,193 675	3.00	348	35,430 2	27.07 337.50
Hogs,		65,749	758,945	11.54	347	19,316	39.29
Horses,		61,004	5,693,838	93.34	348	34,281	166.09
Lambs,	: :	18,384	62,375	3.39	248	1,818	34.31
Milch cows,	1: :	162,847	6,156,130	37.80	348	35,325	174.27
Mules,	1	103	12,973	125.95	38	53	241.77
Oxen.		10,433	710,874	68.14	318	4,510	157.62
Pea fowls.		88	270	3.07	22	27	10.00
Pigeons,	1	20,593	5,979	0.29	256	1,003	5.96
fancy	1	200	500	2.50	1	1	500.00
Pigs,		69,680	254,672	3.65	346	12,522	20.34
Sheep, merino )	!	5,307	18,662	3.52	108	229	81.49
Saxony		1,215	5,195	4.28	63	114	45.57
other than merino or Saxony, )	1	48,618	179,720	3.70	260	2,591	69.36
Steers,		8,246	241,629	29.30	243	2,522	95.81
Turkeys,	• •	15,567	23,220	1.49	227	1,724	13.47
Fruit Trees and Vines.			\$6,658,482	-	-	-	-
Apple,		2,507,538	4,972,896	\$1.98	343	37,904	\$131.20
Apricot,	1	519	723	1.39	78	125	5.78
Butternut,		18,669	27,316	1.46	268	4,166	6.5€
Cherry,		36,643	69,867	1.91	330	8,864	7.88
Chestnut,	• •	28,705	58,317	2.03	243	1,827	31.92
Crab-apple,		32,101	31,399	.98	327	7,466	4.21
$_{ m Fig},$		33	167	5.06	11	12	13.92
Hickory,		7,818	13,822	1.77	196	681	20.30
Mulberry,		806	1,231	1.53	144	318	3.87
Nectarine,		52	79	1.52	13	17	4.65
Peach,		276,846 356,991	192,346   750,018	$\frac{.69}{2.10}$	326 346	6,647 $24,778$	28.94 30.27
Plum,	· ·	45,878	67,549	1.47	335	7,881	8.57
Pomegranate	1	45,515	44	1.76	11	1,001	4.00
Quinee,	1: :	51,913	65,959	1.76	326	6,670	9.89
Shellbark,	: :	13,859	42,051	3.03	$\frac{320}{243}$	2,053	20.48
Walnut,	1 1	9,507	17.779	1.87	217	1,176	15.12
Grape vines	1: :	356,976	346,919	.97	337	18,112	19.15
orașe emes,		990,910	040,515	.51	991	10,112	10.10

## RECAPITULATION OF AGGREGATE VALUES, BY CLASSIFIED TITLES. FOR THE STATE.

[For a recapitulation of aggregate values, by classified titles, for Agricultural Products, see page 735.]

	CL	ASSI	FICAT	TON C	or Pi	ROPEI	RTY.					Aggregate Value
			тиг	ST	АТЕ	:.						\$216,230,550
Land,											.	110,700,707
Buildings,											.	74,418,21
Machines, implements, etc.,												7,397,99
Domestic animals, etc.,											. !	17,055,15
Fruit trees and viues, .											- 1	6,658,48

# FARM LAND: CLASSIFIED BY ACREAGE.

BY TOWNS.

[ 819 ]

# FARM LAND: CLASSIFIED BY ACREAGE. BY TOWNS.

[The "Farm Land" given in this table includes the land returned by all persons engaged in raising any agricultural products, whether this land constituted a farm, or a market garden, orchard, nursery, seed garden, etc.]

			Nu	MBER O	F PERS	ONS MAK	ING RE	TURN F	OR EAC	H SPE	CIFIED	ACBEA	GE —	===
	Counties, Cities, and Towns.	Under 1 acre	1 and under 2	2 and under 3	and under 5	5 to 10 both in- clusive	Above 10 and under 13	15 and under 20	20 and under 30	30 and under 40	40 and under 50	50 and under 60	60 and under 70	70 and under 80
1	BARNSTABLE.	6	30	25	48	144	106	89	142	112	78	51	37	31
2	Barnstable,	-	3	3	11	32	17	24	24	19	15	7	6	5
3	Bourne,	-	-	-	-	l -	-	2	3	3	2	3	4	1
4 5	Brewster, Chatham	_	-	-	_	1 1	2	4	5	1 4	2	1	2	1
6	Dennis,	-	_	-	3	8	3	3	5	5	1	3	ĩ	1
7	Eastham,	-	-	-	-	1	5	3	10	10	7 7	4	3 2	1
8	Falmouth, Harwich,	1	7	5 -	10 1	19 12	12 17	9 18	10 20	8 13	8	5 7	3	5 3
10	Mashpee,	_	1 1	_	2	6	2	13	20	-	-	:	1	- 3
11	Orleans,	5	19	15	18	47	29	13	36	18	12	4	6	4
12 13	Provincetown,	_	) -	- 1	1	2 3	2	1 3	* 10	1 9	8	10	1 5	7
14	Sandwich, Truro,	_	_	1 1	1	2	2 5	4	10	12	2	4	2	i
15	Wellfleet,	-	-	1	2	10	6	4	8	9	10	3	1	1
16	Yarmouth,	-	-	-	-	-	3	1	1	-	3	-	-	-
17	BERKSHIRE.	8	12	28	44	154	145	122	199	196	216	166	130	197
18	Adams,	-	-	-	-	6	10	5	10	5	7	5	6	5
19	Alford,	-	-	-	1	3 2	-	1	5 4	4 5	6	3 5	$\frac{1}{2}$	7
$\frac{20}{21}$	Becket,	1	_	2	1 2	4	2	3 3	5	4	5 8	5	]	5
22	Clarksburg,	-	-	- 1	1	12	3	9	2	9	5	6	2	7
23	Dalton,	1	-	1	1	5	3	5	2	3	$\frac{2}{3}$	5	2 3	2 3
$\frac{24}{25}$	Egremont, Florida,	_	-	_	1	4	5	3	1	6	3	5	2	6
26	Great Barrington,	-	2	S	9	12	11	4	17	14	10	11	13	16
27	Hancock,	-	-	-	1	-	1	1	1	1	1	2	-	1
28 29	Hinsdale, Lanesborough, .	_	1	_	2 3	5 4	3 6	5 4	10	5	6 8	1 2	4 2	5 7
30	Lee,	_	_	_	-	4	7	7	8	8	9	2	2	3
31	Lenox,	-	-	-	-	5	4	4	13	3	13	4	9	5
32 33	Monterey, Mount Washington,	-	1	_	-	3 -	2	4	6	6	3	5	5	4 2
34	New Ashford,	_	_	_	-	1	_	_		1	i -	1	-	3
35	New Marlborough,.	4	4	5	5	16	11	4	18	13	12	11	7	19
36 37	North Adams, Otis,	1	1	2	3	10	6 4	2 1	6 7	5	9 6	9	3	5 4
38	Peru,	_	_	1	-	l ĩ	1	-	3	5	2	2	5	4
39	Pittsfield,	1	1	-	2	8	15	13	12	19	22	19	12	9
40 41	Richmond, Sandisfield,	_	1	2 1	4 2	16	9 5	6	5 6	4	8 6	6	8 6	8
42	Sandisheld, Savoy,	_	_	2	-	2	1	1	3	7	8	11	9	7
43	Sheffield,	-	-	-	-	3	7	3	9	14	14	8 7	.1	17
44 45	Stockbridge, Tyringham,	_	_	2	1	3 2	1	13 1	11	11 3	14 5	3	1	8
46	Washington,	_	1	-		-	1	1	2	2	2	1	_	อ์
47	West Stockbridge, .	-	-	2	-	9	13	5	10	10 11	117	8	3 5	8
48 49	Williamstown, . Windsor,	_	-	_	1	6	6 3	5 1	3	5	5	2	3	1
50	BRISTOL.	7	32	29	62	227	207	224	388	386	325	266	194	200
51	Acushnet,	-	-	-	-	6	6	10	22	17	18	14	9	7
52	Attleborough,	-	-	1	5	15 12	12	10 15	20 17	25 26	26 17	31	20 12	15 11
53 54	Berkley,	3	5	2	3 7	12 24	28	21	43	35	38	27	23	25
55	Dighton,	1 1	2	4	5	23	18	22	26	19	15	9	10	12
56	Easton,	-	-	-	2	8	4	5	12	13	14	14	7 3	6
57	Fairhaven,	-	-	-	3	9	14	13	12	17	6	5	3	4
		<u> </u>	<u> </u>	·										

# FARM LAND: CLASSIFIED BY ACREAGE. BY TOWNS.

[The "Farm Land" given in this table includes the land returned by all persons engaged in raising any agricultural products, whether this land constituted a farm, or a market garden, orchard, nursery, seed garden, etc.]

80 and nder 90	90 and under 160	100 and under 150	150 and under 200	200 and under 300	300 and under 400	400 and under 500	509 and under 600	600 and under 700	700 and under 800	800 and under 900	900 and under 1000	1000 acres and over	Not given	Destached Lots	Number of Persons making return	
21	22	42	32	11	s	2	2	2	2	1	-	2	41	sa l	1,170	1
4	3	1	8	1 1	3 1	- 1	-	_ 1	-1	-	-	ī	2	29 87	217 71	:
1	-	1	$\frac{-}{2}$	_	_	-	_	_		_	-	-	_	-	10 21	
1	$\frac{1}{2}$	1 5	1	1	-	_	_	_	-	-	_	_	35	-	73 54	
1	3 2	63	1	-	-	_	-	_	-	1	-	_	4	3	118	
5	2	4	4	- 2	_	-	-	_	_	-	_	-	-	1	12 244	1
1	- 3	-8	7	- 4	3	- 1	2	_	1	_	_	1	-	12	102	1
$\frac{1}{2}$	1	$\frac{2}{4}$	1 1	1	- 1	_	-	- 1	-	_	-	_	_	1	48 66	1
1	4	-	1	-	-	-	-	-	-	-	-	-	-	-	14	1
102	250	670	509	400	124	37	22	6	5	2	3	5	6	170	3,925	1
2 3	8 3	15 19	13 9	9	4	-	-	1		-	-	-	_	- 1	111 63	1
3	4 5	17 26	28 15	26 16	10 5	5	1	1 -	-	1 1	_	_	_	16	116 115	2
1 2	7	8	8	3 9	- 2	- 1	- 3	-	-	-	-	-	-	- 2	75 70	2
2	$\frac{\hat{7}}{10}$	19 22	12 16	9	2 3	-	. 1	_	- 1	-	-	_	-	17	90 102	2 2
9 4	11	28 19	53 11	16 11	$\frac{1}{2}$	1 1	- 1	1 -	-	-	-	1	-	3	220 69	2
2	7	17 19	14	13	5 5	-	- 1	_	I	-	-	- 1	-	2	107 111	++)
6	4 2 9	10	14	5 7	3	1 3	1	- 1	-	-	-	-	-	3 2	131	0000
3 2	14	26	16	9	::	-	- - ::	_	_	_	1 -	-	-	25	133	1.3
-	3	6 5	5	9	3	1	1	_	-	-	_	-	_	- 9	30	3
1	12	50 15	22 7	27 7	6 1	3 -	1	1	_	-	_	1 -	- 2	1	263 96	3
5	12 3	30 26	22 15	13 12	7 3	2	-	_	_	_	-	=	_	10 12	145 101	5
10 4	14 8	$\frac{20}{14}$	16 10	13 2	4	1	1 -	_	1	_	1	1 -	-	_	215 120	4
3	14 20	29 27	39 1.0	31 16	12 8	2 1	2 -	_	_	-	_	_	_	1 I	194 159	4
$\frac{4}{2}$	11	45 20	43 14	13 6	7 4	2 -	1 -	_	ī	-	-	-	_	_	200 129	4
1	1 S	17 17	9 17	10	3	1	- I	-	_	-	1 -	1	-	10 34	76 121	1 4
2 4	5 12	17 31	12 27	- S 17	2 7	5	- 1	- 1	-	-	_	_	-	3	121 177	4
3	13	27	19	25	2	2		-	1	-	-	-	2		115	4
116	163	259	102	40	12	5	1	1	-	3	2	-	10	50	3,300	5
12 16	7 17	$\frac{2}{25}$	7	1 3	1 I	-	-	_	-	_	_	_	-	5	115 254	5   5   5
3 12	5 17	11	21 21	17	2	_	-	_	_	_	_			2	170 382	5
3	10 6	5 14 7	4	3	- 2	- 1	_	-	_	_	_	_	_	1	18.0 122	5

## FARM LAND BY ACREAGE - Continued.

-			NU	IBER O	F PERS	ONS MAK	ING RE	TURN F	OR EAC	CH SPE	CIFIED	ACREA	GE —	
	Counties, Cities, and Towns.	Under 1 acre	and under 2	and under 3	3 and under 5	to 10 both in- clusive	Above 10 and under 15	and under 20	20 and under 30	30 and under 40	40 and under 50	50 and under 60	60 and under 70	70 and under 80
-	BRISTOL - Con.													
1 2 3 4 5 6 7 8 9 10 11 12	FALL RIVER, Freetown, Mansfield, New Bedford, Norton, Raynham, Rehoboth, Seekonk, Somerset, Swansea, Taunton, Westport,	1	2 - 1 1 - 6 3 11 1	5 - 1 - 3 1 7 3 1 1 1	42223 - 5 3 8 5 5	13 2 8 8 8 1 6 21 18 20 18 7	8 5 8 7 12 14 13 10 12 5 18	8 5 6 9 9 21 17 9 17 9 18	7 10 14 7 2 15 52 20 14 32 22 41	7 14 14 14 7 4 9 58 19 13 26 22 41	7 10 14 2 2 12 41 16 9 14 18 43	4 4 4 9 7 1 12 25 11 2 19 15 42	3 5 8 5 2 7 7 23 9 5 11 15 17	5 9 6 6 5 7 26 6 5 13 8 27
13	pukes.	7	9	9	14	29	24	25	39	28	30	23	17	19
14 15 16 17 18 19	Chilmark, * Cottage City, Edgartown,	- - - 6	1 1 - 7	1 1 7	2 5 1 - 6	9. 2 3 3 12	5 3 4 - 9	1 2 8 2 12	9 - - 5 - 18	5 1 8 4 1 9	10 1 6 6 7	9 - 5 3 - 6	6 1 3 - 7	9 - 3 2 - 5
20	ESSEX.	29	39	60	156	433	294	255	392	346	252	216	192	160
21 22 23 24 25 26 27 29 30 31 32 33 34 41 42 44 45 46 47 49 55 56 56 57 57 58 58 58 58 58 58 58 58 58 58 58 58 58	Amesbury, Andover, Beverly, Beverly, Boxford, Bradford, Danvers, Essex, Georgetown, GLOUCESTER, Groveland, Ilamiltou, HAVERHILL, Ipswich, LAWIENCE, LYNN, Lynnfield, Manchester, Marblehead, Merrimae, Methuen, Middleton, Nahant, Newbury, NewBurkyport, North Audover, Peabody, Rockport, Rovley, Salesh, Salisbury, Saugus, Swampscott, Topsfield, Wenham, West Newbury,	1 2 2 1 1 1 1 1 1 1 1 1 1 1 1 1 1 1 1 1	10 1 1 1 1 1 1 1 1 1 1 1 1 1 1 1 1 1 1	4 -6 -6 -6 -4 -1 -1 -1 -1 -1 -1 -1 -1 -1 -1 -1 -1 -1	3 4 9 3 8 11 1 - 13 1 1 6 6 7 1 1 1 1 1 1 6 6 2 1 1 1 1 1 1 1 6 6 2 1 1 1 1	5 20 26 6 19 18 6 26 17 7 7 7 5 3 3 12 4 8 8 3 30 2 2 1 10 26 6 21 17 7 7 7 7 7 7 7 7 7 7 7 7 7 7 7 7 7	4 12 19 9 20 20 20 4 9 8 8 19 2 2 19 10 15 5 3 3 8 8 12 2 2 11 15 5 3 13 14 4 2 1 1 1 1 5 5 13	12 21 1 4 12 21 16 6 3 12 2 3 3 4 4 3 3 4 4 2 2 17 3 3 5 10 10 6 5 5 10	10 23 14 9 9 19 9 26 27 7 17 5 16 25 1 29 4 4 29 4 11 7 17 17 6 7 7 7 7 7 7 7 7 7 7 7 7 7	10 31 18 5 5 11 11 16 6 13 9 9 11 19 9 26 9 10 20 9 11 14 6 6 8 8 10 6 6 10 10 10 10 10 10 10 10 10 10 10 10 10	8 16 10 7 7 6 8 8 4 10 7 7 6 6 6 18 18 1 1 - 5 5 2 2 6 6 17 7 6 6 6 12 5 1 1 1 1 1 1 5 5 9 12	7 13 7 8 4 4 11 1 5 5 5 7 7 1 1 1 1 1 1 1 1 1 1 1 1	7 13 4 7 7 9 9 9 4 5 5 7 8 8 11 1 3 3 7 7 6 6 1 7 7 10 10	5 9 9 3 8 8 2 6 6 6 7 4 5 3 3 8 8 18 1 1 1 2 2 3 11 3 - 6 3 7 7 4 1 4 4 - 1 1 3 - 5 2 5
56	FRANKLIN.	8	47	40	89	214	143	129	264	222	251	195	167	244
70	Ashfield, Bernardston, Berkland, Charlemont, Colorain, Conway, Deerfield, Erving, Gill, Greenfield, Hawley, Heath, Leverett, Leyden, Monroe,	1 1 2 2	5 1 2 - 10 - 1 - 1 - 2	3 4 1 1 1 8 1 - -	7 4 3 2 1 2 19 2 2 1 1 1 1 1 1	10 12 13 8 3 6 34 1 3 5 2 5 4	8 3 10 2 23 23 3 3 2 13 3 3	1 7 4 1 1 1 1 1 1 2 1 2 1 3 -	13 11 16 9 8 4 27 4 8 11 2 3 15	6 6 10 5 2 10 32 6 13 8 3 13 2 2	12 15 15 15 11 7 5 18 2 12 6 4 3 4 4 4	8 7 5 6 8 11 11 11 3 5 11 2 1	8 5 7 2 5 5 7 7 6 1 7 10 S 2	15 11 8 10 17 11 15 1 6 4 6 9 7 6

## FARM LAND BY ACREAGE — Continued.

		NUM	BER OF		ONS MA			FOR E.	CH SP	ECIFIEI	Асве	AGE —			Total	_
80 and ander 90	90 and under 100	100 and under 150	150 and under 200	200 and under 300	300 and under 400	400 and under 500	500 and under 600	600 and under 700	700 and under 800	800 and under 900	900 and under 1000	1000 acres and over	Not given	De- tached Lots	Number of Persons making return	_
2 3 1 2 4 12 6 2 12 7	3 5 8 1 3 3 13 8 6 7 10 30	1 14 11 - 13 8 32 14 5 5 12 22 23	1 1 6 - 3 3 8 7 2 2 9 13 6	3	- 2	1 1		- - - - - - - - 1		2	11		- - 4 - 1 2 3 - - -	11	83 97 130 67 42 118 367 181 128 211 142 330	1 2 3 4 5 6 7 8 9 10 11 12
13	12	36	23	17	1	-		-	-	-	-	2	1	16 15	125	14
5 - 3 1 - 4	4 3 2 - - 3	14 2 6 - - 14	3	3	1	$\frac{1}{1}$	1 -	=			-	- 2	-	- - 1	25 71 30 5 145	15 16 17 18 19
88	123	261	117	6	3 21	9	4	.   1	-	.   1	-	-	. 27	67	11	20
33 33 33 22 11		8 14 23 16 6 6 17 13 16 17 17 17 17 17 17 17 17 17 17 17 17 17	1: 6 6 6 7 6 1 2 3 1 - 5 4 0 - 6 5 7 6 1 2 4 1 2 1 1 4 7 9	1213222552711622511-611-3334-002665-1122211-6211	77 4 4 5 5 5 5 5 5 5 5 5 5 5 5 5 5 5 5 5									18 18 19 19 19 19 19 19 19 19 19 19 19 19 19	207 1633 1265 179 1722 1866 183 183 183 183 183 183 183 183 183 184 185 185 185 185 185 185 185 185 185 185	3 3 3 3 3 3 3 3 3 3 3 3 3 3 3 3 3 3 3 3
1	4 4 6 1 1 1 1 1 1 1 1 1 1 1 1 1 1 1 1 1	22 3 77 13 18 18 5 5 6	33 21 20 25 41 29 20 5 15 26 29 40	28 6 8 22 21	07   4 16   5   3 6   23   23   23   1 10   16   5   3 7   2	-	1 1 1 3 1 1	2   -   -   -   -   -   -   -   -   -	1 1	1	1		-	- 2 - 2 - 2 - 2 - 2 - 3 - 1	5 244 - 136 - 156 - 166 - 178 - 166 - 100 -	10 0 m = 10 m = 2 m = 3

## FARM LAND BY ACREAGE - Continued.

			Nu	MBER O	F PERS	SONS MAK	ING RE	TURN I	FOR EA	CH SPE	CIFIED	ACREA	GE —	
	COUNTIES, CITIES, AND TOWNS.	Under 1 aere	and under 2	and under 3	and under 5	to 10 both in- clusive	Above 10 and under 15	15 and under 20	20 and under 30	and under 40	40 and under 50	50 and under 60	60 and under 70	70 and under 80
	FRANKLIN — Con.													
1 2 3 4 5 6 7 8 9 10 11	Montague, New Salem, Northfield, Orange, Rowe, Shelburne, Shutesburne, Sunderland, Warwick, Wendell, Whately,	1 1 1 1 1	1 5 1 1 3 - 5 6 - 1 3	8 2 1 1 1 2 1 1 - 6	3 5 10 4 1 1 3 9 1 1 5	11 13 25 11 2 3 8 12 5 5	16 7 2 1 9 11 3 4	8 6 23 6 2 3 4 8 4 2 8	13 17 29 14 1 1 10 15 7 6 20	6 18 17 16 4 3 12 7 4 6 8	11 17 14 18 5 6 7 19 12 11	10 14 14 10 2 1 11 8 11 4 7	9 7 10 15 8 7 9 2 9 9 7	15 14 8 17 7 2 9 5 22 9
12	HAMPDEN.	8	25	45	98	224	150	163	266	282	185	158	143	172
13 14 15 16 17 18 19 20 21 22 22 23 24 25 26 27 28 29 30 31 32 33 34	Agawam. Blandford, Brimfield, Chester, Chicopee, Granville, Hampden, Holland, Holvoke, Longmeadow, Ludlow, Monson, Montgomery, Palmer, Russell, Southwick, Springfield, Westfield, Westfield, West Springfield, Wilbraham,	2 3 3 1 1 1 1	4 -2 -3 3 4 2 1 	4 -1 -4 -6 -4 -1 -2 -2 -1 -1 -3 -3 	20 -9 1 10 5 1 2 - - - 3 7 4 6 - 1 9 14 6	35 5 9 4 4 32 7 12 3 1 1 4 4 5 5 7 1 2 2 9 2 4 6	22 8 6 2 11 5 9 1 1 12 7 1 1 1 5 1 1 1 1 1 1 1 1 1 1 1 1 1 1 1	23 1 19 7 5 - 3 10 5 4 - 6 2 6 6 12 3 5 14 15 8 16 16 17 18 18 18 18 18 18 18 18 18 18 18 18 18	29 5 10 7 25 12 9 6 6 6 17 14 10 22 11 6 13 22 11 6 7	42 9 43 15 20 19 3 10 19 17 11 6 10 2 15 16 10 2 15 16 17 17 17 17 17 17 17 17 17 17	29 5 7 9 10 3 111 12 9 1 6 5 111 10 4 7 7 20 9 14	8 10 7 2 4 12 7 7 5 8 6 8 8 11 1 1 6 2 16 13 2 4 14 3 9	7 2 7 6 6 7 7 7 6 6 1 5 10 8 8 11 1 1 1 1 2 2 2 1 6 5	12 - 8 4 4 9 8 5 6 10 14 11 12 11 7 4 10 8 18 - - - - - - - - - - - - -
<b>3</b> 5	HAMPSHIRE.	1	10	40	75	209	165	170	278	238	257	206	176	205
36 37 38 39 40 41 42 43 44 45 46 47 49 50 51 52 53 54 55 65 57 58	Amherst,	1	3 1 1 1 1 1 1 1 1 1 1 1 1 1 1 1 1 1 1 1	5 -1 -2 -1 -1 -2 -2 -2 -2 4 4 1 5 -2 -2 -2 -2 -2 -2 -2 -2 -2 -2 -2 -2 -2	19 3 	33 18 -2 14 14 41 10 417 13 7 7 15 4 4 15 9 9 5 5	23 12 3 3 5 1 4 5 1 1 3 3 16 4 4 2 2 3 3 10 9 - - - - - - - - - - - - -	28 16 24 77 3 1 16 10 26 21 4 3 5 1 4 3 7 4	39 20 1 6 16 4 2 9 5 41 30 3 2 26 4 4 3 8 15 7 7 14 5	28 24 5 12 12 12 15 2 29 15 23 18 8 6 16 13 14 4 9 7	28 35 4 3 14 4 5 10 4 20 13 8 4 19 11 10 6 14 21 7 7	14 31 8 27 5 16 3 9 11 7 2 17 7 8 12 15 8 11 15 8 11 15 15 16 16 17 17 17 17 17 17 17 17 17 17 17 17 17	12 25 5 9 7 8 8 3 9 7 3 1 11 12 13 4 4 5 7	18 20 13 4 6 6 2 10 4 9 5 8 2 12 12 11 11 17 6 15 3 3 9
59	MIDDLESEX.	55	59	77	139	494	424	430	671	592	474	357	341	347
60 61 62 63 64 65 66 67 68 69 70	Acton,	2 3 1 - 1 - 1 - 9	7 2 4 4 1 1 - 2 1	3 5 2 2 - 1 2 - 4 2	5 6 3 5 1 1 - 6	17 15 7 12 8 9 3 26 1 11	13 12 10 7 3 8 8 18 3 3	9 10 7 6 3 8 14 9 4 6	21 9 16 8 4 9 10 20 3 6 2	14 4 20 11 4 9 8 24 7 12 2	13 7 18 9 8 11 2 14 3 12 -	9 11 11 3 3 8 3 12 6 4 -	9 2 16 6 2 8 2 19 6 4	20 1 12 5 2 7 - 6 5 5

## FARM LAND BY ACREAGE - Continued.

		Nux	BER O	F PERS	ONS MA	KING 1	RETURN	FOR E	ach Sp	ECIFIE	Acre	AGE —			Total	1
80 and under 90	90 and under 100	100 and under 150	150 and ander 200	200 and under 300	300 and under 400	400 and under 500	500 and under 600	600 and under 700	700 and under 800	800 and under 900	900 and under 1000	acres and over	Not given	De- tacked Lots	Number of Persons making return	
6 8 5 11 4 2 5 3 4 4 4 3	7 17 15 11 8 8 6 4 10 8 9	17 23 28 31 25 24 16 12 28 13	10 10 20 16 11 18 8 5 18 9 7	9 5 8 6 9 13 3 2 12 5	1 2 1 2 1 3 3	1 1 1 1 1 3		1	1	1			-	- 3 1 6 12 12 12 6 	144 195 248 201 104 98 130 136 144 105	1 2 3 4 5 6 7 5 9 10 11
125	220	450	302	191	55	25	7	4	::	-	-	1	2	119	3,423	12
86661422722968829922971121958	7 9 11 10 4 25 9 9 4 4 9 11 25 5 5 9 11 13 6 6 11 13 5 8	21 32 37 17 11 39 12 11 10 13 15 44 15 29 10 24 14 12 37 19	6 45 26 32 1 1 28 11 2 3 5 19 10 6 15 8 10 8 18	30 16 16 16 3 3 4 4 6 6 18 2 12 9 4 4 2 2 2 1 1 1 6 6	1 11 1 9 -5 3 3 -1 1 1 4 4 1 1 2 1 1 2 1	4 -3 1 3 1 	1 1 1 1 1 1 1 1 1 1 1 1 1 1 1 1 1 1 1 1	1	1	1		1	1	1	280 183 187 182 178 219 138 56 71 159 154 142 76 214 217 112 74 329 159 144	13 14 15 16 17 18 19 20 21 22 23 24 25 26 27 28 29 30 31 32 33 34
141 9 12 6 5 6 2 1 10 3 5 5 5 4 7 9 13 6 7	264 11 33 9 18 13 10 5 13 15 8 1 9 6 9 13 11 8 19 4 23 8 7 11	440 17 45 26 19 7 14 16 24 19 11 7 16 12 12 13 21 21 21 25 10 29 21 16 39	255 12 25 16 8 2 8 13 15 10 5 17 17 12 11 4 16 9 13 24	163   5   13   8   11   1   5   5   9   5   3   3   8   16   4   4   3   8   1   7   4   6   12   13   13   13	55 2 4 3 5 - 2 2 4 1 2 - 1 7 5 - 1 1 1 1 1 1 1 1 1 1 1 1 1 1 1 1 1 1	16 1 1 2 2 - 1 1 - 1 3 1 1 - 1 1 - 1 1 - 1 1 - 1 1 - 1 1 - 1 1 - 1 1 - 1 1 - 1 1 - 1 1 - 1 1 - 1 1 - 1 1 - 1 1 - 1 1 - 1 1 - 1 1 - 1 2 2 2 2	8 - 3 3 2 2 1 1 1	4	2		1	1	4	59 5	3,472 311 337 110 107 107 122 80 68 68 141 77 256 155 110 110 111 177 174 184 105 131 173	35 36 37 38 38 39 40 41 42 43 44 45 46 47 48 49 50 51 52 53 55 56 57 58
232 11 8 2 -4 -5 5 5 2	312 11 11 11 8 4 5 2 11 5 2	515 14 - 20 3 4 14 1 26 15 5 -	193 2 - 10 4 2 4 2 2 3 3 3	116 4 - 6 1 - 2 - 6 1 2 - 6 1 2 -	19	8	1	2			1	1	38	530 7 21 - 6 4 2	6,428 191 79 205 100 48 113 57 212 69 90 19	59 60 61 62 63 64 65 66 67 68 69 70

## FARM LAND BY ACREAGE — Continued.

			NU	BER O	F PERS	ONS MAK	NG RE	TURN F	OR EAC	H SPEC	CIFIED	ACREA	3E —	
	COUNTIES, CITIES, AND TOWNS.	Under 1 acre	and under 2	and under 3	3 and under 5	to 10 both in- clusive	Above 10 and under 15	and under 20	20 and under 30	30 and under 40	40 and under 50	and under 60	60 and under 70	70 and unde 80
-	MIDDLESEX—Con.													
	Carlisle,	-	_	-	_	1	-	2	13	8	10	5	9	
	Chelmsford, Concord,	2	-	$\frac{1}{2}$	6	11 12	8 6	12 18	14 16	22 12	14 10	12 13	9 14	1
	Dracut,	-	_	2	1	18	9	8	11	18	111	1 7	7	1
	Dunstable,	-	1	1	-	2	3	4	7	7	4	8	4	1
	Everett,	10	3	1	2 3	5 15	8 13	2 11	3 23	2 16	13	9	7	1
	Framingham, Groton,	1	_	1	4	14	4	7	15	13	21	5	8	ĺí
	Holliston,	-	- 1	-	-	3	5	8	13	16	19	7	4	
	Hopkinton,	1	2 1	3	6	9 10	14 14	14 8	20 13	15 15	10 6	11	10 7	1
	Hudson, Lexington,			1	2	14	13	13	17	14	13	12	9	
	Lincoln,	-	-	-	_	7	3	6	12	9	9	12	6	1
	Littleton,	-	4	2 4	2 13	9	6	6 10	15	10	11	10	9	1
	LOWELL,	5 5	3	1	10	28 1	14 1	2	7	4 2	5 1	2	1 -	
	Marlborough,	1	2	-	1	26	22	27	25	27	11	13	10	
	Maynard,	1	-	_	$\frac{1}{2}$	4	4 5	3 1	4	3 2	3 2	1 -	2 1	1
	Medford, Melrose,	_	_	2	3	5 5	2	3	3	3	l î	_	î	ļ
	Natiek,	-	_	-	1	5	6	8	19	7	14	8	8	1
	NEWTON,	3	-	3	$\frac{6}{2}$	7	11	10 6	15 17	9 11	6 8	2 6	4	İ
	North Reading, Pepperell,	1	_	_	1	12 8	8	6	19	16	12	15	12	1
	Reading,	1	1	1	3	15	21	10	26	9	8	3	4	
	Sherborn,	-	-	~	1	7	9	8 5	19 12	9 10	7 7	10	14 7	1
	Shirley,	2	1	5 1	9	6	8	2	12	10	í	-		
	Stoneham,	_	1	_	1	2	1	1	10	2	3	2	-	1
	Stow,	-	1	-	2	5	1	9	13	12	10	10	7	١,
	Sudbury,	-	-	1 -	3.	6 10	10 10	13 11	8	$\frac{12}{22}$	19 9	10 11	16 12	1
	Tewksbury, Townsend,	_	_	_	_	4	6	10	14	25	22	19	11	1
	Tyngsborough, .	-	- 1	1	-	- 8	4	2	6	7	6	6	6	
	Wakefield,	_	1	5 1	3	15 9	10 6	11 12	13 10	4 10	9	2 4	1	
	Waltham, Watertown,	_		1	-	1	1	3	2	4	í	-	-	
	Wayland,	_		1	1	4	6	7	7	17	- 8	- 8	8	١.
	Westford,	3	10	7	12 2	12 10	10 7	22 10	35 15	24 14	23 11	12 13	9 13	1
	Weston, Wilmington,	_	1	2	2	11	19	11	28	19	7	8	9	
	Winchester,	_	3	2	4	• 9	6	6	10	4	5	4	2	
	Woburn,	2	2	4	2	25	13	6	12	12	5	4	5	
	NANTUCKET.	-	-	-	-	3	4	10	7	11	3	6	1	
	Nantucket,	-	-	-	-	3	4	10	7	11	3	6	1	
	NORFOLK.	5	22	31	74	223	172	170	338	258	197	169	127	14
	D-11:	_		1	2	11	5	9	20	13	12	11	8	,
	Bellingham, Braintree,	1	-	2	5	14	8	4	13	6	6	3	-	
	Brookline,	-	-		1	5	1	1	1	2	3	2 3	1	
	Cantou,	_	1	_	1	9	5 2	9	8 9	8	2 5	4	2	i
	Dedham,	_		_	1	5	3	5	11	11	9	6	9	1
	Dover,	_		-	2	5	4	6	12	10	11	7	5	
	Foxborough,	-	3	1	2	5	9	9	$\frac{7}{25}$	9 21	7 21	8 15	9 14	1
	Franklin,	_	4	5		7	11	8	7	4	3	i	î	
l	Hyde Park,	-		_	-	1	1	-	1	1	-	-		ĺ
	Medfield,	-	-	-	$\frac{1}{2}$	2 10	4 10	3 5	11 14	12 14	2 7	9	6 7	1
l	Medway, Millis,	_	_	_		10	-	i	8	6	6	3	2	!
	Milton,	-	-	-	• - 2	7	13	10	15	11	2	2	1	
	Needham,	-	1	G	9 3	$\frac{26}{4}$	16 2	13 5	26 S	16 8	23 5	7 10	5	
	Norfolk,	_	1	_	1	4	1	1	7	3	3	4	8	
	Quincy,	_	-	1	2	9	8	5	5	2	3	2	1	
	Randolph,	-	2	1	6	11	10	7	11 11	15 9	4 6	2 8	4	
	Sharon,	_	_	1 -	2 3	4 3	1 8	2 6	9	9	7	4	6	
	Stoughton, Walpole,	_	-	-	2	3	4	10	12	18	11	10	4	1
	Wellesley,		2	6	8	21	11	10	13	4	8	2	3	
1	Weymouth,	3	5 3	$\frac{4}{2}$	7 12	27 19	15   19	$\frac{8}{21}$	25 49	$\frac{15}{25}$	8 23	10 27	$\frac{2}{25}$	1
	Wrentham,								40					

## FARM LAND BY ACREAGE.

## FARM LAND BY ACREAGE -- Continued.

		Num	BER OI	? Perso	ONS MA	KING I	ETURN	FOR E	ACH SP	ECIFIEI	ACRE	AGE —			Total	
80 and under 90	90 and under 100	100 and under 150	150 and under 200	200 and under 300	300 and under 409	400 and under 500	500 and under 600	600 and under 700	700 and under 800	800 and under 900	900 and under 1000	acres	Not given	De- tached Lots	Number of Persons making return	
4 3 12	9 5 10	15 8 22	4 6 11	- 1 5	1 2 2	-	- -	- - -	-	-	- - -		-	11 63	97 139 244	1 2 3
5 6 1	8 9	15 11	. 8	3	-	1 -	-		-	-	_	-	-	2 38	135 128	5
11 12	5 12	11 21	3 9	4 6	1 3	1	-	-	-	-	-	-	3	-	40 168 174	6 7 8
6	9 15	10 12	8 3	3 2	1	1	-	-	-	-	-	-	-	-	117 165	9 10
8	1 8 8	11 15	1 3 5	3 3 5	-	1	-	-	-		-	-	2	17 2	120 150	11 12
5 7 1	13 2	13 2	4 2	3	· 1	-	-	-	-	-	-	-	-	$\begin{bmatrix} 8 \\ 9 \\ 2 \end{bmatrix}$	117 145 109	13 14 15
1 8	- 6	17	11	2	-	-	-	_	_	-	-	-	1 -	23	18 239	16 17
3	1	5 3	3 2	1 -	-	-	-	_	-	-	_	-	3	1 1	47 31	18 19
2	2	5 4	1	1	1 - 1	-	-	-	-	-	-	-	2	15 - 9	41 92 95	20 21 20
3	3 7	11 11	27	5 7	-	1 -	-	-	-	-	-	-		60 1	163 147	22 23 24
6	11	3 14	5	3		-	-	-		- :	-	-	4	56	172 135	25 26
6	9 -	13	- - 1	3 -	-	-	-	-	-	-	-	-	5 1	1 5 -	· 26 27	27 28 29
8	12 14	11 17	6	3 5	1	-	-	-	-	-	-	-	1	30	117 194	30
3 9	7 13	16 13	5	4 2	-	2 -	-	-	-	-	- 1	-	-	2 24	151 198	32 33
2 1 5	7 1 7	15 - 8	3 - 3	2 - 1	-	-	-	-	-	-	-	1 -	3	81	99 93 96	31 35 36
5	11	13	1	~	- 1	-	-	-	-	-	-	-	2	- 1	18 196	37
11 7	12 5	23 21	6	7 5	-		-	1	-	-	-	-	1 -	1 1	259 149	39 49
3 2 4	4 1 2	10 3 1	4 - 1	- 1	- 1			-	-	-	-	=	- 2 3	73 - -	213 65 107	41 42 43
1	1	2	2	1	2	_	. 1	1	_	-	_	_	_	1	60	44
1	1	2	2	1	2	_	1	1	-	-	-	_	-	1	60	45
83	<b>S</b> 3	192	66	29	8	2	2	1	1	_	_	_	13	236	2,648	46
5	á	16	4	~	_	_		_	_	-	_	_	_	_	131	47
2	1	1	1	1 -	-	-	-	- -	_	-	-	-	1	- ;	78 24	48 49
2 4 5	3 1	7 13	5 · 2	- 2	1 1 1	-	1. -	1 -	-	-	-	-	- 1	1 - 2	63 52 97	50 51 52
5 4	3 2	7 12	3 2	3	1 -	-	-	<u>-</u>	-	-	_	-	-	- 1	91 90	53 54
9 -	9	16 1	4	2	2	1 -	-	-	-	-	-	-	-	5 -	182 47	55 56
- 6 1	1 4	1 12 6	3	- - 2 1	1 -	-	-	-	-	-	-	-	1	- - 1 1	88 100	58 59
2	5 3	14	2 -	1	-	-	1	11111	-	-	-	-	- 1 3	-	59 75	555 566 577 588 599 601 61 62 63 64 65 66 67 68 69 70 71 72
1 2 2 8 4	- 6	5	3 5	3 -	-		-	_	1 -	-	-	-	3	90	249 91	63
	4 - 2 1	1	-	1	1 -	-	-	-	-	-	-	-	2	- 9	48	65
3	1 4 6	9 5	3 4	-	1	-	-	-	-	-:-	-	-	2	5	73 78	63
- 3 1 3 1 2 6	6 2 1	11 5 1 2 9 5 7 2	3 4 2 2 3 5 1 1 2 3 4 7 3 1 7	3 2 3 5	1 - -	1	1111111111	-	1			-	1	90 	182 47 9 88 1000 75 249 91 52 48 73 73 215 148 238	69 70
6	8	26	7	5	_	-	-	-	-	-	-	-	1	6	258	72

## FARM LAND BY ACREAGE — Continued.

=			Nux	IBER O	F PERS	ONS MAK	ING RE	TURN F	OR EAC	н Ѕрес	CIFIED .	ACREAG	3E —	
	Counties, Cities, and Towns.	Under 1 acre	and under 2	and under 3	and under 5	to 10 both in- clusive	Above 10 and under 15	and under 20	20 and under 30	30 and under 40	40 and under 50	50 and under 60	60 and under 70	70 and under 80
1	PLYMOUTH.	19	33	35	71	187	210	212	337	314	247	179	153	141
2 3	Abington, Bridgewater,	2 -	_	-	$\frac{4}{2}$	10 4	11 5	6 4	10 10	8 15	6	- 16	1 11	1 4
<b>4</b> 5	Brockton,	1	3	- 1	2 4	6 8	5	16 8	18 14	10 11	9 13	4	6 4	5 2
6	Carver,	-	2	2	2	8	15 9	12	23	15	9	7	8	9
7 8	East Bridgewater, . Halifax,	_	3	1	$\frac{1}{2}$	6	3 14	$\frac{5}{12}$	7 20	15 8	13 8	4	5	8
9	Hanover,	-	1	1	1	8	10	9	12	13	10	8	3	5
10	Hanson,	1 -	_	3 -	7	16 5	22 4	16 9	18 9	12	9 5	3	7 4	2 1
12 13	Hull,	- 6	- 4	- 6	7	$\frac{2}{12}$	- s	1	2 9	11	7	1 7	- 2	5
14	Kingston, Lakeville,	-	-	-	1	5	5	9 5	12	18	13	10	14	11
15 16	Marion,	_	-	-	$\frac{1}{2}$	1 4	3 7	3 S	3 21	5 14	3 14	1 8	3 5	2 6
17	Mattapoisett,	_	_	3	- 1	11	7	5	8	9	3	6	5	3
18 19	Middleborough, . Pembroke, .	7	9	2 5	7 5	5 20	7 14	11	21 20	38 22	40 12	29 10	$\frac{27}{2}$	31 5
20	Plymouth,	1	2	3	4	6	9	9	9	5	6	3	4	5
$\frac{21}{22}$	Plympton, Rochester,	1 -	8	5 1	8 3	9	7 7	12 7	15 20	19 17	10 10	8 12	11 6	12
$\frac{23}{24}$	Rockland,	_	-	- 2	3	$\frac{2}{10}$	18	13	3 18	15	1	12	4 3	1 3
25	Scituate, South Abington, .	_	_	- 1	4	11	13	10	10	8	5	3	-	1
26 27	South Scituate, Warebam,	_	-	_	1 -	1 5	3 2	7 3	17 5	13 4	13 5	6 4	6 1	6 3
28	West Bridgewater,	-	-	-	-	-	ĩ	ĭ	3	5	6	$\hat{4}$	5	3
29	SUFFOLK.	26	19	13	13	39	17	19	13	14	9	5	1	5
30	Boston,	25	17	10	12	27	6	12	9	6	6	2	1	4
31 32	Chelsea,	1	_	-	_	3 2	2 2	4	$\frac{1}{2}$	6	$\frac{1}{2}$	3	_	1
33	Winthrop,	-	2	3	1	7	7	3	1	2	-	-	-	-
34	WORCESTER.	22	74	93	212	662	499	507	847	738	694	<b>6</b> 36	521	546
35 36	Ashburnham, Athol,	$\frac{1}{2}$	1 3	7	6 14	$\frac{15}{26}$	12 14	10 8	11 18	10 20	16 14	$\frac{12}{12}$	9 12	13 13
37	Auburn,	-	-	1	-	4	7	4	6	4	8	4	8	5
38 39	Barre,	1 -	1 1	$\frac{4}{2}$	4	22 9	7 9	11 6	18 11	12 9	12 12	7 14	14 9	15 6
4()	Blackstone,	-	-	- 1	2 4	10 9	9 7	10 11	17 15	13 15	8 11	5 13	3 10	4 8
41 42	Bolton, Boylston,	_	1	-	-	3	4	8	16	9	7	7	7	6
43 44	Brookfield, Charlton,	-	2 7	1 4	4 6	11 15	16 17	10 20	27 28	$\frac{12}{31}$	12	12 22	7 20	13 23
45	Clinton,	1	-	-	1	3	2	7	3	3	1	2 12	1	1
46	Dana,	5	3	3 I	11 2	11 9	4 3	4 9	9 11	12 18	9	9	5 8	7 11
48	Dudley,	-	-	3	- 3	7 27	5 14	3 11	17 18	13 19	7 19	6 18	10 12	7 8
49 50	Fitchburg, Gardner,	_	-	-	5	4	2 7	7	7	-1	- 5	2	8	7
51 52	Grafton,	i -	_	1	5 3	4 6	6	13 9	18 9	12 9	12 9	10 15	8	5 16
53	Harvard,	. 2	_	2	5	11	. 13	5	24	21	16	21	16	13
54 55	Holden, Hubbardston,	- 2	5	8	6	10 16	14 16	9 8	22 21	20 16	13 25	$\frac{22}{21}$	7 12	14 7
56	Lancaster,	1	-	1	4	22	7	8	16	18	19	8	9	14 9
57 58	Leicester, Leominster,	_	3 2	4 2	5 11	15 31	8 16	11 10	10 16	13 18	15 19	$\frac{12}{14}$	3 15	9
59	Lunenburg,	_	5	7	3	21 20	7 15	14 13	24 13	21 12	16 11	17 11	20 12	14 6
60	Mendon,	-	2 -	3	3	18	17	19	15	12	8	9	6	8
62	Millbury,	- 1	-	-	- 1	3 4	$\frac{6}{2}$	4 3	9 4	7	7	10	8	5 4
63 64	New Braintree, . Northborough, .	-	1	_	1	14	7	5	9	8	9	9	8	5
65 66	Northbridge, North Brookfield, .	-	-	1 7	2 11	4 14	1 14	4 17	12 22	7 12	3 10	5 11	4 8	8 13
67	Oakham,	-	i	1	-	. 2	-	-	3	10	7	9	7	14
68 69	Oxford,	_	1	_	2	2 3 7 2 5 7	4 7	16 8	17 13	19 17	16 6	10 5	12 3	9 5
70	Petersham,	2	4	1	6	7	7	8	12	10	11	16	12 6	8
71	Phillipston, Princeton,	_	7	5	1 5	5	1 5	1 6	8 16	-4 11	14	6 9	8	13
72 73 74	Royalston,	-	-	1	5	7	7	2 9	7	7	10 14	10 S	12 7	$\frac{12}{12}$
74   75	Rutland, Shrewsbury,	_	-	-	1 -	4 5	9	9	13 14	10 7	17	13	18	9
10	Chickenty,													

## FARM LAND BY $\Lambda \textsc{Creage} - \textsc{Continued}.$

		Num	BER OI	F PERS	ONS MA	KING B	ETURN	FOR E.	acn Sp	ECIFIE	ACRE	AGE			Total	-
80 and under 90	90 and under 100	100 and under 150	150 and under 200	200 and under 300	300 and under 100	400 and under 500	500 and under 600	600 and under 700	700 and under 800	800 and under 900	900 and under 1000	1000 neres and over	Not given	De- tached Lots	Number of Persons making return	
76	115	173	91	49	10	7	1	1	-	_	-	1	51	60	2,779	1
1 4 3 1	2 7 8 5 2	12 5 5 2	4 3 2 1	3 - - 1	1 - 1 1	- - - 2	-	-	-		-	-	- 1	3 - 2 12 4	67 108 101 116 120	2 3 4 5 6
3 21 5 21 21	1 3 - 3 5	5 4 7 3 3	1 4 4 2 2	- - 1 3	- - - - 1	-	-	-	-	-	-	- - -	2 2	1 - 2	77 103 99 127 63	7 9 10 11
4 8 1 4 2	13 10 7	5 11 11 11	11 - 4 3	2 2 3 3	1 - 1 1	- - - 1	-	1	-	-	-	-	1	4 5 - - -	11 114 140 27 124 83	12 13 14 15 16 17
9 5 1 3 4 - 4	18 4 1 1 8 1 2	37 1 9 2 14 -	12 8 3 10 1 5	9 - 6 1 5 - -	2 -	1 1 - 1	1 - - - - -	-	11111	-	-	- - - - - -	- - - - - 44	19 1 - - 1	324 152 95 127 114 14 170	18 19 20 21 22 23 24
$\frac{1}{2}$	7 4 1	1 7 5 9	1 2 5 4	1 5 2	- - 1	- 1 -	- - -	-	-	-	-	- 1 -	2 -	2 - 2 2	72 92 55 51	25 26 27 28
1	1	3	1	2 2	1 -	-	_	-	-	_	-	-	1	-	204 142	30
- 1 -	- - 1	1	1 -	-	1 -	-	-		-	-	-	-	1 - -	-	9 26 27	31 32 33
381	548	1,226	541	341	57	27	15	5	2	4	2	2	23	588	9,813	34
78584455338 -86596029617521762153216455858311507	9 9 9 9 5 5 15 5 16 5 17 11 10 10 11 11 13 14 4 11 11 15 6 6 6 8 8 2 2 1 15 11 11 10 11 11 11 10 10 11 11 11 10 11 11	20 23 3 16 6 17 17 17 17 17 17 17 17 17 17 17 17 17	10 10 10 10 10 10 10 10 10 10 10 10 10 1	8 6 6 1 1 18 8 3 3 5 5 2 4 4 6 6 8 8 - 4 4 2 2 11 1 2 7 7 11 1 8 8 13 3 2 2 1 1 1 2 2 5 5 5 1 1 1 2 2 5 5 5 1 1 1 2 5 5 5 5	4 1 1 2 2 1 1 1 1 1 1 1 1 1 1 1 1 1 1 1	1 1 1 1 1 1 1 1 1 1 1 1 1 1 1 1 1 1 1 1								1 2 1 1 4 4 1 1 1 6 1 7 5 5 1 1 1 0 1 2 2 1 1 1 1 1 1 1 1 1 1 1 1 1	176 225 82 246 114 117 148 127 185 309 90 150 196 210 121 121 125 116 218 211 218 117 1185 117 1185 117 1186 1186 1187 1187 1188 1187 1188 1186 1187 1188 1187 1188 1187 1188 1187 1188 1188 1189 1189	35 36 36 37 38 39 41 42 34 44 45 52 53 55 56 56 61 62 66 66 67 68 69 67 70 77 75

## FARM LAND BY ACREAGE - Concluded.

		NU	BER O	F PERS	ONS MAK	NG RE	TURN F	OR EAC	H SPEC	IFIED .	ACREAG	GE	
Counties, Cities, and Towns.	Under 1 acre	and under 2	and under 3	and under 5	to 10 both in- elusive	Above 10 and under 15	15 and under 20	20 and under 30	30 and under 40	40 and under 50	50 and under 60	and under 70	70 and unde 80
WORCESTER-Co.  Southborough, Southbridge, Sepencer, Sturbridge, Sturbridge, Sturbridge, Kutton, Uxbridge, Warren, Webster, West Boylston, West Boylston, West Brookfield, Westminster, Winchendon, Workester,	a	1 3 2 1 - 2 2 1 5	1 1 1 9 2 2 - 1 1 2	6 1 4 2 4 6 10 2 11 - 2 2 4 4 2 9	26 20 8 8 8 12 11 10 26 27 7 12 13 16 10 63	23 2 14 7 5 8 7 16 2 1 10 9 1 12 9 33	14 3 11 13 6 13 13 -4 4 8 6 5 14 5	21 7 23 25 9 17 13 15 27 4 6 20 12 4 18 18	24 3 17 13 8 16 13 14 13 3 6 14 20 7 15 13	16 4 18 18 16 6 12 8 14 27 6 8 14 27 11 25 11 25	19 2 16 22 7 16 7 7 14 6 6 11 10 4 20 12 19	7 6 19 14 4 17 9 5 9 3 4 8 3 4 15 4 16	66 44 111 166 133 44 99 200 64 99 97 713 113

### RECAPITULATION.

					NU	MBER O	F PERS	ONS MAK	ING RE	TURN F	OR EAC	H SPE	CIFIED	ACREA	GE —	
	THE STATE AND COUNT			Under 1 aere	and under 2	and under 3	and under 5	to 10 both in- clusive	Above 10 and under 13	and under 20	20 and under 30	30 and under 40	40 and undér 50	50 and under 60	60 and under 70	70 and unde 80
1	THE STA	TE.		201	411	525	1,095	3,242	2,560	2,525	4,181	3,737	3,218	2,633	2,200	2,408
2	Barnstable,			6	30	25	48	144	106	89	142	112	78	51	37	31
3	Berkshire,			8	12	28	44	154	145	122	199	196	216	166	130	197
4	Bristol, .			7	32	29	62	227	207	224	388	386	325	266	194	200
5	Dukes, .			7	9	9	14	29	24	25	39	28	30	23	17	19
6	Essex, .		٠	29	39	60	156	433	294	255	392	346	252	216	192	160
7	Franklin, .			8	47	40	89	214	143	129	264	222	251	195	167	244
8	Hampden,			8	25	45	98	224	150	163	266	282	185	158	1+3	172
9	Hampshire,			1	10	40	75	209	165	170	278	238	257	206	176	205
10	Middlesex,			55	59	77	139	494	424	430	671	592	474	357	341	347
11	Nantucket,			-	-	_	-	3	4	10	7	11	3	6	1	-
12	Norfolk, .			5	22	31	74	223	172	170	338	258	197	169	127	141
13	Plymouth,			19	33	35	71	187	210	212	337	314	247	179	153	141
14	Suttolk, .			26	19	13	13	39	17	19	13	14	9	5	1	5
15	Worcester,			22	74	93	212	662	499	507	847	738	694	636	521	546

## FARM LAND BY ACREAGE — Concluded.

		NUX	BER O	F PERS	ONS MA	KING I	ETURN	FOR E.	ACH SP	ECIFIEI	ACRE	AGE —			Total
80 and under 90	90 and under 100	100 and under 150	150 and under 200	200 and under 300	300 and under 400	400 and under 500	500 and under 600	600 and under 700	700 and under 800	800 and under 900	900 and under 1000	1000 neres and over	Not given	De- tached Lots	Number nt Persons making return
8 1 5 9 8 10 5 6 11 2 2 5 5 4 4 14 9	3 11 11 19 9 10 9 13 7 4 4 4 7 6 11 11 17	6 16 37 38 29 17 13 24 17 6 30 12 19 20 25 31	6 10 16 11 13 6 6 11 4 12 26 3 3 2 2 6 6 19 9 10	3 8 9 4 8 4 6 7 6 13 3 3 - 7 5 8 9	1 1 1 1 1 1 1 1 1 1 1 1 1 1 1 1 1 1 1 1	1 1 1 1 1 1 1 1 1 1 1 1 1 1 1 1 1 1 1 1	1 1 1 1 1 1 1 1 1 1 1 1 1 1 1 1 1 1 1 1				1		1 2 2 1 1 3	3 84 2 1 1 1 8 8 2 1 3 3 4 4 17	101 77 209 213 115 183 140 262, 100 91 155 122, 98 229 166 349

### RECAPITULATION.

ta1	To			AGE —	ACRE.	ECIFIEI	CH SP	FOR E	ETURN	KING R	ONS MA	PERS	BER OF	NUM		
nbe of son	Non Per ma	De- tached Lots	Not given	acres and over	900 and under 1000	800 and under 900	700 and under 800	600 and under 700	500 and under 600	400 and under 500	300 and under 400	200 and under 300	150 and under 200	100 and under 150	90 and under 100	80 and uder 90
,01	4.	2,123	223	16	9	12	16	32	67	159	424	1,645	2,567	4,864	2,390	1,525
,17	7	\$3	41	2	_	1	2	2	2	2	8	11	32	42	22	21
,92		170	6	÷.	3	2	5	6	22	37	124	400	509	670	250	102
,30		30	10	-	2	3	_	1	1	5	12	49	102	259	163	116
40		16	1	2	-	-	-	-	1	3	4	17	23	36	12	13
, iic		67	27	-	-	1	-	1	4	9	21	66	117	261	123	58
.77		135	_	1	- 1	1	1	4	2	18	48	207	330	594	276	145
,42		110	2	1	-	-	3	4	1	25	55	191	302	450	220	125
47		501	38	1	1 1	-	-	4	8	16	55	163	255	440	264	141
$\frac{42}{6}$	,	530	63	1	1	-	-	2	1	8	19	116	193	515	312	232
64		236	18	_	_	-	1	1	1 0	- 0	8	4 29	66	192	83	53
77	- 7	60	54	1	_	_	1	1	1	7	10	49	94	173	115	53 76
20		- 00	1	1		_		1	1	'	10	2	94	4	110	10
,81	ç	585	23	2	2	4	2	5	15	27	57	341	541	1,226	548	381



# FARM PLANT. BY TOWNS.



# FARM PLANT. BY TOWNS.

[The "Farm Plant" given in this table includes the buildings requisite for housing the family, preducts, and animals, and the implements, and carts, wagons, harnesses, etc., necessary for carrying on the mechanical work of the farm.]

	ZLME	ER OF PER	SONS MARIN	G RETURN	FOR SPECI	епь Вста	01868, 1.	1С,	
Counties, Cities, and Towns,	Dwelling- lionses, barns, other build ugs, imple- ments, and carts, etc.	Dwelling- houses, barns, im- plements, and carts, etc.	Dwelling- houses, barns, other buildings, and im- plements	Dwelling- houses, barns, and other buildings	Dwelling- houses, barns, and im- plements	Dwelling- houses, and barns	Other farms with build- ings	Farms with his buildings	Total Number of Person making return
BARNSTABLE.	628	94	101	75	13	36	105	118	1,170
Barnstable,	122	40	9	5	1	2	10	15	117
Bourne,	22 8	$\frac{2}{2}$	6	1 _	1	1	1	57	71
Chatham,	14	4	1	_	1	1	-	-	21
Dennis,	24 46	5	2 3	1	1	4	4	155	73 54
Easthain,	79	11	-	1/1	3	4	9	5	113
Harwich,	53	4	9	29	-	12	6	-	113
Mashpee,	5 119	5 4	56	1 2	5	ī	1 57	_	12 214
Orleans, Provincetowu,	4	-	- 50		-	2	1	- 1	. 7
Sandwich,	55	10	6	9	1	- 6	3	12	102
Fruro,	28 38	4 2	4 5	6 12	_	1	4 9	1	48
Welliflect, Yarmouth,	11	ĩ	-	-	_	2	-	-	14
BERKSHIRE.	2,083	837	109	98	115	173	253	260	8,925
Adams,	49	14	3	1	6	6	11	21	111
Alford,	36 67	10 44	1	2 1	2 9	9	9	13	63 146
Becket,	78	12	3	1	1	2	5	13	115
Clark-burg,	11	29	2	2	3	2 7	15	9	100
Lalton,	46 71	11 6	6 3	- 1	2 2	2 3 7	1 4	2	70 90
igremont, Ilorida,	47	14	i	5	ĩ	7	6	• 20	101
Freat Barrington, .	147	52	4	4	8	4	15	6	220
Iancock,	52 43	9 37	1 7	$\frac{1}{2}$	1 6	7	4	1	107
Hinsdale, Lanesborough,	63	30	2	2	2	4	7	i	111
Lee,	55	24	4	2 1	4	3	10	1	102
lenox,	72	14	3	3 7	1 2	1 5	15 9	27	114
Monterey,	50 10	27 7	6 1	í	3	3	5		50
New Ashford,	14	10	ì	1	1	-	3	-	30
Sew Marlborough, 🕡	109	77	4	7	9	18	10	17	260
North Adams,	36 84	32 17	$\frac{2}{1}$	3 9	1 1	10	9	14	145
Otis,	52	34	8	1	4	9	7	15	104
Pittsfield,	139	35	8	3	6	1	20	8	215 120
Richmond,	67 135	28 13	3 5	5 7	5 4	10	11	11	194
Sandisfield,	60	39	8	18	5	7	7	20	159
Sheffield,	130	35	10	5	1	11	7	1	200
Stockbridge,	68	27 12	7	4	11	6 3	4 2	12	120
Pyringham,	45 26	48	2	1	3	9	7	27	121
Washington, West Stockbridge,	48	41	1	1	8	8	8	6	1.21
Williamstown,	133	22	5	4	-	2 3	9	2	177
Windsor,	60	47	3	-	3	3 ,	2	- 1	112
BRISTOL.	2,304	251	188	149	41	61	220	86	8,800
Acushnet,	97	14	15	7	1	2	3	6	145
Attleborough,	193	43	1	4 =	3	1	8	1	251 170
Berkley,	135 286	18	14 17	5 35	_	14	14 12	_	352
Dartmouth, Dighton,	148	-	16	11	-	1	12	2	150
Easton,	61	10	17	3	6	7	17	2	122

FARM PLANT BY TOWNS—Continued.

	37			- Design	non linnar	ver Deve		a 1	
COUNTIES, CITIES, AND TOWNS.	Dwelling- houses, barns, other buildings, imple- ments, and carts, etc.	Dwelling- houses, barns, im- plements, and carts, etc.	Dwelling-houses, barns, other buildings, and implements	Dwelling- houses, barns, and other buildings	Dwelling- houses, barns, and im- plements	Dwelling- houses, and barns	Other farms with build- ings	Farms with no buildings	Total Number of Persons making return
BRISTOL - Con.									
Fairhaven, FALL RIVER, Freetown, Mansield, New Bedford, Norton, Ravpham, Rehoboth, Seekonk, Somerset, Swansea, TAUNTON, Westport,	73 56 64 61 32 35 42 238 143 72 162 163 243	11  5 17 16 5 26 36 4 2 20 3 19	4 111 7 8 1 1 1 6 18 3 15 7 7 20	8 - 5 11 1 1 2 3 23 6 3 8 1 1 14	1 1 1 3 3 6 10 3 3 - 1 1 1 5	1 4 3 2 7 9 3 - 1 2 4	4 9 4 12 11 25 21 10 26 10 4 18	6 7 17 1 1 2 9 10 2 17	102 83 97 130 67 42 113 367 181 128 211 182 330
DUKES.	252	14	25	23	4	6	58	19	401
Chilmark, Cottage City, Edgartown,	72 16 59 11 3 91	1 4 1 - 8	8 1 - 5 - 11	17 1 1 1	1 - 3	1 - 3	14 7 5 9 1 22	12 - 1 2 1 3	125 25 71 30 5 145
ESSEX.	2,287	442	212	104	84	80	289	111	3,609
Amesbury, Andovet, Beverly, Beverly, Boxford, Bradford, Danvers, Essex, Georgetown, Georgetown, Hamilton, HAVERHILL, Ipswich, LAWRENCE, LYNN, Lynnfield, Manchester, Marblehead, Merrimac, Methuen, Middleton, Nahant, Newbury. NewBULLYPORT, North Andover, Peabody, Rockport, Rowley, Salem, Salisbury, Saugus, Swampseott, Topsfield, Wenham, West Newbury,	57 131 102 81 74 78 59 91 56 64 144 114 116 10 34 29 36 32 151 14 42 3 3 116 6 72 108 119 84 129 130 140 150 160 170 180 180 180 180 180 180 180 180 180 18	9 29 5 16 17 48 5 13 38 10 10 9 1 10 9 38 22 26 28 7 3 3 12 3 3 3 3 3 3 3 3 3 3 3 3 3 3 3 3	5 11 14 15 15 15 16 16 16 16 16 16 16 16 16 16 16 16 16	3 7 3 8 6 4 7 7 1 2 8 8 1 7 7 1 2 7 3 3 1 1 1 7 5 7 1 2 2 10	8 9 2 2 3 3 7 3 3 4 4 5 5 1 2 2 2 1 1 2 2 - 3 3 5 5 2 2 1 1 1 6 6	1 1 1 1 1 1 1 1 1 1 1 1 1 1 1 1 1 1 1	9 19 30 22 11 6 3 3 188 7 5 8 12 1 6 3 3 2 2 4 4 7 7 111 8 4 111 3 3 3 2 3 14	5 1 1 24 1 - 3 11 2 2 2 2 1 1 3 2 1 6 1 1 2 2 2 2 2 2 2 1 3 2 1 6 1 1 2 2 2 2 2 2 2 2 2 2 2 2 2 2	\$0 207 163 105 122 160 79 172 86 163 216 36 36 50 219 66 6 201 159 119 26 41 157 26 33 163 36 163 36 49 49 49 49 49 49 49 49 49 49 49 49 49
FRANKLIN.  Ashfield, Bernardston, Buckland. Charlemont. Colrain, Conway. Decrfield, Erving, Gill, Greenfield, Hawley, Heath, Leverett, Leyden,	82 167 17 78 86 43 70	758 69 19 45 41 28 70 9 13 8 49 11 34 4	102 3 2 4 4 2 9 7 2 2 1 1 4 3 3	116 3 3 3 4 3 7 5 1 3 2 2 3 2 4	145 14 55 37 68 813 22 4 - 38 55 2	225 15 9 22 8 3 11 5 1 4 2 2 5 9	210 6 6 6 15 6 10 8 8 8 3 6 10 9 23 4	204 28 22 3 3 1 1 26 38 3 7 8 23 5 1 12	3,775 245 139 153 137 168 179 313 37 108 118 123 129 97

# FARM PLANT BY TOWNS — Continued.

	Хими	BER OF PER	SONS MARI	ng Refers	ron spici	ino ten	01595		
COUNTIES, CIFIES, AND TOWNS.	Dwelling- houses, barns, other buildings, imple- ments, and earts, etc.	Dwelling- houses, barns, in- plements, and carts, etc.	Dwelling- houses, barns, other buildings, and m- plements	Dwelling-houses, barns, and other buildings	Dwelner- houses, barns, and in plements	Dwe'ling houses, and barns	Other func- with build- mas	Pur with brind- lings	$\begin{array}{c} 1 \\ N \\ \end{array} \begin{array}{c} r \\ P \\ \end{array} \begin{array}{c} 1 \\ 2 \\ \end{array} \begin{array}{c} 1 \\ \end{array} \begin{array}{c} 2 \\ \end{array}$
FRANKLIN — Con.									
Mouroe, Montague, Now Salem, Northrieid, Orange, Rowe, Shelbarne, Shutebury, Sunderland, Warwick, Wendell, Whately,	19 92 101 122 80 53 67 41 95 63 54	10 18 27 81 52 22 21 31 8 19 10	6 9 8 4 4 5 2 10 7 8 8	14 22 12 5 1 1 2 7 6 1 1 5	1 11 5 11 5 6 6 5	18 9 4 20 12 8	26 10 12 21 21 11 5 5	15 1 1 1 1 1	98
HAMPDEN.	1,689	863	138	51	132	126	271	120	3,423
Agawam, Blandford, Blandford, Brintfield, Chester, Chicopee, Granville, Hampden, Holland, Hollyoke, Longmeadow, Ludlow, Mouson, Mouson, Mousomery, Palmer, Russell, Southwick, Springfield, Westfield, West Springfield, Wilbraham,	200 125 70 71 86 40 35 35 35 75 71 70 36 84 86 103 112 24 11 104 84 59	15 71 82 80 70 70 55 9 17 48 55 18 19 21 21 22 23 35 108 50 49	10 4 8 8 14 10 8 2 1 1 1 7 7 9 4 4 21 1 6 6 6 6 8 8	2 4 5 5 100 1 3 3 1 1 1 1 1 1 1 1 1 1 1 1 1 1 7 7	15 10 21 4 15 15 16 16 17 16 17 17 17 17 17 17 17 17 17 17 17 17 17	2 9 9 8 6 6 10 14 2 1 1 1 1 2 1 2 1 2 1 2 1 3 4 1 4 1 4 1 7 7	51 15 12 12 12 12 6 6 27 10 16 22 19 11 12 12 12 14 15 12 17 18 12 17 18 18 18 18 18 18 18 18 18 18 18 18 18	11	280 183 187 102 178 219 188 188 188 189 181 174 174 174 175 170 211 211 212 174 175 170 211 214 170 217 217 217 217 217 217 217 217 217 217
HAMPSHIRE.	1,821	538	116	7.5	131	147	205	136	3,472
Amherst, Belchertown, Chesterfield, Cummington, Easthampton, Eanfield, Goshen, Gramby, Groenwich, Hadley, Hatheld, Huntington, Middlefield, Northampton, Pelham Plainfield, Present, South Hadley, Ware, Westhampton, Williamsburg, Worthington,	129 206 77 55 62 00 86 47 21 176 121 89 45 78 50 52 44 95 85 84 84 125	\$1 61 21 16 22 22 23 24 50 50 50 50 50 50 50 50 50 50 50 50 50	15 25 1 1 5 5 1 1 1 2 4 4 12 4 4 5 7 7 8 8 1 1 1 1 2 1 1 1 1 1 1 1 1 1 1 1 1 1	3 2 5 5 2 1 2 5 6 6 1 6	16 19 1 1 3 8 6 6 4 4 5 5 6 6 1 1 5 5 6 6 1 1 5 7 7	26 1 12 1 18 2 10 2 14 18 5 8 7 12 14 15 15 16 17 18 18 18 18 18 18 18 18 18 18 18 18 18	25 22 10 12 11 12 11 13 14 15 16 16 16 16 16 17 18 18 18 18 18 18 18 18 18 18 18 18 18	11 1 2 3 1. 1 2 2 7 2 2 7 2 1 2 1 2 1 2 1 2 1 2 1 2	811 8 11 10 10 10 10 10 10 10 10 10 10 10 10
MIDDLESEX.	3,106	1,291	214	194	174	209	501	619	6,428
Acton. Arlington, Arshby. Ashband. Ayer, Bedford. Belmont, Billerica. Boxbotough, Burlington,	46 46	58 10 90 23 14 31 5 65 4 29	5 5 5 12 2	4 -4 -1 2 1 9 5 5	11 1 2 2 2 9 1 4	11 	11 62 15 11 3 9 3 11 1 4	3 1 18 4 - 16 - 2 2	191 79 205 100 48 113 57 212 69 90

## FARM PLANT BY TOWNS - Continued.

	Nume	BER OF PER	SONS MAKI	NG RETURN	FOR SPECI	FIED BUILI	DINGS, ET	rc.	
Counties, Cities, and Towns.	Dwelling- houses, barns, other buildings, imple- ments, and earts, etc.	Dwelling- houses, barns, im- plements, and carts, etc.	Dwelling- houses, barns, other buildings, and im- plements	Dwelling- honses, barns, and other buildings	Dwelling- houses, barns, and im- plements	Dwelling- houses, and barns	Other farms with build- ings	Farms with no build- ings	Total Number of Persons making return
MIDDLESEX-Con.									
AMDDLESEX—Con.  CAMBRIDGE, Carlisle, Chelmsford, Concord, Draeut, Dnnstable, Everett, Framingham, Groton, Hopkinton, Hopkinton, Lincoln, Lincoln, Littleton, Lowell, Marlborough, Marlborough, Marlborough, Maynard, Medford, Medford, Melrose, Natick, Newyon, North Reading, Pepperell, Reading, Sherborn, Shirley, Somerkyllle, Stoueham Stow, Sudbury, Tewksbury, Townsend, Tyngsborough, Wattham, Wattrlam, Wattrlam, Wastford, Wayland, Wayland, Westford, Willington, Willington, Willington, Willington, Willington, Willington, Willington, Willington, Willington, Willington, Willington, Willington, Willington, Willington,	3 43 100 74 60 65 11 94 90 55 72 47 84 63 106 57 6 126 18 11 77 45 43 72 106 43 74 59 18 19 108 89 89 89 49 100 108 84 40 50	27 14 52 45 48 833 66 60 12 25 23 23 12 25 20 20 20 35 44 47 113 33 30 58 22 27 56 27 10 20 20 25 27 27 27 28 27 28 28 29 29 20 20 20 20 20 20 20 20 20 20 20 20 20	12 10 1 2 1 15 1 2 4 4 1 1 2 2 7 7 3 2 2 1 1 1 5 9 9 8 8 3 8 10 0 2 1 2 4 4 7	143345181-1125112-1-3-6-2332-1218514425-741424	-325-11135229122214-17-1331-359-111222433-4413513	16	12 5 4 12 13 13 15 10 9 15 10 10 22 4 4 11 23 9 5 16 8 8 17 4 4 10 10 10 10 10 10 10 10 10 10 10 10 10	2 5 1 83 1 30 -1 1 2 47 -1 11 11 1 -1 67 -1 25 2 26 1 1 40 -1 2 2 2 2 2 2 2 2 2 2 2 2 2 2 2 2 2 2	19 97 139 244 135 128 40 168 174 117 165 120 150 117 145 109 18 239 47 31 41 12 26 6 27 117 194 151 198 80 99 96 18 18 106 259 149 213 265 65 65 107
NANTUCKET.	52 52	1	4	-	2 2	-	1 1	-	60 60
·			04	or.		1,11			
NORFOLK.  Bellingham, Braintree, Brookline, Canton, Cobasset, Dedham, Dover, Foxborough, Franklin, Holbrook, Hyde Park, Medfield, Medway, Millis, Milton, Needham, Norfolk, Norwood, Quiney, Randolph, Sharon, Stoughton, Welpelesley, Wellesley, Weymouth, Wrentham,	34 71 36 22 41 28 33 76 35	513 36 10 4 5 8 13 15 17 49 7 7 19 42 15 18 40 9 8 9 10 31 12 24 11 22 79	94 8 4 2 2 2 3 1 9 9 2 2 2 3 4 4 4 4 1 1 1 1 3 7 4 4 2 2 7 7 9 9 9 9 9 1 9 1 9 1 9 1 9 1 9 1 9 1	85 3 5 1 4 1 6 6 3 2 2 13 1 2 2 3 2 2 1 2 2 3 2 1 2 2 3 2 3	80 6 2 - 2 - 1 1 5 1 1 5 1 3 5 1 2 2 2 1 2 4 3 3 1 4 4 6 6 6 1 1 2 1 2 4 4 4 4 4 4 4 4 4 4 4 4 4 4 4	141 6 3 3 1 1 7 7 5 5 6 5 5 2 38 7 7 4 4 2 2 2 3 3 24 6 16	321 2 10 2 11 6 7 7 4 8 8 15 7 5 5 6 6 2 14 4 45 3 3 4 4 5 13 3 9 13 13 13 13 13 13 14 14 14 15 15 15 15 15 15 15 15 15 15 15 15 15	210 1 2 2 2 1 14 1 1 1 1 1 1 1 1 1 1 1 1 1	2,648  131 78 24 63 52 97 91 182 47 7 9 188 100 59 75 249 94 88 88 73 71 119 215 748 298

# FARM PLANT BY TOWNS—Continued.

	Химв	ER OF PERS	SONS MAKIN	G RETURN	FOR SPECII	TED BUILT	ings, Er	C	Total
Counties, Cities, and Towns.	Dwelling- houses, barns, other buildings, imple- ments, and earts, etc.	Dwelling- houses, barns, im- plements, and carts, etc.	Dwelling- houses, barns, other buildings, and im- plements	Dwelling- houses, barns, and other buildings	Dwelling- houses, barns, and im- plements	Dwelling houses, and barns	Other factus with build- ings	Farms with no build- ings	Number of Persons making return
PLYMOUTH.	1,375	378	185	149	69	106	409	108	2,779
	9	21	1	1	1	- 2	28 4	$\frac{6}{2}$	67 103
bington, ridgewater,	92	3	4 7	5	1 5	7	12	1	104
ROCKTON,	48 56	19 8	10	10	-	9	15 9	8 2	116 120
arver,	65	18	6	8	6	6	6	ĩ	77
ast Bridgewater,	58	9	3 17	3	1	3	12	1	103
alifax,	. 41	11	3	3	2	2	30	1 _	99 127
lanover, lanson,		3	11	6	3 2	3 2	47 10	1	63
ingham,	25	10	11	2	1	-	1	6	11
full,	5.77	1 17	8	3	5	8	15	1 -	114 140
ingston,	-0	6	11	22	2	10	11	_	27
akeville, .	15	7	2 4	1 3	2	2	20	-	124
Iarshfield,	67 39	26 28	. 1	3	1	4	7	19	83 324
Iattapoisett, Iiddleborough, .	190	l i	20	35	1 10	6 3	52 29	13	152
embroke,	68	5	26 9	11 6	1 10	8	14	5	95
lymouth,	36 59	16 16	8	11	10	6	16	1 1	127 144
lympton,	77	36	1	6	1 -	14	8	_	14
Roekland,	. 7	6	$\frac{1}{2}$	3	2	4	9	4.5	170
cituate,	66 16	39	7	-	1	2	37	3	$\begin{vmatrix} 72 \\ 92 \end{vmatrix}$
South Abington, South Scituate,	43	30	6	-	2 3	3	8 7	3	55
Wareham, .	22	15	2 4	2 4	2	î	i	1	51
West Bridgewater,	. 34	4	*	,	-				
SUFFOLK.	79	37	2	3	5	5	69	4	142
Boston,	. 35	31	-	1	5	1 1	66	3 -	9
	. 6	1	1 -	1 1	_	3	1	1	26
Revere,	17 21	3 2	2	-	-	1	1	-	21
Winthrop, .			1			500	651	875	9,813
WORCESTER.	4,426	2,188	371	309	407 16	586	10	2	176
Ashburnham, .	. 56	66	3 12	6	5	1 4	10	67	225
Athol,	93	28 36	1 -	3	3	-	10	3	82
Auburn,	146	40	12	13	10	12	17	5	12
Barre, Berlin,	. 70	20	1 11	3	8	3	9	1	117
Blackstone, .	66 91	16 26	i	3	7	4	15	17	12
Bolton,	70	19	5	1	5	4 3	11	15	18
Brookfield,	.   86	39 89	11 13	6 7	14	18	15	8	30
Charlton,	145	10	1		1 2		10	62	18
Clinton,	. 44	38	10	3	13	1	7	110	26
Douglas,	. 59	58 30	1 2	3	5	5	9 21	14	13 20
Dudley,	123	30	9	3	5		8	16	9
FITCHBURG, Gardner,	. 16	35	4 3	1 2	1 8	8	16	1	15 19
Graiton,	. 69	43 46		8	11		11	3	21
Hardwick,	118	48	9	5				8	21
Harvard, Holden,	44	111				8	6		23 15
Hubbardston, .	100	82			1 8		8 6	9	14
Lancaster,	74	28	7		20				21
Leominster, .	91	60				16	19		21 25
Lunenburg, .	. 104	50 23	9	8		- 12			14
Mendon, Milford,	64	23	21			$\begin{bmatrix} 2 \\ 1 \end{bmatrix} = \begin{bmatrix} 2 \\ 4 \end{bmatrix}$	5	1	9
Millbury,	52	25 24	.   6			2 -	.   3		11 13
New Braintree,	62 52	37	' [ 3	3   -	- 1	1 12		12	7
Northborough, . Northbridge, .	35	1 8	10				11	17	19
North Brookfield,	63	51 30			3	3 8	5		10
Oakham, . ·	. 55 87	30	10	)	5	6 6			13
Oxford, · · · Paxton, · ·	. 21	50			1	$\hat{2}$ 10	9	2	20
Petersham,	. 96	59 19		<u> </u>	1 .	3 17	20		26
Phillipston, .	. 23	20	3 2	í 2	1 1	$\begin{array}{c ccccccccccccccccccccccccccccccccccc$		22	
Princeton, Royalston,	101	3	3   -		2	2 2	16	6 1	
Rutland,	. 61	6		2   .	2	ī   S	2	5 1	1
Shrewsbury, .	. 122	1 1	*	1	1	1			

# FARM PLANT BY TOWNS — Continued.

	NUMB	ER OF PERS	SONS MAKIN	G RETURN	FOR SPECIE	HED BUILD	INGS, ET	с.	
Counties, Cities, and Towns.	Dwelling- houses, barns, other buildings, imple- ments, and carts, etc.	Dwelling- houses, barns, im- plements, and carts, etc.	Dwelling- houses, barns, other buildings, and im- plements	Dwelling- houses, barns, and other buildings	Dwelling- houses, barns, and im- plements	Dwelling- houses, and barns	Other farms with build- ings	Farms with no build- ings	Total Numbe of Persons making return
WORCESTER-Con.									
Southborough, Southbridge, Spencer, Spencer, Sterling, Sturbridge, Sutton, Pempleton, Uxbridge, Uxbridge, Warren, Westlorough, West Boylston, West Brookfield, West Brookfield, Winchendon, Worcester,	119 43 153 113 69 89 37 89 142 56 42 84 60 47 110 25 131	38 24 25 57 38 33 18 6 27 13 41 25 22 42 42 56 109	7 2 2 14 15 1 1 3 1 4 6 5 7 3	10 29 88 4 13 66 55 55 66 3 4 15 22 8	8 27 75 7 46 66 42 7 37 17 7	5 1 2 17 9 15 44 4 5 11 11 8 20 11 11 11 8	2 1 20 5 4 13 16 6 13 28 1 4 9 9 6 24 23 36	2 2 62 6 6 1 1 2 2 5 2 4 2 3 52	191 777 260 213 145 183 143 144 144 160 199 155 122 188 229 166 349

#### RECAPITULATION.

		NUMB	ER OF PER	SONS MAKIN	G RETURN	FOR SPECII	FIED BUILI	DINGS, ET	rc.	
THE STATE, AND COUNTIES.		Dwelling- houses, barns, other buildings, imple- ments, and carts, etc.	Dwelling- houses, barns, im- plements, and carts, etc.	Dwelling- houses, barns, other buildings, and an- plements	Dwelling- houses, barns, and other buildings	Dwelling- houses, barns, and im- plements	Dwelling- houses, and barns	Other farms with build- ings	Farms with no build- ings	Total Number of Persons making return
THE STATE.		23,321	8,505	1,861	1,461	1,402	1,931	3,656	2,873	45,010
Barnstable, .		628	94	101	75	13	36	105	118	1,170
Berkshire,		2,083	837	109	98	115	173	253	260	3,928
Bristol,		2,304	251	188	149	41	61	220	86	3,300
Dukes,		252	14	25	23	4	6	58	19	401
Essex,		2,287	442	212	104	84	80	289	111	3,609
Franklin,		2,015	75S	102	116	145	225	210	204	3,775
Hämpden,		1,689	863	138	81	132	126	271	123	3,428
Hampshire, .		1,821	838	116	75	131	147	208	136	3,472
Middlesex, .		3,106	1,291	214	194	174	239	591	619	6,428
Nantucket,		52	1	4		2	-	1	- 1	. 60
Norfolk,	•	1,204	513	94	85	80	141	321	210	2,648
Plymouth, .	•	1,375	378	185	149	69	106	409	108	2,779
Suffolk,	•	79	37	2	3	5	5	69	4	204
Worcester, .		4,426	2,188	371	309	407	586	651	875	9,813

#### FARM PLANT BY TOWNS - Continued.

#### CLASSIFICATION OF FARM PLANT, IN DETAIL. FOR THE STATE.

[This showing gives the total number of persons in the State making a return of "Farm Plant," and is presented in order to show the distinguishing features of farm plant as regards farms, market gardens, orchards, nurseries, seed gardens, etc.

As shown on page 843 in the summary of the classification of farm plant, 40,509 persons stated that their farm plant consisted of dwelling-houses, barns, etc. These 40,509 returns, then, represent that number of farms. To this number should be added the 439 persons who reported that their land contained barns, etc., for if a farmer has a dwelling-house upon one of his farms it is not absolutely necessary that he should also have a dwelling-house upon an outlying farm. In the case of 1,457 persons making a return, as shown in six lines of detail in the summary, their land did not contain the necessary buildings, etc., to constitute them farms. Of the 2,605 persons making return that there were no buildings upon their land, an examination of the returns shows that 1,078 were outlying farms, being connected with farms that were supplied with the necessary farm plant.

In order to arrive at the exact number of farms in the State it is only necessary, therefore, to aggregate the three classes indicated by the figures 40,509—439—and 1,078—which gives an aggregate of 42,026 farms in the Commonwealth.]

Dwelling houses, barns, stables, other buildings, and earts, wagons, etc.,  Dwelling houses, barns, stables, and other buildings,  Dwelling houses, barns, stables, and other buildings,  Dwelling houses, barns, stables, and greenhouses and hen-houses,  Dwelling houses, barns, stables, and greenhouses,  Dwelling houses, barns, stables, and greenhouses,  Dwelling houses, barns, stables, and more acts, wagons, etc.,  Dwelling houses, barns, stables, hen-houses, and implements,  Dwelling houses, barns, stables, hen-houses, and carts, wagons, etc.,  Dwelling houses, barns, stables, and implements, carts, wagons, etc.,  Dwelling houses, barns, stables, and implements,  Dwelling houses, barns, stables, and implements,  Dwelling houses, barns, other buildings, greenhouses, implements, and carts, wagons, etc.,  Dwelling houses, barns, other buildings, and hen-houses,  Dwelling houses, barns, other buildings, and hen-houses,  Dwelling houses, barns, other buildings, and hen-houses,  Dwelling houses, barns, other buildings, implements, carts, wagons, etc., and hotheds,  Dwelling houses, barns, other buildings, implements, and carts, wagons, etc.,  Dwelling houses, barns, other buildings, and hotheds,  Dwelling houses, barns, other buildings, and lendents,  Dwelling houses, barns, other buildings, and carts, wagons, etc.,  Dwelling houses, barns, greenhouses, ben-houses, implements,  Dwelling houses, barns, greenhouses, ben-houses, implements,  Dwelling houses, barns, greenhouses, ben-houses, implements,  Dwelling houses, barns, greenhouses, and implements,  Dwelling houses, barns, greenhouses, and implements,  Dwelling houses, barns, speenhouses, implements, and carts, wagons, etc.,  Dwelling houses, barns, hen-houses, implements, and hotheds,  Dwelling houses, barns, hen-houses, implements, and hotheds,  Dwelling houses, barns, hen-houses, implements, and hotheds,  Dwelling houses, barns, hen-houses, implements, and hotheds,  Dwelling houses, barns, hen-houses, implements, and hotheds,  Dwelling houses, barns, hen-houses,	Classification of Buildings, Implements, etc.	Number of Persons making return
Dwelling houses, barns, stables, other buildings, implements, and carts, wagons, etc., and icc-houses. Dwelling houses, barns, stables, other buildings, and implements, Dwelling houses, barns, stables, other buildings, and carts, wagons, etc., Dwelling houses, barns, stables, and other buildings, Dwelling houses, barns, stables, and other buildings, Dwelling houses, barns, stables, and precenhouses and hen-houses, Dwelling houses, barns, stables, and precenhouses. Dwelling houses, barns, stables, hen-houses, and implements, and carts, wagons, etc., Dwelling houses, barns, stables, hen-houses, and implements, and carts, wagons, etc., Dwelling houses, barns, stables, implements, and carts, wagons, etc., Dwelling houses, barns, stables, implements, and carts, wagons, etc., Dwelling houses, barns, stables, implements, and carts, wagons, etc., Dwelling houses, barns, other buildings, greenhouses, implements, and carts, wagons, etc., Dwelling houses, barns, other buildings, inn-houses, implements, carts, wagons, etc., Dwelling houses, barns, other buildings, inn-houses, implements, carts, wagons, etc., and hotheds, Dwelling houses, barns, other buildings, and implements, carts, wagons, etc., and hotheds, Dwelling houses, barns, other buildings, and implements, carts, wagons, etc., and hotheds, Dwelling houses, barns, other buildings, and implements, carts, wagons, etc., Dwelling houses, barns, other buildings, and implements, and carts, wagons, etc., Dwelling houses, barns, other buildings, and implements, and carts, wagons, etc., Dwelling houses, barns, greenhouses, benchouses, and implements, and carts, wagons, etc., Dwelling houses, barns, greenhouses, hen-houses, and implements, and carts, wagons, etc., Dwelling houses, barns, greenhouses, hen-houses, and implements, and earts, wagons, etc., Dwelling houses, barns, greenhouses, hen-houses, miplements, and earts, wagons, etc., Dwelling houses, barns, and predictions, and hotheds, Dwelling houses, barns, hen-houses, miplements, and ice-houses, Dwelling houses, barn	Dwelling, houses, barns, stables, other buildings, greenhouses, implements, and carts, wagons, etc.	13
Dwelling houses, barns, stables, other buildings, and implements, Dwelling houses, barns, stables, other buildings, and implements, Dwelling houses, barns, stables, other buildings, Dwelling houses, barns, stables, and other buildings, Dwelling houses, barns, stables, and other buildings, Dwelling houses, barns, stables, menhouses, and greenhouses, Dwelling houses, barns, stables, hen-houses, and mplements, Dwelling houses, barns, stables, hen-houses, and timplements, Dwelling houses, barns, stables, hen-houses, and carts, wagons, etc., Dwelling houses, barns, stables, hen-houses, and carts, wagons, etc., Dwelling houses, barns, stables, hen-houses, and carts, wagons, etc., Dwelling houses, barns, stables, implements, carts, wagons, etc., Dwelling houses, barns, stables, minglements, carts, wagons, etc., Dwelling houses, barns, other buildings, greenhouses, implements, carts, wagons, etc., Dwelling houses, barns, other buildings, men-houses, and carts, wagons, etc., Dwelling houses, barns, other buildings, and hen-houses, Dwelling houses, barns, other buildings, and hen-houses, Dwelling houses, barns, other buildings, implements, and carts, wagons, etc., Dwelling houses, barns, other buildings, and hen-houses, Dwelling houses, barns, other buildings, and hen-houses, Dwelling houses, barns, other buildings, and hen-houses, Dwelling houses, barns, greenhouses, hen-houses, implements, Dwelling houses, barns, greenhouses, hen-houses, implements, Dwelling houses, barns, greenhouses, hen-houses, min implements, Dwelling houses, barns, greenhouses, hen-houses, min implements, Dwelling houses, barns, greenhouses, hen-houses, min implements, Dwelling houses, barns, greenhouses, hen-houses, mindements, Dwelling houses, barns, and percenhouses, and implements, Dwelling houses, barns, and percenhouses, and implements, Dwelling houses, barns, and percenhouses, and implements, Dwelling houses, barns, hen-houses, mindements, and carts, wagons, etc., Dwelling houses, barns, implements, carts, wagons, etc., Dwelling houses, bar		
Dwelling houses, barns, stables, other buildings, and implements, bwelling houses, barns, stables, and other buildings, bwelling houses, barns, stables, and other buildings, bwelling houses, barns, stables, and greenhouses. Bwelling houses, barns, stables, and greenhouses. Bwelling houses, barns, stables, and greenhouses, and implements, and carts, wagons, etc., bwelling-houses, barns, stables, hen-houses, and implements, and carts, wagons, etc., bwelling-houses, barns, stables, implements, carts, wagons, etc., and ice-houses, browness, stables, implements, carts, wagons, etc., and ice-houses, browness, stables, and implements, carts, wagons, etc., bwelling-houses, barns, stables, and implements, carts, wagons, etc., bwelling-houses, barns, stables, and implements, carts, wagons, etc., bwelling-houses, barns, other buildings, greenhouses, and carts, wagons, etc., bwelling-houses, barns, other buildings, and hen-houses, bwelling-houses, barns, other buildings, and hen-houses, bwelling-houses, barns, other buildings, implements, carts, wagons, etc., and hotheds, bwelling-houses, barns, other buildings, implements, carts, wagons, etc., bwelling-houses, barns, other buildings, implements, and carts, wagons, etc., bwelling-houses, barns, other buildings, implements, and carts, wagons, etc., bwelling-houses, barns, other buildings, implements, and carts, wagons, etc., bwelling-houses, barns, greenhouses, len-houses, and implements, and carts, wagons, etc., bwelling-houses, barns, greenhouses, len-houses, and implements, and carts, wagons, etc., bwelling-houses, barns, greenhouses, implements, and carts, wagons, etc., bwelling-houses, barns, greenhouses, implements, and carts, wagons, etc., bwelling-houses, barns, hen-houses, implements, and totheds, bwelling-houses, barns, hen-houses, implements, and hotheds, bwelling-houses, barns, hen-houses, implements, and hotheds, bwelling-houses, barns, hen-houses, implements, and hotheds, bwelling-houses, barns, hen-houses, implements, and ice-houses, bwelling-houses, barns, a		449
Dwelling houses, barns, stables, and other buildings, Dwelling houses, barns, stables, and other buildings, Dwelling houses, barns, stables, and other buildings, Dwelling houses, barns, stables, mel-houses, and hen-houses, Dwelling houses, barns, stables, hen-houses, and mplements, Dwelling houses, barns, stables, hen-houses, and turts, wagons, etc., Dwelling houses, barns, stables, hen-houses, and carts, wagons, etc., Dwelling houses, barns, stables, hen-houses, and carts, wagons, etc., Dwelling houses, barns, stables, implements, carts, wagons, etc., Dwelling houses, barns, stables, implements, and carts, wagons, etc., Dwelling houses, barns, stables, implements, and carts, wagons, etc., Dwelling houses, barns, other buildings, greenhouses, implements, carts, wagons, etc., Dwelling houses, barns, other buildings, preenhouses, and carts, wagons, etc., Dwelling houses, barns, other buildings, mplements, carts, wagons, etc., and hotheds, Dwelling houses, barns, other buildings, implements, and carts, wagons, etc., Dwelling houses, barns, other buildings, implements, and carts, wagons, etc., Dwelling houses, barns, other buildings, and hotheds, Dwelling houses, barns, other buildings, and hotheds, Dwelling houses, barns, other buildings, and hotheds, Dwelling houses, barns, greenhouses, hen-houses, implements, and carts, wagons, etc., Dwelling houses, barns, greenhouses, hen-houses, implements, Dwelling houses, barns, greenhouses, hen-houses, and implements, Dwelling houses, barns, greenhouses, hen-houses, and implements, Dwelling houses, barns, greenhouses, and implements, Dwelling houses, barns, greenhouses, and implements, Dwelling houses, barns, greenhouses, and implements, Dwelling houses, barns, hen-houses, implements, and leaths, wagons, etc., Dwelling houses, barns, hen-houses, implements, and leaths, wagons, etc., Dwelling houses, barns, hen-houses, implements, and leaths, wagons, etc., Dwelling houses, barns, implements, carts, wagons, etc., Dwelling houses, barns, and hotheds, Dwelling houses, barns, a	Dwelling houses, barns, stables, other buildings, and implements.	34
Dwelling houses, barns, stables, and other buildings, bwelling houses, barns, stables, and greenhouses and hen-houses, problems, bounces, barns, stables, and greenhouses, burling houses, barns, stables, hen-houses, implements, and earts, wagons, etc., bwelling-houses, barns, stables, hen-houses, and limplements, wagons, etc., and ice-houses, burling-houses, barns, stables, implements, carts, wagons, etc., and ice-houses, burling-houses, barns, stables, implements, and carts, wagons, etc., by-welling-houses, barns, stables, and implements, carts, wagons, etc., and ice-houses, burling-houses, barns, other buildings, greenhouses, implements, and carts, wagons, etc., by-welling-houses, barns, other buildings, greenhouses, implements, and carts, wagons, etc., and hotheds, by-welling-houses, barns, other buildings, implements, carts, wagons, etc., and hotheds, by-welling-houses, barns, other buildings, implements, carts, wagons, etc., and hotheds, by-welling-houses, barns, other buildings, implements, carts, wagons, etc., and hotheds, by-welling-houses, barns, other buildings, implements, carts, wagons, etc., and hotheds, by-welling-houses, barns, other buildings, implements, carts, wagons, etc., and hotheds, by-welling-houses, barns, other buildings, implements, and carts, wagons, etc., by-welling-houses, barns, and other buildings, implements, carts, wagons, etc., by-welling-houses, barns, greenhouses, len-houses, implements, and carts, wagons, etc., by-welling-houses, barns, greenhouses, len-houses, implements, and carts, wagons, etc., by-welling-houses, barns, greenhouses, and entry, wagons, etc., by-welling-houses, barns, pen-houses, implements, and carts, wagons, etc., by-welling-houses, barns, hen-houses, implements, and carts, wagons, etc., by-welling-houses, barns, hen-houses, implements, and carts, wagons, etc., by-welling-houses, barns, hen-houses, implements, and carts, wagons, etc., by-welling-houses, barns, hen-houses, implements, and carts, wagons, etc., by-welling-houses, barns, implements, and carts,	Dwelling houses have stables other huildings and carts magons ato	1
Inveling-houses, barns, staties, hen-houses, and earts, wagons, etc.  Dwelling-houses, barns, stables, implements, carts, wagons, etc., and ice-houses, barns, stables, implements, and carts, wagons, etc., so by welling-houses, barns, stables, and implements, and carts, wagons, etc., so by welling-houses, barns, and stables, and implements, by welling-houses, barns, other buildings, greenhouses, implements, and carts, wagons, etc., and hotheds, by welling-houses, barns, other buildings, and hen-houses, burns, other buildings, and hen-houses, burns, other buildings, and hen-houses, burns, other buildings, and hen-houses, burns, other buildings, and hen-houses, burns, other buildings, and hen-houses, burns, other buildings, and hen-houses, burns, other buildings, and hen-houses, burns, other buildings, and earts, wagons, etc., and hotheds, by welling-houses, barns, other buildings, and earts, wagons, etc., and hotheds, by welling-houses, barns, other buildings, and earts, wagons, etc., and hotheds, by welling-houses, barns, and other buildings, and earts, wagons, etc., by welling-houses, barns, and other buildings, burns, and carts, wagons, etc., by welling-houses, barns, greenhouses, hen-houses, implements, and carts, wagons, etc., by welling-houses, barns, greenhouses, and implements, and carts, wagons, etc., by welling-houses, barns, greenhouses, and inplements, and carts, wagons, etc., by welling-houses, barns, hen-houses, implements, and earts, wagons, etc., and ice-houses, by welling-houses, barns, hen-houses, implements, and earts, wagons, etc., and by welling-houses, barns, hen-houses, implements, and hotheds, by welling-houses, barns, hen-houses, implements, and hotheds, by welling-houses, barns, hen-houses, carts, wagons, etc., and hotheds, by welling-houses, barns, implements, carts, wagons, etc., and hotheds, by welling-houses, barns, implements, carts, wagons, etc., and hotheds, by welling-houses, barns, implements, and carts, wagons, etc., by welling-houses, barns, and hotheds, by welling-houses, bar	Dwelling houses, barns, stables, and other buildings,	19
Inveling-houses, barns, staties, hen-houses, and earts, wagons, etc.  Dwelling-houses, barns, stables, implements, carts, wagons, etc., and ice-houses, barns, stables, implements, and carts, wagons, etc., so by welling-houses, barns, stables, and implements, and carts, wagons, etc., so by welling-houses, barns, and stables, and implements, by welling-houses, barns, other buildings, greenhouses, implements, and carts, wagons, etc., and hotheds, by welling-houses, barns, other buildings, and hen-houses, burns, other buildings, and hen-houses, burns, other buildings, and hen-houses, burns, other buildings, and hen-houses, burns, other buildings, and hen-houses, burns, other buildings, and hen-houses, burns, other buildings, and hen-houses, burns, other buildings, and hen-houses, burns, other buildings, and earts, wagons, etc., and hotheds, by welling-houses, barns, other buildings, and earts, wagons, etc., and hotheds, by welling-houses, barns, other buildings, and earts, wagons, etc., and hotheds, by welling-houses, barns, and other buildings, and earts, wagons, etc., by welling-houses, barns, and other buildings, burns, and carts, wagons, etc., by welling-houses, barns, greenhouses, hen-houses, implements, and carts, wagons, etc., by welling-houses, barns, greenhouses, and implements, and carts, wagons, etc., by welling-houses, barns, greenhouses, and inplements, and carts, wagons, etc., by welling-houses, barns, hen-houses, implements, and earts, wagons, etc., and ice-houses, by welling-houses, barns, hen-houses, implements, and earts, wagons, etc., and by welling-houses, barns, hen-houses, implements, and hotheds, by welling-houses, barns, hen-houses, implements, and hotheds, by welling-houses, barns, hen-houses, carts, wagons, etc., and hotheds, by welling-houses, barns, implements, carts, wagons, etc., and hotheds, by welling-houses, barns, implements, carts, wagons, etc., and hotheds, by welling-houses, barns, implements, and carts, wagons, etc., by welling-houses, barns, and hotheds, by welling-houses, bar	Dwelling-houses, barns, stables, greenhouses and hen-houses,	12
Inveling-houses, barns, staties, hen-houses, and earts, wagons, etc.  Dwelling-houses, barns, stables, implements, carts, wagons, etc., and ice-houses, barns, stables, implements, and carts, wagons, etc., so by welling-houses, barns, stables, and implements, and carts, wagons, etc., so by welling-houses, barns, and stables, and implements, by welling-houses, barns, other buildings, greenhouses, implements, and carts, wagons, etc., and hotheds, by welling-houses, barns, other buildings, and hen-houses, burns, other buildings, and hen-houses, burns, other buildings, and hen-houses, burns, other buildings, and hen-houses, burns, other buildings, and hen-houses, burns, other buildings, and hen-houses, burns, other buildings, and hen-houses, burns, other buildings, and hen-houses, burns, other buildings, and earts, wagons, etc., and hotheds, by welling-houses, barns, other buildings, and earts, wagons, etc., and hotheds, by welling-houses, barns, other buildings, and earts, wagons, etc., and hotheds, by welling-houses, barns, and other buildings, and earts, wagons, etc., by welling-houses, barns, and other buildings, burns, and carts, wagons, etc., by welling-houses, barns, greenhouses, hen-houses, implements, and carts, wagons, etc., by welling-houses, barns, greenhouses, and implements, and carts, wagons, etc., by welling-houses, barns, greenhouses, and inplements, and carts, wagons, etc., by welling-houses, barns, hen-houses, implements, and earts, wagons, etc., and ice-houses, by welling-houses, barns, hen-houses, implements, and earts, wagons, etc., and by welling-houses, barns, hen-houses, implements, and hotheds, by welling-houses, barns, hen-houses, implements, and hotheds, by welling-houses, barns, hen-houses, carts, wagons, etc., and hotheds, by welling-houses, barns, implements, carts, wagons, etc., and hotheds, by welling-houses, barns, implements, carts, wagons, etc., and hotheds, by welling-houses, barns, implements, and carts, wagons, etc., by welling-houses, barns, and hotheds, by welling-houses, bar	Dwelling houses, barns, stables, and greenhouses,	2
Inveling-houses, barns, staties, hen-houses, and earts, wagons, etc.  Dwelling-houses, barns, stables, implements, carts, wagons, etc., and ice-houses, barns, stables, implements, and carts, wagons, etc., so by welling-houses, barns, stables, and implements, and carts, wagons, etc., so by welling-houses, barns, and stables, and implements, by welling-houses, barns, other buildings, greenhouses, implements, and carts, wagons, etc., and hotheds, by welling-houses, barns, other buildings, and hen-houses, burns, other buildings, and hen-houses, burns, other buildings, and hen-houses, burns, other buildings, and hen-houses, burns, other buildings, and hen-houses, burns, other buildings, and hen-houses, burns, other buildings, and hen-houses, burns, other buildings, and hen-houses, burns, other buildings, and earts, wagons, etc., and hotheds, by welling-houses, barns, other buildings, and earts, wagons, etc., and hotheds, by welling-houses, barns, other buildings, and earts, wagons, etc., and hotheds, by welling-houses, barns, and other buildings, and earts, wagons, etc., by welling-houses, barns, and other buildings, burns, and carts, wagons, etc., by welling-houses, barns, greenhouses, hen-houses, implements, and carts, wagons, etc., by welling-houses, barns, greenhouses, and implements, and carts, wagons, etc., by welling-houses, barns, greenhouses, and inplements, and carts, wagons, etc., by welling-houses, barns, hen-houses, implements, and earts, wagons, etc., and ice-houses, by welling-houses, barns, hen-houses, implements, and earts, wagons, etc., and by welling-houses, barns, hen-houses, implements, and hotheds, by welling-houses, barns, hen-houses, implements, and hotheds, by welling-houses, barns, hen-houses, carts, wagons, etc., and hotheds, by welling-houses, barns, implements, carts, wagons, etc., and hotheds, by welling-houses, barns, implements, carts, wagons, etc., and hotheds, by welling-houses, barns, implements, and carts, wagons, etc., by welling-houses, barns, and hotheds, by welling-houses, bar	Dwelling-houses, barns, stables, hen-houses, implements, and carts, wagons, etc.,	4
Dwelling-houses, barns, stables, implements, and carts, wagons, etc.,  Dwelling-houses, barns, stables, and implements, and carts, wagons, etc.,  Dwelling-houses, barns, and stables.  Dwelling-houses, barns, and stables.  Dwelling-houses, barns, other buildings, greenhouses, implements, and carts, wagons, etc.,  Dwelling-houses, barns, other buildings, greenhouses, implements, carts, wagons, etc., and hotheds,  Dwelling-houses, barns, other buildings, implements, carts, wagons, etc., and hotheds,  Dwelling-houses, barns, other buildings, implements, carts, wagons, etc., and hotheds,  Dwelling-houses, barns, other buildings, implements, carts, wagons, etc., and hotheds,  Dwelling-houses, barns, other buildings, implements, and carts, wagons, etc.,  Dwelling-houses, barns, other buildings, and hotheds,  Dwelling-houses, barns, other buildings, and hotheds,  Dwelling-houses, barns, and other buildings, and hotheds,  Dwelling-houses, barns, greenhouses, inch-houses, implements, and carts, wagons, etc.,  Dwelling-houses, barns, greenhouses, inch-houses, implements, and carts, wagons, etc.,  Dwelling-houses, barns, greenhouses, and inplements, and carts, wagons, etc.,  Dwelling-houses, barns, greenhouses, and inplements, and carts, wagons, etc.,  Dwelling-houses, barns, greenhouses, and inplements, and carts, wagons, etc.,  Dwelling-houses, barns, hen-houses, implements, and carts, wagons, etc.,  Dwelling-houses, barns, hen-houses, implements, and carts, wagons, etc.,  Dwelling-houses, barns, hen-houses, implements, and carts, wagons, etc.,  Dwelling-houses, barns, hen-houses, and carts, wagons, etc.,  Dwelling-houses, barns, hen-houses, and inplements, and carts, wagons, etc.,  Dwelling-houses, barns, hen-houses, and implements, and carts, wagons, etc.,  Dwelling-houses, barns, and hen-houses, and carts, wagons, etc.,  Dwelling-houses, barns, and houses, and carts, wagons, etc.,  Dwelling-houses, barns, implements, and carts, wagons, etc.,  Dwelling-houses, barns, and hotheds,  Dwelling-houses, barns, and houses, an	Dwelling-houses, barns, stables, hen-houses, and implements,	2
Dwelling houses, barns, stables, implements, and carts, wagons, etc.,  Dwelling-houses, barns, stables, and implements,  Dwelling-houses, barns, other buildings, greenhouses, implements, and carts, wagons, etc.,  Dwelling-houses, barns, other buildings, greenhouses, and carts, wagons, etc., and hotbeds,  Dwelling-houses, barns, other buildings, and lien-houses,  Dwelling-houses, barns, other buildings, and lien-houses,  Dwelling-houses, barns, other buildings, implements, carts, wagons, etc., and hotbeds,  Dwelling-houses, barns, other buildings, and limplements,  Dwelling-houses, barns, other buildings, and limplements,  Dwelling-houses, barns, other buildings, and limplements,  Dwelling-houses, barns, other buildings, and limplements,  Dwelling-houses, barns, and other buildings, and lorbeds,  Dwelling-houses, barns, greenhouses, inch-houses, implements, and carts, wagons, etc.,  Dwelling-houses, barns, greenhouses, inch-houses, and implements,  Dwelling-houses, barns, greenhouses, inch-houses, and implements,  Dwelling-houses, barns, greenhouses, and acts, wagons, etc.,  Dwelling-houses, barns, greenhouses, and learts, wagons, etc.,  Dwelling-houses, barns, greenhouses, implements, carts, wagons, etc.,  Dwelling-houses, barns, mad greenhouses,  Dwelling-houses, barns, hen-houses, implements, and carts, wagons, etc.,  Dwelling-houses, barns, hen-houses, implements, and learts, wagons, etc.,  Dwelling-houses, barns, hen-houses, implements, and lotheds,  Dwelling-houses, barns, hen-houses, implements, and lotheds,  Dwelling-houses, barns, hen-houses, and implements, and hotbeds,  Dwelling-houses, barns, hen-houses, carts, wagons, etc., and hotbeds,  Dwelling-houses, barns, implements, carts, wagons, etc., and hotbeds,  Dwelling-houses, barns, implements, carts, wagons, etc., and loc-houses,  Dwelling-houses, barns, implements, and carts, wagons, etc.,  Dwelling-houses, barns, and hotbeds,  Dwelling-houses, barns, and hotbeds,  Dwelling-houses, barns, and hotbeds,  Dwelling-houses, barns, and hotbeds,  Dwelling-	Dwelling houses, barns, stables, hen-houses, and carts, wagons, etc	1
Dwelling houses, barns, stables, and implements, Dwelling-houses, barns, and stables, Dwelling-houses, barns, and stables, Dwelling-houses, barns, other buildings, greenhouses, implements, and carts, wagons, etc., Dwelling houses, barns, other buildings, hen-houses, implements, carts, wagons, etc., and hotheds, Dwelling-houses, barns, other buildings, inplements, carts, wagons, etc., and hotheds, Dwelling-houses, barns, other buildings, implements, and carts, wagons, etc., Dwelling-houses, barns, other buildings, and implements, Dwelling-houses, barns, other buildings, and implements, Dwelling-houses, barns, other buildings, and dearts, wagons, etc., Dwelling-houses, barns, other buildings, and dearts, wagons, etc., Dwelling-houses, barns, other buildings, and dearts, wagons, etc., Dwelling-houses, barns, greenhouses, hen-houses, implements, and carts, wagons, etc., Dwelling-houses, barns, greenhouses, inchouses, implements, and carts, wagons, etc., Dwelling-houses, barns, greenhouses, indimplements, Dwelling-houses, barns, greenhouses, indimplements, Dwelling-houses, barns, pen-houses, implements, and carts, wagons, etc., Dwelling-houses, barns, pen-houses, implements, and carts, wagons, etc., Dwelling-houses, barns, hen-houses, implements, and carts, wagons, etc., Dwelling-houses, barns, hen-houses, implements, and carts, wagons, etc., Dwelling-houses, barns, hen-houses, implements, and carts, wagons, etc., Dwelling-houses, barns, hen-houses, implements, and incheds, Dwelling-houses, barns, hen-houses, and implements, Dwelling-houses, barns, hen-houses, and implements, and incheds, Dwelling-houses, barns, hen-houses, and implements, Dwelling-houses, barns, mand hen-houses, Dwelling-houses, barns, implements, carts, wagons, etc., Dwelling-houses, barns, implements, carts, wagons, etc., Dwelling-houses, barns, implements, and carts, wagons, etc., Dwelling-houses, barns, and hotheds, Dwelling-houses, barns, and hotheds, Dwelling-houses, barns, and hotheds, Dwelling-houses, barns, and hotheds, Dwelling-houses, st	Dwelling-houses, barns, stables, implements, carts, wagons, etc., and ice-houses,	2
Dwelling houses, barns, other buildings, incohouses, and carts, wagons, etc., and hotheds, bwelling houses, barns, other buildings, and hen-houses, implements, carts, wagons, etc., and hotheds, bwelling houses, barns, other buildings, implements, carts, wagons, etc., and hotheds, bwelling houses, barns, other buildings, implements, and carts, wagons, etc., bwelling houses, barns, other buildings, and implements, by the buildings houses, barns, other buildings, and carts, wagons, etc., bwelling houses, barns, other buildings, and carts, wagons, etc., bwelling houses, barns, and other buildings, and carts, wagons, etc., bwelling houses, barns, greenhouses, hen-houses, implements, and carts, wagons, etc., bwelling houses, barns, greenhouses, hen-houses, and implements, bwelling houses, barns, greenhouses, and implements, and carts, wagons, etc., bwelling-houses, barns, greenhouses, and implements, and carts, wagons, etc., bwelling-houses, barns, and greenhouses, and carts, wagons, etc., bwelling-houses, barns, hen-houses, implements, carts, wagons, etc., bwelling-houses, barns, hen-houses, implements, and hotheds, bwelling-houses, barns, hen-houses, implements, and hotheds, bwelling-houses, barns, hen-houses, implements, and hotheds, bwelling-houses, barns, hen-houses, implements, and hotheds, bwelling-houses, barns, hen-houses, implements, and hotheds, bwelling-houses, barns, hen-houses, and implements, and hotheds, bwelling-houses, barns, hen-houses, and carts, wagons, etc., and hotheds, bwelling-houses, barns, inplements, carts, wagons, etc., and hotheds, bwelling-houses, barns, inplements, carts, wagons, etc., and ice-houses, bwelling-houses, barns, implements, carts, wagons, etc., and ice-houses, bwelling-houses, barns, implements, carts, wagons, etc., and ice-houses, bwelling-houses, barns, implements, carts, wagons, etc., and bre-houses, bwelling-houses, barns, and hotheds, bwelling-houses, barns, and hotheds, bwelling-houses, barns, and hotheds, bwelling-houses, barns, and ice-houses, bwelling-houses, barn	Dwelling-houses, barns, stables, implements, and carts, wagons, etc.,	86
Dwelling houses, barns, other buildings, incohouses, and carts, wagons, etc., and hotheds, bwelling houses, barns, other buildings, and hen-houses, implements, carts, wagons, etc., and hotheds, bwelling houses, barns, other buildings, implements, carts, wagons, etc., and hotheds, bwelling houses, barns, other buildings, implements, and carts, wagons, etc., bwelling houses, barns, other buildings, and implements, by the buildings houses, barns, other buildings, and carts, wagons, etc., bwelling houses, barns, other buildings, and carts, wagons, etc., bwelling houses, barns, and other buildings, and carts, wagons, etc., bwelling houses, barns, greenhouses, hen-houses, implements, and carts, wagons, etc., bwelling houses, barns, greenhouses, hen-houses, and implements, bwelling houses, barns, greenhouses, and implements, and carts, wagons, etc., bwelling-houses, barns, greenhouses, and implements, and carts, wagons, etc., bwelling-houses, barns, and greenhouses, and carts, wagons, etc., bwelling-houses, barns, hen-houses, implements, carts, wagons, etc., bwelling-houses, barns, hen-houses, implements, and hotheds, bwelling-houses, barns, hen-houses, implements, and hotheds, bwelling-houses, barns, hen-houses, implements, and hotheds, bwelling-houses, barns, hen-houses, implements, and hotheds, bwelling-houses, barns, hen-houses, implements, and hotheds, bwelling-houses, barns, hen-houses, and implements, and hotheds, bwelling-houses, barns, hen-houses, and carts, wagons, etc., and hotheds, bwelling-houses, barns, inplements, carts, wagons, etc., and hotheds, bwelling-houses, barns, inplements, carts, wagons, etc., and ice-houses, bwelling-houses, barns, implements, carts, wagons, etc., and ice-houses, bwelling-houses, barns, implements, carts, wagons, etc., and ice-houses, bwelling-houses, barns, implements, carts, wagons, etc., and bre-houses, bwelling-houses, barns, and hotheds, bwelling-houses, barns, and hotheds, bwelling-houses, barns, and hotheds, bwelling-houses, barns, and ice-houses, bwelling-houses, barn	Dwelling houses, barns, stables, and implements,	9
Dwelling houses, barns, other buildings, incohouses, and carts, wagons, etc., and hotheds, bwelling houses, barns, other buildings, and hen-houses, implements, carts, wagons, etc., and hotheds, bwelling houses, barns, other buildings, implements, carts, wagons, etc., and hotheds, bwelling houses, barns, other buildings, implements, and carts, wagons, etc., bwelling houses, barns, other buildings, and implements, by the buildings houses, barns, other buildings, and carts, wagons, etc., bwelling houses, barns, other buildings, and carts, wagons, etc., bwelling houses, barns, and other buildings, and carts, wagons, etc., bwelling houses, barns, greenhouses, hen-houses, implements, and carts, wagons, etc., bwelling houses, barns, greenhouses, hen-houses, and implements, bwelling houses, barns, greenhouses, and implements, and carts, wagons, etc., bwelling-houses, barns, greenhouses, and implements, and carts, wagons, etc., bwelling-houses, barns, and greenhouses, and carts, wagons, etc., bwelling-houses, barns, hen-houses, implements, carts, wagons, etc., bwelling-houses, barns, hen-houses, implements, and hotheds, bwelling-houses, barns, hen-houses, implements, and hotheds, bwelling-houses, barns, hen-houses, implements, and hotheds, bwelling-houses, barns, hen-houses, implements, and hotheds, bwelling-houses, barns, hen-houses, implements, and hotheds, bwelling-houses, barns, hen-houses, and implements, and hotheds, bwelling-houses, barns, hen-houses, and carts, wagons, etc., and hotheds, bwelling-houses, barns, inplements, carts, wagons, etc., and hotheds, bwelling-houses, barns, inplements, carts, wagons, etc., and ice-houses, bwelling-houses, barns, implements, carts, wagons, etc., and ice-houses, bwelling-houses, barns, implements, carts, wagons, etc., and ice-houses, bwelling-houses, barns, implements, carts, wagons, etc., and bre-houses, bwelling-houses, barns, and hotheds, bwelling-houses, barns, and hotheds, bwelling-houses, barns, and hotheds, bwelling-houses, barns, and ice-houses, bwelling-houses, barn	Dwelling houses, barns, and stables,	T
Dwelling-houses, barns, other buildings, inal hen-houses, implements, carts, wagons, etc., and hotheds, Dwelling-houses, barns, other buildings, implements, carts, wagons, etc., and hotheds, 23.621 Dwelling-houses, barns, other buildings, implements, carts, wagons, etc., and hotheds, 23.621 Dwelling-houses, barns, other buildings, and implements, and carts, wagons, etc., 18. Dwelling-houses, barns, other buildings, and earts, wagons, etc., 18. Dwelling-houses, barns, other buildings, and hotheds, 29. Dwelling-houses, barns, and other buildings, 19. Dwelling-houses, barns, greenhouses, hen-houses, implements, and carts, wagons, etc., 29. Dwelling-houses, barns, greenhouses, hen-houses, and implements, 29. Dwelling-houses, barns, greenhouses, and implements, 29. Dwelling-houses, barns, greenhouses, and carts, wagons, etc., 29. Dwelling-houses, barns, greenhouses, and carts, wagons, etc., 30. Dwelling-houses, barns, greenhouses, and carts, wagons, etc., 30. Dwelling-houses, barns, and greenhouses, and carts, wagons, etc., 30. Dwelling-houses, barns, hen-houses, implements, and carts, wagons, etc., 30. Dwelling-houses, barns, hen-houses, implements, and ice-houses, 30. Dwelling-houses, barns, hen-houses, implements, and ice-houses, 30. Dwelling-houses, barns, hen-houses, and implements, 30. Dwelling-houses, barns, hen-houses, and carts, wagons, etc., 30. Dwelling-houses, barns, hen-houses, and carts, wagons, etc., 30. Dwelling-houses, barns, hen-houses, and carts, wagons, etc., 30. Dwelling-houses, barns, implements, and carts, wagons, etc., 30. Dwelling-houses, barns, implements, and carts, wagons, etc., 30. Dwelling-houses, barns, implements, and carts, wagons, etc., 30. Dwelling-houses, barns, and hen-houses, 30. Dwelling-houses, barns, and hotheds, 30. Dwelling-houses, barns, and inchedings, implements, 30. Dwelling-houses, barns, and inchedings, implements, 30. Dwelling-houses, barns, and inchedings, implements, 30. Dwelling-houses, barns, and inchedings, implements, 30. Dwelling-houses, stables, other buildin	Dwelling-houses, barns, other buildings, greenhouses, implements, and carts, wagons, etc.,	
Dwelling-houses, barns, other buildings, implements, carts, wagons, etc., and hotbeds, Dwelling-houses, harns, other buildings, implements, and carts, wagons, etc., Dwelling-houses, barns, other buildings, and implements, Dwelling-houses, barns, other buildings, and implements, Dwelling-houses, barns, other buildings, and carts, wagons, etc., Dwelling-houses, barns, and other buildings, Dwelling-houses, barns, and other buildings, Dwelling-houses, barns, greenhouses, hen-houses, implements, and carts, wagons, etc., Dwelling-houses, barns, greenhouses, hen-houses, and implements, Dwelling-houses, barns, greenhouses, and implements, Dwelling-houses, barns, greenhouses, and carts, wagons, etc., Dwelling-houses, barns, greenhouses, and carts, wagons, etc., Dwelling-houses, barns, greenhouses, and carts, wagons, etc., Dwelling-houses, barns, greenhouses, and carts, wagons, etc., Dwelling-houses, barns, hen-houses, implements, carts, wagons, etc., Dwelling-houses, barns, hen-houses, implements, and carts, wagons, etc., Dwelling-houses, barns, hen-houses, implements, and lotheds, Dwelling-houses, barns, hen-houses, implements, and lotheds, Dwelling-houses, barns, hen-houses, implements, and lotheds, Dwelling-houses, barns, hen-houses, and implements, Dwelling-houses, barns, hen-houses, and carts, wagons, etc., Dwelling-houses, barns, hen-houses, and carts, wagons, etc., Dwelling-houses, barns, implements, carts, wagons, etc., and hotbeds, Dwelling-houses, barns, implements, carts, wagons, etc., and lee-houses, Dwelling-houses, barns, implements, carts, wagons, etc., and lee-houses, Dwelling-houses, barns, implements, and carts, wagons, etc., Dwelling-houses, barns, and hotbeds, Dwelling-houses, barns, and implements, Dwelling-houses, barns, and inplements, and carts, wagons, etc., Dwelling-houses, barns, and hotbeds, Dwelling-houses, barns, and inplements, and carts, wagons, etc., Dwelling-houses, stables, other buildings, and implements, Dwelling-houses, stables, other buildings, and implements, Dwelling-houses, stab	Dwelling houses, barns, other buildings, greenhouses, and carts, wagons, etc.,	
Dwelling houses, barns, other buildings, and implements.  Dwelling-houses, barns, other buildings, and implements.  Dwelling-houses, barns, other buildings, and hotbeds,  Dwelling-houses, barns, other buildings, and hotbeds,  Dwelling-houses, barns, and other buildings,  Dwelling-houses, barns, and other buildings,  Dwelling-houses, barns, greenhouses, hen-houses, implements, and carts, wagons, etc.,  Dwelling-houses, barns, greenhouses, and implements,  Dwelling-houses, barns, greenhouses, and implements,  Dwelling-houses, barns, greenhouses, and implements,  Dwelling-houses, barns, and greenhouses, and implements,  Dwelling-houses, barns, hen-houses, implements, and carts, wagons, etc.,  Dwelling-houses, barns, hen-houses, implements, and carts, wagons, etc.,  Dwelling-houses, barns, hen-houses, implements, and carts, wagons, etc.,  Dwelling-houses, barns, hen-houses, implements, and inchouses,  Dwelling-houses, barns, hen-houses, implements, and inchouses,  Dwelling-houses, barns, hen-houses, and implements,  Dwelling-houses, barns, hen-houses, and implements,  Dwelling-houses, barns, hen-houses, and implements,  Dwelling-houses, barns, hen-houses, and implements,  Dwelling-houses, barns, hen-houses, and implements,  Dwelling-houses, barns, and hen-houses,  Dwelling-houses, barns, and hen-houses,  Dwelling-houses, barns, implements, carts, wagons, etc., and hotbeds,  Dwelling-houses, barns, implements, and carts, wagons, etc.,  Dwelling-houses, barns, implements, and carts, wagons, etc.,  Dwelling-houses, barns, and hotbeds,  Dwelling-houses, barns, and hotbeds,  Dwelling-houses, barns, and hotbeds,  Dwelling-houses, barns, and hotbeds,  Dwelling-houses, barns, and hotbeds,  Dwelling-houses, barns, and hotbeds,  Dwelling-houses, barns, and hotbeds,  Dwelling-houses, barns, and hotbeds,  Dwelling-houses, barns, and hotbeds,  Dwelling-houses, barns, and hotbeds,  Dwelling-houses, stables, other buildings, and implements, and carts, wagons, etc.,  Dwelling-houses, stables, other buildings, and implements, and c	Dwelling-houses, barns, other buildings, hen-houses, implements, carts, wagons, etc., and hotheds,	
Dwelling houses, barns, other buildings, and implements.  Dwelling-houses, barns, other buildings, and implements.  Dwelling-houses, barns, other buildings, and hotbeds,  Dwelling-houses, barns, other buildings, and hotbeds,  Dwelling-houses, barns, and other buildings,  Dwelling-houses, barns, and other buildings,  Dwelling-houses, barns, greenhouses, hen-houses, implements, and carts, wagons, etc.,  Dwelling-houses, barns, greenhouses, and implements,  Dwelling-houses, barns, greenhouses, and implements,  Dwelling-houses, barns, greenhouses, and implements,  Dwelling-houses, barns, and greenhouses, and implements,  Dwelling-houses, barns, hen-houses, implements, and carts, wagons, etc.,  Dwelling-houses, barns, hen-houses, implements, and carts, wagons, etc.,  Dwelling-houses, barns, hen-houses, implements, and carts, wagons, etc.,  Dwelling-houses, barns, hen-houses, implements, and inchouses,  Dwelling-houses, barns, hen-houses, implements, and inchouses,  Dwelling-houses, barns, hen-houses, and implements,  Dwelling-houses, barns, hen-houses, and implements,  Dwelling-houses, barns, hen-houses, and implements,  Dwelling-houses, barns, hen-houses, and implements,  Dwelling-houses, barns, hen-houses, and implements,  Dwelling-houses, barns, and hen-houses,  Dwelling-houses, barns, and hen-houses,  Dwelling-houses, barns, implements, carts, wagons, etc., and hotbeds,  Dwelling-houses, barns, implements, and carts, wagons, etc.,  Dwelling-houses, barns, implements, and carts, wagons, etc.,  Dwelling-houses, barns, and hotbeds,  Dwelling-houses, barns, and hotbeds,  Dwelling-houses, barns, and hotbeds,  Dwelling-houses, barns, and hotbeds,  Dwelling-houses, barns, and hotbeds,  Dwelling-houses, barns, and hotbeds,  Dwelling-houses, barns, and hotbeds,  Dwelling-houses, barns, and hotbeds,  Dwelling-houses, barns, and hotbeds,  Dwelling-houses, barns, and hotbeds,  Dwelling-houses, stables, other buildings, and implements, and carts, wagons, etc.,  Dwelling-houses, stables, other buildings, and implements, and c	Dwelling-houses, barns, other buildings, and hen-houses,	1
Dwelling-houses, barns, other buildings, and implements, Dwelling houses, barns, other buildings, and carts, wagons, etc.,  18 Dwelling houses, barns, other buildings, and botheds, Dwelling houses, barns, and other buildings, Dwelling houses, barns, greenhouses, hen-houses, implements, and carts, wagons, etc., Dwelling houses, barns, greenhouses, hen-houses, and implements, Dwelling-houses, barns, greenhouses, and implements, Dwelling-houses, barns, greenhouses, and implements, Dwelling-houses, barns, and greenhouses, and implements, Dwelling-houses, barns, and greenhouses, Dwelling-houses, barns, and greenhouses, Dwelling-houses, barns, hen-houses, implements, carts, wagons, etc., and ice-houses, Dwelling-houses, barns, hen-houses, implements, and hotbeds, Dwelling-houses, barns, hen-houses, implements, and hotbeds, Dwelling-houses, barns, hen-houses, and implements, Dwelling-houses, barns, hen-houses, and implements, Dwelling-houses, barns, hen-houses, and earts, wagons, etc., Dwelling-houses, barns, hen-houses, and earts, wagons, etc., Dwelling-houses, barns, hen-houses, carts, wagons, etc., and hotbeds, Dwelling-houses, barns, implements, carts, wagons, etc., Dwelling-houses, barns, implements, carts, wagons, etc., Dwelling-houses, barns, implements, and carts, wagons, etc., Dwelling-houses, barns, implements, and carts, wagons, etc., Dwelling-houses, barns, implements, and learts, wagons, etc., Dwelling-houses, barns, implements, and learts, wagons, etc., Dwelling-houses, barns, and implements, Dwelling-houses, barns, and implements, Dwelling-houses, barns, and implements, Dwelling-houses, stables, other buildings, and greenhouses, Dwelling-houses, stables, other buildings, and carts, wagons, etc., Dwelling-houses, stables, other buildings, and implements, Dwelling-houses, stables, other buildings, and implements, Dwelling-houses, stables, other buildings, and implements, Dwelling-houses, stables, other buildings, and implements, Dwelling-houses, stables, hen-houses, and implements, Dwelling-houses, stable	Dwelling-houses, barns, other buildings, implements, carts, wagons, etc., and hotheds,	
Dwelling houses, barns, other buildings, and carts, wagons, etc.,  Dwelling houses, barns, and other buildings, and hotbeds,  Dwelling houses, barns, and other buildings,  Dwelling houses, barns, greenhouses, hen-houses, implements, and carts, wagons, etc.,  Dwelling houses, barns, greenhouses, implements, and carts, wagons, etc.,  Dwelling houses, barns, greenhouses, and implements,  Dwelling houses, barns, greenhouses, and implements,  Dwelling houses, barns, greenhouses, and earts, wagons, etc.,  Dwelling houses, barns, and greenhouses, and earts, wagons, etc.,  Dwelling houses, barns, hen houses, implements, carts, wagons, etc.,  Dwelling houses, barns, hen houses, implements, and carts, wagons, etc.,  Dwelling houses, barns, hen-houses, implements, and hotbeds,  Dwelling houses, barns, hen-houses, implements, and icc-houses,  Dwelling houses, barns, hen-houses, and implements,  Dwelling houses, barns, hen-houses, and earts, wagons, etc.,  Dwelling houses, barns, hen-houses, and earts, wagons, etc.,  Dwelling houses, barns, implements, carts, wagons, etc.,  Dwelling houses, barns, implements, carts, wagons, etc.,  Dwelling houses, barns, implements, carts, wagons, etc.,  Dwelling houses, barns, implements, carts, wagons, etc.,  Dwelling houses, barns, implements, and carts, wagons, etc.,  Dwelling houses, barns, implements, and hotbeds,  Dwelling houses, barns, implements, and hotbeds,  Dwelling houses, barns, and implements, and hotbeds,  Dwelling houses, barns, and implements, and ice-houses,  Dwelling houses, barns, and ice-houses,  Dwelling houses, stans, and ice-houses,  Dwelling houses, stans, and ice-houses,  Dwelling houses, stables, other buildings, and greenhouses,  Dwelling houses, stables, other buildings, and carts, wagons, etc.,  Dwelling-houses, stables, other buildings, and implements,  Dwelling-houses, stables, other buildings, and carts, wagons, etc.,  Dwelling-houses, stables, hen-houses, and implements,  Dwelling-houses, stables, hen-houses, and implements,  Dwelling-houses, stables, hen		
Dwelling houses, barns, greenhouses, implements, and carts, wagons, etc.,  Dwelling-houses, barns, greenhouses, and implements,  Dwelling-houses, barns, greenhouses, and implements,  Dwelling-houses, barns, greenhouses, and carts, wagons, etc.,  Dwelling-houses, barns, and greenhouses,  Dwelling-houses, barns, hen-houses, implements, carts, wagons, etc., and ice-houses,  Dwelling-houses, barns, hen-houses, implements, and carts, wagons, etc.,  Dwelling-houses, barns, hen-houses, implements, and fee-houses,  Dwelling-houses, barns, hen-houses, and implements,  Dwelling-houses, barns, hen-houses, and implements,  Dwelling-houses, barns, hen-houses, and implements,  Dwelling-houses, barns, hen-houses, and carts, wagons, etc.,  Dwelling-houses, barns, hen-houses, and carts, wagons, etc.,  Dwelling-houses, barns, implements, carts, wagons, etc.,  Dwelling-houses, barns, implements, carts, wagons, etc.,  Dwelling-houses, barns, implements, and carts, wagons, etc.,  Dwelling-houses, barns, implements, and hotbeds,  Dwelling-houses, barns, implements, and hotbeds,  Dwelling-houses, barns, implements, and hotbeds,  Dwelling-houses, barns, and implements,  Dwelling-houses, barns, and ice-houses,  Dwelling-houses, barns, and ice-houses,  Dwelling-houses, barns, and ice-houses,  Dwelling-houses, stans, and ice-houses,  Dwelling-houses, stables, other buildings, and greenhouses,  Dwelling-houses, stables, other buildings, and carts, wagons, etc.,  Dwelling-houses, stables, other buildings, and carts, wagons, etc.,  Dwelling-houses, stables, other buildings, and carts, wagons, etc.,  Dwelling-houses, stables, other buildings, and carts, wagons, etc.,  Dwelling-houses, stables, hen-houses, and implements,  Dwelling-houses, stables, hen-houses, and implements,  Dwelling-houses, stables, hen-houses, and implements,  Dwelling-houses, stables, hen-houses, and implements,  Dwelling-houses, stables, hen-houses, and implements,  Dwelling-houses, stables, hen-houses, and implements,  Dwelling-houses, stables, hen-houses, and implemen	Dwelling-houses, barns, other buildings, and implements,	
Dwelling houses, barns, greenhouses, implements, and carts, wagons, etc.,  Dwelling-houses, barns, greenhouses, and implements,  Dwelling-houses, barns, greenhouses, and implements,  Dwelling-houses, barns, greenhouses, and carts, wagons, etc.,  Dwelling-houses, barns, and greenhouses,  Dwelling-houses, barns, hen-houses, implements, carts, wagons, etc., and ice-houses,  Dwelling-houses, barns, hen-houses, implements, and carts, wagons, etc.,  Dwelling-houses, barns, hen-houses, implements, and fee-houses,  Dwelling-houses, barns, hen-houses, and implements,  Dwelling-houses, barns, hen-houses, and implements,  Dwelling-houses, barns, hen-houses, and implements,  Dwelling-houses, barns, hen-houses, and carts, wagons, etc.,  Dwelling-houses, barns, hen-houses, and carts, wagons, etc.,  Dwelling-houses, barns, implements, carts, wagons, etc.,  Dwelling-houses, barns, implements, carts, wagons, etc.,  Dwelling-houses, barns, implements, and carts, wagons, etc.,  Dwelling-houses, barns, implements, and hotbeds,  Dwelling-houses, barns, implements, and hotbeds,  Dwelling-houses, barns, implements, and hotbeds,  Dwelling-houses, barns, and implements,  Dwelling-houses, barns, and ice-houses,  Dwelling-houses, barns, and ice-houses,  Dwelling-houses, barns, and ice-houses,  Dwelling-houses, stans, and ice-houses,  Dwelling-houses, stables, other buildings, and greenhouses,  Dwelling-houses, stables, other buildings, and carts, wagons, etc.,  Dwelling-houses, stables, other buildings, and carts, wagons, etc.,  Dwelling-houses, stables, other buildings, and carts, wagons, etc.,  Dwelling-houses, stables, other buildings, and carts, wagons, etc.,  Dwelling-houses, stables, hen-houses, and implements,  Dwelling-houses, stables, hen-houses, and implements,  Dwelling-houses, stables, hen-houses, and implements,  Dwelling-houses, stables, hen-houses, and implements,  Dwelling-houses, stables, hen-houses, and implements,  Dwelling-houses, stables, hen-houses, and implements,  Dwelling-houses, stables, hen-houses, and implemen	Dwelling-houses, barns, other buildings, and carts, wagons, etc.,	
Dwelling houses, barns, greenhouses, implements, and carts, wagons, etc.,  Dwelling-houses, barns, greenhouses, and implements,  Dwelling-houses, barns, greenhouses, and implements,  Dwelling-houses, barns, greenhouses, and carts, wagons, etc.,  Dwelling-houses, barns, and greenhouses,  Dwelling-houses, barns, hen-houses, implements, carts, wagons, etc., and ice-houses,  Dwelling-houses, barns, hen-houses, implements, and carts, wagons, etc.,  Dwelling-houses, barns, hen-houses, implements, and fee-houses,  Dwelling-houses, barns, hen-houses, and implements,  Dwelling-houses, barns, hen-houses, and implements,  Dwelling-houses, barns, hen-houses, and implements,  Dwelling-houses, barns, hen-houses, and carts, wagons, etc.,  Dwelling-houses, barns, hen-houses, and carts, wagons, etc.,  Dwelling-houses, barns, implements, carts, wagons, etc.,  Dwelling-houses, barns, implements, carts, wagons, etc.,  Dwelling-houses, barns, implements, and carts, wagons, etc.,  Dwelling-houses, barns, implements, and hotbeds,  Dwelling-houses, barns, implements, and hotbeds,  Dwelling-houses, barns, implements, and hotbeds,  Dwelling-houses, barns, and implements,  Dwelling-houses, barns, and ice-houses,  Dwelling-houses, barns, and ice-houses,  Dwelling-houses, barns, and ice-houses,  Dwelling-houses, stans, and ice-houses,  Dwelling-houses, stables, other buildings, and greenhouses,  Dwelling-houses, stables, other buildings, and carts, wagons, etc.,  Dwelling-houses, stables, other buildings, and carts, wagons, etc.,  Dwelling-houses, stables, other buildings, and carts, wagons, etc.,  Dwelling-houses, stables, other buildings, and carts, wagons, etc.,  Dwelling-houses, stables, hen-houses, and implements,  Dwelling-houses, stables, hen-houses, and implements,  Dwelling-houses, stables, hen-houses, and implements,  Dwelling-houses, stables, hen-houses, and implements,  Dwelling-houses, stables, hen-houses, and implements,  Dwelling-houses, stables, hen-houses, and implements,  Dwelling-houses, stables, hen-houses, and implemen	Twenting houses, partis, other bandings, and notbeds,	
Dwelling houses, barns, greenhouses, implements, and carts, wagons, etc.,  Dwelling-houses, barns, greenhouses, and implements,  Dwelling-houses, barns, greenhouses, and implements,  Dwelling-houses, barns, greenhouses, and carts, wagons, etc.,  Dwelling-houses, barns, and greenhouses,  Dwelling-houses, barns, hen-houses, implements, carts, wagons, etc., and ice-houses,  Dwelling-houses, barns, hen-houses, implements, and carts, wagons, etc.,  Dwelling-houses, barns, hen-houses, implements, and fee-houses,  Dwelling-houses, barns, hen-houses, and implements,  Dwelling-houses, barns, hen-houses, and implements,  Dwelling-houses, barns, hen-houses, and implements,  Dwelling-houses, barns, hen-houses, and carts, wagons, etc.,  Dwelling-houses, barns, hen-houses, and carts, wagons, etc.,  Dwelling-houses, barns, implements, carts, wagons, etc.,  Dwelling-houses, barns, implements, carts, wagons, etc.,  Dwelling-houses, barns, implements, and carts, wagons, etc.,  Dwelling-houses, barns, implements, and hotbeds,  Dwelling-houses, barns, implements, and hotbeds,  Dwelling-houses, barns, implements, and hotbeds,  Dwelling-houses, barns, and implements,  Dwelling-houses, barns, and ice-houses,  Dwelling-houses, barns, and ice-houses,  Dwelling-houses, barns, and ice-houses,  Dwelling-houses, stans, and ice-houses,  Dwelling-houses, stables, other buildings, and greenhouses,  Dwelling-houses, stables, other buildings, and carts, wagons, etc.,  Dwelling-houses, stables, other buildings, and carts, wagons, etc.,  Dwelling-houses, stables, other buildings, and carts, wagons, etc.,  Dwelling-houses, stables, other buildings, and carts, wagons, etc.,  Dwelling-houses, stables, hen-houses, and implements,  Dwelling-houses, stables, hen-houses, and implements,  Dwelling-houses, stables, hen-houses, and implements,  Dwelling-houses, stables, hen-houses, and implements,  Dwelling-houses, stables, hen-houses, and implements,  Dwelling-houses, stables, hen-houses, and implements,  Dwelling-houses, stables, hen-houses, and implemen	Dwelling houses, parts, and other numbers,	
Dwelling-houses, barns, greenhouses, and implements, and carts, wagons, etc.,  Dwelling-houses, barns, greenhouses, and implements,  Dwelling-houses, barns, greenhouses, and implements,  Dwelling-houses, barns, and greenhouses,  Dwelling-houses, barns, hen-houses, implements, carts, wagons, etc., and ice-houses,  Dwelling-houses, barns, hen-houses, implements, and carts, wagons, etc.,  Dwelling-houses, barns, hen-houses, implements, and hotbeds,  Dwelling-houses, barns, hen-houses, implements, and ice-houses,  Dwelling-houses, barns, hen-houses, and implements,  Dwelling-houses, barns, hen-houses, and carts, wagons, etc.,  Dwelling-houses, barns, hen-houses, and carts, wagons, etc.,  Dwelling-houses, barns, implements, carts, wagons, etc., and hotbeds,  Dwelling-houses, barns, implements, carts, wagons, etc., and ice-houses,  Dwelling-houses, barns, implements, and carts, wagons, etc.,  Dwelling-houses, barns, implements, and hotbeds,  Dwelling-houses, barns, implements, and hotbeds,  Dwelling-houses, barns, implements, and hotbeds,  Dwelling-houses, barns, and implements,  Dwelling-houses, barns, and implements,  Dwelling-houses, barns, and ice-houses,  Dwelling-houses, barns, and ice-houses,  Dwelling-houses, barns, and ice-houses,  Dwelling-houses, starns, and hotbeds,  Dwelling-houses, starns, and hotbeds,  Dwelling-houses, stables, other buildings, and greenhouses,  Dwelling-houses, stables, other buildings, and carts, wagons, etc.,  Dwelling-houses, stables, other buildings, and implements,  Dwelling-houses, stables, other buildings, and carts, wagons, etc.,  Dwelling-houses, stables, other buildings, and carts, wagons, etc.,  Dwelling-houses, stables, hen-houses, and implements,  Dwelling-houses, stables, hen-houses, and implements,  Dwelling-houses, stables, hen-houses, and implements,  Dwelling-houses, stables, hen-houses, and implements,  Dwelling-houses, stables, hen-houses, and implements,  Dwelling-houses, stables, hen-houses, and implements,  Dwelling-houses, stables, hen-houses, and implements,	Dwelling houses being greenhouses her houses and inchanges, and carte, wagons, etc.,	2
Dwelling-houses, barns, greenhouses, and implements, wagons, etc., Dwelling-houses, barns, amd greenhouses, and carts, wagons, etc., Dwelling-houses, barns, and greenhouses, implements, carts, wagons, etc., and ice-houses, Dwelling-houses, barns, hen-houses, implements, and carts, wagons, etc., Dwelling-houses, barns, hen-houses, implements, and carts, wagons, etc., Dwelling-houses, barns, hen-houses, implements, and inchabeds, Dwelling-houses, barns, hen-houses, and implements, Dwelling-houses, barns, hen-houses, and implements, Dwelling-houses, barns, hen-houses, and earts, wagons, etc., Dwelling-houses, barns, hen-houses, and earts, wagons, etc., Dwelling-houses, barns, implements, carts, wagons, etc., and ice-houses, Dwelling-houses, barns, implements, carts, wagons, etc., Dwelling-houses, barns, implements, and carts, wagons, etc., Dwelling-houses, barns, implements, and botheds, Dwelling-houses, barns, implements, and botheds, Dwelling-houses, barns, and implements, Dwelling-houses, barns, and carts, wagons, etc., Dwelling-houses, barns, and carts, wagons, etc., Dwelling-houses, barns, and carts, wagons, etc., Dwelling-houses, barns, and ice-houses, Dwelling-houses, barns, and ice-houses, Dwelling-houses, barns, and ice-houses, Dwelling-houses, stables, other buildings, and greenhouses, Dwelling-houses, stables, other buildings, and carts, wagons, etc., Dwelling-houses, stables, other buildings, and carts, wagons, etc., Dwelling-houses, stables, other buildings, and carts, wagons, etc., Dwelling-houses, stables, other buildings, and carts, wagons, etc., Dwelling-houses, stables, other buildings, and carts, wagons, etc., Dwelling-houses, stables, hen-houses, and implements, Dwelling-houses, stables, hen-houses, and implements, Dwelling-houses, stables, hen-houses, and implements, Dwelling-houses, stables, hen-houses, and implements, Dwelling-houses, stables, hen-houses, and implements, Dwelling-houses, stables, hen-houses, and implements, Dwelling-houses, stables, hen-houses, and implements, Dwelling-house		56
Dwelling-houses, barns, and greenhouses, and carts, wagons, etc., and ice-houses, Dwelling-houses, barns, hen-houses, implements, and carts, wagons, etc., and ice-houses, Dwelling-houses, barns, hen-houses, implements, and carts, wagons, etc., and Dwelling-houses, barns, hen-houses, implements, and hotbeds, Dwelling-houses, barns, hen-houses, implements, and fee-houses, Dwelling-houses, barns, hen-houses, and implements, and fee-houses, Dwelling-houses, barns, hen-houses, and earts, wagons, etc., and hotbeds, Dwelling-houses, barns, hen-houses, and earts, wagons, etc., and hotbeds, Dwelling-houses, barns, implements, carts, wagons, etc., and hotbeds, Dwelling-houses, barns, implements, carts, wagons, etc., and hotbeds, Dwelling-houses, barns, implements, and carts, wagons, etc., and probable of the prob	Dwelling houses, barns, greenhouses, and implements.	! 14
Dwelling houses, barns, hen houses, implements, and carts, wagons, etc., Dwelling-houses, barns, hen-houses, implements, and fice-houses, Dwelling houses, barns, hen-houses, and implements, Dwelling houses, barns, hen-houses, carts, wagons, etc., and hotbeds, Dwelling houses, barns, hen-houses, and carts, wagons, etc., Dwelling houses, barns, hen-houses, and carts, wagons, etc., Dwelling-houses, barns, implements, carts, wagons, etc., and hotbeds, Dwelling-houses, barns, implements, carts, wagons, etc., and hotbeds, Dwelling-houses, barns, implements, and carts, wagons, etc., Dwelling-houses, barns, implements, and hotbeds, Dwelling-houses, barns, implements, and hotbeds, Dwelling-houses, barns, implements, and hotbeds, Dwelling-houses, barns, and implements, Dwelling-houses, barns, carts, wagons, etc., and ice-houses, Dwelling-houses, barns, carts, wagons, etc., Dwelling-houses, barns, and carts, wagons, etc., Dwelling-houses, barns, and ice-houses, Dwelling-houses, barns, and ice-houses, Dwelling-houses, stables, other buildings, and greenhouses, Dwelling-houses, stables, other buildings, and implements, Dwelling-houses, stables, other buildings, and implements, Dwelling-houses, stables, other buildings, and carts, wagons, etc., Dwelling-houses, stables, other buildings, and carts, wagons, etc., Dwelling-houses, stables, hen-houses, implements, and carts, wagons, etc., Dwelling-houses, stables, hen-houses, and implements, Dwelling-houses, stables, hen-houses, and implements, Dwelling-houses, stables, hen-houses, and implements, Dwelling-houses, stables, hen-houses, and implements, Dwelling-houses, stables, hen-houses, and implements, Dwelling-houses, stables, hen-houses, and implements, Dwelling-houses, stables, implements, carts, wagons, etc., and hotbeds,	Dwelling houses, barns, greenhouses, and earts, wagons, etc.	4
Dwelling houses, barns, hen houses, implements, and carts, wagons, etc., Dwelling-houses, barns, hen-houses, implements, and fice-houses, Dwelling houses, barns, hen-houses, and implements, Dwelling houses, barns, hen-houses, carts, wagons, etc., and hotbeds, Dwelling houses, barns, hen-houses, and carts, wagons, etc., Dwelling houses, barns, hen-houses, and carts, wagons, etc., Dwelling-houses, barns, implements, carts, wagons, etc., and hotbeds, Dwelling-houses, barns, implements, carts, wagons, etc., and hotbeds, Dwelling-houses, barns, implements, and carts, wagons, etc., Dwelling-houses, barns, implements, and hotbeds, Dwelling-houses, barns, implements, and hotbeds, Dwelling-houses, barns, implements, and hotbeds, Dwelling-houses, barns, and implements, Dwelling-houses, barns, carts, wagons, etc., and ice-houses, Dwelling-houses, barns, carts, wagons, etc., Dwelling-houses, barns, and carts, wagons, etc., Dwelling-houses, barns, and ice-houses, Dwelling-houses, barns, and ice-houses, Dwelling-houses, stables, other buildings, and greenhouses, Dwelling-houses, stables, other buildings, and implements, Dwelling-houses, stables, other buildings, and implements, Dwelling-houses, stables, other buildings, and carts, wagons, etc., Dwelling-houses, stables, other buildings, and carts, wagons, etc., Dwelling-houses, stables, hen-houses, implements, and carts, wagons, etc., Dwelling-houses, stables, hen-houses, and implements, Dwelling-houses, stables, hen-houses, and implements, Dwelling-houses, stables, hen-houses, and implements, Dwelling-houses, stables, hen-houses, and implements, Dwelling-houses, stables, hen-houses, and implements, Dwelling-houses, stables, hen-houses, and implements, Dwelling-houses, stables, implements, carts, wagons, etc., and hotbeds,	Dwelling houses, barns, and greenhouses,	23
Dwelling houses, barns, hen houses, implements, and carts, wagons, etc., Dwelling-houses, barns, hen-houses, implements, and fice-houses, Dwelling houses, barns, hen-houses, and implements, Dwelling houses, barns, hen-houses, carts, wagons, etc., and hotbeds, Dwelling houses, barns, hen-houses, and carts, wagons, etc., Dwelling houses, barns, hen-houses, and carts, wagons, etc., Dwelling-houses, barns, implements, carts, wagons, etc., and hotbeds, Dwelling-houses, barns, implements, carts, wagons, etc., and hotbeds, Dwelling-houses, barns, implements, and carts, wagons, etc., Dwelling-houses, barns, implements, and hotbeds, Dwelling-houses, barns, implements, and hotbeds, Dwelling-houses, barns, implements, and hotbeds, Dwelling-houses, barns, and implements, Dwelling-houses, barns, carts, wagons, etc., and rec-houses, Dwelling-houses, barns, carts, wagons, etc., Dwelling-houses, barns, and carts, wagons, etc., Dwelling-houses, barns, and ice-houses, Dwelling-houses, barns, and ice-houses, Dwelling-houses, stables, other buildings, and greenhouses, Dwelling-houses, stables, other buildings, and implements, Dwelling-houses, stables, other buildings, and carts, wagons, etc., Dwelling-houses, stables, other buildings, and carts, wagons, etc., Dwelling-houses, stables, other buildings, and carts, wagons, etc., Dwelling-houses, stables, hen-houses, implements, and carts, wagons, etc., Dwelling-houses, stables, hen-houses, and implements, Dwelling-houses, stables, hen-houses, and implements, Dwelling-houses, stables, hen-houses, and implements, Dwelling-houses, stables, hen-houses, and implements, Dwelling-houses, stables, hen-houses, and implements, Dwelling-houses, stables, hen-houses, and implements, Dwelling-houses, stables, hen-houses, and implements, Dwelling-houses, stables, hen-houses, and implements, Dwelling-houses, stables, hen-houses, and implements, Dwelling-houses, stables, hen-houses, and implements, Dwelling-houses, stables, hen-houses, and implements, Dwelling-houses, stables, hen-houses, and impleme	Dwelling houses, barns, hen-houses, implements, earts, wagons, etc., and ice-houses,	4
Dwelling-houses, barns, hen-houses, implements, and hotbeds, Dwelling-houses, barns, hen-houses, and implements, Dwelling houses, barns, hen-houses, and implements, Dwelling houses, barns, hen-houses, and earts, wagons, etc., and hotbeds, Dwelling-houses, barns, hen-houses, and earts, wagons, etc., Dwelling-houses, barns, implements, carts, wagons, etc., and hotbeds, Dwelling-houses, barns, implements, carts, wagons, etc., and ice-houses, Dwelling-houses, barns, implements, and carts, wagons, etc., Dwelling-houses, barns, implements, and lotbeds, Dwelling-houses, barns, implements, and hotbeds, Dwelling-houses, barns, and implements, Dwelling-houses, barns, and implements, Dwelling-houses, barns, and implements, Dwelling-houses, barns, and carts, wagons, etc., Dwelling-houses, barns, and carts, wagons, etc., Dwelling-houses, barns, and ice-houses, Dwelling-houses, barns, and ice-houses, Dwelling-houses, stables, other buildings, and greenhouses, Dwelling-houses, stables, other buildings, and carts, wagons, etc., Dwelling-houses, stables, other buildings, and carts, wagons, etc., Dwelling-houses, stables, other buildings, and carts, wagons, etc., Dwelling-houses, stables, other buildings, and carts, wagons, etc., Dwelling-houses, stables, other buildings, and carts, wagons, etc., Dwelling-houses, stables, hen-houses, implements, and carts, wagons, etc., Dwelling-houses, stables, hen-houses, and implements. Dwelling-houses, stables, hen-houses, and implements. Dwelling-houses, stables, hen-houses, and implements. Dwelling-houses, stables, hen-houses, and implements. Dwelling-houses, stables, hen-houses, and implements. Dwelling-houses, stables, hen-houses, and implements. Dwelling-houses, stables, hen-houses, and implements.	Dwelling houses, barns, hen houses, implements, and carts, wagons, etc.,	465
Dwelling houses, barns, and hen-houses, sugons, etc., and hotbeds, Dwelling-houses, barns, implements, carts, wagons, etc., and hotbeds, Dwelling-houses, barns, implements, carts, wagons, etc., and ice-houses, Dwelling-houses, barns, implements, and carts, wagons, etc., Dwelling houses, barns, implements, and hotbeds, Dwelling houses, barns, implements, and hotbeds, Dwelling houses, barns, implements, and hotbeds, Dwelling houses, barns, and implements, and ice-houses, Dwelling houses, barns, carts, wagons, etc., and ice-houses, Dwelling-houses, barns, carts, wagons, etc., Dwelling-houses, barns, and ice-houses, Dwelling-houses, barns, and ice-houses, Dwelling-houses, stables, other buildings, and greenhouses, Dwelling-houses, stables, other buildings, and implements, Dwelling-houses, stables, other buildings, and implements, Dwelling-houses, stables, other buildings, and implements, Dwelling-houses, stables, other buildings, and carts, wagons, etc., Dwelling-houses, stables, hen-houses, implements, and carts, wagons, etc., Dwelling-houses, stables, hen-houses, and implements, Dwelling-houses, stables, hen-houses, and implements, Dwelling-houses, stables, hen-houses, and implements, Dwelling-houses, stables, hen-houses, and implements, Dwelling-houses, stables, hen-houses, and implements, Dwelling-houses, stables, implements, carts, wagons, etc., and hotbeds,	Dwelling houses, house her houses, implements, and hotbeds.	
Dwelling houses, barns, and hen-houses, sugons, etc., and hotbeds, Dwelling-houses, barns, implements, carts, wagons, etc., and hotbeds, Dwelling-houses, barns, implements, carts, wagons, etc., and ice-houses, Dwelling-houses, barns, implements, and carts, wagons, etc., Dwelling houses, barns, implements, and hotbeds, Dwelling houses, barns, implements, and hotbeds, Dwelling houses, barns, implements, and hotbeds, Dwelling houses, barns, and implements, and ice-houses, Dwelling houses, barns, carts, wagons, etc., and ice-houses, Dwelling-houses, barns, carts, wagons, etc., Dwelling-houses, barns, and ice-houses, Dwelling-houses, barns, and ice-houses, Dwelling-houses, stables, other buildings, and greenhouses, Dwelling-houses, stables, other buildings, and implements, Dwelling-houses, stables, other buildings, and implements, Dwelling-houses, stables, other buildings, and implements, Dwelling-houses, stables, other buildings, and carts, wagons, etc., Dwelling-houses, stables, hen-houses, implements, and carts, wagons, etc., Dwelling-houses, stables, hen-houses, and implements, Dwelling-houses, stables, hen-houses, and implements, Dwelling-houses, stables, hen-houses, and implements, Dwelling-houses, stables, hen-houses, and implements, Dwelling-houses, stables, hen-houses, and implements, Dwelling-houses, stables, implements, carts, wagons, etc., and hotbeds,	Dwelling-houses, barns, hen-houses, implements, and ice-houses,	
Dwelling houses, barns, and hen-houses, sugons, etc., and hotbeds, Dwelling-houses, barns, implements, carts, wagons, etc., and hotbeds, Dwelling-houses, barns, implements, carts, wagons, etc., and ice-houses, Dwelling-houses, barns, implements, and carts, wagons, etc., Dwelling houses, barns, implements, and hotbeds, Dwelling houses, barns, implements, and hotbeds, Dwelling houses, barns, implements, and hotbeds, Dwelling houses, barns, and implements, and ice-houses, Dwelling houses, barns, carts, wagons, etc., and ice-houses, Dwelling-houses, barns, carts, wagons, etc., Dwelling-houses, barns, and ice-houses, Dwelling-houses, barns, and ice-houses, Dwelling-houses, stables, other buildings, and greenhouses, Dwelling-houses, stables, other buildings, and implements, Dwelling-houses, stables, other buildings, and implements, Dwelling-houses, stables, other buildings, and implements, Dwelling-houses, stables, other buildings, and carts, wagons, etc., Dwelling-houses, stables, hen-houses, implements, and carts, wagons, etc., Dwelling-houses, stables, hen-houses, and implements, Dwelling-houses, stables, hen-houses, and implements, Dwelling-houses, stables, hen-houses, and implements, Dwelling-houses, stables, hen-houses, and implements, Dwelling-houses, stables, hen-houses, and implements, Dwelling-houses, stables, implements, carts, wagons, etc., and hotbeds,	Dwelling houses, barns, hen-houses, and implements,	
Dwelling houses, barns, and hen-houses, sugons, etc., and hotbeds, Dwelling-houses, barns, implements, carts, wagons, etc., and hotbeds, Dwelling-houses, barns, implements, carts, wagons, etc., and ice-houses, Dwelling-houses, barns, implements, and carts, wagons, etc., Dwelling houses, barns, implements, and hotbeds, Dwelling houses, barns, implements, and hotbeds, Dwelling houses, barns, implements, and hotbeds, Dwelling houses, barns, and implements, and ice-houses, Dwelling houses, barns, carts, wagons, etc., and ice-houses, Dwelling-houses, barns, carts, wagons, etc., Dwelling-houses, barns, and ice-houses, Dwelling-houses, barns, and ice-houses, Dwelling-houses, stables, other buildings, and greenhouses, Dwelling-houses, stables, other buildings, and implements, Dwelling-houses, stables, other buildings, and implements, Dwelling-houses, stables, other buildings, and implements, Dwelling-houses, stables, other buildings, and carts, wagons, etc., Dwelling-houses, stables, hen-houses, implements, and carts, wagons, etc., Dwelling-houses, stables, hen-houses, and implements, Dwelling-houses, stables, hen-houses, and implements, Dwelling-houses, stables, hen-houses, and implements, Dwelling-houses, stables, hen-houses, and implements, Dwelling-houses, stables, hen-houses, and implements, Dwelling-houses, stables, implements, carts, wagons, etc., and hotbeds,	Dwelling houses, barns, hen-houses, carts, wagons, etc., and hotbeds,	
Dwelling-houses, barns, implements, and carts, wagons, etc., Dwelling houses, barns, implements, and hotbeds,  Dwelling houses, barns, implements, and ice-houses,  Dwelling-houses, barns, carts, wagons, etc., and rec-houses,  Dwelling-houses, barns, and carts, wagons, etc.,  Dwelling-houses, barns, and lorbeds,  Dwelling-houses, barns, and ice-houses,  Dwelling-houses, stables, other buildings, and greenhouses,  Dwelling-houses, stables, other buildings, implements, and carts, wagons, etc.,  Dwelling-houses, stables, other buildings, and implements,  Dwelling-houses, stables, other buildings, and implements,  Dwelling-houses, stables, other buildings, and carts, wagons, etc.,  Dwelling-houses, stables, and other buildings,  Dwelling-houses, stables, and other buildings,  Dwelling-houses, stables, hen-houses, implements, and carts, wagons, etc.,  Dwelling-houses, stables, hen-houses, and implements.  Dwelling-houses, stables, hen-houses, and implements.  Dwelling-houses, stables, hen-houses, and implements.  Dwelling-houses, stables, and hen-houses,  Dwelling-houses, stables, and hen-houses,  Dwelling-houses, stables, and hen-houses,  Dwelling-houses, stables, and hen-houses,	Dwelling houses harns, hen houses and carts, wagous, etc	
Dwelling-houses, barns, implements, and carts, wagons, etc., Dwelling houses, barns, implements, and hotbeds,  Dwelling houses, barns, implements, and ice-houses,  Dwelling-houses, barns, carts, wagons, etc., and rec-houses,  Dwelling-houses, barns, and carts, wagons, etc.,  Dwelling-houses, barns, and lorbeds,  Dwelling-houses, barns, and ice-houses,  Dwelling-houses, stables, other buildings, and greenhouses,  Dwelling-houses, stables, other buildings, implements, and carts, wagons, etc.,  Dwelling-houses, stables, other buildings, and implements,  Dwelling-houses, stables, other buildings, and implements,  Dwelling-houses, stables, other buildings, and carts, wagons, etc.,  Dwelling-houses, stables, and other buildings,  Dwelling-houses, stables, and other buildings,  Dwelling-houses, stables, hen-houses, implements, and carts, wagons, etc.,  Dwelling-houses, stables, hen-houses, and implements.  Dwelling-houses, stables, hen-houses, and implements.  Dwelling-houses, stables, hen-houses, and implements.  Dwelling-houses, stables, and hen-houses,  Dwelling-houses, stables, and hen-houses,  Dwelling-houses, stables, and hen-houses,  Dwelling-houses, stables, and hen-houses,	Dwelling-houses, barns, and hen-houses,	
Dwelling-houses, barns, implements, and carts, wagons, etc., Dwelling houses, barns, implements, and hotbeds,  Dwelling houses, barns, implements, and ice-houses,  Dwelling-houses, barns, carts, wagons, etc., and rec-houses,  Dwelling-houses, barns, and carts, wagons, etc.,  Dwelling-houses, barns, and lorbeds,  Dwelling-houses, barns, and ice-houses,  Dwelling-houses, stables, other buildings, and greenhouses,  Dwelling-houses, stables, other buildings, implements, and carts, wagons, etc.,  Dwelling-houses, stables, other buildings, and implements,  Dwelling-houses, stables, other buildings, and implements,  Dwelling-houses, stables, other buildings, and carts, wagons, etc.,  Dwelling-houses, stables, and other buildings,  Dwelling-houses, stables, and other buildings,  Dwelling-houses, stables, hen-houses, implements, and carts, wagons, etc.,  Dwelling-houses, stables, hen-houses, and implements.  Dwelling-houses, stables, hen-houses, and implements.  Dwelling-houses, stables, hen-houses, and implements.  Dwelling-houses, stables, and hen-houses,  Dwelling-houses, stables, and hen-houses,  Dwelling-houses, stables, and hen-houses,  Dwelling-houses, stables, and hen-houses,	Dwelling-houses, barns, implements, carts, wagons, etc., and hotbeds,	
Dwelling houses, barns, implements, and hotbeds, Dwelling houses, barns, implements, and ice-houses, Dwelling houses, barns, and implements, Dwelling houses, barns, and implements, Dwelling-houses, barns, and earts, wagons, etc., and rec-houses, Dwelling-houses, barns, and lootbeds, Dwelling-houses, barns, and lootbeds, Dwelling-houses, stables, other buildings, and greenhouses, Dwelling-houses, stables, other buildings, and earts, wagons, etc., Dwelling-houses, stables, other buildings, and implements, Dwelling-houses, stables, other buildings, and implements, Dwelling-houses, stables, other buildings, and carts, wagons, etc., Dwelling-houses, stables, other buildings, and carts, wagons, etc., Dwelling-houses, stables, hen-houses, implements, and carts, wagons, etc., Dwelling-houses, stables, hen-houses, and implements, Dwelling-houses, stables, hen-houses, and implements. Dwelling-houses, stables, hen-houses, and implements. Dwelling-houses, stables, and hen-houses, Dwelling-houses, stables, and hen-houses, Dwelling-houses, stables, and hen-houses, Dwelling-houses, stables, and hen-houses, Dwelling-houses, stables, and hen-houses, Dwelling-houses, stables, and hen-houses,	Dwelling-houses, barns, implements, cares, wagons, etc., and rec-nouses,	
Dwelling houses, barns, implements, and ice-houses, Dwelling-houses, barns, and implements, Dwelling-houses, barns, and season, etc., and rec-houses, Dwelling-houses, harns, and carts, wagons, etc., Dwelling-houses, barns, and hotbeds, Dwelling-houses, barns, and ice-houses, Dwelling-houses, barns, and ice-houses, Dwelling-houses, stables, other buildings, and greenhouses, Dwelling-houses, stables, other buildings, and carts, wagons, etc., Dwelling-houses, stables, other buildings, and implements, Dwelling-houses, stables, other buildings, and carts, wagons, etc., Dwelling-houses, stables, other buildings, and carts, wagons, etc., Dwelling-houses, stables, and other buildings, Dwelling-houses, stables, and other buildings, Dwelling-houses, stables, hen-houses, implements, and carts, wagons, etc., Dwelling-houses, stables, hen-houses, and implements. Dwelling-houses, stables, hen-houses, and implements. Dwelling-houses, stables, and hen-houses, Dwelling-houses, stables, and hen-houses, Dwelling-houses, stables, and hen-houses, Dwelling-houses, stables, and hen-houses, Dwelling-houses, stables, and hen-houses, Dwelling-houses, stables, and hen-houses, Dwelling-houses, stables, and hen-houses, Dwelling-houses, stables, and hen-houses, Dwelling-houses, stables, and hen-houses, Dwelling-houses, stables, and hen-houses,	Dwelling-houses, barns, implements, and carts, wagons, etc.,	
Dwelling-houses, barns, and earts, wagons, etc.,  Dwelling-houses, barns, and lot-houses,  Dwelling-houses, barns, and ice-houses,  Dwelling-houses, stables, other buildings, and greenhouses.  Dwelling-houses, stables, other buildings, implements, and earts, wagons, etc.,  Dwelling-houses, stables, other buildings, and implements,  Dwelling-houses, stables, other buildings, and carts, wagons, etc.,  Dwelling-houses, stables, and other buildings,  Dwelling-houses, stables, and other buildings,  Dwelling-houses, stables, hen-houses, implements, and carts, wagons, etc.,  Dwelling-houses, stables, hen-houses, and implements.  Dwelling-houses, stables, and hen-houses,  Dwelling-houses, stables, and hen-houses,  Dwelling-houses, stables, and hen-houses,  Dwelling-houses, stables, and hen-houses,	Dwelling houses, barns, implements, and hotbeds,	
Dwelling-houses, barns, and earts, wagons, etc.,  Dwelling-houses, barns, and lot-houses,  Dwelling-houses, barns, and ice-houses,  Dwelling-houses, stables, other buildings, and greenhouses.  Dwelling-houses, stables, other buildings, implements, and earts, wagons, etc.,  Dwelling-houses, stables, other buildings, and implements,  Dwelling-houses, stables, other buildings, and carts, wagons, etc.,  Dwelling-houses, stables, and other buildings,  Dwelling-houses, stables, and other buildings,  Dwelling-houses, stables, hen-houses, implements, and carts, wagons, etc.,  Dwelling-houses, stables, hen-houses, and implements.  Dwelling-houses, stables, and hen-houses,  Dwelling-houses, stables, and hen-houses,  Dwelling-houses, stables, and hen-houses,  Dwelling-houses, stables, and hen-houses,	Dwelling houses, barns, implements, and rec-nouses,	
Dwelling-houses, barns, and earts, wagons, etc.,  Dwelling-houses, barns, and lot-houses,  Dwelling-houses, barns, and ice-houses,  Dwelling-houses, stables, other buildings, and greenhouses.  Dwelling-houses, stables, other buildings, implements, and earts, wagons, etc.,  Dwelling-houses, stables, other buildings, and implements,  Dwelling-houses, stables, other buildings, and carts, wagons, etc.,  Dwelling-houses, stables, and other buildings,  Dwelling-houses, stables, and other buildings,  Dwelling-houses, stables, hen-houses, implements, and carts, wagons, etc.,  Dwelling-houses, stables, hen-houses, and implements.  Dwelling-houses, stables, and hen-houses,  Dwelling-houses, stables, and hen-houses,  Dwelling-houses, stables, and hen-houses,  Dwelling-houses, stables, and hen-houses,	Dweiting-nouses, paris, and implements,	1 5
Dwelling-houses, barns, and hotbeds, Dwelling-houses, barns, and lochouses, Dwelling-houses, and barns, Dwelling-houses, stables, other buildings, and greenhouses, Dwelling-houses, stables, other buildings, implements, and earts, wagons, etc., Dwelling-houses, stables, other buildings, and implements, Dwelling-houses, stables, other buildings, and carts, wagons, etc., Dwelling-houses, stables, other buildings, Dwelling-houses, stables, and other buildings, Dwelling-houses, stables, and other buildings, Dwelling-houses, stables, hen-houses, implements, and carts, wagons, etc., Dwelling-houses, stables, hen-houses, and implements. Dwelling-houses, stables, implements, carts, wagons, etc., and hotbeds,	Directions housest house and mate generals ata	219
Dwelling-houses, stables, other buildings, implements, and carts, wagons, etc., Dwelling-houses, stables, other buildings, and implements, Dwelling-houses, stables, other buildings, and carts, wagons, etc., Dwelling-houses, stables, hen-houses, and carts, wagons, etc., Dwelling-houses, stables, hen-houses, and implements. Dwelling-houses, stables, and hen-houses, Dwelling-houses, stables, implements, carts, wagons, etc., and hotbeds,	Dwelling houses, barns, and carts, wagens, etc.,	
Dwelling-houses, stables, other buildings, implements, and carts, wagons, etc., Dwelling-houses, stables, other buildings, and implements, Dwelling-houses, stables, other buildings, and carts, wagons, etc., Dwelling-houses, stables, hen-houses, and carts, wagons, etc., Dwelling-houses, stables, hen-houses, and implements. Dwelling-houses, stables, and hen-houses, Dwelling-houses, stables, implements, carts, wagons, etc., and hotbeds,	Dwelling leaves, parties, and ice bautes	7
Dwelling-houses, stables, other buildings, implements, and carts, wagons, etc., Dwelling-houses, stables, other buildings, and implements, Dwelling-houses, stables, other buildings, and carts, wagons, etc., Dwelling-houses, stables, hen-houses, and carts, wagons, etc., Dwelling-houses, stables, hen-houses, and implements. Dwelling-houses, stables, and hen-houses, Dwelling-houses, stables, implements, carts, wagons, etc., and hotbeds,	Dwelling houses and houses	1,931
Dwelling-houses, stables, other buildings, implements, and carts, wagons, etc., Dwelling-houses, stables, other buildings, and implements, Dwelling-houses, stables, other buildings, and carts, wagons, etc., Dwelling-houses, stables, hen-houses, and carts, wagons, etc., Dwelling-houses, stables, hen-houses, and implements. Dwelling-houses, stables, and hen-houses, Dwelling-houses, stables, implements, carts, wagons, etc., and hotbeds,	Dwelling houses, stables other huildings and greenhouses.	1
Dwelling houses, stables, other buildings, and implements. Dwelling-houses, stables, other buildings, and carts, wagons, etc., Dwelling-houses, stables, and other buildings, Dwelling-houses, stables, hen-houses, implements, and carts, wagons, etc., Dwelling-houses, stables, hen-houses, and implements.  Dwelling-houses, stables, and hen-houses, Dwelling-houses, stables, implements, carts, wagons, etc., and hotbeds,		50
Dwelling-houses, stables, hen-houses, and implements, and carts, wagons, etc., Dwelling-houses, stables, and hen-houses, Dwelling-houses, stables, implements, carts, wagons, etc., and hotbeds,	Dwelling houses, stables, other buildings, and implements,	
Dwelling-houses, stables, hen-houses, and implements, and carts, wagons, etc., Dwelling-houses, stables, and hen-houses, Dwelling-houses, stables, implements, carts, wagons, etc., and hotbeds,	Dwelling houses, stables, other buildings, and carts, wagons, etc.,	1
Dwelling-houses, stables, hen-houses, and implements, and carts, wagons, etc., Dwelling-houses, stables, and hen-houses, Dwelling-houses, stables, implements, carts, wagons, etc., and hotbeds,	Dwelling-houses, stables, and other buildings,	
Dwelling-houses, stables, hen-houses, and implements.  Dwelling-houses, stables, and hen-houses,  Dwelling-houses, stables, implements, carts, wagons, etc., and hotbeds,	Divelling houses stables, nen-houses, uninterments, and carts, wagons, cic.	9
Dwelling-houses, stables, and hen-houses, Dwelling-houses, stables, implements, carts, wagons, etc., and hotbeds, Dwelling-houses, stables, implements, and carts, wagons, etc.,	Dwelling-houses, stables, hen-houses, and implements,	
Dwelling houses, stables, implements, carts, wagons, etc., and hotbeds,  Dwelling houses, stables, implements, and carts, wagons, etc.,	Dwelling-houses, stables, and hen-houses,	
Dwelling-houses stables implements and carts, wagons, etc.,	Dwelling houses, stables, implements, earts, wagons, etc., and hotbeds,	
17 Welling Houses, Flances, Inflictments, and core, Congress, Cong	Dwelling-houses, stables, implements, and carts, wagons, etc	29

#### FARM PLANT BY TOWNS — Continued.

## CLASSIFICATION OF FARM PLANT, IN DETAIL. FOR THE STATE—Concluded.

CLASSIFICATION OF BUILDINGS, IMPLEMENTS, ETC.	Number of Persons making return
Dwelling-houses, stables, and implements,	7
Dwelling-houses, stables, and carts, wagons, etc.,	3
Dwelling houses, and stables, Dwelling houses, other buildings, greenhouses, and implements,	1 1
Dwelling-houses, other buildings, and greenhouses,	2
Owelling houses, other buildings, and hen-houses.	2
Owelling houses, other buildings, implements, carts, wagons, etc., and hotbeds, Owelling houses, other buildings, implements, and carts, wagons, etc.,	2
Owelling-houses, other buildings, implements, and earts, wagons, etc.,	136
Twening nouses, other buildings, implements, and hotheds,	2
Owelling-houses, other buildings, and implements,	172
Owelling-houses, other buildings, and carts, wagons, etc.,	167
Owelling-houses, greenhouses, implements, and carts, wagons, etc.,	i
Owelling-houses, greenhouses, and implements,	8
Owelling-houses, greenhouses, and earts, wagons, etc.,	2
Owelling-houses, and greenhouses,	31
Owelling houses, hen houses, implements, and earts, wagons, etc.,	6
Owelling-houses, hen-houses, and implements,	10
Owelling-houses, and hen-houses, Owelling-houses, implements, and carts, wagons, etc.,	48
Owelling-houses, implements, and hotbeds,	l
Owelling houses, implements, and ice houses,	1
Owelling houses, and implements	31
Owelling-houses, and earts, wagons, etc.,	4
Owelling-houses, and hotbeds,	1
Owelling-houses,	232
Barns, other buildings, implements, and carts, wagons, etc.,	53
Barns, other buildings, implements, and hotbeds,	4
Barns, other buildings, and implements,	8
Barns, other buildings, and carts, wagons, etc.,	10
Barns, and other buildings,	32
arns, greenhouses, implements, and carts, wagons, etc.,	3
Barns, greenhouses, and implements,	2 2
Barns, and greeuhouses,	3 2 2 2
Barns, hen-houses, and implements,	ĺ
Barns, implements, carts, wagons, etc., and hotbeds,	1
Barns, implements, carts, wagons, etc., and ice-houses,	1
Sarns, implements, and carts, wagons, etc.,	117
arns, and implements,	31
Barns, carts, wagons, etc., and ice-houses,	1
arns, and ice-houses,	1 1
arns.	165
tables, greenhouses, and hen-houses,	2
tables, greenhouses, implements, aud carts, wagons, etc.,	1
tables, and greenhouses,	2
tables, hen-houses, implements, and carts, wagons, etc.,	1 1
tables, implements, and carts, wagons, etc.,	1 1
tables,	i
ther buildings, greenhouses, implements, and carts, wagons, etc.,	1
ther buildings, greenhouses, and carts, wagons, etc.,	1
ther buildings, and greenhouses,	1
ther buildings, implements, and carts, wagons, etc.,	13
ther buildings, and implements,	7 2
ther buildings, and earts, wagons, etc.,	28
reenhouses, implements, and carts, wagons, etc.,	6
reenhouses, and implements,	11
reenhouses, and carts, wagons, etc.,	2
reenhouses,	69
en-houses, implements, and carts, wagons, etc.,	1
en-houses, and implements,	1 =
en-houses,	ĺí
nplements, carts, wagons, etc., and hotbeds,	i
aplements, and carts, wagons, etc.,	205
aplements,	50
rits, wagons, etc.,	13
e-houses,	2
o buildings	2,605
The state of the s	45.010
Total,	45,010


# $\begin{tabular}{ll} FARM & PLANT & BY & FOWNS \to Concluded. \\ \hline CLASSIFICATION & OF & FARM & PLANT \to SUMMARY. & FOR & THE & STATE. \\ \end{tabular}$

		CLASS	IFI	CATIO	N OF	Всп	LDING	is, Ix	IPLES	D NI:	s, E.F	с.					Not be odd Process days of 2 days of
Dwelling-houses, barr	12	ute															40, 24
Dwelling-houses, stab	los	ete	•		•		,	•						•			144
Dwelling-houses, othe																	
Barna, etc.,																	49
Stables, etc.,																	9
Other buildings, etc.,																	544
												•					257
Implements, etc.,	•		•		•	•	•	•					•	•			13
arts, wagons, etc.,																•	
No buildings, .		•	•	•	•										-	.	12,605
Total,																	45,010

<sup>\* 1,078</sup> of these are outlying farms.



# FARMS, MARKET GARDENS, ETC.: NUMBER OWNED, HIRED, AND WORKED ON SHARES.



# FARMS, MARKET GARDENS, ETC.: NUMBER OWNED, HIRED, AND WORKED ON SHARES.

Cotni	es, C	ITIES,	ANI	Tov	rs.		Owned	Hired	On Shan's	Not 6 a a	Total
I	BAR2	ST.	7BL	Ε.			 1,004	26	6	1.,4	1.170
Barnstable, Bourne, Brewster, Chatham, Dennis, Eastham.					:		173 33 10 21 34 52	6 - - 1 1	1	18 18 1 18 1 18 1	217 71 10 21 73 54 118
Falmouth, Hai wich, Mashpee, Orleans, Provincetown, Sandwich,						:	115 107 11 232 7 87 40 63	1 1 10 - 1 1 3	2	14	113 12 214 7 102 48 66
Wellfleet, . Yarmouth, .	:	:	:	:	:	:	13	1	-	-	14
	BEI	RKSI	HIR:	Ε.			<b>3,</b> 193	400	218	117	0,925 111
Adams, Alford, Blocket. Alford, Blocket. Che-blire, Clark-burg, Dalton, Egremont, Florida. Great Barringt Haneock, Hinsdale, Lanesborough, Lee. Leuox, Mouterey, Mount Washin New Ashford, New Marlborot North Adams, Otis, Peru, Pittsfield, Richmond, Sandisfield, Savoy, Shetheld, Stockbridge, Tyringham, Washington, West Stockbrid Williamstown, Windsor,	gton,						97 48 138 92 64 76 78 193 42 84 92 90 114 22 216 63 100 87 118 116 161 128 167 1111 56 80 103 103 103 104 105 106 107 107 107 107 107 107 107 107	\$ 11	4	1 1 2 1 1 1 1 5 1 1 4 2 1 1 1 1 1 1 1 1 1 1 1 1 1 1 1 1	60 146 155 75 70 102 220 107 111 114 113 100 203 1 203 1 204
	1	BRIS	тог	[			2,952	303	85	10	5,000
Acushnet, Attleborough, Berkley, Dartmouth, Dighton, Easton, Fairhaven, Fall River, Freetown, Manstield, New Bebfor Norton, Raynham,							157 825 176 115 98 66 86 126 59 42	10 31 13 46 12 5 3 15 10 1 1 8 -7	11 1 2 2 2 1 1 3 3 - 1	1	147 25% 157 081 181 100 100 100 100 100 100 100 100

FARMS, ETC., OWNED, HIRED, AND ON SHARES—Continued.

Counti	es, Cı	TIES	, AND	Tov	VNS.			Owned	Hired	On Shares	Not Given	Total
I	BRIST	FOL	— Co	on.								
Rehoboth, . Scekonk, Somerset, .	:	:	:	:	:	:		336 149 99	31 28 25	- 3 1	- 1 3	867 181 128
Swansea,					•	٠	•	184	23 11	1	- 1	211
Taunton, . Westport, .		:	:	:	:	:	:	166 303	$\frac{11}{24}$	4 2	1	182 330
	Di	UKE	is.					365	23	7	6	401
Chilmark, .								116	6	1	2	125
Cottage City, . Edgartown, .		•	:	:	:	•	:	22 62	2 8	1	_	$\frac{25}{71}$
Gay Head,				:		:		30	-	_	-	30
Gosnold, Tisbury,		:	•	:	•	:	:	1 134	2 5	1 3	$\frac{1}{3}$	5 145
,,,,,,,,,,,,,,,,,,,,,,,,,,,,,,,,,,,,,,,	T	SSE	ν.	-				3,192	331	33	58	3,609
Amesbury, .	E	acc	·7.					74	5	- -	1	80
Andover,	:	:		:	:	:		189	13	5	-	207
Beverly, Boxford,			•		•	•		137 95	22 7	1 2	3	$\frac{163}{105}$
Bradford,	÷	:	:	:	:	:		95 112	10	3 -	-	105 122
Danvers,								133	22	3	2	160
Essex, Georgetown, .	•	٠		•	٠	•	•	72 148	6 11	1 1	12	$\frac{79}{172}$
GLOUCESTER, .		:	:	:	:	:	:	73	13	! -		86
Groveland, .								127	5	1	-	133
Hamilton, . Haverhill, .		•	•	٠	•		•	84 148	8 13	1 2	- - - 7	$\frac{93}{163}$
Ipswich,	:	:	:	:	:	:		184	19	6	7	216
Lawrence, .				÷			i	34	2	-		36
LYNN, Lynnfield,	•	٠	•	•	•	•		$\frac{26}{43}$	9	1	-	36 46
Manchester, .	:	:	:	:	:	:		43	7	_		50
Marblehead, .								33	16	-		49
Merrimac, . Methuen,	•	•	•	•	•	•	•	$\frac{44}{192}$	5 19	1 _	- 1	$\frac{50}{212}$
Middleton, .	:	:	:	:	•	:		55	7	1	3	66
Nahant,				•			. !	4	2	-	- 1	6
Newbury, Newburyport,	•	•	•	٠	•	•	. !	$\frac{172}{120}$	$\frac{24}{21}$	1 -	4 18	201 159
North Andover,	:	:	:	:	:	÷	:	112	6	1	-	119
Peabody,					•			117	. 8	1	-	126
Rockport, Rowley,	:		•	:	:	:	:	29 154	11 1	1	2	$\frac{41}{157}$
SALEM,					÷	·		19	7	_	- -	26
Salisbury, Saugus,	•	٠	•	•	٠		•	88	1 5	1	-	93 35
Swampscott, .	:	:	:	:	:	:		6	6	_	_	12
Topsfield, .								77	4		-	81
Wenham, West Newbury,	•	•	•	٠	٠	•	•	68 150	9 1	1	-	$\frac{78}{151}$
west iven oury,	•	•	•	•	•	•		150	1	_	-	1.01
	FRA	NK	LIN.					3,485	216	€1	13	3,775
Ashfield,								233	8	3	1	245
Bernardston, . Buckland, .	•	:	•	•		•	:	125 147	13 5	1 1	-	139 153
Charlemont, .					:			122	6	3	6	137
Colraiu,					٠	•	.	156	7	3	$\frac{2}{2}$	168
Conway, Decriicid, .		:	:	:	•	•	.	170 281	5 25	7	-	179 313
Erving,			:	÷	:	÷	. ]	36		-	-	37
Gill, Greenfield,	•	٠	•	•	•	•		100 106	1 7 7 5	1	$\frac{1}{2}$	108 118
Hawley,	:	:		:	:	:	:	128	5	3 -		133
Heath,							.	110	6	7	-	123
Leverett,	•	٠	•	•	•	٠	.	123 93	6	-	-	129 97
Leyden, Monroe,	:	:	:	:	:	:	:	33	4 -	1	-	34
Montague, .	•	•	•	•		•	- 1	135	4	2	-	141
New Salem	•	•	•	•	•	٠		180 226	15 18	· 4	-	198 248
	:	:	:	:	:	÷	:	195	9	-		204
Northfield, . Orange,				•			.	93	3	8	-	104
Northfield, . Orange, Rowe,	•			•	•			97	- 10	1		98
Northfield, . Orange, Rowe, Shelburne,	:	•										130
Northfield, . Orange, . Rowe, . Shelburne, . Shutesbury, . Sunderland, .		:	:	:	:	:	:	114 119	13 14	3	-	130 136
Northfield, Orange, Rowe, Shelburne, Shutesbury, Sunderland, Warwick,		:	:	:	:	:	:	119 138	14 1	3 5	-	136 144
Northfield, Orange, Rowe, Shelburne, Shutesbury, Sunderland,			•	•	:	:		119	14	3	-	136

FARMS, ETC., OWNED, HIRED, AND ON SHARES—Continued.

Countie	s, Cities	s, and	Tov	'NS.		Owned	Hired	On Shares	Not Given	Total
	ПАМР	DEN.				8,089	262	78	4-4	3,423
Agawam, Blandford, Brimfield, Chester, Chicopee, Granville, Hampden, Holland, Longmeadow, Ludlow,						258 163 164 120 152 192 199 50 67 151 145	14 17 17 9 24 24 8 5 4 6	8 3 9 - 2 2 1 1 - 2 1	3 1	280 183 187 192 178 219 138 56 71 159
Monson, Montgomery, Palmer, Russell, Southwick, SPHINGFIELD, Tolland, Wales, Westfield, West Springfield, Wilbraham,						172 54 129 66 128 190 104 64 287 181 126	6 6 12 8 11 19 6 4 19 23 12	9 21 24 4 22 4 10 4 6	27 	187 62 112 76 170 211 112 74 829 159 144
	HAMPS	HIRE	·.			3,192	191	54	35	3,472
Amherst, Belchertown, Chesterfield, Cummington, Easthampton, Easthampton, Goshen, Gramby, Greenwich, Hadley, Hatfield, Huntington, Middlefield, NOETHAMPTON, Pelham, Plainfield, Prescott, Southampton, South Hadley, Ware, Westhampton, Williamsburg, Worthington,						293 308 107 98 116 79 64 128 69 256 143 99 60 197 111 88 104 162 164 172 93 125	14 18 7 4 8 8 3 8 5 12 10 2 4 5 13 19 7 8 8 3 4 4 5 7 8 8 8 8 7 8 8 8 8 8 8 8 8 8 8 8 8 8	4 11 3 2 2 2 2 1 3 3 3 4 4 4 2 2 2 2 2 7 7 7 7 7 8 7 8 7 8 7 8 7 8 7	1 4 4 - 1 2 2 2 1 7 7 1 1 1 1 2 1 1 1 1 1 1 1 1	011 037 110 197 122 89 68 141 77 286 153 110 75 211 116 99 111 177 174 184 105 101
;	MIDDL	ESEX				5,543	439	50	346	6,428
Acton, Arlington, Arlington, Ashbay, Ashband, Ayer, Bedford, Belmont, Bibleria. Boxborough, Burlington, Carlisle, Carlisle, Carlisle, Concord, Dracut, Dracut, Dracut, Dracut, Boxborough, Burlington, Carlisle, Carlisle, Carlisle, Carlisle, Carlisle, Carlisle, Carlisle, Carlisle, Carlisle, Carlisle, Carlisle, Carlisle, Carlisle, Carlisle, Carlisle, Carlisle, Carlisle, Littleton, Littleton, Levington, Lincola, Littleton, Lowell, Malden, Marlborough, Maynard, Medford, Medford, Melfore, Natick,						171 58 176 86 43 99 46 188 55 86 11 196 197 197 197 197 197 197 197 197 197 197	9 18 13 8 3 10 24 10 4 4 8 6 6 13 7 7 17 5 4 4 5 9 9 11 14 19 7 7 7 7 7 7 7 7 7 7 7 7 7 7 7 7 7 7	1 1 1 1 1 1 1 1 1 1 1 1 1 1 1 1 1 1 1 1	7 3 15 6 1 	191 79 205 100 48 110 57 212 69 90 19 97 180 241 165 128 40 168 171 165 120 157 145 120 157 145 140 157 145 146 157 147 147 148 149 157 149 157 149 157 149 159 169 179 189 189 199 199 199 199 199 19

FARMS, ETC., OWNED, HIRED, AND ON SHARES—Continued.

COUNTIES, CITIES	, AND	Tov	vns.			Owned	Hired	On Shares	Not Given	Total
MIDDLESE	Υ .	Con			_					
MIDDLESE Newton, North Reading, Peppereli, Reading, Sherborn, Shirley, Somerville, Somerville, Stoneham, Stow, Sudbury, Tewksbury, Townsend, Tyngsborough, Wakefield, Waltham, Watertown, Wayland, Westford,		Con.				75 146 141 113 128 107 14 26 104 125 151 73 91 85 17 103 232	20 12 3 17 6 6 5 9 1 12 14 20 3 7 7 10 - 3	- 1 3 1 6 5 1 1 1 1 - 6	442	95 163 147 172 135 112 26 27 117 194 151 198 80 99 96 18
Weston,				•		138	11	_	- 1	149
Wilmington,	:	:	:	:		201 59	11 6	-	1 -	213 65
Woburn,	•	٠		•	•	98	8	1	-	107
NANTUO	KET	٠.				57	_	3	-	60
Nantucket,						57	-	3	-	60
NORFO	LK.					2,407	214	8	. 19	2,648
Bellingham,						106	23	2	_	131
Braintree,			•			75	1		2	78
Brookline,	:	•	•	•		18 58	6 5	-	-	24 63
Cohasset,	·	:	:	:		49	3		-	52
Dedham,	•		•	•	.	86 85	11	-	-	97
Foxborough,	:	:	:	:	:]	83 83	6 5	1	1	91 90
Franklin,	•	٠.				176	6	-	-	182
Holbrook,	٠	•	•	•	:	46 8	1 1	-	-	47 9
Medfield,	÷	:	:	:	:	78	10	,_	-	88
Medway,	•	•	٠	٠		96 58	3	1		100
Milton,	:	:	:	:		65	9	1	1 -	59 75
Needham,		٠		•		239	10	- 1	- 1	249
Norfolk,	•	:	:	:		89 48	3 4	2 -	-	94 52
Quiney,		•		÷		25	23	-	-	48
Randolph,	•	٠	٠	٠	•	83 68	5 5	-	-	88 73
Stoughton,	÷	:	:	:		71	7	- 1	- 5	78
Walpole,	٠	•			.	102 202	11 13	1		119 215
Weymouth,	:	:	:	:		138	9	-	ī	148
Wrentham,	•	•	•	٠		255	34	-	9	298
PLYMOU	ЈТН.					2,622	95	24	38	2,779
Abington,					.	65	2	-	-	67
Bridgewater,	:	:	:	:	:	101 98	4 6	3 -	-	108 104
Carver,				÷		89	2	8	17	116
Duxbury,	•	•	•	٠	. ]	113 77	7	-	-	120 77
Halifax,	:	:	:	:		102	-	1	_	103
Hanover,	٠	•	•	٠	.	95 12I	4 5	- 1	-	99 <b>1</b> 27
Hingham,	:	:	:			60	2	i	-	63
Hull,			•			9	2 2	-	-	11
Kingston,	•	:	:		:	95 135	3 5	-	16	$\frac{114}{140}$
Marion,	•	•		÷		24	8	1	-	27
Marshfield,	٠	•	•	•	•	115 79	8	1 -	-	124 83
Middleborough,	:	:	:	:	:	322			_	324
Pembroke,	•	٠		•	.	144	5	1	2 3	152
Plymouth,	•	:	:	•	:	84 125	5 2 2 5	6	3 -	$\frac{95}{127}$
Rochester,		•			:	139		-	-	144
Rockland,	•	•	•	•	:	13 160	1 9	ī	-	$\frac{14}{170}$
South Abington,	•	•		÷	:	68	4	-	-	72
					ı					

# FARMS, ETC., OWNED, HIRED, AND ON SHARES. 851

FARMS, ETC., OWNED, HIRED, AND ON SHARES—Continued.

Countie	es, C	ITIES	, AN	о То	wns.			Owned	Hired	On Shares	Not Given	Total
PL	YMO	OUT	п—	Con.								
South Scituate,								90	2	_	_	92
Wareham, .								50	5	! -	-	55
West Bridgewate	r,	•						49	2	-	- ]	51
	. 177	DDO										
	SU.	FFO	LK.					154	39	5	6	204
Boston, Chelsea, .	٠	•		٠	٠	٠		100 7	34	4	4	142
Revere,	•	•	•	•	•	•		23	3		2	9 26
Vinthrop, .	:	:	:	:	÷	:		24	2	1	_	$\frac{20}{27}$
7	ror	OPC	TOTAL					0.00				
	¥ O F	RCES	SIEI	χ.				8,907	654	101	151	9,813
Ashburnham, . Athol,	•	٠	٠	•	•	•		160 213	10	i - 1	6	176
Auburn,	•	•	•	•	•	•	.	78	11 4	1	-	225
Barre,	•	•	•	•	•	•	. ]	210	26	7	- 1	82
Berlin,	:	:	:	:	•	•	:	119	20 5	<u>'</u> 1	3	246
Blackstone, .			•	•	:	•		101	16	-	_	124
Bolton,				:	•	:	:	135	9	3	1	117 148
Boylston, .						:	:	118	7	2	4	148 127
Brookfield, .								171	13	1	- 1	185
Charlton,								275	32	2	- 1	309
linton,							.	29	1		_	30
Dana,				•			.	176	11	-	-	187
ouglas,	•							246	12	1 1	2	261
Oudley,	٠	•		•		٠		129	4	- 1	- 1	133
TTCHBURG, .	•	•	•	•	•	•		196	12	1	- 1	209
dardner,	٠	•	•	٠	•	٠	.	89	1	l - 1	-	90
Frafton, Hardwick, .	٠	•	•	•	•	•		129	15	6	- 1	150
Iardwick, .	•	•	•	•	•	٠	.	179 193	13	3	-	195
Holden,	•	•	•	•	•	•	.	193	17	- 6	- 1	210
Hubbardston,		•	•	•	•	•	.	214	9 17	0	-	214
aneaster, .	:	:	:	:	:	•	: [	141	12	2 3	ī	233 157
Leicester, .						:		130	15	- 1	i	151
eominster, .						:	:	197	17	1	3	218
unenburg, .								201	ii	2	- 1	214
fendon,								221	23	5	4	253
Iilford,							.	116	23	1	i	141
fillbury,					•		.	85	5	5	-	95
ew Braintree,			•		•		.	107	9	3	- !	119
Torthborough,	٠	•	•	•	•		- [	120	12	-	= 1	132
Forthbridge,		•	•	•	•		.	68	3	- !	6	77
orth Brookfield,	•	•	•	•		٠	.	168	25	1	4	198
Oakham,	•	•	•	•	•	•	.	92 145	13	1	1	107
oxford,	•	•	•	٠	•	•	.	145 127	6		12	163
etersham, .	•	:	•	•	•	٠	.	173	8	1 2	3 22	135
hillipston, .	•	:	•	•	•	•		86	3	2	22	205 91
rinceton, .	:	:	:	:	:	:	:	246	12	i	9	268
ovalston				:	:	:		188	14	2	3	197
utland,								154	15	4	-	173
hrewsbury, .						:		130	8	4	4	146
outhborough,								159	17	i	14	191
outhbridge, .								70	7	_		77
pencer,								240	18	2	-	260
terling,							.	190	15	6	2	213
urbridge,	•					•		123	13	5	4	145
itton		•	•	•		•		151	.7	5 2	23	183
empleton, .	•	•	•	•		•		133	10		$\frac{1}{2}$	143
pton,	•	•	•	•		•	•	134	3	1	2	140
xbridge, .	•	•	•	٠				241	20	- 1	1	262
arren,	•	•	•	•	•	٠	. !	92	1	1	6	100
ebster,	٠	•	•	•	•	•	•	91	2	1	-	94
estborough,	•		•	•	•	•	.	143	6	6	- 1	155
est Boylston,	•		•	•	•	•		112	9	7	1	122
est Brookfield,	•		•		•	٠	-	84	7	1	6	99
estminster, .	•	•	•	•	•	•	•	220	9	- 1	-	229
inchendon, .	•	•	•	•	•	•	•	153	6	1	6	166
ORCESTER, .				•			. 1	317	31	1	-	349

# FARMS, ETC., OWNED, HIRED, AND ON SHARES—Concluded. RECAPITULATION.

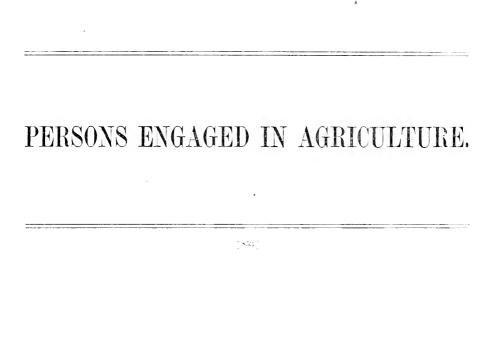
T	HE S	TATE	, ANE	Cor	INTIE	s.		Owned	Hired	On Shares	Not Given	Total
		тне	ST.	ATE				40,112	3,243	683	*972	45,010
Barnstable, Berkshire, Bristol, Dukes, Essex, Franklin, Iampden,	:	:	:	:				1,004 3,193 2,952 865 3,192 3,485 3,039	26 400 303 23 331 216 262	6 218 35 7 33 61 78	134 117 10 6 53 13 44	1,170 3,928 3,300 401 3,609 3,775 3,423
lampshire, Iiddlesex, Santucket,	:	:	:	:	:	:	:	3,192 5,543 57 2,407	191 489 214	54 50 3 8	35 346 - 19	3,472 6,428 60 2,648
lymouth, uffolk, . Vorcester,								2,622 154 8,907	95 39 654	24 5 101	38 6 151	2,779 204 9,813

# FARMS, ETC., OWNED, IHRED, AND WORKED ON SHARES. PERCENTAGES AND AVERAGES OF ACREAGE AND VALUE. FOR THE STATE.

THE STATE.	Number			PERCENTA	GES OF -	AVER	AGE -
and Classification.	of Farms, etc.	Acres	Value	Acreage	Value	Acreage	Value
THE STATE.	45,010	3,898,42914	\$110,700,707	100.00	100.00	86.61	\$2,459
Owned,	†41,084 3,243 683	3,599,77014 219,396 79,263	100,192,198 8,747,423 1,821,141	92.34 5.63 2.03	$90.41 \\ 7.94 \\ 1.65$	87.62 67.65 116.05	2,437 2,697 2,666

<sup>\*</sup> Concerning which no information was returned as to whether they were owned, hired, or worked on shares.

<sup>†</sup> Includes the 972 farms, etc., shown in the above Recapitulation as "not given."



# PERSONS ENGAGED IN AGRICULTURE.

[The results for "Persons Engaged in Agriculture," shown in this table, are taken from Part 2, of Volume I., of the Census of 1885, being derived from the returns of occupations made on the population schedule, and not from the returns made by farmers, etc., as explained in the ANALYSIS to this volume.]

	F	ARMERS	3	FARM	1 LABO	RERS	Отп	en Pen	sons	Ac	GREGA	res
COUNTIES, CITIES, AND TOWNS.	Males	Fe- males	Total	Males	Fe- males	Total	Males	Fe- males	Total	Males	Fe- males	Total
BARNSTABLE.	912	1	913	565	-	565	92	1	93	1,569	2	1,571
Barnstable, Bourne, Brewster, Chatham, Denuis, Eastham, Falmouth, Harwich, Mashpee, Orleans, Provincetown, Sandwich, Truro, Wellfleet, Yarmouth,	211 34 17 43 42 40 137 64 139 3 86 44 14 139	1	211 34 17 43 42 40 137 64 140 3 86 44 130 15	110 \$3 59 4 12 11 46 62 18 2 47 11 7		110 83 59 4 12 11 46 62 73 18 2 47 11 17	3 2 5 13 1 21 22 2 1 1 5 6 1 1 1 1 1 1 1 1 1 1 1 1 1 1 1 1	1	3 2 	224 119 76 52 67 52 204 148 78 158 55 43 50	1 1	524 119 76 52 204 149 78 159 5 138 55 43 50
BERKSHIRE.	3,325	71	3,396	3,090	1	3,091	191	3	194	6,606	75	6,681
Adams, Alford, Becket, Cheshire, Clarksburg, Dalton, Egremont, Florida, Great Barringtou, Hancock, Hinsdale, Lanesborough, Lee, Lenox, Monterey, Mont Washington, New Ashford, New Mariborough, North Adams, Otis, Peru, Pittsfield, Richmond, Saudisfield, Savoy, Sheffield, Stockbridge, Tyringham, Washington, West Stockbridge, Williamstown, Windsor,	72 49 144 966 51 63 53 58 100 97 207 87 23 36 199 80 94 86 223 94 168 115 115 15 95 95 168 17 95 18 18 18 18 18 18 18 18 18 18 18 18 18	1	73 49 144 99 53 63 110 70 210 68 94 104 95 88 82 42 23 97 90 90 91 124 102 1124 102 1124 102 103 1104 1104 1104 1104 1104 1104 1104	108 52 55 119 21 1000 55 56 88 103 219 137 75 23 153 254 66 66 88 85 85 85 85 85 85 85 85 85 85 85 85		108 522 55 1199 21 1000 55 55 88 103 2199 137 75 23 183 183 183 183 85 85 86 66 66 66 66 66 66	5 3 2 10 2 1 1 1 1 1 1 1 1 1 1 1 1 1 1 1 1		5 - 3 - 2 - 1 - 1 - 1 - 2 - 2 - 2 - 2 - 2 - 2	185 101 202 215 74 173 163 109 346 144 146 204 271 162 48 59 59 173 111 542 253 203 501 243 1122 301 186	-4 4 4 2 6 6 4 1 1 1 1 1 2 2 2 6 6 6 7 7 7 7 7 7 7 7 7 7 7 7 7 7	203
BRISTOL.	2,788	14	2,802	2,871	-	2,871	343	5	345	6,002	1	6,021
Acushnet, Attleborough, Berkley, Dartmouth, Dighton, Easton, Fairhaven, FALL RIVER, Freetown, Mansfield,	100 133 133 154 154 101 104 1 66	1 - 1 1 1 1 1	135 297 154 - 101 105 - 60	201 55 258 201 109 253		91 291 57 258 34 201 109 250 88	S		4 19 2 6 4 9 5 82 3 11	195 561 191 290 213 409 151	1 2 1 1 1 1 1 1 1 1 1 1 1 1 1 1 1 1 1 1	194 561 192 291 215 440 151

# PERSONS ENGAGED IN AGRICULTURE — Continued.

Counties, Cities,	]	FARMER	3	FAR	M LABO	RERS	Отн	ER PER	sons	A	GGREGA	TES
AND TOWNS.	Males	Fe- males	Total	Males	Fe- males	Total	Males	Fe- males	Total	Males	Fe- males	Total
BRISTOL - Con.												
New Bedford, Norton, Raynham, Rehoboth, Seekonk, Somerset, Swansea, Taunton, Westport,	53 81 96 318 123 88 187 174 364	- - - 4 - 2	53 81 96 318 123 88 191 174 366	128 142 83 214 142 110 162 175 235	-	128 142 83 214 142 110 162 175 235	98 4 3 -5 19 20 47 3	1 1 1 2 1 2	98 4 3 - 5 19 22 47 5	279 227 182 532 270 217 369 396 602	- - - - 6 - - 4	279 227 182 532 270 217 375 396 606
DUKES.	292	1	293	110	-	110	7	-	7	409	1	410
Chilmark, Cottage City, Edgartown, Gay Head, Gosnold, Tisbnry,	72 21 66 23 4 106	- 1 - -	72 21 67 23 4 106	23 4 27 12 44		23 4 27 12 44	3 - - 3 1	111111	3 - 3 1	95 28 93 23 19 151	- 1 - -	95 28 94 23 19 151
ESSEX.	<b>2,9</b> 59	19	2,978	3,682	-	3,682	591	30	621	7,232	49	7,281
Amesbury, Andover, Beverly, Boxford, Bradford, Danvers, Essex, Georgetown, Ghougester, Groveland, Hamilton, HAVERHILL, Ipswich, Lynnfield, Manchester, Marblehead, Merrimae, Methuen, Middleton, Nahant, Newbury, Rockport, Rowley, Salisbury, Salisbury, Salisbury, Saugus, Swampscott, Topsfield, Wenham, West Newbury,	60 197 122 91 74 152 67 109 90 90 192 23 30 49 23 48 63 211 58 100 135 42 100 135 100 135 111 121 121 121 121 121 121 121 121 12	3 2 2 1 5 1 1 1 1 1 1 1 1 1 1 1 1 1 1 1 1	60 198 122 91 74 152 67 112 90 53 70 192 158 29 30 49 23 49 23 49 68 211 58 68 211 58 68 211 58 68 211 58 68 211 58 68 211 58 68 49 49 40 40 40 40 40 40 40 40 40 40 40 40 40	57 139 174 100 54 236 68 102 76 68 121 147 223 109 55 55 84 184 106 3 184 115 6 3 184 103 103 103 103 103 104 105 105 105 105 105 105 105 105 105 105		57 139 174 100 54 236 68 102 76 121 147 223 109 55 55 84 106 86 3 184 106 147 208 42 67 109 109 109 109 109 109 109 109 109 109	4 299 59 17 266 77 3 38 8 59 66 400 79 11 425 12 288 312 12 11 14	21	4 31 59 1 7 26 7 7 36 3 5 29 6 43 88 -9 32 9 9 9 3 21 4 25 12 29 20 21 21 21 21 21 21 21 21 21 21 21 21 21	121 365 192 135 414 179 180 228 381 172 104 116 145 108 404 167 24 351 172 104 116 145 108 368 37 172 109 116 117 117 118 118 118 118 118 118	5 1 6 3 1	121 368 355 192 185-185 185 182 196 368 368 367 181 173 104 167 118 352 246 259 372 255 98 70-200 144 216
FRANKLIN.	3,270	7	3,277	2,262	-	2,262	55	-	55	5,587	7	5,594
Ashfield, Bernardston, Buckland, Charlemont, Colrain, Cornway, Deerfield, Erving, Gill, Greenfield, Hawley, Heath, Leverett, Leyden, Monroe, Montague, New Salem, Northfield, Orange, Rowe, Shelburne, Shutesbury,	193 129 127 115 185 185 184 1303 38 90 131 107 98 122 81 136 1150 202 190 85 108 92	1 1 1 1 2 2 1 1	194 127 115 185 185 154 303 38 90 132 107 98 122 82 112 204 191 85 108 92	130 95 61 71 127 129 10 62 127 51 70 77 52 4 123 83 83 175 24 61 80 23		130 95 61 71 127 112 249 10 62 127 51 70 77 52 4 123 83 175 24 61 80 23	113355117777777777777777777777777777777		1 3 5 5 1 177 - - - - - - - - - - - - - - - - -	323 224 188 187 315 271 552 48 153 275 168 199 133 40 244 233 377 216 146 191	1 1 1 2 1	324 224 188 187 315 271 552 48 153 276 158 199 134 40 244 234 379 217 146 191

# PERSONS ENGAGED IN AGRICULTURE—Continued.

		ARMER			n Lyro			ER PER	sogs		GREGA I	 ES
Counties, Cities, and Towns.	Males	Fe- males	Total	Males	Te-	Total	Males	Fe- males	Total	Males	Fe- males	Total
FRANKLIN - Con.												
Sunderland,	123 103 87 159	-	123 103 37 159	92 85 70 148	-	92 85 70 148	5 7 1 1	-	5 7 1 1	220 195 198 308	- - - -	220 195 108 308
HAMPDEN.	2,954	28	2,982	2,584	-	2,581	177	2	179	5,715	20	5,745
Agawam, Blandford, Brimfield, Chester, Chicopee, Granville, Hampden, Holland, Holloke, Longmeadow, Ludlow, Monson, Montgomery, Palmer, Russell, Southwick, Springfield, Wales, Westfield. West Springfield, Wilbraham,	252 177 176 110 117 201 108 48 66 152 138 194 55 150 42 156 172 67 57 253 137	1 2 1 1 2 2 2 4 1 2 2 8 1 -	253 179 177 110 117 203 110 45 70 152 138 194 55 152 42 460 172 69 55 261 137 131	216 91 111 69 217 76 49 24 137 91 116 199 80 80 131 55 133 50 294 136 136 122		216 91 111 69 217 76 49 24 137 91 116 109 30 131 151 153 153 154 153 154 122	4 - 2 23 - 1 - 25 - 1 1 1 2 9 1 - 7 6 1 1 1 2 9 1 1 1 1 1 1 1 1 1 1 1 1 1 1 1		4 	472 271 151 357 277 158 60 228 211 255 487 200 98 289 399 151 105 556 2255	1 2 1 1 2 2 2 2 2 2 2 2 2 2 2 2 2 2 2 2	473 273 288 181 357 279 160 234 247 255 394 87 292 98 293 399 153 105 564 292 255
HAMPSHIRE.	3,112	35	3,147	2,440	2	2,442	104	1	105	5,656	38	5,694
Amherst, Belchertown, Chesterfield, Cummington, Easthampton, Easthampton, Enfield, Goshen, Granby, Greenwich, Hadley, Hatfield, Huntington, Middlefield, NORTHAMPTON, Pelham, Plainfield, Prescott, Southampton, South Hadley, Ware, Ware, Westhampton, Williamsburg, Worthington,	248 299 116 94 126 92 65 133 74 4 317 167 88 62 181 104 88 179 101 156 72	1 1 1 1 2 4 4 1 1 1 8 8 - 1 1 1 1 1 1 1 1 1 1 1 1 1 1	252 303 116 93 126 94 66 133 75 317 168 89 64 185 180 199 156 72 102 143	73		198 200 81 71 118 73 40 99 55 179 199 54 44 220 35 151 161 80 77 73	46 66 99 55 	1	46	450 503 200 165 253 170 105 232 129 496 366 142 110 447 150 270 320 152 220	4 6 - 4 - 2 1 - 1 1 2 2 4 - 1 1 8 8 1 - 1 - 1 - 1 4 3	454 500 200 169 253 172 106 232 130 496 367 143 112 451 150 220 1281 1281
MIDDLESEX.	4,773	-	4,800 127	6,174		6,180	1,821	: -	1,836 2 130	318 449	_	318 449
Arlington, Ashby, Ashland, Ayer, Bedford, Belmout, Billerica, Box borough, Burlington, Cameringe, Carlisle, Chelmsford, Concord, Dracut,	25 155 1111 26 88 155 16 16 18 18 18 18 18 18	8	116 26 90 4 156 70 53 23 80 154 163 110 2 8	100 33 33 31 122 55 56 122 122 123 124 125 125 126 127 127 128 128 128 128 128 128 128 128 128 128	1	90	190 276 3 276 4 4 4 4 4 4 4 4 4 4 4 4 4 4 4 4 4 4 4		1 7 6 1 191 4 4 2 280 266 7 7 422 422 1 8 8 18	259 161 63 213 211 283 105 39 15: 257 400 314 136 105 200 266 15	3 2 2 1 1 7 7 2 2 1 2 1 2 1 2 1 2 1 2 1 2	109 509 337 208 262 159

# PERSONS ENGAGED IN AGRICULTURE — Continued.

Counties, Cities,	F	'ARMER	3	FAR	d Labo	RERS	Отня	er Per	sons	Ac	GGREGA	TES
AND TOWNS.	Males	Fe- males	Total	Males	Fe- males	Total	Males	Fe- males	Total	Males	Fe- males	Total
MIDDLESEX-Con.												
Lincoln, Littleton,	143 121	_	143 121	106 106	_	106 106	2 2	-	2 2	251 229	-	251 229
Lowell,	67	1	68	254	-	254	106	_	106	457	1	458
MALDEN,	20	1	20	31	-	31	85	-	85	136	1	136
Marlborough, Maynard,	142 41		143 41	173 62	_	173 62	10	_	10 1	325 104	-	326 104
Medford,	19	-	19	46	-	46	34	_	34	99	- 1	99
Melrose,	16	1	16	29 192	- 1	29 193	33	2	35	78 322	2 2	80
Natick,	76 98		77 98	170	-	170	54 381	1	$\frac{54}{382}$	649	1	324 650
North Reading,	47	-	47	81	-	81	1	-	1	129		129
Pepperell,	105 60	3	108	118 63	1 -	119 63	8		18	231 141	4	$\frac{235}{141}$
Reading,	121	1	122	130	_	130	-	_	_	251	1	252
Shirley,	81	-	81	101	-	101	2	-	2	184	- 1	184
Somerville, Stoneham,	$\frac{14}{25}$	-	$\frac{14}{25}$	27 43	_	27 43	84	_	84	125 75	-	125 75
Stow,	106	7	113	94	_	94	2		2	202	7	209
Sudbury,	160	-	160	163	-	163	7 5	-	7	330		330
Tewksbury, Townsend,	117 126	1	$\frac{117}{127}$	131 97	_	131 97	5 -	_	5	253 223	1	253 224
Tyngsborough.	55	_	55	49	-	49	4	-	4	108	_	108
Wakefield,	39 76	1	39 77	168	_	20 168	10 57	1 -	11 57	69 301	1 1	70 302
Waltham, Watertown,	29		29	68	_	68	50	-	50	147	_	147
Wayland,	141	-	141	110	-	110	1	-	1	252	-	252
Westford,	153 112	1	154 112	125 180	_	125 180	11 10	1 -	12 10	2S9 302	2	291 302
Weston,	57	_	57	54	- 1	54	1	-	1	112	-	112
Winchester,	62	-	62	110	-	110	38	1	39	210	1	211
Woburn,	82	-	82	162	-	162	26	-	26	270	-	270
NANTUCKET.	109	-	109	18	-	18	2	-	2	129	-	129
Nantucket,	109	-	109	18	-	13	2	-	2	129	-	129
NORFOLK.	1,911	18	1,929	2,383	1	2,384	500	14	514	4,794	33	4,827
Bellingham,	110	5	115	76	-	76	1	<u>-</u>	_1	187	5	192 194
Braintree, Brookline,	35 47		35 47	142 137	1	142 138	12 160	5 3	17 163	189 344	5 4	348
Canton,	78	-	78	214		214	14	_	14	306	- 1	306
Cohasset,	42	1	43	73	_	73	31	_	11 31	126 303	1	127 303
Dedham,	127 89	_	127 89	145 68	_	145 68	6	_	6	163	_	163
Foxborough,	70	1	71	56	-	56	14	-	14	140	1	141
Franklin,	120 48	_	120 48	108	-	108 46	14	-	14	242 94	_	242 94
Hyde Park,	7		7	35	_	35	29	-	29	71	-	71
Medfield,	78	-	78	30	-	30 87	1 4	- 1	1 5	109 189	1	109 190
Medway, Millis,	98 86	2	98 88	87 44	-	11	i	_	ı	131	2	133
Milton,	62		62	145	- 1	145	47	-	47	254	-	$\frac{254}{215}$
Needham,	81 95	-	81 95	100 51	_	100 51	34	_	34	215 146	_	146
Norwood,	50	_	50	62	! -	62	6	-	6	118	-	118
Quincy,	37	-	37	124	_	124 33	54	- 2	54 8	215 112	3	215 115
Randolph, Sharon,	73 77	1	74 77	33 74	_	74	3	-	3	154		154
Stoughton,	72	1	73	112	-	112	2	-	2	186	1	187
Walpole,	105 46	_	105 46	139 95	_	139 95	27	1	28	244 168	1	244 169
Wellesley,	66		66	129	-	129	14	$\hat{2}$	16	209	2	211
Wrentham,	112	7	119	58	-	58	9	-	9	179	7	186
PLYMOUTH.	2,134	4	2,138	2,230	1	2,231	435	1	436	4,799	6	4,805
Abington,	40	-	40 115	35 79	_	35 79	2 7	-	2 7	201	_	$\frac{77}{201}$
Bridgewater, BROCKTON,	115 143	_	143	127		127	22	1	23	292	1	293
Carver,	60	1	61	47	-	47	71	-	71	178 239	1	179 240
Duxbury,	72 68	_	72 68	164 129	1	165 129	3 6	-	3 6	203	-	203
Halifax,	82	1	83	26	-	26	8	-	8	116	1	117
Hanover,	14	-	14	105	_	105 79	9	-	9 10	128 114		128 114
Hanson,	25 76	_	25 76	79 87	-	87	21	_	21	184	_	184
Hingham			3	9	l _	9	1	_	-	12	_	12
Hingham, Hull,	3	_					_					
	3 53 85	=	53 85	65 119	-	65 119	3 1	-	3	121 205	-	121 205

## PERSONS ENGAGED IN AGRICULTURE — Continued.

Counties, Cities,	1	'ARMER	s	FAR	I LABO	RERS	Отп	e <b>r P</b> er	sons	Λ.	GGREGA	TES
and Towns.	Males	Fe- males	Total	Males	Fe+ males	Total	Males	Fe- males	Total	Males	Fe- males	Total
PLYMOUTH-Con.												
Marshfield,	104 65 300 119 108 76	- 1 -	104 65 301 119 108 76	137 51 116 80 164 21	-	137 51 116 80 161 21	7 4 9 2 9 4	-	7 4 9 2 9	248 120 425 201 281 101	- 1 - -	218 120 426 201 281 101
Rockloster,	132 11 98 43 66 54 88	- - - 1	132 14 98 43 66 54 89	93 26 159 72 116 16 103	-	93 26 159 72 116 16 103	26 4 88 15 3 98 3		26 4 83 15 3 98	251 41 345 130 185 168 194	- - - - - 1	251 -44 -315 -130 -185 -163 -195
SUFFOLK.	196	-	196	574	1	575	750	8	758	1,520	9	1,529
Boston, CHELSEA, Revere, Winthrop,	137 10 23 26	-	137 10 23 26	401 15 153 5	1 - -	402 15 153 5	706 27 16 1	8 -	714 27 16 1	1,244 52 192 32	9	1,253 52 192 32
WORCESTER.	7,486	80	7,506	6,548	2	6,550	407	5	442	14,471	67	14,558
Ashburnham, Allol, Allol, Allol, Auburn, Barre, Berlin, Blackstone, Boylston, Boylston, Boylston, Boylston, Charlton, Clinton, Dana, Douglas, Douglas, Douglas, Dudley, Firchburg, Gardner, Grafton, Hardwick, Harvard, Holden, Hlubbardston, Lancaster, Leicester, Lecominster, Lunenburg, Millbury, Northbridge, Northbridge, Northbridge, Northbridge, Northbridge, Northbridge, Northbridge, Sutton, Princeton, Royalston, Rulland, Shrewsbury, Southbridge, Sturbridge, S	140 115 91 199 183 142 108 135 263 266 187 103 144 83 176 187 179 171 182 107 147 148 94 125 166 167 163 148 146 159 166 167 168 169 168 169 179 179 179 179 179 179 179 179 179 17	1 1 2 2 3 3 4 5 5 6 6 6 6 6 6 6 6 6 6 6 6 6 6 6 6 6	141 115 91 212 119 183 142 108 137 106 167 167 167 169 161 161 162 163 166 167 167 167 168 166 167 167 168 168 169 169 169 161 167 167 168 169 169 169 169 169 169 169 169 169 169	49 49 67 85 166 169 96 1113 123 46 46 117 157 168 126 125 127 179 129 121 121 121 121 121 121 121 121 12		49 67 85 161 50 100 96 111 123 55 46 117 167 168 177 179 181 179 181 182 193 194 195 196 117 119 119 119 119 119 119 119	-3-15-6-11-9-17-14-9-6-6-12-13-9-6-6-5-12-3-9-6-6-12-11-11-1-1-6-5-9-4-3-2-7-2-7-1-12-5-12-13-9-6-6-12-13-9-6-6-12-13-9-6-6-12-13-9-6-6-12-13-9-6-6-12-13-9-6-6-12-13-9-6-6-12-13-9-6-6-12-13-9-6-6-12-13-9-6-6-12-13-9-6-6-12-13-9-6-6-12-13-9-6-6-12-13-9-6-6-12-13-13-13-13-13-13-13-13-13-13-13-13-13-		3   1   5   6   1   1   4   4   2   6   6   1   1   3   6   6   5   1   3   2   5   7   2   1   1   1   1   1   1   6   7   1   4   4   2   7   2   7   1   1   1   1   1   1   1   1   1	189 180 186 186 186 187 189 285 285 285 181 181 224 380 288 288 225 250 250 250 250 260 260 277 205 260 277 205 260 277 205 277 205 277 205 277 205 277 205 277 205 277 205 277 205 277 205 277 205 277 205 277 205 277 205 277 205 277 205 277 205 277 205 277 205 277 205 277 277 277 277 277 277 277 277 277 27	1	1900 1855 176 1875 1890 1895 1890 1895 1895 1895 1895 1895 1895 1895 1895

# PERSONS ENGAGED IN AGRICULTURE — Concluded. $\label{eq:RECAPITULATION} \textbf{RECAPITULATION}.$

THE STA	тг		] ]	FARME	:s	FAR	M LABO	REES	Отн	ER PER	SONS	A	GGREGA	TES
AND COUN			Males	Fe- males	Total	Males	Fe- males	Total	Males	Fe- males	Total	Males	Fe- males	Total
THE ST.	TE.		36,221	305	36,526	35,531	14	35,545	5,505	85	5,590	77,257	101	77,661
Barnstable,			912	1	913	565	_	565	92	1	93	1,569	2	1,571
Berkshire,			3,325	71	3,396	3,090	1	3,091	191	3	194	6,606	75	6,681
Bristol, .			2,788	14	2,802	2,871	-	2,871	343	5	348	6,002	19	6,02
Dukes, .		٠	292	1	293	110	-	110	7	-	7	409	1	410
Zssex.		٠	2,959	19	2,978	3,682	-	3,682	591	30	621	7,232	49	7,28
Franklin, .		٠	3,270	28	3,277	2,262	-	2,262	177	2	$\frac{55}{179}$	5,587	30	5,59
Hampden, . Iampshire,	•	•	2,954 3,112	35	2,982 3,147	2,584	2	$\frac{2,584}{2,442}$	104	1 1	105	5,715	38	5,74
Jiddlesex,	•	٠	4,773	27	4,800	6,174	6	6,180	1,821	15	1,836	12,768	48	12,81
Vantucket.	•	:	109		109	18		18	2	10	2	129	1 40	12,01
Norfolk			1,911	18	1,929	2,383	1	2,384	500	14	514	4,794	33	4.82
Plymouth, .			2,134	4	2,138	2,230	1	2,231	435	1	436	4,799	6	4,80
uffolk, .			193	_	196	574	1	575	750	8	758	1,520	9	1,52
Vorcester,			7,486	80	7,566	6,548	2	6,550	437	5	442	14,471	87	14,55



[ 861 ]



# TOTAL WAGES PAID IN AGRICULTURE.

[For an explanation of this table, see the Analysis.]

COUNTIES, CITIES, AND TOWNS.	Persons paying wages	Total Wages Pald	COUNTIES, CITIES, AND TOWNS.	Persons paying wages	Total Wages Paid
BARNSTABLE.	631	\$90,997	DUKES.	140	\$19,389
Barnstable,	. 157	28,887	Chilmark,	43	3,156
Bourne,	. 27	2,781	Cottage City,	14 28	2,623 4,894
	. 6	575 630	Edgartown,	5	133
	. 39	8,825	Gosnold,	3	1,310
Eastham,	1	220	Tisbury,	47	7,273
Falmouth,	. 22	9,996			
	. 217	24,848 434		0.100	ACC 1 117
Mashpee,	. 5	1,041	ESSEX.	2,162	\$674,117
Adampte,	. 64	2,826	Amesbury,	49	10,152
Sandwich,	. 14 . 12	5,845		156	51,702
Truro,	. 2	1,729 300	Beverly,	113 36	39,083 18,210
Yarmouth,	. 1 60	2,060	Bradford.	78	19,882
,			Danvers,	104	34,465
			Essex,	102	17,826 8,362
BERKSHIRE.	2,208	\$529,443	GLOUCESTER,	61	22,634
		10.040	Groveland	69	5,913
Adams,	. 74	18,042 6,359	Hamilton.	50 61	10,674 15,028
Alford,	. 47	6,957	Haverhill,	139	25,791
Cheshire,		19,206	LAWRENCE,	19	13,206
Adams, Alford, Becket, Cheshire. Clarksburg, Dalton, Egremout, Florida, Great Barrington, Hancock, Ilinsdale, Laneslorough, Lee, Lenox, Monterey, Mount Washington, New Ashford. New Mariborough, North Adams, Otis, Pari	. 45	5,462 15,294	LYNN,	14	4,896
Dallon,	. 54	16,868	Lynnfield,	36	10,505 17,231
Florida,	. 30	7,613	Lynnfield Manchester, Marblehead,	34	16,647
Great Barrington,	. 176	39,632		11	2,652
Hancock,	. 46	8,196 7,512	Merrimac, Methuen, Middleton, Nahant, Newbury, Newburyport.	104 34	24,614 11,136
Lanesborough,	. 46		Middleton, Nahant.	4	3,004
Lee, · · · ·	. 55	29,342	Newbury. Newburyort. North Andover,	166	61,943
Lenox, · · ·	. 80 63		NEWBURYPORT,	106	21,030 39,816
Mount Washington,	. 11	3,221		103	42,721
New Ashford	. 10	1,743	Rockport		8,818
New Marlborough,	177	25,494 12,582	Rowley,	67 21	12,466 18,195
Otis,	77	5,200	SALEM,	35	9,858
Peru,	77 45	3,773	Saugus,	29	16,027
Pittsfield.	. 164		Swampscott,	. 12	5,860 20,537
Sandisfield	10 121 34	14,555	Topsfield,	31	7,156
Savoy, · · ·	. 34	7,090	West Newbury.	71	
Sheffield.	140				
Otts, Peru, Pittsfield. Richmond, Sandisfield, Savoy, Sheffield, Stockbridge, Tyringham, Washington, West Stockbridge,	. 109	10.658			4024 400
Washington,	. 23	2,922	FRANKLIN.	1,582	\$364,488
Washington,	54	3,400	Ashfield,	. 120	20,367
Windsor,	58	5,811	Bernardston,	. 67	24,659
,			15000	61	8,341 13,526
		1	Colrain	. 74	13,326
BRISTOL.	1,832	\$448,390	Conway,	. 73	
		44 800	Deerfield, · · ·	147	
Acushnet,	. 79 156	47.189	Gill.	. 68	20,504
Attleborough,	. 56	11,784	Greenfield,	. 72	31.976
Thumbon costly	. 165	39,068	Hawley,	. 46 52	5.355
Dighton,	. 103		Leverett,	. 52 50	10.282
Easton,	: 66	19,472	Leyden,	.   87	7,381
FALL RIVER,	. 49	16,988	Monroe,	12 75	1,430 15,142
Freetown,	. 46		New Salem.	. 41	4,303
New Bedford	. 36		Northfield,	. 151	21,105
Norton,	. 38	6,914	Orange, · · ·	.   55	
Norton, Raynham, Rehoboth,	55		Kowe,	54	13,449
Rehoboth,	100	3 34.853	Rowe, Shelburne, Shutesbury. Sunderland.	. 12 82 87	1,121
Somerset,	. 123	27,259	Sunderland.	. 52	23,204 6,605
Swansea	. 113	33,736	Warwick,	. 1 21	1,815
TAUNTON,	111		Warwick,	. 63	23,651
AND DESCRIPTION 1	.	10,011			

# TOTAL WAGES PAID IN AGRICULTURE -- Continued.

Towns.	Total	Persons	Counties, Cities, and	Total	Persons	Counties, Cities, and
Agawam, 176 98,481 Natick, 25 blandrord, 143 14,82 Newrox, 76 brimbied, 122 18,762 North Reading, 76 Orth Reading, 776 North Reading, 777 North Reading, 776 North Re	Wages Paid	paying wages		Wages Paid	paying wages	
Blandford,   143				\$457,327	2,077	
Amherst,   121   26,213   Nantucket,   31	\$14,237		Natick,	38,481		
Amherst	47,882		Newton,	14,842		Rrimfield
Amherst	11,649 10,260		Pennerell.	10.624		Chester,
Amherst.   191   25,134   NANTUCKET.   31	12,613		Reading,			Chicopee,
Amherst	22,300		Sherborn,	16,894		Granville,
Amherst.   191   25,134   NANTUCKET.   31	7,868		Shirley,	9,305		Hampden,
Amherst	27,043 8,009		Stoneham	3,830		Horvoke.
Amherst.   191   25,134   NANTUCKET.   31	21,548		Stow.	22,210		Longmeadow
Amherst	22,784		Sudbury,	19,036		Ludlow,
Amherst	42,837	74	Tewksbury,			Monson,
Amherst.   191   25,134   NANTUCKET.   31	15,942 9,843		Townsend,			Palmer
Amherst.   191   25,134   NANTUCKET.   31	6,514		Wakefield			Russell
Amherst	56,950		WALTHAM,	28,573		Southwick,
Amherst.   191   25,134   NANTUCKET.   31	28,639		Watertown,	44,219		SPRINGFIELD,
Amherst	24,435		Wayland,			Tolland,
Amherst.   191   25,134   NANTUCKET.   31	25,482 39,783		Westion			Westfield
Amherst.   191   25,134   NANTUCKET.   31	9,813		Wilmington.			West Springfield
Amherst.   191   25,134   NANTUCKET.   31	43,140		Winchester,			Wilbraham,
Amherst.   191   25,134   NANTUCKET.   31	23,527	71	Woburn,			
Belchertown,	\$10,111	31		\$348,345	1,615	
Chesterfield, 44 8,332   Cummington, 34 5,805   Easthampton, 78 16,954   Easthampton, 78 16,954   Carbinapton, 78 16,954   Carbon, 16 4,234   Braintree, 45 Granby, 62 15,444   Braintree, 45 Granby, 63 15,444   Braintree, 45 Granby, 64 15,449   Braintree, 45 Granby, 64 15,449   Braintree, 45 Granby, 64 15,449   Braintree, 46 16 Granby, 62 16 16 2,401   Braintree, 46 16 16 16 16 16 16 16 16 16 16 16 16 16		0.1	Nautuali t			Amherst,
Williamsburg,   43   8,021   Needham,   52   52   Norfolk,   48   Norwood,   23   Quiney,   31   Randolph,   53   Sharon,   13   Sharon,   13   Sharon,   13   Sharon,   13   Sharon,   13   Sharon,   13   Sharon,   13   Sharon,   13   Sharon,   13   Sharon,   14   Sharon,   15   Sharon,   15   Sharon,   15   Sharon,   16   Sharon,	10,111	31	Nantucket,	8,232		Chesterfield,
Williamsburg,   43   8,061   Needham,   52   52   Norfolk,   48   Norwood,   23   Quiney,   31   Randolph,   53   Staron,   13   Staron,   13   Staron,   13   Staron,   13   Staron,   13   Staron,   13   Staron,   14   Staron,   15   Staron,   15   Staron,   16   Staron,   16   Staron,   16   Staron,   17   Staron,   18   Staron,   18   Staron,   18   Staron,   18   Staron,   18   Staron,   18   Staron,   18   Staron,   18   Staron,   18   Staron,   18   Staron,   18   Staron,   18   Staron,   18   Staron,   18   Staron,   18   Staron,   18   Staron,   18   Staron,   18   Staron,   19   Staron,   10   Staron,				5,805		Cuminington,
Williamsburg,   43   8,061   Needham,   52   52   Norfolk,   48   Norwood,   23   Quiney,   31   Randolph,   53   Staron,   13   Staron,   13   Staron,   13   Staron,   13   Staron,   13   Staron,   13   Staron,   14   Staron,   15   Staron,   15   Staron,   16   Staron,   16   Staron,   16   Staron,   17   Staron,   18   Staron,   18   Staron,   18   Staron,   18   Staron,   18   Staron,   18   Staron,   18   Staron,   18   Staron,   18   Staron,   18   Staron,   18   Staron,   18   Staron,   18   Staron,   18   Staron,   18   Staron,   18   Staron,   18   Staron,   18   Staron,   19   Staron,   10   Staron,	\$452,811	1,200	NORFOLK.	16,954		Easthampton,
Williamsburg,   43   8,021   Needham,   52   52   Norfolk,   48   Norwood,   23   Quiney,   31   Randolph,   53   Sharon,   13   Sharon,   13   Sharon,   13   Sharon,   13   Sharon,   13   Sharon,   13   Sharon,   13   Sharon,   13   Sharon,   13   Sharon,   14   Sharon,   15   Sharon,   15   Sharon,   15   Sharon,   16   Sharon,	8,100	50	Bellingham	9,234		Goshen
Williamsburg,   43   8,061   Needham,   52   52   Norfolk,   48   Norwood,   23   Quiney,   31   Randolph,   53   Staron,   13   Staron,   13   Staron,   13   Staron,   13   Staron,   13   Staron,   13   Staron,   14   Staron,   15   Staron,   15   Staron,   16   Staron,   16   Staron,   16   Staron,   17   Staron,   18   Staron,   18   Staron,   18   Staron,   18   Staron,   18   Staron,   18   Staron,   18   Staron,   18   Staron,   18   Staron,   18   Staron,   18   Staron,   18   Staron,   18   Staron,   18   Staron,   18   Staron,   18   Staron,   18   Staron,   18   Staron,   19   Staron,   10   Staron,	28,155		Prointroo			Granby,
Williamsburg,   43   8,021   Needham,   52   52   Norfolk,   48   Norwood,   23   Quiney,   31   Randolph,   53   Sharon,   13   Sharon,   13   Sharon,   13   Sharon,   13   Sharon,   13   Sharon,   13   Sharon,   13   Sharon,   13   Sharon,   13   Sharon,   14   Sharon,   15   Sharon,   15   Sharon,   15   Sharon,   16   Sharon,	29,530	20	Brookline,	2,401	16	Greenwich,
Williamsburg,   43   8,061   Needham,   52   52   Norfolk,   48   Norwood,   23   Quiney,   31   Randolph,   53   Staron,   13   Staron,   13   Staron,   13   Staron,   13   Staron,   13   Staron,   13   Staron,   14   Staron,   15   Staron,   15   Staron,   16   Staron,   16   Staron,   16   Staron,   17   Staron,   18   Staron,   18   Staron,   18   Staron,   18   Staron,   18   Staron,   18   Staron,   18   Staron,   18   Staron,   18   Staron,   18   Staron,   18   Staron,   18   Staron,   18   Staron,   18   Staron,   18   Staron,   18   Staron,   18   Staron,   18   Staron,   19   Staron,   10   Staron,	15,429		Canton,			Hadley,
Williamsburg,   43   8,021   Needham,   52   52   Norfolk,   48   Norwood,   23   Quiney,   31   Randolph,   53   Sharon,   13   Sharon,   13   Sharon,   13   Sharon,   13   Sharon,   13   Sharon,   13   Sharon,   13   Sharon,   13   Sharon,   13   Sharon,   14   Sharon,   15   Sharon,   15   Sharon,   15   Sharon,   16   Sharon,	20,509 37,722	23	Connsset,			Hattleid,
Williamsburg,   43   8,061   Needham,   52   52   Norfolk,   48   Norwood,   23   Quiney,   31   Randolph,   53   Staron,   13   Staron,   13   Staron,   13   Staron,   13   Staron,   13   Staron,   13   Staron,   14   Staron,   15   Staron,   15   Staron,   16   Staron,   16   Staron,   16   Staron,   17   Staron,   18   Staron,   18   Staron,   18   Staron,   18   Staron,   18   Staron,   18   Staron,   18   Staron,   18   Staron,   18   Staron,   18   Staron,   18   Staron,   18   Staron,   18   Staron,   18   Staron,   18   Staron,   18   Staron,   18   Staron,   18   Staron,   19   Staron,   10   Staron,	17,504		Dover.			Middlefield.
Williamsburg,   43   8,061   Needham,   52   52   Norfolk,   48   Norwood,   23   Quiney,   31   Randolph,   53   Staron,   13   Staron,   13   Staron,   13   Staron,   13   Staron,   13   Staron,   13   Staron,   14   Staron,   15   Staron,   15   Staron,   16   Staron,   16   Staron,   16   Staron,   17   Staron,   18   Staron,   18   Staron,   18   Staron,   18   Staron,   18   Staron,   18   Staron,   18   Staron,   18   Staron,   18   Staron,   18   Staron,   18   Staron,   18   Staron,   18   Staron,   18   Staron,   18   Staron,   18   Staron,   18   Staron,   18   Staron,   19   Staron,   10   Staron,	7,959		Foxborough,		87	NORTHAMPTON,
Williamsburg,   43   8,061   Needham,   52   52   Norfolk,   48   Norwood,   23   Quiney,   31   Randolph,   53   Staron,   13   Staron,   13   Staron,   13   Staron,   13   Staron,   13   Staron,   13   Staron,   14   Staron,   15   Staron,   15   Staron,   16   Staron,   16   Staron,   16   Staron,   17   Staron,   18   Staron,   18   Staron,   18   Staron,   18   Staron,   18   Staron,   18   Staron,   18   Staron,   18   Staron,   18   Staron,   18   Staron,   18   Staron,   18   Staron,   18   Staron,   18   Staron,   18   Staron,   18   Staron,   18   Staron,   18   Staron,   19   Staron,   10   Staron,	31,094		Franklin,			Pelham,
Williamsburg,   43   8,021   Needham,   52   52   Norfolk,   48   Norwood,   23   Quiney,   31   Randolph,   53   Sharon,   13   Sharon,   13   Sharon,   13   Sharon,   13   Sharon,   13   Sharon,   13   Sharon,   13   Sharon,   13   Sharon,   13   Sharon,   14   Sharon,   15   Sharon,   15   Sharon,   15   Sharon,   16   Sharon,	4,423		Holbrook,			Plainfield,
Williamsburg,   43   8,061   Needham,   52   52   Norfolk,   48   Norwood,   23   Quiney,   31   Randolph,   53   Staron,   13   Staron,   13   Staron,   13   Staron,   13   Staron,   13   Staron,   13   Staron,   14   Staron,   15   Staron,   15   Staron,   16   Staron,   16   Staron,   16   Staron,   17   Staron,   18   Staron,   18   Staron,   18   Staron,   18   Staron,   18   Staron,   18   Staron,   18   Staron,   18   Staron,   18   Staron,   18   Staron,   18   Staron,   18   Staron,   18   Staron,   18   Staron,   18   Staron,   18   Staron,   18   Staron,   18   Staron,   19   Staron,   10   Staron,	4,634 8,214		Modfald			Southampton
Williamsburg,   43   8,021   Needham,   52   52   Norfolk,   48   Norwood,   23   Quiney,   31   Randolph,   53   Sharon,   13   Sharon,   13   Sharon,   13   Sharon,   13   Sharon,   13   Sharon,   13   Sharon,   13   Sharon,   13   Sharon,   13   Sharon,   14   Sharon,   15   Sharon,   15   Sharon,   15   Sharon,   16   Sharon,	9,009		Medway.			South Hadley.
Williamsburg,   43   8,021   Needham,   52   52   Norfolk,   48   Norwood,   23   Quiney,   31   Randolph,   53   Sharon,   13   Sharon,   13   Sharon,   13   Sharon,   13   Sharon,   13   Sharon,   13   Sharon,   13   Sharon,   13   Sharon,   13   Sharon,   14   Sharon,   15   Sharon,   15   Sharon,   15   Sharon,   16   Sharon,	8,698	30	Millie,	20,703	141	Ware,
15   3,714   3,715   3,714   3,715   3,714   3,715	22,403		Milton,	9,826		Westhampton,
Ayel,   15   3,714   Ayel,   155   Belmont,   155   Belmont,   154   87,824   Belmont,   154   87,824   Bullerica,   65   27,772   PLYMOUTII.   1,219   Boxborough,   39   9,991   Burlington,   54   17,702   Abington,   56   CAMBRINGE,   14   23,792   Bridgewater,   85   Carlisle,   58   14,331   Brockton,   48   Chelmsford,   70   18,988   Carver,   29   Concord,   111   69,993   Duxbury,   49   Dracent,   72   44,189   East Bridgewater,   50   Dunstable,   43   9,413   Halifax,   13   Everett,   27   11,646   Hanover,   27   Framingham,   16   62,976   Hanson,   102   Groton,   79   30,547   Hingham,   29   Holliston,   38   9,448   Hull,   3   Hopkinton,   104   12,802   Kingston,   44   Hudson,   43   13,998   Lakeville,   51   Lexington,   115   98,503   Marsinichl,   80   Littleton,   85   28,909   Mattapoisett,   49	26,243 8,427		Needham,			Williamsburg,
Ayel,   15   3,714   Ayel,   155   Belmont,   155   Belmont,   154   87,824   Belmont,   154   87,824   Bullerica,   65   27,772   PLYMOUTII.   1,219   Boxborough,   39   9,991   Burlington,   54   17,702   Abington,   56   CAMBRINGE,   14   23,792   Bridgewater,   85   Carlisle,   58   14,331   Brockton,   48   Chelmsford,   70   18,988   Carver,   29   Concord,   111   69,993   Duxbury,   49   Dracent,   72   44,189   East Bridgewater,   50   Dunstable,   43   9,413   Halifax,   13   Everett,   27   11,646   Hanover,   27   Framingham,   16   62,976   Hanson,   102   Groton,   79   30,547   Hingham,   29   Holliston,   38   9,448   Hull,   3   Hopkinton,   104   12,802   Kingston,   44   Hudson,   43   13,998   Lakeville,   51   Lexington,   115   98,503   Marsinichl,   80   Littleton,   85   28,909   Mattapoisett,   49	13,129		Norwood.	10,200	94	Worthington,
15   3,714   3,715   3,714   3,715   3,714   3,715	23,031		Quiney,			
15   3,714   3,715   3,714   3,715   3,714   3,715	10,906		Randolph,	\$1,485,530	3,345	MIDDLESEX.
15   3,714   3,715   3,714   3,715   3,714   3,715	6,434		Sharon,	B - F00	7.00	A - 4 - 11
15   3,714   3,715   3,714   3,715   3,714   3,715	9,067 10,810		Stoughton,			
15   3,714   3,715   3,714   3,715   3,714   3,715	38,118		Wellesley.			
15   3,714   16   17   18   18   18   18   18   18   18	25,785	60	Weymouth,	6,923	52	Ashland,
Concord,   111   0.9293   Dikkhiry,   450	26,578	153	Wrentham,	3,714		Ayer,
Concord,   111   0.9293   Dikkhiry,   450						Bedrord,
Concord,   111   0.9293   Dikkhiry,   450	\$315,919	1,219	PLYMOUTH.	27.772		Billerica.
111   0.935   Phiblity   49   14   150   16   16   16   16   16   16   16   1	1			9,991	39	Boxborough,
Concord,   111   0.9293   Dikkhiry,   450	9,647		Abington,	17,702	54	Burlington,
111   0.935   Phiblity   49   14   150   16   16   16   16   16   16   16   1	18,491		Bridgewater,			CAMBRIDGE,
111   0.935   Phiblity   49   14   150   16   16   16   16   16   16   16   1	18,443 20,968		Carver.	14,331		Chelmsford
Dracut,         72         44/189         East Bridgewater,         50           Dunstable,         43         9,413         Halifax,         13           Everett.         27         11,646         Hanover,         27           Framingham,         116         62,076         Hanson,         102           Groton,         79         30,547         Hingham,         29           Holliston,         38         9,418         Hull,         3           Hopkinton,         101         12,802         Kingston,         44           Hudson,         43         13,992         Lakeville,         51           Lexington,         115         98,593         Marion,         10           Lincoln,         86         33,178         Marshifeld,         80           Littleton,         85         28,909         Mattapoisett,         49	28,511					Concord.
Dunstable,     43     9,413     Halifax,     13       Everett,     27     11,643     Hanover,     27       Framingham,     116     62,076     Hanson,     102       Groton,     79     30,547     Hingham,     29       Holliston,     38     9,448     Hull,     3       Hopkinton,     101     12,802     Kingston,     44       Hudson,     43     13,996     Lakeville,     51       Lexington,     115     98,593     Marion,     10       Lincoln,     86     33,178     Marshifeld,     80       Littleton,     85     28,969     Mattapoisett,     49	9,527	50	East Bridgewater,	44,189	72	
Framingham,         116         62,976         Hanson,         102           Groton,         79         30,547         Hingham,         29           Holliston,         38         9,418         Hull,         3           Hopkinton,         101         12,802         Kingston,         44           Hudson,         43         13,993         Lakeville,         51           Lexington,         115         98,593         Marion,         10           Lincoln,         86         33,178         Marshifeld,         80           Littleton,         85         28,969         Mattapoisett,         49	2,113					Dunstable,
Groton,         79         30,547         Ilingham,         29           Holliston,         38         9,448         Ilull,         3           Hopkinton,         191         12,802         Kingston,         44           Hudson,         43         13,996         Lakeville,         51           Lexington,         115         98,503         Marion,         10           Lincoln,         86         38,178         Marshifeld,         80           Littleton,         85         28,969         Mattapoisett,         49	9,381 6,508					
Holliston,	13,129			02,076 20 547		
Hopkinton,	1,055	3				
Lexington         115         98,593         Marion         10           Lincoln         86         38,178         Marshield         80           Littleton         85         28,999         Mattapoiset         49	15,975	44	Kingston,	12,802	101	Hopkinton,
Lincoln,	12,171					
Littleton,	1,825 22,932					
	6,571					
	27,034	98	Middleborough,	41,725	59	LOWELL,
Malden,	2,829		Pembroke,	7.041	12	Malden,
Marlborough,	11,243		Plymouth,			
Maynard,	5,744 10,927			26.24.5		
Metrose,	5,293					
	· ′			. ,,		•

#### TOTAL WAGES PAID IN AGRICULTURE—Concluded.

COUNTIES, CITIES, AND TOWNS.	Persons paying wages	Total Wages Paid	Countils, Citils, and Towns,	Persons paying wages	Total Wages Paid	
PLYMOUTH - Con.			WORCESTER + Con.			
Scituate,	. 37	\$10,202	Hubbardston,	6.1	\$10,555	
South Abington,		9,692	Lancaster,	1 55	26,476	
	60	12,361	Leicester.	79	21,139	
	29	0.704	Leominster,	158	54,216	
	1 ES	19,613	Lunenburg,		15,298	
	-	1	Mendon,		17,7193	
	1		Milford,	61	9,542	
			3.12.00	56	18,929	
SUFFOLK.	139	\$156,519	New Braintree,	70		
	1			53	15,407	
BOSTON,	100	115,574			16,068	
	. 4	2,826	Northbridge,	21	5,652	
levere,	. 21	31.801	North Brookfield,		14,693	
	. 14	3,315	Oakham,		7,765	
		1	Oxtord,	105	15,521	
			Paxton,	29	5,122	
*** . *			Petersham,	115	18,622	
WORCESTER.	4,763	\$1,036,566	Phillipston,	205	4,5086	
			Princeton	76	25,129	
Ashburnham,		7,567	Royalston,	55	\$6,536	
	. 59	11,129	Rutland,	66	63/82	
Auburn,	56	19,678	Shrewsbury,	14.3	21,598	
Barre,	176	29,795	Southborough,	109	02,675	
	53	10,688	Southbridge,	42	14,060	
Blackstone,	. 70	13,955	Spencer,	157	20,800	
Bolton,	7.4	25,593	Sterling	122		
Boylston,	46	13.548	Sturbaidge,	59	5,950	
Brookfield,	. 88	24,357	Sutton,	68	17,923	
liarlton,		15,473	Templeton,	77	9.428	
	11	2,644	Upton,	0.5	19,774	
Dana,	. ŝi	4,147	Uxbridge,	200	21397	
Fouglas,	21	4.874	Warren,	63	13,539	
1. 11		12,544	312.1	23	9,298	
		35,848	717 .1	70	9,298 27,658	
1 1		14,671	337 . 33 3 .	51		
		23,799		50 50	10,826	
					10,687	
		29,857	Westminster,	120	17,700	
	121	21,285	Winchendon,	86	10,089	
Jolden,	74	12,644	Worcester,	226	08,600	

#### RECAPITULATION.

THE STATE, AND COUNTIES.												Persons paying wages	Total Wages Paic			
	THE STATE.											22,944	\$6,390,255			
Barnstable,															631	90,997
Berkshire,															2,208	529,440
													-		1,832	448,390
)ukes, .															140	19,089
															2.152	674.117
															1.582	10 4,488
lampden,															2,077	457,027
lampshire,															1,615	0.18,847
Hiddlesex,															8,045	1,485,530
Santucket,													-		331	10,111
Norfolk,															1.200	452,811
'lymouth,															1,219	815,949
luffolk,															139	156,519
Vorcester,															4,763	1,000,866



# FERTILIZERS.

## FERTILIZERS.

					PURCHASED		Сомр	OUNDED ON F	ARMS
Counties, Citi	ES, AND	Tow	/Ns.	Number of Persons making return	Pounds	Value	Number of Persons making return	Pounds	Value
BARNS	STABL	E.		161	244,370	\$5,047	1	6,500	828)
Barnstable,				. 65	167,020	1,910	1	1,4(0)	182
Bonrne, Chatha <b>m</b> ,	•	•		4	20,650 2,400	363 55	- 1	_	_
Dennis,	. :		:	. 5	3,500	72			_
Eastham,				. 3	9,000	192	- 1	-	-
Faimouth,				. 44	45,100	1,255	2	4,100	58
Harwich Orleans	•	•	•	1 4	1,000	23	-	_	_
Provincetown, .		:		. 1	1,200	24	_	-	-
Sandwich,				. 25	21,450	430	-	- 1	-
Truro, Yarmouth,	:	:	:	. 8	15,500 <b>14,</b> 000	389 330	1 -	1,000	4-)
DUDI	SHIRE			1.180		201 550	50	161.611	51 (4)7
	SHIRE	••			1,729,497	\$34,589		191,041	\$1,095
Adams, Alford,	•	•	:	. 52 . 12	47,400 1,175	578 933	1	2,000	49
Becket	:	:		. 8	3,490	233 76			-
Che-hire,				. 1 52	45,449	910	1	2,000	10
Chrksburg, Daiton		•	•	. 16 . 34	19,650	358 687	-	_	_
Egremont,	. :	:		. 34	87,122 35,600	553		_	_
Fhorida,					31.506	634	1	1,600	15
Great Barrington,				. 82	153,049	2,239	5	34,400	143
Hancock, Hin-dule,	•	•	•	\$2 27 37	\$4,650 2,570	632 497	_	_	_
Lanesborough, .	:	:		45	68,120	1,940	_		_
Lee,				34	31,250	582	_	-	-
Lenox, Montercy,	•	٠		$\frac{70}{29}$	156,250	5,262 292	13	23,541	436
Mount Washingto	n. :	:	:	5	15.700 6,450	185	2	_ !	_
New Ashford,				. 8	5,400	133	- 1	_	_
New Mariborough				. \$2 20	62,055	1,160	9	12,700	47
North Adams, . Otis,		•		20 15	24,400 4,900	436 94	Į (	I :	-
Perú				13	7,200	136	_	~ '	-
Pittsfield,				. 115	407,158	6,440	10	46,50a	164
Richmond, Sandisfield,	•	•	•	. 40	69,857 25,053	1,496 411	1	2,000	20
Savov,	. :	:	:	14	5,500	110	- 1	_,,,,,,	
Savoy, Shettield,				. 54	\$0,106	1,316	9	66,900	220
Stockbridge, .		•		19	82,085	511	-	- 1	-
Tyringham, Washington, .	•	•	•	25	19,750 2,000	364 59	-	_ '	-
West Stockbridge.	, :	· ·		. 22	19,000	308		-	_
Williamstown, . Windsor,	•	•		. 83 39	192,050 20,482	2,583 424	-	-	-
		•	•						
	STOL.			1,788	3,964,555	\$68,046	32	207,616	\$2,794
Acushnet,				. 72	180,050	8,554	2	3,600 2,500	89 320
Attleborough Berkley,		:		. 84 81	135,196 138,429	2,242	2	2,000 6,128	145
Dartmouth,				174	307,630	5,545	3	100,5.00	925
Dighton,		٠		. 148	429,804	6,543	1	5,000	7.4
Easton, Fairhaven,	•	•		60 59	\$5,953 107,500	1,985 2,157	1	3,000	30
FALL RIVER.	:	:		38	104,250	1,465	-	5,500	-
Freetown,				. 45	98,900	1,372	-	_ :	
Maustield, New Hebrord, .	•	•		42 23	50,758	947	2 3	10,600	140 360
New Bedford, . Norton	. :	:		$\begin{array}{c c} & 23 \\ 31 \end{array}$	56,900 46,533	1,014 849	3 -	25,000	- 000
Raynham	:			. 38	105,950	1,582	1	200	10
Rehoboth,				. 196	322,334	4,595	1	500	5
Seekonk,	•	•	•	117	274,902	5,394	2 1	8,400 2,000	95 30
		•	•	96	348,500 715,161	5,884 12,330	8	39,988	590
Somerset, Swansea,	_								
Somerset, Swansea, Taunton, Westport,	:	÷		92 187	92,800 362,975	1,979 5,643	ī	200	2

## FERTILIZERS — Continued.

		Purchased		Сомр	OUNDED ON F	ARMS
COUNTIES, CITIES, AND TOWNS.	Number of Persons making return	Pounds	Value	Number of Persons making return	Pounds	Value
DUKES.	55	45,875	\$916	1	12,000	\$18
Chilmark,		4,750	103	-	-	-
Cottage City,		$\frac{6,605}{21,700}$	100 457	-	-	_
Gay Head,	28	200 12,120	4 252	1	12,000	18
ESSEX.	1,593	2,888,715	\$50,312	52	<b>424,</b> 300	\$2,548
Amesbury,		\$2,930 <b>1</b> 28,590	1,515 2,778	- 4	7,100	181
Andover,	61	135,200	2,427	6	161,000	695
Boxford,		28,550	1,170	2	8,000	24
Bradford,		36,050 155,827	707 3,249	1 1	$\frac{45,000}{2,000}$	60 39
Essex,		. 53,950	994	7	19,000	248
Georgetown,	84	66,800	1,665	2	350	7
GLOUCESTER	32 66	30,500 53,053	616 1,054	1	2,000	30
Hamilton,		52,600	1,139	2	7,000	50
HAVERHILL,	55	65,951	1,314	2	1,500	38
Ipswich,		255,100	3,849	5	11,500	106
Lawrence,		146,100 20,975	604 398			-
Lynnfield,		36,503	729	1 1	1,000	10
Manchester,		61,833	1,168	-	-	-
Marblehead,	24 19	$\frac{45,300}{27,200}$	912 464	1 1	1,000 6,000	20 150
Methuen.		144,472	2,946	4	7,750	110
Middleton,	19	148,350	2,893	2	96,500	328
Newbury,		193,050 $45,750$	3,530 841	2 -	44,000	305
Newburyport,	1 1	216,550	1.939		- 1	-
Peabody,	79	155,300	2,710	2	3,500	35
Rockport,		24,800	545 1,075	-	-	_
Rowley,		56,256 22,000	1,070	ï	400	8
Salisbury, .	47	74,750	1,433	2	2,200	41
Saugus,	11	9,125	173	1 1	1,000	20
Swampscott,	3 22	33,000 134,000	123 2,139	-	_	_
Wenham,	35	62,900	1,193	1	1,000	10
West Newbury,	54	85,600	1,546	1	200	50
FRANKLIN.	1,791	3,086,355	\$60,404	28	57,640	\$896
Ashfield,		78,661 72,980	1,664 1,961	- 3	7,540	110
Bernardston,	63	49,697	1,004	-	7,040	-
Charlemont,		55,650	2,115	2	2,500	50
Colrain,	108 89	94,815 174,776	1,762 3,050	1	6,000	30
Conway,	200	1,242,440	13,390	2	7,000	105
Erving,	. 16	13,350	233	-		-
Gill,	23 74	24,000 150,950	466 11,883	1 -	1,000	25
Greenfield,	59	36,984	693	- 1	_ :	_
Heath,	96	49,150	964	2	1,800	35
Leverett,	79	105,980	2,027	- 2	900	24
Leyden,	51	42,400 1,450	866 39	2	-	24
Montague,	64	72,217	1,551	3	7,200	76
New Salem,	75	59,850	859	1	2,700	40
	81 39	59,150 23,035	2,419 872	2	300	3
D.	42	26,650	389	2	800	7
Shelburne,	. 56	75,750	1,478	2	800	15
	51 92	16,225 $240,060$	328 4,525	3	14,600	296
TTT 1 1	76	86,050	1,664	2	4,500	80
717 7 77	29 90	13,685 $220,400$	343 3,859	-	_	=
HAMPDEN.	1,364	2,003,046	\$36,359	62	618,288	<b>\$2,</b> 973
A	152	388,449	7,423	2	2,500	40
Agawam,		45,715	903	1	1,000	20
	715	86,635	1,718	4	1,650	30
Brimfield,						
CD .	57 79	47,025 187,13 <b>7</b>	730 3,153	1 11	$\frac{200}{2,265}$	4 216

## 

			PURCHASED		Сомр	OUNDED ON F	ABMS
COUNTIES, CITIES, AND TOWNS	·.	Number of Persons making return	Pounds	Value	Number of Persons making return	Pounds	Value
HAMPDEN - Con.							
Granville, Hampden, Holland, Holland, Holland, Holland, Holland, Holland, Holland, Holland, Monson, Monson, Montgomery, Palmer, Russell, Southwick, Spiting Field Tolland, Wales, Westfield, West Springfield, Wilbraham,		63 36 20 47 36 36 39 47 36 36 32 89 81 17 14 152 50	31,738 48,700 19,477 65,700 66,760 30,6-6 98,323 13,500 124,805 124,805 157,550 127,788 231,185 164,550 82,420	\$611 780 384 1,088 1,259 502 1,921 207 1,191 220 2,841 2,587 139 316 4,540 2,736 1,991	1 2 4 3 2 4 4 2 2 7 3 - 5 7 2	500) 5,000 5,000 5,000 32,173 11,500 3,100 4,600 2,7500 260,000 1,5000 268,000 3,100	\$5 12 50 359 310 31 82 - - - - - - - - - - - - - - - - - -
HAMPSHIRE.		1,601	3,741,232	\$63,743	37	279,924	\$3,463
Amherst, Belchertown, Chesterfield, Cummington, Easthampton, Easthampton, Enfield, Joshen, Jranby, Greenwich, Iadley, Iatheld, Iuntington, Iddleield, NORTHAMPTON, Ielbam, Ilainfield, Prescott, Southampton, South Iladley, Ware, Westhampton, Williamsburg, Worthington,		168 178 48 55 67 51 30 55 41 200 116 54 25 79 43 37 48 57 68 30 62 30 59	298,156 158,724 28,340 35,732 160,468 48,230 18,925 102,750 29,350 832,826 1,111,164 28,700 18,735 307,834 38,500 130,650 130,650 148,850 42,670 33,550 42,670 33,550 43,550 31,550 44,875 32,550 31,754	5,554 2,186 463 483 3,157 986 383 2,073 590 14,027 16,527 504 352 5,186 754 640 688 2,466 3,702 582 1,062 642 666	3 1 1 - - 1 7 17 13 3 - 1 - 1 2 2 1 1 1 2 2	5,600 800 	51 7 120 1,388 1,200 14 20 - 20 535 6 10 4 35
MIDDLESEX.		2,553	4,486,561	\$85,326	75	493,250	\$5,744
Acton, Arlington, Arlington, Arlington, Arlington, Arlington, Ashby, Ashland, Ayer, Bedford, Belmont, Billerica, Boxborough, Burlington, EAMBRIDGE, Barlisle, Belmsford, Doneord, Dracut, Dunstable, Everett, Framingham, Froton, Holliston, Lopkinton, Hudson, Lexington, Littleton, Lowell, MALDEN, Marlborough, Maynard, Medrose, Natick, Natick, Natick,		89 25 102 35 28 27 24 43 42 45 4 18 20 53 31 107 46 42 65 58 83 82 108 108 109 109 109 109 109 109 109 109 109 109	156,150 82,900 82,900 126,190 69,850 23,910 55,100 50,350 86,996 44,995 74,100 3,300 22,700 88,900 288,100 288,100 134,580 31,982 39,900 178,600 174,568 48,200 75,400 98,750 98,750 98,750 88,100 140,250 14,755 22,900 14,755 22,900 118,150	2,806 2,086 2,086 2,337 1,328 1,128 1,044 1,421 822 1,594 77 433 1,689 5,440 2,984 4,99 674 3,619 3,101 3,101 3,101 1,119 8,40 2,508 1,790 1,106 2,914 253 472 2,914 253 472 2,293	1	4,000  43,600  1,500  400   67,500  20,650  1,000  3,500  103,500  12,000  1,000  8,000  1,000  8,000  1,000	80 797 703 4 215 619 3 80 964 12 438 120 20 70 120 29 140  140  475 8

## FERTILIZERS — Continued.

		Purchased		Сомре	OUNDED ON 1	ARMS
Counties, Cities, and Towns.	Number of Persons making return	Pounds	Value	Number of Persons making return	Pounds	Value
MIDDLESEX - Con.						
Pepperell,	54 52	52,550 50,400	\$1,127 999	1	2,000	\$37
Sherborn,	6.1 63	95,750 55,300	2,100 1,008	1	500	9
Somerville,	5	21,300	423	-	-	-
Stoneham,	12 57	45,100 95,886	$\frac{905}{1,878}$	3	9,000	92
Sudbury,	112 63	243,150 145,400	4,173 2,547	3 2	14,000 1,700	270 34
Townsend,	70	54,877	2,146	3	8,300	125
Tyngsborough,	27 30	$\frac{26,910}{27,050}$	509 526	-	-	_
Walthau,	23 8	49,250 23,400	966 515	-	~	-
Wayland	55 128	140,740	2,480	1	53,500	735
Weston,	64	176,207 418,750	$\frac{3.010}{2,270}$	2	1,700	35 -
Wilmington,	56 37	82,975 252,395	$\frac{665}{2,417}$	_	-	_
Woburn,	51	141,100	2,790	-	-	-
NANTUCKET.	9	11,800	\$263	-	-	-
Nantucket,	9	11,800	266	-	-	-
NORFOLK.	836	1,670,454	\$31,727	22	85,650	\$1,191
Bellingham,	75	123,555	2,533	1	3,000	20
Braintree,	11	19,100 10,000	319 200	1 1	2,000 5,000	30 72
Canton,	12 15	5,050 16,250	109 309	1 2	4,000 7,800	61 <b>1</b> 56
Dedham,	35	74,550	1,597	-	-	-
Dover,	48 45	91,594 55,530	1,592 1,113	1 -	10,000	169
Franklin,	76 5	237,501 4,500	4,086	3	26,000	480
Ivde Park	2	3,000	64	-		-
Medfield,	22 47	39,540 + 102,350	607 1,859	2 -	3,400	50
Millis,	27 20	69,787 49,250	1,205 963	1	3,000	25
Needham,	35	58,200	1,156	_	-	
Norfola,	45 26	112,600 47,100	1,991	4 -	1,750	28
Quincy	10 22	23,100 19,700	430 366	-	-	- - -
haron,	19	49,000	1,039		-	_
Stoughton,	40	60,000 86,495	1.257 1,600	1	5(10)	10
Wellesley,	33 11	104,700 41,525	1,937 814	2	3,700 14,000	12 56
Wrentham,	112	166,447	3,517	i	1,500	28
PLYMOUTH.	838	1,490,578	\$29,185	32	\$1,650	\$1,321
Abington	82	51,145	921	2	600 200	
Bridgewater,	80 87	146,157 64,000	2,500 1,336	1 4	4,000	$\frac{4}{120}$
'arver	35 35	24,050 33,550	514 668	1 1	2,000 2,250	• 50 15
East Bridgewater,	28	28,300	568   1,787	-		-
Ialifax,	65 20	77,450 43,650	807		-	-
Hanson,	45 17	30,801 132,950	577 2,773	2	2,200	50
Ituli,	1	\$10 32,750	18	$\frac{2}{1}$	1,000	10
Kingston,	45 34	\$1,400	658 1,697	$\frac{1}{2}$	1,400	28
Marion,	12 52	13,100 117,100	232 2,360	$\frac{2}{4}$ ,	4,600	47
Mattapoisett,	20 41	000,600	697	1	24,000 1,000	430 15
Pembroke,	12	83,250 10,100	1,695 186	-		-
Plymouth,	20 51	31,100 30,675	681 518	1 -	1,500 -	38
Rochester,	26	79,400	1,393 25	-	-	-
Rockland,	42	1,200 99,500	2,075	1	4,000	10

## FERTILIZERS.

## FERTILIZERS -- Continued.

		PURCHASED		Сомі	ounded on I	VRM3
Counties, Cities, and Towns.	Number of Persons making return	Pounds .	Value	Number of Persons making return	Pounds	Value
PLYMOUTH - Con.				1		
Wareham,	. 26 21 . 15	31,200 41,400 10,900	\$622 792 266	2 -	7,000	\$105 - -
West Bridgewater,	. 25	154,720	2,779	9	25,900	412
SUFFOLK.	24	58,225	\$1,049	-	-	-
	. 12 . 9 . 3	14,125 37,500 1,600	207 727 25	-	- -	-
WORCESTER.	4,385	5,651,218	\$109,271	146	1,417,725	\$4,973
Auburn, Barre, Berlin, Blackstone, Bolton, Boylston, Boylston, Brookfield, harfton,	71 94 94 12 95 110 104 95 110 94 61 41 130 81 72 74 45 76 120 76 82 58 102 58	\$4,365 51,910 91,150 113,100 94,850 103,225 144,768 50,849 110,500 26,050 26,050 173,400 144,415 16,850 149,110 121,150 53,350 149,110 121,150 53,350 197,560 91,760 107,500 63,327 97,545 91,155 87,550 97,030 124,700 124,700 124,700 125,850 147,850 147,850 147,850 147,850 147,850 147,850 147,850 147,850 147,850 147,850 163,327 17,535 181,920 184,700 194,700	1.759 1.067 2.069 2.143 1.966 2.144 2.767 2.114 2.767 1.07 2.783 1.102 1.07 1.07 1.07 1.07 1.07 1.07 1.07 1.07	1 1 6 4 2 1 3 1 3 3 3 3 3 1 1 1 3 3 1 1 4 1 2 3 1 3 1 1 1 3 1 1 4 1 2 1 1 4 4 1 3 2 2 2 3 3 1 1 1 3 1 1 4 1 1 2 1 1 4 4 1 3 2 2 2 3 3 1 3 1 1 1 3 1 1 1 1 1 1 1	2,000 2,000 2,000 2,000 9,540 92,800 4,000 4,000 1,000 4,201 2,200 1,000 14,500 2,000 1,000 10,200 8,000 5,500 2,000 10,200 8,000 10,200 8,000 10,200 8,000 10,200	8 450 250 250 250 250 250 250 250 250 250 2

# FERTILIZERS — Concluded. RECAPITULATION.

								PURCHASED		Сомр	OUNDED ON F	ARMS
THE STATE, AND COUNTIES.					es.		Number of Persons making return	Pounds	Value	Number of Persons making return	Pounds	Value
	тш	e st	ATI	E.			18,123	31,067,606	\$576,540	541	3,875,584	\$27,296
Barnstable, Berkshire, Bristol,	:	:	:	:	:	:	161 1,180 1,733 55	$244,370 \ 1,729,497 \ 3,964,885 \ 45,375$	5,047 34,889 68,046 916	4 50 32	$\begin{array}{c} 6,500 \\ 191,041 \\ 207,616 \\ 12,000 \end{array}$	280 1,095 2,794 18
Dukes, . Essex, . Franklin, Hampden,		:	:	:	:	:	1,593 1,791 1,364	2,888,715 3,086,355 2,003,046	50,312 60,404 36,359	52 28 62	424,300 57,640 618,283	2,548 896 2,973
Hampshire, Middlesex, Nantucket,	:		:	•	:	:	1,601 2,553 9	3,741,232 $4,486,561$ $11,800$	63,743 85,326 266	37 75 -	279,924 493,250	3,463 5,744
Plymouth,		:	:	:	:	:	836 838 24 4,385	1,670,454 $1,490,878$ $53,225$ $5,651,213$	31,727 29,185 1,049 109,271	22 32 - 146	85,650 81,650 - 1,417,725	1,191 1,321 - 4,973



[The figures given in this "Forestry" table relate only to woodland belonging to farms.]

1	Counties, Citie	s. T	'owxs	, AN	D		15		1	REES AT TIME	
	Kinds of						Years and Under	20 Years	25 Years	30 Years	35 Years
	BARNS	Г.Л І	BLE.								
1	Barnstable,						3	12	41	47	14
	Oak,	•	-	٠	•	•	2 1	4 8	23 18	24 23	6 8
ı	Pine, Bourne,	:	:	:	:	•	3	-	15		1
i	Oak,						3 2	-	õ		1
1	l'ine,	٠	•	٠	٠	•	1	-	2	1	- 6
1	Brewster,	•	•	•	:	•		_	_	-	-
1	Pine,	·					-	-		1	6
	Chatham,	•	•	•	•	•	-	_	$\frac{2}{2}$	-	1
	Beech and birch, Pine,	٠	•	•	•		=	-	2	-	1
	Dennis,	:	:	:	:	:	- 1	1	-	_	-
	Oak,						-	-	-	-	~
	Pine, Eastham,	٠	•	•	•	:		1	1	-	-
	Oak,	:	:	:	:	:	=	î	-	_	_
	Pine,	•						_	1	-	-
	Falmouth	٠		•		•	1 1	46 23	17	68	-
	Oak, Pine,	•	•	•	•	•	1 -	23 23	10 7	35 33	_
	Harwich,	:	:	:	Ċ		-		- 1	- :	_
	P:ne,				٠	•		-	- 1	-	_
	Mashpee,	٠	•	٠	•	:	1 _	11 6	4 2	4 2	_
	Pine,	:	:	•	:	·	1	5	2	2	_
	Orleans,							-	26	59	-
	Maple,			٠	٠	٠	-	-	5	11	-
	Oak, Pine,	٠	•	•	•	:		-	21	11 48	_
	Provincetown,* .	:	÷	÷	÷	·	-	-	- 1	-	- - - -
	Sandwich,						2	5 3	73	5	-
ļ	Oak, Pine,	•	•	٠	٠	•	1	3 2	37 36	5	
	All other kinds,	:	÷	:		÷	1	_	-		_
	Truro,						2	2	1	1	-
1	Oak, Pine,	•	•	٠	٠	:	1 -	2	ī	1	_
	All other kinds.	:	:	:	:	:	1	= =	-	_	-
	Wellfleet						2	5	5	5	1
	Pine, Yarmouth,		•	•	٠	•	2 2	5	5 1	5 1	$\frac{1}{2}$
	Beech and birch,	•	•	•	•	·	_	-	1	- 1	-
	Pine	÷	·	·	·		-	-	_	1	2
	BERKS	1111	RE.							}	
1	Adams,						21	13	8	6	-
	Beech and birch,			•			8	8	4	4	-
	Chestnut,	٠	•	•	•		7	4	4	2	_
	Maple, Oak,	:	:	:	:	:	í	-	-	=	_
	All other kinds,						1 5	1	- 1	- 1	-
	Alford,	٠				٠	1	2	3	2	-
	Beech and birch, Chestnut,		•	•	•	•	1	1	2	1	_
	Maple,	:	:	:	:	÷	_	-	- 1	-	_
	Oak,						-	-	1	-	-
	Pine,	٠		٠	•	:		1	_ i	1	-
	Becket,	:	:	:	:	:	3	9	25	22	4
	Beech and birch,						_	9	15	16	3
	Maple,	٠		٠		•	3	-	4	3	1
	All other kinds, Cheshire,	•	•	•	:	•	3	33	6 59	3 13	3
1	Beech and birch,	÷	÷	:	·	÷	1	12	20	5	1
	Maple,						1	11	20	4	1
1	All other kinds,	•	•	•	•	•	1	10	19	4	1

[The figures given in this "Forestry" table relate only to woodland belonging to farms.]

40 ears	45 Years	50 Years	55 Years	60 Years	65 Years	70 Years	75 Years and Over	Number of Cuttings at All Ages	Woodland of Farm Land	
43	2	5	_	1	-	2	1	171 78	::>	
17 26 5 5 2 3 3 - - - - 2 1 1 1 - - - - - - - - - - - -	2	1 4 3	-	-		2	1	93		
5 	_	3 -	_	=	-	_	_	19 10	90	
3	-	3 7	-	-	-	_	_	9	65	
_	_	+ 7	_	_	-	_	_	14 7 7 3	- 55	
-	-		_			-		7 3	24	
_		_	-	_	-	_	-	1	-	
2	- - -	-	-	-	_	_		3	34	
1		-	-	-	-	-		1	1 =	
1	_		-	_	-	_	_	2 2	22	•
-	-	- - 4	-	-	-	-	-	1	-	
_	-			_	_	_	_	136	55	
-		1 3	-	-		_	_	70 66	-	
_	- - - -	1	-	-	-	-		1	49	
_	-	1 -	_	_	_	-	=	20	17	
-	-	-	-	-	-	-	-	10	-	
19		19	_	10	_	_	_	10 133	34	
6	-	2 6	_	-	-	-		92 32	_	
13	- - - - -	11	_	- 4 6	-	-		99	-	
3	_	1	-	_	-	_	_	S9	6 81	
	-	1	-	-	-	_	-	46	-	
3 - 1	_		_	-	_	_	_	42 1	-	
	-	-	=	- 1	-	-	_	7	20	
1	_	-	_		-	_	_	5	-	
-	-	-	_	-	-		1	1 19	24	
-	·-	-	-	-	-	-	1	19	_	1
-	_		_	_	_	_	_	1	45	
-	-	-	-	-	-	-	-	3	-	
					1					
9	-	s	-	2	_	-	1	71	40	
4 1	_	4	_	1 -		_	1 -	34 1	_	į
ij	=	3	-	ī	-		1 1	25	_	-
1		1	-	-	-	_	1	9	-	
-	-	_		1 -	_	, =	1 -	9	22	,
-	-	-	-	-	-	-	-	4		
_	-	_	_	-	_	_	1 -	1 1	_	
13		- - - - - 3 1	_	-			_	1 1		
4	2	3		2	_		-	7.4 47	: 52	
2		1	-	1	_	_	_	47 11		
-	2	2 28	-	-	_	-	_	16	_	
13 4	2	10	_	_	-	-	66 23	218 76	31	
4 5 4	-	9	-	_	-	-	21 22	76 72 70	-	1

Counties, Cities, Towns, and			Age of 7	TREES AT TIM	E OF CUTTI
KINDS OF WOOD.	Years and Under	20 Years	25 Years	30 Years	35 Years
BERKSHIRE - Con.					
Clarksburg,	19 7 1	13 7 1	13 4 1	6 2 2	13 4 3
Maple,	6 -	5 -	1 1 1	Ĩ -	3 2
All other kinds,	5 5 1	12 5	12 4	1 25 10	1 7 3 3
Maple, All other kinds, Egremont,	1 3 1	4 3 3	4 4 1	9 6 2	3
Chestnnt,	1 -	- - 3	- ī	1	-
Florida,	-	3 1 2	1 1	7 4 2	3 I
Oak,	43	- - 76	- 1 89	ī	1
Beech and birch,	1 14 6	4 18	4 25	98 6 21	20 7
Maple,	6 4	17 15 10	12 12 16	17 20 14	7 2 4 3
All other kinds, Hancock, Beech and birch,	12	12 2 -	20 - -	20 29 19	4 -
Chestnut,	1 -	-	-	1 7 1	-
All other kinds,	- 2 1	13 5	19 7	1 17 4	- 2 1
Maple,	1 -	6 - 2	5 1 6	8 - 5	1 -
Lanesborough,		- -	-	48 34 7	I 1
Oak,	-	-	-	2 2 3	-
Lee,	3 1 1	7 1	20 4 -	15 3 2	1 1
Maple,	1	-	2 - 1	$\frac{2}{4}$	=
All other kinds,	14	6 42 8	13 22 5	39 12	19 6
Chestnut,	3 9	3 10 6	5 4	5 7 4	4
Pine,	2 3 4 6	7 8 7 1	2 3 3 40	6 5 29	2 2 1 11
Beech and birch, Chestnut, Maple,		i -	8 7 1	9 6 1	3 2
Oak,	3 3	- - 6	Ī	4	1
Mount Washington, Beech and birch,	1 1	2 - 1	23	9	5 - -
Oak,	1 1	ĩ	-	-	- - - 2
All other kinds,	1	- I -	- - -	$\frac{2}{1}$	1
Maple, New Marlborough, Beech and birch,	43	1 73 12	37	1 82 6	1 6 -
Chestnut,	3 3 2 8	12 6 1	3 5 2 4	24 3 6	$\frac{1}{2}$ $\frac{2}{2}$ $\frac{1}{1}$
Pine,	22 21	16 26 8	12 11 15	21 22 13	6
Beech and blrch,	5	3 1	8	4 3	$\frac{2}{1}$

FORESTRY — Continued.

D NUMB	ER OF CUTT	INGS AT A	GE SPECIFIE	D				Tetal	Percentages
40 Years	45 Years	50 Years	55 Years	60 Years	65 Years	70 Years	Years and Over	Number of Cuttings at All Ages	Woodland of Faria Land
2	_	_	_	_	_	-	_	66	58
1	-	-	-	-	-	-	-	25	-
-	-	-	_	_	_	_	-	- 8 19	_
-	_	-	-	-	-	• -	- 1	3	-
1		- 1	-	- '	_	_	-	10	-
10 4	6	14 5	-		-	-	14 5	105	41
4	$\bar{2}$	5	-	- 1	-	-	5	39 37	
2	2	1	-	-	-	-	1	29 9	21
	212121 1 1	-	-		-	-	-	2	-
-	-	- 1	- :	-	-	_	1 1	$\frac{1}{6}$	_
6	-	15	-	15	-	-	73	124	57
5	-	8	-	9 5	-	_	32 37	61 51	-
- 1	-	-	-	-	-	-	-	1	-
1 50	1	3 28	_	1 -	-	_	4	11 409	93
2	-	8	-	-	-	-	- 1	17 106	-
12	-	5	-	-	-	_	1 -	66	_
10 10	1 -	5 4	-	-	-	-	1 1	74 62	-
9	-	6			-	-	1	84	-
3	-	20 13	-	- 1	-	1	1 -	57 34	53
- [	- 1	2	-	-	-	-	- 1	4	-
1	-	4	-		-	-	1 -	13 1	-
1	-	1	-	- 1	-	-	-	5	-
8 4	-	15 4	-	5 1	_	-	35 14	116 41	24
3	- [	5	-	2	-	-	14	45	-
1	-	- 6	-	2	_	-	7	$\frac{1}{29}$	-
-	-	16 11	-	1 1	- -	-	-	65 47	81
-	-	5	-	-	-	-	-	12	-
-	-	-	-	-	-	_	-	2	-
- 1	- 1		-	- 1	-	-	-	3	-
10 2	1	i	-	1_	-	2 1	1 1	71 15	32
1	-	2	-	-	-	-	- 1	6	-
1	1	1 -	-	-	_	1 -	1 -	9 2	-
- 1	-	1	-	1	-	-	!	7 20	-
5 14	-	$\frac{2}{20}$	-	i i	_	_	2 7	32 182	24
3	-	3	-	2	-	-	2	38 25	-
4	- 1	5	-	- 1	-	_	3	41)	-
3	-	2 4	- 1	1 -	_	-	1 -	21 28	-
2 18	- !	4	-	2	-	-	1	30	-
4	1	20 7	-	2 2	-	-	20	157 37	24
4	1	3	-	-	-	-	5	28 12	-
1	1	2 5	-	_	-	-	8 1	4	-
1	1	5	-		_	-	2 ]	18	_
_	-	i	-	_	-	-	-	7	74
_	- !	1	-	_	-	-	- 1	2	-
-	-	-	-	-	-	-	-	ĩ	-
-	-	-	-	-	-	-	_	1	_
-	-	-	-	-	-	-	-	6	51
-	-	-	-	-	-	-	- 1	3 3	-
32	-	45	-	17	-	4	25	364	31
5	-	10	-	3	-	-	5	6S	-
3	-	7	-	- 0	-	-	6 3	30	-
32 8 5 3 4 9 9 3 3 3 1 1		3 1 1 - - - 45 7 10 7 13 6 3 1		17 1 3 - 2 6 5 2 2 2 2		4	2   25 1 5 6 8 7 3 5 2	55 7 2 1 1 1 6 3 364 43 65 30 97 100 76 28	51 - 31 - 40
3	_	6 3	-	5 2		1 -	3 5	100 76	40
-		:	- 1				ا ة ا	00	

=						AGE OF I	REES AT TIM	E OF CUTTING
	Counties, Citi. Kinds o	es, Towns, a f Wood.	ND	Years and Under	20 Years	25 Years	30 Years	35 Years
	BERKSHI	RE - Con.						
1 2 2 3 4 4 5 6 6 7 7 8 8 9 10 11 12 13 14 15 16 17 18 19 20 22 23 24 25 26 26	North Adams — Con. Maple, Oak. Pine, All other kinds, Otis. Beech and birch, Maple, Oak, Pine, All other kinds, Peru, Beech and birch, Maple, All other kinds, Pittsfield, Beech and birch, Chestnut, Maple, Oak, Pine, All other kinds, Pittsfield, Beech and birch, Chestnut, Maple, Oak, Pine, All other kinds, Richmond, Beech and birch, Chestnut, Maple, All other kinds, Richmond, Beech and birch, Chestnut, Maple, All other kinds,			4823821124111412111111111111111111111111	2 1 1 1 3 5 4 1 1 1 2 - - - 1 1 3 5 7 1 1 1 7 1 7 1 7 1 7 1 7 1 7 1 7 1 7	3 1 19 8 8 3 -1 7 7 3 -3 10 -3 -3 -3 -3 -3 -3 -3 -3 -3 -3 -3 -3 -3	4 1 1 48 25 8 6 9 16 3 25 6 - 8 - 4 7 33 17 1 9 6 6 6 6 6 6 6 6 6 6 6 6 6 6 6 6 6 6	21
27 29 30 31 33 34 35 36 37 38 40 41 42 44 45 46 47	Saudisfield, Beech and birch, Chestnut, Maple, Oak, Pine, All other kinds, Savoy, Beech and birch, Maple, All other kinds, Sheffield, Beech and birch, Chestnut, Maple, Oak, Pine, All other kinds, Stockbridge, Beech and birch, Chestnut,			9 2	18 7 4 1 6 82 30 - 2 4 - 1 - 1 27 - 11	17 10 3 2 2 2 2 - - - - - - - - - - - - - - -	33 18 11 2 2 23 23 20 - 3 2- 1 1 1 18 - 8	1 1 1
48 49 51 52 3 54 55 66 57 58 59 61 62 3 64 65 66 67 71 2 3 74 55 67 77 79	Maple, Oak, Pine, All other kinds, Tyringham, Beech and birch, Chestnut, Maple, Oak, Pine, All other kinds, Washimaton, Beech and birch, Chestnut, Maple, Oak, Pine, Oak, Pine, Oak, Pine, Oak, Pine, All other kinds, West Stockbridge, Beech and birch, Chestnut, Maple, Oak, Pine, All other kinds, Williamstown, Beech and birch, Chestnut, Maple, Oak, Pine, All other kinds, Williamstown, Beech and birch, Chestnut, Maple, Oak, All other kinds, Williamstown, Beech and birch, Chestnut, Maple, Oak, All other kinds,			1 1 1 1 1 1 1 1 1 1 1 1 1 1 1 1 1 1 1 1	5 3 - 8 5 5 3 1 - 1 6 7 7 25 1 1 3 3 6 6 6 7 1 2 6 6 7 6 7 1 2 6 6 6 6 7 6 7 6 7 6 7 6 7 6 7 6 7 6 7	4 1 3 8 8 8 9 9 18 6 4 1 1 5 5 5 4 2 2 6 1 1 4 4 2 2 1 1 1 1 1 1 1 2 2 2 5 2 5 6	4 22 4 4 26 12 4 4 9 1 - 23 8 8 5 5 2 - 1 7 7 10 - 5 5 13 8 17 - 7 7	1 1 5 3 3 - 1 2 - 1 - 1 - 2 - 1 - 2 - 2 - 1 - 2 - 2
80 81 82	Windsor, Beech and birch, Maple, All other kinds,		: :	=	5 7 2	13 13 -	3 3 1	i - -

FORESTRY — Continued.

AND NUMB	ER OF CUIT	INGS AT A	E SPECIFIE	D				Total	Percentages of	
40 Years	45 Years	50 Years	55 Years	60 Years	65 Years	70 Years	Years and Over	Number of Cuttings at All Ages	Woodland of Farm Land	
1 1 26 15 4 2 2 8 8 1 1 2 15 8 2 2 15 8 2 15 15 4 2 2 15 15 15 15 15 15 15 15 15 15 15 15 15		1 1 13 5 2 1 5 2 7 6 8 18 8 4 - 3		8 5 5 2 - 1	1	1 1 1	2 - 1 - 14 8 5 1 2 8 17 4 1 2 2 17 2 8 4 3 5 - 1	19 9 1 6 169 79 29 4 17 40 86 14 4 68 105 27 6 26 4 11 31 44 44	24 	1 2 3 4 4 5 6 6 7 8 9 10 11 12 13 14 15 16 6 17 18 19 20 21 22 22 22 22
1 	1 1	1 - 2 - 32 - 1 - 2 - 2 - 2 - 2 - 2 - 2 - 2 - 2 -		13 7 1 4 1 1 1 1			50 26 23 4 3 3 3	20 3 12 9 2022 114 4 66 3 6 29 116 100 1 1 5 22 1 1 7 3 22 29 29 29 29 29 29 29 29 29 29 29 29	33 	23 24 25 26 27 28 29 30 31 32 33 34 35 36 37 39 40 41 42
1 2 1 1 5 2 2 2 1 2		22 1 12 13 33 11 3 18 5 4 6 - 3	-	1 2 1 2 1 - 1 2 1 - 1 - 1			1 2 1 - 4 2	6 3 106 3 40 20 11 6 26 105 145 14 25 4 10 7	20	43 44 45 46 47 48 49 50 51 52 53 54 55 56 57 58
1 	11414	1 6 1 - 1 6 1 - 6 1 2 - 6 1 4 7 2 2 3 1 6 5 8 8 3	1	1		5 3 3 2 2	16 - 11 1 4 95 46 43 6	23 51 11 9 61 118 2 52 52 193 131 3 3 6 19 163 75 75	29 	60 61 62 63 64 65 66 67 68 69 70 71 72 73 74 75 76 77 78 80 81 82

COUNTIES, CITIE	s, Towns, and	15		AGE OF T		1
Kinds of		Years and Under	20 Years	25 Years	39 Years	35 Year
BI <b>A</b> S.	COL				7	
	101.	. 12	10	_	7.4	
Acushnet, Beech and birch,		: 10	12	7	144	
Chestnut,		.   -	-	l - i	12	
Maple,		. 1	2	1	28	:
Oak, Pine,		:   -	3 7	3 3	66 36	
All other kinds,		. 1	<u>.</u>	-	1	
Attleborough, .		. 50	62	86	64	20
Beech and birch, Chestnut,		: 17	10 11	5 14	$\frac{2}{11}$	
Maple,		: 1 7 1	9	12	9	
Oak,		. 11	24	28	22	
Pine, . All other kinds,		. 4	3 5	9	9 11	
Berkley,		45	87	22	25	j
Brech and birch,		. 2)	2	-	-	_
Chestnut,		1 1	1 14	- 6	6	-
Maple, Oak,		. 15	15	11	9	]
Pine,		.   -	2	5	5	
All other kinds,		. 1	-	-	-	-
Dartmouth,		:	6	9	10 2	1
Oak,		:   -	2 4	7	6	
Pine,		.   -	4	1	1	-
All other kinds, Dighton,		. 25	42	27	1 14	-
Beech and birch		. 15	3	i i	-	-
Chestnut		.   -	2 7	1	2	1
Maple,		. 6	$\frac{7}{20}$	21	5 5	
Oak, Pine,		:   "	20	21	2	
All other kinds,		. 4	10	- 1	-	
Easton,		. 3	$\frac{21}{2}$	13	20	
Beech and birch, Chestnut,			2		3 1	
Maple,		.   -	5	1	4	
Oak,		. 1	11	10	9	٠ ,
Pine, All other kinds,		:   -	1	2	3 -	
Fairhaven,		. 3	3	5	12	
Beech and birch,		. 1	1	- 1	-	:
Maple, Oak,		2 -	1	2 2	4 5	:
Pine,		.   -	-	ī	3	
FALL RIVER,		. 2	6	9	14	
Beech and birch,		:	$\frac{2}{1}$	1 1	-	
Chestnut, Maple,		. ]	-	1	$\frac{1}{2}$	:
Oak,		. 1	2	4	5	
Pine,		.   -	1	3	5	:
All other kinds, Freetown,		16	18	11	$\frac{1}{57}$	
Beech and birch,		. 10	2	-	-	
Chestnut,		. 1	-	-	$\frac{2}{7}$	
Maple,		:   -	1	1 3	$\frac{7}{42}$	
Oak, Pine,			15	7	5	
All other kinds,		. 5	-	-	1	
Mansfield, Beech and birch,		. 26	40 2	36 5	36 1	
Chestnut,		. 1	3	1	3	
Maple,		. 5	13	6	4	
Oak,		. 5	13	20	16	
Pine,		. 4	s 1	4 -	12	
NEW BEDFORD, .		. 2	-	2	S	
Beech and birch.		. 2	-	-	-	·
Maple, Oak,		:   -	_	1 1	2	:
Pine,		:   -	_		4	:
All other kinds,			- 10	70	2	
Norton,		. 6 3	13 1	13 1	10	
Beech and birch, Chestnut,			-	1 -	1	
Maple,		. 2	5	1	1	
Oak,		.   1	5	4 -	7	
Pine,		. 4	$\frac{2}{7}$	7 20	$\frac{1}{21}$	
Raynham, Beech and birch,		. 2	4	_	-	
Maple,		. 1	1	3	4	
Oak,		: 1 = 1	1 1	8 8	11 5	
Pine,		:   - ī	1	ì		i .

FORESTRY — Continued.

40 45 50 55 60 65 20 Vone and Chillings at of		1			0.0			75	Total Number of	Woodland
1	40 čears	45 Years	50 Years	55 Years	60 Years	65 Years	70 Years	Years and	Cuttings at All Ages	Farm Land
	14	2	4	-		_		2		51
1	-	-			***					
13         2         1         -         -         -         -         2         4         -         -         -         -         -         2         4         -					_				33	
1			2		-					-
40		-						2		_
5         -         4         -         -         -         1         52         -         -         1         1         51         -         -         1         128         -         -         1         128         -         -         1         1         128         -         -         -         1         1         1         14         -         -         1         1         1         14         - <td< td=""><td></td><td></td><td></td><td></td><td></td><td></td><td></td><td>4</td><td></td><td>45</td></td<>								4		45
24         2         6         -         1         -         -         1         128         -           3         6         -         -         -         -         1         128         -           6         1         -         -         -         -         122         34           -         -         -         -         -         22         -         -         22         -           -         -         -         -         -         -         22         -         -         -         22         -         -         -         22         -         -         -         22         -         -         -         22         -         -         -         22         -										_
9	2	2	6	-		-		1	51	-
9	24	2	7 6					1		
	9	-							64	_
1					-					
1         -		1								
5         1         -         -         18         -         -         18         -         -         18         -         -         18         -         -         -         18         - <td>-</td> <td></td> <td>-</td> <td>-</td> <td></td> <td>-</td> <td>-</td> <td>-</td> <td>31</td> <td>-</td>	-		-	-		-	-	-	31	-
The second color of the							_			
1         -         -         -         -         -         24         -           3         -         -         -         -         24         10         -           10         -         3         -         -         -         24         131         42           1         -         -         -         -         4         131         42           1         -         -         -         -         -         11         8         -           3         -         -         -         -         1         83         -           -         -         -         -         1         83         -         -         1         1         42         -         -         1         1         23         -         -         -         1         1         23         -         -         -         1	-	-	-	-	-	-	_	-	1	
5         -         3         -         -         1         10         -         -         1         10         -         -         1         10         -         -         1         10         -         -         1         10         -         -         1         10         -         -         1         10         -         -         1         10         -         -         1         10         -         -         1         10         -         -         1         10         -         -         1         10         -         -         1         10         -         -         1         10         -         -         -         1         10         -			4							
3         -         -         -         -         1         10         -         -         1         10         -         -         1         10         -         -         1         10         -         -         1         10         -         -         1         10         -         -         1         10         -         -         1         10         -         -         1         10         -	5		3	-			-	-	24	-
10         -         3         -         -         -         4         131         42           1         -         -         -         -         1         19         -            3         -         -         -         -         1         123         -           6         -         2         -         -         -         1         163         -           -         -         1         1         23         -         -         1         163         -           -         -         -         -         -         -         1         163         -         -         -         -         1         163         -	3		-							-
1         -         -         -         -         1         8         -           3         -         -         -         -         1         63         -           -         -         1         63         -         -         -         1         63         -           -         -         1         63         -         -         -         1         63         -           -         -         -         -         -         -         1         63         -           - </td <td>10</td> <td></td> <td>3</td> <td></td> <td></td> <td></td> <td></td> <td></td> <td></td> <td>42</td>	10		3							42
3         -         -         -         -         1         63         -           -         -         1         63         -         -         -         3         -           -         -         -         -         -         1         15         -         -         3         -         -         1         15         -         -         6         91         49         -         -         6         91         49         -         -         -         6         91         49         -         -         -         6         91         49         -         <	-			-	-	-	-	-	19	-
6			-							
13	6		2			-	~		63	-
13         1         4         -         2         -         -         6         91         49           3         -         1         -         1         10         -         -         10         -         -         10         -         -         10         -         -         10         -         -         10         -         -         10         -         -         10         -         -         10         -         -         10         -	-						-			-
3         -							_			49
1         1         2         -         1         -         -         16         -         -         16         -         -         16         -         -         42         42         -         -         -         3         11         -         -         3         11         -         -         3         11         -         -         3         -         -         -         32         53         - <td< td=""><td>-</td><td></td><td>i</td><td>-</td><td>1</td><td>-</td><td>-</td><td></td><td>10</td><td>-</td></td<>	-		i	-	1	-	-		10	-
5         -										
5         -			-				-	2	42	-
5         -										
-   -   -   -   -   -   -   33   51   -   -   -   34   -   -   -   34   -   -   -   -   34   -   -   -   -   -   -   -   -   -	-		-				-			
-   -   -   -   -   -   -   33   51   -   -   -   34   -   -   -   34   -   -   -   -   34   -   -   -   -   -   -   -   -   -	2	1					_			
-	3	-	-		-		~	-	9	-
$ \begin{array}{c ccccccccccccccccccccccccccccccccccc$							_			
$ \begin{array}{c ccccccccccccccccccccccccccccccccccc$				1	-		-	-	4	-
$ \begin{array}{c ccccccccccccccccccccccccccccccccccc$	-									
$ \begin{array}{c ccccccccccccccccccccccccccccccccccc$							_			
$ \begin{array}{c ccccccccccccccccccccccccccccccccccc$	-	-	_	-			-	-		-
$ \begin{array}{c ccccccccccccccccccccccccccccccccccc$							_			
$ \begin{array}{c ccccccccccccccccccccccccccccccccccc$	1			- '			-	-	4	_
$ \begin{array}{c ccccccccccccccccccccccccccccccccccc$					-					
$ \begin{array}{c ccccccccccccccccccccccccccccccccccc$		1			_					
$ \begin{array}{c ccccccccccccccccccccccccccccccccccc$	-		_	-	-					-
$ \begin{array}{c ccccccccccccccccccccccccccccccccccc$			1		_					1
9 - 1 69 -	3	-		_	-	-	-	-	13	
		1		_	_					
The second color of the	6		- 10	_	_	_	ĺ	1		_
1	- 0	-		-	- 1	-	-	-	3	90
1         -         1         -         -         4         -           -         -         -         -         -         4         -           -         -         -         -         -         -         4         -           -	-	_	_ =	-	1 -	_	_	-	2	
$ \begin{array}{c ccccccccccccccccccccccccccccccccccc$	1	-	1	-	1	-	-	-	4	-
18         -         6         -         1         -         1         3         74         97           -         1         -         1         -         1         3         74         97           -         1         -         -         -         -         -         6         -           -         -         -         -         -         -         -         1         -         -         16         -         -         -         16         -         -         -         -         16         -         -         -         -         16         -	1		1	-	-	_	_	] [	4 5	_
18     -     6     -     1     -     1     3     74     37       -     -     -     -     -     -     -     -     -     6     -       -     -     -     -     -     -     -     -     1     -     1     -     1     -     1     -     1     -     1     -     1     -     1     -     1     -     1     -     1     -     1     -     1     -     1     -     1     -     1     -	_	_	-	_	_		_	_	2	-
-         -	18	-	6	-	1	-	1	3	74	37
$ \begin{array}{c ccccccccccccccccccccccccccccccccccc$	_	_	1		_	_	_	:	1	
$ \begin{array}{c ccccccccccccccccccccccccccccccccccc$	6	-	-	-	-	-	1	- 1	16	-
$ \begin{array}{c c c c c c c c c c c c c c c c c c c $	7 5	_	3 9	<u>-</u>	1	_	-	1 0	90 91	
$egin{array}{c c c c c c c c c c c c c c c c c c c $	15	1	11		1	_	1	2	87	53
$\begin{bmatrix} \frac{1}{6} & \frac{1}{2} & $	-	-	- 0	-	-	-	-	1	6	-
	$\vec{6}$	-	2		1	_	_	-	31	
	7	1	4	-	-	-	1	-	23	-

	COUNTIES, CITIE KINDS OF			ANI	)		15	20	25	30	35
	KIADS WE	1100	D.				Years and Under	Years	Years	Years	Yea
	BRISTO	ь—с	on.								
Rehe	both,						35	103	43	70	3
I	Beech and birch,						13	25	4	2	
(	hestnut,						1	.7	13	12	
D	daple,	•	٠		•	•	1 1	14	6	16	1:
1	Pak, Pine,		•		•	•	1 -	25 2	$\frac{15}{2}$	37 1	1
1	All other kinds,		•	•			19	<u>รถี้</u>	3	2	
Seek	onk,	:	:	:		·	3	9	16	48	20
1	Beech and birch,						2	1	_	-	
(	hestnut,						-	3	5	7	:
1	daple, Pak,			•		•	-	2	3 5	9 21	:
ì	iue,	:	:	:	•	:		ĩ	2	8	
1	All other kinds,						1	2	ī	3	
	rset,						-	12	4	1	-
	Chestnut,		•		•		-	3	1	-	
	daple, Jak,	•	•	•	*	•	-	7	$\frac{1}{2}$	- 1	
	All other kinds,		:	•	•	:	_	2	-	_	
Swar	isea,						28	38	11	22	
	Beech and birch,						9	2	-	1	
	Chestnut,		•	•		•	1 1	13	7	1 .	
	Japle, Pak,		•	•	•	:	3 9	19	14 20	5 13	
	ine,	:	:	:	:	:	i	2	-0	1	
, i	All other kinds,						5	2	3	î	-
TAU	NTON,						6	27	47	62	20
i	Beech and birch,		•	•	٠	•	1	5	-	- 4	
3	Thestnut,	•	•	•	•	:	_	3	4	13	
Č	)ak,	:	:	:	:	:	4	12	28	31	1:
I	ine,						-	3	10	13	
/	<b>\</b> 11 other kinds,						1	4	1	1	-
West	tport,		•	٠	•	•	3	6	6	34	
	Seech and birch, Saple,		•	•	٠	٠	1 1	9	3	- 5	]
	)ak,	:	:	:	:	:	î	$\frac{2}{2}$	3	25	ŧ
I	ine,							-	_	4	1
A	All other kinds,	٠		•	٠	•	-	1	-	-	-
	DUK	ES.									
	nark,						6	9	4	33	
	Beech and birch,	•					-	1	-	-	
	daple,	•	•		•	•	6	1	4	33	3
	Oak, Sine,	•	•			•	-	6	-	~	j
	All other kinds,				·		-	1	_	-	
Cotta	ige City,						-	2	2	3	1
	)ak,	•	•	•	٠	•	-	2	2	3	1
	rtown, Oak,	•	•	٠	•	•	9 9	6	9 9	16 16	:
	Head,	:	:	:	:	:	3	11	2	4	
	)ak,						3	11	2	4	
Gost	rold,*			•			- 1	= 1	_	_	
Tisb	ury, Dak,	•	٠	٠	•	•	5 5	7 6	17 17	50 49	4
	Pine,	:	•	:		:	-	1	-	1	
	ESS	EX.									
Ama	sbury,						_	7	12	11	,
Ame	Beech and birch,	:	:	:	:	:		í	1-	- 11	:
(	Chestnut,					:	-	~	_	_	.
1	Maple, Dak,						-	1	4	3	
] [	Jak,		٠		٠	٠	-	1	3	$\frac{2}{6}$	
1	Cine, . All other kinds,	•	•	•	•	:	-	3 1	3 3 2 7	- 6	
	over,	:	:	:	:	:	8	3	7	11	:
1	Beech and birch,					:	8 5 1 2	-	~	_	
1	Maple,						1 1	1	1	2	
	Oak,	•	•	•	٠	٠	2	2	3 3	5	
1	Pine, . All other kinds,	•	:	•	•	•	-	2	3 -	4	
Beve	rly,	:	:	:	:	:	2	8	8	20	36
1	Beech and birch,						-	4	3	3	":
	Manla						1	1	-	3	
. 1	Maple,	•									
1	Dak,	:		٠	•		1 _	$rac{1}{2}$	5	2 12	1

FORESTRY — Continued.

10 Years	45 Years	50 Years	55 Years	60 Years	65 Years	70 Years	Years and Over	Total Number of Cuttings at All Ages	Woodaind of Parm Land	- 1
29		16	1	4	_ _		1 -	331 47	43	
3		3	1	1	-	-	_	43 61		
6 2 2 10	_	1		li	_	-	1	111	_	
2	-	1		-	_	_	1 -	10 50	-	1
10	_	3		2 - 1	_	_	1	112	86	
-	-	- 1	-	-	-	-	-	3 18	-	
- - 3	-	1	_	-	_	_	_	20	-	
<u>2</u> 5	-	1	~	1	_	-	- - 1	59		1
_	_	4	-		_	_		24 8	_	
-	-	-	-	-	-	-	_	17	15	
- - - - - - 6	_		_	-	_	_		1	-	
-	-	-	-	-	-	_	_	10	-	
6	_		-	_	-	_		2 152	34	
1	_		_	_	_	_		12		
1 3	-	-	-	-	-	-	- 3	19	-	
2	_	1 9192 -	_		_	-	-	43 72	-	
-	-	-	_	- - 5	-	-	-	4	-	
97	- 1	10	_	5	_	_	_	11 214	45	
2 - 27 - 1		1	-	1	-	_	-	8	=	
1	- 1	1 3	_	1 -	_	_	-	12 32	_	
<u>4</u> 6	2 1	1	-	1	i -	-	-	98	-	
14		3 1	-	2		_	- 2	54 10	_	
$\frac{2}{13}$	- 2 - 1	i	_	- - - -	_	_	2	75	44	
-	-	-	-	-	-	-	-	2 16	-	
4 7 2	1	1	_	_	_	- - -	1	46	-	
2	- 1	_	-	-	-	-	1	9 2		
-	1	_	-	_	_	-	_	2	_	
3	_	2	_	1	_	1	5	68	13	
-	-	-	-	_	-	_	-	1 1	-	
3	_	2	_	1	_	1	5	64	_	
3 3	-	2 - - 2 - 1	-	-	-	-		1 1	-	
3	_	1	_	- 1	_	_	_	13	29	
3	-	1	-	1	-	-	-	13	20	
3	_	- - - - 6	_	1 2 2 1	_	- - - - - - 1		47 47	20	
1	-	-	-	-	-	-	-	21	11	
1	_	_	_		-	_	_	21	41	
12		6	-	1	-			108	54	
12	_	6 -	_	1 -	-	1 -	5 -	106	_	
11	3	3	-	3	-	-		55 1	21	
_	1		į	-			1			
5	-	1	-	1	-	-	~	16	-	
6	1 1	2	_	1			_	10 23		
-	1	-	-	-	-	-	-	4		
-	1 -	- 0	_	2		_	- 4	5	;;; 	
5 3 6 7 7 1 2 2 3 7 4 4 2 3 5 5 1 3 1	-	1	-	-	-	-	-	10	-	
3	1 1	3	_	1 1	_		1 2	16 20		
	-	-	-	1 -	-	-	Ī	1	-	
2	*	1 -		_			-	20	22	
3	-	1	-	-	-	-	-	11	-	
13	1 1 1 1 1 1 1 1 1 1 1 1 1 1 1 1 1 1 1 1	5 1 1 3 3 4 1 1 3 3 3		1 1 1 2 2 - 1 1 1 1	-		1 2 1	1 16 10 20 4 52 5 10 16 20 1 100 20 11 14 48	33	

## 

Counties, Citie	es Towns AND			AGE OF T	REES AT TIME	OF CUTTIN
Kinds of		Years and Under	20 Years	25 Years	30 Years	35 Years
ESSEX	Con.					
Boxford, Beech and birch, Maple, Oak, Pine, All other kinds, Bradford, Beech and birch, Maple, Oak, Pine, Danvers, Beech and birch, Maple, Oak, Pine, All other kinds, Essex, All other kinds, Essex, All other kinds, Essex, All other kinds, Coak, Pine, All other kinds, Georgetown, Beech and birch, Maple, Oak, Pine, All other kinds, Georgetown, Beech and birch, Maple, Oak, Pine, All other kinds, Gloutester, Beech and birch, Maple, Oak, Pine, All other kinds, Gloutester, Beech and birch, Maple, Oak, Pine, All other kinds, Gloutester, Beech and birch, Maple, Oak, Pine, All other kinds, Groveland, Pine, All other kinds, Groveland, Beech and birch,	— Con.	53 42	46 31 2 1 3 9 23 4 2 11 6 4 - 1 - 3 18 4 - 1 1 8 5 5 17 4 - 1 1 1 1 1 1 1 1 1 1 1 1 1 1 1 1 1 1	36 1 4 7 12 12 	27 -6 7 111 3 30 22 -7 4 -7 40 3 -4 17 16 20 11 47 7 8 8 -7 11 18 8 8 33 22 21 7	12 - 4 2 2 3 3 3
Beech and birch, Maple, Oak,		6 1	4 4 4 3 2 1 9 2 1 1 2 2 2 1 3 2 1 3 2 1 3 2 1 3 3 3 3			
Maple, Oak, Pine, Lynn, Oak, Lynnfield, Beech and birch, Maple, Oak, Pine, Manchester, Beech and birch, Maple, Oak, All other kinds, Marblebead,* Merrimae, Pine, Methuen, Beech and birch,		1 1	1 1 2 1 1 1 1 1 - - - - - - - - - - - -	1 1 2 1 1 1 1 1 1 1 1 1 1 1 1 1 1 1 1 1	1 1 3 1 2 4 4 1 - 1 2 - 2 2 3 2 - 2 3 1	1 2 2 6 6 1 1 2 2 2 - 1 1 1 1

FORESTRY — Continued.

AND NUMB	ER OF CUT	INGS AT A		OKESTI				Total	Percentages	=
40 Years	45 Years	50 Years	55 Years	60 Years	65 Years	70 Years	75 Years and Over	Number of Cuttings at All Ages	Woodland of Parm Land	
57 -	3	26	1	4	-	1	9	255 74	27	1
9 12 13 3	1 1 1	12 12 12 2 1	- - 1 -	1 3	-	1 -	1 4 1 3	25 49 62 41	-	2 3 4 5 6
- - -	- - -	- 1	- - -		-	- - - -	- - - -	56 7 2 84 13	13 - - - - - - S	7 8 9 10 11
- - - -	- - - -	- - - -	- - - -	-	- - - -	-	1 - - I	17 1 1 7	23	12 13 14 15
_	- - - -	13 1 1	- - - -	- 6 1	-		5 -	1 7 115 13 2	29	16 17 18 19
18 3 1 3 7 4 34	- - - 3	3 10 3 20	- - -	1 1 3 6	-		2 2 1	15 50 35 146	57	20 21 22 23 24
3 14 15 2 5	- - 2 1 -	- 4 6 6 4	-	1 2 1 2	- - -	- - - -		17 22 49 45 45	-	មិនជន
5 - 1 2 2 13	- - -	6 -	-	21 - 1 - 22	- - -	- - -	- - - -	114 27 3 17	15 - - -	30 31 32 33
13 1 1 2		15 15 	- - - -	2 - 4 - 1	- - -	-	3	47 20 97 13 16	:.2	31 35 36 37 38
1 2 5 5 - 15		4 4 4 12	- - -	1 1 1 2	-	- - -	1 -	- 23 52 8 56 10	22	59 40 41 42 43
3 5 1 6	- - - -	4 -5 1	- - - -	2 - -	- - - -	-	- - - -	25 25 17 2 83		41 45 46 47
5 - 2 1 2 9			- - - -	- - -	- - -		- - - -	53 2 3 8 11	13 - - - - - 9	48 49 50 51 52
2 9 - 4 2 3	1 -	16 - 3 3	- - -	1 - 1	- - -	$\frac{1}{1}$ .	12 - 1	9 98 15 21	-	58 54 55 56
2 3 -	1 -	3 6 4 -	- - - -	-	- - -	- - - -	5 2 4 -	29 15 17 6 1	- 15	57 58 59 60 61
- -	-	- - -	- - -	- - - -	-	- - -		1 2 1	i - I	62 63 64 65 63
1 1	-	4 - 1 1	- - - -	- - - -	- - -	- - - -		18 1 1 2 6	47	67 67 63 60 70
1 2 2 5 1 2 2 2 1 1 1 1 1 1 1 1 1 1 1 1	1 1	1 1 1 1 1 1 1 1 1 1 1 1 1 1 1 1 1 1 1 1	-	-			1	1 11 18 1 2 6 9 22 5 5 5 7 7 2 7 7 7 7 7 7 7 7 7 7 7 7	47 47 46 46 21 28	65 65 65 65 65 65 65 65 65 65 65 65 65 6
2 - 1	-	1 -		- - -	- - -	- - - -	- 1 -	7 2 - 5	21	10 17 17 17 19 19 19 19 19 19 19 19 19 19 19 19 19
1 - -	=	- ·	- -	- - -	-	-	- -	97 27	24	\$1 82

CONSTRUCT CHEEK TOWNS, AND   KINDS OF WOOD.   Voors
Melloges — Con.
75   Beech and birch

Years	Years	Years	Years	Years	Y	Y*	Years and	All Ages	Farm Land
- 3		1 .		105	Years	Years	Over		arm rand
- 3								12	
3	-	2	_	_	_	_	_	10	_
3	-	-	-	-	_	-	-	23	-
	_	_	_	2	_	_	_	25 41	56
-	-	-	~	- 1	-	-	-	4	-
1	_	_	_	1 - 1	-	_	_	4 7	
i	_	_	_	î	_		-	19	-
-	-	_		_	-	_	_	7_	-
2	-	4	_	_	_	_	1	59	10
1	-	-	-	-		-	-	2	-
_	_	ī	_		_	_	-	1 11	-
1	-	3	-	-	-	-	-	59	-
-	_	1	_	1	_	_	. 1	6 12	6
_	_	-		-	-	_	_	ī	-
-	-	1	-	1	-	-	-	10	-
15	- 6	7	_	2	_	-	_	1 80	36
1	-	-	_	-	-		-	10	-
3 6	- 0	1 0	_	2	_	_	-	18 19	_
4	2	2 4	-			-	-	25	_
1	1	2	-	4	-	_	2	$\frac{5}{44}$	33
5	_		_	-	_	_		5	- 50
- 1	-	_	-	_	-	-		5	-
5 5	_	1	_	3	_	_	1 1	17 16	_
-	-	_	-	_	-	-		1	-
-	-	_	-	_	_	-	-	21 9	16
-	_	_	_	_	_	-	_	2	
-	-	-	-	- 1	-	-	-	2	-
18	-	16	-	4	-	- 0	7	8 141	26
-		-	-	- 1	-	2 -	-	30	-
9	-	3 7	_	1 3	-	- 1	1 4	20 46	_
6	_	5	_	-	_	1	-	29	_
2	-	1	-	-	-	-	2	10 2	-
ī	_	_	_	-	_	_	_	ī	1 -
1	-	-	_	_	-	-	_	1	-
14	_	9	_	1 -	_	1 _	1 1	68 2	23
5	_	3	-	_	-	1	2	21	-
3 6	-	2 4	-	1	-	_	1	$\frac{12}{30}$	-
-	_	1 -	_	_	_	-	_	3	
3	-	5	-	-	-	-	-	25	32
-	_	1	_		_	_	-	$\frac{1}{3}$	
1	_	1	-	-	~	-	-	12	- 1
2	_	3 -	_		-	_	_	8	
-	_	-	_	_	-	-	- 1	1	2
20	-	1.4	-	3	-	1	1	1 145	14
	_	14	_	-	_		1 1	32	
1	-	1	-	-	-	-	-	9	-
11 7	_	11 2 -	_	3	_	1 _	-	30 39	[ ]
i	_	-	-	- 1	-	_	1	35	27
2	-	6 2 1	- - - - - 1	1	-	<u> </u>	-	35 23 5 2	27
-	_	ĺ			_	-		$\overset{\circ}{2}$	-
-	-	-	-	-	-	-	-	3	-
	_	2 1 4			_			3	- - - - 6
4	-	4	1	1	-	-	2	37	
11 7 1 2 1 - 1 - 1 2 1 2 1 2 1 2 1	-	-	_	1	<u>-</u>	-	-	17 6	-
2	_	1 2	_	-	_	_	2	8	-
1	-	ī	ī -	-	-		2 - 2	10 3 37 17 6 8 2 4	- - - -
30 18		38 22	_	24 10	- -	3 3	76 24	228 113	26

COUNTIES, CITIES, TOWNS, AND			AGE OF T	REES AT TIM	E OF CUTTING
KINDS OF WOOD.	Years and Under	20 Years	25 Years	39 Years	35 Years
FRANKLIN - Con.					
Ashfield — Con.					
Chestnut,		_	1	_	i - I
Oak,	-	-	_	-	-
Pine,	- 2	6	10	2	_
Bernardston,	16	31	15	36	_
Beech and birch,	2 4	5 5	3 5	12	-
Maple,	3	3	-	16	
Oak,	- 0	$\frac{7}{4}$	3	10	_
All other kinds,	5	7	4	8	- 2 1
Buckland,	10 6	$\frac{25}{10}$	20 10	26 13	2
Chestant,	-	2	_	1	1
Maple,	2	7	7	7	-
Pine,	_	2	1	1	_
All other kinds,	2	4	2	4	1
Charlemont,	3 1	15 5	1 <del>7</del> 9	24 8	1_
Chestnut,	-	2	2	2	-
Maple,	-	2 3	2 1	5 5	- 1
Pine,	_	-	_	1	_
All other kinds,	2 2	3	3 10	3 11	- 2
Beech and birch,	2	ĭ	4	5	3 1
Chestnut,	2 2 2 -		$\frac{1}{4}$	$\frac{2}{2}$	1
Oak,	-	_	-	ī	-
Pine,	-	- 2	1	- 1	-
Conway,	5	9	7	$\frac{1}{12}$	_
Beech and birch,	1	4	1	6	-
Chestnut,	1 -	1	$\frac{2}{1}$	3	_
Oak,	- 1	-	-	2	-
Pine,	2 1	$rac{1}{2}$	$\frac{1}{2}$	1	_
Deerfield,	21	74	56	99	4
Beech and birch,	4 4	$\frac{7}{24}$	5 18	$\frac{11}{24}$	1
Maple,	1 1	14	10	22	_
Oak,	1 7	13 9	6	17 9	$\frac{2}{1}$
All other kinds,	4	7	14	16	-
Erving,	-	_	_	2	-
Chestnut,	_	_	-	1	_
Maple,	-	_	-	-	~
Oak,	-	_ [	-	1	_
Gill,	8	17	16	26	2
Beech and birch,	1	4	$\frac{1}{3}$	5	-
Maple,	- 1	$\frac{2}{7}$	-	1	-
Oak,	1 3	3	7 2	8 5	-
All other kinds,	3	1	3	7	2
Greenfield,*	3	12	15	12	1
Beech and birch,	3	7	10	7	î
Maple,	_	-	- 1	-	_
All other kinds,		5	4	5	_
Heath,	1	2 2	$\frac{4}{2}$	32 22	_
Maple,		-	1	8	_
Oak,	-	-	-	-	-
All other kinds	1	-	1	2	= =
Leverett,	-	1 1	5 1	19	5
Chestnut,		-	-	5	3
Oak,	-	-	- 1	2 7	- 1
Pine,		-	4	5	1
Leyden,*	-	-	-	-	-
Monroe,	1 1	-	-	16 9	_
Maple,	_	-	-	4 3	-
All other kinds,			1		

FORESTRY — Continued.

ars	45 Years	50 Years	55 Years	GO Years	65 Years	70 Years	Years and Over	Number of Cuttings at All Ages	Woodland of Farm Land
4	_		-	5	_	_	- 00	4 34	_
$\frac{1}{2}$	Ξ.	5 5	_	-	-	_	<u>22</u> 5	12	_
5	-	-6	- - -	9	-	_	1 24	$\frac{1}{64}$	-
33	-	5		8	-	-	2	146 18	84
6 6	_	1 4	-	1	-	_	. 1	38	_
6	-	_	-	1 5	_	- - -		19 32	_
3	_	=	_	-	-	-	_	9	-
5 5		15	_	_	-	_	1 28	30 151	22
.1	-	6	-	-	-	-	9	66	-
7	_	5	_	-	-	_	12	47	<u>-</u> .
	-	_	_	-	_	_	1 1	3	-
6	1 -	4	-	_	-	-	5	28	53
14 3	-	15	_	3	_	2 1	40	137 45	
1	_	2	-	-	-	-	5	14	
4	-	2 2 5	_	1 -	_	1 -	12 4	25 23	_
	-	3	-	1	-	-	3 5	9 21	_
4 2 27 12	9	95	1	9	2 2	26	52	250	16
12	1	43 2	_	4 -	2	9	18	105	_
- 8 3 2 2 8 1	3	8.1	1	3	-	11	26	98	-
S .	1	6	-	1 -	_	3	3 2	14 14	_
2	_	3		1	-	_	1	10	-
S 1	_	3	_	_		_	3 -	51 16	14
3 1		1 1	_	-	_	-	2	8 9	_
1	ļ -	-	_	_	-	-	-	2	-
1	_	2	_	_	-		1	6 10	-
2 43	1	51 2	1	10		8 -	13	38 <b>1</b> 32	15
2 14	-	15	1	3	-	1	5	105	-
14	-	12 16	_	3 3	_	5	2 4	71 74	_
÷		- 6	-	-	-	1	1	44	-
6 5	1	5 .	_	1 -	_	1 -		55 11	66
1	-	_	-	-	_	-	-	1 5	1 -
2 1	-	2	-	-	_	-	-	1	-
1	-	1 1	_	-	-	_	_	2 2	1 -
15	-	10	-	16	-	1	_	111	23
3	_	1 -	-	2	_	1	1 :	2 19	_
9	_	1 5	-	2 2 5	_	_	_	6 42	i -
-	-	2	_	1	-	-		16	_
3	_	1	_	6 -	_	_	-	26	21
16		11	-	9	_	6	29	114 54	34
8	_	-	_	4	1	1 -	6 5	6	_
-	-	-	_	-		- 5	18	53	
28	-	45	-	2	-	10	\$1	225	22
16 6	-	23 10	_	12	_	4 3	15	67	_
-	~	-	-	-	-	-	1	1	-
6	_	11	_	9		3	21	57	_
16		8	-	3	-	-	8	65	5.5
28 16 6 - 6 16 - 9 5 22 23 1 2		4 45 20 10 1 11 11 8 - 3 1 4 4 - 5 9 3 - 6		5 22 12 1 1 - 9 8 - 1 2 - 1 2 - 1 2 - 1 2 - 1 2 - 1 2 - 1 2 - 1 - 1		3 10 4 3 1 1 1 1 1 1 1 1 1 1 1 1 1 1 1 1 1 1	18	1 53 225 69 67 1 1 57 65 24 26 8 - 80 87 15 28	55
5	_	1 4	_	1 2	-	_	1 3	5 26	
2	-	-	-	=	-	-	-	8	,=
26	_	9	_	5	_	2	21	80	57
23	-	8	-	1	-	-	1 10	37	-
	_			1 7	_	0	11	0.2	_

=	Coverage Coverage							AGE OF T	REES AT TIM	E OF CUTTING
	Counties, Citii Kinds o			, AN	D	15 Years and Under	20 Years	25 Years	30 Years	35 Years
	FRANKL	IN —	Con							
1 2 3 3 4 5 5 6 7 7 8 9 10 1 11 2 13 3 1 15 6 17 1 1 15 6 1 17 1 1 1 1 1 1 1 1 1 1 1 1 1 1 1 1	Montague, Beech and birch, Chestnut, Maple, Oak, Pine, All other kinds, New Salem, Beech and birch, Chestnut, Maple, Oak, Pine, All other kinds, Northfield, Beech and birch, Chestuut, Maple, Oak, Piue, All other kinds, Orange, Beech and birch, Maple, Oak, Pine, All other kinds, Orange, Beech and birch, Maple, Oak, Pine, All other kinds, Rowe, Beech and birch, Maple, All other kinds, Shelburne, Beech and birch, Chestnut, Maple, Oak, Pine, All other kinds, Shelburne, Beech and birch, Chestnut, Maple, Oak, Pine, All other kinds, Shelburne, All other kinds, Shelburne, All other kinds, Shelburne, All other kinds, Sheeth and birch, Chestnut, Maple, Oak, Pine, All other kinds, Sunderland, Chestnut, Oak, Pine, All other kinds, Warwick, Beech and birch, Chestnut, Maple, Oak, Pine, All other kinds, Wendell, Beech and birch, Chestnut, Maple, Oak, Pine, All other kinds, Wendell, Beech and birch, Chestnut, Maple, Oak, Pine, All other kinds, Whately, Beech and birch, Chestnut, Maple, Oak, Pine, All other kinds, Whately, Beech and birch, Chestnut, Maple, Oak, Pine, All other kinds, Whately, Beech and birch, Chestnut, Maple, Oak, Pine, All other kinds,					11 4 2 1 1	3 12 16 21 1 9 22 1 1 1 2 1	7 2 1 1 4 5 2 1 1 2 7 3 1 1 1 2 2 1 1 1 2 1 1 1 2 1 1 1 1 2 1 1 1 1 3 1 2 1 1 9 3 1 2 1 3 1 2 1 1 1 8 1 1 1 1 8 1 1 1 1 7 1 1 1 1 1 1	13 1 5 - 6 1 9 1 2 1 - 5 - 13 1 3 2 - 5 2 2 4 2 4 7 4 1 1 1	2 2 2 2 2 2 2 2 2 2 2 2 2 2 2 2 2 2 2 2
	НАМЕ	ייינו			٠			·		
70		DEN	•			49	45	15	7	8
72 73 74 75 76 77 78	Agawam, Beech and birch, Chestnut, Maple, Oak, Pine, All other kinds,	:	:	:	:	33 1 - 9 6	1 1 18 9	2 5 - 4 4	2 - 2 - 3	1 2 1

FORESTRY — Continued.

AND NUMBI	ER OF CUTI	INGS AT A	SE SPECIFIE	ED			1 2-	Total Number of	Percentages of	
40 Years	45 Years	50 Years	55 Years	60 Years	65 Years	70 Years	Years and Over	Cuttings at All Ages	Woodland of Farm Land	_
Years  4 -2 -6 -1 -1 4 -2 -1 -1 -1 -1 -1 -1 -1 -1 -1 -1 -1 -1 -1	Years	Years  4	Years	Years  8 1 1 3 2 1 3 2	Years	Years  2 2	12	11 Ages  14 17 8 8 15 4 4 17 8 8 15 14 17 18 15 15 15 15 15 15 15 15 15 15 15 15 15	55	1 2 3 4 5 6 6 7 8 9 9 10 1 1 2 3 1 4 4 5 6 1 7 1 9 9 2 1 1 2 4 5 6 6 7 1 1 1 2 2 1 2 2 2 3 5 5 6 6 7 6 8 9 6 1 6 6 6 6 6 6 7 7 1 1 2 2 2 2 3 5 5 6 6 6 6 6 6 7 7 1 6 8 9 7 7 1 1 2 2 2 2 3 5 5 6 6 6 6 6 6 6 6 6 6 6 6 6 6 6 6 6
15  8 1 1 5	3 - - 1 2 -	5 - 1 1 1 1	-			-	1	148 45 28 4 9 37 25	19	72 73 74 75 76 77 78

ĺ	0	va 437=			AGE OF TE	EES AT TIME	OF CUTT
	Counties, Cities, Tow. Kinds of Wood		Years and Under	20 Years	25 Years	30 Years	35 Years
	HAMPDEN - Co	on.					
	Blandford,		_	3	8	78	_
	Beech and birch,		-	1	3	50 3	_
1	Chestnut,	: : :			ī	-	_
1	Oak,		-	-	4		-
ł	Pine,	: : :		$\frac{1}{2}$	-	25	_
١	Brimfield,		72	19	. 5	14	2
1	Beech and birch,	: : :	47 1	7 4	$\frac{1}{2}$	4	- 2
ļ	Chestnut,		2 3	3	-	3	_
١	Oak,		3 9	- 1	$\frac{-}{2}$	2	_
1	Pine,	: : :	10	4	- 1	3	-
ı	Chester,		$\frac{2}{1}$	8 6	14 11	$\frac{43}{26}$	6 3
ı	Chestnut,	: : :	1 - 1	_	-	1	
١	Maple,		-	2 -	1	3 1	1
ı	Oak,		1 - 1	_	- 1	_	i -
1	All other kinds,		1 12	24	2 4	$\frac{12}{31}$	1 1
	Chicopee,	: : :	3	2 6	- 1	3	-
1	Chestnut,		2	6 5	2	$\frac{6}{3}$	1
1	Maple,		2	6	- 1	5	_
	Pine,		4	3 2	2	12	_
1	All other kinds,		58	30	18	$\frac{2}{42}$	6
ı	Granville,	: : :	32	12	3	12	1
۱	Chestnut,		12	6 8	5 3	13 7	3 -
-	Maple,		5	2	4	- 7	1
	Pine,		7	- 2	3	3	1
	All other kinds,	: : :	64	34	21	35	6
1	Beech and birch,		45	3	$\frac{1}{7}$	1 13	1
	Chestnut,		4 4	11 7	5	7	3
1	Oak,	: : :	2	7	$\frac{4}{2}$	9 3	1
1	Pine,		2 7	5 1	$\frac{1}{2}$	2	! -
	Holland,		11	5	9	9 -	3
1	Beech and birch, Chestnut,		3 -	1_	1	2	_
	Maple,		i - I	-	1	$\frac{-}{2}$	1
	Oak,		1	$\frac{1}{2}$	$\frac{2}{3}$	í	1
1	All other kinds,	: : :	7	2	1	4 7	-
	Holyoke,		3 1	5 3	2 -	2	_
۱	Chestnut,		1	-	1	2	-
	Maple,		1 1	1 -	-	1	_
1	Oak,		1	1	- 1	2	
1	All other kinds,		14	24	16	12	1
	Longmeadow,		ŝ	4	2	3	_
-	Chestnnt,		1	1 3	2	3	-
	Maple,		1 2	_	$\frac{4}{2}$	$\frac{1}{2}$	1
	Pine,		3	$\frac{6}{10}$ .	6	4	-
	All other kinds,		49	47	58	23	5
	Beech and birch,		32 5	11 11	10 14	$\frac{1}{8}$	1 1
	Chestnut,		3	6	10	-	1
	Maple,		3 5	4	10 8	$\frac{11}{3}$	_
ĺ	Pine, All other kinds,		1	6	6	_	1
	Monson, .		8 3	13 5	$\frac{9}{2}$	20 2 8 3 3	5 -
	Beech and birch, . Chestnut, .		- 1	9	2 3	8	5
	Maple,		1 1	2 3	2	წ გ	_
	Oak,		2	1	1	1	-
	All other kinds,		1	16	17	$\frac{3}{62}$	_
	Montgomery,		29 6	2	5	17	-
)	Chestnut,		3	$\begin{smallmatrix} 4\\2\end{smallmatrix}$	$\frac{1}{2}$	12 8	1 -
i	Maple,		3 4	2	1	10	-
3	Oak,		2	$\frac{1}{2}$	1 7	4 11	
į	All other kinds,		11	4	. ( )	* *	

FORESTRY — Continued.

• 0	4=			Co	0-		75	Number of Cuttings at	of Woodland
10 cars	45 Years	50 Years	Years	60 Years	65 Years	Years	Years and Over	All Ages	Farm Land
13 - 6	4	17	2	20 11	_	11	110 64	266 152	33
1	1	8 -	_	2	_	7	2	1.75	_
_	_	1	_	_		-	4	6	-
-	-		-	-	-	-	-	4	-
2 4 4		2 6	- 1	7	_	4	40	$\frac{4}{91}$	-
4	2	27		6	_	5	17	171	29
	-	_	-	-	-		1	58	-
-	_	• 6	-	$\frac{2}{1}$	_	2	1	27 17	_
2	_	6		1	_	i	5	18	_
$\frac{2}{1}$	-	1	-			i -	3	19	-
1	5	8	-	2 16	5	1	3	32 186	27
14	3	2	-	9	2	5 3	62	103	
ï		-		-	_	i –	-	2	-
4	2	3	-	5	1	2	13	37	j -
$\frac{2}{1}$	_	-			_	-		1	_
$\hat{3}$	_	1	_	2	2	~	15	39	-
13	-	3	-	-	-	-	6	94	16
1 5	_	1	_	-	-	-	1	$\frac{10}{24}$	_
í	_	-			_	_	1 1	9	_
3	-	-	·	-	-	-	2	18	-
3	-	1	-	_ [	_		1	26 7	_
15	1	$\frac{1}{46}$	-	21	1	- 6	1 37	281	34
-	-	16	-	3	1	1	10	91	
5	-	7	-	6	-	2	7	56	-
5 5	_	12 7	-	6 5	-	- 3	14	$\frac{67}{43}$	_
-	1	_	-	-	-	-	-	1	-
	-	4	-	1	-	-	2	23	
22	_	12	_	6	-	_		200 50	43
8 2	-	2	-	-	-	_	-	46	_
.2		3	- 1	2		-	-	33	-
1 I	_	6	-	4	-	-	-	44 14	-
	-	1	-	_	-	_	- 1	13	-
2	- 1	21	-	2	-	-	2	64	33
_	-	1	-	- 1	-	-	-	6 6	-
1	_	2	_	- 1		-	_	5	_
	- 1	5	_ !	1	-	-	- 1	10	_
-	-	2 11	-	-	-	_	-	10	-
1		2			-	_	2	27 21	28
-	-	ī	-	- - -	-	-		7	=
-	-	-	- 1	-	-	-	-	4	
- !	-		_	_	_	-	-	1	-
- 1	- 1	_	-	-	-	-	1	5	_
	-	1		1	-	-	-	3	-
18	1 -	10	_	1	_	-	2 -	99 15	33
	1	3	_	-	-	-	_	9	_
2 3 7	[ - ]	3		-	-	-	-	15	-
4		2 2		1	-		1	17 17	_
2	-	-	_		_	_	1	26	_
13	1	7	- 1	-	-	_	ä	206	32
.1	_	-	-	-	-	-	-	55	-
1		-		- 1	- - - 1	- - -	2 - 1	21	_
4	1	4	- - -	-	-	-	1	39	_
2	-	1	-	-	-	-	-	28	-
13	1	5		ī	1	-		10 76	31
-			- 1	-	_	_	-	12	-
5 3	1	2	~	-	1	-	-	27	-
3		2	_	1	_	_	_	11	_
1	-	ĩ	-		_	_		47 21 39 28 16 76 12 27 11 14 7	-
1	-	~	-	-	-	-	-	. 5	31 
4 1 4 2 13 5 3 3 1 1 1 1 1 1 1 1 1 1 1 1 1 1 1		-	_	8	_	_	4	160 27	40
4	-	2	- 1	1 - 1 - 8 1 1 1 1	-	_	2	29	_
1	1 - 1	2 -4 1 -5 -2 -2 1 -6 -2 2 1	-	1	1	-	- - - - - - - - 4 4 - 2 2	160 37 29 19 21 13	- - - -
1		1	-	1 1 3	_		1 1	21 12	_
								1.0	_

			AGE OF T	REES AT TIME	OF CUTTING
COUNTIES, CITIES, TOWNS, AND KINDS OF WOOD.	15 Years and Under	20 Years	25 Years	30 Years	35 Years
HAMPDEN - Con.					
Beech and birch, Chestnut, Maple, Oak, Pine, All other kinds, Russell, Beech and birch, Chestnut, Maple,	18 1 - 2 3 10 4 2	57 13 14 3 8 10 9 36 5 9	3 6 3 4 11 1 28 6 5	55 - 18 4 8 16 9 64 12 12 9	3 - 1 - 1 1 1
Pine, All other kinds, Southwick, Beech and birch, Chestnut, Maple, Oak, Pine, All other kinds, SPRINGFIELD, Beech and birch,	1 1 57 28 2	5 10 24 16 2 3 - 2 1 26 3	-8 18 4 2 6 2 3 1 38 2	10 14 27 3 6 9 3 5 1 16 1	- 6 - 3 1 1 1 - 7
Maple, Oak, Pine, All other kinds, Tolland, Beech and birch, Chestnut, Maple, Oak, Pine, All other kinds.	3 6 6 12 1 -	5 7 10 1 1 - - - 1	10 12 10 3 	4 6 2 17 10 1 3 - 1 2	1 3 2 - 1 - - 1
All kinds, Westfield, Beech and birch, Chestnut, Maple, Oak, Pine, All other kinds, West Springfield, Beech and birch,	1 82 31 2 49 4 1	94 17 1 4 4 11 57 9	45 1 10 3 5 9 17 13 1	12 1 2 1 3 4 1 10 3	7 2 2 1 2
Maple, Oak, Pine, All other kinds, Wilbraham, Beech and birch, Chestnut, Maple, Oak,	. 1 . 1 . 53 . 31 . 4 . 5	1 3 - 2 - 24 8 4 6 2 1 3	1 - 9 2 19 1 4 6 4 1 1 3	1 - 4 2 27 1 1 11 7 8 4	- - - 11 - 2 4 4 1
HAMPSHIRE.				27	
Maple, Oak, Pine, All other kinds, Belchertown, Beech and birch, Chestnut, Maple, Oak, Pine, All other kinds,	1 1 2 2 1 1 1 1 1 1 1 1 1 1 1 1 1 1 1 1	55 12 18 12 6 4 3 80 27 11 12 10 11 9 3 2	11 - - - - - - - - - - - - -	27 1 10 9 2 3 5 5 12 21 19 17 18 21 13 21 13 21 13	3 1 
	HAMPDEN — Con.  Palmer, .  Beech and birch, .  Chestnut, .  Maple, . Oak, . Pine, . All other kinds, .  Southwick, . Beech and birch, . Chestnut, . Maple, . Oak, . Pine, . All other kinds, .  Southwick, . Beech and birch, . Chestnut, . Maple, . Oak, . Pine, . All other kinds, .  SPRINGFIELD, . Beech and birch, . Chestnut, . Maple, . Oak, . Pine, . All other kinds, .  Tolland, . Beech and birch, . Chestnut, . Maple, . Oak, . Pine, . All other kinds, .  Tolland, . Beech and birch, . Chestnut, . Maple, . Oak, . Pine, . All other kinds, .  Wales, . All inder kinds, .  Wales, . All binder kinds, .  Westfield, . Beech and birch, . Chestnut, . Maple, . Oak, . Pine, . All other kinds, .  West Springfield, . Beech and birch, . Chestnut, . Maple, . Oak, . Pine, . All other kinds, .  West Springfield, . Beech and birch, . Chestnut, . Maple, . Oak, . Pine, . All other kinds, .  Wilbraham, . Beech and birch, . Chestnut, . Maple, . Oak, . Pine, . All other kinds, .  HAMPSHIRE.  Amherst, . Beech and birch, . Chestnut, . Maple, . Oak, . Pine, . All other kinds, . Belchertown, . Beech and birch, . Chestnut, . Maple, . Oak, . Pine, . All other kinds, . Belchertown, . Beech and birch, . Chestnut, . Maple, . Oak, . Pine, . All other kinds, . Belchertown, . Beech and birch, . Chestnut, . Maple, . Oak, . Pine, . All other kinds, . Chestrefield, . Beech and birch, . Chestnut, . Maple, . Oak, . Pine, . All other kinds, . Chestnut, . Maple, . Oak, . Pine, . All other kinds, . Chestnut, . Maple, . Oak, . Pine, . All other kinds, . Chestnut, . Maple, . Oak, . Pine, . All other kinds, . Chestnut, . Maple, . Oak, . Pine, . All other kinds, . Chestnut, . Maple, . Oak, . Pine, . All other kinds, . Chestnut, . Maple, . Oak, . Pine, . All other kinds, . Chestnut, . Maple, . Oak, . Pine, . All other kinds, . Chestnut, . Maple, . Oak, . Pine, .	HAMPDEN — Con.   Years and Under	HAMPDEN - Con.   Years and Under   Years	Table   Tabl	HAMPDEN - Con.   Palmer,   24   57   Years   Years   Palmer,   3   3   3   3   3   3   3   3   3

FORESTRY — Continued.

40 cars	45 Years	50 Years	55 Years	60 Years	65 Years	70 Years	Years and Over	Total Number of Cuttings at All Ages	Woodiand of Farm Land
9		1	-	3	~	~	3	153	30
1	_	1	_	1	-	_	1	81 41	-
4	_	_	-	- 1	-	_	1	10 27	-
3	-	_		1	-	-	1	4.5	_
1 ::	_	2	_	4	-	1	9	157	51
1	-	=	-	1	-	-	3	32	
I	_	1	_	1 1	-	1_	2	(33 (21)	
- 1	_	1	_	1	-	-	1	18 18	-
-	-	_	-	-	-	_	2 -	26	
30	_	21	1 -	5	1	-	22	159	27
7	_	5	1	1		-	5	81	_
9	_	3 11	_	1 3	1	-	11	40	-
2	-	I	-		-	-	1	16	-
12	13	1 12	_	- 1	_	~	3	6 155	23
1	- 1	- 1	-	-	-	-	- 1	31	-
3	4	1	_		-	_	_	9 29	_
4 3	4	5 4	_	_ 1	_	_	1 1	46 47	_
1	-	1	-	-	-	-	- 1	20	
11	-	59 32	-	-	-	_	5 4	95 53	32
_	-	15	-	-	-	-	- 1	1	37
1	~		~	-	-	-	-	13 1	_
3	_	2 10	-		-	-	1	4 18	-
- 1	-	-	- !	-	-	~	-	1	
16	3	16	-	5	3	2	15	300	25
3	-	- 5	_	- !	2	_	-	50	
2	-	4		2		_	8 -	35 14	_
3	$\frac{1}{2}$	4 1	_	-	1	2	5	31 35	-
4	-	2	-	1 1	-	2	2 3	155	24
1	-	-	-	-	_	-	3 -	43 8	
-	- :	1	-	-	_	-	1	6	-
-	-	1	-	-	-	-	1	5 2	_
1	-	-	-	-	-	-	1 -	17	25
12	5	11	-	1	_	1	3	5 167	25
5	5	_	_	_	_	1	-	41 26	_
3	-	1 6	-	- 1	-			35	-
	-	21 22	_	-	-	-	1 1	20 10	_
2	-	2	-	-	-	-	1	25	-
23	-	20	-	4	-	2	10	181	16
11	-	2 5	-	2	-	_	1 1	53	_
7	_	7 3	-	- 9	-	-	1	43	-
6 1 1	10	2 1	_	-	-	1	2	1.)	_
65	10	7 32 1 1 25 25 4 5 9 2 5 5 2 2 5 1 2 2 7 2 7 2 7 2 7 2 7 2 7 2 7 2 7 2 7	- - 6	12 2 2 2 4 2 2		1	21 24 4 14 5 3	53 43 24 10 10 513 107 82 68 80 70 70 150 84	26
4	- 1	- 1	- 1	- 0		-		107	-
11	3	5	1 2 1 1	2	_	1 –		82	_
15 10	3 1	9	1	2	-	1	2	80 70	-
11	2	5		2	-	i	- A	76	_
-	-	63	_	_	_	_	24	150	53
- 1		2	-	- 1	-	-	11	<u> </u>	-
14 11 15 10 11 3 - 1	-	-	-	-	_	1 1 1 1	14	.1	~
	- 1	- 2						4	

	COUNTIES, CITII	:s, T	ow <b>x</b> s	, ANI	)				AGE OF I	REES AT TIME	l OF CLI
-	Kinds of			,			Years and Under	20 Years	25 Years	30 Years	35 Years
Ì	HAMPSH	RE	– Co	n.							
ì	Cummington,						_	3	2	47	_
	Beech and birch,						-	3	2	45	-
	Maple, Pine,	•	•	•	٠	•	_	-	-	-	_
	All other kinds,	. :	:	÷	÷		-	_	-	2	-
	Easthampton,						5	13	5	28 2	-
	Beech and birch, Chestnut,	•	•	:	•	:	1 -	4	_	8	_
	Maple,	÷	Ċ				2	3	1	6	-
	Oak, Pine,			•	٠		1_	3	$\frac{1}{2}$	6	_
Ì	All other kinds,		·	:	Ċ	:	1	_	1	-	_
i	Enfield,			٠	•		3	4 1	1	3	-
	Beech and birch, Chestnut,	:	•	:	•	:	1	1	-	-	_
-	Oak,						1	1	-	1	-
ĺ	Pine,	•	•	•	٠		1 -	ī	-	1 -	_
į	Goshen,	:	:	:	:	:	1	_	2	6	_
	Beech and birch,					•	7	-	2	3	-
	Maple, All other kinds,	•	:	:	:		1 -	_	-	3	_
	Granby,						20	42	32	30	3
ì	Beech and birch, Chestnut,	٠	•	٠	٠	•	9 5	13 13	1 14	1 9	2
ŀ	Maple,	:	:	:	:		1	3 7	7	5	1
ı	Oak,			٠			4	7 4	10	11 3	_
ĺ	Pine, All other kinds,	:	:	:	:	:	1	2	-	ĭ	_
	Greenwich,			•			1	1	-	5	7
	Beech and birch, Chestnut		•	٠	٠		1	ī	-	$\frac{-}{2}$	5
į	Maple,	:	:	:	:		- !	-	-	-	
l	Oak			•			-	- '	_	2 1	2
	Pine, Hadley,			:	:		3	40	11	69	ī
ĺ	Beech and birch,						-	5 7	1	1	-
	Chestnut, Maple,	٠		٠	٠	.	1_	7	1	22 1	_
l	Oak,	:	:	:	:		-	7	1	23	_
	Pine			•		•	2	6 7 8 7	$\frac{2}{2}$	20 2	1
	All other kinds, Hatfield,	•	•	:	:		2		4	ĩ	5
ĺ	Beech and birch.						-	-	1	- 1	1
	Chestnut, Maple,	٠	•	•	•		_	_	1 1	-	i
	Oak,	:				- :	1	- - - -	-	-	1
1	Pine, Huntington,		٠	•	•	.	114	32	1 44	1 54	$\frac{1}{2}$
	Beech and birch,		:	:	:		i	4	17	31	1
l	Chestant,			•	•	• '	- 1	3	9 12	9 10	1
	Maple, Oak,		:	:	:	:	-	-	ı î	1	
	Pine,						- 10		1 4	3 -	-
	All other kinds, Middlefield.	•	•	:	•	:	12 4	25 <b>6</b>	3	8	_
	Beech and birch,						2	3	$\frac{2}{2}$	5 1	-
	Maple, All other kinds,		:	:	:		1	$\frac{1}{2}$	1 -	2	_
-	NORTHAMPTON, .						50	3	2	25	2
	Beech and birch, Chestmit		•	•	•	•	20	- 1	-	9	_
	Maple,	:	:	:	:		1	_	-	- 1	_
	Oak,		•	•	•		28 1	2	1 1	10 6	1
	Pine,	:	:	:	:		-	-	-	- 1	1 3
	Pelham,				•		4	73	39 19	40 6	3
	Beech and birch, Chestnut,		:	:	:	:	$\frac{2}{1}$	49 3	5	10	_
l	Maple,						1	15	12	17 2 5	1
	Oak, Pine,			:	:	:		2 3	2 1	5	i
	All other kinds,						-	1	-	- 24	1
	Plainfield,		•	•	•	:	2 1	_	3 2	23	_
Ì	Maple,	:			:		î	-	1	_	-
ĺ	Pine,				•	٠	- }	15	-	- 1	_
	All other kinds, Prescott,	:	:		:		2	15	15	27	1 1 1 - - - 1
	Beech and birch,						-	4	2	1 10	<u> </u>
	Chestnut, Maple,	٠	•	:	•	•	_	2 2	11 2	8	_
1	Oak,	•	•	•	•			5		4	1

FORESTRY — Continued.

10 ears	45 Years	50 Years	55 Years	60 Years	65 Years	70 Years	75 Years and Over	Number of Cuttings at All Ages	Woodland of Farm Land
3	_	s	_	_	_	my		63	27
1	_	5 2	_	_		_	_	56	
1	-	2	-	-	_	-	-	3	-
1	_	1	_	_	_	-	_	1	-
1	_	-	_	- - -	_	_	5	57	17
-	-	-	_	-	-	-	-	3	-
-	-	-	-	-	-	-	ī	12	_
-		_	_	-	_	_	2	13 13	_
1	-		_		-	-	1	1.3	-
-	-	-	-	- - -	-	- - - - - - -	1	17	27
3	-	_	-	_	-	_	3 -	3	2.
3	-	_	~	_	_	-	1	6	_
-	_	-	-	_	-	-	2	5	-
- - 1	_	_		-	-	_	-	2 1	-
1	_	61	_		_	1	1.4	83	83
	-	42	-	-	-	-	10	4.9	-
-	_	42 2 17	-	-	_	1	10	14 2:3	
- 1 17 1 4 5	3	26	2	- - - - 4		_	2 5	- TS1	22
i	-	1	-	1	-	~-	1	27 58	-
4	1	Ţ	1	1	-	-	1	58	=
6	1	5 10	1	- 1	-	_	1 3	25 54	_
1	î	2		î	~	-	-	12	_
		1	-	-	-	-		5	_
- - 1	-	2 -	-	1_	-	-	3	22 1	. 63
1		1	_	1	_	_	ī	12	_
1	-	- !	-		-	-	1 1	12 5 3	-
_	-	1		-	-	-	ī	3	-
21	_	12	_		-	-	4	$\begin{smallmatrix} 4\\161\end{smallmatrix}$	16
21 8 8 3 3	-	12 2 1	-	-	- 1	Ξ		10	_
8	-	1	-	-	_	_	2 7 7 7	45	-
3 2	-	6	_	-	_	-	5	11 42	_
3	_	3	_	_	-	-		39	_
3	-		-	-	- 1	-	-	14	27
-	-	2	- [	-	-	-	-	$\frac{14}{2}$	27
_	_	_	_	-	-	_	_	2 2	-
-	-	-	-	- 1	-	-	-	2 2 2 6	_
-	-	-	-	-	-	-	-	2	-
- - - - - 23	-	- - - - 2 11	_		- - 2 - 1	_	30	244	28
10	- 1	2	_	16	-	$\hat{2}$	10	94	
6 3 -2 7 5 1	-	$\frac{2}{3}$	-	-		4 2 2 2	6	36	27
3	_	3	_	10	1	-	12	$\frac{56}{3}$	-
2	- - -	2	_	-	_	_	- 1	8	_
2		- 2 1 17	-	- 2 4	- 1		1 1	47	-
7	-	11	-	4	-	14 9	20	83 44	27
1	-	-		2 - 2 1	- - - - - - - -		5 7	12	_
1	-	- 6	-	2	-	5	8	12 27	_
3 1	-	2 1	-		- 1	-	-	88	20
1	-		-	- - -	_ !	-	_	31	_
1	_	- - 1	-	_	_	_	_	2	_
1	-	-		-	-	-	_	2 42	-
-			-		- 1	-	- 1	10	-
15	ī	3	_	1 -	_	_		178	40
1	- 1	-	~	- '	- 1	-	i - I	77	-
8	-	I	-	-	-	-	- 1	28	-
2	1	1	_		_	-		48 1	-
$\bar{3}$	-	-	-	_	_	_	_	13	
-	-	- 1	-	-	-	-	-	2	
1	_	1	-	-	-	-		i) I	20
-		-	_	_	_	_		-1-2	
-	- 1	1	-	- i	-	-	- 1	1	
-	- 1	- 22	-	-	-	-	-	1	-
2		1	-	-	_	_	2	10	22
15 1 1 8 1 2 3 - 1 1 1 - - 3 3 2 1 1 1 2 2 3 1 1 1 1 1 1 1 1 1 1 1	1	- - - - - - - - - - - - - - - - - - -	-	-	-		2	2 178 777 28 48 10 13 21 27 2 1 1 128 10 55 18	20 20 20 20 20 20 20 20 20 20 20 20 20 2
2	-	3	-	-	- 1	-	1	18	- 1
11		()			. 1		1 1	91 1	

FORESTRY — Continued.

	TARRES AND					
KINDS OF V	Towns, and Wood.	Years and Under	20 Years	25 Years	30 Years	35 Years
пульеши:	E — Con.					
Prescott — Con.					_	_
Pine		1	2	_	4	-
All other kinds, Southampton,		10	12	7	21	2
Beech and birch,			4	2	1 7	2
Chestnut,		3	-	- !	5	_
Maple, Oak,		3	3	1	5	_
Pine,		2 2 5	3 2	$\frac{2}{2}$	-	-
All other kinds, South Hadley,		. 5	23	22	56	-
Beech and birch,		2	5	3 10	13	-
Chestnut, Maple,		.   -	1	3	4	-
Oak, .		2	7 2	5	22 11	-
Pine, All other kinds,		1	1	-	2	3
Ware,		. 5	112 69	69 27	20 1	-
Beech and birch,		5 -	18	22	4	-
Chestnut, Maple,			8 _	9	8 4	1
Oak		<u> </u>	15	8	3	_
Pine, . All other kinds,			2	2 64	52	$\frac{2}{2}$
Westhampton, .		46 2	50 S	22	รีง	_
Beech and birch, Chestnut,		. 4	11	20	11 5	_
Maple,		:	3	11 2	-	1
Oak,		.   -	4	- <del>1</del>	2 1	1
All other kinds,		. 39	21 3	5 -	59	i
Williamsburg, Beech and birch,		:   -	_	-	5	- 1
Chestnut,			1	-	21 17	1
Maple,		: =	i	-	8	-
Oak, Pine,			11	1	8 21	-
Worthington,		. 11 5	7	î	16	-
Beech and birch,		. 2	_	_	2	_
Pine, All other kinds,		. 4	4	_	3	-
MIDDLI	ESEX.	. 3	4	4	4	-
Acton, Beech and birch,		.   2	1	1	- 1	-
Maple,	· · · ·	. 1	3 -	2	2	-
Oak,		-	_	_	1 _	_
Arlington,*		15	. 63	5	23	1
Ashby, Beech and birch,		. 9	23	1	8	_
Chestnut,		•	2	_	2	-
Maple, Oak,		-	1	2	3 2	- - - 1
Pine,		1 5	8 28	• • • • • • • • • • • • • • • • • • • •	7	3
All other kinds, Ashland,		. 23	46	22 3	29	3 -
Beech and birch,		. 4 5	6 10	4	28	] -
Chestnut		. 7	11	6	5 8	3
Oak,		. 6	14	5 3	5	-
Pine,		: 1	1	1	1	- 9
Aver		. 1	2	19 3	11 2	2 - - 1
Beech and birch,		: 1	-	4	1	-
Maple,		-	1	5 7	2 5	1
6 Pine,			-	923	1	1
8   Bedford		. 12	27	3 -	10 1	-
Beech and birch,		. 9	6	1	3	-
0 Maple,		: i	6	1	3 3	-
2 Pine,		: - 1	8 1	1 _	-	-
3 All other kinds,		-		-	-	1    1
		. 9	13	14	25	1 1
4 Belmont,* 5 Billerica, 6 Beech and birch,			2	1	3	-

 ${\bf FORESTRY = Continued.}$ 

10	-15	50	55	60	65	70	75 Years and	Noted Nonher of trigger art	Peron; ges
e atrs	Years	Years	Years	Years	Years	Years	Over	All Au 8	I maland
		1	ł						
2 5 1		1 1	1				-	4 10	
1	_	5 -		_	_	_	10	7::	25
_	_	- - 1	- - - 1	_	-	_	3 3	20	-
- - - - - - - - 1	-	$\frac{1}{3}$	1	_	-	-	1	12	
-	-	5	_	_	_	_	1	17	-
-	-	- 1	-	_		_	_	1.1	80
1	_	1 -	-	_	-	-	- - - - - 1	1.1	-
1	-	- 3 1	-	~	-	-	-	15	~
- 1 3 1 21	-	- 3	-	-		_	-		25
21	2	- 5	-	3 -	-	-		102	25
7 3	1	- - 1	-	1	_	_	- - -	53 20	-
9	-	2	-	1		-		18	-
-	1 -	2 - - 13		27	-	_	1 27	0 ) 6	_
77 8 9 2 7 1 7 8 9 9 2 7 7 7 8 9 9 9 9 9 9 9 9 9 9 9 9 9 9 9 9	_	13	-	27 4	1 1		27	545 85	50
10 5 -	-	9 2 4	-	11		1 3	8 9	78 41	-
$\frac{2}{2}$		1	-	1 2 2 1	-	1		18	-
9	-	1	_	2	-	-	1 -	15 75	-
-	-	_	-		_	~	33		23
-	_	-	-	- - 1	-	-	-	23 1.0	-
-	-	-	-		-	-		Q.	-
2	-	00	-	12	-	10	53	151	24
3		21	_	10	_	9	14 15	99 24	_
3	-	- 6	-	- 2	-	- - 1	4	3 25	-
•			_			1	*	~ U	_
9	-	3	_	2	-	-	-	10	02
1	_	-		-	-	_	-	$\frac{5}{7}$	-
5 ! 2	-	2 1		2			- - - 5	11	-
-	-	- 6	-	-	-	· -	- 5	14	13 25
2	-	1	-	-	-	_	1		-
2	-	1	_	-	_	_	1	4 1	-
1 1 5 2 2 2 2 1 6 3 3 5	-	1	-	_		_	1 _	21	
3	_	1	-	-	- 1	-	1	21 48 129	
1	_	-	_	-	= .	Ξ.	-	1.5	
3	- ,	- 1	-	_		_	-	28 19 41	_
3	-	1	-	-	-	-	-	4.1	_
1	-	-	-			-			
-	-	-	-	-	-	- :	-	7	- 1
4	1	_	-	_	-	_	_	6 10	-
4	_	1	-	-	- 1	-	-	19	
4	-	2	-	-	-	-	-	4 47 7 6 10 19 5 5 5 16 10 11 11	
2	- 1	-	-	_	_	_	_	10	- 1
1	-	-2	=	-	-	-	_	11	_
1 1 4 4 4 1 1 4 4 7 2 1 1 1 7 9 9 7 7	1	1 2 2 2 2 2 2 2 2 2 2 2 2 2 2 2 2 2 2 2	-	-			-	3	50
9	1	-	-	-	-	-	_	72 13 4	47

FORESTRY -- Continued.

	COUNTIES, CITIES,	Towns, and		15	9.0	25	30	35
	KINDS OF V			Years and Under	20 Years	Years	Years	Years
	MIDDLESE	X — Con.						
Ві	illerica — Con.				1	6	9	1
	Oak,			1 1	9	4	10	_
	Pine, All other kinds,		: :	1 - 1	i l	1	1	-
B	oxborough,			16	19	9	9	1
D	Beech and birch,			2	1	1	1 _	_
	Chestnut,			1 3	- 2	1	3	_
	Maple,			3	9	3	1	1
	Oak, Pine,		: :	2	4	2	1	-
	All other kinds,			5	3	1	-	-
В	urlington,			1	1	-	l i i	_
	Maple, · ·		: :	-	1	_	- 1	-
	Oak, Pine,		: :	1	_	i -	3	-
C	AMBRIDGE,			-	-	- 8	16	-
	arlisle,			23 16	14 5	-	1 1	_
	Beech and birch,			10	-	-	1	-
	Chestnut,		: :	1	1	1	2	-
	Oak,			4	6	7	6 1	_
	Pine,			1 1	2	_	2	_
10	All other kinds, helmsford,		: :	6	9	15	16	4
10	Beech and birch,			3	5	4	5 2	-
	Chestnut,			-	1 -	1 3	2	1
	Maple,			- 1	1	4	2	2
	Oak, Pine,		: :	2	3	3	5	1
10	Concord,			20	19	18	16	3
	Beech and birch,			8 2 7	2 5	5	1	
	Maple, · ·		: :	7	10	8	10	1
	Oak, · · · · · · · · · · · · · · · · · · ·		: :	l i	2	3	5	1 1
	All other kinds,			2	-	-	7	
	Oracut,			1	2 -	_	i	1 :
	Beech and birch,			1	1 -	_	-	-
	Chestnut, Maple,		: :	1	2	-	1	1 :
	Oak,			_	-	_	3 2	. :
1	Pine			1 0	- 2	4	24	
	Onnstable, Beech and birch,		: :		1 ī	_	_	
	Maple,		: :	i	-	-	2 7	
	Oak,				1	2 2	13	
	Pine.				_			
١,	All other kinds, Everett,			1	3	-	5	
	Everett, • • • • • • • • • • • • • • • • • •				_	_	5 2 2 1	
	Oak, .				1	_	ĩ	
)	Pine,		: :	1	2	i -	-	
l   2   ]	All other kinds, Framingham,	: : :		. 17	$\frac{2}{34}$	23	10	1
<u> </u>	Beech and birch,				7 6	3 6	2	
1	Chestunt,	: • •			6	2	1	1
5	Maple, Oak,		: :	. 2	7	8 3	4	
7	Pine			. 3	3 5	3 1	$\frac{1}{2}$	
3	All other kinds,			12	18	24	20	
	Groton,	· · ·		. 12	4	1	1	
1	Beech and birch, Chestnut,	•		.   -	2	4	$\frac{2}{1}$	
2	Maple,			. 2	1 2	4 4	3	
3	Oak,			5	4	9	9	
1	Pine, All other kinds,	• •		. 1	5	2	4	
6	Ilolliston,			. 2	3	2	5	
7	Chestnut,			.   -	2	_	1 -	
3	Maple,			:   -	1	_	3	
9	Oak, · ·			.   -	-	1	1	
1	Pine, All other kinds,			. 2		1	93	
0123456789	Hopkinton			. 60	65 18	99	13	1 -
3	Beech and birch,		•	14 12	12	23	24	
1	Chestnut, .		:	15	13	28	21	
8	Maple, · · · Oak, · · ·			. 11	10	26	22 10	-
7	Pine,			. 5	8	8 3	3	2
8	All other kinds,			3 23	11	18	6	1
9	Hudson,		•	13	1	3 2	-	
	весси эпо пист.							

FORESTRY — Continued.

40 Cears	45 Years	50 Years	55 Years	60 Years	65 Years	70 Years	Years and Over	Number of Cuttings at All Ages	Woodland of Farm Land
3	1	-	-	-	-	_	-	22 28	-
2	_	_	_	-	_	_	_	5	_
5	1	-		-	-	-	-	60	26
ī	_	- -	~	-	-		-	5 3	_
i	1	-	-		_	_	-	11	-
- 2	-	_	-	-	-	-		20 11	~
1	-	_	_	_	-			10	-
4	-	2	-	-		- - - -	-	12	48
$\frac{1}{2}$	-	1	_	_	-	-	_	$\frac{2}{4}$	_
ĩ	-	î	-	-	_	-	_	6	-
ī	-	-	-	-	- 1	-	-	63	52
-	-	-	_		-	_	-	22	
-	-	-	-	-	-	-	-	1	-
- 1	_	-	-	-	-	_		5 23	- - - -
1	-	_	_	_	1	_	-	9	- 1
,-	-		-		-	-		3	
11	-		_	1_	-	_	1 1	70 19	45
-	-	-	-	- 1	-	-	! -	3	-
5	_	- 0	_	- -	_	_		6 17	_
5 7	-	5	_	1	-	_	-	25	i -
		2 5 2	~		-		-	85	34
-	_ ,	1	-	-	-	_		12 14	- -
3	- 1	-	-	-	-	-	-	39	-
4	-	1	-	= = = = = = = = = = = = = = = = = = = =	-	-	- 1	18 2	-
13	_			_	-	_	2	29	27
- 1	-	2	-	-	- i	-	2 - - -	2	
1 2	-	_		-	-	-		1 5	- -
2 7	-	1	-	-	-	-	-	12	-
3 9	-	1	- 1	-	-	-	2	9 44	44
	_	2 - -	-	-	_	-	_	2	
27	-	-	-	=	-	-	-	2	-
$\tilde{\tau}$	-	2	-	_	-	-	_	13 24	_
-	-	2 -	-	- 1	-	-	-	3	
6	_	_	-	- - -	-	_	-	8 2	1
-	_	-	- 1	-	_		-	2	- - -
-	-	- 1	-	-	-	-	-	2 2	-
6		7	-	1	_	-	1	109	24
1		- 1	-	1	- 1	-		20	
1	_	1	_ :	-	-	-	-	21 12	-
4	-	1	=	2 - 2		_	1	30	- - -
1	-	3	-	-	-	-		17	-
37 - 5 9	1	1 7	-	2	_	-	-	9 128	36
- 1	-	- 1	~	-		_	-	10	
1	_	3	-	2	-	-	-	20 14	-
9	_	3	-	_	-	_	-	24	-
	1	1	-	-	-	-	-		~
- 1	-	1	_	-	_	_	_	13	26
_	-	-	-	_	_	_	_	2	-
-	-	1 - 1	-		-	-	-	1	-
_	_		_	_	_	_	_	3	_
-	-	- 1	-	-	- 1	-	-	4	-
115		- 6 1 1 1 1 2 - 6 - 1				1		47 13 15 2 1 5 8 4 369 59 81 88 45 10 10 10 10 10 10 10 10 10 10 10 10 10	36
1	-	i	_	_	_	ī	_ ]	81	_
2	-	1	-	-	-	-	-	55	-
7	_	2	_	_	_	_	_	45	_
-	-	= 1	-	-	- 1	-	-	is	-
2	-	6	_	~	_	_	_ 1	70	30
_	_	_ 1	_	_	_			143	

Counties, Cities, Towns, and Kinds of Wood.	Years and	20	25	30	35
	Under	Years	Years	Years	Year
MIDDLESEX - Con.					
Hudson — Con. Maple,	. 2	3			1
Oak,	. 1	1	5	3	1
Pine,	. 2	3 4	4	2	I
Lexington,	. 2	2	3	. 5	1
Beech and birch,	: 2	1	1		-
Oak,	:	1	1 _	1	_
Pine,		-	1	2	
Lincoln,	: 2	6	15	1 15	
Lincoln, Brech and birch,	. 2	1	:5	2	-
Chestnut,	:   -	1	1	1 1	
Oak,		2	1	3	
Pine,	-	2	ĩ	3	-
Littleton,	. 55	45	26	5 23	
Beech and birch	. 18	S	5	2	
Chestnut,	: 5	9	3	- 1	
Oak,	. 2	14	10	5	
Pine,	. 1	6 8	6 2	8	
LOWELL,	. 4	13	10	1111	
Beech and birch,	. 3	1	1	-	
Chestnut,		3	2	1 ::	
Oak,		4	ā	7	
l'ine,	· ī	3	2	2	
MALDEN,	: 1	=	_	_	
Oak,	. 1	-	-	_	
Pine,	. 1 78	52	22	- 30	1
Beech and birch,	. 29	8	2 7	1	
Chestnut,	. S	7	7	7	
Maple,	10	15 8	3 5	5 6	
l'ine,	. 8	10	3	S	
All other kinds,	. 11	4 5	2 -	3 4	
Beech and birch,	1	1	-	-	
Maple,		_	-	1 1	
Pine,		4	-	22	
Medford	. 1	1	1	2	
Beech and birch,	1 -	1	1 -	1	:
Pine,		-		1	
Melrose,	. 2	2	4	1	
Maple,	- 1	-	1	-	
Oak,	: 1	1	2	1	
Pine,		3	1	2	
Oak,		1	-	1	
Pine,	: 1	2	_ I	1	
Newton,	-	-	2	4	
Beech and birch,	.   _	_	1 -	1	
Maple,	:   -	_	_	-	
Oak,	.   -	-	1	2	
Pine,	:	_	_	1	
North Reading,	17	13	10	20	
Beech and birch,	: 11	2 3	1	4	-
Oak,	. 3	2	3	- 6	
Pine	. 1	6	6	12	
All other kinds,	. 1	1	1	5	-
Beech and birch	: 2	-	- 1	-	-
Chestnut,	: -	_	-	1	
l'ine,	. 1	1	_	î	
All other kinds	.   - 8	5	1 12	11	3
Reading,	. 8	-	13	-	-
Maple,	. 4	3	2	3	1
Oak,	. 1	-	5	3	j

FORESTRY — Continued.

40	45	50	55	60	65	70	75	Number of Cuttings at	Woodland of
lears	Years	Years		Years	Years	Years	Years and Over	All Ages	Farm Land
-	-	1	-	-	-	-	_		-
1	_	1 3	_	-	_		-	13 15	_
1	-	-	_	-	_	_	_	15	-
-	-	1	-	-	-	-	-	1.1	22
_		1	_	_	_	_	_	4	_
_	-	_	_	-	-	_	_	2	-
-	-	-	-	-	-	-	-	4	-
11	_	2		1	_		- 4	$\frac{1}{56}$	35
_	_	:	_	-	-	_	-	Š	-
_	-	-	- 1	1		-	- 1	4	
3 6	-	-		_	-	_	$\frac{1}{2}$	$\frac{7}{15}$	-
2	_	22	_	- 1	_	_	ī	17	_
-	-	-	-	-	-	-	-	ā	-
9	_	4		-	-	-	2	145	31
_	_	- 1	-	_	-	-	1	33 1	_
2	-	1	-	-	~	-	-	22	_
5	-	2	-	-	_	-	- 1	43	-
2	_	1 _	-	-	_	_	1 -	26 20	- 27
_	_	-		_	-	_		43	27
-	-	-	-	-		-	-	ő	-
2552	_		-	-	-	_		1 9	_
_	_	_ [	_ [	-	_	_		17	_
-	_	-	- !	-	-	-	_	ĩ	-
-	-	-	- j	- j	-	-	- 1	4	-
_	_	_	-	-	-	_	2	3 2	51
-		-	- 1	-	-	_	i	1	-
15	-	11	-	-	-	-	-	223	31
1 3	_	2	-	~	-	_	-	41 33	_
4	_	ĩ	-	-	_	_		43	-
4 3 2 2 3	- 1	5		-	-		- 1	41	-
2	-	2	-	-	-		-	36	-
3	_	<u>.</u> .	-	- 1	_	_	-	24 12	30
-	- 1	- 1	-	-	-	-	-	1	_
-	_	_	-	-	-		-	Į.	-
2			-	-	-	-	-	2 8	-
- 1 2 1	-	-	- 1	_	_	-	_	7	26
-	- 1	-	-	- 1	-	- !	-	3	-
1	_	-	-	-	-	-	-	2 2	-
2	_	_	_	_	_	_	_	15	32
-	-	-	-	- 1		-	-	2	_
1	-	_	-	- !	-	-	-	3	-
_	_		_	-	-	_	_	6 2	_
1	-	-	-		-	-	-	5	52
1	-	-	-	-	-	- 1	-	3	-
_	_ !	-	_	-	-	_	-	1 4	-
4	-	5		_	_	_	1	16	17
-		- 1	- 1	~	-	- [	-	1	-
1	-	1	-	_	~	-	-	9 9	-
i	_	i	_	-	_	-	_		_
1	- !	1	-		-	-	1	4	~
- 1	- !	1 5		-	-	- 1	- 1	1	
-	_	3	_	1	_		-1	87	60
4	- 1	1	-	_	-	_	_	14	_
1	-	3	-	-	- !	-	2	5 4 1 87 10 14 20 20 4 8	-
1	_	3		1	- 1		2	06	-
-	_	_	- 1	_	_		_	+	29
-	-	-	-	-	-	-	_	1	-
<u> </u>	-	-	-	-	-	-	- ,	1	-
_	_	_	_	_	_	_	-	1 1 4 1	-
-		- - 3 1 - - - - - - 8 1 2 2	-	1			1 2 2 2 2 2 2 2 2 2 2 2 2 2 2 2 2 2 2 2	1	29
1 10 4 1 1 4 1 1 9 9 1 1 3	-	8	-	-	-	-	4	61	47
1	-	- 2 1	-	- 1			- 0	61 2 17 14	- 1

				AGE OF T	REES AT TIME	AT TIME OF CUTTIS		
Counties, Cities, Towns, and Kinds of Wood.		Years and Under	20 Years	25 Years	30 Years	35 Year		
MIDDLESEX - Con.								
Reading - Con.								
Pine,		1	1	6	4	2		
All other kinds		$\frac{1}{3}$	1 14	5	1 33	2		
Beech and birch.		2	2	i	-			
Chestnut,		- 1	2 1	-	2	_		
Maple,		1	5	-	6	-		
Ouk,	: :	-	3 -	- 1	15 9			
All other kinds,	: :	- 1	3	3	i			
Shirley,		8 5	22	15	15	1		
Beech and birch,		5 1	22 3 3 3	* 2 2 2	1	]		
Chestnut,		1	3	2 2	4 2	]		
Oak,	: :	_	4	ĩ	ĩ			
Pine,		- 1	9	7	7	3		
All other kinds,		2	-	1 -	_	-		
Somerville,*			-	1	_	-		
Pine,	: :	_	_	i	_			
Stow,		7 2	18	14	16	2		
Beech and birch,		2	5	3	1	-		
Chestnut,		_	4	- 1	2	]		
Oak,	: :	4	$\overline{4}$	5	5			
Pine,		1	3	5	7	1		
All other kinds,		37	2 60	31	1 1	-		
Sudbury,	: :	13	6	4	17 1			
Chestnut,		1	1	-	î			
Maple,		- 1	_3	3	- 1	1		
Oak,		1 6	14	7	. 4	2		
Pine,		16	17 19	8 9	8	3		
Tewksbury,		2	5	11	21			
Beech and birch,		1	2	-	1	-		
Maple,			-	4	3	-		
Oak,	: :	1 -	1	3	8	-		
Pine,	: :	_	2	-	- 1			
Townsend,		6	29	25	16	2		
Beech and birch,		1	4	4 3		-		
Chestnut,	: :	- 1	5 3	2	1 1	7		
Oak,	: :		2	2	- 1	-		
Pine,		2	4	7	4	-		
All other kinds,	• •	$\frac{2}{1}$	11 6	7 8	10 3	1 2		
Tyngsborough,		<u>.</u> 1	2	-	- 1	-		
Maple,	: :	- 1	$\frac{2}{1}$	-	-	-		
Oak,		-	2 1	4	1	1		
Pine,		1 -	1_	4	2 -	1		
Wakefield,	: :	_	- 4	2	4	-		
Beech and birch,		-	1	- 1	-	-		
Maple,		-	1	1	-	-		
Oak,		-	2	- 1	- 4	-		
WALTHAM,	: :1	6	- 5 1	3	5	_		
Beech and birch,		2		- 1	1	-		
Maple,		2	$\frac{1}{2}$	$\frac{1}{2}$	$\frac{1}{2}$	-		
Oak,	: :	1 1	-	-		_		
All other kinds.	: :	_	1	_	1	-		
Watertown,†		- 1	<del>-</del>	-	-	-		
Wayland,		3	24 10	13 1	9	5		
Beech and birch,	: :1	2 -	10	1	-	-		
Maple,	. :	1	9	3	2	2		
Oak,	!	-	1	3	4	1		
Pine,			4	1	3 -	2		
All other kinds,		61	68	37	59	14		
Beech and birch.	: : !	22	21	7	8	_		
Chestnut,		_	1	1	2	1		
Maple,		10	12	5	8 22	4 5		
Oak,	•	15 4	17 9	15 7	13 13	4		
All other kinds,	: : !	10	8	2	6	_		
Weston,		18	35	23	52	6		
Beech and birch,		13	7	1 1	5	-		
Maple,		- 1	6	1	9	-		

FORESTRY — Continued.

40 čears	45 Years	50 Years	55 Years	60 Years	65 Years	70 Years	Years and Over	Number of Cuttings at All Ages	Woodland of Parm Land
		3	_	_	_	_	1	23	
5 -	_	i		-	-	-	î	5	-
3	-	_	-	-	_	1 _	_	61 5	31
-	_	-	-	-	_	-		3	-
- 1	_	-	-	-	-	1	_	12 21	
2 -	_	-	-	-	-	! -	-	13	-
23	_	-8	-	-	_	-	_	7 98	41
- 1	-	-	_		-	_	-	12	-
5 5	-		-	-	-	-	-	15 15	_
6	=	2 3		_	_	_	_	17	_
6 7	_	3.	-	-	-	-	-	36 3	_
-	- - - 3	_	-		_	_	-	-	1 -
-	-	-	- 1	-	-	-	-	1	39
	3	- 1	-	4	_	_	-	$\frac{1}{72}$	36
-	-	-	-		-	-	-	11	-
1	-	-		- - 2 2	-	_	_	1 10	-
2	1	-	-	2	-	-	-	21	-
3 1	1 1	1	-	2	-	_		24 5	_
7	î	2	-	3	1	-	3	168	37
-	-	1	_	- 1	_	_	1	24 6	-
1	1	_		-	-		-	8	-
3		1	-	1 1	1	-	1 1	3± 49	_
- 1	_	-	_	-	-	_		47	_
5	-	14	-	1	_	-	_	59 4	35
1	=	2 2	_	_	-	_	-	10	-
4	-	2 10	-	<u>-</u>	_	-	-	20 23	_
- 1	_	-		_	-	_	_	2	-
20	1	8 -	- - -	6	_	2 -	-	115 9	42
4	_	1	_	1	-	ī	] [	16	_
5 1	-	- 0	-	$\bar{1}$	_	_	-	13	-
4	- - - 1	9 9 9 9	- - -	4	-	1	-	29	-
6 4	-	3 6	-	1	-		-	40 34	45
			_	-	_	-	_	1	-
2 2	-	2	-	-	-	-	_	1 14	-
$\frac{2}{2}$	_	4	_	- 1	_	1		16	_
-	-		-		_	1	-	1 16	38
5 1	_	- - - -	_	_	_		-	2	- 37
1	-	-	-	-	-	_	-	3	-
$\frac{1}{2}$	10111011111111111111	_	_	-	_	1	_	s	-
-	-	1	- - - -	-	-	=	1	21	20
-	_	_	_		-	_	1	4 6	_
-	-	1	-	-	-	-	-	s	-
_	_	_	-	_	-	_	_	$\frac{1}{2}$	_
	-	-	-	-	-	-	-	_	. 5
2	_	I	_	1 -		-	_	13	31
-	-	-	-	-	-	-	-	1	-
1	_	- 1	-	_	_	_	_	11	_
_	-	-	-	1	-	_	-	14	-
13	-	10	-		-		- 2	075	40
1	i	- 15	-	_	-	_	-	60	-
1	-	1	-	-	-	-	-	47	_
4	3	4	_	-	-	_	2	87	_
1 1 1 1 1 1 1 1 1 4 4 5 1 1 1 1 1 1 1	7 1 3 3 3	13 14 4 4 4 4 3 3 -		1	-		3 - 2 1 1	58 13 1 18 11 14 1 275 60 7 47 87 47 47 27 152 21 13	40
13	1 -	3	ī	-		-	1	152	29
_	1 -	1	1 -	l _	1 _	1 _	=	91	-

	Counties, Citie Kinds of			s, AN	D		15 Years and	20	25	30	35
							Under	Years	Years	Years	Years
	MIDDLES	EX-	— Co	n.							
	Weston — Con.							10		20	
	Pine,	:				:	2 2	13 9	9 12	28 18	3
ŀ	All other kinds,		٠				1	-	-	1	7
İ	Wilmington, Beech and birch,	:	:	:			43 16	17	18 2	26 2	1 7
1	Chestnut						-	1	_	-	
	Maple,	•	٠			٠	5 8	3	2	7	2 3 2 -
į	T 111C.			:	:		11	13	9	9	2
	Λ II other kinds, Winchester,			٠		•	3 1	2	1 3	2 5	-
	Beech and birch,		:	:	:	:	1	ĩ	-	-	_
Ì	Oak,						-	1	2	1	1
Ì	Pine,	:	•	:		:	_	_	1	4	_
-	Woburn,						1	-	-22	5	-
ŀ	Beech and birch, Chestnut,	•	•	•	٠	•	1	-	1	1	_
١	Maple,		·	:	·		-	-	_	1	-
	Oak, Pine,	•	٠	•	٠		-	-	1	1	-
1	All other kinds,	:	:		:	:		_	-	-	į
1											
	NANTU	CK	ET.								
	Nantucket, Pine,	:				:	-	_	1 1	-	-
	NORF	OLI	ĸ.								
l	Bellingham,						23	8	8	34	1
l	Beech and birch,	÷	·	·	·		8	-	-	-	_
l	Chestnut, Maple,			٠		•	$\frac{2}{1}$	2	-	2 5	
ı	Oak,	:	:		Ċ	:	3	2	5	15	1
	Pine,						2 7	2 2	$\frac{1}{2}$	5 7	-
1	Braintree,	:	:	:	:		4	7	3	6	_
	Beech and birely. Maple,		٠			٠	- 1	1	_	_	-
	Oak,		:				1	-	1	2	_
	Pine						1	2	1	2	-
	All other kinds. Brookline,					:	1	4 2	1 5	$\frac{1}{2}$	_
l	Chestnut,	÷	:	:	:	Ċ	-	-	ĭ	-	-
	Maple, Oak,					٠	-	1	3	_	-
	Pine,	:		:		:	_	-	-	1	_
-	All other kinds, Canton,		٠	•	٠	•	21	21	1 22	24	5
	Beech and birch,		:		:	:	13	7	1	-	1
	Chestnut,						2	1	2 4	3	-
	Maple,	:	:			:	2	6 5	6	4	1
	Pine, All other kinds.						- {	- 2	6 7 2 3	9	1 3
	Cohasset,	:	:	:	:	:	4	9	3	$\frac{1}{12}$	_
1	Beech and birch,						-		-		-
	Maple, Oak,			•	•	•	_	-	-	2	
	Pino	:	:	:	:		-	1	1	i	_
	All other kinds, Dedham		٠	•		•	- 4	8 15	2 14	16	6
-	Beech and birch,	:	:		:	:	2	2	-	-	-
	Chestnut,						- 1	- !	4	-1	- 1
	Maple, Oak,	:	:	:	:		1	2 5	5	7	1 2 3 - 4
	Pine,						-	3	2	6	3
	All other kinds. Dover,	•				:	9	3 18	3 22	1 22	4
	Beech and birch,						7	3	_	_	
	Chestnut, Maple,	٠		•		•	-	3	2 5	2	_
	Oak,			:	:	•	1	6	11	4 7 7	2
1	Pine,	٠					1	3	3	7	2
	All other kinds, Foxborough,	:	:		:	:	19	3 23	15	2 5	2 2 2 7
1	Beech and birch,						4	3	-	1	-
							3	2	1	_	-
	Chestnut, Maple,	•	•				4	5	3	-	-

40	45	50	55	60	65	70	75	Number of Cuttings at	Woodland	
ears		Years	Years	Years	Years	Years	Years and Over	All Ages	Farm Land	-
8	-	1	1	-	-	~	1	66	_	
3	-	2	-	_	-	-	-	49	-	i
1 21	_	- 6	_	1	_	_	2	:; 141	51	
2	-	_	-	2	-	_		22	_	i
	_	~	_		-	-	-	1	-	
4 7	-	1		~	-	_	1	21 32	_	
7 .	-	5	-	-	-	-	-	56	-	
1	_	-	-	1	-	2	1 -	9 16	28	
2	_	_	_		_	-		2	: -	1
_		-	-	-		1	-	6	-	
1	_	_	_	_	_	1	-	i	_	
-	-	2	_	2	_	_	1	13	28	1
-	-		-	-	-	-	-	3	-	
-	_	-	_	-	-	_	_	1	_	
_	_	- - 2	_	1	_	_	1 -	1 4	_	
-	-	Ξ.	_	ì	-	_	_	3	-	ĺ
- '	-	-	-	-	<b>'</b>	-	1	1	-	
1										
ŀ										
_	_	_	_	_	-	_	_	1	2	1
_	-	_	: -	_	_	_	_	1		1
1										
		1								ì
6	-	6	_	<del>-</del>	-	_	_	80 <b>8</b>	42	
	-	_		_	_	_	_	4	-	i
- '	-	1	-	-	-	-	-	9	-	1
- 2 3	-	1 4	-	-	-		-	29 17	_	
1	-		-	_	-	_	-	19	_	
-			-	_	-	=	1	21	39	
			-	_	_	-	-	1 1	_	
_ ,	-	_	-	-	-	_	-	4	_	
-		; -	-	-	-	=	-	6	-	1
1	-		_	_	_	_	1 -	9	23	
_	-	-	i -	-	-	=	i -	1		
-	~	-	-	_	-	-	-	1	_	
1	_	-	_	_	_	-	i = .	4 2	_	
-	-	_	-			-	_	1	_	i
9	_	4	-	-	_	1	3	110	45	
5	_	2	_	_	_	-	<u> </u>	- 6	-	1
	-	2	-	-	_	-	-	23	_	į
1	-	1 1	=	_	_	1 -	1	25 25	-	ŀ
3 -	_		_	_	_		2	-9	_	
2	-	- 5	-	1		-	-	90	39	ŀ
-	-	1	-	-	-	_	_	1 3	-	١
_	_			_	_		-	1	-	-
-	-	1	-	1	-	-	1 -	5		İ
2	-	-	-	-	= =	-	1	20	-	
6	1	1 2	-	_	1	_	1	4	41	ì
1	-	-	! -	-	-	_	<u> </u>	j	-	i
2	-	-	-		1	**	_	15	i -	-
1	1		_	_	1	1 -		18	_	l
-			_			-	-	7	-	l
5	1	4	-	-	- - - 1	-		86	4.5	The second desired the second
_	_			_	-	. –	-	. 10	-	
- !	_	1	-			_	-	1:3	_	
1	-	1	-		1	-	-	2.1	- 1	
1 2 2 3 1	1	1 1	_	-				===	_	i
- 1	_			_	1 -	-		, 7	54	1
*2 1		-	-	_	-	_	-	8	j -	i
-	-	1								
1 -	1	2 4 4 - 1 1 1 1 1 1 1 1 1 1 1 1 1 1 1 1 1		-	-			60 4 1 15 24 18 5 86 19 10 10 10 10 10 10 10 10 10 10 10 10 10	41	ì

COUNTIES, CITIES, TOV	VNS, AND			AGE OF T	REES AT TIME	S OF CU
KINDS OF WOO		15 Years and Under	20 Years	25 Years	30 Years	35 Yea
NORFOLK - C	on.					
Foxborough - Con.						
Pine,		1 -	8	-	-	
All other kinds, .		40	47	200	1	
Franklin,		5	1	26 1	10	
Chestnut,		1	1	2	2	
Maple,		$\frac{2}{2}$	4 7	6	1 3	
Oak,		2	6	7	3	
All other kinds, .		28	28	8	1	
Holbrook,		_	4	4	4	
Maple,		- 1	-	-	1	
Oak,		-	-	_	1	
Pine,			4	4	$\bar{2}$	
Hyde Park,*		-	-	-	-	
Medfield,	: : : :	1	5 1	5 2	5	
Chestnut,		-	_	-	1	
Maple,		_	-	1	$\frac{1}{2}$	
Oak, Pine,		1	$\frac{2}{2}$	1 1	ĩ	
Medway,			5	4	$\hat{3}$	
Beech and birch, .		-	1	1	1	
Chestnut, Maple,			3	1	i	
Oak,		-	1	1	1	
Pine,		_	_	1	- 1	
Millis,		-	-	3	3	
Chestnut,		-	-	_	1	
Maple, Oak,		- 1	_	3	1	
Pine,		-	-	- 1	1	
Milton, Beech and birch,		_	-	-	2	
Chestnut,			-	-	1	
Maple		-	-	_	ī	
Oak,		5	3	1	2 .	
Beech and birch, .		1	-	-	- 1	
Chestnut,		$\frac{1}{2}$	-	-	-	
Oak,		ĩ	1	1	1	
Pine		-	2	13	1	
Norfolk,		21 3	29 1	1	13	
Maple,		1	1	2	3	
Oak,		9 3	17 5	4 6	5 5	
All other kinds		5	5		-	
Norwood,		9	6	23	4	
Beech and birch, . Chestnut,		$\begin{array}{c c} 1 \\ 2 \end{array}$	- 1	3	-	
Maple,		1	1	7	1	
Oak,		2 1	2 1	7 3	$\frac{2}{1}$	
All other kinds, .		2	2	3	-	
Quincy,*		23	- 54	61	27	
Randolph,		6	10	6	2	
Chestnut,		3	8 9	10	5 5	
Maple,		4	15	16	5	
Pine,		-	1	6	6	
All other kinds, .		6	11 22	14 9	4 3	
Sharon,		3	22 5	1	$\frac{3}{2}$	
Chestnut,		-	3 4	3 2	_ i	
Maple,		-	6	2	1	
Pine,		1	-	1	- 87	
All other kinds, .		$\frac{2}{15}$	4 73	29	37	
Stoughton,		4	17	2	3 !	
Chestnut,		3	14	5 6	3 7	
Maple, Oak,		4	12 15	10	7	
Pine,		3	-	4	12	
All other kinds,		1	15	2	5	

FORESTRY — Continued.

40	45	50	55	60	65	70	75	Total Number of	Percentage of Woodland	
icars	Years	Years	Years	Years	Years	Years	Years and Over	Cuttings at All Ages	of Farm Land	
3	_	_	_							į
~	_	-	-	-	-	_	_	11 1	_	1
_		_	_	_	_	-	-	123	40	Ì
- - - - 5		-	-	-	_	-	-	7 6	_	
~	_		_	-	-	_	-	9	-	ŀ
-	-	-	-	-	-	-	-	18 18	_	
	-	1	-	-	_	_	-	65	~	١.
1		-	-	-	-	-	-	18 1	50	
-	-	-	-	_	-	_	-	1 ]	-	1
$\frac{2}{2}$	-	1	-	-	-	-	-	$\frac{1}{2}$	_	1
_	_	- 1	-	-	-	-	-	13	-	1
3	-	2	-	-	-	_	1	24	43 28	1
-	-	_	_	_	_	-	- 1	3	-	1
-	-	1	-	-	-	_	-	1 3	-	1
3		1	-	-	_	-	-	3 7	- [	2
3	-	-	-	-	-	_	1 -	10 19	31	2
1	_	-	-	-	-	-	1 - 1	2		.5
- !	- 1	=	- 1	_	_	_	-	3 5	-	- 2
1 1	-	-	-	_				6	-	2
-	-	- 3	- 1	-	-	_	- - 2	2 1	-	22.22
5 1	_		-	1 -	-	-	2	17	35	:
- 1	-	1	- 1	-	_	_	_	2	-	3:
3	_	2	-	1	-	-	1	8	-	3;
2	-	-	- 1	-	-	_	1 -	6	15	3:
1	_	-	-	-	_	-	-	1	-	36
1	-	-	-	-	-	_	-	1		37
2	-	-	-	-	-	-	-	1	- !	30
-	-	-		-	-	_	-	13		41
-	-	-	-	-	-	-	- ]	1	-	4:
2 2 2 1	-	-	- 1	-	_	_	-	2 4		4:
2	-	_	-	- 1	-	-	-	5	- 1	45
1	- 1	-	- 1	- 1	_	-	-	83		$\frac{46}{47}$
1	-	-	_	_		-	-	8	-	44
	-	-	-	-	~	_	-	37 22		$\frac{49}{50}$
-	-	-	_	1	-	-	-	10	- 1.	51
-	-	-	-	- 1	~	-	-	43		52 53
-	-	-	_	_	-	- (	-	5	-   :	54
	-	-	-	1	-	=	-	10 14		55 56
-	-	-	-	_	-	-	-	6	- 1	7
)	- <u>-</u>	ī	- !	- 1	-	-	-	7		58 59
- 1	-	-	1 -	1	-	-	-	183	55 6	30
ı	_	1	-	-	-	- 1	-	25 28		11 12
		-	1	-	-	-	-	29 43		
	-	-	-	1	-	-	-	23 25	- 6	4
}	-	_	-	- I	_	_	-	35 50	- 6 - 6	6
	-	_	-		-	-	-	10	63 6	4
	-	-	-	_	_	_	-	9 8	- 6	9
	-	-	-	- - 1	-	-	-	10	- 7	I
	-	-	-	1	_	_	-	6 7	- 7	2
.	1	1	-	ī	-	-	3	172	56 7	4
	-	_	-	_	_ [	-	-	26	-   7	5
	-	1	-	- - 1	-	_	3 1	26 26 29 39	- 7	15 7
	1	1	-	_			- - 1	39 27 25	- 60 60 60 60 77 77 77 77 77 77 77 77 77 77 77 77 77	8
		1	1				- 1	41 1	- 1.79	

	Communa Charas Formers Aug			AGE OF T	REES AT TIM	E OF CUTTING
	COUNTIES, CITIES, TOWNS, AND KINDS OF WOOD.	Years and Under	20 Years	25 Years	30 Years	35 Years
	NORFOLK - Con.					
1 2	Walpole,	12	$\frac{22}{2}$	19 1	19	_
2 3	Chestnut,	-	_	1	1	-
4 5	Maple,	1	3	5	1 8	
6	Pine,	- 1	2	2	9	_
7 8	All other kinds,	10 2	15 5	6 10	13	_
9	Beech and birch,	ĩ	ä	1		-
10	Chestnut,	-	_	2	$\frac{2}{1}$	_
12	Oak,	_	-	1	4	_
13 14	Pine,	1	2	$\frac{2}{3}$	4 2	_
15	All other kinds,	5	6	7	13	1
16	Beech and birch,	2 -	1 1	-	2	-
18	Chestnut,	1 -	_	1	3	1
19 20	Oak,	- 1	-	2 1	5 1	- 1
21 22	Pine,	2	1	3	2	19
22 23	Wrentham,	81 21	55 3	26 3	81	19
21	Beech and birch,	11	10	5	9	1
25 26	Maple,	9 21	8 21	9	4 15	8 6
27	Oak,	18	11	ő	2	4
28	All other kinds,	1	2	_	1	-
l.	PLYMOUTH.					
29 30	Abington,	$\frac{9}{2}$	$\frac{13}{6}$	25 4	17 1	18
31	Maple,	3 3	3 1	8 9	4 8	5 9
32	Oak,	1	3	4	4	3
34	All other kinds,	14	12	22	30	1 14
35 36	Bridgewater,	7	4	1	2	2 6
::7	Maple,	2 4	1 7	5 9	8 15	6
38	Oak,	1	-	7	5	4
40	Brockton,	4	$\frac{14}{2}$	13	17	4
41	Beech and birch,	_	-	-	~	-
43	Maple,	2 2	4	3 8	$\frac{2}{7}$	1
44 45	Oak,		1	2	8	2
46	All other kinds,	~	3	21	14	2 - 3
47 48	Carver,	-	1	_	_	-
49	Maple,	_	1	$\frac{2}{12}$	3	3
50	Oak,	-	1	7	2	-
52	Duxbury,	1	14	10	20	2
53 54	Beech and birch,	-	2		1	-
55	Oak,	3	$\frac{6}{4}$	3 7	4 14	2
56 57	Pine	-	2	-	1	3 2 2 - 2 2 4
58	East Bridgewater,	15 7	12 1	28 2	20 1	_
59 60	Maple,	3	2	9	6	1 3
61	Oak,	4	5 4	8 9	. 7 6	-
62	All other kinds,	_	-	- 5	-	1
61	Halitax,	2	-	3	11	_
65 66	Maple,	1	_	-	1	1
67	Oak,	1 -	-	2	2 7	-
63	All other kinds,	- 1	-	7	-	- - 4
70 71 72	Hanover,	1 1	6 5	7	29	-
72	Maple,	-	~	1	9 7	1 -
7.3	Oak,	_	_	ã Ì	13	• 2
73 74 75 76 77	All other kinds,	-	l l	29	40	1 9
76	Hanson,	16 12	15 5	5	1	_
78 79	Maple,	3	4	9	6	2 3
mr -	Oak,	1	3	7	11	3
79 80	Pine.	-				1

FORESTRY — Continued.

AND NU	MBER OF C	UTTINGS AT	AGE SPEC	IFIED			-	Total	Percen	tages
40 Years	45 Years	50 Years	55 Years	60 Years	65 Years	70 Year		Number	of Wood	and
6 	1	7 1 1 4 1 1		3 - 1 1 1 1 1			1	\$9 5 2 7 20 20 20 35 35 4 2 2 6 42 6 1 1 5 10 7 13 242 27 13 32 56 5	28	2 3 4 5 6 7 8 9 10 11 12 13 14
6 - 2 2 2 - 1	1 1 2 2	2 - 1 1 - 1 1 2 2 7 2 - 1 1 5 5 8 - 2 2 3 3 3 10 - 1 2 2 8 8 2 2 16 6 3 3 3 10 - 1 5 5 4 4 - 1 5 5 5 8 - 1 5 5 5 8 - 1 5 5 6 7 1 5 5 6 7 1 5 6 7 1 7 1 7 1 7 1 7 1 7 1 7 1 7 1 7 1 7	1	1 1 1 1 1 1 1 1 1 1 1 1 1 1 1 1 1 1 1 1			1 1 1 1 1 1 1 1 1 2 2 6 6 4 1 1 2 1 1 2 1 1 2 1 1 2 1 1 1 1 1 1 1	94 13 27 33 19 2 125 16 30 49 30 56 2 1 12 23 35 1 1 29 35 1 23 4 1 24 4 35 4 4 1 24 4 35 4 4 4 4 7 4 7 4 7 4 7 4 7 4 7 4 7 4 7	62	29 30 31 32 33 34 35 36 37 38 39 40 41 42 43 44 45 46 47 48 49 51 52 53 54 66 67 68 67 68 67 68 67 68 67 68 68 68 68 68 68 68 68 68 68 68 68 68

	COUNTIES, CITIE	s, Tows	s, an	D				AGE OF I	REES AT TIM	E OF CUTTING
	Kinds of					15 Years and Under	20 Years	25 Years	30 Years	35 Years
	PLYMOUT	TII — Co	on.							
1	Hingham,					3	4	8	10	_
2	Beech and birch,					2	$\frac{2}{2}$	- 1	2	-
4	Maple, Oak,	: :	:	:	:	-	-	2 2 2 2	2	
5	Pine,		•			1	-	2	2	-
7	All other kinds, Hull,*	: :	:	:	:	_	_	-	4	_
8	Kingston,					17	27	18	45	2
0	Beech and birch, Maple,	: :	:	:		1	6	2	$\frac{2}{8}$	ī
1	Oak,					5	12	6	17	1
$\frac{2}{3}$	Pine, All other kinds,		•	•		7	9	9	17 1	-
1	Lakeville,	: :		·		2	14	71	53	12
5	Beech and birch, Maple,			•	:	ī	9 2	5 16	1 8	- 6
7	Oak,	: :	:	:		î	1	28	21	2
8   9	Pine, All other kinds,				•	-	2	22	$\frac{22}{1}$	4
0	Marion,	: :	:	:	:	_	3	1	3	3
1	Maple,					-	-	_	1	1
3	Oak, Pine,	: :	:	:	:	- - - 4	3	1	2	1 1
1	Marshfield,					4	9	18	42	9
5 6	Beech and birch, Maple,	•	•	•	: '	3 1	1 3	2 3	7 9	ī
7	Oak,	: :	÷	:	:	-	3	9 1	14	7
8 9	Pine,		•	•	•	- 1	2	2 2	11 1	1
0	Mattapoisett,	: :	:	:	:		3	18	32	1
1	Beech and birch,				٠	-	1	- 1	7	-
2	Maple, Oak,		:	:		-	$\frac{1}{2}$	17	23	1
4	Pine,	: :				-	-	-	2	=
5 6	All other kinds, Middleborough, .			•	:	- 0	24	111	119	59
7	Beech and birch,	: :	:	:			15	10	7.	2
9	Maple, Oak,		•		٠	1 1	$\frac{2}{2}$	25 40	18 56	23 17
0	Pine,	: :	:	:	:		4	31	36	17
1	All other kinds,		•			4	1 8	5 16	2	10
$\frac{2}{3}$	Pembroke, Beech and birch,	: :	:	:		3	3	1 1	40 1	10
4	Maple,					-	1	1	7	1
5 6	Oak, Pine,		•	•	•	-	$\frac{2}{1}$	9 5	25 7	4
7	All other kinds,	: :	÷	:		1	1		-	1
9	Plymouth, Beech and birch,			•	•	1	3	18	50 1	1_
0	Maple,	: :	:	:	:	-	1	-	2	-
1	Oak,			•	•	1 -	2	12 6	32 15	1
2 3	Pine, All other kinds,	: :	:	:		- 1	_	- 1	-	_
1	Plympton,			•		28 11	15 4	15 1	21 1	-
5	Beech and birch, Maple,	: :	:	:		7	5	1	4	_
7	Oak,					4	5	7	6	_
9	Pine, All other kinds,	: :	:	:	:	5	1 -	6	10	_
0	Rochester,					-	4	19	63	12
$\frac{1}{2}$	Beech and birch, Maple,		•	•	•	_	1	2	7	1
3	Oak,	: :				- 1	3	15	51	10
1	Pine, All other kinds,			•	•	-	-	2 -	5 <del>-</del>	1 -
5	Rockland,	: :	:	:			-	5	6	2
7	Maple					_	<del>-</del>	1 1	1 3	2 - -
9	Pine, All other kinds,	: :	:	:	:	-	_	5 1 2 2 -	2	
0	Scituate,					1	2	-	3 -	
1 2	Beech and birch, Maple,		:	:		_	_	-	3	- - - - - 4
3	Oak,	. :				-	-	-	-	-
1	Pine,		•	:	:	1	1	_	-	_
6	South Abington, .	: :	÷			10	12	5	23	
123456789	Beech and birch, Maple,		•	:	•	6 2	$\frac{4}{2}$	1 1	4 5	<u>-</u>
9	Oak	: :	:	:	:	1	4	2	7	2
0	Pine, South Scituate, .			•	٠	1	$\frac{2}{7}$	1 56	$\begin{array}{c} 7 \\ 23 \end{array}$	1 11
	Bouth Schuate. •				•		2	2		-

FORESTRY — Continued.

40	45	50	AGE SPECIF	60	41-		7.5	N	Total imber of	Percentages	
Years	Years	1 ears	Years	Year	65 Year	S Year	**	and Cur	ttings at II Ages	Woodland of Farm Land	
1 - 19 - 3 8 7 1 5 1 2 2 2 - 4 1 7 - 8 - 1 5 2 - 6 8 1 7 9 9 1 - 4 - 6 5 2 1 8 22 5 1 6 4 6 5 5 2 2 2 2 2 3 3 3 3 3 3 3 3 3 3 3 3 3		1		1 1 1 1 1 1 1 1 1 1 1 1 1 1 1 1 1 1 1 1				1 1 1 1 1 1 1 1 1 1 1 1 1 1 1 1 1 1 1	14 S S S S S S S S S S S S S S S S S S S	66	234567300123455

FORESTRY — Continued.

				Age of Te	EES AT TIME	OF CUTTING
	COUNTIES, CITIES, TOWNS, AND KINDS OF WOOD.	Years and Under	20 Years	25 Years	30 Years	35 Years
	PLYMOUTH - Con.					
1 2 3 4 5 6 7 8 9 10 11 12 13 14 15 16	South Scituate — Con.  Maple, Oak,	1 1	2 2 1 1 4 3 3 - 1	14 24 12 4 10 1 1 1 3 5 4 - - 1 1 1	9 11 -3 18  8 10 12  . 3 6 6 8	10 1 4 - 1 2 1 1 1 - - - 1
	SUFFOLK.*					
17 18 19 20			- - -	- - -	- - - -	-
	WORCESTER.	Bread and a second		_	10	9
7	Beech and birch, Chestnut, Maple, Oak, Pine, All other kinds, Athol, Beech and birch, Chestnut, Maple, Oak, Pine, All other kinds, Auburn,* Barre, Becch and birch, Chestnut, Maple, Oak, Pine, All other kinds, Berlin, Berlin, Becch and birch, Chestnut, Maple, Oak, Pine, All other kinds, Berlin, Becch and birch, Chestnut, Maple, Oak, Pine, All other kinds, Blackstone, Becch and birch, Chestnut, Maple, Oak, Pine, All other kinds, Becch and birch, Chestnut, Maple, Oak, Pine, All other kinds, Becch and birch, Chestnut, Maple, Oak, Pine, All other kinds, Becch and birch, Chestnut, Maple, Oak, Pine, All other kinds, Becch and birch, Chestnut, Maple, Oak, Pine, All other kinds, Becch and birch, Chestnut, Maple, Oak, Pine, All other kinds, Becch and birch, Chestnut, Maple, Oak, Pine, All other kinds, Becch and birch, Chestnut, Maple, Oak, Pine, All other kinds, Boylston, Beech and birch, Chestnut, Maple, Oak,	21 10	17 6 - 4 1 3 3 3 1 1	7 1 1 3 1 1 1 1 2 1 2 1 9 5 4 3 2 2 3 2 2 4 6 1 1 2 2 4 6 1	19 7 - 5 2 2 3 2 2 2 1 1 1 2 2 2 1 1 1 7 1 5 - 1 2 2 2 4 2 4 2 5 4 8 5 - 1 4 4 3 8 5 1 1 1 4 4 3 8 5 1 1 1 4 4 3 8 5 5 5 5 5 5 5 5 5 5 5 5 5 5 5 5 5 5	2

12	40	45	50	55	60	65	70	7.5	Number of Cuttings at	Woodland
$ \begin{array}{c ccccccccccccccccccccccccccccccccccc$								Years and Over	All Ages	Farm Land
77	13 16 5 21 -	- - 1 -	6 11 - 3 - -	-	2 2 2 2 2 2 2 2 2 2 2 2 2 2 2 2 2 2 2 2	- - -	- - - -	1 1 -	58 50 16 60 1 2	53/
7	11 10 - 1 2 3 4	1 - - - -	3 3	- - - - -	2	- - - - -	1 - - - 1	1 - - - 1	32 38 4 1 8 11 13	46 - - - -
$ \begin{array}{c ccccccccccccccccccccccccccccccccccc$	-	-	1	-	-	-	-	_	-	8
	2 1 1 2 1 9 3 1 1 1 - 1 0 1 1 5 3 1 5 3 3 1 5 3 3 3 3 3 3 3 3 3 3	111	3   1   2   6   5   1   4   2   2   1   1   4   1   1   1   3   9   5		1 2 1 1 1 1 1			1 1 2 1 1 2 2 4 4 1 1	50 1 16 6 19 19 35 8 6 1 12 2 - 107 4 9 7 6 17 64	33 21 
	- - - - 3 - 1 1 1 1 2 1 3	1 1 4	1 2 1 1 6 6 1	-		• 1		1	79 9 31 7 13 11 8 175 2 20 6 66 64 17 204 32	33 

Counties, Cities,	Towns and			AGE OF TR	EES AT TIME	
COUNTIES, CITIES, KINDS OF		Years and Under	20 Years	25 Years	30 Years	35 Years
WORCESTE	R - Con.					
Brookfield — Con.   Maple,   Oak,   Pine,   All other kinds,   Charling,   Chestnut,   Maple,   Oak,   Pine,		15 3 1 1 1 - - 1 30 20 20 - 1 1 1 8	62 22 146 4 5 14 14 10 8 3 - 2 - 1 - 8 4 1 - 12 - 82 13 10 8 8 13 17 14 17 26 1 6 90 54 1 16 44 22 33 - 22 87 4 - 22 95 17 24 90 17 24 90 90 90 90 90 90 90 90 90 90 90 90 90	3 4 2 8 2 5 2 3 5 2 9 4 9 - 4 1 2 2 2 3 1 4 8 7 3 - 1 1 4 7 6 6 6 5 3 4 4 1 5 6 6 5 3 6 1 1 1 9 - 6 2 10 - 1 3 9 1 1 1 0 4 3 4 7 1 4 2 4 - 2 4 2 2 1 1 5 5 5 4 4 2 4 - 1 1 2 - 1 1 2 - 1 1 2 - 1 1 2 1 1 1 1	8 9 10 9 43 1 4 11 10 13 4 1 1 1 10 13 4 1 1 1 10 13 4 1 1 1 1 1 1 1 1 1 1 1 1 1 1 1 1 1	1162 22 9 - 42 - 3 - 3 3 4 3 - 2 - 1 - 1 - 2 - 9 - 4 - 1 1 1 2 - 9 - 4 - 1 1 1 3 1 1 - 1 - 1 1 3 1 1 - 1 1 1 3 1 1 - 1 1 1 3 1 1 - 1 1 1 1

FORESTRY — Continued.

10	4.5			1			Total Number of	Percentages
40 ears	45 50 Years Years	s Years	Years	65 Years	70 Years	Years and Over	Cuttings at	Woodland of Farm Land
4 3 7 4 6 1 - 5 6 12 2 2 1 1 7 - 1 - 3 3 3 - 1 1 - 10 8 9 9 4 - 0 - 3 - 1 5 1 7 1 4 4 4 3 3 2 3 1	2 2 1 1 1 2 1 3 3 3 3 3 3 3 3 3 3 3 3 3		1 cars	Years	Years  3 3 1 1 1 1 1 1 1 1 1 1 1 1	1 1 2 2 2 1 1 1 2 1 1 1 1 1 1 1 1 1 1 1	All Ages  33 23 33 66 235 20 47 28 59 46 19 17 16 23 18 19 20 17 18 20 11 20 17 301 20 41 21 21 21 21 21 21 21 21 21 21 21 21 21	Farm Land

	Counties, Cities	, Te	ws,	AND			15		1	REES AT TIME	
	KINDS OF	Wo	OD.				Years and Under	20 Years	25 Years	30 Years	35 Years
ĺ	WORCEST	E D	Cor			Ť			1		
		C. 1% -	- Coi	١.					10		
	Lancaster, Beech and birch,	•	•	•	•	:	15 7	14 1	12	$\begin{bmatrix} 11 \\ 2 \end{bmatrix}$	8
l	Chesinut,	:	:	:		.	- 1	1	2	2	2
1	Maple,		•	•			1	1	1 4	1	1
	Oak, Pine,	•	•	•	•	:	4	4	3	2	2
ĺ	All other kinds,		:	:		.	3 25	7	2	3	1 2 3 2
	Leicester,	٠	•	•	•	.	25 16	38 14	15 3	36 8	. 2
	Beech and birch, Chestnut,	•	•	:	:		2	5	1	7	-
1	Maple,					. [	$\frac{2}{2}$	5	3	7	2
	Oak, Pine,		•	٠	•		1	5	3	5 8	
İ	All other kinds,	:	:		:		2 2	6	2	1	
ĺ	Leominster,						32	47	21	17	
1	Beech and birch, Chestnut,		•	•	•	:	6	3 9	6	4	
	Maple,	:	:	:	:	:	5	5	1	4	] 1
	Oak,					٠	3	11 9	7 4	7	
	Pine,	•	•	:	:	:	8 6 5 3 5 5	10	1	2	-
	Lunenburg		·				6	29	17	21	10
	Beech and birch,	•	•	٠	٠	٠	-	16 1	4 1	$\frac{1}{2}$	:
	Chestnut, Maple,	:	:	:	:	:	1	4	5	7	
١	Oak,						-	-	2	1	
ĺ	Pine,	٠	•	٠	•	٠	5	7	1	6	1
1	Mendon,	:	:	:	:	:	42	18	30	28	10
1	Beech and birch,				٠	٠	24	8 -	1	3	1 :
1	Chestnut,	٠	•	٠	٠	٠	6 4	7	8 9	10 7	
-	Maple, Oak,	:	:	:	÷	:	2	2	11	8	
١	Pine,						2 4	1	1	_	;
1	All other kinds, Milford,	•	•	•	•		34 34	46	21	12	
	Beech and birch,	:		:	:	:	23	11	4	1	1
1	Chestnut,						23 3 2 1	7	4 6	3 3	
	Maple, Oak,	٠	•	•	•	:	1	13 12	5	3	
	Pine,	:	:	÷	÷	:	4	3	2	2	
1	All other kinds,				•		1 3	- 6	9	14	}
-	Millbury, Beech and birch,	•	•	•	•	•	1	3	1 -	-	
1	Chestnut,						1		3	5	
1	Maple,		•	•	•	٠	_	1	2 2	3 5	
١	Oak, Pine,	:	:	:	:	:	-	î	2	1	.
ł	All other kinds,					:	1	-	1 ,7	- 8	
}	New Braintree, .			•	•	٠	12 8	13 6	14	0	
-	Beech and birch, Chestnut,	:	:	:	:	:	i	1	1	1	
-1	Maple,						_	$\frac{2}{2}$	$\frac{2}{2}$	5	1
-	Oak, Pine,	•	•	٠	•	:	2		ī	-	
1	All other kinds,	:	:	:	:	:	2	2 37	7	1	
	Northborough, .						4	37 4	10	5	
	Beech and birch, Chestnut,	:	:	:	:	:	_	1	1	1	1
1	Maple,					•	1	1	1	1	1
	Oak,	•	٠		•	•	1 1	4 11	1 1	1 1	1
	Pine,	:		:	:	:	1	16	5	-	1
. ]	Northbridge						3	4	10	4	
	Beech and birch, Chestnut,	•	•	•	•	•	2 -	1 -	3	1	
	Maple,	:	÷	:	:	:	=	1	2 3	1	
;	Oak,					٠	1	1	3 2	1	
)	Pine, All other kinds,		•		:	:		1		-	1
- 1	North Brookfield, .	÷	÷				- 5	3	-	6	
	Beech and birch,		•	•		٠	1	1	-	2	
	Chestnut,	:	:	:	•	:		-	-	1	
, 1	Oak,	:	÷		÷	·	2	-	-	1	1
	Pine, .	•	•	٠	٠	٠	- 2	1	1 =	- 2	
,	All other kinds, Oakham,	:	:	:	:	:	8	15	15	2 7	
)	Beech and birch,			•			3	5	$\frac{2}{2}$	1	
)	Chestnut,		•	٠	•	:	1	2 3	3	3	
2	Maple, Oak,	:	:	:	:	:	_	-	3	3	
3	Pine,						1	4 1	2 3	-	
1	All other kinds,										

10	45	50	55	60	65	70	75	Number of Cuttings at	Woodland
ears	Years	Years	Years	Years	Years	Years	Years and Over	All Ages	Farm Land
7	2	-	-	_	_	-	2	71	41
$\frac{1}{2}$	-	_	_		_	_	1	10 10	_
1	2	-	-	_	_	-	_	4	-
1		_	-	-	_	-	1	11	-
$\frac{1}{2}$		1	_	_	_	_		16 20	-
11	-	7	-	1	_	_	-	138	49
1	-	1	-	-	-	_	-	48	-
$\frac{4}{2}$	_	2	_	1	-	_	_	20 24	_
-	-	1	-	-	-	-	-	13	-
$\frac{6}{1}$	-	1 1	-	_	-	_	-	25	-
$\frac{1}{26}$	_	1	_	1	_	-	1	13 151	35
3	_		-	_	-	_	_	16	-
7	-	-	-	- 1	-	-	-	31	-
$\frac{1}{7}$	_	-	_	_	-	_	1	17 29	_
5	_	1	-	1	-	-	_	51	_
3	-	=	-	-	-		-	21	.=
20	3	7	1 -	1 -	-	1	_	116 21	46
4		1	_	_		_	_	9	-
4		_	-	-	_	-	-	23	-
1 11	1 2	1	1	1	-	1	_	11	
_		_			_	_	_	34 18	_
11	-	7	-	-		-	-	146	43
3		- 0		_	-	_	-	36	-
2	_	2 3 2	_	_	-		_	30 34	_
4	-	2	-	-	-	-	_	82	_
1	-	-	-	-	-	-	-	7	-
$\frac{1}{2}$	_	2	_	1	- - -	_	2	7 121	30
-	-	=	-	_	-	_	_	155	-
-	-		-	-	-	-	-	18	-
$\frac{1}{1}$	_	1 1	-	1	-	_	_	27 23	_
_	_	_	_	_	_	_	2	13	_
-	-	i -	-	-	-	-	_	1	-
2	_	1_	_	-	-	_	1	35 5	34
_	-	-	-	-	-	-	_	9	_
-	-	1	-	-	-	-	* -	7	-
$\frac{1}{2}$	_	_	_	_	-	_	1 -	10 6	_
~	_	_	-	_	_	_	_	1	] _
8		4	-	5	_	1	4	70	21
$\frac{2}{3}$	_	1	-		-	1	_	17	_
2	_	_	_	1			1	9 13	] [
-	-	2 1	-	3	_	-	1	12	-
1	_	1 -	_	1	-	-	1	7	-
_	_	-	_	_	-	1 -	1 -	12 56	27
-	-	_	-	-		-	_	- 6	-
_	-	-	_	_	-	-	-	3	-
_	_	_	_	-	_	_	_	4 7	-
-	_	-	-	- 1	-	-	_	14	-
-	-	2	-	-	-	-	-	22	57
4		= =	_	1 -	_	_	_	32	91
1		1	_	-	~	-	1	7	_
-	-	-	-	- 1	-	-	-	5	-
1	_	1 1	-	_	-	_	_	8	_
_	_	_	_	1	-	_	_	3	_
1	-	2	-	-	-	-	_	17	22
-	-	_	-	- 1		-	-	1 1	-
_		-	_	<u> </u>	_	_	-	1	
1	-	-	-	-	_	-	-	4	_
-	-	2	-	-	-	~	-	2	~
3		4	_	3	_	_	1	59	25
-	-	_	_	-	_	_	-	19	~
1 2 1 1 2 1 1 1 2 1 1 1 2 1 1 2 1 1 2 1 1 1 2 1		1 - 2 2 2		1			1 1 1 1 1 1 1 1 1 1 1 1 1 1 1 1 1 1 1 1	4 7 5 8 8 5 3 17 1 4 4 2 5 5 9 9 11 12	22 
2		1 1	_	[ ]	_	_	3	11	_
-	1 -	5	I	[ ī ]	<u>-</u> .	l -	1 °	10 7	I
-	_								

#### ${\bf FORESTRY-Continued.}$

	Counties, Cities		15		AGE OF TREES AT TIME OF				
	Kinds of	Wood.	Years and Under	20 Years	25 Years	30 Years	35 Years		
İ	WORCEST	ER — Con.							
	Oxford,		. 3	6	1 1	9	1		
	Beech and birch,			1	-	1	_		
	Chestnut, Maple,			ī	-	3	1		
ł	Oak,		.   -	2	1	2			
ļ	Pine,		. 1 - 1	$ar{2}$	- 1	$\begin{smallmatrix}2\\2\\1\end{smallmatrix}$	-		
	All other kinds, Paxton,		1 1	_	2	18	_		
ĺ	Chestnut,		. 1 – 1	-		4	-		
	Maple,		:	-	_	$\frac{2}{1}$	-		
	Oak, Pine,			-	1	6	_		
1	All other kinds,		. 1 - 1	-	1	6 5	-		
	Petersham, Beech and birch,		35 4	67 22	3	25 11	-		
1	Chestnut,		.   -	-1	_	2	_		
Ì	Maple,		. 7	15	1	$egin{smallmatrix} 2 \\ 2 \\ 1 \end{bmatrix}$	-		
1	Oak, Pine,		11	16	- 0	$\frac{1}{5}$	_		
	All other kinds,		1 1	13	2 1	4			
	Phillipston,		-	-	-	72	-		
	Beech and birch, Chestnut,			-		36	_		
	Maple,			-	_	6	_		
	Oak,			-	-	2 10	_		
1	Pine, All other kinds,			_	_	18	_		
	Princeton,		2	2	4	3	_		
1	Beech and birch,			-	1	7	-		
	Chestnut, . Maple,			-	1	1 -	_		
ı	Oak,		. 1	_	- 1	-	-		
	Pine,			2	1 4	$\frac{2}{16}$	3		
	Royalston,			_	i	4			
	Maple,		=	-	~	3	-		
	Oak, Pine,	• • • • •	-	-	3	. 8	3		
	All other kinds,		-	-	-	i	_		
	Rutland,		31	41	21	36	6		
l	Beech and birch, Chestnut,		11 1	9	$\frac{1}{2}$	6 4	1		
1	Maple,		. 1	2	3	8	3		
1	Oak,		1 1	= 1	7	6	2		
1	Pine, All other kinds,		1 16	7 23	s	10 2	=		
	Shrewsbury, Beech and birch,		. 2	2	3	9	2		
ı	Beech and birch,			- 2	$\frac{1}{2}$	3	1		
	Chestuut, . Maple,		[ 1			3	_		
	Oak, , ,		_	-	1	3	1		
l	Pine,		- 3	1	1	10	ī		
ł	Southborough, . Beech and birch,		ıııı	í		1	_		
ł	Chestnut,		- 1	- 1	-	1	-		
1	Maple, Oak,		$\frac{1}{1}$	_		1 5	1		
	Pine,		.   -	-	1	1	-		
1	All other Linds.		1 5	15	22	1 18	1		
	Southbridge, Beech and birch,		5 2	8	4	-	_		
	Chestnut,		[ ]	-	1	3	-		
	Maple,		ī	- 2	1 3	1 3	_		
	Oak, Pine,			$\bar{4}$	10		1		
-	All other kinds,			1	3	9 2 8 1	_		
	Spencer,			2	4	8	4		
1	Chestnut,			-	1		1		
1	Maple,			_	-	2	2		
1	Oak, Pine,		:	2	3	- 2 1 3	1		
Ì	All other kinds,		.   -	-	-	1	-		
	Sterling,		1	4 1	6	9 2	1		
	Beech and birch, Chestnut,		:	$\frac{1}{2}$	1 1		ī		
	Maple,		.	-	1	-			
	Oak <b>,</b>		:	- 1	$\frac{1}{2}$	4	=		
	Pine, All other kinds,		1 -	- 1	<u> </u>	3	_		
	Sturbridge,		39	33	17	25	5		
1	Beech and birch,		12	12 1	4	5 5	1 -		
	Chestnut, Maple,		1 1	i	3	3	-		
ì	Oak,		1 1	ī	2	6	1		

40	45	50	55	60	65	70	75 Years and	Number of Cuttings at	Woodland of
ears	Years	Years	Years	Years	Years	Years	Over	All Ages	Farm Land
7	_	5 -		1 -	_	-	5	85 4	1.7
1	-	_	-	-	-	_	2	6	-
1 1	_	1 1	_	_		_	-	$\frac{4}{7}$	_
3	-	3	_	1	-	_	3	14	_
1 3	_	_	_	_		_	1	3 25	- 55
-	-	-	-	-	_	-		4	=
1_	-	_	-	-	-	_	1	$\frac{3}{2}$	_
1	-	_	-	-	-	_	-	9	-
$\frac{1}{8}$	-	25	_	- 5	-	_	- 8	150	26
8 3 2 1	-	11 3	-	3	-	_	3	60	
ī	_	6	_	-	_	_	1 -	9 32	- - -
2	-	1 0	-	1 1	_	-	3	8	-
-	_	2 2 4	_	-	_	-	1 -	38 33	_
1	_	4 0	-	_	_	-	3	80	21
_	-	$\frac{2}{1}$	-	- 1	-	-	1	38 2	- - -
-	-	1 -	-	-	-	-	1	8	-
1	-	-	-	-	-	-	1 -	3 11	
2	-	- 1	_	-	-	_	4	18	31
1	-	-	-	-	-	_	1	18 2	-
1	-	_	-	-	-	_	$\begin{array}{c c} & 1 \\ & 1 \end{array}$	3 3	-
-	-	-	-	- 1	-	-	1	2	-
6	-	1 2	-	6	- 1	_	$\frac{1}{2}$	8 41	41
1	-	-	-	3	-	-	2	12	-
1	-	-	-	$\frac{1}{2}$	1	_	_	$\frac{6}{2}$	-
2 2	-	2	-	-	-	-	-	18	-
16	-	14	-	-	-	_	5	3 170	- 32
-	-	-	-	- 1	-		- 1	27	-
3 3	-	$\frac{2}{1}$	-		-	_	$\frac{1}{2}$	13 23	-
3	-	2	-	-	-	-	1	15	-
4	-	6 3	-	_	_	_	1	36 56	-
6	-	2	-	-	- 1	-	- 1	26	26
2	-	-	-	-	-	_	-	1 11	-
2	-	~	-	-	- !	-	- 1	5	-
2 2 2 2 2	_ '	1 1	_	-	-	_	-	8	-
	-	1	-	-	-	_	-	19	21
1	-	-	-	-	-	-	_	$\frac{3}{2}$	-
1	-	-	-	-	-	-	-	3	-
_	_	1	_	_	-	-	_	6 3	-
- 0	-	-	-	-	-	-	-	3 2	-
2		_	-	_	-	_	_	63 14	36
-			-	-	-	-	-	4	-
_	_	_	_	_	-	_	-	$\frac{2}{9}$	-
2	_ :	-	-	-	-	-	-	28	-
7		9	_	4	-	1	18	58	34
1	'	5	-	7,	-		-	2	-
1	_	-	_		-	_	-	3	-
4	_	- 3	_	- 1	-	7	6	9	-
i	-	í	-		-	-	í	4	
12	-	3 -		-	-	-	-	96	28
2	-	1	-	-	_	-		7	-
5	_	1 -		_	-	-	-	3	-
4	-	1	-	-	-	-	-	12	-
7 1 - 1 1 - 4 1 - 2 1 - 5 4 - 12 4 1 1 2 2 1 5 4 1 1 2 2		5 	-	1			18 -4 -6 77 1 	28 6 58 2 14 3 9 26 4 10 6 12 4 141 3 8 9	28
4	-		-	-	-	-	-	58	
1	_		_ [	_	-	-	-	8 a	
	1	1 9			1				

1 2 3 4 4 5 6 6 7 8 9 10 11 12 13 14 15 16 17 18 19 20 22 23 24 225 26 26 27 28 30 31 32 33 34	Counties, Cities, Towns, and Kinds of Wood.  WORCESTER — Con. Pine,	24 2 2 1 1 1 1 1 2 2 4 4 3 3 3 3 1 1 8 8 30 14	20 Years	25 Years  8	30 Years  5 1 6 - 2 1 1 - 2 76 22 4 - 28 22 26 - 4 5 5 9	35 Years  3
4 5 7 8 9 10 11 12 13 14 15 16 17 18 19 20 21 22 23 24 25 26 27 28 29 30 31 31 31 31 31 31 31 31 31 31 31 31 31	Sturbridge — Con.  Pine, All other kinds, Sutton, Beech and birch, Maple, Oak, Pine, All other kinds, Templeton, Beech and birch, Maple, Oak, Pine, All other kinds, Pine, All other kinds, Pine, All other kinds, Pine, All other kinds, Upton, Beech and birch, Chestnut, Maple, All other kinds, Vine, All other kinds, Pine, All other kinds, Pine, All other kinds, Pine, All other kinds, Pine, All other kinds, Pine, All other kinds, Pine, All other kinds, Pine, All other kinds, Pine, All other kinds, Pine, All other kinds, Pine, All other kinds, Pine, All other kinds, Pine, All other kinds, Pine, All other kinds, Pine, All other kinds, Pine, All other kinds, Pine, All other kinds, Pine, All other kinds, Pine, Pine, Pine, Pine, All other kinds,	2 1 2 1 1 1 1 1 2 2 4 4 3 3 3 3 1 8 8 30 30	1 1 1 1 1 1 1 1 5 1 1 1 1 2	- 2 - 1 - 1 - - 1 9 2 1 2 1 1 3	1 6 - 2 1 1 - 216 22 4 - 23 22 6 - 4 5 5	1 7 2 4
4 5 6 7 8 9 10 11 12 13 14 15 16 17 18 19 20 21 22 23 24 25 26 27 28 29 30 31 31 31 31 31 31 31 31 31 31 31 31 31	Pine, All other kinds, Sutton, Beech and birch, Chestnut, Maple, Oak, Pine, All other kinds, Templeton, Beech and birch, Maple, Oak, Pine, All other kinds, Upton, Beech and birch, Maple, Chestnut, Maple, Oak, Upton, Beech and birch, Chestnut, Maple, Oak, Beech and birch, Chestnut, Maple, Oak, Beech and birch, Chestnut, Maple, Oak, Beech and birch, Chestnut, Beech and	2 1 2 1 1 1 1 1 2 2 4 4 3 3 3 3 1 8 8 30 30	1 1 1 1 1 1 1 1 5 1 1 1 1 2	- 2 - 1 - 1 - - 1 9 2 1 2 1 1 3	1 6 - 2 1 1 - 216 22 4 - 23 22 6 - 4 5 5	1 7 2 4
35 36 37 38 39 40 41 42 43 445 46 47 48 50 51 52 53 55 55 55 55 55	Oak,	2 - 1 13 6 6 3 1 1 - 1 5 20 6 4 4 4 4 3 3 3 4 4 2 - 1 4 4 4 4 4 4 4 4 4 4 4 4 4 4 4 4 4 4	111 4 5 2 1 23 2 1 1 1 1 1 1 1 1 3 3 3 1 1 1 1	54 8 9 8 13 2 14 1 1 12 - 4 3 3 1 1 1 2 2 1 2 2 1 1 2 2 1 1 2 1 1 2 1 1 2 1 1 2 1 1 2 1 1 2 1	3 46 6 9 13 14 2 2 1 - 1 21 - 23 3 6 8 5 5 5 1 2 5 7 14 2 5 1 1 1 2 5 1 1	13
60 61 62 63 64 65 66 67 68	Chestnut, Maple, Oak, Pine, All other kinds, Westminster, Beech and birch, Chestnut, Maple,	- - 2 78 40 5	- - 55 12 - 5 13	1 1 32 4 3 7	2 - 1 - 39 8 7 8	7 1 2 2 2 1
70 71 72 73 74 75 76 77 78 80 81 82	Oak, Pine, All other kinds, Winchendon, Beech and birch, Chestnut, Maple, Pine, All other kinds, WORCESTER, Beech and birch, Chestnut, Maple, Oak, Pine,	3 14 11 - - - - 31 7 7 7 2 2 2	3 7 15 1 - - 1 - 32 2 8 2 7 4	2 9 7 4 1 1 5 5 5 1 1 5 1 1 1 1 1 1 1 1 1 1 1	2 11 3 6 - 1 1 4 - 8 - 6 1 1	1

			GE SPECIFIE					Total Number of	Percentages of	
40 Years	45 Years	50 Years	55 Years	60 Years	65 Years	70 Years	75 Years and Over	Cuttings at All Ages	Woodland of Farm Land	
4	-	-	-	2	-	-	2	65 5	-	$\frac{1}{2}$
7	-	7	-	3	-	-	3	38	41	3
2	_	1	_	ī	_	-	1	3 11	-	4 5
- 1	_	- 2	-	_		-	- 1	$\frac{1}{7}$	-	6 7
1	~	4	-	2 -	_	-	1	9 7	-	8 9
3 14	-	11	_	3	-	-	2	110	34	10
6 2	_	7	_	- 1	-	-	1	36 8	- - -	11
1	-	$\frac{1}{2}$	_	1 1	- 1	_	-	3 84	_	13 14
3	_	1	-	_	-	_	1	29	-	15 16
14	-	8 -	-	4 -		1 -	6 -	108 11	40	17
6	-	1 -	_	2	-	-	1 1	21 12	-	18
3		<b>4</b> 3	-	- - 2	-	<u>-</u>	$\frac{\hat{2}}{1}$	23 25	-	20 21
1	-	-	_	1	-	-	1	16		22
18	-	6 1	-	1 -	-	1 -	4 -	224 42	48	23 24
6	-	1 -	-	- 1	-		1	30 41	_	25 26
6	-	1	- -		-	-	1	42	- - - -	27
3	-	$\frac{2}{1}$	-	_	_	- 1	1	9 60		28 29
2	-		_	_	-	1 -		14 4	21	30
2 - - 2	-	-	-	-	-	-	-	3	-	32
$\frac{1}{2}$	-	-	-	_	-	- 1		$\frac{2}{3}$	_	33 34
-		-	-	-	_	_		1 1	- - -	35 36
3	-	5		-	~	-	-	102 22	57	37 38
1	_	1	_	_	_	-	-	18	-	39
1 1	- - -	$\frac{1}{2}$				-	-	12 18	_	40 41
-	-	1 -	-	-	-	-	-	13 19	-	42 43
2	_	2	_	_	-	-	-	83	21	44
$\frac{1}{2}$	_	_	_	_	_	_	_	16 13	22	45 46
	_	1 -	_	-	- - -	_	-	24 11	_	47
- - - -	_	1	-	-	_	-	_	8	_	49 50
-	_	1	_	_	_	_	5	11 101	22	51
-	-	1 -	-	_	-	-	2	9	_	52
_			-	-	_	-	1	5 38	-	54 55
- 1	_	- - - -	-	-	-	-	1	41	=	56
- 1	_	$\tilde{2}$	_	-	_	_	1	6 16	18	57 58
ī		-	-		- - - - - -	_	1	4	-	59 60
-	_	ī	-	-	-	i ~	-	2 2 2 2	-	61 62
-	_	i	_	-	_	_	_		-	63
23	ī	10	<u>-</u>	13	_	3	30	2 291	25	64
4		1	-	3	-	2	1 7	74	_	66
23 4 4 3 5 3 2 - 1 1 1 1	- 1	10 1 -2 3 2 2 2 2 2 2 		13 3 2 3 2 1 2 1 - - - - -		-	30 1 7 10 4 1 7 7 - - - - - -	29I 74 37 55 23 51 11 3 1 2 86 9 27 7 12 11 20	25	68
ა 5	_	3 2	_	1 1	_	1	1 1	51		70
$\frac{3}{2}$	- - - - - - 1	2 2		2			7	51 16	33	$\frac{71}{72}$
-	-	2	-		-	-	-	3	-	65 666 677 688 699 700 711 722 73 74 75 76 77 78 79 80 81 82 83 84
= }	_	] =	-	ī			-	2	_	75
1 1	_	=	_		-	_	-	8 2	_	76
3	1	2	-	-	-	<u>-</u>	_	88	16	78
-	_	-	-	-	-	_	-	27	] [	80
1	- - - 1	1	_	-	=		-	12	_	82
		1 1	l –		1 -	l –	I -	11	i -	1 83

# FORESTRY — Continued. RECAPITULATION.

	THE STATE, C	OUN'	ries,	AND			3 ~ 1		1	REES AT TIME	1
	KINDS OF	Wo	OOD.				Years and Under	20 Years	25 Years	30 Years	35 Year
1	THE STATE, .						3,910	5,639	4,923	7,196	1,243
2	Beech and birch,						1,634	1,368	700	1,076	111
3	Chestnut,			•			263	624	612	815	164
4 5	Maple, Oak,	•	•	•	•	•	374 425	787 995	769 1,221	1,115 $1,969$	231 362
6	Pine,	:	:	:	:	:	392	802	972	1,413	282
7	All other kinds,	•	•	•	•	•	822	1,063	649	808	93
8	BARNSTABLE, .						14	83	178	191	25
9	Beech and birch,						-	-	3	_	-
0	Maple,	•	•	•	•	•	7	37	82	77	7
$\frac{1}{2}$	Oak,	•	•	•	•	:	5	46	93	114	18
3	All other kinds,	÷	·	÷		:	2	-	-		-
1	BERKSHIRE, .						243	577	604	737	147
5	Beech and birch,						58	142	163	268	59
6	Chestnut,	•	•	•	•	•	34	100	94	90	21
3	Maple, Oak,	•	•	•	•	:	39 17	91 29	101 24	133 38	23 13
•	Pine,	·	·	:	÷	:	22	45	52	65	12
)	All other kinds,	•	•	•	٠	•	73	170	170	143	19
1	BRISTOL,						269	462	420	- 667	161
2	Beech and birch,						126	82	37	23	11
1	Chestnut,	٠	•	٠	٠	•	7 31	33 89	47 70	57 124	16 30
	Maple, Oak,	:	•	:	:	:	46	149	175	320	75
;	Pine,	:	÷	÷	:	:	9	51	62	118	23
	All other kinds,		٠	•	٠	٠	50	58	29	25	6
3	DUKES,						23	35	34	106	11
,	Beech and birch,						-	1	-	-	-
1	Maple,	٠	•	•	٠	•	-	1 31	34	105	10
	Oak, Pine,	•	:	•	:	:	23	1	- 04	103	10
	All other kinds,	٠	•	:	•	•	-	1	-	-	_
Į	ESSEX,						244	351	244	469	118
,	Beech and birch,						157	113	18	37	10
	Chestnut,		•			÷	- 1	-	-	-	1
	Maple,	•	•	٠	•	٠,	13 19	29 62	35 66	85 127	25 28
	Oak, Pine,	:	:	:	:	:	16	81	86	176	38
	All other kinds,	٠	•		•	•	39	66	39	44	16
	FRANKLIN,						117	288	256	585	45
2	Beech and birch,						32	70	65	147	5
1	Chestnut,		•	•			11	46 40	36 34	74 74	8
	Maple, Oak,	:	•	:	:		8 3	33	20	57	7
1	Pine,						17	23	25	55	10
	All other kinds,	•	•	•	•	٠	46	76	76	178	7
3	HAMPDEN,					٠	636	544	385	611	78
)	Beech and birch,		•				352	130	57	152	5 27
)	Chestuut, Maple,	•	•	٠	٠	:	31 38	85 67	72 59	114 76	13
	Oak,	:	:	:	:	:	31	49	62	83	18
	Pine,	•	•				48	89	68	79	9
	All other kinds,	•	•	•	٠	٠	136	124	67	107	6
5	намряніке, .			•	•	٠	355	581	399	737	54
3	Beech and birch,						112	212	113	194	3
	Chestnut, .	•			•	٠	49 37	$\frac{102}{70}$	113 84	160 119	20 7
3	Maple,	•	•	•	•	•	01	• 0	U-X		•

# FORESTRY — Continued. RECAPITULATION.

40	4:		S AT AGE								To	tal	Percet	itages	ŝ
Years		1	ears	55 Years	Ye:		65 cars	Year		75 Years an Over	Cutti	ber of nes at Ages	Wood Farm	land	
3,338	20	1 '	655	23	70	09	20	213	3	1,887	31,5	990		36	1
419 404 505 831 863 316	3 1 3 5 5 20	8 6 6 9	567 246 162 194 121 185	3 4 3 6 5 2	16 11 12 10 11	78 19 28 99	7 5 5 3 7 3	58 28 35 35 29 33	3	450 164 516 231 145 378	6,	591 420 67 56 502		-	
<b>7</b> 3	:	2	40	-	1	1	-	2		2	6	21	5		
26 47	2	-	2 15 23 -	-	1 -			2		- - 2	2:	3 2 56 58 2	-	-	1:1:1:1:
346	33	40	37	1	98	3	1	13		525	3,79				
133 34 61 23 30 65	20 1 5 1 1 1 5	15 5 10 1 3 10	1 1 8 6	1	37 6 24 6 8 17		- - - 1	6 3 3 1		177 16 194 15 16 107	1,22 44 77 18 29 87;	2 7 5 4 1	35 - - - -		14 16 17 18 19
243 4	18	103		1	19		-	3		31	2,397		44	9	21
13 43 90 75 13	- - 4 5 8 1	31 23 31 24 10		1	3 2 4 5 4 1		-	- 1 - 1 1		1 2 6 7 8 7	202 192 425 903 384 201		-	Ì	10
22	~	9		-	5		-	2		10	257		27	29	
22	-	9 -		-	5			2		10	1 1 251 3		-	29 30 31 32	)
282	22	201		2	49			6			1		-	33	
12 50 91 112 17	1 1 - 8 8 4	5 31 64 78 23		- - 2 -	3 9 16 17 4	-		2 3 1		54 1 5 23 10 15	2,042 357 2 284 507 625 267		20	34 35 36 37 38 39 40	
393 134	14	451		3	164	4		80	4	82	2,882		35		
58 48 44 46 63	7 1 4 1 1	148 45 102 47 52 57		1   1   1   1   1   1   1   1   1   1	49 13 27 19 12 44	3 1		21 6 20 14 6 13	16	01 36 60 38 29	783 335 526 283 275 680		-	41 42 43 44 45 46 47	
255 25	37 4	292 59	3	- 1	100	11		31	30	98	3,291		3)	48	
25 61 38 67 33 31	9 7 8 7 2	59 40 59 62 22 50	1 1 - 1		25 17 17 19 6 16	3 3 2 1 - 2		11 6 3 6 - 5	11 3 3 1: 70	5	941 502 416 441 374 617		-	49 50 51 52 53	
11	16	371	9		97	3		40	19-					54	
51 88 50	3 4	157 45 39	2 2		33 18 18	1 1 1		20 4 4	43 26 75	3	939 631 510		27	55 56 57	

FORESTRY — Continued.

RECAPITULATION — Concluded.

									AGE OF TREES AT TIME OF CUTTING				
	Counties, Cities Kinds of			AND			Years and Under	20 Years	25 Years	30 Years	35 Years		
	HAMPSHIRE - Con.												
1 2 3	Oak, Pine, All other kinds,	:	:	:	:	:	49 25 83	58 57 82	34 32 23	120 94 50	7 9 8		
4	MIDDLESEX, .						. 594	812	604	755	156		
5 6 7 8 9	Beech and birch, Chestnut, Maple, Oak, Pine, All other kinds,	:	•	:	•		252 29 76 87 67 83	171 53 137 172 162 117	74 56 97 174 155 48	60 62 111 235 224 63	3 18 28 53 48 6		
11	NANTUCKET, .						-	-	1	-	-		
12	Pine,						-	-	1	-	-		
13	NORFOLK,						300	449	332	311	62		
14 15 16 17 18 19	Beech and bireh, Chestnut, Maple, Oak, Pine, All other kinds,	:		:	:	•	82 23 31 60 34 70	61 40 61 124 51 112	20 37 53 109 57 56	8 35 43 104 77 39	2 5 12 20 22 1		
20	PLYMOUTH, .						139	228	553	764	190		
21 22 23 24 25 26	Beech and birch, Chestnut, Maple, Oak, Pine, All other kinds,	:	:	:	•	•		69 	38 108 237 153 17	33 	4 - 55 74 52 5		
27	SUFFOLK,*						-	-	-	-	-		
28	WORCESTER, .						976	1,229	913	1,263	196		
29 30 31 32 33 34	Beech and birch, Chestnut, Maple, Oak, Pine, All other kinds,	:	:	:	:	•	79 73 55	317 165 157 130 212 248	112 157 128 172 220 124	154 223 211 247 284 144	9 48 30 41 49 19		

### RECAPITULATION BY TOTALS. FOR THE STATE AND COUNTIES.

								AGE OF TREES AT TIME OF CO								
	THE	Stat	E, A	ND C	OUNT	IES.		Years and Under	20 Years	25 Years	30 Years	35 Years				
1		тин	ST	AT	Ε.			3,910	5,639	4,923	7,196	1,243				
2 3 4 5 6 7 8 9 10 11 12 13 14 15	Barnstable, Berkshire, Bristol, Dukes, Essex, Franklin, Hampden, Hampshire, Middlesex, Nantucket, Norfolk, Plymouth, Suffolk,* Worcester,							14 243 269 23 244 117 636 355 594 - 300 139 - 976	83 577 462 35 351 288 544 581 812 449 228	178 604 420 34 244 256 355 399 604 1 322 553	191 737 667 106 469 585 611 737 755 311 764 1,263	25 147 161 11 118 45 73 54 156 - 62 190 -				

929

## FORESTRY — Continued. RECAPITULATION — Concluded.

ND NUMB	ER OF CUT	TINGS AT A	GE SPECIFIE	ΞD				Total Number of	Percentages of Woodland	
40 Years	45 Years	50 Years	55 Years	60 Years	65 Years	70 Years	75 Years and Over	Cuttings at All Ages	Woodland of Farm Land	
58 37	4 3 2	46 24	2 2 1	10 7		2 2 8	21 8	411 300	<u>-</u>	
27 354	18	60 159	1	11 27	2	8	21 37	376 3,52 <b>7</b>	36	
9 29 55 118 118 25	1 - 4 9 3 1	2 13 21 46 67 10	1	1 5 7 13 1	- - 2 -	- 2 - 2 - 4 	2 3 5 12 11 4	575 270 534 916 874 358	- - - -	1
-	-	-	-	-	-	-	-	1	2	1
-		-	-	-	-	-	-	1	-	1
112	10	36	1	10	3	2	12	1,640	41	1
5 10 11 25 52 9	- - 4 4 2	2 8 7 16 3	- - 1 -	- 1 2 6 1	- 1 1 1	1 - 1	1 2 3 4 2	180 151 229 460 325 295	- - - -	1 1 1 1 1
429	25	213	1	45	3	6	47	2,643	59	2
6 1 66 132 211 13	1 4 20	1 26 50 128 8	- - - 1	3 - 6 15 16 5	- - 1 2 -	- - 1 3 2	7 10 16 14	213 2 476 978 883 91	-	2: 2: 2: 2: 2: 2: 2:
-	-	-	-	-	-	-	-	-	14	2'
518	29	313	1	84	3	20	185	5,730	34	2
40 105 83 98 139 53	2 3 7 9 6 2	31 41 50 75 75 41	- - - 1	9 17 13 12 21 12	1 1 1	5 1 3 8 3	8 44 25 49 39 20	1,095 888 779 891 1,184 903	- - - -	20 30 30 30 30 30 30

#### RECAPITULATION BY TOTALS. FOR THE STATE AND COUNTIES.

о Усив	ER OF CUT	rings at Ag	E SPECIFIE	D				Total	Percentages of	ĺ
40 Years	45 Years	50 Years	55 Years	60 Years	65 Years	70 Years	75 Years and Over	Number of Cuttings at All Ages	Woodland of Farm Land	
3,338	224	2,655	23	709	30	213	1,887	31,990	36	
73	2	40	_	11	_	2	2	621	56	
346	33	467	1	98	1	13	525	3,792	35	
243	18	103	1	19	-	3	31	2,397	44	
22	_	9	-	.5	-	2 6	10	257	27	
282	22	201	2	49	i -		54	2,042	23	
393	14	451	3	164	.1	80	482	2,582	35	1
$\frac{255}{311}$	37 16	292	3	100	11 3	31	303	3,291	30 27	١.
354	18	371 159	9	97 27	2	40 8	194 37	3,167 $3,527$	36	1
904	10	159	1	21	2	l °	91	ئين,ن	30	1
112	10	36 .	- 1	10	3	2	12	1,640	41	Ιí
429	25	213	1	45	3	6	47	2,643	59	li
		213		40	) =	1 -	7.	2,040	14	li
518	29	313	1	84	3	20	185	5,730	34	li

#### FORESTRY — Concluded.

#### AVERAGE AGE AT TIME OF CUTTING. FOR THE STATE AND COUNTIES.

						Ти	E STA	TE,	AND	Coun	TIES.									Years
							TI	ΙE	STA	TE.										32.27
arnstable,																			.	30.41
erkshire.																			.	37.57
istol,																				28.73
ıkes, .														-				-	.	31.0
sex, .															- :		•			31.7
anklin,					·	·	·			•	·		•					-	. i l	43.0
mpden,		÷	:	:	:	:	÷					•	:	•	•	•	•	•		33.3
mpshire.		÷		:	:	:		:	:	•	:	•	:	•	•	•	•	•	)	33.6
ddlesex.		:	•				•			•	•	•	•	•	•	•	•	•		27.3
ntucket.			•	•	•	•	•	•	•					•	•	•	•	•	•	25.0
orfolk.		•	•	٠		•	•	•	•	•	•	•	•	•	•	•	•	•	.	25.5
	•	•		•	•	٠	•	•	•	•	•	•	•	•	•	•	•	•	- 1	
ymouth,		•	•	•	•	•	•	•	•	•	•	•	•	•	•	•	•	•	•	32.4
ffolk,*	•			•	•		•	•	•	•	•	•		•	٠				.	
orcester,																-				28.7

# AVERAGE AGE AT TIME OF CUTTING. BY KINDS OF WOOD. FOR THE STATE.

	KINDS OF WOOD.														Years		
					TI	ΙE	STA	TE.					-			Ì	32.27
Beech and birch, .																.	30.40
Chestnut,		·	:													.	32.54
Maple,																.	31.15
Oak,																	32.11
Pine,																. 1	32.50
All other kinds, .																	31.44

<sup>\*</sup> No return.



[ 931 ]



### DESTRUCTION BY FOREST FIRES.

[This table shows the value of timber, or wood, whether growing or cut, destroyed by forest fires during the Census year, together with the number of persons making such return.]

COUNTIES, CITIES, AND TOWNS.	Number of Persons making return	Value of Timber or Wood Destroyed	COUNTIES, CITIES, AND TOWNS.	Number of Persons making return	Value of Timber or Wood Destroyed
BARNSTABLE.	14	\$1,256	FRANKLIN - Con.		
Barnstable, Bourne,	2 1 6 4 1	120 300 556 245 35	Conway, Erving, Gill, Greenfield, Leverett, Northfield,	$egin{array}{c} 1 \\ 2 \\ 1 \\ 1 \\ 1 \\ 2 \end{array}$	\$55 1,495 100 20 120 835
BERKSHIRE.	13	\$3,805	Whately,	1	100
Alford, Florida, Great Barrington, Ilancock, Lanesborough, Mount Washington, Savoy, Shefiled, Stockbridge,  BRISTOL.  Attleborough, Berkley, Dighton, Easton,	2 1 3 1 1 2 1 1 2 1 1 2 1 1 2 1 1 2 1 1 2 1 1 1 1 1 2 1	\$1,020 30 65 100 100 30 2,000 160 300 \$5,592 3,360 300 110 250	HAMPDEN.  Agawam, Brimfield, Chicopee, Granville, Longmeadow, Montgomery, Palmer, Russell, Sonthwick, Westfield, West Springfield,  HAMPSHIRE.  Amherst,	35 2 1 3 4 1 2 2 1 3 13 3 3	\$10,121 3,600 50 51 255 25 90 1,050 100 435 3,915 550 \$2,775
FALL RIVER,  NEW BEDFORD,  Norton,  Rehoboth,  Seekonk,  TAUNTON,  Westport,  DUKES.	2 1 2 4 1 2 1	300 42 75 340 700 65 50	Belchertown, Chesterfield, Cummington, Goshen, Granby, Hadley, Hutfield, Huntington, Plainfield,	12 3 3 1 1 1 3 1 1 2	485 621 359 260 32 100 268 10 25 400
Chilmark,	3 6	40 185	MIDDLESEX.	61	200 \$8,576
ESSEX.  Amesbury. Andover, Beverly, Georgetown, GLOUCESTER, Groveland, HAVERHILL, LYNN, LYNNield, Methuen, Middleton, Newbury, Peabody, Rowley, Salisbury, Salisbury, Sangus, Wenham, West Newbury, FRANKLIN.	43 11 11 5 5 1 4 1 1 1 1 1 1 1 1 1 1 1 1 1	\$6,239  25 2,525  87 500 150 135 65 200 250 50 32 25 1,350 250 30 \$83,448	Acton, Ashby, Billerica, Carlisle, Concord, Dracut, Dunstable, Everett, Framingham, Groton, Hopkinton, Hudson, Lexington, Littleton, Lowell, Marlborough, Melrose, NewTon, Sherborn, Shirley, Stow, Sudbury, Tewksbury,	1 2 1 1 1 1 1 8 2 7 1 2 1 3 1 1 2 1 2 1 2 1 2 1 2 1 2 1 2 1	24 200 50 30 1,140 25 200 1,210 97 930 25 125 332 400 200 200 300 620 620
Bernardston,	2 1 1	500 100 123	Townsend,	4 7 1 2	125 841 300 90

#### DESTRUCTION BY FOREST FIRES — Concluded.

Counties, Cities, and Towns.	Number of Persons making return	Value of Timber or Wood Destroyed	COUNTIES, CITIES, AND TOWNS.	Number of l'ersons making return	Value of Timber or Wood Destroyed
NORFOLK.	53	\$7,287	WORCESTER.	107	\$24,347
Braintree, Cohasset, Dedham, Foxborough, Franklin, Medfield, Medway, Millis, Needham, Stoughton, Wellesley, Weymouth, Wrentham,	1 1 2 2 1 1 1 1 12 1 1 1 2 1 1 2 1 1 1 2 1 1 1 1 2 2 1 1 1 1 2 2 1 1 1 1 2 1 1 1 1 2 1 1 1 2 2 1 2 1 2 1 2 1 2 1 2 1 2 1 2	500 50 60 75 90 30 100 14 1,085 100 20 10 5,153	Athol, Barre, Berlin, Blackstone, Boylston, Charlton, Clinton, Dongtas, Dudley, Gardner, Harvard, Lunenburg, Mendon, Milford.	1 2 1 12 3 4 1 2 1 1 2 1 1 2 5 6	100 150 150 4,085 5,380 333 50 150 400 1,000 100 32 560 665
PLYMOUTH.	42	\$8,583	Northborough, Northbridge, North Brookfield, Oxford.	1 2 1 6	60 400 38 309
Abington, Bridgewater, Brockton, Carver, East Bridgewater, Hanson, Lakeville, Mattapoisett, Middleborough, Pembroke, Plymouth, Scituate, South Abington, Wareham, West Bridgewater,	1 1 2 1 7 2 2 2 2 2 10 1 2 2 2 2 2 3 3	200 50 300 25 990 120 50 80 305 4,939 10 145 134 150 60 1,025	Paxton, Petersham, Petersham, Princeton, Royalston, Rutland, Southborough, Spencer, Sturbridge, Sutton, Upton, Uxbridge, Warren, Webster, West Boylston, West Boylston, West Enokfield, Worcester,	1 1 4 2 2 2 3 7 2 11 5 8 1 3 2 1 1 2	200 200 2,945 130 500 700 715 148 2,200 155 1,986 30 375 150 50 51

#### RECAPITULATION.

				5	Гне	Stati	E, AN	р Со	UNTI	ES.							Number of Persons making return	Value of Timber or Wood Destroyed
						тня	e st	AT	Œ.								451	\$82,254
Barnstable,																	14	1,256
Berkshire,																	13	3,805
Bristol,		·	·	·	·	Ċ		·									31	5,592
Dukes, .		:	÷	:													9	225
Essex.			·		·												43	6,239
ranklin,	:	:	:	:	:	:		•	·	:		:					13	3,448
lampden,		:	:	:	:	:	:	•		·	·		Ĭ.		Ĭ.		35	10,121
lampshire,		:	:	:	÷	:	:	÷	÷		÷	·	Ċ	·			30	2,775
liddlesex,		:		:	:	:		Ċ	Ċ	÷	•		:				61	8,576
			•											•		•	53	7,287
Vorfolk, Yymouth,		•	•		•	•	•	•	•	•	•	•	•	•	•	•	42	8,583
		•	•	•	•	•	•	•	•	•	•	•	•	•	•	•	107	24,347
Worcester,	•	•	•	•	•	•	•	•	•	•	•	•	•	•	•	•	101	44,041







