1864 Dini 1961/62

## UNIVERSITY OF ILLINOIS

## CONDENSED ANALYSIS AND SUMMARIES

INTERNAL BUDGET

1961-1962

Prepared for presentation to the Board of Trustees, August 10, 1961

## Return this book on or before the Latest Date stamped below.

University of Illinois Library

NOV 1 4 11 1	
1100 114	
MAY 3 0 1963	
MAY 3 D 1963	
tt ii	
JIIM ~	
UN TE Shore	
JUN 1 5 2005!	
	TACA TIAN
	L161—H41

## UNIVERSITY OF ILLINOIS

## CONDENSED ANALYSIS AND SUMMARIES

INTERNAL BUDGET

1961-1962

Prepared for presentation to the Board of Trustees, August 10, 1961



C Il bu Der 1961/62

# CONDENSED ANALYSIS OF THE INTERNAL OPERATION BUDGET 1961-62

5

For the general operation of the University of Illinois for the biennium 1961-63, the 72nd General Assembly of the State of Illinois appropriated \$129,600,000 from general tax revenues for ordinary operations and \$15,056,000 from the University's own income, for a total of \$144,656,000. Of this total, \$70,978,000 has been allocated to 1961-62 and is shown as General Income in Schedules A, B and D. The remaining \$73,678,000 will be budgeted in 1962-63.

Appropriations of \$173,000 for the Institution for Tuberculosis Research and \$100,000 for the Police Training Institute were also made for the biennium, and one-half of these amounts is included in this budget under Restricted Funds.

In addition to the operating funds appropriated by the General Assembly, there are certain funds for operation which are handled through the University Treasurer and included in the internal budget. Such funds, all earmarked for special purposes, include gifts, contracts, endowment income, funds from the Federal Government, auxiliary activities (housing, Union buildings, bookstores), and other self-supporting accounts.

The proposed internal operating budget for 1961-62 is \$108,596,325, of which \$63,646,500, or 59 per cent comes from state tax funds.

Summary of Increases

The budget from General Funds (the only funds which the Board of Trustees has discretion in allocating) represents an increase of \$6,523,000. In summary, the budget as proposed allocates the additional funds for the following purposes:



Academic and nonacademic salary increases	\$3,175,746
Additional staff (academic and nonacademic)	1,722,628
Miscellaneous savings	- 122,247
Increase in retirement contributions	442,050
Increase in wages, expense and equipment	1,044,523
Increase in budget reserve	260,000
Total increase in general funds	\$6,523,000

In addition to the increase in general funds, it is estimated that the budget from restricted funds will be increased by \$2,767,209, making a total increase of \$9,290,209 from all funds.

The increases in Reatricted Funds are based on estimates of additional income, especially in housing and other auxiliary enterprises.

## Summary of Budget Recommended

Income for all operating funds for 1961-62 is estimated at \$108,596,325. Appropriations recommended total \$108,306,131, leaving an unappropriated reserve of \$290,194. The corresponding total budget for 1960-61, including changes during the year, was \$99,306,116. (See Schedule A.) A summary of increases from general funds by colleges is shown on Schedule B, and further breakdowns are given in succeeding schedules.

#### Salary Increases

The sum of \$3,175,746 is included in the budget for salary increases to academic and nonacademic staff paid from general funds and for increases in rates of pay to student employees. Subject to the availability of funds, comparable adjustments have been made to persons paid from other than state funds.

Academic - New minimum academic salaries have been adopted for all new appointments and promotions in rank as follows:

Digitized by the Internet Archive in 2011 with funding from University of Illinois Urbana-Champaign

	9-Mo. Service	11-Mo. Service
Professor	\$10,000	\$12,250
Associate Professor	8,200	10,000
Assistant Professor	6,500	7,950
Instructor and Research Associate	4,800	5,850
Assistant	4,000	4,900

Minimum salaries for assistants are effective for all staff on September 1, 1961. Present appointees who are below the new minimums for the other ranks will be brought to the new minimum salaries no later than September 1, 1963. Not less than one-third of the amount required to meet the minimum salary has been provided for all persons paid from general funds.


With the exception of adjustments for the new minimums, no across the board increases have been made, but increases have been given to over 95 per cent of the academic staff.

Nonacademic - The ranges for all nonacademic classifications which are not on a negotiated or prevailing rate basis have been reviewed, and in the majority of instances, upward adjustments have been made. Increases have been recommended on a merit basis for nearly all employees in such classifications who have completed their probationary period. Increases for those under collective bargaining agreements are shown if the negotiations have been completed, and funds are reserved for those groups for whom negotiations are still in process, as well as for anticipated changes in prevailing wage-rate groups.

#### Staff Additions

The budget from state appropriations includes \$1,722,628 for 203.27 additional academic positions and 95.59 nonacademic positions on a full time equivalent basis. (See Schedule C.)

The biennial budget included \$710,000 for teaching staff for the anticipated increase in enrollment. All but approximately \$100,000 of this



sum has been allocated to departments and included in the budgets. However, since the distribution of students among courses and departments cannot be fully determined until the fall registration, \$100,000 has been included in the budget reserve for assignment by the Vice President and Provost during the year when the need is demonstrated and staff are available for appointment.

The remainder of the staff additions are for non-teaching staff needed to handle the increased enrollment, staff to reduce teaching over-loads, additional positions for the 12-week summer sessions (not included in the full-time equivalent), the transfer to the state budget of persons paid temporarily from other funds, and additional staff in research, service and administrative activities.

#### Increases in Wages, Expense and Equipment

The sum of \$1,044,523 is included in the budget for increases in wages (other than rate increases), expense and equipment. It is estimated that \$230,000 of this sum is attributable to the anticipated increase in enrollment. The remainder is to provide in part for deficiencies in existing appropriations resulting from price increases and increased volume of activity. In some instances the amounts appropriated may prove inadequate, but in general departments will be able to limit their expenditures to the amounts included in the budget, assuming that prices remain fairly constant during the year.



## COMPARATIVE SUMMARY OF INCOME AND APPROPRIATIONS

Revised   Proposed		1960-61	1961-62
General Restricted   34,455,000   70,978,000   34,851,116   37,618,325   Total Estimated Income   99,306,116*   108,596,325*			
General Restricted   34,455,000   70,978,000   34,851,116   37,618,325   Total Estimated Income   99,306,116*   108,596,325*	Estimated Income		
Restricted   34,851,116   37,618,325     Total Estimated Income   99,306,116*   108,596,325*     Appropriations by Board of Trustees     From General Income   64,425,106   70,687,806     From Restricted Income   34,851,116   37,618,325     Total Appropriations   99,276,222*   108,306,131*     Unappropriated Balance from   29,894*   290,194*     Froposed   1961-62   7.     Income by Source   (See Schedule B)     State Appropriations   63,646,500   58,6     Federal Appropriations   3,459,530   3.2     Student Fees   4,775,000   4,4     Sales and Services   4,200,623   3.9     Endowments, Contracts and Gifts   16,450,150   15.1     Total Educational and General   92,531,803*   85.2*     Auxiliary Enterprises   14,269,522   13.1     Total Income   108,596,325*   100.0*     Appropriations by Function   Administration and General   32,840,024   30.3     Activities Relating to Instruction   7,490,837   6.9     Organized Research   19,973,501   18.5     Extension and Public Services   10,613,035   9,8     Libraries   1,575,492   9.0     Total Educational and General   91,874,009*   84,8*     Auxiliary Enterprises   14,269,522   13.2     Catalog   13,22   14,269,522   13.2     Catalog   13,22   14,269,522   13.2     Auxiliary Enterprises   14,269,522			
Total Estimated Income   99,306,116*   108,596,325*			70,978,000
### Appropriations by Board of Trustees  From General Income	Restricted	34,851,116	37,618,325
### Appropriations by Board of Trustees  From General Income	Total Retireted Income	00 206 1164	100 506 225%
From General Income	Total Estimated Income	99,300,110*	108,390,323*
Total Appropriations   99,276,222*   108,306,131*	Appropriations by Board of Trustees		
Total Appropriations   99,276,222*   108,306,131*	From General Income	64,425,106	70.687.806
Total Appropriations   99,276,222*   108,306,131*   Unappropriated Balance from General Income   29,894*   290,194*			
Unappropriated Balance from General Income   29,894*   290,194*			
Troome by Source (See Schedule B)   State Appropriations   State Appropriations   Ga,646,500   G	Total Appropriations	99,276,222*	108,306,131*
Proposed 1961-62	Unappropriated Balance from		
Income by Source (See Schedule B)   State Appropriations   63,646,500   58.6     Federal Appropriations   3,459,530   3.2     Student Fees   4,775,000   4.4     Sales and Services   4,200,623   3.9     Endowments, Contracts and Gifts   16,450,150   15.1     Total Educational and General   92,531,803*   85.2*     Auxiliary Enterprises   14,269,522   13.1     Student Aid and Noneducational   1,795,000   1.7     Total Income   108,596,325*   100.0*     Appropriations by Function     Administration and General   6,181,340   5.7     Security Benefits   2,649,753   2.4     Instruction and Departmental Research   32,840,024   30.3     Activities Relating to Instruction   7,490,837   6.9     Organized Research   19,973,501   18.5     Extension and Public Services   10,613,035   9.8     Libraries   2,367,027   2.2     Physical Plant   9,758,492   9.0     Total Educational and General   91,874,009*   84.8*     Auxiliary Enterprises   14,269,522   13.2     Student Aid and Noneducational   2,162,600   2.0	General Income	29,894*	290,194*
Income by Source (See Schedule B)   State Appropriations   63,646,500   58.6     Federal Appropriations   3,459,530   3.2     Student Fees   4,775,000   4.4     Sales and Services   4,200,623   3.9     Endowments, Contracts and Gifts   16,450,150   15.1     Total Educational and General   92,531,803*   85.2*     Auxiliary Enterprises   14,269,522   13.1     Student Aid and Noneducational   1,795,000   1.7     Total Income   108,596,325*   100.0*     Appropriations by Function     Administration and General   6,181,340   5.7     Security Benefits   2,649,753   2.4     Instruction and Departmental Research   32,840,024   30.3     Activities Relating to Instruction   7,490,837   6.9     Organized Research   19,973,501   18.5     Extension and Public Services   10,613,035   9.8     Libraries   2,367,027   2.2     Physical Plant   9,758,492   9.0     Total Educational and General   91,874,009*   84.8*     Auxiliary Enterprises   14,269,522   13.2     Student Aid and Noneducational   2,162,600   2.0			
State Appropriations   63,646,500   58.6     Federal Appropriations   3,459,530   3.2     Student Fees   4,775,000   4.4     Sales and Services   4,200,623   3.9     Endowments, Contracts and Gifts   16,450,150   15.1     Total Educational and General   92,531,803*   85.2*     Auxiliary Enterprises   14,269,522   13.1     Student Aid and Noneducational   1,795,000   1.7     Total Income   108,596,325*   100.0*     Appropriations by Function     Administration and General   6,181,340   5.7     Security Benefits   2,649,753   2.4     Instruction and Departmental Research   32,840,024   30.3     Activities Relating to Instruction   7,490,837   6.9     Organized Research   19,973,501   18.5     Extension and Public Services   10,613,035   9.8     Libraries   2,367,027   2.2     Physical Plant   9,758,492   9.0     Total Educational and General   91,874,009*   84.8*     Auxiliary Enterprises   14,269,522   13.2     Student Aid and Noneducational   2,162,600   2.0		•	
State Appropriations       63,646,500       58.6         Federal Appropriations       3,459,530       3.2         Student Fees       4,775,000       4.4         Sales and Services       4,200,623       3.9         Endowments, Contracts and Gifts       16,450,150       15.1         Total Educational and General       92,531,803*       85.2*         Auxiliary Enterprises       14,269,522       13.1         Student Aid and Noneducational       1,795,000       1.7         Total Income       108,596,325*       100.0*         Appropriations by Function       6,181,340       5.7         Security Benefits       2,649,753       2.4         Instruction and Departmental Research       32,840,024       30.3         Activities Relating to Instruction       7,490,837       6.9         Organized Research       19,973,501       18.5         Extension and Public Services       10,613,035       9.8         Libraries       2,367,027       2.2         Physical Plant       9,758,492       9.0         Total Educational and General       91,874,009*       84.8*         Auxiliary Enterprises       14,269,522       13.2         Student Aid and Noneducational       2,162,600 <td>7 (0 01 1 7 7)</td> <td>1961-62</td> <td>%</td>	7 (0 01 1 7 7)	1961-62	%
Student Fees		(2 (// 500	FO (
Student Fees       4,775,000       4.4         Sales and Services       4,200,623       3.9         Endowments, Contracts and Gifts       16,450,150       15.1         Total Educational and General       92,531,803*       85.2*         Auxiliary Enterprises       14,269,522       13.1         Student Aid and Noneducational       1,795,000       1.7         Total Income       108,596,325*       100.0*         Appropriations by Function       04,837       05.7         Security Benefits       2,649,753       2.4         Instruction and Departmental Research       32,840,024       30.3         Activities Relating to Instruction       7,490,837       6.9         Organized Research       19,973,501       18.5         Extension and Public Services       10,613,035       9.8         Libraries       2,367,027       2.2         Physical Plant       9,758,492       9.0         Total Educational and General       91,874,009*       84.8*         Auxiliary Enterprises       14,269,522       13.2         Student Aid and Noneducational       2,162,600       2.0			
Sales and Services       4,200,623       3.9         Endowments, Contracts and Gifts       16,450,150       15.1         Total Educational and General       92,531,803*       85.2*         Auxiliary Enterprises       14,269,522       13.1         Student Aid and Noneducational       1,795,000       1.7         Total Income       108,596,325*       100.0*         Appropriations by Function       0       108,596,325*       100.0*         Administration and General       6,181,340       5.7         Security Benefits       2,649,753       2.4         Instruction and Departmental Research       32,840,024       30.3         Activities Relating to Instruction       7,490,837       6.9         Organized Research       19,973,501       18.5         Extension and Public Services       10,613,035       9.8         Libraries       2,367,027       2.2         Physical Plant       9,758,492       9.0         Total Educational and General       91,874,009*       84.8*         Auxiliary Enterprises       14,269,522       13.2         Student Aid and Noneducational       2,162,600       2.0			· · · · · · · · · · · · · · · · · · ·
Endowments, Contracts and Gifts 16,450,150 15.1  Total Educational and General 92,531,803* 85.2*  Auxiliary Enterprises 14,269,522 13.1 Student Aid and Noneducational 1,795,000 1.7  Total Income 108,596,325* 100.0*  Appropriations by Function Administration and General 6,181,340 5.7 Security Benefits 2,649,753 2.4 Instruction and Departmental Research 32,840,024 30.3 Activities Relating to Instruction 7,490,837 6.9 Organized Research 19,973,501 18.5 Extension and Public Services 10,613,035 9.8 Libraries 2,367,027 2.2 Physical Plant 9,758,492 9.0  Total Educational and General 91,874,009* 84.8*  Auxiliary Enterprises 14,269,522 13.2 Student Aid and Noneducational 2,162,600 2.0			
Total Educational and General 92,531,803* 85.2*  Auxiliary Enterprises 14,269,522 13.1 Student Aid and Noneducational 1,795,000 1.7  Total Income 108,596,325* 100.0*  Appropriations by Function Administration and General 6,181,340 5.7 Security Benefits 2,649,753 2.4 Instruction and Departmental Research 32,840,024 30.3 Activities Relating to Instruction 7,490,837 6.9 Organized Research 19,973,501 18.5 Extension and Public Services 10,613,035 9.8 Libraries 2,367,027 2.2 Physical Plant 9,758,492 9.0  Total Educational and General 91,874,009* 84.8*  Auxiliary Enterprises 14,269,522 13.2 Student Aid and Noneducational 2,162,600 2.0			
Auxiliary Enterprises       14,269,522       13.1         Student Aid and Noneducational       1,795,000       1.7         Total Income       108,596,325*       100.0*         Appropriations by Function       30.00       3.7         Administration and General       6,181,340       5.7         Security Benefits       2,649,753       2.4         Instruction and Departmental Research       32,840,024       30.3         Activities Relating to Instruction       7,490,837       6.9         Organized Research       19,973,501       18.5         Extension and Public Services       10,613,035       9.8         Libraries       2,367,027       2.2         Physical Plant       9,758,492       9.0         Total Educational and General       91,874,009*       84.8*         Auxiliary Enterprises       14,269,522       13.2         Student Aid and Noneducational       2,162,600       2.0	Endowments, Contracts and Gifts	10,430,130	13.1
Student Aid and Noneducational   1,795,000   1.7	Total Educational and General	92,531,803*	85.2*
Total Income   108,596,325*   100.0*	Auxiliary Enterprises	14,269,522	13.1
Appropriations by Function  Administration and General 6,181,340 5.7 Security Benefits 2,649,753 2.4 Instruction and Departmental Research 32,840,024 30.3 Activities Relating to Instruction 7,490,837 6.9 Organized Research 19,973,501 18.5 Extension and Public Services 10,613,035 9.8 Libraries 2,367,027 2.2 Physical Plant 9,758,492 9.0  Total Educational and General 91,874,009* 84.8*  Auxiliary Enterprises 14,269,522 13.2 Student Aid and Noneducational 2,162,600 2.0	Student Aid and Noneducational	1,795,000	1.7
Appropriations by Function  Administration and General 6,181,340 5.7 Security Benefits 2,649,753 2.4 Instruction and Departmental Research 32,840,024 30.3 Activities Relating to Instruction 7,490,837 6.9 Organized Research 19,973,501 18.5 Extension and Public Services 10,613,035 9.8 Libraries 2,367,027 2.2 Physical Plant 9,758,492 9.0  Total Educational and General 91,874,009* 84.8*  Auxiliary Enterprises 14,269,522 13.2 Student Aid and Noneducational 2,162,600 2.0	Total Income	108,596,325*	100.0*
Administration and General 6,181,340 5.7 Security Benefits 2,649,753 2.4 Instruction and Departmental Research 32,840,024 30.3 Activities Relating to Instruction 7,490,837 6.9 Organized Research 19,973,501 18.5 Extension and Public Services 10,613,035 9.8 Libraries 2,367,027 2.2 Physical Plant 9,758,492 9.0  Total Educational and General 91,874,009* 84.8*  Auxiliary Enterprises 14,269,522 13.2 Student Aid and Noneducational 2,162,600 2.0			
Security Benefits       2,649,753       2.4         Instruction and Departmental Research       32,840,024       30.3         Activities Relating to Instruction       7,490,837       6.9         Organized Research       19,973,501       18.5         Extension and Public Services       10,613,035       9.8         Libraries       2,367,027       2.2         Physical Plant       9,758,492       9.0         Total Educational and General       91,874,009*       84.8*         Auxiliary Enterprises       14,269,522       13.2         Student Aid and Noneducational       2,162,600       2.0	Appropriations by Function		
Security Benefits       2,649,753       2.4         Instruction and Departmental Research       32,840,024       30.3         Activities Relating to Instruction       7,490,837       6.9         Organized Research       19,973,501       18.5         Extension and Public Services       10,613,035       9.8         Libraries       2,367,027       2.2         Physical Plant       9,758,492       9.0         Total Educational and General       91,874,009*       84.8*         Auxiliary Enterprises       14,269,522       13.2         Student Aid and Noneducational       2,162,600       2.0	Administration and General	6,181,340	5.7
Activities Relating to Instruction 7,490,837 6.9 Organized Research 19,973,501 18.5 Extension and Public Services 10,613,035 9.8 Libraries 2,367,027 2.2 Physical Plant 9,758,492 9.0  Total Educational and General 91,874,009* 84.8*  Auxiliary Enterprises 14,269,522 13.2 Student Aid and Noneducational 2,162,600 2.0	Security Benefits		2.4
Organized Research       19,973,501       18.5         Extension and Public Services       10,613,035       9.8         Libraries       2,367,027       2.2         Physical Plant       9,758,492       9.0         Total Educational and General       91,874,009*       84.8*         Auxiliary Enterprises       14,269,522       13.2         Student Aid and Noneducational       2,162,600       2.0	Instruction and Departmental Research	32,840,024	30.3
Extension and Public Services 10,613,035 9.8 Libraries 2,367,027 2.2 Physical Plant 9,758,492 9.0  Total Educational and General 91,874,009* 84.8*  Auxiliary Enterprises 14,269,522 13.2 Student Aid and Noneducational 2,162,600 2.0	Activities Relating to Instruction	7,490,837	6.9
Libraries 2,367,027 2.2 Physical Plant 9,758,492 9.0  Total Educational and General 91,874,009* 84.8*  Auxiliary Enterprises 14,269,522 13.2 Student Aid and Noneducational 2,162,600 2.0	Organized Research	19,973,501	18.5
Physical Plant       9,758,492       9.0         Total Educational and General       91,874,009*       84.8*         Auxiliary Enterprises       14,269,522       13.2         Student Aid and Noneducational       2,162,600       2.0	Extension and Public Services	10,613,035	9.8
Total Educational and General 91,874,009* 84.8*  Auxiliary Enterprises 14,269,522 13.2 Student Aid and Noneducational 2,162,600 2.0	Libraries	2,367,027	2.2
Auxiliary Enterprises 14,269,522 13.2 Student Aid and Noneducational 2,162,600 2.0	Physical Plant	9,758,492	9.0
Student Aid and Noneducational 2,162,600 2.0	Total Educational and General	91,874,009*	84.8*
Student Aid and Noneducational 2,162,600 2.0	Auxiliary Enterprises	14,269,522	13.2
Total Appropriations 108,306,131 100.0			
	Total Appropriations	108,306,131	100.0




## INTERNAL BUDGET, 1961-62

SCHEDULE A Cont.

## COMPARATIVE SUMMARY OF INCOME AND APPROPRIATIONS Continued

	Proposed 1961-62	%
Appropriations by Location		
Urbana-Champaign (includes State-wide		
services)	79,665,835	73.6
Chicago Professional Colleges		
(includes Crippled Children)	23,309,012	21.5
Chicago Undergraduate Division	5,331,284	4.9
Total Appropriations	108,306,131*	100.0*



## SUMMARY OF CHANGES IN APPROPRIATIONS FROM GENERAL FUNDS


	Revised Budget		Proposed Budget
	1960-61	Increase	1961-62
Urbana-Champaign			
Agriculture	6,311,303	516,908	6,828,211
Commerce	1,552,135	170,075	1,722,210
Education	1,541,910	135,215	1,677,125
Engineering	4,785,248	352,189	5,137,437
Fine & Applied Arts	2,017,395	191,380	2,208,775
Graduate College	1,048,075	52,632	1,100,707
Journalism & Communications	630,890	30,995	661,885
Law	313,210	32,590	345,800
Liberal Arts & Sciences	7,491,546	1,118,379	8,609,925
Physical Education	770,913	98,305	869,218
University Extension	651,574	37,248	688,822
Veterinary Medicine	509,205	62,051	571,256
Armed Forces	33,720	2,140	35,860
Institute of Aviation	415,402	19,510	434,912
Inst. of Gov't & Public Affairs	75,010	3,390	78,400
Inst. of Labor & Industrial Relations	275,140	25,155	300,295
Social Work	150,440	17,680	168,120
Summer Session	845,550	225,056	1,070,606
University Press	108,020	8,460	116,480
Library & Library School	1,959,610	190,702	2,150,312
Physical Plant	5,278,963	499,961	5,778,924
Administration & General	5,849,446	1,011,723	6,861,169
Total, Urbana-Champaign	42,614,705*	4,801,744*	47,416,449*
Chicago Professional Colleges			
Medicine	3,715,707	226,851	3,942,558
Dentistry	975,630	102,313	1,077,943
Pharmacy	547,182	40,376	587,558
Graduate College	48,830	470	49,300
Nursing	178,853	20,737	199,590
Crippled Children	1,667,610	97,210	1,764,820
Physical Education	17,750	7,650	25,400
Aeromedical Laboratory	95,040	5,092	100,132
Research & Education Hospital	6,130,664	391,172	6,521,836
Library	138,080	11,585	149,665
Physical Plant	2,944,214	58,388	3,002,602
Administration & General	843,063	62,751	905,814
Total, Chicago Professional	17,302,623*	1,024,595*	18,327,218*
Chicago Undergraduate Division			
Academic Divisions	2,420,173	288,485	2,708,658
Library	176,180	13,260	189,440
Physical Plant	946,440	21,876	968,316
Administration & General	639,985	137,740	777,725
Total, Chicago Undergraduate	4,182,778*	461,361*	4,644,139*
Refunds & Reappropriations	325,000	= 25,000	300,000
Unappropriated	29,894	260,300	290,194
Total, Entire University	64,455,000*	6,523,000*	70,978,000*



## SUMMARY OF SALARY POSITIONS, WITH CHANGES FROM 1960-61 GENERAL FUNDS ONLY

	Academic Staff		Nonaca	Nonacademic Staff	
	FTE	Change	FTE	Change	
	1961-62	from 1960-61	1961-62	from 1960-61	
Urbana-Champaign					
Agriculture	537.03	3.50	293.40	3.86	
Commerce	163.57	10.51	30.50	2.50	
Education	146.36	2.05	40.00	1.50	
Engineering	410.75	9.98	152.25	3.50	
Fine and Applied Arts	213.29	9.76	29.00	.00	
Graduate College	60.03	3.18	30.92	.50	
Journalism & Communications	32.93	40	39.25	.20	
Law	20.13	.50	7.00	1.00	
Liberal Arts & Sciences	966.71	102.84	148.00	14.63	
Physical Education	92.05	7.00	26.38	1.25	
University Extension	22.21	-1.29	24.20	-1.00	
Veterinary Medicine	35.77	.50	25.87	1.00	
Armed Forces	.30	.00	7.00	.00	
Institute of Aviation	19.50	.00	23.00	.00	
Inst. of Gov't & Public Affairs	6.27	08	2.50	.00	
Inst. of Labor & Ind. Relations	21.58	.55	10.50	.00	
Social Work	11.50	1.00	4.50	.00	
University Press	8.00	.00	6.50	.00	
Library & Library School	136.00	2.50	118.75	9.00	
Physical Plant	7.00	1.00	45.41	.00	
Administration & General	111.92	10.80	371.85	37.25	
Total, Urbana-Champaign	3,022.90*		1,436.78*	75.19*	
20002, 000 and 000 and 000	,		_ ,	. 2 0 - 2	
Chicago Professional					
Medicine	238.83	.54	140.50	.00	
Dentistry	57.12	4.75	57.53	1.00	
Pharmacy	53.25	2.00	19.00	.00	
Graduate College	.10	.00	1.00	.00	
Nursing	22.00	1.30	4.00	.00	
Crippled Children	1.00	.00	49.00	.00	
Physical Education	1.00	.00	2.00	1.00	
Aeromedical Laboratory	4.00	.00	6.00	.00	
Research & Educational Hospital	4.67	.00	694.00	10.00	
Library	7.00	.00	8.00	1.00	
Physical Plant	1.00	.00	38,80	4.00	
Administration & General	14.90		95.36	1.00	
Total, Chicago Professional	404.87*		1.115.19*	18.00*	
10302, 0120080 11010000	101001		- 1 - 2 - 2 - 2	20,00	
Chicago Undergraduate Division					
Academic Divisions	301.57	26.38	34.88	1.00	
Library	11.50	1.50	14.00	-1.00	
Physical Plant	.00	.00	7.88	.00	
Administration & General	27.23	2.90	51.06	2.40	
Total, Chicago Undergraduate	27023	2.70	22.00	2.70	
Division	340.30*	30.78*	107.82*	2.40%	
• = • = • = • = • = • = • = • = • = • =	3,0,30	300			
Total, Entire University	3,768.07*	203.27*	2,659.79*(	l) 95.59*	
	-,,-		-9 -9 -1 7	75057	

<sup>(1)</sup> Not including approximately 1,500 full-time equivalent paid from wages



## ESTIMATED INCOME

I.

		General Income	Restricted Income	Total
•	Education and General			
	A. Public Appropriations			
	State			
	For Current Operations	63,450,000		63,450,000
	For Institution for			
	Tuberculosis Research		86,500	86,500
	For Police Training Institute		50,000	50,000
	Vocational Education	60,000		60,000
	Total, State	63,510,000*	136,500*	63,646,500*
	Federal			
	Morrill-Nelson, Bankhead-			
	Jones Acts	156,905		156,905
	Hatch Acts	·	690,170	690,170
	Regional Research Act		158,175	158,175
	Agricultural Marketing Act Title	II	6,150	6,150
	Research and Marketing Extension	Act	28,900	28,900
	Smith-Lever		1,677,766	1,677,766
	Social Security Act - Services			
	for Crippled Children		741,464	741,464
	Total, Federal	156,905*	3,302,625*	3,459,530*
1	B. Fees			
	Student Fees	5,100,000		5,100,000
	Less Fees for Housing	- 600,000		- 600,000
	Net Student Fees	4,500,000*		4,500,000*
	Extension Fees	275,000		275,000
		·		Ť
	Total, Fees	4,775,000*		4,775,000*
(	C. Sales and Service of Educational Departments and Miscellaneous			
	Current Income			
	Research & Educational Hospitals	950,000	275,491	1,225,491
	Dentistry	135,000	2,600	137,600
	Aviation		344,450	344,450
	Agriculture	127,500	483,782	611,282
	Education		53,500	53,500
	Investment Income	250,000		250,000
	Veterinary Medicine		68,920	68,920
	University Press		365,790	365,790
	University Extension	000 -0-	554,890	554,890
	All Other	223,595	365,105	588,700
	Total Sales, Services and			
	Miscellaneous Current Income	1,686,095*	2,514,528*	4,200,623*



## ESTIMATED INCOME, Continued

		General Income	Restricted Income	Total
	D. Trust Income for Educational Purpose	es		
	Endowment Income Gifts from Private Sources, Urbana Gifts from Private Sources, Chicago U. S. Contracts Indirect Costs, Urbana	75,000 25,000 250,000	144,470 2,797,000 705,000 10,994,150 1,065,230	144,470 2,872,000 730,000 10,994,150 1,315,230
	Indirect Costs, Chicago	200,000	194,300	394,300
	Total, Trust Income	550,000*	15,900,150*	16,450,150*
	Total, Educational and General	70,678,000*	21,853,803*	92,531,803*
II.	Auxiliary Enterprises and Activities			
	Income from Operations		14,269,522	14,269,522
III.	Student Aid			
	Endowment Gifts U. S. Contracts Indirect Costs		132,500 575,000 726,500 61,000	132,500 575,000 726,500 61,000
	Total, Student Aid		1,495,000*	1,495,000*
IV.	Refunds and Reappropriations	300,000		300,000
	Grand Total, Estimated Income	70,978,000*	37,618,325*	108,596,325*



## UNIVERSITY OF ILLINOIS SCHEDULE E

## INTERNAL BUDGET SUMMARY

		1961-1962 APPROPRIATIONS Present		S Proposed Amount	
		Amount	Salaries	Wages, Exp. & Equip.	Total
ם	ADMINISTRATION & GEN URBANA-CHAMPAIGN CHICAGO PROFESSIONAL CHI. UNDERGRADUATE	5765483 843063 639985 7248531*	3059929 759189 635130 4454248*	3644920 146625 142595 3934140*	6704849 905814 777725 8388388*
ü	INSTRUCTION URBANA-CHAMPAIGN CHICAGO PROFESSIONAL CHI. UNDERGRADUATE	20874478 5443952 2420173 28738603*	21113529 5213839 2554596 28881964*	2207628 628510 154062 2990200*	23321157 5842349 2708658 31872164*
п	ORGANIZED ACTIVITIES RELATING TO INSTRUCT URBAMA-CHAMPAIGN CHICAGO PROFESSIONAL	185 <b>990</b> 6130664 6316654*	182080 3439798 3621878*	15460 3082038 3097498*	197540 6521836 6719376*
п	ORGANIZED RESEARCH URBANA-CHAMPAIGN CHICAGO PROFESSIONAL	5100349 115040 5215389*	4521457 80252 4601709*	1009435 39880 1049315*	5530892 120132 5651024*
Ħ	EXTENSION AND PUBLIC SERVICES URBANA-CHAMPAIGN CHICAGO PROFESSIONAL	3267769 1667610 4935379*	3012560 370500 3383060*	503925 1394320 1898245*	3516485 1754820 5281305*
П	LIBRARIES URBANA-CHAMPAIGN CHICAGO PROFESSIONAL CHI. UNDERGRADUATE	1838590 138080 176180 2152850*	1295145 91290 145240 1531675*	723857 58375 44200 826432*	2019002 149665 189440 2358107*
п	PHYSICAL PLANT URBANA-CHAMPAICN CHICAGO PROFESSIONAL CHI. UNDERGRADUATE	5278963 2944214 946440 9169617*	409606 294187 58022 761815*	5369310 2708415 910294 8988027≭	5778924 3002602 968316 9749842*




1961-1962 APPROPRIATIONS CONT

		APPROPRIATI	ONS CONT	Proposed Amount	
		Present Amount	Salaries	Wages, Exp. & Equip.	Total
	STUDENT AID				
_	URBANA-CHAMPAIGN	278100		306100	306100
	CHICAGO PROFESSIONAL	20000		20000	20000
		298100*	*	326100*	326100*
п	UNCLASSIFIED				
	NONACADEMIC BALANCES	24983	41500		41500
	REFUNDS & REAPPROP	325000		300000	300000
		349983*	41500*	300000*	341500*
	TOTAL GENERAL	64425106*	472 <b>7</b> 78 <b>4</b> 9*	23409957*	70687806*
п	ADMINISTRATION & GEN				
	URBANA-CHAMPAIGN	383965	213405	173500	386905
	CHICAGO PROFESSIONAL	55800	31600	24200	55800
		439765*	245005*		442705*
	INSTRUCTION	4.52140	222240	210020	452240
	URBANA-CHAMPAIGN CHICAGO PROFESSIONAL	453160 515300	233340 246700	218920 268900	452260 515600
	CHICAGO PROFESSIONAL	968460*	480040*		967860*
		, , , , , ,	,,,,,,,,,,,,,,,,,,,,,,,,,,,,,,,,,,,,,,,	101020	70.000
	ORGANIZED ACTIVITIES RELATING TO INSTRUCT				
	URBANA-CHAMPAIGN	480763	95470	398500	493970
	CHICAGO PROFESSIONAL	273675	110186	167305	277491
		754438*	205656*	565805*	771461*
	ORGANIZED RESEARCH				
	URBANA-CHAMPAIGN	12150643	6880827	5281650	12162477
	CHICAGO PROFESSIONAL	2144650	1272357	887643	2160000
		14295293*	8153184*	6169293*	14322477*
п	EXTENSION AND PUBLIC SERVICES				
	URBANA-CHAMPAIGN	4503806	1718668	2818998	4537666
	CHICAGO PROFESSIONAL	670720	328775	465289	794064
		5174526*	2047443*	3284287*	5331730*
П	LIBRARIES				
	URBANA-CHAMPAIGN	8560	3420	5500	8920
		8560*	3420*	5500 <b>*</b>	8920*



1961-1962 APPROPRIATIONS CONT

	Present		Proposed Amount	
	Amount	Salaries	Wages, Exp. & Equip.	Total
D PHYSICAL PLANT				
URBANA-CHAMPAIGN	8650		8650	8650
	8650*	*	8650*	8650*
- AUXILIARY ENTERPRISE				
URBANA-CHAMPAIGN	9986186	933987	11527051	12461038
CHICAGO PROFESSIONAL	1096498	62499	1058840	1121339
CHI. UNDERGRADUATE	623740	113809	573336	687145
	11706424*	1110295*	13159227*	14269522*
STUDENT AID				
URBANA-CHAMPAIGN	1437500	10000	1427500	1437500
CHICAGO PROFESSIONAL	57500	7000	50500	57500
	1495000*	17000*	1478000*	1495000*
TOTAL RESTRICTED	34851116*	12262043*	25356282*	37618325*
GRAND TOTAL	99276222**	59539892**	48766239**	108306131**



1961-62 URBANA-CHAMP

	Present	Proposed Amount		
	Amount	Salaries	Wages, Exp. & Equip.	Total
DE ADMINISTRATION & GEN GEN ADMIN OFFICES GEN STUDENT SERVICE GEN UNIV SERVICE SECURITY BENEFITS	1713081 1126970 713645 2211767 5765463*	1563416 1031530 425130 39853 3059929*	375730 170825 488465 2609900 3644920*	1939146 1202355 913595 2649753 6704849*
INSTRUCTION INSTRUCTIONAL T V AGRICULTURE COMMERCE & BUS ADMIN EDUCATION ENGINEERING	1078435 38683 <b>7</b> 2	38690 1406022 1457245 1043985 3819136	37600 240090 79470 142730 327510	76290 1646112 1536715 1186715 4146646
FINE & APPLIED ARTS GRADUATE COLLEGE JOURNALISM & COMMUN LAW LIBERAL ARTS & SCI	1856740 176960 241560 308610 7491546	1883385 169260 237660 325600 7776307	156420 20870 19400 15600 833618	2039805 190130 257060 341200 8609925
PHYSICAL EDUCATION UNIVERSITY EXTENSION VETERINARY MEDICINE ARMED FORCES INSTIT OF AVIATION	497205 33720 415402	765868 26415 492136 25050 347495	103350 33200 54220 10810 87417	869218 59615 546356 35860 434912
SOCIAL WORK SUMMER SESSION LIBRARY & LIB SCH	150440 820910 121020 20874478*	148170 1026965 124140 21113529*	19950 18203 7170 2207628*	168120 1045168 131310 23321157*
<pre>D ORGANIZED ACTIVITIES RELATING TO INSTR</pre>				
EDUCATION EDUCATION	185990 185990*	182080 182080*	15460 15460*	197540 197540*
ORGANIZED RESEARCH AGRICULTURE COMMERCE & BUS ADMIN EDUCATION ENGINEERING FINE & APPLIED ARTS GRADUATE COLLEGE JOURNALISM & COMMUN VETERINARY MEDICINE GOVT & PUBL AFFAIRS LABOR & INDUST REL	2765573 95525 209195 916876 77650 608615 64765 12000 75010 275140 5100349*	2445279 91750 205390 842091 74320 438727 66135 12900 67920 276945 4521457*	558265 19950 15710 148700 8500 209350 3130 12000 10480 23350 1009435*	3003544 111700 221100 990791 82820 648077 69265 24900 78400 300295 5530892*



## 1961-62 URBANA-CHAMP RESTRICTED

		Present	Proposed Amount		
		Amount	Salaries	Wages, Exp. & Equip.	Total
	ADMINISTRATION & GEN				
	ADMINISTRATION & GEN	383965	213405	173500	386905
		383965*	213405*	173500*	386905*
	INSTRUCTION				
	AGRICULTURE	10650	6100	4550	10650
	COMMERCE & BUS ADMIN	49200	38900	10300	49200
	EDUCATION	54400	36000	17500	53500
	ENGINEERING	96000	5000	91000	96000
	FINE & APPLIED ARTS	12500	2500	10000	12500
	GRADUATE COLLEGE	16000	3000	13000	16000
	JOURNALISM & COMMUN	20000	12500	7500	20000
	LIBERAL ARTS & SCI	119000	95000	24000	119000
	PHYSICAL EDUCATION	2170		2170	2170
	VETERINARY MEDICINE	8700		8700	8700
	ARMED FORCES	1400		1400	1400
	INSTIT OF AVIATION	8000	3000	5000	8000
	SOCIAL WORK	25600	22300	3300	25600
	SUMMER SESSION	10000	4000	6000	10000
	LIBRARY & LIB SCH	19540	5040	14500	19540
		453160*	233340*	218920*	452260*
豆	ORGANIZED ACTIVITIES RELATING TO INSTRUCT AGRICULTURE VETERINARY MEDICINE INSTIT OF AVIATION	79573 68140 333050 480763*	18100 10920 66450 95470*	62500 58000 278000 398500*	80600 68920 344450 493970*
		,00,05	75410	3,0,00	473710
	ORGANIZED RESEARCH AGRICULTURE	1947043	1013427	966250	1879677
	COMMERCE & BUS ADMIN	1867963		866250	
		84500	53000	31500	84500
	EDUCATION ENGINEERING	599000	437500	161500	599000
		6061580 13200	3552 <b>1</b> 00 9000	2509600 4200	6061700
	FINE & APPLIED ARTS				13200
	GRADUATE COLLEGE	1109000	471800	637200	1109000
	JOURNALISM & COMMUN	31000	21000	10000	31000
	LIBERAL ARTS & SCI	2268500	1265000	1003500	2268500
	PHYSICAL EDUCATION	16500	6000	10500	16500
	VETERINARY MEDICINE	75500	39000	36500	75500
	GOVT & PUBL AFFAIRS	5000		5000	5000
	LABOR & INDUST REL	8900	4000	4900	8900
	SOCIAL WORK	10000	9000	1000	10000
		12150643*	6880827*	5281650*	12162477*



## 1961-62 URBANA-CHAMP RESTRICTED CONT

		Present	Proposed Amount		
		Amount	Salaries	Wages, Exp. & Equip.	Total
	EXTENSION AND PUBLIC SERVICES				
	ADMINISTRATION & GEN	67000	36470	30530	67000
	AGRICULTURE	2865166_	1389210	1475956	2865166
	COMMERCE & BUS ADMIN	60440	18440	42000	60440
	EDUCATION	38000	6930	31070	38000
	FINE & APPLIED ARTS	37950	3180	42800	45980
	JOURNALISM & COMMUN	65000	26800	38200	65000
	LAW	13000		13000	13000
	PHYSICAL EDUCATION	300	0.614.0	300	300
	UNIVERSITY EXTENSION GOVT & PUBL AFFAIRS	582900	96148	511742	607890
	UNIVERSITY PRESS	4000 374950	700 15 <b>7</b> 90	3300 360000	4000 375790
	INTERNATIONAL COOP	390000	125000	265000	390000
	LIBRARY & LIB SCH	5100	125000	5100	5100
	EIBRART & LIB SCH	4503806*	1718668*		4537666*
		4202000	1110000	2010))0"	4337000
п	LIBRARIES				
	LIBRARY & LIB SCH	8560	3420	5500	8920
		8560*	3420*		8920*
	PHYSICAL PLANT				
	PHYSICAL PLANT	8650		8650	8650
		8650*	×	8650*	8650*
	AUXILIARY ENTERPRISE				
	ADMINISTRATION & GEN	776901	240391	789840	1030231
	AGRICULTURE	55360	4860	48000	52860
	ENGINEERING	10000	5100/	10000	10000
	UNIVERSITY EXTENSION	142896	51896	91000	142896
	PHYSICAL PLANT	9001029 9986186*	636840 933987*	10588211 11527051*	11225051 12461038*
		7700100×	7337017	1102/001*	12401030*
F	STUDENT AID				
	GIFTS & ENDOWMENT	1437500	10000	1427500	1437500
	or, to o embounting	1437500*	10000*		1437500*
		2.0,200	20000	2.2.20	5 . 2 0 0
	TOTAL RESTRICTED	29413233*	10089117*	21860269*	31949386*
	TOTAL RESTRICTED				



## 1961-62 URBANA-CHAMP CONTINUED

		Present	Proposed Amount		
		Amount	Salaries	Wages, Exp. & Equip.	Total
п	EXTENSION AND PUBLIC SERVICES				
	ADMINISTRATION & GEN		7510	3020	10530
	AGRICULTURE	1981430	2139960	38595	2178555
	COMMERCE & BUS ADMIN	69795	64595	9200	73795
	EDUCATION	68290	67570	4200	71770
	FINE & APPLIED ARTS	72005	69320	5830	75150
	JOURNALISM & COMMUN	324565	229760	105800	335560
	UNIVERSITY EXTENSION	619024	305827	323380	629207
	SUMMER SESSION	24640	19888	5550	25438
	UNIVERSITY PRESS	108020	108130	8350	116480
		3267769*	3012560*	503925*	3516485*
п	LIBRARIES				
	LIBRARY & LIB SCH	1838590	1295145	723857	2019002
		1838590*	1295145*	723857*	2019002*
П	PHYSICAL PLANT				
	PHYSICAL PLANT	5278963	409606	5369318	5778924
		5278963*	409606*	5369318*	5778924*
П	STUDENT AID				
	ADMINISTRATION & GEN			28000	28000
	FINE & APPLIED ARTS	11000		11000	11000
	GRADUATE COLLEGE	262500		262500	262500
	LAW	4600		4600	4600
		278100*	*	306100*	306100*
	UNCLASSIFIED				
	ADMINISTRATION & GEN	24983	41500		41500
		24983*	41500*	*	41500*
	TOTAL GENERAL	42614685*	33635806*	13780643*	47416449*



1961-1962 CHICAGO PROF COLLEGES

		PROF COLL	EGES	Proposed Amount	
		Present Amount	Salaries	Wages, Exp. & Equip.	Total
п	ADMINISTRATION & GEN				
	ADMIN & GENERAL	843063	759189	146625	905814
		843063*	759189*	146625*	905814*
П	INSTRUCTION				
	MEDICINE	3715707	3530753	411805	3942558
	DENTISTRY	975630	947628	130315	1077943
	PHARMACY	547182	526118	61440	587558
	GRADUATE COLLEGE	8830	8100	1200	9300
	COLLEGE OF NURSING	178853	183840	15750	199590
	PHYSICAL EDUCATION	17750	17400	8000	25400
		5443952*	5213839*	628510*	5842349*
<u> </u>	ORGANIZED ACTIVITIES RELATING TO INSTRUCT				
	RES & ED HOSPITALS	6130664	3439798	3082038	6521836
		6130664*	3439798*	3082038*	6521836*
П	ORGANIZED RESEARCH				
	GRADUATE COLLEGE	20000		20000	20000
	AEROMEDICAL LAB	95040	80252	19880	100132
		115040*	80252*	39880*	120132*
口	EXTENSION AND PUBLIC SERVICES				
	CRIPPLED CHILDREN	1667610	370500	1394320	1764820
		1667610*	370500*	1394320*	1764820*
П	LIBRARIES				
	LIBRARY	138080	91290	58375	149665
		138080*	91290*	58375 <b>*</b>	149665*
	PHYSICAL PLANT				
	PHYSICAL PLANT	2944214	294187	2708415	3002602
		2944214*	294187*	2708415*	3002602*
	STUDENT AID				
	GRADUATE COLLEGE	20000		20000	20000
		20000*	*	20000*	20000*
	TOTAL GENERAL	17302623*	10249055*	8078163*	18327218*



1961-1962 CHICAGO

		PROF COLLEGES CONT Present Proposed Amount			
		Amount	Salaries	Wages, Exp. & Equip.	Total
<b>=</b>	ADMINISTRATION & GEN ADMIN & GENERAL	55800 55800*	31600 31600*	24200 24200*	55800 55800*
ם	INSTRUCTION MEDICINE DENTISTRY	485300 30000 515300*	221700 25000 246700*	263900 5000 268900*	485600 30000 515600*
п	ORGANIZED ACTIVITIES RELATING TO INSTRUCT RES & ED HOSPITALS	2736 <b>7</b> 5 273675*	110186 110186*	167305 167305*	277491 277491*
п	ORGANIZED RESEARCH MEDICINE DENTISTRY PHARMACY GRADUATE COLLEGE INSTIT FOR TB RES	1700000 241000 47000 55500 101150 2144650*	1000000 157500 27000 10000 77857 1272357*	700000 83500 20000 45500 38643 887643*	1700000 241000 47000 55500 116500 2160000*
п	EXTENSION AND PUBLIC SERVICES DENTISTRY CRIPPLED CHILDREN	2600 668120 670720*	328775 328775*	2600 462689 465289*	2600 791464 794064*
п	AUXILIARY ENTERPRISE PHYSICAL PLANT	1096498 1096498*	62499 62499*	1058840 1058840*	1121339 1121339*
п	STUDENT AID SCHOLARSHIPS FELLOWS	57500 57500*	7000 7000*	50500 50500*	57500 57500*
	TOTAL RESTRICTED	4814143*	2059117*	2922677*	4981794*



## UNIVERSITY OF ILLINOIS SCHEDULE H

#### INTERNAL BUDGET SUMMARY

1961	-1962	2 CHI	CAGO
LINDE	DCDAL	MIATE	DIV

		UNDERGRADUATE Present	DIV	Proposed Amount	
		Amount	Salaries	Wages, Exp. & Equip.	Total
п	ADMINISTRATION & GEN				
	ADMIN & GENERAL	639985	635130	142595	777725
		639985*	635130*	142595*	777725*
п	INSTRUCTION				
	LIBERAL ARTS & SCI	1335860	1408495	69760	1478255
	ENGINEERING	594415	606235	51490	657725
	COMMERCE & BUS ADM	182662	194240	4562	198802
	PHYSICAL EDUCATION	179896	181606	19690	201296
	ARMED FORCES	6740	4020	2960	6980
	SUMMER SESSION	120600	160000	5600	165600
		2420173*	2554596*	154062*	2708658*
п	LIBRARIES				
	LIBRARY	176180	145240	44200	189440
		176180*	145240*	44200*	189440*
п	PHYSICAL PLANT				
	PHYSICAL PLANT	946440	58022	910294	968316
		946440*	58022*	910294*	968316*
	TOTAL GENERAL	4182778*	3392988*	1251151*	4644139*
	AUXILIARY ENTERPRISE				
	ADMIN & GENERAL	351990	67070	294510	361580
	PHYSICAL EDUCATION	44800	15050	36550	51600
	PHYSICAL PLANT	226950	31689	242276	273965
		623740*	113809*	573336*	687145*
	TOTAL RESTRICTED	623740*	113809*	573336*	687145*



