Panama-Pacific International Exposition Company

FINAL FINANCIAL REPORT

IN CONDENSED EXHIBITION OF ALL
CONSTRUCTION COSTS, OPERATING RECEIPTS AND
DISBURSEMENTS AND EXPENSES OF LIQUIDATION AND SITE RESTORATION



EMBRACING THE TRANSACTIONS OF

PRE-EXPOSITION PERIOD—MARCH 22, 1910, TO FEB. 19, 1915


EXPOSITION PERIOD—FEBRUARY 20, 1915, TO DEC. 4, 1915


POST-EXPOSITION PERIOD—DEC. 5, 1915, TO DEC. 31, 1919


Prepared by
FRANK L. DARRELL, Acting Auditor
Under the Direction of Lester Herrick & Herrick, General Auditors

















Panama-Pacific International Exposition Company

FINAL FINANCIAL REPORT

IN CONDENSED EXHIBITION OF ALL
CONSTRUCTION COSTS, OPERATING RECEIPTS AND
DISBURSEMENTS AND EXPENSES OF LIQUIDATION AND SITE RESTORATION



EMBRACING THE TRANSACTIONS OF PRE-EXPOSITION PERIOD—MARCH 22, 1910, TO FEB. 19, 1915 EXPOSITION PERIOD—FEBRUARY 20, 1915, TO DEC. 4, 1915 POST-EXPOSITION PERIOD—DEC. 5, 1915, TO DEC. 31, 1919

Prepared by
FRANK L. DARRELL, Acting Auditor
Under the Direction of Lester Herrick & Herrick, General Auditors

BOARD · OF · DIRECTORS

PANAMA-PACIFIC INTERNATIONAL EXPOSITION DECEMBER · 4 · 1915



CHARLES C. MOORE																			
WM. H. CROCKER -	3	-				-		-		-		-		-		-		-	VICE-PRESIDENT
R. B. HALE	-		-,		-		-		-		-8		-		-		-		VICE-PRESIDENT
I. W. HELLMAN, JR.																			
M. H. DE YOUNG			-		-						-		-		-		-		VICE-PRESIDENT
LEON SLOSS		1		7.				-		-				-		-		-	VICE-PRESIDENT
JAMES ROLPH, JR.	-				7		-				-		-		-				VICE-PRESIDENT
RUDOLPH J. TAUSSIG						-						-		. 5		-		-	- SECRETARY
A. W. FOSTER -	4.		145		-						20				-		-		- TREASURER

JOHN BARNESON M. J. BRANDENSTEIN JOHN A. BRITTON FRANK L. BROWN GEORGE T. CAMERON PHILIP T. CLAY CHARLES S. STANTON

R. A. CROTHERS ALFRED I. ESBERG CHARLES S. FEE HENRY F. FORTMANN DENT H. ROBERT HOMER S. KING CURTIS H. LINDLEY

P. H. McCARTHY JAMES McNAB THORNWELL MULLALLY A. W. SCOTT, JR. HENRY T. SCOTT JOSEPH S. TOBIN



JOSE	PH M. CUMMIN	VG.		-		-		1		-	-		-	-			Ex	ECU	JTI	VE S	ECRETARY
RODN	EY S. DURKER	3	-		-				-	-	-	-					-			Сом	PTROLLER
WM.	J. PEARCE	216		-				-	A	CTI	NG	Сом	PTR	OLL	ER,	Po	ST-	Ex	PO	SITIO	N PERIOD
W. A.	GRIMMELL		-				-		-	M.		-	1		1					102	AUDITOR
FRAN	K L. DARRELI	L		-		-		-		- 7	Ac	TING	AU	DIT	OR,	Po	ST-	Ex	PO	SITIO	N PERIOD

LESTER HERRICK & HERRICK (CERTIFIED PUBLIC ACCOUNTANTS), GENERAL AUDITORS AND ACCOUNTING DIRECTORS

F-O-R-E-W-O-R-D

OF THE PANAMA-PACIFIC INTERNATIONAL EXPOSITION. EVERY EFFORT HAS BEEN MADE TO HAVE IT FULL AND CONCISE. AS IT STANDS, IT IS A CLEAR STATEMENT OF RECEIPTS AND

DISBURSEMENTS, BUT INASMUCH AS THOSE RECEIPTS AND DISBURSEMENTS HAVE BEEN SET OUT IN MUCH DETAIL, IT HAS BEEN THOUGHT SERVICEABLE TO PRESENT IN THE FIRST EIGHT TABLES A SUMMARY COMBINING THOUSANDS OF SMALL TRANSACTIONS INTO GENERAL GROUPS THAT WOULD EXHIBIT THE MAIN PHASES OF THE ENTERPRISE AT A GLANCE.

THE REASONS AND POLICIES THAT GUIDED THE MANAGEMENT IN THE HANDLING OF THE FINANCES AND THE OPERATION OF THE EXPOSITION HAVE BEEN EXPLICITLY SET FORTH IN ITS OFFICIAL HISTORY, ENTITLED "THE STORY OF THE EXPOSITION," BY FRANK MORTON TODD, A FIVE VOLUME NARRATIVE AND DESCRIPTIVE WORK OF ABOUT 2000 PAGES WITH 600 ILLUSTRATIONS.

Lester Herrick and Herrick

GERTIFIED PUBLIC ACCOUNTANTS FEDERAL TAX ATTORNEYS

MERCHANTS EXCHANGE

SAN FRANCISCO, CAL November 5, 1921.

CERTIFICATE OF AUDIT.

We have audited the accounts of the Panama Pacific International Exposition Company from March 1, 1914 to December 31, 1919 and have reviewed and restated the accounts from the organization as at March 22, 1910 to March 1, 1914 (the integrity of which accounts was at the time confirmed by Certificates of Audit issued by various Certified Public Accountants) so as to conform with the accounting organization prepared and installed by us on October 4, 1914.

Our audit has embraced the verification of the complete accounting of all revenue and cash receipts and of the authority and actuality of all expenditures and cash disbursements and, additionally, has inquired into all financial operations and records. All information requested has been satisfactorily received and, in our opinion, the accounts as exhibited hereinafter are correctly stated in all respects.

We certify that the General Statement of Receipts and Disbursements appearing hereinafter, showing Receipts of \$27,178,065.14, Disbursements of \$25,865,914.38 during the entire period from March 22, 1910 until December 31, 1919 and a resultant balance of \$1,312,150.76 on December 31, 1919, together with the various statements appearing hereinafter as analysis and sub-analysis of the said General Statement have been correctly prepared from the accounts as shown by the books.

CERTIFIED PUBLIC ACCOUNTANTS.

STATEMENT "A"

CONDENSED GENERAL STATEMENT OF RECEIPTS AND DISBURSEMENTS TO DECEMBER 31, 1919

RECEIPTS

		Pre-Exposition Period	Exposition Period	Post-Exposition Period	Total
Public Subscriptions		\$5,716,320.00			\$5,716,320.00
Total Less Estimated to be Uncollectible	\$6,136,320.00 420,000.00				
STATE OF CALIFORNIA SUBSCRIPTION		4,941,556.26			4,941,556.26
MUNICIPAL AID, CITY AND COUNTY OF SAN		~ 000 000 00			~ 000 000 00
Francisco		5,000,000.00			5,000,000.00
Mortgage Note Loan		1,062,500.00	50,000.00		1,112,500.00
Admission Revenue		223,744.25	4,715,523.05	44,343.30	4,983,610.60
Concession Revenue		23,140.39	1,572,082.24	4,137.64	1,599,360.27
MISCELLANEOUS INCOME AND EXPENSE					
Abatements		1,160,120.36	1,541,797.22	182,339.59	2,884,257.17
SALVAGE		6,508.03	15,256.28	918,696.53	940,460.84
Totals		\$18,133,889.29	\$7,894,658.79	\$1,149,517.06	\$27,178,065.14
Pre-Exposition Deficit		* \$1,381,227.43			
NET CLOSING COST OVER SALVAGE				171,973.49	
		\$19,515,116.72	\$7,894,658.79	\$1,321,490.55	\$27,178,065.14

DISBURSEMENTS

	Pre-Exposition Period	Exposition Period	Post-Exposition Period	Total
Exposition Development and Construction	\$18,452,616.72			\$18,452,616.72
Exposition Operation and Maintenance		4,979,307.11		4,979,307.11
MORTGAGE NOTE LOAN	1,062,500.00	50,000.00		1,112,500.00
CLOSURE AND SITE RESTORATION EXPENSE			1,321,490.55	1,321,490.55
Totals	\$19,515,116.72	\$5,029,307.11	\$1,321,490.55	\$25,865,914.38
Exposition Operating Surplus		2,865,351.68		• • • • • • • • • • • • • • • • • • • •
duction from further liquidation cost				\$1,312,150.76
Totals	\$19,515,116.72	\$7,894,658.79	\$1,321,490.55	\$27,178,065.14

*These amounts are shown after the inclusion of the cost of the Exposition Auditorium and Organ of \$1,089,780.22. The Exposition Auditorium is a permanent structure located within the Civic Center of San Francisco and constitutes an Exposition Memorial such as is usually provided out of Final Surplus. For comparative purposes, therefore, the Final Surplus should be considered as follows:

Total Surplus. Employed for construction of Exposition Auditorium	\$2,401,930.98 1,089,780.22
Balance of Total Surplus as above	\$1,312,150.76

DISPOSITION OF BALANCE OF TOTAL SURPLUS

Cash and Special Deposits. \$42,562.27 Liberty Bonds 462,600.00 Real Estate 750,003.67 Notes, Judgments and Accounts Receivable 103,819.82 Total 51,003,819.82 Total 61,003,819.82 Total 750,003.67 Less, Reserve for Publication of History 46,425.00 ISBURRSEMENTS 51,233 PAYMENT TO STATE OF CALIFORNIA 750,003.67 The Supreme Court of California in the case of Panama-Pacific International Exposition Company vs. State Commission, 178 Cal. 746, decided that the State of California was entitled to five-elevenths of the total net assets remaining after the close of the Exposition. This proportion amounted to \$550,003.99 and was paid to the State of California in the following manner: Cash \$50,000.00; real estate of the value of \$480,914.90; and \$830,88.90 cash advanced to the State of California in the following manner: Cash \$50,000.00; real estate of the value of \$480,914.90; and \$830,88.90 cash advanced to the State of California in the following manner: Cash \$50,000.00; real estate of the value of \$490,914.90; and \$830,88.90 cash advanced to the State of California without of the balance of assets remaining after the foregoing settlement with the State of California. William H. Crocker, Trustee, was the bolder by assignment of approximately 60 per cent of the issued capital stock. The remaining 40 per cent was held by the original stockholders. To the latter stockholders was paid \$176,629.56 in cash. To William H. Crocker, Trustee, was paid \$260,173.96 in the following manner, to-wit: Cash, \$61,423.06; real estate of the value of \$204,750.00, which was deeded, at the direction of William H. Crocker, Trustee, by the Panama-Pacific International Exposition Company to the City and County of San Francisco, The International Exposition Company. This amount was charged to his account as stockholder and assignee. The title of the land is now in the City and County of San Francisco, and municipal corporation, with a restriction that the same is to be devoted to public park purposes only. Losses, Settlements and Account	mposition of Balanee:				
Liberty Bonds 42,600,000 Real Estate 750,003,07 Rotes, Judgments and Accounts Receivable 750,003,515,76 Rotes, Reserve for Publication of History 46,425,00 Rotes, Reserve for Publication of History 46,425,00 Rotes, Ro			\$ 42.152.27		
Real Estate Notes, Judgments and Accounts Receivable 103,819.82 Total Less, Reserve for Publication of History SURREMENTS PAYMENT TO STATE OF CALIFORNIA The Supreme Court of California in the case of Panama-Pacific International Exposition Company vs. State Commission, 178 Cal. 746, decided that the State of California was entitled to five-elevenths of the total net assets remaining after the close of the Exposition. This proportion amounted to \$558,003.39 and was paid to the State of California in the following manner: Cash \$30,000.00; real estate of the value of \$459,914.90; and \$38,088.49 cash advanced to the State of California in the following manner: Cash \$30,000.00; real estate of the value of \$459,914.90; and \$38,088.49 cash advanced to the State Commission at its request and for its benefit which advance was cancelled and futually closed in the aforesaid transaction. DISTRIBUTION DIVIDEND TO STOCKHOLDERS The distribution dividend to the stockholders was made out of the balance of assets remaining after the foregoing settlement with the State of California. William H. Crocker, Trustee, was the holder by assignment of approximately 00 per cent of the issued capital stock. The remaining 40 per cent was held by a set of the value of \$459,417.00, 600.00 per cent of the issued capital stock. To the latter stockholders was paid to 163,516.20 cash. To William H. Crocker, Trustee, was list as a state of the value of \$204,750.00 per cent of the issued capital stock. The remaining, to-wit: Cash, \$41,22.90; real estate of the value of \$204,750.00 per cent of the sauce of the value of \$204,750.00 per cent of the sauce of the value of \$204,750.00 per cent of value of \$204,750.00 per ce					
Total. \$1,355,575.76 Less, Reserve for Publication of History. \$1,235 SHUREEMENTS. \$1,355,575.76 Less, Reserve for Publication of History. \$1,235 The Supreme Court of California in the case of Panama-Pacific International Exposition Company vs. State Commission, 178 Cal. 746, decided that the State of California was entitled to five-elevenths of the total net assets remaining after the close of the Exposition. This proportion amounted to \$55,003.39 and was paid to the State of California in the following manner: Cash \$50,000.00; real estate of the value of \$409,914.90; and \$38,988.49 cash advanced to the State of California in the following manner: Cash \$50,000.00; real estate of the value of \$409,914.90; and \$38,988.49 cash advanced to the State of California. William H. Crocker, Trustee, was the holder by assignment of approximately 60 per cent of the issued capital stock. The remaining 40 per cent was held by the original stockholders. To the latter stockholders was paid \$176,629.56 in cash. To William H. Crocker, Trustee, was paid \$286,173.96 in the following manner, to-wit: Cash, \$61,423.96; real estate of the value of \$204,750.00, which was decided, at the direction of William H. Crocker, Trustee, was paid \$286,173.96 in the following manner, to-wit: Cash, \$61,423.96; real estate of the value of \$204,750.00, which was decided, at the direction of William H. Crocker, Trustee, was paid \$286,173.96 in the following manner, to-wit: Cash, \$61,423.96; real estate of the value of \$204,750.00, which was decided, at the direction of William H. Crocker, Trustee, by the Panama-Pacific International Exposition Company to the City and County of San Francisco. The trust authorized the Trustee to collect all dividends or distributive interest in the stock and apply the same in the acquisition, so far as the funds permitted, of those lands in the Exposition area commonly called the "Marina Lands." In discharging this trust the Trustee acquired for the city, lands of the value of \$204,750.00, held by the Exposition Compa					
SHURSEMENTS. The Supreme Court of California in the case of Panama-Pacific International Exposition Company vs. State Commission, 178 Cal. 746, decided that the State of California was entitled to five-devenths of the total net assets remaining after the close of the Exposition. This proportion amounted to \$558,003.39 and was paid to the State of California in the following manner: Cash \$50,000.00; real estate of the value of \$469,914.09; and \$35,808.49 cash advanced to the State of California in the following manner: Cash \$50,000.00; real estate of the value of State of California in the following manner: Cash \$50,000.00; real estate of the State of California in the following manner: Cash \$50,000.00; real estate of the State of California william H. Crocker, Trustee, was made out of the balance of assets remaining after the foregoing settlement with the State of California. William H. Crocker, Trustee, was paid \$206,173.96 in the following manner, to-writ. Cash, \$61,423.96; real estate of the value of \$204,750.00, which was deeded, at the direction of William H. Crocker, Trustee, was paid \$206,173.96 in the following manner, to-writ. Cash, \$61,423.96; real estate of the value of \$204,750.00, which was deeded, at the direction of William H. Crocker, Trustee, by the Panama-Pacific International Exposition Company to the City and County of San Francisco. The trust authorized the Prustee to collect all dividends or distributive interest in the stock and apply the same in the acquisition, so far as the funds permitted, of those lands in the Exposition area commonly called the "Marina Lands." In discharging this trust the Trustee acquired for the city, lands of the value of \$204,750.00, held by the Exposition Company. This amount was charged to his account as stockholder and assignee. The title of the land is now in the City and County			103,819.82		
PAYMENT TO STATE OF CALIFORNIA. The Supreme Court of California in the case of Panama-Pacific International Exposition Company vs. State Commission, I78 Cal. 746, decided that the State of California was entitled to five-elevenths of the total net assets remaining after the close of the Exposition. This proportion amounted to \$538,003.39 and was paid to the State of California in the following manner: Cash \$50,000.00; real estate of the value of \$469,914.90; and \$35,088.49 cash advanced to the State Commission at its request and for its benefit which advance was cancelled and finally closed in the aforesaid transaction. DISTRIBUTION DIVIDEND TO STOCKHOLDERS. The distribution dividend to the stockholders was made out of the balance of assets remaining after the foregoing settlement with the State of California. William II. Crocker, Trustee, was the holder by assignment of approximately 60 per cent of the issued easital stock. The remaining 40 per cent was held by the original stockholders. To the latter stockholders was paid \$176,623.05 in cash. To William H. Crocker, Trustee, was paid \$206,173.96 in the following manner, to-wit: Cash, \$61,423.96; real estate of the value of \$204,750.00, which was deeded, at the direction of William H. Crocker, Trustee, was paid \$176,623.05 in cash. Crocker, Trustee, by the Panama-Pacific International Exposition Company to the City and County of San Francisco. The trust authorized the Trustee to collect all dividends or distributive interest in the stock and apply the same in the acquisition, so far as the funds permitted, of those lands in the Exposition area commonly called the "Marina Lands." In discharging this trust the Trustee acquired for the city, lands of the value of \$204,750.00, held by the Exposition Company. This amount was charged to his account as stockholder and assignee. The title of the land is now in the City and County of San Francisco, a municipal corporation, with a restriction that the same is to be devoted to public park purpose only. Losses, SET	Total				
PAYMENT TO STATE OF CALIFORNIA. The Supreme Court of California in the case of Panama-Pacific International Exposition Company vs. State Commission, I78 Cal. 746, decided that the State of California was entitled to five-elevenths of the total net assets remaining after the close of the Exposition. This proportion amounted to \$558,003.39 and was paid to the State of California in the following manner: Cash \$50,000.00; real estate of the value of \$469,914.00; and \$35,088.49 cash advanced to the State of California in the following manner: Cash \$50,000.00; real estate of the value of \$469,914.00; and \$35,088.49 cash advanced to the State Commission at its request and for its benefit which advance was cancelled and finally closed in the aloresaid transaction. DISTRIBUTION DIVIDEND TO STOCKHOLDERS. The distribution dividend to the stockholders was made out of the balance of assets remaining after the foregoing settlement with the State of California. William H. Croeker, Trustee, was the holder by assignment of approximately 60 per cent of the issued capital stock. The remaining 40 per cent was held by the original stockholders. To the latter stockholders was paid \$176,629.50 in cash. To William H. Croeker, Trustee, was paid \$266,173.96 in the following manner, to-wit: Cash, \$601,423.96; real estate of the value of \$204,750.00, which was deeded, at the direction of William H. Croeker, Trustee, was paid \$266,173.96 in the following manner, to-wit: Cash, \$601,423.96; real estate of the value of \$204,750.00, by the Panama-Pacific International Exposition Company to the City and County of San Francisco. The trust authorized the Trustee to collect all dividends or distributive interest in the stock and apply the same in the acquisition, so far as the funds permitted, of those lands in the Exposition area commonly called the "Marina Lands." In discharging this trust the Trustee acquired for the city, lands of the value of \$204,750.00, held by the Exposition Company. This amount was charged to his account as stockhold	Less, Reserve for Publication of History		46,425.00		
The Supreme Court of California in the case of Panama-Pacific International Exposition Company vs. State Commission, 178 Cal. 746, decided that the State of California was entitled to five-elevenths of the total net assets remaining after the close of the Exposition. This proportion amounted to \$55,003.39 and was paid to the State of California in the following manner: Cash \$50,000.00; real estate of the value of \$469,914.09; and \$38,088.49 cash advanced to the State Commission at its request and for its benefit which advance was cancelled and finally closed in the aforesaid transaction. DISTRIBUTION DIVIDEND TO STOCKHOLDERS	BURSEMENTS				\$1,235,552
ternational Exposition Company vs. State Commission, 178 Cal. 746, decided that the State of California was entitled to five-elevenths of the total net assets remaining after the close of the Exposition. This proportion amounted to \$55,003.9 and was paid to the State of California in the following manner: Cash \$50,000.00; real estate of the value of \$469,914.90; and \$38,088.40 cash advanced to the State Commission at its request and for its benefit which advance was cancelled and fually closed in the aforesaid transaction. DISTRIBUTION DIVIDEND TO STOCKHOLDERS. The distribution dividend to the stockholders was made out of the balance of assets remaining after the foregoing settlement with the State of California. William H. Crocker, Trustee, was the holder by assignment of approximately 60 per cent of the issued capital stock. The remaining 40 per cent was held by the original stockholders. To the latter stockholders was paid \$266,173.96 in the following manner, to-wit: Cash, \$61,423.96; real estate of the value of \$204,750.00, which was deceded, at the direction of William H. Crocker, Trustee, by the Panama-Pacific International Exposition Company to the City and County of San Francisco. The trust authorized the Trustee to collect all dividends or distributive interest in the stock and apply the same in the acquisition, so far as the funds permitted, of those lands in the Exposition area commonly called the "Marina Lands." In discharging this trust the Trustee acquired for the city, lands of the value of \$204,750.00, held by the Exposition Company. This amount was charged to his account as stockholder and assignee. The title of the land is now in the City and County of San Francisco, a municipal corporation, with a restriction that the same is to be devoted to public park purposes only. Losses, Settlements and Expenses over Receipts, December 31, 192, 192, 193, 193, 193, 193, 193, 193, 193, 193				\$558,003.39	
decided that the State of California was entitled to five-elevenths of the total net assets remaining after the close of the Exposition. This proportion amounted to \$558,003,39 and was paid to the State of California in the following manner: Cash \$50,000.00; real estate of the value of \$469,914.00; and \$33,085.49 cash advanced to the State Commission at its request and for its benefit which advance was cancelled and finally closed in the aforesaid transaction. DISTRIBUTION DIVIDEND TO STOCKHOLDERS. 442,803.52 The distribution dividend to the stockholders was made out of the balance of assets remaining after the foregoing settlement with the State of California. William H. Crocker, Trustee, was the holder by assignment of approximately 60 per eent of the issued capital stock. The remaining 40 per cent was held by the original stockholders. To the latter stockholders was paid \$176,629.56 in cash. To William H. Crocker, Trustee, was paid \$266,173.96 in the following manner, to-wit: Cash, \$61,423.96; real estate of the value of \$204,750.00, which was deeded, at the direction of William H. Crocker, Trustee, by the Panama-Pacific International Exposition Company to the City and County of San Francisco. The trust authorized the Trustee to collect all dividends or distributive interest in the stock and apply the same in the acquisition, so far as the funds permitted, of those lands in the Exposition area commonly called the 'Marina Lands.' In discharging this trust the Trustee acquired for the city, lands of the value of \$204,750.00, held by the Exposition Company. This amount was charged to his account as stockholder and assignee. The title of the land is now in the City and County of San Francisco, a municipal corporation, with a restriction that the same is to be devoted to public park purposes only. Losses, Settlements and Expenses over Receipts, December 31, 1921. \$234,745.16 Loss on Sale of Miscellaneous Real Estate 49,163.15 Loss on Sale of Miscellaneous Gride Expense, Etc. 67,041.08 Interest on Liberty					
the total net assets remaining after the close of the Exposition. This proportion amounted to \$558,003.39 and was paid to the State of California in the following manner: Cash \$50,000.00; real estate of the value of \$469,914.90; and \$33,085.49 cash advanced to the State Commission at its request and for its benefit which advance was cancelled and finally closed in the aforesaid transaction. DISTRIBUTION DIVIDEND TO STOCKHOLDERS					
proportion amounted to \$558,003.39 and was paid to the State of California in the following manner: Cash \$50,000.00; real estate of the value of \$469,914.90; and \$38,088.49 cash advanced to the State Commission at its request and for its benefit which advance was cancelled and finally closed in the aforesaid transaction. DISTRIBUTION DIVIDEND TO STOCKHOLDERS. The distribution dividend to the stockholders was made out of the balance of assets remaining after the foregoing settlement with the State of California. William H. Crocker, Trustee, was the holder by assignment of approximately 60 per cent of the issued capital stock. The remaining 40 per cent was held by the original stockholders. To the latter stockholders was paid \$176,629.56 in cash. To William H. Crocker, Trustee, was paid \$260,173.96 in the following manner, to-wit: Cash, \$61,423.96; real estate of the value of \$204,750.00, which was deeded, at the direction of William H. Crocker, Trustee, by the Panama-Pacific International Exposition Company to the City and County of San Francisco. The trust authorized the Trustee to collect all dividends or distributive interest in the stock and apply the same in the acquisition, so far as the funds permitted, of those lands in the Exposition area commonly called the "Marina Lands." In discharging this trust the Trustee acquired for the city, lands of the value of \$204,750.00, held by the Exposition Company. This amount was charged to his account as stockholder and assignee. The title of the land is now in the City and County of San Francisco, a municipal corporation, with a restriction that the same is to be devoted to public park purposes only. Losses, Settlements and Expenses over Receipts, December 31, 1919, To December 31, 1921. Loss on Sale of Miscellaneous Real Estate. 49,163.15 Loss on Sale of Miscellaneous Real Estate. 67,041.08 267,99					
California in the following manner: Cash \$50,000.00; real estate of the value of \$409,914.90; and \$33,085.49 cash advanced to the State Commission at its request and for its benefit which advance was cancelled and finally closed in the aforesaid transaction. DISTRIBUTION DIVIDEND TO STOCKHOLDERS					
Commission at its request and for its benefit which advance was cancelled and finally closed in the aforesaid transaction. DISTRIBUTION DIVIDEND TO STOCKHOLDERS					
DISTRIBUTION DIVIDEND TO STOCKHOLDERS	the value of \$469,914.90; and \$38,088.49 cash advanced t	to the State			
The distribution dividend to the stockholders was made out of the balance of assets remaining after the foregoing settlement with the State of California. William H. Crocker, Trustee, was the holder by assignment of approximately 60 per cent of the issued capital stock. The remaining 40 per cent was held by the original stockholders. To the latter stockholders was paid \$176,629.56 in cash. To William H. Crocker, Trustee, was paid \$266,173.96 in the following manner, to-wit: Cash, \$61,423.96; real estate of the value of \$204,750.00, which was deeded, at the direction of William H. Crocker, Trustee, by the Panama-Pacific International Exposition Company to the City and County of San Francisco. The trust authorized the Trustee to collect all dividends or distributive interest in the stock and apply the same in the acquisition, so far as the funds permitted, of those lands in the Exposition area commonly called the "Marina Lands." In discharging this trust the Trustee acquired for the city, lands of the value of \$204,750.00, held by the Exposition Company. This amount was charged to his account as stockholder and assignee. The title of the land is now in the City and County of San Francisco, a municipal corporation, with a restriction that the same is to be devoted to public park purposes only. Losses, Settlements and Expenses over Receipts, December 31, 1919, to December 31, 1921. \$234,745.16 Loss on Sale of Miscellaneous Real Estate. 49,163.15 Loss on Sale of Liberty Bonds. 47,303.75 Auditorium Acoustic Correction 40,011.54 Uncollectible Notes, Judgments and Accounts. 64,474.93 Salaries, Logal Expense, Miscellaneous Settlements, Supplies, Miscellaneous Office Expense, Etc. 67,041.08 267,994.45 Interest on Liberty Bonds 31,425.82 Interest on Bank Deposits . 822.41		dvance was			
The distribution dividend to the stockholders was made out of the balance of assets remaining after the foregoing settlement with the State of California. William H. Crocker, Trustee, was the holder by assignment of approximately 60 per cent of the issued capital stock. The remaining 40 per cent was held by the original stockholders. To the latter stockholders was paid \$176,629.56 in cash. To William H. Crocker, Trustee, was paid \$266,173.96 in the following manner, to-wit: Cash, \$61,423.96; real estate of the value of \$204,750.00, which was deeded, at the direction of William H. Crocker, Trustee, by the Panama-Pacific International Exposition Company to the City and County of San Francisco. The trust authorized the Trustee to collect all dividends or distributive interest in the stock and apply the same in the acquisition, so far as the funds permitted, of those lands in the Exposition area commonly called the "Marina Lands." In discharging this trust the Trustee acquired for the city, lands of the value of \$204,750.00, held by the Exposition Company. This amount was charged to his account as stockholder and assignee. The title of the land is now in the City and County of San Francisco, a municipal corporation, with a restriction that the same is to be devoted to public park purposes only. Losses, Settlements and Expenses over Receipts, December 31, 1919, to December 31, 1921. Loss on Sale of Miscellaneous Real Estate. 49,163.15 Loss on Sale of Liberty Bonds. 47,303.75 Auditorium Acoustic Correction 40,011.54 Uncollectible Notes, Judgments and Accounts. 64,474.93 Salaries, Legal Expense, Miscellaneous Settlements, Supplies, Miscellaneous Office Expense, Etc 67,041.08 267,994.45 Interest on Liberty Bonds. 31,425.82 Interest on Liberty Bonds. 522.41 Interest on Rinkon Warehouse Co. Bonds.	cancelled and finally closed in the aforesaid transaction.				
balance of assets remaining after the foregoing settlement with the State of California. William H. Crocker, Trustee, was the holder by assignment of approximately 60 per cent of the issued capital stock. The remaining 40 per cent was held by the original stockholders. To the latter stockholders was paid \$176,629.56 in cash. To William H. Crocker, Trustee, was paid \$266,173.96 in the following manner, to-wit: Cash, \$61,423.96; real estate of the value of \$204,750.00, which was deeded, at the direction of William H. Crocker, Trustee, by the Panama-Pacific International Exposition Company to the City and County of San Francisco. The trust authorized the Trustee to collect all dividends or distributive interest in the stock and apply the same in the acquisition, so far as the funds permitted, of those lands in the Exposition area commonly called the "Marina Lands." In discharging this trust the Trustee acquired for the city, lands of the value of \$204,750.00, held by the Exposition Company. This amount was charged to his account as stockholder and assignee. The title of the land is now in the City and County of San Francisco, a municipal corporation, with a restriction that the same is to be devoted to public park purposes only. Losses, Settlements and Expenses over Receipts, December 31, 1919, no December 31, 1921. Loss on Sale of Miscellaneous Real Estate. 49,163.15 Loss on Sale of Miscellaneous Real Estate. 49,163.15 Loss on Sale of Liberty Bonds. 47,303.75 Auditorium Acoustic Correction. 40,011.54 Uncollectible Notes, Judgments and Accounts. 64,474.93 Salaries, Legal Expense, Miscellaneous Settlements, Supplies, Miscellaneous Office Expense, Etc. 67,041.08 267,994.45 Interest on Liberty Bonds. 31,425.82 Interest on Bank Deposits. 822.41 Interest on Rincon Warehouse Co. Bonds. 156.00				442,803.52	
State of California. William H. Crocker, Trustee, was the holder by assignment of approximately 60 per cent of the issued capital stock. The remaining 40 per cent was held by the original stockholders. To the latter stockholders was paid \$176,629.56 in cash. To William H. Crocker, Trustee, was paid \$266,173.96 in the following manner, to-wit: Cash, \$61,423.96; real estate of the value of \$204,750.00, which was deeded, at the direction of William H. Crocker, Trustee, by the Panama-Pacific International Exposition Company to the City and County of San Francisco. The trust authorized the Trustee to collect all dividends or distributive interest in the stock and apply the same in the acquisition, so far as the funds permitted, of those lands in the Exposition area commonly called the "Marina Lands." In discharging this trust the Trustee acquired for the eity, lands of the value of \$204,750.00, held by the Exposition Company. This amount was charged to his account as stockholder and assignee. The title of the land is now in the City and County of San Francisco, a municipal corporation, with a restriction that the same is to be devoted to public park purposes only. Losses, Settlements and Expenses over Receipts, December 31, 1919, to December 31, 1921. Loss on Sale of Miscellaneous Real Estate. 49,163.15 Loss on Sale of Miscellaneous Real Estate. 49,163.15 Loss on Sale of Miscellaneous Real Estate. 49,163.15 Loss on Sale of Liberty Bonds. 47,303.75 Auditorium Acoustic Correction. 40,011.54 Uncollectible Notes, Judgments and Accounts. 64,474.93 Salaries, Legal Expense, Miscellaneous Settlements, Supplies, Miscellaneous Office Expense, Etc. 67,041.08 267,994.45 Interest on Liberty Bonds. 31,425.82 Interest on Bank Deposits. 822.41 Interest on Rincon Warehouse Co. Bonds. 156.00					
assignment of approximately 60 per cent of the issued capital stock. The remaining 40 per cent was held by the original stockholders. To the latter stockholders was paid \$176,629.56 in cash. To William H. Croeker, Trustee, was paid \$266,173.96 in the following manner, to-wit: Cash, \$61,423.96; real estate of the value of \$204,750.00, which was deeded, at the direction of William H. Croeker, Trustee, by the Panama-Pacific International Exposition Company to the City and County of San Francisco. The trust authorized the Trustee to collect all dividends or distributive interest in the stock and apply the same in the acquisition, so far as the funds permitted, of those lands in the Exposition area commonly called the "Marina Lands." In discharging this trust the Trustee acquired for the city, lands of the value of \$204,750.00, held by the Exposition Company. This amount was charged to his account as stockholder and assignee. The title of the land is now in the City and County of San Francisco, a municipal corporation, with a restriction that the same is to be devoted to public park purposes only. Losses, Settlements and Expenses over Receipts, December 31, 1919, to December 31, 1921 Loss on Sale of Miscellaneous Real Estate 49,163.15 Loss on Sale of Miscellaneous Real Estate 49,163.15 Loss on Sale of Liberty Bonds 47,303.75 Auditorium Acoustic Correction 40,011.54 Uncollectible Notes, Judgments and Accounts 64,474.93 Salaries, Logal Expense, Miscellaneous Settlements, Supplies, Miscellaneous Office Expense, Etc. 67,041.08 267,994.45 Interest on Liberty Bonds 31,425.82 Interest on Bank Deposits 52.41 Interest on Rincon Warehouse Co. Bonds 156.00	balance of assets remaining after the foregoing settlemen	at with the			
The remaining 40 per cent was held by the original stockholders. To the latter stockholders was paid \$176,629.56 in cash. To William H. Crocker, Trustee, was paid \$266,173.96 in the following manner, to-wit: Cash, \$61,423.96; real estate of the value of \$204,750.00, which was deeded, at the direction of William H. Crocker, Trustee, by the Panama-Pacific International Exposition Company to the City and County of San Francisco. The trust authorized the Trustee to collect all dividends or distributive interest in the stock and apply the same in the acquisition, so far as the funds permitted, of those lands in the Exposition area commonly called the "Marina Lands." In discharging this trust the Trustee acquired for the city, lands of the value of \$204,750.00, held by the Exposition Company. This amount was charged to his account as stockholder and assignee. The title of the land is now in the City and County of San Francisco, a municipal corporation, with a restriction that the same is to be devoted to public park purposes only. Losses, Settlements and Expenses over Receipts, December 31, 1919, 70 December 31, 1921. Loss on Sale of Miscellaneous Real Estate. 49,163.15 Loss on Sale of Liberty Bonds. 47,303.75 Auditorium Acoustic Correction 40,011.54 Uncollectible Notes, Judgments and Accounts. 64,474.93 Salaries, Legal Expense, Miscellaneous Settlements, Supplies, Miscellaneous Office Expense, Etc. 67,041.08 267,994.45 Interest on Liberty Bonds. 31,425.82 Interest on Bank Deposits. 522.41 Interest on Rincon Warehouse Co. Bonds. 156.00					
To the latter stockholders was paid \$176,629.56 in cash. To William H. Crocker, Trustee, was paid \$266,173.96 in the following manner, to-wit: Cash, \$61,423.96; real estate of the value of \$204,750.00, which was deeded, at the direction of William H. Crocker, Trustee, by the Panama-Pacific International Exposition Company to the City and County of San Francisco. The trust authorized the Trustee to collect all dividends or distributive interest in the stock and apply the same in the acquisition, so far as the funds permitted, of those lands in the Exposition area commonly called the "Marina Lands." In discharging this trust the Trustee acquired for the city, lands of the value of \$204,750.00, held by the Exposition Company. This amount was charged to his account as stockholder and assignee. The title of the land is now in the City and County of San Francisco, a municipal corporation, with a restriction that the same is to be devoted to public park purposes only. Losses, Settlements and Expenses over Receipts, December 31, 1919, 70 December 31, 1921. \$234,745.16 Loss on Sale of Miscellaneous Real Estate. 49,163.15 Loss on Sale of Liberty Bonds. 47,303.75 Auditorium Acoustic Correction. 40,011.54 Uncollectible Notes, Judgments and Accounts. 64,474.93 Salaries, Legal Expense, Miscellaneous Settlements, Supplies, Miscellaneous Office Expense, Etc. 67,041.08 Interest on Liberty Bonds. 31,425.82 Interest on Bank Deposits. 522.41 Interest on Rincon Warehouse Co. Bonds. 156.00					
To William H. Croeker, Trustee, was paid \$266,173.96 in the following manner, to-wit: Cash, \$61,423.96; real estate of the value of \$204,750.00, which was deeded, at the direction of William H. Croeker, Trustee, by the Panama-Pacific International Exposition Company to the City and County of San Francisco. The trust authorized the Trustee to collect all dividends or distributive interest in the stock and apply the same in the acquisition, so far as the funds permitted, of those lands in the Exposition area commonly called the "Marina Lands." In discharging this trust the Trustee acquired for the city, lands of the value of \$204,750.00, held by the Exposition Company. This amount was charged to his account as stockholder and assignee. The title of the land is now in the City and County of San Francisco, a municipal corporation, with a restriction that the same is to be devoted to public park purposes only. Losses, Settlements and Expenses over Receipts, December 31, 1919, to December 31, 1921 \$234,745.16 Loss on Sale of Miscellaneous Real Estate 49,163.15 Loss on Sale of Liberty Bonds 47,303.75 Auditorium Acoustic Correction 40,011.54 Uncollectible Notes, Judgments and Accounts 64,474.93 Salaries, Legal Expense, Miscellaneous Settlements, Supplies, Miscellaneous Office Expense, Etc. 67,041.08 267,994.45 Interest on Liberty Bonds 31,425.82 Interest on Bank Deposits 582.41 Interest on Rineon Warehouse Co. Bonds 156.00		Olders.			
ing manner, to-wit: Cash, \$61,423.96; real estate of the value of \$204,750.00, which was deeded, at the direction of William H. Crocker, Trustee, by the Panama-Pacific International Exposition Company to the City and County of San Francisco. The trust authorized the Trustee to collect all dividends or distributive interest in the stock and apply the same in the acquisition, so far as the funds permitted, of those lands in the Exposition area commonly called the "Marina Lands." In discharging this trust the Trustee acquired for the city, lands of the value of \$204,750.00, held by the Exposition Company. This amount was charged to his account as stockholder and assignee. The title of the land is now in the City and County of San Francisco, a municipal corporation, with a restriction that the same is to be devoted to public park purposes only. Losses, Settlements and Expenses over Receipts, December 31, 1919, to December 31, 1921. Loss on Sale of Miscellaneous Real Estate. 49,163.15 Loss on Sale of Liberty Bonds. 47,303.75 Auditorium Acoustic Correction. 40,011.54 Uncollectible Notes, Judgments and Accounts. 64,474.93 Salaries, Legal Expense, Miscellaneous Settlements, Supplies, Miscellaneous Office Expense, Etc. 67,041.08 267,994.45 Interest on Liberty Bonds. 31,425.82 Interest on Bank Deposits. 522.41 Interest on Rincon Warehouse Co. Bonds. 156.00		the follow-			
\$204,750.00, which was deeded, at the direction of William H. Croeker, Trustee, by the Panama-Pacific International Exposition Company to the City and County of San Francisco. The trust authorized the Trustee to collect all dividends or distributive interest in the stock and apply the same in the acquisition, so far as the funds permitted, of those lands in the Exposition area commonly called the "Marina Lands." In discharging this trust the Trustee acquired for the city, lands of the value of \$204,750.00, held by the Exposition Company. This amount was charged to his account as stockholder and assignee. The title of the land is now in the City and County of San Francisco, a municipal corporation, with a restriction that the same is to be devoted to public park purposes only. Losses, Settlements and Expenses over Receipts, December 31, 1919, to December 31, 1921. \$234,745.16 Loss on Sale of Miscellaneous Real Estate. 49,163.15 Loss on Sale of Liberty Bonds. 47,303.75 Auditorium Acoustic Correction 40,011.54 Uncollectible Notes, Judgments and Accounts. 64,474.93 Salaries, Legal Expense, Miscellaneous Settlements, Supplies, Miscellaneous Office Expense, Etc. 67,041.08 Interest on Liberty Bonds. 31,425.82 Interest on Bank Deposits. 822.41 Interest on Rincon Warehouse Co. Bonds. 156.00	ing manner, to-wit: Cash, \$61,423.96; real estate of the	he value of			
Crocker, Trustee, by the Panama-Pacific International Exposition Company to the City and County of San Francisco. The trust authorized the Trustee to collect all dividends or distributive interest in the stock and apply the same in the acquisition, so far as the funds permitted, of those lands in the Exposition area commonly called the "Marina Lands." In discharging this trust the Trustee acquired for the city, lands of the value of \$204,750.00, held by the Exposition Company. This amount was charged to his account as stockholder and assignee. The title of the land is now in the City and County of San Francisco, a municipal corporation, with a restriction that the same is to be devoted to public park purposes only. Losses, Settlements and Expenses over Receipts, December 31, 1919, to December 31, 1921. Loss on Sale of Miscellaneous Real Estate. 49,163.15 Loss on Sale of Liberty Bonds. 47,303.75 Auditorium Acoustic Correction. 40,011.54 Uncollectible Notes, Judgments and Accounts. 54,474.93 Salaries, Legal Expense, Miscellaneous Settlements, Supplies, Miscellaneous Office Expense, Etc. 67,041.08 267,994.45 Interest on Liberty Bonds. 31,425.82 Interest on Bank Deposits. 522.41 Interest on Rineon Warehouse Co. Bonds. 55.00	\$204,750.00, which was deeded, at the direction of	William H.			
authorized the Trustee to collect all dividends or distributive interest in the stock and apply the same in the aequisition, so far as the funds permitted, of those lands in the Exposition area commonly called the "Marina Lands." In discharging this trust the Trustee acquired for the city, lands of the value of \$204,750.00, held by the Exposition Company. This amount was charged to his account as stockholder and assignee. The title of the land is now in the City and County of San Francisco, a municipal corporation, with a restriction that the same is to be devoted to public park purposes only. Losses, Settlements and Expenses over Receipts, December 31, 1919, to December 31, 1921. Loss on Sale of Miscellaneous Real Estate 49,163.15 Loss on Sale of Liberty Bonds 47,303.75 Auditorium Acoustic Correction 40,011.54 Uncollectible Notes, Judgments and Accounts 64,474.93 Salaries, Legal Expense, Miscellaneous Settlements, Supplies, Miscellaneous Office Expense, Etc. 67,041.08 267,994.45 Interest on Liberty Bonds 31,425.82 Interest on Bank Deposits 822.41 Interest on Rineon Warehouse Co. Bonds 156.00					
in the stock and apply the same in the acquisition, so far as the funds permitted, of those lands in the Exposition area commonly called the "Marina Lands." In discharging this trust the Trustee acquired for the city, lands of the value of \$204,750,00, held by the Exposition Company. This amount was charged to his account as stockholder and assignee. The title of the land is now in the City and County of San Francisco, a municipal corporation, with a restriction that the same is to be devoted to public park purposes only. Losses, Settlements and Expenses over Receipts, December 31, 1919, to December 31, 1921 Loss on Sale of Miscellaneous Real Estate 49,163.15 Loss on Sale of Liberty Bonds 47,303.75 Auditorium Acoustic Correction 40,011.54 Uncollectible Notes, Judgments and Accounts 64,474.93 Salaries, Legal Expense, Miscellaneous Settlements, Supplies, Miscellaneous Office Expense, Etc. 67,041.08 Interest on Liberty Bonds 31,425.82 Interest on Bank Deposits 822.41 Interest on Rineon Warehouse Co. Bonds 156.00					
permitted, of those lands in the Exposition area commonly called the "Marina Lands." In discharging this trust the Trustee acquired for the city, lands of the value of \$204,750.00, held by the Exposition Company. This amount was charged to his account as stockholder and assignee. The title of the land is now in the City and County of San Francisco, a municipal corporation, with a restriction that the same is to be devoted to public park purposes only. Losses, Settlements and Expenses over Receipts, December 31, 1919, to December 31, 1921 Loss on Sale of Miscellaneous Real Estate 49,163.15 Loss on Sale of Liberty Bonds 47,303.75 Auditorium Acoustic Correction 40,011.54 Uncollectible Notes, Judgments and Accounts 64,474.93 Salaries, Legal Expense, Miscellaneous Settlements, Supplies, Miscellaneous Office Expense, Etc. 67,041.08 Interest on Liberty Bonds 31,425.82 Interest on Bank Deposits 822.41 Interest on Rineon Warehouse Co. Bonds 156.00	authorized the Trustee to collect all dividends or distribut	ive interest			
*Marina Lands." In discharging this trust the Trustee acquired for the city, lands of the value of \$204,750,00, held by the Exposition Company. This amount was charged to his account as stockholder and assignee. The title of the land is now in the City and County of San Francisco, a municipal corporation, with a restriction that the same is to be devoted to public park purposes only. Losses, Settlements and Expenses over Receipts, December 31, 1919, to December 31, 1921. \$234,745.16 Loss on Sale of Miscellaneous Real Estate 49,163.15 Loss on Sale of Liberty Bonds 47,303.75 Auditorium Acoustic Correction 40,011.54 Uncollectible Notes, Judgments and Accounts 64,474.93 Salaries, Legal Expense, Miscellaneous Settlements, Supplies, Miscellaneous Office Expense, Etc. 67,041.08 267,994.45 Interest on Liberty Bonds 31,425.82 Interest on Bank Deposits 822.41 Interest on Rincon Warehouse Co. Bonds 156.00					
the city, lands of the value of \$204,750.00, held by the Exposition Company. This amount was charged to his account as stockholder and assignee. The title of the land is now in the City and County of San Francisco, a municipal corporation, with a restriction that the same is to be devoted to public park purposes only. Losses, Settlements and Expenses over Receipts, December 31, 1919, to December 31, 1921. \$234,745.16 Loss on Sale of Miscellaneous Real Estate 49,163.15 Loss on Sale of Liberty Bonds 47,303.75 Auditorium Acoustic Correction 40,011.54 Uncollectible Notes, Judgments and Accounts 64,474.93 Salaries, Legal Expense, Miscellaneous Settlements, Supplies, Miscellaneous Office Expense, Etc. 67,041.08 Interest on Liberty Bonds 31,425.82 Interest on Bank Deposits 822.41 Interest on Rineon Warehouse Co. Bonds 156.00					
Company. This amount was charged to his account as stockholder and assignee. The title of the land is now in the City and County of San Franciseo, a municipal corporation, with a restriction that the same is to be devoted to public park purposes only. Losses, Settlements and Expenses over Receipts, December 31, 1919, to December 31, 1921					
and assignee. The title of the land is now in the City and County of San Francisco, a municipal corporation, with a restriction that the same is to be devoted to public park purposes only. Losses, Settlements and Expenses over Receipts, December 31, 1919, to December 31, 1921 Loss on Sale of Miscellaneous Real Estate 49,163.15 Loss on Sale of Liberty Bonds 47,303.75 Auditorium Acoustic Correction 40,011.54 Uneollectible Notes, Judgments and Accounts Salaries, Legal Expense, Miscellaneous Settlements, Supplies, Miscellaneous Office Expense, Etc. 67,041.08 267,994.45 Interest on Liberty Bonds 31,425.82 Interest on Bank Deposits 822.41 Interest on Rineon Warehouse Co. Bonds 156.00					
San Francisco, a municipal corporation, with a restriction that the same is to be devoted to public park purposes only. Losses, Settlements and Expenses over Receipts, December 31, 1919, to December 31, 1921					
same is to be devoted to public park purposes only. Losses, Settlements and Expenses over Receipts, December 31, 1919, to December 31, 1921					
Losses, Settlements and Expenses over Receipts, December 31, 1919, to December 31, 1921. \$234,745.16		on that the			
December 31, 1919, to December 31, 1921 \$234,745.16					
Loss on Sale of Miscellaneous Real Estate				\$234,745.16	
Loss on Sale of Liberty Bonds		49,163.15		,	
Uneollectible Notes, Judgments and Accounts. 64,474.93 Salaries, Legal Expense, Miscellaneous Settlements, Supplies, Miscellaneous Office Expense, Etc. 67,041.08 Interest on Liberty Bonds. 31,425.82 Interest on Bank Deposits. 822.41 Interest on Rineon Warehouse Co. Bonds. 156.00		47,303.75			
Salaries, Legal Expense, Miscellaneous Settlements, Supplies, Miscellaneous Office Expense, Etc					
Supplies, Miscellaneous Office Expense, Etc. 67,041.08 267,994.45 Interest on Liberty Bonds 31,425.82 Interest on Bank Deposits 822.41 Interest on Rineon Warehouse Co. Bonds 156.00		64,474.93			
Interest on Liberty Bonds		07 044 00	000000440		
Interest on Bank Deposits. 822.41	Supplies, Miscellaneous Office Expense, Etc	67,041.08	267,994.45		
Interest on Bank Deposits. 822.41		31,425.82			
Interest on Rineon Warehouse Co. Bonds	Interest on Liberty Bonds				
Salvage and Miscellaneous		822.41			
	Interest on Bank Deposits	156.00			
	Interest on Bank Deposits	156.00			
BER 31, 1921, BALANCE TO MEET OUTSTANDING CONTIN- GENT CLAIMS AND FOR CLOSING EXPENSES	Interest on Bank Deposits	156.00			

STATEMENT "B"

PRE-EXPOSITION RECEIPTS AND DISBURSEMENTS

Developing the Pre-Exposition Deficit, or Excess of Development and Construction Cost, including Cost of Permanent Exposition Auditorium, over the Income from Subscriptions, Contributions and Miscellaneous Abatements and Revenues, as determined to Date of DECEMBER 31, 1919.

RECEIPTS			
Public Subscriptions Schedule B-1		\$5,716,320.00	
Total	\$6,136,320.00		
Less Estimated to be Uncollectible	420,000.00		

STATE OF CALIFORNIA SUBSCRIPTION Schedule B-2		4,941,556.26	
MUNICIPAL AID, CITY AND COUNTY OF SAN FRANCISCO Schedule B-2		5,000,000.00	
MUNICIPAL AID, CITY AND COUNTY OF SAN FRANCISCO Schedule B-2		9,000,000.00	
Mortgage Note Loan		1,062,500.00	
ABATEMENTS AND REVENUES		1,413,513.03	
Miscellaneous Income and Abatements-Departmental Statement E	888,805.16		
Miscellaneous Income and Abatements—General Schedule B-3	271,315.20		
Prc-Exposition Admission Revenue Schedule B-4	223,744.25		
The Employment and the Control of th	23,140.39		
,			
Pre-Exposition Salvage	6,508.03		\$18,133,889.29
DISBURSEMENTS			
EXPOSITION DEVELOPMENT AND CONSTRUCTION Statement E		18,452,616.72	
Zarosino.	1404500504	10,402,010.72	
Construction and Property Acquisition	14,847,607.04 705,666.54		
Exploitation			
Exhibits	484,846.45		
Administration	388,703.24		
Expenses Preliminary to Congressional Approval	377,515.01		
Foreign Office and Commission	251,431.80		
Exposition Guards	162,337.09		
Concessions and Admissions	135,712.51		
Traffic Department	101,525.25		
Conventions and Societies	94,253.36		
Other Pre-Exposition Expenses	414,330.98		
PAYMENT MORTGAGE NOTE LOAN		1,062,500.00	\$19,515,116.72

^{*}After cost of Permanent Exposition Auditorium of \$1,089,780.22.

STATEMENT "C"

EXPOSITION PERIOD RECEIPTS AND DISBURSEMENTS

Covering the Transactions during and resulting from the Operations from February 20, 1915 to December 4, 1915, developing the Operating Surplus as determined to the date of DECEMBER 31, 1919.

RECEIPTS				
Admission Revenue Schedule C-1			\$4,715,523.05	
General Season Book Sales		\$4,219,973.05 495,550.00		
CONCESSION REVENUE Schedule C-2			1,572,082.24	
Gross		1,830,331.67		
General	1,490,876.67 339,455.00			
Less Concession Losses Schedule C-2a		258,249.43		
MISCELLANEOUS INCOME AND EXPENSE ABATEMENTS		•	1,557,053.50	
Departmental Income Statement E		1,517,881.97		
Utility Service. Concessions and Admissions. Exhibits. Music. Special Events and Attractions. Traffic Department. Official Coin and Medal Dept. (Net). Other Exposition Period Departmental Income.	680,858.89 228,112,63 189,640.62 161,741.82 93,709.94 76,357.38 57,426.25 30,034.44			
MISCELLANEOUS INCOME—GENERAL Schedule C-3		23,915.25		
Exposition Period Salvage		15,256.28		
MORTGAGE NOTE LOAN			50,000.00	\$7,894,658.79
DISBURSEMENTS				
Exposition Operation and Maintenance Statement E			4,979,307.11	
Operation and Maintenance of Buildings, Grounds and Utilities. Music. Concessions and Admissions. Special Events and Attractions. Exhibits. Administration. Exposition Guards. Exploitation. Insurance. Conventions and Societies. Traffic Department. Other Exposition Period Expenses.		1,507,017.03 623,800.73 502,149.37 484,069.56 482,300.01 360,660.32 313,576.82 146,814.26 109,397.39 86,432.44 84,287.01 278,802.17		
PAYMENT MORTGAGE NOTE LOAN	100		50,000.00	5,029,307.11
	Oı	perating Surplus	WEST	\$2,865,351.68

STATEMENT "D"

POST EXPOSITION RECEIPTS AND DISBURSEMENTS

Developing the Net Cost of Closing, Wrecking and Restoration of Site to Date of DECEMBER 31, 1919

RECEIPTS

Salvage Schedule D-1		\$918,696.53	
Abatements and Revenues		230,820.53	
Miscellaneous Income and Abatements—Departmental Statement E	89,789.30		
Miscellaneous Income and Abatements—General Schedule D-2	92,550.29		
Post-Exposition Admission Revenue Schedule D-3	44,343.30		
Post-Exposition Concession Revenue Schedule D-4	4,137.64		\$1,149,517.06
DISBURSEMENTS			
CLOSURE AND SITE RESTORATION Statement E			1,321,490.55
Wrecking and Site Restoration. Administration. Operation and Maintenance of Buildings, Grounds and Utilities. Exhibits. Exposition Guards. Traffic Department. Insurance. Other Post-Exposition Expenses.	278,026.88 214,854.43 97,963.33 79,352.66 73,343.31 41,572.26		
	Net Closing Cost		*\$171,973.49

*Red.

STATEMENT "E"

Detailed Summary of Gross Expenditures, Expense Abatements and Incidental Revenue and Net Expenses.

PRE-EXPOSITION PERIOD

				ion to February	Figure 1 to the property of the second
				Expense Abatements	
			C	and	N
	Purpose	Schedule	Gross Expenditures	Incidental Revenues	Net Expenditures
1	GENERAL ADMINISTRATION:	77.4	000 070 11		40.00.070.44
1. 2.	President and Secretary	E-1 ††E-2	\$60,056.11		\$ 60,056.11
29	. Historian	E-2a	3,379.96		3,379.96
3.	ComptrollerLegal Department.		221,864.42 84,091.84		221,864.42 84,091.84
5.	Service Building Operation and Maintenance	E-5	19,310.91		19,310.91
	Total		\$388,703.24		\$388,703.24
6.	Division of Exhibits	E-6	\$484,846.45	837.90	484,008.55
	Division of Exploitation. Division of Concessions and Admissions.		705,666.54	7 201 17	705,666.54
c.		E-3	135,712.51	7,391.17	128,321.34
9.	DIVISION OF WORKS: General Construction	E-9	12,052,191.80	16,075.43	12,036,116.37
10.	Exposition Auditorium	E-10	1,299,804.22	210,024.00	1,089,780.22
11. 12.	California Building. Real Estate Purchase and Rentals.	E-11	458,525.41	346,317.21	112,208.20
12.			1,037,085.61	• • • • • • • • • • • • • • • • • • • •	1,037,085.61
13.	Total Construction and Property Acquisition.		14,847,607.04	\$572,416.64	\$14,275,190.40
14.	Operation and Maintenance of Bldgs., Grounds and Utilities Exposition Guards	E-13 E-14	488,687.45 162,337.09	187,721.75 36.55	300,965.70 162,300.54
15.	Emergency Hospital	E-15	9,381.40		9,381.40
16.	Wrecking and Site Restoration.			**********	
	Total		\$15,508,012.98	\$760,174.94	\$14,747,838.04
17.	TRAFFIC DEPARTMENT	E-17	101,525.25	65,216.42	36,308.83
18.	Foreign Office and Commission. Special Events and Attractions.	E-18	251,431.80	90 004 97	251,431.80
10.	SPECIAL EVENTS AND ATTRACTIONS	E-19	55,224.20	28,084.35	27,139.85
20.	MISCELLANEOUS DEPARTMENTS AND OFFICES: Music	TF 200	18,687.43		18,687.43
21.	Conventions and Societies.	E-20 E-21	94,253.36	6,708.04	87,545.32
22.	Reception		43,338.35		43,338.35
23. 24.	Official Coins and Medals Eastern Offices	E-23 E-24	24,215.98		24,215.98
25.	Special Activities: Athletic, Aeronautic, Yatching, etc	E-25	64,525.28	20,392.34	44,132.94
	Total		\$245,020.40	\$27,100.38	\$217,920.02
	SPECIAL AND MISCELLANEOUS EXPENSES:				
26.	Discount and Expense on Sale of Contributed Municipal Bonds	E-26	88,446.26		88,446.26
27. 28.	Insurance Interest on Mortgage Notes	E-27 E-28	23,610.62 13,638.06		23,610.62 13,638.06
29.	Washington Legislation	E-29	13,505.45		13,505.45
30.	Special Activities and Miscellaneous Expenses	E-30	59,757.95		59,757.95
	Total		\$198,958.34		\$198,958.34
31.	EXPENSES PRELIMINARY TO CONGRESSIONAL APPROVAL:	E-31	190,257.42		190,257.42
32.	National Campaign to Secure Congressional Approval Exploitation and Publicity	E-31 E-32	124,633.77		124,633.77
33.	Office Expenses		62,623.82		62,623.82
	Total		\$377,515.01		\$377,515.01
	Grand Totals		\$18,452,616.72	\$888,805.16	\$17,563,811.56

‡No salary paid to President. All President's travel and personal entertainment and other expenses defrayed by him. ††Director-in-Chief Pre-Exposition Expense divided between Exhibits and Exploitation.

STATEMENT "E"

Detailed Summary of Gross Expenditures, Expense Abatements and Incidental Revenue and Net Expenses.

EXPOSITION PERIOD

POST EXPOSITION PERIOD

AGGREGATE OF THREE PERIODS

February 20, 1915 to December 4, 1915 December 5, 1915 to December 31, 1919

10514419 20, 2	Expense Abatements		occomber 0, 1	Expense Abatements and			Expense Abatements and		
Gross	and Incidental	Net	Gross	Incidental	Net	Gross	Incidental	Net	
Expenditures	Revenues	Expenitures	Expenditures	Revenues	Expenditures	Expenditures	Revenues	Expenditures	
\$40,742.94	\$5,206.85	‡\$35,536.09	\$50,927.75	\$ 305.65	‡\$ 50,622.10	\$151,726.80	\$5,512.50	‡\$146,214.30	$\frac{1}{2}$
133,827.02 3,607.82		133,827.02 3,607.82	69,063.10		69,063.10	133,827.02 76,050.88		133,827.02 76,050.88	2a
156,160.10		156,160.10	79,207.86		79,207.86	457,232.38		457,232.38	3
26,322.44		26,322.44	78,828.17		78,828.17	189,242.45		189,242.45	4
						19,310.91		19,310.91	5
\$360,660.32	\$5,206.85	\$355,453.47	\$278,026.88	\$ 305.65	\$277,721.23	\$1,027,390.44	\$5,512.50	\$1,021,877.94	
482,300.01	189,640.62	292,659.39	97,963.33	5,082.79	92,880.54	1,065,109.79	195,561.31	869,548.48	6
146,814.26	000 110 00	146,814.26	01 005 50	470 10	90 707 40	852,480.80	925 001 00	852,480.80	7 8
502,149.37	228,112.63	274,036.74	21,265.58	478.18	20,787.40	659,127.46	235,981.98	423,145.48	0
		711271			GENERAL BOY				
			00,000,50		00 000 50	12,052,191.80	16,075.43	12,036,116.37	9
			22,930.50		22,930.50	1,322,734.72 458,525.41	210,024.00 346,317.21	1,112,710.72 112,208.20	
						1,037,085.61		1,037,085.61	
					22 222 72	14.000 800 84		11,000,100,00	
1 507 017 02	680,858.89	826,158.14	22,930.50 214,854.43	20,823.94	$\begin{array}{c} 22,930.50 \\ 194,030.49 \end{array}$	14,870,537.54 2,210,558.91	572,416.64 889,404.58	14,298,120.90 1,321,154.33	13
1,507,017.03 313,576.82	27.95	313,548.87	79,352.66	20,020.04	79,352.66	555,266.57	64.50	555,202.07	
11,782.53		11,782.53	8,566.80		8,566.80	29,730.73		29,730.73	15
			461,574.07		461,574.07	461,574.07		461,574.07	16
\$1,832,376.38	\$680,886.84	\$1,151,489.54	\$787,278.46	\$20,823.94	\$766,454.52	\$18,127,667.82	\$1,461,885.72	\$16,665,782.10	
84,287.01	76,357.38	7,929.63	73,343.31	54,969.90	18,373.41	259,155.57	196,543.70	62,611.87	
16,531.88 484,069.56	93,709.94	16,531.88 390,359.62	13,175.43		13,175.43	267,963.68 552,469.19	121,794.29	267,963.68 430,674.90	
101,000.00			10,170.10			302,100120			
623,800.73	161,741.82	462,058.91				642,488.16	161,741.82	\$480,746.34	
86,432.44	9,401.08	77,031.36			4,107.19	184,792.99	16,109.12	168,683.87	
46,189.48	57,426.25	46,189.48 * 57,426.25		8,128.84	*8,128.84	89,527.83	65,555.09	89,527.83 * 65,555.09	
5,453.27		5,453.27				29,669.25		29,669.25	
91,710.25	15,398.56	76,311.69				156,235.53	35,790.90	120,444.63	25
\$853,586.17	\$243,967.71	\$609,618.46	\$4,107.19	\$8,128.84	\$4,021.65	\$1,102,713.76	\$279,196.93	\$823,516.83	
	1	1 100							
**********		***********			6 44 FW 0 00	\$88,446.26		\$88,446.26	
\$109,397.39		\$109,397.39			\$41,572.26	174,580.27 42,562.70		174,580.27 42,562.70	
28,924.64		28,924.64				13,505.45		13,505.45	
78,210.12		78,210.12	4,758.11		4,758.11	142,726.18		142,726.18	
\$216,532.15		\$216,532.15	\$46,330.37		\$46,330.37	\$461,820.86		\$461,820.86	
			(13) The			The state of the s			
						\$190,257.42		\$190,257.42	
						124,633.77		124,633.77	
						62,623.82		62,623.82	00
						\$377,515.01		\$377,515.01	
\$4,979,307.11	\$1,517,881.97	\$3,461,425.14	\$1,321,490.55	\$89,789.30	\$1,231,701.25	\$24,753,414.38	\$2,496,476.43	\$22,256,937.95	

^{*}Net Frofits.

ANALYSIS OF STATEMENT B

PUBLIC SUBSCRIPTIONS

PRE-EXPOSITION

SCHEDULE B-1

At a meeting lasting two hours, held in the Merchants Exchange of San Francisco, on April 28, 1910, subscriptions to the capital stock were received in the total amount of \$4,089,000.00 (see Page 71, Volume 1, of the History of the Exposition). Subsequent to this meeting additional subscriptions were received, amounting to \$2,047,320.00, making a total subscription of \$6,136,320.00. This amount was subscribed by 14,511 persons or corporations, the largest subscription being \$150,000.00, the smallest for one share, or \$10.00, and the average subscription being \$423.00. In 1915 the population of San Francisco was estimated to have been 551,000, upon which basis the subscription per unit of population was \$11.00. Of the total subscription of \$6,136,320.00, \$5,535,044.05 was fully paid, leaving \$601,275.95 upon which no payments, or only partial payments were received. The partial payments amounted to \$137,436.40, so that the total amount finally collected upon the subscriptions up to the date of July 20, 1921, amounted to \$5,672,480.45, leaving uncollected subscriptions of \$463,839.55, or only 7.05 per cent.

On July 20, 1921, a liquidating dividend of 8 per cent was paid to stockholders who had made complete payments of their subscriptions. This liquidating dividend amounted to \$442,803.52. No liquidating dividends were paid to subscribers who had only made partial payments upon their subscriptions.

ANALYSIS OF STATEMENT B-Continued

STATE SUBSCRIPTION AND MUNICIPAL AID

PRE-EXPOSITION	SCHEDULE B-2
----------------	--------------

STATE OF CALIFORNIA SUBSCRIPTION Original Amount. Not Received. Retained by State Commission for Expenses, Etc.	\$13,000.00 45,443.74	\$5,000,000.00	\$4 ,941,556.26
			4,941,556.26
MUNICIPAL AID, CITY AND COUNTY OF SAN FRANCISCO			5,000,000.00
			\$5,000,000.00

MISCELLANEOUS INCOME AND ABATEMENTS—GENERAL

PRE-EXPOSITION		SCHEDULE I	3-3
MISCELLANEOUS INCOME AND ABATEMENTS—GENERAL			\$271,315.20
Interest on Bank Deposits		\$120,508.93	
Interest on Bonds of City of San Francisco received as Municipal Aid (See Schedule B-2)		105,735.93	
Donations		32,375.47	
Western Pacific Railway Voorman Company Japanese Residents of San Francisco Bank of British North America Albert Lorch & Company Radke & Company C: L. Best Gas Traction Company Westinghouse Electric Company Dr. J. R. Dillon	\$25,000.00 2,500.00 1,154.97 1,000.00 1,000.00 1,000.00 500.00 210.50 10.00		
Miscellaneous Earnings		10,329.99	
Miscellaneous Interest Received		2,331.96	
Cashier's Short and Over Account		32.92	
TOTAL		\$271,315.20	\$271,315.20

ANALYSIS OF STATEMENT B-Continued

PRE-EXPOSITION ADMISSION REVENUE

SCHEDULE B-4

Admission Revenue			\$223,744.25
Turnstile and Gate Receipts		\$187,811.00	
730,280 @ \$.25 10,914 @ .15. 36,039 @ .10.	\$182,570.00 1,637.10 3,603.90		
Advance Ticket Sale Coupons Collected.		19,793.40	
71,922 @ \$.25	17,980.50 1,498.80 314.10		
Automobiles—31,016 @ \$.50		15,508.00	
Saddle Horses—6 @ \$.25.		1.50	
Bicycles—3 @ \$.25		.75	
Adjustment of Advance Ticket Sale Accounts (Tickets not presented)		629.60	
TOTAL		\$223,744.25	\$223,744.25

RECAPITULATION OF CONCESSION REVENUE

• PRE-EXPOSITION PERIOD

	Gross Receipts of Percentage Concessionaires	Exposition Percentage
Concessions Paying to the Exposition Concessions	\$11,365.40 19,712.00 1,757.55 15,792.22 43,058.81 4,820.32 2,604.60 14.00 12.30 5.72	\$ 568.26 1,971.30 263.67 3,158.50 10,764.65 1,446.13 868.13 4.90 6.15 3.15
Flat Rates and Miscellaneous Privileges.		3,261.15
Privileges Operated by Exposition Company		824.40
Total Recorded Gross Receipts and Percentages as per details following:	\$99,142.92	\$23,140.39

ANALYSIS OF STATEMENT B-Continued

STATEMENT OF CONCESSION REVENUE

PRE-EXPOSITION SCHEDULE B-5

Conc.						Exposition
No.	, Concessionaire	Concession	Rate	Gross Receipts		Percentage
	Decline	Toft Cround Breaking Spade	20 %	\$1,237.20	8	247.44
1.	David Monasch	One of Planes Conding Space		675.81	40	168.95
9.	Orange Blossom, Inc	Canada Biossom Candles	20 /0	10.00		2.00
12.	Camm & Marshall			2.817.50		704.30
18.	L. C. Seipt & Co	Deat Maste (Destaurants)	25 %	9,290.35		2,322.56
	Desmond Supply Co	Roast Meats (Restaurants)	5 %	11,365,40		568.26
22.	Official Souvenir Watch Co			29.17		2.92
0.1	Official Souvenir Watch Co	Souvenir watches and Jewelry	10 %	957.00		95.70
24.	Lee Ladanyi	La Chateau	10 %			
24a.	James Young			8,348.70		834.93 634.18
26.	Otto Muller			6,341.60		
	Otto Muller			759.90		152.01
	Otto Muller	Muller Luxus Cate	20 %	56.75		14.19
30.	L. A. Thompson Pacific Coast Co	Scenic Railway	25 %	6,839.55		1,709.95
31.	Amalgamated Concessions Co	Popcorn and Peanuts	30 %	4,071.60		1,221.48
	Amalgamated Concessions Co	Popcorn and Peanuts	35 %	14.00		4.90
	Amalgamated Concessions Co					500.00
32.	National Ice Cream Co	Ice Cream	20 %	2,486.75		497.38
37.	G. Albert Wahlgreen	The World's Fair Publications	25 %	16,398.10		4,099.55
41.	Mark Leichter	Pan Souvenir	15 %	1,694.80		254.24
44.	Western Sanitary Co			30.50		4.58
47a.	Calwa Distributing Co	Calwa Grape Juice	$33\frac{1}{3}\%$	257.85		85.95
48.	American Oriental Concessions Co			43.00		4.30
49.	American Chicle Co			5.72		3.15
50.	L. M. McDermot	Overfair Railway	25 %	690.95		172.73
53.	John T. Dickman	Shooting Gallery	$33\frac{1}{3}\%$	234.15		78.01
55.	Shepard Manufacturing Company	Souvenir Spoons & Enameled Jewelry	20 %	223.52		44.70
58.	Combined Amusements Co	Carouselle	$33\frac{1}{3}\%$	2,112.60		704.17
59.	Frederick Thompson	Grown Up Toyland	20 %	500.00		100.00
60a.	Cardinell-Vincent Co	Official Post Cards	20 %	673.75		134.75
79a.	Robert A. Reid	Official View Books	20 %	462.50		92.50
89.	Union Pacific Co	Yellowstone National Park	15 %	32.25		4.85
92.	Levenson Co	Brooms and Brushes	10 %	2,560.08		256.02
95.	Cushion Seats Renting Co	Cushion Seats	25 %	15.60		3.90
102.	Southern California Ostrich Farm	Ostrich Farm	25 %	50.80		12.72
105.	Prudential Art Co	Pennants and Toy Balloons	25 %	5.00		1.25
108a.	Geo. H. Hellman, Trustee	Candy Floss	30 %	78.65		23.63
110.	V. L. Liefert & Earl Armstrong			250.50		62.65
114.	H. M. Edlin, Inc	Edlin's Creamery	10 %	457.00		45.70
	H. M. Edlin, Inc.	Edlin's Creamery	20 %	23.60		4.72
	H. M. Edlin, Inc.	Edlin's Creamery	30 %	670.07		201.02
115.	Fadgl Auto Train, Inc	Fadel Auto Train	20 %	9,415.00		1,883.00
	Fadgl Auto Train, Inc			5,551.15		1,387.73
123.	A. B. Moulder			0,002,720		206.00
138.	D. A. Hagens.			6.25		.65
148.	Japanese Central Tea Association			969.20		96.90
182.	Charles David			12.30		6.15
186.	Wolff & Dolan			416.75		104.17
100.	Miscellaneous			110.10		2,555.15
	Panama-Pacific International Exposition Co					776.90
	Panama-Pacific International Exposition Co					47.50
	2 anama 2 acine international Exposition Co.,	zauvo z oznanig				11.00
	TOTAL.			\$99,142.92		\$23,140.39
	202110			Q00,111.01		\$30,110.00

ANALYSIS OF STATEMENT E

PRESIDENT AND SECRETARY

PRE-EXPOSITION

SCHEDULE E-1

Season of Control of Control	Detail Expenses	Detail Income	Gross Expense & Income	Net Result
GENERAL OFFICE		.,		\$60,056.11
Payrolls	\$32,324.47			
Office Supplies and Expense	6,692.99			
Furniture and Equipment. Office Rent.	4,039.15 8,991.05			********
Miscellaneous General Expense	2,973.08			
Sundry Entertainment. Special Expense—Naval Aide.	90.55 $4.670.52$			
Postage	274.30			
TOTAL	\$60,056.11	:		\$60,056.11

DIRECTOR-IN-CHIEF

PRE-EXPOSITION

SCHEDULE E-2

	Detail Expenses	Detail Income	Gross Expense and Income	Net Result
DIRECTOR-IN-CHIEF			(000.00
Payrolls. Office Supplies and Expense. Furniture and Equipment. Office Rent. Miscellaneous General Expense. Traveling Expense.				
Total Credits for Executive Service	\$62,042.79 *\$62,042.79	304		
The second of th	000.00			000.00

HISTORIAN

PRE-EXPOSITION

SCHEDULE E-2a

	Detail Expenses	Detail Income	Gross Expense and Income	Net Result
HISTORIAN				\$3,379.96
Payrolls. Office Supplies and Expense Furniture and Equipment. Office Rent.	\$2,990.54 48.78 54.95 69.60			
Miscellaneous General Expense	216.09			
TOTAL	\$3,379.96			\$3,379.96

*Red.

ANALYSIS OF STATEMENT E-Continued

COMPTROLLER

PRE-EXPOSITION

	Detail Expenses	Detail Income	Gross Expense and Income	Net Result
GENERAL OFFICE				\$156,493.59
Payrolls.	\$102,383.38		•••••	
Office Supplies and Expense	15,438.70 16,335.94			
Office Rent	2,924.00			
Miscellaneous General Expense.	6,006.79			
General Material and Supplies	204.34			
Auditing Accounts	7,572.50			
Legal Service and Expense	37.55			
Alterations and Repairs	5,391.02 199.37			
Postage	199.57			
Stores—Store No. 4—Gross.				660.95
Payrolls	512.98			
Office Supplies and Expense	53.50			
Office Rent	91.28			
Miscellaneous General Expense	3.19			
84 N G				350.08
Store No. 5—Gross	311.39			
Office Supplies and Expense	38.69			
ome capping and anyone				
INTER-DEPARTMENT MAIL SERVICE				1,017.81
Auto Service	1,017.81			
Auditor's Office				16,067.42
Payrolls	6,936.39			
Office Supplies and Expense	1,073.36			
Furniture and Equipment	1,484.91 2,923.85			
Office Rent	38.91			
Audit Supervision	3,610.00			
Cashier's Office				43,238.44
Payrolls	34,706.26			
Office Supplies and Expense	1,451.03			
Furniture and EquipmentOffice Rent	695.75 6,147.90	,		
Miscellaneous General Expense	62.50			
Equipment and Rentals.	175.00			
Purchasing Department.				4,036.13
Payrolls	3,339.42			
Office Supplies and Expense	450.09			
Furniture and Equipment	96.87			
Office Rent	75.00 74.75			
Discontinuous General Expense	12.10			
TOTAL	\$221,864.42			\$221,864.42

ANALYSIS OF STATEMENT E-Continued

LEGAL DEPARTMENT

PRE-EXPOSITION

SCHEDULE E-4

provide that annual loss section because surrectly	Detail Expenses	Detail Income	Gross Expense and Income	Net Result
Gross				\$84,091.84
Payrolls	\$72,240.61		***************************************	
Office Supplies and Expense	4,856.55 955.77			
Office Rent. Miscellaneous General Expense.	4,589.35 1,176.16			
Postage	273.40			
TOTAL	\$84,091.84			\$84,091.84

SERVICE BUILDING OPERATION AND MAINTENANCE

PRE-EXPOSITION

(extension of the control of the con	Detail Expenses	Detail Income	Gross Expense and Income	Net Result
Gross				\$19,310.91
Payrolls.	\$4,351.81 88.95			
Office Supplies and Expense. Furniture and Equipment. Miscellaneous General Expense.	24.75 2,807.51			
Outside Payrolls. General Material and Supplies.	8,860.97 3,176.92			
General Material and Supplies.	5,170.82		market between	
TOTAL	\$19,310.91			\$19,310.91

DIVISION OF EXHIBITS

PRE-EXPOSITION

	Detail Expenses	Detail Income	Gross Expense and Income	Net Result
Director's Office				\$118,112.72
	ess 700 00			and the state of the
Payrolls. Office Supplies and Expense.	\$55,788.00 6,151.84			
Furniture and Equipment	3,973.28			
Office Rent	2,541.15			
Miscellaneous General Expense	5,824.35	• • • • • • • • • • • • • • • • • • • •		
Traveling Expense	2,798.12 583.10			
Pamphlets and Booklets	8,643.88			
Charges for Executive Service (½ Director-in-Chief, See E-2 and portion of expense after Feb. 20, 1915, See E-6,				
Exposition Period)	31,713.45			
Postage	95.55			
				12 112 22
FINE ARTS				42,442.28
Payrolls	21,243.12			
Office Supplies and Expense	1,977.07		,	
Furniture and Equipment	1,091.51			
Office Rent	1,438.77 2,733.10			
Traveling Expense	13,407.15			
Charges for Executive Service (See E-6, Exposition Period)	322.95			
Postage	228.61	*		
Fine Arts Installation and Inspection of Exhibits				63,046.38
Outside Wages and Payrolls	20,109.14			
Office Supplies and Expense	64.14			
Miscellaneous General Expense	4,730.96 4,379.50			
Caring for Exhibits	10,355.68			
Freight, Express and Drayage	14,853.11			
Furniture	780.00			
Equipment	1,229.25 $6,544.60$			
zarossag zarpomor	0,011.00			
FINE ARTS MATTING AND FRAMING				391.18
Gross.			1,047.08	
Material and Supplies	826.92		1,011.00	
Miscellaneous General Expense	220.16			
Incomo			0== 00	
Income		655.90	655.90	
seeding and Francis, Conditions from Exhibitors		000,50		
EDUCATION AND SOCIAL ECONOMY				24,060.76
Payrolls	16,189.44			
Office Supplies and Expense	1,570.28			
Furniture and Equipment	1,230.45			
Office Rent	683,20 597.96			
Traveling Expense	3,606.24			
Charges for Executive Service (See E-6, Exposition Period)	183.19			
EDUCATION BUILDING—INSTALLATION AND INSPECTION OF				
Exhibits				1,964.97
Outside Wages and Payrolls	1,412.23			
Miscellaneous General Expense	208.24			
Construction Contracts	344.50	*		
Liberal Arts				17,153.34
Payrolls	19 917 04			
Office Supplies and Expense	12,817.94 2,056.12			
Furniture and Equipment	593.70			
Office Rent	749.25			
Miscellaneous General Expense	562.71			
General Material and Supplies	$156.36 \\ 217.26$			
, and the state of	217.20			

DIVISION OF EXHIBITS

PRE-EXPOSITION SCHEDULE E-6-Cont'd. Gross Expense Detail Expenses Detail Income and Income Net Result LIBERAL ARTS-INSTALLATION AND INSPECTION OF EXHIBITS \$2,045.98 \$1,442.63 Outside Wages and Payrolls..... Miscellaneous General Expense..... 157.01 General Material and Supplies..... 215.34 231.00 Equipment.... LIBERAL ARTS-PICTORIAL PHOTOGRAPHY FUND..... 296.79 55.79 \$478.79 Miscellaneous General Expense.... Construction Contracts..... 423.00 182.00 Pietorial Photo Entrance Fees..... \$182.00 20,756.06 MANUFACTURES (AND VARIED INDUSTRIES)..... 14,826.19 Office Supplies and Expense..... 1,890.55 820.21 Furniture and Equipment..... 678.50 731.69 925.00 Traveling Expense..... 435.00 Pamphlets and Booklets... General Material and Supplies..... 122.68 Charges for Executive Service (See E-6, Exposition Period) 326.24 MANUFACTURES (AND VARIED INDUSTRIES)-INSTALLATION AND 2,712.07 Inspection of Exhibits..... 111.97 Outside Wages and Payrolls..... 920.00 Equipment..... Miseellaneous General Expense.... 255.10 Freight, Express and Drayage..... 45.00 Construction Contracts..... 1,380.00 23,408,52 Machinery..... 17.571.63 1,635.36 Office Supplies and Expense..... 694.54 Furniture and Equipment..... Office Rent.... 1,052.75 Miscellaneous General Expense.... 703.40 1,365.68 Traveling Expense.... 118.50 Equipment Rentals... Charges for Executive Service (See E-6, Exposition Period) 266.66 MACHINERY-INSTALLATION AND INSPECTION OF EXHIBITS..... 1,885.13 Outside Wages and Payrolls..... 1,674.59 Miscellaneous General Expense..... 210.54 20,537.00 Transportation..... 15,888.15 Office Supplies and Expense..... 1,396.18 724.53 Furniture and Equipment..... 446.50 Office Rent.... Miscellaneous General Expense.... 1,832.98 248.66 Charges for Executive Service (See E-6, Exposition Period) 1,120.38 TRANSPORTATION—INSTALLATION AND INSPECTION OF EXHIBITS

439.13 462.25 219.00

General Material and Supplies.....

DIVISION OF EXHIBITS

PRE-EXPOSITION

SCHEDULE E-6-Cont'd.

	Detail Expenses	Detail Income	Gross Expense and Income	Net Result
AGRICULTURE (AND FOOD PRODUCTS)				\$11,997.74
Payrolls	\$8,941.72			
Office Supplies and Expense	1,070.72			
Furniture and Equipment	747.90			
Office Rent	530.00			
Miscellaneous General Expense	300.11 134.00			
Outside Wages and Payrolls	57.00			
Charges for Executive Service (See E-6, Exposition Period)	216.29			
AGRICULTURE (AND FOOD PRODUCTS)—INSTALLATION AND IN-				
SPECTION OF EXHIBITS				2,533.84
Outside Wages and Payrolls	1,413.84			
Miscellaneous General Expense	95.00			
Construction Contracts	1,025.00			
LIVE STOCK				36,916.39
Payrolls	22,826.80			
Office Supplies and Expense	2,541.65			
Furniture	1,257.61			
Office Rent	909.25			
Miscellaneous General Expense	3,001.21			
Traveling Expense	5,581.26 669.02			
Charges for Executive Service (See E-6, Exposition Period) Postage	129.59			
LIVE STOCK—STOCK YARDS				3,336.82
Outside Wages and Payrolls	2,492.90			
General Material and Supplies	199.22			
Miscellaneous General Expense	644.70	• • • • • • • • • • • • • • • • • • • •		
HORTICULTURE				22,235.77
Payrolls	14,932.64			
Office Supplies and Expense	1,021.16			
Furniture and EquipmentOffice Rent	875.16 602.25		=,	
Miscellaneous General Expense.	559.15			
Traveling Expense	1,777.54			
Outside Wages and Salaries	411.00		, ,	
General Material and Supplies	1,717.36			
Freight, Express and Drayage	30.42 309.09			
Onargos for Executive service (see E-9, Exposition 1 effou)				
HORTICULTURE—INSTALLATION AND INSPECTION OF EXHIBITS				4,377.88
Outside Wages and Salaries	1,868.95			
Miscellaneous General Expense	286.62			
General Material and Supplies	2,222.31			
Mines and Metallurgy				40 11-01
Payrolls	11,228.46			
Office Supplies and Expense	1,178.89			
Furniture	618.55			
Books Office Rent	143.46 654.00		b:	
Miscellaneous General Expense.	851.85		b::	
Traveling Expense	3,351.51			
General Material and Supplies	226.54			
Charges for Executive Service (See E-6, Exposition Period)	194.58			
MINES AND METALLURGY—INSTALLATION AND INSPECTION OF EXHIBITS				9.641.90
Outside Wages and Payrolls.	1,554.81	*		2,641.22
Miscellaneous General Expense	1,086.41			
Special Expenses.				1.00* 10
October 1911 Expense	525.35			1,295.16
California Building	375.00			
Advertising	394.81			
				111420
CALIFORNIA STATE EXHIBIT—INSTALLATION EXPENSE	40,292.33			40,292.33
TOTAL	\$484,846.45	\$837.90		\$484,008.55

DIVISION OF EXPLOITATION

PRE-EXPOSITION

			Gross Expense	
	Detail Expenses	Detail Income	and Income	Net Result
Director's Office				146,514.89
Payrolls.	80,485.24			140,014.00
Office Supplies and Expense	13,402.58			
Furniture	1,773.85			
Office Reut	4,576.25			
Miscellaneous General Expense	8,146.68			
Traveling Expense	2,921.16			
Sundry Entertainment	$924.60 \\ 2,740.69$			
Photo Supplies	522.50			
Charges for Executive Service (Half Director-in-Chief,	022.00			
See E-2)	31,021.34			
GENERAL PUBLICITY				40,988.13
Payrolls	1,315.70			
Office Supplies and Expense	2,111.15			
Furniture and Equipment	1,521.42 $6,566.29$			
Traveling Expense	3,176.79			
Sundry Entertainment	1,145.35			
Pamphlets and Booklets	1,702.30			
General Material and Supplies	328.61			
Miscellaneous Lecture Expense	3,664.83		,	
Pieture Equipment—Salvable	1,425.96			
Picture Equipment—Non-salvable	1,894.50 462.83			
Photo Supplies	1,061.30			
Postage	2,928.23			
Freight, Drayage and Express	5,052.32			
Special Articles	3,630.55			
Special Advertising Campaign:				
S. F. Chamber of Commerce. \$1,500.00 California Development Board 1,500.00	3,000.00			
Cantornia Development Board	0,000.00			
Publicity Campaign—Mats and Plates	72,147.26			72,147.26
PAMPHLETS FOR DISTRIBUTION	62,166.78			62,166.78
LECTURE BUREAU				61,785.57
Payrolls	9,599.74			
Office Supplies and Expense	2,517.67 671.85			
Office Rent	2,163.62			
Traveling Expense	7,641.92			
Equipment Rental	130.00			
Lecture Tours	26,902.39			
Miscellaneous Lecture Expense	4,045.60			
Picture Equipment—Salvable	7,250.28 862.50			
ricture Equipment—Non-sarvaoic	002.00			• • • • • • • • • • • • • • • • • • • •
Bureau of Records		,		9,796.36
Payrolls	6,285.17			
Office Supplies and Expense	339.20			
Furniture and Equipment	158.44			
Office Rent	432.00 90.20			
Clippings	2,491.35			
Ouppings				
INFORMATION AND PUBLIC SERVICE				4,352.86
Payrolls	3,159.52			
Office Supplies and Expense	612.37			
Furniture and Equipment	49.20			
Office Rent	475.00 56.77			
Miscellaneous General Expense	30.77			
Newspaper Tours Bureau				10,589.65
Payrolls.	4.918.66			10,000.00
Office Supplies and Expense.	807.61			
Furniture and Equipment	89.62			
Office Rent	268.00			
Miscellaneous General Expense	1,653.08			
Traveling Expense	$\begin{array}{c} 618.12 \\ 2,234.56 \end{array}$			
MAIS AND I MICE				

DIVISION OF EXPLOITATION

PRE-EXPOSITION	EXPOSITION SCHEDULE E-7-			SCHEDULE E-7—Cont'd.	
	Detail Expenses	Detail Income	Gross Expense and Income	Net Result	
EDITORIAL BUREAU				43,442.68	
Payrolls	6,241.10				
Office Supplies and Expense	8,695.87				
Furniture and Equipment	664.07				
Office Rent	432.00 5,741.66				
Picture Equipment—Salvable	148.60				
Photo Supplies	6,973.93				
Special Articles	7,673.60				
Postage	6,871.82				
Writer's Section				54,018.09	
Payrolls	42,246.22				
Office Supplies and Expense	2,495.71				
Furniture and EquipmentOffice Rent	979.29 $1,369.00$				
Miscellaneous General Expense	4,823.34				
Postage	2,110.53				
Duningamon				£15.025.76	
Publication.	\$8,870.98			\$15,035.76	
Payrolls. Office Supplies and Expense.	1,085.25				
Furniture and Equipment	362.21				
Office Rent	480.00				
Miscellaneous General Expense	2,568.32				
Mats and Plates. Photo Supplies.	$\frac{46.58}{1,448.88}$				
Postage	173.54				
Printing and Engraving.				8,792.89	
Payrolls	9,746.85				
Office Supplies and Expense	1,938.59				
Equipment	1,486.68				
Office Rent Miscellaneous General Expense	748.00 901.00				
General Material and Supplies	1,923.76				
Credits for Printing Work. (This Bnreau not only did printing work, but had charge of all work done on outside)	*7,951.99				
Multigraphing				*3,440.11	
Payrolls	6,021.97				
Furniture and Equipment	440.65				
Office Rent	549.00				
Miscellaneous General Expense	122.16 $1.547.16$				
Credits for Multigraphing work done	*12,121.05				
Domestic-General.				17,914.38	
Payrolls	13,634.38				
Office Supplies and Expense	1,669.09				
Furniture and Equipment	667.06				
Office Rent	1,045.75 391.10				
Traveling Expense	507.00				
	-				
STATE ORGANIZATION AND LEGISLATION				101,471.15	
Expenses of Representatives—Traveling	84,583.74				
Payrolls	8,612.08				
Miseellaneous General Expense	8,275.33				
STATE AND FOREIGN SOCIETIES IN SAN FRANCISCO				16,687.45	
Payrolls	11,367.33	• • • • • • • • • • • • • • • • • • • •			
Office Expense and Miscellaneons	5,320.12				
Expenses in connection with the organization of former residents of other states and foreign countries for purposes of participation.					
or participation.					

DIVISION OF EXPLOITATION

PRE-EXPOSITION

SCHEDULE E-7-Cont'd.

Hand to a mean that amount forces southern	Detail Expenses	Detail Income	Gross Expense and Income	Net Result
SPECIAL EXPENSES.				\$43,402.75
Labels of Seal	\$ 250.00		THE PROPERTY OF THE PARTY OF	
Columbia Park Boys—Contribution for World Tour	. 1,250.00			
Jules Guerin—Paintings for color scheme	1,495.70			
Governor's Special Train	5,430.00			
California Counties.	1,787.67		Min. Hands	
October, 1911, Expense	2,248.01			
Washington Expense and Hearst Banquet	3,375.56			
Bank Advertising Campaign	658.93			
Poster Campaign	2,000.00			
News Review	296.83			
Miscellaneous	1,244.34			
LOCAL PUBLICITY:				
Salaries	7,197.55			
General Office Expense	3,822.70		· · · · · · · · · · · · · · · · · · ·	**********
Lectures	1,585.83			
Miscellaneous General Expense	1,050.93			
Furniture and Equipment	910.33			
Photo Section:				
Salaries	3,764.96			
Rent	207.50			
General Office Expense	2,450.18			
Furniture and Equipment	691.64			
Credits	*5,623.77		***************************************	
ILLUSTRATION:	0.001.00			
Salaries	2,301.66		**************	
General Office Expense	309.08			
Miscellaneous General Expense	1,292.74			
State of California Legislation Expense	3,304.68			
Press Building Payroll	99.70			
TOTAL—DIVISION OF EXPLOITATION	\$705,666.54			\$705,666.54

*Red.

ANALYSIS OF STATEMENT E-Continued

DIVISION OF CONCESSIONS AND ADMISSIONS

DIVISION OF CONCES	SIONS AND) ADMISSI	SCHEDULE	E-8
rke-bar ogillow		CONTRACTOR	Gross Expense	
Designation of Characteristics	Detail Expenses	Detail Income	and Income.	Net Result \$25,015.75
Director's Office	24,200.96			φ20,010.10
Furniture and Equipment	559.00			
Miscellaneous General Expense	255.79	1		
Total—Director's Office	\$25,015.75			\$25,015.75
	413,513113			
DEPARTMENT OF CONCESSIONS:				37,901.90
General Office Payrolls	23,951.52			37,901.90
Office Supplies and Expense	5,859.18			
Furniture and Equipment	3,370.60			
Office Rent	1,662.50 1,010.01			
General Material and Supplies.	889.15			
Secret Service	463.16		·	
Postage	695.78			
Collections:				T. Davidson
Supervision of Cashiers and Stilemen	1,937.36			1,937.36
Congagaianaina Staak Stara Eymana	540.88			540.88
Concessionaires Stock Store Expense	040.00			010.00
Concessionaires Cashiers—Salaries Paid	1,970.95		1,970.95	
Consessionaines Cashinas Obs.	I S S	1,989.09	1,989.09	*18.14
Concessionaires Cashiers—Charges to Concessionaires.		1,989.09	1,989.09	10.14
Concessionaires Equipment Rentals Paid	4,388.78		4,388.78	
Concessionaires Equipment—Charges to Concessionaires. (See Exposition Period Profit)		1,423.15	1,423.15	2,965.63
arcs. (See Exposition Teriod Tront)		1,420.10	1,120.10	A SHIP AND LINE
Department Overcash		17.95		*17.95
TOTAL—DEPARTMENT OF CONCESSIONS	\$46,739.87	\$3,430.19		\$43,309.68
DEPARTMENT OF ADMISSIONS:	THE CASE IN LIE			000 907 55
General Office Payrolls	6,073.57		,	\$22,397.55
Outside Salaries and Payrolls	4,561.06			
Furniture and Equipment	3,046.65			
Miscellaneous General Expense Office Supplies and Expense	1,634.75 $2,126.86$			* * * * * * * * * * * * * * * * * * * *
Secret Service	3,402.55			
General Material and Supplies	1,045.71			
Office Rent	160.00 346.40			
Postage	340.40			
Operation of Gates				34,073.98
Gross	00.04# 40		34,656.51	
Outside Salaries and Payrolls. Office Supplies and Expense.	20,247.46 36.04			
General Material and Supplies	323.20			
Miscellaneous General Expense	161.81			
Equipment Rental	13,888.00			
Income—Department Overcash		582.53	582.53	
CAN COLLECTION EXPENSE. Outside Salaries and Payrolls.	415.20			636.80
Miscellaneous General Expense	76.95			
General Material and Supplies	144.65			
Tighter Person and Takens	4,220.68		Name of the	4,220.68
Tickets, Passes and Tokens	4,220.06			1,220.00
Automatic Turnstile Control (Excludes Installation Con-				W. Charles
tract)	001.10			715.82
Payrolls	601.18 102.37		4	
Miscellaneous General Expense	12.27			
	1 000 80			1 000 70
Closed Special Expense—October, 1911	1,329.53			1,329.53
Income—Photo Permits		3,360.00		
Miscellaneous		18.45		*3,378.45
TOTAL—DEPARTMENT OF ADMISSIONS	\$63,956.89	\$3,960.98		\$59,995.91
Total—Division of Concessions and Admissions	\$135,712.51	\$7,391.17		\$128,321.34
*Red				

DIVISION OF WORKS General Construction

PRE-EXPOSITION

SCHEDULE E-9

	Schedule	Gross	Expense Abatements	Net
General Improvements	. E-9/1	\$1,977,097.97		\$1,977,097.97
General Buildings.	. E-9/2	5,632,466.33		5,632,466.33
Decorative Features	. E-9/3	1,894,470.13		1,894,470.13
Meehanical Features	. E-9/4	474,852.92		474,852.92
Gardens and Planting	. E-9/5	531,469.10		531,469.10
Fire and Police Protection		187,091.34		187,091.34
Operating Equipments	. E-9/7	92,694.34		92,694.34
Miseellaneous		72,357.74		72,357.74
Lincoln Park and Presidio Boulevard	. E-9/9	56,000.00		56,000.00
General Construction Expense	. E-9/10	1,133,691.93	16,075.43	1,117,616.50
TOTAL GENERAL CONSTRUCTION		\$12,052,191.80	\$16,075.43	\$12,036,116.37

DIVISION OF WORKS General Improvements

PRE-EXPOSITION		SCHEDULE E-9/1			
	Detail Expenses	Detail Income	Gross Expense and Income	Net Result	
FILLING LANDS				\$301,702.01	
per eu. yd	\$215,581.66				
per cu. yd	81,538.37 4,039.27				
Wages. Difference in cost of filling per cubic yard due to longer and shallow pump to Military Reservation and part of filling necessitated blasting out part of hill and using the rock, while all Harbor View was pumped.	. 542.71		•••••		
SEA WALLS, REPAIRS AND RIP RAP.				17,829.59	
Payrolls	229.10 9,836.72				
Construction Contracts	7,763.77				
FULTON BASIN IMPROVEMENT (YACHT HARBOR)	651.00			74,641.65	
Payrolls. Miscellaneous General Expense. Construction Contracts.	654.09 10,858.38 63,129.18				
Moving Government Structures				55,584.74	
Payrolls	4,844.47				
Moving Oil Tanks Reconstructing Tennis Court Construction Contracts and Miscellaneous	2,417.80 406.50 47,915.97				
Includes moving of Fort Point Life Saving Station, and four Quartermaster's Warehouses to the Presidio.	11,010.01	•			
Grading				173,329.34	
Site Contract	124,013.53 5,411.09				
Protection	17,956.40				
Automobile Building	13,844.44				
Various Jobs Over 605,000 cubic yards moved in grading Building Sites, Roadways, and Racetrack at an average cost of .286c per cubic yard.	12,103.88				
PREPARATION OF GROUNDS AND SUNKEN GARDENS				52,800.74	
Payrolls	37,084.64		• • • • • • • • • •		
Supplies	4,052.92 8,860.51				
Test Boring.	1,250.00				
Removing Oil Tanks	1,192.00				
Equipment	360.67				

DIVISION OF WORKS General Improvements

PRE-EXPOSITION

SCHEDULE E-9/1-Cont'd.

TRE-DAT OFFICE			CALLED GLEE E C,	- 00
	D.4-21 P	D.4.:1 (Gross Expense	Not Double
	Detail Expenses	Detail Income	and Income	Net Result
Sewers, General Construction	1 965 64			99,014.78
North Service Road SewerSouth Garden Sewer	1,265.64 3,414.93			
State and Foreign Pavilion Sewer	32,122.62			
Concessions District Sewer	4,578.73		·	
Roadway	346.19			
Payrolls	5,007.31			
Construction Contracts, Miscellaneous	52,279.36	· · · · · · · · · · · · · · · · · · ·		
Sewer construction aggregated 130,102 linear feet besides City sewers, 19,875 feet, making a total of 149,977			THE ME IS NOT THE PARTY.	
feet or approximately 28.4 miles, built at a cost of about				
\$142,000.00. This cost was distributed in the Sewer, Road				
and Pavements and Building Construction Accounts.				
Pipe used included iron stone pipe 4 to 24 inches and				
wooden stave pipe 10 to 51 inches.				
WATER SUPPLY	10.450.05			162,040.23
Payrolls	10,150.95			
Equipment	19,141.89 10,192.36			
Boring Wells	5,658.00			
Construction Contracts and Miscellaneous	116,897.03			
The water supply system was constructed to deliver		THE PARTY OF THE PARTY OF		
an average demand of over 2,000,000 gallons per day.				
The daily average used was 1,426,000 gallons. This				
expense necessitated owing to inability of Spring Valley Water Co. to furnish water required. It involved sinking				
artesian wells in Golden Gate Park, a fact that was claimed				
to be impossible owing to geological formation.				
Pumping Station, Fountains and Pool Circulation				7,845.69
Payrolls	2,920.35			
Supplies and Miscellaneous	4,309.35			
Equipment	615.99			
High Pressure Fire System, Streets	The second second	, , ,		167,143.31
Payrolls.	6,898.36			107,110.01
Equipment	162.30			
Supplies and Miscellaneous	5,951.11			
Construction Contracts	154,131.54			
The distributing system consisted of 6, 8, 10, 12 and				
16-inch mains, involving some 52,000 lineal feet of pipe or 850 tons, exclusive of fittings and valves. Designed to				
deliver 15,000 gallons of water per minute at a running pres-				
sure at the hydrants of 200 pounds per square inch.				
ROADS, PAVEMENTS AND WALKS				452,535.57
Payrolls	109,802.01			
Ballast	20,626.64			
Fort Mason Road.	13,069.00			
Miscellaneous General Expense. Supplies	49,699.07 19,519.13			
Equipment	661.40			
Roadway Construction Contracts	239,158.32			
Over 15 miles of roadway and paths were constructed,				
with a total area of 3,278,000 square feet. Avenues of				
most sections were from 40 to 60 feet in width with the ex-				
ception of the Concessions Street (Zone) which had a width of 80 feet between flush curbs and 100 feet between building				
lines.				
DRILL GROUNDS AND MILE TRACK				101,281.13
Payrolls	22,080.81			
Surfacing Track	29,121.94			
Supplies	10,173.37 39,905.01			
Area of about 40 acres was developed for a Drill	00,000.01			
Ground, One Mile Track, Athletic Field and Grand Stands.			•	
ATHLETIC GROUNDS, PREPARATION OF				16,578.52
Payrolls	5,762.81			
Supplies				
Equipment	5,209.97 677.85			
FERRY SLIPS AND WHARVES.				117,608.55
Payrolls	362.41			
Seawall Breakwater—500 feet long, involving use of 25,382	00.420.20			
tons of rock. Ferry Slip.	22,438.30 77,201.60			
Miscellaneous General Expense	11,675.63			
Equipment	5,930.61			
	25			

DIVISION OF WORKS General Improvements

PRE-EXPOSITION

SCHEDULE E-9/1-Cont'd.

	Detail Expenses	Detail Income	Gross Expense and Income	Net Result
Exposition Terminal Railway Construction	67,369.31			67,369.31
Within the Exposition Grounds there was constructed 11½ track niles of standard gauge railway. Of this, about 3 miles were laid on the floors of the buildings, which allowed exhibits to be placed on the exhibit floors direct from the cars. All tracks were laid on 6-inch by 8-inch by 8-foot pine ties, with second hand relay rail weighing 75 pounds per yard, which was leased by special arrangement from the Southern Pacific Company.				
FENCE				24,280.41
Payrolls	8,273.12 • 1,728.10			FF24
Lumber	3,223.60			
Construction Contract	11,055.59			
9,892.2 feet Board Fence, 3,265.5 feet Wire Fence. 10 Service Gates and other minor extra work.				
Moving Service Wires, Pipes and Conduits	0.000 00			22,681.07
Payrolls	2,262.50 20,418.57			
Constitution Contracts and Misconancous	20,410.07	* * * * * * * * * * * * * * * * * * * *		
Warehouses-Construction.				40,296.15
Payrolls	10,742.05			
Lumber	7,388.01			
Supplies	4,428.99 1,049.16			
Construction Contracts	16,687.94			
Two, 50x180 ft.; one, 50x280 ft.; one, 44½x280 ft. Total floor space 52,726 sq. ft.; contents 1,650,625 cu.ft. Also an empty package storage warehouse 50x160 ft.				Ø10.11E 77
TE MPORARY BUILDINGS. Payrolls.	\$4,799.50			\$10,115.75
Lumber	1,678.82			
'- Miscellaneous General Expense	3,637.43			
Warehouse Account	2,513.56			3,006.88
Supplies	493.32			
Lumber Yard				8,904.84
Payrolls	14,251.41			
Construction Contracts and Miscellaneous Equipment	6,311.57 37.46			
Gross Profit on Lumber handled (total purchases, \$91,319.95)	* 11,695.60			
Miscellaneous				507.71
Payrolls Miscellaneous General Expense	392.64 115.07			
Miscenaneous General Expense	110.07		*********	
TOTAL—GENERAL IMPROVEMENTS	\$1,977,097.97			\$1,977,097.97
Total Area of Exposition Grounds. Amusement District known as the "Zone". Area occupied by Main Exhibit Palaces and Gardens. Pavilions of the State and Foreign Governments. Aviation Field, Race Track and Drill Ground. Live Stock Exhibit Section. R. R. Terminals, Docks and Ferry Slips. Auto Parking Stations and Street Railway Terminals. Hilly ground in the Presidio which was available but not utilized.	70 Acres 244 " 130 " 79 " 33 " 32 " 11 "	5 Acres		

DIVISION OF WORKS

General Buildings

PRE-EXPOSITION	PRE-EXPOSITION		SCHEDULE E-9/2		
	Detail Expenses	Detail Income	Gross Expense and Income	Net Result	
FINE ARTS, PALACE OF				\$631,929.92	
Payrolls	8,028.81				
Steel Contract No. 134	81,351.43				
Plumbing	3,883.00				
Lumber. Equipment.	32,745.31 1,832.35				
Miscellaneous General Expense	15,108.78				
Construction Contracts	465,222.30				
Freight	23,757.94				
Area Exhibit Section	HE HE S				
Area Rotunda					
line of Dome					
Contents Rotunda Dome 1,149,395 Cu. Ft.					
Cost—Total Contents, .081c per cubic foot.				300,183.04	
Education, Palace of Payrolls	7,977.29			300,103.04	
Test Piles, Sand, Etc.	1,243.75				
Plumbing	13,779.63				
Lumber	60,295.37				
Miscellaneous General Expense. Construction Contracts	20,813.09 196,073.91				
Area, 207,148 Sq. Ft. Contents, 13,479,312 Cu. Ft.—Cost, .022 per Cu. Ft.	130,010.01	,	,		
Food Products, Palace of				326,594.69	
Payrolls	9,693.51				
Plumbing	16,424.75		•		
Lumber	76,294.50				
Miscellaneous General Expense	13,750.71 210,431.22				
Construction Contracts	210,401.22		•••••		
LIBERAL ARTS, PALACE OF.				325,447.90	
Payrolls.	7,066.39				
Plumbing	19,869.30				
Lumber	68,937.76				
Miscellaneous General Expense	12,859.65 216,714.80				
Area, 248,107 Sq. Ft. Contents, 15,755,934 Cu. Ft.—Cost, .0206 per Cu. Ft.				•••••	
Agriculture, Palace of		4		386,351.48	
Payrolls	5,971.55				
Plumbing	24,343.61				
Lumber	84,083.33				
Miscellaneous General Expense	27,277.40 244,675.59				
Construction Contracts. Area, 351,043 Sq. Ft.	241,070.00				
Contents, 22,591,728 Cu. Ft.—Cost, .017 per Cu. Ft.				217 426 25	
Manufactures, Palace of	6,469.50			317,436.35	
Plumbing.	18,925.31				
Lumber	65,406.33				
Miscellaneous General Expense	26,247.18				
Construction Contracts. Area, 254,577 Sq. Ft.	200,388.03	•••••			
Contents, 16,075,844 Cu. Ft.—Cost, .0197 per Cu. Ft.				451,560.70	
Transportation, Palace of. Payrolls	6,848.51			451,500.70	
Plumbing	18,707.05				
Lumber	93,198.20				
Miscellaneous General Expense	7,552.47				
Construction Contracts. Area, 313,835 Sq. Ft. Contracts 10,823 Sq. Ft. Contracts 10,823 Sq. Ft.	325,254.47				
Contents, 19,683,213 Cu. Ft.—Cost, .022 per Cu. Ft.				206 554 07	
Varied Industries, Palace of.	5,705.36			296,554.07	
Plumbing	14,338.76				
Lumber	58,709.25				
Miscellaneous General Expense	25,679.31				
Construction Contracts	192,121.39				
Contents, 10,000,070 Cu. Ft. Cost, .021 per Cu. Ft.					

DIVISION OF WORKS

General Buildings

PRE-EXPOSITION

SCHEDULE E-9/2—Cont'd.

	Datail Funance	Detail Income	Gross Expense	N-4 D14
	Detail Expenses	Detail Income	and Income	Net Result
MINES AND METALLURGY, PALACE OF				338,549.25
Payrolls	7,908.58			
PlumbingLumber	14,835.45 69,222.95			
Miscellaneous General Expense	7,603.09			
Construction Contracts	238,979.18			
Area, 258,234 Sq. Ft.				
Contents, 16,219,561 Cu. Ft.—Cost, .0208 per Cu. Ft.				
Machinery, Palace of				\$655,336.35
Payrolls	16,930.22			
Lumber	130,452.39			
Miscellaneous General Expense	17,348.49 490,605.25			
Area, 360,808 Sq. Ft.	450,000.20			
Contents, 37,753,630 Cu. Ft.—Cost, .017 per Cu. Ft.				
High Tension Pavilion—Special Contract No. 406	4,940.18			4,940.18
Area, 3,184 Sq. Ft. Contents, 121,011 Cu. Ft.				-,-
This building was for the purpose of demonstrating the				
effects of electrical currents of high voltage, up to 1,000,000				
Volts.				0.00.00.00
HORTICULTURE, PALACE OF				352,615.90
Payrolls	9,361.94			
Plumbing	6,989.47 38,152.15			
Equipment	3,758.81			
Miscellaneous General Expense	39,483.10			
Construction Contracts	254,870.43			
Area Exhibit and Horticultural Section 157,367 Sq. Ft				
Area Exhibit and Horticultural Section 157,367 Sq. Ft Contents Exhibit and Horticultural Section 6,487,879 Cu. F				
Contents of Dome				
Glass in Dome				
FESTIVAL HALL				276,968.23
Payrolls	9,594.10			
Lumber	33,988.65			
Equipment	7,653.45			
Miscellaneous General Expense	31,310.19			
Construction Contracts	194,421.84			
Area	/•			
Contents to spring line of Dome 3,164,992 Cu. F				
Contents of Dome				
	OF OFF FO			67 275 50
Motor Truck Building—Construction Contract	67,375.50			67,375.50
Area, 62,196 Sq. Ft. Contents, 1,514,670 Cu. Ft.—Cost, .044 per Cu. Ft.				
Built to house immense Auto Truck exhibit which, due				
to various conditions, did not materialize. Sufficient space				
was made in the Palace of Transportation to take care of				
Auto Truck exhibitors, and Motor Truck Building was used				
for warehouse, etc.				
Tower of Jewels				413,709.31
Payrolls	6,216.81			
Lumber	24,057.36			
Piling. Miscellaneous General Expense.	6,599.45 5,203.56			
Plaster Models	18,505.00		, , , , , , , , , , , , ,	
Steel Contract No. 139	137,418.00			
Construction Contracts	215,709.13			
Height, 435 Ft. Contents, 3,440,300 Cu. Ft. Required approximately 1,500,000 board feet of lumber				
and 1,403 tons of structural steel. About 100,000 scintil-				
lating jewels were mounted on the Tower.	The Part of the			
FERRY BUILDING AND CUSTOM HOUSE				25,845.46
Payrolls.	44.25			23,513.10
Lumber	2,554.35			
Miscellaneous General Expense	2,005.05			
Construction Contract No. 316	21,241.81			
Area, 13,822 Sq. Ft. Contents, 704,922 Cu. Ft.—Cost, .033 per Cu. Ft.				
Contents, 101,022 Cu. PtCost, 1000 per Cu. Pt.	The Part of the Pa			

DIVISION OF WORKS General Buildings

PRE-EXPOSITION

SCHEDULE E-9/2—Cont'd.

	Detail Expenses	Detail Income	Gross Expense and Income	Net Result
STOCK YARDS AND PAVILION.				151,646.86
Payrolls	12,063.96			101,010.00
Lumber	28,450.53			
Miscellancous General Expense	9,585.52			
Construction Contracts	101,546.85			
Live Stock Stables Nos. 1, 2,				
3, 4, 5, 6, 7 and 8				
Dairy Barns				
Poultry Building 11,914 Sq. Ft. 276,859 Congress Building 8,043 Sq. Ft. 141,443	Cu. Ft.			
Service Building—Construction				73,617.15
Payrolls	1,046.98			
Blue Prints	188.83			
Miscellaneous General Expense	1,074.30			
Extra Orders	10,746.20			
Construction Contracts Two story and attic structure. Area, 19,500 Sq. Ft.	60,560.84			
Contents, 647,984 Cu. Ft.—Cost, .113 per Cu. Ft. Included Emergency Hospital.				
				2 1 2 2 1
Service Building—Reconstruction				2,193.12
Payrolls	123.24			
Miscellaneous General Expense	669.50 654.88			
Alterations	862.17			
Salvable Equipment	621.64			
Non-Slavable Equipment	579.90			
Credit—W. Polk, Rental.	*50.00			
Fire Insurance Recoveries	*1,268.21			
Press Building				25,896.10
Payrolls	1,357.03			
Lumber	2,009.47			
Equipment				
Miscellaneous General Expense	$\begin{array}{c} 276.15 \\ 22,085,45 \end{array}$			
Area, 8,280 Sq. Ft.	22,000.40			
Contents, 305,360 Cu. Ft.—Cost, .034 per Cu. Ft.				
Three Fire Houses				40,795.70
Payrolls	5,636.96			
Lumber				
Miscellaneous General Expense and Supplies	2,457.05 $23,283.84$			
Construction Contracts	20,200.04			
Area Conte				
Fire House No. 1				
Fire House No. 2				
Enlisted Men's Headquarters.				19 401 59
	500.61			18,401.58
Payrolls. Material and Supplies.	500.61 450.42			
Miscellaneous General Expense	1,036.95			
Construction Contracts	16,413.60			
Area, 5,300 Sq. Ft. Contents, 177,550 Cu. Ft.—Cost, .103 per Cu. Ft.	-			
53x100 feet, containing a lounging room, office, buffet,				
barber shop, and on the second floor a large assembly room.				
Conner D. Livery				9 590 00
GREEK PAVILION. Miscella nacus General Evnense	250.00			3,532.00
Miscellaneous General Expense	3,282.00			
Area, 6,944 Sq. Ft. Contents, 270,816 Cu. Ft.				
Public Convenience Stations				22,137.02
Payrolls	1,960.20			
Supplies	201.73			
Miscellaneous General Expense	248.05			
Construction Contracts	19,727.04			
Cost of 26 other stations in Exhibit Palaces included in buil	lding costs.			
*Red				
ISPC				

DIVISION OF WORKS General Buildings

PRE-EXPOSITION		S	CHEDULE E-9/	2—Cont'd.
			Gross Expense	
	Detail Expenses	Detail Income	and Income	Net Result
Four Band Stands	1,834.29			1,834.29
	*			0-0 05
GRAND STANDS				57,079.25
Main Grand Stand Contract	53,799.92			
Miscellaneous	3,279.33			
Length, 1,805 Ft. Height, 41 Ft.	***************************************			
Seating Capacity, 25,900—Cost, \$2.20 per seat.				2 840 80
FIELD HOUSE—CHILDREN'S PLAYGROUND				2,548.53
Payrolls	21.25			
Furniture and Equipment	160.75			
Miscellaneous General Expense	14.00			
Furniture and Equipment—Non-Salvable	302.53			
Construction Contract	2,050.00			
				FR 510 50
TEMPORARY ROADWAYS		*******		57,718.73
Payrolls				
Lumber for Roadways	32,321.62			
Miscellaneous General Expense	4,025.30			
Composed of 3-inch plank laid on 3-inch sills, normally				
16 feet wide. Required 1,945,727 board feet of lumber.				0.000.00
Miscellaneous				3,667.67
Miscellaneous Supplies, Etc				
Equipment	548.47			
MOMAL CHAINDAL DIVIDING	AF 600 400 00			0= 020 400 22
TOTAL—GENERAL BUILDINGS	\$5,632,466.33			\$5,632,466.33

Approximate quantities of lumber used:

By Exposition Company, for construction of buildings and other purposes.

By Participants.

30,000,000 Boar 32 mills cut and supplied the material required, excepting 12,500,000 board feet purchased from local yards. 80,631,000 Board Feet 30,000,000 Board Feet

DIVISION OF WORKS

PRE-EXPOSITION	· Decora	tive Features			
Detail Expenses Detail Income and Income Net Result					9/3
Section					
Payrolls		Detail Expenses	Detail Income	and Income	
Equipment	CENTRAL COURTS				\$492,304.55
Lumber	Payrolls				
Contract No. 254, Court of the Universe	Equipment				
Miscellaneous General Expense. 52,401.30 Construction Contracts. 323,050.77 Including the Column of Progress. 208,730.51 COURT OF THE FOUR SEASONS. 8,031.63 Payrolls. 5,699.36 Miscellaneous General Expense. 9,052.32 Construction Contracts. 166,547.00 COURT OF ABUNDANCE. 216,142.82 Payrolls. 5,002.69 Lumber 16,680.69 Salvable Equipment 204.30 Miscellaneous General Expense. 13,655.14 Construction Contracts. 180,600.00 COURT OF PALMS. 10,1440.25 Payroll 5,430.41 Lumber 10,158.56 Miscellaneous General Expense. 10,071.73 Construction Contracts. 75,779.55 Court of Flowers. 7,223.75 Payrolls. 7,223.75 Lumber. 11,079.81 Equipment. 261.92 Miscellaneous General Expense. 9,350.29 Court of Flowers. 26,666.66 Payrolls. 26,666.66					
Construction Contracts. 323,050.77 Including the Column of Progress. 208,730.51		35,949.35	*********		
Including the Column of Progress. 208,730.51					
Court of Palma Cour		323,050.77			
Payrolls					000 700 51
Lumber					
Miscellaneous General Expense 9,052.32 Construction Contracts 166,547.00					
Construction Contracts 166,547.00 COURT OF ABUNDANCE. 216,142.82 Payrolls 5,002.69 Lumber 16,680.69 Salvable Equipment 204.30 Miscellaneous General Expense 13,655.14 Construction Contracts 180,600.00 Court of PALMS 101,440.25 Payroll 5,430.41 Lumber 10,158.56 Miscellaneous General Expense 10,071.73 Construction Contracts 75,779.55 COURT OF FLOWERS 7,223.75 Payrolls 7,223.75 Lumber 11,079.81 Equipment 261.92 Miscellaneous General Expense 9,350.29 Miscellaneous General Expense 99,041.31 SCULPTURE 6,000.00 Salary, A. Stirling Calder 26,666.66 Payrolls 16,870.84 Supplies 26,935.85 Miscellaneous General Expense 30,203.32 Traveling Expense 1,104.05					
COURT OF ABUNDANCE 216,142.82 Payrolls 5,002.69 Lumber 16,680,69 Salvable Equipment 204.30 Miscellaneous General Expense 13,655.14 Construction Contracts 180,600.00 COURT OF PALMS 101,440.25 Payroll 5,430.41 Lumber 10,158.56 Miscellaneous General Expense 10,071.73 Construction Contracts 75,779.55 Court of Flowers 126,957.08 Payrolls 7,223.75 Lumber 11,079.81 Equipment 261.92 Miscellaneous General Expense 9,350.29 Construction Contracts 99,041.31 Sculpture 6,000.00 Salary, Karl Bitter 6,000.00 Salary, A Stirling Calder 26,666.66 Payrolls 26,666.66 Payrolls 26,935.85 Miscellaneous General Expense 30,203.32 Traveling Expense 1,104.05					
Payrolls	Construction Contracts	166,547.00			
Payrolls					916 149 89
Lumber					
Salvable Equipment 204.30 Miscellaneous General Expense 13,055.14					
Miscellaneous General Expense 13,655.14 Construction Contracts 180,600.00					
Construction Contracts. 180,600.00 Court of Palms. 101,440.25 Payroll 5,430.41 Lumber 10,158.56 Miscellaneous General Expense. 10,071.73 Construction Contracts. 75,779.55 Court of Flowers. 126,957.08 Payrolls. 7,223.75 Lumber 11,079.81 Equipment 261.92 Miscellaneous General Expense. 9,350.29 Construction Contracts. 99,041.31 Sculpture. 6,000.00 Salary, Karl Bitter. 6,000.00 Salary, A. Stirling Calder 26,666.66 Payrolls. 168,708.43 Supplies. 26,935.85 Miscellaneous General Expense. 30,203.32 Traveling Expense. 1,104.05					
COURT OF PALMS. 101,440.25 Payroll. 5,430.41 Lumber. 10,158.56 Miscellaneous General Expense. 10,071.73 Construction Contracts. 75,779.55 COURT OF FLOWERS. 126,957.08 Payrolls. 7,223.75 Lumber. 11,079.81 Equipment. 261.92 Miscellaneous General Expense. 9,330.29 Construction Contracts. 99,041.31 Sculpture. 6,000.00 Salary, Karl Bitter. 6,000.00 Salary, A. Stirling Calder. 26,666.66 Payrolls. 168,708.43 Supplies. 26,935.85 Miscellaneous General Expense. 30,203.32 Traveling Expense. 1,104.05					
Court of Palms	Construction Contracts	100,000.00			
Payroll	Covern on Device		7		101 440.25
Lumber 10,158.56 Miscellaneous General Expense 10,071.73 Construction Contracts 75,779.55 COURT OF FLOWERS 126,957.08 Payrolls 7,223.75 Lumber 11,079.81 Equipment 261.92 Miscellaneous General Expense 9,350.29 Construction Contracts 99,041.31 Sculpture 6,000.00 Salary, Karl Bitter 6,000.00 Salary, A. Stirling Calder 26,666.66 Payrolls 168,708.43 Supplies 26,935.85 Miscellaneous General Expense 30,203.32 Traveling Expense 1,104.05					
Miscellaneous General Expense 10,071.73 Construction Contracts 75,779.55 Court of Flowers 126,957.08 Payrolls 7,223.75 Lumber 11,079.81 Equipment 261.92 Miscellaneous General Expense 9,350.29 Construction Contracts 99,041.31 Sculpture 260,616.28 Salary, Karl Bitter 6,000.00 Salary, A. Stirling Calder 26,666.66 Payrolls 168,708.43 Supplies 26,935.85 Miscellaneous General Expense 30,203.32 Traveling Expense 1,104.05					
Construction Contracts 75,779.55 Court of Flowers 126,957.08 Payrolls 7,223.75 Lumber 11,079.81 Equipment 261.92 Miscellaneous General Expense 9,350.29 Construction Contracts 99,041.31 Sculpture 260,616.28 Salary, Karl Bitter 6,000.00 Salary, A. Stirling Calder 26,666.66 Payrolls 168,708.43 Supplies 26,935.85 Miscellaneous General Expense 30,203.32 Traveling Expense 1,104.05					
COURT OF FLOWERS 7,223.75 Payrolls 7,223.75 Lumber 11,079.81 Equipment 261.92 Miscellaneous General Expense 9,350.29 Construction Contracts 99,041.31 Sculpture 6,000.00 Salary, Karl Bitter 6,000.00 Salary, A. Stirling Calder 26,666.66 Payrolls 168,708.43 Supplies 26,935.85 Miscellaneous General Expense 30,203.32 Traveling Expense 1,104.05					
Payrolls 7,223.75 Lumber 11,079.81 Equipment 261.92 Miscellaneous General Expense 9,350.29 Construction Contracts 99,041.31 Sculpture 260,616.28 Salary, Karl Bitter 6,000.00 Salary, A. Stirling Calder 26,666.66 Payrolls 168,708.43 Supplies 26,935.85 Miscellaneous General Expense 30,203.32 Traveling Expense 1,104.05	Constituction Contracts				
Payrolls 7,223.75 Lumber 11,079.81 Equipment 261.92 Miscellaneous General Expense 9,350.29 Construction Contracts 99,041.31 Sculpture 260,616.28 Salary, Karl Bitter 6,000.00 Salary, A. Stirling Calder 26,666.66 Payrolls 168,708.43 Supplies 26,935.85 Miscellaneous General Expense 30,203.32 Traveling Expense 1,104.05	Court of Flowers				126,957.08
Lumber 11,079.81 Equipment 261.92 Miscellaneous General Expense 9,350.29 Construction Contracts 99,041.31 Sculpture Salary, Karl Bitter 6,000.00 Salary, A. Stirling Calder 26,666.66 Payrolls 168,708.43 Supplies 26,935.85 Miscellaneous General Expense 30,203.32 Traveling Expense 1,104.05		7,223.75			
Equipment 261.92 Miscellaneous General Expense 9,350.29 Construction Contracts 99,041.31 Sculpture Salary, Karl Bitter 6,000.00 Salary, A. Stirling Calder 26,666.66 Payrolls 168,708.43 Supplies 26,935.85 Miscellaneous General Expense 30,203.32 Traveling Expense 1,104.05					
Miscellaneous General Expense. 9,350.29 Construction Contracts. 99,041.31 Sculpture. 260,616.28 Salary, Karl Bitter. 6,000.00 Salary, A. Stirling Calder. 26,666.66 Payrolls. 168,708.43 Supplies. 26,935.85 Miscellaneous General Expense. 30,203.32 Traveling Expense. 1,104.05		261.92			
Sculpture. 260,616.28 Salary, Karl Bitter. 6,000.00 Salary, A. Stirling Calder 26,666.66 Payrolls. 168,708.43 Supplies. 26,935.85 Miscellaneous General Expense. 30,203.32 Traveling Expense. 1,104.05					
Salary, Karl Bitter 6,000.00 Salary, A. Stirling Calder 26,666.66 Payrolls 168,708.43 Supplies 26,935.85 Miscellaneous General Expense 30,203.32 Traveling Expense 1,104.05	Construction Contracts	99,041.31			
Salary, Karl Bitter 6,000.00 Salary, A. Stirling Calder 26,666.66 Payrolls 168,708.43 Supplies 26,935.85 Miscellaneous General Expense 30,203.32 Traveling Expense 1,104.05					200 010 20
Salary, A. Stirling Calder 26,666.66 Payrolls 168,708.43 Supplies 26,935.85 Miscellaneous General Expense 30,203.32 Traveling Expense 1,104.05					
Payrolls 168,708.43 Supplies 26,935.85 Miscellaneous General Expense 30,203.32 Traveling Expense 1,104.05					
Supplies. 26,935.85 Miscellaneous General Expense. 30,203.32 Traveling Expense. 1,104.05					
Miscellaneous General Expense 30,203.32 Traveling Expense 1,104.05		0000000			
Traveling Expense					
00=0=		1 101 07			
Equipment		00=0=			
	Equipment				

DIVISION OF WORKS Decorative Features

PRE-EXPOSITION

SCHEDULE E-9/3-Cont'd.

	Detail Expenses	Detail Income	Gross Expense and Income	Net Result
Sculpture—Plaster Models				123,530.68
Nations of the East	5,860.00	,		
Nations of the West	6,201.18			
Spring	1,600.00			
Contract Payments and Miscellaneous	109,869.50			
Mural Paintings				152,209.87
Salary, J. Guerin	20,000.00			
Payrolls	8,253.27			
Furniture and Equipment	143.98			
Traveling Expense	5,842.13			
Paintings	$105,947.90 \\ 2,354.56$			
Miscellaneous General Expense	9,668.03			
Embraced 35 canvases, by nine artists, distributed				
throughout the various Courts and the Tower of Jewels.				
South Garden Accessories				42,538.37
Payrolls	20,769.67			
Construction Contracts and Miscellaneous	21,131.29			
Salvable Equipment	637.41			
MUSICAL CONCOURSE				10,056.40
Payrolls	2,855.69			
Miscellaneous General Expense	3,720.71			
Construction Contracts	3,480.00			
	A THE LAND OF THE PARTY OF THE			
Exposition Jewels for Tower and Other Decorative				60,527.10
FEATURES (INCLUDES PLACING)	* 450.00			
Duty on Jewels	5,453.60 5,017.62			
Payrolls	546.33			
Miscellaneous General Expense	5,676.42			
Contract Payments	43,833.13			
Approximately 120,000 jewels were used.	-		Marine H.	
ART GALLERY, COURT AND POOL				10,656.15
Payrolls	6,527.94			
Miscellaneous and Supplies	4,128.21			
	United to the last of the last			
SEAWALL DECORATIVE TREATMENT				15,944.19
Payrolls	9,130.81			
Miscellaneous Expense	6,813.38			
FULTON BASIN TREATMENT				409.20
Miscellaneous General Expense	9.20			
Construction Contracts	400.00			
Entrances and Exits				47,761.41
Payrolls	8,200.24			
Miscellaneous General Expense	9,296.87			
Construction Contracts	30,264.30			
Eight Entrances with 84 Entrance Stiles and 33 Exit Stiles.				
Evia Parra in Dragor rova				22,782.11
Flag Poles and Decorations	1 000 52			
Payrolls. Bunting and Miscellaneous	1,900.53 17,434.40			
Equipment	3,447.18			
The state of the s				
Miscellaneous				1,863.16
Ferry Building Accessories	1,048.76			
Machinery Building Accessories	97.39			
Miscellaneous	717.01			
TOTAL DECODATIVE EFACIDES	\$1,894,470.13	2		\$1,894,470.13
TOTAL—DECORATIVE FEATURES	Ф1,004,470.13	***********		91,004,410.13

Note—There were 22 Fountains and Pools distributed throughout the grounds having a total area of 377,785 square feet and a total capacity of 835,195 cubic feet, or 6,247,090 gallons.

SCHEDULE E-9/4

	Dividion of World
	Mechanical Features
PRE-EXPOSITION	

	Detail Expenses	Detail Income	Gross Expense and Income	Net Result
				A=0 000 =0
Conduits and Manholes	011 000 45			\$56,033.50
Payrolls	\$11,328.45			
Material	6,721.97 21,232.86			
Contract No. 86.	16,750.22			
Contract 110, 50	10,100.22			
402,000 Duct feet of 2 and 3-inch conduit. 5,500 feet of open trough for searchlight feeders. 135 wooden manholes.				
Underground Distributing System				50,132.43
Payrolls	30,162.56			
Miscellaneous General Expense	6,531.05			
Equipment	566.00			
General Material and Supplies	10,312.23 2,560.59			
Contract Payments	2,000.00			,,,,,,,,,
100,000 feet of lead-covered main power cable for primary 98,000 feet of lead-covered simplex and duplex arc cable for 1 37,000 feet of lead-covered direct current cables for 125 and 380,000 feet of secondary rubber-covered and weatherproof 150,000 feet of secondary distribution in underground cond	Magnesite are lamps 250-volt distribution wire and cable for m	s on the Grounds. n of direct current niscellaneous under	to Exposition sear ground secondary s arious points on the	service.
OVERHEAD DISTRIBUTING SYSTEM	6.440.05			1
Payrolls Supplies	6,449.95 3,251.89			
Equipment.	378.45			
Miscellaneous General Expense	2,272.91			
20,000 feet of temporary pole line used for handling contractor's and Exposition's own construction requirements, and 10,000 feet of permanent pole line for serving the Zone and Race Track sections.				
GAS DISTRIBUTING SYSTEM				1,967.94
Payrolls	621.57			
Gas	101.65			
Supplies	1,244.72			
				\$304,107.36
LIGHTS AND FIXTURES	000 000 10			\$504,107.50
Payrolls	\$82,838.12 7,212.99			
Contract No. 252. Scintillator Pier Searchlights.	45,473.00			
Searchlights on Buildings	104.147.20			
Construction Contracts and Miscellaneous	63,862.72			,
Equipment	573.33			
36-inch Searchlights				
Total373				
				97 777 47
TELEPHONE SYSTEM, CONSTRUCTION AND INSTALLATION	7 050 90			27,777.47
Payrolls	7,958.28 14,467.04			
Material	3,438.70			
Equipment	1,913.45			
The Telephone System comprised 47,700 feet of cable, involving 9,474,800 feet of wire, 4,300 cable feet of which was 400 pair cable. The overhead system required over 1,100,000 linear feet of duplex wire. 1,185 stations were used in the Grounds, including 15				
attended pay stations and 53 non-attended stations.				19,083.70
INCINERATOR PLANT	21.00			
Payrolls				
Contract No. 253. Supplies.	00.00			
Average daily disposal of refuse, street sweepings, stable				
waste, street refuse, etc., 51.3 tons.				
MISCELLANEOUS MECHANICAL FEATURES	1,001.34			1,001.34
				2 205 00
Warehouse Expenses				2,395.98
Payrolls				
Supplies				
Miscenaneous General Expense	210.10			
TOTAL—MECHANICAL FEATURES	\$474,852.92			\$474,852.92

DIVISION OF WORKS Gardens and Planting

PRE-EXPOSITION SCHEDULE E-9/5

	Detail Expenses	Detail Income	Gross Expense and Income	Net Result
LOAM				\$94,905.28
Payrolls	\$29,286.30			
Supplies	4,122.04			
Equipment	1,156.08	=		
Loam Purchases and Transportation Expense	60,340.86			
Gardens-731/2 Acres				405,364.83
Payrolls	254,156.01			
Supplies	41,299.85			
Miscellaneous General Expense	37,702.01			
Equipment	6,093.72			
Plants and Trees.	73,375.71			
Sale of Loam, Plants and Trees and Garden Supplies to State and Foreign Commissions	*7,262.47			
GARDEN DISTRIBUTING SYSTEM				20,782.65
Payrolls	11,897.27			
Supplies	8,387.24			
Miscellaneous General Expense	498.14			
Green Houses				10,248.57
Equipment	879.64			
Miscellaneous General Expense	327.53			
Construction Contracts	9,041.40			
Miscellaneous	167.77			167.77
TOTAL—GARDENS AND PLANTING	\$531,469.10			\$531,469.10

5 5,000 cubic yards of learn and 30,000 cubic yards of fertilizer were used. Total cost per acre, \$7,230.00 or \$1.49 per square yard.

DIVISION OF WORKS Fire and Police Protection

Automatic Sprinkler Equipment	PRE-EXPOSITION	once Protecti	1011	SCHEDULE E-	9/6
Payrolls		Detail Expenses	Detail Income		Net Result
Payrolls 9,085.67 Supplies 9,756.71	Payrolls Contract No. 217 Miscellaneous General Expense Equipment included 34,028 "Rundle-Spence" heads and 2,485 "Associated" heads. The above contract covered pipe, fittings, hangers and	128,493.18			129,010.93
Portable Chemical Extinguishers. 3,255.4 Payrolls. 184.29 Supplies. 73.80 Contract Payments and Miscellaneous. 2,997.33 All buildings were equipped with three-gallon chemical hand extinguishers based on one extinguisher for each 3200 square feet of floor area. Each Exhibit Palace was also supplied with four 33-gallon wheeled chemical fire engines. Police Alarm System. 1,279.9 Payrolls. 549.72	Payrolls Supplies Rental Contract No. 147. Equipment Miscellaneous General Expense Contract Payments Alarm boxes were located on the outside of the buildings about 400 feet apart, and one was placed in the center of each	9,085.67 9,756.71 3,551.29 140.90 291.01			53,545.01
gallon wheeled chemical fire engines. 1,279.9 Police Alarm System. 549.72	Portable Chemical Extinguishers. Payrolls. Supplies. Contract Payments and Miscellaneous. All buildings were equipped with three-gallon chemical hand extinguishers based on one extinguisher for each 3200 square feet of floor area.	184,29 73.80			3,255.42
	gallon wheeled chemical fire engines. Police Alarm System	730.26			1,279.98 \$187,091.34

Note—See Schedule 9–7 for General Fire Apparatus. *Red.

DIVISION OF WORKS Operating Equipments

PRE-EXPOSITION Operating Equipments SCHEDULE E-9/7				
	Detail Expenses	Detail Income	Gross Expense and Income	Net Result
Transportation				\$3,814.20
Payrolls	\$24.25			
Supplies.	$\begin{array}{c} 211.37 \\ 1,750.63 \end{array}$			
Equipment Rental	1,346.23			
Equipment	481.72			
STREET CLEANING AND SEWERS	041.05			9,321.13
Miscellaneous General Expense	241.65 9,079.48			
Equipment, Salvable	9,019.40			
GARDENS				3,134.46
Equipment, Salvable	2,180.78			
Equipment, Non-Salvable	953.68			
Downson Winner Conner Conner Forman	4,061.27			4,061.27
Domestic Water Supply, Salvable Equipment	4,001.27			4,001.27
ELECTRIC DEPARTMENT				16,346.06
Equipment, Salvable	15,740.32			
Equipment, Non-Salvable	605.74			
Even Department				23,226.58
Fire Department. Supplies.	9,778.76			20,220.08
Blue Prints.	215.49			
Equipment Rental	10,625.00			
Miscellaneous General Expense	148.52			
Equipment	2,458.81			
1 Chief's Car. 3 Motor Hose Wagons				
3 Combination Motor Pumping Engine and Hose		BASIS IN LA		
Wagons.				
1 Motor Squad Wagon				
1 Motor Service Ladder Truck.				
1 Motor Chemical Engine. 1 Acrial Ladder Truck.				
Police Protection Equipment				1,803.88
Contract Payments and Miscellaneons	1,803.88			-,
The state of the s				
MEDICAL BUREAU	**************************************			2,165.08
Supplies	563.72 175.65			
Miscellaneous General Expense	1,425.71			
zquipinono	1,120.71			
SERVICE YARD AND TOOL HOUSE				28,821.68
Payrolls	2,709.58			
Supplies	3,087.80			
Miscellaneous General Expense	3,449.44 12,354.86			
Construction Contracts	7,220.00			
			FELFERNMEN	
TOTAL—OPERATING EQUIPMENTS	\$92,694.34			\$92,694.34

DIVISION OF WORKS

Misc	cellaneous			
PRE-EXPOSITION			SCHEDULE E-	9/8
	Detail Expenses	Detail Income	Gross Expense and Income	Net Result
FLOATS AND TRESTLES FOR PYROTECHNICS	*********			\$58,174.39
Payrolls	\$4,635.65			
Lumber	3,511.68			
Construction Contracts and Miscellaneous	50,027.06			
Seats and Benches Settees—Contract No. 269 Miscellaneous General Expense 7,000 Portable Benches or Settees. Average Cost \$1.86.	12,895.00 130.35			13,025.35
Miscellaneous				1,158.00
Platform Scales	745.27			
Drinking Fountains	379.37			
Floating Boat Landing, Supplies	33.36			
TOTAL—MISCELLANEOUS	\$72,357.74			\$72,357.74

ANALYSIS OF STATEMENT E-Continued

DIVISION OF WORKS Lincoln Park and Presidio Boulevard

PRE-EXPOSITION

SCHEDULE E-9/9

SCHEDULE E-9/10

LINCOLN PARK AND PRESIDIO BOULEVARD Contribution to City and County of San Francisco for	Detail Expenses	Detail Income	Gross Expense and Income	Net Result \$56,000.00
construction of scenic driveway connecting Lincoln Park and the Presidio, made necessary by elimination of Lincoln Park from Exposition Site.				
TOTAL—LINCOLN PARK AND PRESIDIO POULEVARD	\$56,000.00			\$56,000.00

DIVISION OF WORKS General Construction Expense

PRE-EXPOSITION

Detail Expenses	Detail Income	Gross Expense and Income	Net Result
			\$186,184.17
\$132,317.05			
2,546.28			

	\$132,317.05	2,546.28 *\$5,555.81 4,750.90 5,077.25 1,668.04 2,352.18 4,776.70 3,591.99 6,215.60 1,304.15 11,181.79 3,641.79	\$132,317.05 2,546.28 *\$5,555.81 4,750.90 5,077.25 1,668.04 2,352.18 4,776.70 3,591.99 6,215.60 1,304.15 11,181.79 3,641.79

DIVISION OF WORKS General Construction Expense

PRE-EXPOSITION

SCHEDULE E-9/10-Cont'd.

						Gross Expense	
				Detail Expenses	Detail Income	and Income	Net Result
							583,763.35
				373,641.35		599,838.78	
				21,620.70			
			to Exhibitors, Foreign and	21,020.70			
				*34,201.10			
				720.00			
				350.36			
				90.03 4,605.03			
				8,999.46			
			cpense	14,131.85			
	Miscellaneous	Office Exp	cnse	5,436.55			,
	Architectural	Commission	n, Entertainment	3,272.30			
	и	44	E. H. Bennett, Salary E. H. Bennett, Traveling.	12,000.00 1,229.96			
	44	66	E. H. Bennett, Miscellan-	1,220.00			
			cous	91.75			
	ш	"	W. B. Faville, Salary	22,500.00			
	44	"	W. B. Faville, Bliss &	10 7 10 11			
	44		Faville	18,742.11 15,000.00			
	**	- 44	Clarence Ward, Salary Willis Polk, Salary	7,500.00			
	"	66	Hastings & Carrere, Salary,	10,000.00			
	66	"	Hastings & Carrere, Trav-				
	66	"	eling	1,391.02		******	
	"	"	Hastings & Carrere, Miscl.,	4,349.82			
	44	**	R. D. Farquhar, Salary	1,317.00 8,000.00			
	46	44	R. D. Farquhar, Traveling	354.80			
	"	44	R. D. Farquhar, Misch	6,931.61			
	44	66	McKim, Mead & White,	*0.000.00			
		44	Salary	10,000.00			
			McKim, Mead & White, Traveling	1,325.55		.,	
	46	- 46	McKim, Mead & White,	1,020.00			
			Miscellaneous	873.52			
	"	66	G. W. Kelham, Salary	9,250.00			
	"	**	G. W. Kelham, Traveling.	517.00			
1 0		66	L. C. Mulgardt, Salary Arthur Brown, Salary	8,000.00 6,000.00			
	44	66	Arthur Brown, Misel	6,121.20			
	44	4.6	Albert G. Lansburgh,				
	777 . 69		Drafting Expense	6,392.20			
	West Court, S	outh Gard	en	2,560.00 3,735.00			
	East Court, S	outh Garde	n	5,122.58			
				12,320.00			
	Court of the	Jniverse		3,567.71			
	Court of Palm	s-Flowers	3	5,760.00			
	Court of Abui	Madela		3,492.88 6,236.84			
	Furniture and	Equipmen	t	489.70	9		
	Income Architec	tural Depar	tment		\$16,075.43	\$16,075.43	
C	· Electrical Control						\$261,345.16
				\$234,677.75			0201,010.10
	Miscellaneous Pay	rolls		7,506.57			.,
	Payroll Credits (S	ervices to	Exhibitors, Foreign and State				
	. Buildings, Etc	2.)		*4,693.83			
	Office Rent			594.75			
	Telegraph and Col	stage		222.51 33.66			
				2,747.92			
				3,201.20			
	Miscellaneous Offi	ce Expense		6,137.35			
			se				
				222 00			
				4 000 00			

DIVISION OF WORKS General Construction Expense

PRE-EXPOSITION			SCHEDULE E-9/10		
	Detail Expenses	Detail Iucome	Gross Expense and Income	Net Result	
Mechanical Engineering				86,323.82	
Office Payrolls	72,321.98				
Miscellaneous Payrolls	125.04				
Payroll Credits (Services to Exhibitors, Foreign and State					
Buildings, Etc.)	*1,254.43				
Office Rent	450.00				
Telcphone and Postage	186.92				
Telegraph and Cables	151.70				
Blue Prints	39.31				
Office Supplies	852.54				
Miscellaneous Office Expense	808.65				
Miscellaneous General Expense	12,197.64				
Office Furniture and Equipment	356.90				
Miscellaneous Equipment	87.57				
TOTAL—MISCELLANEOUS GENERAL CONSTRUCTION EXPENSE	\$1,133,691.93	\$16,075.43		\$1,117,616.50	
TOTAL—GENERAL CONSTRUCTION	\$12,052,191.80	\$16,075.43		\$12,036,116.37	
_					

MEMORANDUM OF CONSTRUCTION MATERIALS USED

	By Exposition Company	By Participants (Estimated)
Dredger Fill. Grading. Loam and Clay for Gardens. Fertilizer Red Rock Macadam Serpentine Rock Macadam Asphaltic Surfaces: Roads " " Buildings and Courts. 139,000 " "	1,300,100 Cu. Yds. 605,687 " " 55,000 " " 30,000 " " 151,560 " " 32,323 " " 503,000 Sq. Yds.	14,000 Cu. Yds. 7,500 " " 10,000 Sq. Yds.
Piles, bclow cut off. Lumber. Steel—Bolts, Rods, Etc. "Structural" "Galvanized Sheet Metal Plaster Metal Lath Plaster Board. Roofing Material (Gross). Canvas. Glass. Sewer Pipe: 4 to 24-inch Ironstone 106,152 Lin. Ft. "10 to 51-inch Woodstave 21,717 "" "Box Culvert 2,233 ""	869,370 Lin. Ft. 80,631,738 Bd. Ft. 6,154 Tons 3,442 " 866 Squares 17,718 Tons 40,000 Sq. Yds. 168,000 Sq. Ft. 38,153 Rolls 151,000 Sq. Ft. 918,823 " "	250,000 Lin. Ft. 30,000,000 Bd. Ft. 1,500 Tons 500 " 1,000 Squares 10,000 Tons 5,000 Sq. Yds. 15,000 Rolls 250,000 Sq. Ft. 4,000 Lin. Ft.
Pipe in Buildings	1,852 Tons	500 Tons
Water Mains: High Pressure, 52,171 Lin. Ft. 6 to 16-inch. Low Pressure, 58,677 Lin. Ft. 4 to 12-inch. Auxiliary Supply, 23,329 Lin. Ft. 8 to 14-inch.	850 Tons 420 " 363 "	Negligible Negligible
(Note-Valves, crosses and other fittings not included in Pipe Estimates)		Not estimated
Gas Mains, 2 to 8-inch.	100,000 Lin. Ft.	Negligible
Electric and Telephone Duct: Fibre	372,000 Duct Ft.	None 12,000 Duct Ft. None
Electric Conduits: Underground Cables Overhead Lines Building Wiring 30 Miles 3 " 43 "	176 Wire Miles	161 Wire Miles
Telephone Cables Duplex to 400 Pair*Red.	2,111 Wire Miles	None .

DIVISION OF WORKS Exposition Auditorium

DDF_FYDOSITION

PRE-EXPOSITION		SCHEDULE E-10			
	Detail Expenses	Detail Income	Gross Expense and Income	Net Result	
Auditorium Gross			\$1,299,804.22	\$1,089,780.22	
Payrolls	\$34,156.40		*	,	
Test Boring	1,162.08 2,393.70				
Excavating Site	79,276.31			P	
Office Supplies	502.31 47,007.36				
Misc. General Expense'	54,830.24				
EquipmentSteel Contract	12,922.40 193,357.69		************		
Construction Contract No. 156	699,676.81 25,546.00				
Heating and Ventilating	59,788.60				
Electric Wiring Organ (Used at Festival Hall during Exposition)	26,895.11 40,231.60				
Chairs	22,057.61		en Kriminini		
275 feet by 412 feet 6 inches. Area, 113, 438 sq. ft. Contents, 7,455,714 cu. ft. Main Hall, 200 ft. 6 in. by 187 ft. 6 in.			engandes de la		
Area, 34,772 sq. ft. Seating Capacity, 10,648. Income—Auditorium Granite Contribution—City and County of San Francisco	intero)	210,024.00	210,024.00		
TOTAL—EXPOSITION AUDITORIUM	\$1,299,804.22	\$210,024.00		\$1,089,780.22	

DIVISION OF WORKS California Counties Building

Detail Expenses		Counties Build	ding	COMEDINE	2.44
Detail Expenses Detail Income and Income Net Results	PRE-EXPOSITION				5-11
Construction		Detail Expenses	Detail Income		Net Result
Construction	ALIFORNIA COUNTIES BUILDING				\$112,208.20
Payrolls					
Heating and Plumbing		00			
Lumber					
Contract Psyments . 267,315.31 Arra, 200,100 S. Pt. Contents, 9,701,181 Cu. F. Grading, Curbs, Pavements, Wantf Work. Payrolls . 3,119.73 Lumber . 132.90 Construction Contracts . 7,959.71 Gardens and Lawns . 6,510.64 Material and Supplies . 1,585.51 Payrolls . 1,585.51 Payrolls . 5,100.15 Payrolls . 1,585.51 Building Equipment (Furniture and Equipment) . 20,134.26 Bucket . 6,277.50 Calaveras . 3,170.00 Contra Cesta . 1,702.30 Alameda . 1,702.30 Alameda . 1,702.30 Contra Cesta	Lumber				
Area, 200,100 Sq. Ft. Grading, Carbs, Pavements, Wharf Work. Payrols. Supplies. 3,132,190 Construction Contracts. 7,930-71 Gradem and Lawns. Payrolls. 6,510,04 Material and Supplies. 1,585,51 Building Equipment (Furniture and Equipment). 20,134,26 Incere—California Counties Contributions. Alamedra. Alamedra. Alamedra. Alamedra. Alamedra. Alamedra. Alamedra. Alamedra. Alamedra. Colusa.					
Contents (970,181 Cards, Pavements, Warf Work State Stat		31			• • • • • • • • • • • • • • • • • • • •
Grading, Curbs, Paycolle \$3,295.1					
Payrolls		14,415.54			
Lumber	Payrolls\$3,203.				
Censtruction Centracts 7,959.71		00			
Gardens and Lawns		m 1			
Payrolls		_			
Material and Supplies L 582.51 Building Equipment (Furniture and Equipment) 20,134.26 Inceme—California Counties Contributions \$346,317.21 Alameda \$15,000.00 Atmador 1,702.50 Butte 6,277.50 Calaveras 3,170.00 Colusa 4,900.00 Courier Costa 10,900.00 B Dorado 15,845.00 Glenn 4,877.50 Glenn 4,877.50 Glenn 4,877.50 Glenn 4,877.50 Glenn 1,962.50 Kern 10,662.50 Kings 4,223.00 Lake 2,498.50 Lake 2,498.50 Lase Angeles 2,498.50 Mariposa 1,588.00 Mariposa 1,588.00 Merced 7,922.00 Merced 7,922.00 Montercy 0,250.00 Napa 6,522.50 Nevada 1,250.00 Orange 1,393.30 <		0.1			
Incene—Califernia Counties Contributions					
Alameda	Building Equipment (Furniture and Equipment)	20,134.26			
Amador	Income—California Counties Contributions			\$346,317.21	
Butte. 6,277.50 Calaveras 3,170.00 Colusa 4,300.00 Contra Costa 1,000.00 El Dorado 1,837.50 Fresno 15,845.00 Glenn 4,877.50 Humboldt 1,4065.65 Junperial 770.85 Kern 10,562.50 Kings 4,225.00 Lake 2,488.00 Lase 2,488.00 Lase 2,488.00 Lase 4,248.00 Lase 4,248.00 Lase 4,248.00 Lase 6,248.87 Marin 4,255.00 Marino 4,205.00 Mariposa 1,385.00 Mencocino 6,117.47 Merced 7,922.60 Menterey 6,230.00 Menterey 6,225.00 Monterey 6,225.00 Monterey 8,225.00 Monterey 1,303.33 Place 1,303.00 Orange 1,803.33 Placer 2,800.00 Plumas 1,250.00 Plumas 1,250.00 Riverside 1,003.62 Sacratamento 24,562.50 San Bernardino 1,750.00 San Joaquin 1,750.00 San Joaquin 1,750.00 San Joaquin 1,750.00 San Joaquin 1,845.00 San Joaquin					
Calaveras					
Colusa					
Contra Costa					
Fresno	Contra Costa				
Glenn					• • • • • • • • • • • • • • • • • • • •
Humboldt					
Imperial					
Kern			770.85		
Lake 2,498.50 Las Angeles 28,068.87 Madera 4,225.00 Marin 4,910.50 Mariposa 1,588.00 Mendocino 6,117.47 Merced 7,922.60 Monterey 6,250.00 Napa 6,822.50 Nevada 1,250.00 Orange 1,803.33 Placer 2,850.00 Plumas 1,925.00 Riverside 1,033.62 Sacramento 24,562.50 San Diego 2,910.10 San Joaquin 15,845.00 San Luis Obispo 3,750.00 Santa Barbara 11,845.00 Santa Cruz 7,500.00 Santa Cruz 7,500.00 Shasta 3,875.00 Shasta 15,945.00 Santa Cruz 7,500.00 Santa Cruz 7,500.00 Shasta 3,875.00 Shasta 3,875.00 Siskiyou 4,500.00 Sonoma 14,437.49 Stanter 2,350.00 Tr	Kern				
Lassen					
Les Angeles 25,068.87 Macra 4,225.00					
Marin 4,225.00 Marin 4,910.50 Mariposa 1,585.00 Mendocino 6,117.47 Merced 7,922.60 Monterey 6,250.00 Napa 0,822.50 Nevada 1,250.00 Orange 1,803.33 Placer 2,850.00 Plumas 1,925.00 Riverside 1,903.62 Sacramento 24,562.30 San Bernardino 1,671.14 San Diego 2,910.10 San Joaquin 15,845.00 San Luis Obispo 3,750.00 San Mateo 7,500.00 Santa Barbara 11,845.00 Santa Curz 7,500.00 Shata 3,875.00 Shata 3,875.00 Siskiyou 4,500.00 Sonoma 14,437.49 Stanislas 7,395.00 Sonoma 14,437.49 Stanislas 7,395.00 Sontre 2,250.00 Tohama 3,912.5					
Mariposa 1,585.00 Mencocino 6,117 47 Mercod 7,922.60 Monterey 6,250.00 Napa 6,822.50 Naya 6,822.50 Nevada 1,250.00 Orange 1,803.33 Placer 2,850.00 Plumas 1,925.00 Riverside 1,093.62 Sacramento 24,562.50 San Bernardino 1,671.14 San Diego 2,910.10 San Joaquin 15,845.00 San Luis Obispo 3,750.00 San Mateo 3,750.00 Santa Barbara 11,845.00 Santa Clara 15,000.00 Santa Clara 15,000.00 Santa Cruz 7,500.00 Santa Cruz 7,500.00 Shasta 3,875.00 Shasta 3,912.50 Trinity 962.50 Trinity 962.50 Trinity 962.50 Trinity 962.50 Tulurne 4,225.00 Tulurne 4,225.00 Tulurne 4,225.00 Vuba 2,270.00 Sauther California Counties 12,500.00 Sarramento Valley Counties—Additional Floor Space 12,500.00 Robertson Book Publishing Co. (Sale of Floor Space 750.00 Robertson Book Publishing Co. (Sale of Floor Space 750.00 Robertson Book Publishing Co. (Sale of Floor Space 750.00 Robertson Book Publishing Co. (Sale of Floor Space 750.00 Robertson Book Publishing Co. (Sale of Floor Space 750.00 Robertson Book Publishing Co. (Sale of Floor Space 750.00 Robertson Book Publishing Co. (Sale of Floor Space 750.00 Robertson Book Publishing Co. (Sale of Floor Space 750.00 Robertson Book Publishing Co. (Sale of Floor Space 750.00 Robertson Book Publishing Co. (Sale of Floor Space 750.00 Robertson Book Publishing Co. (Sale of Floor Space 750.00 Robertson Book Publishing Co. (Sale of Floor Space 750.00 Robertson Book Publishing Co. (Sale of Floor Space 750.00					
Mendocino 6,117,47 Merced 7,922,60 Monterey 6,250,00 Napa 6,822,50 Nevada 1,250,00 Orange 1,803,33 Placer 2,850,00 Plumas 1,925,00 Riverside 1,903,62 Sacramento 24,562,50 San Bernardino 1,671,14 San Diego 2,910,10 San Joaquin 15,845,00 San Luis Obispo 3,750,00 San Mateo 7,500,00 Santa Barbara 11,845,00 Santa Clara 15,000,00 Santa Cruz 7,500,00 Shasta 3,875,00 Siskiyou 4,500,00 Solano 7,130,00 Solano 7,395,00 Sutter 2,350,00 Tehama 3,912,50 Trinity 962,50 Tulare 4,225,00 Tulare 4,225,00 Tulare 4,225,00 Tuolumne 3,750,					
Merced 7,922,60 Monterey 6,250,00 Napa 6,822,50 Naya 1,250,00 Orange 1,803,33 Placer 2,850,00 Riverside 1,093,62 Saramento 24,562,50 San Bernardino 4,71,14 San Diego 2,910,10 San Joaquin 15,845,00 San Joaquin 15,845,00 San Juis Obispo 3,750,00 San Juis Obispo 3,750,00 Santa Barbara 11,845,00 Santa Barbara 11,845,00 Santa Clara 15,000,00 Santa Cuz 7,500,00 Siskiyou 4,500,00 Siskiyou 4,500,00 Siskiyou 4,500,00 Sonoma 4,437,49 Stanislans 7,305,00 Stanislans 7,305,00 Tehama 3,912,50 Trinity 962,50 Tulure 4,225,00 Tulure 4,225,00 Tulure 1,182,09 Yolo 7,982,50 Yula 2,270,00 Sacramento Valley Counties 12,500,00					
Monterey					
Napa	Monterey				
Orange 1,803.33 Placer 2,850.00 Plurnas 1,925.00 Riverside 1,003.62 Sacramento 24,562.50 San Bernardino 1,671.14 San Diego 2,910.10 San Joaquin 15,845.00 San Luis Obispo 3,750.00 San Mateo 7,500.00 Santa Barbara 11,845.00 Santa Clara 15,000.00 Santa Clara 15,000.00 Sashata 3,875.00 Siskiyou 4,500.00 Solano 7,130.00 Sonoma 14,437.49 Stanislats 7,395.00 Sutter 2,350.00 Tehama 3,912.50 Trinity 962.50 Tulare 4,225.00 Tulure 4,225.00 Tulure 1,182.09 Yolo 7,982.50 Yuba 2,270.00 Southern California Counties 12,500.00 Sararamento Valley Counties—Additional Floor Space, 3,305.0	Napa				
Placer. 2,850.00 Plurnas 1,925.00 Riverside 1,903.62 Sacramento 24,562.50 San Bernardino 1,671.14 San Diego 2,910.10 San Joaquin 15,845.00 San Luis Obispo 3,750.00 San Mateo 7,500.00 San Mateo 7,500.00 Santa Cruz 7,500.00 Santa Cruz 7,500.00 Santa Cruz 7,500.00 Santa Cruz 7,500.00 Shata 7,500.00 Shata 7,500.00 Shata 7,500.00 Solano 7,130.00 Sonona 14,437.49 Stanislaūs 7,395.00 Sutter 2,350.00 Tehama 3,912.50 Trinity 962.50 Trinity 962.50 Trinity 962.50 Tuolumne 4,225.00 Tuolumne 3,750.00 Ventura 1,182.09 Yolo 7,982.50 Yuba 2,270.00 Southern California Counties 1,182.09 Yolo 7,982.50 Yuba 2,270.00 Southern California Counties 1,200.00 Sacramento Valley Counties—Additional Floor Space, 3,305.00 Sacramento Valley Counties—Additional Floor Space, 1,500.00 Robertson Book Publishing Co. (Sale of Floor Space), 750.00 Robertson Book Publishing Co. (Sale of Floor Space), 500.00					
Plumas					
Riverside					
San Bernardino 1,671.14 San Diego 2,910.10 San Joaquin 15,845.00 San Luis Obispo 3,750.00 San Mateo 7,500.00 Santa Barbara 11,845.00 Santa Clara 15,000.00 Santa Cruz 7,500.00 Shasta 3,875.00 Siskiyou 4,500.00 Solano 7,130.00 Sonoma 14,437.49 Stanislats 7,395.00 Sutter 2,350.00 Tehama 3,912.50 Trinity 962.50 Tulare 4,225.00 Tuolumne 3,750.00 Ventura 1,182.09 Yolo 7,982.50 Yuba 2,270.00 Southern California Counties 12,500.00 Sar Francisco Real Estate Board (Sale of Floor Space) 750.00 Patton & Norton (Sale of Floor Space) 750.00 Robertson Book Publishing Co. (Sale of Floor Space) 500.00 TOTAL—CALIFORNIA COUNTIES BUILD-					
San Diego. 2,910.10 San Joaquin 15,845.00 San Luis Obispo 3,750.00 San Mateo. 7,500.00 Santa Barbara 11,845.00 Santa Clara 15,000.00 Santa Cruz. 7,500.00 Shasta 3,875.00 Siskiyou 4,500.00 Solano 7,130.00 Sonoma 14,437.49 Stanislats 7,395.00 Sutter 2,350.00 Tehama 3,912.50 Trinity 962.50 Tulare 4,225.00 Tuolumne 3,750.00 Ventura 1,182.09 Yolo 7,982.50 Yuba 2,270.00 Southern California Counties 12,500.00 Sacramento Valley Counties—Additional Floor Space, 3,305.00 Sar Francisco Real Estate Board (Sale of Floor Space) 750.00 Robertson Book Publishing Co. (Sale of Floor Space) 750.00 Robertson Book Publishing Co. (Sale of Floor Space) 500.00					
San Joaquin					
San Luis Obispo. 3,750.00 San Mateo. 7,500.00 Santa Barbara 11,845.00 Santa Clara. 15,000.00 Santa Cruz. 7,500.00 Shasta. 3,875.00 Siskiyou. 4,500.00 Solano. 7,130.00 Sonoma. 14,437.49 Stanislaūs. 7,395.00 Sutter. 2,350.00 Tehama. 3,912.50 Trinity. 962.50 Tulare. 4,225.00 Tuolumne. 3,750.00 Ventura. 1,182.09 Yolo. 7,982.50 Yuba. 2,270.00 Southern California Counties 12,500.00 Sacramento Valley Counties—Additional Floor Space, 3,305.00 Sar Francisco Real Estate Board (Sale of Floor Space), 750.00 Robertson Book Publishing Co. (Sale of Floor Space), 750.00 TOTAL—CALIFORNIA COUNTIES BUILD-					
Santa Barbara 11,845.00 Santa Clara 15,000.00 Santa Cruz. 7,500.00 Shasta 3,875.00 Siskiyou 4,500.00 Solano 7,130.00 Sonoma 14,437.49 Stanislaūs 7,395.00 Sutter 2,350.00 Tehama 3,912.50 Trinity 962.50 Tulare 4,225.00 Tuolumne 3,750.00 Ventura 1,182.09 Yolo 7,982.50 Yuba 2,270.00 Southern California Counties 12,500.00 Sacramento Valley Counties—Additional Floor Space, 3,305.00 San Francisco Real Estate Board (Sale of Floor Space), 1,500.00 Patton & Norton (Sale of Floor Space) 750.00 Robertson Book Publishing Co. (Sale of Floor Space), 500.00 TOTAL—CALIFORNIA COUNTIES BUILD-			3,750.00		
Santa Clara 15,000.00 Santa Cruz 7,500.00 Shasta 3,875.00 Siskiyou 4,500.00 Solano 7,130.00 Sonoma 14,437.49 Stanislads 7,395.00 Sutter 2,350.00 Tehama 3,912.50 Trinity 962.50 Tulare 4,225.00 Tuolumne 3,750.00 Ventura 1,182.09 Yolo 7,982.50 Yuba 2,270.00 Southern California Counties 12,500.00 Saramento Valley Counties—Additional Floor Space, 3,305.00 Sar Francisco Real Estate Board (Sale of Floor Space) 750.00 Robertson Book Publishing Co. (Sale of Floor Space) 750.00 Robertson Book Publishing Co. (Sale of Floor Space) 500.00	San Mateo				
Santa Cruz 7,500.00 Shasta 3,875.00 Siskiyou 4,500.00 Solano 7,130.00 Sonoma 14,437.49 Stanislaūs 7,395.00 Sutter 2,350.00 Tehama 3,912.50 Trinity 962.50 Tulare 4,225.00 Tuolumne 3,750.00 Ventura 1,182.09 Yolo 7,982.50 Yuba 2,270.00 Southern California Counties 12,500.00 Sacramento Valley Counties—Additional Floor Space, 3,305.00 Sacramento & Norton (Sale of Floor Space) 750.00 Patton & Norton (Sale of Floor Space) 750.00 Robertson Book Publishing Co. (Sale of Floor Space), 500.00 TOTAL—CALIFORNIA COUNTIES BUILD-					
Shasta 3,875.00 Siskiyou 4,500.00 Solano 7,130.00 Sonoma 14,437.49 Stanislaūs 7,395.00 Sutter 2,350.00 Tehama 3,912.50 Trinity 962.50 Tulare 4,225.00 Tuolumne 3,750.00 Ventura 1,182.09 Yolo 7,982.50 Yuba 2,270.00 Southern California Counties 12,500.00 Sacramento Valley Counties—Additional Floor Space, 3,305.00 San Francisco Real Estate Board (Sale of Floor Space), 1,000.00 Patton & Norton (Sale of Floor Space) 750.00 Robertson Book Publishing Co. (Sale of Floor Space), 500.00 TOTAL—CALIFORNIA COUNTIES BUILD-					
Siskiyou 4,500.00 Solano 7,130.00 Sonoma 14,437.49 Stanislaūs 7,395.00 Sutter 2,350.00 Tehama 3,912.50 Trinity 962.50 Tulare 4,225.00 Tuolumne 3,750.00 Ventura 1,182.09 Yolo 7,982.50 Yuba 2,270.00 Southern California Counties 12,500.00 Sacramento Valley Counties—Additional Floor Space, 3,305.00 San Francisco Real Estate Board (Sale of Floor Space), 1,000.00 Patton & Norton (Sale of Floor Space) 750.00 Robertson Book Publishing Co. (Sale of Floor Space), 500.00 TOTAL—CALIFORNIA COUNTIES BUILD-					
Sonoma	Siskiyou				
Stanislaüs 7,395.00 Sutter 2,350.00 Tehama 3,912.50 Trinity 962.50 Tulare 4,225.00 Tuolumne 3,750.00 Ventura 1,182.09 Yolo 7,982.50 Yuba 2,270.00 Southern California Counties 12,500.00 Sacramento Valley Counties—Additional Floor Space, 3,305.00 San Francisco Real Estate Board (Sale of Floor Space), 1,000.00 Patton & Norton (Sale of Floor Space) 750.00 Robertson Book Publishing Co. (Sale of Floor Space), 500.00 TOTAL—CALIFORNIA COUNTIES BUILD-					
Sutter 2,350.00 Tehama 3,912.50 Trinity 962.50 Tulare 4,225.00 Tuolumne 3,750.00 Ventura 1,182.09 Yolo 7,982.50 Yuba 2,270.00 Southern California Counties 12,500.00 Sacramento Valley Counties—Additional Floor Space, 3,305.00 San Francisco Real Estate Board (Sale of Floor Space), 1,000.00 Patton & Norton (Sale of Floor Space) 750.00 Robertson Book Publishing Co. (Sale of Floor Space), 500.00 TOTAL—CALIFORNIA COUNTIES BUILD-					
Tehama 3,912.50 Trinity 962.50 Tulare 4,225.00 Tuolumne 3,750.00 Ventura 1,182.09 Yolo 7,982.50 Yuba 2,270.00 Southern California Counties 12,500.00 Sacramento Valley Counties—Additional Floor Space, 3,305.00 San Francisco Real Estate Board (Sale of Floor Space), 1,000.00 Patton & Norton (Sale of Floor Space) 750.00 Robertson Book Publishing Co. (Sale of Floor Space), 500.00 TOTAL—CALIFORNIA COUNTIES BUILD-	Sutter				
Trinity 962.50 Tulare 4,225.00 Tuolumne 3,750.00 Ventura 1,182.09 Yolo 7,982.50 Yuba 2,270.00 Southern California Counties 12,500.00 Sacramento Valley Counties—Additional Floor Space, 3,305.00 San Francisco Real Estate Board (Sale of Floor Space), 1,000.00 Patton & Norton (Sale of Floor Space) 750.00 Robertson Book Publishing Co. (Sale of Floor Space), 500.00 TOTAL—CALIFORNIA COUNTIES BUILD-	Tehama		3,912.50		
Tufare. 4,225.00 Tuolumne. 3,750.00 Ventura. 1,182.09 Yolo. 7,982.50 Yuba. 2,270.00 Southern California Counties. 12,500.00 Sacramento Valley Counties—Additional Floor Space, 3,305.00 San Francisco Real Estate Board (Sale of Floor Space), 1,000.00 Patton & Norton (Sale of Floor Space). 750.00 Robertson Book Publishing Co. (Sale of Floor Space), 500.00 TOTAL—CALIFORNIA COUNTIES BUILD-	Trinity				
Ventura 1,182.09 Yolo 7,982.50 Yuba 2,270.00 Southern California Counties 12,500.00 Sacramento Valley Counties—Additional Floor Space, 3,305.00 San Francisco Real Estate Board (Sale of Floor Space) 1,000.00 Patton & Norton (Sale of Floor Space) 750.00 Robertson Book Publishing Co. (Sale of Floor Space) 500.00 TOTAL—CALIFORNIA COUNTIES BUILD-	Tuolumne				
Yolo. 7,982.50 Yuba. 2,270.00 Southern California Counties 12,500.00 Sacramento Valley Counties—Additional Floor Space, 3,305.00 San Francisco Real Estate Board (Sale of Floor Space), 1,000.00 Patton & Norton (Sale of Floor Space) 750.00 Robertson Book Publishing Co. (Sale of Floor Space), 500.00 TOTAL—CALIFORNIA COUNTIES BUILD-	Ventura				
Yuba. 2,270.00 Southern California Counties 12,500.00 Sacramento Valley Counties—Additional Floor Space, 3,305.00 San Francisco Real Estate Board (Sale of Floor Space), 1,000.00 Patton & Norton (Sale of Floor Space). 750.00 Robertson Book Publishing Co. (Sale of Floor Space), 500.00 TOTAL—CALIFORNIA COUNTIES BUILD-	Yolo				
Sacramento Valley Counties—Additional Floor Space, San Francisco Real Estate Board (Sale of Floor Space), Patton & Norton (Sale of Floor Space). Robertson Book Publishing Co. (Sale of Floor Space), TOTAL—CALIFORNIA COUNTIES BUILD-	Yuba		2,270.00		
San Francisco Real Estate Board (Sale of Floor Space), 1,000.00 Patton & Norton (Sale of Floor Space). 750.00 Robertson Book Publishing Co. (Sale of Floor Space), 500.00 TOTAL—CALIFORNIA COUNTIES BUILD-					
Patton & Norton (Sale of Floor Space). 750.00 Robertson Book Publishing Co. (Sale of Floor Space), 500.00 TOTAL—CALIFORNIA COUNTIES BUILD-					
Robertson Book Publishing Co. (Sale of Floor Space), 500.00 TOTAL—CALIFORNIA COUNTIES BUILD-					
	TOTAL—CALIFORNIA COUNTIES DULL)-			
\$110,000.11 \$010,01101 \$112,000.2			\$346.317.21	HE WELL	\$112 208 20
	***************************************	0.00,0.0.11	9010,011.21	*************	Q110,500.50

DIVISION OF WORKS Real Estate Purchases and Rentals

PRE-EXPOSITION			SCHEDULE E	2-12
	Detail Expenses	Detail Income	Gross Expense and Income	Net Result
REAL ESTATE PURCHASED	\$304,485.87			\$304,485.87
BUILDINGS AND IMPROVEMENTS Over 400 buildings were bought and disposed of ranging from a 50-room apartment house to a fisherman's shack.	394,704.93	,		394,704.93
SITE RENTALS	318,339.92			318,339.92
Taxes on Site Properties	10,144.08			10,144.08
General Office Expense. Payrolls. Supplies Miscellaneous General Expense. Rent Equipment	6,819.58 73.28 2,415.20 90.00 12.75			9,410.81
TOTAL—REAL ESTATE PURCHASES AND RENTALS.	\$1,037,085.61			\$1,037,085.61

DIVISION OF WORKS Operation and Maintenance of Buildings, Grounds and Utilities

PRE-EXPOSITION		SCHEDULE E-13		
	Detail Expenses	Detail Income	Gross Expense and Income	Net Result
Permits and Inspections			\$5,482.17	*\$10,553.82
PayrollsOutside Salaries and Payrolls	\$2,747.77 2,071.86			
Office Supplies and Expense	21.60 634.39			
Miscellaneous General Expense	6.55			
Income			16,035.99	
Building PermitsPlumbing Permits		\$1,795.00 638.00		
Plumbing Inspections		830.50 12,505.49		
Sewer Inspections		267.00		
TOTAL—PERMITS AND INSPECTIONS	\$5,482.17	\$16,035.99		#\$10,553.82
OPERATION OF UTILITIES:				
Domestic Water Service			\$26,385.80	*\$8,639.52
Outside Salaries and Payrolls	\$6,208.99 4,905.01			
Miscellaneous General Expense	130.85			
Alterations and RepairsElectric Energy Purchased	818.84 243.00			
Water Purchased	14,044.11 35.00			
126,666,000 gallons or 16,888,800 Cu. Ft.			35,025.32	
Domestic Water Service (Charges for Water). Approx. 11,613,000 Cu. Ft. at 20c to 30c per 100.		\$26,533.22		
Domestic Water Connection Charge		8,492.10		
SALT WATER SERVICE			455.00	*\$33.23
Gross	456.15		477.39	
Material and Supplies	21.24	510.62	510.62	
*Red.			ELIZE HOAL	

DIVISION OF WORKS Operation and Maintenance of Buildings, Grounds and Utilities

PRE-EXPOSITION			SCHEDULE E-1	3—Cont'd.
			Gross Expense	
	Detail Expenses	Detail Income	and Income	Net Result
ELECTRIC SERVICE			80,414.26	33,838.07
Gross	27,461.73		00,414.20	
Electric Energy Purchased—1,997,147 K.W.H. @ 2c,	39.942.95			
Miscellaneous General Expense	4,691.24			
Furniture and Equipment	$\frac{128.20}{7,977.74}$			• • • • • • • • • • • • • • • • • • • •
Team Hire	212.40			
Income			46,576.19	
Electricity—Flat Rate 919,317 K.W.H. @ av-		733.53		
Electricity—Fixed Charges erage of .0374—\$34,-		6,961.06		
Electricity—Meter Rates) 405.70 Electric Permits		26,711.11 1,476.00		
Electric Inspections		1,326.50		
Electric Connection Charges		9,367.99		
Gas Service				\$2,518.97
Gross	Ø400.10		\$13,946.99	
PayrollsOutside Salaries and Payrolls	\$492.10 844.07			
General Material and Supplies	499.52			
Gas Purchased	12,111.30			
16,148,000 Cu. Ft. @ 75c per M.			11 400 00	
Income			11,428.02	
\$1.00 per M		\$4,916.83		
Gas Connection Charges		6,511.19		
LOCOMOTIVE CRANE				6,412.73
Gross	2 270 49		9,535.91	
Outside Payrolls	3,379.48 170.10			
Equipment Rental	150.00			
Contract Payments	1,369.99			
Accident Compensation	4,466.34			
Income—Locomotive Crane Service		3,123.18	3,123.18	
Service Yard			10 544 91	9,126.55
GrossOutside Payrolls	9,664.91		10,544.81	
Equipment	174.96			
Miscellaneous General Expense	101.70			
Material and Supplies	603.24	1 410 00		
Income—Service Yard Charges, Machine Shop, etc		1,418.26	1,418.26	
TELEPHONE SERVICE			\$29,373.17	\$22,724.44
Outside Payrolls	\$11,241.16		φ25,510.11	
Furniture	241.00			
Equipment	398.03	• • • • • • • • • • • • • • • • • • • •		
Miscellaneous General Expense General Material and Supplies	362.91 $2,171.37$			
Equipment Rental	904.05		* * * * * * * * * * * * * * * * * * * *	
Depreciation	410.59			
Rental—Switchboard	11,910.21 899.36			
Contract Payments	276.10			
Telephone Pay Stations—Payrolls	439.53			
Telephone Pay Stations—General Material and Sup-	110.00			
Sliding scale of $1\frac{1}{2}$ c to $2\frac{1}{2}$ c per call.	118.86		• • • • • • • • • • • • • • • • • • • •	
Income			6,648.73	
Telephone Rental		\$1,457.12	***************************************	
Telephone Switches		1,268.47		
Telephone Pay Station Receipts. Telephone Connection Charges.		629.41 3,293.73		
29,987 Calls, or .0423c per call—sliding scale 3½c		0,200.10		
to 5c.				0.00-01
Miscellaneous		t		3,327.80
Supplies	3,324.30			
Steam Service—Material and Supplies	1.50			
Compressed Air Service—Miscl. General Expense	2.00			
DISCOUNT ON UTILITY BILLS		*110.71		110.71
TOTAL—OPERATION OF UTILITIES	\$174,006.13	\$104,619.61		\$69,386.52
Charges for Water, Gas, Electricity and Telephone	Bray Carlot			
include only charges to outsiders and no account- ing was considered necessary of the services to				
departments.				
*Red.				

Operation and Maintenance of Buildings, Grounds and Utilities

EXPOSITION PERIOD

SCHEDULE E-13-Cont'd.

	Detail Expenses	Detail Income	Gross Expense and Income	Net Result
DEPARTMENT OF BUILDINGS AND GROUNDS	Detail Expenses	Detail Itteoffe	and Income	rec resure
GENERAL OFFICE EXPENSE				859.97
Office Supplies and Expenses	\$564.81			
Equipment	295.16			
P				96 790 59
Exposition Buildings and Structures	10.440.0			26,780.58
Outside Salaries and PayrollsOffiee Supplies and Expense	12,440.25 175.97			
Furniture	2,619.30			
Miscellaneous General Expense	1,116.03			
General Material and Supplies	9,806.53			
Contract Payments	622.50			
ROADS AND PATHS				49,075.83
Outside Salaries and Payrolls	8,619.59			
Miscellaneous General Expense.	15,205.48			
General Material and Supplies	4,355.03			
Alterations and Repairs	4,566.78			
Contract Payments	16,328.95			
Sewers and Drains				5,718.30
Outside Salaries and Payrolls	3,897,93			
Equipment	123.13			
Miscellaneous General Expense	1,337.40			
General Material and Supplies	359.84			
F (M (M	Mark the			4 988 90
FENCES AND GATES (MAINTENANCE ONLY)	1.015.91			4,256.38
Outside Salaries and Payrolls	1,015.81 3,013.26			
Team Hire	227.31			
FOUNTAINS AND POOLS				800.07
Outside Salaries and Payrolls	32.75			
Material and Supplies	767.32			
Page Trace Drive Crownes Poro and American Fields				176.86
RACE TRACK, DRILL GROUNDS, POLO AND ATHLETIC FIELDS	60.86			
General Material and Supplies	116.00			
Equipment, , , , , , , , , , , , , , , , , , ,				
SEAWALLS AND WATERFRONT				6,163.76
Outside Salaries and Payrolls	1,871.40			
General Material and Supplies	512.71			
Contract Paymenta	3,779.65			
				7,752.26
DISPLAY LIGHTING FEATURES	2.764.01			10000
Outside Salariea and Payrolls	3,764.21 3,988.05			
General Material and Supplies				
DISPLAY FLAGS AND DECORATIONS				175.14
Outside Salaries and Payrolls	156.90			
General Material and Supplies	18.24			
Nursery and Gardens				23,249.59
Outside Salaries and Payrolls	13,056.67			
Water	10,015.51			
Miscellaneoua General Expense	27.00 150.41			
Ceneral Material and Supplies				
GARBAGE SERVICE				711.33
Outside Salaries and Payrolls	661.33			
Contract Payments	50.00			
				101.50
STOCK EXHIBIT			,,,,,,,,,,,	124.50
Outside Salaries and Payrolls				
General Material and Supplies	105.62			
TOTAL—DEPARTMENT OF BUILDINGS				A CONTRACTOR OF THE PARTY OF TH
AND GROUNDS				\$125,844.57

Operation and Maintenance of Buildings, Grounds and Utilities

PRE-EXPOSITION

SCHEDULE E-13-Cont'd.

	Detail Expenses	Detail Income	Gross Expense and Income	Net Result
DEPARTMENT OF HEALTH AND SAFETY—	2 oran 2 npenees			
FIRE PROTECTION				\$1,695.12
Outside Salaries and Payrolls	\$1,203.70			
Furniture and Equipment	60.15			
Miscellaneous General Expense	41.01			
General Material and Supplies	$321.59 \\ 41.75$			
Tools and Implements	26.92			
FIRE COMPANIES				69,761.93
Gross	07.404.50		\$73,341.73	
Outside Salaries and PayrollsOther Payrolls	67,404.58 998.37			
Office Supplies and Expense	18.60			
Furniture and Equipment	1,679.55			
Miscellaneous General Expense	805.45			
Equipment Rentals	315.00 2,067.83			
Accident Compensation	52.35			
The state of the s			9 550 60	
Income			3,579.80	
Fire Alarm Installation & Extinguisher Rental		\$3,540.00 39.80	Marina.	
Services of Firemen as Special Watchmen		99.00	and the second	
			GALLET BUILDING	
HIGH PRESSURE WATER SERVICE				1,162.22
Gross			2,732.80	
Outside Salaries and Payrolls	2,131.84			
Office Supplies and Expense	18.81			
Miscellaneous General Expense	134.28			
General Material and Supplies	447.87			
Income—High Pressure Water Connection Charges		1,570.58	1,570.58	
SANITATION AND HYGIENE		gt.		60.50
	0.80			30,00
Miscellaneous General Expense	3.50 57.00			
General Material and Supplies	37.00			
	Str. Treatment			
*Guide Service				3,125.08
Gross			3,142.58	
Outside Salaries and Payrolls	2,947.25			
Office Supplies and Expense	24.84			
Equipment	21.00			
General Material and Supplies	149.49			
	EN DOMESTIC			
Income—Guide Service		17.50	17.50	
			- · · · · · · · · · · · · · · · · · · ·	
TOTAL—DEPARTMENT OF HEALTH AND				
SAFETY	\$80,972.73	\$5,167.88		\$75,804.85

^{*}Represents cost of developing Guides for Exposition Period Service. The Service was discontinued shortly after opening owing to not being self-supporting.

Operation and Maintenance of Buildings, Grounds and Utilities

PRE-EXPOSITION		SCHEDULE E-13—Cont'd.		
	Detail Expenses	Detail Income	Gross Expense and Income	Net Result
SPECIAL ACCOUNTS:				
CLOSED OUTSIDE WORKOutside Salaries and Payrolls	\$7,056.07 2,002,57			\$9,058.64
SUNDRY OUTSIDE WORK			\$19,394.54	11,452.77
Outside Salaries and Payrolls	8,611.01			
Miscellaneous General Expense	3,262.00 1,807.13			
Construction Contracts	5,714.40			
Income—Sundry Outside Work Service		7,941.77	7,941.77	
			THE HALL STOP	#1,823.32
Kiosk Construction.			30,602.68	₩1,020.02
Outside Salaries and Payrolls	3,131.74			
Miscellaneous General Expense	16.60			
General Material and Supplies	1,136.64 26,317.70			
Income—Kiosk Sales.	20,011.10	32,426.00	32,426.00	
D D				21,662.37
Pre-Exposition Rubbish			25,070.77	21,002.01
Outside Salaries and Payrolls	20,154.28			
General Material and Supplies	1,687.57			
Team Hire.	3,228.92			
Income—Charges to Exhibitors, Foreign and State Buildings, Etc		3,408.40	3,408,40	
		0,100,120	7,000	
LoamGross.			7.865.22	1,285.12
Outside Salaries and Payrolls	3,169.95		1,000.22	
Miscellaneous General Expense	845.75			
General Material and Supplies	72.47 190.55			
Loam and Manure	3,586.50			
Income—Loam Sales.		6,580.10	6,580.10	
				*1,152.00
Concession Buildings—Construction Contracts	10,390.00		10,390.00	1,152.00
Income—Concession Buildings		11,542.00	11,542.00	
TOTAL—SPECIAL ACCOUNTS	\$102,381.85	\$61,898.27		\$10,483.58

DIVISION OF WORKS Military Bureau and Exposition Guards

\$488,687.45

\$187,721.75

\$300,965.70

TOTAL—OPERATION AND MAINTENANCE OF BUILDINGS, GROUNDS AND UTILITIES.....

PRE-EXPOSITION	Laposition	Guarus	SCHEDULE I	E-14
	Detail Expenses	Detail Income	Gross Expense and Income	Net Result
Exposition Guards Gross			\$158,515.48	\$158,478.93
Outside Salaries and Payrolls	143,503.10			
Office Supplies and Expenses	746.91	• • • • • • • • • • • • • • • • • • • •		
Furniture and Equipment	7,908.70 1,399.32			
General Material and Supplies	3,503.79			
Accident Compensation	90.50		***********	
Guards Quarters Team Hire	1,150.10 213.06			
Income—Guards' Fines		36.55	36.55	
Military Bureau	2,403,45			3,821.61
Office Supplies and Expenses	346.14			
Furniture	245.40			
Equipment	78.80			
Office Rent	631.00			
Miscellaneous General Expense	116.82			
TOTAL-MILITARY BUREAU AND EXPOSITION GUARDS	\$162,337.09	\$36.55		\$162,300.51
*Red.				

ANALYSIS OF STATEMENT E-Continued

DIVISION OF WORKS

Emergency Hospital

SCHEDULE E-15 PRE-EXPOSITION

	Detail Expenses	Detail Income	Gross Expense and Income	Net Result
MERGENCY HOSPITAL	=			\$9,381.40
Outside Salaries and Payrolls Office Supplies and Expenses. Furniture Miscellaneous General Expense. General Material and Supplies Hospital Surgical Supplies. Team Hire	4,870.59 47.46 605.52 1,086.39 391.07 1,209.57 1,170.80			
TOTAL—EMERGENCY HOSPITAL	\$9,381.40			\$9,381.40

Most of the Hospital Equipment was supplied by various firms as working exhibits:

EM

Singer Sewing Machine Co.

Electric Sterilizer Co.

Bausch & Lomb.

F. Bissell Co.

Cadillac Motor Car Co.

Hart & Hutchinson Co.

Lincoln Rubber Co.

Lincoln Rubber Co.

Meineke & Co.

Lewing Machine.

Equipment for Sterilizing Room.

Equipment.

F. Bissell Co.

Vacuum Cleaner.

Two Motor Ambulances, complete.

Pulmotor.

Steel Lockers.

H. W. Johns-Manville Co.

Electric Light Fixtures.

Ligatures and Adhesive Plaster.

Rubber Gloves.

Meineke & Co.

Adjustable Beds and Sundries.

Lincoln Rubber Co. Rubber Gloves.

Meineke & Co. Adjustable Beds and Sundries.

Monument Mills Counterpanes.

Ohio Chemical Mfg. Co. Anaesthetic Apparatus.

Parker, Wilder & Co. Sheets and Pillow Cases.

Powers Weightman-Rosengarten Co. Drugs and Chemicals.

Rucker-Fuller Desk Co. Furniture.

Scheidel-Western X Ray Coil Co. Complete X Ray Equipment.

Victor Electric Co. X Ray Machine, Giant Magnet, etc.

General Electric Co. Transformer and Coolidge X Ray Tubes.

Geo. W. Brady & Co "Paragon" X Ray Plates.

Green & Bauer, Inc. X Ray Tubes.

Watson Mantel & Tile Co. Tiling for Operating Room.

Medical books were also supplied by various firms.

ANALYSIS OF STATEMENT E-Continued

TRAFFIC DEPARTMENT

PRE-EXPOSITION			SCHEDULE :	E-17
Control of the Contro	Detail Expenses	Detail Income	Gross Expense and Income	Net Result
TRAFFIC DEPARTMENT—GENERAL OFFICE				\$29,880.80
Payrolls	\$20,928.51			\$49,000.0U
Office Supplies and Expense	2,285.03			
Furniture	614.70			
Equipment	165.15			
Customs Furniture	157.50 693.27			
Miscellaneous General Expense	1,131.17			• • • • • • • • • • • • • • • • • • • •
Traveling Expense	2,019.25			
Sundry Entertainment	847.65			
Pamphlets and Booklets	980.55			
Postage	58.02			• • • • • • • • • • • • • • • • • • • •
Exposition Terminal Railway—Railway Operation				11,298.33
Gress	0.000.07		\$66,323.88	
Payrolls	8,360.05 676.65			
Office Supplies and Expenses	240.32			*********
Equipment	2,147.58			
Miscellaneous General Expense	9,667.11			
Equipment Rentals	10,535.83			
Outside Salaries and Payrolls	23,437.92			
General Material and Supplies	4,204.10			
Alterations and Repairs	430.25 4,318.03			
Freight, Express and Drayage	1,283.69			
Accident Compensation	27.50			
Team Hire	357.35			
Tools and Implements	685.50		***********	
Demurrage	*48.00			
Income			55,025.55	
Railway Freight Service		\$54,955.57	00,020.00	
Equipment Rental		49.75		
Express Revenue		20.23		
STORAGE WAREHOUSE DEPARTMENT				217.76
Gross			567.79	217.70
Payrolls	364.92			
Miscellancous General Expense	202.87			
Income—Storage Service		350.03	350.03	
				to make
EMPTY PACKAGE WAREHOUSE DEPARTMENT				*1,283.01
Grosa.	490.65		1,692.67	
Payrolls	429.65 1,260.00			
Contract Payments	3.02			
and to the state of the state o				
Income—Empty Package Storage Service		2,975.68	2,975.68	
Wharf Operation				*\$3,805.05
Gross			\$3,060.11	40,000.00
Payrolls	\$1,535.43		,	
· Contract Payments	1,503.68			
Miscellaneous General Expense	21.00			
IncomeWharfage Tolls		6,865.16	6,865.16	
			1748	
TOTAL—TRAFFIC DEPARTMENT	\$101,525.25	\$65,216.42		\$36,308.83

^{2,138} carloads of construction material and exhibits were handled in Pre-Exposition Period.

^{*}Red.

FOREIGN OFFICE AND COMMISSIONS

PRE-EXPOSITION			SCHEDULE E-18			E-18
			Detail Expenses	Detail Income	Gross Expense and Income	Net Result
FOREIGN PARTICIPATION OFFICE						\$116,190.85
Pavrolls			\$46,742.92			
Office Supplies and Expense			1,402.52			
Furniture			377.05			
Office Rent			189.50			
Miscellaneous General Expense			11,850.62			
Traveling Expense			55,628.24			
Commissions						135,240.95
Foreign Commission Extraordinary—7	Craveling	Expenses	40,897.46			
European Commission	"		29,722.11			
South American Commission	11	44	11,738.66			
Central American Commission	"	44	9,218.82			
Mediterranean Commission	44	"	12,490.90			
Australian Commission	66	44	22,712.49			
South African Commission	"	44	4,082.58			
Mexican Commission	66	"	1,530.02			
Oriental Commission	4.6	44	376.56			
Serbian Commission	"	46	2,471.35			
TOTAL—FOREIGN OFFICE AND	COMM	ISSIONS	\$251,431.80			\$251,431.80

SPECIAL EVENTS AND ATTRACTIONS

PRE-EXPOSITION	SCHEDULE E-19			-19
			Gross Expense	
	Detail Expenses	Detail Income	and Income	Net Result
SPECIAL EVENTS—GENERAL OFFICE				\$14,026.20
Payrolls	\$10,420.06			
Office Supplies and Expense.	701.37			
Furniture	557.25			
Miscellaneous General Expense	843.48			
Outside Salaries and Payrolls.	705.79			
General Material and Supplies	561.84			
Team Hire	236.41			
MISCELLANEOUS EVENTS	5,357.01			5,357.01
Macros America Company		* * * * * * * * * * * * *		
MISCELLANEOUS EVENTS—GATE RECEIPTS PERCENTAGE	2,490.76			2,490.76
AVIATION MEET, JANUARY 1, 1914.				11,653.29
Outside Salaries and Payrolls	79.00			
Miscellaneous General Expense	3,465.74			
Gate Receipts Percentage.:	8,108.55			
AVIATION MEET, LINCOLN BEACHY, NOVEMBER 8, 1914	3,651.05			3,651.05
AVIATION MEET, LINCOLN BEACHY, JANUARY 1, 1915	3,233.40			3,233.40
LABOR DAY CELEBRATION, SEPTEMBER, 1914	- 0,200.10			2,020.30
Miscellaneous General Expense.	20.00	**********		
Gate Receipts Percentage	2,000.30			• • • • • • • • • • • • • • • • • • • •
California Building Dedication.	2,000.00			*70.00
Payrolle	**************************************	• • • • • • • • • • • • • • • • • • • •		*70.89
Payrolls	588.09	*********		
Miscellaneous General Expense. Material and Supplies.	308.24			
Credit by Charge to Women's Board	61.08 *1,028.30			
Description of the Manage to Women's Board	1,020.00			0.004.84
BALL OF ALL NATIONS			00.000.01	6,094.51
Gross	0.500.00		\$9,357.01	
Outside Salaries and Payrolls.	3,189.26			
Miscellaneous General Expense	4,859.61	• • • • • • • • • • • • •		
Equipment Rentals	195.00			
Team Hire	914.88			
Income Dall of All No.4:	198.26		0.000.00	
Income—Ball of All Nations.		. \$3,262.50	3,262.50	
Net amount received from Special Outside Committee	The state of the s			
which handled the receipts and certain expenses.				*01 215 70
AUDITORIUM BALL.			0.700.07	*21,315.78
Gross	797 10		3,506.07	
PayrollsOffice Supplies and Expense	735.12			
Miscellaneous General Expense.	67.93			
Sundry Entertainment	$\begin{array}{c} 1,456.75 \\ 112.95 \end{array}$			
General Material and Supplies.	132.06			
Secret Service	8.10			
Contract Payments.	993.16			
Income Auditorium Roll		04.001.07	04.001.02	
Income—Auditorium Bail		24,821.85	24,821.85	
				222 222
TOTAL—SPECIAL EVENTS AND ATTRACTIONS	\$55,224.20	\$28,084.35		\$27,139.85
*Pod				

MISCELLANEOUS DEPARTMENTS AND OFFICES

Music PRE-EXPOSITION SCHEDULE E-20 Gross Expense Detail Expenses Detail Income and Income Net Result Music Department, General Office..... \$18,687.43 Payrolls. \$12,852.99 Office Supplies and Expenses
Furniture and Equipment. 634.23 205.70 Office Rent... 58.56Miscellaneous General Expense.
Traveling Expense.
Pamphlets and Booklets. 2,176.95 2,195.65 563.35 TOTAL—MUSIC..... \$18,687.43 \$18,687.43

Convention PRE-EXPOSITION	s and Societi	ies	SCHEDULE I	E-21
	Detail Expenses	Detail Income	Gross Expense and Income	Net Result
CONVENTIONS AND SOCIETIES, GENERAL OFFICE				\$80,081.38
Payrolls	\$44,991.00			
Office Supplies and Expenses	10,662.29			
Fu-niture	1,095.76			
Equipment	149.72			
Office Rent	3,529.23			
Miscellaneous General Expense	8,046.38			
Traveling Expense	10,413.83			
Sundry Enterptainment	341.15			
Pamphlets and Booklets	355.75			
Clippings	50.60			
Postage	445.67			
1 Ostage	110.01			
World's Insurance Congress				6.993.11
	1,657.66			0,000.11
Payrolls				
Office Supplies and Expenses.	2,622.97			
Furniture	330.45		* * * * * * * * * * * *	
Miscellaneous General Expense	290.40			
Traveling Expenses.	528.13			
Pamphlets and Booklets	138.50			
Postage	1,425.00			
HOTEL BUREAU				470.83
Gross			\$7,178.87	
Payrolls	604.40			
Office Supplies and Expenses	249.06			
Office Rent	86.00			
Original Hotel Bureau Expenses	6,040.76			
Outside Salaries and Payrolls	125.00			
Secret Service	73.65			
COLOR				
Income—Hotel Bureau Subscription Income		\$6,708.04	6,708.04	
Alouno Aloun Saloun Sassonipuon ancomo		45,100101	.,	

PRE-EXPOSITION Re	ception		SCHEDULE E	2-22
Reception, General Office	Detail Expenses	Detail Income	Gross Expense and Income	Net Result \$12,006.03
PayrollsOffice Supplies and Expenses	\$6,720.81 2,218.90			
Furniture and Equipment. Office Rent. Miscellaneous General Expense. Postage	800.57 1,518.84 645.05 101.86			
Miscellaneous Entertainment	11,943.04			11,943.04
STATES ENTERTAINMENT	8,519.77			8,519.77
Foreign Countries Entertainment	10,869.51			10,869.51
TOTAL—RECEPTION	\$43,338.35			\$13,338.35

\$94.253.36

\$6,708.04

\$87.545.32

TOTAL-CONVENTIONS AND SOCIETIES,

MISCELLANEOUS DEPARTMENTS AND OFFICES Eastern Offices

PRE-EXPOSITION			SCHEDULE E-24	
	Detail Expenses	Detail Income	Gross Expense and Income	Net Result
Eastern Headquarters	\$13,057.33			\$24,215.98
Office Supplies and Expenses. Furniture.	4,073.57 126.61			
Miscellaneous General Expense	1,864.90 4,983.25			
Sundry Entertainment Photo Supplies	95.95 14.37			
TOTAL—EASTERN OFFICES	\$24,215.98			\$24,215.98

Special Activities

PRE-EXPOSITION			SCHEDULE E-25		
	Detail Expenses	Detail Income	Gross Expense and Income	Net Result	
Photographic Department				\$14,401.95	
Gross			\$29,694,29		
Payrolls	\$2,782.28				
Office Supplies and Expense	609.22				
Concessions Purchased	15,000.00				
Miscellaneous General Expense	8,054.89				
Photo Supplies	3,247.90				
Income—Sales and resale of Concessions		\$15,292.34	15,292.34		
ATHLETIC DEPARTMENT, GENERAL OFFICE				14,479.81	
Payrolls	8,554.25				
Office Supplies and Expense	1,153.21				
Furniture and Equipment	229.55				
Office Rent	592.06				
Miscellaneous General Expense	589.38				
Traveling Expense	2,867.53				
Sundry Entertainment	353.65				
Postage	140.18				
Yachtino Bureau				1,978.73	
Payrolls.	100.65				
Office Supplies and Expense	16.77			*************	
Furniture	171.70				
Office Rent	164.28				
Miscellaneous General Expense	1,525.33				
Bureau of Aeronautics				14,270.15	
Payrolls	3,987.14			11,270.10	
Office Supplies and Expenses.	8.37				
Furniture	204.65				
Miscellaneous General Expense	3,512.99				
Traveling Expense	6,557.00				
Exposition Auditorium Operation				*997.70	
Gross	0 400 07		4,102.30		
Payrolls.	2,423.27				
Office Supplies and Expense. Furniture and Equipment.	$14.00 \\ 698.83$	• • • • • • • • • • • • • • • • • • • •			
Miscellaneous General Expense	28.42	1			
General Material and Supplies.	683.63				
Alterations and Repairs	5.50				
Electric Energy Purchased	248.65				
				71 747	
Income—Rentals	• • • • • • • • • • • •	\$5,100.00	5,100.00		
TOTAL SDECLAR ACCORDINATES	#04 #0# OC	000,000,01		044.102.01	
TOTAL—SPECIAL ACTIVITIES	\$64,525.28	\$20,392.34		\$44,132.94	

SPECIAL AND MISCELLANEOUS EXPENSES Discount and Expense on Sale of Contributed Municipal Bonds

PRE-EXPOSITION			SCHEDULE 1	E-26
	Datail Eupanasa	Detail Iugama	Gross Expense	Not Double
DISCOUNT AND EXPENSE ON SALE OF CONTRIBUTED MUNICIPAL	Detail Expenses	Detail Income	and Income	Net Result
Total Discount and Expense			\$125,520.26	\$88,446.26
Discount on \$4,000,000.00 Par Value of Bonds of		***********	\$120,020.20	
City and County of San Francisco, being part of \$5,000,000.00 Contribution, sold to H. W. Halsey				
& Co., at 97% Legal Opinions in re Legality of Bond Election, etc.,	\$120,000.00			
and Printing of Fonds	5,520.26			
	125,520.26			
Less Premium	37,074.00		37,074.00	
On \$1,000,000.00 Par Value of Bonds of City and County of San Francisco, being part of \$5,000,-000.00 contributed, sold directly to public by City Treasurer at 103.70%. NGTE:—Between the date of the sale of the first \$1,000,000.00 by the City and the sale of the \$4,000,000.00 Balance by the Exposition, a marked change in the Bond Market had taken place, which accounts for the difference in realization				
price. – TOTAL	\$88,446.26			\$88,446.26
Ins	surance			
PRE-EXPOSITION			SCHEDULE I	E-27
	Datail Funances	Detail Income	Gross Expense	Net Devil
Insurance	Detail Expenses	Detail Income	and Income	Net Result \$23,610.62
Fire Insurance on Exposition Euildings	\$18,062.78			
Mural Paintings	3,000.00 1,327.08			
Site ProperticaBurglary and Hold-Up	846.00 159.30			
Hay	125.00			
Plate Glasa	90.46			
TOTAL—INSURANCE	\$23,610.62			\$23,610.62
-	V 20,010.02			
Interest on M	Iortgage Not	es		
PRE-EXPOSITION			SCHEDULE E	E-28
	Data II Famanau	Detail Income	Gross Expense	Not Domle
Interest on Mortgage Notes	Detail Expenses \$13,638.06	Detail Income	and Income	Net Result \$13,638.06
Interest to February 20, 1915, upon amounts borrowed in connection with Pre-Exposition financing.				
	\$19.090.0 4	•		410,400,00
TOTAL—INTEREST ON MORTGAGE NOTES	\$13,638.06			\$13,638.06
				THE STATE OF
Washington	Legislation			
PRE-EXPOSITION	Degislation		SCHEDULE E	C-29
			Gross Expense	
W. Silver T. Silver S. Sil	Detail Expenses	Detail Income	and Income	Net Result
Washington Legislation	564.89			\$13,505.45
Attorney	684.00 2,570.98			
Telegrams	8,628.74			
Miscellaneous General Expense	1,056.84			•••••
Note:—This expense was in connection with legislation subsequent to the selection of San Francisco by Congress.		World William		
TOTAL—WASHINGTON LEGISLATION	\$13,505.45			\$13,505.45

SPECIAL AND MISCELLANEOUS EXPENSES Special Activities and Miscellaneous Expenses

PRE-EXPOSITION			SCHEDULE I	E-30
	Detail Expenses	Detail Income	Gross Expense and Income	Net Result
CALIFORNIA COUNTIES BUILDING ADMINISTRATION				\$14,047.09
Payrolls	\$5,973.14			Ψ11,011.03
Office Supplies and Expenses	2,147.29			
Furniture	412.95			
Equipment	59.19			
Office Rent	937.60			
Miseellaneous General Expense	1,790.07			
Traveling Expense	998.92			
Sundry Entertainment	1,322.75			
General Material and Supplies	164.68			
Miscellaneous Lecture Expense	90.50			
Picture Equipment—Salvable	43.50			
Picture Equipment—Non-Salvable	103.50			
California State Exhibit	2,763.95		,	2,763.95
Woman's Board				1,653.34
Office Supplies and Expenses	551.61			
Furniture and Equipment	69.15			,
Printing	310.92			
Postage	186.34			
Miscellaneous General Expense	535.32			
ALAMEDA BOND CAMPAIGN	13,829.22			13,829.22
SITE SELECTION CEREMONIES	241.09			241.09
IMPROVEMENT CLUBS	322.79			322.79
Miscellaneous Expenses	12,762.43			12,762.43
Special Expense				14,138.04
Henry Hering—Design for Official Scal	1,500.00			
Copyrights and Patents	1,296.50			
Fillmore Street Tunnel	1,214.35			
1nvestigations	927.20			
Ceremonies	1,707.92			
Miscellaneous General Expense	3,926.22			
Vacant Rooms	2,838.07 623.78			
Telegrams and Cables	104.00		* * * * * * * * * * * * *	
Seal and Flag	104.00		,	

EXPENSES PRELIMINARY TO CONGRESSIONAL APPROVAL National Campaign to Secure Congressional Approval

\$59,757.95

\$59,757.95

PRE-EXPOSITION			SCHEDULE E-31		
	Detail Expenses	Detail Income	Gross Expense and Income	Net Result	
NATIONAL CAMPAIGN TO SECURE CONGRESSIONAL APPROVAL.				\$190,257.42	
California Delegation to Washington	\$108,639.08				
Congressional and Conventional Committee	71,585.06				
Washington Delegation, June 1910, Trip	8,473.28				
Washington Post Expense	1,560.00				
TOTAL—WASHINGTON LEGISLATION FOR CITY SELECTION	\$190,257.42			\$190,257.42	

Exploitation	n and Publici	ity			
PRE-EXPOSITION			SCHEDULE E-32		
	Detail Expenses	Detail Income	Gross Expense and Income	Net Result	
EXPLOITATION AND PUBLICITY				\$124,633.77	
Exploitation and Publicity	\$88,097.79				
California Legislation	21,854.01				
Reception to President Taft	9,123.23				
County Participation	2,089.65				
Press and Publicity	1,527.67				
Reception and Entertainment Committee	1,034.90				
Incorporation Expense	906.52				
TOTAL	\$124,633.77			\$124,633.77	

EXPENSES PRELIMINARY TO CONGRESSIONAL APPROVAL Office Expenses

PRE-EXPOSITION:

SCHEDULE E-33

The second secon	Detail Expenses	Detail Income	Gross Expense and Income	Net Result
Cashier's Office General Office Expense Finance Committee Expenses President's Office Financial and Preliminary Organization Secretary's Office Director of Works Special Committee on Sites Concessions and Admissions Comptroller's Expense Participation and Exhibits Sites (Federal Fine Arts) Sundries Furniture Sundry Cash Discounts	\$15,369.77 14,785.21 13,625.01 5,890.06 4,444.85 4,080.85 3,643.45 2,584.26 1,329.53 1,303.75 1,050.84 988.85 29,85 9,292.14 *161.93			\$62,623.82
Less, Equipment and Expenses Distributed into Current Expense Accounts	78,256.49 15,632.67			
TOTAL	\$62,623.82	,	······································	\$62,623.82

*Red.

ADMISSIONS REVENUE

SCHEDULE C-1

EXPOSITION PERIOD

	EXPOSITION PERIOD			SCHEDOLE	C-1
			and the same of th		Total
		1		Unredeemed	Admissions
		Ma of Daid	Amount of Paid	Tickets	Revenue
		No. of Paid	Amount of Faid	rickets	Revenue
50 Cents-	Cash	6,332,533	\$3,166,266.50		\$3,166,266.50
50 Cents	Key Route, Adults	300,529	150,264.50	\$268.00	150,532.50
	San Francisco Day		87,971.00	*187.50	87,783.50
	San Francisco Day	175,942			46,160.00
	Opening Day Badges	92,281	46,140.50	19.50	
	P. 0.—1	44,333	22,166.50		22,166.50
	Single Admission R. T. 1	22,039	11,019.50	567.00	11,586.50
	D. A.—6	18,235	9,117.50	*269.00	8,848.50
	D. A.—2	13,773	6,886.50	407.50	7,294.00
	Fraternal Day Badges	1,377	688.50	*134.50	554.00
	Japanese Day Tickets	539	269.50		269.50
	S. F., Napa & Calistoga Rwy	482	241.00	3.50	244.50
	S. F., Napa & Canstoga Rwy			0.00	36.00
	Special Family Coupon.	72	36.00		
	Admission Day Emergency Badge	54	27.00	.59	27.50
		7,002,189	3,501,094.50	675.00	3,501,769.50
		. , -			
10.0	0.1	= 000	0.000.00		0.000.60
40 Cents-	-Cash	7,209	2,883.60	**************************************	2,883.60
	Family Coupon Books	1,034,142	413.656.80	524.00	414,180.80
	Special Family Coupon R. T. 5	23,103	9,241.20	2,738.80	11,980.00
	Special Single Admission	19,391	7,756.40	3.60	7,760.00
	St. Patrick's Day—Adults	16,502	6,600.80	†253.60	6,347.20
	Admission Day	6,250	2,500.00		2,500,00
	Exhibitors' Special	2,931	1,172.40	51.60	1,224.00
	Special Revenue Coupon R. T. 6.	1,965	786.00	*16.00	770.00
	Germanian A. 1. 0				302.80
	Concessionaires Admission	618	247.20	55.60	302.80
	The second secon				
		1,112,111	444,844.40	3,104.00	447,948.40
25 Conta	Cook	352,060	00 015 00		88,015.00
20 Cents	-Cash		88,015.00	*170 FO	
	Key Route Children	23,846	5,961.50	*178.50	5,783.00
	P. 0. —1	2,186	546.50		546.50
	Single Admission, Childs	300	75.00	28.50	103.50
	S. F., Napa & Calistoga Rwy	75	18.75		18.75
	Directors' Special—C. C.—5	20	5.00		5.00
		378,487	94,621.75	150.00	94,471.75
		010,101	04,021.10	100.00	01,111110
90 C	Or Devices D. Court	1 001	0=2.00	24.00	200 200
20 Cents-	-St. Patrick's Day-Child	1,861	372.20	24.60	396.80
	Manager Committee of the Committee of th				
15 Cents-	-Cash	199,749	29,962.35		29,962.35
	Special, Childs	1,160	174.00	3.30	177.30
	P. 0.—1	542	81.30		81.30
		012	01.00		
		204 484	00.045.05	0.00	00 000 05
		201,451	30,217.65	3.30	30,220.95
	The second secon				
10 Cents-	-Cash	74,709	7,470.90		7,470.90
10 00105	San Francisco Day—Child.			205.00	3,580.20
		32,843	3,284.30	295.90	
	P. 0.—1	98	9.80		9.80
	State of the Control				
		107,650	10,765.00	295.90	11,060.90
		101,000		200.00	11,000.00
			10,700.00		
			10,700.00		
5 Cents-	-Cash				12.237.10
5 Cents-	-Cash P. P.—1	244,742	12,237.10	•	12,237.10 2.15
5 Cents—	-Cash P. P.—1				12,237.10 2.15
5 Cents—	-Cash P. P.—1	244,742 43	12,237.10 2,15	•	2.15
5 Cents—	-Cash	244,742 43	12,237.10 2,15	•	2.15
5 Cents-	-Cash	244,742	12,237.10	·	
	P. P.—1	244,742 43 244,785	12,237.10 2,15 12,239.25	·	2.15
	P. P.—1eous—Closing Day Badges.	244,742 43 244,785 221,678	12,237.10 2,15 12,239.25 49,812.50	·	2.15 12,239.25 49,812.50
	eous—Closing Day Badges. Children's Season Books.	244,742 43 244,785 221,678 135,440	12,237.10 2,15 12,239.25 49,812.50 17,905.00	·	2.15 12,239.25 49,812.50 17,905.00
	P. P.—1eous—Closing Day Badges.	244,742 43 244,785 221,678	12,237.10 2,15 12,239.25 49,812.50		2.15 12,239.25 49,812.50 17,905.00 26,200.00
	eous—Closing Day Badges. Children's Season Books.	244,742 43 244,785 221,678 135,440	12,237.10 2,15 12,239.25 49,812.50 17,905.00		2.15 12,239.25 49,812.50 17,905.00
	eous—Closing Day Badges. Children's Season Books. Participants' Coupon Books.	244,742 43 244,785 221,678 135,440 126,430 57,028	12,237.10 2,15 12,239.25 49,812.50 17,905.00 26,200.00		2.15 12,239.25 49,812.50 17,905.00 26,200.00
	eous—Closing Day Badges. Children's Season Books. Participants' Coupon Books. Special Season Books.	244,742 43 244,785 221,678 135,440 126,430	12,237.10 2,15 12,239.25 49,812.50 17,905.00 26,200.00 17,760.00		2.15 12,239.25 49,812.50 17,905.00 26,200.00 17,760.00
	eous—Closing Day Badges. Children's Season Books. Participants' Coupon Books. Special Season Books.	244,742 43 244,785 221,678 135,440 126,430 57,028 10,188	12,237.10 2,15 12,239.25 49,812.50 17,905.00 26,200.00 17,760.00 10,188.00		2.15 12,239.25 49,812.50 17,905.00 26,200.00 17,760.00 10,188.00
	eous—Closing Day Badges. Children's Season Books. Participants' Coupon Books. Special Season Books.	244,742 43 244,785 221,678 135,440 126,430 57,028	12,237.10 2,15 12,239.25 49,812.50 17,905.00 26,200.00 17,760.00		2.15 12,239.25 49,812.50 17,905.00 26,200.00 17,760.00
	eous—Closing Day Badges. Children's Season Books. Participants' Coupon Books. Special Season Books. P. O.—1—Autos.	244,742 43 244,785 221,678 135,440 126,430 57,028 10,188	12,237.10 2,15 12,239.25 49,812.50 17,905.00 26,200.00 17,760.00 10,188.00 121,865.50		2.15 12,239.25 49,812.50 17,905.00 26,200.00 17,760.00 10,188.00 121,865.59
	P. P.—1. eous—Closing Day Badges. Children's Season Books. Participants' Coupon Books. Special Season Books. P. O.—1—Autos. General.	244,742 43 244,785 221,678 135,440 126,430 57,028 10,188 550,764 9,599,298	12,237.10 2,15 12,239.25 49,812.50 17,905.00 26,200.00 17,760.00 10,188.00 121,865.50 4,216.020.25		2.15 12,239.25 49,812.50 17,905.00 26,200.00 17,760.00 10,188.00 121,865.59 4,219,973.05
	eous—Closing Day Badges. Children's Season Books. Participants' Coupon Books. Special Season Books. P. O.—1—Autos.	244,742 43 244,785 221,678 135,440 126,430 57,028 10,188	12,237.10 2,15 12,239.25 49,812.50 17,905.00 26,200.00 17,760.00 10,188.00 121,865.50		2.15 12,239.25 49,812.50 17,905.00 26,200.00 17,760.00 10,188.00 121,865.59
	P. P.—1. eous—Closing Day Badges. Children's Season Books. Participants' Coupon Books. Special Season Books. P. O.—1—Autos. General. Season Book Sales.	244,742 43 244,785 221,678 135,440 126,430 57,028 10,188 550,764 9,599,298 3,527,805	12,237.10 2,15 12,239.25 49,812.50 17,905.00 26,200.00 17,760.00 10,188.00 121,865.50 4,216.020.25 495,550.00	3,952.80	2.15 12,239.25 49,812.50 17,905.00 26,200.00 17,760.00 10,188.00 121,865.59 4,219,973.05 495,550.00
	P. P.—1. eous—Closing Day Badges. Children's Season Books. Participants' Coupon Books. Special Season Books. P. O.—1—Autos. General.	244,742 43 244,785 221,678 135,440 126,430 57,028 10,188 550,764 9,599,298	12,237.10 2,15 12,239.25 49,812.50 17,905.00 26,200.00 17,760.00 10,188.00 121,865.50 4,216.020.25		2.15 12,239.25 49,812.50 17,905.00 26,200.00 17,760.00 10,188.00 121,865.59 4,219,973.05
	P. P.—1. eous—Closing Day Badges. Children's Season Books. Participants' Coupon Books. Special Season Books. P. O.—1—Autos. General. Season Book Sales.	244,742 43 244,785 221,678 135,440 126,430 57,028 10,188 550,764 9,599,298 3,527,805	12,237.10 2,15 12,239.25 49,812.50 17,905.00 26,200.00 17,760.00 10,188.00 121,865.50 4,216.020.25 495,550.00	3,952.80	2.15 12,239.25 49,812.50 17,905.00 26,200.00 17,760.00 10,188.00 121,865.59 4,219,973.05 495,550.00

^{*}Due to error in classification of tickets redeemed. $\dagger \mathrm{Due}$ to apparent counterfeiting of tickets issued.

RECAPITULATION OF CONCESSION REVENUE (By Rates)

EXPOSITION PERIOD

SCHEDULE C-2

	Gross Receipts of Concessionaires	Exposition Percentage
Concessions paying to the Exposition 5% of Gross Receipts	\$33,162.74	\$1,658.14
u u u u 73% u u	313.62	23.53
" " " " " " " " " " " " " " " " " " "	679,016.52	67,901.97
	468,709.58	58,588.68
" " " " " " " " " " " " " " " " " " "	1,299,329.36	194,900.13
" " " " " " " " " " " " " " " " " " "	483,732.17	84,653.00
	1,684,507.24	336,901.39
u u u u 25% u u u	1,987,855.70	496,962.56
" " " " " " " " " " " " " " " " " " "	36,165.90	10,849.83
u u u u 33½% u u u	133,448.80	44,482.73
и и и и 35% и и и	12,191.85	4,267.14
" " " 40% " " " " " " " " " " " " " " " " " " "	34,057.75	13,623.12
u u u u 47½% u u u	225.80	107.25
50%	19,979.70	9,989.77
u u u u u 5507 u u u	4,599.00	2,529.45
100%	466.70	466.70
Concessions paying to the Exposition an agreed price upon quantities sold—Gross Money Sales of		
Concessions determined	9,227.10	860.52
Concessions paying to the Exposition an agreed price upon quantities sold-Gross Money Sales of		4 4 0 0 7 0
Concessions not determined		4,120.56
Gross Revenue of Concession upon which the Exposition waived its percentage	367,421.61	
Gross Revenue of Concessions upon which the Exposition deferred collection of its percentage and	1177 HOWEN TO BE	
which deferred collections were not made	116,147.86	
Gross Revenue of Concessions upon which the Exposition deferred collection of its percentage by		
eharge to the Combined Amusement Company, and which were not collected	89,954.15	
Gross Revenue of Concessions upon which the Exposition eredited its percentage to Miller Bros.		
101 Raneh Joint Account	16,033.60	
Gross Revenue of Concessions upon which the Exposition credited its percentage to V. Cardashian.	1,908.25	
Gress Revenue of Concessions upon which the Exposition claimed no percentage	18,567.45	
Total Recorded Gross Receipts and Percentages as per Details following:	\$7,497,022.45	\$1,332,886.47
Total Recorded Gross Receipts and Percentages as per Details following:	⊕7,497,022.49	\$1,002,000.11
Bonus Payments of Concessions operating on Percentage Basis \$287,026.43	•	
Bonus Payments of Concessions which failed to operate 25,517.50		\$312,543.93
Payments by Concessions operating on Flat Rate Basis		184,901.27
- 23 months by Commission operating on 2 to 2 months and 2 months are 1 months and 1 months are		
TOTAL CONCESSION REVENUE		\$1,830,331.67
		-

ANALYSIS OF STATEMENT C-Continued

CONCESSION LOSSES

Co

EXPOSITION PERIOD			SCHEDULE	C-ZA
Loops	Detail Expenses		Gross Expense and Income	Net Res \$258,249
ION LOSSES				A PER
SS			\$265,927.43	
Amalgamated Concession Co	\$9,408.30			
American Oriental Concession Co	1,876.07			
Australasian Village	51.71			
Austrian Concession Co	879.78 66.10			
Brewster, G. O	2,947.14			
Cardinell Vincent Co.	5,814.72			
Cardinell Vincent Co	18,459.68			
Chinese Village & Pagoda Co	12,458.83			
Combined Amusement Co	30,651.71			
Cushion Seat Renting Co	500.00		*	
Exposition Feature Players	475.14			
Exposition Players Corporation	1,200.00			
Exposition Wheel Chair Corporation	44.95			
Fay G. & Basca M	471.69			
Fine Arts Press	$\frac{.10}{26.50}$			
Fowler, R. G International Child Life Exhibit Co	2,000.00			
Jabour, George	607.47			
Janik, A.	35.35			
Japan Beautiful.	4,978.96			
Kelly, J. F.	72.25			
Leavitt, H. L.	10.07			
Levin, E. J.	1,282.39			
London to South Pole Co	454.38			
Marine Gardens & Cafe	4,765.70			
Mysterious Orient	14,347.98			
Prudential Art Co	41.23			
Ranch, 101	51,032.28			
Russian Ballet	3,432.62			
Schmidt & Rhodes	$226.19 \\ 2.10$		* * * * * * * * * * * * * * * * * * * *	
Shell Company.	16,176.17			
Shepard Manufacturing Co.	290.72			
Streets of Seville.	45.92			
Toyland Company	73,386.08			
Western Sanitary Co.	4,296.20			
World's Wars	2,933.73		M	
Young, James W	15.29			
Zone Cafe & Restaurant Co	161.93			
dits			7,678.00	
		@# 000 00		
Package Fruit Exchange, Cash Bond		\$1,302.33		
Concessionaires Combination Tickets		33.80		
Anderson, G. M. and Lewis A. W. Mahomet Amusement Co., Cash Bond		1,514.32		
Marine Gardens & Cafe Co., Cash Bond		1,508.42		
Official Fair Coin Co., Cash Bond		299.32		
Pango-Pango Co., Cash Bond	• • • • • • • • • • • • • • • • • • • •	749.07		
Sherman Rose Co., Cash Bond		761.88		
Vienna Coffee Restaurant, Cash Bond		1,508.84		*
A STATE OF THE REAL PROPERTY AND ADDRESS OF THE PARTY AND ADDRESS OF TH				

ANALYSIS OF STATEMENT C-Continued

RECAPITULATION OF CONCESSIONS REVENUE (By Classes of Concessions)

EXPOSITION PERIOD

SCHEDULE C-2/1

					and the same of th			
			Gross	Exposition			Tota	Concessions
The state of the s	Sehedu	le	Receipts	Percentage	Bonus	Flat Rate		Revenue
Exhibit Palace Sales Privilege	C-2/1	3.5%	\$263,812.86	\$41,338.71	\$1,000.00	\$84,545.85	6.9%	\$126,884.56
Misc. Sales Privileges	C-2/2	14.4%	1,075,398.30	213,130.24	112,343.00	43,119.66	20.1%	368,592.90
Restaurants & Lunch Rms	C-2/3	35.0%	2,624,271.35	422,936.12	42,550.00	18,687.50	26.5%	484,173.62
Shows and Spectacles	C-2/4	19.5%	1,459,995.49	280,075.42	87,311.76	6,861.61	20.5%	374,248.79
Rides and Amusements	C-2/5	11.2%	838,400.35	181,740.44	49,939.17	3,918.70	12.9%	235,598,31
Transportation Privileges	C-2/6	6.2%	465,580.88	121,638.21	10,200.00	5,000.00	7.5%	136,838.21
Miscellaneous	C-2/7	1.2%	93,494.54	23,116.92	9,200.00	22,767.95	3.0%	55,084.87
Inside Inn	C-2/8	9.0%	676,068.68	48,910.41			2.6%	48,910.41
TOTAL		100.0% \$	7,497,022.45*	\$1,332,886.47	\$312,543.93	\$184,901.27	100.0%	\$1,830,331.67

^{*}This amount represents only the Gross Receipts of Concessions which could be determined by the Exposition Company and, as it excludes the Gross Receipts of practically all Concessions operated on a flat rate basis, it does not represent the total Gross Receipts of all Concessions.

EXHIBIT PALACE SALES PRIVILEGES

EXPOSITION PERIOD						SCHEDU	LE C-2/1	
	Conc.		Gross F on Pere		Exposition		Flat	Total Concession
Concessionaire Concession	No. I	Rate	Ba		Percentage	Bonuses	Rates	Revenue
Miss Margaret Clayes. Clayes Oriental Ap. Arts. 5 David Richter Fountain Pens							\$1,000.00 11,000.00	\$1,000.00 11,000.00
Rastall Mfg Co Rose & Flower Bead Nov. 9							3.000.00	3,000.00
State Assn. Badge Co State Association Badge	08 2	25%		\$1,237.20		\$300.00	*******	609.32
Ralph P. Stevens State Designation Badges S Pacific Coast S. S. Co. Alaska Indian Goods 12		25%		63.75	15.93		50.00	50.00 1 5 .93
Baldwin Jewelry Co Silver Articles & Jewelry. 13	36-7 1	0% 8	\$4,577.25	15,328.21	3,046.30		2,000.00	5,016.30
	12	25%	793.15					
	2	5%	9,957.81					
Louis & Robt. Samish Samish' Ceramic Art 14		25%		99.50				24.89
W. F. Connell Arch Supports 14 J. J. Pfister Kntg. Co. Sales Privilege 14		25%		372.00	93.00		1,000.00	93.00
Miss Norman McLaren. Pan-Pacific. Cook Book 15	52 1	15%	771.00	1,485.00			1,000.00	294.15
		25%	714.00					
Hawaiian Pineapple Packers Assn., Sales Privilege. 15	53-153 A						2,000.00	2,000.00
H. M. Heineman & Sons Men's Neckwear16	61						1,000.00	1,000.00
Gem Ear Phone Co Gem Ear Phone	64 .	0507		912.50	228.11	400.00	500.00	500.00 678.11
Geo. O. Brewster The Telesign	71 2	20%		330.50		100.00	30.00	66.10
G. E. Troeger Mfg. Co. Arch Supports	76 2	25% 20% 25%		2,187.30			50.00	596.85
Missouri State Comm. Missouri Souvenirs	11	10% 10%		538.45 2,151.45			100.00	$\frac{153.86}{215.16}$
E. N. Sewell Sewell Art Photos 18	80						50.00	50.00
Paul Elder & Co Books & Publications 18							750.00 2,500.00	750.00 2,500.00
Jos. Barbisch Swiss Mach. & Hand Emb. 19 Wizard Foot Appl. Co. Wizard Foot Appliance 19	92	25% 25% 25%		1,758.12			2,000.00	439.53
Potato Chip Co Potato Chips	94	25%		7,312.75				1,828.18
Lady Betty, Inc Marmalades	96 2 98_a	25%		954.75			750.00	238.66 750.00
Wm. S. Russell, Poultry & Live Stock Publications . 19	99 .						100.00	100.00
Fong Wing and M. G. Fong, Chinese Foods	00 4						1,500.00 800.00	1,500.00
Rosen Toilet Co Toilet Articles	07 :	25%		3,612.85	903.21			903.21
Alaska Garnet & Ming. & Mfg. Co., Alaska Garnets.2	11	25%		340.26	85.09		300.00	385.09
August II. Craft Pan Horn Saered Nut Svn.2 W. E. Benbow Glove Clnr & Silver Polish.2	12 213_213 A						800.00 1,030.00	800.00 1,030.00
Amer. Biscuit Co Sales Privilege	215	15%		5,671.70	850.80			850.80
Walter M. Lowney Co., Lowney's Choc. & Cocoa, 2 Paul Rieger & Co., Perfumes,, 2	216	25% 25% 25%		9,696.15 247.45				2,423.84 61.87
Vermilax Co Dog Remedies 2	20	25%		469.75				117.44
Standard Oil Co Sales Privilege	24 (F)Sp	ecial		44.10				1,505.54 11.02
Friction Trans. Pat. Co. Friction Trans. Patterns 2 Ridgeway's, Inc Sales Privilege	26	25%		44.10			1,000.00	1,000.00
Master Mind Pub. Co., Publications2	28						300.00	300.00
Toulouse & Delarieux. Fruit Cider	29	15%	9,190.20 2.50	9,192.70				1,378.71
		0/0	2.00					
D. J. Quicione		25%		212.00			450.00 150.00	503.91 150.00
D. J. Quicione Furs 2 S. A. Heppe Candy Butcher Shop 2	36						3,000.00	3,000.00
S. A. Heppe	38	25%		1,835.20	458.80		1,000.00	1,458.80
Washauer Bros. & Blau Knitted Neckwear	39 : 41	20%		300.00			86S.00 1,500.00	928.00 1,500.00
Willard E. Warden Art Photographs2							500.00	500.00
A. C. Gilmour Dromedary Food Prod2	46	25% 2½%		12.30 $7.952.75$				$\frac{3.07}{994.12}$
John Fisher Spanish Goods 2. Rostenhoff & Avigdor Spanish Perfumery 2.	51	4270		1,902.10			600.00	600.00
	100							
		P /						

EXHIBIT PALACE SALES PRIVILEGES

EXPOSITION PERIOD

SCHEDULE C-2/1—Cont'd.

	Conc.		Gross F		Exposition		Flat	Total Concession
Concessionaire Concession	No.	Rate			Percentage	Bonuses	Rates	Revenue
Myrtlewood Nov. Co Oregon Wood Novelties	.252						\$1,100.00	\$1,100.00
Conway, Conway & Connett, Conway's Plasters.	.259	25%		563.45	140.83		500.00	140.83 500.00
Daisy E. Erb Handicraft Shop Fearn Sisters Silk Novelties							800.00	800.00
Providence Chamber of							1 500 00	1 500 00
Commerce		25%		908.20			1,500.00	1,500.00 227.04
Col. Graphaphone Co. Souvenir Records		25%		39.00	9.75			9.75
Pietra Cattadori Lace and Lace Products Russell Brownell Booklet, "Indian Baskets							1,000.00 25.00	1,000.00 25.00
Cal. Cotton Mills Towels and Tablecloths	.280						300.00	300.00
Shiffler, Brown & Brabec Co., Pinless Clothes Line	.282						400.00 500.00	400.00 500.00
McCormick & Co Teas, Spices, Etc Arthur Cahill Ivory Novelties							4,500.00	4,500.00
Singer Sewing Machines Sales Privilege	.285	****					500.00	500.00
J. F. Kelly Flowers and Plants Mrs. A. G. Fromberg Spanish Novelties		25%		562.35	140.56		850.00	140.56 850.00
G. Fantoni Swiss Sec. Sales Privilege	.292						750.00	750.00
Jos. Amar & Co Spanish Sec. Sales Priv Phil Schuman Old California Coins		12½%		22.80	2.85		850.00 2,900.00	852.85 2,900.00
A. H. Ricketts Rickett's Manual of							_,000,00	
A. HondLuxemburg Exhibit		10%		110.00			1,200.00	11.00 1,200.00
F. C. Leander Spanish Sec. Sales Priv		$12\frac{1}{2}\%$		53.05	6.63			6.63
V. Moran & Co Spanish Sec. Sales Priv	. 301	$12\frac{1}{2}\%$		2,410.9	0 301.36		500.00	801.36
Balkan States Imp. & Trading Co Balkan States Sales Priv.	302	$12\frac{1}{2}\%$		1,002.00	125.24			125.24
J. A. Naify Turkish Sec. Sales Priv		(E)None		388.70				
Ativeh Bros. Turkish Sec. Sales Priv. H. J. Farah Turkish Sec. Sales Priv.		(E) None $12\frac{1}{2}\%$	6.85	1,154.70 153.15	.86	150.00		150.86
		(E)None						
D. Benzaria & Co Turkish Sec. Sales Priv	.306	$12\frac{1}{2}\%$	1.40	170.80	.16			.16
	1300	(E)None						
II. Kaufer Austrian Sec. Sales Priv	307	12½%		1,333.10	166.63			166,63
Royal Hungarian Jewel-	ALL THE							
ry & Embroidery Co. Austrian Sec. Sales Priv. Joseph Thyban Austrian Sec. Sales Priv.		$12\frac{1}{2}\%$ $12\frac{1}{2}\%$		3,476.55 $4,821.60$			100.00	534.60 602.69
Wurzel & Co Austrian Sec. Sales Priv.		$12\frac{1}{2}\%$ $12\frac{1}{2}\%$ $12\frac{1}{2}\%$		2,065.90				258.25
Janik & Skornpinski Austrian Sec. Sales Priv.		$12\frac{1}{2}\%$		1,071.20				133.86 402.21
Edmond Moster Mfg. Co. Austrian Sec. Sales Priv. Schmidt & Co Austrian Sec. Sales Priv.		$12\frac{1}{2}\%$ $12\frac{1}{2}\%$ $12\frac{1}{2}\%$		3,217.55 $4,235.90$				529.52
Gebruder Jager Austrian Sec. Sales Priv.	. 314	121%		2,976.60	372.09			$\frac{372.09}{265.00}$
W. Reichardt & Co Austrian Sec. Sales Priv. Berner Wood Carving	.315	$12\frac{1}{2}\%$		2,119.75	265.00			200.00
Association Swiss Sec. Sales Priv		121%		4,597.90				574.80 48.50
B. Frankel Swiss Sec. Sales Priv. Swiss Novelty Co. Swiss Sec. Sales Priv. Swiss Sec. Sales		$12\frac{1}{2}\%$ $12\frac{1}{2}\%$		387.95 4,048.00				505.99
Cecile Sail & Others Swiss Sec. Sales Priv		$12\frac{1}{2}\%$		2,272.70				284.13
Baseler Elphenbein Fabric Swiss Sec. Sales Priv	320	$12\frac{1}{2}\%$		1,868.50	233.56			233.56
A. Scharry Swiss Sec. Sales Priv	.321-22	25%		887.00				221.74
Eiler's Music Co Dancing Doll		250%		2,598.08	649.53		200.00	$200.00 \\ 649.53$
L. Bonan & Co German Sec. Sales Priv.	.331	$12\frac{1}{2}\%$		9,134.35	1,141.82		242.85	1,384.67
B. Nunneman German Sec. Sales Priv. O. Greenwald German Sec. Sales Priv.		$12\frac{1}{2}\%$		749.30 $1,715.54$	93.65 214.40		750.00	843.65 214.40
Theodor Veek German Sec. Sales Priv.		$\begin{array}{c} 25\% \\ 25\% \\ 12\frac{1}{2}\% \\ 12\frac{1}{2}\% \\ 12\frac{1}{2}\% \\ 12\frac{1}{2}\% \\ 12\frac{1}{2}\% \\ 12\frac{1}{2}\% \end{array}$		3,297.40	412.19	150.00		562.19
	.335	$12\frac{1}{2}\%$		3,074.15	384.29		450.00	384.29 450.00
E. E. Sheridan German Sec. Sales Priv. Gustav Veerk & Others . German Sec. Sales Priv.		$12\frac{1}{2}\%$		3,826.65	478.32		300.00	778.32
F. A. Henkel's Twin WksCutlery		$12\frac{1}{2}\%$		4,028.65	503.66			503.66
Wm. A. Fine, Jr Exposition Guides	340						80.00	80.00
John & Esther Ezra Spanish Sec. Sales Priv.		$12\frac{1}{2}\% \\ 12\frac{1}{2}\%$	20	1,506.95	188.36		75.00	263.36 .02
Archie Lefevre Turkish Sec. Sales Priv	01 0	(E) None	.20 49.15	49.35	.02			
I O Unham Incomintion Dealer	247	-		121 00	26.20			26.20
Wm. Arup Danish Sec. Sales Priv		20%		131.00	20.20		3,000.00	3,000.00
Wm. Fisher Guatemala Sec. Sales Pri	v.349	$\begin{array}{c} 12\frac{1}{2}\% \\ 12\frac{1}{2}\% \\ \end{array}$		22,617.70				2,827.22
John Fisher Spanish Cane Shops Snails and Scones Snails and				127.25	15.90		1,500.00	15.90 1,500.00
C. E. Streckwald German Sec. Sales Priv.	.354	$\begin{array}{c} 12\frac{1}{2}\% \\ 12\frac{1}{2}\% \end{array}$		2,968.20				371.02
Miss H. Synfy Austrian Sec. Sales Priv. Mrs. W. L. Howard Art Souven'rs		15%		6.15 438.55	65.81			65.81
Orona Mfg. Co "Orona" Cleaner							300.00	300.00

ANALYSIS OF STATEMENT C-Continued

EXHIBIT PALACE SALES PRIVILEGES

EXPOSITI	ON PERIOD						SCHEDU	LE C-2/10	Cont'd.
		C		Gross F		T)		-	Total
Concessionaire	Concession	Conc.	Rate		centage isis	Exposition Percentage	Bonuses	Flat Rates	Concession Revenue
	Swiss Section Sales Priv.		121%		4,345.40	543.19	Donuses	nates	543.19
	Austrian Sec. Sales Priv.		$12\frac{1}{2}\%$		1,332.70	166.61			166.61
	Jello & Ice Cream Powd Netherlands S. Sales Priv							750.00 750.00	750.00
	Russian Sec. Sales Priv		121%		5,904.65	738.10		800.00	750.00 1,538.10
Cawston Ostrich Farm.	Cawston Ostrich Farm	200							
Percy Marks	Sales Privilege	.309						150.00 800.00	150.00 800.00
Balkan States Imp. &								000.00	000,00
Trieste Tortoise Shell	Balkan States Sales Priv.	.373-74						2,400.00	2,400.00
& Coral Co	Sales Privilege	.375	121%		3,613.35	451.67			451.67
Oscar Moser	Austrian Sec. Sales Priv.	. 376	$12\frac{1}{2}\%$		6,822.15	852.82		250.00	1,102.82
M. N. Lee	Silhouette Work New Way Massage Vibtr.	377	25%		389.00	97.25		780.00	780.00 97.25
Jaussopoff & Bro	Russian Sec. Sales Priv	.380						750.00	750.00
	Italian Sec. Sales Priv		$12\frac{1}{2}\%$ $12\frac{1}{2}\%$ $12\frac{1}{2}\%$ $12\frac{1}{2}\%$ $12\frac{1}{2}\%$ $12\frac{1}{2}\%$ $12\frac{1}{2}\%$ $12\frac{1}{2}\%$		2,711.00	338.87			338.87
	Italian Sec. Sales Priv Italian Sec. Sales Priv		12100		3,222.75 3,307.40	402.85 413.42			402.85 413.42
F. G. Cantagalli	Italian Sec. Sales Priv	.390	$12\frac{1}{2}\%$		3.25	.41			.41
Ercola Graziosi	Italian Sec. Sales Priv Italian Sec. Sales Priv	.391	121%		421.85	52.74		400.00	452.74
	Italian Sec. Sales Priv		1210/0		6,928.35 27.00	866.06 3.38			866.06 3.38
	Morocco See. Sales Priv.		145/0		221.30	27.66		500.00	527.66
	Tonka Perfume Stand Austrian Sec. Sales Priv.		12107		1,470.60	183.80			183.80
A. H. Cohn	Milk Can Opener	.400	12½%		60.45	7.56		70.00	7.56 70.00
Gantner & Mattern	Knitted Goods	.401						600.00	600.00
Rosenthal Bros	Pearls Engravinga	.402				*		1,000.00	1,000.00
Leon Nordman	Swiss Sec. Sales Priv.	405	121%		924.20	115.54		125.00	125.00 115.54
Fine Arts Press	DeLuxe Catalog Fine Arts	3 406	10%	1,064.50	8,577.34	1,609.02			1,609.02
			20%	7,512.84					
Carlotta Scarlotti	Italian Sec. Sales Priv	.407	$12\frac{1}{2}\%$		\$5,322.65	\$665.35			\$665.35
Japanese Exposition	Wand David To D	400	10104			45.50			
R. Caloni & Co	Hand Book, Japanese Ex. Italian Sec. Sales Priv	410	$12\frac{1}{2}\%$ $12\frac{1}{2}\%$		145.00 574.60	17.78 71.86	,		17.78 71.86
P. Cattadori	Italian Sec. Sales Priv	.411	121%		640.85	80.12			80.12
J. Hansnia & Co	Novelties	.415-415A	25%		640.90	160.22		350.00	510.22
Hanalf & Hasimnan	Yosemite Views	417						200.00 750.00	200.00 750.00
F. J. Bhumjara	Indian Sec. Sales Priv	.424						1,500.00	1,500.00
Chiurazzi & Melillo	Italian Sec. Sales Priv Jewelry	.425	121%		2,704.00	338.03		1,000,00	338.03
Mose Levi	Italian Sec. Sales Priv.	429	25%		1,081.10	270.27		1,000.00 500.00	1,000.00 770.27
Rosenblatt Co	Sales Privilege	432					,	250.00	250.00
Curtiss Book Co	Books, Magazines, Etc Grass Baskets	.434						100.00	100.00
L. R. Markell	Moccasins	.435A						100.00	100.00
J. Plechaty	Fancy Leather Goods	. 436	121%		2,148.40	268.40			268.40
J. Chiurazzi	Wire Work Italian Sec. Salea Priv	.438 .439						350.00 350.00	350.00 350.00
Max Gainsberg	Symplophone	.443						100.00	100.00
Salik & Kartoghian	Austrian Sec. Sales Priv.	.444-444A	$12\frac{1}{2}\%$		774.10	96.77		100.00	196.77
John Fisher	Jewelry	.445 .446-446B	121%		334.90	41.84		625.00 50.00	625.00 91.84
Mrs. Sara E. Posey	Art Craft & Hand Work.	.447						150.00	150.00
W. E. Benbow	Silver Polish	.448	121%	7,552.65	8 100 10	1 055 27		600.00	600.00
Milza Ati Kuli Kalih	reisian see. sales friv	.402	20%	556.45	8,109.10	1,055.37			1,055.37
Lyona California Glace	Cl Th. 's								000.00
Fruit Co	Glace Fruita Italian Sec. Sales Priv		121%		2,898.20	362.28		300.00	300.00 362.28
	German Sec. Sales Priv.		121%		371.75	46.50			46.50
	German Sec. Sales Priv.		$12\frac{1}{2}\%$ $12\frac{1}{2}\%$ $12\frac{1}{2}\%$		1,099.25	137.42		50.00	187.42
A. C. Bosselman & Co.	Italian Sec. Sales Priv Pearl Souvenirs	.457	122/0		3,204.60	400.58		200.00	400.58 200.00
A. Cappini	Italian Sec. Salea Priv	.460	121%		1,727.85	215.99			215.99
	World's Fair Recipe Book Rose of Jerico							250.00	250.00 150.00
	German Sec. Salea Priv.							150.00	100.00
Robert Nicolai	Flowers, Plants, Etc	.476						250.00	250.00
	German Sec. Salea Priv. Austrian Sec. Salea Priv.		$12\frac{1}{2}\%$ $12\frac{1}{2}\%$		408.80 1,827.51	51.11 228.45			51.11 228.45
	Patented Lock		25%		12.50	3.12			3.12
Paul Elder Co	Publications on Expo	. 494	25% 15%		269.25	40.39			40.39
	China and Glassware Publications on Expo		15%		17.00	2.55		225.00	$225.00 \\ 2.55$
G. Leroy & Co	Imitation Pearls	.499	121%		1,214.00	151.75			151.75
John Howell	Book Shop	.500	15% 58		68.10	10.23			10.23
TO A STATE OF THE PARTY OF THE		F-1 747	98	3.77	TOTAL ST	H SI	The State		TO THE

EXHIBIT PALACE SALES PRIVILEGES

EXPOSITION PERIOD

SCHEDULE C-2/1-Cont'd.

Concessionaire Concession	Conc. No.	Rate	on Pe	Receipts rcentage lasis	Exposition Percentage		Flat Rates	Total Concession Revenue
Miss L. Brigham Instructions in Making	WO.	2004						
Box Furniture		20%		150.00	30.00			30.00
North Bend Mfg. Co Myrtlewood Novelties	508	15%		197.45	29.66			29,66
Madame Elsa Baille Purses & Hand Bags	508							50.00
Mrs. E. Imkaus Book—"Golden Poppy"	515	15%		81.00	12.15			12.15
Indexa Company Finger Tooth Brush							50.00	50.00
J. Van der Steen British Sec. Sales Priv							500.00	500.00
N. Y. State Comm New York State Comm.								
"Big Cheese"							250.00	250.00
TOTAL				\$263,812.86	\$41,338.71	\$1,000.00	\$84,545.85	\$126,884.56

N/TTC/	TOTAL T	A BITTO	TTC CAT	TO DI	ATTITUTE TO THE	
IVITSU		ANEU	US SAI	LES PE	RIVILEGES	

EXPOSITION PERIOD					LOLO	SCHEDU	LE C-2/2	
	77120		Gross	Receipts				Total
	Conc.	D.4.		centage	Exposition	D	Flat	Concession
Concessionaire Concession David Monasch Taft Ground Brkng Spade.	No.	Rate 20%		asis \$854.44	Percentage \$170.89	Bonuses \$500.00	Rates	Revenue \$670.89
Pan. CanalExhibit Co Rental of Opera Glasses,	•	20 /0	• • • • • •	\$004.TI	Ф170.05	φυσυ.σσ		Ф010.03
Panama Canal	5	25%		191.75	47.94			47.94
Pan. Canal Exhibit Co Panamaian Coins	6	25%		882.35	220.55		1,600.00	1,820.55
Orange Blossom, Inc Orange Blossom Candies	0.00		01 190 00	#0 FF0 00	10 504 40	0.000.00	000.00	00 500 50
and Candy Wheels	9-9B 94-100	$\frac{15\%}{25\%}$	61,138.20 17,414.88	78,553.08		6,300.00	938.36	20,762.78
Comm & Marchall Souvenir Casa	12	20%	17,414.00	41.00	0.00	F00.00		#00 on
Camm & Marshall Souvenir Case Official Souv. Watch Co. Souv. Watches & Jewelry.		5%	763.24	41.00 94,885.40		500.00	*********	508.20 $21,485.52$
omena court tracer con court traceros a conong.	101	10%	25,376.05		10,100.02			21,100.02
		$12\frac{1}{2}\%$	34,213.96					
		25%	34,532.15					
Willard Wood Souvenir Pens	25	20% 20%	00	55.00		500.00		511.00
Amalgamated Conc.Co. Popcorn and Peanuts	31	20%	29,775.00	61,824.25				28,302.15
		25% 30%	4,752.50 27,296.75		* * * * * * * * * *			
C. E. Trezona Popcorn and Peanuts	31 V	00 70					200.00	200.00
	32	20%		18,063.50	3,612.69	5,000.00	7,500.00	16,112.69
	33	/0				250.00		250.00
	36	1111					7,750.00	7,750.00
G. Albert Wahlgren World's Fair Publications.		25%		148,763.03	37,190.67	7,500.00		44,690.67
	38E					• • • • • •	250.00	250.00
Harris, Rockridge & Souvenir Trees and Seeds Grant (Cancelled)	39					1,600.00		1,600.00
Mark Leichter Pan Souvenir		15%	3,331.60	6,173.35	1,243.52	2,000.00	150.00	3,393.52
		25%	2,841.75					
Calwa Distributing Co Calwa Grape Juice								
(Cancelled)		::::	00.000.05			2,480.00		2,480.00
Am. Oriental Conc. Co Soft Drinks	48	15%	89,683.85	90,783.85	13,727.61			25,627.61
	40	25%	1,100.00	4 700 00	0.700.47			2 700 47
American Chicle Co Chewing Gum	49	55%	•••••	4,599.00	2,529.45			2,529.45
meled Jewelry	55	10%		2,137.30	213.73	2,500.00		2,713.73
Cardinell-Vincent Co Official Post Cards		20%		44,896.73	8,979.33	1,000.00		9,979.33
	65	20% $17\frac{1}{2}\%$ 20%		61,244.85	10,717.74	2,500.00		13,217.74
Calif. Curio Co California Souvenirs	70	20%	4,126.60	5,247.00	825.37	1,800.00	50.00	2,675.37
Dian Dian Company Dia			e 1,120.40					
Robt. A. Reid Official View Books	79	5%	32,397.00	94,926.10	14,125.67	2.000.00	3,300.00	19,425.67
Chas A MaCana Tibanta Ball Comments	04	20%	62,529.10				4.000.00	4 000 00
Chas. A. McCann Liberty Bell Souvenir Mfr. Novelty Co Novelties							4,800.00 2,700.00	4,800.00 2,700.00
	86B						2,500.00	2,500.00
Levenson Co Brooms and Brushes	92	10%	3,375.90	3,938.90	478.36		25.00	503.36
		25%	563.00					
John H. Spahn Co Welch's Grape Juice		25% $7\frac{1}{2}\%$ $17\frac{1}{2}\%$		16,137.25	4,034.25	4,000.00		8,034.25
H. L. Judell & Co Smoke Shop10	01	7 170	313.62	51,380.97	8,960.30	1,500.00		10,460.30
G. 1 T. G. G. 1 T. 100 100 t	400	1/2/0	51,067.35	7 000 05				
Candy Kiss Co Candy Kisses 103-103A- Prudential Art Co Pennants & Toy Baloons 1		25% 10%	169.92	1,293.05	323.21	1,000.00	800.00	2,123.21
11 ddendar Art Co 1 eddants & Toy Baloons. 1	00	25%	24,344.47	24,514.39	6,103.07	4,250.00	1,115.00	11,468.07
Drew & Matthews Matches	06	25%	207.52	433.32	159.14	250.00		409.14
The state of the s		471%	225.80	100.02	100.14	200.00		403.14
Calif. Curio Co Precious and Semi-Preci-		2,0		141				
ous Stones10							500.00	500.00
G. H. Hellman, Trustee Candy Floss	08A	20%	2,596.95	5,873.65	1,502.40	1,100.00		2,602.40
TV NA TING A		30%	3,276.70					
H. M. Edlin, Inc Edlin's Creamery1	14	15%	18,444.30	24,036.75	4,411.41			9,094.44
*Flat note of \$500.00turnedin- to the foot the	J. 15-	30%	5,592.45					
The lot works of \$5000 100 motumed owners to the fact the	4		11	4			11. 001	1 . 10.1

^{*}Flat rate of \$500.00 returned owing to the fact that an equal amount was collected upon percentage basis after date of October 16th.

MISCELLANEOUS SALES PRIVILEGES

EXPOSITION		SCHEDULE C-2/2—Cont'd					Cont'd.	
Commission	Cone		on Per	Receipts centage	Exposition		Flat	Total Concession
Concessionaire Nippon Kyosan Kaisha,		Rate		asis	Percentage	Bonuses	Rates	Revenue
Ine	Japan Beautiful117	20% 25%	25,999.80 33.00	26,032.80		15,093.00		20,301.17
Nippon Kyosan Kaisha,	Mystic Cave117S	,0					50.00	±0.00
J. Rupert Foster Collins-McCarthy	Certificate of Visitation118	25%		1,150.00	287.50	700.00	50.00	50.00 987.50
	Valdora Sweets	25% 10%	10,400.54	7,569.30 66,091.69	1,892.31 9,393.58	2,000.00 5,000.00		3,892.31 14,393.58
	Man a district	15%	55,691.15	• • • • • • • • • • • • • • • • • • • •			• • • • • • • • • • • • • • • • • • • •	
	Souvenir Pocket Knife122 News Stands, Stationery126	25%		269.55	67.38	2,509,00	37.50 500.00	37.50 3,037.38
Nat. Pure Water Co	Pure Water132	25%		2,817.60	704.35	3,000.00		3,704.35
	Official Poster Stamps134 Official Letter Folder138	10% 15%		209.08 115.00	20.91 17.25			20.91 17.25
	Sales Privilege	20%		561.00	112.20		2,500.00	2,500.00 112.20
	Official Photographer 191	20%	55,761.05	83,915.55	22,414.00			22,414.00
		40%	28,154.50					
	Mello Wafers208-323-324 Venetian Glass Palace209	$\frac{25\%}{25\%}$		9,417.00 616.85				2,354.11 154.19
	Apple Cider237 Hawaiian Novelty Store242	15%	38.25	2,354.75 41.30	353.25		1,000.00	353.25 1,011.07
Johan Rumatac.	Hawanan Hoveley Store. 242	25% 50%	3.05				1,000.00	
Ezra Meeker	"Pioneer Life" Post Cards.253						100,00	100.00
Gt. Northern Ry. Co	"Indian Life" Cards and Booklets						200.00	200.00
	Post Cards	25% 20%		619.30 216.00				154.81 43.20
American Chiele Co	Sheet Music	20%		138.60	27.72		200.00	27.72
A. M. Robertson	Oregon Souvenirs300 Robertson's California			• • • • • • • •			200.00	200.00
E. J. Levin and G. W.	Publications326		* * * * * *				750.00	750.00
Hopkins	Souvenir Jewelry 342 Post Cards 343	$\frac{10\%}{25\%}$		12,823.92 499.90				1,282.39 124.97
D. Brown	Canes & Humanophones359	20/0		199.90			626.60	626.60
J. E. Power	Chinese Bazaar367 Cewpie Dolls & Teddy Brs.372	25%		11,686.88	5 2,921.71		1,000.00	1,000.00 2,92I.71
Postal Studio Co., Inc	Art Novelties383 Book on Telepathy384	25% 25%		87.23 3,482.23	21.81			21.81 870.57
	Novelties, Netherlands						250.00	250.00
Amalgamated Conc.Co.	Pavilion						400.00	400.00
	"Tower of Jewels" Penny 464 Charlie Chaplin Midgets466	25%		1,380.18	345.04		548.60	548.60 345.04
J. H. Blake	Tricolator Coffee Maker467 Auto Robes & Blankets481	20%		100.00	20.00		250.00	20.00 250.00
Mabel Perry	Chinese Bags485						298.60	298.60
	"Shah's Delight" Candy. 489 Dog Book						200.00 30.00	200.00 30.00
M. Soulas	Booklet on Fr. Pavilion . 495 "Jewel City Book" 507	25% 20%		1,277.00 162.73	319.25			319.25 32.55
Silvia Pettirossi	Post Cards 5X	20%		2.00	.50			.50
Chinese Commission		121%		-30.60	3.83			3.83

TOTAL....\$1,075,398.30\$213,130.24\$112,343.00\$43,119.66\$368,592.90

RESTAURANTS AND LUNCH ROOMS										
EXPOSITI	SCHEDULE C-2/3									
Concessionaire		Cone. No. 19A&20	20%	on P		Exposition Percentage \$104,323.34	Bonuses \$5,500.00	Flat Rates	Total Concession Revenue \$109,823.34	
Lee Ladanyi	Nov. Dairy Lunches La Chateau (Cancelled) . Young's Restaurant	24		86,862.00	168,500.16		6,050.00 1,250.00 1,750.00		28,829.51 1,250.00 22,681.94	
	Muller-Luxus Cafe	26	20%		301,021.34	60,201.24	2,500.00		62,704.24	
Chinese Village & Pagoda Co	Chinese Pdga & Tea Gdn.	38	$\frac{12\frac{1}{2}\%}{15\%}$	31,313.85 342.50	31,656.35	3,965.64	5,000.00		8,965.61	

RESTAURANTS AND LUNCH ROOMS

EXPOSITION PERIOD

SCHEDULE C-2/3-Cont'd.

Canassaíon aire	Consession	Conc.			ess Receipts Percentage	Exposition	D		Total Concession
Concessionaire	Concession	No.	Rate		Basis	Percentage	Вэпизез	Rates	Revenue
Fritz Muller & Sons D. Ghirardelli Co Sherman Rose Co	Chocolate	49 42			353,757.44 83,389.30	61,907.55 8,338.97	5,000.00 2,500.00		66,907.55 10,838.97
	Sherman Rose Cottage & Tamale Booth (Canc.).	45				,	4,250.00		4,250.00
Workman Pkng. Co	Factory		25%		41,399.75	10,349.89	2,400.00		12,749.89
	Chocolate and Cocoa Vienna Coffee Rest		25% 10%	6,076.40	9,219.68 11,702.90	2,304.92 1,451.56	3,250.00		2,304.92 4,701.56
			15%	5,626.59					
Marine Gdn & Cafe Co	. Marine Garden & Cafe	75		36,971.35 12,553.83	72,516.78	9,591.20	2,000.00		11,591.20
				22,991.60					
Union Pacific Co	Yellowstone Nat. Park	89	15%		331,904.63	49,785.72			49,785 72
	Y.W.C.A. Restaurant Quaker Oats Products		10%		342,433.96	34,243.86		3,500.00	34,243.86 3,500.00
	"Why" Coffee Parlor		10%	46,667.15 33,202.35	79,869.50	9,647.10	1,000.00		10,647.10
			10 /0						
Jap. Cent. Tea Assoc Utility Gas Appliance &	Japanese Tea Pavilion	148	10%		37,090.90	3,709.14		200.00	3,909.14
Sales Co	Utility Gas Kitchen	193	20%		250.70	50.14		1,000.00	1,050.14
and Levin V	Vaffle Kitchen Curio Store Tea & Coffee							2,500.00	2,500.00
	Room	210	15%		23,367.55	3,505.17			3,505.17
Otokichi Tsivi	Isle of Dainty Delight Formosa Tea House	221 232	15%		679.65	101.93		387.50 1,500.00	489.43 1,500.00
M. K. and T. C. Chow California Fruit Ex-	Chinese Tea Pagoda	240				. :		1,900.00	1,900.00
	Restaurant	244						2,000.00	2,000.00
	Oregon Lunches Colonial Tea Room		15%		99 075 65	3,461.42		500.00	500.00
Geo. C. Seymour	Tehauntepec Lunch Rm.	257	10%		23,075.65	,		1,250.00	3,461.42 1,250.00
J. II. Reratt	101 Cafe	263	35% (D)None	9,744.20 5,063 65	14,807.85	,			3,410.46
	CATHOLOGIC PALETTI		(12)21021						
	Marshall's Inn		25%		2,472.05	618.00	100.00	1,000.00	1,000.00 718.00
California Tea & Fruit									
Zarefa Maloof	Lunch Room	413 427						1,250.00 700.00	1,250.00 700.00
I. Machson	Teas, Coffee, Cakes, Etc.	430						1,000.00	1,000.00
Zone Cafe & Rest. Co	Japan Beautiful Cafe Zone Cafe	431 3X	15%	10,399.69	607.50 15,037.90				91.13 2,459.48
		6334	25%	4,638.21					
	Marine Cafe	•B	15%		38,025 38	5,703.81			5,703.81
TOTAL				\$2	2,624,271.35	\$422,936.12	\$42,550.00	\$18,687.50	\$484,173.62

SHOWS AND SPECTACLES

EXPOSITION PERIOD						SCHEDULE C-2/4					
Concessionaire	Concession	Con-		Rate	on Pe	Receipts rcentage Basis	Exposition Percentage		Flat Rates	Total Concession Revenue	
A. T. & S. F. Ry. Co	Grand Canyon of Ariz	. 3		5% 9	\$85,358.15 3,941.75	\$89,299.90	\$13,789.12	*		\$13,789.12	
Infant Incubator Co	Infant Incubators	. 4		20% 25%	42,696.65 30,133.65	72,830.30	16,072.69	1,000.00		17,072.69	
Patrick Bros. Battle of Gettysburg Co. Calif. Concession Co	Panama Canal. Ice Palace (Cancelled). Battle of Gettysburg. Creation Evolution of Dreadnaugh	. 10 . 15 . 16	2 2 2	20% 20% 20% 20% 20% 25%	5,505.69 11,792.40	338,026.60 25,297.35 121,260.30 17,298.09	5,059.47 24,252.03 4,049.24	5,000.03 1,000.00 1,000.00 1,000.00		6,059.47 25,252.06	
Comb. Amusement Co	Submarines	. 23	(C)N	20% one	1,778.15 37,411.05	39,189.23	355.63	10,033.03		10,355.63	

^{*}Purchased 12,500 shares Exposition Co. Stock in lieu of Bonus.

SHOWS AND SPECTACLES

	SHOV	WS	AND	SPECT	ACLES				
EXPOSITION PERIOD				· · · · · · · · · · · · · · · · · · ·			E C-2/4—Cont'd.		
		onc.			Receipts ercentage	Exposition		Flat	Total
Concessionaire		No.	Rate		Basis	Percentage	Bonuses	Rates	Concession Revenue
Mohammed Amus. Co	Mohammed's Mountain	00							
Int. Child Life Ex. Co							5,000.00		5,000.00
Chinese Village & Pa-									2,500.00
goda Co Lins Sing	Chinese Pgda & Tea Gdn. Chinese Joss House	38 38S	25%			9,378.24		125.00	9,378.24 125.00
NeptuneAmusement Co.	Natatorium		25%			9,786.34	2,500.00		12,286.34
ment Co	to "Streets of All Na- tions" Aug. 31st.)	54	10%	8,827.50	44,892.60	8,095.76	5,000.00		13,095.76
	tions mag. orbit,	0.1	20%	36,065.10	11,002.00		,		10,000.10
G.M. Anderson &A. W.									
Lewis	Tehauntepec Village		25% (A)None	22,839.25 10,204.71	61,735.01	5,709.79	3,000.00		
			(B)None	28,691.05					
Am. Oriental Conc. Co	Streets of Cairo	69	20%	12,127.35	20,115.50	4,422.50	7,000.00	955.00	12,377.50
			25%	7,988.15					
Comb. Amusement Co.	, Dayton Flood		25%	2,587.00	9,078.90	646.77	3,750.00		4,396.77
			(C)None	6,491.90					
	S Elec. Wonders (Canc.) Yellowstone Nat. Park.		25%		53,822.95	13,455.68	1,087.50		1,087.50 23,455.68
E. W. McConnell	Panoptican(Eden Musee)		20%		5,261.80	1,052.37	3,500.00		4,552.37
	Australasian Village	109	20%		9,632.50	1,926.52	2,500.00		4,426.52
V. L. Leifert and E. Armstrong	Autodrome	110	25%		24,774.00	6,193.45	3,375.00		9,568.45
Pango-Pango Co	Samoan Village	111	20% (B)None	7,438.05 3,498.55	10,936.60	1,487.59	4,000.00		5,487.59
G. 1 1 E. G	C: 1 (C)		(1)110110						
	Cinematograph (Canc.) Dogs of All Nations						500.00	2,000.00	500.00 2,000.00
Expo. Feature Player	. Official Cinematographer	133	15%	10,451.81	26,533.51	4,903.49	4,000.00		8,903.49
Ooi pii	. Omeni Onemutogrupher	100	20%	13,694.45					
			25%	2,387.25					
London to South Pole Exhibition Co. I	London to South Pole	139	15%	1,306.50	16,576.35	2,822.27	5,000.00		7,822.27
,	sondon to bouth 1 ow	100	25%	10,505.25					
A STATE OF			(B)None	4,764.60					
	Midget Theatre Hawaiian Village		25%		34,511.60	8,627.82	2,500.00	342.85	342.85 11,127.82
Miller Bros	101 Ranch	155	None		16,737:25				
	Russian Ballet		25% 25%		6,885.40 1,309.15	1,721.30 327.29		2,625.00	1,721.30 2.952.29
E. W. McConnell	Educated Horse	158	25%		62,108.40	15,527.09			15,527.09
	Illusion Show		25% 25%		765.40 78,661.25	191.35 19,665.29			191.35 19,665.29
	Dixie Land		20% 25%		13,621.10 3,886.80	2,724.22 971.61	500.00 500.00		3,224.22 1,471.61
Calif. Theatre Co	Hippodrome	174	125%)	11,534.80	1,441.88			1,441.88
	World's Beauty Congress. Pit Show	$\frac{174I}{222}$	15% 25%	14,116.85	78.30 22,172.85	11.75 3,529.18	2,000.00		5,529.18
		2221	A (D)None			,			
	Utility Dogs		50%		837.25	418.60			418.60
	Wichita Wonder		25% 20%		493.95 14,530.60	123.49 2,906.13			123.49 2,906.13
Garcia & Goni	Streets of Seville	353	20% 20% (B) None	6,976.30 3,044.92	10,021.22	1,395.26	99.26		1,494.52
C11: 32:11			(D)None						
Chinese Village & Pa- goda Co	Chinese Pagoda	396	25%		7,290.90	1,822.73			1,822.73
	Living Pictures of Fam- ous Paintings4		15%	3,008.00	11,144.50	2,485.30			2,485.30
	/ / / / / / / / / / / / / / / / / / /		25%	8,136.50	11,144.00	2,100.00			2,200.00
					21,086.90				
I. C. Ackerman	Electra4 Eve4	151	121% 15%		18.30 7,759.10	2.29 1,459.34			2.29 1,459.34
The second section of the second section of the second section second section		.00	20%	5,909.30					

ANALYSIS OF STATEMENT C-Continued

SHOWS AND SPECTACLES

EXPOSITION PERIOD

SCHEDULE C-2/4—Cont'd.

Concessionaire	Concession	Conc. No.	Rate		ss Receipts Percentage Basis	Exposition Percentage	e Bonuses	Flat Rates	Total Concession Revenue
	Florida Everglades4 "In the Shadow of the Cross"4				3,601.30 8,879.65	2,219.92			
	Reproduction of Famous Paintings4 "Hereafter"4	88	$10\% \\ 15\%$	3,088.85		2.45 673.00			673.00
	Electro Beautiful5 Dog and Monkey Show5		25%	2,323.25		24.41	,		24.41 171.40
	Model's Dream Streets of Cairo	A	20%	24,515.65 16,409.90 466.70	8,447.70 41,392.25	1,267.16 9,472.28		642.36	1,267.16 10,114.64
	Cat and Dog Show		None		1,384.00				
TOTAL.				\$1	1,459,995.49	\$280,075.42	\$87,311.76	\$6,861.61	\$374,248.79

RIDES AND AMUSEMENTS

EXPOSITI	ON PERIOD		, 11112	1111101	DIVIDIV		SCHEDI	ULE C-2/5	
					Receipts				Total
C	C	Conc.			rcentage	Exposition	D	Flat	Concession
Concessionaire	Concession	No.	Rate		Basis	Percentage	Bonuses	Rates	Revenue
Days of '49 Co	49 Camp	8		\$20,907.98	\$73,204.61	\$15,787.10	\$5,000.00		\$20,787.10
			25% 35%	51,306.98 989.65					
	Aeroscope		$\frac{20\%}{25\%}$		67,489.80	13,497.96	3,500.00		16,997.96
	Jester's Palace Human Roulette		25% 25%		49,829.65 666.15	12,457.38 166.55	1,000.00 1,000.00		13,457.38 1,166.55
	Old Red Mill		25%		21,047.50	5,261.82	1,000.00		6,261.82
L.A. Thompson P. C. Co	. Racing Coaster	29	25%		133,789.45	33,447.33	2,000.00		35,447.33
L. A. Thompson P. C. Co	. Scenic Railway	30	25%	0.004.00	51,000.35	12,750.08	2,000.00		14,750.08
John F. Dickman	Shooting Gallery	53	25% 331%	8,664.39 27,166.16	40,724.20	11,221.39	3,000.00		14,221.39
			(A)None	4,893.65					
Comb. Amusement Co.	Carouselle	58	331%		55,949.15	14,229.38	9,000.00		23,229.38
			(C)None	13,260.80					
Frederick Thompson	Grown-Up Toyland	59	10%	1,358.70	80,584.29	7,292.19	3,000.00	200.70	10,492.89
	•		20%	32,617.09					
			25%	2,531.66					
			(B)None	44,076.84					
Ackerman Estate Co	Ball Throwing	62A	-B 25%		8,711.25	2,177.77	2,000.00	1,53 .00	5,710.77
	Alligator Farm		25%	5,026.55	13,128.75	1,256.62	3,000.00		4,256.62
			(C)None	8,102.20					
So. Cal. Ostrich Farm	Ostrich Farm	. 102	15%	1.009.40	1,462.80	264.73	2,000.00	1,185.00	3,449.73
			25%	453.40					
Parela of Jay Co	Bowls of Joy	104	25%		29,255.50	7,313.90	5,250.00		12,563.90
F. B. Schuyler	Tourmaline Mine	. 113	25%		530.60	132.66	0,200.00	500.00	632.66
	Fowler Aeroboat (Canc.						1,000.00		1,000.00
	Gold Mine		25%		6,972.45	1,743.05	0.000.00		1,743.05
	Electric Motor Vehicles Wheel Chairs		$\frac{20\%}{20\%}$		112,953.05 66,103.65	22,590.61 13,220.73	3,000.00 2,500.00		$\begin{array}{c} 25,590.61 \\ 15,720.73 \end{array}$
	Skee Ball		25%	493.70	3,407.65	123.43	689.17		812.60
			(D)None	2,913.95					
A II Mal/amaia	A 4 D 11	492	9507	1,600.90	3,058.90	910.54			910.54
A. II. McKenzie	Automatic Baseball	42)	25% 35%	1,458.00	3,000. 50	910.04			910.04
			3070						
	. Chinese Mdse. Games.		6 701			04.5		500.00	500.00
	Barrel Game		25%	* * * * * * * * *	98.85 4,705.00	24.70 705.75			$\frac{24.70}{705.75}$
	Loughead Hydro Aerol Pioneer Days		15% $17\frac{1}{2}\%$	5,108.70	10,176.00				3,389.44
	Troubon Daysiiiiiiii		25% 50%	152.90		,			
			50%	4,914.40					
Pac. Coast Skee Ball Co.	Skee Ball	42	X 56%		3,550.75	1,775.33			1,775.33
TOTAL					\$838,400.35	\$181,740.44	\$49,939,17	\$3.918.70	\$235,598,31
				10000	,,,,,,,,,,,,,,,,,,,,,,,,,,,,,,,,,,,,,,,	,,		,	

TRANSPORTATION PRIVILEGES

SCHEDILLE COLE

75.00

100.00

1,175.90

75.00

100.00

1,175.90

2.99

EAFUSI	TON PERIOD						SCHED	OFF C-5 0	
				Gross	Receipts				Total
		Conc.		on Per	rcentage	Exposition		Flat	Concession
Concessionaire	Concession	No.	Rate	В	asis	Percentage	Bonuses	Rates	Revenue
L. M. MacDermot Crowley Launch & Tu	Overfair Railway	50	25%		\$22,357.70	\$5,589.40	\$5,000.00	\$5,000.00	\$15,589.40
	Pleasure Craft	. 74		4,713.25 62,917.30		22,150.71			27,150.71
Fadgl Auto Train, Inc	. Fadgl Auto Train	115	25%		375,592.63	93,898.10	200.00		94,098.10
TOTAL.					\$465,580.88	\$121,638.21	\$10,200.00	\$5,000.00	\$136,838.21
		M	ISCE	LLANE	POIIS				
DADOCK	ELON DEBIOD	TAY	TOCL	DUMIT	7005		COLLED	TIT TO 0 0 (F	
EXPOSI	TION PERIOD			~			SCHED	ULE C-2 7	
		-			s Receipts			***	Total
		Conc.			ercentage	Exposition		Flat	Concession
Concessionaire	Concession	No.	Rate		Basis	Percentage	Bonuses	Rates	Revenue
	r Typewriters (Public								1000
	Stenographer Priv.)							*\$5,000.00	\$5,000.00
Postal Studio Co	Postal Studio-Photos	. 27						12,500.00	12,500.00
A. C. Glaubert	Phrenometers (Canc.)	. 34					\$690.00		600.00
Western Sanitary Co.	Public Convenience Stas	44	15%	\$4 805 49	\$10,703,74	\$3.032.20			3.082.90

Western Sanitary Co... Public Convenience Stas. 44 40% 5.903.25 H. F. Darbier & R. F. $\frac{25\%}{50\%}$ 26,745.70 37.848.30 8.257.74 4,500.00 Checking Privilege..... 72 12,757,74 Allen 3,142.70 (B)None 7,959.90 25% 10% 50%1,102,85 275.64 4,100.00 4,375.64 Cushion Seat Rent. Co.. Cushion Seats . . 95 1,279.70 4,477.06 17,469.40 Shell Co. of California. Auto Parking Stations . . 162 4.477.06 6,983.15 (F)Special 9,206.55 15% Postal Telegraph Co.... Postal Telegraph...163 3.011.97 451.78 451.78 50% 25% 33¼% 15% 274.20 354.17 Chas. David...... Auditorium Check. Sta. 182 548.40 274.20 1,416.70 354.17 Wolff & Dolan Season Book Covers.....186 H. L. Leavitt Weighing Scales 188 W. U. Telegraph Co... Western Union 197 Weighing Scales......188 676.99 225.64225.64 19.273.39 20.223.69 3.128.61 3,128.61 950.30 25%
 D. D. Hanks
 Horseshoeing
 219

 M. B. Ansal
 Barber Shops
 260

 I. Sax & Co.
 Striking Machines
 352
 100.00 100.00 1,506.55 1,506.55 100.00 100.00 B. Pasquale Co..... 2,581.70 2,581.70 Official Award Ribbons. .378 (F)Spec al 901.00 H. L. Leavitt Weighing Scales......409 901.00 5.19 Cardinell-Vincent Co... 25% 20.75 5.19 F. S. Milligan E. Bracca 659.50 659.50 650.00 650.00 Palmistry, Sts. of Caro. 462

*In consideration for this concession, which also embraced the exclusive use of Remington Typewriters by the Exposition, the Remington Typewriter Co. also furnished to and maintained for the Exposition, without cost, all machines required (approximately 600) and expended a reported amount of \$150,000.00 for general international advertising of the Exposition.

Special :.....

None

20.55

446.20

2.99

\$93,494.54 \$23,116.92 \$9,200.00 \$22,767.95 \$55,081.87

EXPOSIT	II	NSIDE IN		SCHEDULE C-2/8				
Concessionaire	Concession	Conc. No. R		s Receipts Percentage Basis	Exposition Percentage	Bonuses	Flat Rates	Total Concession Revenue
Inside Inn Hotel Co.	Inside Inn Hotel		5%\$295,600.39					
			one 359,000.00 5% 30,458.30					
TOTAL				\$676.068.68	\$48 910 41			\$18,910,41

(A Exposition Percentage Waived.

Wallace R. Hunt.....

M'scellaneous

E. J. Lev n.....

Goldste'n's

Cubs

EVECTION DEDIOD

(B) Exposition Percentage Collection Deferred and Uncollected.

Exposition Percentage Collection Deferred and Charged to Combined Amusements Co., Joint Account, and Uncollected. (C)

(D) Exposition Percentage Credited to Miller Bros., Joint Account.

Race Track Club490

Portola Ball Costumes...

Spindle Wheel....

Miscellaneous. ...

Cubs Day ...

Exposition Percentage Credited to V. Cardashian. (E) Revenue Based upon Fixed Amounts upon Quantities Sold.

		SCHEDULE	C-3
		Gross Expense	
Detail Expenses	Detail Income	and Income	Net Result
•			\$23,915.25
		\$10,527.33	
		3,523.50	
	\$3,500.00		
	17.50		
	1.00		
		9 674 77	
		100,10	
"			
		\$23,915,25	\$23,915.25
		\$3,500.00 17.50 5.00 1.00	Detail Expenses Detail Income and Income \$10,527.33 3,523.50 \$3,500.00 17.50 5.00 1.00 2,674.77 6,662.97 213.50 65.80 50.00 30.00 22.00 36.92 108.46

PRESIDENT	AND SECKE	LAKI		
EXPOSITION PERIOD			SCHEDULE	E-1
			Gross Expense	
	Detail Expenses	Detail Income	and Income	Net Result
GENERAL OFFICE				\$21,553.00
Payrolls	\$13,723.66			
Office Supplies and Expense	2,681.62			
Furniture and Equipment	258.58			
Miscellaneous General Expense	926.41			
Freight, Express and Drayage	76.46			
Sundry Entertainment	150.00			
Special Expense—Naval Aide	1,361.40			
General Material and Supplies	98.15			
Auto Service	811.04			
Traveling Expense	550.50			
Equipment Rental	35.00			
Postage	880.18			
PRESIDENT'S OFFICIAL ENTERTAINMENT DINING ROOM EQUIP-				
MENT	6,668.80			6,668.80
PRESIDENT'S OFFICIAL ENTERTAINMENT DINING ROOM OPERA-				
TION				7,314.29
Gross			\$12,521.14	
Payrolls	3,276.00			
Equipment	561.49			
Miscellaneous General Expense	587.30			
General Material and Supplies (Food)	7,673.80			
Sundry Entertainment	381.15			
Secret Service	41.40			
Income			5,206.85	
Charges to Directors and Officers for Lunch Service.		5,206.85		
The President's Official Entertainment Dining Room was estab-				
lished in order to enable the formal and informal reception				
and entertainment within the Exposition Grounds of				
prominent visitors. The cost includes all service for				
dinners and lunches given. Charges were made to all				
Directors and Exposition Officials for luncheons and dinners				
attended and other service.				
TOTAL	\$40,742.94	\$5,206.85		\$35,536.09

DIRECTOR-IN-CHIEF AND INTERNATIONAL AWARDS

EXPOSITION PERIOD			SCHEDULE E-2		
	Detail Expenses	Detail Income	Gross Expense and Income	Net Result	
Director-in-Chief.				\$33,110.35	
Payrolls.	\$16.864.09				
Office Supplies and Expense	391.69				
Furniture and Equipment	60.17				
Miscellaneous General Expense	42.23				
Traveling Expense	5,752.17				
Honorarium-F. J. V. Skiff	10,000.00				
	65				

DIRECTOR-IN-CHIEF AND INTERNATIONAL AWARDS

DIRECTOR-IN-CHIEF AN				
EXPOSITION PERIOD			SCHEDULE E-	-2—Cont'd.
			Gross Expense	
	Detail Expenses	Detail Income	and Income	Net Result
International Awards				100,716.67
Payrolls	29,535,86			
Office Supplies and Expense	2,499.71 1,785.96			
Miscellaneous General Expense	892.54			
General Material and Supplies	896.09			
Traveling Expense	39,715.95			
Freight, Express and Drayage	1,442.35 6,726.76			
Postage	424.81			
Medals, Diplomas, Ribbons, etc	16,796.64			
TOTAL	\$133,827.02			\$133,827.02
A STATE OF THE STA				
HIS EXPOSITION PERIOD	TORIAN		SCHEDULE E	-2 Δ
EXI OSITION PERIOD				7-2A
Historian	Detail Expenses	Detail Income	Gross Expense and Income	Net Result \$3,607.82
Payrolls	\$3,110.16			
Office Supplies and Expense	89.79			
Furniture and Equipment	97.00			
Miscellaneous General Expense	152.07 138.82			
Postage	19.98			
TOTAL	\$3,607.82			\$3,607.82
COMI	PTROLLER			
EXPOSITION PERIOD			SCHEDULE	E-3
			Gross Expense	
C	Dctail Expenses	Detail Income	and Income	Net Result
GENERAL OFFICE.			and Income	\$29,724.45
Payrolls. Office Supplies and Expense.	\$25,940.06 930.13		and Income	
Payrolls. Office Supplies and Expense. Furniture and Equipment.	\$25,940.06 930.13 1,271.48		and Income	\$29,724.45
Payrolls. Office Supplies and Expense. Furniture and Equipment. Miscellaneous General Expense.	\$25,940.06 930.13 1,271.48 489.69		and Income	\$29,724.45
Payrolls. Office Supplies and Expense Furniture and Equipment. Miscellaneous General Expense General Material and Supplies.	\$25,940.06 930.13 1,271.48 489.69 152.62		and Income	\$29,724.45
Payrolls. Office Supplies and Expense. Furniture and Equipment. Miscellaneous General Expense. General Material and Supplies. Secret Service. Equipment Rental.	\$25,940.06 930.13 1,271.48 489.69 152.62 404.05 189.00		and Income	\$29,724.45
Payrolls. Office Supplies and Expense. Furniture and Equipment. Miscellaneous General Expense. General Material and Supplies. Secret Service. Equipment Rental. Auto Service.	\$25,940.06 930.13 1,271.48 489.69 152.62 404.05 189.00 173.47		and Income	\$29,724.45
Payrolls. Office Supplies and Expense. Furniture and Equipment. Miscellaneous General Expense. General Material and Supplies. Secret Service. Equipment Rental.	\$25,940.06 930.13 1,271.48 489.69 152.62 404.05 189.00		and Income	\$29,724.45
Payrolls. Office Supplies and Expense. Furniture and Equipment. Miscellaneous General Expense General Material and Supplies. Secret Service. Equipment Rental. Auto Service. Postage. STORES OPERATION.	\$25,940.06 930.13 1,271.48 489.69 152.62 404.05 189.00 173.47 173.95		and Income	\$29,724.45
Payrolls. Office Supplies and Expense. Furniture and Equipment. Miscellaneous General Expense General Material and Supplies. Secret Service. Equipment Rental. Auto Service. Postage. Stores Operation. Payrolls.	\$25,940.06 930.13 1,271.48 489.69 152.62 404.05 189.00 173.47 173.95		and Income	\$29,724.45 17,474.03
Payrolls. Office Supplies and Expense. Furniture and Equipment. Miscellaneous General Expense General Material and Supplies. Secret Service. Equipment Rental. Auto Service. Postage. STORES OPERATION.	\$25,940.06 930.13 1,271.48 489.69 152.62 404.05 189.00 173.47 173.95		and Income	\$29,724.45
Payrolls. Office Supplies and Expense Furniture and Equipment. Miscellaneous General Expense General Material and Supplies Secret Service Equipment Rental. Auto Service Postage. STORES OPERATION Payrolls. Office Supplies and Expense Furniture and Equipment Miscellaneous General Expense	\$25,940.06 930.13 1,271.48 489.69 152.62 404.05 189.00 173.47 173.95		and Income	\$29,724.45 17,474.03
Payrolls. Office Supplies and Expense. Furniture and Equipment. Miscellaneous General Expense General Material and Supplies. Secret Service. Equipment Rental. Auto Service. Postage. STORES OPERATION. Payrolls. Office Supplies and Expense Furniture and Equipment. Miscellaneous General Expense. General Material and Supplies.	\$25,940.06 930.13 1,271.48 489.69 152.62 404.05 189.00 173.47 173.95 14,172.48 791.62 268.55 1,744.18 918.80		and Income	\$29,724.45 17,474.03
Payrolls. Office Supplies and Expense Furniture and Equipment. Miscellaneous General Expense. General Material and Supplies. Secret Service. Equipment Rental. Auto Service. Postage. STORES OPERATION. Payrolls. Office Supplies and Expense. Furniture and Equipment. Miscellaneous General Expense. General Material and Supplies. Freight, Express and Drayage.	\$25,940.06 930.13 1,271.48 489.69 152.62 404.05 189.00 173.47 173.95 14,172.48 791.62 268.55 1,744.18 918.80 143.85		and Income	\$29,724.45 17,474.03
Payrolls. Office Supplies and Expense Furniture and Equipment. Miscellaneous General Expense. General Material and Supplies Secret Service. Equipment Rental. Auto Service. Postage. STORES OPERATION. Payrolls. Office Supplies and Expense. Furniture and Equipment. Miscellaneous General Expense. General Material and Supplies. Freight, Express and Drayage. Profit on Stores sold and issued less inventory losses. Sales and issues. \$163.857.94	\$25,940.06 930.13 1,271.48 489.69 152.62 404.05 189.00 173.47 173.95 14,172.48 791.62 268.55 1,744.18 918.80 143.85		and Income	\$29,724.45 17,474.03
Payrolls. Office Supplies and Expense Furniture and Equipment. Miscellaneous General Expense. General Material and Supplies. Secret Service. Equipment Rental. Auto Service. Postage. STORES OPERATION. Payrolls. Office Supplies and Expense. Furniture and Equipment. Miscellaneous General Expense. General Material and Supplies. Freight, Express and Drayage. Profit on Stores sold and issued less inventory losses.	\$25,940.06 930.13 1,271.48 489.69 152.62 404.05 189.00 173.47 173.95 14,172.48 791.62 268.55 1,744.18 918.80 143.85 *565.45		and Income	\$29,724.45 17,474.03
Payrolls. Office Supplies and Expense Furniture and Equipment. Miscellaneous General Expense. General Material and Supplies Secret Service. Equipment Rental. Auto Service. Postage. STORES OPERATION. Payrolls. Office Supplies and Expense. Furniture and Equipment. Miscellaneous General Expense. General Material and Supplies. Freight, Express and Drayage. Profit on Stores sold and issued less inventory losses. Sales and issues. \$163.857.94	\$25,940.06 930.13 1,271.48 489.69 152.62 404.05 189.00 173.47 173.95 	4	and Income	\$29,724.45 17,474.03
Payrolls. Office Supplies and Expense Furniture and Equipment. Miscellaneous General Expense. General Material and Supplies Secret Service. Equipment Rental. Auto Service. Postage. STORES OPERATION. Payrolls. Office Supplies and Expense. Furniture and Equipment. Miscellaneous General Expense. General Material and Supplies. Freight, Express and Drayage. Profit on Stores sold and issued less inventory losses. Sales and issues. Sales and issues. Sales and issues. Sales and issues. 163,292.49 Inter-Department Mail Service. Payrolls.	\$25,940.06 930.13 1,271.48 489.69 152.62 404.05 189.00 173.47 173.95 14,172.48 791.62 268.55 1,744.18 918.80 143.85 *565.45		and Income	\$29,724.45 17,474.03 2,684.13
Payrolls. Office Supplies and Expense Furniture and Equipment. Miscellaneous General Expense. General Material and Supplies. Secret Service. Equipment Rental. Auto Service. Postage. STORES OPERATION Payrolls. Office Supplies and Expense Furniture and Equipment. Miscellaneous General Expense. General Material and Supplies. Freight, Express and Drayage. Profit on Stores sold and issued less inventory losses. Sales and issues. Sales and issues. \$163.857.94 Cost of sales and issues. Inter-Department Mail Service.	\$25,940.06 930.13 1,271.48 489.69 152.62 404.05 189.00 173.47 173.95 14,172.48 791.62 268.55 1,744.18 918.80 143.85 *565.45		and Income	\$29,724.45 17,474.03 2,684.13
Payrolls. Office Supplies and Expense Furniture and Equipment. Miscellaneous General Expense. General Material and Supplies. Secret Service. Equipment Rental. Auto Service. Postage. Stores Operation Payrolls. Office Supplies and Expense Furniture and Equipment. Miscellaneous General Expense. General Material and Supplies. Freight, Express and Drayage. Profit on Stores sold and issued less inventory losses. Sales and issues. Sales and issues. Sl63.857.94 Cost of sales and issues. Inter-Department Mail Service. Payrolls. Auto Service. Audit and Special Accounting Service—Lester Herrick &	\$25,940.06 930.13 1,271.48 489.69 152.62 404.05 189.00 173.47 173.95 14,172.48 791.62 268.55 1,744.18 918.80 143.85 *565.45		and Income	\$29,724.45 17,474.03 2,684.13
Payrolls. Office Supplies and Expense Furniture and Equipment. Miscellaneous General Expense. General Material and Supplies. Secret Service. Equipment Rental. Auto Service. Postage. STORES OPERATION. Payrolls. Office Supplies and Expense. Furniture and Equipment. Miscellaneous General Expense. General Material and Supplies. Freight, Express and Drayage. Profit on Stores sold and issued less inventory losses. Sales and issues. S163.857.94 Cost of sales and issues. INTER-DEPARTMENT MAIL SERVICE. Payrolls. Auto Service.	\$25,940.06 930.13 1,271.48 489.69 152.62 404.05 189.00 173.47 173.95 14,172.48 791.62 268.55 1,744.18 918.80 143.85 *565.45		and Income	\$29,724.45 17,474.03 2,684.13
Payrolls. Office Supplies and Expense Furniture and Equipment. Miscellaneous General Expense. General Material and Supplies. Secret Service. Equipment Rental. Auto Service. Postage. Stores Operation Payrolls. Office Supplies and Expense Furniture and Equipment. Miscellaneous General Expense. General Material and Supplies. Freight, Express and Drayage. Profit on Stores sold and issued less inventory losses. Sales and issues. Sales and issues. Sl63.857.94 Cost of sales and issues. Inter-Department Mail Service. Payrolls. Auto Service. Audit and Special Accounting Service—Lester Herrick &	\$25,940.06 930.13 1,271.48 489.69 152.62 404.05 189.00 173.47 173.95 14,172.48 791.62 268.55 1,744.18 918.80 143.85 *565.45	***************************************	and Income	\$29,724.45 17,474.03 2,684.13
Payrolls. Office Supplies and Expense Furniture and Equipment. Miscellaneous General Expense. General Material and Supplies. Secret Service. Equipment Rental. Auto Service. Postage. Stores Operation Payrolls. Office Supplies and Expense Furniture and Equipment. Miscellaneous General Expense. General Material and Supplies. Freight, Express and Drayage. Profit on Stores sold and issued less inventory losses. Sales and issues. Sales and issues. Sl63.857.94 Cost of sales and issues. Inter-Department Mail Service. Payrolls. Auto Service. Audit and Special Accounting Service—Lester Herrick & Herrick. Including devising and installation of all general and departmental accounting methods and forms.	\$25,940.06 930.13 1,271.48 489.69 152.62 404.05 189.00 173.47 173.95 14,172.48 791.62 268.55 1,744.18 918.80 143.85 *565.45		and Income	\$29,724.45 17,474.03 2,684.13 8,185.00
Payrolls. Office Supplies and Expense Furniture and Equipment. Miscellaneous General Expense. General Material and Supplies. Secret Service. Equipment Rental. Auto Service. Postage. Stores Operation Payrolls. Office Supplies and Expense Furniture and Equipment. Miscellaneous General Expense. General Material and Supplies. Freight, Express and Drayage. Profit on Stores sold and issued less inventory losses. Sales and issues. Inter-Department Mail Service Payrolls. Auto Service. Audit and Special Accounting Service—Lester Herrick & Herrick. Including devising and installation of all general and departmental accounting methods and forms. Alditor's Office.	\$25,940.06 930.13 1,271.48 489.69 152.62 404.05 189.00 173.47 173.95 14,172.48 791.62 268.55 1,744.18 918.80 143.85 *565.45		and Income	\$29,724.45 17,474.03 2,684.13
Payrolls. Office Supplies and Expense Furniture and Equipment. Miscellaneous General Expense. General Material and Supplies. Secret Service. Equipment Rental. Auto Service. Postage. Stores Operation Payrolls. Office Supplies and Expense Furniture and Equipment. Miscellaneous General Expense. General Material and Supplies. Freight, Express and Drayage. Profit on Stores sold and issued less inventory losses. Sales and issues. Sales and issues. Sl63.857.94 Cost of sales and issues. Inter-Department Mail Service. Payrolls. Auto Service. Audit and Special Accounting Service—Lester Herrick & Herrick. Including devising and installation of all general and departmental accounting methods and forms.	\$25,940.06 930.13 1,271.48 489.69 152.62 404.05 189.00 173.47 173.95 14,172.48 791.62 268.55 1,744.18 918.80 143.85 *565.45		and Income	\$29,724.45 17,474.03 2,684.13 8,185.00
Payrolls. Office Supplies and Expense Furniture and Equipment. Miscellaneous General Expense. General Material and Supplies. Secret Service. Equipment Rental. Auto Service. Postage. Stores Operation Payrolls. Office Supplies and Expense Furniture and Equipment. Miscellaneous General Expense. General Material and Supplies. Freight, Express and Drayage. Profit on Stores sold and issued less inventory losses. Sales and issues. Sales and issues. Sl63.857.94 Cost of sales and issues. Inter-Department Mail Service. Payrolls. Auto Service. Audit and Special Accounting Service—Lester Herrick & Herrick. Including devising and installation of all general and departmental accounting methods and forms. Alditor's Office. Payrolls Office Supplies and Expense. Furniture and Equipment.	\$25,940.06 930.13 1,271.48 489.69 152.62 404.05 189.00 173.47 173.95 14,172.48 791.62 268.55 1,744.18 918.80 143.85 *565.45 1,026.75 1,657.38 8,185.00 38,811.99 1,868.94 129.56		and Income	\$29,724.45 17,474.03 2,684.13 8,185.00 41,367.21
Payrolls. Office Supplies and Expense Furniture and Equipment. Miscellaneous General Expense. General Material and Supplies. Secret Service. Equipment Rental. Auto Service. Postage. Stores Operation Payrolls. Office Supplies and Expense Furniture and Equipment. Miscellaneous General Expense. General Material and Supplies. Freight, Express and Drayage. Profit on Stores sold and issued less inventory losses. Sales and issues. Lost of sales and issued. Inter-Department Mail Service. Payrolls. Auto Service. Audit and Special Accounting Service—Lester Herrick & Herrick. Including devising and installation of all general and departmental accounting methods and forms. Alditor's Office. Payrolls Office Supplies and Expense. Furniture and Equipment. Miscellaneous General Expense	\$25,940.06 930.13 1,271.48 489.69 152.62 404.05 189.00 173.47 173.95 14,172.48 791.62 268.55 1,744.18 918.80 143.85 *565.45 1,026.75 1,657.38 8,185.00 38,811.99 1,868.94 129.56 84.74		and Income	\$29,724.45 17,474.03 2,684.13 8,185.00
Payrolls. Office Supplies and Expense Furniture and Equipment. Miscellaneous General Expense. General Material and Supplies. Secret Service. Equipment Rental. Auto Service. Postage. Stores Operation Payrolls. Office Supplies and Expense Furniture and Equipment. Miscellaneous General Expense. General Material and Supplies. Freight, Express and Drayage. Profit on Stores sold and issued less inventory losses. Sales and issues. Sales and issues. Sl63.857.94 Cost of sales and issues. Inter-Department Mail Service. Payrolls. Auto Service. Audit and Special Accounting Service—Lester Herrick & Herrick. Including devising and installation of all general and departmental accounting methods and forms. Alditor's Office. Payrolls Office Supplies and Expense. Furniture and Equipment.	\$25,940.06 930.13 1,271.48 489.69 152.62 404.05 189.00 173.47 173.95 14,172.48 791.62 268.55 1,744.18 918.80 143.85 *565.45 1,026.75 1,657.38 8,185.00 38,811.99 1,868.94 129.56		and Income	\$29,724.45 17,474.03 2,684.13 8,185.00

*Red.

COMPTROLLER

COME	TROLLER			
EXPOSITION PERIOD			SCHEDULE E-	3—Cont'd.
		2.11	Gross Expense	N P.
	Detail Expenses	Detail Income	and Income	Net Result
Cashien's Office	49 091 00			\$49,058.66
Payrolls	42,821.88 2,083.81			
Furniture and Equipment	1,493.71			
Miscellaneous General Expense	357.38			
General Material and Supplies	228.23 1,413.60			
Equipment Rental	324.24			
Postage	335.81			
(3-10 of 1% of money handled).				7 ccc co
Purchasing Department Payrolls	6,520.80		,	7,666.62
Office Supplies and Expense.	954.76			
Furniture and Equipment	53.13			
Postage	137.93			
TOTAL	\$156,160.10			\$156,160.10
TEGAT D	EPARTMEN	TT		
EXPOSITION PERIOD	EPAKIMEN		SCHEDULE	E A
EXPOSITION PERIOD			1.0	12-4
	Detail Expenses	Detail Income	Gross Expense and Income	Net Result
LEGAL DEPARTMENT:	Detail Expenses			\$26,322.44
Payrolls	\$21,678.43			
Office Supplies and Expense	864.96			
Furniture and Equipment	193.45			
Miscellaneous General Expense	$371.96 \\ 60.92$			
Office Rent	1,417.50			
Traveling Expense	501.55			
Secret Service	132.21			
Postage	42.04			
Legal Expense—Subscription Suits. Legal Expense—General.	545.13 514.29			
Degat Emponer Generality				
TOTAT	@OC 200 44			Ø06 200 44
TOTAL	\$26,322.44			\$26,322.44
TOTAL	\$26,322.44			\$26,322.44
				\$26,322.44
	\$26,322.44 OF FXHIB			
DIVISION			SCHEDULE	
DIVISION				
DIVISION	OF EXHIBI	ITS	SCHEDULE Gross Expense	E-6
DIVISION EXPOSITION PERIOD DIRECTOR'S OFFICE. Payrolls.	OF FXHIB	Detail Income	SCHEDULE Gross Expense and Income	E-6 Net Result
DIVISION EXPOSITION PERIOD DIRECTOR'S OFFICE	OF EXHIBITED Detail Expenses \$24,473.70 1,519.40	Detail Income	SCHEDULE Gross Expense and Income	E-6 Net Result \$27,501.76
DIVISION EXPOSITION PERIOD DIRECTOR'S OFFICE. Payrolls. Office Supplies and Expense. Furniture and Equipment.	OF EXHIBITED TO SERVICE OF EXHIBITED TO SERVICE OF THE PROPERTY OF THE PROPERT	Detail Income	SCHEDULE Gross Expense and Income	E-6 Net Result \$27,501.76
DIVISION EXPOSITION PERIOD DIRECTOR'S OFFICE. Payrolls. Office Supplies and Expense. Furniture and Equipment. Miscellaneous General Expense	OF FXHIB Detail Expenses \$24,473.70 1,519.40 433.65 489.91	Detail Income	SCHEDULE Gross Expense and Income	E-6 Net Result \$27,501.76
DIVISION EXPOSITION PERIOD DIRECTOR'S OFFICE Payrolls. Office Supplies and Expense Furniture and Equipment. Miscellaneous General Expense General Material and Supplies. Postage.	OF EXHIBITED TO SERVICE OF EXHIBITED TO SERVICE OF THE PROPERTY OF THE PROPERT	Detail Income	SCHEDULE Gross Expense and Income	E-6 Net Result \$27,501.76
DIVISION EXPOSITION PERIOD DIRECTOR'S OFFICE Payrolls. Office Supplies and Expense. Furniture and Equipment. Miscellaneous General Expense. General Material and Supplies. Postage. Pamphlets and Booklets.	OF EXHIBITED TO SERVICE OF EXHIBITED TO SERVICE OF THE PROPERTY OF THE PROPERT	Detail Income	SCHEDULE Gross Expense and Income	E-6 Net Result \$27,501.76
DIVISION EXPOSITION PERIOD DIRECTOR'S OFFICE. Payrolls. Office Supplies and Expense. Furniture and Equipment. Miscellaneous General Expense General Material and Supplies. Postage. Pamphlets and Booklets. Sundry Entertainment.	OF EXHIBITED TO SERVICE OF EXHIBITED TO SERVICE OF THE PROPERTY OF THE PROPERT	Detail Income	SCHEDULE Gross Expense and Income	E-6 Net Result \$27,501.76
DIVISION EXPOSITION PERIOD DIRECTOR'S OFFICE. Payrolls. Office Supplies and Expense. Furniture and Equipment. Miseellaneous General Expense General Material and Supplies. Postage. Pamphlets and Booklets. Sundry Entertainment. Auto Service.	OF FXHIB) Detail Expenses \$24,473.70 1,519.40 433.65 489.91 517.41 299.39 31.00 100.50 321.10	Detail Income	SCHEDULE Gross Expense and Income	E-6 Net Result \$27,501.76
DIVISION EXPOSITION PERIOD DIRECTOR'S OFFICE. Payrolls. Office Supplies and Expense. Furniture and Equipment. Miscellaneous General Expense General Material and Supplies. Postage. Pamphlets and Booklets. Sundry Entertainment.	OF EXHIBITED TO SERVICE OF EXHIBITED TO SERVICE OF THE PROPERTY OF THE PROPERT	Detail Income	SCHEDULE Gross Expense and Income	E-6 Net Result \$27,501.76
DIVISION EXPOSITION PERIOD DIRECTOR'S OFFICE. Payrolls. Office Supplies and Expense. Furniture and Equipment. Miscellaneous General Expense General Material and Supplies. Postage. Pamphlets and Booklets. Sundry Entertainment. Auto Service. Freight, Express and Drayage. Credits for Executive Service.	OF EXHIBITED TO SENTING THE PROPERTY OF THE PR	Detail Income	SCHEDULE Gross Expense and Income	E-6 Net Result \$27,501.76
DIVISION EXPOSITION PERIOD DIRECTOR'S OFFICE. Payrolls. Office Supplies and Expense. Furniture and Equipment. Miscellaneous General Expense General Material and Supplies. Postage. Pamphlets and Booklets. Sundry Entertainment. Auto Service. Freight, Express and Drayage. Credits for Executive Service.	OF FXHIB) Detail Expenses \$24,473.70 1,519.40 433.65 489.91 517.41 299.39 31.00 100.50 321.10 7.70 *692.00	Detail Income	SCHEDULE Gross Expense and Income	E-6 Net Result \$27,501.76
DIVISION EXPOSITION PERIOD DIRECTOR'S OFFICE Payrolls. Office Supplies and Expense Furniture and Equipment Miscellaneous General Expense General Material and Supplies Postage. Pamphlets and Booklets. Sundry Entertainment Auto Service. Freight, Express and Drayage. Credits for Executive Service. Fine Arts. Payrolls.	OF EXHIBITED TO SENTING THE PROPERTY OF THE PR	Detail Income	SCHEDULE Gross Expense and Income	E-6 Net Result \$27,501.76
DIVISION EXPOSITION PERIOD DIRECTOR'S OFFICE. Payrolls. Office Supplies and Expense. Furniture and Equipment. Miscellaneous General Expense. General Material and Supplies. Postage. Pamphlets and Booklets. Sundry Entertainment. Auto Service. Freight, Express and Drayage. Credits for Executive Service. FINE ARTS. Payrolls. Office Supplies and Expense. Furniture and Equipment.	OF FXHIB) Detail Expenses \$24,473.70 1,519.40 433.65 489.91 517.41 299.39 31.00 100.50 321.10 7.70 *692.00	Detail Income	SCHEDULE Gross Expense and Income	E-6 Net Result \$27,501.76
DIVISION EXPOSITION PERIOD DIRECTOR'S OFFICE. Payrolls. Office Supplies and Expense. Furniture and Equipment. Miscellaneous General Expense General Material and Supplies. Postage. Pamphlets and Booklets. Sundry Entertainment. Auto Service. Freight, Express and Drayage. Credits for Executive Service. FINE ARTS. Payrolls. Office Supplies and Expense Furniture and Equipment. Miscellaneous General Expense	OF EXHIBITED TO SET IN THE PROPERTY OF THE PRO	Detail Income	SCHEDULE Gross Expense and Income	E-6 Net Result \$27,501.76
DIVISION EXPOSITION PERIOD DIRECTOR'S OFFICE. Payrolls. Office Supplies and Expense Furniture and Equipment. Miscellaneous General Expense General Material and Supplies. Postage. Pamphlets and Booklets. Sundry Entertainment. Auto Service. Freight, Express and Drayage. Credits for Executive Service. Fine Arts. Payrolls. Office Supplies and Expense. Furniture and Equipment. Miscellaneous General Expense. General Material and Supplies.	OF EXHIBITED TO SET IN THE PROPERTY OF EXHIBITED TO SET IN THE PROPERTY OF THE	Detail Income	SCHEDULE Gross Expense and Income	E-6 Net Result \$27,501.76
DIVISION EXPOSITION PERIOD DIRECTOR'S OFFICE Payrolls. Office Supplies and Expense Furniture and Equipment Miscellaneous General Expense General Material and Supplies Postage. Pamphlets and Booklets Sundry Entertainment Auto Service. Freight, Express and Drayage Credits for Executive Service FINE ARTS. Payrolls. Office Supplies and Expense Furniture and Equipment Miscellaneous General Expense General Material and Supplies. Freight, Express and Drayage.	OF EXHIBITED TO SET IN THE PROPERTY OF EXHIBITED TO SET IN THE PROPERTY OF THE	Detail Income	SCHEDULE Gross Expense and Income	E-6 Net Result \$27,501.76
DIVISION EXPOSITION PERIOD DIRECTOR'S OFFICE. Payrolls. Office Supplies and Expense. Furniture and Equipment. Miscellaneous General Expense General Material and Supplies. Postage. Pamphlets and Booklets. Sundry Entertainment. Auto Service. Freight, Express and Drayage. Credits for Executive Service. FINE ARTS. Payrolls. Office Supplies and Expense Furniture and Equipment. Miscellaneous General Expense General Material and Supplies. Freight, Express and Drayage. Postage. Traveling Expense.	OF EXHIBITED TO SET IN THE PROPERTY OF EXHIBITED TO SET IN THE PROPERTY OF THE	Detail Income	SCHEDULE Gross Expense and Income	E-6 Net Result \$27,501.76
DIVISION EXPOSITION PERIOD DIRECTOR'S OFFICE. Payrolls. Office Supplies and Expense Furniture and Equipment. Missellaneous General Expense General Material and Supplies. Postage. Pamphlets and Booklets. Sundry Entertainment. Auto Service. Freight, Express and Drayage. Credits for Executive Service. FINE ARTS. Payrolls. Office Supplies and Expense. Furniture and Equipment. Miscellaneous General Expense. General Material and Supplies. Freight, Express and Drayage. Postage. Traveling Expense. Contract Payments.	OF EXHIBITED BY A STATE OF THE PROPERTY OF THE	Detail Income	SCHEDULE Gross Expense and Income	E-6 Net Result \$27,501.76
DIVISION EXPOSITION PERIOD DIRECTOR'S OFFICE Payrolls. Office Supplies and Expense Furniture and Equipment. Miscellaneous General Expense General Material and Supplies. Postage. Pamphlets and Booklets. Sundry Entertainment. Auto Service. Freight, Express and Drayage. Credits for Executive Service. FINE ARTS. Payrolls. Office Supplies and Expense Furniture and Equipment. Miscellaneous General Expense General Material and Supplies. Freight, Express and Drayage. Postage. Traveling Expense. Contract Payments. Pamphlets and Pooklets	OF EXHIBITED TO THE PROPERTY OF THE PROPERTY O	Detail Income	SCHEDULE Gross Expense and Income	E-6 Net Result \$27,501.76
DIVISION EXPOSITION PERIOD DIRECTOR'S OFFICE Payrolls. Office Supplies and Expense Furniture and Equipment. Miscellaneous General Expense General Material and Supplies. Postage. Pamphlets and Booklets. Sundry Entertainment. Auto Service. Freight, Express and Drayage. Credits for Executive Service. FINE ARTS. Payrolls. Office Supplies and Expense Furniture and Equipment. Miscellaneous General Expense General Material and Supplies. Freight, Express and Drayage. Postage. Traveling Expense. Contract Payments. Pamphlets and Pooklets. Sundry Entertainment	OF EXHIBITED TO THE PROPERTY OF THE PROPERTY O	Detail Income	SCHEDULE Gross Expense and Income	E-6 Net Result \$27,501.76
DIVISION EXPOSITION PERIOD DIRECTOR'S OFFICE Payrolls. Office Supplies and Expense Furniture and Equipment. Miscellaneous General Expense General Material and Supplies. Postage. Pamphlets and Booklets. Sundry Entertainment. Auto Service. Freight, Express and Drayage. Credits for Executive Service. FINE ARTS. Payrolls. Office Supplies and Expense Furniture and Equipment. Miscellaneous General Expense General Material and Supplies. Freight, Express and Drayage. Postage. Traveling Expense. Contract Payments. Pamphlets and Pooklets	OF EXHIBITED TO THE PROPERTY OF THE PROPERTY O	Detail Income	SCHEDULE Gross Expense and Income	E-6 Net Result \$27,501.76
DIVISION EXPOSITION PERIOD DIRECTOR'S OFFICE Payrolls. Office Supplies and Expense Furniture and Equipment Miscellaneous General Expense General Material and Supplies Postage. Pamphlets and Booklets. Sundry Entertainment Auto Service. Freight, Express and Drayage. Credits for Executive Service. FINE ARTS. Payrolls. Office Supplies and Expense Furniture and Equipment. Miscellaneous General Expense General Material and Supplies. Freight, Express and Drayage. Postage. Traveling Expense. Contract Payments. Pamphlets and Pooklets. Sundry Entertainment. Credits for Executive Service.	OF EXHIBITED TO THE PROPERTY OF THE PROPERTY O	Detail Income	SCHEDULE Gross Expense and Income	E-6 Net Result \$27,501.76
DIVISION EXPOSITION PERIOD DIRECTOR'S OFFICE Payrolls. Office Supplies and Expense Furniture and Equipment Miscellaneous General Expense General Material and Supplies Postage. Pamphlets and Booklets Sundry Entertainment Auto Service. Freight, Express and Drayage Credits for Executive Service FINE ARTS. Payrolls. Office Supplies and Expense Furniture and Equipment Miscellaneous General Expense General Material and Supplies Freight, Express and Drayage Postage. Traveling Expense Contract Payments Pamphlets and Pooklets Sundry Entertainment Credits for Executive Service. CONTRIBUTION TO FINE ARTS DEPARTMENT TO HELP DEFRAY EXPENSES OF P.P.I.E. IN CONNECTION WITH PICTURE	OF EXHIBITED TO THE PROPERTY OF THE PROPERTY O	Detail Income	SCHEDULE Gross Expense and Income	E-6 Net Result \$27,501.76
DIVISION EXPOSITION PERIOD DIRECTOR'S OFFICE Payrolls. Office Supplies and Expense. Furniture and Equipment. Miscellaneous General Expense. General Material and Supplies. Postage. Pamphlets and Booklets. Sundry Entertainment. Auto Service. Freight, Express and Drayage. Credits for Executive Service. FINE ARTS. Payrolls. Office Supplies and Expense. Furniture and Equipment. Miscellaneous General Expense. General Material and Supplies. Freight, Express and Drayage. Postage. Traveling Expense. Contract Payments. Pamphlets and Pooklets. Sundry Entertainment. Credits for Executive Service. CONTRIBUTION TO FINE ARTS DEPARTMENT TO HELP DEFRAY EXPENSES OF P.P.I.E. IN CONNECTION WITH PICTURE	OF EXHIBITED AND ASSOCIATION OF EXHIBITED AND ASSOCIATION OF THE ASSOC	Detail Income	SCHEDULE Gross Expense and Income	E-6 Net Result \$27,501.76
DIVISION EXPOSITION PERIOD DIRECTOR'S OFFICE Payrolls. Office Supplies and Expense Furniture and Equipment. Miscellaneous General Expense General Material and Supplies. Postage. Pamphlets and Booklets. Sundry Entertainment. Auto Service. Freight, Express and Drayage. Credits for Executive Service. FINE ARTS. Payrolls. Office Supplies and Expense Furniture and Equipment. Miscellaneous General Expense. General Material and Supplies. Freight, Express and Drayage. Postage. Traveling Expense. Contract Payments. Pamphlets and Pooklets. Sundry Entertainment. Credits for Executive Service. CONTRIBUTION TO FINE ARTS DEPARTMENT TO HELP DEFRAY EXPENSES OF P.P.I.E. IN CONNECTION WITH PICTURE	OF EXHIBITED TO THE PROPERTY OF THE PROPERTY O	Detail Income	SCHEDULE Gross Expense and Income	E-6 Net Result \$27,501.76

DIVISION OF EXHIBITS

EXPOSITION PERIOD

SCHEDULE E-6 Cont'd.

	D . 10	D . 9.1	Gross Expense	
	Detail Expenses	Detail Income	and Incom?	Net Result
FINE ARTS PICTURE SALES				*20,752.98
Gross			\$8,354.91	
Payrolls	3,547.85		2021.1.221	
Office Supplies and Expense	32.18 13.15			
Miscellaneous General Expense	22.41			
Freight, Express and Drayage	2,906.51			
Insurance on Pictures sold and shipped	1,757.81			
Pamphlets and Booklets	75.00	Tairon arrest		
			20.107.00	
Pieture Sales—15% Selling Commission on Sales of			29,107.89	
\$193,267.60 (1423 sales)		28,990.14	THE ST	
Matting and Framing		117.75		
EDUCATION AND SOCIAL ECONOMY				9,402.25
Payrolls	7,293.82			The same of the sa
Office Supplies and Expense	495.37			
Furniture and Equipment	265.80			(4. b) 600
Miscellaneous General Expense	895.13			
General Material and Supplies Contract Payments	124.31 441.61			
Postage				
Freight, Express and Drayage	15.70			
Credits for Executive Service	*183.19			
LIBERAL ARTS				9,765.91
Gross			9,810.91	T. Deliver
Payrolls	8,898.73			Tenedark Long
Office Supplies and Expense				
Furniture and Equipment				
Miscellaneous General Expense				
Postage	71.35	* * * * * * * * * * * * * * * * * * * *		
Freight, Express and Drayage	24.45			
Sundry Entertainment	28.00			
Clippings	15.75			
Photo Supplies	13.05 *217.26			
Credits for Executive Service	217.20			
Income		,	45.09	
Pictorial Photo Entrance Fecs		45.00		
Manufactures (and Varied Industries)				13,517.74
Payrolls	12,474.47			
Office Supplies and Expense	474.56			
Furniture and Equipment	395.70 54.59			
General Material and Supplies	62.37			
Traveling Expense	284.70			
Postage	92.94			
Freight, Express and Drayage	4.65			
Credits for Executive Service	*326.24			
				12 224 20
ARTS AND CHAFTS			400 55	*2,284.80
Gross	50 41		408.55	
Office Supplies and Expense	58.41 274.00			
Miscellaneous General Expense				
			The second second	
lneome		0.000.05	2,693.35	
Arts and Crafts Income—25% of Sales of \$10,773.40		2,693.35		
Magnymay				10,527.59
Machinery	. 9 890 75			
Payrolls	+ 8,689.75 260.85			
Furniture and Equipment	137.10			
Miscellaneous General Expense	465.60			0.111
General Material and Supplies.	84.59			
High Tension Pavilion	1,075.62			20003-5-5-5
Photo Supplies	44.65 36.09			
Postage	*266.66			
CICATO FOR TAXCEMENT COLVICE				
*Red.				

DIVISION OF EXHIBITS

EXPOSITION PERIOD

SCHEDULE E-6 -Cont'd.

EXPOSITION PERIOD	Sound of the second			
	Detail Expenses	Detail Income	Gross Expense and Income	Net Result
Transportation				\$15,219.58
Payrolls	\$7,441.94			
Office Supplies and Expense	699.65			
Miscellaneous General Expense	869.92			
General Material and Supplies.	111.35			
California State Auto Association Floor Space	2,806.05			
Traveling Expense	2,638.40			
Advertising	620.80			
Photo Supplies	22.11			
Postage	9.36			
1 Obeage				
AGRICULTURE (AND FOOD PRODUCTS)				8,295.35
Payrolls	7,539.28			
Office Supplies and Expense	379.15			
Furniture and Equipment	193.35			
Miscellaneous General Expense	245.01			
General Material and Supplies	34.85			
Alterations and Repairs	120.00			
Credits for Executive Service	*216.29			
LIVE STOCK				28,391.17
Payrolls	15,137.23			
Office Supplies and Expense	2,067.46			
Furniture and Equipment	882.30			
Miscellaneous General Expense	322.42			
General Material and Supplies	702.15			
Alterations and Repairs	7,100.77			
Postage	1,831.07			
Pamphlets and Booklets	672.50			
Milk and Cream Expense	252.09			
Freight, Express and Drayage	33.63			
Team Hire	28.25			
Photo Supplies	10.32			
Mats and Plates	10.00			
Traveling Expense	10.00			
Credits for Executive Service	*669.02			
				04 000 14
LIVE STOCK—SUMMER RACE MEET, JUNE 5 TO JUNE 9, 1915.			0100 747 00	34,333.14
Gross	4.000.00		\$106,747.89	
Payrolls	4,228.82			
Office Supplies and Expense	279.10			
Furniture and Equipment.	35.00			
Miscellaneous General Expense	980.42 259.55			
General Material and Supplies	95,100.00	*********		
Prizes	3,988.79			
Traveling Expense	1,865.26			
Advertising	10.95			
Postage	10.00			
Income			72,414.75	
Summer Race Meet Entry Fees		\$44,299.75	(2,111.70	
Summer Race Meet Purse Percent		18,387.50		
Summer Race Meet—Boxes		9,727.50		
Dullimet Itace Most Powes		0,121.00		
LIVE STOCK-FALL RACE MEET, NOVEMBER 1 TO NOVEMBER		AND THE RESERVE		
16, 1915				25,603.29
Gross.			65,286.24	
Payrolls	675.89			
Miscellaneous General Expense	398.70			
General Material and Supplies	9.00			
Prizes	61,755.75			
Advertising	1,151.77			
Contract Payments	633.32			
Traveling Expense	620.50			
Commission on Collection of Entry Fees	41.31			
			00.000.00	
Income		00.000.00	39,682.95	
Fall Race Meet Entry Fees		28,007.95		
Fall Race Meet Purse Percent		11,675.00		
				+00= = 4
LIVE STOCK-MATINEE RACES, MAY 25 TO JULY 18, 1915			1.000.71	*367.54
Gross	007.01		1,668.71	
Payrolls	205.91		• • • • • • • • • • • • • • • • • • • •	
Miscellaneous General Expense	1,008.75			
Advertising	454.05			
			0.090.07	
Income		2 026 25	2,036.25	
Matinee Races Admissions		2,036.25		
*Dad		With the same of		
*Red.				

DIVISION OF EXHIBITS

EXPOSITION PERIOD			SCHEDULE E-	6-Cont'd.
			Gross Expense	
FREIR LANGE TO THE STATE OF THE	Detail Expenses	Detail Income	and Income	Net Result
TEN MILE RELAY RACE, MAY 29, 1915				*6.00
Gross			505.00	
Payrolls	$20.45 \\ 75.00$			
Advertising	237.55			
Contract Payments	172.00			
Income			511.00	
Ten Mile Relay Race—Admissions.		511.00	311.03	
		-		
JOCKEY CLUB RACE MEET, AUGUST 21 TO SEPTEMBER 18, 1915,			020.00	*2,936.42
Gross	99,00		920.30	
Percentage of Concessions Revenue paid to Golden				
Gate Thoroughbred Association	821.30			
Income			3,856.72	
Jockey Club Race Meet—P.P.I.E. Percentage of				
Receipts		3,856.72		• • • • • • • • • • • • • • • • • • • •
H D D D				
HARNESS RACES—FALL MEET, NOVEMBER 1 TO NOVEMBER 16, 1915.				*7,179.00
Income—P.P.I.E. Percentage of Receipts		7,179.00		7,179.00
income in an analysis of the confession in the c		7,170.00		• • • • • • • • • • • • • • • • • • • •
Special Horse Show—September 14 to October 13, 1915				12,898.09
Gross	1 194 05		23,666.59	
Payrolls Miscellaneous General Expense	1,184.95 510.41			
General Material and Supplies	1,625.92			
Prizes and Awards	18,361.00			
Advertising	1,301.88 475.00			
Freight, Express and Drayage	172.18			
Legal Expense	35.25			
Income			10,768.50	
Special Horse Show—Admissions		10,208.50		
Box Stall Rentals		560.00		
MISCELLANEOUS STOCK SHOW, OCTOBER 13 TO DECEMBER 4,				
1915				94,789.29
Gross.	2 649 49		105,873.19	
PayrollsOffice Supplies and Expense	3,648.48 281.58			
Miscellaneous General Expense	516.93			
General Material and Supplies.	1,955.47 $96,429.76$			
Couping for Exhibits.	2,379.50			
Traveling Expense	406.73			
Advertising	172.40 41.08			
Photo Supplies	41.26			
	-		11 002 00	
Income		11,083.90	11,083.90	
Floo I alline Common				9 149 17
Egg Laying Contest		• • • • • • • • • • • • • • • • • • • •	4,424.48	2,163.17
Payrolls	2,327.04		2,327.30	
Office Supplies and Expense	68.33			
Furniture and Equipment	52.10 208.95			
General Material and Supplies	1,463.56			
Prizes for Egg Laying	230.00			
Traveling Expense	74.50			
Income			2,261.31	
Egg Laying Contest—Entry Fees		1,098.49		
Ezg Sale Revenue—Sales of Ezgs		1,139.69 23.13		
		20.10		
*Dod				

DIVISION OF EXHIBITS

EXPOSITION PERIOD			6—Cont'd.	
	SET HER OLD	B) F I C T W	Gross Expense	
	Detail Expenses	Detail Income	and Income	Net Result
HORTICULTURE				12,805.80
Payrolls	10,733.31			
Office Supplies and Expense	262.14			
Furniture and Equipment	244.60			
Miscellaneous General Expense	377.53			
General Material and Supplies	229.49			
Prizes for Flower Show	1,147.60			
Freight, Express and Drayage	77.06 28.62			
Photo Supplies	14.54			
Postage	*309.09			
Credit for Executive Service	303.03			
Manne and Manual Property				9,147.88
MINES AND METALLURGY	8,873.51			0,147.00
Payrolls Office Supplies and Expense	242.98		,	
Furniture and Equipment	75.00			
Miscellaneous General Expense	263.67			
Postage	49.80		•	
Alterations and Repairs	17.50			
Credits for Executive Service	*374.58			
Order of the control				
A STATE OF THE PARTY OF THE PAR				

TCTAL.....\$482,300.01 \$189,640.62

\$292,659.39

DIVISION OF	EXPLOIT	ATION	en next legal P. ne	
EXPOSITION PERIOD			SCHEDULE	E-7
	Detail Expenses	· Detail Income	Gross Expense and Income	Net Result
DIRECTOR'S OFFICE			**********	\$15,364.64
Payrolls	\$13,619.23			
Office Supplies and Expense	393.68			
Furniture and Equipment	581.86			
Miscellaneous General Expense	389.21			
General Material and Supplies	23.2I 346.05			
Postage Sundry Entertainment	11.40			
Sundry Entertainment	11.10			
GENERAL PUBLICITY				22,865.02
Payrolls	503.85			
Office Supplies and Expense	496.39			
Furniture and Equipment	37.65			
Miscellaneous General Expense	947.07			
General Material and Supplies	1,762.59			
Picture Equipment	4,225.17			
Photo Supplies	2,757.87			
Telegraph and Cables	2,649.64			
Freight, Express and Drayage	2,606.02			
Traveling Expense	2,079.09 $1,485.57$			
Advertising	1,438.01			
Postage	1,417.05			
Sundry Entertainment	443.40		,,,,,,,,,,,,,,,,,,,,,,,,,,,,,,,,,,,,,,,	
Miscellaneous Lectures	15.65			
and the second s				
PUBLICITY CAMPAIGN, MATS AND PLATES	21,231.88			21,231.88
Pamphlets for Distribution	6,480.80			6,480.80
BUREAU OF RECORDS		·		3,508.79
Payrolls	1,472.80			
Office Supplies and Expense	35.15			
Clippings	2,000.84			
Information and Public Service				3,783.96
Payrolls	3,426.04			
Office Supplies and Expense	300.56			
Miseellaneous General Expense	37.20			
General Material and Supplies	13.27			
Postage	6.89			
Newspaper Tours Bureau				3,492.62
Payrolls	1,982.82			
Office Supplies and Expense	216.28			
Miscellaneous General Expense	159.49			
General Material and Supplies	116.45			
Mats and Plates	495.47			
Advertising	323.50			
Traveling Expense		**********		
Freight, Drayage and Express	66.00 60.66	* * * * * * * * * * * * * * * * * * * *		***********
Postage	00.00			
*Red.	71			
	11			The second secon

DIVISION OF EXPLOITATION

EXPOSITION PERIOD

SCHEDULE E-7 -Cont'd.

	Dutail Europea	Datail Income	Gross Expense	Nat Danie
	Detail Expenses	Detail Income	and Income	Net Result
EDITORIAL BUREAU				28,425.99
Payrolls	5,620.92			
Office Supplies and Expense	2,823.18			
Furniture and Equipment	393.85 1,062.67			
Miscellaneous General Expense General Material and Supplies	201.65			
Photo Supplies	6,013.79			
Special Articles	5,201.85			
Telegraph and Cables	4,130.13			
Postage	2,697.49 142.21			
Pamphlets and Booklets.	108.25			
Traveling Expense	30.00			,
Writer's Section				22,535.61
Payrolls	21,423.53			
Office Supplies and Expense	509.83			
Furniture and Equipment	297.25			
Miscellaneous General ExpenseOffice Rent	237.00 68.00			
Onice Relit				
Publication				3,515.90
Payrolls	3,001.31			
Office Supplies and Expense	256.59			
Furniture and Equipment	32.50			
Miscellaneous General Expense	21.46			interest
Postage	174.44 29.60			
Freight, Drayage and Express	20.00			
D Even ways				3,814.32
Printing and Engraving	E 690 E7			
PayrollsOffice Supplies and Expense	5,638.57 1,581.93	,		
Miscellaneous General Expense.	322.35			
General Material and Supplies	46.40			
Postage	.68			
Credits for Printing Work Done	*3,775.61			11313170777
				1 000 61
Multigraffing	0.750.00			1,200.61
Payrolls	3,750.22 -191.79			
Office Supplies and Expense	109.40			
Miscellaneous General Expense	41.37	300000000000000000000000000000000000000		
General Material and Supplies	134.98			4.1
Credits for Multigraphing Work Done	*3,027.15			
				(=0 =1
STATE AND FOREIGN SOCIETIES IN SAN FRANCISCO				872.51
Payrolls	695.70 82.71			
Office Supplies and Expense	35.25			
Miscellaneous General Expense	10.00			
Postage	33.60	fig.		
Sundry Entertainment	15.25			
Tour Selling Campaign				171.80
Payrolls	115.40			
Traveling Expense	54.20 2.20			
Postage	2.20			
Possess Campaign				6,744.47
Poster Campaign Miscellaneous General Expense	263.32			0,111.11
Advertising	3,606.12			
Freight, Express and Drayage	2,875.03			
Travelers Aid Society	2,805.34			2,805.34
				MELLY-CO-
TOTAL	\$146,814.26			\$146,814.26
TOTAL	4110,011120			
Red				

DIVISION OF CONCESSIONS AND ADMISSIONS

EXPOSITION PERIOD			SCHEDULE E-8	
	Detail Expenses	Detail Income	Gross Expense and Income	Net Result
Director's Office				\$14,337.85
Payrolls	\$11,008.70			
Office Supplies and Expense	19.70			
Furniture and Equipment	124.40			
Miscellaneous General Expense	326.72			
General Material and Supplies	70.88			
Secret Service	2,563.45 224.00			
Sundry Entertainment	224.00			
TOTAL—DIRECTOR'S OFFICE	\$14,337.85			\$14,337.85
DEPARTMENT OF CONCESSIONS:				
General Office				\$46,940.64
Payrolls	\$33,135.29			
Office Supplies and Expense	5,301.68			
Furniture and Equipment	4,024.38			
Miscellaneous General Expense	688.88			
General Material and Supplies	1,247.87			
Auto Service	1,504.24 663.40			
Secret Service	. 199.10			
Postage Legal Expense	130.00			
Freight, Express and Drayage	45.80			
Commence of Commence over Commence				36,127.83
Supervision of Cashiers and Stilemen	15 500 22			
Payrolls	15,508.33 280.95			
Office Supplies and Expense	22.50			
Miscellaneous General Expense	24.53			
General Material and Supplies	109.22			
Secret Service	19,976.70			
Legal Expense	205.60			
Concessionaires Stock Store Expense				*186.54
Gross.			\$1,235.86	
Payrolls	1,186.41		ψ1,203.03	
General Material and Supplies	49.45			
Income—Charges to Concessionaires for Service		1,422.40	1,422.40	
income—Charges to Concessionaires for Service		1,122.10	1,122.10	

Nore.—The Concessionaires Stock Store was maintained for the purpose of collecting the Exposition's Percentage from Concessions of a character that prevented the control and determination of sales as made by Concessions.

^{*}Red.

DIVISION OF CONCESSIONS AND ADMISSIONS

EXPOSITION PERIOD			SCHEDULE E-8—Cont'd.	
	Detail Expenses	Detail Income	Gross Expense and Income	Net Result
Concessionaires Cashiers				\$4,015.41
Gross	\$174,147.34		\$174,147.34	
Income—Charges to Concessionaires		\$170,131.93	170,131.93	
Note.—In order to assure its percentages, the Exposition itself collected the gross receipts of percentage Concessions and charged for the services of its collecting Cashiers. The net loss represents salaries of Relief Cashiers and of Cashiers held pending assignment in excess of the profits coming from charges to Concessionaires in excess of Salary Rates paid.		To the second		
Concessionaires Equipment Rental			18,674.45	*3,184.48
Miscellaneous General Expense	83.86		10,074.49	
Freight, Express and Drayage	909.15			
Equipment Rental	17,681.44			
Income — Concessionaires Equipment — Charges to				
Concessionaires		21,858.93	21,858.93	
Note.—To facilitate the control of the gross receipts of Concessions, the Exposition rented to Concessions, and controlled, all cash registers and similar equipment.				
Cash Collection Expense			11 520 10	7,583.09
Payrolls.	9,534.06		11,539.19	
Office Supplies and Expense	118.67		, , , , , , , , , , , , ,	
Miscellancous General Expense	321.38			
General Material and Supplies	424.35			
Equipment Rental	9.00			
Auto Service	1,131.73			
Income		3,956.10	3,956.10	
FREE SHOWS ON THE ZONE				4,099.48
Payrolls	213.73			
Miscellaneous General Expense	410.20			
General Material and Supplies	11.27			
Sundry Entertainment	64.28 3,400.00			
Contract Payments	9,400.00			
Department Overcash Net Overcash of Collecting Cashiers—Shortages were charged to cashiers except in special circumstances,		309.58		
		• • • • • • • • • • •		
DEPARTMENT MISCELLANEOUS INCOME		262.81		*572.39
TOTAL—DEPARTMENT OF CONCESSIONS,	\$292,764.79	\$197,941.75		\$91,823.01
Note.—Total cost equals 5.2% of total Concession Revenue of \$1,830,331.67.				
DEPARTMENT OF ADMISSIONS:				
GENERAL OFFICE				\$45,061.60
Payrolls	\$34,999.50			
Office Supplies and Expense	3,197.37			
Furniture and Equipment	1,259.82			
Miscellancous General Expense	590.27 438.56			
General Material and Supplies	2,016.36			
Equipment Rental	1,451.60			
Admissions Refunded	437.70			
Office Rent	315.00			
Postage Secret Service	166.41 161.00			
Freight, Express and Drayage	27.98			

DIVISION OF CONCESSIONS AND ADMISSIONS

EXPOSITION PERIOD			SCHEDULE E-8	-Cont'd.
	Detail Expenses	Detail Income	Gross Expense and Income	Net Result
Operation of Gates	Detail Expenses	Detail Income	and income	101,623.26
Gross			\$103,954.91	
Payrolls	92,723.45			
Office Supplies and Expense	23.57			• • • • • • • • • • • • • • • • • • • •
Miscellaneous General Expense	58.63 459.31			
General Material and Supplies	9,720.35			
Uniforms	839.68			
Alterations and Repairs	129.92			
		00.001.05	0.001.05	
Income—Department Overcash		\$2,331.65	2,331.65	
except in special circumstances.				
CAN COLLECTION EXPENSE				3,361.72
Payrolls	2,763.60			
Office Supplies and Expense	27.75			
Miscellaneous General Expense	37.62			
General Material and Supplies	86.95 445.80			
bediet beivice	110.00			
TICKETS, PASSES AND TOKENS	42,003.66			42,003.66
Automatic Turnstile Control				664.84
Payrolls	191.99			
General Material and Supplies	472.85			
Income—Photo Permits		95 757 95		
Miscellaneous Income—(Permit Bureau Forfeit-		25,757.25		
ures, Sales of Miscellaneous Badges, etc.)		2,081.98	.,	*27 839.23
TOTAL—DEPARTMENT OF ADMISSIONS,	\$195,046.73	\$30,170.88		\$164,875.85
N				
Note.—Total cost equals 3.5% of Admission Revenue of \$4,715,523.05, or .012c per paid admission.				
TOTAL—DIVISION OF CONCESSIONS AND				
ADMISSIONS	\$502,149.37	\$228,112.63		\$274,036.74

Note.—Total cost equals 4.2% of total Concessions and Admissions Revenue of \$6,545,854.72.

DIVISION OF WORKS

Operation and Maintenance of Buildings, Grounds and Utilities EXPOSITION PERIOD SCHEDULE E-13

A STATE OF THE STA	Detail Expenses	Detail Income	Gross Expense and Income	Net Result
GENERAL OFFICE				\$37,465.26
Payrolls	\$27,856.12			
Office Supplies and Expense	1,985.11			,
Furniture and Equipment	170.85			
Miscellaneous General Expense	1,534.72			
General Material and Supplies	417.90			
Auto Service	3,262.21			
Contract Payments	675.84			
Equipment Řental	600.00			
Secret Service	381.40			
Photo Supplies.	336.80			
Postage	99.12			
Team Hire	51.15			
Legal Expense.	51.00			
Pamphlets and Booklets.	23.40			
Freight, Express and Drayage	19.61			
TOTAL—GENERAL OFFICE	\$37,465.26			\$37,465.26
PERMITS AND INSPECTIONS				*\$919.50
			01 000 50	
Gross	0040.17		\$1,209.50	***********
Payrolls	\$942.17			**********
Office Supplies and Expense	267.33			
Ingomo			2 120 00	
Income		24 50	2,129.00	
Building Permits		34.50		
Plumbing Permits		130.00		
Plumbing Inspections		89.50		
Sewer Permits and Connections		1,875.00		
TOTAL—PERMITS AND INSPECTIONS	\$1,209.50	\$2,129.00		*\$919.50

Operation and Maintenance of Buildings, Grounds and Utilities

EXPOSITION PERIOD			SCHEDULE E-13	-Cont'd.
			Gross Expense	
II	Detail Expenses	Detail Income	and Income	Net Result
UTILITIES OFFICE	\$30,175.80			\$33,166.90
Office Supplies and Expense	78.11			
Furniture and Equipment	19.35			
Miscellaneous General Expense	456.18			
General Material and Supplies	199.45			
Auto Service	2,238.01			• • • • • • • • • • • • • • • • • • • •
TOTAL—UTILITIES OFFICE	\$33,166.90			\$33,166.90
OPERATION OF UTILITIES:				
Domestic Water Service			,,,	*\$16,256.81
Gross	Ø10 000 00		\$37,690.84	
PayrollsOutside Payrolls	\$18,892.28 316.00			
Office Supplies and Expense	61.17			
Furniture and Equipment	190.28			
Miscellaneous General Expense	237.29		***********	
General Material and Supplies	9,192.21 3,053.62			
Contract Payments	2,424.50			
Expense—Presidio Water Systém	1,311.75			
Auto Service	966.95			
Alterations and Repairs	501.46			
Equipment Rental	448.00 55.70			
Tools and Implements	39.63			
406,444,000 gallons or 54,337,433 cubic feet.				
Income (Includes no departmental charges)			53,947.65	
Domestic Water Service (Charges for Water)		\$52,597.01		
Domestic Water Connection Charges		1,350.64		
Salt Water Service				*217.51
Gross			885.49	
Payrolls	637.24			
Miscellaneous General Expense	61.45 186.80			
Income (Includes no departmental charges)			1 102 00	
Salt Water Connection Charges		35.00	1,103.00	
Salt Water Service		1,068.00		
Electric Service				46,131.46
Gross			394,640.79	
Pacific Gas & Electric Co.—Apparatus Payrolls	58,848.61			
Office Supplies and Expense	42,506.24 157.98			
Furniture and Equipment	239.07			
Miscellaneous General Expense	628.93			
Electric Energy Purchased—15,982,326 K.W.H.,	974 005 17			
average .0172c	274,905.17 8,983.44			
Auto Service	4,534.79			
Team Hire	1,859.70			
Equipment Rental	1,228.17			
Freight, Express and Drayage	649.17 66.45			
Tools and Implements	33.07			
Income (Includes no departmental charges)-5,882,906		1_		
K.W.H. sold—Average .0572c	,		348,509.33	
Electricity—Flat Rate		29,055.97		
Electricity—Fixed Charges	• • • • • • • • • • • • • • • • • • • •	90,127.11		
Electricity—Meter Rates Electric Permits		217,799.59 679.00		
Electric Inspections		4,459.50		
Electric Connection Charges		6,388.16		
Gas Service				46,340.79
Gross	0.014.40		131,440.75	
PayrollsOffice Supplies and Expense	3,614.40 121.25			
Miscellaneous General Expense	218.43			
General Material and Supplies	11,332.20			
Gas Purchased—118,208,300 cu. ft (.594 to .75	110 150 05			
per M)	110,176.67			
Contract Payments	3,415.76 2,447.54			
Team Hire	114.50			
Income (includes no departmental charges)			85,099.96	
Gas Service (Charges for Gas)—92,085,704 cu. ft.,				
(.80 to 1.00 per M)		82,352.21		
Gas Connection Charges*		2,747.75		
	F0			

Operation and Maintenance of Buildings, Grounds and Utilities

EXPOSITION PERIOD

SCHEDULE E-13 -Cont'd.

	Detail Expenses	Detail Income	Gross Expense and Income	Net Result
Steam Service Gross			\$222.28	\$142.49
Miscellaneous General Expense	\$91.40			
General Material and Supplies	130.88			
Income—Charges to Exhibitors		\$79.79	79.79	
medite Charges to Exhibitors		\$10.10	10.10	
Crane Service				69.28
Gross	000.85		1,643.28	
Outside Payrolls	909.85 48.75			
Equipment Rental	684.68			
	***************************************	1 ##4 00	1 884 00	
Income—Charges to Exhibitors		1,574.00	1,574.00	
Service Yard				13,506.58
Gross			16,057.51	
Payrolls	12,502.03			
Office Supplies and Expenses	9.56 88,40			
Furniture and Equipment	330.05			
General Material	2,258.60			
Auto Service	858.02			
Freight, Express and Drayage	10.85			
Income—Charges to Exhibitors—Machine Shop, etc.,		2,550.93	2,550.93	
intolic Charges to Limited Machine Shop, etc.,		2,000.00	2,000.00	
Automobile Service				814.13
Gross			44,432.75	
Payrolls	30,338.95			
Office Supplies and Expense	121.99			
Furniture and Equipment	$45.32 \\ 599.47$			
General Material and Supplies	13,155.52			
Equipment Rental	171.50			
Income—Automobile Service charged to Departments,		49 610 60	49 610 60	
		43,618.62	43,618.62	
Refrigeration Service				*1,398.61
Gross—Material and Supplies	71.07		71.07	
Income—Charges to Exhibitors		1,469.68	1,469.68	
Telephone Service		-		15 979 70
Telephone Service			101,806.76	15,373.78
Telephone Service	47,773.85		101,000.10	
2½c for each call up to 1000; 2c for each call in excess of 1000 and not over 3000, and				
1½c for each call in excess of 3000.	02112			
Telephone Pay Stations	22,143.64			
Telephone Tolls	3,743.78 28,145.49			
	20,110.10			
Income—(Includes no departmental charges)			86,432.98	
Telephone Rental	**********	23,006.69		
Telephone Switches—807,422 calls, or .042 per call, Telephone Pay Station Receipts		34,125.97 26,216.35		
Telephone Connection Charges		1,676.36		
Telephone Commissions		1,407.61		
Discount on Utility Bills-5% for payment in 10 days		*17,577.56		17 577 50
Discount on Curry Bins—3% for payment in 10 days		17,577.30		17,577.56
		r		
MODAL OPEDAMION OF LIMITIMENS	AMOO 001 FO	### A COO DOO DO		0100.000.14
TOTAL—OPERATION OF UTILITIES	\$728,891.52	\$606,808.38		\$122,083.14
DEPARTMENT OF BUILDINGS AND GROUNDS:				
General Office Expense	10.000.00			21,106.78
PayrollsOffice Supplies and Expense				
Furniture and Equipment				
Miscellaneous General Expense	136.15			
General Material and Supplies				
Auto Service	1,663.32			
*Red.	TANK TO SERVE	- 10 -		

Operation and Maintenance of Buildings, Grounds and Utilities

EXPOSITION PERIOD

SCHEDULE E-13-Cont'd.

	Detail Expenses	Detail Income	Gross Expense and Income	Net Result
Exposition Buildings and Structures			132,135.69	129,281.92
Gross	98,060.49		102,100.00	
Office Supplies and Expense	669.36			
Furniture and Equipment	2,223.66 2,046.27			
General Material and Supplies	22,380.05			
Alterations and Repairs	2,565.73			
Contract Payments	2,466.49 1,316.83			
Freight, Express and Drayage	280.31			
Equipment Rental	126.50			
Income—Janitor Service for Exhibitors		2,853.77	2,853.77	
Roads and Paths				127,797.60
Payrolls	53,765.48			
Equipment	834.16 1,221.16			
Miscellaneous General Expense	849.63			
General Material and Supplies	9,189.92			
Contract Payments	41,572.38 12,947.56			
Auto Service.	7,417.31			
Sewers and Drains	1 401 40			5,380.21
Payrolls Equipment	4,401.49 41.60			
Miscellaneous General Expense	487.10			
General Material and Supplies	450.02			
Fences and Gates				3,987.46
Payrolls	3,218.24			3,00,110
Miscellaneous General Expense	78.42			
General Material and Supplies	690.80			
Fountains and Pools				9,419.65
Payrolls	6,401.56			
Equipment Rental	159.06 29.50			
Miscellaneous General Expense	430.59			
General Material and Supplies	2,107.19			
Auto Service	291.75			
Race Track, Drill Grounds, Polo and Ahtletic Fields				9,529.59
Payrolls	6,394.52			
Equipment	216.06 346.94			
General Material and Supplies	787.35			
Contract Payments	1,784.72			
Seawalls and Waterfront				2,030.58
Payrolls	1,002.72			
Miscellaneous General Expense	41.80			
General Material and Supplies	986.06	· · · · · · · · · · · · · · · · · · ·	,	
Display Lighting Features				61,790.33
Payrolls	50,489.90			
Office Supplies and Expense	45.40 28.36			
Miscellaneous General Expense	1,206.46			
General Material and Supplies	9,657.83			
Contract Paymenta	270.00 85.63			
Equipment Rental	6.75			
				57 497 71
Fireworks Display	388.53			57,437.51
Miscellaneous General Expense	42.85			
Material and Supplies	2,901.99			
Contract Payments	54,104.14			
65 Special Performances.	LIN MARKET			
Display Flags and Decorations	2 004 40			4,875.47
Payrolla	3,624.40 381.30			
General Material and Supplies	869.77			

=0

Operation and Maintenance of Buildings, Grounds and Utilities

EXPOSITION PERIOD

SCHEDULE E-13 -Cont'd.

	Gross Ex			pense	
	Detail Expenses	Detail Income	and Income	Net Result	
Nursery and Gardens				\$66,066.83	
Payrolls	\$47,146.41	,			
Office Supplies and Expense	31.69				
Miscellaneous General Expense	404.38 1,834.82				
Loam	1,782.80				
Freight, Express and Drayage	422.25				
Team Hire	312.00				
Contract Payments	3,163.77 968.71				
Honorarium to John McLaren.	10,030.00				
Cost per square yard of maintenance, .181/2c.					
Garbage Service				*3,503.84	
Gross			\$17,762.21		
Payrolls	2,608.98				
Office Supplies and Expense	154.25				
General Material and Supplies	2,461.59				
Contract Payments	12,537.39				
Income-Charges to Exhibitors and Concessionaires,		\$21,266.05	21,266.05		
Eunocitian Rubbich			DESCRIPTION OF THE PERSON OF T	*2 200 E7	
Exposition Rubbish	,		0.670.60	*2,308.57	
Payrolls	9,530.50		9,679.60		
Team Hire.	149.10				
Income—Charges to Exhibitors, Concessionaires, etc.,		11,988.17	11 029 17		
income—Charges to Exhibitors, Concessionaires, etc.,		11,985.17	11,938.17		
14,774 tons of garbage and rubbish removed or 51.3 tons per day, at an average cost of \$1.85 per ton.	1 1900				
Stock Exhibit				6,890.88	
Payrolls	1,870.19			CANCEL CONTRACTOR	
Miscellaneous General Expense	409.13				
General Material and Supplies	540.75				
Contract Payments	3,446.11				
Auto Service	489.70 135.00				
Treight, Express and Drayage	155.00				
Enlisted Men's Headquarters Entertainment				1,648.71	
Office Supplies and Expense	24.11				
Furniture and Equipment	80.39				
Miscellaneous General Expense General Material and Supplies	671.75 109.11				
Sundry Enterta nment	719.30				
Advertising	25.15				
Equipment Rental	18.90				
Maintenance of Grounds Equipment				479.79	
Payrolls	386.12				
General Material and Supplies	72.48 21.19				
Salvage Operation				3,975.29	
Payrolls	3,036.27				
Miscellaneous General Expense	428.28				
General Material and Supplies	21.53 302.50				
Freight, Express and Drayage	186.71				
		ı			
Exposition Auditorium Operation				2,845.93	
Gross	15 776 00		19,245.93		
PayrollsOffice Supplies and Expense	15,776.80 48.60				
Furniture and Equipment	160.51				
Miscellaneous General Expense	81.39				
General Material and Supplies	1,451.13				
Contract Payments	1,242.50				
Alterations and Repairs	485.00				
*1200	and the same of th				

DIVISION OF WORKS

Operation and Maintenace of Buildings, Grounds and Utilities

EXPOSITION PERIOD			SCHEDULE E-1	3-Cont'd.	
			Gross Expense		
	Detail Expenses	Detail Income	and Income	Net Result	
Income—Rentals		16,400.00	16,400.00		
California Counties Ruilding				0.671.10	
California Counties Building	6,186.07			9,671.49	
Office Supplies and Expense	504.82				
Furniture and Equipment	593.55				
Miscellaneous General Expense	482.01				
General Material and Supplies	611.30				
Auto Service	849.48				
Postage	254.51				
Traveling Expense	112.40				
Advertising	35.00 28.10		* * * * * * * * * * * *	*********	
Photo Supplies. Sundry Entertainment.	14.25				
TOTAL — DEPARTMENT OF BUILDINGS AND GROUNDS	\$570,911.60	\$52,507.99		\$518,403.61	
	\$0,0,0.1.00	402,001.00			
DEPARTMENT OF HEALTH AND SAFETY:					
General Office				4,049.09	
Payrolls	4,037.66				
General Material and Supplies	11.43				
Fire Protection				15,107.29	
Fire Protection	10,276.14			15,107.29	
Office Supplies and Expense	58.45				
Equipment	53.82				
Miscellaneous General Expense	123.34				
General Material and Supplies	912.16				
Contract Payments	3,078.38				
Equipment Rental	547.50				
Freight, Express and Drayage	57.50				
Fire Companies				85,771.22	
Gross	04.000.00		91,160.19		
Payrolls	84,423.56	**********			
Office Supplies and Expense	15.75				
Furniture and Equipment	99.75				
Miscellaneous General Expense	75.37 1,684.34				
General Material and Supplies Equipment Rental	4,838.00				
Freight, Express and Drayage	23.42				
90 Fireman and Officers.					
Income-Fire Alarm Installation and Extinguisher					
Rental		5,388.97	5,388.97		
High Pressure Water Service	***********		0.000	393.95	
Gross			643.95		
Payrolls	407.92				
Miscellaneous General Expense	106.88				
General Material and Supplies	129.15				
Income—High Pressure Water Connection Charges		250.00	250.00		
income—ingli Hessule water Connection Charges		200.00	*30.00		
Outside Fire Alarm Installation and Extinguisher Rental.				4,648.53	
Miscellaneous General Expense	17.33				
General Material and Supplies	49.98				
Equipment	80.22				
Equipment Rental	4,501.00				
A				0.000.00	
Sanitation and Hygiene	1.059.60			2,382.06	
Payrolls	1,953.60				
General Material and Supplies	389.08 39.38				
llospital Suppliea	39.33				
Guide Service			DESCRIPTION OF THE PARTY OF THE	4,145.05	
Gross			4,403.40	1,110.00	
Payrolls	3,368.10				
Office Supplies and Expense	59.15				
Furniture and Equipment	164.35				
General Material and Supplies	420.00				
Uniforms	391.80				
7 0.11 0		050.05	050.95		
Income—Guide Service		258.35	258.35		
TOTAL—DEPARTMENT OF HEALTH AND SAFETY	\$122,394.51	\$5,897.32		\$116,497.19	
-		,			

DIVISION OF WORKS Operation and Maintenance of Buildings, Grounds and Utilities

EXPOSITION PERIOD			SCHEDULE E-1	3 -Cont'd.
Special Accounts: Sundry Outside Work	Detail Expenses	Detail Income	Gross Expense and Income	Net Result *\$2,313.89
Gross	***************************************		\$10,522.47	φ2,310.03
Payrolls	\$5,684.74 498.88			
General Material and Supplies Freight, Express and Drayage	3,634.32 442.00			
Alterations and Repairs	262.53			
Income-Sundry Outside Work Service for Exhibitors,				
etc		\$12,836.36	12,836.36	
Kiosk Maintenance	405.00			425.92
General Material and Supplies	425.92			
LoamGross			2,029.35	1,349.51
Outside Payrolls	614.39		-,020.00	
Miscellaneous General Expense	79.35 986.86			
Loain and ManureTeam Hire.	$277.50 \\ 71.25$			
Income—Loam sales to Foreign Commissions, etc		679.84	679.84	
TOTAL—SPECIAL ACCOUNTS	\$12,977.74	\$13,516.20		*\$538.46
TOTAL—OPERATION AND MAINTENANCE OF BUILDINGS, GROUNDS AND UTILI- TIES	\$1,507,017.03	\$680,858.89		\$826,158.14
DIVISION	OF WORK	S		
Military Bureau and				
EXPOSITION PERIOD			SCHEDULE E	-14

Exposition Guards	Detail Expenses .	Detail Income	Gross Expense and Income	Net Result
Gross			\$313,043.59	\$313,015.64
Payrolls	\$258,908.45		\$515,045.J5 ·	
Office Supplies and Expense	1,077.97			
Furniture and Equipment	836.61			
Miscellaneous General Expense	788.43			
General Material and Supplies	2,103.67			
Secret Service	38,034.59			
Contract Payments	4,670.50			
Uniforms	4,202.52			
Auto Service	1,274.20			
Legal Expense	495.50			
Team Hire	430.65		=	
Traveling Expense	150.00			
Pamphlets and Booklets	70.50			
Income—Guards' Fines		\$27.95 4	27.95	
Military Bureau				533.23
Payrolls	443.95			000.20
Office Supplies and Expense	89.28			
TOTAL—MILITARY BUREAU AND EXPO- SITION GUARDS	\$313,576.82	\$27.95		\$ 313,548.87

The guards service was orgainzed in December, 1913, and grew to 700 men by the opening of the Exposition; later this was reduced to 300. The members of this organization performed police and watch duty, patrolled the buildings and grounds at all times, day and night, and in case of fire or disturbance, sent in such fire and police alarms as were necessary.

necessary.

In addition to the guards there were detectives and plain clothes men for the apprehension of suspicious characters and for accounting and detection of crime.

prevention and detection of crime.

Regular officers detailed from the United States Army were in command of the Guards and served without remuneration from the Exposition.

*Red.

DIVISION OF WORKS Emergency Hospital

SCHEDULE E-15

Emergency Hospital EXPOSITION PERIOD

	Detail Expenses	Detail Income	Gross Expense and Income	Net Result
EMERGENCY HOSPITAL				\$11,782.53
Payrolls. Office Supplies and Expense Furniture and Equipment Miscellaneous General Expense General Material and Supplies. Hospital Supplies	\$7,945.55 158.97 45.56 407.55 2,493.34 731.56			
Total cases handled during Exposition Period, 9,264. Number of patients retreated, 1,671.				
TOTAL—EMERGENCY HOSPITAL	\$11,782.53			\$11,782.53

TRAFFIC DEPARTMENT

EXPOSITION PERIOD			SCHEDULE E-17		
	Detail Europ	Detail Incom	Gross Expense	N-4 D	
	Detail Expenses	Detail Income	and Income	Net Result	
TRAFFIC DEPARTMENT, GENERAL OFFICE				\$8,135.18	
Payrolls	\$6,267.11				
Office Supplies and Expense	660.86				
Furniture and Equipment	91.43				
Miscellaneous General Expense	582.10				
General Material and Supplies	68.41 38.18				
Freight, Express and Drayage	427.09				
2 05(4)50					
EXPOSITION TERMINAL RAILWAY—RAILWAY OPERATION				9,928.4	
Gross			\$65,572.35		
Payrolls	14,361.90				
Outside Payrolls	17,737.06				
Office Supplies and Expense	432.76				
Equipment	164.65				
Miscellaneous General Expense	628.29 1,515.93				
Freight, Express and Drayage	19,493.69				
Equipment Rental	8,402.73				
Contract Payments.	1,522.50				
Cold Storage	646.80				
Loss and Damage Claims	519.00				
Postage	88.69				
Team Ilire	58.35				
Income—(Includes departmental charges)			55,613.91		
Railway Freight Service		\$38,086.35			
Equipment Rentals		46.50			
Express Revenue		6,039.54			
Special Delivery Service		, 11,471.52			
STORAGE WAREHOUSE DEPARTMENT				*3,205.00	
Gross			5,402.28		
Payrolls	4,938.56				
Office Supplies and Expense	28.07				
Furniture and Equipment	45.80				
Miscellaneous General Expense	51.67				
General Material and Supplies	25.19				
Equipment Rental	100.00 212.99				
Secret Service	212.99				
Income-Storage Service for Exhibitors, Concessionaires,		Mary Total			
etc		8,607.28	8,607.28	3	
EMPTY PACKAGE WAREHOUSE DEPARTMENT				*7,879.74	
Gross			3.531.57		
Payrolls	3,495.17		8/		
Miscellaneous General Expense	11.40				
Equipment Rental	25.00				
Income—Empty Package Storage Service for Exhibitors		11,411.31	11,411.31		

TRAFFIC DEPARTMENT

EXPOSITION PERIOD			17—Cont'd.	
	Detail Expenses	Detail Income	Gross Expense and Income	Net Result
WHARF OPERATION				950.75
Gross			1,615.63	
Payrolls	1,533.33			
Miscellaneous General Expense	97.69 14.61			
Income-Wharfage Tolls		694.88	694.88	
TOTAL—TRAFFIC DEPARTMENT	\$84,287.01	\$76,357.38		

⁴³¹ carloads of construction material and exhibits, inbound, and 273 carloads of exhibits and miscellaneous, outbound, were handled in Exposition Period.

FOREIGN OFFICE AND COMMISSIONS

EXPOSITION PERIOD		SCHEDULE E-18			
	Detail Expenses	Detail Income	Gross Expense and Income	Net Result	
Foreign Participation Office				\$16,531.88	
Payrolls	\$10,590.25				
Office Supplies and Expense	220.97				
Furniture and Equipment. Miscellaneous General Expense.	63.80 683.75				
Traveling Expense	2,856.01				
Freight, Express and Drayage	2,094.12				
Postage	22.98				
TOTAL—FOREIGN OFFICE AND COMMIS—					
SIONS	\$16,531.88			\$16,531.88	

SPECIAL EVENTS AND ATTRACTIONS

EXPOSITION PERIOD			SCHEDULE E	C-19
	Detail Expenses	Detail Income	Gross Expense and Income	Net Result
SPECIAL EVENTS, GENERAL OFFICE				\$17,022.03
Payrolls	\$14,262.85			
Office Supplies and Expense	339.94			
Furniture and Equipment	159.05			
Miscellaneous General Expense General Material and Supplies	$ \begin{array}{r} 293.51 \\ 30.50 \end{array} $			
California Nativity Lists	1,405.70			
Postage	335.01			
Equipment Rental	100.00			
Sundry Entertainment	82.50			
Freight, Express and Drayage	13.00			
SPECIAL EVENTS DOWN TOWN TICKET OFFICE				5,183,29
Payrolls	3,177.05			0,200.20
Office Supplies and Expense	9.20			
Furniture and Equipment	377.94			
Miscellaneous General Expense	269.10			
'Office Rent	1,350.00			
OPENING DAY—FEBRUARY 20, 1915				20,272.19
Payrolls	11,999.42			20,212.10
Office Supplies and Expense	213.75			
Miscellaneous General Expense	481.80			
General Material and Supplies	5,342.22			
Secret Service	1,266.10 833.40			
Traveling Expense. Sundry Entertainment.	57.50			
Equipment Rental	78.00			

SPECIAL EVENTS AND ATTRACTIONS

EXPOSITION PERIOD

SCHEDULE E-19 -Cont'd.

	Detail Expenses	Detail Income	Gross Expense and Income	Net Result
V	Dotail Expenses	Detail Theorite	and Income	
VANDERBILT CUP AND GRAND PRIX RACES			011797710	60,407.69
Gross	\$41,767.25		\$117,357.19	
Office Supplies and Expense	298.98			
Furniture and Equipment	2,774.07			
Miscellaneous General Expense	982.58 17,763.53			
Contract Payments	22,640.55			
Services Outside Representatives	3,490.77			
Traveling Expense	2,646.75 1,304.30			
Printing Tickets and Cards	221.60			
Prizes	16,000.00			
Team Hire	2,898.62			
Secret Service	2,201.30 953.49			
Equipment Rental.	548.34			
Pamphlets and Booklets	393.50			
Transportation of U. S. Troops	200.00			
Box for Mrs. Vanderbilt	100.00 171.56			
modanono and nepano	111.00			
Income—Grand Stand Boxes, etc		56,949.50	56,949.50	
Note.—Excessive cost resulted from postponement due to rain.				
Polo Tournament March 16 to May 1, 1915				\$33,146.80
Gross			\$49,922.05	
Payrolls	\$7,599.39			
Office Supplies and Expense Equipment Rental	313.86 100.00			
Miscellaneous General Expense	818.31			
General Material and Supplies	4,527.64			
Freight, Express and Drayage	17,691.29			
Traveling Expense	9,235.64 2,160.00			
Polo Players' Expenses	1,399.67			
Board of Grooms and Ponies	1,398.09			
Advertising	1,073.88 2,128.90			
Contract Payments Expenses Outside Representatives	752.88			
Tickets	300.00			
Legal Expenses	225.00			
Postage Pamphlets and Booklets	110.00 87.50			
1 amphicus and Dookicus				
Income—Grand Stand and Boxes		16,775.25	16,775.25	
MINIATURE AUTOMOBILE RACE—MAY 8 TO MAY 16, AND MAY				
20, 1915				*808.87
Gross	83.07		752.07	
PayrollsGeneral Material and Supplies	16.50			
Percentage of Gate Receipts.	652.50			
Income—Grand Stand		1,569.94	1,560.94	
BALLOON RACE AND ALTITUDE FLIGHT—JUNE 21, 1915				1,715.26
Outside Payrolls	101.11			
General Material and Supplies	98.39 266.80			
Advertising	1,248.96			
	2,213.00			
GOLF TOURNAMENTS-MAY 22, 1915.	0.111.77			6,111.55
Cash Prizes, Cups, Trophies and Medals	6,111.55			• • • • • • • • • • • • • •
FOURTH OF JULY CELEBRATION				6,304.39
Outside Payrolls	649.87			
Office Supplies and Expense	17.14 651,40			
Miscellaneous General Expense	2,008.44			
Advertising	1,106.38			
Prizes for Games and Races	1,100.00			
Traveling Expense	750.00 21.16			
rieigno, Express and Drayago	21.10			
*Red.				

SPECIAL EVENTS AND ATTRACTIONS

SCHEDULE E-19-Cont'd.

EXPOSITION PERIOD

	Detail Expenses	Detail Income	Gross Expense and Income	Net Result
AUTO RACES—JULY 10TH			\$354.25	\$*659.75
Payrolls	\$27.25			
Percentage of Gate Receipts. Income—Grand Stand Boxes and Seats	627.00	\$1,314.00	. 1,314.09	
AUTO RACES—OCTOBER 16TH and 17TH		,		*659.52
Gross. Payrolls.	42.95		1,055.48	
Advertising	351.50			
Percentage of Gate Receipts	651.03	1,715.00	1,715.00	
SAN FRANCISCO DAY-NOVEMBER 2, 1915				15,205.48
Payrolls Office Supplies and Expense	2,745.42 160.62			
Miscellaneous General Expense	682.14			
General Material and Supplies	999.83 3,016.14			
Souvenir Tickets Outside Employees and Ticket Sellers	2,085.00 1,276.91			
Gate Prizes	1,000.00			
Decoration of Autos and Floats	854.90 300.00			
Football Team	200.00			
Model of "Monitor" Norwegian Auxilliary—Viking	200.00 190.00			
Auto Service	188.20 988.62			
Secret Service	261.70			
Traveling Expense SPECIAL DAYS.	56.00			83,268.32
Payrolls	42,176.53			
Office Supplies and Expense	1,463.02 1,031.20			
Miscellaneous General Expense General Material and Supplies	1,149.99		,	
Traveling Expense	9,935.80 13,567.54			
Auto Service. Plaques, Medals and Trophies.	4,813.67 6,001.45			
Sundry Entertainment	1,396.65			
Freight, Express and Drayage	403.26 473.49			
Special Expense Photo Supplies	365.00 251.26			
Pamphlets and Booklets	152.50			
Advertising	86.96			123,368.29
Gross			\$138,763.54	
Payrolls. Office Supplies and Expense	7,200.81 695.60			
Furniture and Equipment Miscellaneous General Expense	150.00			
General Material and Supplies	4,016.35 4,440.15			
Advertising	33,380.37 16,141.97			
Exposition Preservation League	8,000.00			
Expense of Marine Corps Officers. Expenses of N. S. G. W	2,584.48 1,500.00			
Expenses of Japanese Association Expenses of San Francisco Hotel Company	668.61 706.32			
Expenses of School Children	306.70			
Expenses of Outside Representatives Transportation of Dancers, Singers and Musicians	1,324.50 2,339.40			
Carmel Pageant. Columbus Day	833.40 697.50			
Fall of Babylon	2,180.65			
Special Fire Works	1,200.00 1,734.25			
Automobile Service	1,693.66			
Costumes, Scenery and Decorations. Services of Dancers, Singers and Musicians	753.25 775.00			A
Art Smith, Aviation	27,380.00 16,228.50			
Liberty Bell Expense	1,042.60			
Traveling Expense. Sundry Entertainment.	352.15 176.02			
Secret Service	97.70 70.00			
Freight, Express and Drayage	93.60			
Income—Miscellaneous Special Events (Grand Stand, Reserved Seats, etc.)		\$15,395.25	15,395.25	
*Red	85	4.0,700.20	10,39 3.29	

SPECIAL EVENTS AND ATTRACTIONS

EXPOSITION PERIOD			9—Cont'd.	
	Detail Expenses	Detail Income	Gross Expense and Income	Net Result
CLOSING DAY				20,482.44
Payrolls	1,661.45			
Office Supplies and Expense	33.20			
Miscellaneous General Expense	1,230.57			
General Material and Supplies	123.97			
Closing Day Badges	7,500.00			
Advertising	3,046.62			
Contract Payments	2,425.88			
Printing Booklets and Folders—"The Lights Go Out"	1,631.75			
Building Floats	1,555.50			
Secret Service	726.50			
Dancers, Actors and Musicians.	547.00			
Dancers, Actors and Musicians	047.00			

\$390,359.62

MISCELLANEOUS DEPARTMENTS AND OFFICES Music

Rent	No. of the last of	Tusic			
Detail Expense	EXPOSITION PERIOD			SCHEDULE E	C-20
Detail Expense				Gross Expense	
MUSIC DEPARTMENT GENERAL OFFICE 18,044.87		Detail Evnenses	Detail Income		Not Regult
Payrolls	MUSIC DEPARTMENT CENERAL OFFICE	Detail Expenses			
Office Supplies and Expense. 505.13 Furniture and Equipment. 332.19 Miscellaneous General Expense. 190.63 General Material and Supplies. 32.44 Bottal of Music Library. 3,507.28 Pamphlets and Booklets. 66.60 Advertising. 32.50 Rent. 32.00 Frenjah, Express and Drayage. 24.39 Ferrital ALAL Concerts AND ATTRACTIONS. 64.302.11 Gross. 8,401.19 Office Supplies and Expense. 41.08 Furniture and Equipment. 90.00 Miscellaneous General Expense. 508.49 General Alacerial and Supplies. 1,409.38 Gueral Material and Supplies. 1,409.38 Gueral Material and Supplies. 1,409.38 Freight, Express and Drayage. 9,503.68 Pamphlets and Booklets. 753.28 Care of Organ. 300.00 Equipment Rental. 155.00 Photo Supplies. 44.20 Income. 74,626.02 Olga Steeb. \$40.50 Handel's Mes		13 556 77			
Furniture and Equipment. 332.19 Miscellaneous General Kapense. 190.03 General Material and Supplies. 32.44 Rental of Music Library. 3,500 Pamphlets and Booklets. 66.00 Advertising. 32.50 Rent. 32.00 Freight, Express and Drayage 24.39 Fastival. Hall. Concerns and Attractions. 64,202.11 Payrolls. 8,401.19 Office Supplies and Expense. 41.08 Furniture and Equipment. 90.00 Furniture and Equipment 90.00 General Material and Supplies. 1,406.95 Contract Payments to Performers and Artists. 41,343.03 Freight, Express and Drayage. 1,595.18 Advertising. 9,503.66 Pamphlets and Booklets. 753.28 Care of Organ. 300.00 Equipment Rental. 155.00 Photo Supplies. 44.20 General Material and Supplies. 40.00 Rental Material and Supplies. 1,406.95 Care of Organ. 300.00 Equipment Rental. 155.00 Flandel's Messiah. 46.00 Restelb. 46	Office Supplies and Evpenso				
Miscellaneous General Expense 190.63 32.44	Furniture and Fauinment				
General Material and Supplies 32.44 Rental of Music Library 3,500.00 Potage 672.82 Pamphlets and Booklets 660.00 Advertising 32.50 Rent 32.00 Freight, Express and Drayage 24.39 Ferrity, I. Hald, Concerts and Artactions 41.08 Gross Gross 64,202.11 Gross 74,623.91 Gross 74,626.02 Ferrity and Equipment 60.00 Miscellaneous General Expense 568.40 General Material and Supplies 41.08 General Material and Supplies 41,408,98 General Material and Supplies 41,4343.03 Freight, Express and Drayage 1,505.18 Advertising 9,543.68 Pamphlets and Booklets 733.28 Care of Organ 300.00 Equipment Rental 150.00 Photo Supplies 44.20 Gross 74,026.02	Missellanous Conoral Erranse				
Rental of Music Library 3,500.00 Pontage 672.82 Pamphlets and Booklets 66.00 Advertising 32.00 Rent 32.00 Freight, Express and Drayage 24.39 Farsival Hall Coxcerts And Attractions 42.39 Payrolls 5,401.19 Office Supplies and Expense 41.08 Furniture and Equipment 50.00 Miscellaneous General Expense 588.49 Contract Payments to Performers and Artists 41.343.03 Freight, Express and Drayage 1.345.18 Advertising 9.503.68 Pamphlets and Booklets 753.88 Care of Organ 300.00 Equipment Rental 155.00 Photo Supplies 44.20 Income 540.50 Olga Steeb 540.50 Handel's Messiah 461.50 Stabat Mater 325.00 250 Voices 220.50 Grass 155.40 Okaland Schools 155.40 Oka					
Postage	D-4-1 - (Marie I :harm				
Pamphlets and Booklets	Destar of Music Library				
Advertising 32.50	Postage				
Rent	Pamphiets and Bookiets				
Freight, Express and Drayage	Advertising				
Festival Hall Concerts and Attractions Formula For	Rent				
Festival Hall Concerts and Attractions Formula For	Freight, Express and Drayage	24.39			
Gross.	FESTIVAL HALL CONCERTS AND ATTRACTIONS				*10,423.91
Payrolls				64,202.11	
Office Supplies and Expense		8,401.19			
Furniture and Equipment. 90.00 Miscellaneous General Expense. 568.49 General Material and Supplies. 1,406.98 Contract Payments to Performers and Artists. 41,313.03 Freight, Express and Drayage. 1,505.18 Advertising. 9,503.88 Pamphlets and Booklets. 753.28 Care of Organ. 300.00 Equipment Rental. 155.00 Photo Supplies. 44.20 Income. 74,626.02 Oliga Steeb. \$40.50 Handel's Messiah. 461.50 Stabat Mater. 2020.50 Stabat Mater. 2020.50 Stabat Mater. 2020.50 Ulelen Keller. 244.50 Creation. 545.50 Ookland Schools. 155.40 Marie Sloos. 1975 Edwin Markham. 104.50 California Glee Club. 92.25 Dr. Kingsley's Concert. 223.50 California Glee Club. 92.25 Dr. Kingsley's Concert. 234.80 Brahm's Requiem. 234.80 Brahm's Requiem. 243.25 La Loie Faller. 5400.20 St. Saens. 96,62.25 Chicago Sunday Evening Choir. 75,75 Trojan Women. 2,213.25 Vaudeville Show. 400.00 Mormon Choir. 57,705 Composers Concert. 57,000 Genam Sengerbund 140.25 Inistal String Quartette. 106.00 Flora Morn. 109,500 Frizz Kreisler. 1,167.90 Frizz Kreisler. 2,2018.90 Frizz Kreisler. 1,167.90 Frizz Kreisler. 2,2018.90 Frizz Kreisler. 2,2018.90 Frizz Kreisler. 2,2018.90 Frizz Kreisler. 1,167.90 Frizz Kreisler. 2,2018.90 Frizz Kreisler. 3,202.50 Frizz Kreisler. 3,203.50 Friz	Office Supplies and Expense	. 41.08			
Miscellaneous General Expense. 568.49 General Material and Supplies 1,406.98 Contract Payments to Performers and Artists 41,343.03 Freight, Express and Drayage. 1,595.18 Advertising. 9,503.68 Pamphlets and Booklets. 753.28 Care of Organ. 300.00 Equipment Rental. 155.00 Photo Supplies. 44.20 1,500.00 Photo Supplies. 44.20 1,500.00	Furniture and Equipment				
General Material and Supplies 1,406.98 Contract Payments to Performers and Artists 41,343.03 Freight, Express and Drayage 1,595.18 Advertising 9,503.68 Pamphlets and Booklets 753.28 Care of Organ 300.00 Equipment Reutal 155.00 Photo Supplies 44.20 Theorem 74,626.02 Theo	Miscellaneous General Expense				
Contract Payments to Performers and Artists. Freight, Express and Drayage. 1, 195.18 Advertising. 9, 503,68 Pamphlets and Booklets. 733,28 Care of Organ. 300,00 Equipment Reutal. 155,00 Photo Supplies. 44.20 Income. 74,626,02 Olga Steeb. 461,50 Stabat Mater. 325,00 250 Voices. 200,50 Helen Keller. 2444,50 Creation. 545,50 Oakland Schools. 197,5 Edwin Markham. 16,50 California Glee Club. 97, Kingsley's Concert. 233,25 California Glee Club. 98,244,80 Brahm's Requiem. 233,25 La Loie Fuller. 234,480 Brahm's Requiem. 233,25 Chicago Sunday Evening Choir. 75,75 Trojan Women. 2213,25 Composers Concert. 87,900 German Saengerbund. Mormon Choir German Saengerbund. 16,600 Flora Mora. 166,00 Flora Mora. 19,95 Composers Concert. 87,900 German Saengerbund. 167,900 Fritz Kreisler. 166,00 Flora Mora. 19,950 Fritz Kreisler. 1,167,90 Fritz Kreisler. 1,167,90 Fritz Kreisler. 2,144,60 Artisis' Concert. 1,100,60 Oakland School Band Victor Herbert Concerts. 1,244,60 Artisis' Concert. 1,100,60 Oakland School Band Victor Herbert Concerts. 1,281,25 Organ Recitals—As per analysis following. 30,789,70	General Material and Supplies				
Freight, Express and Drayage 1,595,18	Contract Payments to Performers and Artists				
Advertising 9,503.68 Pamphlets and Booklets 7533.28 Care of Organ 300.00 Equipment Rental 155.00 Photo Supplies 44.20 Income 74,626.02 Olga Steeb \$40.50 Handel's Messiah 461.50 Stabat Mater 325.00 250 Voices 200.50 Helen Keller 244.50 Creation 545.50 Oakland Schools 155.40 Marie Sloss 155.40 Marie Sloss 155.40 Marie Sloss 155.40 Marie Sloss 19.75 Edwin Markham 146.50 California Glee Club 92.25 Dr. Kingsley's Concert 233.25 La Loie Fuller 5400.00 St. Saens 9,672.25 Chicago Sunday Evening Choir 75.75 Trojan Women 2,213.25 Vaudeville Show 400.00 Mormon Choir 377.25 Composers Concert 879.00 German Saengerbund 440.25 Inistal Streiber 9,100.00 Flora Mora 100.50 Fritz Kreisler 2,444.60 Artists' Concert 1,100.60 Oakland Schools 100.50 Fritz Kreisler 1,273.25 Elijah 1,167.90 Fritz Kreisler 2,446.60 Artists' Concert 1,100.60 Oakland School Band 90.10 Victor Herbert Concerts 1,265 J. D. Barry—Lectures 1,265 J. D. Barry—Lectures 1,265 J. D. Barry—Lectures 1,265 J. D. Barry—Lectures 1,261.25 Organ Recitals—As per analysis following 30,789.70	Freight Evnress and Dravage				
Pamphlets and Booklets 733.28 Care of Organ 300.00 Equipment Rental 155.00 Photo Supplies 44.20 Income 74,626.02 Olga Steeb \$40.50 Handel's Messiah 461.50 Stabat Mater 225.00 250 Voices 200.50 Helen Keller 244.50 Creation 345.50 Oakland Schools 155.40 Marie Sloss 19.75 Edwin Markham 146.50 California Glee Club 92.25 Dr. Kingsley's Concert 2,344.80 Brahm's Requiem 233.25 La Loie Fuller 5,400.00 St. Saens 9,672.25 Chicago Sunday Evening Choir 75.75 Trojan Women 2,213.25 Vaudeville Show 400.00 Morrono Choir 3,772.25 Composers Concert 879.00 German Saengerbund 140.25 Inisfail String Quartette 166.00 Flora Mora 1,167.90	Advertising				
Care of Organ 300.00 Equipment Rental 155.00 Photo Supplies 44.20 Income 74,626.02 Olga Steeb \$40.50 Handel's Messiah 461.50 Stabat Mater 325.00 250 Voices 200.50 Ilelen Keller 244.50 Creation 545.50 Oakland Schools 155.40 Marie Sloss 19.75 Edwin Markham 146.50 California Glee Club 92.25 Dr. Kingsley's Concert 2,344.80 Brahm's Requiem 233.25 La Loie Fuller 5,400.00 St. Saens 9,672.25 Chicago Sunday Evening Choir 75.75 Trojan Women 2,213.25 Vaudeville Show 400.00 Mormon Choir 3,772.25 Composers Coneert 879.00 German Saengerbund 440.25 Inisfail String Quartette 166.00 Flora Mora. 109.50 Ignace J. Paderewski 5,707.37	Pemphlets and Rooklets				
Equipment Rental 155.00 Photo Supplies 44.20 Income. 74,626.02 Olga Steeb \$40.50 Handel's Messiah 461.50 Stabat Mater 325.00 250 Voices 200.50 Helen Keller 244.50 Creation 545.50 Oakland Schools 155.40 Marie Sloss 19.75 Edwin Markham 146.50 California Glee Club 92.25 Dr. Kingsley's Concert 233.25 Dr. Kingsley's Concert 233.25 La Loie Fuller 540.00 St. Saens 9672.25 Chicago Sunday Evening Choir 75.75 Trojan Women 22,13.25 Vaudeville Show 400.00 Morron Choir 3,772.25 Composers Concert 879.00 German Saengerbund 440.25 Inisfail String Quartette 166.00 Flora Mora 1972.77 Damrosch Concert 1,100.60 Flora Mora 1,177.90 Fritz Kreisler 2,189.00 Verdi Requiem 1,177.90 Fritz Kreisler 2,189.00 Verdi Requiem 4,100.60 Oakland School Band 90.10 Victor Herbert Concerts 1,100.60 Oakland School Band 90.10 Victor Herbert Concerts 1,281.25 Organ Recitals—As per analysis following 30,789.70	Care of Organ				
Photo Supplies	Fourment Poutal				
Income	Dhata Supplies				
Olga Steeb \$40.50 Handel's Messiah 461.50 Stabat Mater 325.00 250 Voices 200.50 Illeen Keller 244.50 Creation 545.50 Oakland Schools 155.40 Marie Sloss 19.75 Edwin Markham 146.50 California Glee Club 92.25 Dr. Kingsley's Concert 2,344.80 Brahm's Requiem 233.25 La Loie Fuller 5,400.00 St. Saens 9,672.25 Chicago Sunday Evening Choir 75.75 Trojan Women 2,213.25 Vaudeville Show 400.00 Mormon Choir 3,772.25 Composers Concert 879.00 German Saengerbund 440.25 Inisfail String Quartette 166.00 Flora Mora 109.50 Ignaee J. Paderewski 5,707.37 Damrosch Concert 1,273.25 Elijah 1,167.90 Fritz Kreisler 2,018.90 Verdi Requiem 2,446.60 </th <th></th> <th>44.20</th> <th></th> <th></th> <th></th>		44.20			
Handel's Messiah				74,626.02	
Handel's Messiah	Olga Steeb				
250 Voices 200.50	Handel's Messiah				
250 Voices 200.50	Stabat Mater		325.00		
Creation 545.50 Oakland Schools 155.40 Marie Sloss 19.75 Edwin Markham 146.50 California Glee Club 92.25 Dr. Kingsley's Concert 2,344.80 Brahm's Requiem 233.25 La Loie Fuller 5,400.00 St. Saens 9,672.25 Chicago Sunday Evening Choir 75.75 Trojan Women 2,213.25 Vaudeville Show 400.00 Mormon Choir 3,772.25 Composers Concert 879.00 German Saengerbund 440.25 Inisfail String Quartette 166.00 Flora Mora 109.50 Ignace J. Paderewski 5,707.37 Damrosch Concert 1,273.25 Elijah 1,167.90 Fritz Kreisler 2,018.90 Verdi Requiem 2,446.60 Artists' Concert 1,100.60 Oakland School Band 90.10 Victor Herbert Concerts 812.65 J. D. Barry—Lectures 1,281.25 Organ	250 Voices		200.50		
Creation 545.50 Oakland Schools 155.40 Marie Sloss 19.75 Edwin Markham 146.50 California Glee Club 92.25 Dr. Kingsley's Concert 2,344.80 Brahm's Requiem 233.25 La Loie Fuller 5,400.00 St. Saens 9,672.25 Chicago Sunday Evening Choir 75.75 Trojan Women 2,213.25 Vaudeville Show 400.00 Mormon Choir 3,772.25 Composers Concert 879.00 German Saengerbund 440.25 Inisfail String Quartette 166.00 Flora Mora 109.50 Ignace J. Paderewski 5,707.37 Damrosch Concert 1,273.25 Elijah 1,167.90 Fritz Kreisler 2,018.90 Verdi Requiem 2,446.60 Artists' Concert 1,100.60 Oakland School Band 90.10 Victor Herbert Concerts 812.65 J. D. Barry—Leetures 1,281.25 Organ Recitals—As per analysis following 30,789.70	Helen Keller		244.50		
Oakland Schools 155.40 Maric Sloss 19.75 Edwin Markham 146.50 California Glee Club 92.25 Dr. Kingsley's Concert 2,344.80 Brahm's Requiem 233.25 La Loie Fuller 5,400.00 St. Saens 9,672.25 Chicago Sunday Evening Choir 75.75 Trojan Women 2,213.25 Vaudeville Show 400.00 Mormon Choir 3,772.25 Composers Concert 879.00 German Saengerbund 440.25 Inisfail String Quartette 166.00 Flora Mora 109.50 Ignace J. Paderewski 5,707.37 Damrosch Concert 1,273.25 Elijah 1,167.90 Pritz Kreisler 2,018.90 Verdi Requiem 2,446.60 Artists' Concert 1,100.60 Oakland School Band 90.10 Victor Herbert Concerts 812.65 J. D. Barry—Lectures 1,281.25 Organ Recitals—As per analysis following 30,789.70	Creation		545.50		
Marie Sloss 19.75 Edwin Markham - 146.50 California Glee Club 92.25 Dr. Kingsley's Concert 2,344.80 Brahm's Requiem 233.25 La Loie Fuller 5,400.00 St. Saens 9,672.25 Chicago Sunday Evening Choir 75.75 Trojan Women 2,213.25 Vaudeville Show 400.00 Mormon Choir 3,772.25 Composers Concert 879.00 German Saengerbund 440.25 Inisfail String Quartette 166.00 Flora Mora 109.50 Ignace J. Paderewski 5,707.37 Damrosch Concert 1,273.25 Elijah 1,167.90 Fritz Kreisler 2,018.90 Verdi Requiem 2,446.60 Artists' Concert 1,100.60 Oakland School Band 90.10 Victor Herbert Concerts 812.65 J. D. Barry—Lectures 1,281.25 Organ Recitals—As per analysis following 30,789.70	Oakland Schools		155.40		
Edwin Markham 146.50 California Glee Club 92.25 Dr. Kingsley's Concert 2,344.80 Brahm's Requiem 233.25 La Loie Fuller 5,400.00 St. Saens 9,672.25 Chicago Sunday Evening Choir 75.75 Trojan Women 2,213.25 Vaudeville Show 400.00 Mormon Choir 3,772.25 Composers Concert 879.00 German Saengerbund 440.25 Inisfail String Quartette 166.00 Flora Mora 199.50 Ignace J. Paderewski 5,707.37 Damrosch Concert 1,273.25 Elijah 1,167.90 Fritz Kreisler 2,018.90 Verdi Requiem 2,446.60 Artists' Concert 1,100.60 Oakland School Band 90.10 Victor Herbert Concerts 812.65 J. D. Barry—Lectures 1,281.25 Organ Recitals—As per analysis following 30,789.70	Marie Sloss		19.75		
California Glee Club 92.25 Dr. Kingsley's Concert 2,344.80 Brahm's Requiem 233.25 La Loie Fuller 5,400.00 St. Saens 9,672.25 Chicago Sunday Evening Choir 75.75 Trojan Women 2,213.25 Vaudeville Show 400.00 Mormon Choir 3,772.25 Composers Concert 879.00 German Saengerbund 440.25 Inisfail String Quartette 166.00 Flora Mora 109.50 Ignace J. Paderewski 5,707.37 Damrosch Concert 1,273.25 Elijah 1,167.90 Fritz Kreisler 2,018.90 Verdi Requiem 2,446.60 Artists' Concert 1,100.60 Oakland School Band 90.10 Victor Herbert Concerts 812.65 J. D. Barry—Lectures 1,281.25 Organ Recitals—As per analysis following 30,789.70	Edwin Markham		• 146.50		
Dr. Kingsley's Concert 2,344.80 Brahm's Requiem 233.25 La Loie Fuller 5,400.00 St. Saens 9,672.25 Chicago Sunday Evening Choir 75.75 Trojan Women 2,213.25 Vaudeville Show 400.00 Mormon Choir 3,772.25 Composers Concert 879.00 German Saengerbund 440.25 Inisfail String Quartette 166.00 Flora Mora 109.50 I gnace J. Paderewski 5,707.37 Damrosch Concert 1,273.25 Elijah 1,167.90 Fritz Kreisler 2,018.90 Verdi Requiem 2,446.60 Artists' Concert 1,100.60 Oakland School Band 90.10 Victor Herbert Concerts 812.65 J. D. Barry—Lectures 1,231.25 Organ Recitals—As per analysis following 30,789.70	California Glee Club		92.25		
Brahm's Requiem 233.25 La Loie Fuller 5,400.00 St. Saens 9,672.25 Chicago Sunday Evening Choir 75.75 Trojan Women 2,213.25 Vaudeville Show 400.00 Mormon Choir 3,772.25 Composers Concert 879.00 German Saengerbund 440.25 Inisfail String Quartette 166.00 Flora Mora 109.50 Ignaee J. Paderewski 5,707.37 Damrosch Concert 1,273.25 Elijah 1,167.90 Fritz Kreisler 2,018.90 Verdi Requiem 2,446.60 Artists' Concert 1,100.60 Oakland School Band 90.10 Victor Herbert Concerts 812.65 J. D. Barry—Lectures 1,281.25 Organ Recitals—As per analysis following 30,789.70	Dr. Kingslev's Concert				
La Loie Fuller 5,400.00 St. Saens 9,672.25 Chicago Sunday Evening Choir 75.75 Trojan Women 2,213.25 Vaudeville Show 400.00 Mormon Choir 3,772.25 Composers Concert 879.00 German Saengerbund 440.25 Inisfail String Quartette 166.00 Flora Mora 109.50 Ignace J. Paderewski 5,707.37 Damrosch Concert 1,273.25 Elijah 1,167.90 Fritz Kreisler 2,018.90 Verdi Requiem 2,446.60 Artists' Concert 1,100.60 Oakland School Band 90.10 Victor Herbert Concerts 812.65 J. D. Barry—Lectures 1,281.25 Organ Recitals—As per analysis following 30,789.70	Brahm's Requiem				
St. Saens 9,672.25 Chicago Sunday Evening Choir. 75.75 Trojan Women. 2,213.25 Vaudeville Show. 400.00 Mormon Choir. 3,772.25 Composers Concert 879.00 German Saengerbund. 440.25 Inisfail String Quartette 166.00 Flora Mora. 109.50 Ignaee J. Paderewski 5,707.37 Damrosch Concert 1,273.25 Elijah. 1,167.90 Fritz Kreisler 2,018.90 Verdi Requiem. 2,446.60 Artists' Concert 1,100.60 Oakland School Band 90.10 Victor Herbert Concerts 812.65 J. D. Barry—Lectures 1,281.25 Organ Recitals—As per analysis following 30,789.70	La Loie Fuller				
Chicago Sunday Evening Choir 75.75 Trojan Women 2,213.25 Vaudeville Show 400.00 Mormon Choir 3,772.25 Composers Concert 879.00 German Saengerbund 440.25 Inisfail String Quartette 166.00 Flora Mora 109.50 Ignace J. Paderewski 5,707.37 Damrosch Concert 1,273.25 Elijah 1,167.90 Fritz Kreisler 2,018.90 Verdi Requiem 2,446.60 Artists' Concert 1,100.60 Oakland School Band 90.10 Victor Herbert Concerts 812.65 J. D. Barry—Lectures 1,281.25 Organ Recitals—As per analysis following 30,789.70	St. Saens				
Trojan Women 2,213.25 Vaudeville Show 400.00 Mormon Choir 3,772.25 Composers Concert 879.00 German Saengerbund 440.25 Inisfail String Quartette 166.00 Flora Mora. 109.50 Ignaee J. Paderewski 5,707.37 Damrosch Concert 1,273.25 Elijah 1,167.90 Fritz Kreisler 2,018.90 Verdi Requiem 2,446.60 Artists' Concert 1,100.60 Oakland School Band 90.10 Victor Herbert Concerts 812.65 J. D. Barry—Lectures 1,281.25 Organ Recitals—As per analysis following 30,789.70	Chicago Sunday Evening Choir				
Vaudeville Show 400.00 Mormon Choir 3,772.25 Composers Concert 879.00 German Saengerbund 440.25 Inisfail String Quartette 166.00 Flora Mora 109.50 Ignaee J. Paderewski 5,707.37 Damrosch Coneert 1,273.25 Elijah 1,167.90 Fritz Kreisler 2,018.90 Verdi Requiem 2,446.60 Artists' Coneert 1,100.60 Oakland School Band 90.10 Victor Herbert Coneerts 812.65 J. D. Barry—Lectures 1,281.25 Organ Recitals—As per analysis following 30,789.70	Troign Women				
Mormon Choir	Vaudeville Show				
Composers Concert 879.00 German Saengerbund 440.25 Inisfail String Quartette 166.00 Flora Mora. 109.50 Ignace J. Paderewski 5,707.37 Damrosch Concert 1,273.25 Elijah. 1,167.90 Fritz Kreisler 2,018.90 Verdi Requiem 2,446.60 Artists' Concert 1,100.60 Oakland School Band 90.10 Victor Herbert Concerts 812.65 J. D. Barry—Lectures 1,281.25 Organ Recitals—As per analysis following 30,789.70	Mormon Choir				
German Saengeround	Cornogers Concert				
Inisfall String Quartette 166.00	German Saangerhund				
Flora Mora.	Iniciail String Quartetto				
Ignace J. Paderewski 5,707.37 Damrosch Concert 1,273.25 Elijah 1,167.90 Fritz Kreisler 2,018.90 Verdi Requiem 2,446.60 Artists' Concert 1,100.60 Oakland School Band 90.10 Victor Herbert Concerts 812.65 J. D. Barry—Lectures 1,281.25 Organ Recitals—As per analysis following 30,789.70	Flore More				
Damrosch Coneert 1,273.25 Elijah 1,167.90 Fritz Kreisler 2,018.90 Verdi Requiem 2,446.60 Artists' Concert 1,100.60 Oakland School Band 90.10 Victor Herbert Concerts 812.65 J. D. Barry—Lectures 1,281.25 Organ Recitals—As per analysis following 30,789.70					
Elijah	Demost Count				
Fritz Kreisler 2,018.90 Verdi Requiem 2,446.60 Artists' Concert 1,100.60 Oakland School Band 90.10 Victor Herbert Concerts 812.65 J. D. Barry—Lectures 1,281.25 Organ Recitals—As per analysis following 30,789.70	trial				
Verdi Requiem 2,446.60 Artists' Concert 1,100.60 Oakland School Band 90.10 Victor Herbert Concerts 812.65 J. D. Barry—Lectures 1,281.25 Organ Recitals—As per analysis following 30,789.70					
Artists' Concert 1,100.60 Oakland School Band 90.10 Victor Herbert Concerts 812.65 J. D. Barry—Lectures 1,281.25 Organ Recitals—As per analysis following 30,789.70					
Oakland School Band 90.10 Victor Herbert Concerts 812.65 J. D. Barry—Lectures 1,281.25 Organ Recitals—As per analysis following 30,789.70	verdi Requiem				
Victor Herbert Concerts 812.65 J. D. Barry—Lectures 1,281.25 Organ Recitals—As per analysis following 30,789.70	Artists' Concert				
J. D. Barry—Lectures 1,281.25 Organ Recitals—As per analysis following 30,789.70	Uakland School Band				
Organ Recitals—As per analysis following	Victor Herbert Concerts				
Organ Recitals—As per analysis following	J. D. Barry—Lectures				
*Red. 86	Organ Recitals—As per analysis following		30,789.70		
	*Red.	86			

MISCELLANEOUS DEPARTMENTS AND OFFICES Music—Organ Recitals, Festival Hall

EXPOSITION PERIOD

EXPOSITION PERIOD

MEMORANDUM ANALYSIS

SCHEDULE E-20-Cont'd.

	Number of		
Organist	Recitals	Attendance	Income
	25	8,239	\$\$23.85
Wallace Sabin	70	65,858	6.585.85
Clarence Eddy	14	4,883	488.25
Uda Waldrop	4	519	129.75
J. P. Davis	$\frac{\pi}{2}$	305	76.25
L. H. Eaton	$ ilde{5}$	877	219.25
Bayley	4	414	103.50
Doane	10	1,412	353.00
Fleissner	i	173	43.25
Stoddard	î	171	42.75
Hastings	1	139	34.75
Sissons	1	116	29.00
Blakeley	2	619	61.90
W. W. Carreith	1	16	1.60
Frank W. Chace	. 2	1,153	115.25
John J. McClellan	5	3,725	372.50
Richard K. Biggs	3	1,120	112.00
Frederick Chubb	4	1,515	151.50
Sidney C. Durst	5	1,337	133.70
F. W. Goodrich	4	1,525	152.50
H. B. Jepson	5	1,261	126.10
James T. Quarles	5	1,228	122.80
Palmer Christian	4	831	83.10
Albert D. Jordan	4	1,123	112.30
Archibald T. Davison	4	1,674	167.40
H. Hunt	3	805	80.50
Geo. W. Andrews	5	1,716	171.60
Samuel A. Baldwin	5	1,872	187.20
Clarence Dickinson	5	2,118	211.80
Charles Heinroth	5	2,291	229.10
Ernest Kroeger	4	1,857	185.70
William J. Gomph	5	1,793	179.30
S. F. Musical Teachers' Association	1	956	95.60
Doctor M. O'Connell	4	1,894	189.40
J. Galloway	3	1,282	128.20
D. R. Phillipi	5	2,658	265.80
J. W. Andrews	5	2,342	234.20
S. Salter	5	4,025	402.50
T. T. Noble	6	6,291	629.10
Lucien Becker	3	1,649	164.90
James D. D. Comey	$\frac{4}{2}$	2,821	282.10 194.80
H. Gregson	5 6	1,948	352.00
W. L. Farnum	•	3,520	316.70
Frank S. Adams	$\frac{4}{5}$	3,167	302.10
H. L. Vibbard	0 1	3,021	32.10
H. F Schenint	$\frac{1}{5}$	$\frac{321}{2,024}$	202.40
Art Hyde	5	1,137	113.70
W. C. McFarlane E. H. Lemare	121	149,968	14,996.80
E. H. Demare	121	140,000	14,000.00
TOTAL	400	201 700	@20.700.70
TOTAL	406	301,709	\$30,789.70
			THE RESERVE OF THE PARTY OF THE

Music—Continued

Exposition Orchestra Gross Payrolls Furniture and Equipment Miscellaneous General Expense Insurance on Music Library. Contract Payments Freight, Express and Drayage Traveling Expense	\$168,709.12 451.00 26.75 337.50 251.40 161.61 148.35	Detail Income	Gross Expense and Income \$170,085.73	Net Result \$86,380.08
Income Exposition Orchestra—Rental from Yellowstone Park Concession Exposition Orchestra—Festival Hall	173.30	\$77,500.00 6,205.65	83,705.65	
OFFICIAL BAND	78,873.25	157.40	78,873.25 157.40	78,715.85

MISCELLANEOUS DEPARTMENTS AND OFFICES Music

EXPOSITION PERIOD

SCHEDULE E-2)-Cont'd.

			Gross Expense	
	Detail Expenses	Detail Income	and Income	Net Result
BAND CONCERTS—MISCELLANEOUS EXPENSE				2,223.51
Payrolls	811.79			
Equipment	· 131.00			
Miscellaneous General Expense	23.90		and the second	**********
Material and Supplies Freight, Express and Drayage	16.26 634.60			
Auto Service	440.96			
Contract Payments	165.00			
	The state of the s			
Pares' French Band				52,226.09
Gross			53,478.09	
Contract Payments	48,651.69		Protection A. S.	
Traveling Expense	4,460.00			
Freight, Express and Drayage	338.75			
M scellaneous General Expense	27.65			
Income—Festival Hall Concerts		1,252.00	1,252.00	
			1,100	
Sousa's Band				52,805.25
Gross—Contract Payments	54,000,00		54,000.00	
Income—Festival Hall Concerts		1,194.75	1,194.75	
			The state of the state of	
BOSTON BAND			MANAGERIA	44,849.98
Contract Payments	44,849.98	· SERVICE ASSESSED.	A CONTRACTOR OF S	V
CREATORE BAND				30,000.00
Contract Payments	30,000.00			
Thaviu's Band				28,553.00
- Contract Payments	28,553.00			27
TO the following from the party				
Conway's Band				24,538.94
Contract Payments	24,538.94			
PHILIPPINE BAND				24,247.50
Contract Payments	24,247.50			
INNES BAND			1994.7060000	19,500.00
Contract Payments	19,500.00			
	Parket			
All the real of the second sec			. ARTITALE	A CONTRACTOR OF THE
Pelz Band				8,000.00
Contract Payments	8,000.00			
Power Swamper Occurrent				1 407 77
Boston Symphony Orchestra			0.000.77	1,497.75
Gross.	021.05		2,303.75	
Outside Payrolls. Miscellaneous General Expense (W. H. Leahy)	231.25 2,065.00			
Miscellaneous General Expense (W. H. Leany)	7.50			
		NO PORT APPROPRIATE	DE BERLEVICE COLOR	Made
Income—Boston Symphony Orchestra (Balance from W. H.				
Leahy)		806.00	806.00	*******
Concer's not handled directly by the Exposition Company.				
TOTAL—MUSIC	\$623,800.73	\$161,741.82		\$462,058.91

MISCELLANEOUS DEPARTMENTS AND OFFICES

Conventions and Societies

EXPOSITION PERIOD			SCHEDULE I	SCHEDULE E-21	
	Detail Expenses	Detail Income	Gross Expense and Income	Net Result	
Company on Same Company	2 cean 13 cpenses	Detail Medine			
Conventions and Societies, General Office.	\$19,365.03			\$40,781.79	
Office Supplies and Expense	2,037.04	***********			
Furniture and Equipment	221.20				
Miscellaneous General Expense	1,081.45 51.10				
Pamphlets and Booklets	5,662.57				
Postage	4,634.58				
Traveling Expense. Sundry Entertainment.	2,683.27 2,452.15				
Telegraph and Cables	1,080.78				
Clippings	386.76				
Office Rent Auto Service	311.50 341.60				
Freight, Express and Drayage	361.85				
Advertising	91.30				
Photo Supplies	19.61				
Norwegian Participation—Musical Organization	4,598.33			4,598.33	
World's Insurance Congress				5,327.57	
Payrolls	1,494.43			0,021.01	
Office Supplies and Expense	847.62				
Furniture and Equipment. Miscellaneous General Expense.	477.60 411.87				
General Material and Supplies	48.10				
Postage	1,236.95				
Pamphlets and Booklets	586.95 154.05				
Office Rent	70.00				
		THE REAL PROPERTY.			
HOTEL BUREAU			015 HD0 HD	6,335.70	
Gross	9,025.23		\$15,736.78		
Office Supplies and Expense	1,047.60				
Furniture and Equipment	205.95				
Miscellaneous General Expense	2,852.22 4.75				
Office Rent	1,880.91				
Pamphlets and Booklets	200.00				
Advertising	200.00 170.00	• • • • • • • • • • • • •			
Traveling Expense	144.85				
Freight, Express and Drayage	5.27				
To the state of th			0.401.00		
Income Hotel Bureau Subscriptions		8,901.08	9,401.08		
Hotel Bureau Special Income—Advertisements		500.00			
AMERICAN NEWSPAPER MEN'S DAY				2,717.06	
Payrolls. Office Supplies and Expense.	55.89 14.47				
Miscellaneous General Expense	184.98				
General Material and Supplies	20.41				
Expense of Representatives	1,751.81 401.00				
Auto Service	288.50				
Payrolls.	111.00			3,442.41	
Office Supplies and Expense.	64.32				
Miscellaneous General Expense	335.69				
General Material and Supplies	919.91 1,786.63				
Expense Outside Representative					
Freight, Express and Drayage	25.91				
Was at East not a Co.				10.000 75	
Welch Eistedfodd Society Deficit in amount received from Welch Eistedfodd Society				13,828.50	
to pay competitive prizes guaranteed by Exposition					
Company	13,828.50				
TOTAL—CONVENTIONS AND SOCIETIES,	\$86,432.44	\$9,401.08		\$77,031.36	

MISCELLANEOUS DEPARTMENTS AND OFFICES Reception

EXPOSITION PERIOD	EXPOSITION PERIOD			SCHEDULE E-22			
	Detail Expenses	Detail Income	Gross Expense and Income	Net Result			
RECEPTION, GENERAL OFFICE				\$9,410.99			
Payrolls	\$6,259.65						
Office Supplies and Expense	349.51			350000000000000000000000000000000000000			
Furniture and Equipment	156.76						
Miscellaneous General Expense	308.76						
Sundry Entertainment	1,500.00						
Rent	625.35						
Postage	210.96						
Miscellaneous Entertainments				22,039.86			
Payrolls	5,663.80						
Office Supplies and Expense	116.17						
Miscellaneous General Expense	100.85						
General Material and Supplies	1,321.19						
Sundry Entertainment	13,580.91						
Expense Reception of Liberty Bell	516.65						
Postage	431.64 308.65						
Auto Service	903.00						
STATES ENTERTAINMENT				10,950.72			
Payrolls	74.50			10,000.12			
Office Supplies and Expense	1,068.05						
Miscellaneous General Expense	240.80						
General Material and Supplies	1,383.32						
Sundry Entertainment	7,090.97						
Postage	1,063.88						
Photo Supplies	29.20						
				HINGS STREET			
Foreign Countries Entertainment				3,787.91			
Miscellaneous General Expense	325.70	• • • • • • • • • • • • • • • • • • • •					
General Material and Supplies	409.55						
Sundry Entertainment	2,872.88						
Postage	179.78	A					

\$16,189.48

\$46,189.48

TOTAL—RECEPTION.....

MISCELLANEOUS DEPARTMENTS AND OFFICES Official Coins and Medals

EXPOSITION PERIO	OD						SCHEDULE E	2-23
			n	Detail Expenses	s Detail	Income	Gross Expense and Income	Net Result
OFFICIAL COINS AND MEDALS DE					\$5	7,426.25		*\$57,426.25
Мемо:					-	-		
Expense				\$17,176.27	7			
Payrolls			,464.53					
Office Supplies and Expen	se	1	,173.16					
· Miseellaneous General Ex	•		969.75					
Postage			705.99					
Equipment			669.19					
Furniture			474.40					
General Material and Su			334.25 316.79					
Freight, Express and Dray			42.10					
Secret Service Photo Supplies			17.60					
Advertising			13.95					
Design for Medal		1	,000.00					
Design for \$50.00 gold pie			800.00					
Design for gold dollar			600.00					
Steel Dies for Gold Dollar			200.00					
Silver for Medals			686.51					
Metal Frames for Coins			500.00					
Cases for Coins			438.40					
Material for Printing Eng	ravings		769.65					
Ī			Film -	74 609 5	9			
Income		66	5,892.00	74,602.5				
Profit on Medals			7.343.60					
Profit on Engravings		0	366.92					
Tront on Englavings			300.02		_			
Note.—Metal for medals and plearged to Medals Stock Acc Note.—For Post-Exposition Period Medals Department, see Sche	ount. d report of	Official Co	oins and					
TOTAL—OFFICIAI	COINS	ND MEI	DALS			57,426.25		*\$57,426.25
						.,,		***************************************
	Half	One	Two and		Fifty Dollars	Sumn	nary, Items and N	Number Sold
Record of Coins	Dollar	Dollar	Dollar	Octazonal	Round		tion and Post Exp	
Coined	60,000	25,034	10,017	1,509	1,510		llars, Silver	
Used for Assay	34	34	17	9	10	One Dol	lar, Gold l One-half Dollars,	25,000
Available	59,966	25,000	10,000	1,500	1,500		Pollars, Gold, Octa	
Disposed of by P.P.I.E.	27,100	25,000	6,750	646	483	Fifty Do	llars, Gold, Round	483
Maltad at Mint	22 866		3 250	854	1,017		Bronze, all finishe	
Melted at Mint As per report of Superintendent S	32,866	the Mint	3,250 29,866 H				Silver ngs, Paper	
melted September 7, 1916, and were melted October 30, 1916.							ngs, Silk	

^{*}Net Profit.

MISCELLANEOUS DEPARTMENTS AND OFFICES Eastern Offices

EXPOSITION PERIOD			SCHEDULE E	2-24
	Detail Expenses	Detail Income	Gross Expense and Income	Net Result
EASTERN HEADQUARTERS				\$5,453.27
Payrolls. Office Supplies and Expense	\$3,114.86 1,429.00			
Miscellaneous General Expense	504.36			
Office Rent. Traveling Expense.	375.00 30.05			
aside an electronic solution of the second				
TOTAL—EASTERN OFFICES	\$5,453.27			\$5,453.27

Special Activities

EXPOSITION PERIOD			SCHEDULE E-25			
and the second s	Detail Expenses	Detail Income	Gross Expense and Income	Net Resul		
THLETIC DEPARTMENT, GENERAL OFFICE				\$5,216.6		
Payrolls	\$2,201.26			· vaccina.		
Office Supplies and Expense	921.87		and the same of the same of			
Furniture and Equipment	216.45					
Miscellaneous General Expense	731.39					
General Material and Supplies	156.00					
Traveling Expense	357.65					
Sundry Entertainment	285.10		· · · · · · · · · · · · · · · · · ·			
Postage	147.53					
Auto Service	109.40		the commence of the contract of			
Office Rent	90.00					
MATEUR ATHLETIC UNION EVENTS	The second second			0.110		
		Agreement .	210 000 10	9,448.		
Gross	ecc 20	**********	\$18,090.16			
Payrolls	\$66.20	*******				
Office Supplies and Expense	24.00					
Miscellaneous General Expense	562.75					
General Material and Supplies	17.40					
Track and Field Events	8,183.18					
International Boxing	2,685.30					
A. A. U. Boxing	2,421.00					
Swimming	1,503.75					
Wrestling	1,445.00					
Basket Ball	500.00					
Gymnastics	390.00					
Traveling Expense	184.50					
Advertising	107.08					
Income—Grand Stand Boxes and Seats, etc.	A STATE OF THE STA		8.641.65			

MISCELLANEOUS DEPARTMENTS AND OFFICES Special Activities

EXPOSITION PERIOD

SCHEDULE E-25-Cont'd.

	Detail Expenses	Detail Income	Gross Expense and Income	Net Result
FAR WESTERN ATHLETIC EVENTS				3,142.50
Gross			6,309.50	,
Payrolls	43.50 301.15			
Miscellaneous General ExpenseGeneral Material and Supplies	80.50			
Swimming Tournament	1,372.25			
Track and Field Meet	357.85	,		
Boxing Tournament	118.50			
Prize Medals Traveling Expense	$360.00 \\ 3,250.00$			
Sundry Entertainment	166.25			
Advertising	238.50			
Secret Service	21.00			
Income—Grand Stand Boxes and Seats, etc		3,167.00	3,167.00	
Macana Amara Amarana Espaina			*	10,146.82
MISCELLANEOUS ATHLETIC EVENTS			13,736 73	10,110.00
Payrolls	59.85			
Office Supplies and Expense	93.17			
Furniture and Equipment	727.29			
Miscellaneous General Expense General Material and Supplies	834.95 430.66			
Medals and Prizes.	1,641.25			
P. P. I. E. Boxing	3,030.16			
Intercollegiate Teams	1,728.50			
Army and Navy Events	983.75 904.00			
American Football	744.00			
Scottish Day Games	639.70			
Fly Casting Tournament	497.50			
Marina Football Games	246.25 218.00			
Hand Ball Tournament	267.45			
Press Lagoon Swim	124.75			
Weight Lifting	29.25			
Modern Pentathlon	15.00 326.25			
Advertising	120.00			
Freight, Express and Drayage	50.00			
Sundry Entertainment	25.00			
Income—Grand Stand Boxes and Seats, etc		3,589.91	3,589.91	
A STATE OF THE PROPERTY AND A STATE OF THE PARTY HAS	aith' luez an a			F FF0 F0
YACHTING BUREAU				5,550.52
Office Supplies and Expense	55.03 240.32			
General Material and Supplies	28.12			
Cash Prizes and Trophy Cups	4,198.50			
Transportation of Motor Boats	675.00 215.00			
Hire of Launehes and Floats	130.00			
Freight, Express and Drayage	8.55			
MARINE ENCAMPMENT.		·		11,443.38
Payrolls.	3,077.69			,
Office Supplies and Expense	111.42			
Miseellaneous General Expense	492.28			
General Material and Supplies	923.44			
Contract Payments	6,838.55			
FONTANA WAREHOUSE (BARRACKS FOR VISITING MILITARY OR-				23,874.41
GANIZATIONS)	4,961.76			20,074.41
Rent Equipment	7,665.80			
Alterations and Repairs	9,846.60			
Payrolls				
Miseellaneous General Expense	1,229.20			
	36.13			
General Material and Supplies Three floors, aggregating 74,000 sq. ft., with accommodations for 1,350 men and 85 officers.				

MISCELLANEOUS DEPARTMENTS AND OFFICES Special Activities

EXPOSITION FERIOD			SCHEDULE E-20—Cont'd.			
	Detail Expenses	Detail Income	Gross Expense and Income	Net Result		
Concessionaires Day				7,488.90		
Outside Payrolls	4,103.14					
Miscellaneous General Expense	1,064.07					
General Material and Supplies	571.04					
, Advertising	1,750.65	* * * * * * * * * * * * * * * * * * * *				
TOTAL—SPECIAL ACTIVITIES	\$91,710.25	\$15,398.56		\$76,311.69		
_						

SPECIAL AND MISCELLANEOUS EXPENSES Insurance

EXPOSITION PERIOD		SCHEDULE E-27				
	Detail Expenses	Detail Income	Gross Expense and Income	Net Result		
Insurance				\$109,397.39		
Works of Art	\$61,335.74	**********				
Accident Insurance	43,316.96					
Fidelity Bonds	2,450.70					
Fire Insurance on Buildings	2,016.51					
Vanderbilt Cup Race	71.10					
Hay	68.75					
Burglary and Holdup	137.63					
TOTAL—INSURANCE	\$109,397.39			\$109,397.39		

Interest on Mortgage Notes

EXPOSITION PERIOD			SCHEDULE E-	28
Interest on Mortgage Notes	Detail Expenses \$28,924.64	Detail Income	Gross Expense and Income	Net Result \$28,924.64
TOTAL-INTEREST ON MORTGAGE NOTES,	\$28,924.64			\$28,924.64

Special Activities and Miscellaneous Expenses

EXPOSITION PERIOD	SCHEDULE E-30					
	Detail Expenses	Detail Income	Gross Expense and Income	Net Result		
Woman'a Board	\$1,147.24			\$2,798.69		
Office Supplies and Expense	551.04					
General Material and Supplies.	542.65					
Postage	505.53					
Freight, Express and Drayage	52.23					
Inside Inn Damage Claims	47,148.89			47,148.89		
Adjustments—Law Suits and Other Claims	19,478.00			19,478.00		
MISCELLANEOUS INJURIES AND DAMAGES	4,037.85			4,037.85		
SPECIAL LOSS ACCOUNT	2,524.72	**********		2,524.72		
Uncollectible Accounts	1,834.41			1,834.41		
Miscellaneous Interest	209.19			209.19		
Miscellaneous Expenses	178.37			178.37		
-TOTAL	\$78,210.12			\$78,210.12		

SALVAGE

POST-EXPOSITION PERIOD SCHEDULE D	-1
Piping and Sewers Electrical Distribution	\$26,523.73 158.882.48
PLANTS, TREES AND SHRUBS.	17,462.31
BUILDINGS AND IMPROVEMENTS. FURNITURE AND EQUIPMENT.	319,669.56 90,712.18
Real Estate Concession Buildings and Equipment	304,585.87 860.40
TOTAL	\$918,696.53

MISCELLANEOUS INCOME AND ABATEMENTS—GENERAL

POST-EXPOSITION PERIOD	SCHEDULE	D-2
MISCELLANEOUS INCOME AND ABATEMENTS—GENERAL	\$42,876.22	\$92,550.29
Interest on Liberty Bonds.	33,356.61	
Miscellaneous Interest Received	5,747.54	
Interest on Special Deposits	, 5,506.76	
Miscellaneous Unclaimed Credits. Profit on Sale of Liberty Bonds.	3,109.29 691.25	
Interest on Certificates of Indebtedness	617.63	
Interest on Rincon Warehouse Co. Bonds. Outstanding Checks.	273.00 258.74	
Unclaimed Checks	76.31	
Miscellaneous Earnings Cashier's Short and Over Account	42.10 # 5.16	
Cashici S chort and over recognity.	# 0110	
TOTAL	\$92,550.29	\$92,550.29

ADMISSIONS REVENUE

IID MISSIONS REVENUE						
POST-EXPOSITION PERIOD	SCHEDULE D-3					
Description .	No. of Special Term Ticket	No. of Paid	Admissions Revenue			
Turnstile Admissions, December 5, 6 and 7, 1915 (50 cents). Turnstile Admissions, December 5, 6 and 7, 1915 (25 cents). Turnstile Admissions, December 14 and 15 (50 cents). Turnstile Admissions, December 14, 1915 (10 cents).		4,263 132 3,498 4	\$2,131.50 33.00 1,749.00 .40			
Passenger Vehicles: Automobiles, December 5, 6, 7 and 8, 1915 (\$1.00). Adults, December 5, 6, 7 and 8, 1915 (50 cents). Children, December 5, 1915 (25 cents). Turnstile Admissions, (25 cents).		100 185 4 132,996	100.00 92.50 1.00 33,249.00			
Turnstile Admissions (10 cents). Turnstile Admissions (5 cents). January, 1916, Commutation Tickets, P.E.P. 6 (\$1.00). January, 1916, Commutation Half Tickets, P.E.P. 6 (50 cents).	306	2,444 362	244.40 18.10 306.00 .50			
Thirty Day Commutation Tickets P.E.P. 7 (\$1.00). Solicitors Term Permits, P.E.P. 4 (\$2.00). Punch Outs—Auto, P.O.1.P (50 cents). Punch Outs—Adults in Autos, P.O.1.P (25 cents). Punch Outs—Children in Autos, P.O.1.P (10 cents).	14	3,588 14,818 334	427.00 28.00 1,794.00 3,704.50 33.40			
Exposition Preservation League, P.E.P.7 (\$1.00)	431	•••••	431.00			
TOTALS.	1,179	162,728	\$44,343.30			
ATTENDANCE: Paid (as above). 162,728 Free—Including number of admissions on Spec. Term Tickets. 611,980 Return. 67,783 Fine Arts—Free. 46,438						

888,929

RECAPITULATION OF CONCESSIONS REVENUE

POST-EXPOSITION PERIOD SCHEDULE D-4 Gross Receipts Exposition of Percentage Concessionaires Percentage Concessions Paying to the Exposition 10% of Gross Receipts. Concessions Paying to the Exposition $12\frac{1}{2}\%$ of Gross Receipts. Concessions Paying to the Exposition 15% of Gross Receipts. Concessions Paying to the Exposition 20% of Gross Receipts. Concessions Paying to the Exposition 25% of Gross Receipts. Concessions Paying to the Exposition $33\frac{1}{2}\%$ of Gross Receipts. Concessions Paying to the Exposition 40% of Gross Receipts. Concessions Paying to the Exposition 40% of Gross Receipts. Concessions Paying to the Exposition 100% of Gross Receipts. \$1,171.15 \$117.13 10.15 1.27 1,734.3311,562.10 259.70 51.94 1,607.70 401.92 7.25 149.80 21.75 374.50 141.00 141.00

\$2,604.64

1,533.00

\$4,137.64

\$15,148.05

STATEMENT OF CONCESSIONS REVENUE

Total Recorded Gross Receipts and Percentage as per details following:

Payments by Concessions Operating on Flat Rate Basis.....

TOTAL CONCESSION REVENUE.....

POST-EXPOSITION PERIOD					SCHED	ULE D-4	Cont'd.
Concessionaire Concession	Conc. No.	Rate	Gross Rece Percentage		Exposition Percentage	Flat Rates	Total Conc. Revenue
Panama Canal Exhibit Co. Panama Canal Battle of Gettysburg Co Battle of Gettysburg Desmond Supply Co Roast Meats (Restau	15	20% 20%		\$96.00 1.50	\$19.20 .30	195.00	\$19.20 .30 195.00
Amer. Oriental Conc. Co Novelty Dairy Lunc James Young. Young's Restaurant. Otto Muller	hes 21 24A	$\frac{12\frac{1}{2}\%}{10\%}$		10.15 149.80 603.95	1.27 14.98 60.40		1.27 14.98 60.40
C. E. Trezona	s 31X 32	10%		62.45	12.49	25.00	25.00 12.49 5.00
Package Fruit ExchangeFruits and Nuts G. Albert WahlgreenWorld's Fair Publica		10% 25%	\$399.80 75.00	474.80	58.74	3.00	58.74
Fritz Muller & Sons Old Nurnberg Amer. Oriental Conc. Co Soft Drinks	48	10% 15%		17.60 1.40	.21	50.00	1.76 .21 50.00
Cardinell-Vincent Co Official Post Cards Inside Inn Hotel Co Inside Inn		15% 15%	10,391.45 56.70	10,448.15	1,567.23	30,00	1,567.23
H. F. Darbier & R. F. Allen Checking Privilege Crowley Launch & Tugboat		25%		732.00			183.00
Co	101	331/3%		21.75	7.25	25.00 10.00	7.25 25.00 11.04
Fadgl Auto Train, Inc Fadgl Auto Train Novagem Jewel Co Novagem Jewels Min, Motor Vehicle Co Electric Motor Vehicle	115A	25% 15%		781.25 1,065.60	195.31 159.85	100.00	195.31 159.85 100.00
N. M. Vaughn Stella Stella Expos. Wheel Chair Corp Wheel Chairs Utility Gas Appliance &	160	25%		14.80	3.70	50.00	3.70 50.00
Sales Co	w222	25%				70.00	70.00 1.16 12.00
B. Pasquale Co Official Award Ribb		100%	141.00 374.50	515.50	290.80		290.80
Fine Arts Press De Lux Cat. Fine A F. J. Bhumjara Indian Sec. Sales Pr	iv424	20%		99.75	19.95	\$50.00	$\begin{array}{c} 19.95 \\ 850.00 \\ 6.00 \end{array}$
Allan II. Loughead Loughead Hdyro Ae Miscellaneous		15%		40.00		141.00	141.00
TOTAL				\$15,148.05	\$2,604.64	\$1,533.00	\$4,137.64

RECAPITULATION OF CONCESSIONS REVENUE

(By Classes or Concessions)

POST-EXPOSITION PERIOD					SCHEDULI	E D-4—Co	ont'd.
	Gross 1	Receipts	Exposition Percentage	Bonus	Flat Rate	Con-	Total Revenue
Exhibit Palace Sales Privilege Miscellaneous Sales Privilege Restaurants and Lunch Rooms. Shows and Spectacles Rides and Amusements Transportation Privileges. Miscellaneous Inside Inn	10.6% 5.2% 0.8% 0.2% 5.3% 8.9%	\$1,611.20 781.50 116.95 40.00 803.00 1,347.25 10,448.15	\$232.33 78.41 24.36 6.00 202.56 493.75 1,567.23		\$850.00 115.0 265.00 150.00	20.5% 0 8.5% 0 8.3% 0 0.5% 0 3.7% 1.4.9% 0 15.7%	\$850.00 347.33 343.41 24.36 156.00 202.56 646.75 1,567.23
TOTAL	100.0%	\$15,148.05	\$2,604.64		. \$1,533.00	0 100.0%	4,137.64
Name EXHIBIT PALACE SALES PRIVILEGE: Indian Section Sales Privilege		Percent.	Gross R	eceipts	Exposition Percentage 1		Cotal Con. Revenue
						850.00	850.00
Miscellaneous Sales Privilege: Popcorn and Peanuts Ice Cream Fruits and Nuts World's Fair Publications	32 36	20% 10% 25%	\$399.80 75.00	62.45 474.80	12.49	25.00	25.00 12.49 5.00 58.74
Soft Drinks. Official Post Cards. Smoke Shop. Edlin's Creamery. Novagem Jewels.	60A 101 114	15% 15% 15%			.21 1.04 159.85 232.33	50.00 25.00 10.00	$\begin{array}{r} .21\\ 50.00\\ 25.00\\ 11.04\\ 159.85\\ \hline 347.33\\ \end{array}$
Restaurants and Lunch Rooms: Roast Meats—Desmond Supply Co. Novelty Dairy Lunches. Young's Restaurant Muller Luxus Cafe. Old Nurnberg. Utility Gas (Restaurant)	21 24A 26 40	$12\frac{1}{2}\%$		10.15 149.80 603.95 17.60	1.27 14.98 60.40 1.76	195.00 	195.00 1.27 14.98 60.40 1.76 70.00
Shows and Spectacles: Panama Canal. Battle of Gettysburg. Stella Pit Show.	15	20% 20% 25% 25%		96.00 1.50 14.80 4.65	19.20 .30 3.70 1.16 24.36		19.20 .30 3.70 1.16
Rides and Amusements: Electric Motor Vehicles. Wheel Chairs. Loughead Hydro Aeroplane	178	15%		40.00		100.00 50.00	100.00 50.00 6.00 156.00
Transportation Privileges: Pleasure Craft		33½% 25%		\$21.75 781.25 803.00	\$7.25 195.31 202.56		\$7.25 195.31 202.56
Miscellaneous: Checking Privilege Barber Shop Official Award Ribbons	260	25% 100% 40%	141.00 374.50	732.00 515.50	183.00	12.00	183.00 12.00 290.80
De Lux Catalogue		20%		99.75 1,347.25	19.95	141.00 153.00	19.95 141.00 646.75
Inside Inn.		15% al 15%	10,391.45 56.70	Manual Ma	1,567.23		1,567.23
				\$10,448.15	\$1,567.23		\$1,567.23

ANALYSIS OF STATEMENT E

PRESIDENT AND SECRETARY

POST-EXPOSITION PERIOD

SCHEDULE E-1

	Detail Expenses	Detail Income	Gross Expense and Income	Net Result
GENERAL OFFICE				\$50,643.02
Payrolls. Office Supplies and Expense. Miscellaneous General Expense General Material and Supplies Pamphlets and Booklets. Medals, Diplomas, Gifts, etc. Postage Alterations and Repairs Sundry Entertainment Freight, Express and Drayage	\$28,874.55 1,016.25 883.33 91.69 5,776.54 11,724.13 1,672.61 231.89 208.00 144.73			
Photo Supplies	13.30 6.00			*20.92
Gross. Office Supplies and Expense. General Material and Supplies.	9.75 274.98		\$284.73	
Income—President's Special Expense—Kitchen		\$305.65	305.65	
TOTAL	\$50,927.75	\$305.65	*******	\$50,622.10

HISTORIAN

POST-EXPOSITION PERIOD			SCHEDULE E	-2A
	Detail Expenses	Detail Income	Gross Expense and Income	Net Result
HISTORIAN				\$69,063.10
Publication of History	†\$50,000.00			
Payrolls Office Supplies and Expense.	18,037.90 226.62			
Miscellaneous General Expense	408.07			
Photo Supplies Postage	152.18 32.67			
Traveling Expense	205.66			
TOTAL	\$69.063.10			\$69.063.10

^{*}Red. \dagger Collections from sale of History accounted subsequent to date hereof (Dec. 31, 1919)

COMPTROLLER

POST-EXPOSITION PERIOD

SCHEDULE E-3

	Detail Expenses	Detail Income	Gross Expense and Income	Net Result
GENERAL OFFICE				\$31,025.20
Payrolls	\$28,858.58			
Office Supplies and Expense	480.57			
Miscellaneous General Expense	784.38			
General Material and Supplies	217.85			
Photo Supplies	330.00			
Freight, Express and Drayage	225.00			
Postage	\$9.12 39.70			
Secret Service.	39.70			
STORES OPERATION—CLOSING COSTS				2,280.64
Store No. 2	996.72			Victoria in the
Store No. 3.	811.39			
Store No. 9.	472.53			
0.0010 110.0				
INTERDEPARTMENT MAIL SERVICE				1,995.25
	1,953.88			
PayrollsOffice Supplies and Expense	40.57			
Postage	.80			
AUDIT AND SPECIAL ACCOUNTING SERVICE—LESTER HERRICK &				
Herrick	3,700.00			3,700.00
A CHARLES OF THE RESERVE OF THE RESE	E TO THE REAL PROPERTY.			
Auditor's Office				27,802.78
Payrolls	25,760.34			
Office Supplies and Expense.	1,108.45			
Equipment	261.76			
Miscellaneous General Expense	423.00			
General Material and Supplies	57.94			
Postage	171.29			
Equipment Rental	20.00			
G				10 101 00
Cashier's Office				10,401.00
Payrolls	9,862.70			
Office Supplies and Expense	313.80			
Equipment Rental	18.00			
Postage	206.50			
A STATE OF THE STA				
Purchasing Department				2,002.99
Payrolls	1,798.00			
Office Supplies and Expense	112.36			
General Material and Supplies	20.33			
Postage	72.30			
TOTAL	\$79,207.86			\$79,207.86

LEGAL DEPARTMENT

POST-EXPOSITION PERIOD

CHEDULE E-4

	Detail Expenses	Detail Income	Gross Expense and Income	Net Result
LEGAL DEPARTMENT				\$78,828.17
Payrolls	\$18,916.35			
Office Supplies and Expense	585.77			
Miscellaneous General Expense	215.87			
General Material and Supplies	170.59			
Office Rent	1,554.69			
Postage	95.73			
Photo Supplies	15.55			
Alterations and Repairs	5.40			
Revenue Stamps	135.44			
Legal Expense—Subscription Suits	3,825.85			
Legal Expense—General	1,494.58			
Out-of-Town Collection Expense.	1.062.35			
Contract Payments	50,750.00			
Contract rayments				
TOTAL	\$78,828.17			\$78,828.17
The state of the s				

DIVISION OF EXHIBITS

POST-EXPOSITION PERIOD			SCHEDULE	E-6
	Detail Expenses	Detail Income	Gross Expense and Income	Net Result
Director's Office				\$18,493.33
Payrolls	\$16,362.09			
Office Supplies and Expense	1,128.64			
Miscellaneous General Expense	91.92			
General Material and Supplies	10.11			
Freight, Express and Drayage	802.68			
Postage	78.18			
Photo Supplies	19.71			
				00 620 70
FINE ARTS	11 510 05			28,632.72
Payrolls	11,513.67			
Outside Payrolls	917.15			
Office Supplies and Expense	829.37 770.22			
Miscellaneous General Expense	1,089.24			
General Material and Supplies	7,297.67			
Freight, Express and Drayage	3,853.60			
Traveling Expense	888.90			
Contract Payments.	628.40			
Postage	229.03			
Alterations and Repairs	615.47			
FINE ARTS PICTURE SALES				*710.55
Gross			\$4,372.24	
Payrolls	1,019.45			
Miscellaneous General Expense	542.90			
General Material and Supplies	1.60			
Freight, Express and Drayage	2,765.44			
Photo Supplies	42.85			
Income			5,082.79	
\$33,855.60 (188 Sales)		\$5,078.29		
Matting and Framing		4.50		
For the Control of the Property Propert				38,293.70
FINE ARTS CLOSING EXPENSE—FOR EXPOSITION PERIOD SHOW,	14,264.52			00,200.10
Payrolls	24,029.18			
Freight, Express and Drayage	24,029.10			
EDUCATION AND SOCIAL ECONOMY				802.74
Payrolls	590.95			
Office Supplies and Expense	66.59			
Miscellaneous General Expense				
Postage	5.10			
Freight, Express and Drayage	5.25			
*Red.	100			

100

DIVISION OF EXHIBITS

POST-EXPOSITION PERIOD

and A Tribute

SCHEDULE E-6-Cont'd.

STATE OF THE PARTY	Data II Formania	Datell faces	Gross Expense	Not Dogult
	Detail Expenses	Detail Income	and Income	Net Result
LIBERAL ARTS				865.89
Payrolls	764.60	,		
Office Supplies and Expense	10.13			10.50 0 0 0 0 0 0 0 0 0 0 0
Miscellaneous General Expense	7.50 78.36			
Postage	5.30			
Manufactures (and Varied Industries)				1,374.63
	1,000,60			
Payrolls. Office Supplies and Expense.	1,009.60 24.16			
Miscellaneous General Expense.	315.60			
Postage	15.82			
Freight, Express and Drayage	9.45			
Machinery				510.30
Payrolls	496.24			
Office Supplies and Expense	2.67			******
Freight, Express and Drayage	$6.65 \\ 4.74$			
1 Ostago	4.74			
Thursday				1.012.10
Transportation				1,213.10
Payrolls.	1,184.12			
Office Supplies and Expense	$7.43 \\ 16.24$			
Postage	5.31			
AGRICULTURE (AND FOOD PRODUCTS)				637.30
				007.00
PayrollsOffice Supplies	607.25 11.43			
Miscellaneous General Expense.	8.60			
Postage	10.02			
LIVE STOCK				1,385.53
Payrolls	1,225.77			
Office Supplies and Expense	16.55			
Miscellaneous General Expense	55.51			
General Material and Supplies	9.46			
Postage	74.54 3.70			
2 novo cappnos				
U a province a series				772 65
Horriculture				773.65
Payrolls	748.40			
Office Supplies and Expense	10.14 3.82			
Postage	10.29			
Freight, Express and Drayage	1.00			
Mines & Metallurgy				608.20
Payrolls	450.10			
Office Supplies and Expense	20.63			
General Material and Supplies	82.50			
Freight, Express and Drayage	48.70 6.27			
2 0000050000000000000000000000000000000	•			
			STORY SERVICE	
			SHOW SHOWER	
Manual Principles of the Control of	40-000			
TOTAL	\$97,963.33	\$5,082.79		\$92,880.54

DIVISION OF CONCESSIONS AND ADMISSIONS

SCHEDULE E-8

\$11,092.86

140.80

10,952.06

1,350.16

*27.50

\$18,601.32

\$20,787.40

POST-EXPOSITION PERIOD

OPERATION OF GATES.....

Miscellaneous General Expense Equipment Rental

Freight, Express and Drayage.....

Income—Department Overcash.....

Income-Miscellaneous Income (Permit Burcau Forfeitures)

TOTAL—DEPARTMENT OF ADMISSIONS...

TOTAL—DIVISION OF CONCESSIONS AND

ADMISSIONS.....

TICKETS, PASSES AND TOKENS.....

Gross Expense Detail Income and Income Net Result Detail Expenses Director's Office..... \$745.30 Payrolls..... \$742.80 Miscellaneous General Expense..... 2.50 TOTAL—DIRECTOR'S OFFICE..... \$745.30 \$745.30 \$1,750.66 DEPARTMENT OF CONCESSIONS—GENERAL OFFICE..... \$1,516.02 Office Supplies and Expense..... 38.01 General Material and Supplies..... 2.20 121.43 Secret Service..... Freight, Express and Drayage..... 55.45Postage..... 17.55*309.88 DEPARTMENT MISCELLANEOUS INCOME..... \$309.88 TOTAL—DEPARTMENT OF CONCESSIONS, \$1,750.66 \$309.88 \$1,440.78 6,326.60 DEPARTMENT OF ADMISSIONS—GENERAL OFFICE..... \$6,258.21 Payrolls. Office Supplies and Expense..... 54.21 Miscellaneous General Expense. Postage 6.78 5.65Admissions Refunded..... 1.75

10,749.91 112.80

150.00

1,350.16

\$18,769.62

\$21,265.58

76.65

3.50

\$140.80

27.50

\$168.30

\$478.18

.

DIVISION OF WORKS

POST-EXPOSITION PERIOD			SCHEDULE E	E-10
Parameter American Am	Detail Expenses	Detail Income	Gross Expense and Income	Net Result
EXPOSISION AUDITORIUM: Exposition Auditorum Organ Installation Contract Payments	\$11,930.50			\$11,930.50
Exposition Auditorium Acoustic Correction	11,000.00			11,000.00
TOTAL	\$22,930.50			\$22,930.50

Gross....

Payrolls.....

Secret Service....

ANALYSIS OF STATEMENT E-Continued

DIVISION OF WORKS

Operation and Maintenance of Buildings, Grounds and Utilities

POST-EXPOSITION PERIOD	buildings, Gi	ounus and t	SCHEDULE 1	7 19
FOST-EXFOSITION FERIOD				2-13
	Detail Expenses	Detail Income	Gross Expense and Income	Net Result
GENERAL OFFICE				\$52,838.61
Payrolls	\$48,211.82			• • • • • • • • • • • • • • • • • • • •
Office Supplies and Expense	1,444.42 349.63			
General Material and Supplies.	789.05			
Contract Payments—Louis Christian Mullgardt	1,000.00			
Equipment Řental	415.00			
Postage	253.58			
Photo Supplies.	215.59			
Traveling Expense	104.03			
Advertising	55.49			
TOTAL	\$52,838.61			\$52,838.61
Permits and Inspections				\$3,090.47
Payrolls	\$2,908.25			Ф5,050.47
Office Supplies and Expense	3.48			
General Material and Supplies	178.74			
	-			
TOTAL—PERMITS AND INSPECTIONS	\$3,090.47			\$3,090.47
Utilities Office				\$6,800.73
Payrolls	\$6,726.64			
Office Supplies and Expense.	9.17			
Miscellaneous General Expense	40.51			
General Material and Supplies	24.41			
The state of the s				
TOTAL—UTILITIES OFFICE	\$6,800.73			\$6,800.73
OPERATION OF UTILITIES:				
Domestic Water Service				\$4,594.87
Gross			\$7,512.66	
Payrolls	\$5,952.59			
Office Supplies and Expense	6.37			
Miscellaneous General Expense	629.86			
General Material and Supplies. Contract Payments	308.35 36.00			
Water Purchased	579.49			
Income—Domestic Water Service (Charges for Water)		\$2,917.79	2,917.79	1
Includes no departmental charges. Electric Service				15 710 00
Gross			17 497.63	15,718.82
Payrolls	3,651.85			
Miscellaneous General Expense	792.18			
General Material and Suppl es	975.50			
Alterations and Repairs	716.98			
Team HireFreight, Express and Drayage	78.91			
Electric Energy Purchased	61.00 11,221.21			
	11,001.01			
Income—Electricity—Meter Rates		1,778.81	1,778.81	
Includes no departmental charges. Gas Service				F 000 00
Gross.			9,223.96	7,608.62
Payrolls	857.82		3,220.30	
Miscellaneous General Expense	1,432.02			
General Material and Supplies	275.89			
Equipment Rental	255.08			
Freight, Express and Drayage	45.00			
Team HireOutside Payrolls	38.10			
Gas Purchased.	598.46 5,721.59	,,,,,,,,,,,,,,,,,,,,,,,,,,,,,,,,,,,,,,,		
	0,721.00	,		• • • • • • • • • • • • •
Income—Gas Service (Charges for Gas)		1,615.34	1,615.34	• • • • • • • • • • • • • • • • • • • •
Service Yard	9.750.45			6,536.13
Payrolls	2,750.45			
General Material and Supplies.	56.82 2,835.97			
Alterations and Repairs	858.92			
Tools and Implements.	22.23			
Equipment Rental	6.25			
Freight, Express and Drayage	5.49			

DIVISION OF WORKS

Operation and Maintenace of Buildings, Grounds and Utilities

POST-EXPOSITION PERIOD

SCHEDULE E-13 -Cont'd.

	Detail Expenses	Detail Income	Gross Expense and Income	Net Result
Transportation Service				5,178.16
Gross			12,069.03	
Payrolls	6,956.28			
Miscellaneous General Expense	2,535.45 2,288.41			• • • • • • • • • • • • • • • • • • • •
General Material and Supplies Equipment Rental	169.82			
Team Hire	93.16			
Alterations and Repairs	19.10			
Freight, Express and Drayage	6.84			
Income—Transportation Service		6,890.90	6,890.90	
Telephone Service				14,920.11
Gross			15,963.35	
Payrolls	5,583.43			
Office Supplies and Expense	4.51			
Miscellaneous General Expense	160.20 43.78			
General Material and Supplies Team Hire	9.76			
Telephone Service	8,927.94			
Telephone Tolls	1,233.73			
Income—Telephone Service		1,043.24	1,043.24	
Miscellaneous Service				3,191.57
Gross			9,875.20	
Payrolls	8,341.77			
Miscellaneous General Expense	512.05			
General Material and Supplies	43.23 577.20			
Team Hire	276.21			
Freight, Express and Drayage	120.74			
Equipment Rental	4.00			
Income—Miscellaneous Service		6,683.63	6,683.63	T
Includes no departmental charges. Discount on Utility Bills—5% for payment in 10 days		*105.77		105.77
TOTAL—OPERATION OF UTILITIES	\$78,677.99	\$20,823.94		\$57,854.05

*Red.

DIVISION OF WORKS

Operation and Maintenance of Buildings, Grounds and Utilities

POST-EXPOSITION PERIOD		SCHEDU		LE E-13—Cont'd.	
	Detail Expenses	Detail Income	Gross Expense and Income	Net Result	
DEPARTMENT OF BUILDINGS AND GROUNDS:				610.050.07	
General Office Expense				\$12,859.97	
Payrolls	8,969.03			.,	
Office Supplies and Expense	132.89				
Miscellaneous General Expense	424.91				
General Material and Supplies	2,020.09				
Contract Payments	559.52				
Equipment Rental	416.68	*			
Tools and Implements	126.88				
Team Hire	121.88				
Freight, Express and Drayage	88.09				
The state of the s					
California Counties Building				2,835.74	
Damornia Counties Dunding	2,553.60			2,000.11	
Payrolls.:					
Office Supplies and Expense	63.57				
Miscellaneous General Expense	59.05				
Photo Snpplies	112.13				
Postage	47.39				
TOTAL—DEPARTMENT OF BUILDINGS AND GROUNDS	\$ 15,695.71			\$15,695.71	
Department of Health and Safety:		I were		e== 750.09	
Fire Protection	040,000,00			\$57,750.92	
Payrolls	\$49,606.69				
Miscellaneous General Expense	90.60				
General Material and Supplies	768.94				
Alterations and Repairs	356.44				
Equipment Rental	6,909.65				
Freight, Express and Drayage	18.60				
TOTAL—DEPARTMENT OF HEALTH AND SAFETY	\$57,750.92			\$57,750.92	
TOTAL—OPERATION AND MAINTENANCE OF BUILDINGS, GROUNDS AND UTILITIES	\$214,854.43	\$20,823.94		\$194,030.49	

Military Bureau and Exposition Guards

POST-EXPOSITION PERIOD	941		SCHEDULE E-14		
	Detail Expenses	Detail Income	Gross Expense and Income	Net Result	
Exposition Guards				\$79,352.66	
Payrolls	\$70,303.85				
Office Supplies and Expense	177.75				
Miscellaneous General Expense	95.72				
General Material and Supplies	425.21	,			
Secret Service	6,884.04				
Equipment Rental	1,332.00				
Team Hire	78.05				
Photo Supplies	31.75				
Alterations and Repairs	20.15				
Freight, Express and Drayage	4.14	************			
TOTAL	\$79,352.66			\$79,352.66	

DIVISION OF WORKS Emergency Hospital

POST-EXPOSITION PERIOD

SCHEDULE E-15

	Detail Expenses	Detail Income	Gross Expense and Income	Net Result
EMERGENCY HOSPITAL				\$8,566.80
Payrolls. Office Supplies and Expense. Miscellaneous General Expense. General Material and Supplies. Hospital Supplies. Freight, Express and Drayage.	\$6,739.47 12.80 575.72 1,023.41 212.66 2.74			
Total eases handled during Post-Exposition Period				٠
TOTAL—EMERGENCY HOSPITAL	\$8,566.80			\$8,566.80

Wrecking and Site Restoration

POST-EXPOSITION PERIOD			SCHEDULE E	2-16
W	Detail Expenses	Detail Income	Gross Expense and Income	Net Result
WRECKING OF BUILDINGS AND IMPROVEMENTS:				
Piping and Sewers				\$1,406.23
Payrolls	\$1,291.86			
General Material and Supplies	85.32			
Advertising	29.05			
		100000000000000000000000000000000000000		
The Add Disking of the first Machanical Disast				90 619 79
Electrical Distribution System and Mechanical Plant				28,612.73
Payrolls	23,519.01			
Outside Payrolls	18.10			
Miscellaneous General Expense	2,198.65			
General Material and Supplies	1,093.96			,
Freight, Express and Drayage	1,252.42			
Team Hire	138.38			
Equipment	125.26			
Contract Payments	119.72			
Alterations and Repairs	77.41			
Advertising	59.92			
Photo Supplies	9.90			
Dlanta Teace and Chauba				9,291.18
Plants, Trees and Shrubs		*********		3,231.10
Payrolls	8,407.08			
Office Supplies and Expense	13.25			
Miseellaneous General Expense	126.70			
General Material and Supplies	600.06			
Team Hire	77.72		4	*********
Freight, Express and Drayage	66.37			
Duittib and and Tourne and a				205,484.33
Buildings and Improvements			*** * * * * * * * * * * *	200,404.00
Payrolls	139,029.55			
Office Supplies and Expense	102.67			
Miscellaneous General Expense	2,436.43			
General Material and Supplies	2,352.17			
Contract Payments—Duneanson-Harrelson Co	37,171.42			
Equipment Rentals	3,315.39			
Team Hire	5,539.24			
Freight, Express and Drayage	1,560.83			
Advertising	1,042.52			
Contract Payments	1,332.65			
Tools and Implements	1,038.44			
Alterations and Repairs	100.00			
Traveling Expense	90.56			
Photo Supplies	17.57			
S. P. Track Material not returned	10,354.89			

DIVISION OF WORKS Wrecking and Site Restoration

POST-EXPOSITION PERIOD			6—Cont'd.	
	Detail Expenses	Detail Income	Gross Expense and Income	Net Result
Furniture and Equipment				15,042.80
Payrolls	13,404.86			10,042.00
Office Supplies and Expense	69.02			
Miscellaneous General Expense	686.31			
General Material and Supplies	332.40	**********		
Freight, Express and Drayage	284.25 120.18			
Team Hire.	90.76			
Tools and Implements	55.02			
The profession of the second services of				
TOTAL—WRECKING OF BUILDINGS AND IMPROVEMENTS	\$259,837.27			\$259,837.27
SITE RESTORATION:				
Filling Private Property				\$53,295.36
Payrolls	\$10,119.09			
Contract Payments	30,008.85 9,922.84			
Team Hire	3,056.18			
General Material and Supplies	48.40			
Special Settlements	140.00			
Grading Private Property				15,754.40
Payrolls	9,679.71			
Team Hire	5,956.19			
Surveying	118.50			
Sidewalks Around Private Property				3,551.66
Payrolls	1,188.96			
General Material and Supplies	2,295.19			
Team Hire	67.51			
Miscellaneous Restoration to Private Property				22,674.61
Payrolls	15,206.74			
Miscellaneous General Expense	5,733.08			
Team Hire	955.32			
Title Reports	645.00 134.47			
Miscellaneous Restoration to Private Property-Site				
Rentals and Taxes				8,075.35
Site Rentals	7,566.42			
Taxes	508.93			
		The state of the state of		estable of the
Filling Federal Government Lands	200.04			462.94
PayrollsFill	230.94 174.75			
Team Hire	57.25			
				- Finite Limit
Grading Federal Government Lands				206.13
Payrolls	116.33			
Team Hire	89.80			
Sewers and Water Pipes on Federal Government Lands				429.34
Pavrolls	251.37			
General Material and Supplies	171.98			
Miscellaneous General Expense	5.99			
Roads on Federal Government Lands				1,707.31
Payrolls	1,287.67			
Team Hire	272.08 106.44			
General Material and Supplies.	41.12			
·	71.12		• • • • • • • • • • • • • • • • • • • •	*********
Forces on Foderal Covernment Lands				1 400 10
Fences on Federal Government Lands	821.36			1,466.13
General Material and Supplies	601.45			
Team Hire	43.32			

DIVISION OF WORKS Wrecking and Site Restoration

POST-EXPOSITION PERIOD

SCHEDULE E-16-Cont'd.

			Gross Expense	
	Detail Expenses	Detail Income	and Income	Net Result
MISCELLANEOUS RESTORATION TO GOVERNMENT PROPERTY				2,679.10
				533
Payrolls	1,479.42 1,058.00			
General Material and Supplies	90.65			
Team Hire	40.05			
Freight, Express and Drayage	10.98	• • • • • • • • • • • • • • • • • • • •		
	- 1750777776			
FILLING CITY STREETS				24,005.29
Payrolls	16,423.29			
Team Hire	6,200.90			
Fill	1,381.10			*
GRADING CITY STREETS				3,145.98
Payrolls	1,816.05			
Team Hire	1,300.93			
Team HireGeneral Material and Supplies	29.00			
SEWERS IN CITY STREETS				688.57
Payrolls	670.28			
Team Hire	18.29			
PAVING AND CURBS IN CITY STREETS				\$10,869.86
	\$3,207.31			
PayrollsOutside Payrolls	120.00			
General Material and Supplies	4,260.29			
Team Hire	223.51			
Freight, Express and Drayage	58.75 3,090.00			
Paeifie Gas & Electric Co., in lieu of restoration	3,000.00	**********		
				22 521 60
RESTORATION OF LOBOS PARK				33,561.68
Payrolls	19,615.89		,	
Team Hire	5,317.16 4,216.58		**********	
Fill. Buildings.	2,349.00			
General Material and Supplies	2,049.32			
Freight, Express and Drayage	13.73			
MISCELLANEOUS RESTORATION OF MUNICIPAL PROPERTY				1,228.05
Payrolls	379.46			
Outside Payrolls	529.18			
General Material and Supplies	298.81			
Team Hire	20.60			
	2 272 22			0.0=0.00
RESTORATION OF POWER LINES OF P. G. & E. Co	2,670.00			2,670.00
				A ROSE
RESTORATION OF GAS MAINS OF P. G. & E. CO				6,894.50
Payrolls	128.18			
Outside Payrolls	3,514.27			
General Material and Supplies	370.05			
Gas Tanks	2,882.00			
RESTORATION OF GAS AND ELECTRICAL APPARATUS OF P. G. &				THE REAL PROPERTY.
E. Co				2,561.72
Payrolls	127.82			
General Material and Supplies	1,274.05			
Miscellaneous General Expense	829.52			
Freight, Express and Drayage	307.99 22.34			
Team Hire	22.04		TREE TO SERVICE	

DIVISION OF WORKS Wrecking and Site Restoration

POST-EXPOSITION PERIOD		SCHEDULE E-16—Cont'd.			
RESTORATION OF POWER LINES OF SIERRA & SAN FRANCISCO	Detail Expenses	Detail Income	Gross Expense and Income	Net Result	
Power Co	148.60			148.60	
RESTORATION OF RAILS AND EQUIPMENT OF S. P. Co	2,713.12			2,713.12	
RESTORATION OF MISCELLANEOUS PROPERTY AND EQUIPMENT	2,057.10			2,057.10	
RESTORATION OF POWER LINES—CITY ELECTRIC CO. (GREAT WESTERN POWER Co.)	890.00			890.00	
TOTAL—SITE RESTORATION EXPENSE	\$201,736,80			\$201,736.80	
TOTAL—WRECKING AND SITE RESTORA-	\$461,574.07			\$461,574.07	

TRAFFIC DEPARTMENT

TRAFFIC DEPARTMENT					
POST-EXPOSITION PERIOD	dethin.		SCHEDULE E	E-17	
	Detail Expenses	Detail Income	Gross Expense and Income	Net Result	
TRAFFIC DEPARTMENT, GENERAL OFFICE				\$4,066.62	
Payrolls	\$3,865.74			***************************************	
Office Supplies and Expense	36.02				
Miscellaneous General Expense	20.57				
General Material and Supplies	22.67				
Postage	121.62				
Exposition Terminal Railway—Railway Operation				9,369.96	
Gross	@70 477 Q4		\$63,933.71		
Payrolls	\$10,411.34				
Outside Payrolls	17,133.90				
Office Supplies and Expense	455.32				
Miscellaneous General Expense	1,679.73				
Freight, Express and Drayage	1,942.51 26,161.14				
Equipment Rental	5,941.88			**********	
Team Hire	- 181.21			**********	
Secret Service	78.57				
Equipment	31.00				
Contract Payments	10.84			*********	
Postage	4.77				
Sundry Charges	*98.50				
Income—(Includes departmental charges). Railway Freight Service. Equipment Rental. Express Revenue. Special Delivery Service.		\$45,506.86 14.50 2,270.92 6,771.47	54,563.75		
Chan on W. anyong Dan					
STORAGE WAREHOUSE DEPARTMENT				*137.63	
Gross	50.00		75.00		
Miscellaneous General Expense	50.00 25.00				
Equipment Rental					
Income—Storage Service for Exhibitors, Concessionaires, etc.		212.63	212.63		
			212.00		
EMPTY PACKAGE WAREHOUSE DEPARTMENT. Gross—Payrolls	4,932.67		4,932.67	4,922.97	
Income—Empty Package Storage Service for Exhibitors		9.70	9.70		
Wharf Operation Gross—Payrolls	335.31		335.31	151.49	
· Income—Wharfage Tolls		183.82	183.82		
TOTAL—TRAFFIC DEPARTMENT	\$73,343.31	\$54,969.90		\$18,373.41	

^{1,420} carloads of outbound exhibits and miscellaneous were handled in Post-Exposition Period.

^{*}Red.

ANALYSIS OF STATEMENT E-Continued

SPECIAL EVENTS AND ATTRACTIONS

SCHEDULE E-19

아이는 사람들은 얼마를 가는 무슨 사람들이 되었다. 그 사람들은 사람들은 사람들이 가지 않는 것이 없는 것이 없었다. 그 없는 것이 없는 것이 없는 것이 없는 것이다.				
Plan College and the control of the	Detail Expenses	Detail Income	Gross Expense and Income	Net Result
Christmas Day—1915				\$1,519.66
Payrolls	\$375.09 351.35 523.97			
Music	229.00 37.50 2.75			
MISCELLANEOUS SPECIAL EVENTS		************		2,421.12
Payrolls. Office Supplies and Expense. Miscellaneous General Expense. General Material and Supplies. Cassassa's Band. Art Smith—Flights	186.17 6.15 87.55 56.25 585.00 1,500.00	×		
SPECIAL DAYS—CLOSING EXPENSE	601.07			601.07
Exposition Preservation Day—One Year After—February 20, 1916.	Alle organ		×090.1809373.48	8,633.58
Admissions Refund to Exposition Preservation League	8,990.40 17.91			
	*374.73		server tree sulpour	
TOTAL—SPECIAL EVENTS AND ATTRACTIONS.	\$13,175.43			\$13,175,43


*Red.

POST-EXPOSITION PERIOD

ANALYSIS OF STATEMENT E-Continued

MISCELLANE	OUS DEP	ARTMENTS	AND OFF	ICES	
POST-EXPOSITION PERIOD				SCHEDULE E	2-21
				Gross Expense	
Communication Communication Communication		Detail Expenses	Detail Income	and Income	Net Result
Conventions and Societies, General Office. Payrolls		\$3,796.74			\$4,107.19
Office Supplies and Expense		137.91	,		
Miscellaneous General Expense Postage		7.16 117.53			
Clippings.		47.85			
	-				
TOTAL*CONVENTIONS AND	SOCIETIES	\$4,107.19			\$4,107.19
	00.10				
POST-EXPOSITION PERIOD	Official Co	ins and Meda	als	ecmenine e	0.00
POST-EXPOSITION PERIOD				SCHEDULE E	,-23
		Detail Expenses	Detail Income	Gross Expense and Income	Net Result
OFFICIAL COINS AND MEDALS DEPARTMENT—(N	тет)	1	\$8,128.84		*\$8,128.84
Мемо:					
Expense	04 COT 49	\$11,138.67			
Payrolls	\$4,627.43 877.92				
General Material and Supplies	353.45				
Office Supplies and Expense Miscellaneous General Expense	230.25 220.89				
Freight, Express and Drayage	108.34				
Commissions—Farran Zerbe	4,720.39			•••••	
Income		19,267.51			
Profit on Coins	17,295.52				
Profit on Medals Profit on Engravings	1,673.19 298.80				
		••••••			
Note.—For Exposition Period Report of Offic Medals Department, see Schedule E-23, Exp					
Medals Department, see Schedule B-28, DA	-				
TOTAL			\$8,128.84		*\$8,128.84
	-	TELL VIEUL			*\$8,128.84
	.ND MISC	CELLANEOU			*\$8,128.84
	.ND MISC	CELLANEOU surance		ES	
SPECIAL A	.ND MISC			ES SCHEDULE I	
SPECIAL A	.ND MISC			ES	
SPECIAL A POST-EXPOSITION PERIOD INSURANCE	ND MISO	Surance Detail Expenses	S EXPENS Detail Income	ES SCHEDULE I Gross Expense and Income	E-27 Net Result \$41,572.26
SPECIAL A POST-EXPOSITION PERIOD Insurance	ND MISO	Detail Expenses	S EXPENS Detail Income	ES SCHEDULE I Gross Expense and Income	E-27 Net Result \$41,572.26
SPECIAL A POST-EXPOSITION PERIOD INSURANCE	ND MISO	Surance Detail Expenses	S EXPENS Detail Income	ES SCHEDULE I Gross Expense and Income	E-27 Net Result \$41,572.26
SPECIAL A POST-EXPOSITION PERIOD INSURANCE	ND MISO	Detail Expenses \$22,146.25 10,241.10 5,925.59 3,110.37	S EXPENS Detail Income	ES SCHEDULE F Gross Expense and Income	E-27 Net Result \$41,572.26
SPECIAL A POST-EXPOSITION PERIOD INSURANCE	ND MISO	Detail Expenses \$22,146.25 10,241.10 5,925.59	S EXPENS Detail Income	ES SCHEDULE F Gross Expense and Income	E-27 Net Result \$41,572.26
SPECIAL A POST-EXPOSITION PERIOD INSURANCE	ND MISO	Surance Detail Expenses \$22,146.25 10,241.10 5,925.59 3,110.37 148.95	S EXPENS Detail Income	ES SCHEDULE F Gross Expense and Income	Net Result \$41,572.26
SPECIAL A POST-EXPOSITION PERIOD INSURANCE	ND MISO	Detail Expenses \$22,146.25 10,241.10 5,925.59 3,110.37	S EXPENS Detail Income	ES SCHEDULE F Gross Expense and Income	E-27 Net Result \$41,572.26
SPECIAL A POST-EXPOSITION PERIOD INSURANCE	ND MISO	Surance Detail Expenses \$22,146.25 10,241.10 5,925.59 3,110.37 148.95	S EXPENS Detail Income	ES SCHEDULE F Gross Expense and Income	Net Result \$41,572.26
SPECIAL A POST-EXPOSITION PERIOD INSURANCE General Liability Compensation Works of Art Fire Insurance on Buildings Fidelity Bonds TOTAL	ND MISO	Surance Detail Expenses \$22,146.25 10,241.10 5,925.59 3,110.37 148.95 \$41,572.26	S EXPENS Detail Income	SCHEDULE F Gross Expense and Income	Net Result \$41,572.26
SPECIAL A POST-EXPOSITION PERIOD INSURANCE General Liability Compensation Works of Art Fire Insurance on Buildings Fidelity Bonds TOTAL	ND MISO	Surance Detail Expenses \$22,146.25 10,241.10 5,925.59 3,110.37 148.95	S EXPENS Detail Income	SCHEDULE F Gross Expense and Income	Net Result \$41,572.26
SPECIAL A POST-EXPOSITION PERIOD INSURANCE General Liability. Compensation. Works of Art. Fire Insurance on Buildings. Fidelity Bonds. TOTAL. Special Ac	ND MISO	Surance Detail Expenses \$22,146.25 10,241.10 5,925.59 3,110.37 148.95 \$41,572.26	S EXPENS Detail Income	SCHEDULE F	Net Result \$41,572.26
SPECIAL A POST-EXPOSITION PERIOD INSURANCE General Liability. Compensation. Works of Art. Fire Insurance on Buildings. Fidelity Bonds. TOTAL. Special Ac	ND MISO	Surance Detail Expenses \$22,146.25 10,241.10 5,925.59 3,110.37 148.95 \$41,572.26	S EXPENS Detail Income	SCHEDULE F Gross Expense and Income	Net Result \$41,572.26
SPECIAL A POST-EXPOSITION PERIOD INSURANCE General Liability. Compensation. Works of Art. Fire Insurance on Buildings. Fidelity Bonds. TOTAL. Special Ac	ND MISO	Detail Expenses \$22,146.25 10,241.10 5,925.59 3,110.37 148.95 \$41,572.26	S EXPENS Detail Income	SCHEDULE F Gross Expense and Income S SCHEDULE F Gross Expense	8-27 Net Result \$41,572.26 \$41,572.26
SPECIAL A POST-EXPOSITION PERIOD INSURANCE	ND MISO	Detail Expenses \$22,146.25 10,241.10 5,925.59 3,110.37 148.95 \$41,572.26 Detail Expenses	S EXPENS Detail Income ous Expense	SCHEDULE F Gross Expense and Income S SCHEDULE F Gross Expense and Income	E-27 Net Result \$41,572.26 \$41,572.26 E-30 Net Result
SPECIAL A POST-EXPOSITION PERIOD INSURANCE	ND MISO	\$22,146.25 10,241.10 5,925.59 3,110.37 148.95 \$41,572.26 Detail Expenses \$666.25 16.00	S EXPENS Detail Income Detail Income	SCHEDULE F Gross Expense and Income S SCHEDULE F Gross Expense and Income	8-27 Net Result \$41,572.26 \$41,572.26 Page 16.00
SPECIAL A POST-EXPOSITION PERIOD INSURANCE	ND MISO	Detail Expenses	S EXPENS Detail Income ous Expense	S SCHEDULE F Gross Expense and Income S SCHEDULE F Gross Expense and Income	8-27 Net Result \$41,572.26 \$41,572.26 S-30 Net Result \$666.25 16.00 2,525.86
SPECIAL A POST-EXPOSITION PERIOD INSURANCE General Liability Compensation Works of Art Fire Insurance on Buildings Fidelity Bonds TOTAL Special Ac POST-EXPOSITION PERIOD MISCELLANEOUS INJURIES AND DAMAGES SPECIAL LOSS ACCOUNT. UNCOLLECTIBLE ACCOUNTS INTERNAL REVENUE STAMPS	ND MISO	\$22,146.25 10,241.10 5,925.59 3,110.37 148.95 \$41,572.26 Detail Expenses \$666.25 16.00	S EXPENS Detail Income Detail Income	SCHEDULE F Gross Expense and Income S SCHEDULE F Gross Expense and Income	8-27 Net Result \$41,572.26 \$41,572.26 Page 16.00
SPECIAL A POST-EXPOSITION PERIOD INSURANCE General Liability Compensation Works of Art Fire Insurance on Buildings Fidelity Bonds TOTAL Special Ac POST-EXPOSITION PERIOD MISCELLANEOUS INJURIES AND DAMAGES SPECIAL LOSS ACCOUNT. UNCOLLECTIBLE ACCOUNTS INTERNAL REVENUE STAMPS DISCOUNT ON NOTES AND LOSS ON SALE OF SECU	tivities and	\$22,146.25 10,241.10 5,925.59 3,110.37 148.95 \$41,572.26 Detail Expenses \$666.25 16.00 2,525.86 10.00	S EXPENS Detail Income ous Expense	S SCHEDULE F Gross Expense and Income S SCHEDULE F Gross Expense and Income	8-27 Net Result \$41,572.26 \$41,572.26 2-30 Net Result \$666.25 16.00 2,525.86 10.00
Insurance	tivities and	Surance Surance	S EXPENS Detail Income ous Expense	S SCHEDULE F Gross Expense and Income S SCHEDULE F Gross Expense and Income	8-27 Net Result \$41,572.26 \$41,572.26 S-30 Net Result \$666.25 16.00 2,525.86
SPECIAL A POST-EXPOSITION PERIOD INSURANCE General Liability Compensation Works of Art Fire Insurance on Buildings Fidelity Bonds TOTAL Special Ac POST-EXPOSITION PERIOD MISCELLANEOUS INJURIES AND DAMAGES SPECIAL LOSS ACCOUNT. UNCOLLECTIBLE ACCOUNTS INTERNAL REVENUE STAMPS DISCOUNT ON NOTES AND LOSS ON SALE OF SECU	tivities and	\$22,146.25 10,241.10 5,925.59 3,110.37 148.95 \$41,572.26 Detail Expenses \$666.25 16.00 2,525.86 10.00	S EXPENS Detail Income ous Expense	S SCHEDULE F Gross Expense and Income S SCHEDULE F Gross Expense and Income	8-27 Net Result \$41,572.26 \$41,572.26 2-30 Net Result \$666.25 16.00 2,525.86 10.00
SPECIAL A POST-EXPOSITION PERIOD INSURANCE	tivities and	Surance Surance Surance	S EXPENS Detail Income Detail Income	S SCHEDULE F Gross Expense and Income S SCHEDULE F Gross Expense and Income	841,572.26 841,572.26 841,572.26 2-30 Net Result \$666.25 16.00 2,525.86 10.00 940.00 600.00
Insurance	tivities and	Surance Surance	S EXPENS Detail Income Detail Income	S SCHEDULE F Gross Expense and Income S SCHEDULE F Gross Expense and Income	8-27 Net Result \$41,572.26 \$41,572.26 S-30 Net Result \$666.25 16.00 2,525.86 10.00 940.00

*Net Profit.



THIS BOOK IS DUE ON THE LAST DATE STAMPED BELOW

AN INITIAL FINE OF 25 CENTS

WILL BE ASSESSED FOR FAILURE TO RETURN THIS BOOK ON THE DATE DUE. THE PENALTY WILL INCREASE TO 50 CENTS ON THE FOURTH DAY AND TO \$1.00 ON THE SEVENTH DAY OVERDUE.

OCT 20 1934	
NOV 10 1934	
DEC 14 1935	
THE RESERVE TO SERVE	
No. of the last of	LD 21-100m-7,'33

YE 07465

YE OF



478890

T876 DZAZ

UNIVERSITY OF CALIFORNIA LIBRARY

