
\* UMASS/AMHERST \*

312066 0284 1916 8











## NUMBER

OF

# ASSESSED POLLS, REGISTERED VOTERS

AND

## PERSONS WHO VOTED IN EACH VOTING PRECINCT

AT THE

## STATE, CITY AND TOWN ELECTIONS,

TOGETHER WITH THE NUMBER OF VOTES RECEIVED BY EACH
CANDIDATE FOR A STATE OFFICE IN THE YEAR 1906,
WITH A STATEMENT OF OTHER MATTERS
RELATING TO ELECTIONS.

COMPILED IN THE OFFICE OF THE SECRETARY OF THE COMMONWEALTH.



## BOSTON:

WRIGHT & POTTER PRINTING CO., STATE PRINTERS,
18 Post Office Square.

1907.

6,0

## Commonwealth of Massachusetts.

OFFICE OF THE SECRETARY, BOSTON, Feb. 1, 1907.

To the Honorable Senate

and the House of Representatives.

I have the honor to submit herewith, in compliance with section 265, chapter 11 of the Revised Laws, a report of the number of assessed polls, the number of registered male and female voters at the date of the last annual State election and city and town elections, and the total number of persons, both male and female, who voted at each such election in each city and town, and in every voting precinct of the several cities and towns, together with the number of votes received by each candidate for a State office at the last annual State election, arranged by cities, towns and districts.

#### SUGGESTIONS AND RECOMMENDATIONS.

In compliance with that portion of the law quoted above which refers to other matters relating to elections and to suggestions thereon, I submit the following:—

First. At the last State election a question was raised as to the proper construction of the word "convention," as used in section 136 of the election act. My interpretation of the word in the case of a convention certificate of nomination of a candidate for Representative in the General Court (to the effect that a convention must consist of representatives of more than one political unit) was disputed by the nominee, and the question was taken successively to the State Ballot Law Commission and to a justice of the Supreme Judicial Court, by whom the Secretary's view was sustained. I suggest that the definition fixed in this case be incorporated in the statute.

Second. By section 4, chapter 444 of the Acts of 1906, the number of signatures required on nomination papers was increased from one to two for every one hundred votes cast for Governor at the preceding State election. This increased the number required

to nominate a candidate for Register of Deeds in Suffolk County to 1,760, or 760 more than the number required to nominate a candidate for Governor of the Commonwealth. This effect was apparently not intended, and I therefore suggest that the law be amended so that no more signatures shall be required for any district nomination than are required for a nomination at large.

Third. I renew the recommendation which was made in this report for the year 1902, that the use of the name of a political party in the designation of a candidate running on nomination papers be prohibited. The law now permits such a person to use the name of any political party, even though he has never been affiliated with it; and it is a notorious fact that candidates are nominated under the political designation of Republican or Democratic, for example, whose papers are signed almost exclusively by members of hostile parties. The law is, in short, so perverted by misleading and unfair practices that it should be repealed.

Fourth. I recommend that section 146 of the election act be amended by striking out the provision which requires that the words "nomination paper" or "nom. paper" shall be added to the political designation on a nomination paper. It is obviously unnecessary and superfluous.

Fifth. The similarity in the designations of the offices of Representative in Congress and Representative in the General Court causes a risk of error in making up the ballot, which should be avoided if possible. Some discretion is necessarily exercised by the Secretary in the matter of arrangement and designations. For example, the titles of Secretary of the Commonwealth, Treasurer and Receiver-General and Auditor of Accounts are abbreviated to Secretary, Treasurer and Auditor. It is desirable, in my opinion, to change the title of the office of Representative in Congress to Congressman, in preparing the official ballot; but lest a question may arise as to the authority of the Secretary to make such change, I recommend an amendment to the law permitting him so to do.

Sixth. I recommend an amendment to section 204 of the election act so as to require the registrars of voters to post the specimen ballots furnished by the Secretary of the Commonwealth in "not less than three," instead of "one or more" public places. I also recommend such an amendment of the law as will prevent the premature and unauthorized delivery of the specimen ballots sent to

city and town clerks for use at the polling places, and provide for the care of specimen ballots not posted at the polls.

Seventh. Section 226 of chapter 11 authorizes city and town clerks to provide stamps of a certain design for marking ballots at caucuses and elections. The section further provides that when stamps are provided ballots not so marked shall not be counted. At the time of the passage of the act in 1896 a stamp was exhibited, but was found to be impracticable. No other stamp of the required design has been exhibited at this office, and I know of no instance where the provisions have been applied; and, as the law imposes what seems to me an unnecessary restriction on the voter, I renew my recommendation made in the year 1900 for its repeal.

#### VOTING MACHINES.

During the year the Board of Voting Machine Examiners has examined and approved the Dean Ballot Machine, submitted by the Dean Ballot Machine Company of Minneapolis, Minn., and copies of the report of the Board approving the machine were sent by the Secretary of the Commonwealth to each city and town.

Two of these machines were purchased by the city of Boston and used therein at the city election in 1906.

Twelve additional Triumph Voting Machines, making fourteen in all, were purchased by the city of Pittsfield and used therein at the last State and city elections.

### CORRUPT PRACTICES.

Under the provisions of chapter 11, Revised Laws, as amended by chapters 375 and 380, Acts of 1904, there were received from candidates for nomination a total of 605 returns, of which 12 were premature, 238 were late, 18 were irregular, 24 were both late and irregular and 6 both premature and irregular.

The number of returns transmitted to the Attorney-General, as apparently in violation of law, was 298.

There were 462 returns of no payments, 101 payments to political committees, 41 payments other than to political committees and 1 not specified.

There were received from candidates for election a total of 575 returns, of which 6 were premature, 222 were late, 39 were irregular, 34 both late and irregular and 1 both premature and irregular.

The number of returns transmitted to the Attorney-General, as apparently in violation of the law, was 302.

There were 266 returns of no payments, 249 payments to political committees, 57 payments other than to political committees and 3 not specified.

There were also received from treasurers of political committees 219 returns, and 80 certificates stating that the aggregate receipts and disbursements did not exceed twenty dollars. Forty-three of the returns and 8 of the certificates were transmitted to the Attorney-General as apparently in violation of law.

Respectfully submitted,

WM. M. OLIN, Secretary.

#### Vote for Governor, 1906.\*

NAME	Political Designation.	Votes.	Per Cent	
Curtis Guild, Jr., of Boston, John B. Moran of Boston, John B Moran of Boston,	Republican, Democratic, Independence League, .	222,528 115,764 35,855	51.96 $27.03$ $8.37$	
John B. Moran of Boston, John B. Moran of Boston,	Prohibition,	25,636 15,040	$\frac{5.99}{3.51}$	
James F. Carey of Haverhill, . Gamaliel Bradford of Wellesley, William H. Carroll of Boston, .	Socialist,	7,938 3,312 2,182	$1.85 \\ .77 \\ .51$	
All others,		23	-	

## Vote for Lieutenant Governor, 1906.

NAME.	Political Designation.	Votes.
Eben S. Draper of Hopedale, E Gerry Brown of Brockton, John F. Mullen of Fitchburg, Hervey S. Cowell of Ashburnham, Walter J. Hoar of Worcester, All others,	Republican,	200,747 191,138 8,932 7,048 4,841 22

## Vote for Secretary, 1906.

NAME.	Political Designation.	Voles.
William M. Olin of Boston, Charles C. Paine of Barnstable, Ambrose Miles of Lynn, Jonathan S. Lewis of Stoneham, João Claudino of New Bedford, All others,	Republican, Independence League. Democratic, Socialist, Prohibition, Socialist Labor,	221,600 150,925 12,265 5,995 4,619

## Vote for Treasurer and Receiver General, 1906.

NAME.	Political Designation.	Votes.
Arthur B. Chapin of Holyoke, George M. Harrigan of Lowell, George B. Cushman of Brockton, S. Frederick French of Mansfield, David F. Richardson of Lynn, All others,	Republican,	220,929 147,044 12,741 6,618 4,819

## Vote for Auditor, 1906.

NAME.		Political Designation.	Votes.
Henry E. Turner of Malden, Thomas L. Hisgen of West Spring	· o-	Republican,	211,778
field,	٥.	Independence League. Democratic,	149,553
Fred L. Johnson of Lynn, .		Socialist,	
James F. Pease of Merrimac,		Prohibition,	7,049
Albert Barnes of Fall River,		Socialist Labor,	5,530
All others,		-	4

## Vote for Attorney-General, 1906.

NAME.	Political D	Votes.				
Dana Malone of Greenfield,. John A. Thayer of Worcester, John Weaver Sherman of Boston, Allen Coffin of Nantucket, Arthur E. Reimer of Boston, All others.	Republican, Democratic, Socialist, Prohibition, Socialist Labor,				:	204,947 161,490 13,207 9,164 5,272

## Vote for Governor, 1905.

NAME.	Political Designa	Votes.	Per Cent.				
Curtis Guild, Jr., of Boston, Charles W. Bartlett of Boston, James F Carey of Haverhill, Willard O. Wylie of Beverly, William H. Carroll of Boston, All others,			Republican, Democratic, Socialist, Prohibition, Socialist Labor,			197,469 174,911 12,874 3,286 2,774 7	50.47 44.70 3.29 .84 .70

## Number of Assessed Polls, Registered Voters and Persons who Voted at Elections.

Apparent inconsistencies in the report may be accounted for, in part, as follows:—

First. The number of assessed male polls includes aliens and other persons who are not qualified to become registered voters.

Second. The number of registered male voters includes persons who are exempt from taxation and therefore are not included in the number of assessed male polls.

Third. Many names of voters on the list at the State election are, by reason of change of residence, erased from the list of voters at municipal elections.

#### DATES OF ELECTIONS.

Town Elections.

February, March or April.

New Bedford, .

State Elections.

Tuesday after the first Monday in November.

#### City Elections.

Beverly, .			2d Tuesday	in De	ecember	·.	
Boston, .			Tuesday ne	xt afte	er 2d M	onday i	in December.
Brockton,			"		1st	"	"
Cambridge,			"	66	2d	44	"
Chelsea, .			"	"	44	"	"
Chicopee, .			2d Tuesday	in De	cember	•	
Everett, .					"		
Fall River,			Tuesday ne	xt afte	er 2d M	onday i	n December.
Fitchburg,			1st Tuesday	y in D	ecembe	r.	
Gloucester,			Tuesday ne	xt aft	er 1st N	Ionday	in December.
Haverhill,			"	"	44	"	"
Holyoke, .			2d Tuesday	in De	cembei	•	
Lawrence,			-				in December.
Lowell, .			2d Tuesday	in De	cember		
Lynn, .					•6		
Malden, .					"		
Marlborough	, .		1st "		"		
Medford, .			2d "		"		
Melrose, .			"		"		

Newburyport, . Tuesday next after 2d Monday in December. Newton, . 2d Tuesday in December. North Adams, . 3dNorthampton, . 1st Pittsfield,. .. Quincy, . Salem.  $^{2d}$ 66 Somerville, Springfield, Tuesday next after 1st Monday in December.

Taunton. . 64

1st Tuesday in December. Waltham,

Woburn, . 2dWoreester.

### Number of Polling Places, 1906.

Town elections: 303 towns, 1 each; 18 towns divided into voting precincts, 54.

State elections: 1,042, viz.: Boston, 201; 32 cities, 430; 55 towns, divided into voting precincts, 145; 266 towns, not divided into voting precincts, 1 each.

City elections: 33 cities, 631.

### TOWN BALLOT ACT.

The provisions of law by which ballots for town officers are provided at the expense of the town have been accepted by 211 towns, wherein the method of nominating and electing town officers is similar to that for State officers.

PRECINCT VOTING IN TOWNS AT ANNUAL TOWN ELECTIONS.

The provisions of law relative to precinct voting in towns at annual town elections have been accepted by the following towns: —

Gardner, Revere, Abington, Leicester, Athol, Saugus, Belmont, Methuen, Wakefield, Blackstone, Montague, Warren, West Springfield, Braintree, Palmer, Framingham, Peabody, Weymouth.

## NUMBER

OF

# ASSESSED POLLS, REGISTERED VOTERS

AND

PERSONS WHO VOTED IN EACH VOTING PRECINCT

AT THE

STATE, CITY AND TOWN ELECTIONS

IN THE YEAR 1906.

Number of Assessed Polls, Registered Voters and Persons who Voted at Elections.

						re Elect ov. 6, 196		CITY ELECTIONS, DECEMBER, 1906,							
	ь Υ	S, WA	Pre	-	As- sessed Polls.	Regis- tered Voters.	Persons who voted.	Date of Elec-	As- sessed l'olls.				rsons who voted.		
					Male.	Male.	Male.	tion.	Male.	Male.	Fe- male.	Male.	Fe- male,		
	BEV	ERI.	Α.												
Ward	1,				1,205	730	553	Dec. II,	1,205	767	2	662	-		
6.6	2,				824	613	467	11,	830	633	12	522	2		
- 6	3,				1,157	642	511	11,	1,158	659	-	548	-		
5 4	4.				865	628	491	11.	874	649	4	547	-		
	5,				528	345	273	11.	540	359	3	308	~		
26	6,				493	330	259	11,	493	332	23	267	-		
Ĉity					5,075	3,288	2,554		5,100	3,399	44	2,854	2		

•	STATE E	LECTION.	Nov. 6,	1906.	Cr	TY ELECT	rions. Di	ECEMBER	, 19нн.	
C'TIES, WARDS AND VOTING PRECINCTS.	Male Residents as	As- sessed Polls.	Regis- tered Voters.	Persons who voted.	Date of Elec-	As- sessed ' Polls.	Regist Vote		Person vot	is who
T RECINCAN	Board of Police May 1, 1906.	Male.	Male.	Male.	tion.	Male.	Male.	Fe- male.	Male.	Fe- male.
Boston.										
Wd. 1, Pt. 1,	649	633	383	313	Dec. 11.	633	384	50	271	29
" 1, " 2,	616	600	396	323	11,	600	398	89	263	46
" 1, " 3,	875	864	626	516	11,	864	626	133	444	80
"1, "1,	860	849	584	479	11,	849	584	72	398	31
" 1, " 5,	848	873	565	451	11,	873	563	84	386	49
1, 4 6,	1,026	1,019	581	468	11,	1,019	590	10	428	6
1, 7,	1,038	1,034	688	553	11,	1,034	688	57	474	18
" 1, " 8.	979	968	715	587	11, 1	966	714	33	534	15
	652	626	356	325	11,	626	386	23	303	. 10
Ward, .	7,543	7,164	1,924	4,015	_	7,161	1,933	551	3,501	203
Wd. 2, Pt. 1,	495	794	482	372	Dec. 11,	794	483	16	363	11
11 2, 11 2,	721	694	329	238	11,	694	333	18	212	7
" 2, " 3,	>62	714	444	350	11,	714	418	16	319	11
. 2, . 4,	741	658	431	344	11.	658	438	20	323	6
0 2, 0 5,	760	632	390	315	11,	632	390	15	299	10
										_

Number of Assessed Polls, Registered Voters and Persons who Voted at Elections — Continued.

	STATE E	LECTION,	Nov. 6,	1906.	C	ITY ELECT	rions, D	ECEMBER	, 1906.	
CITIES, WARDS AND VOTING PRECINCTS.	Male Residents as returned by Board of	As- sessed Polls.	Regis- tered Voters.	Persons who voted.	Date of Elec-	As- sessed Polls.	Regis Vot	tered ers.	Person vot	
	Police May 1, 1906.	Male.	Male.	Male.	tion.	Male.	Male.	Fe-   male.	Male.	Fe- male
Boston —										
Wd. 2, Pt. 6,	743	667	462	370	Dec. 11,	667	461	32	304	10
" 2, " 7,	1,237	949	650	505	11,	949	663	22	450	10
" 2, " 8,	1,487	1,032	604	486	11,	1,032	606	17	448	13
Ward, .	7,455	6,140	3,792	2,980	-	6,140	3,822	156	2,718	78
Wd. 3, Pt. 1,	627	620	477	379	Dec. 11,	620	475	106	329	58
· · 3, · · 2,	708	697	556	439	11,	697	545	112	400	50
" 3, " 3,	668	678	515	428	11,	678	516	88	389	48
" 3, " 4,	847	819	608	506	11,	819	620	112	455	52
" 3, " 5,	856	817	615	509	11,	817	614	142	462	62
" 3, " 6,	598	576	435	367	11,	576	434	139	330	60
Ward, .	4,304	4,207	3,206	2,628	-	4,207	3,204	699	2,365	330
Vd. 4, Pt. 1,	608	621	445	347	Dec. 11,	621	445	102	319	53
" 4, " 2,	677	685	397	286	11,	685	397	52	228	26
" 4, " 3,	810	802	503	389	11,	802	502	106	330	49
" 4, " 4,	674	690	434	349	11,	690	433	7.5	295	41
" 4, " 5,	648	597	403	318	11,	597	407	62	275	19
" 4, " 6,	704	667	357	291	11,	667	361	37	239	14
Ward, .	4,121	4,062	2,539	1,980	-	4,062	2,545	434	1,686	202
Wd. 5, Pt. 1,	755	719	456	361	Dec. 11,	719	455	48	311	20
·· 5, ·· 2,	828	786	592	493	11,	786	594	126	461	77
" 5, " 3,	751	704	431	353	11,	704	432	51	344	2:2
" 5, " 4,	501	443	303	238	11,	443	306	36	202	18
" 5, " 5,	784	708	487	403	11,	708	490	68	348	27
" 5, " 6,	734	709	391	311	11,	709	391	47	274	17
Ward, .	4,353	4,069	2,660	2,159	-	4,069	2,668	376	1,940	182
Vd. 6, Pt. 1,	1,579	1,284	286	240	Dec. 11,	1,284	285	22	209	5
" 6, " 2,	1,751	1,425	430	344	11,	1,425	432	28	282	12
" 6, " 3,	1,644	1,458	402	333	11,	1,458	403	31	277	11
" 6, " 4,	2,146	1,613	453	341	11,	1,613	449	11	302	4

Number of Assessed Polls, Registered Voters and Persons who Voted at Elections — Continued.

	STATE E	LECTION,	Nov. 6,	1906,	C	ITY ELEC	rions, D	ECEMBER	. 1906.	
CITIES, WARDS AND VOTING PRECINCTS.	Male Residents as	As- sessed Polls.	Regis- tered Voters.	Persons who voted.	Date of Elec-	As- sessed Polls.	Regis Vote		Person vot	is who
	Board of Police May 1, 1906.	Male.	Male.	Male.	tion.	Male.	Male.	Fe- male.	Male.	Fe- male.
Boston — Con.										
Wd. 6, Pt. 5,	2,204	1,623	501	412	Dec. 11,	1,623	505	22	351	7
" 6, " 6,	876	753	336	202	11,	753	345	15	228	5
" 6, " 7,	1,816	1,446	436	389	11,	1,446	442	18	345	10
" 6, " 8,	1,293	1,000	311	259	11,	1,000	312	23	223	11
Ward, .	13,309	10,602	3,155	2,610		10,602	3,173	170	2,217	68
Wd. 7, Pt. 1,	743	589	190	159	Dec. 11,	589	190	19	126	10
" 7, " 2,	1,136	1,072	352	282	11,	1,072	353	60	227	29
" 7, " 3,	1,317	1,207	466	372	11,	1,207	466	49	296	22
" 7, " 4,	1,096	1,186	385	317	11,	1,186	385	26	256	12
" 7, " 5,	999	1,023	470	414	11,	1,023	469	60	344	26
" 7, " 6,	926	871	353	311	11,	871	359	29	260	14
Ward, .	6,217	5,948	2,216	1,855	-	5,948	2,222	243	1,509	113
Wd. 8, Pt. 1,	1,682	1,457	594	488	Dec. 11,	1,457	589	3	450	-
" 8, " 2,	2,317	2,044	677	518	11,	2,044	676	13	443	7
" 8, " 3,	1,294	1,228	593	483	11,	1,228	595	39	391	29
" 8, " 4,	1,832	1,551	758	639	11,	1,551	759	28	545	15
" 8, " 5,	1,917	1,781	615	548	11,	1,781	615	21	466	11
" 8, " 6,	1,773	1,551	757	649	11,	1,551	756	32	538	21
Ward, .	10,815	9,612	3,994	3,325		9,612	3,990	136	2,833	83
Wd. 9, Pt. 1,	1,641	1,661	624	464	Dec. 11,	1,661	628	12	414	7
" 9, " 2,	1,461	1,558	644	467	11,	1,558	648	38	426	15
" 9, " 3,	1,141	1,137	398	333	11,	1,137	401	16	308	12
" 9, " 4,	1,265	1,224	621	499	11,	1,224	625	11	424	4
" 9, " 5,	1,521	1,456	618	444	11,	1,456	621	39	359	18
9, 6,	1,100	1,125	481	389	11,	1,125	487	49	317	24
" 9, " 7,	845	820	495	389	11,	820	494	17	353	10
Ward, .	8,974	8,981	3,881	2,985	_	8,981	3,904	182	2,601	90
Wd. 10, Pt. 1,	929	757	343	273	Dec. 11,	757	347	18	218	14
" Io, " 2,	979	826	400	321	11,	826	400	29	252	15

Number of Assessed Polls, Registered Voters and Persons who Voted at Elections — Continued.

	STATE E	LECTION,	Nov. 6.	1906.	c	ITY ELEC	tions, D	ECEMBER	, 1906.	
CITIES, WARDS AND VOTING PRECINCTS.	Male Residents as	As- sessed Polls.	Regis- tered Voters.	Persons who voted.	Date of Elec-	As- sessed Polls.	Regis Vote	tered ers.		is who
	Board of Police May 1, 1906.	Male.	Male.	Male.	tion.	Male.	Male.	Fe- male.	Male.	Fe- male.
Boston — Con.										
Wd. 10, Pt. 3,	922	898	330	266	Dec. 11,	898	335	50	217	33
" 10, " 4,	918	867	379	272	11,	867	380	35	215	27
·· 10, ·· 5,	738	708	329	243	11,	708	338	20	150	16
" 10, " 6,	1,061	965	479	351	11,	965	487	49	249	33
" 10, " 7,	1,278	1,169	738	606	11,	1,169	743	119	474	70
" 10, " 8,	1,492	1,362	817	639	11,	1,362	820	95	487	55
" <b>1</b> 0, " 9,	1,013	899	607	498	11,	899	609	140	395	99
Ward, .	9,330	8,451	4,422	3,469	-	8,451	4,459	555	2,657	365
Wd. 11, Pt. 1,	1,269	986	620	483	Dec. 11,	986	621	94	349	67
" 11, " 2,	1,157	1,024	450	349	11,	1,024	451	26	264	11
" 11, " 3,	1,056	914	537	438	11,	914	540	131	360	82
" 11, " 4,	858	737	527	456	11,	737	525	202	375	149
" 11, " 5,	489	435	339	309	11,	435	340	175	255	125
" 11, " 6,	402	360	260	240	11,	360	260	136	209	96
" 11, " 7,	565	502	405	359	11,	502	410	185	289	140
" 11, " 8,	472	445	383	337	11,	445	384	201	291	132
" 11, " 9,	1,011	905	711	616	11,	905	710	188	467	136
Ward, .	7,279	6,308	4,235	3,587	_	6,308	4,241	1,338	2,859	938
Wd. 12, Pt. 1,	1,371	1,369	701	537	Dec. 11,	1,369	707	123	401	75
" I2, " 2,	1,043	969	561	458	11,	969	564	124	356	70
" 12, " 3,	919	827	438	341	11,	827	437	37	258	21
" 12, " 4,	1,322	1,149	648	510	11,	1,149	653	58	404	35
" 12, " 5,	1,183	978	549	416	11,	978	547	48	334	31
" 12, " 6,	1,513	1,404	687	562	11,	1,404	709	41	481	20
" 12, " 7,	966	895	522	444	11,	895	524	64	382	43
Ward, .	8,317	7,591	4,106	3,268	-	7,591	4,141	495	2,616	295
Wd. 13, Pt. 1,	932	886	424	341	Dec. 11,	886	426	22	298	10
" 13, " 2,	903	864	391	312	11,	864	393	15	272	10
" 13, " 3,	978	939	406	320	11,	939	409	11	277	1
" 13, " 4,	848	815	445	378	11,	815	446	18	332	11

Number of Assessed Polls, Registered Voters and Persons who Voted at Elections — Continued.

	STATE E	LECTION,	Nov. 6.	1906.	c	ITY ELECT	rions, De	CEMBER	, 1906.	
CITIES, WARDS AND VOTING PRECINCTS.	Male Residents as	As- sessed Polls.	Regis- tered Voters.	Persons who voted.	Date of Elec-	As- sessed Polls.	Regist Vote	ered rs.	Person vot	
	Board of Police May 1, 1906.	Male.	Male.	Male.	tion.	Male.	Male.	Fe- male.	Male.	Fe- male.
Boston — Con.										
Wd. 13, Pt. 5,	948	973	505	427	Dec. 11,	973	509	46	362	28
" 13, " 6,	792	778	409	336	11,	778	414	30	282	21
" 13, " 7,	819	804	500	412	11,	804	501	19	352	10
" 13, " 8,	798	770	499	381	11,	770	497	32	332	18
Ward, .	7,018	6,829	3,579	2,907	-	6,829	3,595	193	2,507	109
Wd. 14, Pt. 1,	1,101	984	622	505	Dec. 11,	984	621	65	475	39
" 14, " 2,	866	773	569	480	11,	773	569	30	433	12
" 14, " 3,	589	571	452	363	11,	571	451	60	317	29
" 14, " 4,	722	654	487	411	11,	654	493	78	341	46
" 14, " 5,	947	879	631	506	11,	879	639	99	425	60
" 14, " 6,	751	715	510	409	11,	715	514	70	340	54
" 14, " 7,	888	796	605	513	11,	796	608	79	425	48
" 14, " 8,	1,050	926	713	552	11,	926	713	75	453	35
Ward, .	6,914	6,298	4,589	3,739		6,298	4,608	556	3,209	323
Wd. 15, Pt. 1,	569	523	346	276	Dec. 11,	523	346	30	220	9
" 15, " 2,	872	836	585	464	11,	836	585	65	378	36
" 15, " 3,	832	801	540	409	11,	801	540	92	353	48
" 15, " 4,	643	605	472	374	11,	605	476	73	318	40
" 15, " 5,	677	653	525	433	11,	653	527	98	376	56
" 15, " 6,	653	664	487	378	11,	664	486	120	330	66
" 15, " 7,	936	890	682	525	11,	890	682	97	438	51
" 15, " 8,	752	726	524	430	11,	726	524	68	367	36
Ward, .	5,924	5,698	4,161	3,289		5,698	4,166	643	2,780	. 342
Wd. 16, Pt. 1,	596	561	418	333	Dec. 11,	561	417	65	271	22
" 16, " 2,	1,084	962	707	555	11,	962	706	54	423	34
" 16, " 3,	1,229	1,129	848	682	11,	1,129	849	68	574	36
" 16, " 4,	1,064	1,020	701	558	11,	1,020	703	89	397	59
" 16, " 5,	960	944	675	534	11,	944	674	7.5	436	46
" 16, " 6,	834	802	595	503	11,	802	599	175	375	113
" 16, " 7,	1,072	1,037	733	625	11,	1,037	736	64	548	40
Ward, .	6,839	6,455	4,677	3,790		6,455	4,684	590	3,024	350

Number of Assessed Polls, Registered Voters and Persons who VOTED AT ELECTIONS — Continued.

	STATE E	LECTION,	Nov. 6,	1906.	C	ITY ELEC	tions, D	ECEMBER	, 1906,	
CITIES, WARDS AND VOTING PRECINCTS.	Male Residents as returned by Board of	As- sessed Polls.	Regis- tered Voters.	Persons who voted.	Date of Elec-	As- sessed Polls.	Regis Vot			as who ted.
	Police May 1, 1906.	Male.	Male.	Male.	tion.	Male.	Male.	Fe- male.	Male,	Fe- male.
Boston —										
Wd. 17, Pt. 1,	944	804	450	350	Dec. 11,	804	450	4	312	3
" 17, " 2,	651	644	430	364	11,	644	430	13	344	8
" 17, " 3,	705	680	435	345	11,	680	439	66	299	47
" 17, " 4,	970	935	639	521	11,	935	634	105	415	56
" 17, " 5,	676	635	420	346	11,	635	421	27	301	14
" 17, " 6,	631	708	365	309	11,	708	367	13	277	9
" 17, " 7,	946	720	546	449	11,	720	545	29	405	15
" 17, " s,	1,246	1,160	746	592	11,	1,160	747	26	525	15
" 17, " 9,	820	721	575	468	11,	721	578	45	419	21
Ward, .	7,589	7,007	4,606	3,744	-	7,007	4,611	328	3,297	185
Wd. 18, Pt. 1,	1,059	974	612	450	Dec. 11,	974	614	30	364	20
" 18, " 2,	1,219	1,102	592	451	11,	1,102	595	19	345	10
" 18, " 3,	1,211	1,118	614	437	11,	1,118	614	40	319	15
" 18, " 4,	1,393	1,302	723	492	11,	1,302	729	42	365	25
" 18, " 5,	1,013	940	611	494	11,	910	614	23	414	9
" 18, " 6,	1,278	1,159	789	662	11,	1,159	791	85	555	41
Ward, .	7,173	6,595	3,941	2,986	-	6,595	3,957	239	2,362	120
Wd. 19, Pt. 1,	1,167	1,200	701	548	Dec. 11,	1,200	698	52	421	13
" 19, " 2,	746	749	438	344	11,	749	440	52	284	36
" 19, " 3,	974	979	628	526	11,	979	630	92	454	53
" 19, " 4,	888	851	567	474	11,	851	567	65	398	27
·· 19, ·· 5,	781	769	441	373	11,	769	443	56	278	16
" 19, " 6,	944	910	590	477	11,	910	594	7.7	402	41
" 19, " 7,	892	840	666	563	11,	840	666	121	479	54
" 19, " 8,	953	928	674	550	11,	928	675	81	425	26
" 19, " 9,	1,018	977	623	501	11,	977	624	24	377	
Ward, .	8,363	8,203	5,328	4,356	-	8,203	5,337	620	3,518	274
Wd. 20, Pt. 1,	1,343	1,304	952	783	Dec 11,	1,304	951	145	652	93
" 20, " 2,	1,321	1,272	962	781	11,	1,272	965	181	562	129
" 20, " 3,	1,262	1,176	874	725	11,	1,176	880	184	607	119

Number of Assessed Polls, Registered Voters and Persons who Voted at Elections — Continued.

	STATE E	LECTION,	Nov. 6.	1906.	C	ITY ELEC	rions, D	ECEMBER	, 1906.	
CITIES, WARDS AND VOTING PRECINCTS.	Male Residents as returned by Board of	As- sessed Polls.	Regis- tered Voters.	Persons who voted.	Date of Elec-	As- sessed Polls.	Regis Vote	tered ers.	Person vot	is who
	Police May 1, 1906.	Male.	Male.	Male.	tion.	Male.	Male.	Fe- male.	Male.	Fe- male.
Boston — Con,									1	
Wd. 20, Pt. 4,	1,159	1,118	812	679	Dec. 11,	1,118	819	96	532	41
" 20, " 5,	1,285	1,162	932	776	11,	1,162	935	124	642	51
20, 6,	1,234	1,229	961	812	11,	1,229	964	156	652	99
·· 20, ·· 7,	1,033	987	738	607	11,	987	737	72	479	45
·· 20, · 8,	1,074	986	839	713	11,	986	843	173	568	115
20, 9,	1,386	1,322	1,030	848	11,	1,322	1,030	164	632	99
·· 20, ·· 10,	1,231	1,139	977	807	11,	1,139	979	325	661	219
" 20, "11,	899	909	581	480	11,	909	582	56	357	45
Ward, .	13,227	12,604	9,658	8,011	-	12,604	9,685	1,676	6,344	1,055
Wd. 21, Pt. 1,	888	864	583	468	Dec. 11,	864	586	110	412	59
" 21, " 2,	772	760	496	404	11,	760	495	68	332	36
·· 21, ·· 3,	775	721	533	430	11,	721	535	.56	372	51
" 21, " 4,	767	759	550	456	11,	759	553	130	387	88
·· 21, ·· 5,	885	855	563	463	11,	855	564	83	386	50
·· 21, · 6,	667	627	496	415	11,	627	493	111	364	79
" 21, " 7,	889	862	614	510	11,	862	615	65	442	48
21, 8,	569	538	430	380	11,	538	431	106	311	7.5
·· 21, ·· 9,	660	628	506	446	11,	628	505	144	395	92
·· 21, ·· 10,	627	608	405	337	11,	608	405	39	304	23
" 21, "11,	443	435	352	297	11,	435	350	64	256	50
" 21, "12,	507	497	364	296	11,	497	364	63	254	39
Ward, .	8,149	s,154	5,892	4,902	-	8,154	5,896	1,069	4,215	690
Wd. 22, Pt. 1,	1,182	1,173	821	685	Dec. 11,	1,173	826	97	590	52
. 22, . 2,	1,268	1,255	815	667	11,	1,255	821	37	583	17
. 22, . 3,	834	818	536	442	11,	818	539	13	383	9
. 22, 4 1,	1,221	1,198	799	62	11,	1,198	804	98	520	72
22, 5,	1,216	1,189	781	626	11,	1,189	785	53	490	30
22, 6,	804	809	620	531	11,	809	623	131	423	87
22, 7,	889	839	574	470	11,	839	581	152	397	105
· · · <u>22</u> , · · · 8,	1,433	1,073	722	576	11,	1,073	722	67	478	52
Ward, .	8,547	8,351	5,668	4,622	-	8,354	5,701	648	3,864	424

Number of Assessed Polls, Registered Voters and Persons who Voted at Elections — Continued.

	STATE E	LECTION.	Nov. 6,	1906.	С	ITY ELEC	tions, D	ECEMPER	, 1906.	
CITIES, WARDS AND VOTING PRECINCTS.	Male Residents as returned by Board of	As- sessed Polls.	Regis- tered Voters.	Persons who voted.	Date of Elec-	As- sessed Polls.	Regis Vote	tered ers.	Person vot	s who
	Police May 1, 1906.	Male.	Male.	Male.	tion.	Male.	Male.	Fe- male.	Male.	Fe- male.
Boston — Con.										
Wd. 23, Pt. 1,	493	500	351	319	Dec. 11,	500	352	113	282	83
23, 2,	862	888	609	532	11,	888	609	33	479	20
. 23, . 3,	834	732	556	465	11,	732	556	22	406	10
" 23, " 4,	1,056	992	707	581	11,	992	711	82	505	51
·· 23, ·· 5,	1,204	1,223	863	719	11,	1,223	864	117	577	74
·· 23, ·· 6,	1,066	1,047	713	679	11,	1,047	819	105	564	66
· 23, · 7,	756	744	603	517	11,	744	605	120	467	80
" 23, " 8,	771	757	622	547	11,	757	621	203	467	136
· 23, · 9,	554	518	393	332	11,	518	394	34	263	22
Ward, .	7,596	7,401	5,417	4,691	-	7,401	5,531	829	4,010	542
Wd. 24, Pt. 1,	880	859	594	501	Dec. 11,	859	598	53	388	29
" 24, " 2,	835	855	523	431	11,	855	528	98	348	57
" 24, " 3,	813	823	541	423	11,	823	545	100	320	60
" 24, " 4,	753	742	589	495	11,	742	591	106	377	53
" 24, " 5,	746	737	562	481	11,	737	566	104	396	51
· 24, · 6,	681	679	513	458	11,	679	513	82	389	39
" 24, " 7,	781	783	590	493	11,	783	591	115	407	75
" 24, " 8,	724	733	497	413	11,	733	497	65	289	34
" 24, " 9,	994	1,004	644	497	11,	1,004	643	32	384	18
· 24, · 10,	830	838	562	464	11,	838	562	114	404	66
" 24, "11,	754	730	566	490	11,	730	568	118	412	65
· · 24, · · 12,	834	804	588	460	11,	804	590	101	360	54
Ward, .	9,625	9,587	6,769	5,606	-	9,587	6,792	1,088	4,474	601
Wd 25, Pt.1,	1,195	1,153	772	629	Dec. 11,	1,153	770	96.	500	48
· · 25, · · 2,	991	981	652	549	11,	981	652	130	459	77
" 25, " 3,	787	806	569	490	11,	\$06	571	145	391	106
" 25, " 4,	1,055	1,026	526	432	11,	1,026	529	32	392	20
" 25, " 5,	792	801	627	555	11,	801	628	114	494	77
· 25, · 6,	1,231	1,207	872	742	11,	1,207	870	163	609	111
" 25, " 7,	864	832	644	567	11,	832	647	134	515	101
Ward, .	6,915	6,806	4,662	3,964	-	6,806	4,667	814	3,360	540
City,	196,196	183,426	112,077	91,468		183,426	112,532	14,628	76,466	8,595

Number of Assessed Polls, Registered Voters and Persons who Voted at Elections — Continued.

				ĺ	Sta N	TE ELECT	rion, )6,	(	CITY ELE	ctions, I	ECEMBER	. 1906.	
A:	CITIES ND VO	S, WA TING NCTS.	rds Pre-		As- sessed Polls.	Regis- tered Voters.	Persons who voted.	Date of Elec-	As- sessed Polls.	Regis Vot	tered ers.	Person vot	
					Male.	Male.	Male.	tion.	Male.	Male.	Fe- male.	Male.	Fe- male
	Bro	скто	N.										
Var	d 1, P	recin	ct A,		1,241	688	554	Dec. 4,	1,248	719	17	587	
"	1,	"	В,		1,048	799	653	4,	1,054	831	23	659	:
н	2,	**	Α,	$\cdot \mid$	927	628	518	4,	931	653	24	533	
"	2,	44	В,		1,036	752	632	4,	1,040	778	12	628	:
**	3,	**	Α,		1,371	896	838	4,	1,372	912	14	848	
	3,	**	В,		1,020	724	621	4,	1,022	738	20	607	
"	4,	"	Α,	.	946	636	602	4,	948	642	13	581	
"	4,	"	В,		1,062	683	597	4,	1,064	695	16	601	:
"	5,	"	Α,	.	1,001	578	505	4,	1,010	606	5	540	1
"	5,	"	В,		1,076	732	585	4,	1,078	759	12	631	
"	6,	"	Α,	.	971	569	473	4,	975	581	11	475	
**	6,	"	В,	. ]	1,576	905	760	4,	1,584	951	16	511	
"	7,	"	A,	.	983	776	635	4,	986	798	26	636	
44	7,		В,	.	1,018	739	596	4,	1,020	753	10	581	:
Cit	Σ, .				15,276	10,105	8,569	-	15,332	10,416	219	8,718	38
	CAME	BRIDE	E.										
Var	11, P	recin	ct 1,	.	914	516	438	Dec. 11,	917	517	17	406	
46	1,	**	$^2$ ,		870	461	388	11,	871	461	17	353	-
"	2,	"	1,		871	511	420	11,	872	514	29	382	
66	2,	46	2,	.	672	478	404	11,	677	483	21	354	1
"	3,	"	1,	.	868	370	338	11,	868	372	31	302	-
"	3,		2,	.	600	338	312	11,	600	341	22	283	-
"	3,	"	3,		756	400	370	11,	756	408	19	320	-
"	3,	"	4,		720	359	330	11,	721	374	11	289	:
"	4,		1,	.	823	340	287	11,	823	344	6	275	
"	4,	"	2,		690	306	273	11,	690	321	34	249	:
"	4,	**	3,		772	343	315	11,	772	359	27	298	1
* *	4,		4,	.	749	331	303	11,	750	346	52	300	4
"	5,	**	1,		661	448	387	11,	662	451	31	344	1
4 6	5,		2,		673	460	390	11,	673	464	54	360	:
"	5,	"			565	451	388	11,	566	450	132	347	13
"	5,				616	433	351	11,	616	437	126	339	11
"					1,141	491	373	11,	1,143	495	16	345	1

Number of Assessed Polls, Registered Voters and Persons who Voted at Elections — Continued.

					Sta N	TE ELECT ov. 6, 190	rion, )6.		CITY ELE	ctions, I	ECEMBER	, 1906.	
	SD V	S, WA STING NCTS.			As- sessed Polls.	Regis- tered Voters.	Persons who voted.	1)ate of Elec-	As- sessed Polls.	Regis Vot		Person vote	
					Male.	Male.	Male.	tion.	Male.	Male.	Fe- male.	Male.	Fe- male.
CAN	BRI	DGE -	– Con	١.					i				
Ware	1 6, P	recin	et 2,		930	466	388	Dec. 11,	931	468	45	341	5
6.6	6,	"	3,		780	526	420	11,	783	536	50	392	4
"	6,	"	4,		662	465	390	11,	662	463	82	367	18
"	7,	"	1,		768	491	418	11,	774	503	90	376	7
"	7,		<u>a</u> ,		738	464	380	11,	745	484	34	362	2
66	7,	"	3,		735	532	445	11,	735	532	118	408	6
"	7,	44	4,		736	471	378	11,	737	474	51	359	3
"	8,	66	1,		734	498	381	11,	735	498	153	361	15
"	8,	66	$^2$ ,		782	585	434	11,	786	542	167	411	10
"	8,	"	3,		880	594	464	11,	885	591	53	474	1
"	9,	"	1,		737	561	469	11,	738	566	207	451	20
**	9,	64	2,		670	537	450	11,	672	537	167	425	18
"	9,	"	3,		612	444	369	11,	616	452	82	337	3
"	10,		1,		547	423	371	11,	547	422	176	346	15
"	10,	"	2,		500	399	360	11,	501	404	135	316	16
"	10,	"	3,		527	362	291	11,	528	367	48	289	7
"	11,	"	1,		805	555	457	11,	807	555	62	406	4
"	11,	"	2,		809	585	447	11,	807	553	48	383	1
"	11,	"	3,		789	517	418	11,	794	520	57	395	1
Cit	у, .				26,702	16,411	13,797	-	26,760	16,604	2,470	12,745	197
	Сні	ELSE	١.										
War	11, P	recin	et 1,	٠	1,317	530	393	Dec. 11,	1,317	568	9	450	2
"	1,	44	$^2$ ,		1,125	695	556	11,	1,125	719	22	619	1
"	$^2$ ,	"	1,		1,625	724	562	11,	1,625	764	14	691	9
"	2,	**	2,	٠	997	500	401	11,	997	536	25	490	15
	3,	"	1,		1,307	858	700	11,	1,307	888	57	781	3
* *	3,	44	2,		1,070	713	572	11,	1,070	749	8	640	2
66	4,	"	1,		795	437	322	11,	795	464	13	382	2
"	4,	"	2,		881	605	490	11,	881	639	18	562	7
"	5,	"	1,		921	715	557	11,	801	735	31	591	1
"	5,	"	2,	٠	796	566	465	11,	796	591	9	511	-
Cit	у, .				10,834	6,343	5,018		10,714	6,653	206	5,747	38

Number of Assessed Polls, Registered Voters and Persons who Voted at Elections — Continued.

		TE ELEC ov. 6, 19		(	CITY ELEC	Tions, D	ECEMBER	. 1906.	
CITIES, WARDS AND VOTING PRE- CINCTS.	As- sessed Polls.	Regis- tered Voters.	Persons who voted.	Date of Elec-	As- sessed Polls.	Regis Vot	tered ers.	Person vote	s who
	Male.	Male.	Male.	tion.	Male.	Male.	Fe- male.	Male.	Fe- male.
CHICOPEE.									
Ward 1,	811	380	334	Dec. 11,	811	384	4	337	-
" 2,	532	396	338	11,	532	402	36	337	-
" 3,	711	311	272	11,	711	315	29	283	-
" 4,	911	488	382	11,	911	498	85	407	-
" 5,	999	584	441	11,	999	604	78	519	-
и в,	621	375	309	11,	621	392	47	344	-
" 7,	790	415	350	11,	790	421	41	356	12
City,	5,375	2,949	2,426	-	5,375	3,016	320	2,583	12
EVERETT.	,								
Ward 1,	1,177	646	532	Dec. 11,	1,179	665	37	475	-
" 2,	1,565	931	742	11,	1,567	945	56	554	-2
" 3, Precinct 1, .	1,225	746	573	11,	1,226	764	59	457	-2
" 3, " 2, .	917	519	381	11,	917	531	24	294	-4
"4,	1,110	700	526	11,	1,112	717	40	438	-
" 5,	1,087	645	498	11,	1,088	667	64	445	1
" 6,	1,393	917	748	11,	1,404	953	146	623	6
City,	8,474	5,104	4,000	-	8,493	5,242	426	3,286	15
FALL RIVER.									
Ward 1, Precinct $\Lambda$ , .	1,502	762	577	Dec. 11,	1,502	819	95	694	65
" 1, " В, .	1,665	693	559	11,	1,665	766	51	680	18
" 1, " C, .	1,249	911	732	11,	1,249	965	211	832	159
" 2, " A, .	1,192	529	428	11,	1,192	560	52	487	37
" 2, " B, .	1,737	1,001	798	11,	1,737	1,084	207	917	159
" 3, " A, .	2,518	879	703	11,	2,518	914	84	771	73
" з, " В, .	1,384	477	369	11,	1,384	515	51	439	35
" 4, " A, .	1,677	876	683	11,	1,677	936	168	785	111
" 4, " В, .	1,374	929	742	11,	1,374	971	218	826	158
" 5, " A, .	1,783	725	566	11,	1,783	774	98	681	55
" 5, " B, .	1,012	430	351	11,	1,012	463	63	415	34
" 6, " A, .	1,956	862	659	11,	1,956	908	68	786	29
" в, " В, .	1,857	702	527	11,	1,857	758	55	680	27
" 7, " A, .	976	448	354	11,	976	477	49	387	34

Number of Assessed Polls, Registered Voters and Persons who Voted at Elections — Continued.

						TE ELECTOR. 6, 196			CITY ELE	ctions, I	ECEMBER	, 1906.	
AND	ies, W. Votine Cincts	P			As- sessed Polls.	Regis- tered Voters.	Persons who voted.	Date of Elec-	As- sessed Polls.	Regis Vot	tered ers.	l'ersor vot	is who
					Male.	Male.	Male.	tion.	Male.	Male.	Fe- male.	Male.	Fe- male
FALL 1													
Ward 7,		net			924	646	539	Dec. 11,	924	682	256	579	200
" 8,	44		Α,		1,221	768	579	11,	1,221	794	128	695	88
" 8,	"		В,	٠	1,139	949	767	11,	1,139	962	363	846	284
" 9,	"		Α,		1,890	1,001	789	11,	1,890	1,041	188	924	137
9,	**		В,		1,574	682	526	11,	1,574	716	50	626	30
City,					28,630	14,270	11,248		28,630	15,105	2,455	13,050	1,73
Fit	снви	RG											
Ward 1,					1,358	944	775	Dec. 4,	1,374	964	279	847	1
" 2,					2,487	1,077	864	4,	2,497	1,100	166	965	4
" 3,					1,485	786	692	4,	1,495	802	175	721	10:
" 4,					1,071	796	667	4,	1,083	812	108	705	10
" 5,					1,084	821	671	4,	1,101	845	161	721	30
" 6,					1,692	1,013	801	4,	1,699	1,030	281	878	55
City,					9,177	5,437	4,470	-	9,249	5,553	1,170	4,837	243
GLO	UCES:	rei	₹.										
Ward 1,	Preci	ıct	Ι,		858	709	550	Dec. 4,	861	712	-	557	-
" 2,	"		l,		1,419	857	667	4,	1,441	865	2	718	-
·· 3,	"		1,		1,542	706	532	4,	1,550	722	4	551	2
" 4,	"		1,		993	529	403	4,	995	537	14	419	2
" 5,	"		1,		1,219	829	679	4,	1,218	846	10	717	4
" 6,	"		1,		709	519	437	4,	722	538	1	433	] ]
<b>"</b> 6,	"		2,		277	246	204	4,	281	248	2	198	-
" 7,			1,		668	415	319	4,	669	419	1	343	_
" s,	"		1,		97	84	75	4,	99	87	-	72	_
" 8,	**		2,		182	164	129	4,	181	164	-	140	-
8,	"		3,		152	123	100	4,	153	126	-	109	-
City, .					8,116	5,181	4,095	-	8,170	5,264	34	4,257	\$1
HAY	VERHI	LL											
Ward 1,	Preci	act	1,		1,019	610	437	Dec. 4,	1,019	645	3	514	-
" 2,	"		1,		795	567	467	4,	795	588	44	493	1
" 3,	6.6		1,		1,049	607	488	4,	1,049	686	5	544	-
" 4,			1,		1,189	917	633	4,	1,189	942	39	706	1

Number of Assessed Polls, Registered Voters and Persons who Voted at Elections — Continued.

					TE ELECT			CITY ELE	ctions, I	ECEMBER	, 1906.	
	ND V	s, Wa oting incts.	Pre-	As- sessed Polls.	Regis- tered Voters.	Persons who voted.	Date of Elec-	As- sessed Polls.	Regis Vot	tered ers.	Person vot	s who
				Male.	Male.	Male.	tion.	Male.	Male.	Fe- male.	Male.	Fe- male.
HA	VERI	IILL-	-Con.									
War	1 5, I	reci	net 1, .	1,404	577	418	Dec. 4,	1,404	598	7	473	-
"	5,	44	2, .	875	591	459	4,	875	606	6	469	-
4.6	5,	"	3, .	1,553	834	595	4,	1,553	855	6	653	-
44	6,	"	1, .	795	657	483	4,	795	674	13	535	-
"	6,	٠.	$^{2}$ , .	660	481	377	4,	660	491	3	413	-
"	6,		3, .	587	488	375	4,	587	492	9	382	-
44	7,	4.6	1, .	901	712	492	4,	901	737	64	551	-
"	7,	"	2, .	652	453	326	4,	652	470	38	342	-
Cit	y, .			11,479	7,494	5,550	-	11,479	7,734	237	6,075	2
	110	LYOK	E.									
	11, I		ict A, .	832	391	313	Dec. 11,	839	404	24	363	17
44	1,	4.6	В, .	997	598	467	11,	1,009	615	71	547	54
44	$^{2}$ ,	"	A, .	1,336	605	482	11,	1,351	637	29	565	23
"	$^{2},$	44	В, .	968	447	348	11,	973	455	19	412	18
	3,	6.6	Α, .	971	753	572	11,	980	782	216	693	193
"	3,		В, .	825	437	342	11,	831	461	29	398	27
"	4,	**	A, .	1,253	339	276	11,	1,258	349	13	312	11
"	4,	"	В, .	738	431	347	11,	743	450	46	405	35
"	5,		$\Lambda$ , .	687	503	392	11,	696	522	106	458	. 70
44	5,	"	В, .	618	478	383	11,	623	500	101	437	78
"	6,	6.6	Α, .	997	645	<sup>-</sup> 490	11,	1,001	671	153	573	131
64	6,	"	В, .	990	600	492	11,	1,000	631	138	558	113
66	7,	**	A, .	860	731	572	11,	861	742	164	645	137
44	7,	"	В, .	788	627	493	11,	789	642	255	553	22I
Cit	у, .			12,860	7,585	5,969	-	12,954	7,861	1,364	6,919	1,128
	Law	REN	E.									
	11,1	'recii	nct 1, .	809	608	505	Dec. 4,	814	622	-	487	-
	1,		2, .	1,163	558	464	4,	1,165	564	-	456	-
	1,	"	3, .	864	637	539	4,	867	643	-	507	-
"	2,	"	4, .	1,035	490	393	4,	1,044	503	-	380	-
٠.	2,	**	5, .	1,035	573	472	4,	1,040	583	-	487	-
	2,		6, .	951	782	663	4,	958	792	-	634	-
"	3,	44	7, .	1,526	527	412	4,	1,534	544	-	396	~

Number of Assessed Polls, Registered Voters and Persons who Voted at Elections — Continued.

					STA N	TE ELEC ov. 6, 19	T10N, 06.		CITY ELE	ctions, 1	) ЕСЕМВЕН	., 1906.	
	CITIE ND V		PRE		As- sessed Polls.	Regis- tered Voters.	Persons who voted.	Date of Elec-	As- sessed Polls.	Regis Vot	stered ers.	Person vot	is who
					Male.	Male.	Male.	tion.	Male.	Male.	Fe- male.	Male.	Fe- male
LA	WRE	NCE -	– Coi	n.									
	d 3, F		iet 8,		1,256	555	429	Dec. 4,	1,259	566	-	442	-
"	3,	4.6	9,		812	638	515	4,	817	649	-	518	-
"	4,		10,		1,722	506	396	4,	1,731	520	-	403	-
"	4,	"	11,		780	550	465	4,	783	561	-	448	-
"	4,	• •	12,		1,177	751	630	4,	1,180	771	-	630	-
" "	5,		13,	٠	1,436	679	532	4,	1,440	691	-	545	
"	5,	4.6	14,		1,060	766	656	4,	1,063	780		621	-
"	5,	: 6	15,		1,196	758	617	4,	1,197	763	- 1	566	-
66	6,	"	16,		1,172	811	653	4,	1,179	828	61	637	59
"	6,		17,		1,173	766	625	4,	1,175	772	11	581	9
**	6,	"	18,		935	639	516	4,	937	649	18	479	15
Cit	у, .				20,102	11,594	9,482	-	20,183	11,801	90	9,217	83
	LOWELL. ard 1, Precinct 1,												
arc	l 1, P	recin	ct 1,		1,345	582	470	Dec. 11,	1,347	595	5	502	-
**	1,	**	$^{2}$ ,		873	622	543	11,	873	619	34	558	-
"	1,		3,		608	496	422	11,	609	497	38	442	-
"	2,	"	1,		1,571	578	493	11,	1,586	596	19	523	-
"	2,	4.6	$^{2}$ ,		1,263	583	514	11,	1,273	594	25	528	-
"	2,	4.	3,		808	549	470	11,	818	557	11	488	-
"	3,	+4	1,		1,223	719	570	11,	1,226	726	6	619	-
"	3,	"	2,		944	646	543	11,	945	663	• 3	573	-
"	3,	44	3,		829	672	573	11,	829	677	12	600	-
"	4,	4.4	1,		889	554	456	11,	900	564	3	506	-
"	4,	"	2,		715	506	442	11,	719	516	5	468	-
"	4,	**	3,		739	556	482	11,	749	572	10	524	_
"	5,	4.4	1,		782	478	412	11,	788	492	11	446	_
"	5,	"	2,		637	474	427	11,	640	481	- 1	435	_
"	5,	66	3,		850	618	554	11,	859	633	60	589	_
44	6,	66	1,		2,458	671	576	11,	2,459	674	35	600	7
"	6,	"	2,		974	664	569	11,	991	690	14	624	1
"	6,	"	3,	.	1,030	477	415	11,	1,030	486	3	446	1
"	7,	**	1,		668	550	464	11,	670	554	121	497	_
				i			- 11	- ,					

Number of Assessed Polls, Registered Voters and Persons who Voted at Elections — Continued.

					re Elect		(	CITY ELEC	ctions, D	ECEMBER	. 1906.	
	D Vo	K, WAI		As- sessed Polls.	Regis- tered Voters.	Persons who voted.	Date of Elec-	As- sessed Polls.	Regis Vot	tered ers.	Person vot	s who
				Male.	Male.	Male.	tion.	Male.	Male.	Fe- male.	Male.	Fe- male.
L	OWE:	LL — (	Con.									
Ward	t 7, P	recin	ct 3,	875	616	530	Dec. 11,	875	617	63	559	-
"	8,	**	1,	657	553	482	11,	657	556	7	509	_
"	8,		2,	745	588	482	11,	746	591	3	515	-
"	8,	**	3,	906	643	535	11,	910	649	3	560	1
"	9,	"	1,	787	592	529	11,	788	602	82	540	_
"	9,		$\frac{2}{2}$ .	771	543	487	11,	771	554	54	498	
44	9,	"	3.	877	653	565	11,	884	659	84	589	-
Cit	ν, .			25,566	15,743	13,475	-	25,684	15,983	795	14,242	10
	L	YNN.										
Ward	l 1,			610	430	341	Dec. 11,	610	445	10	322	2
"	2, 1	recin	ct 1,	652	462	352	11,	652	468	16	327	-
"	2,	"	2,	806	580	427	11,	806	591	18	347	-
**	3,	"	1,	845	609	478	11,	845	621	35	410	4
"	3,	"	2,	943	683	537	11,	943	694	20	400	1
"	3,	"	3,	1,082	710	551	11,	1,082	721	14	449	2
44	3,	"	4,	1,078	735	566	11,	1,078	742	18	466	1
46	3,	"	5,	1,059	688	518	11,	1,059	702	15	374	1
"	4,	"	1,	1,204	741	619	11,	1,204	743	57	492	6
64	4,	"	2,	1,553	680	531	11,	1,553	692	26	414	4
"	4,	44	3,	1,359	502	392	11,	1,359	521	8	313	8
"	4,	"	4,	1,387	998	825	11,	1,387	1,008	40	581	2
"	5,	"	1,	1,610	774	610	11,	1,610	791	11	395	-
"	5,	"	2,	1,461	761	587	11,	1,461	778	38	430	
4.6	5,	44	3,	1,346	881	720	11,	1,346	903	35	577	
"	5,	"	4,	1,179	781	638	11,	1,179	797	37	490	-
"	6,	44	1,	1,086	644	487	11,	1,086	662	15	399	5
64	6,	"	2,	1,568	781	606	11,	1,568	799	s	472	2
"	6,	"	3,	1,065	655	530	11,	1,065	669	18	436	2
**	6,		4,	1,028	582	480	11,	1,028	597	5	431	1
"	6,	"	5,	1,625	672	527	11,	1,625	685	6	457	1
"	7,			1,100	717	543	11,	1,100	733	9	440	-
Cit	y, .			25,646	15,066	11,865	-	25,646	15,362	459	9,122	59

Number of Assessed Polls, Registered Voters and Persons who Voted at Elections — Continued.

						TE ELECT ov. 6, 190		CITY ELECTIONS, DECEMBER, 1906.						
C	υV	s, Wa oting incts.	Pre-		As- sessed Polls.	Registered Voters.	Persons who voted.	Date of Election.	As- sessed Polls.	Registered Voters.		Persons who voted.		
					Male.				Male.	Male.	Fe- male.	Male.	Fe- male	
		LDE	Ň.											
Ward	1,	•			1,501	1,025	858	Dec. 11,	1,501	1,025	56	755	1-	
44	2, 1	recir	ict 1,		829	538	358	11,	829	589	-	501	-	
	2,	44	2,		676	429	467	11,	677	431	-	386		
"	3,				1,359	935	790	11,	1,363	950	74	766	3-	
"	4, 1	recir	ict 1,		680	453	379	11,	680	466	31	364	1.	
"	4,	* *	$^{2}$ ,		887	488	412	11,	889	497	16	418	:	
4.5	5,	**	1,		915	618	514	11,	915	620	39	453	1.	
44	5,	* *	2,		764	509	385	11,	764	508	37	336	:	
"	е,	24	1,		1,210	785	630	11,	1,211	784	43	563		
"	6,	"	$^2$ ,		490	268	211	11,	492	272	17	182	,	
"	7,	44	1,		742	470	390	11,	743	474	63	382	10	
**	7,		2,		848	448	350	11,	848	451	12	353		
City	, .		٠	٠	10,901	6,966	5,744	-	10,912	7,017	388	5,459	11:	
MA	RLI	воко	UGH.											
Vard	1,				621	476	420	Dec. 4,	625	495	-	453		
* *	2,	•		٠	677	496	444	4,	686	512	-	474		
**	3,		٠	٠	674	494	444	4,	681	515	-	481		
4.6	4,				690	454	407	4,	691	470	-	434		
**	5,				663	424	373	4,	665	438	50	405		
"	6,				580	441	399	4,	584	456	80	421		
**	7,				559	468	407	4,	563	478	142	428		
City,	, .	٠	٠		4,464	3,253	2,894	-	4,495	3,364	272	3,096		
1	MEI	DFOR.	D.											
Vard	1,				671	468	371	Dec. 11,	671	480	5	405		
**	2,				947	698	569	11,	947	723	37	597	4	
"	3,				656	509	416	11,	656	512	64	444	1	
44	4, F	recin	ct 1,		)	( 408	349	11,	)	( 411	20	343		
44	4,	44	2,		1,051	332	281	11,	1,051	344	9	268		
"	5,				1,030	479	439	11,	1,031	489	5	439		
"	6, F	recin	et 1,		)	( 613	508	11,	)	623	31	500		
44	6,	"	2,		1,033	109	87	11,	1,033	119	6	100		
"	7,				408	233	179	11,	408	239	1	196		
City,					5,796	3,849	3,199		5,797	3,940	178	3,292	3	

Number of Assessed Polls, Registered Voters and Persons who Voted at Elections — Continued.

				Star N	re Elect	rion, )6.	CITY ELECTIONS. DECEMBER, 1906.						
CITIES AND VO'	, WATING	rds Pre-		As- sessed Polls.	Registered Voters.	Persons who voted.	Date of Election.	As- sessed Polls.	Registered Voters.		Persons who voted.		
				Male.				Male.	Male.	Fe- male.	Male.	Fe- male.	
MEL	ROS	E.											
Ward 1,			٠	492	377	327	Dec. 11,	492	382	29	264	-	
" 2,				703	488	405	11,	703	498	27	351	1	
" 3,	٠		٠	585	417	360	11,	585	422	43	314	5	
" 4,				473	359	310	11,	473	363	61	289	5	
" 5,				608	394	317	11,	608	400	16	255	4	
" 6,				722	524	438	11,	722	526	36	399	-	
" 7,				652	481	397	11,	652	483	10	369	-	
City, .				4,235	3,040	2,554	~	4,235	3,074	222	2,241	15	
New B	EDF	ORD.											
Ward 1, P				2,069	882	719	Dec. 4,	2,077	935	5	871	-	
" 1,	"	1,		2,612	803	673	4,	2,619	855	3	775	-	
" 1,	"	2,		1,221	706	526	4,	1,228	734	24	663	1	
" 2,	"	3,		1,209	707	541	4,	1,217	739	33	677	s	
" 2,	"	4,		1,274	933	697	4,	1,278	962	42	876	23	
" 3,		5,		1,021	709	522	4,	1,038	753	35	683	2	
·· 3,	"	6,		881	628	425	4,	886	650	31	583	3	
" 4,	"	7,		954	595	448	4,	974	651	70	584	1	
" 4,	"	8,		1,253	877	627	4,	1,257	906	68	818	6	
·· 5,	"	9,		1,665	711	539	4,	1,691	775	58	703	2	
·· 5,	"	10,		1,114	818	636	4,	1,116	851	79	776	6	
" 6,	"	11,		2,977	1,036	852	4,	3,012	1,117	10	1,054	5	
" 6,	"	12,		2,171	965	737	4,	2,183	1,010	11	948	-	
City, .				20,421	10,370	7,942	-	20,576	10,938	469	10,011	57	
NEWBU	TRYP	ORT											
Ward 1, P				737	566	434	Dec. 11,	737	580	1	494	1	
" 2,	"	1,		575	386	316	I1,	566	404	5	357	-	
" 3,		1,		897	648	501	11,	781	664	6	567	-	
" 4,	46	1,		721	497	402	11,	734	517	4	445	-	
" 5,	"	1,		739	493	399	11,	746	505	6	443	2	
" 6,	"	1,		857	663	552	11,	912	670	4	558	-	
City, .				4,526	3,253	2,604	_	4,476	3,340	26	2,864	3	

Number of Assessed Polls, Registered Voters and Persons who Voted at Elections — Continued.

					STA N	TE ELEC ov. 6, 19	TION, 06.	CITY ELECTIONS, DECEMBER, 1906.						
A	CITIES, WARDS AND VOTING PRE- CINCTS.					Regis- tered Voters.	Persons who voted.	Date of Elec-	As- sessed Polls.	Registered Voters.		Persons who voted.		
					Male.	Male.	Male.	tion.	Male.	Male.	Fe- male.	Male.	Fe- male,	
	NE	WTO:	N.											
War	l 1, F	recir	et 1,		652	315	279	Dec. 11,	653	315	3	124	2	
4.6	1,	"	$^2$ ,		648	416	369	11,	649	415	54	167	18	
"	2,	. 6	1,		1,104	671	607	11,	1,105	673	33	370	12	
"	$^{2}$ ,	44	2,		576	423	365	11,	576	426	53	235	10	
"	3,	. 6	1,		1,033	669	563	11,	1,036	688	71	508	15	
44	3,	**	2,		563	418	347	11,	563	423	107	305	26	
	4,	11	1,		926	638	518	11,	929	644	47	427	21	
"	4,	"	2,		183	111	88	11,	184	112	9	73	1	
"	5,		1,		664	364	297	11,	665	364	48	133	22	
"	5,		2,		828	538	467	11,	830	537	47	235	15	
"	5,		3,		202	151	124	11,	202	151	26	87	10	
44	6,	66	1,		730	473	409	11,	730	476	36	173	5	
	6,	"	2,		649	385	324	11,	649	386	37	150	12	
44	6,	"	3,		225	117	97	11,	225	117	10	42	3	
"	7,	4.6	1,		965	668	570	11,	965	663	133	235	45	
City	ř, .				9,948	6,357	5,424		9,961	6,390	714	3,264	217	
No	RTH	AD.	AMS.											
Ward					724	474	375	Dec. 18,	727	482	8	426	-	
"	2,				652	461	346	18,	652	468	3	401	-	
"	3,				656	502	430	18,	658	508	7	449	1	
44	4,				939	541	422	18,	843	555	7	471	1	
**	5,				772	614	488	18,	774	625	18	546	6	
"	6,				666	444	360	18,	671	459	8	404	4	
"	7,				978	554	424	18,	987	569	10	480	2	
City	7, .				5,387	3,590	2,845	-	5,312	3,666	61	3,177	14	
No	RTH	AMPI	ron.								-			
Ward					646	469	378	Dec. 4,	646	476	19	377	1	
66	2,				605	505	427	4,	605	514	59	441	21	
"	3,				919	623	500	4,	919	630	11	510	4	
"	4,				676	410	326	4,	676	417	12	336	4	
"	5,				623	512	390	4,	623	519	13	410	2	
"	6,				484	378	304	4,	484	380	57	334	22	
"	7,				467	339	268	4,	467	347	29	293	13	
City					4,420	3,236	2,593		4,420	3,283	200	2,701	67	

Number of Assessed Polls, Registered Voters and Persons who Voted at Elections — Continued.

		,		_		TE ELECT		CITY ELECTIONS, DECEMBER, 1906.						
	D V	s, Wa oting nets.			As- sessed Polls.	Regis- tered Voters.	Persons who voted.	Date of Elec-	As- sessed Polls.	Registered Voters.		Persons who voted.		
					Male.	Male. Male.		tion.	Male.	Male.	Fe- male.	Male.	Fe- male.	
	Рітт	SFIE	LD,											
Ware	11,				1,146	814	601	Dec. 4,	1,152	838	-	703	-	
"	2,				1,442	sis	638	4,	1,443	839	17	710	-	
**	3,				898	769	534	4,	904	782	7	643	-	
**	4,				893	752	569	4,	893	768	14	632	-	
**	5,				862	766	539	4,	867	778	27	662	22	
"	6,				1,218	761	563	4,	1,223	783	31	660	27	
**	7,				870	732	565	4,	877	748	15	614	-	
Cit	у, .				7,329	5,412	4,009	_	7,359	5,536	111	4,624	49	
	Qτ	INCY					,							
Ward I, Precinct I, .					740	474	360	Dec. 4,	743	481	3	389	-	
46	1,	**	2,		932	519	401	4,	940	544	4	428	-	
**	2,	"	1,		1,097	302	219	4,	1,106	337	-	243	-	
**	2,		2,		918	449	341	4,	921	473	1	369	-	
4.6	3,	64	1,		806	525	424	4,	807	531	-	438	-	
"	3,	4	2,		887	445	354	4,	888	450	-	373	-	
**	4,	66	1,		696	451	392	4,	701	465	-	427	-	
"	4,	4.6	2,		882	453	402	4,	885	476	-	425	-	
"	5,				1,289	907	759	4,	1,290	910	29	654	-	
"	6, I	recii	et 1,		548	391	290	4,	549	394	-	291	-	
"	6,	"	2,		513	322	273	4,	513	320	4	243	-	
Cit	у, .				9,308	5,238	4,215	-	9,343	5,381	41	4,280	-	
	SA	LEM.	-											
Ware					814	598	523	Dec. 11,	820	613	2	560	1	
**	1,	**	2,		721	441	385	11,	729	462	3	417	_	
"	2,	"	3,		862	635	555	11,	870	661	12	572	4	
"	2,	"	4,		1,033	770	638	11,	1,037	790	1	675	-	
"	3,	"	5,		747	485	388	11,	751	512	8	440	1	
**	3,		6,		671	494	399	11,	675	509	8	438	-	
"	4,	"	<del>-</del> ,		659	489	426	11,	663	513	98	458	1	
"	4,	"	8,		1,096	752	676	11,	1,104	780	29	713	-	
"	5,	"	9,		1,838	807	652	11,	1,843	846	1	766	1	
	5,	"	10,		1,323	1,040	875	11,	1,328	1,076	8	931	_	

Number of Assessed Polls, Registered Voters and Persons who Voted at Elections — Continued.

			TE ELEC ov. 6, 190			CITY ELE	TIONS, I	ECEMBER	, 1906,	
Cities, V AND VOTI	NG PRE-	As- sessed Polls.	Regis- tered Voters.	Persons who voted.	Date of Elec-	As- sessed Polls.	Regis Vot	tered ers.	Person vot	
		Male.	Male.	Male.	tion.	Male.	Male.	Fe- male.	Male.	Fe- male.
SALEM -										
Ward 6, Pred		844	674		Dec. 11,	817	694	13	608	-
" ",	" 12,	657	521	474	11,	659	531	3	480	_
City, .		11,265	7,706	6,599	-	11,826	7,987	186	7,058	s
SOMERY Word L. Pro		1 0<1	-0-	557	Dec. 11,	1.001	599	99	150	
Ward I, Pre			707			1,281	733	23	489	S
1,	. 2,		332	267	11,	556	350	6	243	-
1,	٠, .	587	347	282	11,	539	362	12	282	6
1,	4,		370	316	11,	677	389	30	316	26
<u>~</u> ,	1, .	1	398	338	11,	1,280	415	4	335	-
-,	" 2, .	1	539	446	11,	1,350	558	. 5	391	-
-,	" 3, .		391	317	11,	831	399	1	287	-
ο,	. 1, .	960	663	552	11,	960	671	30	4.54	
Э,	" 2, .	1,265	738	618	11,	1,266	761	55	555	12
٠,	" 1, .	1,258	785	640	11,	1,258	792	17	531	4
" 4,	" 2, .	870	555	466	11,	870	566	19	389	2
" 5,	·· 1, .	1,234	806	693	11,	1,237	836	37	574	3
" 5,	" 2, .	696	404	343	11,	696	410	9	294	1
٠٠ 5,	" 3, .	908	492	431	11,	912	514	11	378	1
" 6,	" 1, .	1,473	851	716	11,	1,475	870	37	564	2
$\epsilon$ ,	. 2, .	1,152	658	539	11,	1,152	667	18	404	-
" 6,	" 3, .	932	566	481	11,	932	569	5	358	-
7,	" 1, .	1,217	739	625	11,	1,218	747	88	463	69
" 7,	" 2, .	1,726	948	810	11,	1,726	964	134	672	101
City, .		20,140	11,289	9,437	-	20,166	11,578	541	7,979	240
SPRINGI										
Ward 1, Pre			416	334	Dec. 4,	679	426	2	311	-
1,	в, .	1,199	889	677	4,	1,200	898	12	572	9
1,	С, .	847	553	443	4,	847	559	10	350	2
1,	" D, .	918	601	454	4,	918	604	6	368	-
" 2,	, A, .	1,197	732	572	4,	1,198	739	5	515	-
-,	в, .	1,604	676	512	4,	1,605	688	7	481	-
" 3,	. A, .	960	465	316	4,	963	475	12	295	-
" 3,	в, .	1,197	608	407	4,	1,206	629	7	383	2

Number of Assessed Polls, Registered Voters and Persons who Voted at Elections — Continued.

				STA N	TE ELECTOR. 6, 19	TION, 06.		CITY ELE	ections, I	Эесемвен	1906.	
CI	) V	s, WA OTING NCTS.	Pre-	As- sessed Polls.	Regis- tered Voters.	Persons who voted.	Date of Elec-	As- sessed Polls.	Regis Vot	stered ers.	Person vot	ns who
				Male.	Male.	Male.	tion.	Male.	Male.	Fe- male.	Male.	Fe- male.
SPRIN	GF	ELD	- Con.									
Ward	4, P	recir	ict A, .	1,142	690	531	Dec. 4,	1,143	701	29	481	1
"	4,	4.4	В, .	1,185	820	609	4,	1,185	830	53	493	3
"	5,	"	Α, .	1,038	780	599	4,	1,038	784	53	499	3
44	5,	"	В, .	1,072	722	536	4,	1,072	731	12	488	1
**	6,	"	Α, .	858	486	344	4,	859	494	9	324	1
"	6,	"	В, .	1,159	786	590	4,	1,160	793	27	544	5
"	7,	"	Α, .	684	471	318	4,	684	473	12	287	2
6.6	ī,	"	В, .	868	657	455	4,	870	666	27	385	2
"	7,	"	С, .	750	525	374	4,	750	533	6	325	1
"	<del>,</del>	"	D, .	732	590	464	4,	732	599	35	347	1
44 3	8,	"	Α, .	1,126	704	507	4,	1,126	715	17	436	-
" ;	8,	"	В, .	937	703	513	4,	937	707	21	400	1
"	S,	"	С, .	1,501	562	382	4,	1,501	568	5	354	1
City,				21,653	13,436	9,937	-	21,673	13,612	367	8,638	28
7	ľau	NTON	š.									
Ward 1	l, P	recin	ct A, .	673	553	412	Dec. 4,	679	564	17	490	4
** ]	Ι,	4.6	В, .	238	161	107	4,	241	166	1	144	-
" :	2,			988	701	584	4,	998	740	15	662	6
" 8	3,			984	661	564	4,	1,017	703	15	625	1
" 4	4, P	recin	ct A, .	831	602	534	4,	837	620	15	553	2
" 4	ŀ,	6.6	В, .	471	233	177	4,	473	242	-	213	-
" :	, ,	**	Α, .	567	432	371	4,	578	446	13	402	4
" 5	,		В, .	710	445	370	4,	722	450	9	414	-
• • •	ι,			1,071	685	541	4,	1,089	708	15	639	3
" 7	, P	ecin	ct A, .	754	531	455	4,	767	570	6	524	
" 7	,	"	В, .	276	181	146	4,	278	186	1	169	-
" 8	·,			1,528	852	725	4,	1,545	876	9	792	-
City,				9,091	6,037	4,986	-	9,224	6,271	116	5,627	20
11	ΔL	тнам	ı.		-							
Ward 1	•	٠		1,035	805	726	Dec. 4,	1,035	821	24	647	2
" 2				814	568	466	4,	814	563	37	325	1
	, Pı	ecine	rt I, .	459	345	314	4,	459	342	7	238	-
" 3	,		2, .	748	405	348	4,	748	413	10	262	1

Number of Assessed Polls, Registered Voters and Persons who Voted at Elections — Continued.

	STAT	re Elect	CION, 06.		CITY ELEC	Tions, D	ECEMBER.	, 1906,	
CITIES, WARDS AND VOTING PRE- CINCTS.	As- sessed Polls.	Regis- tered Voters.	Persons who voted.	Date of Elec-	As- sessed Polls.	Regis Vote		Person vote	
	Male.	Male.	Male.	tion.	Male.	Male.	Fe- male.	Male.	Fe- male.
WALTHAM - Con.									
Ward 4,	965	719	639	Dec. 4,	965	720	26	527	-
" 5,	975	747	670	4,	975	759	63	530	3
" 6, Precinct 1, .	750	595	536	4,	750	604	19	383	4
"6, "2, .	606	443	396	4,	606	448	15	309	3
" 7,	854	581	498	4,	854	590	6	389	1
City,	7,206	5,208	4,593	-	7,206	5,260	207	3,610	15
Woburn.									
Ward 1,	721	585	476	Dec. 11,	721	588	353	514	210
" 2,	806	592	496	11,	810	607	296	528	193
" 3,	705	583	502	11,	707	595	345	546	216
"4,	712	539	448	11,	713	557	380	481	265
" 5,	380	277	227	11,	383	285	120	251	56
"6,	548	381	323	11,	551	384	227	334	147
	282	212	176	11,	285	217	107	189	56
City,	4,154	3,169	2,648	-	4,170	3,233	1,828	2,843	1,143
WORCESTER.									
Ward 1, Precinct 1, .	1,075	686	492	Dec. 11,	1,076	707	18	534	-
"1, "2, .	1,026	509	398	11,	1,046	551	9	460	-
" 1, " 3, .	847	621	490	11,	848	644	15	496	-
"1, "4, .	784	548	419	11,	788	570	24	461	1
" 2, " 1, .	1,069	540	380	11,	1,073	574	21	433	2
" 2, " 2,	1,272	631	468	11,	1,274	666	47	531	-
" 2, " 3, .	1,027	684	491	11,	1,028	719	19	530	-
" 2, " 4, .	974	562	392	11,	975	588	12	458	-
"3, "1, .	1,399	533	353	11,	1,411	589	16	476	-
"3, "2, .	1,042	567	416	11,	1,049	594	13	520	-
" 3, " 3, .	1,330	597	373	11,	1,335	619	3	457	-
" 3, " 4, .	1,086	584	379	11,	1,092	609	6	462	-
" 4, " 1, .	949	575	422	11,	951	588	2	503	-
" 4, " 2, .	1,107	541	408	11,	1,116	561	4	497	-
"4, "3, .	732	530	381	11,	736	546	3	478	-
"4, "4, .	1,017	660	487	11,	1,021	700	2	578	-
" 5, " 1, .	1,258	521	393	11,	1,267	561	13	460	-

Number of Assessed Polls, Registered Voters and Persons who Voted at Elections — Continued.

						re Elect		(	CITY ELEC	ctions, D	ECEMBER	, 1906.	
	D V	s, W otine	3 P		As- sessed Polls.	Regis- tered Voters.	Persons who voted.	Date of Elec-	As- sessed Polls.	Regis Vote	tered ers.	Person	
					Male.	Male.	Male.	tion.	Male.	Male.	Fe- male.	Male.	Fe- male
Ψo	RCE	STEE	ì —	Con									
are	1.5, 1	l'reci	'nС	t 2,	1,081	518	378	Dec. 11,	1,083	547	-	479	
"	5,	44		3,	1,069	611	452	11,	1,076	634	20	525	
"	5,			4,	1,049	602	463	11,	1,054	626	23	554	
. 6	6,	44		1,	1,157	555	477	11,	1,157	569	9	502	
	6,	44		2,	1,014	566	461	11,	1,014	578	5	479	
"	6,	••		3,	964	558	489	11,	964	566	11	498	
٤.	6,		;	4,	763	534	440	11,	763	547	22	463	
"	7,		:	1,	780	558	424	11,	785	584	29	447	
44	7,	"		$^2$ ,	924	602	446	11,	927	629	15	496	
"	7,		•	3,	806	545	399	11,	812	578	23	462	
"	7,			4,	830	552	403	11,	834	581	11	467	
• •	8,		i	1,	802	520	394	11,	803	558	14	444	
	s,	44		2,	708	494	353	11,	708	539	24	408	
64	8,			3,	726	598	473	11,	728	615	64	479	
"	8,			4,	978	668	472	11,	981	708	25	548	
44	9,			1,	1,150	527	386	11,	1,154	581	23	449	
44	9,			2,	764	521	388	11,	766	553	37	432	
	9,	4	4	3,	804	591	436	11,	807	619	41	498	
"	9,		4	4,	789	567	393	11,	792	596	20	478	1
	10,		•	1,	1,108	495	344	11,	1,109	523	26	388	
44	10,		4	2,	786	545	415	11,	786	565	45	431	
	10,			3,	767	584	439	11,	767	610	38	494	
"	10,	4	•	4,	800	632	493	11,	801	651	23	503	
Cit	y, .				38,613	22,832	16,960	-	38,757	23,943	775	19,258	
33	Citie	. s			595,595	362,888	293,169		596,603	370,333	31,619	280,440	14,2

Number of Assessed Polls, Registered Voters and Persons who Voted at Elections — Continued.

	(F	T EBRUARY	OWN ELE		L, 1906).		Sta N	TE ELECT ov. 6, 190	rion, )6.
Towns AND VOTING PRE- CINCTS.	Date of Elec-	As- sessed Polls.	Regis Vot	stered ers.	Person	is who	As- sessed Polls.	Regis- tered Voters.	Persons who voted.
	tion, 1906.	Male.	Male.	Fe- male.	Male.	Fe- male.	Male.	Male.	Male.
ABINGTON.*									
Precinct 1,	Mar. 5,	741	568	75	421	1	766	647	401
" 2,	-	855	638	123	491	8	725	567	454
Town,	-	1,596	1,206	198	912	9	1,491	1,214	885
ACTON.					É				
Precinct 1,	Mar. 26,	202	147	-	-	-	190	145	99
" 2,	-	300	153	-	-	-	278	153	106
" 3,		208	158	-		-	204	152	115
Town,	-	710	458	-	291	-	672	450	320
AGAWAM.*									
Precinct A,	Apr. 2,	290	154	-	-	-	301	158	114
" В,		534	385	-		-	511	378	227
Town,	-	824	539	-	399	-	812	536	341
Andover.*									
Precinct I,	Mar. 5,	1,502	1,158	21	-	-	1,486	1, 157	887
" 2,	-	243	202	5	-	-	249	203	166
Town,	-	1,745	1,360	26	948	2	1,735	1,360	1,053
ATHOL.*									
Precinct 1,	Mar. 5,	701	597	26	507	-	681	577	428
" 2,	-	1,379	976	47	827	-	1,394	939	732
Town,	-	2,080	1,573	73	1,334	-	2,075	1,516	1,160
ATTLEBOROUGH,*									
Precinct E,	Mar. 5,	-	-	-	-	-	2,199	1,243	993
" s,	-	-	_	-	-	-	384	217	161
" W,	-	-	-	-	-	-	1,562	982	827
Town,	_	3,936	2,317	127	1,826	29	4,145	2,442	1,981
BARNSTABLE.									
Precinct 1,	Mar. 5,	138	152	-	-	-	_	151	108
" 2,	_	85	93	_	_	-	-	91	65
" 3,	_	364	374	16	_	-	-	375	268
*	1 1							99	64

<sup>\*</sup> Official ballots used at town elections.

Number of Assessed Polls, Registered Voters and Persons who Voted at Elections — Continued.

	(F	T EBRUARY.	OWN ELE	CTIONS OR APRII	., 1906).			re Elect ov. 6, 190	
TOWNS AND VOTING PRE- CINCTS.	Date of Elec-	As- sessed Polls.	Regis Vot		Person vote		As- sessed Polls.	Regis- tered Voters.	Persons who voted.
	tion, 1906.	Male.	Male.	Fe- male.	Male.	Fe- male.	Male.	Male.	Male.
Barnstable - Con.		120		2.5				105	110
Precinct 5,	Mar. 5,	123	129	28	-	-	-	135	113
" 6,	-	60	68	1	-	-	-	68	50
" 7,		170	184				-	179	134
Town,	-	1,034	1,102	63	454	15	1,034	1,098	802
Belmont.*									
Precinct 1,	Mar. 5,	507	317	40	235	2	513	323	265
" 2,		652	403	27	251		698	410	376
Town,	-	1,159	720	67	486	2	1,211	733	641
BILLÈRICA.									
Precinct 1,	Mar. 26,	368	332	12	-	-	358	317	220
" 2,	-	375	355	3		-	400	343	308
Town,		743	687	15	546	2	758	660	528
Blackstone.*					İ				
Precinct 1,	Mar. 12,	842	649	8	570	-	826	619	493
" 2,	_	627	480	10	428	4	582	442	375
Town,		1,469	1,129	18	998	4	1,408	1,061	868
Davinyn *									
BOURNE.* Precinct A,	Mar. 5,	55	46	1	_	_	400	368	184
" В,	_	63	61	2	_	_	119	91	70
" C,	_	64	59	6	_	_	_	-	_
" D,	_	115	114	20	_	_	_	_	_
" E,	_	109	102	6	_	_	_	_	
" F,	_	32	31	10	_	_	_	_	_
" G,	_	75	62	_	_	_	_	_	
Town,		513	475	45	370	20	519	459	254
town,	_	010	419	4.0	0.0		0.0	100	201
BOXFORD.	Man =	108	91	9	_	_	111	90	51
Precinct 1,	Mar. 5,		ŀ			_	84	77	67
-,		92	75	- 14					-1
Town,	-	200	166	23	104	3	195	167	118
BRAINTREE.*									
Precinct 1,	Mar. 5,	769	587	-	338	-	784	584	489
" 2,	-	602	482	-	297	-	617	483	384
" 3,		551	375		245		563	376	312
Town,	-	1,922	1,444	-	880	-	1,964	1,443	1,185

<sup>\*</sup> Official ballots used at town elections.

## Number of Assessed Polls, Registered Voters and Persons who Voted at Elections — Continued.

	(F	T EBRUARY.	OWN ELE		L. 1906).		Sta N	TE ELEC ov. 6, 19	rion, )6,
TOWNS AND VOTING PRE- CINCTS.	Date of Elec-	As- sessed Polls.	Regis Vot	tered ers.	Person vote	s who	As- sessed Polls.	Regis- tered Voters.	Persons who voted.
	tion, 1906.	Male.	Male.	Fe- male.	Male.	Fe- male.	Male.	Male.	Male.
BROOKFIELD,*									
Precinct 1,	Apr. 2,	390	332	17	-	-	395	325	212
" 2,	-	205	168	13	-	-	221	161	118
Tówn,	-	595	500	30	382	8	616	486	330
Chelmsford.*									
Precinct 1,	Mar. 26,	629	428	-	-	-	648	440	342
" 2,	-	499	326	- '	-	-	512	351	306
" 3,	-	112	65	-	-	-	91	63	56
Town,	-	1,240	819	-	244	_	1,251	854	704
Concord,*									
Precinct 1,	Mar. 26,	-	-	-	-	-	982	660	507
. 2,	-	-	-	-	-	-	499	358	280
Town,	-	1,520	1,015	117	527	6	1,481	1,018	787
DEERFIELD.*		i		1	1				
Precinct A,	Mar. 5,	315	243	111	-	- 1	306	227	168
" В,		263	218	78			253	214	106
Town,	- ,	581	461	189	301	21	559	441	274
DENNIS.									
Precinct 1,	Feb. 12,	85	84	-	- 1	-	90	85	48
" 2,	-	86	75	-	-	- :	82	75	47
" 3,	-	209	198	_	-	-	199	189	71
" 4,	-	157	147	-	-	-	157	146	71
" ő,	-	108	99	-	-	-	100	93	58
Town,	_	645	603		268	_	628	588	295
EASTON.									
Precinct 1,	Mar. 5,	445	349	-	-	-	451	363	209
" 2, , .	-	966	708	-	-	-	966	714	559
Town,	_	1,411	1,057		493	-	1,417	1,077	768
ERVING.				1					
Precinct 1,	Mar. 5,	159	120	-	-	-	172	118	91
" 2,	_	187	127		_		173	135	82
Town,	-	346	247	-	104	-	345	253	173

<sup>\*</sup> Official ballots used at town elections.

Number of Assessed Polls, Registered Voters and Persons who Voted at Elections — Continued.

	( <b>F</b>	T EBRUARY,	OWN ELE March		., 1906).		STA N	TE ELECTOR. 6, 19	rion, 06.
TOWNS AND VOTING PRE- CINCTS.	Date of Elec-	As- sessed Polls.	Regis Vot	stered ers.	Person		As- sessed Polls.	Regis- tered Voters.	Persons who voted.
	tion, 1906.	Male.	Male.	Fe- male.	Male.	Fe- male.	Male.	Male.	Male.
FALMOUTIL*									
Precinct 1,	Feb. 13,	-	-	-	-	-	158	136	108
" 2,	-	-	-	- 1	-	-	820	669	396
" 3,	-	-	-	-	-	-	-	_	-
" 4,	_	-	-	-	-	~	-	-	-
Town,	-	982	814	. 43	547	4	978	805	504
FRAMINGHAM.*									
Precinct 1,	Mar. 5,	560	472	34	400	-	574	474	406
" 2,	-	567	433	81	378	3	603	451	383
" 3,	-	1,036	816	62	692	1	1,042	830	666
" 4,	_	675	541	25	483	_	662	565	472
" 5,	-	616	504	56	419	-	585	472	392
Town,	-	3,454	2,766	258	2,372	4	3,466	2,792	2,319
FREETOWN.		ļ							
Precinct 1,	Mar. 26,	216	168	9	-	-	227	153	101
" 2,	-	194	128	35	-	_	107	103	42
Town,	-	410	296	44	122	-	334	256	143
GARDNER,*									
Precinct 1,	Mar. 5,	963	787	41	642	7	913	708	572
" 2,	-	2,134	1,150	12	1,041	1	2,196	1,119	880
" 3,	-	758	513	21	448	5	756	498	385
Town,	-	3,855	2,450	74	2,131	13	3,865	2,325	1,837
GILL.									
Precinet I,	Mar. 5,	151	108	-	-	-	139	87	63
· · · · · · · · · · · · · · · · · · ·	-	90	51	-	-	-	87	51	25
Town,		241	159	-	78	-	226	138	88
GREAT BARRINGTON.*									
Precinct A,	Mar. 26,	1,239	977	90	-	-	1,209	955	785
" В,	-	513	363	6	-	-	550	372	316
Town,	-	1,752	1,340	96	937	8	1,759	1,327	1,101

<sup>\*</sup> Official ballots used at town elections.

Number of Assessed Polls, Registered Voters and Persons who Voted at Elections — Continued.

	(F	T EBRUARY,	OWN ELE March		. <b>1</b> 906).		STA'	TE ELECT ov. 6, 190	rion, 6.
Towns AND VOTING PRE- CINCTS.	Date of Elec-	As- sessed Polls.	Regis Vot		Person vot		As- sessed Polls.	Regis- tered Voters.	Persons who voted.
	tion, 1906.	Male.	Male.	Fe- male.	Male.	Fe- male.	Male.	Male.	Male.
GROVELAND.*									27.4
Precinct 1,	Mar. 19,	367	305	73	-	-	350	305	214
" 2,		266	225	50			252	215	182
Town,	-	633	530	123	308	-	602	520	396
11ardwick.*				4.0			200	15.1	0.5
Precluct 1,	Mar. 5,	275	186	46	-	-	269	176	95
" 2,	-	449	208	24	-	-	490	209	146
" 3,		132	70		-		139	71	52
Town,	-	856	464	70	368	10	898	456	293
LEICESTER.*									
Precinct 1,	Mar. 5,	372	280	73	207	12	368	282	254
" 2,	-	289	234	93	171	5	304	215	184
" 3,	-	236	182	17	137	-	244	177	156
Town,	_	897	696	183	515	17	916	674	594
METHUEN.*									
Precinct 1,	Mar. 5,	1,565	1,156	-	664	-	1,602	1,119	829
" 2,	-	649	431	-	251	-	664	429	362
Town,	_	2,214	1,587	_	915	-	2,266	1,548	1,191
MIDDLEBOROUGH.*									
Precinct 1,	Mar. 5,	149	107	9	-		144	103	52
" 2,	_	1,955	1,349	36			1,960	1,324	828
Town,	-	2,104	1,456	45	818	2	2,104	1,427	880
Montague.*									
Precinct 1,	Mar. 5,	1,446	940	16	829	9	1,452	918	674
" 2,	-	220	179	1	148	_	208	180	143
" 3,	-	310	212	6	135	-	273	204	130
Town,	-	1,976	1,331	23	1,112	9	1,933	1,302	947
NATICK.*									
Precinct 1,	Mar. 5,	2,625	2,157	572	-	-	2,634	2,168	1,854
" 2,	-	430	349	28			427	337	299
Town,	-	3,055	2,506	600	2,054	89	3,061	2,505	2,153

<sup>\*</sup> Official ballots used at town elections.

[Jan.

Number of Assessed Polls, Registered Voters and Persons who Voted at Elections — Continued.

	(F		OWN ELE		, 1906).			re Elect ov. 6, 190	
Towns AND VOTING PRE- CINCTS.	Date of Elec-	As- sessed Polls.	Regis Vote	tered ers.	Person vote		As- sessed Polls.	Regis- tered Voters.	Persons who voted.
	tion, 1906.	Male.	Male.	Fe- male.	Male.	Fe- male.	Male.	Male.	Male.
NORTH ANDOVER.*			i.						
Precinct 1,	Mar. 5,	967	692	-	-	-	1,008	686	580
" 2,	-	404	245	2			380	239	177
Town,	-	1,371	937	2	670	1	1,388	925	757
Palmer.*									
Precinct A,	Mar. 19,	657	534	30	420	_	721	536	404
" В,	_	473	285	3	253	_	439	271	214
" C,	_	575	226	1	202	-	529	218	170
" D,	_	376	160	2	125	_	371	146	106
Town,		2,081	1,205	36	1,000		1,960	1,171	894
,		,	,		,		,	,	
PEABODY.*						_			_
Precinct I,	Mar. 12,	1,372	1,016	11	748	1	1,430	1,058	878
" 2,	-	1,238	839	22	702	4	1,177	840	755
" 3,		1,515	870	21	749		1,512	864	747
Town,	-	4,125	2,725	54	2,199	5	4,119	2,762	2,380
PEPPERELL.									
Precinct A,	Mar. 19,	408	307	31	-	_	411	310	202
" В,	-	552	377	8	-	-	569	361	299
Town,	_	960	684	39	576	3	980	671	521
							!		
REVERE.* Precinct 1,	Mar. 5,	953	758	122	683	37	970	764	588
" 2,		1,013	789	143	655	46	1,202	781	537
" 3,		871	602	202	518	64	893	579	455
"4,		964	705	175	622	51	989	711	528
Town,		3,801	2,854	642	2,478	198	4,054	2,835	2,108
		0,001	2,004		~, 110	1000	4,002	2,000	2,100
ROCKLAND.*									
Precinct I,	Mar. 5,	904	864	529	-	-	923	877	694
** 2,	-	998	916	489			1,025	896	671
Town,	-	1,902	1,780	1,018	1,465	935	1.948	1,773	1,365
Rockrort.*									
Precinct 1,	Mar. 5,	302	282	35	-	-	346	285	210
" 2,	-	763	735	100	-	-	824	750	567
Town,		1,065	1,017	135	724	27	1,170	1,035	777

Official ballots used at town elections.

Number of Assessed Polls, Registered Voters and Persons who Voted at Elections — Continued.

	(F	Tebruary,	OWN ELE March		, 1906).		STAT	re Elect	TION, 06.
TOWNS AND VOTING PRE- CINCTS.	Date of Elec-	As- sessed Polls.	Regis Vot	tered ers.	Person vote		As- sessed Polls.	Regis- tered Voters.	Persons who voted.
	tion, 1906.	Male.	Male.	Fe- male.	Male.	Fe- male.	Male.	Male.	Male.
ROYALSTON.									
Precinct 1,	Mar. 5,	152	112	4	-	-	139	114	73
2,	-	128	75	-	-	-	140	75	44
Town,	-	280	187	4	141	-	279	189	117
SAUGUS.*									
Precinct 1,	Mar. 5,	690	539	22	318	-	732	544	392
" 2,	-	- 747	531	9	257	-	782	564	432
" 3 <b>,</b>	-	372	265	8	153	-	432	285	222
Town,	-	1,809	1,335	39	728	_	1,946	1,393	1,046
Somerset.									
Precinct I,	Mar. 5,	311	211	13	-	-	322	216	132
" 2,	_	297	179	2	-	-	304	187	112
Town,	-	608	390	15	177	_	626	403	244
SOUTH HADLEY.*									
Precinct A,	Mar. 19,	931	628	60	-	-	933	626	526
" В,	-	219	174	4	-	-	219	172	144
Town,	-	1,150	802	64	592	18	1,152	798	670
SUTTON.*									
Precinct 1,	Mar. 19,	-	-	-	-	-	375	265	185
" 2,	-	-	-	-	-	-	363	173	130
Town,		774	460	43	370	20	738	438	31.
TEMPLETON.									
Precinct 1,	Mar. 5,	219	145	-	-	-	194	137	70
. " 2,	_	188	151	-	-	-	200	150	87
" 3,	_	171	91	-	-	-	159	88	69
" 4,	-	677	371	-	-	-	688	351	237
Town,	-	1,255	758		504	_	1,241	726	458
Truro.							1	į	
Precinct A,	Feb. 5,	80	59	2	-	-	78	61	49
" В,	-	133	85	11	-	-	120	82	58
Town,	_	213	144	13	68	_	198	143	109

<sup>\*</sup> Official ballots used at town elections.

## Number of Assessed Polls, Registered Voters and Persons who Voted at Elections — Continued.

	(1	T EBRUARY.	OWN ELE	CTIONS OR APRI	L, 1906).		STA N	TE ELECT ov. 6, 190	110 N. )G.
Towns AND VOTING PRE- CINCTS.	Date of Elec-	As- sessed Polls.	Regis Vot	tered ers.	Person vote		As- sessed Polls.	Regis- tered Voters.	Persons who voted.
	tion, 1906.	Male.	Male.	Fe- male.	Male.	Fe- male.	Male.	Male.	Male.
Wakefield.*									
Precinct 1,	Mar. 5,	2,591	2,065	280	1,475	121	2,620	2,054	1,776
2,	-	339	309	42	225	16	380	314	282
Town,	-	2,930	2,374	322	1,700	137	3,000	2,368	2,058
WARREN.*									
Precinct A,	Apr. 2,	676	493	66	411	19	674	449	357
" В,	-	544	221	6	202	1	553	204	153
Town,	-	1,220	714	72	613	20	1,227	653	510
WAYLAND.*									
Precinct 1,	Mar. 26,	246	189	39	-	-	223	187	151
" 2,	-	434	359	81	-		448	364	296
Town,	-	680	548	120	473	19	671	551	447
WEST SPRINGFIELD,*									
Precinct A,	Apr. 2,	1,078	688	16	519	6	982	671	440
" В,	-	521	388	27	287	20	512	372	247
" C,	-	493	392	11	329	5	494	398	338
Town,	-	2,092	1,468	54	1,135	31	1,988	1,441	1,025
Westford.*								,	
Precinct 1,	Mar. 19,	257	202	9	-	-	252	202	155
" 2,	_	341	172	-		-	345	186	148
" 3,	-	127	59	2	-	-	103	59	49
Town,	-	725	433	11	333	3	700	447	352
WEYMOUTH.*		1							
Precinct 1,	Mar. 5,	525	376	69	289	54	526	351	270
2,	-	568	441	38	320	25	577	437	328
· 3,	_	718	621	68	488	30	803	652	563
"4,	-	431	345	10	245	-	460	350	271
5,	-	587	479	15	265	3	597	486	362
. 6,	-	618	492	45	381	35	654	487	377
Town,		3,447	2,754	245	2,008	147	3,617	2,763	2,171

<sup>\*</sup> Official ballots used at town elections.

Number of Assessed Polls, Registered Voters and Persons who Voted at Elections — Continued.

	· F	T EBRUARY	OWN ELF March		L, 1906).			TE ELECTOR. 6, 190	
TOWNS VOTING PRECINCTS.	Date of Elec-	As- sessed Polls.	Regis Vot	tered ers.	Person vot		sessed	Regis- tered Voters.	who
	tion, 1906.	Male.	Male.	Fe- male.	Male.	Fe- male.	Male.	Male.	Male.
WILLIAMSBURG.*									
Precinct A,	Mar. 5,	213	179	18	-	-	215	177	136
" В,	-	328	236	5	-	-	296	227	183
Town,		541	415	23	345	8	511	404	319
YARMOUTH.*									
Precinct 1,	Feb. 12,	115	103	28	-	-	114	100	81
· · · · · · · · · · · · · · · · · · ·	-	89	70	-	-	-	80	65	51
" 3,	_	188	172	I	-	- !	194	178	109
" 4,	-	70	58	4	_	-	67	54	34
Town,		462	403	33	305	-	455	397	275
55 Towns,	_	80,189	58,660	5,534	42,748	1,849	80,692	58,217	44,824

<sup>\*</sup> Official ballots used at town elections.

Number of Assessed Polls, Registered Voters and Persons who Voted at Elections — Continued.

		(F	T EBRUARY,	OWN ELE March		., 1906).			re Elect ov. 6, 190	
Towns.		Date of Elec-	As- sessed Polls.	Regis Vot	tered ers.	Person vote		As- sessed Polls.	Regis- tered Voters.	Persons who voted.
		tion, 1906.	Male.	Male.	Fe- male.	Male.	Fe- male.	Male.	Male.	Male.
Acushnet,		Mar. 5,	309	231	46	143	16	307	222	145
Adams,*		Apr. 2,	3,198	1,819	-	1,423	-	2,771	1,781	1,427
Alford,		Mar. 19,	85	64	-	42	-	75	59	40
Amesbury,*		Mar. 5,	2,663	1,943	169	1,481	14	2,788	1,920	1,539
Amherst,*		Mar. 5,	1,385	998	30	394	1	1,390	988	674
Arlington,*		Mar. 5,	2,668	1,775	118	931	14	2,668	1,782	1,411
Ashburnham,* .		Mar. 5,	443	400	14	364	12	477	391	246
Ashby,		Mar. 6,	264	230	15	118	_	252	212	116
Ashfield,*		Mar. 5,	268	240	19	134	9	265	239	148
Ashland,*		Mar. 5,	479	380	38	320	s	520	382	330
Auburn,		Mar. 19,	526	400	12	371	4	548	386	298
Avon,*		Mar. 6,	550	491	4	410	-	563	478	399
Ayer,*		Apr. 2,	810	617	17	558	-	901	613	456
Barre,*		Mar. 5,	773	377	27	292	_	797	388	288
Becket,*		Mar. 20,	304	210	_	124	-	319	209	115
Bedford,		Mar. 5,	292	252	23	153	4	289	246	168
Belchertown,* .		Mar. 5,	557	452	28	269	_	530	414	224
Bellingham,* .		Mar. 5,	443	286	_	187	-	427	273	145
Berkley,		Mar. 5,	245	178	4	63	_	237	179	95
Berlin,		Mar. 5,	249	208	28	115	7	243	216	155
Bernardston, .		Mar. 5,	222	171	_	125	-	206	175	120
Blandford,		Mar. 5,	202	178	1	101	-	179	178	79
Bolton,		Mar. 5,	230	157	34	97	13	223	150	111
Boxborough, .		Mar. 19,	88	68		42		81	62	47
Boylston,		Mar. 5,	204	134	5	85	_	181	132	57
Brewster,		Mar. 5,	115	223	15	156	2	211	230	115
Bridgewater,* .		Mar. 5,	1,410	917	11	337	2	1,575	932	7:37
Brimfield,		Mar. 26,	241	171		7.3	_	232	166	91
Brookline,* .		Mar. 14,	6,699	1,381	617	2,992	429	6,934	4,436	3,595
Buckland,*		Mar. 5,	416	394	_	309	· -	438	399	266
Burlington, .		Mar. 12,	189	115		105	_	193	146	1 104
Canton,*		Mar. 5,	1,170	996	74	872	-	1,164	957	733
Carlisle,*		Mar. 5,	119	135	22	107	8	167	138	115
Carver,	•	Mar. 5,	257	189	15	102	1	271	186	92

<sup>\*</sup> Official ballots used at town elections.

Number of Assessed Polls, Registered Voters and Persons who Voted at Elections — Continued.

	(F	TEBRUARY.	OWN ELE MARCH		., 1906).			TE ELECT OV. 6, 196	
Towns.	Date of Elec-	As- sessed Polls.		stered ers.	Person vote		As- sessed Polls.	Regis- tered Voters,	Persons who voted.
	tion, 1906.	Male.	Male.	Fe- male.	Male.	Fe- male.	Male.	Male.	Male.
Charlemont,	Mar. 5,	295	237	41	168	-	288	233	184
Charlton,*	Apr. 2,	583	419	52	253	14	584	407	233
Chatham,*	Feb. 5,	542	527	92	300	11	541	525	200
Cheshire,*	Mar. 26,	354	311	3	272	-	412	306	215
Chester,*	Mar. 26,	371	301	12	104	-	352	283	146
Chesterfield,	Mar. 5,	174	164	10	95	9	171	160	97
Chilmark,	Mar. 12,	108	105	3	57	2	110	107	41
Clarksburg,	Apr. 17,	280	174	-	109	-	261	173	108
Clinton,*	Mar. 5,	3,350	2,621	185	2,435	2	3,081	2,531	2,098
Cohasset,*	Mar. 5,	722	662	2	437	1	713	660	536
Colrain,*	Mar. 5,	480	297	3	140	_	470	291	173
Conway,*	Mar. 5,	382	297	24	165	1	344	302	216
Cottage City,*	Mar. 12,	262	229	25	159	3	278	225	125
Cummington,*	Mar. 5,	218	198	54	94	5	205	190	123
Dalton,*	Mar. 26,	797	705	- 1	582	_	839	708	542
Dana,*	Mar. 5,	220	188	_	132	_	197	178	87
Danvers,*	Mar. 5,	2,422	1,753	28	1,330	3	2,445	1,830	1,472
Dartmouth,	Mar. 5,	875	653	-	441	_	840	630	229
Dedham,*	Mar. 5,	2,229	1,703	65	1,422	-	2,237	1,687	1,372
Dighton,	Mar. 5,	510	340	_	68	_	533	343	176
Douglas,*	Mar. 19,	647	426	51	354	s	619	427	375
Dover,*	Mar. 5,	174	136	35	113	3	180	134	94
Dracut,*	Mar. 5,	896	754	25	637	s	885	693	518
Dudley,*	Apr. 2,	901	548	_	423	_ ;	914	576	435
Dunstable,*	Apr. 2,	118	86	18	57	4	119	80	58
Duxbury,*	Mar. 5,	570	456	4	348	_	575	439	220
East Bridgewater,* .	Mar. 5,	971	764	10	265	-	943	693	446
East Longmeadow,* .	Mar. 12,	346	200	4	119	-	365	199	144
Eastham,	Feb. 5,	160	151	63	107	57	150	150	51
Easthampton,*	Mar. 12,	1,585	1,172	_	1,025	_	1,689	1,118	913
Edgartown,	Mar. 12,	397	320	4	226	_	413	321	166
Egremont,	Mar. 19,	225	190	26	119	-	218	186	124
Enfield,*	Mar. 19,	259	220	14	140	_	256	209	141
Essex,	Mar. 5,	509	437	_	234	_	482	433	354

<sup>\*</sup> Official ballots used at town elections.

# Number of Assessed Polls, Registered Voters and Persons who Voted at Elections — Continued.

		( F	T EBRUARY,	OWN ELE March		, 1906).		STA'	re Elect ov. 6, 190	110 N. )6.
Towns.		Date of Elec-	As- sessed Polls.	Regis Vot	tered ers.	Person vot		As- sessed Polls.	Regis- tered Voters.	Persons who voted,
		tion, 1906.	Male.	Male.	Fe- male.	Male.	Fe- male.	Male.	Male.	Male.
Fairhaven,* .		Mar. 5,	1,093	785	-	647		1,092	761	602
Florida, .		Mar. 4,	125	80	25	49	14	115	85	53
Foxborough,*		Mar. 5,	818	638	35	404	-	878	642	415
Franklin,* .		Mar. 5,	1,366	966	13	721	4	1,299	951	729
Gay Head, .		Mar. 6,	45	45	-	25	-	45	40	29
Georgetown,*		Mar. 5,	549	523	40	409	17	563	514	432
Goshen, .		Mar. 5,	73	66	2	38	-	76	64	49
Gosnold, .		Mar. 12,	39	33	-	9	-	37	31	13
Grafton,* .		Mar. 5,	1,303	855	-	706	-	1,187	816	606
Granby,* .		Mar. 19,	228	148	-	92	-	208	154	97
Granville,* .		Mar. 5,	251	194	15	89	-	234	186	84
Greenfield,*		Mar. 5,	2,876	1,990	55	1,447	3	2,799	1,984	1,512
Greenwich,*		Mar. 26,	148	119	35	89	15	145	114	58
Groton,* .		Apr. 2,	557	467	36	355	-	574	457	305
Hadley, .		Mar. 5,	601	369	26	246	5	604	357	203
Halifax, .		Mar. 5,	154	107	22	68	8	140	102	54
Hamilton, .		Mar. 13,	396	299	22	191	5	427	323	265
Hampden, .		Apr. 2,	175	152	22	133	1	166	153	81
Haneock,* .		Mar. 5,	128	103	-	77	-	147	101	74
Hanover,* .		Mar. 5,	629	465	33	182	1	609	475	338
Hanson,* .		Mar. 5,	433	340	33	110	7	410	331	219
Harvard, .		Mar. 5,	329	239	24	158	-	327	237	145
Harwich,* .		Feb. 5,	649	566	102	406	-	648	564	294
11atfield, .		Mar. 19,	651	345	7	234	-	603	331	185
Hawley, .		Mar. 5,	129	106		58	-	126	100	48
Heath,		Mar. 5,	118	102	1	75	-	117	100	57
Hingham,* .		Mar. 5,	1,196	1,097	-	752	-	1,197	1,061	822
Hinsdale,* .		Apr. 2,	386	274	-	219	-	350	269	175
Holbrook,* .		Mar. 5,	751	630	I	471	1	763	633	543
Holden,* .		Mar. 19,	693	408	113	208	6	695	419	322
Holland, .		Apr. 2,	42	42	1	22	1	36	40	24
Holliston,* .		Mar. 5,	802	592	90	433	1	812	604	448
Hopedale, .		Mar. 5,	714	525	17	275	_	726	528	489
Hopkinton,*		Mar. 5,	807	703	1	551	1	798	706	575

<sup>\*</sup> Official ballots used at town elections.

Number of Assessed Polls, Registered Voters and Persons who Voted at Elections — Continued.

	(F	T EBRUARY	OWN ELE	CTIONS OR APRII	L, 1906).			re Elector. 6, 196	
Towns.	Date of Elec-	As- sessed Polls.	Regis Vot		Person		As- sessed Polls.	Regis- tered Voters.	Persons who voted.
•	tion, 1906.	Male.	Male.	Fe- male.	Male.	Fe- male.	Male.	Male.	Male.
Hubbardston,* .	Mar. 5,	381	267	18	177	~	380	261	146
IIudson,*	Mar. 5,	1,802	1,346	59	1,119	7	1,847	1,238	1,162
Hull,	Mar. 5,	365	332	30	108	- 1	371	335	221
Huntington,* .	Mar. 8,	380	312	74	264	2	382	302	176
Hyde Park,* .	Mar. 5,	3,600	2,811	130	2,225	6	3,700	2,780	2,157
Ipswich,*	Mar. 6,	1,240	987	35	869	3	1,255	1,004	833
Kingston,*	Mar. 3,	631	420	36	305	10	607	417	281
Lakeville,	Mar. 5,	284	196	17	124	6	278	189	67
Lancaster,	Mar. 19,	579	351	2	125	2	629	360	239
Lanesborough, .	Apr. 2,	241	196	-	123	-	242	185	121
Lee,*	Apr. 2,	1,294	972	131	753	-	1,208	959	620
Lenox,*	Apr. 2,	800	652	-	553	-	763	632	363
Leominster,* .	Feb. 5,	4,296	2,705	367	1,855	84	4,396	2,720	2,179
Leverett,	Mar. 5,	209	155	4	108	-	207	153	57
Lexington,*	Mar. 5,	1,316	878	304	385	70	1,325	867	631
Leyden,	Mar. 5,	94	91	-	58	-	89	92	60
Lincoln,	Mar. 5,	320	228	2	160	1 .	314	222	149
Littleton,	Mar. 26,	348	279	94	225	79	342	274	178
Longmeadow,* .	Apr. 2,	250	177	11	129	4	219	185	129
Ludlow,*	Mar. 12,	916	420	1	339	-	953	427	307
Lunenburg,	Mar. 5,	312	252	29	141	3	332	253	137
Lynnfield,*	Mar. 12,	237	198	8	126	1	251	207	131
Manchester,* .	Mar. 5,	802	591	16	439	8	777	594	473
Mansfield,*	Mar. 5,	1,261	938	90	666	31	1,272	986	723
Marblehead,* .	Mar. 12,	2,280	2,047	85	1,695	27	2,247	2,053	1,748
Marion,	Mar. 5,	301	283	9	194	-	316	274	165
Marshfield,*	Mar. 5,	474	467	31	256	-	491	459	185
Mashpee,*	Mar. 5,	90	90	20	68	9	90	93	53
Mattapoisett,* .	Feb. 5,	295	292	85	240	1	260	288	179
Maynard,*	Mar. 12,	2,079	976	85	882	26	2,443	949	787
Medfield,*	Mar. 5,	526	370	36	231	1	505	354	246
Medway,*	Mar. 5,	787	685	9	573	-	757	679	412
Mendon,*	Mar. 5,	284	216	1	145	1	278	210	135
Merrimac,*	Mar. 5,	560	477	7	339	1	573	461	364

<sup>\*</sup> Official ballots used at town elections.

Number of Assessed Polls, Registered Voters and Persons who Voted at Elections — Continued.

	(F	T EBRUARY	OWN ELE		., 1906).			re Elect ov. 6, 190	
Towns.	Date of Elec-	As- sessed Polls.	Regis Vot		Person vot		As- sessed Polls.	Regis- tered Voters.	Persons who voted.
	tion, 1906.	Male.	Male.	Fe- male.	Male.	Fe- male.	Male.	Male.	Male.
Middlefield,*	Mar. 5,	96	69	8	41	-	91	66	31
Middleton,*	Mar. 5,	248	220	-	201	-	246	219	148
Milford,*	Mar. 5,	3,643	2,417	237	1,997	14	3,982	2,362	1,965
Millbury,*	Mar. 19,	1,306	874	408	742	- 1	1,324	865	723
Millis,*	Mar. 5,	306	230	4	154	-	330	245	192
Milton,*	Mar. 5,	1,909	1,623	219	930	19	1,920	1,662	1,104
Monroe,	Mar. 26,	105	54	13	37	6	110	50	21
Monson,*	Apr. 2,	1,060	793	-	663	-	1,077	784	554
Monterey,	Mar. 26,	94	-94	-	64	-	113	92	63
Montgomery,	Apr. 2,	68	63	-	33	-	73	63	26
Mount Washington, .	Mar. 26,	20	18	1	8	-	22	18	15
Nahant,*	Mar. 17,	316	301	68	267	42	348	308	231
Nantucket,*	Feb. 14,	870	767	135	543	6	767	747	618
Needham,*	Mar. 5,	1,211	868	200	739	18	1,193	840	605
New Ashford,	Apr. 9,	42	35	-	32	-	37	32	22
New Braintree,	Mar. 5,	147	110	5	72	-	142	101	64
New Marlborough,* .	Mar. 19,	307	275	23	110	9	309	264	114
New Salem,	Mar. 5,	188	147	35	72	6	197	141	72
Newbury,	Mar. 6,	427	378	- 1	143	-	411	373	233
Norfolk,*	Mar. 5,	310	206	39	167	-	313	215	119
North Attleborough,*	Mar. 19,	2,383	1,716	6	1,396	6	2,425	1,752	1,282
North Brookfield,* .	Apr. 2,	711	574	319	441	203	684	567	388
North Reading,* .	Mar. 5,	260	196	6	107	1	264	192	143
Northborough,*	Mar. 5,	557	370	13	309	1	550	381	308
Northbridge,	Apr. 2,	2,257	1,038	23	203	_	2,234	1,060	907
Northfield,*	Mar. 5,	441	387	_	200		406	378	212
Norton,	Mar. 5,	533	410	37	227	20	582	419	219
Norwell,*	Mar. 5,	501	367	3	159	-	501	358	154
Norwood,	Mar. 5,	2,070	1,352	425	1,092	4	2,192	1,390	1,176
Oakham,*	Apr. 2,	158	138	10	63	-	152	137	66
Orange, ·	Mar. 5,	1,729	1,369	71	1,112	7	1,720	1,376	1,040
Orleans,	Feb. 5,	330	274	38	80	-	318	260	133
Otis,	Mar. 5,	158	145	3	103	_	158	132	65
Oxford,*	Apr. 2,	875	585	$_2$	428	_	866	549	378

<sup>\*</sup> Official ballots used at town elections.

Number of Assessed Polls, Registered Voters and Persons who Voted at Elections — Continued.

•	(1	T February	OWN ELE		L, 1906).		STA N	TE ELECT ov. 6, 196	rion,
Towns.	Date of Elec-	As- sessed Polls.	Regis Vot	tered ers.	Person		As- sessed Polls.	Regis- tered Voters.	Persons who voted.
	tion, 1906.	Male.	Male.	Fe- male.	Male.	Fe- male.	Male.	Male.	Male.
Paxton,*	Mar. 5,	144	100	3	53	_	97	92	56
Pelham,	Mar. 12,	119	87	5	48	_	118	84	37
Pembroke,	Mar. 5,	362	305	27	140	3	434	304	149
Perú,	Mar. 5,	85	70	_	57	_	82	69	46
Petersham,*	Mar. 5,	235	199	52	144	12	225	192	157
Phillipston,	Mar. 5,	132	101	_	86	-	122	98	57
Plainfield,	Mar. 5,	118	104	11	72	-	114	103	66
Plalnviile,	Mar. 19,	380	265	_	203	-	381	261	181
Plymouth,*	Mar. 3,	3,007	2,171	193	1,569	68	2,901	2,086	1,484
Plympton,*	Mar. 6,	152	138	1	100	-	159	134	63
Prescott,	Mar. 12,	104	88	4	62	-	104	87	41
Princeton,	Mar. 5,	285	214	19	84	-	288	219	104
Provincetown,*	Feb. 12,	1,120	718	60	472	25	1,208	692	408
Randolph,*	Mar. 5,	1,206	1,030	-	878	_	1,106	995	797
Raynham,	Mar. 12,	443	279	11	139	-	419	281	145
Reading,*	Mar. 5,	1,619	1,253	84	873	19	1,680	1,284	1,091
Rehoboth,	Mar. 5,	494	328	_	151	-	505	321	113
Richmond,	Mar. 26,	144	114	- 1	41		152	120	61
Rochester,	Mar. 5,	251	200	1	72	_	247	196	89
Rowe,	Mar. 5,	190	109	16	73	6	168	105	71
Rowley,	Mar. 12,	415	326	23	200	- :	436	356	306
Russell,*	Mar. 5,	195	155	-	121	- 1	201	146	69
Rutland,*	Mar. 26,	350	247	9	183	-	288	239	152
Salisbury,*	Mar. 13,	442	410	8	331	3	433	407	317
Sandisfield,*	Apr. 2,	182	152	27	96	-	183	141	90
Sandwich,*	Mar. 5,	353	341	47	261	24	341	335	213
Savoy,	Apr. 2,	153	126		89	_	139	129	76
Scituate,*	Mar. 5,	810	735	38	516	18	751	674	321
Seekonk,	Mar. 5,	521	290	-	129	-	515	304	110
Sharon,*	Mar. 5,	534	443	101	356	13	577	472	401
Sheffield,*	Mar. 26,	533	396	86	324	38	514	396	301
Shelburne,*	Mar. 5,	441	369	39	206	1	446	364	252
Sherborn,*	Mar. 5,	309	246	-	168	-	303	235	174
Shirley,*	Mar. 19,	429	312	17	258	15	443	301	200

<sup>\*</sup> Official ballots used at town elections.

Number of Assessed Polls, Registered Voters and Persons who Voted at Elections — Continued.

	(F	T EBRUARY,	OWN ELE MARCH	CTIONS OR APRII	L, 1906).	į	STAT	re Elect ov. 6, 190	210N. )6.
Towns.	Date of Elec-	As- sessed Polls.	Regis Vot		Person vote		As- sessed Polls.	Regis- tered Voters.	Persons who voted.
•	tion, 1906.	Male.	Male.	Fe- male.	Male.	Fe- male.	Male.	Male.	Male.
Shrewsbury,*	Mar. 5,	525	447	1	368	-	518	434	319
Shutesbury,	Apr. 2,	108	85	7	56	-	92	81	36
Southampton,	Mar. 19,	240	161	17	90	-	238	160	95
Southborough,*	Mar. 5,	498	358	-	240	-	497	337	279
Southbridge,*	Apr. 2,	2,857	1,828	- !	1,629	-	3,011	1,830	1,579
Southwick,*	Apr. 2,	283	248	-	210	-	266	241	134
Spencer,*	Apr. 2,	1,939	1,550	. 3	1,300	2	1,906	1,440	1,202
Sterling,*	Mar. 5,	411	298	27	224	-	389	301	185
Stockbridge,*	Apr. 2,	516	486	11	365	5	531	468	306
Stoneham,*	Mar. 5,	2,088	1,544	131	1,298	6	2,132	1,565	1,296
Stoughton,*	Mar. 5,	1,840	1,328	110	1,044	61	1,848	1,355	1,084
Stow,*	Mar. 19,	301	205		58	-	290	213	135
Sturbridge,*	Apr. 2,	540	369	_	296	_	524	364	277
Sudbury,*	Mar. 26,	367	258	47	200	45	363	256	179
Sunderland,	Mar. 5,	297	158	15	63	-	319	160	113
Swampscott,*	Mar. 19,	1,522	1,180	51	941	10	1,444	1,170	884
Swansea,*	Mar. 5,	550	408	55	304	16	536	396	228
Tewksbury,	Mar. 10,	793	490	71	362	9	460	299	232
Tishury,*	Mar. 27,	303	264	29	80	4	329	282	198
Tolland,	Mar. 5,	72	47	_	36	_	68	51	21
Topsfield,*	Mar. 5,	294	266	_	202	_	277	256	183
Townsend,	Apr. 2,	570	429	_	103	_	544	416	277
Tyngsborough,*.	Apr. 2,	221	147	60	88	36	207	138	95
Tyringham,	Apr. 2,	94	94	_	63	-	103	103	84
Upton,*		595	479	_	385	-	582	472	362
Uxbridge,*	. Mar. 5,	1,155	709	42	592	9	1,224	727	575
Wales,*	Apr. 2,	209	171	_	153	_	193	164	103
Walpole,*		1,188	806	13	632	-	1,266	806	580
Ware,* .	Mar. 26,	2,107	1,390	39	1,123	11	2,105	1,305	1,056
Warcham,*	. Mar. 5,	1,117	791	39	647	7	1,215	787	479
W	Mar. 5,	134	94	14	66	5	122	58	44
Washington,* .	. Apr. 9,	96	71	_	56	_	84	70	44
Watertown,* .	. Mar. 5,	3,437	2,286	169	1,911	63	3,348	2,277	2,025
Webster,*	. Apr. 2,	2,486	1,745	10	1,369	_	2,712	1,740	1,408

<sup>\*</sup> Official ballots used at town elections.

Number of Assessed Polls, Registered Voters and Persons who Voted at Elections — Continued.

	(1	T EBRUARY.	OWN ELE		., <b>1</b> 906).			re Elect ov. 6, 190	
Towns.	Date of Elec-	As- sessed Polls.	Regis Vot	tered ers.	Person: vote		As- sessed Polls.	Regis- tered Voters.	Persons who voted.
	tion, 1906,	Male.	Male.	Fe- male.	Male.	Fe- male.	Male.	Male.	Male.
Wellesley,*	Apr. 2,	1,218	856	145	629	1	1,296	844	640
Wellfleet,	Feb. 5,	325	284	1	161	-	320	287	170
Wendell,	Mar. 5,	134	125	23	84	7	154	127	59
Wenham,*	Mar. 5,	254	222	10	92	-	262	222	175
West Boylston,*	Mar. 26,	590	223	62	108	4	366	215	139
West Bridgewater,* .	Mar. 5,	548	390	2	293	2	546	376	263
West Brookfield,* .	Apr. 2,	396	305	19	202	-	360	290	189
West Newbury,* .	Mar. 5,	449	375	10	278	5	435	369	291
West Stockbridge,* .	Apr. 2,	311	255	18	195	-	324	260	177
West Tisbury,	Mar. 21,	152	125	-	36	_	144	119	119
Westborough,*	Mar. 5,	1,241	917	23	769	1	1,219	903	671
Westfield,*	Mar. 12,	3,877	2,807	72	2,161	24	3,797	2,745	2,173
Westhampton,	Mar. 5,	100	98	-	55	~	100	100	56
Westminster,	Mar. 5,	399	314	28	193	3	399	318	205
Weston,	Mar. 26,	576	370	~	91	_	558	384	274
Westport,	Mar. 12,	788	486	82	302	s	759	482	186
Westwood,*	Mar. 5,	290	197	_	95	-	281	205	168
Whately,	Mar. 5,	265	203	21	153	5	261	199	113
Whitman,*	Mar. 10,	2,142	1,616	461	1,106	208	2,230	1,626	1,241
Wilbraham,*	Mar. 12,	401	293	1	101	_	430	293	157
Williamstown,*	Mar. 26,	1,048	898	49	713	1	988	837	651
Wilmington,*	Mar. 5,	444	280	_	187	-	456	275	185
Winchendon,*	Mar. 5,	1,737	1,162	_	1,012	_	1,751	1,132	957
Winchester,*	Mar. 5,	2,235	1,552	63	980	3	2,076	1,459	1,148
Windsor,	Mar. 5,	144	126	7	87	_	159	122	69
Winthrop,*	Mar. 5,	2,121	1,606	362	1,203	91	2,175	1,659	1,296
Worthington,	Mar. 5,	174	182	24	94	_	153	145	75
Wrentham,*	Mar. 19,	404	309	-	174	_	391	312	199
266 Towns,	-	194, 362	142, 204	10,513	101,871	2,407	194,453	140, 464	103,000


<sup>\*</sup> Official ballots used at town elections.

### NUMBER OF ASSESSED POLLS, REGISTERED VOTERS AND PERSONS WHO VOTED AT ELECTIONS -- Concluded.

### RECAPITULATION.

		STATE	ELECTION	x, 1906.	Cı	TY AND T	own Elec	rions, 190	ю.	
CITIES,		As- sessed Polls.	Regis- tered Voters.	Persons who voted.	As- sessed Polls.		stered ters.		ns who ted.	
		Male.	Male.	Male.	Male.	Male.	Female.	Male.	Female	
33 Cities,*		595,595	362,888	293,169	596,603	370,333	31,619	280,440	14,227	
321 Towns,		275,145	198,681	147,824	274,551	200,864	16,047	144,619	4,256	
State, .		870,740	561,569	440,993	871,154	571,197	47,666	425,059	18,483	
		STATE	ELECTION	k, 1905.	Cı	TY AND T	own Elec	rions, 196	5.	
State, .		855,243	556,820	403,178	854,591	569,597	16,806	439,265	17,649	

<sup>\*</sup> Total number of male residents of Boston as returned by the police May 1, 1906, 196,196.





### NUMBER OF VOTES

RECEIVED BY EACH

### CANDIDATE FOR A STATE OFFICE

AT THE

### ANNUAL STATE ELECTION,

**NOVEMBER 6, 1906.** 

ARRANGED BY CITIES, TOWNS AND DISTRICTS.

#### County of Barnstable.

								For Go	VERNOR.				
CITIES A	(NI)	TOV	WNS.		Gamaliel Bradford of Wellesley, State Government Reform.	James F. Carey of Haverhill, Social- ist.	William H. Carroll of Boston, Social- ist Labor.	Curtis Guild, Jr., of Boston, Republi- can.	John B. Moran of Boston. Prohibi- tion.	John B. Moran of Boston, Inde- pendence League.	John B. Moran of Boston, Demo- eratic.	John B. Moran of Boston.	All others.
Barnstable,					5		2	499	63	73	131	7	
Bourne, -	:	:	:		$\frac{3}{2}$	- "	$\overline{2}$	177	24	14	26	4	-
Brewster,					_		_	95	7	5	.5	3	
Chatham,					_	-	_	155	9	4	22	4	-
Dennis, .					1	1	1	227	10	8	36	-	-
Eastham,					-	-	_	40	3	1	4	-	-
Falmonth,					5	$\frac{2}{1}$	. 5	370	34	17	56	1	-
Harwich,					2	1	1	212	15	13	44	4	-
Mashpee,					2	-	-	48	1	1	1	-	-
Orleans, .					-	-	1	103	2	5	19		~
Provincetow	11,			•	8		2	279	15 11	22	71	11	1
Sandwich,	٠	•	•	•	2	12	1	129		9	38 15	1	1
Truro,	٠	•	•	•	2	2	-	$\frac{78}{129}$	11	2 4	19	-	
Wellfleet, Yarmouth,	:		:	:		1	1	205	9	14	37	3	-
Totals,					29	24	16	2,746	214	192	524	38	1

#### County of Berkshire.

							1					
Adams,				23	121	43	715	63	47	322	. 7	-
Alford,				I	-	-	14	-	-		23	1.
Becket,				-	6	-	75	5	-	26	-	
Cheshire, .				4	2	2	100	- 6	1	74	1	1 .
Clarksburg, .			.	1	-	2	76	3	-	19	_	
Dalton,			.	8	40	3	267	_	-	_	209	-
Sgremont, .			.	3	-	-	54	-	-	-	35	
dorida,				$^2$	-	-	41	_	_		5	
treat Barringt	on.			23	21	7	565	34	22	354	2	
lancock, .				_	_ !	_	46	4	-	17	_	
linsdale, .			.	1	3	_	93	5	1	65	-	
anesborough,				3		_	81	3	-	29		١.
æe.			.	4	-1	- 6	311	25	8	214	7	
zenox,				8	- 6	10	166	13	9	140	-	
lonterey, .				_	_	-	52	_	_	8	-	1.
Iount Washin				_	_	. →	12	_	-	3	_	1
kew Ashford,	,			~	_	-	13	1	-	5	_	
kew Marlboro	reh			2	_	_	70	3	2	30	_	1
SORTH ADAMS				41	70	54	1,491	132	94	808	14	
itis,				-	l ï	_	51		1	10	2	
Peru,				_		_	24	- 4	_	17	1 1	
TITTSTIELD,	•			79	80	-51	1,990	283	103	1,011	_	1
Richmond.			•	'ï	-		42	- 3	_	16	_	
sandistield.				3	1	_	48	3		26		
Sayoy,				ï		_	52	17			1 _	
shedield, .				4	5	_	173	4	9	82	_	
stockbridge, .				6	3	3	179		_	\_	97	
l'yringham,		•					51	_	_	23	_	
Washington, .	:			_	1	2	26	_	_		14	
Vest Stockbrie		:		4	6		89	3	_	67		
Villiamstown,		•	:	16	12	6	385	32	15	128	3	ì
	:	÷		2	î,	-	49	3.5	ï	9	-	
Totals, .				240	383	189	7,431	645	306	3,503	421	-

County of Hampden - Concluded.

					For G	OVERNOR.				
CITIES AND	TOWNS.	Ganaliel Bradford of Wellesley, State Government Reform.	James F. Carey of Haverhill, Social- ist.	William H. Carroll of Boston, Social- ist Labor.	Curtis Guild, Jr., of Boston, Republi- can.	John B. Moran of Boston, Prohibi- tion.	John B. Moran of Boston, Inde- pendence League.	John B. Moran of Boston, Demo- cratic.	John B. Moran of Boston.	
HOLYOKE, Longmeadow, Ladlow, Monson, Monson, Montgomery, Palmer, Russell, Southwick, PRINGFIELD, Folland, Wales, West Springfield Westfield, Wilbeaham,		97 10 10 10 11 140 27 36 22 403	169 -4 -7 -8 	92 1 4 3 - 9 1 - 96 - 2 14 22 - - 289	2,526 85 183 316 199 422 45 45 5,510 11 73 502 1,172 107	328 4 10 33 -54 3 -334 1 2 -71 9	292 2 8 19 57 4 4 339 - 2 2 52 7	2,170 31 78 146 6 6 284 16 2,560 7 19 609 26 6,871	52 2 2 2 17 	
		Cor	inty of	f Ham	pshire					
Amherst, Belchertown, Thesterfield, Cammington, Canthington, Casthampton, Casthampt		3 4 5 - - 2 1 3	1 2 2 2 2 1 3 2 2 1 1 1 1 1 1 1 1 1 1 1	2 1 1 1 1 1 1 1 1 2 3 7 1 1 1 1 1 2 1 1 1 1 1 1 1 1 1 1 1 1 1	500 147 83 93 532 111 43 76 6 6 151 107 106 26 1,370 6 1,476 74 401 42 401 42 4,729	9 8 6 6 6 7 2 1 1 1 1 1 1 1 1 1 1 1 1 1 1 1 1 1 1	26 2 2 21 2 2 2 2 2 2 2 2 2 2 2 1 1 1 1	102 50 13 240 9 11 13 34 67 44 4 711 3 8 96 12 324 7 113	5 2 7 15 - 3 - - - 3 2 - - 3 4 - - 3 4 - - 3 13 - - - - - - - - - - - - - - -	
		Co	unty o	f Mide	llesex.					_
Acton,	· · · · · · · · · · · · · · · · · · ·	1 10 3 2 9 9 3 2 2 1 1 3 69	9 1 7 2 2 4 - 110	2 2 4 1 1 2 3 3	249 908 92 189 238 126 428 321 30 71 6,081	9 52 7 25 23 - - 13 - 7	9 93 1 26 32 - - 35 - 3 1,102	36 290 12 63 130 - 133 - 17 5,001	5 26 - 5 10 38 181 4 15 - 336	

County of Middlesex - Concluded.

-6 67 7 2 1 19 19 19 11 3 4 6 6 -7 38 23 4 11 20 18 39	- 4 1 1 5 5 - 50 13 13 1 18 5 4 10 2 88 4 81 3	1 61 392 2 238 5 238 3 2,177 2 1,221 2 223 4 242 25 5 5 5 5 5 5 5 5 5 5 5 5 6 5 6 5 6 6 7 6 7	John B. Moran of 1522, 252, 252, 252, 252, 252, 252, 252	John B. Moran of Boston, Inde- Boston, Inde-	John B. Moran of 866 66 6 1 + 75 + 21 + 799 8 Cartie. Demo-	John B. Moran of Boston.
1 19 19 19 11 11 3 4 6 6 67 38 23 4 11 20 18 39	4 1 5 5 5 13 13 18 5 4 10 5 88 4 4 81 10 3	392 548 55 238 38 2,177 22 1,221 1 209 223 4 242 4 242 55 563 1 488 1 126 4 5,967 0 3,216 9 1,137	40 21 - 294 - 9 - 60 28 6 12 755 397	56 22 - 596 - 10 - 153 25 1 4 966	168 154 	10 241 17 73 989 8 193 304 21
9 1 46 6 1 1 1 1 1 1 1 1 1 1 1 1 1	15 5 - 111 8 2 1 2 3 - 20 22 23 31 4 2 - - - - - - - - - - - - -	- 113 - 800 - 129 - 129 - 129 - 129 - 129 - 129 - 156 - 97 - 142 - 156 - 184 - 184 - 184 - 184 - 221 - 140 - 217 - 140 - 31 - 217 - 140 - 31 - 217 - 140 - 31 - 2464 - 221 - 140 - 31 - 2464 - 31 - 34 - 34 - 34 - 34 - 34 - 34 - 34 - 34	153 148 195 202 27 440 88 88 3 3 11 16 3 148 227 17 14 17 38 190	116 725 325 228 208 208 288 4 57 66 26 874 134 15 22 243 458 212 21 66 674 232 7,641	24,903 1,205 883 226 564 763 1,143 15 138 19 19 264 25 22 40 41 12 500 1,224 624 624 624 624 624 624 624 624 624	6 1 293 886 67 22 60 33 39 20 196 6 1 1 153 26 6 6 1 2 4 2 20 87 4 20 87 4 20 87 4 20 87 4 20 87 8 8 8 8 8 8 8 8 8 8 8 8 8 8 8 8 8 8
	T		T		20	
	39 3 9 1 1 - 46 6 1 1 4 2 1 15 19 8 8 7 4 4 5 1 0 5 10	3 15 9 5 1 1 2 1 4 6 8 1 2 2 1 1 1 2 1 1 4 2 2 1 2 2 1 1 1 1 2 2 1 1 1 1	11 23 8 13.12 20 15 2 1,746 18 46 7 811 39 61 8 3,492 113 3 15 - 281 9 5 - 800 1 129 1 17,46 111 26 5,750 6 8 2 715 1 2 - 97 1 1 1 - 142 4 2 - 156 2 2 3 1 184 1 80 15 20 5 1,029 19 22 3 2,464 8 31 5 906 7 4 4 4 22 4 2 1 213 5 - 217 5 6 3 752 1 1 2 1 213 5 - 217 5 6 3 752 1 1 2,464 8 31 5 906 7 4 4 2 2 1 213 5 217 1 5 6 3 752 10 10 10 14 1,060  County of Nantucket	11	11 23 8 1,981 153 325 20 15 2 1,746 148 228 18 46 7 811 195 228 39 61 8 3,492 202 288 3 15 - 281 9 5 - 800 50 57 1 - 129 12 6 6 8 2 715 88 134 1 2 - 97 3 5 1 1 2 - 97 3 5 1 1 2 - 142 3 2 4 2 1 142 3 2 4 2 3 1 184 16 18 2 1 3 2 4 3 3 2 4 2 2 - 156 11 8 1 1 - 68 3 7 15 20 5 1,029 148 243 19 22 3 1,464 227 458 8 31 5 906 157 212 7 4 2 1 213 17 21 5 217 14 6 1 4 221 4 4 2 1 213 17 21 5 5 6 3 759 38 74 10 10 14 1,060 190 232  550 826 272 49,646 5,019 7,641	1

Totals,

444

1,045

290

41,523

6,142

9,461

36,002

Number of Votes received by Each Candidate for a State Office at the Annual State Election, Nov. 6, 1906 — Continued.

					County	of No	orfolk.	- Conclu	ided.				
								For Go	VERNOR.				
CITIES 2	AND	тот	WNS.		Ganaliel Bradford of Wellesley. State Government Reform.	James F. Carey of Haverhill, Social- ist.	William H. Carroll of Boston, Social- ist Labor.	Curtis Guild, Jr., of Boston, Republi- can.	John B. Moran of Boston, Prohibi- tion.	John B. Moran of Boston, Inde- pendence League.	John B. Moran of Boston, Demo- cratic.	John B. Moran of Boston.	All others
Franklin, Holbrook, Hyde Park, Medfield, Medway, Millis, Meddam, Nordolk, Norwood, Plainville, QUINCY, Randolph, Sharon, Stoughton, Walpole, Wellesley, Westwood, Weymouth, Wrenthaun, Totals,					3 10 3 6 1 5 4 4 1 5 7 6 6 3 12 6 26 26 21 3 2	14 35 64 1 1 6 17 27 1 100 17 4 28 23 6 9 60 1	5 3 7 1 1 1 1 5 - 3 - 16 4 4 1 4 3 2 1 5 -	411 299 1,130 177 227 116 6741 369 62 538 2,115 205 268 5112 268 5116 416 102 1,018 162	37 30 148 48 29 916 58 270 56 56 57 5 5 5 5 7 7 7 7 7	59 52 243 6 6 15 83 68 12 140 49 39 132 49 31 12 2 141	173 105 493 40 	8 2 30 4 162 15 14 14 46 46 18 4 35 5 1,612 1,632	1 2
					Co	unty o	f Plyn	nouth.					
Abington, Bridgewater BROCKTON, Carver, Duxbury, East Bridgev Halifax, Hanover, Hanson, Hingham, Hull, Kingston, Lakeville, Marshfield, Mattapoisett Middleborou Norwell, Pembroke, Plymouth, Plympton, Rochester, Rockland, Scituate, Warsham, West Bridge Whitman, Totals,	; ; ; ; ; ; ; ; ; ;				15 36 -4 3  -5 2 4 3 3 1 21 21 2 -8 8 3 7 1 6	58 8 612 4 25 13 28 22 2 3 3 6 1 1 5 6 6 60 973	3 2 24 - 1 1 2 3 1 1 1 1 1 - - - 5 - - 1 8 8 8 - - 1 1 2 3 1 4 4 - - - - - - - - - - - - - - - - -	433 449 3,595 56 182 238 44 4225 105 203 48 116 111 111 107 829 501 170 594 175 184 149 571 10,083	77 36 674 10 18 18 16 10 52 14 7 6 87 9 9 127 7 8 116 	105 63 1,348 7 41 5 30 17 50 6 6 9 9 - - 5 5 5 78 8 4 4 3 3 170 - 40 174 - 40 174	1777 1366 1,886 17 96 4 37 25 25 48 25 15 22 148 24 17 203 7 7 295 1 289 3,727	13 20 249 	2
					C	ounty	of Su	ffolk.					
Boston, Chelsea, Revere, . Winthrop,	:	:	:	:	403 28 7 6	940 79 23 3	241 31 12 6	37,143 2,395 997 988	5,632 330 139 41	8,349 630 384 98	34,119 1,286 461 136	2,571 145 50 9	-

County of Worcester.

$ \begin{array}{c ccccccccccccccccccccccccccccccccccc$		Co	unty o	f Wor	cester.					
Ashbambam,   1   2   1   166   7   19   37   2   Atholo,   11   26   9   728   53   84   105   17   Auburn,   1   1   26   9   728   53   87   195   17   Auburn,   1   1   1   26   9   728   53   87   195   17   Auburn,   1   1   1   26   9   728   53   87   195   17   Auburn,   1   1   1   26   9   728   53   87   195   17   18   18   18   18   18   18   18					For Go	OVERNOR.		_		
Auburns,	CITIES AND TOWNS.	Gamaliel Bradford of Wellesley, State Government Reform.		William H. Carroll of Boston, Social- ist Labor.	Curtis Guild, Jr., of Boston, Republi- can.	John B. Moran of Boston, Prohibi- tion.	John B. Moran of Boston, Inde- pendence League.		Moran	All others.
$ \begin{array}{c ccccccccccccccccccccccccccccccccccc$	Athol, Athol, Auburn, Barre, Berlin, Blackstone, Bolton, Boylston, Brookfield, Charlton, Clinton, Donna, Donglas, Doulley, FITCHBURG, Gardner, Grafton, Hardwick, Harvard, Holden, Hobbardston, Laneaster, Leicester, Leicester, Lunenburg, Mendon, Millbury, Now Braintree, North Brookfield, Northborough, Northborough, Northborough, Northbridge, Oakham, Oxford, Paxton, Princeton, Rutland, Shrewsham, Phillipston, Princeton, Royalston, Rutland, Shrewshury, Southborough, Southbridge, Spencer, Sterling, Sturbridge, Spencer, Sterling, Sturbridge, Sutron, Templeton, Lyton, Lybridge, Warren, Webster, West Boylston,	11 1	26 1 1 1 1 1 1 1 1 1 1 1 1 1	9	725 141 1224 132 255 85 159 150 896 599 216 170 2,275 1,058 160 220 170 412 102 174 292 174 292 174 292 174 292 175 186 186 187 286 187 287 188 188 188 188 188 188 188 188 188 1	53	87 - 9 3 3 76 6 6 6 6 6 6 70 157 255 11 111 15 3 3 34 4 177 56 30 20 47 - 47 - 31 21 11 11 12 20 10 18 118 118 118 118 118 118 118 118	195  36 10 413 413 9 447 717 103 160 11,006 1177 25 35 26 34 200 415 45 46 242	145 3 - 16 36	
10(315)	Westborough,	. 6 1 10	11 3 5	$\frac{1}{6}$	427 167 549	28 7	34 3 -	139 20	304 305	1

#### Aggregate of Votes.

		 _							-		-
						For Go	VERNOR.				
COUNT	TES.		Ganaliel Bradford of Wellesley, State Government Reform,	James F. Carey of Haverhill, Socialist.	William H. Carroll of Boston, Social- ist Labor.	Curtis Guild, Jr., of Boston, Republi- can.	John B. Moran of Boston, Prohibi- tion.	John B. Moran of Boston, Inde- pendence League.	John B. Moran of Boston, Demo- cratic.	John B. Moran of Boston.	All others.
BARNSTABLE,			29	24	16	2,746	214	192	524	35	1
BERKSHIRE, .			240	383	189	7,431	645	306	3,503	421	1
Bristol, .			305	351	263	15,631	2,309	2,854	7,687	1,137	1
Dukes,			8	5	7	501	18	10	42	35	-
Essex,			446	1,559	312	30,987	4,254	5,462	14,073	1,653	-
FRANKLIN, .			86	117	30	4,054	263	250	1,169	169	-
HAMPDEN, .			403	1,024	289	12,710	1,004	895	6,871	732	1
Hampshire, .			101	150	63	4,729	384	332	1,851	95	3
MIDDLESEX, .			550	826	272	49,646	5,019	7,641	23,339	4,059	4
NANTUCKET,			7	4	4	372	48	15	89	-	-
Norfolk, .			184	523	76	14,719	1,255	2,141	5,036	1,632	2
Plymouth, .			123	973	74	10,033	1,348	2,352	3,727	873	2
Suffolk, .			444	1,045	290	41,523	6,142	9,461	36,002	2,775	6
Worcester,			386	954	297	27,446	2,733	3,944	11,851	1,415	2
TOTALS, .	•		3,312	7,938	2,182	222,528	25,636	35,855	115,764	15,040	23

#### County of Barnstable.

							For I	LIEUTENANT (	dovernor.		
CITIES	ANI	D T	OWN	S.		E. Gerry Brown of Brockton, Inde- pendence League. Democratic.	Hervey S. Cowell of Ashburnham. Prohibition.	Eben S. Draper of Hopedale, Repub- lican.	Walter J. Hoar of Worcester, So- cialist Labor.	John F. Mullen of Fitchburg, So- cialist.	All others.
Barnstable,						226	14	478	3	7	Ī
Bourne, .	Ċ	Ċ	i.			47	12	178	š	-	_
Brewster, .						14	4	97		_	-
Chatham, .						30	$\hat{6}$	153	1	1	- 1
Dennis, .						13	4	223	5	2	1 -
Eastham, .						6	4 3	40	_	-	-
Falmouth,						96	13	360	3	3	-
Harwich, .						61	7	198	7	1	- 1
Mashpee, .						-	1	52	-	-	_
Orleans,						25	4	96	2	-	-
Provincetown	, .					116	8	255	_	_	- 1
Sandwich,						51	8	121	_	15	-
Truro, .						12	1	81	-	2	1 -
Wellfleet,						34	3	111	-	_	-
Yarmouth,	•			•	٠	57	4	196		-	-
Totals,						788	92	2,639	24	31	-

#### County of Berkshire.

Adams,				417	20	685	58	118	1
Alford				24	_	14	_	i	1 -
Becket,					4	75	-	2	-
Cheshive				79	4	115	_	7	_
Clarkslane				is	3	77	1		_
Dalton				188	15	264	11	43	1_
Dalton, Egremont,				36	i	82		ĭ	1 -
Florida,			•	3		42	_	_	_
Great Barringto	13	 •	•	393	20	534	12	20	1_
Haneock,		 •	•	16	-6	46			
Hinsdale,			:	70	i i	90	1	5	
Lanesborough,			•	35	i	si	i .		1 -
Lee,		 •	:	255	14	303	8	5	! -
Lenox			•		3	159	19	2	1 -
Monterey,					,	49	10	'	-
Mount Washingt					1	13		_	-
New Ashford, .	on,				1	17	_	_	-
New Marlborous	el.		:		3	65	-	1	-
New Mariboron	411,		•	914	39		63	89	-
NORTH ADAMS, Otis, Peru,		 •	•	12	30	1,528 52	0.0	99	-
Ous,			•	12	4	24	-	-	1 -
Peru,		 •		18			167		-
PITTSFIELD, .					110	1,885	167	82	1 -
Richmond, Sandistield, .		 •	•	16	1	42	-	-	-
Sandisheld, .				2.5	3	51	1	_	1 -
Savoy,					1 1	.50	1 -	1	-
Savoy, Shetlield,				96	5	163	1	6	-
Stockbridge, .					4	174	ā	5	-
Tyringham, .				23	-	48	-	-	-
Washington, .					1	28	-	-	-
West Stockbridg					2	90	4	_	-
Williamstown, .					2.2	378	5	9	-
Windsor,				11	-	49	-	1	-
Totals, .				4,305	293	7,273	357	404	1

### County of Bristol.

							For L	JEUTENANT (	overnor.		
CITIES	AN	D T	OWN	s.		E. Gerry Brown of Brockton, Inde- pendence League. Democratic.	Hervey S. Cowell of Ashburnham, Prohibition.	Eben S. Draper of Hopedale, Repub- lican.	Walter J. Hoar of Worcester, So- cialist Labor.	John F. Mullen of Fitchburg. So- cialist.	
Actishnet, Attleborough, Berkley, Dartmouth, Dighton, Easton, Pairhaven, Pairhaven, Freetown, Mansfield, New Bedfor North Attlebot Norton, Ravnham, Rehoboth, Seekonk, Somerset, Swansea, FAUNTON, Westport, Totals,	on one of the control	: : : : : : : : : : : : : : : : : : :				13 490 8 8 39 36 363 156 5,173 11 233 3,464 499 45 32 13 30 54 50 2,208 24	5 49 2 13 5 12 212 3 96 177 5 12 89 12 89 674	119 1,230 78 154 121 228 356 4,628 380 3,415 640 155 98 84 74 162 137 2,199 128 ———————————————————————————————————	35 	1 25 1	
Totals,	•	•							520	421	-
					Co	unty of L	oukes Cou	inty.			_
Chilmark, Cottage City, Edgartown, Eay Head, Gosnold, Fisbury, West Tisbury, Totals,						* 8 21 19 1 19 1 24 12 85	8 7 3 - - 8 4	26 88 118 27 12 137 57 465	5	1 1 - - 3 - - 5	
							-				
						County	of Essex	•			
Amesbury, Andover, Andover, Andover, Boxford, Danvers, Essex, Georgetown, GLOUCESTER, Groveland, Iamilton, IAVERHILL, pswich, LAWRENCE, LYNN, Lynnfield, Ianchester, Iarblehead, Merrimac, Iethuen, Iddleton,						455 339 740 15 443 110 124 1,439 152 51 1,782 238 5,307 5,646 30 159 805 87 365 37	19 29 63 2 24 8 5 72 6 4 154 12 888 227 1 11 21 21 26 4	\$88 602 1,491 87,847 195 235 2,008 178 190 2,771 459 3,208 4,956 92 266 769 216 681 94	12 3 3 39 2 15 6 6 52 6 6 2 7 6 89 108 - 19 2 18	62 17 47 2 43 6 8 32 17 2 232 232 26 147	

County of Essex - Concluded.

						For L	ieutenant G	OVERNOR.		
CITIES A	AND T	rown	S.		E. Gerry Brown of Brockton, Inde- pendence League. Democratic.	Hervey S. Cowell of Ashburnham. Prolibition.	Eben S. Draper of Hopedale, Repub- lican.	Walter J. Hoar of Worcester, So- cialist Labor.	John F. Mullen of Pitchburg, So- cialist.	All others.
Newbury, NewBury Port North Andover, Peabody, Rockport, Rowley, SALEM, Sallsbury, Saugus, Swampscott, Topstield, Wenham, West Newbury, Totals,					29 958 301 1,133 230 2,756 83 2,756 83 276 27 22 24,690	3 35 10 38 29 2 104 10 31 19 6 3 3 3 1,094	180 1,325 384 3955 363 187 2,964 168 553 524 130 128 176 28,413	233 100 224 255 - 88 5 17 9 1 1 3 - 654	2 53 4 43 34 4 98 9 28 9 27 11	1
			_	(	County of	f Frankli	n.			
Ashfield, Bernardston, Buckland, Charlemont, Colrain, Conway, Deerlield, Erving, Gill, Greenfield, Hawley, Heath, Leverett, Leyden, Monroe, Monroe, Montague, New Salem, Northfield, Orange, Rowe, Shutlesbury, Sunderland, Warwick, Wendell, Whately, Totals,					14 25 85 16 18 46 58 56 12 505 1 10 11 9 5 435 435 28 5 17 11 11 15 48	1 5 3 3 7 4 16 16 7 9 43 1 1 2 2 2 2 4 3 3 2 10 1 3 3 2 1 3 3 2 2 1 1 3 3 2 2 1 1 3 3 2 2 1 1 3 3 2 2 1 1 3 3 2 2 1 1 3 3 2 2 1 1 3 3 2 2 1 1 3 3 2 2 1 1 3 3 2 2 1 1 3 3 2 2 1 1 3 3 2 2 1 1 3 3 2 2 1 1 3 3 2 2 1 1 3 3 2 2 1 1 3 3 2 2 1 1 3 3 2 2 1 1 3 3 2 2 1 1 1 3 3 2 2 1 1 1 1	118 84 140 141 143 131 191 84 69 872 45 43 38 44 15 364 51 148 609 56 190 29 91 28 36 36 3,750	1 3 2 2 1 4 4 2 2 2 2 1 9 - 1 1 5 2 2 1 1 0 1 1 1 - 1 1 - 1 - 1 1 - 1 - 1 1 - 1 -	1 1 1 1 1 1 1 1 1 1 1 1 1 1 1 1 1 1 1	
					County o	f Hampde	n.			
Agawam, Blandford, Brimfield, Chester, CHE OFFE, East Longmea Granville, Hampden, Holland,					131 20 16 28 954 29 25 20 4	7 1 2 3 3 38 4 2 2 1	174 52 64 100 936 96 56 51	9 1 1 2 72 1 1	4 - 3 4 207 3 - 4	-

County of Hampden-Concluded.

							T) . Y				
								IEUTENANT G			
CITIES	AND	TO	)WN	s.		E. Gerry Brown of Brockton, Inde- pendence League. Democratic.	Hervey S. Cowell of Ashburnham, Prohibition.	Eben S. Draper of Hopedale, Repub- lican.	Walter J. Hoar of Woreester, So- cialist Labor.	John F. Mullen of Fitchburg. So- cialist.	
lolyoke,						2,741	72	2,447	109	187	
ongmeadow,		•	•	•		40	1	82 177	-	- 5	
adlow, .	•	•	•	•		101 194	3 15	312	1 4	11	
Ionson, . Iontgomery,	•	•	•	•		6	1.0	19	-	11	
almer,	•	•	•	•		388	10	395	7	23	
lussell,	:	:	:	Ċ		22	î	43	ż	_	
outhwick,						34	4	92	-	1	
PRINGFIELD,						3,452	140	5,214	168	468	
otland, .	•	٠	•	•	•	6	-	13	3	-	
Vales, Vest Springfie	ia	•		٠	•	24 374	22	$\frac{66}{487}$	19	2 25	
Vestfield, .		:	:	•		783	32	1,112	43	76	
Vilbraham,				Ċ		41	2	105	2	-	
Totals,						9,433	362	12,111	444	1,023	-
					C	ounty of	Hampshi	re.			
mherst,						141	13	479	2	5 3	
Belchertown,	•	•	•	•		$\frac{54}{11}$	9 1	146 80	_	9	
hesterfield, ummington,		•	:	:		20	7	86	2	1	
asthampton,						305	19	516	12	14	
Infield, .						14	4	110	1	-	
oshen, .			•	•	. •	3	3	42	_ 1	1	
ranby,	•	•	•	•	•	16 8	3 1	$\begin{array}{c} 76 \\ 46 \end{array}$	i	1	
reenwich, ladley	•	•	•	•			6	146	2	1	
latfield,		:	·			38 74		102	_	3	
untington,						52 5	4	98	3 1	1	
tiddlefield,			•	•		5	-	25		40	
ORTHAMPTON	Ň,	•	•	•	•	1,041	46 3	1,248 30	31	49	
elham, . lainfield,	•	•	•	•	•	4	- -	61	_	_	
rescott, .	:	:	•	·		10	_	- 28	-	_	
outh Hadley,						127	12	472	11	18	
outhampton,						11	10	12	- a=	1	
rare,	•	•	٠	•	•	464	10 27 5	$\frac{379}{43}$	25	64	
Vesthampton, Villiamsburg,		•		•		130	17	155	2	5	
Vorthington,		÷	÷			8		64	_	-	
Totals,						2,544	190	4,504	94	166	-
Totals,	-	•		•			Middles		114	166	
cton, .						68	3	224	4	16	
Arlington,	•	•	٠	•		469 20	15	823 85	9 1	16	
shby, . shland, .	•	•	•	•	:	$\frac{20}{120}$	4 7	167		2 6	
	:	:	:	·		196	16	211	87	2	
ver.						39	3	112	l <del>-</del>	-	
Bedford, .											
Bedford, . Belmont, .	:	:				197	8	390	2	2	
Bedford, . Belmont, . Billerica, .	:	:		:	:	180	5	301	2 5	2 2	
Ayer, Bedford, Belmont, Billerica, Boxborough, Burlington,	:	:		:					5 - -	2 2 2 1 1 -	

County of Middlesex-Concluded.

							For I	JEUTENANT (	Governor.		
CITIES	AN	D T	OWN	s.		E. Gerry Brown of Brockton, Inde- pendence League. Democratic.	Hervey S. Cowell of Ashburnham, Prohibition.	Eben S. Draper of Hopedale, Repub- lican.	Walter J. Hoar of Worcester, So- cialist Labor,	John F. Mullen of Fitchburg, So- cialist.	
arlisle,						26	2	58 373	=	1	1
Thelmstord,	•	•	•	٠	•	. 247 220	10 13	373 493	7	6 8	
'oncord, . Fracut, .		•	•	•	•	236	10 4	997	<b>.</b> 's	4	
)racut, )unstable,	•	•	•	•	: 1	17	3	227 34	i	-	
EVERETT, .	•	•	•	•	•	1,710	79	1,864	33	53	
ramingham.	:	:	- :	- :		1,019	42	1,025	32	37	
roton,						66	5	190	4	20	
Iolliston, .						179	14	220	ļ <del>-</del>	- 6	
Iopkinton,					٠	283	11	226	_6	12	
Indson, .	•		•	•		568	15	499	17	18	
exington,	•	•	•	•	•	140	9	436 90	5	5 -	
incoln, .	•	•	•	•	• 1	37 42	$\frac{4}{7}$	114	- 2	2	
ittleton, . OWELL, .	•	•	•	•		6.874	189	5,515	134	129	ď
IALDEN, .	:	:	:	:	:	2,311	113	2,815	71	93	
IARLBOROUG	н,				:	1,574	44	1,050	28	32	1
laynard, .						386	15	311	11	15	
EDFORD,						1,180	47	1,744	21	32	
ELROSE,					.	730	62	1,549	19	18	
atick, .	•	•	•	٠	•	1,218	33	691	25 33	54	
EWTÓN, .	. •	•	•	٠	•	$\frac{1,802}{25}$	83 1	3,099 105	- 33	64	
orth Reading epperell,	•	•	•	•		182	9	268	4	15	
eading,	:	•	•	:	:	253	18	728	4	1 7	
herborn, .	:	:	:			43	ı,	105	î	4	
hirley.						71	1	111	-	4	
OMERVILLE,						3,523	13 I	5,173	75 5 2 1	123	
toncham,						494	37	654	5	8	
tow,	•	•	•	•	•	34	2	87	2	4	
udbury,	•	•	•	•	•	32 54	3 9	134 153	1	1 2	
'ewksbury, 'ownsend,	•	•	•	•		63	17	161	1	2	
'yngsborougl		•	•	•	:	22	17	68	1	l -	
Vakefield,	٠,	•		•		$9\bar{2}\bar{6}$	29	931	18	20	
VALTHAM,	:					2.126	42	2,177	32	35	
Vatertown,						1,067	18	765	20	27	
Vayland, .						205	8	200	9	5	
vestford, .						108	11	201	4	3	
eston,		•	•	•	٠	49	9	200	- 1	ī	
Vilmington,	•		•	•	٠	39 318	3	130 710	8	9	
Vinchester, Voburn, .	•	•	•	•	•	1,450	17 33	982	32	i i	
	•	•	•	•	•	40,574	1,408	44,445	810	1,066	-
Totals,	•		•	•	•	417,014	1,300	UFF,TE	(10)	1,000	_
						County of	Nantuck	et.		1	_
Kantucket,			•	•	•	115	13	357	2	3	
						County o	of Norfoll	K.			
von,						210	<u>.</u>	148	4	14	
Bellingham,						52	3	79	3	1 25	
Braintree,	•				•	436	14	636 2,422	9	35 21	
Brookline, 'anton, .		•		•		912 348	30 5	331	3	8	
anton, . 'ohasset, .	•	•		•		167	6	296	i	8 2	
ereiter that I have	•	•		•	•	604	13	656	8	32	
)edham											
)edham, . )over, .	:					31	2 14	55 235	1	5	

						For 1	LIEUTENANT (	lovernor.		
CHIES	AND	TOW	NS.		E. Gerry Brown of Brockton, Inde- pendence League. Democratic.	Hervey S. Cowell of Asiburnham. Prohibition.	Bhen S. Drayer of Hopedale, Repub- lican,	Walter J. Hoar of Worcester, So- cialist Labor.	John F. Mullen of Fitchburg, So- cialist.	
Franklin, Holbrook, Holbrook, Holbrook, Medhield, Medway, Millis, Milton, Noedham, Norfolk, Norwood, Plainville, QUINCY, Randolph, Sharon, Stoughton, Walpole, Westwood, Weymouth, Werntham, Totals,					265 206 961 63 168 67 342 220 54 586 41 1,032 460 111 483 249 46 975 31	15 7 46 7 15 4 4 13 16 5 17 4 6 7 19 18 11 1 1 3 5 8 7	391 259 957 161 200 100 681 316 51 480 121 1,817 2255 248 474 247 378 92 922 147	10 27 1 5 2 6 8 2 14 1 49 7 4 49 11 10 1 21 1	18 35 60 - 6 10 18 - 24 2 100 119 3 32 17 8 10 64 1 1 545	
Totals,		· ·			10,042	411	13,106	200	.)4.)	
				(	County of	Plymou	th.			
Abington, . Bridgewater, Bridgewater, Carver, Carver, Carver, Carver, Carver, Carver, Carver, East Bridgewater Halifax, Hanover, Hanson, Hull, Kingston, Lakeville, Marion, Marshfeld, Mattapoisett, Middleborough Norwell, Pembroke, Plymouth, Plympton, Rockland, Scituate, Wareham, West Bridgewa Whitman,					357 235 4,705 29 30 174 12 12 48 262 55 64 17 32 26 24 24 27 44 30 535 11 14 566 125 21 112 556 1125 2111 1125 2111 1125 2111 1125 2111	21 11 132 4 2 2 3 1 26 7 2 2 2 2 3 3 4 4 4 2 2 2 3 3 4 4 2 2 4 2 2 2 3 4 4 4 2 2 2 3 4 4 4 4	391 424 2,761 51 165 216 42 213 113 486 125 198 44 118 142 133 472 100 100 737 48 65 536 177 182 130 513	12 4 74  2  6 5 3 2 2 2  - - 11  2 2 - - - - - - - -	57 111 610 6 24 -14 29 1 1 -3 -2 2 1 9 9 9 9 -3 3 45 1 103 5 7 7 1 7,010	
					.County	of Suffoll	k.			*
Boston, .						745	31,034	602	1,200	
CHELSEA, . Revere, .				:	52,052 $2,308$ $1,082$	84 38	2,123 828	58 30	100 34	

55,771

889

34,875

Totals,

695

County of Worcester.

	CITIES AND TOWNS.			For L	MEUTENANT G	OVERNOR.			
CITIES AY	ND T	COWN	S.	E. Gerry Brown of Brockton, Inde- pendence League. Democratic.	Hervey S. Cowell of Ashburnham. Prohibition.	Eben S. Draper of Hopedale, Repub- lican.	Walter J. Hoar of Worcester, So- cialist Labor.	John F. Mullen of Fitchburg, So- cialist.	4.11
Ashburnham, Ashburnham, Athol, Auburn, Barre, Barre, Berlin, Blackstone, Bolton, Boylston, Brookfield, Charlton, Clinton, Douglas, Douglas, Douglas, FITCHBURG, Gardner, Gardner, Gardton, Hardwick, Harvard, Hobden, Hubbardston, Lancaster, Lecoster, Lecominster, Lunenburg, Milford, Milfbord, Northbridge, Dakbam, Dxford, Paxton, Petersham, Phillipston, Princeton, Royalston, Royalston, Rutland, Shrewsbury,				60 358 126 57 127 534 147 56 960 221 143 211 1,713 50 221 211 1,713 30 80 27 211 10 10 10 10 10 10 10 10 10	40 26 3 15 17 17 17 16 23 6 6 107 4 4 7 4 8 5 7 4 10 25 21 11 11 10 25 25 26 27 27 28 29 20 20 20 20 20 20 20 20 20 20 20 20 20	181 683 135 125 252 84 777 1778 836 196 196 196 196 198 212 420 171 198 212 420 171 199 171 199 193 344 438 1199 119	3 14 6 - 1 12 2 - 5 8 7 7 7 94 6 8 9 3 - 2 - 3 1 4 4 30 8 1 1 4 4 - 7 1 4 4 - 1 - 2 1	25 21 14 14 15 15 4 16 392 15 392 15 27 67 9	
Southborough, Southboridge, Spencer, Spencer, Sterling, Sturbridge, Sutton, Templeton, Upton, Upton, Uxbridge, Warren, West Brookfield, West Brookfield, Westbrough, Westminster, Winchendon, Work ESTER, Totals,				.88 .857 .506 .21 .99 .105 .136 .102 .236 .213 .691 .33 .76 .218 .247 .6,680	15 25 3 5 6 38 4 18 11 10 2 10 13 34 310	169 503 517 150 146 176 248 227 279 243 552 98 95 391 160 485 8,569 25,522	32 46 2 3 3 1 14 8 19 1 1 6 1 2222	19 20 1 1 2 5 7 - 19 46 - 7 12 1 8 216	

#### Aggregate of Votes.

					For	LIEUTENANT (	FOVERNOR.		
com	NTIE	s.		E. Gerry Brown of Brockton, Inde- pendence League. Democratic.	Hervey S. Cowell of Ashburnham, Prohibition.	Eben S. Draper of Hopedale, Repub- lican,	Walter J. Hoar of Worcester, So- cialist Labor.	John F. Mullen of Fitchburg, So- cialist.	All others
Barnstable, .				785	92	2,639	24	31	_
BERKSHIRE, .				4,305	293	7,273	357	404	1
Bristol,				12,941	674	14,610	520	421	-
Dukes,				85	25	465	5	5	-
Essex,				24,690	1,094	28,413	654	1,620	1 2
FRANKLIN, .				1,816	183	3,750	67	121	1
Hampden, .				9,433	362	12,111	444	1,023	-
Намряние, .				2,544	190	4,504	94	166	-
MIDDLESEX, .				40,574	1,408	44,445	810	1,066	7
NANTUCKET, .				115	13	357	2	3	-
Norfolk, .				10,342	417	13,106	238	545	3
Регмости, .				8,639	390	8,677	205	1,010	2
Suffolk,				55,771	889	34,875	695	1,338	3
WORCESTER, .				19,095	1,018	25,522	726	1,179	3
TOTALS, .				191,138	7,048	200,747	4,841	8,932	22

### County of Barnstable.

								FOR SECRETA	ARY.		
CITIES	ANI	D Te	OWN	s.		Joao Claudino of New Bedford, So- cialist Labor.	Jonathan S. Lewis of Stoneham, Pro- hibition.	Ambrose Miles of Lynn, Socialist.	William M. Olin of Boston, Republi- can.	Charles C. Paine of Barnstable, Inde- pendence League. Democratic.	A II of hone
Barnstable,						1	.9	11	439	263	-
Bourne,	•	•	•	•	•	-	10	5	169 88	48 13	~
Brewster, .	•	•	•	•	٠	1	6	_	146	31	
Chatham, .	•	•	•	•	•	$\frac{1}{2}$	6	1	220	35	1
Dennis, . Eastham, .	•	•	•	•	•	-	0	1	43	5	
Falmouth,	•	•	•	•		$\frac{1}{2}$	10 10	10	367	68	١.
Harwich, .	•	•	•	•		3	5	17	193	59	١.
Mashpee, .		Ċ	•	·	•	-	Ĭ	l i	49	2	-
Orleans,			i.			1	5 1 2 5	_	98	19	-
Provincetown.						$\frac{2}{3}$	5	2	258	87	-
Sandwich,						3	11	16	115	44	-
Truro,						_	-	3	79	15	-
Wellfleet, .					•	· -	4	-	111	25	-
Yarmouth,	•	٠	•	•		1	1	-	199	55	-
Totals,						16	78	56	2,574	769	-

#### County of Berkshire.

Adams,					 55	20	111	679	375	-
Alford					_		_	13	24	1 -
Becket,					_	4	2	80	26	١.
Cheshire.					_	$\hat{3}$	ī	115	73	1 -
Jarksburg,					1	_	ī	79	15	1 -
Dalton,					6	17	39	268	182	1 -
Egremont,					_	i	_	84	36	1 -
florida,					1		-	44	2	
Freat Barringto					13	15	26	518	389	-
Iancock,	,		·		-	5		47	16	-
Hinsdale, .	•				1	<u></u>	4	91	66	-
Lanesborough.	•	•	Ċ		-		3	80	35	-
Lee,	•	•	:		5	14	3	303	254	-
Lenox,	•	•	:		16	3	7	163	153	
Monterey,		•	•		10	<u> </u>		52	9	
Mount Washing		•	•			_	_	13		١.
New Ashford,	ton,	:	•		_			16	Ĩ.	١.
New Mariborou				- 1	_	.,	_	72	31	
forth Adams,					64	37	85	1,537	807	
CORTH ADAMS,		•	•	٠,	04	";	ري (	51	11	
Otis,				•	ī	ة ا	_	23	17	
'eru,				•	68	53	87	1.892	1,037	
TITSFIELD,				٠ (	08	.).,	61	1,552	1,037	-
tichmond,				.	-	-	_	47	30	1 -
sandıstield, -					~	2	_	49	19	-
avoy, · ·				.	ī	5	6	159	98	-
sheffield,					1	4	3	177	97	-
stockbridge, .					2	1	ა	46	23	1 -
Lyringham,					ī	1	ĩ		13	1 -
Washington,					1	-	3	28 89	13 68	-
Vest Stockbridg					2	-				-
Williamstown, .						20	8	386	145	-
Vindsor, .		•	•		1		1	47	11	
Totals,				.	243	217	391	7,289	4,083	-

NUMBER OF VOTES RECEIVED BY EACH CANDIDATE FOR A STATE OFFICE AT THE ANNUAL STATE ELECTION, Nov. 6, 1906 -- Continued.

### County of Bristol.

			County	of Bristol				
		- 8-44			For Secret.	ARY.		
CITIES AND T	rowns.		Joao Claudino of New Bedford, So- cialist Labor.	Jonathan S. Lewis of Stoneham, Pro- hibition.	Ambrose Miles of Lynn, Socialist.	William M. Olin of Boston, Republi- can.	Charles C. Paine of Barnstable, Inde- pendence League. Democratic.	All others.
Acushnet,		Con	25 -4 26 14 212 -4 387 11 3 2  -2 2 88 1 761	1 4		114 1,246 777 155 133 378 360 5,136 122 431 3,785 680 167 101 79 83 174 145 2,472 128 15,966	13 389 8 24 18 279 95 3,952 11 155 2,493 405 19 12 22 42 42 42 11 1,426 19 9,425	
Edgartown,	: :	:	- - 5 -	$\frac{2}{6}$	2 - - 3 -	112 28 12 131 57	8 - 17 7	-
Totals,			7	19	6	457	56	-
			County	of Essex				
Amesbury, Andover, BEVERLY, BOXford, Danvers, Essex, Georgetown, GLOUCESTER, . Groveland, Hawilton, HAVERHILL, . Ipswich, LAWRENCE, LYNN, Lynnfield, . Marblehead,			6 5 19 - 13 4 2 92 92 8 2 112 68 109 - 1	10 17 46 5 16 4 2 63 4 4 11 15 83 236 2 10	72 16 66 2 52 10 20 95 22 4 636 14 291 468 2 3 52	862 664 1,668 87 899 219 241 2,160 195 3,007 477 3,707 6,027 100 295 858	380 267 454 15 343 57 105 753 117 37 1,338 153 4,554 3,994 15 97 619	
Merrimac,	: :	:	1 14 - 1	10 28 2 2	16 59 4 1	229 785 95 129	68 207 28 67	-

Newbury         1         2         3         179         22           NEWBURYPORT         18         28         85         1,338         715           North Andover         8         10         10         442         219           Peabody         24         33         46         1,031         920           Rockport         20         23         45         407         128           Rowley         2         1         7         188         65           SALEM         84         56         137         3,433         1,887           Salisbury         1         12         10         171         53           Saugus         11         38         48         640         184           Swimpseott         2         18         18         601         177           Topsfield         2         18         18         601         177           Wenham         -         3         2         128         17           West Newbury         -         9         17         185         44					Cou	nty of Es	sex - Con	eluded.			_
Newbury   1								For Secret.			
SEWBURKT POICT,   18   28   85   1,308   715     North Andover.   24   33   46   1,031   920     Rockport.   220   23   45   407   128     Rowley,   2   1   7   188   65     SALEM.   84   56   137   3,433   1,887     SALEM.   84   56   137   3,433   1,887     SALEM.   11   12   10   171   53     Saugus,   11   38   48   640   184     Swampsott,   2   18   18   601   177     Popsfield,   3   7   -   126   20     Wenham,     3   2   128   17     West Newbury,     9   17   185   44      Totals,   595   937   2,333   31,814   18,119      County of Franklin.      County of Franklin.       2   3   146   17     Colvain,     2   3   146   17     Colvain,     2   3   146   17     Colvain,     2   2   140   14     Conway,   2   5   5   5   125   38     Deerfield,   5   7   5   185   49     Evrying,     4   6   8   3   423     Hawley,     3   -   41   1     Heath,       43   7     Leyden,     1   72   11     Montague,     3   -   41   1     Heath,       44   10     Montague,   14   7   56   409   372     New Salem,     1     44   10     Montague,   14   7   56   409   372     New Salem,     3     51   9     Northfield,     3     52   103     Rowe,     3     53       Sunderland,     2     95   15     Warnerk,   1   1   2   26   11     Wendell,     5   1   35   15     Whately,       1   53   39	CITIES A	ND	TOW	NS.		Joao Claudino of New Bedford, So- cialist Labor.	Jonathan S. Lewis of Stoneham, Pro- hibition.		William M. Olin of Boston, Republi- can.	Charles C. Paine of Barnstable, Inde- pendence League. Democratic.	
County of Franklin.  Ashfield	NEWBURYPORT North Andover, Peabody, . Rockport, . Rockport, . SALEM, . Salisbury, . Saugus, . Swampscott, Fosfield, . Wenham, .	,				18 24 20 2 84 1 11 2 3	28 10 33 23 1 56 12 38 18	85 10 46 45 7 137 10 48 18	1,398 442 1,031 407 188 3,433 171 640 601 126 128	715 219 920 128 65 1,887 53 184 177 20	
Ashfield.	Totals,					595	937	2,333	31,814	18,119	1
Bernardston,         -         2         I         89         22           Bnekland,         3         -         2         131         69           Charlemont,         -         2         3         146         17           Colrain,         -         2         2         340         14           Conway,         2         5         5         125         38           Decrifield,         5         7         5         185         49           Erving,         -         4         6         81         49           3ill,         -         -         1         72         11           Sill,         -         -         1         72         11           14 wey         -         -         1         72         11           14 way         -         -         -         48         43         423           14 way         -         -         -         -         41         1         1           14 way         -         -         3         -         41         1         1           14 way         -         -         -         -					(	County o	f Frankli:	n.			
	Bernardston, Buckland, Charlemont, Colrain, Conway, Conway, Coverfield, Erving, July Greenfield, Hawley, Heath, Leyden, Monroe, Monroe, Montague, New Salem, Northfield, Drange, Rowe, Shelburne, Shelburne, Shutesbury, Sunderland, Warwick, Wendell, Whately,					3 - 2 5 5 - 14 14 3 3 1 1	2 - 225774 - 328 - 211 - 737713 6 1 2 1 5 -	2 3 5 6 1 46 - - - 5 6 2 3 2 3 2 1	89 131 146 140 125 185 185 81 72 843 441 43 44 15 409 51 143 722 53 199 31 35 35 35	22 69 17 14 38 49 49 11 423 1 9 7 10 5 372 9 46 193 - 26 4 15 11 15 39	
County of Hampden.	Agawam, .				·	5	3	7	185	119	-
	Agawam, Blandford, Brimfield, Chester, CHICOPEE, East Longmead Granville,	• • • • •				1 1 1 54 -	1 3 4 26 6 4	235 3 1	53 65 100 973 99 53	115 18 15 28 839 23 25	

County of Hampdon - Concluded.

								FOR SECRET	ARY.		
CITIES	ANI	о т	OWN	s.		Joao Claudino of New Bedford, So- cialist Labor,	Jonathan S. Lewis of Stoneham, Pro- hibition.	Ambrose Miles of Lynn, Socialist.	William M. Olin of Boston, Republi- can.	Charles C. Paine of Barnstable, Inde- pendence League. Democratic.	
lolvoke,						113	61	208	2,496	2,499	
ongmeadow,	•	٠				-	2	1	82	36	
Judlow, .  Ionson, .	•	•	•	•	- 1	2 5	2 8	$\frac{3}{10}$	183 325	94 165	
Iontgomery,	:	:	:	:	: 1	-	.5	10	18	5	
almer,	:	÷	Ċ	÷	•	11	13	20	425	330	
tussell, .						1	_	1	45	20	
outhwick,				•	•	-	4	1	90	33	
PRINGFIELD,	•	٠	•	•		80	119	546	5,514	2,989	
'olland, . Vales, .	•	•	•	•		$\frac{1}{2}$	_	2	$\frac{12}{67}$	6 23	
Vest Springfle	ld.	:	÷	÷		16	25	53	501	314	
Vestneld,						21	28	74	1,154	731	
Vilbraham,					.	-	2	1	109	37	i
Totals,						315	313	1,177	12,616	8,373	
					C	ounty of	Hampshi	ire.			
mherst, .						2	17	1	489	120	
elchertown,				•		-	17 2 3 7	2	153	47	1
hesterfield,	•	•	•	•	.	- 1	3	1	77 86	$\frac{10}{18}$	
ummington, asthampton,	•	•	•	•	•	9	24	18	50 528	274	
nfield,		·		÷	.	-	3	-	111		
oshen, .						-	4	-	38	7 2	
ranby,	•				-	-	8	1	69	13	
reenwich, ladley,	•	•	•	٠	•	ī	4	1	45 151	7 28	
latfield,	•	:	•	•	:	1	1	1	104	69	
untington,	:	:	:	:		3	î	1	98	50	
liddlefield,						-	1	_	26	4	
ORTHAMPTON	ī,					41	41	66	1,309	805	
elham.	•	٠	•	•		-	3	_	28 57	-	
lainfield, . rescott,     .	•	•	•	•			1	_	29	4 8	
outh Hadley,	:	:	:	:	:	12	$1\frac{1}{2}$	16	471	107	
outhampton,						-	8	1	70	10	
Tare,					.	19	22	84	408	384	
Zesthampton,	•	•		•	• [	- 1	5 14	5	45 158	$\frac{6}{125}$	
Villiamsburg, Vorthington,	:	:	•	•	:	1 -	14	1	61	123	
Totals,						90	181	200	4,611	2,106	-
			•	•			Middlese		4,011	2,100	
eton							2	۵.	238	58	Ī
cton, . rlington,	:	:	•			-8	15	12	238 893	385	
shby, .						-	1	3	84	16	
shland, .						5	4	10	184	83	
yer, .	•					1	12	4	231	159	
			•	•	•	1	2	5	121 432	27 147	
edford,							4	(C )	452	147	
Sedford, . Selmont, .	•	•	•	-			5	1	393	136	
Sedford, . Selmont, . Sillerica, .	:	:	:			6	5 -	4 1	323 29	136 15	
Bedford, . Belmont, .	:	:	:	:	1		õ	4 1 194	323 29 69 5,893	136 15 19 6,216	

County of Middlesex - Concluded.

FOR SECRETARY.

CITIES AN	кр т	OWN	8.		Joao Claudino of New Bedford, So- cialist Labor,	Jonathan S. Lewis of Stoneham, Pro- hibition.	Ambrose Miles of Lynn, Socialist.	William M. Olin of Boston, Republi- can.	Charles C. Paine of Barnstable, Inde- pendence League. Democratic.	All others.
Carlisle, Chelmsford, .					- 4	4	- 3	61 401	21 189	1 -
Concord,		:			2	12 7	9	517	188	y =
Dracut,					5	4	$\epsilon$	246	208	-
Dunstable, .					.7			38	15	-
EVERETT,					31	70 33	110	2,295	1,010 710	-
Framingham, . Groton,					28	- 50 - 4	33 23	1,170 199	58	1
Holliston,			·		3	13	9	237	152	-
Hopkinton, .					7	7	7	231	262	-
Hudson,					13	17 7 4	26	57.5	440	-
Lexington,					2	7	6	462	109 32	-
Lincoln, Littleton,				•	2	4	1 3	97 125	29	-
LOWELL,					$15\tilde{6}$	140	168	6,239	5,714	-
Malden,					53	91	143	3,283	1,549	-
MARLBOROUGH,					38	47	41	1,229 375	1,200	-
Maynard, MEDFORD,	•		•		8 27	17 26	20 45	1,993	270 772	-
MELROSE, .		:	•	:	13	50	25	1,771	430	-
Natick,					17	38	83	835	()4()	-
Newton,					19	50	80	3,471	1,381	-
North Reading,		•			1		1	99 281	19	-
Pepperell, Reading,					3 2	6 25	17	800	157 161	-
Sherborn,			:	:	ī	-6	i	120	22	-
Shirley,					3	2	3	120	56	-
SOMERVILLE, .					61	104	165	5,875	2,566	-
Stoneham, .	•		٠	•	15 1	109	$\frac{15}{3}$	695 97	308 20	_
Stow, Sudbury,			:		_	_	3	136	26	_
Tewksbury, .					1	7	1	171	34	
Townsend,					2	9	2	177	49	-
Tyngsborough,		٠	•	٠	15	$\frac{1}{37}$	50	71	19 653	-
Wakefield, . Waltham, .	•	•	•	• 1	15 24	23	51 •	$\frac{1,047}{2,539}$	1.498	
Watertown, .			·		12	19	37	920	834	_
Wayland,					6	7	3	233	168	-
Westford,					4	6	5	212	90	-
Weston, Wilmington,	•	•		•	1	4 8	1	218 136	33 25	-
Winchester, .					9	14	6	743	263	-
Woburn,					37	137	22	1,067	1,198	_
Totals, .					743	1,355	1,472	50,104	31,139	
									-	
				- (	Jounty of	Nantuck	et.			
Nantucket,					7	15	9	348	87	-
					County	of Norfo	olk.			
Avon,					1	9	37	174	145	_
Bellingham,					i	1	•)	50	46	-
Braintree,					.9	19	50	734	280	-
Brookline,				٠	13	29	24	2,532	693 328	1 -
Canton, Cohasset,					1	4 3	5 2	354 327	111	-
Dedham,		:			1/7	17	$4\bar{2}$	749	422	_
Dover,					i	22.8	5	$\frac{62}{267}$	422 17 100	-
Foxborough,					4					_

								For Secret	ARY.		
CITIES .	AND	т	OWN	s.		Joao Claudino of New Bedford, So- cialist Labor.	Jonathan S. Lewis of Stoneham, Pro- hibition.	Ambrose Miles of Lynn, Socialist.	William M. Olin of Boston, Republi- can.	Charles C. Paine of Barnstable, Inde- pendence League. Democratic.	
Franklin, Holbrook, Holbrook, Hyde Park, Medfield, Medway, Millis, Willis, Weedham, Norfolk, Norwood, Plainville, PUINCY, Randolph, Sharon, Stoughton, Walpole, Wetlesley, Westwood, Weymouth, Wrentham,						7 3 29 - 1 9 6 1 10 - 41 8 5 10 8 5 11 14 1	10 7 51 3 13 13 2 11 10 3 3 1 44 7 7 9 12 3 2 1 2 1 2 1 2 1 2 1 2 1 2 1 2 2 3 3 3 3 3 3 3 4 4 4 4 5 7 7 9 9 9 9 9 9 9 9 9 9 9 9 9	21 46 92 2 8 8 2 14 30 3 43 2 160 31 7 51 28 17 9 107 1	429 282 1,175 171 236 114 726 376 73 526 141 2,275 277 270 530 287 419 103 1,033 159	210 128 650 45 129 49 250 134 31 441 441 29 1,286 373 77 394 175 133 33 706 29	
Totals,		•	•		•	205	317	841	14,901	7,444	
					C	County of	Plymout	h.			
Abington, Bridgewater, Brockton, Earver, Duxbury, East Bridgewat Halifax, Hanover, Hanson, Highan, Hull, Kingston, Lakeville, Harion, Hartapoisett, Hartapoi						11 5 128 1 1 1 1 1 4 2 2 2 1 1 - - - - - - - - - - - - - - -	23 6 124 5 1 4 - - 3 20 7 4 2 2 2 2 3 4 2 9 1 1 1 15 8 2 19 1 1 15 15 14 14 2 2 3 3 2 1 1 1 1 1 1 1 1 1 1 1 1 1 1 1	94 12 1,139 2 7 32 	441 454 3,574 53 169 245 43 220 115 525 122 204 48 128 145 135 534 110 102 783 49 73 592 186 597	239 174 2,956 222 18 18 195 5 5 34 18 192 38 50 9 20 18 17 201 18 39 11 10 10 334 4 167 68 378	
						County	of Suffolk	:.			
BOSTON, . CHELSEA, . Revere, . Winthrop,	· ·	:	:	:		753 55 42 7	635 74 25 14	1,570 156 67 15	35,110 2,445 1,105 972	43,792 1,593 700 235	

857

Totals.

748

1,808

46,320

39,632

County of Worcester.

					For Secreta			
CITIES AN	D TOW	NS.	Joao Claudino of New Bedford, So- cialist Labor.	Jonathan S. Lewis of Stoneham, Pro- hibition.	Ambrose Miles of Lynn, Socialist.	William M. Olin of Boston, Republi- can.	Charles C. Paine of Barnstable, Inde- pendence League. Democratic.	10.00
Ashburnham, Athol, Athol, Auburn, Barre, Berlin, Berlin, Blackstone, Bolton, Boylston, Charlton, Charlton, Charlton, Charlton, Dana, Douglas, Dudley, FITCHBURG, Gardner, Grafton, Hardwick, Harvard, Holden, Hubbardston, Lancaster, Leicester, Leicester, Leominster, Lunenburg, Milford, Milbury, Milbury, North Brookfield, Northborough, Northborough, Northborough, Northborough, Oakham,			4 12 - 1 - 1 2 1 2 1 1 1 1 1 1 1 1 1 1 1	4 17 3 2 3 18 8 19 2 5 4 4 5 8 10 2 1 5 4 2 6 6 6 7 1 7 1 7 1 7 1 7 1 7 1 7 1 7 1 7	-33 -72 -72 -72 -120 -14 -18 -379 -12 -4 -4 -3 -379 -10 -10	166 6390 146 226 132 266 88 74 189 160 930 61 182 2,238 1,062 2,238 1,062 107 221 404 111 180 283 1,272 105 90 746 371 44 499 499 290	48 261 110 43 12 500 511 6 101 527 16 107 187 1,386 153 98 24 57 40 14 40 14 25 25 28 29 17 122 63 28 102 11 28 18 18 18 18 18 18 18 18 18 1	
Oakham, Oakham, Oakham, Paxton, Petersham, Phillipston, Princeton, Royalston, Rutland, Shrewsbury, Southborough, Southborough, Southbridge, Sterling, Sturbridge, Sturbridge, Sturbridge, Warren, Webster, West Brookfield, Westbrongh, Workester, Workester, Winchendon, Workester, Totals,			1 3 1 1 1 1 1 1 1 1 1 1 1 1 1 1 1 1 1 1	2 1 1 4 2 4 1 1 13 20 5 4 5 26 4 17 7 9 12 - 3 6 6 15 208 - 675	10	499 220 444 105 45 90 87 101 242 178 645 550 152 151 180 275 256 600 105 104 436 162 519 9,261	101 8 41 5 3 17 39 41 70 806 418 13 88 88 96 106 64 193 183 168 23 168 5,537 15,904	

Aggregate of Votes.

						For Secre	ΓARY.		
сөш	NTIE	s.		Joao Claudino of New Bedford, So- cialist Labor.	Jonathan S. Lewis of Stoneham, Pro- hibition.	Ambrose Miles of Lynn, Socialist.	William M. Olin of Boston, Republi- can.	Charles C. Paine of Barnstable, Inde- pendence League. Democratic.	All others
BARNSTABLE, .				16	78	56	2,574	769	-
Berkshire, .				243	217	391	7,289	4,083	-
Bristol,				761	675	662	15,966	9,425	-
Dukes,				7	19	6	457	56	-
Essex,				595	937	2,333	31,814	18,119	-
FRANKLIN, .				42	119	168	3,927	1,463	1
Hampden, .			.	315	313	1,177	12,616	8,373	-
Hampshire, .				90	181	200	4,611	2,106	-
MIDDLESEX, .	٠		.	743	1,355	1,472	50,104	31,139	-
NANTUCKET, .				7	15	9	348	87	-
Norfolk, .				205	317	841	14,901	7,444	-
Plymouth, .				237	346	1,844	9,997	5,637	2
SUFFOLK,			.	857	748	1,808	39,632	46,320	1
WORCESTER, .			.	501	675	1,298	27,364	15,904	1
TOTALS, .				4,619	5,995	12,265	221,600	150,925	5

### NUMBER OF VOTES RECEIVED BY EACH CANDIDATE FOR A STATE OFFICE AT THE ANNUAL STATE ELECTION, Nov. 6, 1906 — Continued.

#### County of Barnstable.

						FOR TREASU	TRER AND RE	CEIVER GENEI	RAL.	
CITIES AND TOWNS.					Arthur B. Chapin of Holyoke, Re- publican.	George B. Cushman of Brockton, So- cialist.	S. Frederick French of Mansfield, Pro- hibition.	George M. Harrigan of Lowell, Inde- pendence League. Democratic.	David F. Richardson of Lynn, Socialist Labor.	All others
Barnstable, Bourne, Brewster, Chatham, Dennis, Eastham, Falmouth, Harwich, Mashpee, Orleans, Provincetown Sandwich, Truro,					500 175 89 139 226 43 366 196 50 99 261 121	111 3 	32 16 7 7 3 3 2 14 10 - 2 9 10	129 30 111 28 26 55 53 44 - 13 75 34 14	1 - - 1 - 5 - 1 - - - 3	
Wellfleet, . Yarmouth,	:	:	:	:	105 201	1	3	17 46		-

#### County of Berkshire.

Adams,			673	126	23	361	53	-
Alford,			14	-	-	25	-	-
Becket,			80	2	4	27	1	-
Cheshire,			117	~	2	76	8	-
Chrkshnro .			79	2	1	11	1	-
Dalton,			262	45	22	173	5	-
Dalton, Egremont, .			83	-	1	36	_	-
Florida,			43	_	1	2	_	-
Florida,			526	19	12	386	11	-
Hancock,			45	_	6	16	-	1 -
Hinsdale,			92	2	4	66	4	-
Lanesborough,			81	ī	1 1	34	_	
Lee,			305	3	15	250	6	-
Lenox,			155	10	3	157	16	-
Monterey, .			53	_	_	8	_	-
Mount Washington	1.		12	_	_	2	-	-
New Ashtord, .			16	_	-	4	_	-
New Marlborough,			69	_	3	35	1	-
NORTH ADAMS,			1,554	84	30	774	7.4	-
Otis,			50	_	-	12	_	~
Otis,			22	-	4	15	_	_
PITTSFIELD			1,847	177	48	969	107	-
Richmond, .			44	-	2	12	-	-
Sandisfield.			50	1	3	27	-	_
Savoy,			49	-	1	17	_	-
Sheffield,			. 168	6	5	85	-	-
Stockbridge, .			179	2	5	93	7	-
Tyringham, .			47	-	1	22	_	-
Washington, .			26	_	_	16	-	~
West Stockbridge,			89	1	3	69	_	_
Williamstown, .			383	5	17	144	3	-
Windsor,			48	1	-	13	-	-
Totals, .			7,261	487	217	3,937	297	-

County of Bristol.

							FOR TREASU		CEIVER GENE	RAL.	
CITIES	AY	XD T	owx	S.		Arthur B. Chapin of Holyoke, Re- publican.	George B. Cushman of Brockton, So- cialist.	S. Frederick French of Mansfield, Pro- hibition.	George M. Harrigan of Lowell, Inde- pendence League. Democratic.	David F. Richardson of Lynn, Socialist Labor.	
Acushnet, Attleborough, Berkley, Dartmouth, Dighton, Easton, Fairhaven, Fairhaven, Fattl RIVER, Freetown, Mansileld, NEW BEDFOE Norton, Raynham, Rehoboth, Seekonk, Swansea, TAUNTON,	: : : : : : : : :	gh,				114 1,224 1,78 154 135 363 363 363 5,137 1,122 415 3,934 683 163 102 80 80 171 146 2,489	2 45 1 2 20 10 226 1 264 12 2 2 2 1 1 2 2 1 2 2 3 4 1 2 2 3 4 4 4 4 4 4 4 4 4 4 4 4 4 4 4 4 4	4 64 64 2 14 3 21 19 241 1 59 202 24 3 6 3 2 10 8 109	12 370 7 22 17 261 91 3,873 11 2,400 307 22 19 12 22 42 42 29 1,330	1 20 1 1 1 1 5 7 183 1 1 1 202 8 4 - 2 2 - 1 71 2 2	
Westport, . Totals,						16,085	707	809	9,112	520	1
					Coi	anty of D	ukes Cou	nty.			
Chilmark, . Cottage City, Edgartown, Say Head, Josnold, . Pisbury, . West Tisbury,		:		:		27 92 111 27 12 129 59 457	3	2 4 3 1 -7 6	17 9 - 17 5 5	7	
						County	of Essex.				
Amesbury, Andover, Andover, Andover, Beverly, Boxford, Danvers, Essex, Georgetown, GLOUCESTER, Groveland, Hamilton, HAVERHILL, pswich, LAWRENCE, LYNN, Lynnfield, Manchester, Marblehead, Merrimae, Methuen, Middleton, Nahaut,						856 653 1,579 84 895 204 239 2,139 181 201 3,669 5,914 100 292 866 213 792 93	72 16 76 2 55 8 18 89 21 	16 17 56 4 19 6 3 58 6 6 126 18 80 301 2 9 37 12 26 3	361 262 434 17 332 56 94 715 117 31 1,301 156 4,531 3,897 13 87 68 183 24	11 5 80 1 21 4 3 3 93 14 3 3 9 98 88 254 4 30 17 2 1	

NUMBER OF VOTES RECEIVED BY EACH CANDIDATE FOR A STATE OFFICE AT THE ANNUAL STATE ELECTION, Nov. 6, 1906 - Continued.

				_	Cou	nty of Es	sex - Con	cluded.			
·							For Treasu	RER AND RE	CEIVER GENE	RAL.	
CITIES	AND	TOW	VNS			Arthur B. Chapin of Holyoke, Re- publican.	George B. Cushman of Brockton, So- cialist.	S. Frederick French of Mansfield, Pro- hibition.	George M. Harrigan of Lowell, Inde- pendence League. Democratic.	David F. Richardson of Lynn, Socialist Labor.	All others.
Newbury, NewBURYPORT North Andover Peabody,	Γ,			:		$^{176}_{1,405}$ $^{435}_{1,046}$	5 87 11 34	8 29 13 28	$\begin{array}{r} 14 \\ 677 \\ 217 \\ 900 \\ \end{array}$	$\begin{array}{c} 1 \\ 29 \\ 9 \\ 36 \end{array}$	-
Rockport, . Rowley, . Salem, .			•	:		395 188 3,411	47 6 122	29 2 88	$^{118}_{61}_{1,798}$	$^{23}_{117}$	=
Salisbury, Saugus, Swampscott,						163 633 592	14 41 14	14 38 10	48 172 170	4 24 19	-
Fopsfield, . Wenham, . West Newbury,				:		130 128 193	1 1 14	5 3 6	$\begin{array}{c} 20 \\ 16 \\ 41 \end{array}$	1 1	-
Totals,	•	•				31,475	2,183	1,079	17,555	944	-
-				•	C	County of	f Frankli	n.			
Ashfield, .						112	1	2	8	-	-
Bernardston, Buckland, Charlemont,			· ·	:		87 131 143	$\frac{1}{1}$	2 3 2 4	21 65 17	1 2	-
Colrain, . Conway, . Deerfield, .		:		•	:	139 130 189	3 1 3 7 5	2 3 7	15 33 44	2	-
Erving, . Gill, . Greenfield,				:		80 70 862	5 1 40	6 1 33	10 10 395	1 - 13	-
Hawley, . Heath	· ·	•		:	:	43 41 41		$\frac{1}{2}$	1 10 7	- - 1	-
Leverett, . Leyden, . Monroe, .				:		$\frac{44}{15}$		2	9	_	-
Montague, New Salem, Northfield,	:	•		:		$\begin{array}{c} 412 \\ 52 \\ 151 \end{array}$	54 - 1	11 4 5	373 10 38	12	-
Drange, Rowe, Shelburne,	• •			:		$714 \\ 56 \\ 197$	$\frac{35}{2}$	21 2 6	176 - 5 - 26	11 - -	-
Shutesbury, Sunderland, Warwick, •	•	•		:		31 94 27	2 - - 2 1	2 4	3 15 9	- 1	-
Wendell, . Whately, .	•	•	:	:		35 55		5	13 38		
Totals,		•	•	•	•	3,951	158	127	1,391	44	-
					(	County of	f Hampde	n.			
Agawam, . Blandford,	:	:	:	:	:	202 -54	4 -	6	108 15	4 -	-
Brimfield, . Cliester, . CHICOPEE,		:		:		$\frac{62}{102}$	3 5 221	3 3 20	15 30 755	$\frac{1}{32}$	-
East Longmeac Granville, . Hampden,	low, :	:		:		99 54 52	4 - 1	3 4 2 2	9 <u>2</u> 25 21	-	-
Holland, '.		•		•		18	-	2	3	-	-

NUMBER OF VOTES RECEIVED BY EACH CANDIDATE FOR A STATE OFFICE AT THE ANNUAL STATE ELECTION, Nov. 6, 1906 — Continued.

County of Hampden - Concluded.

			,		1	, or 11011	npden – Co				_
					Ì		FOR TREASU	RER AND REG	CEIVER GENER	RAL.	
CITIES	AND	TOV	VNS	3.		Arthur B. Chapin of Holyoke, Re- publican.	George B. Cushman of Brockton, So- cialist.	S. Frederick French of Mansfield, Pro- hibition.	George M. Harrigan of Lowell, Inde- pendence League, Democratic.	David F. Richardson of Lynn, Socialist Labor.	
lolyoke,						3,562	151	52	1,789	59	
Jongmeadow, Ludlow,	•		•	•		87 188	4	1 1	34 85	1	
Monson, .	:	:	:	÷	:	322	10	11	162	5	
Iontgomery,					•	19	-	-	4	-	
'almer, .	•		•	•	•	453	14	17	301	7	
Russell, . Southwick,	•			•		50 91	_	_	17 35	1	
PRINGFIELD,	:			:		5,731	553	94	2,802	85	
folland, .						13		-	7	-	
Vales,	1.1				•	64	1	22	26 306	1	
Vest Springfie Vestfield,	ıcı,	•	•	•		$\frac{551}{1,197}$	29 85	22 26	506 690	4 16	
Vilbraham,	:	:	:	÷		112	1	ĩ	32	-	
Totals,						14,202	1,086	263	7,284	219	- -
					С	ounty of	Hampshi	re.			
mherst, .						497	4	18	107	1	
Beichertown,						152	2	2	44 7	1	
Chesterfield, Cummington,	•	•	•	•		75 86	- 1	$\frac{1}{7}$	15	1	
Casthampton,	:	:	:	:	:	553	13	20	255	11	
Enfield, .						113	ĩ	$\frac{2}{4}$	10	-	
loshen, .						40		4	1	_	
ranby, . reenwich,	•	•	•	•	. ]	75 44	$\frac{2}{1}$	3 -	14 5	- 1	
ladley, .	:	:	:	:	:	154	1	2	26	_	
latneld, .					.	108	-	-	67	_	
luntington,						106	1	1	46	-	
liddlefield,	:	•		٠	•	26		38	3	30	
ORTHAMPTOY Pelham, .	٠,	•	•	•		1,372 27	83	35 4	751	-	
lainfield,						60	1	_	3	-	
rescott, .					.	29	-	2	8		
outh Hadley,		•	•	٠	.	519	15	2 7 7	83	6	
outhampton, Vare, .		:	•	•	:	$\begin{array}{c} 74 \\ 430 \end{array}$	1 69	28	8 365	25	
Vesthampton.				:	:	44	-	5	6		
Villiamsburg,					.	158	4	14	124	-	- {
Forthington,		•	•	٠	.	60	-	2	10	-	-
Totals,				٠		4,802	199	167	1,958	76	
		_			C	County of	Middlese	ex.		_	
eton, .						236	1	3	56	_	
rlington,						894	18	11	375	3	
shland		•	٠			$\frac{81}{177}$	2	3 5	16 82	- 6	
shland, . Lyer, .	•	:	•	•		236	8 4	าเ	151	4	.
edford,				:		118	-	3	29	_	
lelmont,					.	429	6	9	142	5	
illerica,						321	$\begin{smallmatrix} 6\\2\\1\end{smallmatrix}$	s	154	5	
Boxborough, Burlington,	•		•	•		$\frac{30}{72}$	1	i	15 18	1	- 1

## NUMBER OF VOTES RECEIVED BY EACH CANDIDATE FOR A STATE OFFICE AT THE ANNUAL STATE ELECTION, Nov. 6, 1906 — Continued.

County of Middlesex - Concluded.

							FOR TREASU	RER AND RE	CEIVER GENE	RAL.	
CITIES	AN	D T	OWN	s.		Arthur B. Chapin of Holyoke, Re- publican.	George B. Cushman of Brockton, So- cialist.	S. Frederick French of Mansfield, Pro- hibition.	George M. Harrigan of Lowell, Inde- pendence League. Democratic	David F. Richardson of Lynn, Socialist Labor.	
Carlisle,						58	-	4	21	-	Ţ.
Chelmsford,	٠	٠	•	•		$\frac{381}{510}$	5	11	212	2	-
Concord, . Dracut, .	•	•	•	•	.	244	6 3	9	186 217	$\frac{1}{7}$	-
Dunstaole,	•	•	•	•	:	38	-	ī	15	· ·	
EVERETT, .	:	•	:	:	:	2,315	95	83	959	49	
Framingham,						1,143	29	83 47	706	36	١.
Aroton,					.	195	21	5	60	3	١.
Holliston,						238	11	15	139	4	- 1 -
Topkinton,	•	٠	•	•	•	223	8 27	9	259	17	-
Hudson, .	٠	•	•	•	•	555 474	4	2 <u>1</u>	431 98	17 5	
Lexington, Lincoln,	•	•	•	•		94	1	4	30	1	
Littleton, .	:	:	:	:		126	2	9	31	j	- 1 -
LOWELL, .					.	5,261	160	139	6,801	153	
IALDEN, .						3.253	150	121	1,465	78	-
LARLBOROUG	п,	•	•	•	•	1,220	40	42	1,175	26	-
laynard, .	•	٠	•	•	.	375	17 46	13	281	6	
dedford, delrose,	•	•	•	•	:	$\frac{1,968}{1,748}$	40	33 50	746 394	39 15	
Satick,	•	:	:	:	:	827	84	42	911	23	1.
EWTON, .					.	3,462	84	50	1,305	26	.
North Reading	,				.	98	1	6	21	1	-   -
'eppereil,	•					278	16	-6	155	6	
Reading, .	٠	•	•	•	•	$\frac{794}{120}$	9	18	156	11	
Sherborn, . Shirley, .	•	•	•	•	•	120	2	4	21 55	1 3	:
SOMERVILLE,	•	•	•	•		5,882	180	134	2,436	65	
stoneliam,	:	÷	·	:		725	14	39	320	20	١.
stow, .					.	100	2	1	18	2 1	-
Sudbury, .						134	1	3 7	24		
ewksbury,	٠	•	•	•	•	161	3	7	39	2	
'ownsend, 'yngsborough	•	•	•	•	:	174 71		10 1	43 19	1 1	
Vakefield,	,	•	•	•	:	1,058	54	30	613	24	
VALTHAM,	:	÷	÷	:		2,546	58	34	1,440	31	j,
Vatertown,						923	31	18	819	11	
Vayland, .						238	8	8	155	7	-
Vestford,			•	٠	•	213	6	8	89	-	
Veston,	•	•	•	•	•	219 141	-	5 6	30 22	ī	
Vilmington, Vinchester,	:	•	•	•		752	6	11	255	5	
VOBURN,	:	÷	:	÷	:	1,083	28	28	1,253	80	١.
Totals,					.  -	49,003	1,486	1,276	31,569	818	- -
					Co	ounty of	Nantuck	et.			
Santucket,					. !	339	10	13	81	5	
	-	÷		•							
							f Norfolk		140		1
Von, .		٠		•	.	176	38	4	143 40	2 4	
Bellingham, Braintree,	:	•	•	•		83 733	61	19	250	13	
Brookline,	:	:	:	:		2,536	25	35	667	12	Ι.
Canton, .						352	25 3	4	321	- 1 <u>- 3</u> 3	
Cohasset, .					-	323	5	3	111	3	Ι.
)edham, .					•	736	40	24	422	14 2 4	
Jover,		•	•		•	60 254	$\frac{1}{9}$	3	16 100	2	
foxborough,						204	31	15	100	-1	1.

### NUMBER OF VOTES RECEIVED BY EACH CANDIDATE FOR A STATE OFFICE AT THE ANNUAL STATE ELECTION, Nov. 6, 1906 — Continued.

				Coun	ty of No	rfolk - Co	ncluded.			
						FOR TREASU	RER AND RE	CEIVER GENE	RAL.	
CITIES AND TOWNS.						George B. Cushman of Brockton, So- cialist.	S. Frederick French of Mansfield, Pro- hibition.	George M. Harrigan of Lowell, Inde- pendence League. Democratic.	David F. Richardson of Lynn. Socialist Labor.	All others.
					428 274 1,187 177 235 111 729 368 68 526 142 2,235 292 203 525 283 419 48 1,007 156 14,776	24 58 103 1 6 4 16 26 2 41 2 2 185 29 6 58 29 17 9 13 1	13 5 45 8 13 5 10 14 5 9 3 80 16 10 23 14 5 4 3 6	199 120 615 34 127 46 241 127 31 424 25 1,103 362 77 383 165 125 29 691 25	11 18 2 1 4 6 1 7 45 9 3 8 6 7 1 18 18 19 19 19 19 19 19 19 19 19 19	
	•		•	-	<del>:</del>		1	1,12.	200	1.
: : : ater, :		:			428 442 3,684 46 158 238 46 221 111 510 116	100 24 1,420 6 11 38 - 29 41 12	27 10 143 6 1 5 - 8 4 31	230 161 2,531 20 18 110 6 33 20 177	8 3 9 1 2 2 1 1 3 2 3	
	ANI			AND TOWNS.	AND TOWNS.	AND TOWNS.    10   10   10   10   10   10   10   1	AND TOWNS.    AND TOWNS.   Graph   Gra	AND TOWNS.    100	AND TOWNS.    AND TOWNS.   Country of Planta   P	AND TOWNS.   For Treasurer and Receiver General.

Abington, .					428	100	27	230	8	
Bridgewater, .					442	24	10	161	3	l -
BROCKTON, .					3,684	1,420	143	2,531	93	-
					46		6	20	1	-
Duxbury,					158	11	Ĭ	18	$\tilde{2}$	_
East Bridgewat					238	38	5	110	2	-
Halifax,					46	_	_	6	_	_
					221	29	8	33	_	_
Hanson,					111	41	4	20	1	_
					510	$\tilde{12}$	31	177	â	-
llull,		-			116	1	9	35	$\tilde{2}$	_
Kingston,					203	2	3	45	3	-
					47	_	Ĭ	8	2	i -
					123	.5	3	18	ī	-
					139	6	4	15	_	l –
Mattapoisett, .		·			134	ĭ	ı î	15	2	-
Middleborough,					532	18	36	172	10	1
Norwell,		·	Ĭ.		110		1	29	_	1 -
Pembroke,			Ť.		103	10	3	17	1	_
		Ċ	·		773	78	29	360	$1\hat{6}$	-
					48	1	3	8	-	i _
					73	î	Ĭ	8	_	-
	:		·		579	217	19	323	18	_
			·		187	-1.5	ii	89	· · · · · · · · · · · · · · · · · · ·	-
		:	·		194	14	17	150	10	_
West Bridgewa		:	÷	- :	150	22	6	59	3	_
Whitman,	:	÷			592	167	34	352	14	1
.,	•	•	•	.						
Totals,		٠			9.987	2,229	422	5,009	197	2

#### County of Suffolk.

BOSTON, . CHELSEA, . Revere, . Winthrop, .	:	:	:	:	:	34,393 2,463 1,108 982	1,670 171 68 10	746 78 25 16	43,467 1,535 685 208	769 1111 48 12	1 -
Totals,						38,946	1,919	865	45,895	940	1

### County of Worcester.

#### Aggregate of Votes.

						FOR TREASU	RER AND RE	CEIVER GENER	RAL.	
cot	JN	TIES	i.		Arthur B. Chapin of Holyoke, Re- publican.	George B. Cushman of Brockton, So- cialist.	S. Frederick French of Mansfield, Pro- hibition.	George M. Harrigan of Lowell, Inde- pendence League. Democratic.	David F. Richardson of Lynn, Socialist Labor.	All of hers
BARNSTABLE, .					2,650	49	122	525	11	-
BERKSHIRE,					7,261	487	217	3,937	297	-
BRISTOL,					16,085	707	809	9,112	520	1
DUKES,	,				457	3	23	55	7	-
Essex,					31,475	2,183	1,079	17,555	944	-
FRANKLIN, .					3,951	158	127	1,391	44	-
HAMPDEN, .					14,202	1,086	263	7,284	219	-
Hampshire, .					4,802	199	167	1,958	76	-
MIDDLESEX, .					49,003	1,486	1,276	31,569	818	1
NANTUCKET, .					339	10	13	81	5	_
Norfolk, .					14,776	918	432	7,129	206	1
Рьумочти, .					9,987	2,229	422	5,009	197	2
SUFFOLK,					38,946	1,919	865	45,895	940	1
WORCESTER, .				.	26,995	1,307	803	15,544	535	-
TOTALS, .					220,929	12,741	6,618	147,044	4,819	6

### County of Barnstable.

CITIES AND TOWNS.						FOR AUDITOR.									
						Albert Barnes of Fall River, So- cialist Labor.	Thomas L. Hisgen of West Spring- field, Independ- ence League. Democratic.	Fred L. Johnson of Lynn, Socialist.	James F. Pease of Merrimac, Prolii- bition.	Henry E. Turner of Malden, Republi- can.	All others				
Barnstable,						-	155	9	19	472	-				
Bourne, . Brewster, .	•	•	•	•	•	2	31 10	1	17 9	170 83	-				
Chatham, .	•	•	•	•	•	1	23		9	143	-				
Dennis, .	•	:	•	•		ī	26	ī	5	220					
Easthain,		•	•	•	٠, ا		5		2	44					
Falmouth,			·	· ·		9	55	2	14	358	_				
Harwich, .						3	48	<u>.</u>	ii	185	_				
Mashpee, .						1	1	_	1	50	-				
Orleans, .						-	16	_	4	96	-				
Provincetown,						4	71	-	10	245	-				
Sandwich,						2	35	17	12	118	-				
Truro, .						1	12	$^2$	-	79	-				
Wellfleet, .	•	٠	•		•	2	16	-	5	108	-				
Yarmouth,	•	•	•	•	•	1	47	-	3	193	-				
Totals,						27	551	36	121	2,564	-				

#### County of Berkshire.

Adams, .						69	371	121	25	651	_
Alford,						- 1	25	_	_	13	_
Becket, .						- 1	28	2	5	77	-
							76	3	7	103	-
						1	13	4		79	_
Dalton, .						ĝ	185	36	21	253	_
Egremont,							38	-	î	82	-
						_	3	_	î	40	_
Great Barringto	n.			·		9	391	14	26	504	-
Hancock.	,,	:	•	•	•	-	16	1.		44	1 _
Hinsdale,	•	•	•	•	•	I	65	7	5	85	
Lanesborough,	•	•	•	•		1	36		ï	79	i _
Loo		•	•	•		3	263	2	15	291	
Lee, Lenox, .	•	•	:	•		19	160	10	3	151	1
Monterey,				•		1.7	9	10	.,	50	1 -
Mount Washing						_	2	-	-	13	_
New Ashford,	соп,	•	•		٠	-	4	- 1		16	_
					٠	1	33	-		68	
New Marlborou				•	٠			1	3		-
NORTH ADAMS				•	•	74	776	81	38	1,505	-
Otis,		•	•	•	٠	~	11	-,	7	51	-
Peru,							18		4	2.2	-
Pittsfifld,						67	984	130	67	1,819	-
						-	14	~	2	41	-
Sandisfield,						-	27	-	$\overline{2}$	51	-
Savoy, .						-	18	-	2	49	_
Sheffield, .						2	87	5	7	158	-
Stockbridge,						. 4	96	3	4	172	-
Tyringham,						_	23	-	1	46	-
Washington,						1	16	1	-	25	-
West Stockbrid	ge.					3	71	-	1	86	-
Williamstown,	. '					6	138	8	26	373	-
Windsor, .						1	13	-	-	47	-
Totals,						270	4,010	428	274	7,044	-

#### County of Bristol.

						County	of Bristol	•			
								For Audit			
CITIES	AN.	D T	OWN	s.		Albert Barnes of Fall River, So- cialist Labor.	Thomas L. Hisgen of West Spring- field, Independ- ence League. Democratic.	Fred L. Johnson of Lynn, Socialist.	James F. Pease of Merrimac, Prolui- bition.	Henry E. Turner of Malden, Republi- can.	All others.
Acushnet, . Attleborough, Berkley, . Dartmouth, Dighton, . Easton, . Fairhaven, Faeld River, Freetown, Mansfield, New Bebfor Norton, Raynham, Rehoboth, Seekonk, . Somerset, . Swansea, . TAUNTON, Westport, . Totals,						2 32 4 3 3 7 520 1 11 297 13 4 4 1 - 2 2 3 91 3	10 370 8 23 15 270 96 3,754 13 146 2,448 450 19 18 12 22 43 32 1,347 17	2 36 2 1 1 25 8 8 175 7 209 10 2 1 3 - 1 5 7 7 209 10 2 7	4 56 2 15 4 16 22 218 215 19 4 4 1 11 10 111 13 763	114 1,200 74 144 131 353 342 4,888 117 419 3,740 628 158 100 78 82 167 139 2,379 129	
					Co	unty of I	Oukes Cou	inty.			
Chilmark, . Cottage City, Edgartown, Gay Head, Gosnold, . Tisbury, . West Tisbury, Totals,	:	:	:			1 1 9	8 16 10 - 17 7 58	4	1 5 4 1 1 9 7	26 89 108 26 11 123 57 440	-
						County	of Essex				
Amesbury, Andover, Beverly, Boxford, Danvers, Essex, Georgetown, GLOUCESTER, Groveland, Hamilton, HAVERHILL, Ipswich, LAWRENCE, LYNN, Lynnfield, Manchester, Marblehead, Merrimac, Methuen, Middleton, Nahant,						77 24 23 4 4 56 66 5 2 39 111 103 117 1 1 2 20 4	360 2255 440 15 341 64 709 115 27 1,259 4,522 3,927 14 93 554 56 185 27 65	68 18 74 2 54 9 91 17 21 202 550 2 54 3 54 3 2	28 28 66 66 18 3 7 62 10 8 170 20 92 254 4 12 39 74 31 21	833 630 1,565 84 880 203 232 2,072 2,072 176 199 2,949 445 3,599 5,797 89 280 839 177 781 94 123	

County of Essex-Concluded.

							For Audite			
CITIES	AND	TO	OWN:	s.	Albert Barnes of Fall River, So- cialist Labor.	Thomas L. Hisgen of West Spring- field, Independ- ence League. Democratic.	Fred L. Johnson of Lynn, Socialist.	James F. Pease of Merrimac. Prohi- bition.	Henry E. Turner of Malden, Republi- can.	All others.
Newbury, . NEWBURTPOR North Audove Peabody, . Rockport, . Rowley, . SALEM, . Salisbury, . Saugus, . Swampscott, Topsfield, . Wenham, . West Newbury Totals,					27 11 25 21 - 94 3 17 5 2 1 1	19 687 234 886 121 65 1,762 52 178 168 18 19 41	5 92 11 41 52 7 132 9 46 29 -1 16 	6 36 15 38 22 2 65 16 32 11 8 4 14	172 1,327 411 996 383 181 3,289 148 603 573 120 120 176	
					County o	of Frankli	n.			
A shifield, . Bernardston, Buckland, Charlemont, Coleain, . Conway, . Deerfield, . Erving, . Gill, . Heath, . Leverett, . Leyden, . Monroe, . Montague, . Wontague, . Shelburne, . Shelburne, . Shelburne, . Shutesbury, Sunderland, . Warwick, . Wendell, . Whately, .					1 3 3 1 20 - 1 1 - 2 5 - - - - - - - - - - - - - - - - -	9 21 68 18 14 37 55 48 11 471 2 11 8 9 7 384 12 53 189 5 29 4 16 12 12 12 40 1,545	2 1 2 1 2 3 5 5 1 36 - - - 55 - - - - - - - - - - - - - - -	2 2 3 4 4 6 6 12 2 2 3 3 4 4 6 6 18 8 2 7 7 1 4 4 1 1 28	102 84 119 141 135 116 168 79 67, 746 40 38 40 14 370 49 128 677 555 181 30 93 26 36 36 36	1
					 County o	f Hampde	n.			'
Agawam, . Blandford, Brimfield, Chester, . CHICOPEE, East Longmea Granville, . Hampden, Holland, .	dow,		:	:	5  1 61  1	152 29 15 31 927 27 25 21	3 1 4 5 204 2 -	4 1 4 6 28 6 6 6 2	155 51 60 94 865 92 52 44 18	

County of Hampdon - Concluded.

		_			oun	ty of Ha.	mpden — C	onciuaea.			
								For Audit			
CITIES	AND	ТО	)WX	s.		Albert Barnes of Fall River, So- cialist Labor.	Thomas L. Hisgen of West Spring- field, Independ- ence League. Democratic.	Fred L. Johnson of Lynn, Socialist.	James F. Pease of Merrimac, Prohi- bition.	Henry E. Turner of Malden, Republi- can.	4.00
lotyoke, Longmeadow Ludlow, Monson, Montgomery, Palmer, Russell,	· · · ·	:		:	:	136 1 3 4 - 11 2	2,571 41 91 166 4 330 22	196 	90 2 4 18 12	2,331 76 176 305 16 392 39	
Aussen, Springfield Folland, Wales, West Springfi Westfield, Wilbraham,						105 - - - 7 26	3,520 7 23 523 792 39	525 525 20 78	3 114 2 21 20 2	36 84 4,921 10 66 382 1,063	
Totals,						363	9,398	1,076	346	11,397	
					C	ounty of	Hampshi	re.			
Amherst, . Selehertown, hesterfield, ummington, asthumpton, infield, ioshen, . Gramby, ireen wich, ladley, . Hatfield, . Huntington, Hiddlefield, GORTHAMPTO etham, . South Hadley, outhampton, Vare, . Vesthampton, Villiamsburg Vorthington, . Totals,						1 4 - 1 1 1 1 1 1 1 1 1 1 1 1 1 1 1 1 1	131 54 9 18 288 11 27 15 66 71 42 3 871 10 106 12 382 5 120 10 2,205	4 2 17 17 1 1 1 1 1 3 3 67 67 16 1 178 4	18 2 2 2 5 7 7 266 5 5 4 6 6 - 3 3 2 2 3 3 9 4 4 2 2 - 13 9 9 28 8 5 5 12 2 2 192	464 137 69 83 504 102 39 68 41 143 102 98 22 1,197 445 68 397 44 155 60 4,344	
Acton, Arlington, Ashland, Ayer, Bedford, Belmont, Billerica, Boxborough, Burlington, CAMBRIDGE,			:	:		2 14 - 3 6 - 3 7 - 1 113	58 394 17 81 151 32 154 146 15 20 6,083	1 12 3 7 6 - 3 2 1 1	6 21 2 7 7 3 9 6 1 2 135	228 857 77 172 223 114 411 312 29 78 5,706	

# NUMBER OF VOTES RECEIVED BY EACH CANDIDATE FOR A STATE OFFICE AT THE ANNUAL STATE ELECTION, Nov. 6, 1906 — Continued.

County of Middlesex - Concluded.

								For Audito			
CITIES	ANI	) Т(	?AWC	3.		Albert Barnes of Fall River, So- cialist Labor.	Thomas L. Hisgen of West Spring- field. Independ- ence League. Democratic.	Fred L. Johnson of Lynn, Socialist.	James F. Pease of Merrinac, Proli- bition.	Henry E. Turner of Malden, Republi- can.	
Carlisle, . Chelmsford,		•				1	18	-	2	58	Ī
Concord, .	٠	٠	٠	٠	•	$\frac{4}{2}$	184 186	6	11	393 488	
Oracut, .	•	•	•	•	:	10	211	5 5	12 5	488 239	
Punscable,	:	•	•	•		10	15	9	î	38	
EVERETT, .		:	:	•	:	35	1,008	111	85	2,219	
ramingham,					:	31	708	29	47	1,077	
roton, . ´					:	-	58	20	4	189	-
folliston, .						8	140	9	19	225	
lopkinton,	•	•	•	•	.	6	256	11	.8	223	
Iudson, .	•	٠	•	٠		8 3	442	29	18	526	
exington, incoln,	•	•	٠	•	.	3	104	6	9	448	
ittleton, .	•	•	•	•	• 1	ī	32	$\frac{1}{2}$	2	94 122	
OWELL	:	:	:	•	:	$148^{-1}$	5,571	170	194	6,020	
IALDEN, .			Ċ			71	1,486	143	160	3,211	
IARLBOROUG	н,					46	1,177	38	37	1,178	
Inynard, .	•		•	٠		13	273	19	14	351	
EDFORD,	•	•	•	٠	•	27	780	38 42	42 58	1,906	
letrose, atick, .	•	•	•	٠	.	$\frac{14}{28}$	419 903	93	58 44	1,684 801	
EWTON, .	:	•	•	•	:	38	1,312	120	91	3,303	
orth Reading		Ċ	·	÷	:	-	19	2	4	98	
epperell,	٠.				.	5	154	$\frac{2}{17}$	S	264	
Reading, .					.	8	I56	10	22	781	
herborn,	٠	•	•		- 1	1	20	-	6	118	
hirley, .		٠	•	•	•	3	56	1 1	1	117	
OMERVILLE, toneham,	•	•	•	•	•	65	2,559	168	120	5,715	
tow, .	•	•	•	•	:	17 1	319 14	$\frac{15}{2}$	$\frac{45}{2}$	701 96	
ndbury .	:	:	•	:	:	i	24	$\bar{2}$	$\bar{2}$	132	
'ewksbury,					.	î	41	$\bar{4}$	5	162	
'ownsend.	٠				. !	1	43	3	13	162	
'yngsborough Vakefield,	,		•		. !	1	19		1	68	1
Valtham,	٠	•	•	•	•	9	624	55	23	1,029	
Vatertown,	•	•	•	•	•	28 25	1,516 810	53	32 31	2,436 883	
Vayland, .	•	•	•	•		6	167	33 7	6	225	
Vestford, .		÷	Ċ	Ċ		2	82	÷ 1	1ï	203	
Veston, .					.	1	33	-	9	207	
Vilmington,					.	1	23	1	G	138	
Vinchester, Voburn, .	•	•	•	٠	•	11	240	5	17	727	
OBUKN, .	•	•	•	•	•	31	1,252	27	30	1,063	
Totals,	٠	•				861	30,634	1,528	1,459	48,325	
					C	County o	f Nantuck	et.			
Nantucket,						10	89	5	11	331	
							1				
						County	of Norfolk				_
Avon, .		٠				5	155	30	3	169	
Bellingham, Braintree, .	•	•	•	•	•	$\frac{1}{8}$	46	2 c1	3	81	
Brookline,	:	•	•	•		19	271 674	64 32	16 39	706 2,444	
Santa and	:	:	:	:		1.7	328	4	4	339	
aunon		-	•	:		3	114	4	4	312	
Johasset, .											
Johasset, . Dedham, .	:	:	:	·	.	16	411	42	17	717	
Cauton, Coliasset, Dedliam, Dover, Foxborough,	:	:	:	:	:		411 20 • 99	42 1 6	17 3 13	717 54 252	

Totals,

### NUMBER OF VOTES RECEIVED BY EACH CANDIDATE FOR A STATE OFFICE AT THE ANNUAL STATE ELECTION, Nov. 6, 1906 — Continued.

							FOR AUDIT			
CITIES AY	ID T	OWN	s.		Albert Barnes of Fall River, So- cialist Labor.	Thomas L. Hisgen of West Spring- field, Independ- ence League. Democratic.	Fred L. Johnson of Lynn, Socialist.	James F. Pease of Merrimac, Prohi- bition.	Henry E. Turner of Malden, Republi- can.	
Pranklin,					9 5 23 22 5 5 10 13 15 10 14 13 14 1 15 25 1	204 118 635 36 127 50 223 137 30 436 27 1,251 352 80 335 171 134 31 702 26 7,313	18 47 101 7 1 15 23 3 39 3 165 29 8 57 26 23 9 102 1	13 6 46 7 16 2 12 15 2 8 3 50 9 12 15 8 9 12 15 8 8 3	418 268 1,129 165 221 110 706 348 70 495 137 2,184 277 257 506 264 397 93 976 151	
				!		, ,		1 0,0	11,210	
				•	County o	f Plymout	h.			_
Abington, Abington, Sridgewater, Stock Frox, Sarver, Ouxbury, Sarver,					9 6 144 2 3 4 4 5 5 3 3 8 1 1 2 2 2 3 3 - 1 1 3 3 0 - 2 2 1 1 2 6 6 2 1 3 3 1 3 3 1 3 1 3 1 3 1 4 5 1 4 5 1 5 1 5 1 5 1 5 1 5 1 5 1 5	282 165 2,639 23 15 117 1 38 16 193 38 49 10 22 21 17 17 173 30 18 34 9 10 340 91 152 63 352 	93 18 1,240 2 6 30 -21 41 41 6 6 2 -4 2 -4 2 -1 9 66 1 1 200 2 13 15 150	23 9 182 7 1 2 1 6 6 6 24 6 3 3 3 3 3 3 3 4 1 1 3 3 3 3 4 6 6 7 7 7 8 8 9 9 9 1 1 1 1 1 1 1 1 1 1 1 1 1	416 438 3,554 46 159 235 44 4221 108 503 114 194 416 118 132 503 109 99 746 47 71 562 187 71 196 144 583	
					County	of Suffolk			_	
BOSTON,	:	:	:	:	894 88 38	43,787 1,517 701	1,621 170 64	700 72 37	33,393 2,362 1,064	

1,030

46,235

1,865

821

37,771

County of Worcester.

			FOR AUDITO			
CITIES AND TOWNS.	Albert Barnes of Fall River, So- cialist Labor.	Thomas L. Hisgen of West Spring- field, Independ- ence League. Democratic.	Fred L. Johnson of Lynn, Socialist.	James F. Pease of Merrimac, Prohi- bition.	Henry E. Turner of Malden, Republi- can.	All offices
Ashburnham, Alhol, Alhol, Auburn, Barre, Berlin, Blackstone, Solton, Blackstone, Solton, Brookfield, Barlton, Blinton, Bradwick, Bardwer, Brafton, Blardwick, Blarvard, Bolden, Bloden, Bloden, Bloden, Bloden, Bloden, Blifford, Bli	$\begin{smallmatrix} 3 & 9 & 2 & 5 & 2 & 2 & 1 & 1 & 1 & 1 & 1 & 1 & 1 & 1$	48 265 105 42 12 488 11 6 100 48 496 190 194 1,382 456 153 26 54 43 22 251 17 120 67 278 111 101 8 42 43 44 45 46 47 48 49 49 49 49 40 40 40 40 40 40 40 40 40 40	1 30 5 3 1 8 1 1 2 4 1 38 1 1 2 4 1 38 1 1 2 1 397 21 1 1 0 3 4 4 5 5 9 2 3 2 9 4 6 5 5 4 4 4 8 1 7 1 0 1 2 1 4 2 1 1 5 5 8 1 1 2 1 5 5 8 1 1 2 1 5 5 8 1 1 2 1 5 5 8 1 1 2 1 5 5 8 1 1 2 1 5 5 8 1 1 2 1 5 5 8 1 1 1 1 1 1 1 1 1 1 1 1 1 1 1 1	$\begin{matrix} 76669971583019644433 - 8551935 - 5201117481621323373373178334151161138997116123893731783341511611389971161138997171611389781783731783841511611389773773773773773773773773773773773773773$	156 647 133 215 124 250 1180 215 180 158 180 158 180 215 160 216 160 216 177 392 107 107 107 107 107 107 107 107 107 107	11 1

Aggregate of Votes.

							FOR AUDIT	OR.		
CC	OUN	TIES	3.		Albert Barnes of Fall River, So- cialist Labor.	Thomas L. Hisgen of West Spring- field. Independ- ence League. Democratic.	Fred L. Johnson of Lynn, Socialist.	James F. Pease of Merrinac, Prohi- bition.	Henry E. Turner of Malden, Republi- can.	All others
BARNSTABLE,					27	551	36	121	2,564	
Berkshire,					270	4,010	428	274	7,044	-
Bristol, .					997	9,113	560	763	15,382	-
Dukes, .				.	9	58	4	28	440	-
Essex, .					667	17,555	2,419	1,197	30,546	-
FRANKLIN,					49	1,545	152	128	3,625	1
HAMPDEN,					363	9,398	1,076	346	11,397	-
Hampshire,					95	2,205	195	192	4,344	-
Middlesex,					861	30,634	1,528	1,459	48,325	2
NANTUCKET,					10	89	5	11	331	-
Norfolk,					261	7,313	862	370	14,246	-
Рьумоцти,					301	5,184	1,942	426	9,709	-
SUFFOLK, .					1,030	46,235	1,865	821	37,771	-
Worcester,					590	15,663	1,364	913	26,054	1
TOTALS,					5,530	149,553	12,436	7,049	211,778	4

NUMBER OF VOTES RECEIVED BY EACH CANDIDATE FOR A STATE OFFICE AT THE ANNUAL STATE ELECTION, Nov. 6, 1906 — Continued.

#### County of Barnstable.

						For	ATTORNEY-G	ENERAL.		
CITIES	AN	р то	)WN	S.	Allen Coffiu of Nan- tucket, Prohibi- tion.	Dana Malone of Greenfield, Re- publican,	Arthur E. Reimer of Boston, Social- ist Labor.	John Weaver Sher- man of Boston, Socialist.	John A. Thayer of Worcester, Dem- ocratic.	All others.
Barnstable, Bourne, Brewster, Chatham, Dennis, Eastham, Falmouth, Harwich, Harwich, Orleans, Provincetown Sandwich, Truro, Wellfleet,					39 20 8 12 11 3 19 13 1 5 9	461 161 84 137 216 43 353 185 52 93 242 114 76 102	4 2 - - 2 - 4 2 - - 3 2	14 	156 38 10 27 30 4 72 49 19 80 35 14	
Yarmouth, Totals,		:	:	:	166	2,512	20	44	604	

### County of Berkshire.

											1
Adams, .						23	655	52	120	404	-
Alford, .						-	12	-	-	25	-
Becket, .						5	77	-	3	26	-
Cheshire, .						3	108	1	2	76	-
						4	79	1	1	11	1 -
Dalton, .						18	264	8	38	179	1 -
Egremont,							83	_	-	38	-
Florida, .						1	43	_	-	2	-
Great Barring	ton.					17	507	18	13	401	- 1
Hancock, .						8	45	_	-	17	1 -
Hinsdale', .						5	88	2	4	68	-
Lanesborough						2	79		ì	36	_
Lee	٠.					14	301	9	<u>.</u>	255	-
Lee, Lenox, .						4	145	23	6	160	-
Monterey, .						_	49		-	10	١.
Mount Washin	gion		Ċ			_	โร๊	_		3	1 -
New Ashford,		٠.					16			4	-
New Marlboro	ոցհ.		i.		Ċ	4	68	_	_	33	1 -
NORTH ADAM:	1.					40	1.519	69	83	812	١.
Otis,						ï	49	_		12	-
Peru,			•		:	3	$\frac{1}{21}$	_	_	îŝ	١.
PITTSFIELD,					Ĭ.	53	1,773	110	77	1,204	1 -
Richmond,				•	Ċ	2	1,1142	1.0		15	1 -
Sandisfield,					•	ı i	44	_	_	32	
Savov.					•	i	48	_		18	١.
Sheffield,					•		153	1	5	98	
Stockbridge,	•	•	•	•	•	ä -	177	i i	3	99	1 _
Tyringham,	•	•	•	•	•	ï	45			23	
Washington,	•	•	•	•	•	1 1	23	3	_	16	-
West Stockbrie						3	82	3	_	78	1.
Williamstown,	٠,,,,,	•	•	•	:	19	381	3	8	144	1.
Windsor, .	•	•	•	•	•	10	48	ï		13	-
or fineson,	•	•	•	•	•	- 1	. 410		-	10	-
Totals,						247	7,037	310	366	4,329	-

#### County of Bristol.

							For	ATTORNEY-G	ENERAL.		
CITIES	AN	D T	own	s.		Allen Coffin of Nan- tucket. Probibi- tion.	Dana Malone of Greenfield, Re- publican.	Arthur E. Reimer of Boston, Social- ist Labor.	John Weaver Sher- man of Boston, Socialist.	John A. Thayer of Worcester, Dem- ocratic.	
Acushnet. Acushnet. Attleborough, Berkley, Dartmouth, Dighton, Easton, Fairhaven, Fall RIVER, Freetown, Mansfield, North Attleho Norton, Raynham, Rehoboth, Somerset, Swansea, FAUNTON, Westport, Totals,	: : : : : : : : : : : : : : : : : : :	; ; ; ; ;				9 67 5 17 10 19 32 311 6 36 438 28 5 11 4 1 1 11 151 20	106 1,168 75 136 123 347 4,797 113 400 3,448 658 151 98 77 79 158 134 2,364 116	3 31 - 3 - 4 5 250 - 9 233 114 3 - - 2 4 4 82 - 1	1 40 1 3 3 - 30 17 217 - 13 244 19 3 1 1 3 6 78 1 - 680	12 435 7 29 23 282 282 112 4,134 162 2,641 403 29 22 10 23 48 38 4,457 19	
Totals,	•	•	-		•	1,135	14,840	646	680	9,100	
					Cou	anty of D	ukes Cou	inty.			_
Chilmark, Cottage City, Edgartown, Say Head,		:	:	:		4 10 10 2 1 15 5	23 84 108 27 10 117 55 424	6	- 1 - 1 4 - 6	9 21 14 - 18 9 71	
						County	of Essex.				
Amesbury, Andover, Andover, Andover, Beverly, Boxford, Danvers, Essex, Georgetown, GLOUCESTER, Groveland, Haunilton, Haverhill, (pswich, Lawrence, Lynnield, Manchester, Marblehead, Merrimac, Methuen, Nahant,						27 34 86 4 22 9 97 7 7 10 159 20 104 384 4 13 56 15 44 25	\$16 559 1,537 \$32 206 232 2,637 174 183 2,637 438 3,457 5,526 89 265 767 205 741 89	7 6 31 19 5 5 77 5 12 108 141 - 3 14 17	76 18 77 2 60 10 17 94 20 613 7 318 380 6 4 50 18	392 298 491 17 356 107 798 107 172 4,701 4,201 4,711 4,281 10 672 205 285 287 71	

NUMBER OF VOTES RECEIVED BY EACH CANDIDATE FOR A STATE OFFICE AT THE ANNUAL STATE ELECTION, Nov. 6, 1906 - Continued.

					Cou	nty of Es	ssex — Cond	luded.			
							For	ATTORNEY-G	ENERAL.		
CITIES	AN	D Te	OWN	s.		Allen Coffin of Nan- tucket, Prohibi- tion.	Dana Malone of Greenfield, Re- publican.	Arthur E. Reimer of Boston, Social- ist Labor.	John Weaver Sher- man of Boston, Socialist.	John A. Thayer of Worcester, Dem- ocratic.	
Newbury, . NEWBERYPOR North Andove Penbody, . Rockport, . Rockport, . Rokey, . SaleM, . Salisbury, . Saugus, Swanpscott, Popsfield, . Wenham, . West Newbury Totals,	r,					77 72 20 47 38 6 131 19 45 27 9 4 14	166 1,301 398 962 367 182 3,129 148 582 561 118 115 166	30 11 29 18 - 91 4 17 9 - - - - 734	6 89 11 42 53 6 127 9 48 18 15 2,270	26 738 244 987 124 68 2,018 58 201 192 25 30 51	-
					(	County o	f Frankli	n.			
A shfield, Bernardston, Buckland, Burkland, Barkennont, Colvain, Conway, Deerfield, Erving, Fill, Freenfield, Heath, Leverett, Leverett, Wonroe, Monroe, Montague, New Salem, Northfield, Frange, Rowe, Shelburne, Shelburne, Shuderland, Wendell, Warwick, Wendell, Totals,						3 3 1 2 2 7 8 2 2 - 30 - - 2 2 - 8 3 3 3 2 1 2 4 - 2 2 3 4 - 2 2 3 1 1 2 2 3 3 1 2 1 2 1 2 1 2 2 3 3 3 3	108 875 138 149 139 140 191 965 41 42 42 42 41 15 42 42 41 15 50 208 30 32 33 4,070	12	1 1 1 3 3 4 4 1 1 3 1 1	13 20 74 14 15 36 46 50 13 368 2 11 8 10 6 357 10 38 225 6 24 4 15 11 18 40	
Agawam, . Blandford, Brimfield, . Chester, . CHICOPEE, East Longmer Granville, . Hampden,	: : : idov		:	:		7 1 4 5 33 7 3 3	173 49 60 97 933 94 50 45	3 - 1 67 - -	6 -3 3 4 207 3 -1	126 20 8 31 864 26 29 21	

County of Hampden - Concluded.

		_				-	npden – Co				
							For	ATTORNEY-G	ENERAL.		
CITIES A	ND	TO	)WN;	8.		Allen Coffin of Nan- tucket, Prohibi- tion,	Dana Malone of Greenfield, Republican.	Arthur E. Reimer of Boston, Social- ist Labor.	John Weaver Sher- man of Boston, Socialist.	John A. Thayer of Worcester, Dem- ocratic.	
łolyoke, .						84	2,389	128	186	2,595	
ongmeadow, . Judlow,		•	•	•	•	3	77 184	2	4	39 94	
lonson,		•	•	•	:	$\frac{3}{12}$	307	5	7	180	
lontgomery,		:		Ċ	:		18	-		5	
almer,						13	397	12	15	341	1
lu-seli,					-	7	41	1	3	21	
outhwick, .		٠	•	•		4	88	105	-	35	1
PRINGFIELD, . olland,		•	•	•	•	128	5,213 13	135	624	$\frac{3,124}{5}$	
vales,		:	:	:	:	_	61	1	1	30	-
est Springfiele	1,					28	480	12	38	353	
česttield,	•					28	1,039	22	79	859	
Vilbraham, .		٠	٠	•	٠	4	103		-	39	_
Totals, .		•	•	•		372	11,928	389	1,181	8,849	
					С	ounty of	Hampshi	re.			
mherst,						21	479	-	$\frac{2}{3}$	131	
elchertown, .		٠		•	•	3 2 3	139	1		55	
hesterfield, . ummington, .			•	•	-		72 89	2	5	8 9	
asthampton,		:	:	:		21	515	$1\bar{2}$	16	281	
nfield,							107	i i		11	
oshen,						3 7 4	37	1	-	. 2	
ranby,		٠	٠	٠		4	71	1	1	15	
reenwich, . ladlev,		•	•	•		-	41 154	_	1	8 28	
latfield,		:	:	:		$\frac{2}{1}$	102	_	i	69	
luntington,		:	:	÷	:	3	100	1	i	42	
liddlefield, .						-	24	1	-	4	
ORTHAMPTON,	,	٠			•	40	1,336	49	62	798	- [
elham, lainfield, .		•	٠	٠	•	4	30 57	_	_	$\frac{1}{3}$	- [
rescott,		:	:	:	:	1	30	_	_	8	
outh Hadley, .						14	469	8	14	107	
outhampton, .			•	٠		. 8	74	-	77	8	
Vare, Vesthampton, .		٠	•	•		24 5	390 44	27	1 12	393 5	
illiamsburg, .		:	:	:		16	156	_	4	123	
Torthington, .						$\overset{\bullet}{2}$	59	-	_	10	
Totals, .						186	4,575	104	189	2,119	-
						County of	' Middlese	ex.			
cton,						3	225	2	1	68	
rlington, .						25	840	5	20	422	1
.shby, .shland,		•	٠	•	.	3 5	75 168	-6	2 7 3	22 95	
yer,		:	:	:		10	210	3	3	182	
Bedford,		;	÷	:		2	112	i	i –	35	
Belmont,					.	$\bar{9}$	389	1	8	177	
lillerica, .					.	8	309	3	1	153	
Boxborough, Burlington, .	•	٠	•	٠	.	1 4	27 66	1	_	17 21	
		•	•	•	•			99			
Cambridge, .					. ]	210	5,523	92	207	6,495	

NUMBER OF VOTES RECEIVED BY EACH CANDIDATE FOR A STATE OFFICE AT THE ANNUAL STATE ELECTION, Nov. 6, 1906 - Continued.

County of Middlesex - Concluded.

CITIES AND TOWNS.						FOR ATTORNEY-GENERAL.								
						Allen Coffin of Nan- tucket, Prohibi- tion,	Dana Malone of Greenfield, Re- publican,	Arthur E. Reimer of Boston, Social- ist Labor.	John Weaver Sher- man of Boston, Socialist,	John A. Thayer of Worcester, Dem- ocratic.				
Carlisle, . Chelmsford,		:	·			17	54 375	3	12	25 200				
Concord,						15	476	ā	4	212				
)racut.						6	237	8	5	211				
Junstable,	•	•	•	•		39	3 105	1 ,7	101	17				
Everett, Framingham,	•	•	٠	•	•	145 48	$\frac{2,107}{1,049}$	45 29	125 46	$\frac{1,080}{792}$				
Froton,	•	•	•	•	:	8	188	1	17	68	i			
Holliston, .	:	:	:	•	:	20	219	5	13	148				
lopkinton,			·		.	9	209	8	10	277				
Iudson, .						23	505	18	25	478				
exington.						7	437	4	25 7 2	118	1			
incoln,		•				6	.87		2	38				
ittleton,	٠	٠	•	•		$\frac{3}{203}$	119	$\frac{1}{145}$		$\frac{36}{5,962}$				
OWELL, . lalden, .	•	•	•	•	•	205 166	5,915 $2,972$	83	166 169	$\frac{5,362}{1,704}$				
larlboroug	:11	•	•	•	:	59	1,142	41	32	1,253				
laynard,	٠,	Ċ	Ċ	·	:	20	351	12	15	286				
debford,					.	62	1,822	29	51	871				
delrose,					.	62	1,631	28	34	506				
latick, .						58	771	24	92	948				
EWTON,	•	•			.	101	3,220	26	79	1,539				
orth Reading	ſ,	•	•	•		3	97 260	$\frac{1}{6}$	17	24 176				
epperell, leading, .	•	•	•	•	•	$\frac{10}{27}$	750	5	14	181				
herborn, .	:	•	•	•	: 1	4	115	2	14	31				
hirley, .		·		·	- :	i	121	3	2	58				
OMERVILLE,						187	5,495	73	232	2,743				
toncham,					.	52	678	24	18 3	338				
tow, .					.	2	93	1	3	27	1			
udbury, .			•	•		1	126	-	1	30				
'ewksbury, 'ownsend.	•	•	٠	•	.	8 12	158	1	3	47 54				
ownsena, 'yngsborougi		•	•	•	•	1	163 69	2	3	17				
Vakefield,	٠,	•	•	•	•	46	974	20	47	702				
VALTHAM,	:	:	:	:	:	54	2,388	38	66	1.597				
Vatertown,		Ċ	Ċ		- :	44	848	20	66 35	876				
Vayland, .					.	7	227	5	$\frac{9}{7}$	167				
Vestford,					.	9	201	4	7	89				
Veston,					.	10	201	-	-	47				
Vilmington,	•	•	•	•	.	4	135	10	3 7	25 280				
Vinchester, Voburn,	•	•	•	•		18 39	718 1,033	10 29	26	1,301				
	•	•	•	•	•									
Totals,	•		•		•	1,897	46,680	873	1,648	33,266	ļ,			
					C	ounty of	Nantuck	et.						
Santucket,						104	279	2	3	85				
					1						-			
							of Norfolk							
Avon, .	٠					į.	168	7 2	35	154				
Sellingham, Sraintree,		٠				1 20	82 cc1	20	4	46				
ramtree, Frookline,			•	•		30 41	$\frac{661}{2,350}$	19 18	7 <del>2</del>	303 851				
anton, .		•		•		41	336	19	31	343				
ohasset, .					:	7	303	4	i	127				
edham, .						24	655	23	72 34 3 4 47 2	486				
						7 12	46		.,	24				
over, . oxborough,							243	3	- 1	111	1			

Totals,

NUMBER OF VOTES RECEIVED BY EACH CANDIDATE FOR A STATE OFFICE AT THE ANNUAL STATE ELECTION, Nov. 6, 1906 - Continued.

							For	ATTORNEY-G	ENERAL.		
CITIES	AND	то	WNS	8.		Allen Coffin of Nan- tucket, Prohibi- tion.	Dana Malone of Greenfield, Re- publican.	Arthur E. Reimer of Boston, Social- ist Labor.	John Weaver Sher- man of Boston. Socialist.	John A. Thayer of Worcester, Dem- ocratic.	A 11 officers
Tranklin, . Iolbrook, . Iyde Park, Iedtheld, . Iedway, . Iillis, . Iliton, . Seedham, . Sorwood, . Painville, PUINCY, Andolph, Staron, . Stoughton, . Vellesley, Vestwood, Veymouth, Vrentham, Totals,						13 5 60 6 16 17 13 16 5 15 3 98 10 28 27 7 24 41 8	411 268 1,061 154 218 104 691 346 62 482 135 2,047 265 238 479 254 383 93 939 150	20 4 29 2 3 2 8 9 1 1 2 54 11 3 13 14 1 26 1	24 52 105 2 6 1 13 31 2 42 42 1 187 33 31 15 7 9 120 1	210 121 712 55 135 52 291 147 38 466 29 1,356 382 413 182 160 29 29 8,078	
		•	•								
		_					f Plymou			I	,
Mington. Dindgewater, BROCKTON, Barver, Duxbury, Bast Bridgewatelianter Halifax. Hanover, Hanson, Hingham, Hull, Kingston, Lakeville, Marthfield, Mattapoisett, Middleboroug Norwell, Pymputh, Plympton, Rochester, Rockland, Scituate, Warelam, West Bridgew Whitman, Totals,						37 12 220 6 5 11 - 9 7 30 8 10 4 4 10 5 5 5 2 3 3 4 5 11 10 10 10 10 10 10 10 10 10 10 10 10	401 481 3,424 46 152 222 44 215 110 499 105 184 109 134 127 481 102 99 711 49 74 534 177 183 143 143 199 744 534 143 144 149 153 144 149 149 149 149 159 169 174 174 174 174 174 174 174 174 174 174	12 6 152 4 1 3 3 4 5 1 2 2 - - - 8 8 - - - - - - - - - - - - -	94 16 1,379 2 8 39 - 25 41 9 3 4 - 3 2 2 16 - 8 8 75 1 - 232 1 9 26 25 1 1 26 26 27 27 27 28 28 28 28 28 28 28 28 28 28 28 28 28	242 169 2,673 25 26 128 8 40 15 214 44 45 12 203 34 10 389 10 389 11 340 39 168 61 365	
						County	of Suffoll	ζ.			
Boston, .						1,006	31,456	928	1,965 174	46,945 1,673	T
CHELSEA, . Revere, . Winthrop,	:	:	:	:	:	119 56 29	2,282 1,023 909	59 47 9	81 12	744 264	
											_

1.210

1,943

35,670

2,232

49,626

NUMBER OF VOTES RECEIVED BY EACH CANDIDATE FOR A STATE OFFICE AT THE ANNUAL STATE ELECTION, NOV. 6, 1906 — Continued.

### County of Worcester.

Ashburnham, 6 162 3 3 5 288 Athol, 22 660 7 36 297 Auburn, 6 128 - 1 122 Barre, 6 209 4 - 5 1 Barre, 6 209 4 - 5 1 Backstone, 19 229 12 10 5344 Boylston, 6 78 - 2 14 Boylston, 6 78 - 12 Boylston, 7 122 - 1 16 Backstone, 19 229 12 10 5344 Boylston, 6 78 - 2 14 Boylston, 6 78 - 2 14 Boylston, 6 78 - 12 Boylston, 7 122 - 1 12 Boylston, 7 122 - 1 14 Boylston, 7 122 - 1 14 Boylston, 8 172 1 - 114 Charlton, 6 140 - 4 28 635 Childon, 9 14 128 635 Boylston, 1 1 1 1 1 1 1 1 1 1 1 1 1 1 1 1 1 1 1					For	Attorney-G	ENERAL.		
Ashburnham, 6 162 3 - 587 Alhol, 22 660 7 36 297 Alhol, 16 128 - 1 122 Barre, 6 299 4 - 51 Barket, 19 229 12 10 334 Bolton, 6 7 122 - 1 16 Blackstone, 19 229 12 10 334 Bolton, 6 7 8 - 2 14 Bolton, 6 7 8 - 2 14 Bolton, 6 7 8 - 2 14 Bolton, 6 7 8 - 1 11 Bolton, 7 122 - 1 1 16 Blackstone, 19 229 12 10 334 Bolton, 6 7 8 - 2 14 Bolton, 6 7 8 - 2 14 Bolton, 7 122 1 1 1 1 1 1 1 1 1 1 1 1 1 1 1 1 1	CITIES AND	TOWN	s.	Allen Coffin of Nan- tucket, Prohibi- tion.	Dana Malone of Greenfield, Re- publican,	Arthur E. Reimer of Boston, Social- ist Labor.	John Weaver Sher- man of Boston, Socialist.		4.11 -4.11 -10
Westhorough, 9 398 2 13 195 Westminster, 9 146 - 2 27 Winchendon, 14 487 5 5 910	Athol, Athol, Auburn, Barre, Berlin, Blackstone, Bolton, Boylston, Brookiield, Barlton, Dana, Donglas, Dudley, FittelhBurg, Farfton, Iardwek, Iarvard, Iolden, Iopedale, Inubardston, Lamester, Lecicester, Lenenburg, Mendon, Milford, Millbury, North Brookiield, Northbridge, Dakham, Darden, Primeeton, Primeeton, Royalston, Rutland, Southbrough, Southbrough, Southbridge, Sturbridge, Sturbridge, Sturbridge, Sturbridge, Sturbridge, Sturton, Lyton, Lyton, Lybridge, Warren, Webster, West Boylston, West Brookfield,			622 6 6 7 19 6 1 8 6 2 1 7 7 7 4 5 17 5 1 8 4 4 8 3 4 2 5 5 11 1 6 4 24 1 8 2 1 3 2 3 5 8 4 19 6 3 5 12 7 8 6 6 6 4 4 1	660 128 209 122 278 168 172 140 864 156 206 157 2,053 307 108 884 1045 115 100 82 144 1192 449 447 115 888 104 115 888 104 115 115 888 104 115 115 115 115 115 115 115 115 115 11	12 	1 10 2 - 4 128 1 5 1 5 21 369 166 12 3 8 5 5 5 5 5 5 5 5 5 7 1 1 1 1 1 1 1 1 1 1	297 122 261 161 534 144 67 935 24 133 214 1,554 192 84 1,555 105 29 84 28 623 13 31 919 290 84 129 84 129 84 129 84 129 84 129 84 129 84 129 84 129 84 129 84 129 84 129 84 129 84 129 84 129 84 129 84 129 85 148 122 86 87 138 148 122 88 148 122 88 148 122 88 148 122 88 148 122 88 148 122 88 148 122 88 148 122 88 148 122 88 148 122 88 148 122 88 148 122 88 148 122 88 148 122 88 148 122 88 148 122 88 148 122 88 148 128 128 148 128 148 128 148 128 148 148 158 168 188 188 188 188 188 188 188 188 18	
	Westminster, . Winchendon, .			9 14	146 487	5	2 5	27 210	-

NUMBER OF VOTES RECEIVED BY EACH CANDIDATE FOR A STATE OFFICE AT THE ANNUAL STATE ELECTION, Nov. 6, 1906 — Continued.

Aggregate of Votes.

			FOR ATTORNEY-GENERAL,								
COUY	s.		Allen Coffin of Nan- tucket, Prohibi- tion.	Dana Malone of Greenfield, Re- publican.	Arthur E. Reimer. of Boston, Social- ist Labor.	John Weaver Sherman of Boston. Socialist.	John A. Thayer of Worcester, Democratic.	All others			
BARNSTABLE, .				166	2,512	20	44	604	-		
Berkshire, .				247	7,037	310	366	4,329	-		
Bristol,				1,195	14,875	646	680	9,900	-		
Dukes,				47	424	6	6	71	-		
Essex,			-	1,545	29,466	734	2,270	19,188	-		
FRANKLIN, .				110	4,070	44	143	1,434	1		
Hampden, .			٠	372	11,928	389	1,181	8,849	-		
HAMPSHIRE, .			٠	186	4,575	104	189	2,119	1		
MIDDLESEX, .				1,897	46,680	873	1,648	33,266	-		
NANTUCKET, .			. 7	104	279	2	3	85	-		
Norfolk, .				520	13,644	285	949	8,078	-		
Рьумости, .				597	9,343	300	2,177	5,419	-		
SUFFOLK,				1,210	35,670	1,043	2,232	49,626	-		
Worcester, .				968	24,444	516	1,319	18,522	3		
TOTALS, .			. 1	9,164	204,947	5,272	13,207	161,490	5		

Representative in the 60th Congress.

#### District No. 1.

CITIES AND TOWNS.	Benjamin Clow of Dalton, Socialist.	Frank J. Lawler of Greenfield, Dem- ocratic.	George P. Lawrence of North Adams, Republican.	All others.	CITIES AND TOWNS.	Benjamin Clow of Dalton, Socialist.	Frank J. Lawler of Greenfield, Dem- ocratic.	George P. Lawrence of North Adams, Republican.	All others.
Adams, Agawam, Alford, Ashfield, Becket, Becket, Bernardston, Blandford, Buckland, Charlemont, Cheshire, Chesterifeld, Clarksburg, Colrain, Conway, Convay, Constended, Egremont, Florida, Gill, Goshen, Granville, Granville, Grantle, Hancock, Hatfield, Hawley, Heath, Hinsdale, Holyoke,	136 5 	423 181 25 124 18 90 75 27 14 20 54 172 70 35 83 650 16 71 12 72 12 12 12 12 12 12 13 18	724 183 12 112 184 84 85 56 131 110 110 110 110 110 110 110 110 110	1	Middlefield, Monroe, Monterey, Peru, Pittseffeld, Plainfield, Richmond, Rowe, Russell, Sandisfield, Savoy, Sheffield, Shelburne, Southampton, Southwick, Stockbridge, Tolland, Tyringham, Washington, West Springfield, West Springfield, West Stockbridge, Westfield, Westhampton, Westhampton, Westhampton, Whately, Williamsburg, Williamsburg, Williamsburg,	1	3 6 9 9 4 4 22 4 2 4 2 4 2 4 2 4 2 4 2 4 2	26 15 49 17 18 1,805 51,805 60 44 44 46 56 167 200 79 91 186 10,922 200 186 196 196 196 196 196 196 196 19	
Lanesborough, Lee,	1 6 24 -	30 267 161 15	86 311 156 42	-	Windsor,	- - 1,012	9,528	$\frac{47}{63}$ $\frac{15,622}{1}$	1

#### District No. 2.

CITIES AND TOWNS.	Prederick II. Gillett of Sprincfield, Re- published, Re- Springfield, Dem- ocratic. George II. Wrem of Springfield, So- cialist.	general grant gran	Frederick II, Gillett of Springfield. Re- publican. Edward A. Hall of Springfield. Dem- ocratue. George H. Wrenm of Springfield. So- cialist.
Amherst,	$\begin{array}{c ccccccccccccccccccccccccccccccccccc$	- Belchertown, - Brimfield, - Brookfield,	140 55 9 - 68 18 3 - 180 104 4 -
-			

Representative in the 60th Congress - Continued.

#### District No. 2 - Concluded.

CITIES AND TOWNS.	Frederick H. Gillett of Springfield, Re- publican.	Edward A. Hall of Springfield, Dem- ocratic.	George H. Wrenn of Springfield, So- cialist.	All others.	CITIES AND TOWNS.	Frederick H. Gillett of Springfield, Re- publican.	Edward A. Hall of Springfield, Democratic.	George H. Wrenn of Springfield, So- cialist.	
Сиісорее,	1,003	888	297	_	Oakham,	48	19	_	
Dana	64	15		-	Orange,	717	183	53	
East Longmeadow, .	100	27	4		Palmer,	447	321	32	
Easthampton,	565	270	22	_	Pelham,	32	1	-	i
Entield	117	12	2	_	Petersham,	107	39	~	
Erving,	83	50	9	-	Phillipston,	46	6	-	
Granby,	7.4	16	2	-	Prescott	30	10		
Greenwich,	47	7		-	Royalston,	87	17	1	
Hadley,	154	29	2 2		Shutesbury,	32	3	_	1
Hampden,	58	17	2	-	South Hadley,	478	115	23	
Hardwick,	171	93	7	-	SPRINGFIELD,	5,476	3,207	758	
Holland,	17	3	-	-	Sunderland,	98	14	1	-
Leverett,	46	7	_	-	Wales,	70	24	2	
Longmeadow,	86	37	1	-	Ware,	440	380	106	
Ludlow,	192	88	6	-	Warren,	263	183	33	
Monson,	337	174	9	- 1	Warwick,	26	12	3	
Montague,	415	378	66	-	Wendell,	38	12	ĩ	
New Braintree,	45	17	-	-	West Brookfield,	104	63	8	
New Salem,	58	10	-	-	Wilbraham,	112	37	_	
North Brookfield,	230	126	4	-					_
NORTHAMPTON,	1,385	826	103	-	Totals,	15,873	8,412	1,622	
Northfield,	148	49	2	_	,	,	.,	-,	

#### District No. 3.

CITIES AND T	rown	s.	William I. McLough- lin of Worcester, Democratic.	Charles G. Washburn of Worcester, Re- publican.	Louis F. Weiss of Worcester, Socialist.	All others.	CITIES AND TOWNS.	William I. McLough- lin of Worcester, Democratic.	Charles G. Washburn of Worcester, Re- publican.	Lonis F. Weiss of Worcester, Socialist.	All others.
Anburn, .			109	155	4	_	Shrewsbury,	45	247	4	_
Charlton, .			61	163	3		Southbridge,	0.10	638	$2\hat{4}$	-
Douglas, .			113	235	4	-	Spencer,	440	566	22	-
Dudley, .			206	179	22	-	Sturbridge,	105	148	1	-
Grafton, .			172	352	15	-	Sutton,	92	185	9	
Holden, .			72	220	3	-	Uxbridge,	209	315	4	-
Leicester, .			282	282	5	-	Webster,	574	687	67	-
Millbury, .			262	380	13	-	West Boylston,	31	105		
Northbridge,			317	500	11	-	Westborough,	196	414	18	-
Oxford, .			118	213	12	- 1	WORCESTER,	6,119	9,555	416	-
Paxton, .			9	43	-	-	,				
Rutland, .			41	104	1	-	Totals,	10,415	15,686	658	

Representative in the 60th Congress — Continued.

### District No. 4.

CITIES AND	точ	WNS.		Timothy Richardson of Leoninster. Socialist.	Charles Q. Tirrell of Natick, Republican.	All others.	CITIES AND	TOWN	īs.		Timothy Richardson of Leoninster, Socialist.	Charles Q. Tirrell of Natick. Republican.	
Acton,				14	244	1	Littleton,				12	126	
Ashburnham, .				15	169	- 1	Lunenburg, .				8	106	
Ashby,				13	76	-	MARLBOROUGH,				498	1,674	1 -
shland,				39	207	- 1	Maynard,				173	424	
yer,				83	260	1	Natick,				444	1,304	
Bedford,				12	123	-	Northborough,				32	224	
Berlin,				9	133	- 1	Pepperell, .				76	303	-
Bolton,				8	90	- 1	Princeton, .				2	88	
Boxborough, .				- 6	31	- 1	Shirley,			٠	25	137	
Boylston,				-	73	-	Southborough,				25	189	
linton,				538	974	2	Sterling,				9	156	
oncord,				60	563	1	Stow,				6	106	
TTCHBURG,				1,210	2,386	4	Sudbury,			٠	9	147	
ramingham, 🕡				378	1,397	1	Templeton, .				33	288	ĺ
ardner,				208	1,161	3	Townsend, .				16	183	
iroton,				38	206	1	WALTHAM, .				547	2,837	
larvard,				14	108	-	Wayland, .				94	290	1
lubbardston, 🕡				10	112	1	Westford, .				26	226	1
ludson,			•	260	653	2	Westminster, .				11	161	1
ancaster, .				11	184	-	Weston,				13	224	П
eominster, .				409	1,305	-	Winchendon, .				62	532	1
exington, .				37	472	1	·						- -
incoln,				8	98	-	Totals, .				5,501	20,750	2

#### District No. 5.

CITIES AND TOWNS.	Am II. R	oscin or right of cratic. Fred F. Folsom of Lowell, Socialist.	All others.	CITIES AND TOWNS.	Butler Ames of Lowell, Republi- can.	Joseph J. Flynn of Lawrence, Demo- cratic.	Fred P. Folsom of Lowell, Socialist.	All others.
Andover, Billerica, Burlington, Carlisle, Chelmsford, Dracut, Dunstable, LAWRENE, LOWELL, Lynnfield,		377 24 144 3 16 - 83 - 201 3 221 - 16 - 5,436 233 5,530 116 17 4		Methuen, North Andover, North Reading, Reading, Tewksbury, Tyngsborough, Wilmington, Totals,	803 443 108 843 181 75 151	313 286 22 185 38 19 27 12,881	48 9 3 13 3 - 2 470	

# Representative in the 60th Congress - Continued.

#### District No. 6.

CITIES AND TOWNS.	Augustus P. Gardner of Hamilton, Republican. John F. Putnam of Danvers, Social.	George A. Schoffeld of Ipswich, Dem- ocratic.	CITIES AND TOWNS.	Augustus P. Gardner of Hamilton, Republican. John F. Putnam of Danvers, Socialist.	George A. Schofield of Ipswich, Dem- ocratic. All others.
Amesbury, BEVERLY, Boxford, Danvers, Essex, Georgetown, GLOTCESTER, GROVELAND, Hamilton, HAVERHILL, Ipswich, Manchester, Marblehead, Merrimac,	588 56 1,660 55 81 78 214 66 196 8 2,795 186 17 218 186 17 2,673 53 326 259 609 55 184 16	$\begin{array}{cccccccccccccccccccccccccccccccccccc$	Middleton, Newbury, Newbury, NewburyPort, Peabody, Rockport, Rowley, SaleM. Salsbury, Salbury, Swampscott, Topsfield, Wenham, West Newbury, Totals,	104 1 140 3 1,088 43 1,119 35 1,119 35 166 3 3,232 90 146 6 521 16 124 - 170 8 18,390 1,102	36   -81   -1,386   -1,108   -1,108   -1,108   -1,108   -1,108   -1,109   -

#### District No. 7.

CITIES AND TOWNS.	Bernard W. Gidney of Lynn, Social- ist. John A. O'Keefe of Lynn, De no- cratic. Ernest W. Roberts of Glebsea, Re- publican.	CITIES AND TOWNS.	Dernard W. Gidney of Lynn, Social- ist. John A. O'Keete of Lynn, Demo- crafte. Frnest W. Roberts of Chelsea, Re- publican. All others.
CHELSEA, EVERETT,	$ \begin{array}{c ccccccccccccccccccccccccccccccccccc$	Revere, Saugus,	93 500 1,367 - 47 191 712 - 24 324 795 - 63 617 1,211 - 1,172 9,816 21,752 1

#### District No. 8.

CITIES AND T	owns.	Frederick S. Deitrick of Cambridge, Demo-	Orton D. Field of Somerville, So- cialist.	Samuel W. McCall of Winchester, Republican.	All others.	CITIES AND	TOWNS	Frederick S. Deitrick of Cambridge, Demo-	Orton D. Field of Somerville, So- cialist.	Samuel W. McCall of Winchester, Republican.	All others.
Arlington, . Belmont, . CAMBRIDGE, MEDFORD, . SOMERVILLE,		407 148 6,709 784 2,431	18 8 209 53 266	927 437 6,075 2,094 6,112	- - 1	Winchester, WOBURN, . Totals, .		157 1,054 11,690	9 34 597	913 1,394 17,952	- - I

# Representative in the GOth Congress — Continued.

#### District No. 9.

CITIES AND TOWNS.	George W. Galvin of Boston, Social- ist.	John A. Keliher of Boston, Demo- cratic.	Edward C. Webb of Boston, Republi- can.	All others.	George W. Galvin of Boston, Refilier of Boston, Cartic.  Edward C. Webb of Edward C.	All others.
Boston, — Wards 1, 2, 3, 4, 5, 6, 7, 8, 9, 12 (Prec. 6 and 7),	1,210	15,693	5,368	1	Winthrop, 32 304 888 Totals, 1,242 15,997 6,256	1

#### District No. 10.

CITIES AND TOWNS.	Edward B. Callender of Boston, Republican.	Joseph F. O'Con- nell of Boston, Democratic.	Ira E. Worcester of Boston, Socialist.	All others.	CITIES AND TOWNS.	Edward B. Callender of Boston, Republican.	Joseph F. O'Con- nell of Boston, Democratic. Ira E. Worcester of Boston, Socialist.	All others.
BOSTON, — Wards 13, 14, 15, 16, 17,					Quincy,	2,230	1,455 222	-
20, 24,	11,708 683	17,211 313	699 27	1	Totals,	14,621	18,979 948	2

#### District No. 11.

CITIES AND TOWNS.	George G. Cutting of Boston, Social- ist.	Daniel W. Lane of Boston, Republi- can,	Andrew J. Peters of Boston, Demo- eratic.	All others.
BOSTON, Wards 10, 11, 12 (Prec. 1, 2, 3, 4, 5), 18, 19, 21, 22, 23, 25,	785	14,670	18,099	-
Totals,	785	14,670	18,099	-

Representative in the 60th Congress - Continued.

#### District No. 12.

CITIES AND TOWNS.	Calvin C. Jordan of Weymouth, So- cialist.	David W. Murray of Hyde Park, Democratic.	John W. Weeks of Newton, Repub- lican.	All others.	CITIES AND TOWNS.	Calvin C. Jordan of Weymouth, So- cialist.	David W. Murray of Hyde Park, Democratic.	John W. Weeks of Newton, Repub- lican.	All others.
Avon, Bellingham, Blackstone, Braintree, Brookline, Canton, Dedham, Dover, Foxborough, Franklin, Hollbrook, Holliston, Hopkinton, Hyde Park, Medtield, Medway, Mendon, Milford, Millis,	44 5 17 86 37 10 62 - 10 27 9 16 8 14 112 2 8 5 65 2	156 42 513 252 764 324 500 19 94 214 122 146 44 252 828 118 26 897 49	175 92 267 721 2,497 350 709 59 261 433 280 240 413 247 1,106 87 757 757	- - - - - - - - - - - - - - - - - - -	Needham, Newton, Newton, Norfolk, Norfolk, North Attleborough, Norwood, Plainville, Randolph, Sharon, Sherborn, Stoughton, Upton, Walpole, Watertown, Welesley, Westwood, Weymouth, Wrentham,	36 111 3 22 62 4 42 11 13 59 9 40 51 18 13 214 2	141 1,356 27 379 444 24 379 74 26 410 65 175 834 130 26 669 26	356 3,536 73 737 497 139 293 274 1258 295 947 428 101 990 157	

#### District No. 13.

CITIES AND	то	WNS.		William S. Greene of Fall River, Re- publican.	Francis M. Kennedy of New Bedford, Democratic.	All others.	CITIES AND	том	'NS.	William S. Greene of Fall River, Re- publican.	Francis M. Kennedy of New Bedford, Democratic.	All others.
Acushnet, .				125	12	-	Mattapoisett, .			133	19	
Berkley,		·	· ·	85	4	_	Nantucket, .			416	99	-
Chilmark				30	6	_	NEW BEDFORD,			4,359	2,768	3
Cottage City, .				100	15	-	Rehoboth,			87	10	-
Dartmouth, .				170	25	-	Rochester,			69	12	-
Dighton,				138	20	-	Seekonk,			85	21	-
Edgartown, .				128	12	-	Somerset, .			192	38	-
Fairhaven.				396	119		Swansea,			176	32	-
FALL RIVER, .				6,924	3,296	-	Tisbury,			131	25.	-
Freetown, .				120	13	-	Westport, .			139	24	-
Gay Head, .				27	-	-	West Tisbury,			63	7	-
Gosnold,				13	-	-						
Marion,				130	26	_	Totals, .			14,236	6,603	3

# NUMBER OF VOTES RECEIVED BY EACH CANDIDATE FOR A STATE OFFICE AT THE ANNUAL STATE ELECTION, Nov. 6, 1906 — Continued.

Representative in the 60th Congress — Concluded.

#### District No. 14.

CITIES AND TOWNS.	Thomas F. Loorem of Taunton, Dem- ocratic.	William C. Lovering of Taunton, Republican.	Daniel A. White of Brockton, Social- ist.	All others.	CITIES AND TOWNS.	Thomas F. Loorem of Taunton, Dem- ocratic.	William C. Lovering of Taunton, Republican.	Daniel A. White of Brockton, Social- ist.	All others
Abington,	175	421	179	_	Mansfield,	148	453	25	_
Attleborough,	367	1,303	71	-	Marshfield,	17	148	5	٠.
Barnstable,	132	532	16	-	Mashpee,	-	52	-	-
Bourne,	33	184	9	-	Middleborough,		523	52	-
Brewster,	13	90	-	-	Norton,		170	5	~
Bridgewater,	168	433	40	-	Norwell,		103	4	-
Brockton,	1,896	3,568	2,462	-	Orleans,		100	1	
Carver,	18	52	6	-	Pembroke,		104	12	-
Chatham,	23	154	-	-	Plymouth,		803	125	~
Cohasset,	112	326	8	- 1	Plympton,		50	1	-
Dennis,	21	224	6	-	Provincetown,		259	4	-
Daxbury,	22	164	12	-	Raynham,		118	3	-
East Bridgewater,	97	229	70	-	Rockland,		590	401	1-
Eastham,	3	44		-	Sandwich,	6.4	131	20	-
Easton, · · ·	259	369 375	52 4	-	Scituate,		190 2,958	3	
Falmouth,	60	46			TAUNTON,	1 10	2,868	200	1
Halifax,	4	226	40	_	Truro,	1	216	27	-
Hanover,	$\frac{34}{12}$	117	54	1	Warenam,	20	114		1
Hanson,	47	206	5	1	TIT t. D	1.1	154	39	17
Harwich,	208	501	17	1	TTT la i A con a const	370	564	309	
Hingham, Hull,	40	119	14	_	Various and h	4-	201	1 308	_
171	61	190	4	1 -	rarmouth,	41	201	1	
Lakeville,	10	19	2	_	Totals,	6,815	18,002	4,301	

NUMBER OF VOTES RECEIVED BY EACH CANDIDATE FOR A STATE OFFICE AT THE ANNUAL STATE ELECTION, NOV. 6, 1906 — Continued.

			000	NO	ILLORS.				_
First Council District.	Charles E. Lowell of Brockton, So- cialist.	Thomas J. Meaney of New Bedford, Democratic.	David Gurney Pratt of Middlebor- ough, Republican.	All others.	First Council Dis- trict—Con.	Charles E. Lowell of Brockton, So- cialist.	Thomas J. Meaney of New Bedford, Democratic.	David Gurney Pratt of Middlebor- ough, Republican.	All others.
Abington, Aeushnet, Barnstable, Bourne, Brewster, Brewster, BROCKTON, Carver, Chatham, Chilmark, Cottage City, Dartmouth, Dennis, Duxbury, East Bridgewater, Edgartown, Fairhaven, Fall River, Falmouth, Freetown, Gay Head, Gosnold, Halifax, Hanover, Hanson, Harwich, Hingham, Hull,	143 2 19 8 - 31 1,970 5 5 1 1 5 7 - 2 14 57 - 2 13 33 37 2 10 1 - - - - - - - - - - - - - - - - -	179 14 121 29 13 149 2,117 21 8 23 26 24 10 104 3,930 49 13 4 30 15 48 187	427 117 483 86 443 3,627 511 142 25 89 155 214 153 238 40 112 368 5,166 115 28 42 45 416 1087 509	1	Lakeville, Marion, Marshfield, Mashpee, Mattapoisett, Middleborough, Nantucket, New Bedford, Orleans, Pembroke, Plymouth, Plympton, Provincetown, Rockester, Rockland, Sandwich, Scituate, Somerset, Swansea, Tisbury, Truro, Warcham, Welffleet, West Bridgewater, West Prisbury, Westport, Whitman, Yarmouth,	5 3 - 2	10 20 12 11 17 163 92 2,712 20 18 16 297 86 11 289 37 89 42 27 16 13 137 16 48 7 225 44	46 124 133 51 130 387 3,852 107 90 51 124 148 553 121 148 172 148 172 149 128 172 196 149 159 196	1
Kingston,	6	49	195	-	Totals,	4,034	11,993	23,853	$\overline{2}$

Second Council District.	Albion F. Bennis of Brookline, Re- publican.	Edward F. Brault of Quincy, Socialist.	Richard P. Cough- lin of Taunton. Democratic.	All others.	Second Council Dis- trict - Con.	Albion F. Bemis of Brookline, Re- publican.	Edward F. Brault of Quincy, So- cialist.	Richard P. Cough- lin of Taunton, Democratic.	All others.
Attleborough,	1,240	68	369	-	Needham,	370	33	116	_
Avon,	164	40	152	-	Norfolk,	75	3	24	_
Bellingham,	87	4	41	-	North Attleborough, .	680	28	377	-
Berkley,	79	-	6	-	Norton,	160	2	26	-
Boston,		`			Norwood,	495	55	423	-
Wards 20, 21, 23, 24,	11,725	547	8,714	1	Plainville,	139	3	22	-
Braintree,	715	74	243	-	Quincy,	2,206	292	1,176	-
Brookline,	2,515	34	679	-	Randolph,	286	33	371	
Canton,	344	3	329	-	Raynham,	104	2	17	-
Dedham,	739	57	411	-	Rehoboth,	83	2	11	-
Dighton,	130	-	21	-	Seekonk,	85		21	-
Dover,	56	1	20	-	Sharon,	266	10	72	-
Easton,	359	28	260	-	Stoughton,	506	64	398	~
Foxborough,	226	17	109	-	TAUNTON,	2,345	144	1,605	-
Franklin,	432	29	202	-	Walpole,	267	63	149	-
Holbrook,	264	57	112	-	Wellesley,	399	16	135	-
Hyde Park,	1,171	122	606	-	Westwood,	99	11	28	-
Mansfield,	422	20	149	-	Weymouth,	992	142	671	-
Medfield,	165	3	42	- 1	Wrentham,	146	4	27	-
Medway,	234	6	123	-					
Millis,	114	2	46	- 1	Totals,	31,589	2,044	18,546	2
Milton,	705	25	243	1					

Third Council District.	Edward P. Barry of Boston, Demo- cratic.	Moses J. Konikow of Boston, So- cialist.	Robert Silverman of Boston, Republi- can.	All others.	Third Council Dis- trict — Con.	Edward P. Barry of Boston, Demo- cratic.	Moses J. Konikow of Boston, So- cialist.	Robert Silverman of Boston, Republi- can.	All others.
Boston, — Wards 2, 3, 4, 5, 6, 7, 8, 9, 12, 13, 14, 15, 16, 17, 18, 19, 22,	32,955	1,694	11,511	1	CAMBRIDGE, — Wards, 1, 2, 3, 4, . Totals,	. 2,817 . 35,772	122	669 12,180	- 1

Fourth Council District.	Alfred E. Cox of Malden, Republi- can.	Timothy J. Reagan of Cambridge, So- cialist.	All others.	Fourth Co	_	Dis-		Alfred E. Cox of Malden, Republi- can.	Timothy J. Reagan of Cambridge, So- cialist.	All others.
BOSTON, — Wards I, 10, 11, 25,	9,390 5,312 2,723 2,509 3,734	1,873 1,457 753 387 766	4 2 - 1	MELROSE, Revere, . SOMERVILLE, Winthrop, Totals,	:		:	1,842 1,281 6,142 1,026 33,959	157 323 1,070 93 6,879	- 1 - 8

Amesbury, 824 356 72 - Methuen, 798 168 Andover, 652 269 24 - Middleton, 92 27 BEVERLA, 1,555 446 98 - Nahant, 120 64 Boxford, 92 15 3 - Newbury, 176 25 Danvers, 873 346 76 - Newbury, 176 25 Danvers, 873 346 76 - Newbury, 1317 689 Essex, 209 59 12 - North Andover, 437 248 Georgetown, 231 110 22 - Penbody, 986 925 GEOTECKER, 2,148 661 129 - Rockport, 399 111 Groveland, 178 115 20 - Rockport, 399 111 Groveland, 198 34 3 - SALEM, 3,103 1872 HAMILTON, 3,005 1,255 634 - Salisbury, 163 52 LAWIENCE, 3,660 4,542 362 - Topsfield, 116 21 LAWIENCE, 3,660 4,542 362 - Topsfield, 116 21 Werds 1, 2, 3, 4, 5, 7, 5, 189 2,608 355 - West Newbury, 179 47	Harry G. Wright of Salem, Socialist.			Frank H. Hills of Salem, Demo- cratic.	Lewis H. Bartlett of Lynn, Repub- lican.	Fifth Council I trict Con.	All others.	Harry G. Wright of Salem. Socialist.	Frank H. Hills of Salem. Demo- cratic.	Lewis H. Bartlett of Lynn, Repub- lican.			Fifth (
Andover,   652   269   24   Middleton,   92   27     Beverll,   1,555   446   98   Nahant,   120   64     Boxford,   92   15   3   Newbury,   176   25     Danvers,   873   346   76   Newbury,   176   25     Danvers,   209   59   12   North Audover,   437   689     Essex,   209   59   12   Rockport,   437   218     Georgetown,   231   110   22   Peabody,   986   925     Gloucester,   2,148   661   129   Rockport,   399   116     Groveland,   178   115   20   Rowley,   187   64     Hamilton,   198   34   3   Salem,   3,03   1872     Haverill,   3,005   1,255   694   Salisbury,   163   52     Ipswich,   446   159   16   Swampscott,   581   171     Lawers,   3,660   4,542   362   Wenham,   122   23	7.5	7.5	7.5	168	798	 Methuen	_	72	356	824			iesbury.
Boxford,   92   15   3     Newbury,   176   25	5	5	5	27	92		-						
Box ford,         92         15         3         -         Newbury,         176         25           Danvers,         873         346         76         -         Newbury,         1,317         689           Essex,         209         59         12         North Andover,         437         218           Georgetown,         231         110         22         Peabody,         986         925           Groveland,         178         115         20         Rockport,         399         111           Groveland,         198         34         3         Rockport,         187         64           Hamilton,         198         34         3         Salem,         3,03         1,872           Ipswich,         446         159         16         Swampscott,         581         71           Lyss,-         1         452         362         Topsfield,         116         21           Wenham         122         23         Wenham         122         23	-			64	120		-	98	446				
Essex   209   59   12   North Audover   437   218     Georgetown   231   110   22   Penbody   986   925     Glouterster   2,448   661   429   Rockport   339   111     Groveland   178   115   20   Rockport   187   64     Hamilton   198   34   3   SALEM   3,003   187     Haverilli,   3,005   1,255   694   Sallsbury   163   52     Ipswich   446   159   16   Swampscott   581   171     Lawrence   3,060   4,542   362   Topsfield   116   21     Lyn   4   16   16   Wenham   122   23	3	3	3	25	176		- 1	3	15				
Essex,         209         59         12         North Audover,         437         218           Georgetown,         231         110         22         - Peabody,         986         925           GLOUCESTER,         2,488         661         129         - Rockport,         399         111           Groveland,         178         115         20         - Rowley,         187         64           Hamilton,         198         34         3         - SALEM,         3,03         1,872           HAVERHILD,         3,005         1,255         694         - Sallsbury,         163         52           Ipswich,         446         159         16         - Swampscott,         581         171           LYSS,         106         4,542         362         - Topsfield,         116         21           Wenham,         122         23	108					 NEWBURYPORT, .	- 1		346	873			
Georgetown,         23I         110         22   -         Penbody,         986         925           GLOUCESTER,         2,148         661         129 -         Rockport,         309         111           Groveland,         178         115         20 -         Rowley,         187         64           Hamilton,         198         34         3 -         SALEM,         3,03         1872           HAVERRIHLD,         3,005         1,255         694         -         Sallsbury,         163         52           Ipswich,         446         159         16         -         Swampscott,         581         171           LYNN,         3,660         4,542         362         -         Topsfield,         116         21           LYNN,         46         1,000	15				437	 North Andover, .			59	209			
Groveland,	69				986	Peabody,	- 1	22	110	231		n,	
Hamilton   198   34   3	58					 Rockport,	-	129	661	2,148		еk,	OÚCEST
HAVERHILL,   3,005   1,255   694     Salisbury,   163   52   198wich,   446   159   16     8wampscott,   581   171   LAWRENCE,   3,660   4,542   362     Topsfield,   116   21   178   1	7	4   1			187	 Rowley,			115	178			oveland,
Ipswich,	321					 SALEM,	-	3	34	198			milton,
Lawrence, 3,660 4,542 362 - Topsfield, 116 21 Lynn, Wenham, 122 23	9					 Salisbury,	-	694	1,255	3,005		ł.,	VERHIL
Lyss, -   Wenham,   122   23	20	20	20			 Swampscott, .	-		159	446			swich,
	~						-	362	4,542	3,660		٠,	WRENCI
Wards 1, 2, 3, 4, 5, 7,   5, 189   2,608     355   -     West Newbury,   179   47	2					 Wenham,				1			ANN, -
	15	15	15	47	179	 West Newbury,	-	355	2,608	5, 189	5, 7,	3, 4,	
Manchester,				·			- 1	4		274			
Marblehead, 848   589   81   -   Totals,	2,702	,702	2,702	16,197	29,369	 Totals, .	-						
Merrimae, 211   67   24   -							-	24	67	211			rrimae,

Sixth Council District.	l	John C. Call of Newton, Socialist.	Edward Gallagher of Lowell. Democratic.	Seward W. Jones of Newton, Republican.	All others.	Sixth Council District - Con.	John C. Call of Newton. Socialist.	Edward Gallagher of Lowell, Demo- cratic.	Seward W. Jones of Newton. Repub- lican.	A 11 of 1.0m
Acton,		1	51	234	-	Maynard,	27	259	369	-
Arlington,		24	375	885	-	Medford,	74	681	1,923	-
Ashby,	•	6	17	72	-	Natick,	127	869	831	-
Ashland,	•	10 11	69 141	$\frac{177}{232}$	-	Newton, North Reading,	125	1,284	3,425	j -
Ayer, Bedford,	•	11	25	117	Ξ.	10	2 25	$\frac{19}{142}$	100 269	-
Belmont,	•	6	151	412	_	Dan Simon	25 21	157	770	-
Sillerica	:	6	146	328.	- 1	Mark and a	66	136	619	
oxborough, .	:	ĭ	14	30	_	Sherborn,	3	21	114	
Burlington,	·	î	21	68	-	Shirley,	6	45	126	
Carlisle,		1 -	25	57	- 1	Stoneham,	31	289	726	١.
helmsford, .		13	182	394	-	Stow,	3	18	98	١,
Concord,		8	192	491	-	Sudbury,	2	24	133	-
Pracut,		9	223	237	- 1	Tewksbury,	6	39	164	į.
unstable,			13	39	- 1	Townsend,	4	42	166	1 -
ramingham, .		70	691	1,109	- 1	Tyngsborough,	-	19	67	1.
roton,		23	55	194	-	Wakefield,	74	572	1,053	
Iolliston,	•	15	131	236	-	WALTHAM,	109	1,331	2,465	
opkinton,	•	9	247	229	- i	Watertown,	54	795	919	
ludson,	•	53	399	553	-	Wayland,	16	147	230	
exington,	•	8	96	459	-	Westford,	8	88	206	
incoln,	•	2	35	. 88	-	Weston,	2	31	209	
ittleton,	٠	354	27	119	-	Wilmington,	-	22	145	
OWELL,	٠	254	6,144	5,904	-	Winchester,	21	235	750	
LYNN,— Vard 6,		152	1,132	1.050		Woburn,	48	1,258	1,070	
vnnfield,	•	102	$\frac{1,152}{12}$	1,052 95	-	Totals,	1 (199	20.095	21 000	-
larlborough,	:	88	1,098	1,233	_	Totals,	1,633	20,235	31,986	

Seventh Council District.	Robert Lawrance of Clinton, Socialist.	Calvin D. Paige of Southbridge, Re- publican.	Charles T. Pratt of Worcester, Democratic.	All others.	Seventh Council District - Con.	Robert Lawrance of Clinton, Social- ist.	Calvin D. Paige of Southbridge, Re- publican.	Charles T. Pratt of Worcester, Democratic.	All others.
Ashburnham,	1	157	52	Ī -	Ludlow	3	176	93	_
Athol	41	653	255	- 1	Lunenburg,	6	101	8	
Auburn,	î	142	106	_	Mendon,	5	84	24	_
Barre,	3	214	42	-	Milford,	64	711	860	_
Berlin,	4	128	11	- 1	Millbury,	7	356	244	-
Blackstone,	16	248	509	-	Monson,	10	315	170	-
Bolton,	3	81	11	-	New Braintree,	-	42	17	-
Boylston,	-	71	6	-	North Brookfield,	6	217	122	-
Brimfield,	3	66	19	-	Northborough,	13	210	58	-
Brookfield,	1	184	92	-	Northbridge,	10	497	294	-
Charlton,		164	52	-	Qakham,		47	10	
Clinton,	241	868 59	813 17	-	Oxford,	11	219	104	-
Dana,	6	225	114	-	Palmer,	29	407 41	319 11	-
Dudler	21	172	193	_	13 - 4 1	_	93	44	_
Fitchburg,	1 -07	2,113	1,316	_	Phillipston	_	45	6	-
Gardner,	42	1,007	447	-	Princeton,	1	86	5	
Grafton,	1 77	343	151	_	Royalston,	î	85	15	_
Hampden,	1 6	46	20	_	Rutland,	î	99	43	-
Hardwick,		163	92		Shrewsbury,	4	228	56	-
Harvard,	4	103	27	-	Southborough,	5	166	66	
Holden,	4	221	56	-	Southbridge,	26	854	630	
Holland,		17	3	-	Spencer,	19	559	393	-
Hopedale,	- 8	395	38		Sterling,	2	152	14	-
Hubbardston,	3	106	23	-	Sturbridge,	1	156	94	-
Lancaster,	4	176	34	-	Sutton,	2	177	94	-
Leicester,	8	264	264	-	Templeton,	7	263	110	-
Leominster,	145	1,193	432	-	Upton,	8	240	70	-
									=

Seventh Cour District - Co		Robert Lawrance of Clinton, Socialist.	Calvin D. Paige of Southbridge, Republican.	Charles T. Pratt of Worcester, Democratic.	All others.	Seventh Coun District - Co		Robert Lawrance of Clinton, Social- ist.	Calvin D. Paige of Southbridge, Re- publican.	Charles T. Pratt of Worcester, Democratic.	All others.
Uxbridge, Wales, Warren, Webster, West Boylston, West Brookfield, Westborough,		4 2 30 85 - 10 19	307 69 253 576 103 98 411	195 24 171 573 29 61 165		Westminster, Wilbraham, Winchendon, Worcester, Totals,		6 1 11 414 1,907	150 105 475 8,809 27,561	21 37 159 5,905 16,509	-
	Edward A. Buckland of Holyoke, Socialist.	0	Hugh McLean of Holyoke, Demo- cratic.	Franklin W. Russell of Pittsfield, Republican.	_	Eighth Council Dis- trict Con.	Edward A. Buck- land of Holyoke, Socialist.	Oliver W. Cobb of Easthampton, Prohibition.	Hugh McLean of Holyoke, Demo- cratic.	Franklin W. Russell of Pittsfield, Republican.	All others.
Adams, Agawam, Alford, Amherst, Ashfield, Becket, Becket, Belchertown, Bernardston, Blandford, Charlemont, Cheshire, Chester, Chesterield, Cincoper, Conway, Cummington, Dalton, Deerfield, E. Longmeadow, Easthampton, Egremont, Egremont, Goshen, Granby, Granville, Granby, Granville, Greenfield, Greenfield, Hadley, Hancock, Hatfield, Hadley, Hancock, Hatfield, Hawley, Henth, Hinsdale, Hoolyoke, Huntington, Lanesborough, Lee, Leony, Leverett, Leveden, Longmeadow, Middlefield,	140 77 7 3 3 3 5 5 2 2 6 6 3 3 1 1 1 2 8 3 3 7 5 5 5 5 6 1 1 1 7 7 1 1 1 1 7 1 1 1 1 7 1	21	389 132 25 117 100 244 52 166 188 166 71 133 146 151 171 1229 366 37 47 110 27 14 27 14 27 14 27 14 388 57 67 27 11 46 35 152 152 152 153 153 153 153 153 153 153 154 155 155 155 155 155 155 155 155 155	650 1650 1650 1650 1650 1650 1650 1650 1	1	Monroe, Montague, Montague, Montague, Montague, Montague, Montague, Montgomery, Mt. Washington, New Mashford, New Mashford, New Marlb'r'ugh, New Salem, Northalland, Northfield, Orange, Otis, Pelham, Peru, PITTSFIELD, Plainifeld, Prescott, Richmond, Rowe, Russell, Sandisfield, Savoy, Sheffield, Shebburie, Shutesbury, South Hadley, South Hadley, Southampton, Southwick, Springfield, Stockbridge, Sunderland, Tolland, Tyringham, Ware, Warwick, Washington, Wendell, West Springfield, W. Stockbridge, Westfield, Westhampton, Williamstown, Williamstown, Williamstown, Windsor, Worthington, Worthington, Worthington,	1 65	-11 2 2 5 5 30 109 109 109 109 109 1109 1109 1109 1	6 359 11 3 3 2 4 4 34 4 34 9 7 9 8 9 10 1 1 4 1,092 1 3 9 19 9 19 19 19 19 19 19 19 19 19 19 19	14 385 49 15 16 17 16 17 16 17 19 11 18 28 29 28 20 29 42 29 42 40 48 48 48 49 49 40 40 40 40 40 40 40 40 40 40 40 40 40	2

NUMBER OF VOTES RECEIVED BY EACH CANDIDATE FOR A STATE OFFICE AT THE ANNUAL STATE ELECTION, Nov. 6, 1906 - Continued.

Berkshire District.		Thomas F. Cassidy of Adams, Demo- cratic.	Otto Henckler of Pittsfield, Social- ist.	William H. Wood- head of North Adams, Republi- can.	All others.	Berkshire Dis- trict Con.	Thomas F. Cassidy of Adams, Democratic.	Otto Henckler of Pittsfield, Socialist.	William H. Wood- head of North Adams, Republi- can.	
Adams,		1,021	91	276 77	-	NORTH ADAMS,	1,426	47	1,281	
Cheshire,	:	$\frac{132}{37}$	1 ~	65	_	Peru,	23 1,549	146	1,602	
Dalton		242	30	246	_	Savov,	25	-	49	١.
Florida.		7	_	39	_	Williamstown,	290	8	315	
Hancock,		23		44	_	Windsor,	27	-	39	١.
Unsdale,		80	4	86	-					-
anesborough,		43	1	72	-	Totals,	4,932	328	4,223	
New Ashford, .	٠	7	-	13	-		,			

Berkshire, Hampshire and Hampden Dis- trict.	Dwight E. Clary of Williamsburg, Prohibition.	William H. Feiker of Northampton, Republican.	Maurice J. Roach of Lenox, Demo- cratic.	All others.	Berkshire, Hampshire and Hampden District – Con.	Dwight E. Clary of Williamsburg, Prohibition.	William H. Feiker of Northampton. Republican.	Manrice J. Roach of Lenox, Demo- cratic.	All others.
Agawam,	8	166	124	_	Mount Washington, .	_	13	2	_
Alford,	_	13	24	_	New Marlborough, .	3	65	38	-
Becket,	4	80	29	_	NORTHAMPTON,	114	717	493	-
Blandford,	1	52	15	_	Otis,	_	48	11	-
Chester,	5	96	32	-	Plainfield,	3	52	2	
Chesterfield,	10	66	8	-	Richmond,	3	40	13	-
Cummington,	23	81	12	. –	Russell,	2	43	18	-
East Longmeadow, .	9	97	22	-	Sandisfield,	3	44	33	-
Easthampton,	39	548	250	- 1	Sheffield,	4	159	98	-
Egremont,	-	84	37	-	Southampton,	12	70	9	-
Goshen,	11	33	1	-	Southwick,	4	83	37	-
Granville,	5	54	23		Stockbridge,	. 9	172	100	-
Great Barrington,	29	503	406		Tolland,	-	10	6	-
Hattield,	4	106	67		Tyringham,	1	43	23	-
Huntington,	. 5	96	49	-	Washington,	1	23	19	-
Lee,	12	291	273	-	West Stockbridge, .	3	80	83	-
Lenox,	6	116	218	-	Westhampton,	10	37	7	-
Longmeadow,	4	78	36	. –	Williamsburg,	43	144	118	-
Middlefield,	1	22	5	-	Worthington,	5	57	8	-
Monterey,	_	46	13	-	m				
Montgomery,	2	15	3	-	Totals,	398	4,543	2,765	-

First Bristol District.	Lincoln S. Drake of Easton, Demo- cratic.	of Att Republ	All others.	First B			is-		Liucolu S. Drake of Easton, Demo- cratic.	Thomas W. Williams of Attleborough, Republican.	Ail others.
Attleborough, Berkley,	327 5 17 347 173 331 24	8I 137 327 458	-	Raynham, Rehoboth, Seekonk, TAUNTON, Totals,	:	:	:	:	21 12 21 1,146 2,424	114 81 85 3,028 6,695	-

426

206 4,539 4,560

Number of Votes received by Each Candidate for a State Office at the Annual State Election, Nov. 6, 1906 — Continued.

				NΑ	on, Nov. 6, 1906 - TORS.				
Second Bristol District.	William A. Carman of Fall River, Democratic.	Charles A. Chace of Swansea, Prohi- bition.	Frank M. Chace of Fall River, Re- publican.	All others.	Second Bristol District —Con.	William A. Carman of Fall River, Democratic.	Charles A. Chace of Swansea, Prohi- bition.	Frank M. Chace of Fall River, Re- publican.	
FALL RIVER, Somerset,	4,365 49	681 33	5,430 146	-	Swansea,	42	24	138	-
					Totals,	4,456	738	5,714	_
Third Bristol Dis	trict.	William J. Bullock of New Bedford, Republican.	Harry Morgan of New Bedford, Democratic.	All others.	Third Bristol Di trict - Con.	is-	William J. Bullock, of New Bedford, Republican.	Harry Morgan of New Bedford, Democratic.	
Acushnet, Dartmouth, Fairhaven, Freetown,	: :	119 163 391 119	9 23 107 12	-	NEW BEDFORD,	: :	5,223 142 6,157	1,912 19 2,082	-
Cape District.	Clarkson P. Bearse of Harwich, Democratic.	Eben S. S. Keith of Bourne, Repub- lican.	Milton R. Kerr of Sandwich, So- cialist.	All others.	Cape District	Clarkson P. Bearse of Harwich, Democratic.	Eben S. S. Keith of Bourne, Repub- lican.	Milton R. Kerr of Sandwich, So- cialist.	
Barnstable, Bourne, Brewster, Chatham, Chilmark, Cottage City, Dennis, Eastham, Edgartown, Falmouth Gosnold, Gosnold, Harwich,	109 32 13 27 12 19 26 4 16 50	561 199 94 149 23 90 221 45 114 368 28 12	19 5 1 - - 2 1 6		Mashpee, Nantucket, Orleans, Provincetown, Sandwich, Tisbury, Truro, Wellfleet, West Tisbury, Yarmouth, Totals,	104 20 62 28 21 14 19 10 45	51 352 98 250 134 131 75 100 62 202	97	

Swampscott,

Totals,

106 100

NUMBER OF VOTES RECEIVED BY EACH CANDIDATE FOR A STATE OFFICE AT THE ANNUAL STATE ELECTION, Nov. 6, 1906 - Continued.

SENATORS.													
Second Essex Dis	trict.	William D. Chapple of Salem, Repub- lican.	Albert Walkley of Marblehead, Democratic.	All others.	Second Essex D trict - Con.	is-	William D. Chapple of Salem, Repub- lican.	Albert Walkley of Marblehead. Denocratic.	All others.				
BEVERLY, Danvers,	: :	1,573 904 755	558 371 870	-	SALEM, Totals,		3,650 6,882	1,983 3,782	=				
Third Essex Dist	rict.	James A. Cogswell of Rockport, Democratic.	James F. Shaw of Manchester, Republican.	All others.	Third Essex Dist — Con.	rict	James A. Cogswell of Rockport, Democratic.	James F. Shaw of Manchester, Republican.	All others.				
Essex, GLOUCESTER, Hamilton, Ipswich, Manchester, Newbury, NEWBURYPORT, Rockport,		100 964 47 242 126 48 997 339	197 2,450 182 436 205 152 1,304 319	1	Rowley,		83 103 28 33 94 3,204	186 152 119 120 125 6,037	1				
Fourth Essex District.	Frank E. Hale of Merrimac, Socialist.	Harry P. Morse of Haverhill, Re- publican.	David F. Roche of Haverhill, Demo- cratic.	All others.	Fourth Essex District - Con.	Frank E. Hale of Merrimac, Socialist.	Harry P. Morse of Haverhill, Re- publican.	David F. Roche of Haverhill, Demo- cratic.	All others.				
Amesbury, Boxford,	93 22 23 695	842 91 239 190 3,156	389 14 107 122 1,323		Merrimac, Middleton, Peabody,	39 6 57 937	$ \begin{array}{r} 211 \\ 95 \\ 1,032 \\ \hline 5,856 \end{array} $	66 23 937 2,981	-				
Fifth Essex District.	Edward C. Callahan of Lawrence, Democratic.	Joseph Donovan of Lawrence, Re- publican.	Richard Petzold of Lawrence, Socialist.	All others.	Fifth Essex District - Con.	Edward C. Callahan of Lawrence, Democratic.	Joseph Donovan of Lawrence, Re- publican.	Richard Petzold of Lawrence, Socialist.	All others.				
Andover, LAWRENCE, Methuen,	291 4,400 216	634 4,153 786	20 383 76	-	North Andover, Totals,	5,168	402 5,975	25 504	-				

NUMBER OF VOTES RECEIVED BY EACH CANDIDATE FOR A STATE OFFICE AT THE ANNUAL STATE ELECTION, Nov. 6, 1906 — Continued.

Franklin and Hampshire District.	William A. Daven- port of Green- field, Democratic.	George J. Gallond of Amherst, Re- publican.	Charles C. Hitch- cock of Ware, Socialist.	All others.	Franklin and Hampshire District – Con.	William A. Daven- port of Green- field, Democratic.	George J. Gallond of Amherst, Re- publican.	Charles C. Hitch- cock of Ware, Socialist.	All others.
Amberst,	223 29	420 96	3 1	-	Leyden, Monroe,	- 6	39 12	-	-
Ashfield, Belchertown,	72	123	8		Montague,	522	313	54	_
Bernardston,	32	78	1		New Salem,	1.0	48	_	-
Buckland,	114	116	î	1 - 1	Northfield,	(1.)	132	1	_
Charlemont,	49	116	2	-	Orange,	336	590	34	-
Colrain,	54	109	1	- 1	Pelham,		31	-	-
Conway,	72	104	3	-	Prescott,	10	26	-	-
Deerfield,	116	134	2	-	Rowe,		39	-	-
Entield,	13	104	3	- !	Shelburne,	80	158	1	-
Erving,	67	68	9	-	Shutesbury,	. 11	22	-	-
Gill,	22	58	2	-	South Hadley,		410	23	-
Granby,	22	67	2	-	Sunderland,		92	200	-
Greenfield,	894	510	38	1	Ware,	386	341	203	_
Greenwich,	11	36	4	-	Warwick,		22	2	-
Hadley,	63 5	127 37	1	-	Wendell,	16 56	33 44	1	-
Hawley,	18	37 37	-	-	Whately,	- 96	44	1	-
Heath,	18	43	_	_	Totals,	3,668	4,735	401	1

First Hampden District.	William P. Hayes of Springfield. Democratic.	Sannel M. Jones of Springfield, So- cialist.	Luke S. Stowe of Springfield, Re- publican.	All others.
SPRINGFIELD,	4,909	506	4,160	-
Totals,	4,909	506	4,160	-

Second Hampden District	Joseph D. Goddu of Holyoke, Re- publican.	Daniel D. Mahoney of Chicopee, Democratic.	James A. O'Donnell of Chicopee, Socialist.	All others.	Second Hampden District — Con.	Joseph D. Goddu of Holyoke, Re- publican.	Daniel D. Mahoney of Chicopee, Democratic	James A. O'Donnell of Chicopee. Socialist.	All others.
CHICOPLE,	904 2,101 464	1,193 3,194 435	208 164 31	-	Westfield,	948	1,010 5,832	68 471	-

			SE	NΑ	TORS.
First Middlesex District.	Edward G. Chiek of Watertown, So- cialist.	of Natick, Republican, lican, James H. Vahey of	Watertown, Republican Independent,* Deno- ocratic.	All others.	Edward G. Chick of Waterlown, So-chilst.  Edward L. McManus of Natter, Kepublems.  Rames H. Vainey of Waterlown, Republican.  Rames H. Vainey of Waterlown, Republican.  And Materlown.  Rames H. Vainey of Waterlown.
Ashland, Framingham,	7 29 11 6 52 106 2	121 682 136 178 ,117 2,551	181 1,553 279 349 884 2,305	- - - 1	Sherborn,
Second Middlesex District.	Robert Lehman of Cambridge, So- cialist.		W. Rodman Pea- body of Cam- bridge, Republi- can.	All others.	dolin Diggins of Somerville, Independent Citizen. Democratic. Clayton S. Hunt of Somerville, Socialist. Elmer A. Stevens of Somerville, Republican.
CAMBRIDGE, — Wards 5, 6, 7, 8, 9, 10, 11. Totals,	143	4,660	4,377	1	SOMERVILLE,         .         3.846         199         4,965         1           Totals,         .         3,846         199         4,965         1
Fourth Middlesex District.	Charles L. Dean of Malden, Republican.	Clinton E. Hobbs of Everett, Dem- ocratic.	John A. Perry of Malden, Social- ist.	All others.	Charles L. Dean of Madden, Republican.  Charles L. Dean of Madden, Republican.  Clinton R. Hobbs of Everett, Denro ocratic.  John A. Perry of Madden, Social-ist.
EVERETT,	1,953 2,834	1,174 1,573	192 408	1	MELROSE,     .     .     1,551     473     120     -       Totals,     .     .     6,338     3,220     720     1
Fifth Middles District.	ex	Harrie C. Hunter of Marlborough, Republican.	John J. Mitchell of Marlborough, Democratic.	All others.	Harrie C. Hunter of Marborough, Republican.  John J. Mitchell of Marborough, Partner of Marborough, Republican.  All Marborough, Partner of Marborough, Partner
Belmont,		369 428 371 412 81 954 293	202 310 726 168 43 1,822 440	-	Stow,       68       59       -         Sudbury,       120       56       -         WALTHAM,       2,273       1,862       -         Wayland,       186       233       -         Totals,       5,555       5,921       -

<sup>\*</sup> Nomination Paper.

Sixth Di	Mid stri	ex	James M. Marden of Medford, Democratic.	Herbert S. Riley of Woburn, Repub- lican.	All others.	Sixth Mic		Dis	-	James M. Marden of Medford, Democratic.	Herbert S. Riley of Woburn, Repub- lican.	All others.
Arlington.			454	836	_	Winchester,				280	718	-
MEDFORD.			1,209	1,599	1	WOBURN,				1.335	1,056	_
Stoneham,			374	677	- 1							_
Wakefield,			760	985	- '	Totals,				4.412	5,871	1

Seventh Mid sex Distric	John P. Farley of Lowell, Demo- cratic.	James Wilson Grimes of Reading, Republican.	Charles W. Pratt of Saugus, So- cialist.	All others.	Seventh Middlesex Dis- trict—Con.	John P. Farley of Lowell, Demo- cratic.	James Wilson Grimes of Reading, Republican.	Charles W. Pratt of Saugus. So- cialist.	All others.
Burlington, . Carlisle, . Littleton, .	 51 153 26 162 15 20 23 27	218 224 117 311 27 72 61 121	2 15 8 1 - 6	1 1 1 1 1 1	Lynn, — Ward 6, Lynnfield, . North Reading, . Reading, . Saugus, . Tewksbury, . Westford, .	 1,139 17 18 151 101 37 86 24	1,039 90 102 803 602 167 209 142	143 1 4 21 93 7 8	
LOWELL, ← Wards 5, 9, .	 1,686	1,040	56	2	Totals,	3,736	5,345	367	2

Eighth Middlesex District.	Edmund Baker of Groton, Socialist.  Horton H. Hilton of Lowell, Re- publican. John J. McMan- mon of Lowell. Democratic.	Eighth Middlesex District-Con.	Edmund Baker of Groton, Socialist. Horton H. Hilton of Lowell. Re- publican. John J. McMan- mon of Lowell. Pemocratic.
A shby,	$ \begin{array}{c ccccccccccccccccccccccccccccccccccc$	Properell,	30   254   168   4   119   59   -   6   168   49   -   1   49   37   -   339   5,436   6,611   -

First Norfolk District.	Timothy F. Daly of Holbrook, Demo- cratic.	John J. Gallagher of Hyde Park, So- cialist.	Charles F. Jenney of Hyde Park, Republican.	All others.	First Norfolk District - Con.	Timothy F. Daly of Holbrook, Deno- cratic.	John J. Gallagher of Hyde Park, So- cialist.	Charles F. Jenney of Hyde Park. Republican. All others.
Braintree,	236 493	68 9 40 199 26	697 348 223 1,332 706	1	QUINCY, Randolph,	1,264 419 716 4,003	284 33 131 790	$\begin{array}{c cccc} 2,186 & - \\ 270 & 1 \\ 1,009 & 1 \end{array}$ $\begin{array}{c ccccccccccccccccccccccccccccccccccc$

Second Norfolk District.	William O. Faxon of Stoughton, Re- publican.	George Elmer Little- field of West- wood, Socialist.	James M. Lynch of A von, Democratic.	All others.	Second 1 District	 	X.	William O. Faxon of Stoughton. Re- publican.	George Elmer Little- field of West- wood, Socialist.	James M. Lynch of Avon, Demo- cratic,	All others.
Avon,	175	35	166	-	Norfolk,			70	7	24	
Bellingham,	89	5	42	-	Norwood,			478	93	407	-
Brookline,	2,445	52	7.52	-				140	4	23	-
Dedham,	692	93	439	-				261	16	75	-
Dover,	57	4	16	-	Stoughton,			574	75	364	
Foxborough,	250	17	96	-				283	47	163	~
Franklin,	433	37	199	-	Wellesley,			401	22	129	-
Medfield,	165	12	37	-	Westwood,			98	21	24	_
Medway,	236	7	124	-	Wrentham,			158	2	24	-
Millis,	113	3	50	-							
Needham,	354	48	115	-	Totals,			7,472	600	3,269	

First Plymouth District.	Edward (t. Knight of Hull, Prohibition.	Benjamin F. Peterson of Whitman, Democratic.	Flavel S. Thomas of Hanson, So- cialist.	Frank G. Wheatley of Abington, Republican.	All others.	First Plymouth Dis- trict - Con.	Edward G. Knight of Hull, Prohibi-tion.	Benjamin F. Peterson of Whitman, Democratic.	Flavel S. Thomas of Hańson, So- cialist.	Frank G. Wheatley of Abington, Republican.	All others.
Abiugton, Carver, Cobasset, Duxbury, E. Bridgewater, Halifax, Hanson, Hill, Kingston,	16 5 10 1 4 1 11 3 29 22 5	180 22 111 31 117 5 26 13 208 35 52	114 5 4 11 45 3 39 56 13 4 5	493 45 309 152 226 42 216 106 481 97 192	-	Marshfield, Norwell,	4 4 3 30 2 34 10 22 216	$ \begin{array}{r} 18\\ 31\\ 19\\ 380\\ 11\\ 253\\ 90\\ 417\\ \hline 2,019 \end{array} $	3 11 97 11 295 2 198 907	138 105 101 742 48 611 183 526 4,813	

NUMBER OF VOTES RECEIVED BY EACH CANDIDATE FOR A STATE OFFICE AT THE ANNUAL STATE ELECTION, Nov. 6, 1906 — Continued.

				SE	NΑ	TORS.					
Second Plymouth District.	George II. Garfield	publican. Wallace C. Rans-	den of Brockton. Socialist. Emmet T. Walls of	Earners. Inde- pendence League. Democratic.	All others.	Second Plymouth Dis- trict-Con.	George H. Garfield of Brockton, Re-	publican. Wallace C. Rans-	den of Brockton. Socialist. Enunet T. Walls of	Earners, wage Earners, Inde- pendence League. Democratie.	All others.
Bridgewater, BROCKTON, Lakeville, Murion, Mattapoisett, Middleborough,	. 3,	423 222 1, 43 121 142 489	26 544 - 4 2 21	192 3,333 14 24 18 264	-	Rochester,	4,80	0	21 25 ,643	12 157 79 4,093	-
First Suffolk I trict.	)is-	William J. Ferguson of Boston, Democratic.	Alfred S. Hall of Revere, Republi- can.	Morris Schloss of Chelsea, Social- ist.	All others.	First Suffolk Di trict—Con.	William J Bergu	son of Boston, Democratic.	Alfred S. Hall of Revere, Republi- can.	Morris Schloss of Chelsea, Social- ist.	All others.
Boston,— Ward 1, Chelsea, Revere,		1,819 1,670 569	1,735 2,595 1,292	74 210 109	-	Winthrop, Totals,		246 4,304	958 6,580	11 404	-
Second Suffolk Dis- trict.	Samuel D. Mat- thews of Boston, Boundigen	James J. Mellen of Boston, Demo- cratic.	George F. Monahan of Boston, Demo- cratic Citizens.*	Stephen O'Leary of Boston, So- cialist.	All others.	Third Suffolk District.	i in	edward w. Lixon of Boston, Demo- cratic.	Patrick Mahoney of Boston, Socialist.	John Spinelli of Boston, Republi- can.	All others.
Boston, — Wards 2, 3, 4, 5, — CAMBRIDGE, — Wards I, 2, 3, — Totals, —	$\frac{1,300}{289}$ $\frac{289}{1,589}$	1,634	2,030 702 2,732	135 54 189	-	Boston,— Wards 6, 7, 8, CAMBRIDGE,— Ward 4, Totals,		4,921 585 5,506	338 47 385	1,178 406 1,584	
Fourth Suffolk Dis- trict.	Timothy L. Con- nelly of Boston,	Thomas F. Curley of Boston, Demo-	James M. Douglass of Boston, Republican.	Daniel Lynch of Boston, Social- ist.	All others.	Fifth Suffolk I	Distr	ict.	Guy W. Cox of Boston, Republi- can.	Henry A. Froth- ingham of Bos- ton. Democratic.	All others.
Boston, — Wards 9, 12, 17, . Totals,	2,14		2,697 2,697	291 291	-	Boston, — Wards 10, 11, 25, Totals,			5,418 5,418	4,772	

<sup>\*</sup> Nomination Paper.

Sixth Suffolk District.	Frank J. Linehan of Boston, Demo- cratic.	Louis Mareus of Boston, Socialist.	Charles H. S. Rob- inson of Boston, Republican.	All others.	Seventh Suffolk District.	John Bleiler of Boston, Republi- can.	William W. Clarke of Boston, Demo- cratic.	Jacob Haertl of Boston, Socialist,	All others
BOSTON,— Wards 13, 14, 15, 16,	9,407	320	2,854	1	BOSTON, — . Wards 18, 19, 22,	4,440	6,108	390	_
Totals,	9,407	320	2,854	1	Totals,	4,440	6,108	390	-

Eighth Suffolk District.	John F. Cusick of Boston, Demo- cratic.	George G. Hall of Boston, Socialist.	Thomas Leavitt of Roston, Republi- can.	All others.	Ninth Suffolk District	:	Edward J. Bromberg of Boston, Republican.	Charles Fuller of Boston, Socialist,	John E. Walsh of Boston, Demo- eratic.	All others,
Boston, — Wards 20, 21,	. 5,925	250	6,094	-	Boston,— Wards 23, 24,		4,921	323	4,316	1
Totals,	. 5,925	250	6,094	-	Totals,		4,921	323	4,316	ı

First Worcest	er I	Dist	rict	•		Charles E. Fenner of Worcester, Socialist.	Nicholas J. Skerrett of Worces- ter, Democratic.	Arthur M. Taft of Worcester, Re- publican.	MI others,
WORCESTER, — Wards 4, 5, 6, 7, 8, 9, 10,						364	4,005	6,435	-
Totals,					.	364	4,005	6,435	-

Second W Dist			er	Henry G. Burke of Clinton, Socialist.	Allan G. Buttrick of Lancaster, Re- publican.	James F. McGov- ern of Worcester, Democratic.	All others.	Henry G. Burke of Clinton, Socialist.  Allan G. Butrick of Lancaster, Republican. James F. Mctioveren of Worcester, Penn or water.	All others.
Berlin, . Bolton, . Boylston,	:	:		$\frac{2}{3}$	131 80 72	9 14 9	-	Sterling,	-
Clinton, Harvard, Holden,	:	:	:	218 5 3	825 107 211	924 26 74	1	Wards I, 2, 3,	- -
Lancaster,	:	:	:	3	182	35	-	10.000	•

NUMBER OF VOTES RECEIVED BY EACH CANDIDATE FOR A STATE OFFICE AT THE ANNUAL STATE ELECTION, Nov. 6, 1906 — Continued.

Third Worcester District	Angustus S. Cleaves of Gardner, Dem- ocratic.	Henry Cook of Leominster, Republican Inde- pendent.*	Henry T. Estabrook of Fitchburg, So- cialist.	John Lovell John- son of Fitchburg, Republican.	All others.	Third Worcester District – Co		Augustus S. Cleaves of Gardner, Dem- ocratic.	Henry Cook of Leoninster, Re- publican Inde- pendent.*	Henry T. Estabrook of Fitchburg, So- cialist.	John Lovell John- son of Fitchburg, Republican.	All others.
Ashburnham, Athol, . FITCHBURG, Gardner, . Leominster, Lunenburg,	.   57 .   304 .   1,053 .   622 .   351 .   5	10 57 357 70 961 17	2 40 533 29 83 5	$^{147}_{578}$ $^{2,165}_{916}$ $^{638}_{91}$	-	Royalston, . Westminster, Winchendon, Totals, .	:	$   \begin{array}{r}     20 \\     29 \\     203 \\     \hline     2,644   \end{array} $	32 35 1,544	$\frac{\frac{-6}{12}}{710}$	86 118 455 5,194	- - - -

Fourth Worcester trict.	-	William H. Garner of Westborough, Socialist.	Winfield S. Schu- ster of Douglas, Republican.	Arthur E. Seagrave of Uxbridge, Democratic.	All others.	Fourth Worcester Dis- trict - Con.	William H. Garner of Westborough, Socialist.	Winfield S. Schuster of Douglas. Republican.	Arthur E. Seagrave of Uxbridge, Democratic.	All others
Auburn, .		2	135	118	_	Oxford,	12	201	117	_
Blackstone, .		13	249	513	-	Shrewsbury,	5	238	46	-
Douglas, .		1	279	86	-	Southborough,	7	164	67	-
Grafton, .		16	355	168	-	Sutton,	2	183	100	
Hopedale, .	٠	5	385	67	-	Upton,	7	239	78	-
Mendon,	٠	5	84	31	-	Uxbridge,	5	225	323	-
Milford, .		54	700	947	-	Webster,	82	589	583	1
Millbury,	٠	10	395	225	-	Westborough,	27	411	165	-
Northborough,	•	14	202	59	-					
Northbridge,		6	391	452	-	Totals,	273	5,425	4,145	1

Worcester and Hampden District.	William H. Potter of Spencer, Dem- ocratic.	Charles N. Prouty of Spencer, Re- publican.	Louis E. Snow of West Brookfield. Socialist.	All others.	Worcester and Hampden Dis- trict - Con.	William H. Potter of Spencer, Dem- ocratic.	Charles N. Prouty of Spencer, Re- publican.	Louis E. Snow of West Brookfield. Socialist.	All others.
Barre,	. 41	222	5	-	Palmer,	333	412	35	_
Brimtleld,	. 30	55	3	-	Paxton,		40	-	~
Brookfield,	. 111	186	3	-	Petersham,	43	93	-	-
Charlton,	. 64	156	2	-	Phillipston,	5	44	-	-
Dana,	. 17	58	1	-	Princeton,		88	1	-
Dudley,	. 201	178	20	-	Rutland,	42	100	1	-
Hampden,	. 22	45	1	-	Southbridge,		640	28	-
Hardwick,	. 97	157	7	-	Spencer,	535	571	14	-
Holtand,	. 4	16	-	-	Sturbridge,	99	142	3	~
Hubbardston, .	. 24	112	3	-	Templeton,		258	8	
Leicester,	. 229	263	7	-	Wales,	31	64	4	-
Ludlow,	. 92	171	6	-	Warren,	186	248	30	-
Monson,	. 188	305	14	_	West Brookfield, .	57	91	25	_
New Bráintree, .	. 18	42	-	-	Wilbraham,	39	104	-	-
North Brookfield,	. 132	226	6	- 1	,				
Oakham,	. 10	51	1	-	Totals,	3,590	5,138	228	-

<sup>1</sup> Nomination Paper.

Representatives in the General Court.

#### Barnstable County.

First District.	John D. W. Bodfish of Barnstable, So- cialist.	Edwin J. Donnelly of Falmouth, Democratic.	Charles L. Gifford of Barnstable, Re- publican Inde- pendent.*	Thomas Pattison of Barnstable, Re- publican.	All others.	First District — Con.	John D. W. Bodfish of Barnstable, So- cialist.	Edwin J. Donnelly of Falmouth, Democratic.	Charles L. Gifford of Barnstable, Re- publican Inde- pendent.*	Thomas Pattison of Barnstable, Re- publican.	All others.
Barnstable, —						Bourne - Con.					
Precinct 1,	1	1	53 23	47 29	-	Precinct B, Falmouth, —	1	7	23	32	-
" 3,	2	32	73	147	-	Precinct 1,	2	16	58	25	_
" 4,	_	2	37	22	-	" 2,	4	43	192	128	-
" 5,	4	2	14	90	-	Mashpee,		1	34	18	-
" 6,	-	2	18	29	-	Sandwich,	19	18	77	74	-
_ '' 7,	-2	2	82	41	-			<del></del>			-
Bourne,— Precinct A,						Totals, .	40	146	754	762	-
	3	13	70	80							

Second District.	2 to 2	All others.	Cleuric H. Caluom of Harwich, Re-publican.
Chatham,	159	-	Yarmouth, — Precinct 1,
Precinct l,	29	_ 1	
" 2	35	E-1	46 31
44 9	56	- 1	44 4
" ', · · · · · · ·	57		4,
66 = "	43	_	Totals, 807
Harwich,	231	_	Totals,

Third Distric	et.	Lorenzo D. Baker, Jr., of Wellfleet, Republican.	All others.	Lorenzo D. Eaker, Jr. of Wellhert. Republicar	All others.
Brewster,		83	_	Truro - Con.	1
Eastham,		41	1	Precinct B, 39	-
Orleans,		98	-	Wellfleet, 118	-
Provincetown,		269	1	Totals	
Precinct A,		31	-	13000	

NUMBER OF VOTES RECEIVED BY EACH CANDIDATE FOR A STATE OFFICE AT THE ANNUAL STATE ELECTION, Nov. 6, 1906 — Continued.

Representatives in the General Court — Continued.

### Berkshire County.

First District.	James W. Chrystal of North Adams, Democratic. Hugh P. Drysdale of North Adams, Republican.	All others.	First District—Con.	James W. Chrystal of North Adams, Democratic.	Hugh P. Drysdale of North Adams, Republican.
Clarksburg,	35 69 10 40	=	NORTH ADAMS — Con. Ward 5,	$\frac{114}{20}$	357 - 48 -
Ward 3,	168 246 194 209	-	Totals,	541	969 -

Secon	d Di	istri	ct.	Michael C. Flaherty fof North Adams, Democratic.	S. John Lamourenx of North Adams, Republican.	All others.	Third	Dis	stric	t.	Patrick O'Rourke of Adams, Demo- cratic.	Arthur H. Streeter of Adams, Re- publican.	All others.
North Ab	AMS,	_					Adams, .				622	685	_
Ward I, .				96	240	-	Cheshure,				67	133	-
" 2, .				150	175	-	Hinsdale, .				65	97	-
" 6, .				131	192	-	New Ashford,				3	17	-
" 7, .				202	188	- 1					15	28	_
- 7							Windsor, .				9	53	
Totals,				579	795	- 1							
*****							Totals,				781	1,013	1 -

Fourth District.	Andrew M. Canavan of Dalton, Socialist. John B. Locke of Williamstown, Republican.	John F. Prindle of Williamstown, Democratic. All others.	Fourth District — Con.	Andrew M. Canavan van of Dalton. Socialist.	John B. Locke of Williamstown, Republican.	Democratic. All others.
Dalton,	101 240 - 36 - 75	167 - 33 - 42 -	PITTSFIELD, — Ward I, Williamstown, Totals,	36 4 141	264	231 - 363 - 836 -

Representatives in the General Court — Continued.

### Berkshire County - Concluded.

Fifth Dis	tric	t.	Manning to Gall.	han of Pittsfield, Democratic,	William Turtle of Pittsfield, Re- publican.	All others.	Sixth D	ist	rict.		Claes E. Hoff of Pittsfield, Social- ist.	Arthur S. Prout of Pittsfield, Demo- cratic.	Hezekiah S. Russell of Pittsfield, Re- publican.	All others.
PITTSFIELD, -					211		PITTSFIE	LĐ,	_			1	25.1	
Ward 2,				190	341	-	Ward 3,				17	163	252	-
" 6,				240	232	- ,	., 4,				- 4	101	360	-
" 7,			٠ _	225	240		" 5,	٠	٠	٠	15	142	300	
Totals, .				655	813	-	Totals,				39	406	921	-,

Seventh	n Dis	∍tr	iet.	Nathan Cannon o Tyringham, Dem ocratic.	Charles H. Shaylor of Lee, Republican.	All others.	Seventh D	ist	rict	– Co	o.	Nathan Cannon or Tyringham. Dem ocratic.	Charles H. Shaylor of Lee, Republican.
Becket, .				26	84	-	Richmond,					12	47
∠ee, . · ·				274	331	-	, Sandisfield,					4.5	45
enox				159	178	-	Tyringham,					47	32
Ionterey,				16	46	-	Washington,					16	27
ew Marlbore	ough,			44	64	-	- /						
				15	49	_	Totals,					654	903

Eighth District.	George H. Blodgett of Sheffield. Re- publican,	Joseph H. Maloney of Great Barring- ton, Democratic.	Eighth District - Con.	of Sheffield, Republican. Joseph H. Maloney of Great Barring- ton, Democratic All others.
Egremont,	: I8 : 86	21   - 36   -		213 77   - 173 117 - 86 85 -
Great Barrington,— Precinct A,	· 414	366 - 147 -	_	.160 852 -
Mount Washington, .	. 12		,	

Representatives in the General Court — Continued.

#### Bristol County.

First Di	str	ict.			Frank O. Coombs of North Attle- borough, Repub- lican.	John Devlin of North Attebor- ough, Demo- cratic.	George M. Gustin of Attleborough, Republican Inde- pendent.*	Samuel M. Holman of Attleborough, Republican.	George A. Sweeney of Attleborough, Democratic.	All others
Attleborough, Precinct E, .					327	191	331	345	412	_
" s, .					64	29	21	76	48	-
" W, .					409	97	184	406	274	I
North Attlébőrough	,				646	566	67	440	473	-
Norton,	•			•	115	14	34	115	59	-
Seekonk,	•	•	•	•	68	19	4	65	21	-
Totals, .				. [	1,629	916	641	1,447	1,287	1

Second District.	Robert Hayhurst of Mansfield, Inde- pendent.	William L. Robin- son of Mansfield, Republican.	Charles E. Walker of Mansfield, Democratic.	All others.	Second District - Con.	Robert Hayhurst of Mansfield, Inde- pendent.	William L. Robin- son of Mansfield, Republican. Charles E. Walker	of Mansfield, Democratic.	All others.
Easton,—	40	107	20		Raynham,	22	93	18	-
Precinct 1,	40 76 126	135 189 378	20 227 205	-	Totals,	264	795	470	-

Third District.	Michael J. Kenney of Taunton. Re- publican.	James P. Lamont of Taunton, Demo- cratic Independ- ent.*	Noah Lemaire, Jr., of Taunton, Re- publican In de- pendent.	John O'Hearne of Taunton, Demo- cratic.	Albert S. Paige of Taunton, Repul- lican Independ- ent.*	All others.
TAUNTON,— Ward 5, Precinct A,	136 192 175 19 182	68 16 24 5 t87	34 17 16 10 91	61 58 54 7 80	55 70 164 97 152	1 1 1
Totals,	704	300	168	260	538	-

<sup>\*</sup> Nomination Paper.

NUMBER OF VOTES RECEIVED BY EACH CANDIDATE FOR A STATE OFFICE AT THE ANNUAL STATE ELECTION, Nov. 6, 1906 — Continued.

Representatives in the General Court - Continued.

### Bristol County - Continued.

Fourth District.	William M. Dean of Tannton. Repub- lican.	Albert G. Godfrey of Taunton, Repub- lican Citizens.*	Thomas Houston of Taunton, Inde- pendent Labor. Democratic.	All others.	Fourth District — Con.	William M. Dean of Taunton, Repub- lican.	Albert G. Godfrey of Taunton, Repub- lican Citizens.*	Thomas Houston of Taunton, Inde- pendent Labor. Democratic.	All others.
TAUNTON, — Ward 2,	254 224 225	187 152 220	98 146 59	-	TAUNTON - Con. Ward 4, Precinct B, Totals,	. 89	30 589	39	_

					Charles H. Macomber of Berkley, Republican.	All others.	Si	xtl	ı Di	strie	et.			Henry F. Taber of Acushmet, Repub- lican.	All others.
Berkley,					80		Acushnet,							126	-2
Rehoboth, TAUNTON,—		:	:	:	150 90	2	Dartmouth, Fairhaven, Freetown,		÷	÷	:	:	:	171 432	1
Ward 1, Precinct A,					332	-	Precinct I,	٠.						89	-
" 1, Precinct B,					83	-	" 2,							37	-
"6,		•	•	٠	331	-	m								
Totals,					1,066	2	Totals,	٠		•	•	•	•	<b>≻</b> 55	3

Seventh District.	John Binteliffe of New Bedford, Labor.	Joseph C. Desmond of New Bedford, Democratic.	John Franks of New Bedford, Demo- cratic,	Joseph A. Ganthier of New Bedford, Republican,	Dennis McGoff of New Bedford, So- cialist Labor.*	Sanuel Ross of New Bedford, Repub- lican,	All others
New Bedford, — Vard 1, Precinct A,	115 107 93 46 76 28 31	142 203 161 221 283 219 167	34 48 28 70 73 98 49	422 367 228 250 280 202 192	49 32 29 20 17 7	302 185 260 248 3×4 282 234	
Totals,	496	1,396	400	1,941	158	1,895	-

347

3,239

499

Totals, .

NUMBER OF VOTES RECEIVED BY EACH CANDIDATE FOR A STATE OFFICE AT THE ANNUAL STATE ELECTION, Nov. 6, 1906 - Continued.

Representatives in the General Court - Continued.

			Bris	tol Co	our	ty — C	Concluded.						
Eighth District.	Eucilla Blanchette of New Bedford, Democratic.	Andrew P. Doyle of New Bedford, Re- publican.	James A. Reed of New Bedford, Democratic.	Nathaniel P. Sowle of New Bedford, Republican.	All others.	Nint	h Distr	ict.	William H. Cook of Fall River, Re- publican.	Frederic J. Gagnon of Fall River, Re- publican.	Daniel Gladding of Fall River, Pro- hibition.	Thomas F. Higgins of Fall River, Democratic.	All others.
New Bedford,— Ward 4, Precinct 7,	47 64 60 56 188 119	200 309 269 283 484 388 1,933	130 192 169 245 261 240 1,237	316 423 340 453 315 371 2,218		n esq	L RIVER, 1, Precinc 1, " 1, " 2, " port,	- et A, B, C, A, B,	380 211 461 233 351 125	239 211 247 213 311 79 1,300	80 43 95 42 97 19 376	228 297 339 148 387 20	
				1				-					_
Tenth District.	Francis J. Fennelly of Fall River, Democratic.	James McConnell of Fall River, Republican.	Joseph A. Parks of Fall River, Democratic.	Edmund Watson of Fall River, Republican.	All others.	Dis	Tenth trict — C	on.	Francis J. Fennelly of Fall River, Denocratic.	James McConnell of Fall River, Republican.	Joseph A. Parks of Fall River, Dem-	Edmund Watson of Fall River, Re- publican.	All others
FALL RIVER, — Ward 3, Precinct A, " 3, " B, " 4, " A, " 4, " B,	378 238 410 411	109 49 111 177	441 241 425 400	141 47 143 222			L RIVER - 5, Precinc 5, "		282 264 1,983	193 38 677	262 215 1,984	149 47 749	-
		1								!			
Eleventh Distr	rict.	Charles E. Boivin of Fall River, Re-	puoncan.	Alonzo H. Braley of Somerset, Prohi- bition.	Thomas to Wante of	Pall River, Republican.	William Kershaw of Fall River, Dem- ocratic.	David Morrison of	Fall Kiver, 170- hibition.	Joseph Turner of Fall River, Re- mblican.		Joseph Wood of Fall River, Pro- hibition.	All others.
FALL RIVER, — Ward 6, Precinct A,		44 28 17 34 29 55 43	5 2 3 99 60 80	32 28 30 33 52 58 67 26		315 257 212 401 372 616 491 290	87 100 89 71 132 56 137 75		98 93 43 33 60 58 24	049 263 173 363 313 61 490 34	8 2 4 3 1 6	36 42 27 36 43 40 54 36	
Somerset, — Precinct I, —			3 56 89	21 17 14		79 84 145	20 9 27		10 8 21	8 86 15	6	11 9 13	-

378

3,262

803

3,126

Representatives in the General Court — Continued.

#### Dukes County.

Firs	t Di	istri	et.			Ulysses E. Maybe of West Tisbury Republican.	All others.	Ulysses E. Mayler of West Tishury Republican.
Chilmark, . Cottage City, Edgartown, .	:	:	:	:		32 98 127		Tisbury,
Gay Head, . Gosnold, .	:	:	:	:	:	13	-	Totals, 509 1

#### Essex County.

First District.	John Q. Adams of Amesbury, So- cialist.  Dudley E. Gale of	Amesoury, Denocratic. Samuel L. Porter of Amesbury, Republican.		John F. Barrett of Ilaverhill, Demo- cratic. John D. MacLean	of Haverhill, Socialist.  William H. Trudel of Haverhill. Republican.
Amesbury,	25	503 791 100 206 703 997	HAVERIALL, — Ward I, Precinct I, 2, 1, 3, 1, Totals,	111 102 168 	63 207 - 37 282 - 67 195 - 684 -

Third District.	James J. McVey of Haverhill, Social- ist.	Frederick W. Millay of Haverhill, Democratic.	Leslie K. Morse of Haverhill, Repub- lican.	All others.	Fourth District.	Arthur L. Nason of Haverhill, Re- publican.	Frank S. Reed of Haverhill, Social- ist.	Charles Wiley of Haverhill. Demo- cratic.	All others.
HAVERHILL,— Ward 4, Precinct 1, " 6, " 1, " 6, " 2, " 6, " 3, Totals,	76 27 28 18	$ \begin{array}{r} 114 \\ 100 \\ 160 \\ 35 \\ \hline 409 \end{array} $	394 329 153 314 1,190	-	HAVERHILL, — Ward 5, Precinct 1, " 5, " 2, " 5, " 3, Totals,	247 323 240 810	90 61 180 331	54 58 137 249	

Representatives in the General Court — Continued.

Essex County - Continued.

Fifth District.	Methuen, Republican.  Kenn.  Kenn.  Killiam J. Flynn of Lawrence, Demo-	cratic. Emil J. Muchlig of Lawrence, Repub-	Michael A. Sullivan of Lawrence, Democratic.	All others.	George Butting of Methuen, Repub.	Emil J. Muellig of	Michael A. Sullivan of Lawrence, Democratic.	All others.
LAWRENCE, — Ward 1, Precinct 1,	242   15 127   23 283   13 153   16 117   28 254   30	3   135 5   318 7   137 3   114	163 218 217 161 260 310	-	Methuen, - Precinct 1,	107 469 34 198 1,414 1,88	47	
Sixth District.	tra D. Blandin of Lawrence, Re- publican.	William A. Kelle- her of Lawrence, Democratic.	Jeremiah F. Mur- phy of Lawrence, Socialist.	All others.	Sixth District - Con. Tannoin of Managin of Contract - Con.	publican. William A. Kelleher of Lawrence, Democratic.	Jeremiah F. Murphy of Lawrence, Socialist.	All others.
LAWRENCE, - Ward 3, Precinct 7, 3, 8, 3, 9, 4, 10,	. 93 . 31 . 72 . 135	248 346 361 222	16 10 34 13	-	" 4, " 12, . 1	86 238 52 407 69 1,822	13 30 110	=======================================
Seventh District	John H. Cronin of Lawrence, Demo- cratic.	Lewis D. Goodwin of Lawrence, So- cialist.	George S. J. Hyde of Lawrence, Re- publican.	All others.	Seventh District—Con. Tawtonce, Deno-	cratic. Lewis D. Goodwin of Lawrence, So- cialist.	George S. J. Hyde of Lawrence, Re- publican.	All others.
LAWRENCE, — Ward 5, Precinct 13, " 5, " 14,	. 198 . 273	18 13	280 344	-	· -	63 10 84 41	308	-
Eighth Distri	ct.	Harmon T. Drew of Lawrence, Republican.	William J. Graham of Lawrence, Democratic.	All others.	Ninth District.		John N. Cole of Andover, Repub- lican.	All others.
LAWRENCE, Ward 6, Precinct 16,	: :	251 150 247 648	376 459 253 1,088	-	Andover, — Precinct 1,	: :	571 99 673	10

Representatives in the General Court — Continued.

Essex County - Continued.

Tenth District.	Thomas H. Broder- ick of North Ando- ver, Democratic.	John F. Cook of Haverhill, Repub- lican.	Arthur F. Stacy of Groveland, Socialist,	All others.	Tenth District - Con.	Thomas H. Broder- ick of North Ando- ver. Democratic.	John F. Cook of Haverhill, Repub- lican.	Arthur F. Stacy of Groveland, Social 1st.
Boxtord, -					HAVERHILL - Con.			
Precinct 1,	7 10	36 49	2	_	Ward 7, Precinct 2, North Andover, —	51	226	37 -
Groveland. —	1				Precinct 1,	235	256	16 1
Precinct 1,	19	132	32	-	. 2,	70	91	3 -
. 2,	82	51	16	-				
HAYERHILL,					Totals,	562	1,215	146
Ward 7, Precinct 1, 🕠	85	344	40					

Eleventh District.	James B. Carbrey, of Peabody, Dem- ocratic.	W. Fred Munroe of Peabody, Repub- lican.	Eleventh I	District — Con.	James B. Carbrey of Peabody, Democratic. W. Fred Munroe of	lican. All others.
Peabody, — Precinct I,	. 320 . 355	514 384	Peabody — Precinct 3, Totals,			217 - 115 -

Twelfth District.	Casimir Cloutier of Lynn, Socialist.	William E. Dorman of Lynn, Repub- lican.	Washington King of Lynn, Social- ist,	James T. Lyons of Swampscott, Democratic.	John J. Mooney of Lynn, Demo- cratic.	George H. Newhall of Lynn, Repub- lican.	All others.
Lynn,— Ward 3, Precinct 1,	12 $19$ $20$ $13$ $26$ $17$	339 375 220 400 290 487	13 23 17 12 20 19	86 74 205 71 99 249	76 72 216 68 91 111	333 408 245 412 351 541	- 1 - 1 - 1
Totals,	107	2,111	104	784	634	2,290	-

NUMBER OF VOTES RECEIVED BY EACH CANDIDATE FOR A STATE OFFICE AT THE ANNUAL STATE ELECTION, Nov. 6, 1906 — Continued.

Representatives in the General Court — Continued.

### Essex County-Continued.

Thirteenth District.	Arthur W. Barker of Lynn, Repub- lican.	Thomas P. Gorham of Lynn, Demo- cratic.	Robert J. Kelly of Lynn, Socialist.	J. Fred Manning of Lynn, Demo- cratic.	John H. McKenney of Lynn, Repub- lican.	George A. Ordway of Lynn, Social- ist.	All others.
LYNN, — Ward 1,	178 132 255 432 353 253 90	58 278 249 204 190 166 18	11 26 16 23 15 28	115 292 239 218 243 194 12	172 98 187 340 273 229 67	11 14 19 28 15 37	
Totals,	1,693	1,163	120	1,313	1,366	125	-

Fifteent	h Dis	stric	et.	J. Westley Brown of Lynn, Social- ist.	Herbert M. Forrist- all of Saugus, Democratic.	James A. Halliday of Saugus, Re- publican.	Philip A. Kiely of Lynn, Demo- cratic.	George M. Lambert of Lynn, Repub- lican.	John C. Pitman of Saugns, Socialist.	All others.
LANN, — Ward 6, Precine " 6, " " 6, " " 6, " " 6, " " 8augus, — Precinct 1, " " 2, " " 3, "	2, . 3, . 4, . 5, .			26 44 23 17 18 22 18 5	147 174 145 242 325 137 184 48	218 255 234 86 44 188 215 128	206 239 241 320 401 69 71 37	236 275 230 124 82 185 160 108	17 31 17 17 10 25 26 6	
Totals,				173	1,402	1,368	1,584	1,400	149	-

Representatives in the General Court — Continued.

### Essex County - Continued.

	S	Sixte	ent	h D	istr	ict.			Evan H. Fader of Marblehead, So- cialist.	Frank W. Goodwin of Marblehead, Republican,	George H. Thorburn of Marblehead, Democratic.	All others.
Marblehead,									59	849	792	-
Totals,								.	59	849	792	

Seventeenth District.	James Coffey of Salem, Republi- can.	Thomas L. Davis of Salem, Democratic.	All others.	Seventeenth Dis- trict – Con.	James Coffey of Salem, Republi- can.	Thomas L. Davis of Salem, Democratic.
SALEM,— Ward 1, Precinct 1,	145 109 249	339 240 247	-	SALEM — Con. Ward 2, Precinct 4, Totals,	267 770	307 -

Eighteenth District.	Joseph P. Pariseau of Salem, Demo- cratic.	Robert E. Pollock of Salem, Repub- lican.	All others.	Eighteenth Dis- trict - Con.	Joseph P. Pariseau of Salem, Demo- cratic.	Robert E. Pollock of Salem, Repub- lican.	All others.
SALEM,— Ward 3, Precinct 5, " 3, " 6, " 5, " 9,	84 139 291	231 188 267		SALEM — Con. Ward 5, Precinct 10, Totals,	183	552 1,238	-

Nineteenth District.	G. Arthur Bodwell of Salem, Repub- lican.	Franklin M. Coakley of Salem, Democratic.	All others.	G. Arthur Bodwell of Salem. Republican. Franklin M. Coakelley of Salem. Democratic.	All others.
SALEM, — Ward 4, Precinct 7,	283 241 475	116 391 97	-	SALEM—Con. Ward 6, Precinct 12,	

Representatives in the General Court — Continued.

# ${\tt Essex~County-Continued}.$

Twentieth District.	Thomas E. Dough- erty of Darvers, Republican Citi- zens.*	John B. Hughes of Danvers, Demo- cratic.	Wallace P. Legro of Beverly, Demo- cratic.	Melvin B. Putnam of Danvers, Re- publican.	Albert Vittum of Beverly, Repub- lican.	All others.
BEVERLY, —  Ward 1,	39 35 23 22 18 17 355	99 61 67 53 26 46 287	139 93 112 100 35 54 244	227 245 272 269 146 137 846	240 267 268 284 141 109 631	-
Totals,	509	639	777	2,142	1,940	-

Twenty-first District.	Clifford B. Terry of Gloncester, Re- publican.	John A. Stoddart of Gloucester, Re-	All others.
GLOUCESTER,— Ward 4, Precinct 1,	252 496 52 85 65 287 1,237	GLOUCESTER, — Ward 3, Precinct 1,	1 1 -

Twenty-third District.		George W. Blatch- ford of Rockport, Independent.	Edwin C. McIntire of Gloucester. Republican Inde- pendent.*	Ralph T. Parker of Rockport, Re- publican Inde- pendent.*	Melvin Parsons of Gloncester, Re- publican Citi- zens.*	All others.
GLOUGESTER,— Ward I, Precinct I,	:	4 10	366 175	71 157	72 260	-
Precinct 1,	:	10 30	50 51	108 367	25 98	-
Totals,		54	642	703	455	_

 $Representatives\ in\ the\ General\ Court-Continued.$ 

### Essex County-Concluded.

Twenty-fo	ourtl	ı Di	stri	ct.	Oscar H. Ewing of Ipswich, Repub- lican.	Henry Hobbs of Wenham, Demo- cratic.	All others.	Twenty tric	-fou et — (		Dis-		Oscar H. Ewing of Ipswich, Repub- lican.	Henry Hobbs of Wenham, Demo- cratic.	All others.
Essex, Hamilton,	:	:	:	:	210 187	77 45	-	Topsfield, Wenham,	:	:	:	:	125 117	24 35	-
lpswich, Middleton, Rowley,	:	:	:	:	554 . 95 195	169 27 63	-	Totals, .					1,483	440	-

Twenty-fifth District.	Clarence J. Fogg of Newburyport, Republican.	All others.	Twenty-fifth District - Con.	Clarence J. Fogg of Newburyport, Republican.	All others.
Newburyport,— Ward 1, Precinct !, " 2, " 1, " 3, " 1,	330 241 349	- 3	Newburrfort—Con. Ward 4, Precinct 1,	289 1,209	4 7

Twenty-sixth District.	Samuel F. Coffin of West Newbury, Democratic.	William F. Run- nells of Newbury- port, Republican. All others.	Twenty-sixth District - Con.	w est Newbury, Democratic. William F. Run- nells of Newbury- port, Republican. All others.
Georgetown,	161 71	226 - 148 -		146   146   - 193   86   1
NewBuryport,— Ward 5, Precinct 1,	225 259	155 - 274 <b>2</b>	Totals, 1,	055 1,035 3

#### Franklin County.

First	Dis	stric	t.	Samuel D. Bowker of Charlemont, Republican.	Charles F. Elmer of Conway, Demo- cratic.	All others.	First Di	stri	ct —	Con.	Samuel D. Bowker of Charlemont. Republican.	Charles F. Ehner of Conway, Demo- eratic.	All others.
Ashfield, . Buckland, Charlemont, Colrain, . Conway, . Hawley, . Heath, .	:	:	:	50 77 83 80 26 25 25	170 91 79 185 21 30		Monroe, Rowe, Shelburne, Whately, Totals,	:	:	:	$ \begin{array}{r}     13 \\     44 \\     115 \\     32 \\     \hline     570 \end{array} $	8 26 130 72 898	-

Representatives in the General Court — Continued.

Franklin County-Concluded.

Second District.											Lyman W. Griswold of Greenfield, Re- publican.	Archibald D. Flower of Greenfield.	All others.	
Greenfield,												794	460	1
Totals,											.	794	460	1

Third District.						James A. Gunn of Montague, Re- publican.	All others.	Third Di	str	ict —	Con.		Adelbert S. Atherton of Bernardston, Democratic.	James A. Gunn of Montagne, Re- publican.	All others.
Bernardston,					30	78	-	Leyden, .					17	36	_
Deerfield, — Precinct A.					45	107	_	Montague, - Precinct 1,					304	306	١,
Precinct B,	:		:	:	23	74	_	1 recinct 1,	:	:	:	:	41	78	-
Gill, —								" 3,			•		26	96	_
Precinct 1,					22	38	_	Sunderland,					18	94	-
" <u>2</u> ,	٠	•	•	•	6	17	-	(F) . t 1 .					500	000	_
Leverett, .	٠	•			6	44	-	Totals,	٠	•	•	•	538	968	1

Fourth	Di	stri	et.		Dennis E. Farley of Erving, Re- publican.	Hiland G. Stockwell of Orange, Democratic.	All others.	Fourth D	istı	ict -	- Con		Dennis E. Farley of Erving, Re- publican.	Hiland G. Stock- well of Orange, Democratic.	All others.
Erving,— Precinct 1, " 2, New Salem, Northfield, Orange, .	:	:	:	:	66 26 47 140 551	15 41 16 54 411		Shutesbury, Warwick, Wendell, . Totals,	:	:	:	:	27 17 30 904	6 23 26 592	

Representatives in the General Court — Continued.

### Hampden County.

First District.								All others.	Ernest E. Holson of Talmert, Kepublican.	All others.
Brimfield,							68	-	Palmer - Con.	
Holland,					•		18	-	Precinct C,	_
Monson,							407	8	" D, 87	-
Palmer, –	-								Wales,	-
Precinct A,							333		,	
" B,							127	-	Totals, 1,249	8

Sec	ond	Di	stri	et.		William F. Cook of West Springfield, Republican.	George D. Cummings of West Springfield, Democratic.	George D. Green of Ludlow, Repub- lican.	John W. Phelon of Granville, Demo- cratic.	All others.
Agawan, — Precinct A, "I B, Blandford, Chester, East Lougme. Granville, Hampden, Longmeadow Ludlow, Montgomery, Russell, Southwick, Tolland,	adow					25 133 44 83 71 44 45 62 137 18 35 71	83 58 18 37 22 17 16 26 100 3 24 33 4	12 118 47 74 78 39 34 60 216 20 35 72	34 57 22 26 23 34 13 30 36 2 17 37 6	
West Sprin Precinct A, "B, "C, Wilbraham,	gnetd	ı, — • • •	:	:	:	158 163 198 85	315 79 148 36	85 115 128 104	97 28 68 27	-
Totals,						1,380	1,019	1,247	557	-

Third District.	James A. Donoghue of Springfield, Democratic. William C. Fronk of Springfield, Socialist	Edwin F. Leonard of Springfield, Republican.	Fourth District.	John C. Bennett of Springfield, Denn- ocratic. James Fowler of Springfield, So- cialist.	John J. Hamilton of Springfield, In- dependent. George V. Lovely of Springfield, Re- publican.
SPRINGFIELD, — Ward 1, Precinct A,	105 26 193 26 121 12 269 9 688 73	186 439 295 150 - 1,070 -	SPRINGFIELD, — Ward 2, Precinct A,	350 13 292 25 110 15 151 26 903 79	55 109 - 46 110 - 29 137 - 59 145 -  189 501 -

Representatives in the General Court — Continued.

#### Hampden County - Continued.

Fifth District.	Frank A. Anderson of Springfield, So- cialist.	Frederick W. Bren- nan of Spring- field, Democratic.	Frank D. Kemp of Springfield, Re- publican.	William A. King of Springfield, So- cialist.	Daniel H. Morgan of Springfield, Re- publican.	John L. Rice of Springfield, Dem- ocratic.	All others.
SPRINGFIELD, — Ward 4, Precinct A,	30 31 18 53 14 39	148 108 82 173 143 176	261 361 395 199 101 256	24 34 12 46 22 45	267 360 405 207 96 215	176 172 146 192 140 202	-

Sixth District.	Richard B. Chamberlain of Springfield, Socialist.	George W. Curtis of Springfield, Democratic.	Charles T. Holt of Springfield, Republican.	All others.	Frank G. Hodskins of Springfield, Republican. George F. Pero of Springfield, Democratic.	Benjamin F. Thompson of Springfield, So- cialist. All others.
SPRINGFIELD,— Ward 7, Precinct A,	45 28 40 19	102 75 65 85 327	141 328 242 342 1,053	1 1 1	SPRINGFIELD,—   Ward 8, Precinct A,	60 39 40 - 139 -

Eighth District.	Ernest Dalton of Chicopee, Repub- lican. Franklin N. Graves of Chicopee, So- cialist.	Michael F. Walsh of Chicopee, Demo- cratic.	Ninth District.	Andrew F. Healy of Holyoke, Demo- cratic.  Napoleon J. Meu- nier of Holyoke, Socialist Citi, zens.*	All others.
CHICOPEE,— Ward 1,	98 18 194 29 164 26 214 45 201 113 57 85 147 31 1,075 347	203 - 111 - 73 - 111 - 103 - 153 - 151 -	HOLYOKE,— Ward I, Precinct A,	213 47 325 44 212 145 179 73 193 34 301 14 1,423 377	-

<sup>\*</sup> Nomination Paper.

Representatives in the General Court — Continued.

#### Hampden County - Concluded.

Tenth District.	Adam Leining of Holyoke, Repub- lican. John K. McCarthy of Holyoke, Dem- ocratic.	All others.	Eleventh District.	Charles A. Andrews of Holyoke, Republican.	Thomas J. Dillon of Holyoke, Demo- cratic. Edgar N. Whitaker of Holyoke, So-	.2	All others.
HOLYOKE, — Ward 3, Precinct A,	372 177 189 101 271 195 155 304 987 777		HOLYOKE, — Ward 5, Precinct A,	61 113 351 322 847	140	2 29 13 46	-

	2	ľwel	lfth	Dis	tric	t			James H. Bryan of Westfield, Demo- cratic.	John R. Kirwin of Westfield, So- cialist.	Joseph C. Parsons of Westfield, Re- publican.	All others.
Westfield,									1,090	129	889	-
Totals,								.	1,090	129	889	

#### Hampshire County.

First District.	Moses Bassett of Northampton, Democratic.	of Northampton, Republican. Fred W. Readio of Northampton, Prohibition. All others.	First District—Con.	Moses Bassett of Northampton, Democratic.	Calvin Coolidge of Northampton, Republican.	Northampton, Prohibition.	All others.
NORTHAMPTON, — Ward I,	144 227 97	189 4 - 262 10 - 247 4 - 198 14 - 145 9 -	NORTHAMPTON — Con. Ward 6,	105 123 1,066	165 123 1,329	19 4 64	-

Representatives in the General Court - Continued.

# Hampshire County - Concluded.

Second Dis	tric	t.	Fred J. Gough of Easthampton, Democratic.	Darwin E. Lyman of Cummington, Republican.	Lucius E. Parsons of Easthampton, Prohibition.	All others.	Second District - Con.		Fred J. Gough of Easthampton, Democratic.	Darwin E. Lyman of Cummington, Republican.	Lucius E. Parsons of Easthampton, Prohibition.	All others.
Chesterfield, Cummington,	:	:	20 26	55 88	9 5	-	Westhampton, . Williamsburg, —		7	40	7	-
Easthampton,			350	482	44	-	Precinct A,		26	96	10	-
Goshen, .			4	37	5	-	" В,		109	60	7	-
Huntington,	•	٠	51	98	7	-	Worthington, .	٠	16	53	3	-
Middlefield,		•	.5	21	1	-	m					
Plainfield, .	•	٠	19	30	2	- 1	Totals,	٠	647	1,128	110	-
Southampton,	•	•	14	68	10	-				1		

Third District.	James P. Burke of Hadley, Demo- cratic.		All others.	Fourth District.	Wilfred R. Mathieu of Ware, Social- ist.	John H. Schoon- maker of Ware, Republican.	Henry Joseph Sullivan of Ware, Democratic.	All others.
Amherst,	143 52 74 117 21 407	143 102 348 117	-	Belchertown, Enfield, Granby, Greenwich, Pelham, Prescott, Ware,	6 1 2 2 2 - 110 121	134 99 78 43 31 27 392 804	67 29 12 10 2 9 483 612	

#### Middlesex County.

First District.	Manuel Andrew of Cambridge, Den- ocratic.	William Cavanaugh of Cambridge, Socialist.	William M. Hogan of Cambridge, Democratic.	James A. Montgonery of Cambridge, Democratic Citizen.*	Harry Roberts of Cambridge, So- cialist.	All others.
CAMBRIDGE, — Ward 1, Precinct 1,	384 259 259 234 137 106 140	5 9 7 5 4 3 16 10	318 245 302 306 190 153 197 153	99 101 113 111 180 190 200 191	3 8 6 2 6 22 13	-
Totals,	1,632	59	1,864	1,185	67	-

<sup>\*</sup> Nomination Paper.

Representatives in the General Court — Continued.

Second District.	J. Edward Barry of Cambridge, Dem- ocratic.	Saul Beaumont of Cambridge, So- cialist.	Fred L. Beunke of Cambridge, Republican.	Thomas J. Cavanagh of Cambridge, Democratic.	James H. Donnelly of Cambridge, Democratic.	Heury Garland of Cambridge, So- cialist.	George A. Giles of Cambridge, Republican.	Julius Meyers of Cambridge, Re- publican.	Lewis G. Spach- man of Cam- bridge, Socialist.	All ofbore
CAMBRIDGE, — Ward 4, Precinct 1, 4, 4, 3, 4, 5, 5, 2, 5, 6, 6, 6, 6, 6, 7, 1,	191 130 168 131 248 246 136 102 148 162 196 112 210 207 128 141	11 14 10 10 9 4 5 10 24 13 10 3 13 2 6 10	51 118 115 165 110 142 268 182 214 200 274 206 145 315 200 2,968	158 107 138 94 201 184 73 48 124 116 142 65 99	167 106 126 106 210 181 72 47 120 137 161 71 150 172 79 120	9 11 8 7 6 4 6 10 20 11 7 7 5 11 13	49 109 116 144 96 130 252 246 158 178 199 264 191 141 1285 183	50 111 126 149 107 139 253 249 168 200 188 264 207 147 324 195	6 7 9 8 8 2 4 6 17 7 7 5 3 6 4 6 8 8	

Third District.	James Culhane of Cambridge, Dem- ocratic.	Samuel D. Elmore of Cambridge, Republican.	Edward B. James of Cambridge, Democratic.	George W. Long of Cambridge, Republican.	John T. Morris of Cambridge, So- cialist.	Frederick L. Murray of Cambridge, Democratic.	Harry N. Stearns of Cambridge, Republican.	All others.
CAMBRIDGE,— Ward S, Precinct 1,	105 96 279 81 143 129 70 52 149 90 211 260	225 276 113 314 257 167 263 242 69 285 142 46	121 113 270 93 146 151 • 76 73 182 2114 219 264	203 265 96 312 248 161 270 262 74 328 172 90	7 12 10 9 7 11 5 7 4 16 9 7	103 101 295 70 136 125 69 58 166 90 219 259	224 283 112 353 266 172 269 251 69 293 137 55	1 - 1 - 2

Representatives in the General Court — Continued.

Fourth District.	Elias B. Bishop of Newton, Repub- lican.	William F. Garcelon of Newton, Republican.	Andrew C. Hughes of Newton, Dem- ocratic.	John F. Lothrop of Newton, Repub- lican.	James A. O'Donnell of Newton, Dem- ocratic.	Henry Sugden of Newton, Social- ist.	William H. Thomas of Newton, Dem- ocratic.	All others.
NEWTON,— Ward 1, Precinct 1,	38 223 249 272 201 259 289 26 105 340 94 302 282 460	223 240 272 190 265 264 25 99 321 93 273 210 79 474	160 75 238 44 221 34 140 28 113 87 17 75 61 10 54	31 216 251 271 186 253 253 253 253 26 316 316 280 213 76 430	188 74 238 39 195 33 114 32 74 53 55 50 9 37	4 9 11 3 9 1 11 4 46 7 1 8 2 7	203 99 260 37 217 217 140 29 77 53 15 70 48 7 51	

Fifth District.	Patrick J. Duane of Waltham, Demo- cratic. John J. Egan of Waltham, Demo- cratic.	Byron B. Johnson of Wattham, Re- publican. John H. Marcy of Waltham, Re- publican.	All others.	Fifth District - Con.	Patrick J. Duane of Waltham, Demo- cratic.	John J. Egan of Waltham, Demo- cratic.	Byron B. Johnson of Waltham, Re- publican.	John H. Marcy of Waltham, Republican.	All others.
Waltham, — Ward 1,	360   201 216   116 258   172 245   146 336   167 264   86	361 356 235 248 40 60 96 122 283 359 392 434	3	Waltham — Con. Ward 6, Precinct 1, " 6, " 2, " 7,	202 118 396 2,395	$ \begin{array}{r} 51\\ 34\\ 262\\ \hline 1,235 \end{array} $	342 279 95 2,123	$ \begin{array}{r} 374 \\ 276 \\ 123 \\ \hline 2,352 \end{array} $	5

		Six	th D	)istı	rict.				Summer P. Annis of Natick, Socialist.	Harry M. Ferguson of Natick, Re- publican.	Martin T. Hall of Natick, Demo- eratic.	All others.
Natick, — Precinct 1,	:	:	:	:		:	:	:	69 8	906 97	827 181	-
Totals,							•		77	1,003	1,008	]-

Representatives in the General Court - Continued.

	Midd	lesex	Co	unty - Continued.	
Seventh District.	,	Harry N. Winch of Framingham, Republican.	All others.	Harry N. Winch of Franch of Fernick of Franch	
Framingham, — Precinct Î,	: :	307 242 460	-	Framingham — Con. Precinct 4,	- -
Eighth District.		Wilbur A. Wood of Hopkinton, Republican.	All others.	Wilbur A. Wood of Holkshron, Republican.	
Ashland,	: :	196 286 389	1 2	Sherborn,	
Ninth District.	William M. Brigham of Marlborough, Republican.	John H. Parker of Marlborough, Democratic.	All others.	William M. Brigham of Marlborough. Republican. John H. Parker of Marlborough. Democratic.	
MARLEOROUGH, — Vard 1,	209 182 263 228 201	196 240 156 147 150	-	MARLBOROUGH — Con. Ward 6,	
	1				
Tenth District.	Cornelius J. Lynch of Maynard, Dem- ocratic.	Fred F. Trull of Hudson, Repub- lican.	All others.	Comelius J. Lynch of Maymrd, Den- oratic. Fred F. Trull of Hudson, Republican.	
Boxborough,	16 513 434	30 582 326	-	Stow,	

NUMBER OF VOTES RECEIVED BY EACH CANDIDATE FOR A STATE OFFICE AT THE ANNUAL STATE ELECTION, Nov. 6, 1906 — Continued.

Representatives in the General Court — Continued.

Eleven	th I	Disti	riet.		James P. Dunigan of Chelmsford, Democratic.	Edwin C. Perham of Chelmsford, Republican.	All others.	Annican Con.  General Phonican of Chemistry  Johnsond, Democratic.	Edwin C. Perham of Chelmsford, Republican.	All others.
Acton,— Precinct 1, " 2, " 3, Ayer, . Carlisle, . Chelms for Precinct 1, " 2,	: : : : : :		:	:	20 21 24 187 44 88 242	71 76 80 225 44 230 56	-	Chehnsford — Con. Precinct 3,	16 111 99 60 21 1,089	-

Twelfth District.	Frank. Mason of Groton, Socialist. Frederick H. Parker of Pepperell,		Waldo Spaulding of Pepperell, Re- publican.	All others.	Twelfth District—Con.	Frank. Mason of Groton, Socialist.	Frederick H. Parker of Pepperell, Democratic.	Waldo Spaulding of Pepperell, Re- publican.	All others.
Ashby,	4 25 5 12	$\begin{array}{c} 17 \\ 25 \\ 72 \end{array}$ .	76 31 185 134 86	-	Shirley,	- 6 - 7 - 59	53 66 21 508	$   \begin{array}{r}     118 \\     157 \\     \hline     66 \\     \hline     853   \end{array} $	-

Thirteenth District.			Anthony J. Polberty of Lincoln, Demo- cratic. A Ibi on F. Par- nenter of Way- land, Republican.		All others.	# # # # # # # # # # # # # # # # # # #	All others.	
	•			32 146 74	114 311 180	-	Wayland,— Precinct 1,	- - 1
Lincoln, Sudbury,	:	:	:	93 32	17 132	~	Totals,	1

Representatives in the General Court — Continued.

Fourteenth	Dist	rict	Charles H. Burns of Lowell, Demo- cratic.	Charles J. Wier of Lowell, Republi- can.	All others.	Fifteent	h	Distr	ict.		John F. Meehan of Lowell, Demo- cratic.	William II. Thayer of Lowell, Re- publican.	All others.
Dracut, LOWELL, — Ward I, Precinct " l, " " I, " Totals,	1, 2, 3,	:	217 177 199 98 691	254 248 316 304 1,122	-	LOWELL, – Ward 2, Prec " 2, " 2, " Totals,	ine	t 1, 2, 3,	:	:	0.41	163 62 94 319	

Sixteenth District.	Martin F. Conley of Lowell, Demo- cratic.	William Hall of Lowell, Republi- can.	All others.	Martin F. Conley of Lowell, Demo-catic.  William Hall of Lowell, Republican.	All others.
Lowell,— Ward 4, Precinct 1,	316 341 346 304	106 69 96 86	-	$ \begin{array}{c ccccccccccccccccccccccccccccccccccc$	- - -

Seventeenth District.	William H. I. Hayes of Lowell, Repub- lican. James O'Flahayan or Lowell, Demo- cratic.	Hercule A. Tonpin of Lowell, Demo- cratic. Clarles F. Varnum of Lowell, Repub- lican.	Seventeenth District — Con.	William H. I. Hayes of Lowell, Repub- lican. James O'Fialavan cratic.	Hercule A. Toupin of Lowell, Demo- cratic. Charles F. Varnum of Lowell, Repub- lican.	All others.
Lowell,— Ward 3, Precinct 1,	361 93 368 81 423 62 267 165 192 316 176 145	127 388 - 100 380 - 65 442 - 357 138 - 292 154 - 251 106 -	LOWELL—Con. Ward 7, Precinct 1, " 7, " 2, " 2, " 3, Totals,	273   151 197   223 273   176 2,530   1,412	131 253 211 172 238 195 1,772 2,228	-

Representatives in the General Court - Continued.

Eighteenth District.	Albert F. Grant of Lowell, Republi- can.	Harry W. Tewks-bury of Lowell, Democratic.	All others.	Eighteenth Dis- trict Con.	Albert F. Grant of Lowell, Republi- can.	Harry W. Tewks- bury of Lowell, Democratic.	All others.
LOWELL, — Ward 8, Precinet 1,	381 375	69 69	-	Lowell — Con. Ward 8, Precinct 3, Totals,	277	210 348	-

Nineteenth District.	Thomas L. Dickey of Lowell, Demo- cratic.	William H. Downs of Lowell, Repub- lican Independ- ent.*	William E. Westall of Lowell, Repub- lican.	All others.	Nineteenth Dis- trict—Con.	Thomas L. Dickey of Lowell, Demo- cratic.	William H. Downs of Lowell, Repub- lican Independ- ent.*	William E. Westall of Lowell, Repub- lican.	All others.
Billerica, — Precinct I, LOWELL, —	30 135	14 24	160 130	-	Lowell - Con. Ward 9, Precinct 3, Tewksbury,	212 71	101 22	233 124	-
Ward 9, Precinct 1, 9, 2, .	178 124	83 72	241 273	-	Totals,	750	316	1,161	-

Twentieth District.	Winfield R. Lang of Woburn, Demo- cratic.	John B. Lewis, Jr of Reading, Inde- pendent Citizens. Democratic.	Andrew Roscoe Linscott of Wo- burn, Republi- can.	George A. Shack- ford of Reading, Republican.	All others.
Burlington,	17 14	22 36	66 75	47 89	-
Reading	136	348	598	669	11
Reading,	19	43	124	98	-
Ward I,	235	277	162	114	_
" 2,	212	255	219	140	-
" 3,	217	265	222	128	
"4,	153	203	250	15I	-
" 5,	90	120	60	68	-
"6	50	113	236	143	-
" 7,	78	90	61	47	-
Totals,	1,221	1,772	2,068	1,694	11

<sup>\*</sup> Nomination Paper.

Representatives in the General Court — Continued.

		י	ſwe	nty-	firsi	t Di	stric	ct.				Charles A. Dean of Wakefield, Democratic.	Edward E. Lee of Wakefield, Re- publican.	All others.
Wakefield, Precinct 1,	- :				:	:	:	:	:	:	:	969 75	758 203	-
Totals,	٠				٠							1,044	961	

Twenty-second District.	Andrew J. Burnett of Melrose, Re- publican. Sidney H. Buttrick of Melrose, Re- publican Inde-	pendent.* George W. Carr of Melrose, Demo- cratic. All others.	Twenty-second District—Con.	Andrew J. Burnett of Melrose, Re- publican.	Sidney H. Buttrick of Melrose, Re- publican Inde- pendent.* George W. Carr of Melrose, Demo- cratic.	All others.
MELROSE, — Ward 1,	111 130 201 124 136 121 155 119 155 87	66 - 90 -	MELROSE — Con. Ward 6, " 7, Totals,	237 239 1,234	70 120 63 76 714 518	-

Twenty-third District.	Frank A. Bayrd of Malden, Republi- can.	Herman Brandt of Malden, Socialist.	George I. Crane of Malden, Prohibi- tion.	Charles L. Daven- port of Malden, Republican.	Charles E. Dennett of Malden, Re- publican.	William G. J. Perry of Malden, Pro- hibition.	Horace F. Picker- ing of Malden, Prohibition.	Thomas P. Riley of Malden, Demo- cratic.	Calvin M. Verbeck of Malden, So- cialist.	John D. Williams of Malden, So- cialist.	All others.
MALDEN,— Ward 1,	498 25 29 508 194 190 328 219 407 131 214 153	34 8 23 18 23 6 16 25 39 17 17	56 5 7 29 16 14 30 18 43 9 27	510 27 34 525 201 189 337 221 361 124 209 157	462 20 22 466 185 153 308 201 311 111 195 135	32 75 21 17 16 26 22 35 10 13	44 5 6 24 12 16 26 8 22 7 12 5	216 421 290 289 133 194 114 107 139 52 134 128	56 16 26 25 27 8 27 8 27 31 43 16 23 50	52 18 26 25 24 13 25 30 52 16 16 45	1
Totals,	2,896	260	271	2,895	2,569	213	187	2,167	348	342	1

<sup>\*</sup> Nomination Paper.

Representatives in the General Court — Continued.

Twenty-fourth District.	James Chambers of Everett, Repub- lican.	F. Frederick Driscoll of Everett, Democratic.	Thomas J. Hawkins of Everett, Den- ocratic.	Leon S. Swift of Everett, Republi- can Independ- ent,*	William E. Weeks of Everett, Re- publican.	All others.
EVERETT, — Ward 1,	254 255 276 162 190 190 286	176 167 100 60 101 100 157	54 60 61 38 51 38 54	122 300 136 108 184 177 244	168 384 308 201 299 239 428	-
Totals,	1,613	861	356	1,271	2,027	-

Twenty-fifth District.	John P. Burke of Somerville, Dem- ocratic.	Henry T. Gallishaw of Somerville, Democratic.	John J. Higgins of Somerville, Re- publican.	Sidney B. Keene of Somerville, Re- publican.	Robert Luce of Somerville, Re- publican.	John J. McCarty of Somerville, Democratic.	John L. Mulholland of Somerville, So- cialist.	John D. Rusden of Somerville, So- cialist.	Bernard L. Sliney of Somerville, Socialist.	All others.
SOMERVILLE, — Ward I, Precinct I,  " 1, " 3, - 2, - 1, " 1, " 3, - 4, " 1, " 4, - 4, " 3, " 1, - 4, " 3, " 2, - 1, " 4, " 1, - 2, " 5, " 1, - 2, " 5, " 2, - 3, " 5, " 3, - 3,	114 40 73 234 70 136 97 49 87 87 210	108 35 74 205 67 125 106 47 75 75	351 190 145 21 428 402 439 327 535 197 175	314 173 133 10 405 378 428 428 508 195 152	330 183 138 15 421 401 446 338 529 208 170	110 31 76 220 71 123 82 42 67 64 153	15 3 7 5 8 23 21 22 23 12 6	8 3 7 4 9 17 22 20 19 14 6	17 3 9 4 11 18 18 16 19 12 33	3
Totals,	1,197	1,080	3,210	3,019	3,179	1,039	145	129	160	3

Twenty sixth District.	Charles E. Blaisdell of Somerville, Socialist. Charles V. Blanch- ard of Somerville,	Stephen H. Davis of Somerville, So- cialist.  Alval. E. Dearborn	of Somerville, Democratic. Thomas M. Nolan of Somerville, Democratic.	Joseph P. Phillips of Somerville, Democratic.	Richard Pigott of Somerville, So- cialist.	William H. Smith of Somerville. Re- publican.	William L. Waugh of Somerville, Republican.	All others.
Somerville, — Ward 2, Precinct 1,	9 22 13 11 13 7 32 40 20 35 21 31 11 49 35 586 154 2,400	3 12 5 8 6 29 9 21 1 14 3 14 0 54	164 202 208 235 118 144 145 171 89 101 76 67 67 60 61 126 109 990 1,089	238 243 164 196 91 64 66 113	15 8 92 16 15 12 29	100 175 128 443 370 334 448 544	31 121 69 371 353 339 439 532 2,255	1 2

<sup>\*</sup> Nomination Paper.

# Representatives in the General Court — Continued.

Twenty seventh District.	Barker B. Howard of Medford, Re- publican.	Whitfield L. Tuck of Winchester, Democratic.	All others.	Twenty Distric			Barker B. Howard of Medford, Re- publican.	Whitfield L. Tuck of Winchester, Democratic.	All others.
Medford,— Ward 3,	292 403 71	80 67 9	-	Winchester, Totals,			706	315 471	-

Twenty-eighth District.	Charles H. Brown of Medford, Re- publican.  Lawrence E. Fitz- patrick of Med- ford, Citizens.  Democratic.	Twenty-eighth District - Con.	Charles H. Brown of Medford, Re- publican. Lawrence E. Fitz- patrick of Med- patrick of Med- Democratic.
Medford, — Ward I,	. 203 147 . 316 218 . 143 188 . 126 133	MEDFORD — Con. Ward 5,	. 275 146 - 109 57 - 1,172 889 -

	Twenty-ninth District.										Horace Dexte Hardy of Arling ton, Republican	All others.					
Arlington, Lexington,	Arlington,											:	1,072 468				
Totals,				•												1,540	1

Thirtieth District.	Clarence L. Connors of Watertown, So- cialist. George C. Flett of Behnont. Demo-	cratic. Joseph O. Wellington of Belmont, Republican. All others.	Thirtieth District - Con.	Clarence L. Connors of Watertown, So- cialist.	George C. Flett of Behnont, Demo- cratic.	Joseph O. Welling- ton of Belmont, Republican.	All others.
Belmont,— Precinet 1,	1 2	80   174 - 222 -	Watertown, Totals,	100	781	935	<u>-</u>

Representatives in the General Court — Continued.

#### Middlesex County - Concluded.

	ני	Гhir	ty-f	ìrst	Dis	tric	t.			James A. Jones of Stoneham, Re- publican.	Joshua T. Nowell of Stoneham, Citizens.	All others.
Stoneham,										724	488	-
Totals,									. [	724	488	

#### Nantucket County.

		F	'irst	Dis	stric	et.				Ellenwood B. Cole- man of Nantucket, Republican.	William C. Dunham of Nantucket, Re- publican Inde- pendent.*	All others.
Nantucket,										307	289	1
Totals,									. [	307	289	1

#### Norfolk County.

First	Dis	tric	t.		William G. Courtenay of Needham, Democratic.	Joseph II. Soliday of Dedham, Re- publican.	All others.	Second Dis- trict.	Walter J. Cusick of Brookline, Demo- cratic.	Joseph Walker of Brookline, Re- publican.	Norman H. White of Brookline, Re- publican.	Harold Williams, Jr., of Brookline, Democratic.	All others.
Dedham, . Needham,	:	:	:	:	457 208	792 331	-	Brookline, Totals,	929	2,383	2,217	821 821	
Totals,	٠	٠			665	1,123	-	Totals,	020	-,000	1 2,21	621	_

Third District.	William C. Deagle of Hyde Park, So- cialist.	Frederick G. Katz mann of Hyde Park, Republican	Stephen Murphy of Hyde Park, Democratic.	All others.	Fo	Edward B. Draper of Canton, Re- publican.	All others.				
yde Park, 156 1,267 582		-	Canton, Milton,					510 800	7		
			582	_	Million, .	•	•		•	CUO	-

Representatives in the General Court — Continued.

Norfolk County - Continued.

Fifth District.	Charles W. Hanscon of Quincy, Socialist.	Eugene C. Hult- man of Quincy, Republican.	Alexander C. Smith of Quincy, Quincy Wage Earners.	All others.	Sixth District.		Jeremiah W. Dono- van of Quincy, Socialist.	James M. Flaherty of Quincy, Denno- cratic.	Edward J. Sandberg of Quincy, Republican.	All others.
QUINCY,— Ward 1, Precinct 1,	19 23 21 28 16 30 137	191 240 109 157 148 103	125 109 64 116 227 188		QUINCY, — Ward 4, Precinct I,	•	9 20 27 12 25 	290 220 112 93 99 814	78 149 571 170 130 1,098	

Seventh District.	Howard B. Burke of Weymouth, Socialist. Peter E. Sullivan of	Weymouth, Democratic. William H. Wall of Weymouth, Independent.	Russell B. Worster of Weymouth, Republican.	All others.	Eighth Distr	ict.	William H. Cronin of Braintree, Democratic.	Louis E. Flye of Holbrook, Repub- lican Independ- ent.*	Wallace Wilson of Braintree, Re- publican.	All others.
Weymouth,— Precinct 1,	26 12 11 10 15	65 25 120 13 281 15 90 10 143 15 209 15 908 93	153 154 230 144 174 115	-	Avon,		163 84 49 78 128 	234 164 167 341 1,034	85 158 157 50 45 495	-

Ninth I	Dist	trict	t.	James E. Foley of Randolph, Demo- cratic.	Edward J. Fuller of Sharon, Republi- can.	Alfred J. Williams of Stoughton, So- cialist.	All others.	Tenth	Dis	stric	t.		Fredrick L. Fisher of Norwood, Re- publican.	Richard E. Oldham of Norwood, Democratic.	All others.
Randolph, Sharon, Stoughton, Totals,	:	:	:	484 40 398 922	257 348 510 1,115	$ \begin{array}{r}     33 \\     1 \\     102 \\ \hline     136 \end{array} $	-	Norwood, . Walpole, . Westwood,	:	:	:	:	515 295 112 	603 243 44 890	-

NUMBER OF VOTES RECEIVED BY EACH CANDIDATE FOR A STATE OFFICE AT THE ANNUAL STATE ELECTION, NOV. 6, 1906 — Continued.

Representatives in the General Court — Continued.

# Norfolk County-Concluded.

Ele	ve	nth	Dist	rict	·,		Fred O. Johnson of Wellesley, Re- publican.	All others.	Twelftb	D	istri	ct.		William R. Collom of Franklin, So- cialist.	Bradley M. Rock- wood of Franklin, Republican.	All others.
Dover,							67	-						19	101	-
Medneld,		•		•	•	•	184	-	Foxborough,		•	•	•	47	271	1.
Medway,	•	•		•	•		276	3	Franklin,		•	٠	•	128	507	1
Millis, .				•	•	•	134	-	Plainville,	٠	•	•	•	14	145	-
Norfolk,			•	•	•		82	-	Wrentham,	•		•	•	8	163	-
Wellesley,	٠			•			511	1	m )						1.105	
Totals,							1,254	4	Totals,	•	٠	•	•	216	1,187	1

#### Plymouth County.

		F	'irst	Dis	strie	et.			Alfred S. Burns of Plymouth, Demo- cratic.	Herbert Morissey of Plymouth, Re- publican.	All others.
Plymouth,									680	677	-
Totals,									 680	677	-

Secon	d I	Disti	rict.		Nathaniel Morton of Pembroke Democratic.	Joseph John Shepherd of Pembroke, Republican.	All others.	Third Dist	crict.		William H. Brown of Cohasset, Democratic.	Harry E. Mapes or Cohasset, Republican.	All others.
Duxbury,					33	160	-	() 1	43		007	91.)	
Marshfield, Norwell,	•	•	•	•	31 40	136 101	-	Cohasset (Norfolk   Hingham,	county),		207 354	$\frac{312}{428}$	· -
Pembroke,	:	•	•	•	42	95	_	Hull,		:	54	147	ΙŪ
Scituate,	•	•		•	98	181				٠			
. artitute,	•	•	•	•		ICX		Totals, .			615	887	-
Totals,					247	673	-	2	•		3.00		1

# Representatives in the General Court — Continued.

# Plymouth County-Continued.

Fourth	Dis	stric	t.	George A. Lucas of Hanover, Demo- cratic.	Melvin S. Nash of Hanover, Repub- lican.	Franklin H. Wentworth of Hanson, Socialist.	All others.	Fifth District.	Joseph D. Benson of Whitman, Dem- ocratic.	E. Alden Dyer of Whitman, Repub- lican.	Edward L. Morrell of Whitman, So- cialist.	All others.
Hanover, Hanson, Rockland Precinct 1, " 2, Totals,	; <del>.</del>	: : : : : : : : : : : : : : : : : : : :	:	6 3 60 67 136	249 80 278 321 928	74 126 333 248 781		Abington,— Precinct 1,	66 89 234 389	218 190 522 930	93 141 428 662	-

Sixth	Dis	stric	et.		Robert T. Delano of Wareham, Re- publican.	Abner Harlow of Mattapoisett, Democratic.	All others.	Sevent	h D	istr	ict.		Joseph E. Beals of Middleborough, Republican.	George Fox Tucker of Middlebor-ough, Independent.	All others.
Carver,					49	28	-	Halifax,					35	16 70	-
Lakeville, Marion,	•	•	•	•	$\frac{46}{129}$	11 30	-	Kingston, Middlebore	· ·	•	•	•	181	70	-
Mattapoisett,	•	•	•	•	84	91	-	Precinct 1,		,—			42	8	-
Rochester,	:	•	•	•	61	21	-	" 2,	:	•	•	•	341	454	
Wareham,	:	Ċ	:	÷.	240	194	1	Plympton,	:	÷	Ċ	:	48	12	-
Totals,					609	375	1	Totals,					647	560	=

Eighth District.	Roland M. Keith of Bridgewater, Re- publican.	Matthew Meade of East Bridge- water, Demo- cratic.	All others.	Ninth District.	Edward Gilmore of Brockton, Demo- cratic.	George A. Monk of Brockton, Social- ist. Frank E. Packard of Brockton, Re- publican.	All others.
Bridgewater, East Bridgewater,	. 489 247 157 . 893	189 162 77 428	-	BROCKTON, — Ward 3, Precinct A,	326 128 459 238 1,151	282 215 153 332 69 60 97 249 601 856	

Representatives in the General Court — Continued.

# Plymouth County - Concluded.

Tenth District.	James Sidney Allen of Brockton, Re- publican.	Frederick H. Bhul- chard of Brock- ton, Republican.	Portus B. Hancock of Brockton, Democratic.	Walter E. Jocoy of Brockton, Social- ist.	Joseph W. Kelley of Brockton, So- cialist.	Henry Stanley Packard of Brock- ton, Democratic.	All others.
BROCKTON, — Ward I, Precinct A,	193 352 247 227 81 151	189 277 190 176 78 106	314 343 311 414 316 366 2,064	69 47 34 71 93 100	78 49 36 64 120 99	160 124 118 210 201 208	-

Eleventh District.	Ezra W. Clark of Brockton, Repub- lican.	Thomas F. Lynch of Brockton, So- cialist.	Patrick F. McMahon of Brockton, Dem- ocratic.	All others.	Eleventh District - Con.	Ezra W. Clark of Brockton, Repub- lican.	Thomas F. Lynch of Brockton, So- cialist.	Patrick F. McMahon of Brockton, Dem- ocratic.	All others.
Brockton, — Ward 6, Precinct A, . " 6, " B, . " 7, " A, .	161 332 381	212 310 158	79 86 68	-	BROCKTON — Con. Ward 7, Precinct B, . Totals,	285 1,159	226 906	302	- - -

#### Suffolk County.

First District.	William Bithell of Boston, Socialist.	Lewis B. McKie of Boston, Repub- lican.	Joseph J. Murley of Boston, Demo- cratic.	Thomas F. Rice of Boston, Demo- cratic.	Gilbert M. Stalker of Boston, Repub- lican.	David G. Taylor of Boston, Socialist.	All others.
Boston, - Ward I, Precinct I,	3 3	174 221	106 69	108 65	156 221	8	-
" 1, " 2. · · · · · · · · · · · · · · · · · ·	5	345	130	132	321	6	-
- " i'. " i'. i i i i	9	306	112	148	250	4	-
" i, " 5,	3	188	234	179	158	6	-
" 1, " 6,	12	56	333	288	48	15	-
" 1, " 7,	6	172	334	310	142	8	-
" 1, " 8,	17	162	354	325	136	22	-
" 1, " 9,	3	147	116	178	99	6	
Totals,	61	1,771	1,818	1,733	1,531	79	-

Representatives in the General Court — Continued.

Second District.	Michael H. Fitz- gerald of Boston, Democratic.	Andrew P. Hickey of Boston, Social- ist.	David H. Irving of Boston, Republi- can.	Charles E. Paterson of Boston, Republican.	Abraham Segal of Boston, Socialist.	John F. Sullivan of Boston, Demo- cratic.	All others.
Boston,— Ward 2, Precinct 1,  " 2, " 3, " 2, " 3, "	233 163 228 254 209 201 370 317	7 7 12 6 11 8 9 19	43 23 43 45 38 79 32 61	37 23 42 45 38 90 31 56	10 3 14 3 12 1 6 24	247 166 233 245 209 218 374 299	

Third District.	Michael J. Eagan of Boston, Demo- cratic.	Daniel J. McDonald of Boston, Demo- cratic.	James A. Moulton of Boston, Re- publican.	Patrick F. O'Neil of Boston, Socialist.	Dearborn F. Rich- ards of Boston, Republican.	All others.
" 3, " 2,	. 190 . 335 . 305 . 395 . 388 . 295	174 315 282 401 375 276	144 45 66 18 29 11	11 19 - 18 - 11 17 - 10	123 30 66 15 25 7	
Totals,	. 1,908	1,823	313	86	266	-

Fourth District.	Gardner Bates of Boston, Republi- can.	Timothy J. Buckley of Boston, Demo- cratic.	Thomas J. Carey of Boston, Socialist.	James J. McFagne of Boston, Social- ist.	William F. Murray. Jr., of Boston, Democratic.	Jeremiah Ryan of Boston, Socialist.	Richard S. Teeling of Boston, Demo- cratic.	Roger P. Tobey of Boston, Republi- can.	Charles E. Winston of Boston. Repub- lican.	All others.
Boston, — Ward 4, Precinct 1, " 4, " 2, " 4, " 3, " 4, " 4, 4, " 6, " 4, " 6, " 5, " 2, " 5, " 3, " 5, " 4, " 5, " 5, " 5, " 5, " 5, " 6,	39 100 116 55 19 65 135 70 12 68 42 41	267 147 213 232 225 171 200 350 271 132 316 229	6 5 7 9 7 7 10 8 3 9 11 7	6 6 6 6 11 7 7 11 10 6 92	250 141 208 224 222 164 176 351 272 119 260 197	787853764896 78	264 145 232 247 240 179 170 322 238 115 246 194	25 80 98 41 15 53 110 62 10 59 33 39	27 83 98 44 16 57 112 62 12 58 30 40	

Representatives in the General Court — Continued.

Fifth District.	Thomas F. Driscoll of Chelsea, Dem- ocratic.	Peter A. Kiernan of Chelsea, Re- publican.	John W. Sawyer of Chelsea, Social- ist.	All others.	Fifth District—Con.	Thomas F. Driscoll of Chelsea, Dem- ocratic.	Peter A. Kiernan of Chelsea, Re- publican.	John W. Sawyer of Chelsea, Social- ist.	All others.
CHELSEA,— Ward 1, Precinct 1, " 1, " 2, 2, " 1,	150 330 267	166 155 202	26 27 35	-	CHELSEA — Con. Ward 2, Precinct 2, Totals,	14I 888	195 718	30	-

Sixth District.	Guiseppe Accet- tullo of Boston, Republican Citi- zens.*	Anthony Albanese of Boston, Re- publican Citi- zens.*	Sanuel L. Bailen of Boston, Demo- cratic Independ- ent.*Republican.	Thomas J. Grady of Boston, Demo- cratic.	Philip J. McGonagle of Boston, Demo- cratic.	Luigi Perriello of Boston, Repub- lican Citizens.*	Jerome A. Petitti of Boston, Demo- cratic Independ- ent. *Republican.	William T. Todd of Boston, Republi- can Citizens.*	All others.
BOSTON,— Ward 6, Precinct 1,	77 4 4 8 15 8 2 2	1 1 4 4 6 9 7 2 34	39 86 51 42 111 130 128 62 649	146 187 182 206 195 93 140 121	135 161 174 158 203 84 209 132	3 3 9 7 1 9 3 4 4 39	55 120 98 103 126 104 85 79	4 8 3 11 9 57 10 5	

Seventh District.	Bartholomew A. Erickley of Boston, Democratic	Solomon Helpern of Boston, Republi- can.	John J. McEttrick of Boston, Social- ist.	John Quinn, Jr., of Boston, Demo- cratic Independ- ent.*	All others.
Boston, — Ward 7, Precinct 1,	40 118 178 113 208 128	42 32 29 24 3 9	1 3 8 9 4 3 	69 117 146 141 185 161	-

Representatives in the General Court — Continued.

Eighth District.	Harry H. Baird of Boston, Republi- can Citizens.* William H. Blan- chard of Boston, Republican Citi-	zens.* Joe Feldman of Boston, Socialist Citizen.* Louis Harrison of Boston, Republi-	am osto n Ci	Boston, F s Indepe Candida nocratic C	Jacob Levenson of Boston, Socialist Citizen.  Martin M. Lonas- ney of Boston, Democratic.	Robert K. McKirdy of Boston, Demo- cratic. Richard B. Stanley on Boston, Re- publican.	All others.
BOSTON, — Ward 8, Precinct 1, " 8, " 2, " 8, " 3, " 8, " 4, " 8, " 5, Totals,	70 10 8	1 5 2 66 8 9 77 10 12 75 10 12 75 17 11 4 18 13 8 68 54	16 11 20 21	110 72 85 218 258 167 910	9 393 17 346 10 234 15 396 21 278 23 408 95 2,055	344 8 336 57 206 144 337 29 213 37 380 44 1,816 319	-

Ninth District.	Timothy F. Calla- han of Boston, Democratic.	George H. Gardner of Boston, Re- publican.	Abraham Meyer of Boston, Republi- can.	George E. Roewer, Jr., of Boston, So- cialist.	Joseph Spero of Boston, Socialist.	Daniel L. Sullivan of Boston, Demo- cratic.	All others.
Boston,—  Ward 9, Precinct 1,	237 299 234 345 229 163 289	70 68 13 44 139 148 25	115 75 38 56 130 131 34 579	22 15 11 14 18 11 2 93	18 13 15 9 14 10 5	213 281 205 326 202 175 298	-

Tenth District.	Peter E. Deehan of Boston, Demo- cratic. J. Bernard Ferber of Boston, Re-	publican. Malcohn E. Nichols of Boston, Re- publican.	Robert J. Wright of Boston, Demo- eratic.	All others.	Tenth District - Con.	Peter E. Deehan of Boston, Demo- cratic.	J. Bernard Ferber of Boston, Re- publican.	Malcolm E. Nichols of Boston, Re- publican.	Robert J. Wright of Boston, Demo- cratic.	All others.
Boston, — Ward 10, Precinct 1,	149   5 107   12 77   12 60   15 44   15 59   22	5   129 6   150 3   143	151 128 84 72 56 74		BOSTON — Con. Ward 10, Precinct 7, " 10, " 8, " 10, " 9, Totals,	91 153 66 806	434 385 363 2,027	$ \begin{array}{r} 418 \\ 368 \\ 354 \\ \hline 1,974 \end{array} $	101 159 87 912	

<sup>\*</sup> Nomination Paper.

Representatives in the General Court - Continued.

Eleventh District.	March G. Bennett of Boston, Repub- lican.	Grafton D. Cushing of Boston, Repub- lican.	William L. Dailey of Boston, Demo- cratic.	Thomas F. Walsh of Boston, Demo- cratic.	H. A. Westall of Boston, Socialist.	All othors
BOSTON.— Vard II, Precinct I,	258 166 202 324 267 209 295	251 150 197 325 277 199 305 314	151 112 158 80 18 16 33	141 106 155 88 11 17 29	21 23 18 6 2 1	
" 11, " 8,	299 496 2,516	2,520	53	613	80	\ .

Twelfth District.	William E. Chester of Poston, Repub- lican.	Fred A. Ewell of Boston, Demo- cratic.	Dennis J. Griffin of Boston, Demo- cratic.	Henry Heinmann of Boston, Social- ist.	Charles W. Paradise of Boston, Repub- lican.	All others.
BOSTON,—  Fard 12, Precinct 1,	294 259 126 243 184 151 78	163 139 115 186 141 306 274	130 74 170 173 125 289 307	21 8 6 12 7 14	284 294 119 248 189 147 64	-
Totals,	1,335	1,324	1,268	77	1,345	-

Thirteenth District.	William L. Newton of Boston, Demo- eratic. James F. Powers of Boston. Demo- eratic.	John J. Walsh of Eoston, Socialist. All others.	Thirteenth District - Con.	William L. Newton of Boston, Demo- cratic. Janes F. Powers of Boston, Demo- cratic.	John J. Walsh of Boston, Socialist. All others.
BOSTON, Ward E3, Precinct 1,	263 248 191 206 180 219 266 303 343 325	15   1   24   -   30   -   32   -	Boston — Con. Ward B., Precinct 6,	214 239 202 284 274 276 2,026 2,100	31 - 30 - 33 - 213 1

Representatives in the General Court — Continued.

Fourteenth District.	Willian A. Buckley of Boston, So- cialist.	John J. Driscoll of Boston, Demo- cratic.	Arthur H. Farrell of Boston, Re- publican.	William P. Higgins of Boston, Demo- cratic.	George A. Wall of Boston, Repub- lican.	All others.
Boston, Ward 14, Precinct 1,	15 14 18 19 29 18 20 16	374 388 234 222 257 212 319 291	57 29 55 103 119 114 100 126	321 335 239 219 242 183 286 304	56 23 55 102 238 124 120 134	

Fifteenth District.	John F. Molloy of Boston, Socialist.	Patrick H. O'Con- nor of Boston, Democratic.	Daniel J. Sullivan of Boston, Re- publican.	William R. Taylor of Boston, Re- publican.	John H. Toland of Boston, Demo- cratic.	All others.
Boston,— Ward 15, Precinct 1,	10 26 20 9 16 14 28 21	193 390 294 268 299 208 307 265	34 14 39 52 46 101 95 79	36 13 43 55 68 114 102 92 523	182 330 284 256 310 213 337 245 	-

Sixteenth District.	Joseph Ballam of Boston, Socialist.	Michael J. Collins of Boston, Demo- cratic Citizens.*	James F. Davern of Boston, Republi- can.	William J. Lyons of Boston, Demo- cratic.	John M. McDonald of Boston, Demo- cratic.	Malcolm Mont- gomery of Boston, Socialist.	Simon C. Weil of Boston, Republi-	All others.
BOSTON, — Ward 16, Precinct 1,	7 8 13 13 12 9 12	99 181 208 63 58 25 47	66 70 112 239 187 315 210	151 259 319 161 239 105 348 1,582	142 277 377 193 177 96 202	12 12 13 9 17 8 22	74 78 102 256 201 321 165 1,197	

Representatives in the General Court — Continued.

Seventeenth Di	stric	t	Thomas H. Brophy of Boston, Socialist.	James J. Conboy of Boston, Demo- cratic.	Michael S. Drew of Boston, Demo- cratic Citizens.*	George A. Lowe of Boston, Republi- can.	Michael J. McEttrick of Boston, Democratic.	William H. Murphy of Boston, Demo- cratic Citizen.*	Herbert D. Sterling of Boston, Re- publican.	Nicholas J. Sullivan of Boston, Social- ist.	All others.
Boston,— Ward 17, Precinct 1,			8 7 5 14 5 4 21 22 31 	215 206 114 131 175 207 217 288 149	10 36 18 43 48 14 31 29 29	30 22 109 153 27 14 29 75 92 551	141 192 190 277 178 144 213 291 273	138 97 54 116 109 104 205 222 109 1,154	25 21 110 163 33 11 30 63 88	3 4 3 6 3 - 1 8 9	1

Eighteenth District.	Daniel J. Curley, Jr., of Boston, Democratic.	Louis Ehrets of Boston, Republi- can.	Thomas J. Fay of Boston, Demo- cratic.	Francis Juggins of Boston, Republi- can.	All others.	Eighteenth District - Con.	Jr., of Boston, Democratic.	Louis Ehrets of Boston, Republi- can.	Thomas J. Fay of Boston, Demo- cratic.	Francis Juggins of Boston, Republi- can.	All others.
Boston, — Ward 18, Precinct 1, " 18, " 2, " 18, " 3, " 18, " 4,	203 195 122 201	116 146 200 167	228 185 133 206	155 151 200 189		" 18, " 6, _	360 361 1,442	52 159 840	345 405 1,502	70 217 982	- - -

Nineteenth District	Florence J. Driscoll of Boston, Democratic.	Henry Friedman of Boston, Socialist.	William F. Leh- mann of Boston, Socialist.	Daniel J. McCarthy of Boston. Demo- cratic.	Charles E. Pray of Boston, Republi- can.	All others.
ROSTON,— Vard 19, Precinct 1,	340 216 401 - 366 251 295	27 14 11 15 17 24	32 22 16 14 18 25	327 192 407 350 204 286	140 76 36 40 100 125	2 -
" 19, " 7,	438 406 288	20 20 21	26 54 221	455 374 281 2,876	58 83 99	-

NUMBER OF VOTES RECEIVED BY EACH CANDIDATE FOR A STATE OFFICE AT THE ANNUAL STATE ELECTION, NOV. 6, 1906 — Continued.

Representatives in the General Court — Continued.

Twentieth District.	Edward J. Barrett of Boston, Demo- cratic.	Henry J. Dixon of Boston, Demo- cratic.	Harry H. Ham of Boston, Republi- can.	William Hoag of Boston, Republi- can.	Robert W.Jaeger of Boston, Socialist.	Charles Addison Malley of Boston, Republican.	Charles H. Spear of Boston, Socialist.	Maurice J. Walsh of Boston, Demo- eratic.	All others.
Boston,-	930	200	0*1	431	43	6.11	10	2.76	
Ward 20, Precinct 1,	320 357	$\frac{280}{310}$	351 368	421 334	$\frac{42}{17}$	321 328	16 16	289 296	-
	324	319	330	317	35	285 285	5	306	_
	486	403	142	141	11	127	$1\frac{3}{2}$	374	_
11 00 11 5	346	337	337	322	26	326	28	317	_
	391	413	326	310	17	310	$\overline{17}$	361	1 =
44 30 44 5	244	263	241	250	14	237	îi	216	
" 20, " 1, s, : :	162	158	470	460	6	505	6	204	
· 20, · 9,	269	263	465	447	13	479	65	259	-
" 20, " 10, "	141	140	598	588	10	584	14	111	_
" 20, " 11,	155	156	204	215	11	263	15	194	-
Totals,	3,195	3,042	3,832	3,835	202	3,765	205	2,927	-

Twen	ty-fi	rst D	istr	ict.	Fred E. Bolton of Boston, Republi- can.	Edward E. Brown of Boston, Demo- cratic.	Leonard J. Higgins of Boston, So- cialist.	Henry D. O. Kurrus of Boston, Democratic.	Edwin T. McKnight of Boston, Re- publican.	All others.
Boston, Ward 21, P. (21, 21, 21, 21, 21, 21, 21, 21, 21, 21,	recin	ct 1, 2, 3, 4, 5, 6, 7, 8, 9, 10, 11, 12,			227 181 178 248 233 264 235 263 275 196 171	173 169 193 145 150 103 199 83 124 101 92	14 9 12 12 17 10 14 6 8 11 3	155 153 169 139 142 86 185 65 116 81 88	216 166 154 228 214 266 213 231 256 187 153 121	1
Totals,					 2,612	1,646	126	1,479	2,405	1

Twenty-second District.	Carl Engelke of Boston, Socialist.	John Harding of Boston, Socialist.	John L. Kelly of Boston, Demo- cratic.	John A. Kopp of Boston, Demo- cratic.	daeob H. Mock of Boston, Republi- can.	Walter A. Webster of Boston, Re- publican.	All others.
BOSTON, -		1					
Ward 22, Precinct 1,	18	14	249	179	386	387	-
" 22, " 2,	23	26	373	331	200	211	-
" 22, " 3,	7	9	305	264	80	87	-
" 22, " 4,	19	19	189	231	308	309	-
" 22, " 5,	30	31	258	237	268	281	~
" 22, " 6,	14	11	167	91	344	348	-
" 22, " 7,	5	6	118	98	303	325	-
" $\frac{22}{3}$ , " $\frac{8}{3}$ ,	27	29	256	244	213	118	-
Totals,	143	145	1,915	1,675	2,102	2,066	_

Representatives in the General Court — Continued.

Twenty-third District.	John J. Conway of Boston, Demo- eratic. John B. Godvin of Boston, Demo-	J. Henry Leonard of Boston, Republican. A. S. Parker Weeks of Boston, Remaining	All others.	Twenty- third Distr — Cou.		John J. Conway of Boston, Demo- cratic.	John B. Godvin of Boston, Demo- cratic.	J. Henry Leonard of Boston, Re- publican.	A. S. Parker Weeks of Boston, Re- publican.	All others.
Boston, - Ward 23, Precinct 1, " 23, " 2, " 23, " 3, " 23, " 4,	120 135 311 405 206 296 306 321 295 248	2   105   90 3   141   109 188   190	-	Boston — C Ward 23, Preci " 23, " " 23, "	net 7, 8, 9,	169 331 245	87 94 130	323 261 93	364 300 115	
23, 5, 23, 6,	295   248   254   120		-	Totals, .	•	2,237	1,836	1,986	2,126	_

Twenty-fourth District	Gideon B. Abbott of Boston, Re- publican.	Joseph H. Allen of Boston, Socialist.	Henry S. Clark of Boston, Republi- can.	Jeremiah J. Coffey of Boston, Demo- cratic.	Dennis J. Driscoll of Boston, Demo- cratic.	Charles F. M. Malley of Boston, Democratic.	Sannel H. Mildram of Boston, Re- publican.	All others.
Boston,— Ward 24, Precinct 1,	117 168 258 296 332 250 317 243 268 305 304 245	21 32 17 23 10 10 15 10 37 17 18 31	116 158 224 260 282 216 310 226 253 208 281 288	278 192 120 139 107 152 115 143 95 123 149	260 189 145 166 129 156 122 113 152 94 169 150	258 187 131 136 139 175 131 120 146 119 134	111 198 240 280 278 210 294 227 228 289 279 232	3
Totals,	3,103	241	2,862	1,728	1,845	1,827	2,860	3

Twen	ty-fl	fth I	Distr	rict.	Patrick H. Barry of Boston, Demo- cratic.	Michael J. Coyle of Boston, Demo- cratic.	William J. Coyne of Boston, Social- ist,	Charles D. B. Fisk of Boston, Re- publican,	Lewis J. Hewitt of Boston, Republi- can.	All others.
BOSTON, Ward 25, P " 25, P " 25, P " 25, P 25, P 25, P 25, P	recine	ct 1, 2, 3, 4, 5, 6,	:	:	228 102 - 99 247 290 316 309	263 130 108 291 319 294 307	32 16 13 28 12 28 14	274 366 336 75 176 312 193	268 337 292 86 149 336 172	
Totals,					1,591	1,707	143	1,732	1,640	-

Representatives in the General Court — Continued.

# Suffolk County-Concluded.

Twenty-sixth Dist	rict: Alfred W. French of Chelsea, So- cialist.	William M. Robinson of Chelsen, Republican.	Twenty-sixth District - Con.	Alfred W. French of Chelsen. So- cialist.	William M. Robin- son of Chelsea. Republican. All others.
CHELSEA, — Ward 3, Precinct 1, " 3, " 2, " 4, " 1,	81 	468 - 205 - 201 -	CHELSEA — Con. Ward 4, Precinct 2, Totals,	258	376 - 1,340 -

Twenty-seventh District.	Deloss M. Bristol of Winthrop, Re- publican.	Ernest H. Pierce of Revere, Republi- can.	All others.	Twenty-seve		Dis	-	Deloss M. Bristol of Winthrop, Re- publican.	Ernest H. Pierce of Revere, Republi- can.	All others.
CHELSEA, — Ward 5, Precinct 1,	340 271	369 290	-	Revere — Con. Precinet 3, . " 4, . Winthrop, .	:	:	:	240 286 1,056	274 345 792	2 -
Precinct I,	329 269	402 333	=	Totals,				2,791	2,805	2

#### Worcester County.

First	Dis	stric	t.		James H. Gafney of Petersham, Dem- ocratic.	James Oliver of Athol, Republi- can.	All others.	First Di	stri	ict—	Con.		James H. Gafney of Petersham, Dem- ocratic.	James Oliver of Athol, Republican.	All others.
Athol,— Precinct 1,	:	:	:	:	126 224 31 87 16	277 463 50 67 39		Royalston, Precinct 1, " 2, Totals,	- :	:	:	:	$\frac{6}{17}$	61 24 981	-

Representatives in the General Court — Continued.

Worcester County-Continued.

Second Dis- trict.	Atherton D. Converse of Winchendon, Republican.	George N. Dyer of Gardner, Demo- cratic.	William F. Learned of Gardner, Re- publican.	George S. Stone of Templeton, Dem- ocratic.	All others.	Second District - Con.	Atherton D. Converse of Winchendon, Republican.	George N. Dyer of Gardner, Demo- cratic.	William F. Learned of Gardner, Re- publican.	George S. Stone of Templeton, Dem- ocratic.	All others.
Ashburnham, .	121	62	135	39	-	Templeton — Con.					
Gardner,						Precinct 2,	40	27	51	29	-
Precinct 1,	280	206	367	74	-	" 3,	9	37	11	44	-
" 2,	303	358	392	207	-	" 4,	112	54	111	74	-
	160	146	246	53	-	Winchendon,	634	248	365	114	-
Templeton, —	11717				1 1						

Third District.						Alvin F. Bailey of Barre, Republi- can.	All others.	Third :	Dist	rict.	— Co	n.	Alvin F. Bailey of Barre, Republi- can.	All others.	
Barre, . Holden,							223	-	Rutland, .					100	-
Holden,						.	219	-	Sterling, .					147	-
Hubbardsto	n,					-	106	-	Westminster,					147	1
						- 1	49	-							
Oakham, Princeton,							79	- 1	Totals, .					1,070	

Fourth Distric	t.	Charles B. Blair of Warren, Republi- can.	Timothy E. Kennedy of Hard-wick. Socialist.	Leander Morse of Brookfield, Dem- ocratic.	All others.	Fourth District - Con.	Charles B. Blair of Warren, Republi- can.	Thuothy E. Kennedy of Hard-wick. Socialist.	Leander Morse of Brookfield, Dem- ocratic.	All others.
Brookfield, — Precinct 1,		126 49 70 84 9 42	1 - 8 5 3 1	8 46 33 17	-	North Brookfield, Warren,— Precinct A,	 225 225 79 105 1,014	14 10. 8 	132 102 50 62 591	-

Representatives in the General Court — Continued.

	кер	resent				neral Court — Continued.	aued.		
Fifth Dist	rict		Alexis Boyer, Jr., of Southbridge, Democratic.	Felix Gatineau of Southbridge, Re- publican.	All others.	Fifth District-C	Con.	Alexis Boyer, Jr., of Southbridge, Democratic.	Felix Gatineau of Southbridge, Re- publican.
Charlton, Southbridge, .	:	: :	71 970	142 569	-	Sturbridge, Totals,		122	128 839
			of 10-	ř.,				of oo-	
Sixth Dist	rict	5.	William A. Bell of Leicester, Demo- cratic.	Frank Collette, Jr., of Spencer, Republican.	All others.	Sixth District-(	Con.	William A. Bell of Leicester, Demo- cratic.	Frank Collette, Jr., of Spencer, Re- publican.
Auburn, Leicester, — Precinct 1,		· ·	142 157 139 92	126 87 41 62	-	Paxton, Spencer,	: :	19 424 978	$ \begin{array}{r} 36 \\ 721 \\ \hline 1,073 \end{array} $
<u> </u>			02	02	_			1	1
Seventh Distri	ct.	Manrice P. Clare of Webster, Repub- lican.	William F. Hag- gerty of Webster, Democratic.	Andrew M. Walker of Webster, So- cialist.	ers.	Seventh District-Con.	Maurice P. Clare of Webster, Repub- lican.	William F. Haggerty of Webster, Democratic.	Andrew M. Walker of Webster, So- cialist.
		Manrice Webs lican.	Willian gerty Demo	Andrew of We cialist.	All others.		Maurice Webs lican.	William gerty Demo	Andrew of We cialist.
Dudley, Oxford,	:	Manrio 191 Webs	Willian 821 821 Benty Demo	Andrew of W cialist	i i All othe	Webster, Totals,	Maurice 89 44 Webs	Milliam 769 1,202	S c of We cialist.
Dudley, Oxford,		157 161	250 183	17 14		Webster, Totals,	862	769 1,202	59 90
Dudley, Oxford,	Daniel J. Dempsey	157 161	250 183	17 14 la		Webster,	544	₹   769   1,202	90 90 i.i.

Representatives in the General Court — Continued.

# Worcester County-Continued.

Nint	h I	Distr	rict.			George F. Birch of Milford, Republi- can.	Bartholomew J. Callahan of Northbridge, Democratic.	Charles E. Dewing of Milford. So- cialist.	Leonard T. Gaskill of Mendon, Re- publican.	Edward King of Milford, Demo- cratic.	William A. Youngson of Milford, Socialist.	All others.
Hopedale, Mendon,		:		:		375 90	38 20	11 6	376 96	45 16	7 5	-
Milford, . Northbridge,	:	:	:	:	:	$\frac{776}{414}$	824 381	76 8	644 419	905 286	52 4	-
Upton,	٠	•	٠	•	•	224	62	15	223	75	8	_
Totals,	٠	•	٠	٠		1,879	1,325	116	1,758	1,327	76	-

Tenth District.	George A, Corey of Clinton, Demo- cratic.	George Knorr of Clinton, Socialist.	Charles Mayberry of Clinton, Re- publican.	Arthur Ochmer of Clinton, Social- ist.	William James Potter of North-borough, Republican.	Thomas H. Reilly of Westborough, Democratic.	All others.
Berlin,	13 - 10 - 7 - 984 - 45	1 2 - 160 8	120 74 65 940 197	- 5 - 129 4	114 61 56 707 231	8 10 7 790	- - - 1
Southborough,	52 24 134 ——————————————————————————————————	1 15 188	146 96 362 2,000	9	133 86 356 	68 22 224 1,129	1 2

Eleventh Dis- trict.	Warren Blanchard of Leominster, Socialist.	Clesson Kenney of Leominster, Republican.	David Curtis Nick- erson of Leomin- ster, Republican.	Fred A. Rainville of Leominster, Socialist.	All others.	Eleventh District - Con.	Warren Blanchard of Leominster, Socialist.	Clesson Kenney of Leominster, Republican.	David Curtis Nick- erson of Leomin- ster, Republican.	Fred A. Rainville of Leominster, Socialist.
FITCHBURG, — Ward 6, Harvard, Lancaster,	205 8 9	315 95 153	330 78 126	185 7 6	-	Leominster, Lunenburg, Totals,	278 8 508	1,175 77 1,815	1,178 77 1,789	$\begin{array}{c c} 286 & 1 \\ 6 & - \\ \hline 490 & 1 \end{array}$

Representatives in the General Court — Continued.

## Worcester County - Continued.

Twelfth District.	James W. Alward of Fitchburg, Democratic.	Albert H. Burgess of Fitchburg, Re- publican.	Andrew Davidson of Fitchburg, So- cialist.	Vernon T. Esteu of Fitchburg, So- cialist.	Louis N. Fuller of Fitchburg, New Fitchburg County.	M. Frederick O'Con- nell of Fitchburg, Democratic.	Henry O. Sawyer of Fitchburg, Republican.	All others.
FITCHBURG, — Ward 1,	278 206 146 49 119 798	218 232 272 361 304 1,387	66 163 81 62 45 417	54 122 49 42 38 305	85 121 55 49 61 371	393 412 307 239 265 1,616	236 230 273 389 341 1,469	-

Thirteenth District.	Nicholas L. Beringer of Worcester, Democratic.	Daniel E. Denny of Worcester, Re- publican.	All others.	Alonzo F. Hoyle of Worcester, Republican:  John Lundquist of Worce ster, Socialist.
Work enter, — Ward 1, Precinct 1,  " 1, " 2,  " 1, " 3,  " 1, " 4,  Totals,	60 234 72 53 419	372 93 380 324 1,169	1 1 1 1 7	WORCESTER, — Ward 2, Precinct 1,

Fifteenth District.	rank Work I wa	Sixteenth District.	Louis M. Friedman of Worcester, Re- publican. John F. McGrath of Worcester, Den- ocratic.	All others.
WORCESTER,— Ward 3, Precinct 1, , 3, 2, 2, , 3, 4,  Totals,	26 313 20 259 25 239	WORCESTER,— Ward 4, Precinct 1,	77 298 43 305 40 308 122 308 282 1,219	-

Representatives in the General Court — Continued.

Worcester County - Continued.

Seventeenth District.	Isaac Aronson of Worcester, Re- publican.	James Cronin of Worcester, So- cialist.	Hugh H. O'Rourke of Worcester, Democratic.	All others.	Seventeenth District - Con.	Isaac Aronson of Worcester, Re- publican.	James Cronin of Worcester, So- cialist.	Hugh H. O'Rourke of Worcester, Democratic.	All others.
Worcester, — Ward 5, Precinct 1, " 5, " 2, " 5, " 3,	87 57 61	19 24 33	255 254 322	-	Worcester — Con. Ward 5, Precinct 4,	110 315	29 105	282 I,113	-

Eighteenth District.	Wm. Bush of Worcester, So- cialist.	Francis O. Dahl- quist of Worces- ter, Republican.	William F. Gold- snith of Worces- ter, Republican Independent.*	Charles A. Orstrom of Worcester, Democratic.	All others.
Workester,— Ward 6, Precinct 1,	8 7 2 29 46	119 212 309 71 711	93 83 72 234 482	237 151 100 81 569	

Nineteenth District.	Louis N. Frazier of Worcester, So- cialist.	Robert E. Powers of Worcester, Democratic.	Lucian B. Stone of Worcester, Re- publican.	All others.	Benjamin E. Harrigan of Worcester, Democratic.  John H. Pickford of Worcester, Republican.
Worcester, — Ward 7, Precinct 1,	. 13 . 6 . 7 . 10	76 127 93 96	307 281 278 263 1,129	-	WORCESTER, — Ward S, Precinct 1,

<sup>\*</sup> Nomination Paper.

Representatives in the General Court - Concluded.

Worcester County - Concluded.

Twenty-first District.	George H. Davis of Worcester, So- cialist.	Henry E. Dean of Worcester, Re- publican.	James J. Goggin of Worcester, Dem- ocratic.	All others.	George D. Morse of Worcester. Den-oratic.  Ellner C. Potter of Worcester. Re-publican.
Worcester, — Ward 9, Precinct 1,	. 11 . 9 . 15 . 16	207 289 353 266 1,115	134 62 39 72 307	-	WORCESTER,— Ward 10, Precinct 1, 90 223 " 10, " 2, 70 311 " 10, " 3, 83 324 " 10, " 4, 41 414  Totals, . 284 1,272

Clerk of Courts.

#### County of Barnstable.

Citi	es	and	То	wns	3.		Alfred Crocker of Barnstable, Re- publican.	All others.	Alfred Crocker of Barnstable, Re-multican B. Re-multican of the contraction of the contra	All others,
Barnstable							611	-	Orleans,	
Bourne,							196	-	Provincetown, 279	
Brewster,							88	-	Sandwich, 146	
Chatham,			•				150	-	Truro,	
Dennis,							236		Wellfleet, 117	
Eastham,	٠	•	•	•	•	•	43	-	Yarmouth,	i   -
	٠	•	•	•		•	393	-		
Harwich,		•	•	•	•	•	216	-	Totals, 2,915	-
Mashpee,	٠	•	•	٠	•	•	51	-		

#### County of Berkshire.

Cities and Towns.	Frank H. Cande of Pittsfield, Repub- lican.	Ambrose Clogher of Hinsdale, Demo- cratic.	All others.	Frank H. Cande of Pittsfield, Republican.  Ambrose Clogher of Hinsdale, Denocratic.	All others.
Adams, Alford, Becket, Cheshire, Clarksburg, Dalton, Egremont, Florida, Great Barrington, Hancock, Hinsdale, Lanesborough, Lee, Lenox, Monterey, Mount Washington, New Ashford,	1 1	444 20 23 76 11 201 33 1 389 16 81 35 250 158		New Marlborough,         74         32           NORTH ADAMS,         1,635         780           Otis,         51         8           Peru,         23         17           PITTSFIELD,         1,937         1,275           Richmond,         46         12           sandisfield,         49         33           Savoy,         50         20           Sheffield,         198         77           Stockbridge,         193         92           Tyringham,         46         23           Washington,         26         16           West Stockbridge,         88         72           Williamstown,         413         147           Windsor,         48         11           Totals,         7,646         4,369	

#### County of Bristol.

Cities and Towns.						Simeon Borden of Fall River, Dem- ocratic. Repub- lican.	All others.	Cities and Towns Con.	Fall R ocratic lican.	All others.
Acushnet, . Attleborough, Berkley, .	:		:		:	118 1,462 8I	-	Dartmouth,	182 146 479	-

Clerk of Courts — Continued.

#### County of Bristol-Concluded

Cities and	ניו	'ow	ns-	- Con	Simeon Borden of Fall River, Democratic. Repub-	All others.	Cities	an	ıd T	ow1	ıs-	-Con,	Simeon Borden of Fall River, Pen- octatic. Repub- lican.	All others.
Fairhaven,					428	-	Rehoboth,						82	: -
FALL RIVER,					7,926	I							115	-
Freetown, .					120	-	Somerset,						207	( -
Mansfield,					511	-							182	-
New Bedford					-5,869	2							3,382	1
North Attlebore	ug	h,			942	-	Westport,						153	
Norton,					183	-								
Raynham,					114	_	Totals,						22,665	4

# County of Dukes County.

Cities	and	l To	wns	<b>S</b> .		Samuel Keniston of Edgartown, Re- publican.	All others.	Cities and	1 T	own	s — (	Con.	Samuel Keniston o Edgartown, Republican.	All others.
Chilmark, . Cottage City,	÷			:		32 104	-	Tisbury, . West Tisbury,		:			145 69	_
Edgartown,		:			:	145 28 13	-	Totals, .					586	-

#### County of Essex.

Cities	d To	own	s.		Edward B. George of Haverhill, Democratic. Re- publican.	All others.	Edward B. George of Have rhill.  Cuties and Lowns — Con.	All others.	
Amesbury,						987	_	Methuen, 882	_
Andover,		·				748	_ 1	Middleton, 112	_
BEVERLY,						1,780	_	Nahant, 164	_
Boxford, .						97	_	Newbury, 200	-
Danvers, .						1,105	_	NEWBURYPORT, 1,729	3
Essex, .						236	_	North Andover	1 -
Georgetown,						312	1	Peabody, 1,529	-
GLOUCESTER,						2,405	1	Rockport, 468	-
Groveland,						261	-	Rowley,	-
Hamilton, .						207	_	SALEM, 4,306	-
HAVERHILL,						4,038	2	Salisbury,	
Ipswich, .						533	-	Saugus	] _
LAWRENCE,						6,241	-2	Swampscott, 667	-
LYNN, .						8,605	_	Topsfield, 122	-
Lynnfield,						96		Wenham, 137	
Manchester.			i.			296	-	West Newbury,	-
Marblehead,		·		i.		1,253	1		_
Merrimac,					·	252	1	Totals, 41,662	9

NUMBER OF VOTES RECEIVED BY EACH CANDIDATE FOR A STATE OFFICE AT THE ANNUAL STATE ELECTION, Nov. 6, 1906—Continued.

Clerk of Courts — Continued.

# County of Franklin.

Cities	and	Тс	own	s.		Clifton L. Field of Greenfield, Dem- ocratic. Repub- lican.	All others.	Cities an	d T	'owr	ıs –	Con.		Clifton L. Field of Greenfield, Dem- ocratic. Repub- lican.	All others.
Ashfield, .	-					113		Monroe, .						19	
Bernardston,	:	•	·	:		92	- 1	Montague,	Ċ		Ċ		Ċ	628	5
Buckland,	÷		Ĭ.			179	_	New Salem,						57	_
Charlemont.			Ĭ.			141	_ 1	Northtield,				Ĭ.		166	
Colrain, .						154	- 1	Orange, .						763	_
Conway, .	•			-		154	_	Rowe, .					Ţ.	54	_
Deerfield,	•		·		·	215		Shelburne,	Ċ				Ţ.	225	
Erving, .		•	Ţ.		Ċ	112	- !	Shutesbury,		•		•	•	31	_
Gill, .	•	·		•	÷	76	_ i	Sunderland.	·	•			•	102	_
Greenfield,	:	•	· ·	· ·	·	1,184	- 1	Warwick,	·				•	37	_
Hawley, .	Ċ	•	•	•	:	36	1 - 1	Wendell,	•	•	•	•	•	46	_
Heath,	:	•	•	•	·	50	-	Whately,	•	•	•	•	•	77	
Leverett,	•	•	•	•	÷	45	_	matery, .	•	•	٠	•	•		
Levden, .	•	:	•	•	•	45	_ [	Totals,						4,801	5

#### County of Hampden.

Cities and	l T	'ow n	s.		Robert O. Morris of Springfield, Democratic. Repub-	All others.	Robert O. Morris of Springfield, Dennic. Republican.	All others.
Agawam,					284	-	Montgomery,	-
Blandford, .					71	-	Palmer, 656	
Brimfield,	٠				71	-	Russell,	-
Chester,		•	•		116	-	Southwick, 110	-
CHICOPEE,			-		1,681	2	SPRINGFIELD, 8,068	2
East Longmeadow			•		110 75	-	Tolland,	-
Granville, .			•		65			-
Hampden,	•		•		17	_	West Springfield, 1,709 Westfield,	2
Holand,	•	•	•	•	4,439	ī	Westheld,	2
Longmendow,	•	•	•	•	106	1	manani,	
Ludlow,	•	:	:	•	214	Ε.	Totals, 19,338	-
Monson,	•	•	•	Ċ	438		10(015, 1 1 1 1 1 1 1 1 1 1 1 1 1 1 1 1 1 1	1

#### County of Hampshire.

Cities and Towns.					Haynes H. Chilson of Northampton, Prohibition. Democratic, Re- publican.	All others.	Cities and	Tow	ns-	– Con		Haynes H. Chilson of Northampton, Prohibition, Democratic, Re- publican,	All others.
Amherst, . Belchertown, Chesterfield, .	:	:	:	:	536 167 75	-	Cummington, Easthampton, Enfield,	:	:	:	:	95 703 106	-

NUMBER OF VOTES RECEIVED BY EACH CANDIDATE FOR A STATE OFFICE AT THE ANNUAL STATE ELECTION, Nov. 6, 1906 — Continued.

Clerk of Courts — Continued.

#### County of Hampden - Concluded.

Cities and Towns-Con.	Haynes II. Chilson of Northampton. Prohibition. Democratic. Republican.	Cities and Towns—Con.	Haynes H. Chilson of Northampton. Prohlbition. Democratic. Re- publican.
Goshen,	35 - 74 - 43 - 166 - 143 - 10 - 21 - 1,875 - 26 - 52	South Hadley, Southampton,	30 - 490 - 777 - 649 - 45 - 229 - 65   5,812 -

#### County of Middlesex.

Cities and	Tow	ns.	Theodore C. Hurd of Winchester, Republican.	Charles E. McCarthy of Lowell, Demo- cratic.	All others.	Cities and Towns	– Con.	Theodore C. Hurd of Winchester, Republican.	Charles E. McCarthy of Lowell, Demo- cratic.	All others.
Acton, Arlington, Ashland, Ashland, Ashland, Ayer, Bedford, Belmont, Billerica, Boxborough, Burlington, CAMBRIDGE, Carlisle, Corlord, Dracut, Dracut, Dunstable, EVERETT, Framingbam, Groton, Holliston, Holliston, Hudson, Lexington, Littleton, Lowell, Madden, Lowell, Madden, Mashland, Lowell, Madden, Lashland, Lowell, Madden, Lashland, Lowell, Madden, Lowell, Madden, Lashland, Lowell, Madden, Lowell, Madden, Lashland, Lowell, Madden, Lowell, Madden, Mashland, Madden, Mashland, Madden, Madden			237 915 799 188 246 121 426 327 33 74 6,013 502 235 403 2,332 1,180 246 230 246 246 246 25 460 96 122 6,042	51 364 13 766 151 25 154 147 12 16 6,054 21 182 194 237 14 819 711 56 133 262 431 100 40 40 40 40 40 40 40 40 40	1	Maynard, MEDFORD, MELROSE, Natick, Natick, Newton, North Reading, Pepperell, Reading, Sherborn, Shirley, Somerville, Stoneham, Stow, Sudbury, Tewksbury, Townsend, Tyngsborough, Wakefield, Walthiam, Watertown, Wayland, Westford, Westford, Westford, Wilnington, Winchester, Woburn,		374 1,986 1,754 908 3,456 102 280 793 124 5,986 751 165 173 69 1,093 2,526 932 244 214 213 142 213 142 213	292 685 389 873 1,289 19 155 149 2,307 306 36 37 18 586 1,415 826 143 79 25 215 1,261	1

NUMBER OF VOTES RECEIVED BY EACH CANDIDATE FOR A STATE OFFICE AT THE ANNUAL STATE ELECTION, Nov. 6, 1906 — Continued.

Clerk of Courts - Continued.

#### County of Nantucket.

		Cit	ies	and	TOT	vns.				Josiah F. Murphey of Nantucket, Re- pub lie an Citi- zens.*	All others,
Nantucket,										492	-
Totals,										492	

#### County of Norfolk.

Cities	and	То	wns			Louis A. Cook of Weymouth, Republican.	All others.	Cities	an	d To	own	s — (	Con.		Louis A. Cook of Weymouth, Re- publican.	All others.
Avon,						233	-	Needham,							418	-
Bellingham,						107	- 1	Norfolk,							88	-
Braintree, .		•				854	1	Norwood,				•			658	5
Brookline, .						2,699	~	Plainville,	•	•	•	•			152	-
Canton, .		•		•	•	447	1	QUINCY,	•			•			2,753	-
Cohasset, .		•		٠		375	1	Randolph,			•				420	1
Dedham, .				•		881	1	Sharon,	•	•	•				298	-
Dover,		•		•		64	-	Stoughton,			•	•			688	1
Foxborough,		•		•		293	- 1	Walpole,	•		•	•			348	~
Franklin,				•		516	4	Welfesley,			•	•			448	-
Holbrook,		•	•	•		305	1	Westwood,				•			113	-
Hyde Park, .		•	•			1,447	6	Weymouth,		•				•	1,323	2
Medfield, .	•			•		189	-	Wrentham,	•	•	•	•			166	-
Medway, .	•	٠		•		269	-								15.450	
Millis,	•	•	•	•		125	-	Totals,	•	•	•	•			17,479	24
Milton,	•	•	•	•	•	802	-									

#### County of Plymouth.

Cities	and T	'ow	ns.		Owen F. Davis of Brockton, Demo- cratic.	Edward E. Hobart of Plymouth, Re- publicau.	All others.	Owen F. Davis of Fraction.  Gratic.  Edward E. Hobart of Plymouth, Republican.
Abington, Bridgewater BROCKTON, Carver, Duxbury, East Bridge Halifax, Hanover,	:	:	:	:	232 153 3,353 19 27 113 5 32 30	461 465 3,860 56 160 260 47 232 123	1 6 - - -	Mattapoisett,         18         140           Middleborough,         188         556           Norwell,         27         111           Pembroke,         21         110           Plymouth,         283         988           Plympton,         9         52           Rochester,         6         76           Rockland,         384         613           Scituate,         87         192
Hingham, Hull, Kingston, Lakeville, Marion, Marshfield,		:	:		192 37 47 7 21 14	514 116 200 50 124 146	1 1 1 1 1	Warehain, 153 277 West Bridgewater, 157 Whitman, 407 Totals, 5,940 Totals, 5,940

<sup>\*</sup> Nomination Paper.

Number of Votes received by Each Candidate for a State Office at the Annual State Election, Nov. 6, 1906 — Continued.

Clerk of Courts - Continued.

#### County of Suffolk.

#### Clerk of Supreme Judicial Court.

Cities	and	Tov	ns.		John Noble of Boston, Republican.	George E. Roewer, Jr. of Boston, So- cialist.	All others.	Cities and	i To	wns	3 — Ce	on.	John Noble of Boston, Republican, Democratic,	George E. Roewer, Jr., of Boston, So- cialist.	All others.
Boston, .					68,689	4,698	1	Winthrop,					1,053	42	-
CHELSEA, Revere, .	:	:	:	:	3,254 $1,502$	349 184	-	Totals,					74,498	5,273	1

#### Clerk of Superior Court (Civil Session).

Cities	an	d To	own	s.		Francis A. Campbell of Boston, Re- publican. Demo- cratic.	All others.	Cities a	nd T	'owr	ıs—	Con.	Francis A. Campbell of Boston, Re- publican. Demo- cratic.	All others.
Boston, .						68,941		Winthrop,					1,021	-
CHELSEA, . Revere, .	:	:	:	:	:	$\frac{3,050}{1,528}$	-	Totals,					74,540	18

#### Clerk of Superior Court (Criminal Session).

Cities :	and	. To	wns		John P. Manning of Boston, Republi- can. Democratic.	Charles Memberson of Boston, Social- ist.	All others.	Cities and Towns Con.	John P. Manning of Boston, Republi- can. Democratic.	Charles Memberson of Boston, Social- ist.	All others.
BOSTON, CHELSEA, Revere, .	:	:	:	:	68,728 3,284 1,507	4,062 318 167	3 -	Winthrop,	1,048 74,567	38 4,585	3

Number of Votes received by Each Candidate for a State Office at the Annual State Election, Nov. 6, 1906 — Continued.

Clerk of Courts — Concluded.

#### County of Worcester.

Cities and	Town	s.	Charles F. Garrity of Worcester, Democratic.	Theodore S. Johnson of Worcester, Re- publican.	All others.	Cities and Tov	wns-	– Con	Charles F. Garrity of Worcester, Democratic.	Theodore S. Johnson of Worcester, Re- publican.	All others.
Ashburnham, Athol, Auburn, Barre, Berlin, Blackstone, Bolton, Boylston, Boylston, Brookiield, Charlton, Clinton, Dana, Douglas, Dudley, FITCHBURG, Gardner, Gratton, Hardwick, Harvard, Holden, Hopedale, Hubbardston, Lancaster, Leicester, Leominster, Lunenburg, Mendon, Milford, Millbury, New Braintree, North Brookfield,			263 941 99 499 97 566 97 121 1477 1212 1477 1421 23 24 37 263 474 474 263 474 263 27 28 29 29 20 20 21 21 22 23 24 24 25 26 27 28 28 29 20 20 20 20 20 20 20 20 20 20	160 669 151 222 136 289 86 75 187 159 66 235 174 2,266 1,048 360 167 105 215 396 109 180 275 1,231 109 1,231 109 1,231 1		Northborough, Northbridge, Oakham, Oxford, Paxton, Petersham, Phillipston, Princeton, Royalston, Rutland, Shrewsbury, Southborough, Southbridge, Spencer, Sterling, Sturbridge, Sutton, Templeton, Uybridge, Warren, West Boylston, West Brookfield, Westborough, Westminster, Winchendon, Worces fer,			544 - 289 - 10 - 10 - 40 - 46 - 166 - 41 - 144 - 677 - 825 - 424 - 155 - 824 - 156 - 825 - 122 - 666 - 23 - 165 - 23 - 165 - 23 - 165 - 23 - 165 - 23 - 165 - 23 - 165 - 265 - 165 - 265 - 27 - 165 - 285 - 165 -	218 503 46 222 42 48 88 85 101 237 174 641 153 154 180 274 245 600 105 104 429 154 500 9,323 27,335	2

Number of Votes received by Each Candidate for a State Office at the Annual State Election, Nov. 6, 1906 — Continued.

District Attorney.

(To fill vacancy.)

#### Northwestern District.

Cities and Towns.		Richard W. Irwin of Northampton, Republican.	William J. Reilly of Amherst. Dem- ocratic.	All others.	Richard W. Irwin of Northampton, Republicant W. Irwin of Northampton, Republican J. Reilly of Amherst. Denicoratic.	All others.
Amherst,		473	161	_	Middlefield,	_
Ashfield,		104	13	- 1	Monroe	_
Belchertown,		155	51	-		1
Bernardston,		81	20	-	New Salem,	_
Buckland,		133	67	-		1
Charlemont,		138	16	-	Northfield, 140   39	_
Chesterfield,		71	11	- 1		1
Colrain,		144	15	~	Pelham,	-
Conway,		130	33	-	Plainfield, 54 3	-
Cummington,	•	92	20	-		-
Deerfield,		194	48	1	Rowe,	-
Easthampton,	•	549	296	-	chemaine,	-
Enfield,	•	111	13	-	Shutesbury, 30 4	-
Erving,	. 1	83	40	-		-
Gill,		66	14	-		-
Goshen,	.	42	1	-	Sunderland,	-
Granby,	.	75	15	- [	Ware, 453   436	-
Greenfield,	•	874	406	-		-
Greenwich,	•	45	6	-		-
Hadley,	.	151	34	-		-
Hatfield,	•	108	64	-		-
Hawley,	.	40	1	-		
Heath,	.	40	11		Worthington, 59 12	-
Huntington,		101	49	-	m . 1	_
Leverett,		40	7	-	Totals, 8,886 3,634	4
Leyden,		41	12	-		

#### Southeastern District.

Cities and !	Γον	vns	•	Thomas E. Grover of Cauton, Demo- cratic. Republi- can.	John McCarty of Brockton, Social- ist.	All others.	Cities Towns -				Thomas E. Grover of Canton, Demo- cratic. Republi- can.	John McCarty of Brockton, Social- ist.	All others.
Abington, . Avon,		:	:	523 256	184 76	-	Hanson, . Hingham, .	:	:	:	123 589	46 48	-
Bellingham, . Braintree, .	•	•	٠	111 837	$\frac{11}{125}$	-	Holbrook, . Hull,				304 132	80 10	I
Bridgewater,	•	•	:	479	77	_	Hull, Hyde Park, .	•	•	:	1,577	214	2
BROCKTON, .	:	•	:	4,587	2,740		Kingston, .	•	•	:	214	12	
Brookline, .	:	- 1		2,913	160	-	Lakeville, .	•	:	:	- 5i	4	-
Canton,				584	52	1	Marion, .		i.	·	134	4	-
Carver,				58	8	-	Marshfield, .				142	3	-
Cohasset, .				388	25	-	Mattapoisett,				137	2	-
Dedham, .				1,031	150	1	Medfield, .				194	8	-
Dover,				71	4	-	Medway, .				293	27	-
Duxbury, .				162	12	-	Middleborough,				593	93	-
East Bridgewater	٠,			270	84	-	Millis,				141	8	-
Foxborongh,				306	26	-	Milton,				861	65	-
Franklin, .				570	64	-	Needham, .				442	56	-
Halifax, .				47	-	-	Norfolk, .				93	6	-
Hanover, .				227	36	-	Norwell, .				128	3	-

Number of Votes received by Each Candidate for a State Office at the Annual State Election, Nov. 6, 1906 — Concluded.

District Attorney — Concluded.

(To fill vacancy.)

Southeastern District - Concluded.

Cit Tow		and —Co			Thomas E. Grover of Canton, Demo- cratic. Republi- can.	John McCarty of Brockton, Social- ist.	All others.	Thomas E. Grover of Canton. Demo- cratic. Republican. John McCarty of Brockton, Social- ist.	All others.
Norwood, Pembroke, Plainville, Plymouth, Plympton, QUINCY, Randolph, Rochester, Rockland.	:	:			777 99 157 960 52 2,943 494 76 669	132 13 4 190 3 449 132 - 435	1	Stoughton,         778         128           Walpole,         390         59           Wareham,         294         49           Wellesley,         476         36           West Bridgewater,         172         47           Westwood,         119         14           Weymouth,         1,293         253           Whitman,         755         316           Wrentham,         166         8	- - - - - 1
Seituate, Sharon, .	:	:	:	:	230 321	22 21	-	Totals, 30,789 6,834	7

Votes on Question of Acceptance of An Act to Incorporate the New York, Brockton and Boston Canal and Transportation Company (Chapter 532, Acts of 1906).

Cities	aı	nd T	owı	ıs.	Yes.	No.	Cities ar	ıd :	Γow	ns-	- Con	Yes.	No.
Avon, .					305	20	Randolph,					575	50
Berkley,					68	3	Raynham,					100	14
Braintree,					706	115	Somerset,					186	- 18
Bridgewater.					413	136	TAUNTON,					3,512	285
BROCKTON,					7,495	249	West Bridge	wat	er,			212	16
Dighton,					119	12	Weymouth,					1,435	136
rectown.					79	13	,					<u> </u>	
lolbrook.					 416	16	Totals.					15,621	1.07

Representative in the 59th Congress.

(To fill vacancy.)

[Special Election Dec. 18, 1906.]

District No. 3.

Cities	an	nd T	own	ıs.		Charles G. Wash- burn of Worces- ter, Republican.	All others.	Cities an	ıd '	Tow	ns –	- Con.		Charles G. Wash- burn of Worces- ter, Republican.	All others.
Auburn, .						16	-	Shrewsbury,						23	-
Charlton,	•					24	1	Southbridge,		•	•		٠	88	23
Douglas, .						105	5	Spencer.						23	3
Dudley, .	٠		•			22	4	Sturbridge,				•	•	16	-
Grafton, .						48	16	Sutton	٠		•	•	٠	32	
Holden, .			•			28	1	Uxbridge,	٠				٠	30	12
Leicester,			•			48	7	Webster, .					٠	557	3
Millbury,						58	2	West Boylsto	n,					12	2
Northbridge,						123	-	Westborough	, .					38	23
Oxford, .						46	3	WORCESTER,						2,707	347
Paxton, .					•	10	-	m. A. I.						4.070	450
Rutland, .	•		•		•	19	-	Totals,		•	•	•	٠	4,073	452

## NUMBER

OF

# ASSESSED POLLS, REGISTERED VOTERS

AND

## PERSONS WHO VOTED IN EACH VOTING PRECINCT

AT THE

#### STATE, CITY AND TOWN ELECTIONS,

Together with the Number of Votes received by Each Candidate for a State Office in the Year 1907, with a Statement of Other Matters relating to Elections.

COMPILED IN THE OFFICE OF THE SECRETARY OF THE COMMONWEALTH.



#### BOSTON:

WRIGHT & POTTER PRINTING CO., STATE PRINTERS, 18 Post Office Square.

1908.

MASS-ACT CANCEL CANCEL CANCEL TEAS

## Commonwealth of Massachusetts.

OFFICE OF THE SECRETARY, BOSTON, March 13, 1908.

To the Honorable Senate

and the House of Representatives.

I have the honor to submit herewith, in compliance with section 298, chapter 560, Acts of 1907, a report of the number of assessed polls, the number of registered male and female voters at the date of the last annual State election and city and town elections, and the total number of persons, both male and female, who voted at each such election in each city and town, and in every voting precinct of the several cities and towns, together with the number of votes received by each candidate for a State office at the last annual State election, arranged by cities, towns and districts.

#### Suggestions and Recommendations.

In compliance with that portion of the law quoted above which refers to other matters relating to elections and to suggestions thereon, I submit the following:—

1. In 1903 and again in 1904 and 1907 I commended to the consideration of the General Court the question of prohibiting the use of the name of a political party in the designation of a candidate nominated by nomination papers; but the law remains unchanged, and to-day any candidate may use on his nomination papers the name of a political party with which he has never affiliated. More than this, being a recognized member of one political party he may so use the designation of an opposing party. A case in point occurred at the last State election, a paper being filed in this office placing in nomination as a "Republican Independent" a man who was the regular Democratic nominee and also chairman of a Democratic town committee. A political designation is, in one sense, the flag under which a party fights, and it is questionable whether the use of such a flag in a po-

litical battle except by the army to which it belongs is within the pale of honorable warfare. I renew my previous recommendation on this point, and venture to urge that, at least, members of one political party may be forbidden to use the designation of an opposing party.

- 2. This office is continually appealed to by city and town officials charged with the administration of the election laws for opinions on various questions the determination of which appears to rest nowhere short of an appeal to the courts. The State, city and town ballot law commissions have jurisdiction only after nominations have been made and objections thereto filed. There is no tribunal to which to refer innumerable preliminary questions which arise every year, especially as to town elections, and which demand immediate consideration in order to avoid errors in procedure. Uniformity of interpretation and practice is manifestly of prime importance. It is equally manifest that it cannot be found under the present law. The most practicable method appears to be such an extension of the powers of the State Ballot Law Commission as will enable it to act in an advisory, if not in an authoritative, capacity upon all questions requiring determination, - without, however, disturbing the present status relative to objections to nominations, which should, of course, be heard and determined in city and town elections by the local commissions.
- 3. Note should be made in this place of the opinion of the Supreme Judicial Court in the case of Nichols v. Minton et al., declaring the statute authorizing the use of voting machines in this Commonwealth unconstitutional.

#### CORRUPT PRACTICES.

Under the provisions of chapter 560, Acts of 1907, there were received from candidates for nomination a total of 621 returns, of which 66 were premature, 57 were late, 37 were irregular, 8 were both late and irregular and 11 both premature and irregular.

The number of returns transmitted to the Attorney-General, as apparently in violation of law, was 179.

There were 470 returns of no payments, 88 payments to political committees, 41 payments other than to political committees and 1 not specified.

There were received from candidates for election a total of 520 returns, of which 3 were premature, 211 were late, 14 were irregular, and 24 both late and irregular.

The number of returns transmitted to the Attorney-General, as apparently in violation of the law, was 252.

There were 232 returns of no payments, 236 payments to political committees, and 52 payments other than to political committees.

There were also received from treasurers of political committees 206 returns, and 166 certificates stating that the aggregate receipts and disbursements did not exceed twenty dollars. Fifty-nine of the returns and 27 of the certificates were transmitted to the  $\Lambda$ ttorney-General as apparently in violation of law.

Respectfully submitted,

WM. M. OLIN,

Secretary.

## Vote for Governor, 1907.\*

NAME.	Political Designation.	Votes.	Per Cent
Curtis Guild, Jr., of Boston, Thomas L. Hisgen of West Spring-	Republican,	188,068	50.33
field,	Independence League, .	75,499	20.20
Henry M. Whitney of Brookline,	Democratic,	70,842	18.96
Henry M. Whitney of Brookline,	Democratic Citizens' Nom.		
	Paper,	6,691	1.79
Henry M. Whitney of Brookline,	Independent Citizens', .	5,154	1.38
Henry M. Whitney of Brookline,	No designation,	1,692	.45
Charles W. Bartlett of Newton, .	Anti-Merger,	11,194	2.99
John W. Brown of Worcester, .	Socialist,	7,621	2.04
Hervey S. Cowell of Ashburnham,	Prohibition,	9 910	1.02
Thomas F. Brennan of Salem,	Socialist Labor,	2,999	.80
All others,		135	-

## Vote for Lieutenant Governor, 1907.

NAME.		Political De	sign	ation.			Votes.
Eben S. Draper of Hopedale, .		Republican, .					173,619
E. Gerry Brown of Brockton, .		Independence Le	agu	e,			84,050
George A. Schofield of Ipswich,		Democratic Citize	ens,	Nom	. Par	er.	,
8 1 ,		Democratic.					82,769
Robert Lawrance of Clinton, .		Socialist, .					6,980
John T. Cahill of Lawrence, .		Anti-Merger,					5,793
Jonathan S. Lewis of Stoneham,		Prohibition, .					4,279
Walter J. Hoar of Worcester,	•	Socialist Labor,		•	•	.	4,136
All others,	•	_	•	;	٠.	_ '	1,100

## Vote for Secretary, 1907.

NAME.		Political Designation.	Votes.
William M. Olin of Boston, . Odilon Z. E. Charest of Holyoke,		Republican, Democratic Citizens' Nom. Paper.	196,031
Dennis J. Ring of Lowell,		Democratic,	82,189 $43,252$
John Hall In of Olivers	•		
John Hall, Jr., of Chicopee, .	•	Socialist,	10,704
Solon W. Bingham of Newton,		Prohibition,	5,105
Arthur E. Reimer of Boston, .		Socialist Labor,	3,610
All others,			9

<sup>\*</sup> Vote for Governor, 1906, on page 6.

### Vote for Treasurer and Receiver General, 1907.

NAME.	Political Designation.	Votes.
Arthur B. Chapin of Holyoke,	Republican,	. 192,038
Daniel F. Doherty of Westfield,	Democratic Citizens' Nom. Paper	
•	Democratie,	. 84,725
Edward J. Cantwell of Fall River, .	Independence League,	. 39,671
Charles C. Hitchcock of Ware,	Socialist,	. 8,820
William P. Connery of Lynn,	Anti Moveov	5,584
Edward Kendall of Cambridge, .	Prohibition,	4,757
Albert Barnes of Fall River,	Socialist Labor,	4.361
All others,		

## Vote for Auditor, 1907.

NAME.	Political Designation.	otes.
Henry E. Turner of Malden, . Joseph A. Conry of Boston, .	Democratic Citizens' Nom. Paper.	87,357
Thomas E. Finnerty of Clinton, George G. Hall of Boston,		84,972 $40,715$ $9,601$
James F. Pease of Merrimac, Joao Claudino of New Bedford, All others.	Prohibition,	5,986 4,018

## Vote for Attorney-General, 1907.

NAME.	 Political Designa	Votes.			
Dana Malone of Greenfield, James E. McConnell of Boston, William N. Osgood of Lowell, John McCarty of Abington, Allen Coffin of Nantucket, Gilbert G. Smith of Lawrence, Harvey H. Pratt of Scituate, All others,	 Republican, . Democratic, . Independence Leagu Socialist, Prohibition, . Socialist Labor, . Anti-Merger, .				184,268 89,828 42,445 11,055 6,751 3,461 2,938

## Vote for Governor, 1906.

NAME.	Political Designation.	Votes.	Per Cent.
Curtis Guild, Jr., of Boston, John B. Moran of Boston, James F. Carey of Haverhill, Gamaliel Bradford of Wellesley, William H. Carroll of Boston, All others,	Republican, Democratic, Independence League, Prohibition, No designation, Socialist, State Government Reform, Socialist Labor,	222,528 115,764 35,855 25,636 15,040 7,938 3,312 2,182	51.96 27.03 8.37 5.99 3.51 1.85 .77

## Number of Assessed Polls, Registered Voters and Persons who Voted at Elections.

Apparent inconsistencies in the report may be accounted for, in part, as follows:—

First. The number of assessed male polls includes aliens and other persons who are not qualified to become registered voters.

Second. The number of registered male voters includes persons who are exempt from taxation and therefore are not included in the number of assessed male polls.

Third. Many names of voters on the list at the State election are, by reason of change of residence, erased from the list of voters at municipal elections.

#### DATES OF ELECTIONS.

#### Town Elections.

February, March or April.

#### State Elections.

Tuesday after the first Monday in November.

#### City Elections.

		3	
Beverly, .		2d Tuesday in December.	
Boston, .		Tuesday next after 2d Monday in December.	
Brockton,		" " 1st " "	
Cambridge,		" " 2d " "	
Chelsea, .		u u u u	
Chicopee,		2d Tuesday in December.	
Everett, .			
Fall River,		Tuesday next after 2d Monday in December.	
Fitchburg,		1st Tuesday in December.	
Gloucester,		Tuesday next after 1st Monday in December	
Haverhill,			
Holyoke,		2d Tuesday in December.	
Lawrence,		Tuesday next after 1st Monday in December	٠.
Lowell,		2d Tuesday in December.	
Lynn, .			
Malden, .		u u	
Marlborough,		1st " "	
Medford, .		2d " "	
Melrose, .	·		
New Bedford.		1st " "	

Newburyport, . Tuesday next after 2d Monday in December. Newton, . 2d Tuesday in December. North Adams, . 3dNorthampton, . 1st Pittsfield,. Quincy, . Salem. 9d 66 Somerville, Springfield, Tuesday next after 1st Monday in December. Taunton, . Waltham. 1st Tuesday in December. Woburn. . 2d

#### Number of Polling Places, 1907.

Town elections: 301 towns, 1 each; 20 towns divided into voting precincts, 60.

State elections: 1,054, viz.: Boston, 205; 32 cities, 436; 56 towns, divided into voting precincts, 148; 265 towns, not divided into voting precincts, 1 each.

City elections: 33 cities, 641.

Worcester,

#### Town Ballot Act.

The provisions of law by which ballots for town officers are provided at the expense of the town have been accepted by 219 towns, wherein the method of nominating and electing town officers is similar to that for State officers.

PRECINCT VOTING IN TOWNS AT ANNUAL TOWN ELECTIONS.

The provisions of law relative to precinct voting in towns at annual town elections have been accepted by the following towns:—

Abington, Gardner,
Athol, Leicester,
Belmont, Methuen,
Blackstone, Montague,
Braintree, Palmer,
Easton, Peabody,
Framingham, Revere,

Saugus,
Templeton,
Wakefield,
Warren,
West Springfield,
Weymouth.

## NUMBER

oF

# Assessed Polls, Registered Voters

AND

PERSONS WHO VOTED IN EACH VOTING PRECINCT

STATE, CITY AND TOWN ELECTIONS
IN THE YEAR 1907.

Number of Assessed Polls, Registered Voters and Persons who Voted at Elections.

					TE ELECT ov. 5, 190		CITY ELECTIONS. DECEMBER, 1907.							
	y Vo	WA TING NCTS,		As- sessed Polls.	Regis- Persons tered who Voters. voted.		Date of Elec-			tered ers.	Persons who voted.			
				Male.	Male.	Male.	tion.	Male.	Male.	Fe- male.	Male.	Fe- male		
	BEV	ERL	Ϋ́.											
Ward	1,			1,161	742	423	Dec. 10,	1,168	763	-	633	-		
"	2,			831	610	359	10,	838	634	12	498	1		
"	3,			1,020	628	376	10,	1,025	660	-	529	-		
"	4,			935	685	421	10,	940	700	4	551	_		
44	5,			586	375	218	10,	596	397	3	331	-		
"	6,			467	327	221	10,	468	330	23	256	1		
City	٠, .			5,000	3,367	2,018	_	5,035	3,484	42	2,798	2		

	STATE EI	LECTION,	Nov. 5,	1907.	C	ITY ELEC	tions, D	ECEMBER	, 1907.	
CITIES, WARDS AND VOTING PRECINCTS.	Male Residents as returned by	As- sessed Polls.	Regis- tered Voters.	Persons who voted.	Date of Elec-	As- sessed Polls.	Registered Voters.		Persons who voted.	
	the Listing Board, May 1, 1907.	Male.	Male.	Male.	tion.	Male.	Male.	Fe- male.	Male.	Fe- male.
Boston.										
Wd. 1, Pt. 1,	619	617	381	311	Dec. 10,	617	383	49	315	27
" 1, " 2,	688	575	387	306	10,	575	350	85	314	43
"1,"3,	872	848	609	494	10,	848	609	123	507	74
"1,"4,	862	853	588	466	10,	853	590	67	475	. 35
" 1, " 5,	929	895	595	478	10,	895	603	75	498	41
" 1, " 6,	1,043	1,010	600	488	10,	1,010	608	12	526	6
" 1, " 7,	1,046	991	656	531	10,	991	660	52	545	14
" 1, " 8,	1,017	1,016	731	606	10,	1,016	735	32	626	11
" 1, " 9,	683	653	412	356	10,	653	416	22	359	12
Ward, .	7,759	7,458	4,959	4,036	-	7,458	4,994	517	4,165	263
Wd. 2, Pt. 1,	918	541	470	380	Dec. 10,	841	472	17	401	13
" 2, " 2,	737	623	333	238	10,	623	337	14	256	4
2, 3,	827	728	437	337	10,	728	437	14	357	7
· · · · · 4,	772	663	386	315	10,	663	390	21	330	11
" 2, " 5,	792	672	400	312	10,	672	403	15	327	8

Number of Assessed Polls, Registered Voters and Persons who Voted at Elections — Continued.

	STATE EI	ECTION,	Nov. 5,	1907.	C	ITY ELEC	tions, Di	ECEMBER	, 1907.	
CITIES, WARDS AND VOTING PRECINCTS.	Male Residents as returned by the Listing	As- sessed Polls.	Regis- tered Voters.	Persons who voted.	Date of Elec-	As- sessed Polls.	Regist Vote	ered rs.	Person vot	is who
	Board, May 1, 1907.	Male.	Male.	Male.	tion.	Male.	Male.	Fe- male.	Male.	Fe- male.
Boston —										
Wd. 2, Pt. 6,	769	738	465	372	Dec. 10,	738	465	33	380	13
" 2, " 7,	1,287	1.059	647	507	10,	1,059	654	21	535	7
" 2, " 8,	1,137	1,004	556	446	10,	1,004	562	19	461	9
Ward, .	7,239	6,328	3,694	2,907	-	6,328	3,720	154	3,047	72
Vd. 3, Pt. 1,	657	634	488	393	Dec. 10,	634	457	95	400	57
" 3, " 2,	704	666	538	428	10,	666	540	93	449	43
" 3, " 3,	688	687	510	434	10,	687	514	114	433	51
" 3, " 4,	803	748	599	481	10,	748	599	110	502	36
" 3, " 5,	834	792	605	511	10,	792	607	130	512	47
" 3, " 6,	590	564	407	341	10,	564	405	117	344	47
Ward, .	4,276	4,091	3,147	2,588		4,091	3,152	659	2,640	281
Vd. 4, Pt. 1,	575	587	431	346	Dec. 10,	587	432	90	366	33
" 4, " 2,	698	700	398	280	10,	700	403	37	293	18
" 4, " 3,	797	795	490	378	10,	795	493	100	388	47
" 4, " 4,	676	681	401	298	10,	681	403	71	310	35
" 4, " 5,	602	611	388	289	10,	611	388	57	299	14
" 4, " 6,	708	681	337	271	10,	681	338	26	279	11
Ward, .	4,056	4,055	2,445	1,862	-	4,055	2,457	381	1,935	158
Vd. 5, Pt. 1,	799	771	450	348	Dec. 10,	771	457	47	366	26
" 5, " 2,	818	816	605	507	10,	816	606	119	524	66
" 5, " 3,	756	727	422	347	10,	727	425	45	361	21
" 5, " 4,	551	440	269	205	10,	440	275	34	213	13
" 5, " 5,	765	751	473	396	10,	751	481	65	401	30
" 5, " 6,	737	703	387	285	10,	703	393	44	306	16
Ward, .	4,426	4,208	2,606	2,088	-	4,208	2,637	354	2,171	172
Vd. 6, Pt. 1,	1,468	1,239	247	199	Dec. 10,	1,239	249	18	215	5
" 6, " 2,	1,842	1,538	404	325	10,	1,538	413	25	354	7
" 6, " 3,	1,714	1,500	374	292	10,	1,500	386	23	331	6
" 6, " 4,	2,029	1,551	393	306	10,	1,551	399	7	334	4

Number of Assessed Polls, Registered Voters and Persons who Voted at Elections — Continued.

	STATE E	LECTION,	Nov. 5,	1907.	C	ITY ELEC	TIONS, D	ECEMBER	. 1907.	
CITIES, WARDS AND VOTING PRECINCTS.	Male Residents as	As- sessed Polls.	Regis- tered Voters.	Persons who voted.	Date of Elec-	As- sessed Polls.	Regis Vot	tered ers.	Person vot	
	the Listing Board, May 1, 1907.	Male.	Male.	Male.	tion.	Male.	Male.	Fe- male.	Male.	Fe- male.
Boston Con.										
Wd. 6, Pt. 5,	2,325	1,671	469	385	Dec. 10,	1,671	476	21	414	10
6, 6,	813	* 709	345	268	10,	709	354	13	290	ŧ
" 6, " 7,	1,751	1,487	421	358	10,	1,487	420	14	378	8
·· 6, ·· 8,	1,310	1,036	274	234	10,	1,036	275	15	247	8
Ward, .	13,252	10,731	2,927	2,367	-	10,731	2,982	136	2,563	54
Wd. 7, Pt. 1,	877	564	169	133	Dec. 10,	564	175	18	146	6
" 7, " 2,	1,288	1,112	330	250	10,	1,142	336	48	261	20
" 7, " 3,	1,273	1,230	460	346	10,	1,230	466	42	349	19
" 7, " 4,	1,251	1,247	372	271	10,	1,247	377	24	266	11
" 7, " 5,	1,015	999	412	353	10,	999	421	58	349	28
" 7, " 6,	1,012	857	356	293	10,	857	359	24	291	13
Ward, .	6,716	6,039	2,099	1,646	-	6,039	2,134	214	1,662	97
Wd. 8, Pt. 1,	1,663	1,446	571	467	Dec. 10,	1,446	579	3	492	-
" 8, " 2,	2,308	1,906	642	501	10,	1,906	652	12	522	7
8, 3,	1,338	1,324	595	484	10,	1,324	607	37	525	26
" 8, " 4,	1,836	1,584	733	610	10,	1,584	738	28	629	15
" 8, " 5,	1,824	1,617	529	462	10,	1,617	533	16	476	10
" 8, " 6,	1,767	1,596	714	577	10,	1,596	717	30	597	17
Ward, .	10,736	9,473	3,784	3,101	_	9,473	3,826	126	3,241	75
Wd. 9, Pt. 1,	1,598	1,688	581	447	Dec. 10,	1,688	586	10	439	•
" 9, " 2,	1,436	1,483	596	475	10,	1,483	602	30	447	12
" 9, " 3,	1,279	1,290	363	321	10,	1,290	364	13	318	8
" 9, " 4,	1,237	1,157	612	488	10,	1,157	621	13	474	4
" 9, " 5,	1,433	1,273	552	405	10,	1,273	555	39	402	16
9, . 6,	1,097	1,011	481	377 .	10,	1,011	494	41	384	29
" 9, " 7,	761	730	419	369	10,	730	449	14	355	€
Ward, .	8,811	8,632	3,631	2,882		8,632	3,671	160	2,819	sı
Wd. 10, Pt. 1,	916	792	311	217	Dec. 10,	792	319	16	221	8
" 10, " 2,	930	821	384	291	10,	821	390	30	301	18

Number of Assessed Polls, Registered Voters and Persons who Voted at Elections — Continued.

	STATE E1	ECTION,	Nov. 5,	1907.	C	ITY ELEC	rions, D	ECEMBER	, 1907.	
CITIES, WARDS AND VOTING PRECINCTS.	Male Residents as returned by the Listing	As- sessed Polls.	Regis- tered Voters.	Persons who voted.	Date of Elec-	As- sessed Polls.	Regis Vot	tered ers.		ns who ted.
	Board, May 1, 1907.	Male.	Male.	Male.	tion.	Male.	Male.	Fe- male.	Male.	Fe- male.
Boston —										
Wd. 10, Pt. 3,	855	835	311	243	Dec. 10,	835	327	43	253	28
· 10, · 4,	829	850	340	242	10,	850	343	31	250	17
" 10, " 5,	771	718	317	227	10,	718	328	17	227	11
·· 10, ·· 6,	1,074	1,040	483	344	10,	1,040	496	40	351	29
" 10, " 7,	1,177	1,200	687	529	10,	1,200	717	109	552	58
· 10, · 8,	1,486	1,406	786	570	10,	1,406	799	93	601	. 59
" 10, " 9,	982	877	611	463	10,	877	618	122	493	83
Ward, .	9,020	8,539	4,230	3,126	-	8,539	4,332	501	3,249	311
Wd 11, Pt. <u>1</u> ,	1,110	934	522	400	Dec. 10,	934	528	90	423	69
" 11, " 2,	1,209	1,026	412	306	10,	1,026	417	14	317	5
" 11, " 3,	1,078	989	483	369	10,	989	491	120	406	80
" 11, " 4,	813	736	509	422	10,	736	506	191	446	144
" 11, " 5,	462	456	345	290	10,	456	345	162	291	115
" 11, " 6,	354	338	249	213	10,	338	251	121	221	90
" 11, " 7,	534	485	389	328	10,	485	392	173	332	128
" 11, " s,	483	454	380	318	10,	454	379	178	329	130
" 11, " 9,	1,028	930	724	576	10,	930	724	174	593	125
Ward, .	7,071	6,348	4,013	3,222	-	6,348	4,033	1,223	3,358	886
Wd. 12, Pt. 1,	1,367	1,285	682	516	Dec. 10,	1,285	702	118	521	82
12, 12,	1,104	1,012	563	430	10,	1,012	576	116	444	93
" 12, " 3.	875	788	407	297	10,	788	416	34	318	25
" 12, " 4,	1,307	1,128	648	501	10,	1,128	662	59	517	32
" 12, " 5,	1,206	986	552	387	10,	986	560	38	414	22
" 12, " 6,	1,373	1.257	687	538	10,	1,257	698	41	548	16
" 12, " 7,	1,041	870	520	431	10,	870	528	59	448	34
Ward, .	8,273	7,326	4,059	3,100	_	7,326	4,142	465	3,210	304
Wd. 13, Pt. 1,	937	973	379	287	Dec. 10,	973	391	18	297	6
" 13, " 2,	843	837	370	282	10,	837	377	15	304	5
" 13, " 3,	968	927	356	262	10,	927	365	s	281	2
" 13, " 4,	739	830	401	315	10,	830	409	15	341	6

Number of Assessed Polls, Registered Voters and Persons who Voted at Elections — Continued.

	STATE EI	ECTION,	Nov. 5,	1907.	C	ITY ELECT	rions, Di	ECEMBER	, 1907,	
Cities, Wards and Voting Precincts.	Male Residents as returned by the Listing	As- sessed Polls.	Regis- tered Voters.	Persons wbo voted.	Date of Elec-	As- sessed Polls.	Regist Vote			s who
	Board, May 1, 1907.	Male.	Male.	Male.	tion.	Male.	Male.	Fe- male.	Male.	Fe- male.
Boston - Con.										
Wd.13, Pt.5,	931	933	468	350	Dec. 10,	933	474	37	402	20
" 13, " 6,	793	789	382	282	10,	789	385	33	313	19
" 13, " 7,	851	818	478	355	10,	818	478	17	397	5
" 13, " 8,	780	768	472	336	10,	768	479	28 .	347	15
Ward, .	6,842	6,875	3,301	2,469	_	6,875	3,358	171	2,682	78
Wd. 14, Pt. 1,	1,107	1,023	624	484	Dec. 10,	1,023	633	59	517	36
" 14, " 2,	875	806	564	457	10,	506	567	29 ,	485	14
" 14, " 3,	594	568	453	340	10,	568	461	59	372	26
" 14, " 4,	719	706	511	388	10,	706	519	72	420	33
" 14, " 5,	912	879	624	478	10,	879	627	93	500	51
" 14, " 6,	800	744	512	3×6	10,	744	515	65	404	42
" 14, " 7,	873	837	579	462	10,	837	588	82	490	41
" 14, " 8,	1,117	992	716	544	10,	992	725	69	583	30
Ward, .	6,997	6,555	4,583	3,539		6,555	4,635	52B	3,771	273
Wd. 15, Pt. 1,	603	537	335	237	Dec. 10,	537	336	25	262	5
" 15, " 2,	847	821	585	396	10,	821	538	60	413	23
" 15, " 3,	791	752	520	381	10,	752	524	83	416	27
" 15, " 4,	611	574	430	339	10,	574	433	68	365	35
" 15, " 5,	677	648	515	409	10,	648	517	96	433	48
" 15, " 6,	713	654	497	395	10,	654	499	116	420	63
" 15, " 7,	924	920	661	498	10,	920	665	86	521	43
" 15, " 8,	702	697	500	385	10,	697	508	64	403	35
Ward, .	5,868	5,603	3,993	3,040	-	5,603	4,020	598	3,233	279
Wd. 16, Pt. 1,	627	612	426	313	Dec. 10,	612	430	58	340	23
" 16, " 2,	1,069	1,038	689	506	10,	1,038	693	51	534	22
" 16, " 3,	1,239	1,190	844	638	10,	1,190	852	61	700	27
" 16, ; 4,	1,188	1,047	681	505	i 10,	1,047	689	86	541	58
·· 16, ·· 5,	963	911	667.	510	10,	941	674	63	556	28
" 16, " 6,	823	784	585	463	10,	781	591	154	504	84
" 16, " 7,	970	1,002	709	571	10,	1,002	720	59	614	33
Ward, .	6,879	6,614	4,601	3,506		6,614	4,649	532	3,798	275

Number of Assessed Polls, Registered Voters and Persons who Voted at Elections — Continued.

	STATE EI	ECTION,	Nov. 5,	1907.	C	ITY ELECT	rions, D	есемвев	, 1907.	
CITIES, WARDS AND VOTING PRECINCTS,	Male Residents as returned by the Listing	As- sessed Polls.	Regis- tered Voters,	Persons who voted.	Date of Elec-	As- sessed Polls.	Regis Vot		Persor voi	as who
	Board, May 1, 1907.	Male.	Male.	Male.	tion.	Male.	Male.	Fe- male,	Male.	Fe- male
Bos ron —			1							
Wd. 17, Pt. 1,	891	799	437	331	Dec. 10,	799	440	3	340	2
" 17, " 2,	647	595	401	343	10,	595	404	12	350	
" 17, " 3,	702	655	429	360	10,	655	436	70	353	44
" 17, " 4,	982	943	650	532	10,	913	657	103	551	68
" 17, " 5,	662	618	412	331	10,	618	416	25	336	18
" 17, " 6,	635	596 .	363	279 :	10,	596	365	14	287	7
" 17, " 7,	877	751	499	424	10,	751	509	31	419	16
" 17, " 8,	1,193	1,136	724	585	10,	1,136	725	25	600	10
" 17, " 9,	809	766	555	452	10,	766	563	45	471	27
Ward, .	7,398	6,859	4,470	3,637		6,859	4,515	328	3,707	200
Vd. 18, Pt. 1,	1,029	948	601	441	Dec. 10,	918	604	28	464	13
" 18, " 2,	1,234	1,171	588	402	10,	1,171	586	18	430	8
" 18, " 3,	1,132	1,112	574	395	10,	1,112	582	33	398	11
" 18, " 4,	1,441	1,308	676	464	10,	1,308	684	37	491	24
" 18, " 5,	1,015	977	620	476	10,	977	626	20	500	s
" 18, " 6,	1,231	1,169	769	620	10,	1,169	772	68	644	36
Ward, .	7,082	6,685	3,828	2,798	-	6,685	3,854	204	2,927	100
Vd. 19, Pt. 1,	1,145	1,159	680	500	Dec. 10,	1,159	684	48	550	11
· 19, · 2,	734	765	431	321	10,	765	435	53	359	28
" 19, " 3,	951	966	614	496	10,	966	618	92	522	50
" 19, " 4,	839	851	552	444	10,	851	553	62	470	20
" 19, " 5,	795	756	443	343	10,	756	449	57	359	23
" 19, " 6,	927	887	575	453	10,	887	582	74	479	36
" 19, " 7,	906	829	639	523	10,	829	647	119	564	53
" 19, " 8,	996	978	631	536 .	10,	978	688	77	554	26
" 19, " 9,	1,016	959	595	435	10,	959	602	24	466	8
Ward, .	8,309	8,150	5,160	4,051	-	8,150	5,258	606	4,323	255
Vd. 20, Pt. 1,	1,039	1,016	694	547	Dec. 10,	1,016	700	91	584	42
· · 20, · · 2,	924	943	698	545	10,	943	701	73	576	35
· 20, · 3,	973	939	720	569	10,	939	736	142	605	92
" 20, " 4,	1,088	1,082	781	599	10,	1,082	785	174	639	114
· 20, · 5,	1,054	968	672	529	10,	968	673	72	570	33
· 20, · 6,	1,142	1,095	786	590	10,	1,095	789	61	650	17

Number of Assessed Polls, Registered Voters and Persons who
Voted at Elections—Continued.

	STATE EI	LECTION,	Nov. 5,	1907.	C	ITY ELECT	rions, Di	ECEMBER	, 1907.	
CITIES, WARDS AND VOTING PRECINCTS.	Male Residents as	As- sessed Polls.	Regis- tered Voters.	Persons who voted	Date of Elec-	As- sessed Polls.	Regist Vote		Person vot	s who
	the Listing Board, May 1, 1907.	Male.	Male.	Male.	tion.	Male.	Male.	Fe- male.	Male.	Fe- male.
Boston —							,			
Wd. 20, Pt. 7,	825	796	664	532	Dec. 10,	796	673	133	57.5	75
· · 20, · · 8,	871	819	704	538	10,	819	705	248	608	161
20, 9,	803	773	608	465	10,	773	609	74	495	40
" 20, "10,	846	811	674	539	10,	811	689	146	578	88
" 20, "11,	836	795	587	4.17	10,	795	595	54	484	40
·· 20, ·· 12,	927	867	663	512	10,	\$67	664	128	557	65
· 20, · 13,	818	721	508	389	10,	721	513	43	409	28
·· 20, ·· 14,	1,073	1,040	805	644	10,	1,040	813	99	682	59
" 20, "15,	786	729	511	412	10,	729	513	53	424	29
Ward, .	14,005	13,394	10,075	7,857		13,394	10,158	1,591	8,436	918
Wd. 21, P1. 1,	812	868	573	445	Dec. 10,	868	577	98	464	58
·· 21, ·· 2,	740	747	487	389	10,	747	479	64	389	29
" 21, " 3,	717	715	502	386	10,	715	491	80	404	50
" 21, " 4,	781	752	550	452	10,	752	555	122	477	77
" 21, " 5,	877	872	556	444	10,	872	563	86	461	54
" 21, " 6,	658	688	464	381	10,	638	470	106	407	76
" 21, " 7,	878	845	593	487	10,	845	598	70	512	43
" 21, " 8,	595	610	456	378	10,	610	459	101	396	62
" 21, " 9,	615	606	502	414	10,	606	504	136	425	91
· 21, · 10,	636	616	409	328	10,	616	417	39	363	26
·· 21, ·· 11,	461	542	371	305	10,	542	370	74	325	57
· 21, · 12,	504	476	350	287	10,	476	352	57	305	32
Ward, .	8,274	8,287	5,813	4,696	-	8,287	5,835	1,033	4,928	655
Wd. 22, Pt. 1,	1,176	1,185	855	694	Dec. 10,	1,185	862	98	685	53
" 22, " 2,	1,224	1,216	800	658	10,	1,216	804	37	663	16
" 22, " 3,	778	804	527	436	10,	804	528	11	416	2
22, 4,	1,217	1,226	808	630	10,	1,226	818	87	641	56
·· 22, ·· 5,	1,192	1,196	777	611	10,	1,196	781	-14	615	24
" 22, " 6,	833	825	624	476	10,	825	629	125	495	74
22, 7,	824	826	559	440	10,	826	563	148	472	105
" 22, " 8,	1,116	1,056	692	554	10,	1,056	700	64	561	45
Ward, .	8,360	8,334	5,642	4,499		8,334	5,685	614	4,578	375

Number of Assessed Polls, Registered Voters and Persons who Voted at Elections — Continued

	STATE EI	LECTION,	Nov. 5,	1907.	С	ITY ELECT	rions, Di	ECEMBER	. 1907.	
CITIES, WARDS AND VOTING PRECINCTS.	Male Residents as returned by the Listing	As- sessed Polls.	Regis- tered Voters.	Persons who voted.	Date of Elec-	As- sessed Polls.	Regis Vot		Person vot	is who
	Board, May 1, 1907.	Male.	Male.	Male.	tion.	Male.	Male.	Fe- male.	Male.	Fe- male
Boston -										
Wd. 23, Pt. 1,	512	520	360	303	Dec 10,	520	368	113	319	80
· 23, · 2,	914	890	628	508	10,	890	635	31	540	21
·· 23, ·· 3,	>4>	779	521	423	10,	779	524	17	442	$\epsilon$
· 23, · 4,	1,064	1,024	743	589	10,	1,024	743	82	607	45
" 23, " 5,	1,230	1,179	897	699	10,	1,179	908	114	767	58
·· 23, ·· 6,	1,107	1,068	838	693	10,	1,068	844	96	714	54
·· 23, ·· 7,	779	766	614	527	10,	766	629	126	560	71
" 23, " 8,	792	785	640	533	10,	785	643	202	557	145
·· 23, ·· 9,	533	526	397	324	10,	526	400	32	329	17
Ward, .	7,779	7,587	5,638	4,599	-	7,537	5,694	813	4,835	508
Wd. 24, Pt. 1,	857	860	580	452	Dec 10,	860	585	44	468	2
" 24, " 2,	856	847	526	435	10,	847	532	86	458	4:
" 24, " 3,	888	857	572	434	10,	857	581	100	487	58
" 24, " 4,	758	743	574	475	10,	743	588	100	518	54
" 24, " 5,	. 751	725	567	449	10,	725	572	100	496	4:
" 24, " 6,	721	691	517	442	10,	691	523	75	467	38
" 24, " 7,	828	799	613	499	10,	799	621	111	541	6:
" 24, " 8,	804	792	551	437	10,	792	559	63	463	18
· · 24, · · 9,	1,038	1,032	666	514	10,	1,032	675	35	537	2
" 24, "10,	848	860	567	462	10,	860	582	111	508	56
" 24, "11,	772	744	587	500	10,	744	593	108	525	80
" 24, "12,	849	836	593	446	10,	836	595	90	491	4.
Ward, .	9,970	9,786	6,913	5,545	-	9,786	7,001	1,023	5,959	53
Wd. 25, Pt. 1,	1,302	1,252	763	583	Dec. 10,	1.252	769	86	633	4:
" 25, " 2,	1,049	1,049	646	516	10,	1,049	648	124	528	75
· 25, · 3,	815	789	585	465	10,	789	593	137	497	10-
· 25, · 4,	1,066	1,041	519	417	10,	1,041	524	30	440	,
" 25, " 5,	850	834	624	525	10,	834	629	111	536	5
" 25, " 6,	1,280	1,253	882	716	10,	1,253	881	148	719	9
" 25, " 7,	865	867	633	551	10,	867	644	124	570	9
Ward, .	7,227	7,085	4,652	3,773		7,085	4,688	760	3,923	46
City, .	196,655	184,992	110,266	86,934		184,992	111,430	13,691	91,160	7,668

Number of Assessed Polls, Registered Voters and Persons who Voted at Elections — Continued.

					STAT No	re Elect ov. 5, 196	F10N, 07.	C	TITY ELEC	Tions, D	ECEMBER	, 1907.	
	D Ve	s, Wai TING NCTS.			As- sessed Polls.	Regis- tered Voters.	Persons who voted.	Date of Elec-	As- sessed Polls.	Regis Vote	tered ers.	Person vot	s who
					Male.	Male.	Male.	tion.	Male.	Male.	Fe- male.	Male.	Fe- male
	Bro	скго	N.										
Var	l 1, 1	recin	et A,	٠	1,361	686	470	Dec. 3,	1,362	706	17	558	
4.6	1,	4 6	В,		1,152	862	614	3,	1,152	873	25	726	
"	2,	٠.	$\Lambda$ ,		929	632	471	3,	933	647	19	547	
"	2,	4.6	в,		1,101	804	566	3,	1,103	816	9	681	
4 4	3,	"	Α,		1,441	957	784	3,	1,444	977	17	867	
"	3,		В,		1,082	724	505	3,	1,083	739	19	626	
4.6	4,	**	Α,		1,001	652	528	3,	1,005	667 .	15	596	
4.6	4,	4.6	13,		1,070	674	544	3,	1,072	682	16	599	
4.4	5,	**	Α,		1,155	583	437	3,	$1{,}162_{-1}$	605	. 5 ·	541	
6.6	5,	"	В,		1,159	759	527	3,	1,162	775	11	686	
44	6,	"	Λ,		1,036	530	328	3,	1,038	556	12	484	
44	6,	"	В,		1,767	901	488	3,	1,767	937	13	777	
"	7,	4.6	Α,		1,048	743	491	3,	1,052	772	25	631	
"	7,	"	В,		1,016	723	467	3,	1,019	734	11	591	
Cit	у, .				16,318	10,230	7,320	-	16,354	10,486	214	8,910	
	Сам	BRIDG	iΕ.		1								
Var	d 1, I	recin	et 1,		)	465	275	Dec. 10,	1	( 474	16	334	
"	l,	"	2,		1,583	( 438	262	10,	$\int_{0}^{1} 1,597$	( 452	14	365	
"	2,	**	1,		1	( 497	325	10,	)	( 506	26	415	
"	2,	44	2,		1,477	( 427	241	10,	1,487	( 434	19	342	
	3,	"	1,		)	372	238	10,	)	( 393	30	316	
"	3,	44	2,			331	215	10,		349	18	290	
"	3,	"	3,		> 2,839	395	253	10,	2,867	431	17	334	
"	3,	"	4,		}	362	231	10,	,	357	13	322	
"	4,	"	1,		)	( 337	174	10,	)	371	5	291	
"	4,	**	2,			322	208	10,		361	32	291	}
"	4,	"	3,		3,021		227	10,	3,041	373	26	30 I	
"	4,	"	4,			353	258	10,		389	47	336	
"	5,	64	1,		)	( 414	292	10,	)	421	27	342	
44	5,	44	2,			438	327	10,		444	46	354	
	5,	**	3,		2,435	434	332	10,	2,441	146	122	366	
6.6													

Number of Assessed Polls, Registered Voters and Persons who Voted at Elections — Continued.

						re Elect		(	TITY ELEC	tions, D	ECEMBER,	1907.	
	D V	s, Wa eting incts,			As- sessed Polls.	Regis- tered Voters.	Persons who voted.	Date of Elec-	As- sessed Polls.	Regist Vote		Person: vote	
					Male.	Male.	Male.	tion.	Male.	Male.	Fe- male.	Male.	Fe- male.
Can Ward			– Con	.		431	280	Dec. 10,		( 448	13	342	2
** 44		reem				458	333	10,		483	46	376	2
	6,		<u>2,</u>	•	3,677	) 436 } 512	369	10,	3,684	531	50	425	3
	6,	61	3,					· ·			76		9
	6,	.,	4,	٠	)	( 458	360	10,	)	( 473		393	
"	7,	"	1,	•		480	317	10,		493	75	369	3
	7,		2,	•	2,929	450	313	10,	2,946	469	30	367	. 11
	7,	"	3,	•		509	385	10,		527	109	424	2
"	7,	"	4,	٠	J	( 430	313	10,	)	448	47	362	-
"	8,	**	1,	٠		494	350	10,		$\begin{bmatrix} 516 \end{bmatrix}$	148	397	. 12
4.6	8,	• 1	2,		2,377	_{} 515_	370	10,	2,384	529	147	410	4
* *	8,	"	3,		j	588	395	10,	j	610	51	496	-
"	9,	"	1,	٠	.)	537	414	10,		557	199	453	11
"	9,	6.6	$^2$ ,		1,998	\{\begin{align*} 518	389	10,	2,007	522	165	418	14
66	9,		3,		j	460	322	10,	J	478	77	358	-
4.6	10,		1,	٠	)	436	360	10,		148	166	386	. 10
"	10,	"	2,		1,626	394	322	10,	1,630	401	123	342	. 7
**	10,	"	3,		}	342	247	10,	. }	353	43	289	•
" "	11,	4.6	1,		)	535	415	10,		545	58	44.5	2
"	11,	"	2,		$\left.\right\}$ 2,352	₹ 520	360	10,	2,371	539	46	440	-
"	11,	"	3,		J	482	330	10,	}	486	50	400	-
City	у, .				26,314	15,903	11,117		26,455	16,532	2,303	13,313	143
	CII	ELSE					0						I
Ward					1,445	515	396	Dec. 10,	1,445	538	9	452	-
"	1,	46	2,		1,085	669	538	10,	1,085	699	20	617	
"	2,	"	1,		1,657	578	537	10,	1,657	713	11	651	
44	2,	"	2,		1,025	503	381	10,	1,025	540	23	473	1 :
"	3,	"	1,		1,243	824	601	10,	1,243	877	56	748	
	3,	"	2,		1,044	665	503	10,	1,044	690	8	612	
"	4,	"	-, 1,		833	385	268	10,	833	421	13	361	
"	4.		2,		904	613	450	10,	904	651	16	551	
66	5,	"			741	668	528	10,	741	683	29	574	
		"	1,	•							9	535	
	5, 		2,	•	747	573	453		747	604			-
Cit	у, .	•		•	10,724	5,993	4,655	_	10,724	6,416	194	5,574	1.

Number of Assessed Polls, Registered Voters and Persons who Voted at Elections — Continued.

	2,				Sta'	re Elect	07.	(	CITY ELEC	Tions, D	ECEMBER	, 1907.	
	D V	TING		-	As- sessed Polls.	Regis- tered Voters.	Persons who voted.	Date of Elec-	As- sessed Polls.	Regis Vot	tered ers.	Person vote	
				!	Male.	Male.	Male.	tion.	Male.	Male.	Fe- male.	Male.	Fe- male
	Сні	COPE	Ε,										
Ward	l,	•			853	339	268	Dec. 10,	853	361	4	329	-
4.6	2,				626	409	330	10,	626	444	33	396	-
**	3,	•			947	202	223	10,	947	331	30	296	g
* *	4,				947	483	337	10,	947	510	75	445	
"	5,				1,071	574	414	10,	1,071	623	69	562	-
"	6,				634	380	283	10,	634	402	38	374	-
"	7,				806	403	274	10,	806	453	41	412	
City	·, .				5,884	2,897	2,129	-	5,884	3,124	290	2,814	8
	Ev	ERET	т.										
Ward	1,	•	٠		1,209	608	332	Dec. 10,	1,217	624	37	498	8
	2,				1,596	923	522	10,	1,598	961	56	734	•
**	3, I	recii	et 1,		1,308	735	449	10,	1,311	763	63	603	. 8
"	3,	**	2,		891	496	293	10,	903	520	27	404	(
**	4,				1,170	697	384	10,	1,175	718	40	553	:
**	5,				1,206	604	337	10,	1,212	641	64	526	ē
"	6,				1,473	895	512	10,	1,478	910	148	703	8
City	٠, .				8,853	4,958	2,829	-	8,894	5,137	435	4,021	38
					1,670	784	572	Dec. 10,	1,670	805	92	430	33
**			13,		1,750	730	592	10,	1,750	746		515	
"			С,		1,243	951	759	10,	1,243	967	216	616	8
4.6			Α,		1,272	561	448	10,	1,272	573	47	430	2
"			В,		1,712	1,058	827	10,	1,712	1,072	153	695	43
"	3,	"	$\Lambda$ ,		2,461	868	640	10,	2,461	880	78	531	20
**	3,	**	В,		1,387	463	363	10,	1,387	478	42	287	
	4,	**	Α,		1,776	875	677	10,	1,776	911	160	495	20
"	4,	"	В,		1,420	955	763	10,	1,420	976	218	607	5
	5,	""	Λ,		1,918	709	540	10,	1,948	771	97	556	1.
**	5,	"	В,		1,070	442	353	10,	1,070	465	57	313	:
41	6,	"	Α,		2,059	883	670	10,	2,059	913	54	586	16
"	6,	"	В,	٠,	1,826	719	565	10,	1,826	751	44	443	
**	7,		Α,	. '	968	429	328	10,	968	438	48	252	10

NUMBER OF ASSESSED POLLS, REGISTERED VOTERS AND PERSONS WHO VOTED AT ELECTIONS — Continued.

				Star No	re Elect	rion, 17.	(	CITY ELEC	TIONS. I	ECEMBER.	. 1907.	
CITIES, V AND VOTE CINC	se Pi			As- sessed Polls.	Regis- tered Voters.	l'ersons who voted.	Date of Elec-	As- sessed Polls.	Regis Vot	tered ers.	Person vot	
				Male.	Male.	Male.	tion.	Male.	Male.	Fe- male.	Male.	Fe- male
FALL RIVI Ward 7, Pre				924	663	526	Dec. 10,	924	671	239	395	70
· · · 8, ·		Α,		1,248	775	536	10,	1,248	790	120	377	2
" 8, "	4	В,		1,129	952	729	10,	1,129	954	345	505	120
" p, «		Α,		1,811	1,021	804	10,	1,811	1,032	186	582	50
" 9,	4	В,		1,598	705	595	10,	1,598	717	51	388	1
City, .				29,272	14,543	11,287		29,272	14,910	2,318	9,003	63
Fitchi	nne											
Ward 1,	, ,	•		1,393	943	695	Dec. 3,	1,394	947	273	838	1-
" 2,				2,667	1,063	790	3,	2,670	1,091	163	965	3
" 3, .			.	1,608	793	635	3,	1,611	804	162	718	1
" 4, .				1,057	774	625	3,	1,059	793	101	680	
" 5, .				1,087	822	606	3,	1,091	843	166	710	1
" 6, .				1,703	992	727	3,	1,711	1,020	292	877	13
City, .				9,515	5,387	4,078	-	9,536	5,498	1,157	4,788	20
GLOUCE	STE	₹.										
Ward 1, Pre-	rinct	1,		841	672	550	Dec. 3,	842	677	-	498	
" 2,		1,		1,382	812	667	3,	1,387	828	1	695	
" 3,	•	1,		1,407	678	532	3,	1,421	696	4	556	
" 4,	•	1,		957	521	403	3,	966	539	13	396	
" 5,	•	1,		1,187	827	679	3,	1,204	864	16	726	
" 6, "	•	1,		717	535	437	3,	718	545	1	462	
" 6, "	•	2,		270	237	204	3,	270	239	2	200	
" 7, '	•	1,		663	376	319	3,	664	396	2	296	
" 8, "	•	1,		100	84	75	3,	102	85		76	
" 8, "	4	2,		175	154	129	3,	176	158	-	131	
" 8, "	•	3,		169	130	100	3,	170	130	-	111	
City, .				7,868	5,026	4,095	-	7,920	5,157	39	4,147	
HAVER												
Ward 1, Pre			•	1,036	614	348	Dec. 3,	1,036	653	3	562	
" 2,		1,		800	572	375	3,	800	598	44	515	
" 3, "		-,	٠	1,142	628	356	3,	1,142	655	5	564	
" 4,	4	1,		1,187	914	457	3,	1,187	951	37	802	:

Number of Assessed Polls, Registered Voters and Persons who Voted at Elections — Continued.

				STA N	TE ELECT	rion, 07.		CITY ELEC	ctions, D	ecember	, 1907.	
A	ND V	S, WA	RDS Pre-	As- sessed Polls.	Regis- tered Voters.	Persons who voted.	Date of Elec-	As- sessed Polls.	Regis Vot	tered ers.	Person	
				Male.	Male.	Male.	tion.	Male.	Male.	Fe- male.	Male.	Fe- male.
HA	VER	HILL.	- Con.									
War	d 5, 1	Precii	et 1, .	1,371	554	315	Dec. 3,	1,371	572	4	480	-
"	5,	4.6	₹, .	920	601	358	3,	920	623	7	540	-
"	5,	"	3, .	1,630	804	441	3,	1,630	842	4	728	_
"	6,	**	1, .	793	681	391	3,	793	692	13	597	-
"	6,	"	·2, ·	659	462	284	3,	659	482	3	439	_
**	6,	4.6	3, .	593	486	255	3,	593	500	8	429	-
44	7,	"	1, .	900	720	373	3,	900	736	63	610	-
"	7,	* *	2, .	639	456	222	3,	639	476	38	399	-
Clf	у, .			11,670	7,492	4,175	-	11,670	7,780	229	6,665	6
	По	LYOK	E.									
Ward	11, 1	'recin	et A, .	836	359	239	Dec. 10,	848	383	21	319	2
"	1,	**	В, .	1,046	643	410	10,	1,059	666	72	533	-
"	2,	4.6	Α, .	1,386	574	408	10,	1,391	587	29	501	2
"	2,	"	в, .	1,044	445	318	10,	1,048	457	20	396	-
44	3,		Α, .	1,007	787	543	10,	1.008	796	211	621	2
44	3,	**	В, .	904	468	344	10,	905	482	30	394	2
"	4,	44	Λ, .	1,342	315	217	10,	1,346	320	14	282	-
44	4,	4.6	в, .	736	438	319	10,	742	446	42	400	3
**	5,	4.6	Λ, .	658	496	307	10,	662	506	147	415	114
"	5,		в, .	665	499	360	10,	673	521	184	464	150
44	6,	"	Α, .	982	604	404	10,	985	624	137	502	5
"	6,		В, .	995	628	455	10,	1,004	643	137	555	6
"	7,	"	$\Lambda$ , .	900	731	542	10,	903	745	166	627	11
**	7,	* *	В, .	820	644	470	10,	821	653	248	528	26
Cit	у, .			13,321	7,631	5,336	-	13,395	7,829	1,458	6,537	323
		REN						,				
		recin		879	626	424	Dec. 3,	881	637	-	531	-
**	1,	"	2, .	1,443	558	368	3,	1,447	568	-	489	-
6.6	1,	**	3, .	915	639	446	3,	917	643	-	556	-
"	2,	**	4, .	995	477	326	3,	998	486	-	406	-
"	2,	4.6	5, .	971	576	391	3,	975	580	-	505	-
"	2,	"	6, .	994	812	578	3,	994	814	-	714	-
4.6	3,	**	7, .	1,563	504	330	3,	1,566	511	-	425	-

NUMBER OF ASSESSED POLLS, REGISTERED VOTERS AND PERSONS WHO VOTED AT ELECTIONS - Continued.

						re Elect ov. 5, 19		(	CITY ELE	ctions, I	е емвер	. 1907.	
A	CITIE ND Ve		PRE-		As- sessed Polls.	Regis- tered Voters.	Persons who voted.	Date of Elec-	As- sessed Polls,	Regis Vot	stered ers.	Person vot	
					Male.	Male.	Male.	tion.	Male.	Male.	Fe- male.	Male.	Fe male
			– Cor	ı.									
	d 3, F		ict 8,		1,225	520	330	Dec. 3,	1,231	544	-	459	
"	3,	"	9,	٠	875	665	459	3,	878	673	-	604	
"•	4,	(1	10,	٠	1,848	514	334	3,	1,859	581	-	456	
"	4,	**	11,	٠	838	565	417	3,	835	569	1	504	
"	4,	"	12,	٠	1,307	797	567	3,	1,312	814	-	734	
"	5,	* *	13,		1,588	687	417	3,	1,590	•697	_	589	
"	5,	"	14,	٠	1,150	750	499	3,	1,153	760	-	656	
"	5,	"	15,	٠	1,177	735	461	3,	1,181	745	-	634	
"	6,	"	16,		1,238	846	614	3,	1.244	860	-	737	
"	6,	"	17,		1,184	748	551	3,	1,186	758	-	644	
"	6,	£ <b>6</b>	18,		968	651	436	3,	970	658	-	538	
Cit	у, .				21,158	11,670	7,948		21,220	11.848	1	10,181	
_		WEL											
	d 1, P			٠	1,294	471	278	Dec. 10,	1,316	515	3	436	
"	1,	"	2,	•	851	589	450	10,	862	617	29	553	
"	1,	"	3,	٠	608	475	332	10,	613	487	38	421	
"	2,	"	1,	٠	1,329	491	363	10,	1,359	586	17	469	
"	2,	"	$^2$ ,	•	1,022	529	414	10,	1,037	550	21	502	
4.6	2,	"	3,	•	849	531	390	10,	865	553	11	497	
"	3,	4.6	1,		1,203	652	418	10,	1.210	674	5	571	
"	3,	" "	2,	•	956	622	432	10,	965	639	3	546	
"	3,	"	3,	٠	845	668	461	10,	845	680	10	590	
"	4,	"	1,		898	485	330	10,	912	515	3	442	
4.6	4,		2,		709	478	337	10,	723	502	5	455	
"	4,	"	3,		740	511	339	10,	761	558	9	493	
"	5,	"	1,		830	404	272	10,	849	441	11	402	
"	5,	"	$\frac{9}{2}$ ,		588	424	296	10,	609	450	-	412	
"	5,	"	3,		807	559	397	10,	827	584	51	536	
"	6,	"	1,		2,250	610	449	10,	2,255	622	33	523	
"	6,	"	$^2$ ,		978	605	434	10,	1,004	649	14	584	
"	6,	**	3,		1,061	467	362	10,	1,066	478	3	438	
"	7,		1,		667	527	391	10,	673	536	112	482	5
"	7,	66	2,		744	538	384	10,	750	550	85	492	2

Number of Assessed Polls, Registered Voters and Persons who Voted at Elections — Continued.

						TE ELEC ov. 5, 19			CITY ELEC	ctions, I	ECEMBER	, 1907.	
	so V	es, Wa oting incts.	Pre-		As- sessed Polls.	Regis- tered Voters.	Persons who voted.	Date of Elec-	As- sessed Polls.	Regis Vot	tered ers.	Person vot	
					Male.	Male.	Male.	tion.	Male.	Male.	Fe- male.	Male.	Fe- male.
1	ow:	ELL —	- Con.										
		Preci			899	612	452	Dec. 10,	895	624	64	553	24
"	8,	6.6	1,		667	538	365	10,	669	550	7	494	-
"	8,	44	2,		762	561	319	10,	766	582	3	511	-
"	8,	"	3.		907	602	343	10,	917	627	5	523	-
"	9,	**	1,		741	546	403	10,	753	572	84	511	ā
44	9,		2,		807	557	387	10,	813	575	63	504	18
"	9,	4 6	3,		856	604	388	10,	867	624	99	546	38
Cit	y, .				24,859	14,651	10,216		25,181	15,290	788	13,486	165
		LYNN			i								
War	,		•		630	414	299	Dec. 10,	630	484	12	415	2
"	2,	Preci	act 1,	٠	660	449	298	10,	G60	485	17	399	-
"	2,	4.6	2,		818	553	336	10,	818	587	17	462	-
"	3,	"	1,	٠	860	579	400	10,	860	620	32	500	$\epsilon$
"	3,		2,		1,012	720	467	10,	1,012	764	21	599	1
"	3,		3,	٠	1,113	650	443	10,	1,113	720	12	600	2
"	3,	"	4,		1,050	690	457	10,	1,050	741	17	614	1
"	3,	**	5,	٠	1,099	664	396	10,	1,099	724	16	580	-
"	4,	44	1,	٠	1,233	716	562	10,	1,233	772	53	656	8
4.6	4,	4.6	$^{2}$ ,		1,604	610	398	10,	1,604	724	22	568	-4
"	4,	4.6	3,	٠	1,310	459	321	10,	1,310	534	8	431	3
	4,	* *	4,		1,418	881	739	10,	1,418	952	33	771	5
"	5,	" "	1,		1,686	597	428	10,	1,686	668	10	545	-
* *	5,	**	2,		1,517	702	480	10,	1,517	782	32	641	10
66	5,		3,		1,311	877	622	10,	1,311	947	34	780	10
46	5,		4,		1,210	788	576	10,	1,210	850	33	711	5
"	€,		1,		1,219	606	398	10,	1,219	685	11	574	2
	6,	44	$^2$ ,		1,813	782	506	10,	1,813	855	s	700	1
"	6,	"	3,		1,153	622	439	10,	1,153	686	15	581	1
**	6,	"	4,		1,043	550	410	10,	1,043	592	5	510	1
"	6,	"	5,		1,773	599	422	10,	1,773	683	4	608	-
"	7,				1,143	697	467	10,	1,113	768	9	633	-
Cit	у, .				26,705	14,235	9,864		26,705	15,623	421	12,878	62

NUMBER OF ASSESSED POLLS, REGISTERED VOTERS AND PERSONS WHO VOTED AT ELECTIONS — Continued.

					STA'	re Elect	rion, 07.	(	CITY ELEC	TIONS, 1	ECEMBER	, I907.	
	ab V	s, Wa oting incts,	Pre-		As- sessed Polls.	Regis- tered Voters.	Persons who voted.	Pate of Elec-	As- sessed Polls.	Rėgis Vot		Person vot	s who
					Male.	Male.	Male.	tion.	Male.	Male.	Fe- male.	Male.	Fe- male
	М.	ALDE	Ν.										
Ward	11,				1,538	1,028	750	Dec. 10,	1,538	1,041	65	717	24
4.6	2, 1	recii	net 1,		809	526	434	10,	812	538	-	482	-
44	2,	44	2,		632	410	332	10,	634	427	-	397	-
44	3,				1,383	962	712	10,	1,384	972	85	707	47
6.6	4, 1	'recii	act 1,		695	456	343	10,	695	460	37	373	20
**	4,		2,		864	489	376	10,	868	505	23	403	10
+4	5,		1,		929	604	453	10,	929	605	59	454	31
66	5,	**	2,		780	488	335	10,	780	495	39	343	\$
4.6	6,	44	1,		1,236	807	538	10,	1,237	841	58	601	18
	6,		2,		501	292	204	10,	503	304	23	234	
	7,	4.4	1,		764	465	336	10,	764	475	72	383	34
**	7,	4.6	2,		919	371	272	10,	922	388	10	318	1
City	۲, ۰				11,050	6,898	5,085		11,066	7,051	466	5,412	203
		BORO	uчн.										
Vard					656	504	426	Dec. 3,	657	518	-	453	-
66	2,	•	•	•	709	517	457	3,	710	523	-	462	-
6.6	3,	٠	•	٠	651	492	441	3,	659	506	13 I	470	-
"	4,	•	٠	•	699	459	410	3,	702	474	25	439	-
"	5,			٠	607	437	390	3,	607	451	-	402	-
6.6	6,	٠			587	434	382	3,	588	455	-	413	-
"	7,		٠		569	465	401	3,	571	472		437	
City	7, .		•		4,478	3,308	2,907	-	4,494	3,394	156	3,076	-
		DFOR	D.								,		
Vard		•		•	686	451	282	Dec. 10,	686	456	5	377	-
**	2,			•	944	669	448	10,	944	677	34	300	G
6.6	3,			٠	654	494	344	10,	654	496	63	241	1:
"	4, I	'recii		٠	592	894	275	10,	592	400	20	297	: 3
44	4,	4.6	2,	٠	473	342	225	10,	473	346	9	236	1
	5,				1,112	541	363	10,	1,113	557	5	422	-1
6.6	6, I	recir	et 1,	٠	896	614	416	10,	896	615	30	259	-1
**	6,		2,		177	125	92	10,	177	125	4	57	-
4.4	7,				425	229	137	10,	425	230	1	77	
City	·, .				5,959	3,859	2,582		5,960	3,902	171	2,266	33

Number of Assessed Polls, Registered Voters and Persons who Voted at Elections — Continued

AND Ve	ELROS	E		As- sessed Polls.  Male.  502 719 506 494 613 730 664 4,318	Registered Voters.  Male.  383 480 425 368 393 517 473	Persons who voted.  Male.  272 366 327 296 314 418	Date of Election.  Dec. 10, 10, 10, 10, 10, 10, 10, 10, 10, 10,	As. sessed Polls.  Male.  500 716 595 497	Regiss Vot  Male.  389 495 431 372	Fe- male. 37 40 47	Person vot.  Male.  293 336 310 294	ed.   Fe-male   16   17   28
Ward 1, " 2, " 3, " 4, " 5, " 6, " 7, City  New Ward 1, 1 " 1, " 2, " 2, " 3, " 3, " 3,	BEDE	· · · · · · · · · · · · · · · · · · ·		502 719 596 494 613 730 664	383 480 425 368 393 517	272 366 327 296 314	Dec. 10, 10, 10, 10,	500 716 595 497	389 495 431	37 40 47	293 336 310	16 17 28
Ward 1, " 2, " 3, " 4, " 5, " 6, " 7, City  New Ward 1, 1 " 1, " 2, " 2, " 3, " 3, " 3,	BEDE	· · · · · · · · · · · · · · · · · · ·		719 506 494 613 730 664	480 425 368 393 517	366 327 296 314	10, 10, 10,	716 595 497	495 431	40 47	336 310	2:
" 2, " 3, " 4, " 5, " 6, " 7, City,  NEW Ward 1, 1 " 1, " 2, " 2, " 3, " 3, " 3,	Preci			719 506 494 613 730 664	480 425 368 393 517	366 327 296 314	10, 10, 10,	716 595 497	495 431	40 47	336 310	25
" 3, " 4, " 5, " 6, " 7, City,	Preci			506 494 613 730 664	425 368 393 517	327 296 314	10, 10,	595 497	431	47	310	28
" 4, " 5, " 6, " 7. City  New Ward 1, 1 " 1, " 2, " 2, " 3, " 3, " 3, " 3.	Preci			494 613 730 664	368 393 517	296 314	10, 10,	497				
" 5, " 6, " 7, City,	Preci			613 730 664	393 517	314	10,		372	75	294	
NEW Ward 1, 1  1, 1, 1, 2, 2, 2, 3, 4, 3, 4, 3, 4, 3, 4, 5, 6, 6, 7, 7, 7, 7, 7, 7, 7, 7, 7, 7, 7, 7, 7,	Preci			730 664	517		,	615 -				35
" 7, City, . NEW Ward 1, 1 " 1, " 2, " 2, " 2, " 3, " 3,	Preci			664		418	4 / .		403	18	316	7
New Ward 1, 1 " 1, " 2, " 2, " 3, " 3,	Preci				473		10,	736	533	46	412	1.5
New Ward 1, 1 " 1, " 1, " 2, " 2, " 3, " 3,	Preci		•	4,318		388	10,	659	491	23	412	!!
Ward 1, 1 " 1, " 1, " 2, " 2, " 3, " 3,	Preci				3,039	2,376	-	4,318	3,114	286	2,403	122
Ward 1, 1 " 1, " 1, " 2, " 2, " 3, " 3,	Preci											
1, 2, 2, 2, 3, 3, 3,				1,483	690	490	Dec. 3,	1,488	727	5	661	1
2, 2, 2, 2, 3. 3, 3.		2,		2.018	600	454	3,	2,026	630	3	587	٠ _
2, 2, 2, 3, 3, 3, 3,		3,		1,780	545	416	3,	1,787	572	-	524	_
2, 2, 3, 3, 3,		4,		1,010	493	383	3,	1,018	524	15	484	1
3. " 3,		5,		965	620	478	3,	971	647	17	603	3
" 3, " 3,	4.6	6,		945	622	404	3,	947	646	14	570	3
., 3,	* *	7,		942	581	369	3,	951	627	19	541	1
.,,		8,		731	592	408	3,	735	609	52	536	10
4,		9,		825	688	362	3,	826	619	28	564	7
		10,		1,009	618	397	3,	1,036	682	45	587	_
" 4,		11,		776	549	358	3,	778	571	59	507	10
" 4,	44	12,		832	599	359	3,	833	627	20	557	6
·· 5,		13,		1,761	639	438	3,	1,790	699	21	630	2
·· 5,		14,		802	597	451	3,	806	616	67	552	6
٠٠ 5,	64	15,		817	556	405	3,	821	578	35	525	3
. 6,		16,		1,265	534	454	3,	1,271	555	4	527	3
6,	٤.	17,		2,330	783	639	3,	2,310	818	11	762	1
6,	٠,	18,		1,418	585	445	3,	1,423	623	3	588	2
City,.			.	21,709	10,891	7,785		21,847	11,370	418	10,305	59
					!							
NEWB Ward 1, 1				747	586	364	Dec. 10,	747	606	1	530	_
" 2,	"	1,		581	385	281	10,	584	401	4	360	_
" 3,		1,		850	619	124	10,	850	647	5	583	_
" 4,	4.4	, 1,		697	499	303	10,	697	527	4	453	_

Number of Assessed Polls, Registered Voters and Persons who Voted at Elections — Continued.

					Sta N	re Elector. 5, 19	rion, 07,		CITY ELE	ctions, I	)ECEMBER	, 1907,	
AN	ED V	s, WA	Pre-		As- sessed Polls.	Regis- tered Voters.	Persons who voted.	Date of Elec-	As- sessed Polls.	Regis Vot	stered ers.	Persor vot	is who
					Male.	Male.	Male.	tion.	Male.	Male.	Fe- male,	Male.	Fe- male
NEW:	век	YPOR	<b>T</b> — C	on.									_
Ward	l 5, 1	reei.	nct 1,		700	487	320	Dec. 10,	700	499	6	440	-
* *	6,	• •	1,		872	657	439	10,	872	665	4	565	2
City	ν, .				4,450	3,233	2,131	-	4,450	3,345	24	2,031	2
	NE	WTO	N.										
Ward	1, 1	'recii	net 1,		636	301	246	Dec. 10,	636	303	3	146	-
"	1,	6.	2,		679	425	362	10,	679	425	54	257	13
+4	2,	44	1,		1,147	673	557	10,	1,148	676	34	412	-1
	2,	44	2,		609	448	390	10,	609	450	50	270	9
"	3,	**	1,		1,046	684	559	10,	1,051	700	66	602	5
	3,	"	2,		559	420	353	10,	560	436	106	356	13
"	4,	16	1,		928	600	547	10,	933	G90	47	570	5
"	4,	"	2,		172	111	89	10,	172	113	7	80	-
"	5,	+4	1,		669	341	266	10,	669	340	48	144	2
"	5,		2,		837	532	419	10,	837	532	46	276	5
+ 6	5,	"	3,		209	155	118	10,	209	156	26	78	1
"	6,	**	1,		735	479	402 :	10,	735	482	34	303	-
"	6,		2,		651	387	323	10,	651	392	36	250	7
"	6,	"	3,		245	122	94	10,	245	121	10	57	1
4.6	7,		٠		974	637	528	10,	974	643	128	396	26
City	٠, .				10,096	6,375	5,253		10,108	6,450	695	4,197	91
No	BTI	i Ab	AMS.	-									
Vard					745	477	348	Dec. 17,	747	489	7	413	_
"	2,				638	436	345	17,	641	448	4	392	1
"	3,				655	485	380	17,	656	491	s	424	-
"	4,				924	522	373	17,	926	533	6.	439	1
"	5,				737	605	402	17,	737	611	22	493	5
"	6,				705	442	342	17,	709	453	12	374	2
	7,				989	507	386	17,	993	520	9	431	1
City	٠, .			.	5,393	3,474	2,576		5,409	3,545	68	2,966	10
No	BTE	IAMP'	TON.										
Vard					668	447	329	Dec. 3,	668	462	20	385	1
"	2,				615	502	428	3,	615	511	23	465	16
"	3,				863	591	456	3,	863	602	10	531	2

NUMBER OF ASSESSED POLLS, REGISTERED VOTERS AND PERSONS WHO VOTED AT ELECTIONS — Continued,

STA N						re Elect ov. 5, 190	10N, )7.	CITY ELECTIONS, DECEMBER, 1907.					
CITIES, WARDS AND VOTING PRE- CINCTS.					As- sessed Polls.	Registered voted.  Nale. Male.	who	Date of Election.	As- sessed Polls.	Registered Voters.		Persons who voted.	
					Male.		Male.			Male.	Fe- male.	Male.	Fe- male
Norti	LA	MPTOS	- C	on.									
Ward	4,				683	405	317	Dec. 3,	683	405	12	356	-
"	5,				635	494	349	3,	635	506	16	428	
"	6,				483	378	299	3,	483	387	46	352	
"	7,				477	341	237	3,	477	346	25	284	
City,					4,424	3,158	2,415	-	4,424	3,219	152	2,801	2
P	IT.	rsfie	LD.										
Ward	1,	٠	٠	٠	1,264	820	614	Dec. 3,	1,275	850	-	755	
	2,		•	٠	1,195	811	559	3,	1,199	841	17	755	
"	3,	٠	•		1,180	782	516	3,	1,185	807	s	695	
4.6	4,	٠		٠	1,139	745	530	3,	1,143	762	14	645	
"	5,			٠	1,050	776	493	3,	1,053	790	27	689	
46	6,			٠	1,207	787	569	3,	1,213	810	26	712	
"	7,			٠	1,033	712	508	3,	1,043	732	19	656	
City	, .	•	•	٠	8,068	5,433	3,789	_	8,111	5,592	111	4,907	
		UINCY											
Ward	1,		ict 1,	٠	734	469	319	Dec. 3,	743	490	3	440	
	1,	"	2,	٠	959	534	345	3,	966	566	4	487	
	2,	"	1,	٠	878	302	186	3,	888	324	-	273	
	2,	"	2,	٠	872	441	276	3,	879	465	1	409	
	3,	"	1,	٠	843	521	382	3,	848	011	-	500	
	3,	"	2,	٠	900	422	263	3,	904	436	-	395	
	4,	"	1,	٠	694	427	320	3,	715	467	-	439	
	4,	**	2,	٠	965	473	307	3,	979	500	-	454	
	5,	٠	٠	٠	1,348	926	724	3,	1,351	947	27	804	
		Precir		٠	543	378	305	3,	548	388	-	327	
	6,	"	2,	٠	519	329	260	3,	520	332	3	287	
City,	, .	•	٠	•	9,255	5,222	3,687	-	9,341	5,459	38	4,815	
SALEM. Ward I, Precinct I, .					848	599	503	Dec. 10,	850	604	2	543	
46	1,	"	2,		671	421	346	10,	676	429	2	395	
46	2,		-, 3,		868	682	557	10,	872	699	14	619	
	2,	46	4,		1,034	759	598	10,	1,039	781	1	689	
	3,		5,	•	745	463	266	10,	752	492	7	436	
	.,,		٠,,	٠	140)	1170	200	1,		102		100	

Number of Assessed Polls, Registered Voters and Persons who Voted at Elections — Continued.

						e Elect			CITY ELE	ctions, 1	ECEMBER	. 1907.	
CITIES, WARDS AND VOTING PRE- CINCTS.					As- sessed Polls.	Regis- tered Voters.	ed who	Date of Elec-	As- sessed Polls.	Registered Voters.		Persons who voted.	
					Male.	Male.	Male.	tion.	Male.	Male.	Fe- male.	Male.	Fe- male
		м — (											
		recii	,	•	691	493	299	Dec. 10,	695	501	6	452	-
4.6	4,	**	7,	•	620	482	327	10,	623	492	61	446	1
**	4.	••	8,		1,131	773	578	10,	1,134	790	26	723	-
**	5,		9,	٠	1,906	803	498	10,	1,914	821	1	763	1
"	5,	. 4	10,	٠	1,351	1,048	694	10,	1,360	1,071	8 .	957	-
	6,		11,	•	868	666	474	10,	869	684	12	619	-
**	6,		12,	•	656	528	351	10,	657	535	4	483	
Cit	у·, .		٠	٠	11,389	7,720	5,491	-	11,441	7,899	144	7,125	ì
SOMERVILLE. Ward 1, Precinct 1,					1,303	691	410	Dec. 10,	1,303	690	23	432	
44	1,	16171	2,		534	312	205	10,	534	312	3	217	
"	1,	44	-, 3,		538	308	202	10,	539	314	11	250	
	1,	46	4,		665	345	205	10,	667	347	29	250	
	2,		1,		1,269	385	236	10,	1,269	393	4	226	
"	2,	6.6	2,	•	1,389	537	356	10,	1,390	553	5	344	
"	2,		,	•			206	10,	855	371	1	213	
4.4	,	46	3, 1,		855 989	365 671	476	10,	990	723		416	
"	3,			•		732		10,	1,204		25		
• 6	3,		2,	•	1,201		521			784	45	471	4
	4,	44	1,	•	1,287	762	511	10,	1,287	767	17	458	
"	4,		2,	٠	912	555	413	10,	913	558	19	336	1
	5,		1,	•	1,328	863	663	10,	1,328	863	37	505	
	5,	44	2,	•	694	405	282	10,	694	410	8	220	
	5,	44	3,		890	489	336	10,	890	488	11	276	
"	6,	"	1,	٠	1,521	833	554	10,	1,521	839	35	413	•
	6,		2,	٠	1,204	694	498	10,	1,204	691	16	378	
"	6,	"	3,	•	1,007	642	472	10,	1,007	644	3	330	
"	7,	"	1,	•	1,414	793	558	10,	1,414	804	84	443	1.
"	7,		2,	٠	880	480	349	10,	880	486	67	292	1
4.6	7,	"	3,	٠	946	503	362		946	512	44	285	
Cit	у, .	•	•	•	20,826	11,365	7,815	-	20,835	11,549	487	6,785	3
		NGFI			70.			D	<b>5</b> 0.1			9/10	
Ward 1, Precinct A, .					764	730	312	Dec. 3,	764	747	2	366	
4.4	1,	4.6	В	, .	1,340	907	645	3,	1,340	928	10	701	

Number of Assessed Polls, Registered Voters and Persons who Voted at Elections — Continued.

					re Elect ov. 5, 196		CITY ELECTIONS, DECEMBER, 1907.						
	ρV	S, WA		As- sessed Polls.	Registered Voters.	Persons who voted.  Male.	Date of Election.	As- sessed Polls.	Registered Voters.		Persons who voted.		
		•		Male.				Male.	Male.	Fe- male.	Male.	Fe- male.	
SPRI	INGI	TELD	- Con.										
			act C, .	925	565	408	Dec. 3,	925	568	10	434	-2	
w	1,	4.4	D, .	937	587	447	3,	938	598	5	468	-	
**	2,		$\Lambda$ , .	1,294	700	515	3,	1,294	815	5	588	-	
6.6	2,	* 6	в, .	1,823	617	443	3,	1,825	638	5	516	-	
44	3,	"	$\Lambda$ , .	940	431	268	3,	942	442	12	332	4	
	3,	**	В, .	1,016	508	348	3,	1,017	517	8	409	1	
	4,	"	$\Lambda$ , .	1,249	693	501	3,	1,249	707	28	557	2	
"	4,		В, .	1,235	842	581	3,	1,237	865	50	619	1	
	5,	• •	A, .	1,043	766	534	3,	1,043	781	48	542	3	
" "	5,	4.6	в, .	1,108	512	524	3,	1,109	528	12	577	2	
	6,		$\Lambda$ , .	983	442	308	3,	985	448	6	352	1	
"	6.	"	в, .	1,230	784	579	3,	1,231	793	26	617	4	
6.6	7,	44	Α, .	697	446	331	3,	697	456	11	366	-	
44	7,	4.4	В, .	962	687	496	3,	963	704	22	504	1	
"	7,	"	С, .	813	579	404	3,	814	596	6	437	2	
"	7,	* *	D, .	816	633	455	3,	816	641	32	460	4	
**	8.		Α, .	1,150	770	514	3,	1, 150	782	14	571	-2	
**	۶,		В, .	987	725	466	3,	988	736	18	532	5	
6.6	s,		С, .	1,555	568	369	3,	1,564	603	4	461	1	
City	٧, .			22,867	13,492	9,418	-	22,891	13,893	329	10,409	36	
	$T_A$	UNTO	N.		,								
Ward	11,	Preci	nctA, .	712	561	365	Dec. 3,	722	574	28	529	18	
4.6	l,		в, .	267	170	. 92	3,	268	175	2	162	1	
**	2,			1,031	710	486	3,	1,052	709	14	682	9	
•"	3,			1,051	711	463	3,	1,092	743	16	676	4	
	4,	Precir	act A, .	856	597	449	3,	862	622	16	570	14	
	4,	* (	В, .	470	226	14-1	3,	474	243	1	214	1	
"	5,		$\Lambda$ , .	572	416	296	3,	580	430	17	393	Ð	
4.6	5,		В, .	714	459	274	3,	738	471	11	428	3	
"	6,			1,090	690	172	3,	1,114	724	19	663	9	
"	7,	Precii	net A, .	753	553	369	3,	769	576	8	528	4	
"	7,	44	В, .	287	195	110	3,	288	202	2	185	1	
"	8,			1,485	875	573	3,	1,503	904	12 .	821	5	
City	٧, .			9,288	6,165	4,093	-	9,462	6,373	146	5,851	78	

Number of Assessed Polls, Registered Voters and Persons who VOTED AT ELECTIONS — Continued.

					re Elec ov. 5, 19			CITY ELE	ctions. I	DECEMBER	. 1907.	
	D V	s, Wai oting incts,		As- sessed Polls.	Regis- tered Voters.	Persons who voted.	Date of Elec-	As- sessed Polls.	Regis Vot	stered ers.	Person vot	
				Male.	Male.	Male.	tion.	Male.	Male.	Fe- male.	Male.	Fe- male
	WA	LTHA	м.									
Vare	l 1,			1,063	836	705	Dec. 3,	1,063	845	24	714	3
"	2,			813	545	428	3,	813	546	29	3.53	1
".	3, I	recin	ct 1,	472	335	289	3,	472	340	7	214	-
6.6	3,	**	2,	837	414	336	3,	837	415	>	250	1
**	4,			1,023	741	636	3,	1,023	741	26	534	2
4.6	5,			1,012	770	655	3,	1,012	777	56	486	ħ
	6, I	recin	ct 1,	746	595	516	3,	746	597	Is	378	3
	6,	٠.	2,	622	429	365	3.	622	430	14	272	1
	7,			860	582	484	3,	800 ,	583	6	476	1
City	٠,٠			7,448	5,247	4,414	-	7,44%	5,274	188	3,666	17
	We	BURN										
Vard	11,			703	553	336	Dec. 10,	710	566	352	515	162
"	2,			810	577	376	10,	817	602	275	539	150
"	3,			714	573	378	10,	715	588	346	531	192
	4,			718	546	313	10.	724	571	36(0	562	241
"	5,			350	258	155	10,	357	278	119	251	35
6.	6,			594	382	236	10,	596	358	228	356	141
"	7,			285	216	120	10,	285	218	105	187	53
City	·, .			4,174	3,105	1,944		4,20%	3,221	1,785	2,881	977
,	Vor	CESTI	ER.					H			1	
Vard	1, 1	recin	et 1,	1,126	684	391	Dec. 10,	1,127	711	11	605	1
"	1,		$^2$ ,	1,017	501	236	10,	1,019	520	7	451	-
"	1,	"	3,	905	632	439	10,	905	668	14	586	-
**	1,	٠.	4,	8-14	558	332	10,	846	587	22	507	3
* *	2,	+ 6	1,	1,102	537	304	10,	1,105	571	16	493	1
"	2,	66	$^{2}$ ,	1,251	614	376	10,	1,254	659	4 i	588 -	-
4 6	2,	**	3,	1,043	691	399	10,	1,046	730	18	631	-
"	2,	4.6	4,	1,015	605	351	10,	1,051	631	12	559	_
"	3,		1,	1,328	500	281	10,	1,343	565	14	470	-
	3,	"	$^2$ ,	1,053	552	320	10,	1,066	576	13	520	-
"	3,		3,	1,475	596	315	10,	1,479	610	3	503	٠
"	υ,			1 104	577	328	10,	1,137	615	6	531	_
	3,	6.6	4,	1,134	911	17.						
"	,	"	4, 1,	944	548	367	10,	998	575	2	509	-

Number of Assessed Polls, Registered Voters and Persons who Voted at Elections—Continued.

					STAT	re Elect ov. 5, 19	rion, 07.		CITY ELE	ctions, I	есем вен	R, 1907.	
A N	ъ Ус	S, WA	rds Pre-		As- sessed Polls.	Regis- tered Voters.	Persons who voted.	Date of Elec-	As- sessed Polls.	Regis Vot	stered ers.	Person vot	s who
					Male.	Male.	Male.	tion.	Male.	Male.	Fe- male.	Male.	Fe- male
Wo	RCES	TER	Co	n.									
	4, 1	recii	ict 3,	٠	753	513	355	Dec. 10,	759	539	3	481	
"	4,	"	4,	٠	1,022	640	443	10,	1,029	676	1	589	
"	5,	"	1,	٠	1,353	500	339	10,	1,362	540	7	454	
"	5,	"	$^{2}$ ,	•	1,060	445	339	10,	1,066	474	-	426	
66	5,	"	3,	•	1,135	614	462	10,	1,140	632	20	569	
4.6	5,	"	4,		1,091	610	437	10,	1,091	627	22	560	
"	6,	"	1,		955	505	409	10,	963	532	15	495	
4.6	6,	"	2,		1,211	611	493	10,	1,213	649	6	603	
"	6,	""	3,		857	506	465	10,	859	531	5	495	
	6,	"	4,		\$003	543	435	10,	905	573	27	533	
41	7,	"	1,		841	554	339	10,	843	592	28	519	
	7,	"	2,		997	635	416	10,	998	662	15	583	
"	7,		3,		850	575	344	10,	850	598	23	512	İ
4 6	7,	"	4,		824	565	352	10,	824	585	11	512	
	8,	"	1,		863	554	332	10,	867	583	12	480	
"	8,	"	2,		706	478	304	10,	706	505	21	431	
4.6	8,	"	3,		765	601	403	10,	765	628	57	543	
	8,	"	4,		1,046	693	412	10,	1,047	722	22	620	
	9,	"	1,		1,101	487	325	10,	1,111	547	23	456	
	9,	44	2,		784	501	312	10,	785	537	35	453	
	9,	"	3,		843	595	362	10,	843	634	41	537	
"	9,	44	4,		879	592	349	10,	881	619	19	541	
"	10,	"	1,		1,233	479	299	10,	1,236	528	23	442	
"	10,	"	2,		783	526	371	10,	783	547	43	471	
"	10,	"	3,		776	583	378	10,	778	608	38	529	
**	10,	"	4,		804	644	424	10,	807	668	22	583	
Cit	y, .				39,860	22,647	14,735		40,053	23,876	725	20,854	3
33 (	Sities	, .			607,505	358,878	262,477		609,102	369,079	29,969	269,925	11,02

NUMBER OF ASSESSED POLLS, REGISTERED VOTERS AND PERSONS WHO VOTED AT ELECTIONS - Continued.

	(I	T EBRUARY	COWN ELI		ь, 1907).		STA No	TE ELEC 5v. 5, 19	TION, 07.
Towns AND VOTING PRE- CINCTS.	Date of Elec-	As- sessed Polls.	Regis Vot	tered ers.	Person vot		As- sessed Polls.	Regis- tered Voters.	Persons who voted.
	tion, 1907.	Male.	Male.	Fe- male.	Male.	Fe- male.	Male.	Male.	Male.
ABINGTON.*									
Precinct 1,	Mar. 4,	766	562	72	336	-	773	589	442
. 4 2,	-	927	667	123	467	-	1,016	655	520
Town,	-	1,693	1,229	195	803	- 1	1,789	1,244	962
ACTON.*		1							
Precinct 1,	Mar. 25,	190	156	-	-	-	189	148	83
" 2,		278	154	-	-	-	284	157	96
" 3,		204	145	-	_	-	201	148	106
Town,	-	672	455	-	297	_	674	453	285
AGAWAM.*									
Precinct A,	Apr. 1,	302	172	-	-	-	299	163	92
" В,	_	512	370	-	-	- '	499	350	213
Town,		814	542	-	377	_	798	558	305
Andover.*									
Precinctl,	Mar. 4,	1,486	1,175	16	-	-	1,504	1,125	817
" 2,	-	249	208	5	-	- 1	247	206	165
Town,	-	1,735	1,383	21	1,053	I	1,751	1,331	982
ATHOL.*				2-					
Precinct1,	Mar. 4,	686	583	25	518	- '	809	587	358
" 2,		1,405	983	38	890	- 1	1,586	975	587
Town,	- )	2,091	1,566	63	1,405	-	2,395	1,562	945
ATTLEBOROUGH.*									
Precinct E,	Mar. 4,	-	-	-	-	-	2,426	1,266	895
" s,	- '	-	-	-	~	-	391	210	134
" W,	-	-	-		_	-	1,651	980	695
Town,	-	4,145	2,427	126	1,739	20	4,468	2,456	1,724
BARNSTABLE.									
Precinct 1,	Mar. 4,	-	-	-	-	-	-	144	119
" 2,	-	-	-	-	-	-	-	87	72
" 3,	-	-	-	-	-	-	-	386	313
"4,		_	_	_	_	_	_	101	72

<sup>\*</sup> Official ballots used at town elections.

Number of Assessed Polls, Registered Voters and Persons who Voted at Elections — Continued.

	(F	T EBRUARY	OWN ELE	CTIONS OR APRII	., 1907).		Sta N	TE ELECTOR. 5, 19	rion, 07.
Towns AND VOTING PRE- CINCTS.	Date of Election,	As- sessed Polls.	Regis Vot	tered ers.	Person vote	s who	As- sessed Polls.	Regis- tered Voters.	Persons who voted.
	1907.	Male.	Male.	Fe- male.	Male.	Fe- male.	Male.	Male.	Male.
BARNSTABLE - Con.									
Precinct 5,	Mar. 4,	- 1	-	-	-	-	-	139	120
" 6,	-	-	-	-	-	-	-	69	50
" 7,	-	-	-	- 1	-	-	-	174	147
Town,	_	1,018	1,092	47	593	-	1,048	1,100	893
Belmont,*							i i		
Precinct 1,	Mar. 4,	516	327	37	199	~	522	316	228
" 2,	-	703	423	26	210	3	778	433	327
Town,	-	1,219	750	63	409	3	1,300	749	555
BILLERICA.*									
Precinct 1,	Mar. 30,	358	325	12	-	-	365	299	175
" 2,	-	400	367	3	-	-	398	346	260
Town,		758	692	15	578	5	763	645	435
BLACKSTONE.*					-				
Precinct l,	Mar. 11,	826	648	s	558	_	S55	616	460
" 2,	_	582	463	10	421	4	601	433	345
Томв,	• _	1,408	1,111	18	979	4	1,456	1,049	805
BOURNE.*			1						
Precinct A,	.Mar. 4,	400	376	47	-	- !	403	372	208
" В,	-	119	102	9	-	-	195	99	73
Town,		519	478	56	350	30	598	471	281
Boxford.									
Precinct 1,	Mar. 4,	111	86	8	_	-	103	86	35
" 2,	_	84	77	11	_	-	84	72	41
Town,	-	195	163	19	95	1	187	158	76
Braintree,*									
Precinct 1,	Mar. 4,	784	582	- 1	225	-	809	558	331
	_	617	485	_	190	_	637	485	287
" 3,	-	563	374	-	122	-	573	360	183
Town,		1,964	1,441		537	-	2,019	1,403	801

<sup>\*</sup> Official ballots used at town elections.

NUMBER OF ASSESSED POLLS, REGISTERED VOTERS AND PERSONS WHO VOTED AT ELECTIONS — Continued.

		(F	T EERUARY,	OWN ELE MARCH		., 1907).			TE ELECT	
TOWNS AND VOTING PRE-		Date of Elec-	As- sessed Polls.	Regis Vot	tered ers.	Person vot		As- sessed Polls.	Regis- tered Voters.	Persons who voted.
		tion, 1907.	Male.	Male.	Fe- male.	Male.	Fe- male.	Male.	Male.	Male.
Brookfield.*										
Precinct 1,		Apr. 1,	395	313	15	-	-	446	316	202
" 2,			221	158	12			223	162	93
Town,		-	616	471	27	247	4	669	478	295
Chelmsford,*	1									
Precinct 1,		Mar. 25,	619	432	_ 1	-	-	676	430	264
" 2,		-	514	344	-	_	_	523	331	266
" 3,		-	93	68	_	_	_	95	67	53
Town,			1,256	844		495		1,294	828	583
Concord.*										
Precinct 1,		Mar. 25,	996	-	102	_	-	1,000	651	44()
" 2,		'	499		9			539	341	268
Town,	•	-	1,495	1,022	111	837	3	1,539	995	708
DEERFIELD.*									i	
Precinct A,		Mar. 4,	306	235	117	-	-	314	210	157
" В,		-	255	202	86	-	-	245	172	72
Town,			561	437	203	297	71	559	412	229
DENNIS.										
Precinct I,	٠	Feb. 11,	90	84	-	-	-	86	54	45
" 2,	•	- '	82	73	- 1	-	-	77	74	51
" 3,		- 1	199	192	-	-	-	194	193	76
" 4,		-	157	146	-	-	-	146	142	76
5,		-	100	94	-	-	-	94	89	58
Town,	٠		628	589	-	342	-	597	582	309
Easton.*										
Precinct 1,		Mar. 4,	451	344	-	209	-	453	335	100
" 2,			966	713		436		949	686	437
Town,	٠	- 1	1,417	1,057	-	645	-	1,402	1,021	587
ERVING.								1		
Precinct 1,	٠	Mar. 4,	172	118	-	-	-	161	117	74
" 2,			173	127			-	173	129	69
Town,		-	345	245	_	126	-	334	246	143

<sup>\*</sup> Official ballots used at town elections.

Number of Assessed Polls, Registered Voters and Persons who Voted at Elections — Continued.

	(I	TEBRUARY.	OWN ELE		L, 1907).			те Есес ov. 5, 19	
TOWNS AND VOTING PRE- CINCTS.	Date of Elec-	As- sessed Polls.	Regis Vot	tered ers.	Person		As- sessed Polls.	Regis- tered Voters.	Persons who voted.
	tion, 1907.	Male.	Male.	Fe- male.	Male.	Fe- male.	Male.	Male.	Male.
FALMOUTH.*									
Precinct 1,	Feb. 19,	- 1	-	-	-	-	149	124	92
" 2,	_	-	_	-	-	-	766	626	389
Town,	_	976	776	44	614	10	915	750	481
FRAMINGHAM.*									
Precinct 1,	Mar. 4,	576	472	37	419	-	574	461	392
" 2,	_	603	437	81	377	1	621	413	357
" 3,	_	1,052	833	62	708	_	1,075	841	746
" 4,	_	667	573	25	501	_	640	555	504
" 5,	-	592	507	56	408	-	603	474	410
Town,	-	3,490	2,822	261	2,413	1	3,513	2,744	2,409
FREETOWN. Precinct 1,	Mar. 25,	227	158	9	_	_	206	146	87
		171	113	35	_	_	181	107	54
2,									
Town,	-	398	271	44	91	-	387	253	141
GARDNER.*									
Precinct 1,	Mar. 4,	918	714	39	630	5	900	691	444
" 2,	-	2,227	1,169	7	1,067	1	2,218	1,092	684
" 3,	-	765	526	18	468	4	767	507	274
Town,	_	3,910	2,409	64	2,165	10	3,885	2,290	1,402
GILL.									
Precinct 1,	Mar. 4,	139	95	-	-	-	127	86	40
" 2,	-	87	43	-	-	-	72	48	51
Town,	-	226	138		56	-	199	134	91
GREAT BARRINGTON.									
Precinct A,	Mar. 25,	1,211	957	81	-	-	1,196	942	760
" В,	-	544	372	4	-	-	487	340	285
Town,	_	1,755	1,329	85	1,056	9	1,683	1,282	1,045
GROVELAND *									
Precinct l,	Mar. 18,	352	302	68	-	-	360	319	123
" 2,	-	250	209	50	-	-	244	210	101
Town,		602	511	118	328		604	529	224

<sup>\*</sup> Official ballots used at town elections.

Number of Assessed Polls, Registered Voters and Persons who Voted at Elections — Continued.

	(1	T February	OWN ELE	CTIONS OR APRII	ւ, 1907).		STA N	TE ELECT OV. 5, 19	FION, 07.
TOWNS AND VOTING PRE- CINCTS.	Date of Elec-	As- sessed Polls.	Regis Vot	tered ers.	Person vote		As- sessed Polls.	Regis- tered Voters.	Persons who voted.
	tion, 1907.	Male.	Male.	Fe- male.	Male.	Fe- male.	Male.	Male,	Male.
HARDWICK.*									
Precinct 1,	Mar. 4,	269	171	39	- 1	-	260	169	76
" 2,	-	490	198	22	-	-	451	197	135
3,	-	139	67	-	-	-	144	69	54
Town,	-	898	436	61	323	-	855	435	265
Leicester.*									
Precinct I,	Mar. 4,	371	285	68	201	27	389	272	208
" 2,	-	309	224	114	180	60	311	209	156
" 3,	-	245	180	14	150	5	262	174	129
Town,	-	925	689	196	531	92	962	655	493
LYNNFIELD.*									
Precinct 1,	Mar. 11,	-	-	-	-	-	128	110	72
" 2,	-	-	-	-	-	-	112	98	70
Town,	-	251	206	18	138	7	240	208	142
METHUEN.*			1						
Precinct I,	Mar. 4,	1,602	1,156	-	601	-	1,742	1,114	625
" 2,	-	667	439	-	230	~	680	417	294
Town,	-	2,269	1,595	-	831	-	2,422	1,531	919
Middleborough,*									
Precinct 1,	Mar. 4,	145	104	9	- 1	-	142	102	50
" 2,	-	1,960	1,353	35	-	-	2,148	1,325	775
Town,	-	2,105	1,457	44	852	3	2,290	1,427	825
MONTAGUE,*									
Precinct1,	Mar. 4,	1,452	938	24	787	15	1,347	887	576
" 2,	-	208	179	3	150	-	230	175	125
" 3,	-	273	205	6	143	1	312	197	114
Town,	-	1,933	1,322	33	1,080	16	1,889	1,259	815
NATICK.*							1		
Precinct1,	Mar. 4,	2,652	2,232	637	-	-	2,683	2,182	1,889
" 2,	-	430	343	32	-	-	414	335	301
Town,	-	3,082	2,575	669	2,212	348	3,097	2,517	2,190

<sup>\*</sup> Official ballots used at town elections.

NUMBER OF ASSESSED POLLS, REGISTERED VOTERS AND PERSONS WHO VOTED AT ELECTIONS — Continued.

	(F	T EBRUARY,	OWN ELE March		, 1907).		STA No	TE ELECT	rion, 07.
TOWNS AND VOTING PRE- CINCTS.	Date of Elec-	As- sessed Polls.	Regis Vot	tered ers.	Person vot	s who	As- sessed Polls.	Regis- tered Voters.	Persons who voted.
	tion, 1907.	Male.	Male.	Fe- male.	Male.	Fe- male.	Male.	Male.	Male.
NORTH ANDOVER,*									
Precinct 1,	Mar. 4,	971	709	-	-	-	923	676	428
2,		408	244	2			348	235	123
Town,	-	1,379	953	2	726	2	1,271	911	551
Palmer.*									
Precinct A,	Mar. 18,	737	539	30	426	-	727	526	323
" В,	_	442	266	3	234	_	430	243	163
· · · · · ·	_	533	224	3	205	_	503	210	143
D,	_	379	149	2	116	-	406	141	92
Town,		2,091	1,178	36	981		2,066	1,120	721
		, i							
PEABODY.*	31 33	1.440	1.050	10	eau		1 949	1,034	694
Precinct1,	Mar. 11,	1,440		10	826	-	1,363	,	
2,	_	1,182	849	20	701	3	1,297	826	660
3,		1,522	869	22	699		1,438	835	627
Town,	-	4,144	2,791	52	2,226	3	4,098	2,695	1,981
PEPPERELL.								1	
Precinct A,	Mar. 18,	411	313	29	-	- '	398	294	135
" в,	-	569	365	5	-	-	569	319	193
Town,	_	980	678	34	498	22	967	613	328
REVERE.* Precinctl,	Mar. 4,	992	789	126	704	17	995	792	566
. 2,		1,242		164	723	47	1,239	831	527
3,		912	631	202	570	61	1,072	636	445
" 4,	_	992	711	174	562	40	1,040	681	490
Town,		4,138	3,016	666	2,559	165	4,346	2,940	2,028
		1,10	, ,,,,,,		-,	10.7	.,	,	,
ROCKLAND,*									
Precinct I,	Mar. 4,	923	872	515	-	-	935	844	375
" 2,		1,025	916	485			1,001	863	395
Town,	-	1,948	1,788	1,000	1,134	18	1,936	1,707	770
ROCKPORT.*									
Precinct 1,	Mar. 4,	346	286	35	-	-	359	288	187
. 2,	-	824	746	99	-	-	870	757	476
Town,		1,170	1,032	134	677	12	1,229	1,045	663

<sup>\*</sup> Official ballots used at town elections.

Number of Assessed Polls, Registered Voters and Persons who VOTED AT ELECTIONS — Centinued.

	(1	TEBRUARY	OWN ELE	CTIONS OR APRIL	L. 1907).		STA N	TE ELECTOR. 5, 19	FION, 07.
Towns And Voting Pre-	Date of Elec-	As- sessed Polls.	Regis Vot	tered ers.	Person vot		As- sessed Polls.	Regis- tered Voters.	Persons who voted.
	tion, 1907.	Male.	Male.	Fe- male.	Male.	Fe- male.	Male.	Male.	Male.
ROYALSTON.									
Precinct I,	Mar. 4,	140	117	4	-	-	131	107	45
" 2,		139	77			-	136	75	30
Town,		279	194	4	160	-	267	185	75
SAUGUS,*									
Precinct 1,	Mar. 4,	740	551	-	332	~	761	545	330
. 2,		780	572	-	287	-	812	533	357
" 3,	-	433	285	-	183	-	458	271	169
Town,	-	1,953	1,411	-	802	_	2,031	1.349	556
SOMERSET.							'		
Precinct 1,	Mar. 4,	322	211	13	_	-	310	206	101
2,		304	185	2	-	-	323	191	101
Town,		626	396	15	231	_	633	397	202
SOUTH HADLEY.*									
Precinct A,	Mar. 18,	982	623	59	-	-	963	625	464
" В,	-	220	168	5	-	-	227	162	116
Town,	-	1,152	791	64		2	1,190	787	580
SUTTON.*								1	
Precinct 1,	Mar. 18,	- ,	-	-	-	-	358	257	147
" 2,		-	-	_	-	-	344	166	121
Town,		647	465	40	353	-	702	423	268
TEMPLETON.									
Precinct 1,	Mar. 4,	194	135	-	-	- :	197	129	61
" 2,		200	151	-		-	191	139	81
" 3,	.   -	159	93	-	-	-	174	90	47
" 4,		688	367	-	-	-	668	347	182
Town,		1,241	746	-	584	-	1,230	705	371
TRURO.			ı						
Precinct A,	Feb. 4,	78	58	2	-	-	79	64	42
" В,	-	120	79	10	-		124	77	35
Town,		198	137	12	46	-	203	141	77

<sup>\*</sup> Official ballots used at town elections.

NUMBER OF ASSESSED POLLS, REGISTERED VOTERS AND PERSONS WHO VOTED AT ELECTIONS — Continued.

	(F	T EBRUARY	OWN ELE		L, 1907).			TE ELECTOR. 5, 19	
Towns AND VOTING PRE- CINCTS.	Date of Elec-	As- sessed Polls.	Regis Vot	tered ers.	Person vot		As- sessed Polls.	Regis- tered Voters.	Persons who voted.
	tion, 1907.	Male.	Male.	Fe- male.	Male.	Fe- male.	Male.	Male.	Male.
WAKEFIELD.*									
Precinct 1,	Mar. 4,	2,627	2,080	297	1,481	21	2,588	2,041	1,724
" 2,	~	380	320	43	239	3	365	313	274
Town,	-	3,007	2,400	340	1,720	24	2,953	2,354	1,998
WARREN.*									
Precinct $A$ ,	Apr. 1,	683	490	66	408	21	696	457	291
" В,	- 1	583	251	5	210	-	586	210	129
Town,	-	1,266	741	71	618	21	1,282	667	420
WAYLAND,*									
Precinct 1,	Mar. 25,	226	195	41	-	-	232	190	109
2,	-	446	375	71	-	-	448	359	275
Town,	_	672	570	112	496	-	680	549	384
WEST SPRINGFIELD.*									
Precinct A,	Apr. 1,	982	709	20	445	-	1,094	642	344
" В,	-	512	388	27	179	2	542	378	215
" С,	-	491	391	11	296	-	513	390	276
Town,	-	1,985	1,488	58	920	2	2,149	1,410	835
Westford.*									
Precinct 1,	Mar. 18,	248	203	9	-	-	257	200	128
" 2,	-	343	188	-	-	-	244	114	83
" 3,	_	105	65	2	-	-	149	65	46
" 4,	-	-	-	-	-	-	128	64	54
Town,	_	696	456	11	378	_	778	443	311
WEYMOUTH.*									
Precinct I,	Mar. 4,	526	361	64	253	-	531	366	203
" 2,	-	577	430	43	302	18	522	412	235
" 3,	-	803	655	90	545	52	734	633	397
"4,	_	460	350	11	233	-	427	332	209
"5,	-	597	486	15	318	-	566	469	237
" 6,	-	654	501	50	366	22	603	469	269
Town,		3,617	2,783	273	2,017	92	3,383	2,681	1,550

<sup>\*</sup> Official ballots used at town elections.

Number of Assessed Polls, Registered Voters and Persons who Voted at Elections — Continued.

			(F	T EBRUARY,	OWN ELE		., 1907).			TE ELECT	
Towns AND VOTING P CINCTS.	AND VOTING PRE- CINCTS.		Date of Election,	As- sessed Polls.		stered ers.	Person vot		As- sessed Polls.	Regis- tered Voters.	Persons who voted,
			1907.	Male.	Male.	Fe- male.	Male.	Fe- male.	Male.	Male.	Male.
WILLIAMSBUR	G.*										
Precinct A, .			Mar. 4,	214	178	16	-	-	206	177	119
" В, .			-	295	223	6		-	332	219	171
Town, .			-	509	401	22	245	-	538	396	290
YARMOUTH.	*										
Precinct 1, .			Feb. 11,	105	95	28	-	-	102	89	73
" 2, .			-	79	67	-	-	-	80	63	53
" 3, .			- ,	189	183	1	_	-	195	175	108
4, .			-	74	55	4	-	-	65	57	38
Town, .			-	447	400	33	266	1	442	384	272
56 Towns, .			_	81,514	59,345	5,580	43,143	1,009	82,955	57,652	38,856

<sup>\*</sup> Official ballots used at town elections.

Number of Assessed Polls, Registered Voters and Persons who Voted at Elections — Continued.

		/*		Cown Ele		1007)	-	STA	TE ELECT	rion,
Towns.		Date of Elec-	As- sessed Polls.	Regis	tered	Person vote		As- sessed Polls.	Registered Voters.	Persons who
		tion, 1907.	Male.	Male.	Fe- male.	Male.	Fe- male.	Male.	Male.	Male.
Acushnet, .		Mar. 4,	307	229	38	122	7	309	238	106
Adams,* .		Apr. 1,	2,785	1,800	_	1,519	_	2,669	1,712	1,423
Alford,		Mar. 18,	75	59	_	31	-	76	59	48
Amesbury,*		Mar. 4,	2,786	1,929	154	1,501	7	2,686	1,880	1,132
Amherst,* .		Mar. 4,	1,391	1,008	29	581	3	1,371	995	485
Arlington,* .		Mar. 4.	2,674	1,796	108	802	6	2,738	1,764	1,115
Ashburnham,*		Mar. 4,	477	405	20	310	16	477	391	247
Ashby,		Mar. 5,	252	215	14	114	_	267	216	87
Ashfield,* .		Mar. 4,	265	238	19	116	-	259	230	119
Ashland,* .		Mar. 4,	517	395	35	326	6	497	383	333
Auburn, .		Mar. 18,	551	374	12	294	5	546	355	239
Avon,*.		Mar. 5,	537	470	4	400	_	587	465	297
Ayer,* .		Apr. I,	907	628	16	532	-	906	608	337
Barre,*		Mar. 4,	797	394	22	224	_	809	377	243
Becket,*		Mar. 19,	316	205	_	131	_	297	194	85
Bedford, .		Mar. 4,	289	243	21	72	3	296	255	135
Belchertown,*		Mar. 4,	530	422	27	259	_	520	398	185
Bellingham,*		Mar. 4,	427	266	_	104	_	418	256	125
Berkley, .		Mar. 4,	234	179	4	50	_	248	189	79
Berlin,		Mar. 4,	243	214	28	108	9	228	203	107
Bernardston,		Mar. 4,	206	177	_	103	_	208	177	112
Blandford, .		Mar. 4,	179	174	1	52	-	162	174	56
Bolton,		Mar. 4,	223	146	33	96	16	209	145	76
Boxborough,		Mar. Is,	81	63	_	48	-	89	61	43
Boylston, .		Mar. 4,	181	131	5	88	2	171	125	71
Brewster, .		Mar. 4,	211	225	15	176	2	211	231	105
Bridgewater,*		Mar. 4,	1,575	934	11	442	2	1,519	916	535
Brimfield, .		Mar. 25,	232	170	_	48	-	216	165	70
Brookline,* .		Mar. 14,	6,940	4,462	613	1,306	83	7,021	4,447	3,391
Buckland,* .		Mar. 4,	438	394	_	307	-	433	386	200
Burlington,*		Mar. 18,	194	148	_	94	-	196	147	70
Canton,*		Mar. 4,	1,231	968	73	807	-	1,235	960	585
Carlisle,* .		Mar. 4,	167	139	40	110	32	152	131	69
Carver,* .		Mar. 4,	270	180	14	91	-	254	183	68
,		,								-

<sup>\*</sup> Official ballots used at town elections.

NUMBER OF ASSESSED POLLS, REGISTERED VOTERS AND PERSONS WHO VOTED AT ELECTIONS — Continued.

	(1	T FEBRUARY	OWN ELE		L, 1907).			TE ELECT	
Towns.	Date of Elec-	As- sessed Polls.		tered ers.	Person vot		As- sessed Polls.	Regis- tered Voters.	Persons who voted.
	tion, 1907.	Male.	Male.	Fe- male.	Male.	Fe- male.	Male.	Male.	Male.
Charlemont,	Mar. 4,	288	235	41	152	-	274	233	151
Charlton,*	Apr. 1,	584	403	52	228	-	536	410	183
Chatham,*	Feb. 4,	539	528	92	319	-	533	521	246
Cheshire,*	Mar. 25,	412	300	3	363	-	518	303	247
Chester,*	Mar. 25,	371	285	11	195	-	346	294	162
Chesterfield,	Mar. 4,	173	163	7	104	-	161	163	76
Chilmark,	Mar. 11,	113	110	3	63	1	119	111	37
Clarksburg,	Apr. 2,	261	182	-	46	-	277	165	86
Clinton,*	Mar. 4,	3,081	2,502	150	2,247	1	3,204	2,477	1,969
Cohasset,*	Mar. 4,	713	673	2	487	1	745	659	483
Colrain,*	Mar. 4,	470	291	3	173	-	453	286	127
Conway,*	Mar. 4,	344	287	23	154	1	330	293	193
Cummington,*	Mar. 4,	205	184	55	131	4	191	183	106
Dalton,*	Mar. 25,	813	742	-	643	-	848	734	469
Dana,*	Mar. 4,	199	185	-	109	_	194	184	49
Danvers,*	Mar. 4,	2,445	1,835	40	1,046	18	2,462	1,783	986
Dartmouth,	Mar. 4,	840	634	10	238	_	840	630	208
Dedham,*	Mar. 4,	2,244	1,704	63	1,340	-	2,216	1,641	1,105
Dighton,	Mar. 4,	533	348	-	104	-	342	342	122
Douglas,*	Mar. 18,	612	430	45	371	10	640	431	381
Dover,*	Mar. 4,	184	141	31	121	1	176	125	71
Dracut,*	Mar. 4,	885	727	23	613	6	897	664	380
Dudley,*	Apr. 1,	911	570	-	398	_	886	542	413
Dnnstable,*	Apr. 1,	119	78	19	44	-	110	76	45
Duxbury,*	Mar. 4,	575	435	3	188	_	507	429	198
East Bridgewater,* .	Mar. 11,	943	697	9	206	-	950	678	266
East Longmeadow,* .	Mar. 11,	364	205	4	129	-	357	207	111
Eastham,	Feb. 4,	149	139	62	44	-	146	140	91
Easthampton,*	Mar. 11,	1,718	1,207	15	1,049	14	1,715	1,216	790
Edgartown,*	Mar. 11,	413	321	4	198	-	386	303	154
Egremont,	Mar. 18,	215	176	20	119	- 1	208	181	137
Enfield,*	Mar. 18,	272	218	13	165		245	204	128
Essex,	Mar. 4,	482	427	_	217	_	491	431	223
Fairhaven,*	Mar. 4,	1,092	773	_	368	_	1,158	758	412

<sup>\*</sup> Official ballots used at town elections.

NUMBER OF ASSESSED POLLS, REGISTERED VOTERS AND PERSONS WHO VOTED AT ELECTIONS — Continued.

		(F	T EBRUARY,	OWN ELE MARCH		., 1907).		Sta N	TE ELECT	110N, 07.
Towns.		Date of Elec-	As- sessed Polls.	Regis Vote	tered	Person		As- sessed Polls.	Regis- tered Voters.	Persons who voted.
		tion, 1907.	Male.	Male.	Fe- male.	Male.	Fe- male.	Male.	Male.	Male.
Florida, .		Mar. 4,	121	84	28	52	15	112	82	45
Foxborongh,*		Mar. 4,	878	687	29	504	_	927	657	372
Franklin,* .		Mar. 4,	1,315	954	14	719	4	1,314	903	526
Gay Head, .		Mar. 7,	47	42	-	31	-	47	43	27
Georgetown,*		Mar. 4,	545	518	38	396	-	573	498	330
Goshen, .		Mar. 4,	77	63	2	22	-	74	67	43
Gosnold, .		Mar. 11,	37	31	-	13	-	39	31	12
Grafton,* .		Mar. 4,	1,198	823	7	643	2	1,219	814	627
Granby,*		Mar. 18,	200	147	-	97	-	207	149	84
Granville,* .		Mar. 4,	233	197	15	131	-	228	192	73
Greenfield,*		Mar. 4,	2,789	2,015	56	1,358	2	3,058	1,956	1,218
Greenwich,*		Mar. 25,	131	117	34	65	-	128	112	40
Groton,*		Apr. 1,	574	451	34	314	-	594	445	224
Hadley, .		Mar. 4,	607	366	28	260	3	607	357	135
Halifax, .		Mar. 4,	136	99	18	51	7	159	91	41
Hamilton, .		Mar. 12,	412	319	22	72	2	442	315	216
Hampden, .		Apr. 1,	168	143	21	125	4	165	142	56
Hancock,* .		Mar. 4,	148	111	-	91	-	142	107	67
Hanover,* .		Mar. 4,	642	473	32	293	-	630	465	162
Hanson, .		Mar. 4,	410	333	34	107	6	430	320	121
Harvard, .		Apr. 1,	327	235	23	119	-	326	233	96
Harwich,* .		Feb. 4,	635	563	89	400	2	577	551	291
Hatfield,* .		Mar. 18,	605	348	7	292	-	560	335	111
Hawley, .		Mar. 4,	126	101	-	64	-	116	99	35
Heath,		Mar. 4,	118	107	-	61	-	108	107	41
Hingham,* .		Mar. 11,	1,154	1,075	-	367	-	1,186	1,064	675
Hinsdale,* .		Apr. 1,	350	264	-	201	-	325	256	183
Holbrook,* .		Mar. 4,	739	637	1	422	1	743	611	361
Holden,* .		Mar. 18,	675	421	114	268	2	616	409	343
Holland, .		Apr. 1,	36	37	1	20	-	39	38	18
Holliston,* .		Mar. 4,	814	611	81	464	5	792	615	477
Hopedale, .		Mar. 4,	726	529	16	146	-	812	521	459
11opkinton,*		Mar. 4,	798	710	1	570	-	791	677	508
Hubbardston,*		Mar. 4,	380	276	15	204	-	343	256	119

<sup>\*</sup> Official ballots used at town elections.

Number of Assessed Polls, Registered Voters and Persons who Voted at Elections — Continued.

		( F	T EBRUARY,	OWN ELE		., 1907).			TE ELEC: ov. 5, 19	
Towns.		Date of Elec-	As- sessed Polls.	Regis Vot	tered ers.	Person	s who	As- sessed Polls.	Regis- tered Voters.	l'ersons who voted.
		tion, 1907.	Male.	Male.	Fe- male.	Male.	Fe- male.	Male.	Male.	Male.
Hudson,*		Mar. 4,	1,850	1,353	59	1,029	-	2,077	1,339	1,054
Hull,		Mar. 4,	371	325	29	93	-	376	327	195
Huntington,* .		Mar. 4,	386	312	69	243	-	381	303	182
11yde Park,*		Mar. 4,	3,700	2,816	128	1,851	19	3,800	2,708	1,751
lpswich,*		Mar. 5,	1,247	976	35	810	3	1,230	953	706
Kingston,*		Mar. 2,	607	412	35	230	-	641	440	283
Lakeville,		Mar. 4,	271	187	20	95	-	268	175	47
Lancaster,		Mar. 18,	629	343	5	98	2	599	336	172
Lanesborough, .		Apr. 1,	242	185	_	70	-	244	174	92
Lee,*		Apr. 1,	1,216	976	83	830	-	1,244	1,004	541
Lenox,*		Apr. 1,	781	647	_	535	-	776	641	331
Leominster,* .		Mar. 4,	4,396	2,742	350	1,683	40	4,651	2,752	1,959
Leverett,	٠.	Mar. 4,	207	153	4	93	-	189	153	46
Lexington,* .		Mar. 4,	1,323	871	277	669	141	1,304	889	724
Leyden,		Mar. 4,	88	93	_ 1	71	-	84	87	43
Lincoln,		Mar. 4,	314	232	2	169	-	320	233	143
Littleton,		Mar. 25,	342	268	91	174	14	364	265	145
Longmeadow,* .		Apr. 1,	219	188	11	149	_	243	197	121
Ludlow,*		Mar. 11,	953	430	1	354	-	1,083	418	212
Lunenburg, .		Mar. 4,	332	258	32	146	-	345	249	125
Manchester,* .		Mar. 4,	777	596	14	409	-	784	588	400
Mansfield,*		Mar. 4,	1,286	1,020	89	728	26	1,291	1,025	480
Marblehead,* .		Mar. 18,	2,240	2,061	85	1,722	30	2,298	2,024	1,577
Marion,		Mar. 4,	312	270	9	145	-	314	269	105
Marshfield,* .		Mar. 4,	549	467	31	249	-	487	443	152
Mashpee,*		Mar. 4,	92	90	19	62	1	89	89	58
Mattapoisett,* .		Feb. 9,	260	292	35	248	_	270	286	135
Maynard,*		Mar. 11,	2,443	947	134	846	76	2,187	932	823
Medfield,*		Mar. 4,	505	364	35	270	_	495	343	218
Medway,*		Mar. 4,	757	647	9	514	_	718	623	289
Mendon,*		Mar. 4,	278	206	1	136	1	263	205	117
Merrimac,*		Mar. 4,	567	462	5	298	_	598	446	287
Middlefield,* .		Mar. 4,	91	70	8	40	_	88	66	38
Middleton,*		Mar. 4,	246	230	,	188	_	246	217	101

<sup>\*</sup> Official ballots used at town elections.

Number of Assessed Polls, Registered Voters and Persons who Voted at Elections — Continued.

	(F	T EBRUARY,	OWN ELE	ections or April	L, 1907).			TE ELECTOR. 5, 19	
Towns.	Date of Elec-	As- sessed Polls.	Regis Vot	stered er	Person vot		As- sessed Polls.	Regis- tered Voters.	Persons who voted.
	tion, 1907.	Male.	Male.	Fe- male.	Male.	Fe- male.	Male.	Male.	Male.
Milford,*	Mar. 4,	3,982	2,420	240	2,049	50	3,716	2,282	1,686
Millbury,*	Mar. 18,	1,324	868	383	735	6	1,238	827	552
Millis,*	Mar. 4,	330	240	3	182	-	310	235	145
Milton,*	Mar. 4,	1,929	1,641	216	997	17	1,928	1,409	865
Monroe,	Mar. 25,	109	56	13	27	7	92	58	18
Monson,*	Арг. 1,	1,085	807	_	637	-	1,077	785	493
Monterey,	Mar. 25,	114	92	-	57		109	75	55
Montgomery,	Apr. 1,	73	62	-	31	-	76	60	30
Mount Washington, .	Mar. 25,	22	18	1	8	-	16	17	13
Nahant,*	Mar. 16,	351	312	69	271	32	343	311	207
Nantucket,*	Feb. 11,	767	747	123	470	4	787	730	569
Needham,*	Mar. 4,	1,193	859	180	634	17	1,237	852	504
New Ashford,	Apr. 8,	37	33	_	29	-	35	30	18
New Braintree,	Ma	142	107	5	55	-	143	101	55
New Marlborough,* .	Mar. 18,	311	268	24	187	-	301	260	95
New Salem,	Mar. 4,	180	138	29	48	2	191	128	43
Newbury,	Mar. 5,	418	363	-	157	- 1	388	367	161
Norfolk,*	Mar. 4,	312	217	43	144	-	310	204	77
North Attleborough,* .	Mar	2,444	1,833	6	1,488	6	2,477	1,808	1,004
North Brookfield,* .	Δpr. 1,	684	563	336	274	12	722	583	408
North Reading,*	Mar. 4,	264	204	6	163	-	253	185	108
Northberough,*	Mar. 4,	553	380	13	285	-	525	379	244
Northbridge,	Apr. 1,	2,256	1,044	21	150	-	2,419	1,039	766
Northfield,*	Mar. 4,	406	373	_	165	-	392	360	154
Nortou,	Mar. 4,	581	415	36	88	2	612	416	128
Norwell,*	Mar. 4,	501	351	3	204	-	484	350	122
Norwood,*	Mar. 4,	2,032	1,325	430	1,022	224	2,327	1,419	1,092
Oak Bluffs,*	Mar. 11,	278	235	23	158	-	274	225	113
Oakham,*	Apr. 1,	154	137	10	90	_	161	134	66
Orange,*	Mar. 4,	1,720	1,378	70	1,088	-	1,793	1,371	835
Orleans,	Feb. 4,	318	256	36	58	-	293	254	130
Olis,	Mar. 4,	158	137	2	87	-	158	128	52
Oxford,*	Apr. I,	866	569	3	408	1	853	535	311
Paxton,*	Mar. 4,	97	91	3	56	_	94	86	49

<sup>\*</sup> Official ballots used at fown elections.

Number of Assessed Polls, Registered Voters and Persons who Voted at Elections — Continued.

	( F	T EBRUARY.	OWN ELE		., 1907).			TE ELECT	
Towns.	Date of Elec-	As- sessed Polls.	Regis	tered	Person vot		As- sessed Polls.	Regis- tered Voters.	Persons who voted.
	tion, 1907.	Male.	Male.	Fe- male.	Male.	Fe- male.	Male.	Male.	Male.
Pelham,	Mar. 11,	118	87	5	42	-	118	87	34
Pembroke,	Mar. 4,	315	308	29	99	3	309	311	110
Peru,*	Mar. 4,	88	67	-	64	-	75	65	47
Petersham,* .	Mar. 4,	224	187	51	141	8	194	182	106
Phillipston,	Mar. 4,	122	90	-	51	-	112	83	31
Plainfield,	Mar. 4,	114	103	10	65	-	110	102	47
Plainville,*	Mar. 18,	381	270	- 1	218	-	404	261	158
Plymouth,*	Mar. 2,	2,930	2,098	188	1,311	-	3,087	2,053	1,371
Plympton,* .	Mar. 4,	159	137	1	69	~	149	127	53
Prescott,	Mar. 11,	104	89	4	45	-	102	83	23
Princeton,	Mar. 4,	288	208	18	71	-	267	212	84
Provincetown,* .	Feb. 11,	1,223	723	60	543	-	1,205	697	346
Randolph,*	Mar. 4,	1,109	1,000	-	774	_ '	1,115	947	651
Raynham,	Mar. 11,	419	273	10	141	-	414	266	90
Reading,*	Mar. 4,	1,682	1,283	81	578	22	1,693	1,296	994
Rehoboth,	Mar. 4,	507	329	-	140	-	516	317	70
Richmond,	Mar. 25,	153	107	_ ;	26	-	133	112	41
Rochester,	Mar. 4,	246	197	-	45	_	246	194	50
Rowe,	Mar. 4,	171	104	18	72	10	190	100	46
Rowley,	Mar. 11,	436	340	24	228	-	429	352	279
Russell,*	Mar. 4,	200	154	-	113	-	218	151	69
Rutland,*	Mar. 25,	288	244	9	111	_	271	215	107
Salisbury,*	Mar. 12,	445	426	19	371	s	434	413	201
Sandisfield,* .	Apr. I,	184	141	26	106	-	176	140	66
Sandwich,*	Mar. 4,	352	346	65	285	40	320	341	267
Savoy,	Apr. 1,	136	128	30	94	26	145	118	57
Scituate,*	Mar. 4,	800	686	45	431	24	775	688	235
Seekonk,	Mar. 4,	515	285	-	83	_	543	293	64
Sharon,*	Mar. 4,	574	462	99	351	5	545	464	377
Sheffield,*	Mar. 25,	516	383	82	304	6	476	387	293
Shelburne,*	Mar. 4,	446	343	38	259	-	429	346	234
Sherborn,*	Mar. 4,	306	248	6	154	2	290	216	159
Shirley,*	Mar. 18,	447	307	19	265	3	480	299	157
Shrewsbury,* .	Mar. 4,	523	444	1	362	_	555	419	254

<sup>\*</sup> Official ballots used at town elections.

Number of Assessed Polls, Registered Voters and Persons who Voted at Elections — Continued.

	( F	T EBRUARY.	OWN ELE MARCH		., 1907).			TE ELECT	
Towns.	Date of Elec-	As- sessed Polls.	Regis Vot	tered ers.	Person vot		As- sessed Polls.	Regis- tered Voters.	Persons who voted.
	tion, 1907.	Male.	Male.	Fe- male.	Male.	Fe- male.	Male.	Male.	Male.
Shutesbury, .	Λрг. 1,	92	80	6	38	-	84	76	25
Southampton, .	Mar. 18,	238	160	15	100	-	228	170	110
Southborough,* .	Mar. 4,	497	344	-	115	-	524	344	214
Southbridge,* .	Apr. 1,	3,053	1,888	-	1,669	-	3,155	1,843	1,358
Southwick,* .	Apr. 1,	266	243	-	195	-	255	228	92
Spencer,*	Apr. 1,	1,906	1,482	4	1,203	-	1,940	1,407	1,040
Sterling,*	Mar. 4,	391	301	25	205	-	396	303	181
Stockbridge,* .	Apr. 1,	531	464	11	348	-	530	458	294
Stoneham,*	Mar. 4,	2,132	1,534	127	781	6	2,194	1,565	1,343
Stoughton,*	Mar. 4,	1,845	1,352	109	930	14	1,940	1,350	1,094
Stow,*	Mar. 18,	290	200	-	63	-	305	203	113
Sturbridge,* .	Apr. 1,	524	362	-	230	-	521	353	205
Sudbury,*	Mar. 25,	364	263	80	178	74	342	257	113
Sunderland, .	Mar. 4,	297	153	-	65	_	322	152	89
Swampscott,* .	Mar. 18,	1,465	1,190	50	943	6	1,463	1,179	754
Swansea,*	Mar. 4,	532	387	52	200	1	533	379	178
Tewksbury, .	Mar. 4,	452	309	36	213	4	476	293	166
Tisbnry,*	Mar. 26,	329	280	29	182	5	317	273	157
Tolland, .	Mar. 4,	69	54	-	42	-	60	51	11
Topsfield,*	Mar. 4,	286	256	-	169	_	271	259	132
Townsend,	Apr. 1,	544	422	_	149	_	561	415	216
Tyngsborough,* .	Apr. 1,	207	133	57	92	20	201	130	76
Tyringham, .	Apr. 8,	105	105	_	50	_	97	97	69
Upton,*	Mar. 4,	582	470	1	368	1	576	472	325
Uxbridge,*	Mar. 4,	1,207	714	41	537	_	1,234	665	541
Wales,*	Apr. 1,	193	160	_	141	_	176	145	73
Walpole,*	Mar. 4,	1,274	809	14	610	2	1,273	849	581
Ware,*	Mar. 25,	2,106	1,319	42	1,115	12	2,047	1,238	936
Wareham,*	Mar. 5,	1,215	803	38	599	_	1,176	787	247
Warwick,	Mar. 4,	122	82	13	52	4	116	87	30
Washington,* .	Apr. 8,	86	. 74	-	46	_	94	72	28
Watertown,* .	Mar. 4,	3,477	2,151	161	2,017	27	3,413	2,710	1,974
Webster,*	Apr. 1,	2,712	1,785	9	1,481	_	2,779	1,851	1,431
Wellesley,*	Mar. 25,	1,296	876	135	638	6	1,361	853	422

<sup>\*</sup> Official ballots used at town elections.

NUMBER OF ASSESSED POLLS, REGISTERED VOTERS AND PERSONS WHO VOTED AT ELECTIONS — Continued.

	(I		TOWN ELE		L, 1907).			TE ELECT	
Towns.	Date of Elec-	As- sessed Polls.	Regis Vot	tered ers.	Person vote		As- sessed Polls.	Regis- tered Voters.	Persons who voted.
	tion, 1907.	Male.	Male.	Fe- male.	Male.	Fe- male.	Male.	Male.	Male.
Wellfleet,	Feb. 4,	320	289	1	146	-	330	288	138
Wendell,	Mar. 4,	147	123	21	88	4	161	124	42
Wenham,*	Mar. 4,	262	223	10	112	-	270	228	136
West Boylston,* .	Mar. 25,	366	215	62	137	5	325	207	100
West Bridgewater,* .	Mar. 11,	546	380	2	240	-	568	390	162
West Brookfield,*	Apr. 1,	355	298	19	150	-	386	299	166
West Newbury,*	Mar. 4,	449	375	11	140	3	428	368	261
West Stockbridge,* .	Apr. 1,	324	257	18	194	-	329	252	169
West Tisbury,	Mar. 21,	144	115	-	39	-	140	106	60
Westborough,*	Mar. 4,	1,219	944	27	822	s	1,192	916	654
Westfield,*	Mar. 11,	3,809	2,763	72	2,169	26	3,825	2,686	2,155
Westhampton,	Mar. 4,	100	100	-	52	-	100	100	40
Westminster,	Mar. 4,	319	313	28	221	3	413	310	182
Weston,	Mar. 25,	556	382	-	129	-	542	369	267
Westport,	Mar. 11,	760	489	78	225	-	774	482	217
Westwood,*	Mar. 4,	281	214	-	118	- 1	285	214	139
Whately,	Mar. 4,	261	203	20	167	5	255	191	84
Whitman,*	Mar. 9,	2,230	1,639	467	873	122	2,294	1,549	923
Wilbraham,*	Mar. 11,	430	299	2	191	1	469	296	91
Williamstown,*	Mar. 25,	996	844	49	712	1	989	810	449
Wilmington,*	Mar. 4,	457	275	-	154	-	463	283	132
Winchendon,*	Mar. 4,	1,755	1,165	-	952	-	1,766	1,098	808
Winchester,*	Mar. 4,	2,076	1,472	49	914	3	2,125	1,444	971
Windsor,	Mar. 4,	159	130	7	88	-	139	115	76
Winthrop,*	Mar. 4,	2,175	1,759	377	1,365	19	2,358	1,794	1,406
Worthington,	Mar. 4,	154	156	21	91	-	163	146	64
Wrentham,*	Mar. 18,	391	316	-	129	-	419	835	176
265 Towns,		194,316	141,379	10,288	94,821	1,583	195,644	139,184	87.976

<sup>\*</sup> Official ballots used at town elections.

Number of Assessed Polls, Registered Voters and Persons who Voted at Elections — Concluded.

### RECAPITULATION.

	STATE	ELECTION	, 1907.	Cı	TY AND T	OWN ELEC	Tions, 190	7.
CITIES, TOWNS AND STATE.	As- sessed Polls.	Regis- tered Voters.	Persons who voted.	As- sessed Polls.		stered ers.	Person vot	ns who
	Male.	Male.	Male.	Male.	Male.	Female.	Male.	Female
33 Cities,*	607,505	358,878	262,477	609,102	369,079	29,969	299,925	11,027
321 Towns,	278,599	196,836	126,832	275,830	200,724	15,868	137,964	2,592
State,	886,104	555,714	389,309	884,932	569,803	45,837	437,889	13,619
	STATE	ELECTION	, 1906.	Cı	TY AND TO	OWN ELECT	rions, 190	6.
State,	870,7.0	561,569	440,993	871,154	571,197	47,666	425,059	18,483

<sup>\*</sup> Total number of male residen s of Boston as returned by the Listing Board May 1, 1907, 196,655.



# NUMBER OF VOTES

RECEIVED BY EACH

# CANDIDATE FOR A STATE OFFICE

AT THE

# ANNUAL STATE ELECTION,

NOVEMBER 5, 1907.

ARRANGED BY CITIES, TOWNS AND DISTRICTS.

NUMBER OF VOTES RECEIVED BY EACH CANDIDATE FOR A STATE OFFICE AT THE ANNUAL STATE ELECTION, Nov. 5, 1907.

### County of Barnstable.

					For	Governor	ì.				
CITIES AND TOWNS.	Charles W. Bartlett of Newton, Anti- Merger.	Thomas F. Brennan of Salem, Social- ist Labor.	John W. Brown of Worcester, So- cialist.	Hervey S. Cowell of Ashburnham, Prohibition.	Curtis Guild, Jr., of Boston, Re- publican.	Thomas L. Hisgen of West Spring- field, Independ- ence League.	Henry M. Whitney of Brookline, Democratic.	Henry M. Whitney of Brookline, Inde- pendent Citizens'.	Henry M. Whitney of Brookline, Democratic Citizens',*	Henry M. Whitney of Brookline.	All others.
Barnstable, Bourne, Brewster, Chatham, Dennis, Eastham, Falmouth, Harwich, Mashpee, Orleans, Provincetown, Sandwich, Truro, Welffeet,	 16 11 1 6 2 - 8 6 2 2 13 7 3 4 4 5	3 - 4 - 2 2 2 2 1 - 2 1	6 - 1 3 1 2 2 1 - 2 2 2 - 1 3 3	10 13 3 8 5 3 9 8 1 1 2 5 - 2 3	552 188 88 175 230 68 346 198 42 87 249 144 64 100	93 18 2 7 6 8 29 21 - 10 33 13 2 14	132 30 5 16 33 4 54 28 2 21 29 48 6 13 30	18 5 1 7 7 6 6 6 1 3 6 6 2	95-4411-6651-322-2-2-	1 1	
Yarmouth, Totals,	86	19	42	73	2,728	275	451	62	39	3	-

### County of Berkshire.

Adams,	26	44	106	28	716	61	296	15	17	1	
Alford		1.	100	ĩ	16	3	21		2	_	_
Becket,	4	1	_		62	4	7	_	ī	1	-
Cheshire,	4	î	3	2 2	110	6	95	1	2	ī	_
Clarksburg,	-	-	-	- 2	61	5	11	î	ĩ	_	
United the Charles	9	4	12	17	263	30	105	3	10	_	_
Dalton,	2	4	12	'i	82	ıπ	38	ĭ	5		-
Egremont,	5	-		i	39	-	2	1	-		_
Florida,		17	13		506	54	301	4	18	_	_
Great Barrington,	11			23		94		_		-	-
Hancock,	1 1	1	_	7	41	-	12	-	- 0	1	_
Hinsdale,	1	1	3	5	88	10	55	-	-	1	-
Lanesborough,	- 1	-	-	-	61	1	22		1		-
Lee,	12	7	2	8	250	28	193	4	11	7	-
Lenox,	7 1	3	7	3	144	25	117	3	11	-	-
Monterey,	1 1	-	-	1	46	-	5		-	-	-
Mount Washington, .	- 1	~	-	-	10	1	2	-	-	-	-
New Ashford,	-	-	-	-	13	-	4	-	-	-	
New Marlborough, .		1	_	- 6	53	-	32	! -	-	1	-
NORTH ADAMS, .	62	37	59	26	1,242	263	617	46	63	11	-
Otis,	_	_	_	_	38	1	7	-	-	-	-
Peru,	1 _	_	1	2	24	2	16	-	1	_	-
PITTSFIELD,	64	49	-tî	19	1,896	284	1,130	44	75	21	-
Richmond	i i			2	25	2	9	-	_	-	-
Sandisfield,	2	_	_	ĩ	39	2	17	-	1	_	-
Savoy,			_	2	38	1 - 7	17	_	3	_	_
Sheffield.		1	1	$\tilde{6}$	140	6	89	2	5	_	_
Stockbridge,	10	6	î	5	167	12	65	l ī	10	_	_
	10	ï	_	3	40	1 1	13	1 1	3	_	_
Tyringham,	;		_		16	2	6	-			l _
Washington,		-	_	ī	92	3	62	3	3	_	
West Stockbridge, .	10	5	1	9	251	26	96	3	14	6	_
Williamstown,			1		53	1 1	10	,,			_
Windsor,	1					1	10		1		
Totals,	247	180	252	183	6,622	840	3,462	131	259	51	-
									·		-

<sup>\*</sup> Nomination Papers.

Number of Votes received by Each Candidate for a State Office at the Annual State Election, Nov. 5, 1907 — Continued.

### County of Bristol.

CITIES AND TOWNS.    Towns						For	Governoi					_
CITIES AND TOWNS.   Eq.		lett nti-	nan ial-	Jo of	am.				ney nde- ms'.	ney 1.e., itii-	ley	
Acushnet,		Bart n, A	Bren:	rowı r.	Cox urnh on.	ild.	His Spri depe	White k 1 in tie.	Vhiti ne, Ib Sitize	White k lin	Vhitr ine.	
Acushnet,	10 W Mb.	s W. ewto ger.	s F. ] alem abor	W. B ceste st.	Ashbiti	Gu Bosto ican.	vest Tin Leag	r o o	M. Jookhi	M V roo ocrat	M. V	ers.
Acushnet,		harle of N Merg	homa of S ist L	ohn Wor ciali	erve of 7 Prol	urtis of I'ubl	homa of V field ence	enry of B Dem	enry of Br pendo	enry of B Dem zens	enry of Bi	II oth
Attleborough, 31 19 21 40 1,062 291 164 18 21 - Berkley,		5	Ε	, F	H	<u> </u>	F	<b>=</b>	= -	±	Ħ	-
Dighton, 66	Attleborough,		19		40	1,062	291	164	18		-	-
Fairhaven,	Dartmouth,	7	-		7	137	27	10	2	7		
Fairhaven,			2		27			107	2 3			-
Freetown,	Fairhaven,	10	3		11	253	58	51	4	8	1	-
New Red Bed Pords   218	Freetown,	3			3	108	2	12	-	2		
Norton,			134	157		3.690		1.094			13	
Raynham,	North Attleborough,	1:2	13	- 6	14	499	303	105	16	4	-	
Somerset,	Raynham,	2	1	-	2	76		6		-		-
Somerset,				2	9		3 7		1		- 1	-
Taunton,	Somerset,	4	-	1	2	142	8	37	-	_	-	-
County of Dukes County.   Chilmark,	TAUNTON,	96	38		23	2,326	711	552			_	-
County of Dukes County.  Chilmark, 1	-											
Chilmark,	Totals,	645	345	433	340	14,667	5,278 	4,896	380	533	38	1
			Cot	inty o	of Dul	ces Co	ounty.					
Gay Head	Chilmark,	1	_	_	3	22	_	9	1	_	_	_
$ \begin{array}{c ccccccccccccccccccccccccccccccccccc$	Edgartown,			1			_	11	1		- '	-
Tisbury,	Gesnold,		_		_	11		-		-		-
Totals, 20 5 6 13 428 12 44 5 4	Oak Bluffs,	2	3									_
County of Essex.  Amesbury,	West Tisbury,					41	1			<u>î</u>		
Amesbury,	Totals, · · ·	20	5	6	13	428	12	44	5	4	-	_
$\begin{array}{c ccccccccccccccccccccccccccccccccccc$				Cour	aty of	Esse	x.					
$\begin{array}{c ccccccccccccccccccccccccccccccccccc$	Amesbury,	20	8	71	10	662	131	159	13	17	7	_
Boxford,	Andover,			13		579 1 256					1	-
$\begin{array}{c ccccccccccccccccccccccccccccccccccc$	Boxford,	2	-	1	2	55	1	13	-	-	-	-
$ \begin{array}{c ccccccccccccccccccccccccccccccccccc$	Danvers,			38					12	8		_
$ \begin{array}{c ccccccccccccccccccccccccccccccccccc$	Georgetown,	9	3	12	3	184	25	69	. 9	1	1	-
$\begin{array}{c ccccccccccccccccccccccccccccccccccc$	Groveland,		42	12	31 7	1,728	26		2	3		-
$ \begin{array}{c ccccccccccccccccccccccccccccccccccc$			2 26	2 469	s <sub>6</sub>					71	17	-
$ \begin{array}{c ccccccccccccccccccccccccccccccccccc$	Ipswich,	14	8	4	13	349	69	153	13	29		-
	LYNN,	215		228	163	4,633	2,468	1.478	83	99	20	-
Marblehead,	Lynnfield,	4	-	3	3	94	20	12	2	1	-	-
Merrimac,   4   4   14   35   161   10   45   2   6   2   - Methuen,   19   3   30   16   562   184   69   7   7   -   -	Marblehead,	72	$^{21}$	24	17	778	278	251	20	34	1	-
	Merrimac,					161 562			2 7	$\frac{6}{7}$	-	-
Middleton, 8 - 1 - 65 16 7 - 1 - 2 Nahant, 4 1 1 1 1 141 21 31	Middleton,	8	-	1	-	65	16	7	-	i	_	2
Manam, + 1 1 1 141 21 31	манаш,	4	1	1	1	141	21	51	-	_	1 -	-

<sup>\*</sup> Nomination Papers

NUMBER OF VOTES RECEIVED BY EACH CANDIDATE FOR A STATE OFFICE AT THE ANNUAL STATE ELECTION, NOV. 5, 1907 — Continued.

County of Essex - Concluded.

		Cou	nty of	Esse	<b>x</b> — Co	ncluded.					
					For	Governo	₹.				
CITIES AND TOWNS.	Charles W. Bartlett of Newton, Anti- Merger.	Thomas F. Brennan of Salem, Social- ist Labor.	John W. Brown of Worcester, So- cialist.	Hervey S. Cowell of Ashburnham, Prohibition.	Curtis Guild, Jr., of Boston, Re- publican.	Thomas L. Hisgen of West Spring- field, Independ- ence League.	Henry M. Whitney of Brookline, Democratic.	Henry M. Whitney of Brookline, Inde- pendent Citizens'.	Henry M. Whitney of Brookline, Democratic Citizens?.*	Henry M. Whitney of Brookline.	A 11 of hous
Newbury, NewBuryPort, North Andover, Peabody, Rockport, Rowley, SALEM, Salisbury, Salugus, Swampsrott, Popsfield, Wenham, West Newbury,	 2 84 21 87 13 5 177 7 21 10 6 5 8	15 9 36 16 - 144 2 4 6 - 1 - - - - - - - - - - - - - - - - -	5 42 4 24 23 4 104 8 33 9 1 1 15	8 3 19 18 2 2 28 11 19 12 4 3 4 635	121 1,027 313 853 322 182 2,776 100 501 489 93 102 149 24,289	15 560 106 339 173 16 991 37 183 119 11 6 20	11 204 62 444 46 45 820 73 59 9 14 35 7,363	2 38 6 30 7 4 92 4 18 11 3 6	2 60 9 43 5 3 107 2 6 11 - 1 6 678	1 4 -3 -2 9 -1 1 1 2 -2 96	
							1				_
			Count	y of I	Frank	lin.		1		!	_
Ashfield, Bernardston, Buckland, Charlemont, Colrain, Collain, Col	2 2 1 1 1 1 3 4 4 1 1 1 1 2 1 3 8 1 1 5 1 3 2 2 1 1 1 1 1 1 1 1 1 1 1 1 1 1 1 1	1 2 - - - - - - - - - - - - - - - - - -	11	2 1 12 2 5 5 6 6 1 - 30 4 - 2 2 2 2 1 1 3 1 3 1 3 1 3 1 3 1 1 2 1 1 1 1	86 85 111 130 100 73 146 87 677 30 31 31 32 337 36 108 542 38 169 20 25 52 3,121	1 4 4 122 3 3 4 4 122 3 3 4 4 122 3 5 12 12 12 12 12 12 12 12 12 12 12 12 12	20 9 41 19 11 60 27 14 3 3 229 1 1 129 37 37 37 37 37 37 37 37 37 37 37 37 37	1	1 1 1 5 5 6 2 2 7 1 1 1 1 5 5 5 7 2 2 2 2 3 3 6 8 8	3 3 3 3 3 3 3 3 3 3 3 3 3 3 3 3 3 3 3 3	
			Count	y of I	Iamp	den.					
Agawam, Blandford, Brimfield, Chester, CHCOPEE, East Longmeado Granville, Hampden, Holland,	 9 2 3 3 80 2 1 5 1	2 - - 2 55 - - 1	2 -2 -6 -216 -1 	3 1 2 3 15 3 2 -	171 41 49 104 840 76 49 32 14	69 2 6 5 287 12 1 7	35 10 7 29 460 13 8 7	18 2 2 2 2 -	5 - 1 36 1 8 1	2	

<sup>\*</sup> Nomination Papers.

NUMBER OF VOTES RECEIVED BY EACH CANDIDATE FOR A STATE OFFICE AT THE ANNUAL STATE ELECTION, Nov. 5, 1907 — Continued.

### County of Hampden - Concluded.

		Count	y 01 1	натр	uen –	Conclude	· ci.				_
					For	Governoi	R.				_
CITIES AND TOWNS.	Charles W. Bartlett of Newton, Anti- Merger.	Thomas F. Brennan of Salem, Social- ist Labor.	John W. Brown of Worcester. So- cialist.	Hervey S. Cowell of Ashburnham, Prohibition.	Curtis Guild, Jr., of Boston. Re- publican.	Thomas L. Hisgen of West Spring- field, Independ- ence League.	Henry M. Whitney of Brookline.	Henry M. Whitney of Brookline, Inde- pendent Citizens'.	Henry M. Whitney of Brookline. Democratic Citi- zens.*	Henry M. Whitney of Brookline.	All others.
HOLYOKE, Longmeadow, Ludlow, Monson, Montgomery, Palmer, Russell, Sonthwick, SPRINGFIELD, Tolland, Wales, Westfield, Wilbraham, Totals,	235 5 7 9 20 3 4 394 - 11 125 - 2	98 -3 1 -6 -7 -73 -1 -6 20 -269	146 1 1 6 6 - 312 - 1 20 49 - - 769	46 	2,044 80 135 290 23 342 38 64 4,615 9 41 300 1,091 72 10,520	642 13 18 87 3 229 10 3 1,799 5 399 167 9	1,627 16 30 65 3 72 15 15 15 1,541 4 45 516 5	79 1 5 6 1 93 - 4 16 - - 227	1666 4 4 6 -4 1 1 125 -4 1 100 38 	7 1 1 - 3 3 - 44 - 5 7	
		C	ounty	of H	amps:	hire.					
Amherst,	9 4 5 11 12 23 3 4 5 8 7 1 5 1 2 24 1 7 1 66	1	2 	8 5 1 1 3 13 13 16 1 1 2 1 1 1 1 2 6 3 1 1 1 1 1 1 1 1 1 1 1 1 1 1 1 1 1 1	359 139 57 84 463 96 36 70 100 30 1,46 25 41 20 420 77 29 128 54	200 115 3 81 116 3 3 3 3 3 3 2 4 4 4 4 2 1 1 1 1 1 1 1 1 1 1 1 1 1 1	58 19 10 13 150 2 2 1 6 3 12 20 28 28 1 440 28 3 60 60 10 10 10 10 10 10 10 10 10 1	3 -1 10 	100 111 22 	1	
	1	C	County	y of M	liddle	sex.		1	1		
Acton, Arlington, Ashby, Ashland, Ayer, Bedford, Belmont, Billerica, Boxborough, Burlington, CAMBRIDGE,	 4 12 2 11 5 2 10 9 2 4 343	5 - 3 1 - 6 - 78		5 4 1 2 4 1 2 79	191 718 62 194 157 99 363 269 26 48 4,806	19 148 58 93 13 71 56 3 2,277	55 160 14 44 47 14 73 72 8 7 2,608	24 44 22 	2 6 1 9 9 9 14 4 2 261	11 1 1 1 5 - 67	

<sup>\*</sup> Nomination Papers.

Number of Votes received by Each Cambidate for a State Office at the Annual State Election, Nov. 5, 1907 — Continued.

County of Middlesex - Concluded.

						For	Governoi	₹.				
CITIES AND TOWNS.		Charles W. Bartlett of Newton, Anti- Merger.	Thomas F. Brennan of Salem, Social- ist Labor.	John W. Brown of Worcester, So- cialist.	Hervey S. Cowell of Ashburnham, Prohibition.	Curtis Guild, Jr., of Boston, Re- publican.	Thomas L. Hisgen of West Spring- field, Independ- ence Leagne.	Henry M. Whitney of Brookline, Democratic,	Henry M. Whitney of Brookline, Inde- pendent Citizens'.	Henry M. Whitney of Brookline, Democratic Citi- zens.*	Henry M. Whitney of Brookline.	All others.
Carlisle, Chelmsford, .	:	8 3	5	-8	1 4	37 328	2 78	15 111	7	- 10	- 3	
Concord,		26	4	2	5	439	53	131	4	19	ĩ	١.
racut,		3	5	2	1	193	66	86	2 2	10	-	
Ounstable,		3	-		-	30	3	5		2	-	
EVERETT,		59	23	44	29	1,456	900	208	42	26	-	
ramingham, .		56 4	23	16	45	1,306	415 27	350	38	39		
Froton,	:	18		7 9	2 7	$\frac{137}{260}$	76	33 83	5 5	1	4	
lolliston, lopkinton, .	•	13	3 7	8	4	230	92	107	6	11	_	
Judson,	•	38	12	10		466	404	109	12	15	:3	
Lexington,		28 17	2	6	6 7	463	64	102 117	13	9	3	
incoln,		3	-	-	3	89	6	33	5	1	_	
Littleton,		2	_	1	3	88	12	30	-	2	2	
OWELL,		232	77	93	82	$\frac{4,287}{2,707}$	1,874	2,821	118	240	58	
MALDEN,		108	50	108	60	2,707	1,222	520	60	54	6	
MARLBOROUGH,	•	65 10	11	23 13	24	1,187	1,160 251	227	21 9	26 8	1	
Maynard,		49	13 10	24	3 18	379 1.476	604	87 287	47	21	- 6	
MEDFORD, MELROSE,	:	48	11	20	28	1,451	453	204	51	11	3	1
Natick,	:	56	17	52	17	866	597	397	18	48	6	
NEWTON,	:	178	13	70	36	3,062	571	885	146	98	20	
North Reading, .		3	-	2	3	79	5	9	_	1	2	
Pepperell,		8	-	6	6	177	68	51	-	_	_	1
Reading,		18	5	5	13	678	136	54	2 2	5	-	
Sherborn,	•	3			3	106	6	24	2	5	_	.
Shirley,	•	100	27	3	1	89	47	9	93	72 72 16	20	
SOMERVILLE, . Stoneham,	:	162 37	14	$\frac{107}{12}$	86 37	$\frac{4,751}{702}$	1,497 307	837 135	11	16	28 1	
Stow		3	-	1-	5	80	13	11	- 11	-	_	
Sudbury,	Ċ	5	-	1	2	81	3	17	-	-	1	
Tewksbury,		5	3	2	5	111	11	15	8	2	-	
Fownsend,		1	1	1	13	148	31	13	3	-	1	
Fyng∘borough, •		3	1	-	1	53	6	8	-	4	-	
Vakefield,		74	9	33	13	909	603	201	14	25 42	3 17	
VALTHAM,		108	18	33	23	2,319	1,112	556	44	42	17	
Watertown, .		41	7 2	33 1	14	904 168	428 140	392	27 10	34	_	
Wayland,	:	8	ī	4	6	183	40	50	3	<u>2</u> 5	1	
Weston,	:	. 2	i	-	10	195	15	28	5		2	
Wilmington,	:	ī		_	2	99	12	14	_	_	_	
Winchester, .		34	5	2	4	569	131	165	10	2.0	ā	
Woburn,		66	25	11	8	880	433	268	21	35	5	п
Totals,		1,982	498	926	748	41,151	16,715	12,862	1,092	1,231	268	119
			C	ounty	of N	antuc	eket.					
Nantucket, .		57	5	5	13	310	3	81	7	8	-	
		1		Coun	ty of	Norfo	.11-			-		
Avon,		8	_	13	3		64	58	5	4	3	
Bellingham, .		1	1	2	3	132 77 478	24	11	2	3	-	
Braintice,		15	7	24		478	116	91	- 11			
Brooktine,		17	1	9	12	1,945	259	>57	130	60	56	
'anton,		12	4	3	2	302	97	128 131	14	6	16	
Colusset,		21	4 6	1	4 6	$\frac{212}{581}$	64 242	131	12 22	15 17	16	
Dedham, Dover,	•	31	-	22	3	46	10	4	22	'í	3	
			_						-			
Foxborough, .		11	1	4	8	212	70	-11	3	ā	- 3	

<sup>\*</sup> Nomination Papers.

NUMBER OF VOTES RECEIVED BY EACH CANDIDATE FOR A STATE OFFICE AT THE ANNUAL STATE ELECTION, Nov. 5, 1907 — Continued.

County of Norfolk - Concluded.

					For	GOVERNO	R.				
CITIES AND TOWNS.	Charles W. Bartlett of Newton, Anti- Merger.	Thomas F. Brennan of Salem, Social- ist Labor.	John W. Brown of Worcester. So- cialist.	Hervey S. Cowell of Ashburnham. Prohibition.	Curtis Guild, Jr., of Boston, Re- publican.	Thomas L. Hisgen of West Spring- field, Independ- ence League.	Henry M. Whitney of Brookline, Democratic.	Henry M. Whitney of Brookline, Inde- pendent Citizens'.	Henry M. Whitney of Brookline, Democratic Citi- zens.*	Henry M. Whitney of Brookline.	
Franklin,	. 16	3	11		290	98	63	4	12	2	
Holbrook, Hyde Park, .	. 13 . 25	13	28 55	17	212 878	61 439	27	28 28	5 24	2	
Medfield,	. 8	-	2	2	163	14	22 47	-	3	~	
Medway, Millis,	. 6	1	1	9	175 73	36 37	23	4	3	-	
Milton,	3ī	1	4	5	537	130	115	$\frac{12}{5}$	10	3	
Needham,	- 13	2	14	6	320	86	40	5	2	3	
Norfolk, Norwood,	. 2	6	2 24	1 6	38 478	22 314	$\frac{7}{142}$	3 11	1 16		1
Plainville,	. 3	-	3	3	118	20	14-	2	-	1 -	ŀ
QUINCY,	. 145	18	85	15	1,754	974	488	$\frac{2}{57}$	51	8	
Randolph, Sharon,	. 17	1	23 6	3 5	255 231	195 52	114	3	9 7	1	
Stoughton,	27	- 8	29	s	1000	273	178	10	18	10	Ì
Walpole,	. 9	3	19	8 5	247	[31	65	5	18	-	
Welfesley, Westwood, .	. 15 . 1	1 1	10 5	3 1	317 84	53 13	74 23	13 1	6 3	1	
Veymouth, .	. 32	14	63	18	803	293	144	9	14	112	
Wrentham, .	. 2	1	1	-	134	22	15	1		-	
Totals,	.   512	101	470	157	11,590	4,239	3,330	383	314	232	
		C	Count	y of P	lymo	uth.					
Abington,	. 25	8	61	12	459	168	141	14	17 7	_	
Bridgewater, . BROCKTON, .	. 9 . 160	1 57	678	88	356 3,375	$\frac{69}{1,754}$	$\frac{57}{652}$	77	82	95	1
Carver,			2	43	44	5	6.75	- '-	-	- 55	
Juxbury,	. 7	-	2	3	131	ā	42	-	1	5	
East Bridgewater, Ialifax,	$\begin{array}{ccc} \cdot & 6 \\ \cdot & 3 \end{array}$	- ~	16	$\frac{3}{1}$	158 29	$\frac{42}{6}$	36 2	1 -	1 -	~	
Ianover,	. i	ī	6	i	118	19	10	_		1	
lanson,	. 4	1	9	3	78	13	7	.5	-	-	
lingham,	. 3	-	4 1	$\frac{12}{5}$	$\frac{400}{121}$	65 15	126 43	17	20	13	
full, Kingston,	$\begin{bmatrix} 3 \\ 7 \\ 2 \end{bmatrix}$	_	2	$\frac{3}{2}$	206	19	35	3	$\frac{2}{3}$	1	
zakeville,	$2 \mid$	-	-	$\frac{2}{2}$	27	9 7	â	1		-	
larion, larshfield,	. 1	- - 7	- 2 2 1	3	68 116	10	24 7	2	- 1	1	l.
lattapoisett,	. 4	_	ī	4	94	5	20	ĩ l	2	-	
diddleborough,	. 21		8 .	19	506	146	69	6	12	-	
vorwell, Pembroke,	$\begin{array}{c c} & 10 \\ & 1 \end{array}$	1	1 2	1	91 79	11 11	12	3 2	1	-	
lymouth,	49	ıi	22	8	706	381	$12\frac{1}{2}$	$1\tilde{6}$	11	1	
'lympton,	. 2	-	1	1	41	4	2	1	-	-	
Rochester,	$\frac{2}{20}$	5	49	3 5	$\frac{41}{371}$	$\frac{1}{179}$	$\frac{2}{93}$	11	11	_	1
cituate,	14		4.7	5	148	29	29		4	_	
Vareham,	. 4	2	11	8	102	29 58	40	3	3	4	١.
Vest Bridgewater,   . Vhitman,   .	$\frac{3}{16}$	1 1	$\frac{3}{67}$	$\frac{2}{18}$	$\frac{98}{426}$	35 203	13 136	10	9	4	
Totals,	389	99	956	222	8,389	3,260	1,738	182	188	125	-
			Com	+++ ~ e							_
BOSTON,	3,349	435	1,017	ty 01 298	Suffol 33,454	19,117	22,008	1,296	1,987	54 I	-
HELSEA,		48	96	44	2,075	1,242	609	63	56	10	
Revere,	47	18	39	8	931	666	218	25	21	-	
Winthrop,	25	7	7	- 11	936	200	163	22	6		
Totals,	3,577	508	1,159	361	37,396	21,225	22,998	1,406	2,070	551	1

<sup>\*</sup> Nomination Papers.

Number of Votes received by Each Candidate for a State Office at the Annual State Election, Nov. 5, 1907 — Continued.

· County of Worcester.

					For	Governor					
CITIES AND TOWNS.	Charles W. Bartlett of Newton, Anti- Merger.	Thomas F. Brennan of Salem, Social- ist Labor.	John W. Brown of Worcester, So- cialist.	Hervey S. Cowell of Ashburnham, Prohibition.	Curtis Guild, Jr., of Boston, Republican.	Thomas L. Hisgen of West Spring- field, Independ- ence League.	Henry M. Whitney of Brookline, Democratic.	Henry M. Whitney of Brookline, Inde- pendent Citizens'.	Henry M. Whitney of Brookline, Democratic Citizens:	Henry M. Whitney of Brookline.	All others
Ashburnham, Athol, Athol, Athol, Auburn, Barre, Barre, Barre, Bolton, Boylston, Brookfield, Charlton, Clinton, Dana, Douglas, Dudley, FirchBurg, Gardner, Grafton, Hardwick, Harvard, Holden, Hubbardston, Lancaster, Leominster, Lunenburg, Mendon, Milloury, New Braintree, North Brookfield, Northborough, Northbridge, Dakham, Dxford, Paxton, Petersham, Phillipston, Princeton, Royalston, Royalston, Southbridge, Sepencer, Sterling, Stutton, Fempleton, Upton, Uxbridge, Warren, West Boylston, West Boylston, West Brookfield, West Brook field,	. 66 166 22 21 22 22 21 22 23 3 35 11 35 66 4 45 15 66 67 76 66 76 7	1 9 9 1 1 1 1 4 4 8 5 5 1 1 1 1 1 1 1 1 1 1 1 1 1 1 1 1 1	28 1 1	21 11	1544 5444 103 195 90 290 290 1158 849 344 197 150 2,123 865 130 69 244 1,000 1,000 1,000 255 178 448 291 178 181 183 568 422 1444 109 1440 1403 1405 1424 1408	299 211 406 76 88 84 666 362 4967 66 433 1366 632 244 116 127 127 127 127 127 128 14 129 160 17 129 18 18 18 18 18 18 18 18 18 18 18 18 18	19 914 648 208 208 32 248 247 6649 649 649 649 649 649 649 649 649 64	27552166 - 4420 - 23668 - 23662185222851523 - 4 2 - 1 326648 33 1 5 4 5 6 6 2 1 4 6 6 192	1 9 9 9 4 4 7 7 19 9 10 1 1 1 1 1 1 1 1 1 1 1 1 1 1 1 1	11	11

<sup>\*</sup> Nomination Papers.

## NUMBER OF VOTES RECEIVED BY EACH CANDIDATE FOR A STATE OFFICE AT THE ANNUAL STATE ELECTION, Nov. 5, 1907 — Continued.

#### Aggregate of Votes.

					For	GOVERNO	R.				
COUNTIES.	Charles W. Bartlett of Newton, Anti- Merger.	Thomas F. Brennan of Salem, Social- ist Labor.	John W. Brown of Worcester, So- cialist.	Hervey S. Cowell of Ashburnham, Prohibition.	Curtis Caild, Jr., of Boston, Re- publican.	Thomas L. Hisgen of West Spring- field, Independ- ence League,	Henry M. Whitney of Brookline, Democratic.	Henry M. Whitney of Brookline, Inde- pendent Citizens'.	Henry M. Whitney of Brookline, Democratic Citizens.*	Henry M. Whitney of Brookline.	All others.
BARNSTABLE, .	86	19	42	73	2,728	275	451	62	39	3	_
Berkshire, .	247	180	252	183	6,622	840	3,462	131	259	51	-
Bristol,	645	345	433	340	14,667	5,278	4,896	380	523	38	1
DUKES COUNTY,	20	5	6	13	428	12	44	5	4	_	-
Essex,	1,635	547	1,468	635	24,289	10,207	7,363	624	678	96	-2
FRANKLIN, .	132	35	134	124	3,121	593	726	58	68	9	-
Hampden, .	922	269	769	229	10,520	3,773	4,539	227	412	71	-
Намренике, .	166	45	134	123	4,038	985	1,008	62	106	28	-
MIDDLESEX, .	1,982	498	926	748	41,151	16,715	12,862	1,092	1,231	268	119
NANTUCKET, .	57	5	5	13	310	3	81	7	s	_	-
Norfolk,	512	101	470	157	11,590	4,239	3,330	383	314	232	_
Plymouth, .	389	99	956	222	8,389	3,260	1,738	182	. 188	125	1
Suffolk,	3,577	508	1,159	361	37,396	21,225	22,998	1,406	2,070	551	7
Worcester, .	824	343	867	589	22,819	8,094	7,344	535	781	220	5
Totals, .	11,194	2,999	7,621	3,810	188,068	75,499	70,842	5,154	6,691	1,692	135

<sup>\*</sup> Nomination Papers.

Number of Votes received by Each Candidate for a State Office at the Annual State Election, Nov. 5, 1907 — Continued.

## County of Barnstable.

								For I	JEUTENA	NT GOVE	RNOR.		
CITIES	S AN	VD T	OWY	vs.		E. Gerry Brown of Brockton, Inde- pendence League.	John T. Cahill of Lawrence, Anti- Merger.	Eben S. Draper of Hopedale, Repub- lican.	Walter J. Hoar of Worcester, So- cialist Labor.	Robert Lawrance of Clinton, So- cialist.	Jonathan S. Lewis of Stoneham, Pro- hibition.	George A. Schofield of Ipswich, Dem- ocratic Citizens' Nomination Pa- per. Democratic	All others.
Barnstable,						102 27	7 3	529 183	5 1	9	10 13	127 25	-
Bourne, . Brewster,		•	•	•	•	24	1	155		'	19	-6	1.
Chatham,		•	•	:	:	15	2	164	1	_	s	24	_
Dennis,						7	<u> </u>	238	$\frac{1}{2}$	5	3	29	-
Eastham,						4	I	60	_	1	4	5	-
Falmouth,						29	71	324	5	2	9	57	-
Harwich, .						19	- 6	190	5	3	7	20	-
Mashpee,	.*		٠		٠	I	2	44	-	-	-	,2	-
Orleans,	•	•	•		•	13	1	93		-	1	14	-
Provincetow	n,	•	•	•	•	44 27	5 3	241 125	3 2	19	$\frac{2}{6}$	22 43	-
Sandwich,	•	•	•	•	•	27	2	63	2	19	1	40	-
Truro, . Wellfleet, .	•	•	•	•	•	16		93	1	_	4	13	
Yarmouth,	:	:	:		÷	21	ī	199	i	$\frac{1}{2}$	2	26	-
Totals,						327	105	2,630	26	42	74	413	-

#### County of Berkshire.

							1		
		97	12	693	67	76	13	280	-
		-	- 1		~	-			-
		5	3	63	2	- 1	2		-
		2	-	109	2	2	3		-
		4	- [	61	- 1	-	1		-
		16	6	260	9	17			-
		1	-	80	-	-	2		-
		_	I	36	-	- 1	1		-
		42	6	497	13	14	17		-
		2	-	41	-	-	7	13	-
		7	3	90	1	2	5	60	-
			-	61	-	- 1	- 1	23	-
		21	- i	255	7	2	11	219	١.
		26	5	134	4	9	1	134	١.
		_	- 1	46	_	~	-	7	-
		_	-	11	- 1	-		2	-
		_		11	- 1	- 1	-	5	1 -
		_	- 1	51	1	-	3		-
		262	4.1	1.257	48	55	23	645	-
			- 1	40	_	-	- 1	6	
		1		25	1	-	2	18	
			38		53	41	43	1,242	
	·		- 1		-	_	-	´ 9	
		1	1		-	1	ı	18	١.
		6	- 1	38	- [	_	1	8	-
			2	152	1	2	2		-
i.	Ċ		5		-	2	4	73	١.
			ï	40	1	_	2	15	-
		1	i	19		-	-	5	١.
			i		1	1	- 1	65	-
		18	4		6	5	11	119	١.
		1	i i	53	-	2	-	11	-
		769	134	e eas	217		<del></del>	3.718	
					$ \begin{array}{c ccccccccccccccccccccccccccccccccccc$	$ \begin{array}{c ccccccccccccccccccccccccccccccccccc$	$ \begin{array}{c ccccccccccccccccccccccccccccccccccc$	$ \begin{array}{c ccccccccccccccccccccccccccccccccccc$	$ \begin{array}{c ccccccccccccccccccccccccccccccccccc$

NUMBER OF VOTES RECEIVED BY EACH CANDIDATE FOR A STATE OFFICE AT THE ANNUAL STATE ELECTION, Nov. 5, 1907 — Continued.

### County of Bristol.

							For L	IEUTENA.	NT GOVE	RNOR.		
CITIES ANI	) TOV	VNS.			E. Gerry Brown of Brockton. Inde- pendence League.	John T. Cahill of Lawrence, Anti- Merger.	Eben S Draper of Hopedale, Repub- lican.	Walter J. Hoar of Worcester, So- cialist Labor.	Robert Lawrance of Clinton, So- cialist.	Jonathan S. Lewis of Stoneham, Pro- hibition.	George A. Schoffeld of Ipswich, Dem- ocratic Citizens' Nomination Pa- per, Democratic	
.cushnet, .ttleborough,.					255	5 20	79 1,041	19	$\frac{1}{25}$	4 41	$\frac{4}{172}$	
Berkley,	:		:		3	-0	68	-		2	4	
Partmouth, .					31	2	1+1	-	1	5	18	
lighton,	-				12	1	89	-	1	2	10	
aston,		•	•		142 61	9 4	230 256	2 5	5 3	5 11	109 49	
'airhaven, - 'ALL RIVER, -		•		:	1,839	133	4,705	153	130	129	2,995	
reetown, .			:	:	3	1	103	1	1	3	13	
lansfield, .					106	7	277	6	-	19	46	
EW BEDFORD,					1,991	111	3,547	164	153	119	1,094	
oith Attleboroug	h.				295	8	489	12	4	12	114	
orton, aynham, .	•		•		11 .5	1 2	94 72	1	1	5 3	11 5	
ehoboth, .			:		3		53	-	1	3	2	
eckonk,					8	1	46	-	-	I	6	
omerset, .				. '	13	2	137	2	1	3	34	
wansea, · · ·	•	•	•	•	27	31	118 2,066	1 39	5 34	5 36	10 501	
AUNTON, . 'estport, .		•	•	: 1	1,048	1	146	1	1	11	15	
Totals, .					5,901	339	13,757	406	367	419	5,212	-
				~		6.50						
				- 1			es Co				0	
hilmark,					1	1	21	unty.	-	4	9 10	-
dgartown,	:			- 1			21 124 25	1	-	-	9 10 -	Market Street Street
dgartown, . ay Head, . osnold, .	:		:		1 4 -	1 1 -	21 124 25 10	1 -	_	- 1	10	Management of the Control of the Con
dgartown, . ay Head, . osnold, . ak Bluffs, .	:				1 4 - - 11	1 1 - - 3	21 124 25 10 81	1	-	- 1 4	10 9	
dgartown, . ay Head, . osnold, . ak Bluffs, .	:				1 4 - - 11 6	1 1 - - 3 1	21 124 25 10 81	1 3	- - 3	- 1 4 5	10 - - 9 8	
dgartown, ay Head, osnold, ak Biulfs, isbury, Vest Tisbury,	:				1 4 - - 11 6 2	1 1 - - 3 1	21 124 25 10 81 110 42	1   3 	3	1 4 5 2	10 - - 9 8 9	
dgartown, . ay Head, . osnold, . ak Bluffs, .	:		•		1 4 - - 11 6 2	1 1 - 3 1 - 6	21 124 25 10 81 110 42	1 - - 3 - 4	- - 3	- 1 4 5	10 - - 9 8	
dgartown, ay Head, osnold, ak Bluffs, isbury, 'est Tisbury,	:				1 4	1 1 - - 3 1 - - 6	21 124 25 10 81 110 42 413	1 - - 3 - 4	3 3	1 4 5 2	10 - 9 8 9 45	
dgantown, ay Head, osnold, ak Bluffs, isbury, Totals,					1 4	1 1 - 3 1 - 6	21 124 25 16 81 110 42 413 Essex	- 4	3 - 3	16	10  9 8 9 45	
dgantown, ay Head, osnold, ak Bluffs, isbury, est Tisbury, Totals,					1 4 4	1 1 3 1 6 mty of	21 124 25 10 81 110 42 413 Essex	4	3 - 3	16 14 5 2 16	10  9 8 9 45	
dgautown, ny Head, osnold, ok Bluffs, isbury, est Tisbury,  Totals,  mesbury, ndover, EVERLY,					1 4	1 1	21 124 25 25 10 81 110 42 413 Essex (31 551 1,154	1 	67 13 46 1	16 16 7 15 45 45	10 	
dgantown, ay Head, osnold, dk Bluffs, isbury, est Tisbury,  Totals,  mesbury, ndover, EVERLY, oxford, anvers,					1 4 4	1 1 2 3 1 1 2 5 6 mty of 7 12 2 16 16	211 124 25 10 81 110 42 413 Essex (31 551 1,154 556	- 1 - 3 3 4	67 13 46 1 1 36	16 16 16 16 16 16	10 	
dgautown, ny Head, osnold, dk Bluffs, isbury, est Tisbury,  Totals,  mesbury, ndover, EVERLY, oxford, anvers, ssex,					1 4 4	1 1 2 3 3 1 - 6 nty of 12 16 16 1 20	21 124 25 10 81 110 42 413 Essex (31 551 1,154 57 57 556	1	3 	16 16 16 16 16 16 17 18 18 18 18 18 18 18 18 18 18 18 18 18	10 	
dgantown, ay Head, osnold, ak Bluffs, isbury, est Tisbury,  Totals,  mesbury, ndover, EVERLY, oxford, anvers, ssex, eorgetown,					11 4	1	21 124 25 10 81 110 42 413 Essex 631 551 1,154 556 121 183	1 3 4 4 10 - 2 1 10 2 1	67 13 46 11 36 11	16 16 16 16 16 16 17 18 18 18 18 18 18 18 18 18 18 18 18 18	10 	
dgantown, ay Head, osnold, ak Bluffs, isbury, 'est Tisbury,  Totals,  mesbury, ndover, everketly, oxford, sanvers, eorgetown, Loucester, Loucester,					1 4 4	1 1 1 - 3 3 1 - 6 mty of 12 12 12 20 20 3 3 1 1 1 1 1 1 1 1 1 1 1 1 1 1 1 1 1	21 124 25 10 81 110 42 413 Essex (31 551 1,154 57 57 556	1	3 	16 16 16 16 16 16	10 	Manager way and the same and th
dgantown, ay Head, osnold, ak Bluffs, isbury, 'est Tisbury,  Totals,  mesbury, ndover, EVERLY, oxford, anvers, eorgetown, EOUCESTER, roveland, amilton,					1	1 1 1 - 3 1 - 6 nty of 1 20 20 3 3 1 20 20 20 20 20 20 20 20 20 20 20 20 20	21 124 25 100 81 110 42 413 Essex (31 557 556 121 1,154 1,635 123 123 123 124	1	677 133 466 77 111 400 88	16 16 16 16 16 17 18 18 19 19 19 19 19 19 19 19 19 19 19 19 19	10  9 8 9 45 162 342 192 192 42 90 462 444 45	
dgantown, ay Head, osnold, ak Bluffs, isbury, 'est Tisbury,  Totals,  mesbury, ndover, EVERLY, oxford, anvers, ssex, eorgetown, Loucester, roveland, amilton, AVERHILL,					1 4 4 2 2 4 Course 132 2 141 130 3 1 132 21 24 23 526	1 1 1 2 3 1 6 nty of 12 16 16 16 16 20 20 3 18 8 2	21 124 25 10 81 110 42 413 Essex 631 551 1,154 57 556 121 1,83 1,635 1,23 1,23 1,23 1,23 1,23 1,23 1,23 1,23	1	677 133 466 16 16 377 111 400 8 8 3 453	16 16 16 16 16 17 18 18 19 19 19 19 19 19 19 19 19 19 19 19 19	10 	
dgantown, ay Head, osnold, ak Blufs, isbury, cest Tisbury,  Totals,  Totals,   EVERLY, oxford, canvers, ESSEX, ceorgetown, LOUCESTER, roveland, amilton, lAVERHLL, oswich,					1 4 4	1	21 124 25 10 81 110 42 413 Essex 631 551 1,154 57 556 121 183 1,635 129 136 2,675 247	1	67 13 46 7 11 140 8 8 3 453	75 16 16 77 15 45 45 2 2 2 2 2 2 5 5 9	10 	
dgantown, ay Head, osnold, ak Bluffs, isbury, 'est Tisbury,  Totals,  mesbury, ndover, Everly, oxford, sanvers, eorgetown, Loucester, roveland, amilton, Avernill, swich, Awrene,					1 4 4 2 11 6 6 2 2 4 Cour 132 141 303 309 211 572 24 23 526 526 33 1,564	1 1 1 - 3 1 - 6 nty of 12 16 16 1 20 - 3 3 18 8 2 2 4 1,278	21 124 25 10 81 110 42 413 Essex (31 551 1,154 57 556 121 183 1,635 129 136 2,075 242 2,555	1	67 13 46 67 11 36 7 11 40 8 8 8 3 453 1 156	75 14 45 52 16 17 18 45 45 22 14 22 27 55 89 9	10 	
dgantown, ay Head, osnold, ak Blufs, isbury, est Tisbury, Totals,  Totals,  mesbury, ndover, Everly, onford, anvers, ecorgetown, Loucester, rroveland, amilton, Averille, pswich, Averille, over, Averille, over, Averille, over, Averille, over, Aver, over,				1 4 4	1	21 124 25 10 81 110 413 413 Essex 631 551 1,154 1,635 129 136 2,075 2,455 4,245	1	67 13 46 46 46 46 7 11 40 8 8 3 453 453 156 187	7 14 4 5 2 2 145 45 45 45 2 2 27 5 5 89 9 9 9 179 179 2	10 		
dgautown, ay Head, osnold, ak Bluffs, isbury, 'est Tisbury,  Totals,  mesbury, ndover, exvers, exvers, eanvers, tanvers, amilton, amilton, awikeh, awikeh, awikeh, ynnfield, lanchester,					1 4 4 6 2 2 4 Cour 132 2 141 303 1 132 21 872 24 23 526 8 33 1,564 2,632 22 78	1 1 1 - 3 1 - 6 nty of 12 16 16 1 1 20 - 3 18 2 - 5 6 1 1 2 1 1 2 1 1 1 1 1 1 1 1 1 1 1 1 1	21 124 25 10 81 110 42 413 Essex 631 551 1,556 57 556 121 1,83 1,635 1,29 136 2,075 4,245 4,245 1,92 196 196 196 196 196 196 196 196	1	677 133 446 11 440 8 8 453 453 11 156 1867 3 1	14 4 5 2 2 16 16 16 17 16 16 16 16 16 16 16 16 16 16 16 16 16	10 	
dgantown, ay Head, osnold, ak Bluffs, isbury, 'est Tisbury,  Totals,  mesbury, ndover, everty, oxford, anvers, ssex, eorgetown, LOHCESTER, roveland, amilton, AVERHILL, swich, AWRENCE, ANN, ynnfield, anchester, larblehead,					11 4 4	1 1 1 2 3 1 6 1 12 16 6 16 1 20 20 3 3 18 2 2 5 6 1,278 1,27	21 124 25 100 81 110 413 413 Essex 631 551 1,154 1,635 1,635 1,635 1,20 1,20 1,20 2,555 4,245 1,246 1,	1	67 13 3 46 46 46 46 46 40 8 8 3 453 453 156 187 3 11	16 16 16 16 17 15 15 16 17 18 18 18 18	10 	
dgantown, ay Head, osnold, ak Bluffs, isbury, Totals,  To					114 4 2 111 66 2 24 Cour 132 141 303 319 211 157 224 23 526 526 22 24 2,632 22 78 302 100	1 1 1 2 3 1 6 1 12 16 6 16 1 20 20 3 3 18 2 2 5 6 1,278 1,27	21 124 25 26 81 110 81 110 42 413 Essex (31 551 1,154 57 556 121 183 1,635 2,675 2,425 2,555 4,245 196 676 172	1	677 133 466 11 440 8 8 453 453 1 1 1566 1877 3 1 1 18 18	75 144 55 22 166 175 189 189 181 180	10 	
dgartown, ay Head, osnold, ak Biulfs, isbury, Vest Tisbury,					11 4 4	1 1 1 - 3 1 - 6 nty of 12 16 16 1 1 20 - 3 18 2 - 5 6 1 1 2 1 1 2 1 1 1 1 1 1 1 1 1 1 1 1 1	21 124 25 100 81 110 413 413 Essex 631 551 1,154 1,635 1,635 1,635 1,20 1,20 1,20 2,555 4,245 1,246 1,	1	67 13 3 46 46 46 46 46 40 8 8 3 453 453 156 187 3 11	16 16 16 16 17 15 15 16 16 17 18 18 18 18	10 	

Number of Votes received by Each Cambidate for a State Office at the Annual State Election, Nov. 5, 1907 — Continued.

County of Essex - Concluded.

						For I	JEUTENA	NT GOVE	RNOR.		
υт	OWX	s.		E. Gerry Brown of Brockton, Inde- pendence League.	John T. Cahill of Lawrence. Anti- Merger.	Eben S. Draper of Hopedale, Repub- lican.	Walter J. Hour of Worcester, So- cialist Labor.	Robert Lawrance of Clinton, So- cialist.	Jonathan S. Lewis of Stoneham, Pro- hibition.	George A. Schoffeld of Ipswich, Denr- ocratic Citizens' Nomination Pa- per. Democratic	All others.
	:	:	:	8 433 121 277 161	1 26 23 33 3	116 905 298 783 289	12 7 23 24	5 33 5 17 25	$\frac{2}{12}$ $\frac{3}{3}$ $\frac{18}{20}$	22 602 60 698 87	
:	:	:	:	8 827 33 195	2 80 2 9	154 2,484 95 474	80 1 9	2 78 7 33	46 9 20	1,453 43 83	-
:	:	:	:	131 12 6 17	3 1 2	450 90 93 150	1 1 3	11 1 1 15	13 3 2 10	$\begin{array}{c} 117 \\ 19 \\ 28 \\ 40 \end{array}$	-
				9,662	1,781	22,486	506	1,332	665	10,162	_
				Cour	nty of	Frank	lin.				
				3	1	83	_	-	2	17	-
:	:	:	:	11	3 1	107 124	_	3 1	4	51 10	-
:	:	:	:	10 16 12	3 4 4	106 153 82	3 2	2 2 10	7 2	33 30 19	-
:	:	:	:	113	25	68 687 31	21	36	27 3	240 -	-
:	:	:	:	2	-	$\frac{28}{31}$	-	_	2 1	9 8 9	
:	:			163	20 - 1	334 36 107	25 	43	4	160 28 28	-
:	:	:	:	1 17	1 2 -	39 159	1	17	2	39	-
:	:	:	:	_	-	22 25	1 2 -	1	1	10 2 12 25	
				544	72	3,123		122	108	797	-
				Count	v of F	[ampde	en.	-			
				40	5	172	5	3	1	58	Ī-
:	:	:	•	4	3 1	48 102	2	3 6	3	8 30	-
٠, ١	:	:		210 12 2 6	46 - - 2 1	834 75 48 37	63 1 - 1	219 1 - -	16 2 1 -	548 16 19 9	1 1 1 1
					Section 1. Section 1.	S	D TOWNS.    D TOWNS   D TO	D TOWNS.	D TOWNS.    D TOWNS   D TO	S	D TOWNS.    D TOWNS

NUMBER OF VOTES RECEIVED BY EACH CANDIDATE FOR A STATE OFFICE AT THE ANNUAL STATE ELECTION, Nov. 5, 1907 — Continued.

### County of Hampden - Concluded.

					For L	IEUTENA:	NT GOVE	RNOR.		
CITIES AND	TOWNS	S.	E. Gerry Brown of Brockton, Inde- pendence League.	John T. Cahill of Lawrence, Anti- Merger.	Eben S. Draper of Hopedale, Repub- lican.	Walter J. Hoar of Worcester, So- cialist Labor.	Robert Lawrance of Clinton, So- cialist.	Jonathan S. Lewis of Stoneham, Pro- hibition.	George A. Schofield of Ipswich. Dem- ocratic Citizens' Nomination Pa- per. Democratic.	All others
HOLYOKE, Longmeadow, Ludlow, . Monson, . Montgomery, . Palmer, . Russell, . Southwick, . SentNoFIELD, Folland, . Wales, . West Springfield, Westfield, Wilbraham, .			217	129 2 5 6 - 20 - 1 187 - 22 75	2,074 91 138 279 28 326 59 63 4,813 9 37 37 352 1,109	118 	159 1 2 4 4 - 8 - 235 - 233 46	56 	1,770 19 38 88 105 105 17 18 2,047 2 22 135 607	
Totals, .			2,747	507	10,799	363	812	234	5,576	-
			County	of Ha	ampsh	ire.				
Amherst, Belchertown, Chesterfield, Cummington, Easthampton, Easthampton, Goshen, Granby, Grenwich, Hadley, Hatfield, Huntington, Middlefield, NORTHAMPTON, Pelham, Plainfield, Prescott, Sonth Hadley, Southampton, Ware, Westhampton, Williamsburg, Worthington,			3 79 9 4 5 5 10 10 10 11 11 11 11 11 11 11 11 11 11	10 10 11 12 2 3 3 3 1 1 1 37 1 1 1 1 1 1 1 1 1 1 1 1	351 136 57 82 440 103 37 65 31 98 68 105 30 1,118 26 41 195 73 418 30 130 54 30 130 30 30 30 30 30 30 30 30 30 30 30 30 3	6 6 3 7 1 12 12 12 12 13 1 1 30 1 1 1 1 1 1 1 1 1 1 1 1 1 1 1	4	12 4 4 23 3 3 1 4 4 - 1 1 2 2 37 37 3 6 8 8 7 15 15 16 16 17 17 17 18 18 18 18 18 18 18 18 18 18 18 18 18	62 19 9 14 171 6 17 5 16 32 34 4 4 508 3 3 51 118 151 2 74 5	
			Count	y of M	iddles	ex.		1		
Acton, Arlington, Ashly, Ashly, Ashland, Ayer, Bedford, Belmont, Billerica, Boxborough, Burlington, CAMBRIDGE,		:	. 23 . 182 . 65 . 96 . 14 . 83 . 79 . 3 . 6 . 2,667	2 2 8 2 -8 -8 -7 -3 137	174 696 62 167 141 95 327 241 26 47 4,368	1 7 8 5 4 7 7 1 75	5 1 3 7 - 5 1 1 1 118	4 6 3 1 1 4 2 2 5 5 5 2 9 8	13 6	

NUMBER OF VOTES RECEIVED BY EACH CANDIDATE FOR A STATE OFFICE AT THE ANNUAL STATE ELECTION, NOV 5, 1907 — Continued.

#### County of Middlesex - Concluded.

							For L	JEUTENA	NT GOVE	RNOR.		
CITIES AN	р то	)WN	s.		E. Gerry Brown of Brockton, Inde- pendence League.	John T. Cahill of Lawrence, Anti- Merger.	Eben S. Draper of Hopedale, Repub- lican.	Watter J. Hoar of Worcester, So- cialist Labor.	Robert Lawrance of Clinton, So- cialist.	Jonathan S. Lewis of Stoneham, Pro- hibition.	George A. Schoffeld of Ipswich, Dem- ocratic Citizens' Nomination Pa- per. Democratic.	All others.
Carlisle, Chelmsford, Concord, Dracut, Dracut, Dunstable, EVERETT, Framingham, Groton, Holliston, Holkinton, Hudson, Lexington, Lincoln, Littleton, Lowell, MARLBOROUGH, Maynard, MEDFORD, MEDFORD, MEDROSE, Natick, NewTon, North Reading, Pepperell, Reading, Sherborn, Stoneham, Stow, Sudbury, Townsend, Tyngsborough, Waltham, Westford, Westford, Westford, Winchester, Woburn,					5 923 1.048 529 88 421 81 6 6 1 656 66 67 7 8 1 6 1 6 1 6 1 6 1 6 1 6 1 6 1 6 1 6 1	1 16 22 14 25 14 27 5 15 6 6 2 1 10 10 12 1 10 12 1 10 12 1 10 12 1 10 12 1 10 12 1 10 12 1 10 12 1 10 12 1 10 12 1 10 12 11 10 1	55 2915 12 X 14 15 X 19 19 19 19 19 19 19 19 19 19 19 19 19	1 6 6 6 6 6 6 6 6 6 6 6 6 6 6 6 6 6 6 6		2 9 9 7 4 4 1 4 6 28 8 3 9 5 65 6 26 6 6 9 9 26 6 5 6 2 9 2 6 5 6 5 6 2 9 1 2 2 4 1 2 4 3 3 1 4 6 6 6 6 1 3 2 2 9 3 1 1 1 1 1 1 1 1 1 1 1 1 1 1 1 1 1 1	13 122 142 88 10 262 443 30 721 125 125 2662 336 27 657 223 336 13 430 926 13 164 164 164 164 164 164 164 164 164 164	1
Totals, .	•	•	•	•	19,349	843	37,891	633	828	975	14,516	6
						y of N						_
Nuntucket, .	•	٠	•	•	15	11	312	8	3	8	82	_
					Cour	ty of	Norfoll	k				_
Avon, Bellingham, Braintree, Brookline, Canton, Cohasset, Dedham, Dover, Foxborough,		:		:	107 29 188 326 110 79 321 42 69	3 1 4 21 2 1 15 1 6	110 72 448 2,015 293 235 522 38 216	1 9 13 6 2 11	10 2 22 9 3 2 26 - 2	3 3 7 23 4 3 9 3 10	57 13 91 793 142 108 156 7 53	-

County of Norfolk-Concluded.

Franklin, Hollbrook, Hyde Park, Meddeht, Medway, Millis, Millis, Milton, Noedham, Norfolk, Norwood, Plainville, QUINCY, Randolph, Sharon, Stoughton, Walpole, Weymouth, Wrentham, Totals,	TOW:	NS.		E. Gerry Brown of Brockton, Inde- pendence League.	ill of Anti-	of np-	So of	So-	ris ro-	ns.
Holbrook, Hyde Park, Medfield, Medway, Millis, Millis, Million, Needham, Norfolk, Norwood, Plainville, QUINCY, Randolph, Sharon, Stoughton, Walpole, Wetlesley, Westwood, Weymouth, Wrentham, Totals,					John T. Cahill Lawrence, An Merger,	Eben S. Draper of Hopedale, Repub- lican.	Walter J. Hoar Worcester, S cialist Labor.	Robert Lawrance of Clinton, So- cialist.	Jonathan S. Lewis of Stoneham. Pro- hibition.	George A. Schofield of Ipswich, Dem- ocratic Citizens' Nomination Pa- per, Democratic.
Hyde Park, Medfield, Medfield, Medfield, Medfield, Millins, Millins, Morfolk, Norfolk, Norwood, Plainville, Plainville, QUINCY, Randolph, Sharon, Stoughton, Walpole, Westwood, Weymouth, Wrentlam, Totals,				106 81	57 5	230 194	6 3	11 26	10 4	79 23
Medfield, Medfield, Medfield, Milton, Milton, Meedham, Morfolk, Morfolk, Morfolk, Morwood, Painville, Miltory, Randolph, Mandolph, Malpole, Wellesley, Westwood, Weymouth, Totals,  Mington,  Mington,	: :	:	:	529	13	787	16	60	33	234
Millis, Millis, Million,				28	3	138	$^{2}$	3	- 6	27 58
Hitton,				48	2	150	3	5	8	58
Veedham, Vorfolk, Vorfolk, Vorfolk, Vorwood, Valnville, Vulley, Randolph, Sharon, Valpole, Vellesley, Vestwood, Verntham, Totals, Vollad, Verntham, Vorentham, Vorentham, Vorentham, Vorentham, Vollad, Verntham, Vorentham,		•	•	38 157	-	75 520	-2	1 5	17	21 128
Norfolk, Norwood, Plainville, UINCY, Randolph, Sharon, Stoughton, Walpole, Westwood, Weymouth, Wrentham, Totals, Maington,	: :	•	:	114	$\frac{3}{7}$	280	. 6	16	9	43
Norwood, Plainville, QUINCY, Randolph, Sharon, Stoughton, Valpole, Vellesley, Vestwood, Veymouth, Vrenthan, Totals,		i.		22	i	38	3	1		10
DUNCY				354	18	414	11	22	7	162
Randolph, Sharon, Stoughton, Walpole, Wellesley, Westwood, Weymouth, Vrenthan, Totals,		•		30	50	117	- 0.7	1 00	$\frac{2}{18}$	551
Sharon,		•	:	1,067 233	56 13	$\frac{1,616}{216}$	$\frac{25}{8}$	90 13	4	581 122
Stoughton, Walpole, Wellesley, Westwood, Weymouth, Wrentham, Totals,	. :	:	:	67	2	209	4	6	6	47
Wellesley, Westwood, Weymouth, Wrentham, Totals,				284	12	466	12	35	. 9	193
Westwood, Weymouth, Wrentham, Totals,			•	148	-	208	6	19 9	$\frac{11}{2}$	91
Weymouth, Wrentham, Totals, Abington,		•	:	61	8	298 77	3 2	9 5	2	25
Totals, .  Abington, .		÷	· ·	337	18	759	20	63	19	249
Abington, .				26	-	124	2	2	3	11
Abington,				4,987	272	10,865	185	469	224	3,624
Abington, .				Count	y of P	lymout	th.			
				216	10	417	8	53	16	132
Bridgewater,		•	•	90 2,883	81	$\frac{329}{2,685}$	2 82	$\frac{7}{550}$	8 61	59 566
3rockton, . Carver,		•	:	11	2	40	2	350	4	4
Duxbury				9	ī	126	_	3	-	40
East Bridgewater,				47	1	151	1	18	2	34
Halifax, Hanover,			•	4 21	1	31 114	-	$\frac{-}{6}$	$\frac{1}{2}$	4 8
Hanson,				20		72		9	3	4
Hingbam, .			· ·	78	4	398	2 2	4	15	133
Iuli,				20	2	106	1	-	8	33
Kingston, .		•		$\frac{25}{7}$	4	195 25	1	3 -	1	37 8
Lakeville, . Marion,		•	:	11	1	63	_		3	21
Marshfield, .		:	:	13	_	118	_	$\frac{2}{2}$	3 7	10
Mattapoisett, .				7	. 2	97	_	1		14
Middleborough,			•	156	15	471	7	4	$\frac{23}{2}$	80 20
Norwell, Pembroke, .		•	:	6 15	2	90 70	1	$\frac{1}{2}$	20	9
Plymouth, .		:	:	418	19	641	19	25	2 16	123
Plympton, .				5	-	39	-	1	.2	4
Rochester, . Rockland, .		•	•	216	9	$\frac{41}{347}$	11	44	1	91
scituate,			:	39	4	145	- 11	44	7 6	33
Vareham,			·	59	2	97	2	9	10	47
Vest Bridgewater,		•		39		97	2	2	1	12
Vhitman, .		•	٠	270	8	387	10		28	129
Totals, .	• •	•	٠	4,686	173	7,392	154	808	233	1,658
					nty of					
BOSTON,			٠	23,555	998	27,910	661	860	$\frac{385}{36}$	26,046 656
CHELSEA, Revere,		•	•	$1,495 \\ 822$	51 12	1,813 765	50 23	$\frac{76}{36}$	36 15	245
Vinthrop,			•	265	6	868	12	7	11	159
Totals, .				-1717	0 1		12	( )	11	1.00

# County of Worcester.

					NT GOVE	RNOR.		
CITIES AND TOWNS.	E. Gerry Brown of Brockton, Inde- pendence League.	John T. Cahill of Lawrence, Anti- Merger.	Eben S. Draper of Hopedale, Repub- lican.	Walter J. Hoar of Worcester, So- cialist Labor.	Robert Lawrance of Clinton, So- cialist.	Jonathan S. Lewis of Stoneham, Pro- hibition.	George A. Schoffeld of Ipswich, Dem- ocratic Citizens' Nomination fa- per. Democratic.	All others.
Ashburnham, Athot, Athot, Athot, Athot, Auburn, Barre, Berlin, Blackstone, Bolton, Boylston, Brookfield, Charlton, C	2988 84 82 8 4 6 4 8 4 9 2 9 12 12 12 12 12 12 12 12 12 12 12 12 12	3 16 5 5 1 1 1 8 1 1 1 1 6 6 6 2 5 4 2 4 4 2 3 1 1 1 2 0 0 1 1 1 1 1 1 1 1 1 1 1 1 1 1	148 503 109 185 53 53 59 61 155 115 773 32 180 153 1,956 69 223 34 111 74 130 217 1,003 96 220 421 240 25 441 130 217 1,003 140 25 26 420 165 185 180 536 420 184 165 185 180 536 420 184 185 185 180 536 420 184 185 186 420 187 188 188 188 188 188 188 188 188 188	4 155 3 1 1 2 2 1 8 3 3 1 1 1 4 4 4 3 4 4 4 4 4 4 4 4 4 4 4	24 11 -6 	11 13	21 99 717 3 269 717 3 269 2 3 3 524 4 53 11 5 82 2 7 5 7 132 7 4 4 1 1 5 1 6 1 6 1 2 1 7 5 8 4 1 2 1 6 1 2 1 7 5 8 4 1 2 1 6 1 2 1 7 5 8 4 1 2 1 6 1 2 1 7 5 8 4 1 2 1 6 1 2 1 7 5 8 4 1 2 1 1 6 1 2 1 7 5 8 4 1 2 1 1 6 1 2 1 1 1 6 1 2 1 1 1 1	

## Aggregate of Votes.

				FOR LIEUTENANT GOVERNOR.										
COUNTIES.				E. Gerry Brown of Brockton, Inde- pendence League.	John T. Cahill of Lawrence, Anti- Merger.	Eben S. Draper of Hopedale, Repub- lican.	Walter J Hoar of Worcester, So- cialist Labor.	Robert Lawrance of Clinton, So- cialist.	Jonathan S. Lewis of Stoneham, Pro- hibition.	George A. Schofield of Ipswich, Dem- ocratic Citizens' Nomination Pa- per. Democratic.	All others			
BARNSTABLE,				327	105	2,630	26	42	74	113	-			
BERKSHIRE, .				769	134	6,628	217	231	173	3,718	-			
Bristol, .				5,901	339	13,757	406	367	419	5,212	-			
Dukes,				24	6	413	4	3	16	45	-			
Essex, · ·				9,662	1,781	22,486	506	1,332	665	10,162	-			
FRANKLIN, .				544	72	3,123	67	122	108	797	-			
HAMPDEN, .				2,747	507	10,799	363	812	234	5,576	-			
Hampshire, .				892	106	3,937	<b>S</b> 5	147	144	1,198	1			
MIDDLESEX, .				19,349	843	37,891	633	828	975	14,516	6			
NANTUCKET, .				15	11	312	8	3	8	82	-			
Norfolk, .				4,987	272	10,865	185	469	224	3,624				
PLYMOUTH, .				4,686	173	7,392	154	808	233	1,658	1			
Suffolk, .				26,137	1,067	31,356	746	979	447	27,106	-			
Worcester, .				8,010	377	22,030	736	837	559	8,662	. 1			
TOTALS, .				84,050	5,793	173,619	4,136	6,980	4,279	82,769	9			

## County of Barnstable.

							FOR SE	CRETARY.			
CITIES A	CITIES AND TOWNS.					Odilon Z. E. Charest of Holyoke, Dem- ocratic Citizens'.* Democratic.	John Hall, Jr., of Chicopee, Socialist.	William M. Olin of Boston, Republi- can.	Arthur E. Reimer of Boston, Social- ist Labor.	Dennis J. Ring of Lowell, Inde- pendence League.	All others.
Barnstable, Bourne, Brewster, Chatham, Dennis, Eastham, Falmouth, Harwich, Mashpee, Orleans, Provincetown, Sandwich, Truro, Wellifeet, Varnouth,					13 16 6 8 2 3 12 8 8 - 1 3 9 1 1 2	95 20 5 17 16 2 46 26 - 14 25 40 5 11 24	9 4 -1 6 2 8 8 1 -4 25 1 2 2 6	558 181 77 170 242 61 328 179 50 98 230 130 65 89 202	2 - 2 3 - 2 3 - 2 2 - 2 1 2 - 2 2	45 11 1 4 13 4 12 11 12 13 9 9	
Totals, .					86	346	77	2,660	19	136	-

#### County of Berkshire.

								1	1		1
Adams,					22	298	105	667	65	39	-
Alford,					1	25	1	16	-	_	-
Becket,					2	9	2	62	_	2	-
Cheshire, .					5	84	3	111	_	1	-
Clarksburg, .					ĭ	10	2	66	_	î	_
Dalton,				· ·	15	116	16	262	5	ΙÎ	_
Egremont, .			•	Ċ	ĩ	43	_	85	-		_
Florida,	Ċ			Ċ		4	_	34	1	-	_
Great Barrington	٠.	Ĭ.	· ·	÷	22	334	23	480	15	35	-
Hancock,		·	·	·	8	12		39	_ :	_	_
Hinsdale, .			•	:		61	5	87	1	5	_
Lanesborough,	•	•	•		ĭ	99	-	62	_	ĭ	_
Lee,	•	·	•	:	13	216	5	246	7	13	-
Lenox,	•		•	•	3	127	14	144	3	Î	i _
Monterey, .	Ċ		:	:	_	8		43	-	l .:	-
Mount Washingt	on		·	·	_	2	1 -	ii	_	i -	_
New Ashford,				·	_	3	_	13	_	i –	-
New Marlborong						26	I	54	1	_	_
NORTH ADAMS,	٠٠,	•	•	•	39	597	73	1,344	35	149	_
Otis,	·	:	•	·	-	5		42	_		_
Peru,	•		:	Ċ	3	16	1	26	_	_	-
PITTSTIELD,				÷	32	1,244	54	1,974	40	145	1 -
Richmond, .					· "-	9		28	-		-
Sandistield, .	•		•	:	9	17	_	43	_	1	-
Savov			•	•	l ĩ	s	_	39	i -	â	-
Savoy, Sheffield, .	:	:		·	1 4	86	4	151	_	ĭ	-
Stockbridge, .	•			:	l Ĝ	79	5	169	_	7	-
Tyringham, .	•	·		•	- š	16		38	1	_	-
		:		:		16	1	18		1	_
West Stockbridg			÷	:	2	59	3	92	2	$\hat{2}$	-
Williamstown,	,	:	•	:	$\tilde{9}$	109	6	261	4	8	-
Windsor, .				:	Ιί	ΙΪΪ	3	52		2	-
	•	•	•	•							
Totals, .					206	3,662	326	6,759	180	441	-
,						,					(

<sup>\*</sup> Nomination Paper.

## County of Bristol.

			For SE	CRETARY.		
CITIES AND TOWNS.	Solon W. Bingham of Newton, Pro- hibition.	Odilon Z.E. Charest of Holyoke, Dem- ocratic Citizens',* Democratic.	John Hall, Jr., of Chicopee, Socialist.	William M. Olin of Boston, Republi- can.	Arthur E. Reimer of Boston, Social- ist Labor.	Dennis J. Ring of Lowell. Inde- pendence League.
Acushnet, Attleborough, Berkley, Dartmouth, Dighton, Saston, Sairhaven, Sairhaven, Sarctown, Annsfield, Sew Bedford, Sorton, Raynham, Rehoboth, Seekonk, Somerset, Swansea, LAUNTON, Westport,	4 48 2 9 2 7 16 183 3 19 164 12 4 4 4 4 4 1 1 1 1 1 1 1 1 1 1 1 1 1	7 178 2 11 7 130 50 2,817 13 38 1,034 126 7 2 2 7 35 12 3583	2 30 6 12 4 265 5 253 8 1 2 4 4 69 1	75 1,106 20 146 92 262 270 5,045 106 3,977 539 69 69 58 50 138 118 2,219	1 10 - 1 - 1 - 3 3 3 158 158 16 - 2 - 1 399 - 1	3 152 2 11 7 68 29 935 62 1,120 173 2 2 3 5 4 9 396 7
Totals,	553	5,073	667	14,843	371	3,652
Chilmark,	ounty o	of Dukes	County.	2:2	_	_
Edgartown, lay Hend, losnold, losk Bluffs, lisbury, Vest Tisbury,	2 - - 4 4 4	8 - - 9 9 9 7	- - - 4	115 $27$ $10$ $86$ $111$ $41$	- - 1 4 2	- - 5 1
Totals,	19	40	4	412	7	6
	Cour	nty of Es	sex.			
Amesbury, Andover, Andover, Beverly, Boxford, Danvers, Essex, Georgetown, JLOUCESTER, Groveland, Hamilton, Havernill, Ipswich, LAWRENCE, LYNN, Lynnfield, Manchester, Marblehead, Merrimae, Merthuen, Middleton, Nahant,	13 17 43 1 16 5 5 5 5 5 5 7 9 4 16 79 199 3 11 12 5 10 24 24	180 135 172 8 128 19 60 226 33 19 539 107 2,617 1,579 9 45 282 37 70 10	70 17 69 1 14 44 7 13 89 88 3 513 205 314 3 46 20 40 1	649 622 1,366 635 144 193 1,794 163 2,300 387 2,968 5,077 99 241 783 186 613 71 117	10 2 11 11 12 29 6 1 25 58 93 2 1 188 - 13	101 71 183 -4 222 16 451 451 16 10 382 38 1,155 1,505 9 34 185 78 8 8

<sup>\*</sup> Nomination Paper.

						Essex -	Concluded	l			_
								CRETARY.			
CITIES AN	CITIES AND TOWNS.					Odilon Z. E. Charest of Holyoke, Dem- ocratic Citizens:* Democratic.	John Hall, Jr., of Chicopee, Socialist.	William M. Olin of Boston, Republi- can.	Arthur E. Reimer of Boston, Social- ist Labor.	Dennis J. Ring of Lowell. Inde- pendence League.	
Newbury, NEWBURYPORT North Andover Peabody, Rockport, Rowley; SALEM, Salisbury, Saugus, Swumpscott, Fopsfield, Wenhain, West Newbury,					2 18 6 26 26 2 47 13 23 9 8 1	6 293 76 470 46 35 772 23 56 53 6 14	5 777 111 377 366 5 1244 9 33 177 2 2 16	132 1,062 326 869 332 182 2,862 106 541 534 98 102	17 66 24 18 2 92 1 9 6 -	6 321 66 228 85 4 536 16 105 63 6 6	
Totals, .					808	8,195	1,857	25,917	483	5,800	-
					Count	y of Fra	nklin.				
Ashfield, Burardston, Burardston, Burakland, Charlemont, Colrain, Conway, Deerfield, Erving, Gill, Greenfield, Hawley, Heath, Leyden, Monroe, Montague, New Salem, New Salem, New Salem, Shelburne, Shelburne, Shelburne, Shutesbury, Sunderland, Warwick, Wendell, Whately,					3 3 3 1 3 5 5 9 6 6 1 1 6 6 6 3 1 9 1 1 6 6 - 2 1 1 4 4 1 1 20	8 12 35 10 10 10 22 30 19 6 221 - 9 5 8 8 - 186 26 51 3 24 1 1 9 9 3 9 9 20 729	2 44 2 2 3 3 3 11 12 2 48	86 89 104 124 103 108 160 86 69 741 30 31 31 17 351 107 584 32 22 22 22 23 48	11 22 29 99 1 16 16 17 17 1 1 1 1 2 2 1 1 1 1 2 2 1 1 1 1 1	1	The second section of the second section of the second section of the second section of the second section sec
		•			1-1/	120		5,-10		.,,,	
					Count	y of Ham	pden.		1		_
Agawam, Blandford, Brinnfield, Thester, BHICOPEE, East Longmeac Granville, Hampden, Holland,	: : : ! ! !				2 - 1 3 24 3 1 1	63 9 6 27 588 14 16 8	6 1 3 431 2 1 -	178 43 52 103 760 78 50 38 16	2 2 21 - 1	25 1 1 1 77 7 3	

<sup>\*</sup> Nomination Paper.

County of Hampden - Concluded

		Co	unty of	Hampden	— Conclud	led.			
		-			For SE	CRETARY,			
CITIES AN	D TOWN	s.	Solon W. Bingham of Newton, Pro- hibition.	Odilon Z. E. Charest of Holyoke, Dem- ocratic Citizens.* Democratic.	John Hall, Jr., of Chicopee, Socialist.	William M. Olin of Boston, Republi- can.	Arthur E. Reimer of Boston, Social- ist Labor.	Dennis J. Ring of Lowell, Inde- pendence League.	111 041.000
HOLYOKE, Longmendow, Lundlow, Monson, Monson, Palmer, Russell, Southwick, SPRINGFIELD, Folland, Wates, West Springfield Westfield, Wilbraham,			53 2 1 7 7 2 2 120 15 32 2 2 278	2,619 19 43 78 4 135 15 19 2,160 1 22 161 635 7 6,650	174 2 7 11 18 2 475 - 3 35 59 - 1,237	1,702 92 130 291 221 348 42 66 5,147 9 39 411 1,156 76	88 5	236 2 10 42 42 114 5 - 621 120 68 4	
			1 -10	0,500		10,000		1,00	-
			County	of Hamp	shire.				
Amberst, Belchertown, Chesterfield, Commington, Casthampton, Casthampton, Cinfield, Granly, Gr			7 1 6 16 4 4 2 4 4 	61 16 9 12 200 4 2 11 4 18 33 34 33 34 33 34 33 34 33 34 33 34 35 36 37 37 38 38 39 49 49 49 49 49 49 49 49 49 4	2 3 3 2 166	368 145 56 777 460 105 36 65 29 105 77 99 30 1,191 24 40 19 319 73 423 30 134 423 30 134 423 30 423 423 423 423 423 423 424 444 445 446 446 446 446 446 446 446 44	10 - 1 - 20 - 10 - 7 - 1 - 1 - 1 - 1 - 1 - 1 - 1 - 1 - 1	10 5 1 41 3 3 1 1 1 2 2 2 215 1 1 1 2 2 2 15 3 1 1 1 1 1 1 1 1 1 1 1 1 1 1 1 1 1	
			County	y of Midd	lesex.				
Acton,			3 8 1 3 5 2 4 6 - 1 126	47 154 11 58 63 14 75 65 10 7 2,965	1 8 3 6 6 6 7 7 2 163	197 798 61 495 173 93 383 274 28 55 5,103	3 3 3 5 2 1 1 22	10 82 20 55 9 32 47 1 3 1,437	

<sup>\*</sup> Nomination Paper.

County of Middlesex - Concluded.

				For SE	CRETARY.			
CITIES AND TOWNS.		Solon W. Bingham of Newton, Pro- hibition.	Odilon Z.E. Charest of Holyoke, Dem- ocratic Citizens." Democratic.	John Hall, Jr., of Chicopee, Socialist.	William M. Olin of Boston, Republi- can.	Arthur E. Reimer of Boston, Social- ist Labor.	Dennis J. Ring of Lowell, Inde- pendence League.	
Carlisle,	.	$\frac{2}{4}$	12 92	10	38 339	- 4	1 55	1
Joneord,	:	4	132	3	458	3	26	
Oracut,		2	93	-	196	14	45	
Dunstable,	.		12	-	30	30	1	
VERETT,	•	48 32	$\frac{205}{431}$	64 38	$\frac{1,691}{1,182}$	26 19	550 209	
ramingham,		5 5	26	- 58 - 8	1,182	1	16	
olliston,	.	8	78	14	259	8	38	
opkinton,		9	156	6	219	. 8	53	
ndson,	•	11 8	153 91	20 7	502 486	11	244 30	
exington, incoln,	:	3	26	i	89		30	
ittleton,		4	27	2	92	-	6	
OWELL,		130	2,789	120	4,375	116	1,670	
ARLBOROUGH,		78 52	5 <u>22</u> 465	145 34	2,833 1,235	51 68	724 550	
avnard,		10	153	13	363	6	144	
EDFORD,	.	35	260	77	1,594	16	326	
ELROSE,	.	43	143	24 79	1,594	28 14	196	
atick,	:	19 86	503 748	99	898 3,346	21	314 293	
orth Reading,	.	1	1 I	1	81		2	
epperell,		.5	56	5 7	187	1	53	
eading,		15 3	75 15	2	727 106	4 2	60	
irley,	: 1	ì	14	4	95	ī	32	
MERVILLE,		97	837	156	5,226	63	909	i
oneham,	•	42 3	140	11	727 83	11	190	
ow,	•	9	10 12	3	84	7	1	
ewksbury,	: 1	2 5	tis	5	120	I	11	
ownsend,	•	12	11	2	151	-	20	
yng-borough,	:	1 31	249	1 1	54 991	- 8	313	
ALTHAM,		81	708	47 47	2,480	15	583	
atertown,		25	446	36	921	10	255	
fayland,		3	51	6	189	3	94 26	-
'estford,	.	8	43 20	6 I	183 207	2 -	14	
'ilmington,		4	10	1	104	-	5	
dinchester,		13	130	12	648	6	80	
COBURN,	-	30	456	19	935	20	327	-
Totals,	•	1,090	13,903	1,340	43,623	707	10,182	1
			of Nant	T			1	
antucket,	•	14	73	7	303	4	7	
		Coun	ty of Nor	folk.				
von, ellingham,		3 3	77 14	16 2	140 75	2.	35 17	
raintree,		12	92	33	518	5	93	
rookline,	•	23	578	60	2,269	12	155	
anfon,		4	159	9	313	4 2	65 36	
ohasset,	•	$\frac{4}{16}$	83 156	36	272 648	6	137	
over,		3	5	1	47	-	7	
'oxborough,		10	4.4	4	232	2	49	

<sup>\*</sup> Nomination Paper.

County of Norfolk - Concluded.

			For Se	CCRETARY.		
CITIES AND TOWNS.	Solon W. Bingham of Newton, Pro- hibition.	Odilon Z.E. Charest of Holyoke, Den- ocratic Citizens.* Democratic.	John Hall, Jr., of Chicopee, Socialist.	William M. Olin of Boston, Republi- can.	Arthur E. Reimer of Boston, Social- ist Labor.	Dennis J. Ring of Lowell, Inde- pendence League.
Franklin, Iolbrook, Iolbrook, Iyde Park, dedfield, dedway, dillis, dilton, keedham, korfolk, korwood, Painville, DUNCY, kandolph, charon, ktonghton, Valpole, Vellesley, Vestwood, Veymouth,	. 9 . 31 . 20 . 10 . 11 . 9 . 11 . 9 . 22 . 32 . 32 . 66 . 128 . 55 . 125	82 30 218 21 62 21 118 35 6 194 11 587 158 35 197 77 58 197 21	12 36 84 83 3 2 11 20 3 37 7 47 47 25 125 79	316 209 1,001 160 171 80 583 324 51 496 131 1,997 249 528 285 343 85 857	6 - 20 5 2 1 4 5 5 6 6 19 4 4 5 5 4 2 2 - 11	54 38 253 71 216 77 59 144 175 8 537 421 300 166 76 38 8 188
Vrentham,	. 256	3,368	698	135	132	2,503
	Count	y of Plyn	nouth.			
Abington, Bridgewater, Brockton.  Brockton. Brockton. Brockton. Brockton. Brockton. Bridgewater, Balifax, Banover, Balifax, Banover, Balifax, Banover, Balifax, Banover, Balifax, Banover, Balifax, Balifax, Banover, Balifax, Balif	17. 55 85 3 2 - 1 6 6 5 5 10 8 8 2 2 3 1 2 2 20 2 2 1 8 6 6 10 3 3 20	130 51 993 8 28 36 2 7 4 110 28 31 4 11 5 10 12 2 2 10 6 122 2 106 6 125 106 106 107 107 107 108 108 109 109 109 109 109 109 109 109	81 5 791 2 23 7 12 6 3 4 4 3 3 3 3 44 1 11 11 6 86	472 370 3,539 42 135 161 34 122 78 454 110 210 31 84 117 101 517 98 85 698 395 1158 1158 1158 1100 460	4 3 60 1 - 1 - 1 1 - - 1 1 - - 1 1 - - 1 1 -	92 43 1,007 5 4 427 -9 8 8 35 8 11 15 246 246 116 36 36 23 33 132
Totals,	. 252	2,017	1,172	8,765	107	2,026
		ity of Suf	<del></del>	1	1	1
BOSTON,	. 572 . 60 . 27 . 21	26,916 603 234 120	1,575 152 67 19	33,931 2,279 1,094 1,030	827 40 16 10	11,073 722 389 96
Totals,	. 680	27,873	1,813	38,334	893	12,280

<sup>\*</sup> Nomination Paper.

## County of Worcester.

					For Secretary.										
CITIES AN	CITIES AND TOWNS.			Solon W. Bingham of Newton, Pro- hibition.	Odilon Z.B. Charest of Holyoke, Dem- ocratic Citizens'.* Democratic.	John Hall, Jr., of Chicopee, Social- ist.	William M. Olin of Boston, Republi- can.	Arthur E. Reimer of Boston, Social- ist Labor.	Dennis J. Ring of Lowell, Inde- pendence League.						
shburnham,				5 17	27 98	3 35	154 553	18	13 129						
uburn, .		. :	-:	ì	63	1	121	-	22						
arre,				5	19	_	192	- 1	11	i					
erlin,				1	2	1	90	- 1	5						
lackstone,				14	304	11	283	8	97	ì					
olton, oylston, .		•	•	4	4	_	62 60	- 1	2 2						
rookfield, .		. :		3	51	4	163	3	36						
iarlton,		. :		3	26	2	119	-	25						
inton,				16	502	114	870	11	306						
nna,				1	96	10	37 213	5	1						
ouglas, . ndley,	•		•	7	96 98	10 21	155	4	18 77						
TCHBURG,	: :	. :	:	38	729	292	2,121	57	452						
ardner, .				24	167	10	884	12	156						
rafton,				14	63	12	359	5	67						
ardwick, . arvard, .		•	•	1_	35 14	3	147 75	4	57						
olden			•	6	28	1 -	233	3	$\frac{2}{7}$						
opedale, .				3	20	8	397	-	11						
ubbardston,				6	.7	2	82	-	10						
anca-ter,			•	$\frac{1}{6}$	18 160	2 6	136 237	2 3	6 42						
eicester, . cominster, .	•		•	19	241	75	1,093	$\frac{2}{2}$ 12	234						
unenburg, .		. :		_	9	4	98		-						
endon,				- 6	11	3	81	_	7						
ilford, . illbury, .			•	18 8	398 145	29	730 260	29 9	259 57						
ew Braintree,				î	9	8	37	.,	l "i						
orth Brookfiel	d, .			5	49	3	242	3	54						
orthborough,				. 1	25	3 3 7	182	1	17						
orthbridge,.	•			15 1	134	1 7	456 53	4	74						
akham, . xford,			•	$\frac{1}{2}$	7 46	14	185	2	24						
axton,				ĩ	3	- 14	42	-	-						
etersham, .				-	22	-	77	-	1						
hillipston, .					2	-	28 73	-	- 1						
rinceton, . oyalston, .	•		•	2 1	7	_	58	1	l						
utland, .				4	13	1	68	1	7						
rewsbury				3	26	2	200	1	11						
outhborough,				2	25	1	141	3 21	22 154						
outhbridge, . bencer,	•		•	$\frac{18}{23}$	490 206	33 18	556 447	21 19	154						
erling, .			•	23 3	9	9	149	- 13	4						
urbridge, .				3	-14	$\frac{5}{6}$	109	-	24						
itton, 🗎 🐪 .				.7	63	6	143	1	11						
empleton, .	•		•	20	53	3	233 236	2	31 5						
pton, xbridge, .	•		•	7 12	45 126	6 5	236 281	3	45						
arren, .	:	. :	:	9	68	16	213	8	87						
ebster, .				9	311	55	609	19	252						
'est Boylston,				3	11	-	70	-	10						
est Brookfield estborough,	ι, .		•	$\frac{2}{7}$	31 65	9 11	91· 421	2	15 73						
estnorongn, estminster,			• 1	5	65 11	3	144	1	1						
'inchendon,				10	101	4	443	5	49						
ORCESTER,				196	3,588	271	7,478	127	1,437						
										-					

<sup>\*</sup> Nomination Paper.

## Aggregates of Votes.

							For Se	CCRETARY,			
COUNTIES.  BARNSTABLE,					Solon W. Bingham of Newton. Pro- hibition.	Odilon Z.E. Charest of Holyoke. Dem- ocratic Citizens.* Democratic.	John Hall, Jr., of Chicopee, Socialist.	William M. Olin of Boston, Republi- can.	Arthur E. Reimer of Boston. Social- ist Labor.	Dennis J. Ring of Lowell, Inde- pendence League.	All others.
BARNSTABLE,					86	316	77	2,660	19	136	-
BERKSHIRE, .					206	3,662	326	6,759	180	441	-
Bristol, .					553	5,073	667	14,843	371	3,052	-
Dukes,					19	40	4	412	7	6	-
Essex,					808	8,195	1,857	25,917	483	5,800	1
FRANKLIN, .					120	729	164	3,290	41	315	I
HAMPDEN, .					278	6,650	1,237	10,858	217	1,338	_
Hampshire,					139	1,334	210	4,033	51	493	_
MIDDLESEX, .					1,090	13,903	1,340	43,623	707	10,182	2
NANTUCKET,					14	73	7	303	4	7	-
Norfolk, .					256	3,368	698	12,764	132	2,503	1
PLYMOUTH, .					252	2,017	1,172	8,765	107	2,026	1
SUFFOLK, .					680	27,873	1,813	38,334	893	12,280	-
Worcester,					604	8,926	1,132	23,470	398	4,673	3
TOTALS, .					5,105	82,189	10,704	196,031	3,610	43,252	

<sup>\*</sup> Nomination Paper.

#### County of Barnstable.

							For	TREASU	RER AND	Receiver G	ENERAL.		
CITIES AND TOWNS.						Albert Barnes of Fall River, So- cialist Labor.	Edward J. Cantwell of Fall River, Inde- pendence League.	Arthur B. Chapin of Holyoke, Re- publican.	William P. Connery of Lynn, Auti- Merger.	Daniel F. Dollerty of Westfield, Dem- ocratic Citizens'.* Democratic.	Charles C. Hitch- cock of Ware, So- cialist.	Edward Kendall of Cambridge, Pro- hibition.	All others.
						4	54	544	1	94	8	9	-
Bourne, .					•	9	12	156 74	-	20 6	1	12	1 -
Brewster, Phatham,	•			•	•	3	. 3	163	-	4	_	- 4	_
Dennis,		•	•	•	•	4	3	238		18	4	1	
dastham,	•	•	•	•		1	4	58	_	2	i	3	_
Calmouth,		•	•		·	7	17	319	3	43	2	8	
larwich,	:	:	Ċ		· ·	i	13	184	2	23	2 5	6	-
lashpee, .						1	-	48		2	1	_	١.
rleans, .						_	3	88	_	17	_	2	1 -
'rovincetow	n,					2	19	222	5	20	1	3	-
sandwich,	· .					5	6	123	1	36	18	- 5	-
Pruro, .						1	1	65	-	]	-	1	-
Vellfleet, .						-	3	88	1	10	_	3	-
Yarmouth,	•	٠		•	•	2	7	199	-	25	2	-	-
Totals,						40	146	2,599	13	321	43	72	-

## County of Berkshire.

Adams,				60	43	695	12	277	88	17
Altord,	Ċ	:		0.0	- 10	15	-	24	ĭ	i
Becket,				1	3	66	2	10	i l	2
Cheshire		Ċ		î	2	109	$\frac{7}{2}$	87	1	4
Clarksburg,				3	ĩ l	64	ī	10	- 1	i i
Dalton,	· ·	· ·	:	5	6	265	3	124	13	16
Egremont,			.			80	_	35		1
Florida,			.	~	-	36	1	2	_	_
Great Barrington,				9.0	23	487	6	309	33	21
Hancock,					-	41		12	- 1	8
Hinsdale.				4	4	85	9	63	3	4
Lanesborough, .			- :	î	i	63		22	i	
Lee,		:		9	14	249	2	223	i	9
Lenox,				5	15	140	4	133	9	7
Monterey,		- :		~ 1		44	- 1	7	_	
Mount Washington,				_	_	ii	_	2	_ !	_
New Ashford.		i.			_	ii	_	5	- 1	- 1
New Marlborough,		i.		1	_ !	56	-	30	-	2
NORTH ADAMS, .		Ċ		59	125	1,330	30	600	62	28
Otis,			. 1	_	_	40	1	6	- 1	- 1
Peru,				-	1	24	- 1	19	-	2
PITTSFIELD,				43	132	1,927	28	1,266	49	28
Richmond				_	-	27	-	9	-	ŀ
Sandisfield,				-	1	4.2	- 1	17	1	1
Savov				-	3	40	-	8	-	1
Sheffield,				1	1	117	-	93	i	4
Stockbridge,			.	2	6	171	3	77	2	10
Tyringham,				- 1	1	39	1	14	-	2
Washington,			.	-	1	18	1	7	-	-
West Stockbridge, .			.	1	4	88	21	44	1	1
Williamstown, .			.	3	12	265	5	105	5	10
Windsor,				1	-	51	-	11	3	-
Totals,				222	399	6,726	125	3,651	275	181

<sup>\*</sup> Nomination Paper,

#### County of Bristol.

				_							
			_			For	TREASU	RER AND	Receiver G	ENERAL.	
CITIES .	TOWI	NS.		Albert Barnes of Fall River, So- cialist Labor,	Edward J. Cantwell of Fall River, Inde- pendence League.	Arthur B. Chapin of Holyoke, Re- publican.	William P. Connery of Lynn, Anti- Merger.	Paniel F. Doherty of Westfield, Dem- ocratic Citizens." Democratic.	Charles C. Hitch-cock of Ware, So-cialist.	Edward Kendall of Cambridge, Pro- hibition.	
Acushnet,					3	4	74	3	4	1	4
Attleborough, . Berkley			•	:	28	149	$\frac{1,082}{68}$	10	187	28	39
Oartmouth,			:	·	1	9	143	4	ıï	3	6
dighton,						9	91	-	6	- '	27
Caston,					2	61	253	6	137	9	
`airhayen, .			•	•	4	25	263	6	40	3	17
`ALL RIVER, . `rectown, .				٠	311	1,591 3	4,706 104	83	2,462 13	131	141
lanstield,		:	•		3	58	312	4	59	1	18
EW BEDFORI	٠, .				212	1,188	3.895	54	1,024	178	131
orth Attlebor	ough.	, .			11	173	519	7	138	10	15
orton,				•	1	3	103		6	1	4
aynham, . ehoboth, .		•		:	1	$\frac{1}{5}$	71 51	2	4 2 .	2	4
eekonk,.					_		49	1	ē	-	1
omerset, .					2	5 7	130	2	34	1	2
wansea,		•			1	15	116		12	3 37	6
aunton, restport,		•	•	•	57 2	380 6	$\frac{2,140}{146}$	53	614 12	54	32 12
estport, .	•		•	•							
Totals,			٠		642	3,694	14,316	265	4,754	410	447
hilmark, Edgartown, Iny Head, Josnold, Josh Bluffs, Jisbury, Vest Tisbury,		:			1 - 2 3 -	1 - - 5 2	21 113 22 10 80 107 43	1	8 - - 9 10 8	3	1 3 4 3
Totals,						s	396	5	35	3	15
					Cou	nty of	Essex				
					1					1	
					12	86	637	16	160	67	14
ndover,		:	:		12 7	86 62	637 588	16 13	157	16	15
ndover,				:	12 7 15	86	637 588 1,310	16 13 23	157 178	16 58	
ndover, EVERLY, . oxford,			:	:	12 7 15	86 62 180 - 68	637 588	16 13	157 178 9 140	16 58 1	15 42
ndover,. EVERLY, oxford, anvers,. ssex.			:	:	15 11 3	86 62 180 - 68 24	637 588 1,310 59 613 138	16 13 23 1 21	157 $178$ $9$ $140$ $20$	16 58 1 40 7	15 42 2 11 1
ndover, EVERLY, oxford, anvers, ssex, eorgetown,					15 11 3 4	86 62 180 - 68 24 17	637 588 1,310 59 613 138 188	16 13 23 1 21 -	157 $178$ $9$ $140$ $20$ $60$	16 58 1 40 7 14	15 42 2 11 1 4
ndover, EVERLY, oxford, eanvers, ssex, eorgetown, LOUCESTER,				:	15 11 3 4 53	86 62 180 - 68 24 17 428	637 588 1,310 59 613 138 188 1,736	16 13 23 1 21 - 1 29	157 $178$ $9$ $140$ $20$ $60$ $250$	16 58 1 40 7 14 68	15 42 2 11 1 4 68
ndover, EVERLY, oxford, anvers, ssex eorgetown, LOUCESTER, roveland,					15 11 3 4	86 62 180 - 68 24 17	637 588 1,310 59 613 138 188	16 13 23 1 21 -	157 $178$ $9$ $140$ $20$ $60$	16 58 1 40 7 14	15 42 2 11 1 4 68 5
ndover, EVERLY, oxford, anvers, ssex, eorgetown, LOUCESTER, roveland, amilton,					15 11 3 4 53 4	86 62 180 - 68 24 17 428	637 588 1,310 59 613 138 1,736 131 158 2,248	16 13 23 1 21 - 1 29 1	157 178 9 140 20 60 250 36 23 594	16 58 1 40 7 14 68 8 2 496	15 42 2 11 1 4 68 5
ndover, EVERLY, OXford, anvers, ssex, eorgetown, LOUCESTER, roveland, amilton, AVERHILL, sswich,					15 11 3 4 53 4 4 4 36 5	86 62 180 	637 588 1,310 59 613 138 188 1,736 131 158 2,248 379	16 13 23 1 21 21 - 1 29 1 2 51 4	157 178 9 140 20 60 250 36 23 594 104	16 58 1 40 7 14 68 8 2 496 6	15 42 2 11 1 4 68 5
ndover, EVERLY, ONTORD, anivers, sanivers, eorgetown, LOUCESTER, roveland, amilton, LAVERHILL, OSWich, AWRENCE,					15 11 3 4 53 4 4 4 36 5 58	86 62 180 	637 588 1,310 613 138 188 1,736 131 158 2,248 379 2,883	16 13 23 1 21 - 1 29 1 29 51 4 151	157 178 9 140 20 60 250 36 23 594 104 2,723	16 58 1 40 7 14 68 8 2 496 6 185	15 42 2 11 1 4 68 5
ndover, EVERLY, ioxford, banvers, ssex, ieorgetown, LOUCESTER, roveland, tamitton, AVERHILL, pswich, AWENCE, YNN,					15 11 3 4 53 4 4 36 5 5 88 96	86 62 189 	637 588 1,310 613 138 1,736 131 158 2,248 379 2,883 4,644	16 13 23 1 21 - 1 29 1 29 51 2 51 4 151 1,367	157 178 9 140 20 60 250 36 23 594 104 2,728 1,331	16 58 1 40 7 14 68 8 2 496 185 227	15 42 2 11 1 4 68 5
ndover, EEVERLY, SONTORD, SONTORD, SONTORD, SONTORD, SONTORD, SONTORD, SONTORD, SONTORD, AWRENCE, YNN, Cynnileld,					15 11 3 4 53 4 4 4 36 5 88 96 2	86 62 180 	637 588 1,310 613 138 148 1,736 131 158 2,248 27,843 4,644	16 13 23 1 21 21 29 1 29 51 4 151 1,367	157 178 9 140 20 60 250 36 23 594 104 2,723	16 58 1 40 7 14 68 8 2 496 6 185	15 42 2 11 1 4 68 5 2 87 21 67 185
ndover, beverLY, boxford, anvers, ssex, beorgetown, LOUCESTER, broveland, lamilton, LAVERHILL, pswich, LAWRENCE, LYNN, ynnfield, lauchester,					15 11 3 4 53 4 4 36 5 5 88 96	86 62 180 - 68 24 17 428 17 6 339 41 1,090 12 30	637 588 1,310 613 138 1,736 131 158 2,248 379 2,883 4,644	16 13 23 1 21 - 1 29 1 29 51 2 51 4 151 1,367	157 178 9 140 20 60 250 36 23 594 104 2,723 1,331	16 58 1 40 7 14 68 8 2 496 185 227 4 5 38	15 42 11 11 4 68 5 2 2 87 21 67 185 2 12 29
ndover, beverlay, contord, canvers, ssex, corgetown, Louicester, croveland, lamilton, Lavernilla, pswich, Awrence, YNN, ynnfield, lauchester, larblehead, lerrimae, certimae,					15 11 3 4 53 4 4 36 5 88 96 2 1 23 1	\$6 62 180 - 68 244 17 428 17 6 6 339 41 1,090 11 2 30 173	637 588 1,310 59 613 138 188 1,736 131 158 2,248 2,248 2,349 2,883 4,644 749 180	16 13 23 1 21 21 29 1 29 1 20 5 1 151 1,367 5 5 7	157 178 9 140 20 60 250 36 23 594 104 2,723 1,331 7 46 235 246 247 247 248 249 249 249 249 249 249 249 249 249 249	16 58 1 40 7 14 68 8 2 496 185 227 4 5 38 19	15 42 2 11 1 4 68 5 2 87 21 67 67 185 2 12 12
ndover, Beverly, boxford, banvers, ssex, beorgetown, LOUCESTER, broveland, damilton, favernitll, pswich, LAWRENCE, LYNN, Lynnfield, lauchester, farblehead, derrinace, dethuen,					15 11 3 4 53 4 4 36 5 88 96 2 1 23 1 24	86 62 180 - 68 244 17 428 17 6 6 339 41 1,090 12 30 173 7 85	687 588 1,310 59 613 138 188 1,736 1736 2,248 2,248 2,248 4,644 98 236 749 180 509	16 13 23 1 21 21 29 1 29 51 4 151 1,367 5 57	157 178 9 140 20 60 250 36 23 594 104 2,723 1,331 7 46 235 246 247 247 248 249 249 249 249 249 249 249 249 249 249	16 58 1 40 7 440 68 8 2 496 6 6 185 227 4 5 38 19 229	15 42 11 11 4 68 5 2 2 87 21 67 185 2 12 29
amesbury, andover, beverly, boxford, banvers, ssex, beorgetown, tloucester, iroveland, tamilton, favernill, pswich, awrence, awrence, awrence, tron, tauchester, tarblehead, terrimae, terrimae, tethuen, tiddleton, sahant,					15 11 3 4 53 4 4 36 5 88 96 2 1 23 1	\$6 62 180 - 68 244 17 428 17 6 6 339 41 1,090 11 2 30 173	637 588 1,310 59 613 138 188 1,736 131 158 2,248 2,248 2,349 2,883 4,644 749 180	16 13 23 1 21 21 29 1 29 1 20 5 1 151 1,367 5 5 7	157 178 9 140 20 60 250 36 23 594 104 2,723 1,331 7 46 235	16 58 1 40 7 14 68 8 2 496 185 227 4 5 38 19	15 42 2 11 1 4 68 5 2 87 21 67 67 185 2 12 12

<sup>\*</sup> Nomination Paper.

County of Essex-Concluded.

	-	-				-					-		_
						I	For	TREASU	RER AND	RECEIVER G	ENERAL.		
CITIES	WHURYPORT,					Albert Barnes of Fall River, So- cialist Labor.	Edward J. Cantwell of Fall River, Inde- pendence League.	Arthur B. Chapin of Holyoke, Re- publican.	William P. Connery of Lynn, Anti- Merger.	Daniel F. Doherty of Westfield. Dem- ocratic Citizens.* Democratic.	Charles C. Hitch- cock of Ware, So- cialist.	Edward Kendall of Cambridge, Pro- hibition.	A 11 a +11 com
Vorth Andove Peabody, Roekport, Rowley, SALEM,	г, г,					24 11 34 20 1 84	$\begin{array}{c} 6 \\ 273 \\ 63 \\ 165 \\ 91 \\ 5 \\ 438 \end{array}$	126 1,065 316 834 312 177 2,752	43 8 66 1 2 149	9 293 85 524 50 38 804	5 61 5 27 26 3 117	1 19 7 19 26 2 47 13	
alisbury, augus, wampscott, 'opstield, Venham, Vest Newbur	· · · · · · · · · · · · · · · · · · ·		:	:		1 13 1 1 1 	21 94 68 6 3 7	102 526 504 96 109 160	1 24 40 2 1	19 47 46 5 11 34	8 30 11 1 2 16	13 22 12 4 1 3	-
Totals,						581	4,918	24,831	2,107	8,188	1,605	774	
	•					Coun	ty of F	rankl	in.				
shfield, .						1	1	84	_	7	1	2	
ernardston, buckland, harlemont, olrain,				:	:	2	1 8 3 1	89 113 121 104	1 2 2 1	10 32 5 10	1 1 2	2 2 2 1 2 7 5	
lonway, Deerfield, Erving,	:	:	:	:	:	1 2 1 1	8 7 6 4	101 155 85 68	1 1 6	20 35 12 7	3 2 12 1	7 5 -	
till, . Freentield, Iawley, . Icath, .	:	:	:	:	:	11 - -	54 - -	746 31 29	12	223 - 9	46	27 3 - 2 1	
Leverett, . Leyden, . Jonroe, . Jontague,	:	:		:	•	1 - 21	1 - - 92	30 30 17 371	- - 9	5 8 - 170	51	9	
Kew Salem, Korthfield, Prange, : Rowe, :	:	:	:	•	:	- 10 1	97	36 108 573 37	- 2 2 - 2	2 20 52 2	1 26	4 3 20 2 5	
helburne, hutesbury, underland,	:	:	:		:	=	11 - 2	181 22 72 22	1	19 1 7 2		3	
Varwick, Vendell, . Vhately, .	:	:	:	:	:	1 1 1	-	25 47	- 8	10 13	1 - 2	1 3 -	
Totals,			٠			59	298	3,297	50	681	150	104	-
						Coun	ty of I	Iampd	en.				
Agawam,						_	23	180	4	64	3	4	1.
Handford, Brimfield, Thester,		:	:	:	:	- 1 2	- - 1	42 50 99	I 1	1 <u>1</u>	4 8	-	
'HICOPEE, East Longme	: ado	: w,	:	:	:	$\frac{38}{1}$	63	955 80 46	19	584 13 19	236 2	17 2 2 -	Ì.
Franville, Tampden, Holland, -	:	:	:	:	:	1 2 -	3	35 16	1 1	19 9 1	-	-	

<sup>\*</sup> Nomination Paper.

County of Hampden - Concluded.

							For	TREASU	KER AND	RECEIVER G	ENERAL.	
CITIES	AN	ЬΤ	'OWN	s.		Albert Barnes of Fall River, So- cialist Labor.	Edward J. Cantwell of Fall River, Inde- pendence League.	Arthur B. Chapin of Holyoke, Re- publican.	William P. Connery of Lynn, Anti- Merger.	Daniel F. Dollerty of Westfield, Dem- ocratic Citizens.* Democratic.	Charles C, Hitch-cock of Ware, So-cialist.	Edward Kendall of Cambridge, Pro- hibition.
IOLYOKE,						80 I	206 I	2,995 91	30	$^{1,483}_{22}$	114	49
zongmeadow. zudlow, →		•	•	•	:	5	6	139	3	38	1 5	1
Ionson,	:	:	÷			2	51	290	1	72	10	7
lontgomery,						_	-	24	-	5	-	-
'almer,						8	101	364	6	129	21	10
Inssell.		٠				-	4	40	1	18	1	1
outhwick,	•	٠	•		•	95	453	$\frac{61}{5,272}$	1 132	23	2, 0	93
PRINGFIELD folland, .	,	•	•	•		95	499	5,272	152	$\frac{2,228}{2}$	386	- 15
Vales,		:	:	:		3	$\overline{2}$	40	_	$2\tilde{0}$	4	_
Vest Springfi	eld,					10	100	435	19	166	20	9
Vestfield,	•					27	26	937	26	971	37	16
Vilbraham,	•	•	•	•	•		2	75		8		3
Totals,			٠	٠	٠	275	1,049	12,275	246	5,922	853	221
mherst, . Selchertown, hesterfield, ummington,	:	:	:	· :	:	2 3 -	y of H:	371 140 55 78	ire.	55 18 8 11	2 1 - 1	14 3 2
asthampton,			•	:		10	35	500	3	172	15	11
ntield, .						1	2	104	i	2	2	3
oshen,						-	1	38	-	Ī	_	1
ranby, .						_	ī	70 28	1	9	1	2
reenwich, ladley,	•	•	•	:	:		4	102		15	2	
latfield,					Ċ	1	1	72	1	31	1	1
luntington,						4	12	101	-	35	1	-
Iiddlefield,							1	29	-	5		-
ORTHAMPTO elham, →	N,				•	39	191	1,229 25	23	$\frac{512}{3}$	71	33 3
lainfield,	:	:	•	:		_	-	39	_	2	_	
rescott, .						7	-	20	-	3	_	-
outh Hadley.	•						14	456	6	43	6	11
outhampton,	٠		٠	٠	•	9	101	76 393	14	13 153	171	6
Vare, Vesthampton	•	•	•		:	ű	101	29	14	3	111	9 7
Villiamsburg			·			2	33	132	4	86	3	14
Vorthington,						-	-	55	1	4	-	1
Totals,						79	412	4,142	59	1,187	. 277	127
						Count	y of M	Iiddles	ex.		1	1
						1	11	190	1	44	-	4
		•			٠	4	79	767 57	3	$\frac{164}{12}$	4 9	18
rlington,	:	:	•					189	3	56	2 5	6
rlington, shby,		:	:	:	:	5	16					
rlington, shloy, shland, ver,		:	:		:	5 2	16 53	164	3	71	3	5
rlington, shby, shland, yer, edford,	:	:	:	:	:	5 2	53 10	164 95	3	71 14	3	5
rlington, shlby, shland, yer, edford, elmont,		:	:		:	5 2 - 1	53 10 37	164 95 375	3 - 3	71 14 80	$\frac{3}{7}$	5 2 6
eton, rlington, shly, shland, yer, edford, eimont, saylorough.				:	:	5 2 - 1 5	53 10 37 24	164 95 375 266	3 - 3 4	71 14 80 84	$\frac{3}{7}$	5
rlington, shlby, shland, yer, edford, elmont,				:	:	5 2 - 1	53 10 37	164 95 375	3 - 3	71 14 80	3	5 · 2 · 6 · 5

<sup>\*</sup> Nomination Paper.

County of Middlesex - Concluded.

						For	TREASU	RER AND	RECEIVER 6	ENERAL.		
CITIES	ANI	O TOWY	NS.		Albert Barnes of Fall River, So- cialist Labor.	Edward J. Cantwell of Fall River, Independence League.	Arthur B. Chapin of Holyoke, Re- publican.	William P. Connery of Lynn, Anti- Merger.	Daniel F. Doherty of Westfield, Dem- ocratic Citizens.* Democratic.	Charles C. Hitch- cock of Ware, So- cialist.	Edward Kendall of Cambridge, Pro- hibition.	All othors
Carlisle, . Chelmsford,				:	2 6	$\frac{1}{39}$	36 328	- 2	$\frac{14}{111}$	9	2 9	1
Concord,	:		· ·	:	5	30	436	6	134	3		-
Pracut, .					6	42	195	i	98	3	7 7	-
Dunstable,					-	-	31		12	_	_	-
VERETT,					41	556	1,622	25	213	59	42	-
ramingham,				•	22	179	1,166	IS	475	25	34	-
roton,					4	12	146		30	9	5	-
folliston,	•			•	5	33	252	4	.91	13	8	-
lopkinton. Indson, •			•	•	10 14	$\frac{34}{218}$	$\frac{211}{485}$	3 12	170 181	7 16	8 12	-
exington,					5	32	488	1-	96	3	1 2	1 -
incoln,	:	: :	:	:	-	ĩ	90	1	25	i	3 3	
ittleton,					_	6	95	i	$\frac{56}{26}$	i	)	
OWELL,.					106	1,066	4,477	87	3,254	94	83	-
ALDEN,.					64	667	2,778	4.5	555	123	83 73	-
ARLBOROUG	iΗ,				25	548	1,229	29	451	21	29	-
aynard,			•	•	10	132	341	16	167	10	91	-
EDFORD, ELROSE,	•			•	25 15	324 214	1,603 1,531	13	$\frac{261}{179}$	35 21	33 31	-
atick, .	•		•	•	31	214	870	11 34	500	59	18	-
EWTON,			:		25	269	3,312	28	812	80	54	
orth Readin	œ.		·		ī	200	80		12	I	-	-
epperell,					1	40	182	3	66	10	6	-
eading, .					6	59	729	8	68	6	14	-
terborn,					2	2	104	_	16	1	4	-
nirley,						34	95		12	3	-	-
MERVILLE,	. •		-	•	50	880	5,168	58	893	126	100	-
oneham, low,	•			•	13	181	687 87	17	150 9	13	47	-
udbury,				•	_	2	86	_	15	1		-
ewksbury,		: :	•	:	I	5	115	1	27	3	2 5	-
ownsend,					2	16	153	î	12	ĭ	8	-
yngsboroug	h,				1	3	55	-	9	_	_	
Zakefield,					18	281	957	24	276	36	22	-
ALTHAM,					35	513	2,400	35	776	42	31	-
atertown,					15	217	914	19	473	30	26	-
Jayland,	•		•	•	8	85 20	186	1	53	3	4	-
restford, reston,				٠	I	6	185 203	_	54 22	5	rí	-
Tihnington,			•		-	7	104	1		1	4	
inchester,			÷	:	ā	só	635	5	137	6	10	-
OBURN,				·	25	267	883	ÏE	501	42	2.2	1
Totals,					716	8,937	42,811	663	15,094	1,083	1,197	3
					Count	y of N	antucl	ket.				
antucket,					7	6	294	9	69	2	11	_
Nantucket,			•		7 Coun	_	294 Norfol		69	2	11	
Avon, .					2	42	136	ı	76	14	1	-
ellingham,					1	18	.75	-	13	3	3	
												.
				•				17				1.
							313	3			1 4	-
onasset,.							259	19				
			•		0			19				
	:			•	3			1				-
Beflingham, Braintree, Brookjine, Canton, Cohas-et, Dedham, Dover, Foxborough,				:	1 7 10 1 1 1 6 - 3	18 84 146 48 35 131 7 50	75 522 2,293 313 259 626 41 232	9 17 2 3 13 1	13 85 602 173 88 184 7 39	33 15 3 3 32 1 3		3 4 23 4 3 10 4 10

<sup>\*</sup> Nomination Paper.

County of Norfolk - Concluded.

					For	TREASU	RER AND	RECEIVER G	ENERAL.	
CITIES AND	том	'NS.		Albert Barnes of Fall River, So- cialist Labor.	Edward J. Cantwell of Fall River, Inde- pendence League.	Arthur B. Chapin of Holyoke, Re- publican.	William P. Connery of Lynn, Anti- Merger.	Daniel F. Poherty of Westfield, Dem- ocratic Citizens.* Democratic.	Charles C. Hitch- cock of Ware, So- cialist.	Edward Kendall of Cambridge, Pro- hibition.
ranklin, lolbrook, :		:	:	4 2	46 35	312 201	4 5	89 30	10 33	9
yde Park,				19	240	988	10	254	84	27
edfield,				3	12	153	4	19	2	3
edway,				4	23	167	2	54	1	11
illis,		•	•	7	23	86		20	3	11
ilton,		•	•	8	81 61	570 324	9 5	$^{117}_{28}$	18	11 9
eedham, . orfolk,		•	:	° -	15	46	2	11		
orwood, .			:	4	168	478	22	211	$\frac{2}{25}$	10
lainville, .	. :			2	10	133	1	6	1	1
UINCY,				28	482	1,962	40	616	101	30
andolph, .				5	91	221	28	164	32	4
naron,		٠	•	8 16	27 143	235 515	1 6	$\frac{38}{230}$	7 40	6 9
alpole, .		•	:	16	79	253	2	78	21	11
ellesley,				3	29	340	3	68	10	7
estwood, .				1	- 6	84	- I	18	6	.=
eymouth, .			•	18	170	827 131	25 2	237	66 1	27 5
rentham, .		•	•	1	14	191		9		
Totals, .				168	2,316	12,523	215	3,564	572	242
				Count	y of P	lymou	th.			
bington, .				10	88	456	5	150	69	17
ridgewater, . ROCKTON, .		•	:	93	34 959	360 3,468	$\frac{2}{67}$	$\frac{63}{1,121}$	757	$\frac{4}{125}$
arver,	: :	:	:		5	39	i	5	'''i	4
uxbury, .				_	4	128	3	26	3	i - I
ast Bridgewater,				-	25	160	3	36	18	2
alifax,			٠	1 1	l l	34	2	-	- s	1
anover, anson,			•	2	6 7	$\frac{124}{76}$	_	6 5	13	5 4
ingham, .		:	:	2	38	447	1	$11\frac{3}{2}$	7	11
ull,				2	10	101		31	1	7
ingston,				1 2 2 2 2 2 2 2 2 2 2 2 2 2 2 2 2 2 2 2	9	206	1	35	1	7
akeville, .		٠	٠	-	6	30 80	_	3 13	- 2	2
arion, arshtield, .		•	:	_	3 7	120	4	3	2	9
attapoisett, .	: :	:	÷	-	4	99		10	1	.5
iddleborough,				8	83	502	7	76	9	26
orwell,				-	1	94	1	15	1	1
embroke, .		•	•	1 31	7 229	84	13	$\begin{array}{c} 6 \\ 121 \end{array}$	$\frac{2}{38}$	3 16
lymouth, . lympton, .	: :	•		- 31	229	677 42	15	121	2	2
ochester, .	. :	:	·	_	1	43		1	1	1
ockland,				8	113	374	7 3	106	59	6
citnate,		•	٠	4	19	154		35	2	5
/areham, .		•	:	2	42 23	111	2	$\begin{array}{c} 41 \\ 12 \end{array}$	8 5	8
lest Bridgewater	. :	:	:	9	118	436	10	168	87	23
est Bridgewater, hitman, .				180	1,844	8,546	133	2,201	1,103	292
est Bridgewater, hitman, Totals,		•	·		1					
hitman, .		•			nty of	Suffoll	k.			
Totals, .		•		Cour	10,205	32,049	1,197	28,691	1,245	428
Totals, .  GOSTON, HELSEA, .	: :	:	:	Cour 832 58	10,205 600	32,049 2,150	1,197 92	712	118	40
Vest Bridgewater, Vhitman,  Totals,  OSTON,  HELSEA,  Evere,  Vinthrop,		:		Cour	10,205	32,049	1,197		1,245 118 57 11	

<sup>\*</sup> Nomination Paper.

## County of Worcester.

	TOWN	is.		S of	well nde-	e E.	ary.	ty s.*-	÷.¢	ll of Pro-
shbumbata,				Albert Barnes Fall River, cialist Labor.	Edward J. Cantwell of Fall River, Inde- pendence League.	Arthur B. Chapin of Holyoke, Re- publican.	William P. Connery of Lynn, Anti- Merger.	Daniel F. Doherty of Westfield, Dem- ocratic Citizens.* Democratic.	Charles C. Hitch- cock of Ware, So- cialist.	Edward Kendall Cambridge, Pr hibition.
				3 12	14 123	$\frac{147}{532}$	2 10	23 94	30	4 19
uburn	:	:		1 <u>-</u> 1	24	117	2	65	-	1
arre,				2	13	192	-	21	-	1
erlin,				2 2	6	88	2	1	-	_ 1
lackstone,				10	78	277	12	334	4	11
olton,			٠	-	2	60	1	3	-	4
ylston, ·		•		1 2	2 34	$\frac{62}{162}$	1	3 50	-6	2
rookfield,		•	•	2	20	118	_	52 27	4	3
inton, inton,		•	•	20	276	862	15	515	102	15
inton, intl,		•	•		1	34	-	2	1	i
ouglas,				3	19	214	2	98	4	6
idley,			٠	. 3	75	160	25	$\frac{82}{747}$	15	1
тенвика, 🕡 🧸			•	58	430	$^{2,089}_{859}$	43 13	$\frac{747}{156}$	281 10	48 32
rdner,	•	•	:	11	163 65	839 347	3	68	8	16
afton, irdwick,			:	1	47	141	2	40	13	-
rvard,				_	2	75	-	14	1	_
olden, · · ·				-	10	219	-	28	2	1!
opedale,				2	10	390	1	19	8	4
abbardston, · · ·		•	•	2 3	10 6	77 134	-	12 19	2 2	3
incaster, · ·	•		:	3	40	225	3	162	6	2
eicester,		:	Ċ	24	234	1,050	14	243	71	24
menburg,		·		_	-	101	-	8	2	
endon,				1	10	78		11	3	.4
ilford,		•	•	31	183	704 252	24	470 147	24	15
illbury, ew Brainfree,		•	:	11	48	36	-	9	5 -	_
ew Brainfree, orth Brookfield,			:	1	64	236	4	43	2 3	5
orthborough,				2	15	179	2	23	3	1
orthbridge,			٠	6	64	445	2 1 5	144	6	21
akham,				3	2.4	52	į	6	1	1 3
xford,		•	•		24	181 41		45 3	8	1
axton,		•	:	_	_	75	_	22	1 -	-
etersham,		:	:	i -	-	28	- 1	-2		-
rinceton,				-	1	28 75	1	_	-	1
oyalston, .				-	1	53	-	. 8	1	4
utland,			٠	_	12	72 193	_	14 25	4	4 3
rewsbury,		•	:	1	12	193	1	29	4	1
outhborough, outhbridge,		:	:	21	2 <u>2</u> 155	554	12	491	21	9
encer.			·	15	144	441	8	207	16	16
encer, erling,				-	4	148	-	10	2	4
urbridge, .				1	23	112	2 3	38 67	4	8
itton,		•	:	2 4	14 25	135 226	3	60	4	23
empleton, . pton,		:		-	9	231	3	44	5	6
xbridge,		÷	·	- 6	33	280	3 3	133	2	10
arren,				2 17	77	218	3	65	21	6
'ebster,				17	231	609	12	314	55	11
est Boylston,		•	٠	- 2	8 15	69 92	3 1	10 31	$\frac{1}{8}$	5
est Brookfield,		•	•	10	64	412	1	76	3	16
čestborough, čestminster,		•	:		-	143	3	19	2	8
inchendon, .		:	:	5	48	440	5	96	4	- 6
FORCESTER,				156	1,366	7,365	100	3,749	236	153
Totals,				466	4,373	23,049	354	9,237	1,013	563

<sup>\*</sup> Nomination Paper.

## Aggregate of Votes

					I i	For	R TREASU	RER AND	RECEIVER (	GENERAL.		
/ ·					Albert Barnes of Fall River, So- cialist Labor.	Edward J. Cantwell of Fall River, Inde- pendence Leagne.	Arthur B. Chapin of Holyoke, Re- publican.	William P. Connery of Lynn, Anti- Merger.	Daniel F. Doherty of Westfield, Dem- ocratic Citizens.* Democratic.	Charles C. Hitch-cock of Ware, So-cialist.	Edward Kendall of Cambridge, Pro- hibition.	All others
BARNSTABLE,.					40	146	2,599	13	321	43	72	-
BERKSHIRE,					222	399	6,726	125	3,651	275	181	-
Bristol,					642	3,694	14,316	265	4,754	410	447	-
Dukes,					7	8	396	5	35	3	15	-
Essex,					58I	4,918	24,831	2,107	8,188	1,605	774	-
FRANKLIN, .					59	298	3,297	50	681	150	104	-
HAMPDEN, .					275	1,049	12,275	246	5,922	853	221	1
Hampshire, .					79	412	4,142	59	1,187	277	127	-
MIDDLESEX, .					716	8,937	42,811	663	15,094	1,083	1,197	3
NANTUCKET, .					7	6	294	9	69	2	11	-
Norfolk, .					168	2,316	12,523	215	3,564	572	242	-
Рьумонти, .					180	1,844	8,546	133	2,201	1,103	292	-
SUFFOLK, .					919	11,271	36,233	1,340	29,821	1,431	511	l
Worcester, .					466	4,373	23,049	354	9,237	1,013	563	3
TOTALS, .					4,361	39,671	192,038	5,584	84,725	8,820	4,757	8

<sup>\*</sup> Nomination Paper.

## County of Barnstable.

								AUD	TOR.			
CITIES AND TOWNS.					Joao Clandino of New Bedford, So- cialist Labor.	Joseph A. Conry of Boston, Demo- cratic Citizens'.* Democratic.	Thomas E. Finnerty of Clinton, Inde- pendence League.	George G. Hall of Boston, Socialist.	James F. Pease of Merrimac, Prohi- bition.	Henry E. Turner of Malden, Re- publican.	All others.	
Barnstable,					.	3	90	14	12	14	533	_
Bourne, ´						4	18	9	5	14	180	_
Brewster,						1	7	1	- 1	3	75	-
Chatham,						3	20	7	2	8	150	-
Dennis, .						1	17	3	5	7	229	_
Easthain,						-	2	4	1	4 .	59	-
Falmouth,						3	41	14	6	10	315	-
larwich,						1	23	12	7	9	175	_
Mashpee,							1	3	-	3	45	-
rleans.						-	15	2	1	2	87	-
rovincetor	vn,				. 1	4	23	16	3	3	218	-
Sandwich,						8	39	3	19	6	124	-
Fruro, .						1	5	1	-	3	63	-
Velltleet,						~	10	3	- [	3	87	-
Yarmouth,	•	٠	•			2	26	7	5	8	187	-
Totals,						26	337	129	66	97	2,527	_

#### County of Berkshire.

											_
Adams,					57	282	45	90	19	661	-
Alford,					-	26		1	2	14	-
Becket,					1	8	2	î i	5	64	-
Cheshire, .					2	82	3	$\tilde{3}$	5	105	-
larksburg, .					3	9	ä		9	62	_
Dalton,					3	122	$\tilde{6}$	16	22	257	_
Egremont, .						43		-	-5	80	-
Florida					_	3	_	_	<u>-</u> !	39	
Great Barring	ton.				12	326	23	17	20	487	١
lancock, .			·		12	12		11	-8	58	_
					1	64	5	4	5	81	_
Lanesborough						23	ï			61	
Lee,					5	214	19	4	1.1	239	
Lenox,					4	132	17	10		136	_
Monterey, .						8	1.	-	ï	41	_
dount Washin						a i	_	-		ii	_
New Ashford,					1	ā	_	- /		12	-
New Marlboro					î l	26	_	-	6	54	_
SORTH ADAM	S				46	592	155	68	40	1,264	١_
itis,			· ·			7		_	1	40	_
eru					_	18	~	_		26	_
TITSLIELD,					43	1,238	151	45	39	1,506	_
tichmond					-	1,2.,	4071		- 1	28	_
Sandisfield, .	i.				1.1	18	1	1	_	- îì	_
avov						9	3		1	40	_
dieffield, .					3	91		•)	10	136	-
tockbridge, .				1	3 -	73	6	5	4	168	_
'yringham, .					ĭ i	16		_ ·		39	_
Vashington, .			·			7				17	-
Vest Stockbri	dee.		Ċ		-	62	3	9	_ 1	89	_
Villiam-town,	,		•		4	98	13		14	253	_
Aindsor, .			•		1	12		•>		52	-
,		•	•	1							
Totals, .					190	3,635	459	276	226	6,541	

<sup>&</sup>lt;sup>6</sup> Nomination Papers.

# County of Bristol.

								Aud	itor.			
CITIES	tleborough,					Joao Clandino of New Bedford, So- cialist Labor.	Joseph A. Conry of Boston, Demo- cratic Citizens.* Democratic.	Thomas E. Finnerty of Clinton, Inde- pendence League.	George G. Hall of Boston, Socialist.	James F. Pease of Merrinac, Prohi- bition.	Henry E. Turner of Malden, Re- publican.	All others.
Acushnet, Attleboroug Berkley, Dartmouth, Dighton, Easton, Fath Rivel, Freetown, Mansfield, New Beder North Attlel Norton, Raynham, Rehoboth, Seekonk, Somerset, Swanssa, TAUNTON, Westport,	; ; ; ;					1 19 -3 -5 -5 -10 196 1 3 373 9 -1 -1 -2 -1 -46 1	4 186 3 10 6 135 45 2,755 34 987 125 6 5 2 9 38 11 600 12 4,985	4 139 2 11 5 56 19 917 3 64 1,126 174 2 3 3 4 4 1 1 9 9 9 9 9 9 17 4 2 3 4 4 4 1 9 9 9 9 9 9 9 9 9 9 9 9 9 9 9 9	2 31 31 3 1 1 100 3 3 158 5 1 1 5 1 5 1 5 1 1 5 1 1 1 1 1 1 1	4 56 5 8 2 6 6 14 172 3 21 172 172 172 172 172 172 173 1 1 1 1 1 1 1 1 1 1 1 1 1 1 1 1 1 1	76 1,052 67 140 93 256 264 4,885 105 306 3,741 522 97 64 48 128 121 2,102 140	
					C	ounty o	f Dukes	County.				
Chilmark, Edgartown, Gay Head, Gosnold, Oak Bluffs, Tisbury, West Tisbur Totals,	; ; y,		:			1 - - 2 5 1 - 9	8 8 9 8 6	- 1 - 4 2 - - 7	3	4 1 5 5 6 22	21 111 27 10 82 98 37 386	-
						Coun	ty of Ess	sex.				
Amesbury, Andover, Beverly, Boxford, Danvers, Essex. Georgetown GLOUCESTE Groveland, Hamilton, HaverrellL Ipswich, LAWRENCE, LYNN, Lynnfield, Marchester, Marthebead, Merrimae, Methuen, Middleton, Nahant,	к,					19 4 20 -7 1 2 50 4 2 29 15 77 77 1 1 2 29 15 2 29 15 77 1 2 2 2 1 2 2 2 1 1 2 2 1 1 1 2 1	168 156 186 19 145 20 58 258 258 21 571 77 2,717 1,800 10 42 284 33 71 8	94 71 159 - 63 19 16 308 344 35 1,077 1,347 11 27 153 6 6 76	70 188 57 1 1 44 8 15 8 6 603 6 6189 257 3 4 444 11 11	21 22 76 3 18 6 8 58 58 154 16 69 242 2 2 18 42 42 3 3	604 572 1,263 58 620 134 183 1,681 130 158 2,188 2,188 2,863 5,038 97 225 755 148 501 68	

<sup>\*</sup> Nomination Papers.

County of Essex - Concluded.

AUDITOR.

Newbury, New BI'R POB North Andove Peubody, Rock port,	AND	• То	)WZ	s.		oao Claudino of New Bedford, So- cialist Labor.	seph A. Conry of Boston, Demo- cratic Citizens." Democratic.	Thomas E. Finnerty of Clinton, Inde- pendence League.	George G. Hall of Boston, Socialist.	unes F. Pense of Merrimac, Prohi- bition.	Henry E. Turner of Malden, Re- publican.
NEWBURTPOR North Andove Peabody,						Joao Claudino New Bedford, cialist Labor.	Joseph of Bost cratic Pemoci	Thomas E of Clint penden	George G Boston,	James F. Pease Merrinac, Probition.	Henry E of Mal publica
North Andove Peabody,						.=	7	4	6	5	121
Peabody, .	tT,	•	•	•	•	17	304 82	287	68	38	1,012
Rockport.	г,	•	•	•	•	5 40	511	65 177	26	41	313 811
			•		•	14	47	82	35	24	315
Rowley,			÷		•		31	4	6	5.1	170
SALEM, .						79	827	478	120	49	2,703
Salisbury, .						2	19	16	8	17	91
Saugus,					. '	8   3	58	95	33	25	521
Swampscott, .							56	63	15	15	511
Fopsfield, .		•		•	•	-	6	6	2	3	.97
Wenham, West Newbur			•	•	•	_	10		2	$\frac{2}{10}$	105
west Newbur	ν,	•	•	•	•	-	32	4	19	10	151
Totals, .					•	524	8,701	5,209	1,717	1,087	24,788
						Cour	nty of Fra	nklin.			
Ashfield, .						-	7	-	-	2 3	81
Bernardston,						-	11	.=!	2 3 2		85
Buckland, .			•	•		1	36	17	3	1	93
Charlemont, .		•	•	•	•	ł	5 12	2	2		121 101
Colrain, Conway, .		•	•	•		3	22	6	4	10	97
Deerfield,				•	:	9	35	6	2		147
Erving,						2 4	13	4	10	8 2	83
Gill,						1	5	4	2 48	- 1	70
Greenfield, 🦂					.	10	236	60	48	33	690
Hawley, .						-	-	-	-	3	30
Heath,			•	•		-	9	=		2	29
Leverett, .			•	•		-	5 8	2	-	ī	30 29
Leyden, Monroe,		•	•		•	_			_	1	16
Montague, .			•	•		16	165	105	51	11	341
New Salem,							1	-	_	6	35
Northfield, .						1	21	2	3	8	103
Orange,						6	47	91	32	27	556
Rowe,						1	2	1	1	2	.36
shelburne, .						-	25	10	1	8	161
Shutesbury,			•	•		-	1	2	-	2	$\frac{21}{73}$
Sunderland, .		•	•	•	•	1	8		1	1	20
Warwick, Wendell,		•	•		:	i	10		1	3	24
Whately, .			:		· ·	i	20	-	3	-	44
Total-,						49	708	312	165	140	3,116
								11			_
						Count	y of Ham	pden.			
Agawam, .						3	61	23	6	4	1:73 41
Blandford, .				•	•	7	10	- 1	-	1 2	49
Brimfield, .			•		•	1	8 24	5	2 6	4	94
Chester,		•		•	•	10	566 566	104	276	34	821 77
CHITCHINE					•						· - 1
Ситсорбе, .							1.7				
Синсорк <mark>е, .</mark> East Longme:	idov	٧,		•	• 1	1	13 19	1	1	5 2	46
CHICOPEE, . East Longmer Granville, . Hampden, .	idov	v,	:			$\frac{1}{2}$	13 19 9		-	3 2 1	46 34 16

<sup>\*</sup> Nomination Papers.

## County of Hampden - Concluded.

			Aud	ITOR.		
CITIES AND TOWNS,	Joao Clandino of New Berlford, So- cialist Labor.	Joseph A. Coury of Boston, Demo- cratic Citizens." Democratic.	Thomas E. Finnerty of Clinton, Inde- pendence League.	George G. Hall of Boston, Socialist.	James F. Pease of Merrimac, Prohi- bition.	Henry E. Turner of Malden, Re- publican,
IOLA OKE, .ongmeadow, .udlow, .lonson, .Iontgomery, .almer, .tussell, .outhwick,	. 101 . t . 3 . 1	1,884 25 39 81 3 123 15 19	388 2 11 39 - 109 5	187 1 4 9 1 12 1	78 1 1 7 12 12 1	2,021 84 133 278 22 334 39 64
PRINGFIELD,  'olland,  Vales,  Vest Springfield,  Vestfield,  Vilbraham,	. 96 . 4 . 77 . 19	$2,169$ $\begin{array}{c} 2\\17\\177\\650\\7\end{array}$	639 	418 - 1 29 46 1	170 - - 14 28 3	$\begin{array}{c c} 4,931 \\ 9 \\ 40 \\ 410 \\ 1,108 \\ 71 \end{array}$
Totals,	. 288	5,922	1,324	1,001	370	10,895
	County	of Hamp	shire.			
ımherst,	. 1	58	11	1	18	349
elchertown,	· 1	18 9 12 185 2	$\begin{array}{c} 4 \\ 2 \\ 1 \\ 40 \\ 2 \end{array}$	2 - 1 15	4 2 5 19 5	137 49 72 459 101
Infield, oshen, oshen, tranby, treenwich, ladley,		5 9 6 16	1 2 - 2 1	1 - 1 1	$\frac{1}{5}$	35 64 28 98
Intfield,	. 1 . 2 33	32 32 3 501	14 1 213	1 2 75	1 2 1 51	$\begin{array}{c} 70 \\ 93 \\ 26 \\ 1,152 \end{array}$
Pelham,	: - - - 9	2 3 3 56	$\frac{1}{28}$	15	5 1 - 14	24 38 19 410
outhampton,	11 1	14 155 3 81 6	1 134 1 37	83 2	12 7 16 2	72 408 29 128 52
Totals,	. 71	1,208	496	200	179	3,913
	County	of Midd	lesex.			
Acton,	. 1	44	12		3	189
Arlington,	· 5 · - 3 · 5	165 11 57 64	75 2 16 53	2 8 3 - 5	3 17 2 4 6	758 53 188 161
Bedford,	3 3	14 82 81 9	10 32 27 1	- 8 5	5	93 365 268 28
Burlington,	. 86	6 3,073	1,327	$\frac{1}{156}$	118	50 4,879

<sup>\*</sup> Nomination Papers.

County of Middlesex - Concluded.

							AUD	ITOR.			
CITIES	ANI	тоw:	NS.		Joao Clandino of New Bedford, So- cialist Labor.	Joseph A. Conry of Boston, Demo- cratic Citizens.* Democratic.	Thomas E. Finnerty of Clinton, Inde- pendence League.	George G. Hall of Boston, Socialist.	James F. Pease of Merrimac, Prohi- bition.	Henry E. Turner of Malden, Re- publican.	All othons
Carlisle, . Chelmsford,					2	13	1	-	3	35	
Caeamsiora, Concord,	•				4	106 131	38 26	$\frac{10}{2}$	29 10	301 434	) =
Draeut, .	•				6	92	48	5	6	186	-
Dunstable,					2	ΪĪ		- '	-	29	1 _
EVERETT,					30	206	531	62	51	1,639	-
Framinghan	١,			- 1	19	456	192	31	47	1,114	1 -
droton,					1	29	14	9	5	141	-
Holliston,					6	86	34	16	6	248	
lopkinton, ludson,	•		•	•	8 10	169	46	4	. 9	207	-
ludson, lexington,	:				4	145 54	245 28	19	11	474 466	
incoln,			:		-	26	• •	1	17 2	400	1
ittleton,					2	26	$\frac{2}{7}$	i	3 (	87	1 -
OWELL,					79	3,171	1.126	102	145	4,401	-
IALDEN,	•		٠		53	526	617	136	119	2,894	1
LARLBOROU	GH,			•	21	433	584	30	41	1,205 331	; ī
daynard, debforb,			•		9 17	150	145 306	11 31	13 37	331	, 1
JELROSE,	•		•	:	29	$\frac{257}{172}$	189	90	52	$\frac{1,582}{1,489}$	-
šatick, .	:				14	522	282	7.5	22	846	
JEWTON,					20	797	269	87	22 75	3,221	-
Korth Readi:	ng,				-	10	2	22 72 87 1	2	81	-
epperelt,				•	$\frac{1}{7}$	27	51		6	181	
Reading,	•		•	•	7	73	50	10	19	706	-
herborn, hirley,			:	•	1	17 14	1 33	4	5	96 92	-
SOMERVILLE	. •		•		41	914	840	153	119	5,073	-
Honeliam,					14	143	161	14	50	689	! -
itow,					-	9	6	-	3	84	-
andbury,					7	14	1	1	2	85	-
l'ewksbury,			•	•	2	23	6	5	15	104	-
fownsend, fyngsboroug	rĥ		•		-	12 8	18	1	10	153 55	-
Vakefield,	, iii,		•		14	255	275	38	32	934	_
VALTHAM,					iĝ l	727	542	61	45	2,374	-
Vaterlown,					10	486	213	37	15	902	_
Vayland,					4	50	88	4	3	1.52	
Vestford,			٠	•	1 [	46	20	į.	8	179	-
Veston, Vilmingten,					1	20 10	5	1	8 4	201 102	-
Vinchester,	:			:	6	121	82	9	14	625	1
VOBURN,					24	505	289	19	25	892	2
Totals,					589	14,738	8,982	1,221	1,251	42,242	4
					County	of Nant	ucket.				
Suntucket,					12	76	9	-1	10	285	-
					Count	y of Nor	folk				
Avon, .						78	37	16	2	129	
3ellingham,					1	13	20	2	1.0	72	-
Braintree,					1	89	.87	32	11	514	-
Brookline,					9	649	123	20	24	$\frac{2,234}{313}$	-
'anton, .' obasset,	•		•		1	160 92	52 36	- 1	$\frac{6}{2}$	313 255	-
edham,	•			:	8	168	134	4 32	11	619	_
over, .			:		î	100	6	32	3	43	-
oxborough,				- :	2	44	49	4	14	219	

<sup>\*</sup> Nomination Papers.

County of Norfolk - Concluded.

						AUD	ITOR.			
CITIES	ANI	) TOW	NS.	Joao Claudino of New Bedford, So- cialist Labor.	Joseph A. Conry of Boston, Demo- cratic Citizens.* Democratic.	Thomas E. Finnerty of Clinton, Inde- pendence League.	George G. Hall of Boston, Socialist.	James F. Pease of Merrimac, Prohibition.	Henry E. Turner of Malden, Re- publican.	
Franklin, Holbrook,				. 3	87 31	44 32	$\frac{17}{32}$	10 5	304 199	
Hyde Park,	i.			14	247	244	85	33	971	
Medfield,				:	25 59	9 1	4	4	164	1
Medway, Millis, .			•	. 1	18	$\frac{19}{20}$	$\frac{1}{3}$	11	163 86	
dillon,				4	123	80	8	14	560	ĺ
Seedham,				. 6	40	57	18	n	311	
Sorfolk,	•			. 1	9	16	2	-	45	
Korwood, Plainville,	•		•	: 7	203	174	32 1	10	$\frac{458}{128}$	ì
QUINCY,	:	: :	·	. 25	615	476	111	25	1,942	
tandolph,				. 3	165	116	19	5	230	
Sharon, . Stoughton,			•	. 3	36 223	29 148	42	9 16	231 501	
Valpole,	:		:	. 5	77	66	27	10	243	
Vellesley,				. 1	77	29	13	9	331	
Vestwood,				. 1	19	8	3	.1	85	
Veymouth, Vrentham,	•			10	247 11	164 12	85 1	25 - 3	803 128	-
Totals,				130	3,616	2,296	627	280	12,281	¦-
				Count	y of Plyn	nouth.				
Abington, Bridgewater	. •			. 9	132 59	82 34	$\frac{64}{5}$	15 8	447	
BROCKTON,	,		·	1 98	1,082	985	768	96	356 3,363	i
arver, .				. 2	6	8	1	5	34	1
)uxbury, East Bridge	·			:   -	28 38	3 21		3	123	
Halifax,	water		:	1 1	96	-1	21	5 9	153 34	
Ianover,				: -	2 5	9	7	$\frac{2}{5}$	123	
lanson,					3		12	.9	75	
Iingham, Inll	•		•	: 1	106 30	33 11	6 3	15 6	443	
Kingston,	:	: :	:	2	36	17	3	5	99 198	
zakeville,				: 2	4	4		-	28 76	i
larion, . Iarshtield,			•	: -	12	4	- 2 3	4	.76	
lattapoisett		: :	:	. 1	12	8 3	1	4 6	116 94	
Iiddleborou	igh,			. 8	12	81	12	30	490	
Sorwell,					14	2 7	1	2	83	
embroke, Tymouth,	•		•	. 20	119	234	2 37	$\frac{3}{18}$	81 652	1
'lympton.		: :	:		2	3	i i	3	40	ł
Rochester,				·   -	2	1	_= {	3	40	ł
Rockland, cituate,	•		•	. 9	107 40	112 13	57 3	8 3	363	
Vareham,		: :	:	. 6	41	40	6	11	157 109	
Vest Bridge Vhitman,	wate	r, .	:	. 1	14 163	$\frac{21}{119}$	5 87	3 22	101 431	
Totals,				. 163	2,146	1,852	1,112	294	8,309	-
				Cou	nty of Sui	folk.				
BOSTON,			•	. 772		10,915	1,516	701	31,336	T
HELSEA,	•		•		28,678 747 317	642	143	49	2,118	
Revere, . Winthrop,	:	: :	:	. 18	317 166	350 87	65 15	22 25	1,009 981	İ
Totals,				. 845	29,908	11,994	1,739	797	35,444	- -

<sup>\*</sup> Nomination Papers.

# County of Worcester.

				Aud	ITOR.		
CITIES AND	TOWNS.	Joao Claudino of New Bedford, So- cialist Labor.	Joseph A. Conry of Boston, Demo- cratic Citizens'.* Democratic.	Thomas E. Finnerty of Clinton, Inde- pendence League.	George G. Hall of Boston, Socialist.	James F. Pease of Merrimac, Prohibition.	Henry E. Turner of Malden, Re- publican.
Ashburnham, Athot, Athot, Athot, Athot, Athot, Auburn, Barre, Berlin, Blackstone, Bolton, Boylston, Brookfield, Charlton, Char		1 3 10 2 5 16 - 2 6	22 163 633 1 1 1 2 1 3 4 4 6 6 7 4 2 1 1 1 1 2 1 3 4 5 6 8 3 6 1 2 1 1 1 1 1 2 1 1 1 1 1 2 1 1 1 1 1	17 117 117 25 11 166 22 35 19 435 1 20 72 455 160 665 2 10 10 10 10 243 566 45 15 66 41 15 162 2 2 35 163 164 165 166 166 166 166 166 166 166 166 166	1 31 - 1 2 9 9 - 1 1 5 5 100	4 20 3 5 6 2 4 4 3 5 1 1 5 17 17 18 2 1 2 6 5 5 5 2 17 17 1 4 4 16 5 2 15 4 4 1 1 1 1 2 2 4 3 5 6 4 11 31 4 4 4 9 26 4 3 17 33 4 1 2 6 8 5 5 2 17 17 1 1 1 1 1 1 1 1 1 1 1 1 1 1 1 1	144 516 169 169 169 169 169 169 169 169 169 1

<sup>\*</sup> Nomination Papers.

#### Aggregate of Votes.

						Aud	ITOR.			
COUNT	HE	š.		Joao Clandino of New Bedford, So- cialist Labor.	Joseph A. Conry of Boston, Demo- cratic Citizens." Democratic.	Thomas E. Finnerty of Clinton, Inde- pendence League.	George G. Hall of Boston, Socialist.	James F. Pease of Merrimac, Prohi- bition.	Henry E. Turner of Malden, Re- publican.	All others
BARNSTABLE,				26	337	129	66	97	2,527	-
BERKSHIRE, .				190	3,635	459	276	226	6,541	-
Bristol, .				670	4,985	2,942	459	556	14,261	-
DUKES COUNTY,				9	39	7	;;	22	386	-
Essex,				524	8,701	5,209	1,717	1,087	24,788	, 1
FRANKLIN, .				49	708	312	165	140	3,116	
HAMPDEN, .				288	5,922	1,324	1,001	370	10,895	-
Hampshire,				71	1,208	496	200	179	3,913	-
MIDDLESEX,				589	14,738	8,982	1,221	1,251	42,242	4
NANTUCKET,				12	76	9	4	10	285	-
Norfolk, .				130	3,616	2,296	627	280	12,281	_
PLYMOUTH, .				163	2,146	1,852	1,112	294	8,309	L
Suffolk, .				845	29,908	11,994	1,739	797	35,444	1
Worcester,				452	8,953	4,704	1,011	677	22,369	4
TOTALS, .				4,018	84.972	40,715	9,601	5,986	187,357	11

<sup>\*</sup> Nomination Papers.

Sandisheld, Savoy, Sheffield, Stockbridge, Tyringham, Washington,

Washington, . West Stockbridge

Williamstown,

Totals.

Windsor, .

## NUMBER OF VOTES RECEIVED BY EACH CANDIDATE FOR A STATE OFFICE AT THE ANNUAL STATE ELECTION, Nov. 5, 1907 — Continued.

#### County of Barnstable.

			For .	ATTORNEY-	GENERAL.			
CITIES AND TOWNS.	Allen Coffin of Nan- tucket, Prohibi- tion.	Pana Malone of Greenfield, Republican.	John McCarty of Abington, Socialist.	James E. McCon- nell of Boston, Democratic.	William N. Osgood of Lowell. Inde- pendence League.	Harvey H. Pratt of Scituate, Anti- Merger.	Gilbert G. Smith of Lawrence, Socialist Labor.	All others.
Barnstable, Bourne, Bourne, Brewster, Chathann, Dennis, Easthann, Falmouth, Harwich, Mashpee, Orleans, Provincetown, Sandwich, Truro, Weltfleet, Yarmouth,	34 21 3 13 15 21 11 1 1 5 12 2 4 2	505 173 75 147 225 55 303 170 46 86 216 121 62 84 194	9 3 3 2 6 6 1 5 4 4 1 21 - 3	101 21 5 21 19 2 41 24 - 14 23 34 4 10 26	54 13 2 8 3 4 13 16 3 4 20 9 1 5 8	2 1 1 1 6 4 4 2 5 1 1	1 1 4 1 3 1 1 1 1 1 1	
Totals,	143	2,462	58	345	163	25	15	-
A. J		County						-
Adams, Alford,	25 1	697 14	95 1	295 27	43	6	41	_
Becket,	2	66	1	îi	3	_		_
Cheshire	6	109	i	83		_	_	_
larksburg,	ï	62	i	5	2 2 5	1	1	Ξ
Dalton,	15	263	18	127	5	i	3	
Egremont,	1	80	2	42	! -	_	_ :	-
Florida,	_	37	_	.4	_	_	_	-
Freat Barrington,	25	477	19	334	21	2	8	-
Hancock,	. 8	38	1	15	-	-	-	-
linsdale,	. 5	86	4	63	4	2	1	-
Lauesborough,	. <u>-</u>	63	-	23		-	_ :	-
Lee,	. 15	245	6	200	11	1	7	-
enox,	. 8	132	11	138	1.4	1	6	-
Monterey,	-	42			_	_	-	-
Mount Washington,	-	11	_	2	-	-	-	
New Ashford,		12	- 1	.1-	-	-	ī	-
New Marlborough, North Adams,	. 3	56	1 70	27 658	1 120	18	49	_
otis,	40	1,289					4:1	
'eru,	3	40 25	1	6 16	1	1 1		_
TITTSFIELD,	38	1,925	56	1,284	132	13	45	_
Richmond,	î	1,323	1	1,=04	102	10	40	_
Sandisticht,		39	1 1	8 17	1	1		_
Savov	1	11		11	3	_		_

 $\frac{4}{2}$ 

ı

302

96

 $\frac{77}{16}$ 

6

67 97 11

3,796

3 2 6

-1

10

384

l l

1

53

l

6

170

 $\frac{1}{4}$ 

8.33

3 17 1

238

41

143

165

38

18

88

52

268

6,618

#### County of Bristol.

					For 2	ATTORNEY-	GENERAL.		
CITIES AND	TOWN	īs.	Allen Coffin of Nau- tucket, Prohibi- tion.	Dana Malone of Greenfield, Re- publican.	John McCarty of Abington, Social- ist.	James E. McCon- nell of Boston. Democratic.	William N. Osgood of Lowell, Inde- pendence League.	Harvey H. Pratt of Scituate, Anti- Merger.	Gilbert G. Smith of Lawrence. Socialist Labor.
Acushnet, Attleborough, Berkley, Dartmouth, Dighton,		• !	6 59 3 15 6	74 1,040 69 131 86	29 - 3 1	196 3 9 8	$16\frac{7}{1}$ $13$ $8$	- 9 - 1 2	24 - 1 -
Caston, . Cairhaven, CALL RIVER, Creetown,			9 22 251 5	245 254 4,749 101	13 7 249 1	138 45 2,925 6	55 30 874 2	16 4 53 2	2 5 155 1
Iansfield, EW BEDFOR orth Attlebor lorton,	ough,		21 338 16 4	297 3,549 485 99	$\begin{array}{c} 3 \\ 234 \\ 28 \\ 2 \end{array}$	$^{1,127}_{163}_{6}$	64 1,170 176 3	5 70 5 3	194 8
laynham, tehoboth, eekonk, omerset,			4 7 3 1 8	67 51 45 127	- 2 - 2	$\begin{array}{c} 4 \\ 3 \\ 8 \\ 37 \end{array}$	3 3 7 5	- 1 3	1 - - -
wansea, . 'AUNTON, Vestport, .	: :		11 96 20	114 2,089 127	101 3	10 627 10	12 378 5	$\begin{array}{c} & 1 \\ 20 \\ 1 \\ \hline \end{array}$	35 1
Totals,			901	13,799	682	5,373	2,983	198	429
				unty of	Dukes				
hilmark, . dgartown, ay Head, osnold, . ak Bluffs,			6 9 - - 9	21 110 24 10 80	-	9 7 - 9	- - - 6	1 1	- - - - 3
isbury, . Yest Tisbury,			8 5	103 37	4	8 7		3 -	1
Totals,		•	37	385	4	40	6	5	4
				Count	y of Ess	sex.			
mesbury, andover, .	: :	:	20 24	604 552	74 21	180 163	103 74	13 6	11 5 14
BEVERLY, Boxford, . Danvers, . Lssex, .		: 1	54 2 16 5 10	1,252 61 599 131 185	66 1 44 6 14	185 9 143 19 52	211 - 81 29 21	15 - 15 - 3	8 2 3
eorgetown, LOUCESTER, roveland, lamilton, LAVERHILL,			70 6 5	1,688 127 150 2,171	74 74 7 2 504	272 38 24 597	473 15 9 385	13 1 - 24	44 6 3 34
pswich, . ZAWRENCE, ZYNN, . Zynntield,			19 72 339 4	368 2,767 4,654 90	6 226 306 3	99 2,829 1,809	41 985 1,521 15	3 66 88 1	8 166 111 1
fanchester, Iarblehead, Ierrimae, Iethuen,		:	16 51 15 29	226 707 171 569	4 40 16 33	49 272 40 68	35 196 8 93	4 24 2 6	1 23 2 35
Middleton, Nahant,	: :	:	1 2	68	1 3	47	12 11	2 -	-

County of Essex - Concluded.

				ATTORNEY-	GENERAL.			
CITIES AND TOWNS.	Allen Coffin of Nan- tucket, Prohibi- tion.	Dana Malone of Greenfield, Re- publican.	John McCarty of Abington, Social- ist.	James E. McCon- nell of Boston. Democratic.	William N. Osgood of Lowell, Inde- pendence League.	Harvey H. Pratt of Scituate, Anti- Merger.	Gilbert G. Smith of Lawrence, Social- ist Labor.	All others.
Newbury, NewburyPort, North Ambover, Peabody, Rockport, Rowley, SaleM, Salisbury, Saugus, Swampscott, Topstield, Wenham, West Newbury,	9 26 25 72 72 16 48 17 7 3 12	122 1,012 307 802 308 168 2,654 85 491 498 93 99 147	5 68 8 62 32 3 151 5 33 155 1 1 2 17	8 326 94 578 50 36 887 21 64 56 6 10 31	6 296 63 190 94 5 501 29 112 77 8 3	1 15 1 9 3 1 42 2 5 4 1 4 1 4 2	16 11 24 19 2 76 2 8 3	
Totals,	1,162	24,037	1,853	9,079	5,711	370	638	-
		County	of Fran	ıklin.				
Ashfield, Bernardston, Buckland, Charlemont, Colrain, Conway, Deerfield, Erving, Gill, Greenfield, Hawley, Heath, Leverett, Leyden, Monroe, Montague, Northfield, Orange, Rowe, Shelburne, Shutesbury, Sunderland, Warwick, Wendell, Whately, Totals,	3 1 3 3 2 9 5 3 1 2 5 3 1 2 5 1 2 7 2 7 2 7 2 7 2 7 2 7 2 7 2 7 2 7 2	81 91 115 120 105 100 163 85 72 821 30 29 32 16 396 37 108 550 37 180 21 71 22 25 30 30 30 30 30 30 30 30 30 30	2 3 3 3 2 10 2 45 	9 10 32 8 13 26 6 16 8 194 173 173 22 22 25 7 3 10 18	1 	1 1 2 5 5 6 6 7 1 5 5 7 1 5 5 7 1 1 5 5 7 1 1 1 1 1 1	1	
		County	of Ham	pden.				
Agawam, . Blandford, . Brimfield, . Chester, . CHCOPEE, . East Longmeadow, . Granville, . Hampden, .	8 1 2 2 2 4 2 2 2 -	174 44 48 99 848 79 47 36	5 -2 8 256 1 -1	55 10 8 27 598 13 19 8	20 -1 2 80 7 -3 -	3 1 13 -	3 -1 -2 31 -2 -1 -	

## County of Hampden - Concluded.

		Coun	ty of Ha	ampden	Conclu	led.			
				For .	ATTORNEY-	GENERAL.			=
CITIES AND	TOWNS.	Allen Coffin of Nan- tucket, Prohibi- tion.	Dana Malone of Greenfield, Re- publican.	John McCarty of Abington, Social- ist.	James E. McCon- nell of Boston, Democratic.	William N. Osgood of Lowell, Inde- pendence League,	Harvey H. Pratt of Scituate, Anti- Merger.	Gilbert G. Smith of Lawrence, Socialist Labor.	All others.
HOLYOKE, Longmeadow, Ludlow, . Monson, . Montgomery, Palmer, . Russell, . Southwick, Springfield, Tolland, . Wales, West Springfie Westfield, Wilbraham,		72 4 2 10 1 1 9 2 2 140 - 20 30 2	2,070 84 139 276 22 339 32 66 5,044 9 39 396 1,138 71	206 1 4 10 - 13 1 - 414 - 1 31 60 - - - - - - - - - - - - -	1,960 25 40 95 4 152 16 18 2,285 2 21 188 639 9	331 1 7 36 - 99 6 - 540 - 5 106 68 4	31 1 3 1 1 5 1 1 60 60 - 5 29	98 1 4 	
			County o	of Hamr	ahira		-		_
			ounty (	) Hant	suite.		1	1	_
Amherst, . Belehertown, Chesterfield, Cummington, Easthampton, Enfield, . Goshen, . Granby, . Greenwich, Hadley, . Hantington, Middlefield, . NORTHAMPTON Pelham, . Plainfield, Prescott, . South Hadley, Southampton, Ware, . Worthampton, Williamsburg, Worthington,	· · · · · · · · · · · · · · · · · · ·	12 4 1 5 17 4 2 4 4 2 4 2 3 3 15 7 14 8 14	368 136 54 76 471 105 36 64 30 103 68 97 25 25 1,256 41 40 75 41 41 46 75 421 41 44 446 446 446 446 447 447 447 447 447	4 1 1 18 2 1 2 1 2 1 2 1 2 1 2 1 8 6 7 1 1 8 6 7 1 1 8 8 6 7 1 1 1 8 1 1 8 1 1 8 1 1 1 1 1 1 1 1 1	54 200 8 14 181 3 1 17 29 37 37 3 3 499 2 2 3 5 3 16 173 8 7 4 4 172 4 173 174 175 175 175 175 175 175 175 175 175 175	8 3 1 2 2 1 1 1 1 1 1 1 1 1 1 1 1 1 1 1 1	1 1 1 1 1 1 1 1 1 1 1 1 1 1 1 1 1 1 1 1	1 10 1 1 1 2 2 1 2 1 0 0 1 1 1 1 1 1 1 1	1
			County	of Midd	lesex.				
Acton, . Arlington, Ashland, . Ashland, . Ayer, . Bedford, . Belmont, . Billerica, . Boxborough, Burlington, CAMBRIDGE,		4 12 2 6 7 2 9 6 6 7 2 9	188 752 56 183 158 94 361 268 28 49 4,800		49 166 11 69 75 15 97 81 10 3,285	13 85 1 19 53 14 41 29 2 3 1,394	2 2 4 3 - 4 1 1 1 51	1 3 72	

County of Middlesex - Concluded.

					ATTORNEY-	GENERAL.			
CITIES AND TOWN	ts.	Allen Coffin of Nan- tucket, Prohibi- tion.	Dana Malone of Greenfield, Re- publican.	John McCarty of Abington, Social- ist.	James E. McCon- nell of Boston, Democratic.	William N. Osgood of Lowell, Inde- pendence League.	Harvey H. Pratt of Scituate, Anti- Merger.	Gilbert G. Smith of Lawrence, Socialist Labor.	All others
Carfisle, Chelmsford, Chelmsford, Concord, Dracut, Dracut, Dunstable, EVERETT, Framingham, Groton, Holliston, Holliston, Littleton,		2 12 6 4 1 54 34 8 15 6 17 111 2 5 134 109 13 51 166 59 5 5 5 6 6 10 2 32 32 6 6 8 10 5 19 25 5 5 5 5 5 5 5 5 6 6 10 2 32 32 6 6 8 8 10 5 5 19 2 5 5 5 5 5 5 5 5 5 5 5 5 5 5 5 5 5 5	35 280 2442 180 27 1,537 1,113 243 260 460 474 92 2,664 1,152 2,664 1,51	1455   6848 21 6857   246334 583 875 1 55   5857   2427   5168 9 4 7 7 1   75	15 115 115 115 115 115 115 115 115 115	1 59 28 47 1 638 186 185 377 32 247 32 25 1,541 566 126 372 265 279 4 49 49 88 88 88 88 88 88 88 88 88 88 88 88 88	1 1 2 1 1 2 2 1 1 2 2 2 1 1 2 2 2 1 1 2 2 2 1 1 2 2 2 1 1 2 2 2 1 1 2 2 2 1 1 2 2 2 1 1 2 2 2 1 1 2 2 2 1 1 2 2 2 2 1 1 2	1 3 2 5 5 7 30 15 5 7 7 1 1 1 1 1 1 1 1 1 1 1 1 1 1 1	
Totals,	•	1,323	41,171 County	1,419	15,744	10,250	440		1
Nantucket,		67	268	6	63	4	5	.1	
		_	Counts	of Nor	ofolk.				
Avou, Bellingham, Braintree, Brookline, Canton, Cohasset, Dedham, Dover, Foxborough,		4 3 13 41 3 1 1 34 6 10	128 72 493 2,204 305 260 580 40 214	20 2 37 41 4 3 37 37 35	80 11 87 626 176 88 199 5 45	34 20 92 168 47 37 149 7 58	5 -14 -28 -8 -9 -19 -1 -3	2 -6 14 3 -6 -2	

County of Norfolk - Concluded.

					For 2	ATTORNEY-	GENERAL.		
CITIES AND	TOW	NS.	Allen Coffin of Nan- tucket, Prohibi- tion.	Dana Malone of Greenfield, Re- publican.	John McCarty of Abington, Socialist.	James E. McCon- nell of Boston. Democratic.	William N. Osgood of Lowell, Inde- pendence League.	Harvey H. Pratt of Scituate Anti- Merger.	Gilbert G. Smith of Lawrence, Socialist Labor.
Tranklin, Iolbrook, Ivide Park, ledifield, dedway, Hillis, Hilton, Gorfolk, Gorwood, Painville, QUINCY, kandolph, sharon, stonghton, Valpole, Vestwood, Vestwood, Vestwood, Vestwood, Verentham,			13 6 44 2 12 12 15 17 4 49 49 48 8 16 11 8	303 196 915 144 162 82 40 463 126 1,816 221 227 483 234 328 82 776 127	22 31 89 3 4 4 12 17 3 36 1 120 41 11 55 39 16 7 89	90 34 263 24 56 20 130 31 9 222 10 642 174 36 86 828 86 74 20 238	51 36 281 14 24 23 85 18 65 168 6 561 93 30 150 76 29 8 180 150	2 6 20 - 2 3 6 8 8 - 12 1 1 56 19 6 6 23 - 4 - 3 1	3 1 18 1 1 1 3 5 5 1 8 8 1 23 2 4 4 8 9 9 4 2 2 9 9 1
Totals,			351	11,883	753	3,717	2,525	287	137
				County	of Plym	outh.			
Abington, bridgewater, BrockToN, Carver, Duxbury, Cast Bridgewat Ialifax, Ianover, I			23 106 136 5 5 15 10 12 6 4 4 1 4 5 8 37 6 25 2 12 16 10 12 2 17 18 18 18 18 18 18 18 18 18 18 18 18 18	417 339 3,142 38 122 142 32 119 72 445 95 200 471 108 90 471 40 40 41 40 349 137 105 91 7,895	99 10 964 22 3 20 9 11 8 8 5 1 1 1 1 1 38 8 103 1,389	121 1,088 5 7 36 36 31 20 104 31 20 14 5 13 80 14 1 1 1 1 22 33 33 34 12 171 2,132	79 35 966 6 4 29 1 9 9 35 11 11 14 4 4 7 6 89 1 1 89 262 3 1 109 19 43 20 118 1,889	43 15 185 5 8 11 2 3 2 8 6 6 7 2 1 1 5 4 4 1 1 3 3 3 6 6 7 1 1 1 1 1 1 1 1 1 1 1 1 1 1 1 1 1	3 3 4 4 4 4 4 4 4 4 4 4 4 4 4 4 4 4 4 4
				Count	y of Suf	folk.			
Boston, . CHELSEA, Revere, . Vinthrop,			689 69 27 31	30,930 2,085 960 966	1,853 156 58 14	30,215 775 322 143	10,791 665 404 117	616 43 20 10	565 44 36 15
Totals,			816	34,941	2,081	31,455	11,977	689	660

# County of Worcester.

	FOR ATTORNEY-GENERAL.								
CITIES AND TOWNS.	Allen Coffin of Nan- tucket, Prohibi- tion.	Dana Malone of Greenfield, Re- publican,	John McCarty of Abington, Socialist.	James E. McCon- nell of Boston, Democratic.	William N. Osgood of Lowell, Inde- pendence League.	Harvey H. Pratt of Scitnate, Anti- Merger.	Gilbert G. Smith of Lawrence, Socialist Labor,	All others	
A shburnham, Athol, Auburn, Auburn, Barre, Berlin, Berre, Berlin, Boltaekstone, Bolton, Boylston, Boylston, Boylston, Charlton, Colinton, Dana, Douglas, Dudley, FrrehBurg, Gardner, Grafton, Hardwick, Harvard, Holden, Hoblen, Hopedale, Hubbardston, Lancaster, Lecenter, Lecester, Lecester, Lunenburg, Mendon, Millbury, New Braintree, North Brookfield, Northborough, Northborough, Northborough, Northbridge, Oakham, Phillipston, Princeton, Royalston, Rutland, Shrewsbury, Southbridge, Spencer, Sterling, Sturbridge, Sutton, Templeton, Pipton, Uybridge, Warren, Webster, West Brookfield, Westbrough, West Brookfield, Westbrough, West Brookfield, Westbrough, West Brookfield, Westbrough, West Brookfield, West Brookfield, Westbroough, West Brookfield, Westbroough, West Brookfield, Westbroough, Westbrookfield, Westbroough, Westbrookfield, Westbrookfield, Westbrookfield, Westbrookfield, Westbrookfield, Westbrookfield, Westbrookfield, Westbrookfield, Westbrookfield, Westbrookfield, Westbrookfield, Westbrier, Winchendon, WorkCESTER,	6 15   3 2 1 1 4 4 4 2 0 1 1 0 2 0 5 2 7 2 2 1 1 1 4 4 4 5 2 7 7 5 2 1 1 1 1 1 8 6 2 0 2 7 7 3   2 6 5 7 7 2 4 3 4 9 2 2 5 3 3 9 3 3 4 1 2 2 8 0 2 7 7 2 2 1 1 2 1 2 1 2 1 2 1 2 1 2 1 2	147 134 109 186 202 157 159 150 117 135 154 1,922 154 1,922 164 138 170 182 1445 183 185 187 141 189 146 189 189 146 189 189 189 189 189 189 189 189 189 189	2 32 3 1 1 17 1 1 1 1 1 1 1 1 1 1 1 1 1 1 1	29 109 1633 1 4 9 5 5 4 4 2 1 9 11 6 13 7 2 4 5 1 1 1 1 1 1 1 1 1 1 1 1 1 1 1 1 1 1	16 119 24 10 177 4 22 238 2299 1 21 62 336 13 13 11 65 49 6 6 36 149 6 6 50 17 6 8 - 2 8 1 1 1 1 1 1 1 1 1 1 1 1 1 1 1 1 1 1	3 5 3 1 2 1 1 1 4 2 4 2 4 2 4 2 4 2 4 2 4 2 4 2 4 2	1 6 2 2 2 3 3 4 1 8 1 6 6 3 6 3 6 3 10 6 6 4 4 1 1 1 1 1 2 1 1 3 6 10 1 1 1 1 2 1 1 3 4 4 2 1 1 1 3 4 4 2 1 1 3 1 3 1 2 4 1 3 8 9	1112	

## Aggregate of Votes.

		FOR ATTORNEY-GENERAL.									
COUNTIES.	Allen Coffin of Nan- tucket, Prohibi- tion,	Dana Malone of Greenfield, Republican.	John McCarty of Abington, Socialist.	James E. McCon- nell of Boston, Democratic.	William N. Osgood of Lowell. Inde- pendence League.	Harvey H. Pratt of Scituate, Anti- Merger.	Gilbert G. Smith of Lawrence, Socialist Labor.	All others.			
BARNSTABLE,	. 143	2,462	58	345	163	25	18	-			
BERKSHIRE,	. 238	6,648	302	3,796	384	53	170	-			
Bristol,	. 901	13,799	682	5,373	2,983	198	429	-			
DUKES COUNTY, .	. 37	385	4	40	6	5	4.	-			
Essex,	. 1,162	24,037	1,853	9,079	5,711	370	638	-			
FRANKLIN,	. 120	3,398	152	683	292	26	36	2			
HAMPDEN,	. 339	11,116	1,014	6,203	1,316	155	263				
Hampshire,	. 158	4, 103	227	1,222	416	51	58	1			
MIDDLESEX,	. 1,323	41,171	1,449	15,744	10,250	440	538	5			
NANTUCKET,	. 67	268	6	63	4	5	4	-			
Norfolk,	. 351	11,883	753	3,717	2,525	287	137	-			
Plymouth,	. 374	7,895	1,389	2,132	1,889	438	117	-			
SUFFOLK,	. 816	34,941	2,081	31,455	11,977	689	660	-			
Worcester,	. 722	22,162	1,085	9,976	4,529	196	389	4			
Totals,	. 6,751	184,268	11,055	89,828	42,445	2,938	3,461	12			

1

NUMBER OF VOTES RECEIVED BY EACH CANDIDATE FOR A STATE OFFICE AT THE ANNUAL STATE ELECTION, Nov. 5, 1907 — Continued.

#### COUNCILLORS.

First District.		George J. Alcott of Bridgewater, So- calist. Clarles O. Bright- nan of New Red- ford. Republican. Edmund H. Cush- ing of Hingham, Prohibition.				First District — Con.	George J. Alcott of Bridgewater. So- cialist.	Charles O. Bright- man of New Bed- ford, Republican.	Edmund H. Cushing of Hingham, Prohibition.	All others.
Abington, Acushnet, Barnstable, Bourne,	:	119 I 28 10	474 92 561 189 78	55 5 26 28 6	-	Marion, Marshtield, Mashpec, Mattapoisett, .	4 6 2 1	85 110 46 96	8 9 3 5	-  -  -
Brewster, Bridgewater,		113 1,760 9	328 3,566 39 167	12 313 7	1	Middleborough, Nantucket, NEW BEDFORD, Norwell, Oak Binffs.	56 19 567 2 4	524 328 5,496 95 89	45 24 398 4 6	4
Chifmark, Colasset,	:	21 7 8	22 282 162 233 128	4 26 9 8		Orleans,	$\frac{4}{4}$ 151	91 85 710 41	2 4 63 4	-
East Bridgewater, Eastham, Edgartown, Fairhaven,		50 2 3 17	128 156 60 114 311	8 	-	Provincetown, Rochester, Rockland, Sandwich, Seituate,	13 2 130 28	283 42 376 126 148	6 3 35 9 26	
FALL RIVER, Falmouth, Freetown, Gay Head, Gosnold,	:	775 16 1 -	6,106 332 115 25 9	641 14 4 -		Somerset,	4 10 9 3	144 122 103 63	10 10 7 1	-
Halifax, Hanover, Hanson, Harwich,		12 17 7	34 123 72 190	1 6 8 24		Warcham,   Wellfleet,   West Bridgewater,   West Tisbury,   Westport,	26 2 23 - 5	124 82 108 45 161	19 5 3 3	-
Hingham,	:	3I 8 10 3	130 102 202 33	51 14 12 1	-	Whitinan, Yarmouth, Totals,	213 7 4,345	448 200 25,056	2,129	- 8

Second District.				Albion F. Bemis of Brookline, Re- publican.	William A. Bunton of Boston. Pemo- cratic.	John M. Fisher of Attleborough, Prohibition.	Charles G. Kidder of Taunton, Inde- pendence Leagne,	Irwin S. Newcomb of Weymouth, So- cialist.	All others.
Attleborough, Avon,				1,019 136	174 85	165 3	129 31	29 17	-
Bellingham,	:	:		78	13	3	19	3	-
Berkley,				69	13	2	12	-	_
BOSTON, —						_	-		
Wards 20, 21, 23, 24, .				11,019	6,310	212	2,439	300	-
Braintree,				505	91	7	97	40	1 -
Brookline,			[	2,304	594	26	121	15	-
Canton,				310	174	5	47	2	-
Dedham,				592	183	24	135	40	-
Dighton,				86	7	3	10	-	-
Dover,			- 1	43	7	4	7	1	-
Easton,				248	136	11	59		-
Foxborough,				199	54	20	51	4	-
Franklin,				312	95	12	50	10	-
Holbrook,				199	35	2	33	36	-
Hyde Pack,				929	273	34	259	84	-
Mansfield,			-	290	49	32	59	3	-
Medfield,			-	139	25 57	5	10	5	-
Medway,				168	57	8	21	3	1 -

Second District - Co	n.	Albion F. Bemis of Brookline, Re- publican.	William A. Bunton of Boston, Demo- cratic.	John M. Fisher of Attleborough, Prohibition.	Charles G. Kidder of Taunton. Inde- pendence League.	Irwin S. Newcomb of Weymouth, So- cialist.	All others.
Millia, Milton, Needham, Nordham, Norfolk, North Attleborough, Norton, Norwood, Plainville, QUINCY, Randolph, Raynham, Rehoboth, Seekonk, Sharon, Stoughton, TAUNTON, Walpole, Wellesley, Westwood, Weymouth, Weymouth		82 548 308 43 515 97 442 126 1,881 222 65 44 45 225 488 1,963 235 324 84 7,82	20 140 41 9 121 7 233 9 664 168 5 9 46 224 540 94 76 20 241	1 5 11 40 8 18 5 7 6 6 3 3 12 15 6 6 12 23	22 65 10 166 3 159 10 507 108 6 5 5 5 5 5 7 8 3 152 152 152 153 154 154 155 155 155 155 155 155 155 155	2 6 17 4 10 - 32 - 135 24 - 2 - 7 43 50 24 9 6 113 6	
Wrentham, Totals,		27,321	11,044	869	5,809	1,090	-

Third District.	Edward P. Barry of Boston, Demo- cratic.	Charles H. S. Rob- inson of Boston, Republican.	All others.	Third District - Con.	Edward P. Barry of Boston, Demo- cratic.	Charles H. S. Rob- inson of Boston, Republican.	All others.
Boston,— Wards 2, 3, 4, 5, 6, 7, 8, 9, 12, 13, 14, 15, 16, 17, 18, 19, 22,	29,200	13,083	1	CAMBRIDGE, — Wards 1, 2, 3, 4,	. 1,764		1 2

Fourth District.	Amos L. Betts of Cambridge, Pro- hibition. Walter S. Glidden of Somerville, Re-	Thomas Hooper of Boston, Inde- pendence League. All others.	Fourth District – Con.	Amos L. Betts of Cambridge, Pro- hibition.  Walter S. Glidden of Somerville, Re- publican.  Thomas Hooper B oston. Inde- pendence League.  All others.
Boston,— Wards 1, 10, 11, 25, CAMBRIDGE,— Wards 5, 6, 7, 8, 9, 10, 11, CHELSEA, EVERETT,	264 8,111 360 4,230 122 2,528 86 1,674	1,652 2 980 -	MALDEN,	231   2,731   1,025   8 74   1,571   313   - 55   1,025   504   - 221   5,147   1,480   - 36   1,006   188   - 1,449   28,023   9,887   15

Fifth District.	Ludlow J. Berkley of Lynn, Demo- cratic.	Sanuel Cole of Beverly, Repub- lican.	John F. Putnam of Danvers. Socialist.	Willard O. Wylie of Beverly. Prohibition.	All others.	Fifth District Con.	Ludlow J. Berkley of Lynn, Demo- cratic.	Samuel Cole of Beverly, Republican.	John F. Putnam of Danvers, Social- ist.	Willard O. Wylie of Beverly, Pro- hibition.	All others.
Amesbury, Audover,	207 185 190 9 160 22 61 352 39		91 31 89 136 9 20 147	16 23 99 2 16 7 9 79 8	1 1	Methuen, Middleton, Nahant, Newbury, NEWBURYFORE, North Andover, Peabody, Rockport, Rowley,	50 10 462 123 611 72 42	342 170	63 4 1 6 132 12 90 55 5	8 24 32 3	
Hamilton,	24 731 109 3,490	155 2,284 385 2,936	4 607 14 346	1 123 26 85	-	SALEM, Salisbury, Swampscott, Topstield, Wenham,	1,013 33 98 10 12	2,879 95 515 96 106	205 13 27 4 1	71 15 18 5 5	
Wards 1, 2, 3, 4, 5, 7, Manchester, Marblehead, Merrimac,	1,889 60 390 41	4,010 236 762 173	363 6 86 22	14 43	-	West Newbury, .  Totals,	$\frac{35}{10,621}$	$\frac{149}{24,077}$	2,618	1,072	2

Sixth District.	Alvin S. Bennett of Westford, Demo- cratic.	Seward W. Jones of Newton. Repub- lican.	William H. Par- tridge of Newton, Prohibition.	All others.	Sixth District Con.	Alvin S. Bennett of Westford, Deno- cratic.	Seward W. Jones of Newton, Republican.	William H. Par- tridge of Newton, Prohibition.	All others.
Acton,	57	187	5	_	Maynard,	246	357	20	-
	224	759	25	-		439	1,593	68	-
	. 14	57	1	-	Natick,	734	890	58	-
	70	184	9	-	NEWTON,	968	3,279	141	-
Ayer,	106	167	6	-	North Rending, .	17	79	3	-
Bedford,	. 18	93	3	-	Pepperell,	98	175	7	-
Belmont,	117	362	9	-	Reading,	108	738	33	-
	. 97	269	11	-	Saugus,	102	544	48	-
	. 12	28		-		. 20	.91	6	-
	. 10	47	3	-		29	101	2	-
	. 17	33	4	-		214	708	74	-
Chelmsford, .	. 153	329	12	-		15	81	1	-
Concord, Dracut	161	434	11	-		16	84	4	-
	137	197 29	1	-		35	111 146	6 11	-
	648	1,118	47	_	en 1 1	24 12	58	11	-
( Paris Assert		1,118	44		3 3 1 2 1 1	4.3-	965	66	_
Holliston,	126	238	18	-	477	1,075	2,434	82	_
11 . 1	206	211	12	_	117 1	623	937	49	ΙΞ.
Hudson,	312	500	35	1 -	Wayland,	106	187	17	ΙΞ
Lexington,	119	472	13	-	337 .40 2	67	187	1 7	1
Lincoln,	28	86	137	_	***	29	196	9	li
Littleton,	31	94	. 2	_	33713	13	105	5	1
	4,135	4,548	229	_	3370 1 "A	186	616	29	_
LYNN, —	.,	-,0710		l	WOBERN,	745	934	45	1
Wasal C	837	870	78	-					
Lynnfield,	13	101	8	-	Totals,	14,840	28,357	1,416	3
MARLBOROUGH,	787	1,206	67			1 1.	_ ,	-,	"

Seventh	Seventh District.				Calvin D. Paige of Southbridge, Republican.	All others.	Seventh Distr	rict-	— Coi	n.	Joseph P. Love of Webster, Demo- cratic.	Calvin D. Paige of Southbridge, Re- publican.	All others.
Ashburnham, Akhol, Achol, Anburn, Barre, Berlin, Blackstone, Bolton, Boylston, Brimileld, Brookfield, Charlton, Dinna, Douglas, Douglas, Douglas, Ardner, Grafton, Hampden, Hampden, Hardwick, Harvard, Holden, Holden, Holden, Lancaster, Leominster, Leudlow, Lunenburg, Mendon, Millbury, Millbury, Millbury, Millbury, Monson,				Aloseph P. 25.25.25.25.25.25.25.25.25.25.25.25.25.2	152 556 120 196 92 277 62 56 49 135 91 349 36 214 2,168 891 154 725 168 349 349 35 154 172 125 168 84 172 172 173 174 173 174 175 177 177 177 177 177 177 177 177 177	Y	North Brookfield, Northborough, Northboridge, Oakham, Oxford, Palmer, Parton, Petersham, Phillipston, Princeton, Royalston, Rutland, Shrewsbury, Southborough, Southborough, Southbridge, Spencer, Sterling, Sturbridge, Sturbridge, Sutton, Templeton, Upton, Uxbridge, Wades, Warren, Webster, West Boylston, West Brookfield, Westborough, Westborou				85 30 198 11 94 221 52 22 3 11 26 32 41 375 41 41 375 15 18 25 177 198 25 116 16 17 16 16 16 16 16 16 16 16 16 16	244 465 467 467 468 682 747 69 688 194 198 238 272 242 57 447 147 147 147 147	V

Eighth District.	Edward A. Buck- land of Holyoke, Socialist.	Oliver W. Cobb of Easthampton, Prohibition.	Hugh McLean of Holyoke, Demo- cratic.	Franklin W. Russell of Pittsfield, Re- publican.	All others.	Eighth District—Con.	Edward A. Buckland of Holyoke, Socialist.	Oliver W. Cobb of Easthampton, Prohibition.	Hugh McLean of Holyoke, Demo- cratic,	Franklin W. Russell of Pittsfield, Re- publican.	All others,
Adams, .	127	26	305	722	-	Chesterfield, .	-	2	11	52	_
Agawam,	. 8	8	79	176	-	CHICOPEE,	316	32	704	800	-
Alford, .	. 1	1	26	15	- 1	Clarksburg,	1	3	13	61	-
Amherst,	. 3	21	66	353	-	Colrain,	-	3	13	100	_
Ashfield, .	.   -	2	10	76	-	Conway,	6	11	30	100	-
Becket, .	. 1	2 5	10	68	- 1	Cummington, .	1	8	13	80	_
Belchertown,	. 4		21	140	- 1	Dalton,	24	16	125	265	
Bernardston,	. 2	3	14	86	- 1	Deerfield,	6		40	146	_
Blandford, .	.   -	1	9	43	-	E. Longmeadow,	3	5	17	77	-
Buckland, .	. 4	2	38	102	-	Easthampton, .	24	130	192	396	
Charlemont,	. 5	3	- 6	121	-	Egremont,	1	1	43	79	-
Cheshire, .	. 4	3	80	121	- 1	Enfield,		4	5	106	_
Chester, .	. 8	3	31	95	-	Erving,	- 11	2	21	82	_

Eighth District - Con.	Edward A. Buck- land of Holyoke, Socialist.	Oliver W. Cobb of Easthampton, Prohibition.	Hugh McLean of Holyoke, Demo- cratic.	Franklin W. Russell of Pittsfield, Re- publican.	All others.	Eighth District—Con.	Edward A. Buck- land of Holyoke, Socialist.	Oliver W. Cobb of Easthampton, Prohibition.	Hugh McLean of Holyoke, Demo- cratic.	Franklin W. Russell of Pittsfield, Re- publican.	All others
Florida, Gill, Goshen, Granby, Granville, Granville, Greenfield, Greenfield, Greenwich, Hadley, Hancock, Hancock, Hathield, Hawley, Heath, Hinsdale, HOLYOKE, Huntington, Lanesborough, Lee, Lee, Levdeu, Leverett, Leydeu, Lougnendow, Middlefield, Monroe, Montague, Montague, Montague, Monterey, Montgomery, Mt. Washington, New Marib'r'ugh, New Salen, NORTH ADAMS, NORTHADAMS,	3	1 3 7 7 3 3 1199 322 8 4 4 4 1063 1 1 1 1 1 1 1 1 1 1 1 1 1 1 1 1 1 1 1	4 5 4 4 5 4 4 5 4 5 4 4 6 5 4 6 6 6 7 6 6 7 6 6 7 6 6 7 6 6 7 6 6 7 6 6 7 6 6 7 6 6 7 6 6 7 6 6 7 6 6 7 6 6 7 6 6 7 6 7 6 6 7 6 7 6 6 7 6 7 6 6 7	34 68 34 47 710 28 68 29 29 29 86 1,856 63 149 30 32 22 26 26 26 43 22 21 21 21 21 21 21 21 21 21	111111111111111111111111111111111111111	Pelham, Peru. Pittsfield, Prescott, Richmond, Rowe, Russell, Sandistield, Savov. Sheffield, Shelburne, Shutesbury, South Hadley, Southwick, Springfield, Stockbridge, Sunderland, Tolland, Tyringham, Ware, Warwick, Washington, Wendell, West Springfield, Westhampton, Westfield, Westfield, Westfield, Westfield, Westfield, Whately, Williamsburg, Williamsburg, Williamstown, Windsor, Worthington,	1	3 3 2 2 3 7 7 7 1 1 1 4 4 25 5 2 2 1 5 9 9 1 1 1 2 2 2 2 2 2 2 2 2 2 2 2 2 2 2	2 17 1,271 4 4 19 19 19 19 10 91 21 2,643 80 10 21 24 24 24 16 24 10 20 21 11 21 4 21 21 21 21 21 21 21 21 21 21 21 21 21	257 2136 411 18 29 38 43 43 43 146 20 38 64 4,999 9 36 433 19 24 421 1,112 27 42 119 120 50 50 50	
Northfield, Orange, Otis,	1 46 -	34	79 5	578 41	-	Totals,	2,478	1,165		23,863	2

Number of Votes received by Each Candidate for a State Office AT THE ANNUAL STATE ELECTION, Nov. 5, 1907 - Continued.

# SEMATORS

			SE	NΑ	TORS.				
Berkshire Dist	rict.	Hinsdale, Demo- cratic, Cinton O Rich.	ेंड :	All others.	Berkshire Di trict—Con.	S-	Ambrose Clogher of Hinsdale, Demo- cratic.	Clinton Q. Rich- mond of North Adams, Repub- lican.	111 041.000
Adams, . Cheshire, Clarksburg, . Dalton, Florida, Hancock, Hinsdale, Lanesborough, New Ashford.		489 109 17 172 3 12 103 24 4	689 104 65 261 36 42 75 60	-	NORTH ADAMS, Peru, Peru, PITTSFIELD, Savoy, Williamstown, Windsor, Totals,		905 18 1,652 10 112 16	1,467 27 1,817 43 276 51 5,023	5
Berkshire, Hampshire and Hampden Dis- trict.	Geell S. Cuther of Northampton, Independence Leagne.	Wilbur M. Purring- ton of Williams- burg, Prohibition.	Allen T. Treadway of Stockbridge, Republican.	All others.	Berkshire, Hampshire and Hampden District - Con.	Cecil S. Cutler of Northampton, Independence	Wilbur M. Purring- ton of Williams- burg. Prohibition.	Allen T. Treadway of Stockbridge, Republican.	All oflows
Agawam, Alford, Becket, Blandford, Chester, Chesterfield, Cummington, East Longmeadow, Easthampton, Egremont, Goshen, Granville, Great Barrington, Huntington, Lee, Lenox, Longmeadow, Middlefield, Montgomery,	64 66 55 12 54 13 152 8 2 9 131 16 25 64 11 4 22 22	12 2 3 2 8 9 16 6 54 3 9 2 2 3 1 3 3 3 0 13 2 3 1	1745 651 118 54 755 957 473 673 542 44 822 44 20		Mount Washington, New Mariborough, New Mariborough, Northampton, Otis, Plainfield, Richmond, Rassell, Sandisfield, Southampton, Southwick, Stockbridge, Tolland, Tyringham, Washington, West Stockbridge, Westhampton, Worthington, Worthington, Worthington, Totals,	2 6 858 1 1 20 6 6 10 10 11 1 1 1 1 1 1 1 1 1 1 1 1 1	5 160 1 1 3 3 1 1 1 1 8 9 9 1 2 2 4 4 1 1 6 5 8 4 4 5 5 0 4 4	68 1,011 43 39 33 47 176 65 233 40 19 19 125 108 51	
	oorem,	comber rough,	illians rough.			oorem Dem-	comber rough,	illiams rough,	

First Bristol District.	Thomas F. Loorem of Taunton, Dem- ocratic.	Albert R. Macomber of Attlehorough, Prohibition.	Thomas W. Williams of Attleborough. Republican.	All others.	Thomas F. Loorem octation.  Thomas F. Loorem octatic.  Albert R. Macomber of Attleborough.  Prohibition.  Thomas W. Williams of Attleborough.  Republican.	All others.
Attleborongh, Berkley, Dighton, Easton, Manstield, North Attleborough, Norton,	 212 4 14 178 61 197 9	111 6 7 22 24 39 4	1,209 68 90 262 349 611 101		Raynham,     7     4     71       Rehoboth,     5     4     54       Seekonk,     9     2     51       TAUNTON,     975     107     2,282       Totals,     1,671     330     5,148	-

Second Bristol District.	Daniel Gladding of Fall River, Pro- hibition.	Thomas F. Higgins of Fall River, Democratic,	Joseph Turner of Fall River, Re- publican.	All others.	Sec Bristol	Dis	t	Paniel Gladding of Fall River, Pro- hibition.	Thomas F. Higgins of Fall River. Democratic.	Joseph Turner of Fall River, Republican.	All others.
FALL RIVER, .	. 172	5,150	5,443	_	Swansea,			10	25	136	1 _
Somerset,	. 6	47	143	-	Totals,			188	5,222	5,722	

Third Bi Distri	1	William J. Bullock of New Bedford, Republican.	Daniel G. Dinnigan of New Bedford, Democratic.	Nathaniel P. Sowle of New Bedford, Republican Inde- pendent.* All others.	Third Bristol District — Con.	William J. Bullock of New Bedford, Republican.	Daniel G. Dinnigan of New Bedford, Democratic.	Nathaniel P. Sowle of New Bedford, Republican Inde- pendent.*
Acushnet,		27	3	72 -	NEW BEDFORD, .	3,430	535	3,285 -
Dartmouth,		69	4	H5 -	Westport,	52	9	96 : -
Fairhaven,		137	2.2	238 -	* · ·			
Freetown,		47	3	84 -	Totals,	3,792	576	3,890 -

Cape	Dis	stric	t.		Clarkson P. Bearse of Harwich, Dem- ocratic.	Eben S. S. Keitl Bourne, Rep lican,	All others.		Cape Dis	str	ict —	Con.		Clarkson P. Bearse of Harwich, Dem- ocratic.	Eben S. S. Keith of Bourne, Repub- lican.	
Barnstable, Bourne,					99 27	659 225	-	i	Nantucket, Oak Bouffs,					101	318	1
Brewster,	:	•	•		-6	84	_		Orleans,	•	•	•	•	15 20	95	
Chatham, .		Ċ	Ċ		32	171			Provincetowr	١	i.			31	257	
Jhilmark,					12	21	-		Sandwich,					25	183	
Dennis, .					33	235	-		Tisbury					15	104	
Eastham, 🕡					. ă	62	-		Truro, .					4	64	
idgartown,					11	112	-	1	Wellfleet, .					13	95	
Calmouth,					57	353	-		West Tisbury		•			. 9	45	
ay Head,					-	25	-		Yarmouth,					34	210	
losnold.						. 11	-		40 . 1							i
Tarwich, . Mashpee, .		•	•	٠	62	196 49	-	ì	Totals,	•	-		•	612	3,665	

First Essex District.	Lawrence Cunning- ham of Lynn. So- cialist.	Wilbur D. Moon of Lynn, Prohibi- tion.	Michael F. Phelan of Lynn. Demo- cratic.	William R. Salter of Lynn, Repub- lican.	All others.	First Essex Dis- trict - Con.	Lawrence Cunning- ham of Lynn. So- cialist.	Wilbur D. Moon of Lynn, Prohibi- tion.	Michael F. Phelan of Lynn, Demo- cratic.	William R. Salter of Lynn, Repub- lican.	All others.
LYNN, — Wards 1, 2, 3, 4, 5, 7, Nahant,	212 2	255 4	3,230 112	3,422 72	-	Swampscott, Totals, .	12 226	14 273	278 3,620	408 3,597	-

		SEN	ATORS.				_
Second Essex Dis	William D. Chapple of Salem, Repub-	Marcus C. Pettingell of Danvers, Democratic. All others.	Second Essex D trict-Con.	is-	William D. Chapple of Salem, Repub- lican.	Marcus C. Pettingel of Danvers. Democratic.	All others.
BEVERLI, Danvers,	1,358	287 -	SALEM, Totals,		3,310 6,043	1,219	-
Third Essex Dist	Fred G. Richards of Greekjort, Demo-	James F. Shaw of Manchester, Re- publican.	Third Essex Dist.	rict	Fred G. Richards of Rockport, Demo- cratic.	James F. Shaw of Manchester, Republican.	All others,
Essex, GLOUCESTER, Hamilton, Ipswich, Manchester, Newbury, NewBerryport, Rockport,		2   2,066   - 154   - 371   - 272   - 118   - 1,043   -	Rowley, Salisbury, Topsfield, Wenham, West Newbury, Totals,		57 70 15 22 78 2,222	170 95 99 96 118 5,040	-
Fourth Essex District.	David A. Barry of Peabody. Demo- cratic. Frank E. Hale of Merrimac, Social-	Harvy P. Morse of Haverlill, Re- publican.	Fourth Essex District - Con.	David A. Barry of Peabody, Demo- cratic.	Frank E. Hale of Merrimac, Socialist.	Harry P. Morse of Haverhill, Re- publican.	All others.
Amesbury, Boxtord,	251 90 9 70 27 48 11 689 60	61 - 197 - 144 -	Merrimae, Middleton, Peabody,	42 16 911 2,036	$   \begin{array}{r}                                     $	$   \begin{array}{r}     179 \\     68 \\     820 \\ \hline     4,645 \end{array} $	-
Fifth Essex District.	Joseph Donovan of Lawrence, Republican. Dennis E. Halley of	Louis B. Talbot of Lawrence, Socialist. All others.	Fifth Essex District—Con.	Joseph Donovan of Lawrence. Re- publican.	Dennis E. Halley of Lawrence, Demo- cratic.	Louis B. Talbot of Lawrence, Social- ist.	All others.
Andover, Lawrence, Methuen,	567 2,893 550 25 4,17 20	4   327   -	North Andover, Totals,	295 4,305	191 4,824	452	-

Fra and Ha Dis	m	oshi	re		Adelbert S. Atherton of Bernardston, Democratic.	George J. Gallond of Amherst, Re- publican.	All others.	Franl and Ham District	pshi			Adelbert S. Atherton of Bernardston, Democratic.	George J. Gallond of Amberst, Re- publican.	All others.
Amherst,					70	377	-	Leyden,				17	23	-
Ashfield,	٠		•		14	80	-	Monroe,				1	I4	-
Belchertown,		•	•	•	29 33	144 62	-	Montague, .	•	•	•	350	354	-
Bernardston, Buckland,	:	•	٠	•		104	1	New Salem, Northfield,		٠	•	3 43	37 99	-
Tharlemont,	:	•	•	•	12	126	-	Orange,	•		:	148	587	-
Jolrain,	•	•	•	•	21	97	_	Pelham,	•	•		4	27	_
Jonway, .	•	•	•		44	103	-	Prescott,	•	•	:	3	īs	ΙĪ
Deerfield,	•	•	•	·	58	152	_	Rowe,		•		4	37	
Entield,	:	-	•	:	5	108	_	Shelburne, .			•	44	171	-
Erving, .				·	34	81	-	Shutesbury, .			·	- 5	22	-
₃ill,					28	55	-	South Hadley, .				71	446	-
Franby.					11	70	-	Sunderland, .				9	74	-
reennéld,					486	619	2	Ware.				258	481	-
dreenwich,					8	28	-	Warwick,				9	22	-
Tadley, .					20	101	-	Wendell,				11	26	-
lawley, .					-	33	-	Whately,				26	45	-
Icath, .					9	30	-							
Leverétt, .					7	32	-	Totals, .				1,945	4,885	2

First Hampden District.	Francke W. Dickin- son of Springfield Republican.	Louis F. Fuller of Springfield, So- cialist.	William P. Hayes of Springfield, Inde- pendence League, Democratic.	All others.
SPRINGFIELD,	4,384	344	4,360	2
of Riddi Iban,				

(Second Hampden District.	Daniel D. Mahoney of Holyoke, Dem- ocratic.	Melzar H. Mosman of Chicopee, Re- publican.	James A. O'Donnell of Chicopee. So- cialist.	All others.	Second Hampden District – Con.	Daniel D. Mahoney of Holyoke, Dem- ocratic.	Melzar H. Mosman of Chicopee, Re- publican.	James A. O'Donnell of Chicopee, So- cialist.	All others.
CHICOPEE, HOLYOKE,	812 3,033	932 1,855	269 205	-	Westfield,	837	1,123	53	-
West Springfield,	314	425	31	-	Totals,	4,996	4,335	558	-

		SENA'	rors.				_
First Middlesex District.		publican In de- publican In de- pendent.* Dem- ocratic. All others.	First Middlesex District—Con.	John T. Cushman of Newton. Pro- hibition.	Charles S. Dennison of Newton, Re- publican.	Watertown. Republican Inde- pendent.* Dem- ocratic.	All others.
Ashland, Framingham, Holliston, Hopkinton, Natick,	. 4 200 . 6 170 . 26 818	216 - 1,478 - 252 - 309 - 1,218 - 1,818 -	Sherborn, Watertown,	3 12 7 110	80 638 188 6,300	1,275 57 6,693	
Second Middlesex District.	Prederick J. Mac- leodor Cambridge. Democratic. Albin M. Richards of Cambridge. In dependence League. Thorndike Spalding of Cambridge. Rembridge.	Alfred A. Wright of Cambridge, Pro- hibition. All others.	Third Middle District.	sex	George E. Gookin, 2d. of Somer- ville, Independ- ence League.	Elner A. Stevens of Somerville, Re- publican.	All others.
CAMBRIDGE,— Wards 5, 6, 7, 8, 9, 10, 11,	3,431 565 3,816 3,431 565 3,816		SOMERVILLE, . Totals,		1,721	5,120	1
Fourth Mid	dlesex District.	Charles L. Dean of Malden, Republi- can. All others.	Fourth Middle — Cor		strict	Charles L. Dean of Malden, Republi- can.	All others.
EVERETT, . MALDEN, .	: : : : :	1,699   1 3,349   24	MELROSE, Totals,			6,732	- 25
Fifth Mic Distr		George W. Taylor of Lexington, Re- publican.	Fifth Middlese trict—Con		John J. Mitchell of Marhorough, Democratic.	George W. Taylor of Lexington, Re- publican.	All others.
Belmont, Concord,		337 - 357 - 378 - 420 - 57 - 926 - 293 -	Stow, Sudbury, WALTHAM, Wayland, Totals,		38 39 1,931 198 6,052	73 70 2,103 157 5,171	-

<sup>\*</sup> Nomination Paper.

Sixth Di	Mid stric		зех		Herbert S. Riley of Woburn, Repub- lican.	Whitfield L. Tuck of Winchester, Democratic.	All others.	Sixth M Distri				Herbert S. Riley of Woburn, Repub- lican.	Wbitfield L. Tuck of Winchester. Democratic.	All others.
Arlington,					757	247	-	Winchester,			. !	610	252	-
Medford,			•		1,583	518	- 1	WOBURN,			. (	956	797	1
Stoneham,					733	279	-				-			
Wakefield,	•	•	٠	٠	987	525	-	Totals,	٠	٠		5,626	2,618	1

Seventh Dis		sex		William F. Curtin of Lowell, Demo- cratic.	James Wilson Grimes of Read- ing, Republican.	All others.	Seventh Distri	 		William F. Curtin of Lowell, Demo- cratic.	James Wilson Grimes of Read- ing, Republican.	All others.
Acton, Ayer,	 		:	60 111 18 136 11 11 17 30	182 179 94 268 28 48 48 95	-	Lynn,— Ward 6, . Lynnfield, North Reading Reading, . Sangus, . Tewksbury, Westford, Wilmington,			14 16	850 96 84 741 535 109 187 101	
Wards 5, 9,			٠	1,269	734	-	Totals,			2,934	4,365	-

Eighth Middlesex District.	Joseph H. Hibbard of Lowell. Re- publican. John J. McManmon of Lowell. Demo- cratic.	Eighth Middlesex District - Con.	Joseph H. Hibbard of Lowell. Re- publican. John J. McMannon of Lowell. Deno- cratic.
A shby, Chelmstord, Dracut, Dunstable, Groton, Lowells,— Wards I, 2, 3, 4, 6, 7, 8,	. 54   18 + -   192   169   -   28   14   -   150   37   -     4,055   3,447   -	Pepperell, Shirley, Townsend, Tyngsborough, Totals,	. 176 115 - . 100 39 - . 148 25 - . 45 26 - . 5,266 4,096 -

First Norfolk District.	John J. Gallagher of Hyde Park. So- cialist.	Charles F. Jenney of Hyde Park, Re- publican.	Peter E. Sullivan of Weymouth, Dem- ocratic.	All others.	First Norfolk District - Con.	John J. Gallagher of Hyde Park, So- cialist.	Charles F. Jenney of Hyde Park. Re- publican.	Peter E. Sullivan of Weymouth, Democratic.	All others.
Braintree,	54 17 43 255 45	530 335 216 1,128 588	154 195 55 235 167	=	QUINCY, Randolph,	216 31 111 772	$2,067 \\ 240 \\ 804 \\ \hline 5,908$	924 278 468 2,476	- 1 1

Second I Distr		olk		William O. Faxon of Stoughton, Re- publican.	James M. Lynch of Avon, Demo- cratic.	All others.	Second Distr					William O. Faxon of Stoughton, Re- publican.	James M. Lynch of Avon, Demo- cratic.	All others.
Avon,				148	129	-	Norfolk, .					51	15	-
Bellingham, .				82	27	-	Norwood,		•			514 136	329 17	-
Brookline, .	•	•		2,265	735	-	Plainville,		•	•		257	64	_
Dedham,		•	•	667 49	312 7	1	Sharon, . Stoughton,					637	396	5
Dover, Foxborough, .				249	7í	I -	Walpole, .	:	•	•	•	297	130	
Franklin,	•	•	•	334	138	_	Wellesley,	•				343	102	-
Medfield,	•	•	•	154	35	_	Westwood.			Ċ		85	27	2
Medway,	:			177	71	-	Wrentham.					140	16	-
Millis,				92	32	_								
Needham,				348	60	l - 1	Totals,					7,025	2,713	8

First Plymouth District.	Orin L. Griswold of Whitman, Prolii- bition.	Benjamin F. Peterson of Whitman, Democratic.	Frank G. Wheatley of Abington, Re- publican.	All others.	First Plymouth District-Con.	Orin L. Griswold of Whitman, Prohi- bition.	Benjamin F. Peterson of Whitman, Democratic.	Frank G. Wheatley of Abington, Republican.	All others.
Abington,	32	187	577	ı	Marshfield,	7	14	116	-
Carver,	5	14	38	-	Norwell,	3	17	96	-
Cohasset,	9	114	254	-	Pembroke,	2	15	83	-
Duxbury,	4	38	127	-	Plymouth,	67	276 5	704 41	-
East Bridgewater,	13	61	156	_	Plympton, Rockland,	32	151	432	_
	9	10	32 126	_	Scituate,	10	34	154	_
Hanover,	2	15	79	_	Whitman,	57	361	397	ī
TITLE 1	15	131	438	1	muuan,	- 34	301	331	L.
Hull,	19	36	103	ΙΞ.	Totals,	289	1,531	4,152	.,
Kingston,	4	49	199	_	10000,	-00	.,	1,10.	-

			21	TIN T	TORS				
Second Plymot District.	ath	George H. Garfield of Brockton, Re- publican.	Patrick F. Sheehan of Brockton, Inde- pendence League. Democratic.	All others.	Second Plymo District—Cor		George H. Garfield of Brockton, Re- publican.	Patrick F. Sheehan of Brockton, Inde- pendence League, Democratic	All others.
Bridgewater, BROCKTON, Lakeville, Marion, Mattapoisett, Middleborough,		343 3,534 30 86 107 511	130 2,718 7 12 14 178	2 34 - - -	Rochester,	: :	37 122 105 4,878	3 75 35 3,172	36
First Suffolk Dis	Alfred S. Hall of Revere, Republi-	Henry G. Hichborn of Revere, Demo-	Albert (*. Marr of Chelsea, Inde- pendence League.	All others.	First Suffolk District - Con.	χį	ran. Henry G. Hichborn of Revere, Demo-	Albert C. Marr of Chelsea, Inde- pendence Leagne.	All others.
Boston,— Ward I, Chelsea, Revere,	. 1,809 . 2,37 . 1,119	71	8 817	-	Winthrop, Totals	. 978		101	-
Second Suffolk Dis- trict.	Henry A. H. Gifford of Boston, Re- publican.	George F. Monahan of Boston. Demo- cratic.	Patrick J. Monahan of Cambridge, Independence League.	All others.	Third Suffolk Dis- trict.	Edward W. Dixon of Boston, Demo- cratic.	Saverio R. Romano of Boston. Re- publican.	Augustus Seaver of Cambridge, Inde- pendence League.	All others
Boston, — Wards 2, 3, 4, 5,	1,420 277 1,697	5,691 911 6,602	1,020 654 1,671	1 3	BOSTON, — Wards 6, 7, 8, CAMBRIDGE, — Ward 4, Totals,	3,938 267 4,205	1,153 317 1,470	863 178 981	-
Fourth Suffol District.	k	Thomas F. Curley of Boston, Demo- cratic.	Michael J. McEttrick of Boston, Democratic Citizen.*	All others.	Fifth Suffolk District.	Anson B. Edgerly of Boston, Inde-	Charles D. B. Fisk of Boston, Re-	Joseph W. McCon- nell of Boston, Democratic.	All others.
BOSTON, Wards 9, 12, 17,		3,481	5,196 5,196	1	BOSTON, — Wards 10, 11, 25, .	1,00	!	2,302	1

<sup>\*</sup> Nomination Paper.

			SE	ΝA	TORS.				-
Sixth Suffolk Di	strict.	John S. Godfrey of Boston, Republi- can.	Frank J. Linehan of Boston, Demo- cratic.	All others.	Seventh Suffolk District.	John J. Butler of Boston, Demo- cratic.	Frank L. Harney of Boston, Re- publican.	William P. Sawyer of Boston, Inde- pendence League.	All others.
Boston,— Wards 13, 14, 15, 16, .		3,624	7,257	3	Boston, Wards 18, 19, 22,	5,323	3,379	1,525	_
Totals,		3,624	7,257 ¥	3	Totals,	5,323	<b>5,</b> 879	1,525	-
Eighth Suffolk District.	Thomas H. Bates of Boston, Inde- pendence League. Prohibition.	Tilton S. Bell of Boston, Republi- can.	John F. Cusick of Boston, Demo- cratic.	All others.	Ninth Suffolk District.	Gideon B. Abbott of Boston, Re- publican.	James C. Christian of Boston, Inde- pendence League.	John W. Linnehan of Boston, Demo- cratic.	All others.
Boston, — Wards 20, 21,	788	5,943	5,028	1	Boston,— Wards 23, 24,	5,200	1,063	3,125	1
Totals,	788	5,943	5,028	1	Totals,	5,200	1,063	3,125	1
Firs	t Worce	ester	Distri	et.	Hugh H. O'Rourke of Worcester,	Democratic.	Elmer C. Potter of Worcester, Re-		All others.
WORCESTER, — Wards 4, 5, 6, 7, 8, 9, 1	0			,	5,03	9 ,	5,0	70	1
Totals,					5,08	9	5,0	76	1
Second Worc District.	ester	d A. Cowee orcester, Re- ican.	1 H. O'Brien forcester.	ers.	Second Worces District - Con		d A. Cowee orcester. Re- ican.	d H. O'Brien. Forcester. ocratic.	ers.

Second Di	. Wo	 ster	Edward A. Cowee of Worcester, Re- publican.	Edward H. O'Brier of Worcester Democratic.	All others.	Second Worcester District—Con.	of Worcester, Republican. Edward H. O'Briel of Worcester Democratic.
Berlin, .			90	4	-	Sterling,	160 15 -
Bolton, .			65	6	-	West Boylston,	82   13   -
Boylston, .			62	5	-	Worcester, -	
Clinton, .			928	745	-	Wards 1, 2, 3,	,274   1,471   -
Harvard, .			72	15	-	_	
Holden, .	٠.		252	40	-	Totals, 4	,126 2,336 -
Lancaster,			141	22	-		

Third Worcester District.		J. Lovell Johnson of Fitchburg, Republican.	John F. Mullen of Fitchburg, Socialist.	Henry C. Newell of Ashburnham. Democratic.	All others.	Third Worcester trict—Co		J. Lovell Johnson of Fitchburg, Republican.	John F. Mullen of Fitchburg. Socialist.	Henry C. Newell of Ashburnham. Democratic.	All others.
Ashburnham	:	127 554	5 60 513	82 166	-     -	Royalston, . Westminster,	:	. 54 . 140	1 2	10 21	-
FITCHBURG, . Gardner,	Ċ	$\frac{2,363}{875}$	35	888 300	-	Winchendon,	•	455	10	134	_
Leominster, Lunenburg,	:	1.038 94	137 3	367	I  -	Totals, .	•	5,700	766	1,975	1

Fourth Worcester District.	Christopher D. Albro of Milford, Prohibition.	William F. Haggerty of Webster,	Winfield S. Schuster of Douglas, Re- publican.	All others.	Fourth Worcester Dis- trict—Con.	-	Christopher D. Albro of Milford, Prohibition.	William F. Haggerty of Webster, Democratic.	Winfield S. Schuster of Douglas, Re- publican.	All others.
Auburn,	6	86	115	-	Oxford,		5	132	155	_
Blackstone,	20	487	253	-	Shrewsbury, .		5	39	196	-
Douglas,	-	94	279	-	Southborough, .		·ŧ	41	143	-
Grafton,	21	135	346	-	Sutton,		8	105	138	-
Hopedale,	15	31	375	-	Upton,		10	51	230	-
Mendon,	9	16	80	- '	Uxbridge,		16	200	274	-
Milford,	59	753	695	- :	Webster,		16	828	518	-
Millbury,	10	242	254	- 1	Westborough,		14	146	415	-
Northborough,	5	35	178	-						
Northbridge,	27	273	420	- 1	Totals,		250	3.694	5,064	_

Worcest and Hamp Distric	de		Arthur D. Norcross of Monson, Republican.	George W. Wheel- wright, Jr., of Hardwick. Demo- cratic.	All others.	Arthur D. Norcross of Monson. Republican. Republican. Republican. Republican. While!—Viright. Jr., of Hardwick. Demo-cratic.	All others.
Barre			170	65	-	Palmer,	_
Brimtield, .			55	8	- 1	Paxton, 41 3	-
Brookfiela .			172	81	-	Petersham,	-
Charlton, .			124	42	-	Phillipston, 29 2	~
Dana,			35	12	-	Princeton,	~
Dudley, .			171	174	-	Rutland, 69 27	-
Hampden, .			40	11	-	Southbridge, 575   657	-
Hardwick,			130	113	-	Spencer,	-
Holland, .			14	2	-	Sturbridge,	-
Hubbardston,			83	18	-	Templeton,	-
Leicester, .			244	192	-	Wales,	_
Ludlow, .			137	56	-	Warren, 244 124	_
Monson, .			351	107	-	West Brookfield, 92 53	_
New Braintree,			37	16	-	Wilbraham,	_
North Brookfield.			241	101	-		
Oakham, .			52	10	_	Totals, 4,640 2,669	-

Representatives in the General Court.

### Barnstable County.

Firs	First District.				John D. W. Bodfish of Barnstable, So- cialist.	John W. Dalton of Sandwich, Demo- cratic,	Charles L. Gifford of Barnstable, Re- publican Inde- pendent.*	Thouas Pattison of Barnstable, Re- publican.	Isaac Small of Bourne, Republi- can Independ- ent.*	All others.	
Barnstable,											
Precinct 1,						-	15	48	51	-	-
" 2,					.	3	25	19	23	2	-
" 3,						2	125	43	132	7	-
" 4,						_	6	33	31	_	-
" 5,					.	-	31	8	78	1	-
" 6,						-	12	15	23	-	-
- " 7,						-	6	109	28	1	-
Bourne, —											
Precinct $\Lambda$ ,						$\frac{2}{2}$	40	31	24	104	-
_ " B,						1	13	12	28	18	-
Falmouth,-	_										
Precinct 1,						-	42	40	4	3	-
., 2,				•		1	98	125	129	24	-
Mashpee, .						-	16	24	18		-
Sandwich, .			•	•		7	177	29	40	4	2
Totals,						16	606	536	609	164	2

Second District.						Clenric H. Cahoon of Harwich. Re- publican.	All others.	Clearic H. Caloco of Harwich. Republican.						
Chatham, Dennis,— Precinct 1,		:	:			176 39 37 58 58 47 238	-	Yarmouth,— Precinct 1,	-					

Third District.		Frank S. Alle Brewster, De cratic.	Isaac M. Smal Truro, Repu can.	All others.	Third Dis	stri	ict -	·Con.		Frank S. Allen Brewster, De cratic.	Isaac M. Smal Truro, Repu	All others.
Brewster,		23 6	68	-	Truro Con	ì.					32	
Eastham, Orleans,	•	22	64 92	-	Precinct B, Wellfleet, .	•	•	•	•	15	92	-
Provincetown,	•	46	236	_	weimeet, .	•	•	•	•	1.7		
Truro, —	•	10	200	-	Totals,					118	614	_
Precinet A,		6	30	-	Totals,	•	•	•		1.0		

<sup>\*</sup> Nomination Paper.

Representatives in the General Court — Continued.

# Berkshire County.

First District.		Hugh P. Drysdale of North Adams, Republican.	All others.	First District - Con.	Hugh P. Drysdale of North Adams, Republican.	All others.
Clarksburg, Florida, NORTH ADAMS,— Ward 3, 4,	: :	66 34 275 238	-	NORTH ADAMS—Con. Ward 5,	320 44 977	-

Second District.	Michael C. Flaherty of North Adams, Democratic.	Homer A. Hall of North Adams, Republican.	All others.	Third Distric		David Cole of Cheshire, Demo- cratic.	John H. Kenyon of Adams, Republi- can.	All others.	
NORTH ADAMS, — Ward 1,	 106 125 160 200 591	227 206 167 162 762		Adams,	:	:	639 228 112 12 40 64 1,095	738 19 56 3 7 10 833	

Fourth District.	McClatchey of Pittsfield, Republican. Matthew J. Capeless of Pittsfield.	All others.	Fourth District - Con.	Frederick T. McClatchey of Pittsfield, Re- publican.	Matthew J. Capeless of Pittsfield.	All others.
Dalton,	278 105 41 15 62 23	-	PITTSFIELD, — Ward I, Williamstown, Totals,	213 259 853	298 62 503	-

Representatives in the General Court — Continued.

#### Berkshire County-Concluded.

Fifth District.	James T. Goggins of Pittsfield, Demo- cratic.	Edward F. Rice of Pittsfield, Repub- lican.	All others.	Arthur S. Prout of Pittsfeld, Demo-cratic.  Herbert P. Sanders of Pittsfeld, Re-of-pittsfeld, All others.	
PITTSFIELD, — Ward 2,	263 347 215 825	262 192 254 708	-	PITTSFIELD,— Ward 3, 198 275 " 4, 125 371 " 5,	

Seventh District.	Nathan Canon of Tyringham, Democratic.	Dawatu meronam of Lenox, Repub- lican. All others.	Seventh Di	strict-	– Co	n.	Nathan Canon of Tyringham, Democratic.	Edward McDonald of Lenox, Republican.	All others.
Becket,	12	66 -	Richmond,				7	30	-
Lee,	329	190 -					24	38	-
Lenox,	87	234 -					55	12	-
Monterey,	20	32 1	Washington,				8	18	-
New Marlborough,	29	60 -							
Otis,	12	36 -	Totals,				583	716	1

Eighth District.	John E. Clarey of Great Barrington, Republican.	Frank Curtiss of Sheffield, Deno- cratic.	All others.	John E. Charey of Great Barrington, Republican. Frank Curtiss of	eratic. All others.
Alford,	. 26 81 . 455 . 130	21 54 287 142 7		Stockbridge,	73   - 28   - 74   - 86   -

Representatives in the General Court — Continued.

# Bristol County.

First District.	Frank O. Coombs of North Attlebor- ough, Republican.	John Devlin of North Attlebor- ough, Democratic.	Sanuel M. Holman of Attleborough, Republican.	George A. Sweeney of Attleborough, Democratic.	All others.	First District - Con.		Frank O. Coombs of North Attlebor- ough, Republican.	John Devlin of North Attlebor- ough, Democratic.	Sanuel M. Hohnan of Attleborough, Republican.	George A. Sweeney of Attlehorough, Democratic.	All others.
Attleborough,— Precinct E, " S, " W, No. Attleb'r'ugh,	425 55 420 559	207 35 93 423	445 68 431 390	385 51 207 303	-	Norton, : Seekonk, : Totals,	:	8I 43 1,583	11 7 76	88 42 1,464	23 10 979	-

Sec	on	d D	istr	ict.			William L. Robinson of Mansfield, Republican.	All others.	Michael J. Kenney of Taunton, Republican. James P. Lannont of cratic.	All others.
Easton, — Precinct I, " 2, Mansfield, Raynham,		:	:	:	:	:	75 221 406 71		TAUNTON,—  Ward 5, Precinct A,	1 -
Totals,							773	-	Totals, 978 492	1

Fourth District.	William M. Dean of Taunton, Repub- lican.	Frank M. Tripp of Taunton, Demo- cratic.	All others.	William M. Dean of Taunton, Repub-	Frank M. Tripp of Taunton, Demo- cratic.	All others,
TAUNTON, — Ward 2,	288 261	158 175	-	TAUNTON — Con. Ward 4, Precinct B, 102	29	_
" 4, Precinct A,	242	180	_	Totals, 893	542	-

Representatives in the General Court — Continued.

# Bristol County - Continued

Fifth District.		Ralph Davol of Taunton, Repub- lican Independ- ent.* Republican.	Felix P. Kiernan of Taunton, Demo- cratic.	All others.	Sixth	Di	strie	et.			Herbert Wing of Dartmouth, Republican.	All others.
Berkley,		70	8	-	Acushnet, .						84	-
Dighton,	•	99 57	15 5	-	Dartmouth,		•		•		177	-
Rehoboth,		57	Ъ	-	Fairhaven, . Freetown, —	٠		•	•	•	303	-
Ward 1, Precinct A, .		262	75	-	Precinct 1,						73	-
" 1, " B,	.	79	10	- 1	" 2,						36	-
" 6,		184	250	-							<del></del> -	-
Totals,		751	363		Totals, .				•	•	673	-

Seventh District.	Melvin J. Brown of New Bedford, Re- publican Inde- pendent.*	Joseph C. Desmond of New Bedford, Independence League, Demo- cratic.	John Franks of New Bedford, Democratic.	Joseph A. Gauthier of New Bedford, Republican.	Thomas W. Keleher of New Bedford. In dependence League.	Samuel Ross of New Bedford, Republican.	All others.
New Bedford, — Ward 1, Precinct 1,	65 31 27 25 56 58 98 107 71	180 111 176 203 218 175 161 139 130	23 13 24 19 17 24 40 38 24	175 319 169 131 133 120 99 141 134	55 34 30 22 18 31 36 29	292 149 143 153 273 226 173 213 201	1 1 1 -
Totals,	538	1,493	222	1,421	274	1,763	3

Eighth District.	Andrew P. Doyle of New Bedford, Republican.	Edward S. Haskell of New Bedford, Republican Inde- pendent.*	Sidney Lees of New Bedford, Repub- lican.	Everett B. MacLeod of New Bedford, Unlimited License.	Charles A. McAvoy of New Bedford, Democratic.	William H. McLean of New Bedford, In dependent Citizens Party.	James A. Reed of New Bedford, Democratic.	William E. Smith of New Bedford, Republican Inde- pendent.*	All others.
NEW BEDFORD, -									
Ward 4, Precinct 10,	148	56	121	100	49	8	68	104	-
" 4, " 11,	150	47	108	77	36	10	63	109	-
" 4', " 12', .	149	29	109	72	35	10	48	129	-
· 5, · 13, ·	222	28	133	66	93	26	80	72	-
" 5, " 14, .	174	62	139	81	65	10	118	130	-
" 5, " 15, .	163	50	115	93	55	11	102	103	-
· 6, · 16, .	181	6	246	66	126	14	48	54	-
" 6, " 17, .	356	9	212	117	198	25	89	52	-
" 6, " 18, .	230	14	184	63	99	16	75	49	-
Totals,	1,773	301	1,367	735	756	130	694	802	-

<sup>\*</sup> Nomination Paper.

Representatives in the General Court — Continued.

# ${\bf Bristol\ County-Concluded}.$

Ninth District.	John Chadwick of Fall River, Pro- hibition.	William H. Cook of Fall River, Re- publican.	William H. Gifford, 3d, of Westport, Democratic.	Elijah Humphries of Fall River, Prohibition.	William Keeley of Fall River, Demo- cratic.	Fred. Moore of Fall River, Republi- can.	All others.
FALL RIVER,— Ward 1, Precinct A,	. 20 12 . 40 . 15 . 28 . 13	344 193 372 243 390 58	183 297 290 124 335 165	24 14 27 26 30 4	100 187 172 54 171 17	266 212 366 229 368 30 1,471	

Tenth District.	Francis J. Fennelly of Fall River, Democratic.	Joseph A. Parks of Fall River, Demo- eratic.	Edmund Watson of Fall River, Republican.	All others.	Tenth District — Con.	Francis J. Fennelly of Fall River, Democratic.	Joseph A. Parks of Fall River, Demo- cratic.	Edmund Watson of Fall River, Republican.	All others.
FALL RIVER,— Ward 3, Precinct A,	330 214 417 447	426 248 464 495	182 52 133 221		FALL RIVER — Con. Ward 5, Precinct A, . " 5, " B, . Totals,	281 247 1,936	274 198 2,105	176 63 827	<u>-</u>

Eleventh District.	Charles E. Boivin of Fall River, Republican.	Alonzo H. Braley of Somerset, Pro- hibition.	David P. Keefe of Fall River, Re- publican.	William Kershaw of Fall River, Democratic.	David Morrison of Fall River, Pro- hibition.	Philip J. Russell of Fall River, Demo- cratic.	Isaac E. Willetts of Fall River, Republican.	Joseph Wood of Fall River, Pro- hibition.	All others.
FALL RIVER, — Ward 6, Precinct A,	446 288 143 304 237 502 390 329	27 40 18 43 32 50 42 34	328 253 176 390 314 560 474 330	81 123 71 64 122 62 104 53	76 83 16 88 27 48 47 31	82 112 86 91 173 81 243 138	306 222 143 319 224 518 433 299	42 43 18 32 46 39 60 38	
Precinct I,	$ \begin{array}{r} 51 \\ 61 \\ 101 \end{array} $ 2,852	13 13 18 330	60 73 122 3,080	20 12 14 726	5 4 18 393	30 11 16 1,063	60 62 101 2,690	$-\frac{5}{23} \\ -\frac{351}{351}$	-

Representatives in the General Court — Continued.

#### Dukes County.

F	irs	t Di	stri	ct.		Ulysses E. Mayhew of West Tisbury, Republican.	All others.	First District—Con.	Ulysses E. Mayhew of West Tisbury, Republican.	All others.
Chilmark, Edgartown, Gay Head, Gosnold, Oak Bluffs,	:	:		:	:	28 130 25 11 93		Tisbury,	111 51 449	4 3 7

#### Essex County.

First District.	Charles S. Grieves of Amesbury, So- cialist.	Samuel L. Porter of Ameshury, Re- publican.	Bailey Sargent of Merrimac, Demo- cratic.	All others.	Second District.	John F. Barrett of Haverhill, Demo- cratic Citizens.*	James C. Strayton of Haverhill, So- cialist.	William H. Trudel of Haverhill, Re- publican.	All others.
Amesbury,	18	633 135	330 112	-	HAVERHILL,— Ward 1, Precinct 1,	103 84 99	42 22 48	179 248 178	-
Totals,	119	768	442		Totals,	286	107	605	-

Third District.	Charles B. Merrick of Haverhill, So- cialist. Leslie K. Morse of	Haverhill, Republican. All others.	Fourth District.	George W. Andrews of Haverhill, Democratic.	rthur L. N. Haverhill, publican.	Harry J. Kivers of Haverhill, Social- ist.	All others.
HAVERHILL,— Ward 4, Precinct 1,	36 3 66 1 20 2	297 – 300 – 559 – 207 –	HAVERHILL,— Ward 5, Precinct 1, 5, 2, 5, 3, Totals,	26 27 63 116	205 272 198 675	61 42 146 249	

<sup>\*</sup> Nomination Paper.

# Representatives in the General Court — Continued

Fifth Distr	ict.		ı	Manuel Abrahams of Methuen, So- cialist.	James J. Ahearn of Lawrence, Demo- cratic.	William Andrews of Methuen, Social- ist.	George Bunting of Methuen, Repub- lican.	George McLane, Jr., of Lawrence, Republican.	Clarence E. Morrison of Lawrence, Democratic.	All others.
LAWRENCE, — Ward I, Precinct I, . " I, " 2, . " I, " 3, . " 2, " 4, . " 2, " 5, . " 2, " 6, . Methuen, —	:	:		31 19 32 10 15 19	117 188 143 150 233 253	33 25 39 10 16 23	208 101 232 122 91 255	245 120 211 116 105 248	65 132 98 119 177 218	-
Precinct 1,		•	·	$\frac{25}{12}$	88 37	42 22	465 239	361 174	62 23	-

Sixth District.	William A. Kelleher of Lawrence.	Jeremail F. Mur- phy of Lawrence, Socialist.	All others.	Sixth District—Con.	William A. Kelleher of Lawrence, Democratic.	Jeremail F. Mur- phy of Lawrence, Socialist.	All others.
Lawrence, — Ward 3, Precinct 7,	334	29 23 48 17	-	LAWRENCE — Con. Ward 4, Precinct 11, 4, 4, 12, Totals,	242 388 1,687	46 59 222	

Seventh District.	Lewis D. Goodwin of Lawrence, So- cialist Worker.	George S. J. Hyde of Lawrence, Re- publican.	Charles J. Morgan of Lawrence, Democratic.	Ephriam Searle of Lawrence, Probi- bition.	All others.
LAWRENCE, — Ward 5, Precinct 13,	18 11 10	205 285 249	131 140 148	13 23 10	-
Totals,	39	739	419	46	-

Representatives in the General Court — Continued.

Eighth District.	Charlie Cate of Lawrence, Republican.	William J. Graham of Lawrence, Democratic.	All others.	Ninth District.	John N. Cole of Andover. Demo- cratic. Republi- can.	Edward Dawson of Andover.	All others.
LAWRENCE, — Ward 6, Precinct 16,	304 117 185 606	269 402 219 890	-	Andover, — Precinct I,	495 101 596	37 4 41	11 - 12

Tenth District.	John F. Cook of Haverhill, Re- publican.	Edgar L. Kimball of Haverhill, Democratic.	Arthur F. Stacey of Groveland, So- cialist.	All others.	Tenth District – Con.	John F. Cook of Haverhill, Re- publican.	Edgar L. Kimball of Haverhill. Democratic.	Arthur F. Stacey of Groveland, So- cialist.	All others.
Boxford,— Precinct I,	28 33	4 6	I	-	HAVERHILL — Con. Ward 7, Precinct 2, North Andover, —	156	33	27	-
Groveland,		1	30		Precinct I,	249	103	10	-
Precinct 1,	88 49	8 34	20		" 2,	73	38	1	-
HAVERHILL, -	3.0	0.	_		Totals,	935	280	95	-
Ward 7, Precinct I,	259	54	34	- :					

Eleventh District.	James B. Carbrey of Peabody, Dem- ocratic.	Arthur W. Sim of Peabody, Repub- lican.	All others.	## 9   m #	All others.
Peabody,— Precinct 1,	· 258 · 307	407 337	-	Peabody—Con.       403       205         Precinct 3,       968       949	

Representatives in the General Court — Continued.

Twelfth District.	Casmir Cloutier of Lynn, Socialist.	William E. Dorman of Lynn, Repub- lican.	Bernard W. Gidney of Lynn, Social- ist.	Fred S. Hutchinson of Lynn, Prohi- bition.	William E. Iverson of Swampscott, Prohibition.	James T. Lyons of Swampscott, Democratic.	Sylvester P. Miles, 2d, of Lynn, Dem- ocratic.	George H. Newlall of Lynn, Repub- lican.	All others.
LYNN, — Ward 3, Precinct 1,	15 12 19 17 29 15	272 335 163 304 215 418	21 11 20 14 23 14 103	19 18 15 21 19 28 120	11 13 8 15 9 62 118	68 60 148 46 58 183	61 53 139 52 59 52 416	272 334 206 335 259 469	

Thirteenth District.	John S. Cormack of Lynn, Republi- can.	James A. Gardner of Lynn, Prohi- bition.	J. Fred Manning of Lynn, Demo- cratic.	John H. McKenney of Lynn, Repub- lican.	Alfred H. Tapper of Lynn, Demo- cratic.	All others.
Lynn,— Ward 1,	131 108 199 335 301 119	22 19 22 40 38 21	97 237 218 212 216 176	171 99 171 276 264 139	47 149 140 147 123 287	
Precinct 1,	46 29	4 6	7 18	49 29	6 5	-
Totals,	1,268	172	1,181	1,198	904	-

Fourteenth District.	Sannel R. Brown of Lynn, Deno- cratic.	Robert H. Coffee of Lynn, Demo- cratic.	Frank E. Gooch of Lynn, Prohibi- tion.	Charles Cabot Johnson of Na- hant, Republican.	Maurice J. Lauziere of Lynn, Social- ist.	Matthew McCann of Lynn, Repub- lican.	Ambrose Miles of Lynn, Socialist.	James Dean Pea- body of Lynn, Prohibition.	All others.
Lann,— Ward 2, Precinct 1,	114	50	23	150	7	112	6	34	-
Ward 2, Precinct 1,	125	82	27	180	7	143	8	28	-
" 2, " 2,	126	165	8	331	34	253	9	25	-
" 4, " 1,	133	179	10	170	18	154	12	14	-
" 4, " 2,	88	114	5	127	20	141	17	9	-
· 4, · 3, · ·	153	230	18	242	26	263	23	22	-
Nahant,	46	78	-	131	1	77	3	2	-
Totals,	785	928	91	1,331	113	1,143	78	134	-

Representatives in the General Court — Continued.

Fifteenth District.	Charles B. Banner of Lynn, Prohi- bition.	Herbert M. Forristall of Saugus,	James A. Halliday of Saugus, Re- publican.	Charles H. Mansfield of Lynn, Republican.	Charles W. Pratt of Saugus, Social- ist.	Leforest Shorey of Lynn, Socialist.	Michael P. Ward of Lynn, Demo- cratic.	Harry Woodward of Lynn, Prohi- bition.	All others.
L1NN,— Ward 6, Precinct 1,	. 15 . 15 . 22 . 8	123 155 125 224 246	161 192 177 70 51	215 281 221 124 85	13 31 12 14 13	16 27 13 17 12	143 172 184 254 295	15 14 22 10 3	
Saugus, — Precinct 1,	. 8 10 2 . 84	121 172 47 1,213	165 214 99 1,129	149 149 102 1,326	$ \begin{array}{r} 21 \\ 26 \\ 4 \\ \hline 134 \end{array} $	15 13 3 116	39 46 24 1,157	11 9 3 87	-

	Si	xtee	enth	ı Di	strie	et.		Arthur S. Adams of Marblehead, Republican.	John T. Adams of Marblehead, Democratic.	Charles Robinson of Marblehead Independent.	All others.
Marblehead,								593	379	581	-
Totals,								593	379	581	-

Seventeenth District.	Thomas L. Davis of Salem, Demo- cratic.	Charles E. Ebsen of Salem, Repub- lican.	All others.	Seventeenth District $-\operatorname{Con}$ .	Thomas L. Davis of Salem, Demo- cratic.	Charles E. Ebsen of Salem, Repub- lican.	All others.
SALEM,— Ward 1, Precinct 1,	324 265 203	157 69 342		SALEM—Con. Ward 2, Precinct 4, Totals,	1,036	341 909	_

Representatives in the General Court — Continued.

Eighteenth District.	Robert E. Pollock of Salem, Repub- lican. James J. Welch of	ic. iers.	Nineteenth Distric	et.	Franklin M. Coakley of Salem, Democratic.	William T. Jeffrey of Salem, Repub- lican.	All others.
SALEM, — Ward 3, Precinct 5, " 3, " 6, " 5, " 9, " 5, " 10,  Totals,	265 1 502 1	78 - 149 - 171 - 124 - 522 - 1	SALEM, — Ward 4, Precinct 7,		38 90 51 74 253	$-\frac{235}{445}$ $\frac{350}{238}$ $-\frac{1,268}{1,268}$	-

Twentieth District.	William R. Brooks of Beverly, Re- publican.	John E. Hughes of Danvers, Demo- cratic.	Wallace P. Legro of Beverly, Demo- cratic.	Joseph A. Wallis of Beverly, Repub- lican.	All others.	Twentieth District - Con	William R. Brooks of Beverly, Re- publican.	John E. Hughes of Danvers, Demo- cratic.	Wallace P. Legro of Beverly, Demo- cratic.	Joseph A. Wallis of Beverly, Repub- lican.	All others.
BEVERLY,— Ward 1,	250 254 271 304 136	52 36 29 26 21	77 42 52 62 27	254 249 241 270 124	-	BEVERLY Con. Ward 6 Danvers, Totals, .	155 591 1,961	$\frac{31}{230} \\ -\frac{425}{}$	36 181 477	122 541 1,801	-

Twenty-first District.	Charles H. Barrett of Gloucester, Republican. Benjamin H. Corliss of Manchester, In- dependent Citi- zens.	All others.	wenty-first E trict-Con.	)is-	Charles H. Barrett of Gloucester, Republican.	Benjamin II. Corliss of Manchester, In- dependent Citi- zens,	All others.
GLOUCESTER, — Ward 4, Precinct 1, 6, 6, 1, 6, 8, 6, 1, 7, 8, 6, 2,	$\begin{array}{ccc} 199 & & 116 \\ 352 & & 178 \\ 31 & & 33 \\ 90 & & & 21 \end{array}$	- Ward - Mane	OVCESTER — Corl 8, Precinct 3, chester, otals,	· · ·	85 212 969	154 	-

Representatives in the General Court — Continued.

Twenty-second District.	John A. Stoddart of Gloucester, Re- publican Citi- zens.*	Lewis D. Tucker of Gloucester, Re- publican.	Edwin C. McIntire of Gloucester, Republican. Raphi T. Parker of Reckjort, Republican independ- lican independ- ent.*	All others.
GLOUCESTER, — Ward 3, Precinct 1,	141 45 114	108 - 211 - 106 - 120 - 545 -	GLOUCESTER,— Ward I, Precinct I,	-

Twenty-fo	urth	ı Di	strie	ct.	Fred Franklin Byron of Ipswich, Democratic.	Frank P. Todd of Rowley, Repub- lican.	All others.	Twenty- tric			Dis-	Fred Franklin By- ron of Ipswich, Democratic.	Frank P. Todd of Rowley, Repub- lican.	All others.
Essex, Hamilton, Ipswich, Middleton, Rowley,	:	:	:	:	50 59 379 27 54	148 134 285 62 203		Topsfield, . Wenham, . Totals,	:	:	:	31 18 618	93 104 1,029	-

Twenty-fifth District.	James F. Carens of Newburyport, Democratic Inde- pendent.*	Clarence J. Fogg of Newburyport, Republican.	All others.	Twenty-fifth Dis- trict - Con.	James F. Carens of Newburyport, Democratic Inde- pendent.*	Clarence J. Fogg of Newburyport, Republican.	All others.
NEWBURYPORT,— Ward I, Precinct I,	142 145 192	197 126 202	-	NewBURYPORT - Con. Ward 4, Precinct 1, Totals,	105	170 695	-

Representatives in the General Court — Continued.

### Essex County - Concluded.

Twenty-sixth District.	Samuel F. Coffin of West Newbury, Democratic.	Oscar H. Nelson of Newburyport, Republican.	All others.	Twenty-six trict—C		Dis-		Samuel F. Coffin of West Newbury, Democratic.	Oscar H. Nelson of Newburyport, Republican.	All others.
Georgetown,	127 52	177 101	-	Salisbury, West Newbury,	:	:	:	102 172	90 77	-
NEWBURYPORT,— Ward 5, Precinct 1,	222 177	84 243	-	Totals, .		•	•	852	772	-

### Franklin County.

First	Dia	stric	et.	Charles Fremont Elmer of Conway, Democratic.	George W. Halligan of Shelburne, Re- publican.	All others.	First Di	stri	ct —	Con.	Charles Fremont Elmer of Conway, Democratic.	George W. Halligan of Shelburne, Re- publican.	All others.
Ashfield, .				57	58	-	Munroe, .				4	13	_
Buckland,				93	101	-	Rowe, .				18	28	-
Charlemont,				47	98	-	Shelburne,				98	134	-
Colrain, .				40	84	-	Whately, .				55	25	-
Conway, .				170	19	-						l	
Hawley, .				10	24	i -	Totals,				615	602	-
Heath, .				23	18	-	[]					ĺ	

Second District.												Archibald D. Flower of Greenfield, Democratic.	Lynan W. Griswold of Greenfield, Re- publican.	All others.
Greenfield,												436	701	1
Totals,											. [	436	701	1

Representatives in the General Court — Continued.

# Franklin County - Concluded.

Third District.	Henry B. Barton of Gill, Republican.	Fred. E. Field of Montague, Demo- cratic.	All others.		All others.
Bernardston,	92	15	-	Leyden, 24   11   -	-
Deerfield, — Precinct A,	79	69	-	Montague, – Precinct 1,	3
44 70	57	12		1 recinct 1,	_
Gill, —	3,	1.2	-	" 3	_
Precinct 1,	48	2	-	Sunderland,	-
" 2,	37	]	-	·	_
Leverett,	29	14	-	Totals, 843   492   3	3

Fourth	ı Di	stri	ct.	Dennis E. Farley of Erving, Republi- can.	Warren J. Wright of Northfield, Democratic.	All others.	Fourth D	istr	ict -	- Con	Dennis E. Farley of Erving, Republi- can.	Warren J. Wright of Northfield, Democratic.	All others.
Erving,— Precinct 1, 2, New Salem, Northfield, Orange,	:	:	:	60 30 35 64 578	10 27 4 87 174		Shutesbury, Warwick, . Wendell, . Totals,	:	:	:	18 22 24 831	3 8 13 	-

### Hampden County.

First District.						Ernest E. Hobson of Palmer, Re- publican.	All others.	Ernest E. Hobson of Palmer, Republican.	All others.
Brimfield, . Holland, . Monson, . Palmer, — Precinct A, . "B, .	:	:	:	:	:	58 15 357 277 93	-	Palmer — Con. Precinct C,	- 1 1

Representatives in the General Court — Continued.

# Hampden County-Continued.

Second District.							Abel H. Calkins of East Lougmeadow, Democratic.	William F. Cook of West Springfield, Republican.	John W. Phelon of Granville, Demo- cratic.	Oscar J. Shepard- son of Chester, Republican.	All others.
Agawam, – Precinct A,  "B, Blandford, Chester, East Longme Granvirle, Hampden, Longmeadow Ludlow, Montgomery, Russell, Southwick, Tolland, West Sprin	eadov						27 44 11 17 32 15 14 82 55 4 16 22	45 132 36 85 52 31 35 64 135 21 30 51	29 30 15 27 16 29 7 15 44 2 21 20 2	20 12 37 124 57 124 57 35 20 70 110 23 43 58	
Precinct A,  "B, "C, Wilbraham,		·, —	:	:	:		117 27 65 12	170 167 181 73	108 28 70 10	106 127 134 55	-
Totals,						.	512	1,315	473	1,039	-

Third District.	Edward C. Duffy of Springfield, Inde- pendence League.	William C. Fronk of Springfield, Socialist.	Frank E. Scullane of Springfield, Democratic.	Thomas S. Walsh of Springfield, Re- publican.	All others.
SPRINGFIELD, — Ward 1, Precinct A,	17 24 18 10 	29 24 17 13 83	99 199 116 222 636	145 354 226 168	

Fourth District.	John C. Bennett of Springfield, Inde- pendence League. Democratic.	Nelson W. Haskell of Springfield, Republican. Samuel C. Roberts of Springfield, Socialist.	All others.	Fourth District Con.	John C. Bennett of Springfield, Inde- pendence League. Democratic.	Nelson W. Haskell of Springfield, Republican.	Samuel C. Roberts of Springfield, Socialist.	All others.
SPRINGFIELD, — Ward 2, Precinct A,  " 2, " B, " 3, " A,	342 282 113	100 16 91 20 126 11		SPRINGFIELD—Con. Ward 3, Precinct B, Totals,	151 888	143	68	-

Representatives in the General Court - Continued.

# Hampden County - Continued.

Fifth Distr	rict.			Francis Grohowski of Springfield, Socialist,	Frank D. Kemp of Springfield, Re- publican.	William A. King of Springfield, So- cialist.	Walter J. La Francis of Springfield, In dependence League, Demo- cratic.	Daniel H. Morgan of Springfield. Republican.	Robert L. Parks of Springfield, Dem- ocratic.	All others.
SPRINGFIELD, — Ward 4, Precinct A,	:	:		23 15 8 26 9 36	260 371 397 225 119 230	34 30 13 41 13 38	124 104 58 141 118 204	233 340 346 214 99 203	126 109 84 132 77 132	
Totals,			•	117	1,620	169	749	1,435	660	-

Sixth District.	Robert Berry of Springfield, Dem- ocratic.	George W. Curtis of Springfield, Independence League.	Charles T. Holt of Springfield, Re- publican Citi- zens.*	Fred E. King of Springfield, So- cialist.	Charles S. Ballard of Springfield.	All others.
SPRINGFIELD, — Ward 7, Precinct A,	76	24 14 21 8	115 239 120 232	20 15 24 7	51 116 130 154	
Totals,	280	67	706	66	451	-

Seventh District.	Frank G. Hodskins of Springfield, Republican.	George F. Pero of Springfield, Democratic.	All others.	Frank G. Hodskins of Springfield, Republican. George F. Perzo of Springfield and Perzo of Springfield. All others.
SPRINGFIELD, — Ward 8, Precinct A,	352 349	100 70	-	SPRINGFIELD - Con.   162   156   -

<sup>\*</sup> Nomination Paper.

Representatives in the General Court - Continued.

### Hampden County - Concluded.

Eighth District.			t.	Ernest Dalton of Chicopee, Republican.	John M. Dinneen of Chicopee. Democratic.	Franklin N. Graves of Chicopee, So- cialist.	All others.	[ E C E ]	All others.
CHICOPEF Ward I,	:,-	:	:	86 176 129 184 190 15 145	159 127 69 85 73 115 76	14 20 19 59 134 106 37 389		" 4, " A,	

Tenth District.	Thomas Davies of Holyoke, Demo- cratic.	Adam Leining of Holyoke, Repub- lican.	All others.	Jens J. Madsen of Holyoke, Republican.  Jens J. Stapleton of Holyoke, Republican.  Of Holyoke, Democratic.	All others.
HOLYOKE, — Ward 3, Precinct A,	. 196 . 106	321 190	-	HOLYOKE, — Ward 5, Precinct A,	-
" 6, " A,	101	195 115	-	" 7, " A, 358 136 " 7, " B, 282 158	-
Totals,	. 781	821	1 =	Totals, 859 676	_

	3	?we	lfth	Dis	tric	t.			James H. Bryan of Westfield, Demo- cratic.	Lewis C. Parker of Westfield, Re- publican.	All others.
Westfield,							٠.	.	867	1,242	1
Totals,								. [	867	1,242	1

Representatives in the General Court — Continued.

### Hampshire County.

First District.	Calvin Coolidge of Northampton.Republican.	Alfred J. Preece of Northampton, Democratic.	All others.	First District - Con.	Calvin Coolidge of Northampton, Republican.	Alfred J. Preece of Northampton. Democratic.	All others.
NORTHAMPTON, — Ward 1,	149 253 252 143 111	153 152 180 159 213		NORTHAMPTON — Con. Ward 6,	$\frac{142}{117}$ $1,167$	139 168 1,104	-

Second District.	John Thomas Bryan of Middleffeld, Republican.	Martin Norris of Southampton. Democratic.	Lucius E. Parsons of Easthampton. Prohibition.	All others.	Second District – Con.		John Thomas Bryan of Middleffeld, Republican.	Martin Norris of Southampton, Democratic.	Lucius E. Parsons of Easthampton, Prohibition.	All others.
Chesterfield, Cummington, Easthampton, Goshen, Huntington, Middlefield, Plainfield, Southampton, Southampton,	55 75 358 32 101 36 38 10	13 22 355 6 64 1 5	3 7 50 3 5 -		Westhampton, . Williamsburg, — Precinct A, . " B, . Worthington, . Totals,	:	20 69 44 49 887	9 27 111 10 722	11 16 6 2 104	-

Third District.	Frank A. Hosmer of Amherst, Republican. John Mullen of Amherst, Democratics. All others.	Fourth District.	Aime D. Girard of Ware, Demo- cratic.	Wilfred R. Mathieu of Ware, Social- ist. John H. Schoon- maker of Ware, Republican.	All others.
Amherst,	379 74 - 97 25 - 73 36 - 340 74 - 94 11 - 983 220 -	Belchertown, Enfield, Gramby, Greenwich, . Pelham, Prescott, Ware,	25 11 11 7 3 2 244 303	5 147 - 102 - 71 1 29 1 26 - 19 90 539 - 97 983	-

Representatives in the General Court — Continued.

# Middlesex County.

First District.	John M. Campbell of Cambridge, Inde- pendence League. Prohibition.	Edward F. Delaney of Cambridge, Independence League, Prohi- bition,	William M. Hogan of Cambridge, Democratic,	Jeremiah J. Leonard of Cambridge, Socialist.	Joseph Pavey of Cambridge, So- cialist.	Edward J. Sennott of Cambridge, Democratic,	All others.
CAMBRIDGE, — Vard 1, Precinct 1,	32 49	31 43	181 139	6 12	10 10	168 127	-
" 2, " 1,	37	36	177	48	13	204	-
4, 2, 4, 1,	31 29	25 34	$\frac{157}{152}$	9	3 8	125 161	-
" 3. " 2	14	22	128	8	8	166	1
" 3, " 3,	36	40	129	12	9	157	_
" 3, " 4,	17	29	135	9	5	165	-
Totals,	245	260	1,198	117	66	1,273	

Seco Distr			William H. Behnke of Cambridge, Independence League.	Fred L. Beunke of Cambridge, Re- publican.	John P. Caples of Cambridge, Democratic.	Frank S. Clifford of Cambridge, Pro- hibition.	James Nathaniel Deer of Cam- bridge, Prohibi- tion.	George A. Giles of Cambridge, Re- publican.	John T. Lynch of Cambridge, Democratic.	Julius Meyers of Cambridge, Re- publican.	William J. Murphy of Cambridge, Democratic.	Francis Traynor of Cambridge, Inde- pendence League. Prohibition.	All others.
Cambrid	GE		ł										
Ward 4, Pr	ecinct	1.	27	49	61	2	2	37	81	43	63	18	_
" 4,	"	2,	41	100	43	2 8	2 7	102	51	101	47	18 27	l –
" 4,	"	3.	48	114	42	2	7	101	48	112	55	20	-
" 4,	44	4,	35	145	45	4	4	137	48	138	48	25	-
" 5,	"	1,	43	83	118	3	-	72	128	83	125	21	-
" 5,	"	2,	30	141	89	4	6	128	111	150	94	30	1
" 5,	"	3,	24	246	45	4	1	235	47	233	49	14	-
" 5,	"	4,	38	239	35	10	5	214	33	224	32	22	-
" 6,	4.6	1,	51	130	56	6	11	122	52	125	56	34	-
" 6,		2,	58	186	48	9	7	170	61	194	57	30	-
" 6,	"	3,	47	193	82	5	17	174	100	174	91	21	-
" 6,	"	4,	48	245	44	13	11	232	57	236	50	24	-
<u> 7,</u>		1,	43	159	78	9	9	141	84	159	84	27	-
" 7,	"	2,	33	127	95	1	.7	117	105	135	101	21	-
	"	3,	4.5	278	28	19	25	254	37	271	31	30	-
" 7,	**	4,	43	173	55	9	18	147	61	161	67	24	-
Totals,			654	2,608	964	114	137	2,383	1,104	2,539	1,050	388	1

Representatives in the General Court — Continued.

#### Middlesex County - Continued.

Third District.	Joseph O. Authier of Cambridge, Democratic.	Fred E. Britten of Cambridge, Pro- hibition.	James J. Connell of Cambridge, Dem- ocratic.	Harry W. Davies of Cambridge, Dem- ocratic.	SamuelD. Elmore of Cambridge, Re- publican.	Robert Johnson of Cambridge, Inde- pendence League.	Carl J. E. Joseph- son of Cambridge, In dependence League,	George W. Long of Cambridge, Re- publican.	Harry N. Stearns of Cambridge, Republican.	Oscar B. Wiren of Cambridge, Inde- pendence League. Prohibition.	All others.
CAMBRIDGE, — Ward 8, Precinct 1,	82 67 190 52 108 93 69 49 147 69 161 186	711 5 8 9 7 9 9 6 7 9 9 9 6 7 9 9 9	85 74 192 53 106 90 62 41 108 72 120 135	81 188 74 99 84 71 44 106 65 106 123	199 228 96 285 205 151 246 231 51 242 111 41	37 30 30 24 27 41 14 12 19 50 56 53	28 21 25 22 20 37 8 12 15 37 43	189 212 86 278 205 146 240 236 60 278 144 90	196 231 92 313 205 151 251 235 54 240 111 39	25 19 20 17 17 25 9 10 32 23 28	
Totals,	1,273	63	1,135	1,118	2,089	393	305	2,164	2,118	234	-

Fourth District.	Elias B. Bishop of Newton, Repub- lican.	Edward D. Conant of Newton, Pro- hibition.	William F. Garcelon of Newton. Republican.	William F. Gorman of Newton, Inde- pendence League.	James A. Heenan of Newton, Demo- cratic.	Lorenzo H. Johnson of Newton, Inde- pendence League.	John F. Lothrop of Newton, Repub- lican.	Charles A. Pearce of Newton, Pro- hibition.	Albert J. Robertson of Newton, Pro- hibition.	Roswell C. Ross of Newton, Inde- pendence League.	All others.
NEWTON, — Vard 1, Precinct 1, .	51	5	10	31	99	33	39	a		2.0	
11 11 11 D	211	20	$\frac{48}{211}$	29	56	25	197	2	1 5	32 36	-
" ½, " Ĩ, .	229	15	224	73	166	76	236	4	6	67	
5' 5'	294	20	291	29	20	20	284	13	4	32	-
$\frac{3}{1}$ , $\frac{2}{1}$ , $\frac{2}{1}$ , $\frac{2}{1}$	218	12	212	88	153	63	189	8	8	58	-
" 3, " 2, .	267	9	272	20	26	14	258	3	. 3	15	-
" 4, " 1, .	313	23	300	61	91	39	272	29	12	50	-
" 4, " 2,	3.5	1	28	16	18	14	30	1	-	12	-
" 5, " 1,	106	. 5	108	30	41	32	101	3	3	31	-
" 5, " 2, .	311	18	301	35	41	42	290	5	2	31	-
" 5, " 3, .	94	- 7	92	4	9	- 3	88		-	2	-
" 6, " 1,	304	21	293	14	55	18	270	10	8	18 27	-
$\frac{6}{6}$ , $\frac{2}{6}$ , .	236	17	217	19	34	21	216	11	8	27	-
" 6, " 3, .	77	4	.74	2 27		3	70	2	2	1	-
" 7, " 1, .	415	39	432	27	27	26	386	12	9	22	Ξ.
Totals,	3,164	216	3,103	478	843	429	2,926	110	71	434	-

Representatives in the General Court — Continued.

# Middlesex County - Continued.

Fifth District.	Frank L. Barnes of Waltham, Republican.	Patrick J. Duane of Waltham, Inde- pendence League, Democratic	John J. Egan of Waltham, Demo- cratic.	George A. Fiel of Waltham, Repub- lican.	Francis H. Ricker of Waltham, Inde- pendence League.	All others.
WALTHAM, — Ward 1,	359 218 46 99 317 405 351 245 87	367 207 236 233 337 268 202 137 384	173 107 153 133 147 68 34 15 215	330 216 43 91 298 413 338 232 94	47 13 15 21 44 45 41 33 37	
Totals,	2,127	2,371	1,045	2,055	296	-

		Six	th I	Dist	rict					Martin T. Hall of Natick, Demo- cratic.	EdwardL. McManus of Natick, Repub- lican.	Wilbur H. Whitman of Natick, Social- ist.	All others.
Natick, — Precinct I,	:	:	:	:	:	:	:	:		960 188	810 96	65 7	-
Totals,									.	1,148	906	72	

Seventh District.			Frederic Harvey Hilton of Fram- ingham. Repub- lican.	John J. Prindiville of Framingham, Independent. Democratic	All others.	Seventh District—Con.		Frederic Harvey Hilton of Fram- ingham, Repub- lican.	John J. Prindiville of Framingham, Independent, Democratic.	All others.
Framingham,— Precinct 4,	:	:	177 169 415	182 155 287	-	Framingham — Cor Precinct 4, " 5, Totals,	i.	268 145 1,174	201 241 1,066	- - -

Representatives in the General Court — Continued.

Eighth	Di	stri	ct.		Edward F. Dannahy of Holliston, Democratic.	Charles J. Flagg of Holliston. Republican.	All others.	Eighth District—	Con.	Edward F. Dannahy of Holliston, Democratic.	Charles J. Flagg of Holliston, Repub- lican.	All others.
Ashland, . Holliston, Hopkinton,	:	:	:	:	97 195 239	187 256 211	=	Sherborn, Totals,		558	89 743	-

Ninth District.	Raoul H. Beaudreau of Marlborough, Republican.	Charles F. McCarthy of Marlborough, Democratic.	All others.	Raoul H. Beaudreau of Marlborough, Charles F. McCarthy of Marlborough, Charles F. McCarthy of Marlborough, Democratic.	All others.
Marlborough, — Ward 1,	. 175 · 86 · 282 · 314 · 216	239 358 145 89 154	1111	MARLBOROUGH — Con. Ward 6,	-

Tenth District.	Cornelius J. Lynch of Maynard, Democratic.	Fred F. Trull of Hudson, Repub- lican. All others.	Tenth District-Con.	Cornelius J. Lynch of Maynard, Democratic, Fred F. Trinl of Hudson, Repub- lican.
Boxborough,	. 11	30 -	Stow,	29 81 -
Maynard,	. 496	305 -	Totals,	1,050 925 -

Representatives in the General Court - Continued.

Eleventh District.	James P. Dunigan of Chelmisford, Democratic. Edwin C. Perham of Chelmisford, Republican.	All others.	James P. Dunigan of Chelmisford, Democratic.  Edwin C. Perham of Chelmisford, Replican. Republican.
Acton,— Precinct 1	33 62 125 171		Chelmsford—Con. Precinct 3,

Twelfth Di	stri	let.	Access 1 Hinds of	Townsend, Pro- hibition.	Frank A. Torrey of Groton, Republi- can.	All others.	Twelfth Dis	trict	— Co	n.	Aaron J. Hinds of Townsend, Pro- hibition.	Frank A. Torrey of Groton, Republi- can.	All others.
Ashby, Dunstable,	:	:	:	7 5	62 28 163	-	Shirley, Townsend, .	:	:	:	12 31 11	107 140 58	-
Groton, Pepperell, Precinct A, B,				24 9 30	109	-	Tyngsborough, Totals,				129	758	1

Thirtee	nth	Dis	stric	et.		Affred L Cutting of Weston, Re- publican.	All others.	Alfred L. Couting of Weston. Republican.
Bedford, Concord, — Precinct I, " 2, Lincoln,			:	:	:	92 274 164 88	4	Wayland,— Precinct I,
Sudbury, .	:	:	:	:		79	-	Totals, 1,145 5

Representatives in the General Court — Continued.

Fourteenth District.	Charles H. Burns of Lowell, Demo- cratic.	Edwin M. Kittredge of Lowell, Re- publican.	All others.	Fifteenth District.	John F. Meenan or Lowell, Demo- cratic.	All others.
Dracut,	161	190	-	Lowell,— Ward 2, Precinct 1,	270	_
Ward I, Precinct I,	99	149	-	. 2, . 2,	334	-
" 1, " 2,	240	198	-	" 2, " 3,	295	-
"1, "3,	109	208	-	m .tola	899	
Totals,	609	745	_	Totals,	1	_

Sixteenth District.	Martin F. Conley of Lowell, Demo- cratic.	All others.	Sixteenth District - Con.	Martin F. Conley of Lowell, Demo- cratic.	All others.
LOWELL, — Ward 4, Precinct 1,	227 243 248 210		Lowell—Con. Ward 5, Precinct 2,	$\frac{250}{312} \\ \hline 1,490$	

Seventeenth	Dis	tric	t.		James E. O'Donnell of Lowell, Demo- cratic.	Hercule A. Toupin of Lowell, Demo- cratic.	Louis P. Turcotte of Lowell, Repub- lican.	Charles F. Varnum of Lowell, Repub- lican.	All others.
LOWELL, — Ward 3, Precinct 1,					186 179 175 146 284 136 203 244 213	57 58 39 159 219 134 86 152 147	219 212 239 279 99 199 162 113 215	255 281 353 194 116 139 213 141 214	1 1 7 1 1 1 1
Totals,				.	1,766	1,051	1,737	1,906	-

Representatives in the General Court — Continued.

Eighteenth District.	Hamlet S. Greenwood of Lowell, Republican.	All others.	Eighteenth District-Con.	Hamlet S. Greenwood of Lowell, Republican.	All others.
Lowell, — Ward 8, Precinct 1,	. 282 . 266	-	Lowell—Con. Ward 8, Precinct 3, Totals,	205 753	

Nineteenth	Dis	trict		Thomas L. Dickey of Lowell, Demo- cratic.	J. B. Albert Johnson of Lowell, Republican.	All others.	Thomas L. Dickey of Lowell, Demo- cratic. J. B. Albert John- Republican of Lowell, Republican	All others.
Billerica,— Precinct 1, 2, LOWELL,—	:	:	:	24 87	141 143	-	Lowell—Con. Ward 9, Precinct 3,	-
Ward 9, Precinct	1, 2,	:	:	177 137	202 231	-	Totals, 607 1,051	, - 1

Twentieth District.	George L. Flint of Reading, Demo- cratic.	James W. Killam of Reading, Re- publican.	Andrew R. Linscott of Woburn, Re- publican.	All others.	Twentieth District — Con.	George L. Flint of Reading, Demo- cratic.	James W. Killam of Reading, Re- publican.	Andrew R. Linscott of Woburn, Re- publican.	All others.
Burlington,	12 28 344 23 165 155 174	42 79 690 98 132 181 154	47 59 529 83 180 220 230	- - - 1	WOBURN—Con. Ward 4,	114 80 46 51 1,192	180 66 142 45 1,809	227 54 184 68 1,872	1 - 2

Representatives in the General Court — Continued.

Twenty-first District.												Eden K. Bowser of Wakefield, Re- publican.	Charles A. Deau of Wakefield, Demo- cratic.	All others.
WAKEFIEL Precinct 1, 2,	љ,— :	. :	:			:	:	:	:	:	:	770 131	903 135	-
Totals,												901	1,038	

Twen Di	ty-s str		nd	Andrew J. Burnett of Melrose, Republican.	Sidney H. Buttrick of Melrose, Re- publican Citi- zens.*	All others.	Andrew J. Burnett On District — Con.  District — Con.	Sidney H. Buttrick of Melrose, Re- publican Citi- zens.*
MELROSE Ward 1, . " 2, . " 3, . " 4, . " 5, .	, — : :	:	:	111 208 183 139 202	140 140 129 146 95		MELROSE — Con. Ward 6,	110 80 840

Twenty-third District.	Frank A. Bayrd of Malden, Republi- can.	Charles L. Daven- port of Malden, Republican.	Charles E. Dennett of Malden, Re- publican.	Thomas P. Riley of Malden, Demo- cratic.	All others.
MALDEN,— Ward 1,	389 31 27 404 160 144 276 195 347 130 172 109	443 30 24 447 189 152 290 213 329 131 174 115	413 26 17 411 179 136 292 200 311 115 168 107	307 330 298 291 150 204 136 109 160 57 164 139	28 2 - 1 4 4 12 1 4 - 6 3
Totals,	2,384	2,546	2,375	2,405	65

Representatives in the General Court — Continued.

Twenty-fourth District.	James Chambers of Everett, Repub- lican.	F. Frederick Driscoll of Everett, Democratic	Thomas L. Keefe of Everett, Demo- cratic.	William E. Weeks of Everett, Re- publican.	All others.
EVERETT, — [ard 1,	178 325 281 180 206 192 301	99 93 65 35 74 70 116	41 54 54 54 27 47 44 65	137 327 286 182 235 192 332	1 - 1 - 1
Totals,	1,663	552	332	1,691	-

Twenty-fifth District.	William E. Danming of Somerville, Independence League.	Sidney B. Keene of Somerville, Republican.	Robert Luce of Somerville, Re- publican.	Edwin H. Marks of Somerville, Inde- pendence League.	Charles L. Under- hill of Somerville. Republican.	All others.
SOMERVILLE, — Ward 1, Precinct 1,	104 31 52 90 59 93 78 62 91 49	250 133 111 30 352 349 333 293 474 173 141	276 143 124 41 384 391 352 307 519 199 164	77 29 44 73 44 81 61 39 67 47 83	242 129 105 39 354 341 332 279 495 169 150	1 1 - 1
Totals,	820	2,639	2,900	645	2,638	3

Twenty-s	sixth l	Dist	rict.		Charles V. Blan- chard of Somer- ville, Republican.	Charles E. Butter- worth of Somer- ville, Independ- ence League.	William S. Porter of Somerville, Independence League.	William H. Smith of Somerville, Re- publican.	William L. Waugh of Somerville, Re- publican.	All others.
SOMERVILLE Ward 2, Precin 2, " 2, " 4, " 5, " 6, " 6, " 6, " 7, " 7, " 7, " 7, " 7	ct 1, . 2, . 3, . 1, . 2, . 3, . 1, . 2, . 3, .				55 142 77 338 356 336 452 258 258	72 118 56 120 95 85 75 52 71	69 120 52 104 90 78 72 54 60	101 159 103 352 343 317 411 239 233	39 129 69 293 323 304 398 222 245	1 - 2
Totals,				.	2,272	744	699	2,258	2,022	3

Representatives in the General Court — Continued.

Twenty-seventh District	Patrick H. Byron of Medford, Democratic.	Lewis Parkhurst of Winchester, Republican.	All others.	Twenty- Distric	Patrick H. Byron of Medford, Democratic.	Lewis Parkhurst of Winchester, Republican.	All others.		
MEDFORD, — Ward 3,	. 70 75 . 10	234 287 73	-	Winchester, Totals,		•	308	727 1,321	-

Twenty-eight District.	h		Charles H. Brown of Medford, Republican.	Lawrence E. Fitz- patrick of Med- ford, Democratic.	All others.	Charles H. Brown of M. e.d. for d. Republican.  LAWYENCE E. FIZZ-patrick of Medford, Democratic.  All others.
MEDIORD, — Ward 1,	:	:	165 304 119 131	82 99 129 76		$ \begin{array}{c ccccccccccccccccccccccccccccccccccc$

	Twenty-ninth District.														Horace D. Hardy of Arlington, Re- publican.	All others.	
Arlington, Lexington,	:	:		:	:	:	:	:	:	:			:	:		897 482	-
Totals,																1,379	-

Thirtieth District.	Thomas F. Kelly, 2d, of Watertown, Democratic.	Joseph O. Wellington of Belmout, Republican.	Thomas F. Kelly, 2d, of Watertown, Democratic.	Joseph O. Welling- ton of Belmont, Republican.
Belmont, — Precinct 1,	. 61	159 232	Watertown,	949 -

Representatives in the General Court — Continued.

## Middlesex County - Concluded.

Thirty first District.								Charles F. Blodgett of Stoneham, Democratic.	James A. Jones of Stoneliam, Re- publican.	Martin Van Buren Knox of Stone- ham, Independ- ent Citizens. Prohibition,	All others.	
Stoneham,									50	649	616	-
Totals,									50	649	616	-

#### Nantucket County.

		F	'irst	Dis	stric	et.			Ellenwood B. Coleman of Nantucket, Republican.	William C. Dunham of Nantucket, Republican Inde- pendent.*	All others.
Nantucket,									281	260	-
Totals,									281	260	

#### Norfolk County.

First D	istri	ct.			Joseph H. Soliday of Dedham, Re- publican.	All others.	Second Di trict.	s-	Walter J. Cusick of Brookline, Demo- cratic.	Andrew A. High- lands of Brook- line, Democratic.	Joseph Walker of Brookline, Re- publican.	Norman H. White of Brookline, Re- publican.	All others.
Dedham, Needham,	:	:	:	:	791 362	3 5	Brookline, Totals,		940	875 875	2,173	2,033	_
Totals,					1,153	8	Totals,	•	940	810	2,173	2,033	-

Third District.	ames E. Cox of Hyde Park, Dem- ocratic.	Frederick G. Katzmann of Hyde Park, Republican.	Robert B. Martin of Hyde Park, So- cialist.	All others.	d ward Baile y Draper of Canton, Republican.	Il others.
	- h	. —	-	1		4
Hyde Park,	390	1,088	177	-	Cauton,	3 2

<sup>\*</sup> Nomination Paper.

Representatives in the General Court — Continued.

## Norfolk County - Continued.

Fifth District.	James E. Corprew of Quincy, Quincy Wage Ex ruer Independence League, Citizen.*	Charles W. Hans- • com of Quincy. Socialist.	Engene C. Hultman of Quincy, Re- publican.	William J. Sullivan of Quincy, Demo- cratic.	All others.
QUINCY,— Ward 1, Precinct 1,  " 1, " 2, " 1,  " 2, " 1, " 2,  " 2, " 2, " 2,  " 3, " 1,  " 3, " 2,  Totals,	39 29 27 23 42 44 204	20 21 13 17 13 29	185 225 104 138 164 120	55 53 31 75 137 41	

Sixth District.	Rednor P. Coombs of Quincy, Demo- cratic.	Caleb F. Howard of Quincy, Socialist Party.	Walter S. Pinkham of Quincy, Re- publican.	All others.	Seventh District.	William Litchfield of Weymouth, Socialist.	Sumner F. Shaw of Weymouth, Inde- pendent.	William H. Wall of Weymouth, Dem- ocratic.	Russell B. Worster of Weymouth. Republican.	All others.
QUINCY,— Ward 4, Precinct 1, 4, 2,	247 193 113 212 132	7 15 12 8 28 70	50 77 585 76 87	-	WEYMOUTH,— Precinct 1,	3 20 27 19 11 15 	38 64 40 19 37 78 276	17 34 75 27 31 67	125 109 209 135 135 91 804	

Eightl					Louis E. Flye of Holbrook, Repub- lican.	William A. McKean of Braintree, Democratic.	All others.	Eighth l	Distr	rict-	Con	Louis E. Flye of Holbrook, Repub- lican.	William A. McKean of Braintree, Democratic.	All others.
Avon, . Braintree, -					163	112	-	Holbrook,		٠		259	70	-
Precinct 1, " 2, " 3,	:	:	:	:	215 151 109	96 126 50	- 1	Totals,				897	454	1

Representatives in the General Court — Continued.

#### Norfolk County - Concluded.

Nintl	a Di	istri	ct.		Edward J. Fuller of Sharon, Re- publican.	William H. Toomey of Stoughton. Democratic.	All others.	Tenth Dis	tric	t.	Fred. L. Fisher of Norwood, Repub- lican.	James E. Murphy of Norwood, Inde- pendence League, Citizen.*	Richard E. Oldbam of Norwood, Democratic.	All others.
Randolph, Sharon,	:	:	:	:	236 322	386 43	3	Norwood, . Walpole, .	:	:	484 275	84 49	474 154	-
Stoughton,	•	•	•	•	497	560	6	Westwood,	•	•	50	5	28	2
Totals,					1,055	989	9	Totals,			849	138	656	2

Dover, Medfield, .													Willard of 1 Demo		All
Medfield, Medway, Millis, Norfolk, Wetlesley, Totals,	:	:	:	:	:	54 166 192 105 55 417 989	2	Bellingham, Foxborough, Franklin, . Plainville, Wrentham, Totals,	:	:	:	:	32 69 141 16 20	76 260 325 134 133	1 1

## Plymouth County.

		F	irst	Dis	stric	et.			Alfred S. Burns of Plymouth. Demo- cratic.	Horace M. Sannders of Plymouth, Re- publican.	All others.
Plymouth,									916	400	-
Totals,									916	400	-

Representatives in the General Court -- Continued.

## Plymouth County - Continued.

Duxbury,     .     41     133     -     Cohasset (Norfolk Co.), Hold Co.)     191     265       Marshfield,     .     13     122     -     Hingham,     .     468     153       Norwell,     .     .     20     98     -     Hull,     .     .     143     39       Pembroke,     .	Second	d Di	istri	ct.	Henry E. Damon of Scituate, Demo- cratic.	Joseph J. Shepherd of Pembroke, Re- publican.	All others.	Third D	istri	et.	Elmer L. Curtiss of Hingham, Repub- lican.	Joseph E. Grassie of Cohasset, Democratic.	Harold G. Leavitt of Hingham, Pro- hibition.	All others.
Totals,	Norwell, . Pembroke, Scituate, .		:		13 20 19 66	122 98 79 144	-	Hingham,		•	468	153	$ \begin{array}{c c} 3 \\ 23 \\ 6 \\ \hline 32 \end{array} $	-

Fo	ur	th E	Distr	rict.			Melvin S. Nash of Hanover, Repub- lican.	All others.	Fifth District.	Wallace E. W. N. Arnold of Abington, Democratic.	Edward C. Cole of Abington, Socialist Party.	Jacob Hersey of Whitman, Frolii- bition.	William S. O'Brien of Abington, Re- publican.	All others.
Hanover,							137	1	Abington, -	109	0.5	_	907	
Hanson, Rockland,	•	•	•	•	•		90	-	Precinct 1,	183 347	35 13	5 9	207 138	_
Precinct 1,							242	5	Whitman,	338	95	56	379	-
" 2,	٠	•	•	•	•	•	283	3	(Totale	868	143		734	<b>├</b>
Totals,							752	9	Totals, .	505	145	70	724	1 -

Six	ĸt]	h Di	istri	let.			Eugene E. Shaw of Carver, Republi- can.	All others.	SS  Oseph E. Beals of Middleborough, Republican. George Fox Tucker of Middleborough, Ind e per de ut. Democratic.	All others.
Carver, Lakeville,		:	:	:	:	:	44 32	3	Halifax,	-
Marion, Mattapoisett, Rochester,		:	:	:	:	:	86 105 45	1	Middleborough, — Precinct 1,	-
Wareham, .		:			·	:	163	1	Plympton,	_
Totals,		•	•	•	•		475	5	Totals,   642   500	_

# Representatives in the General Court — Continued

## Plymouth County - Concluded.

Eighth District.	Roland M. Keith of Bridgewater, Re- publican. Michael O'Fallon of West Bridgewater, Democratic.	All others.	Ninth District.	Edward Gilmore of Brockton, Demo- cratic.	Charles E. Lowell of Brockton, So- cialist Citizens.	Albin F. Nordbeck of Brockton, Re- publican.	All others.
Bridgewater,	389 102 181 56 111 37 681 195	- - - -	BROCKTON,— Ward 3, Precinct A,	132 406 220	\$3 43 24 40	371 313 85 265	- -

Tenth District.	James Sidney Allen of Brockton, Re- publican.	Wilmot L. Cleaves of Brockton, So- cialist Citizens.	Portus B. Hancock of Brockton, Democratic.	Isaac Lipshitz of Brockton, Social- ist Citizens,	Timothy J. Meade of Brockton, Democratic.	Barrett B. Russell of Brockton, Re- publican.	All others.
BROCKTON, — Ward I, Precinct A, " 1, " B, " 2, " A, " 2, " B, " 5, " A, " 5, " B, Totals,	183 357 230 220 70 152	30 24 22 25 45 44 190	250 266 236 347 259 285	20 17 8 11 49 44 149	187 146 153 259 245 249 1,239	151 324 213 170 56 130	- - 1 4 - 5

Eleventh District.	Thomas F. Lynch of Brockton, So- cialist-Citizens.	William E. Macfar- lane of Brockton, Democratic.	George Swann of Brockton, Repub- lican.	All others.	Eleventh District—Con.	Thomas F. Lynch	of Brockton, No- cialist-Citizens.	William E. Macfarlane of Brockton, Democratic.	George Swann of Brockton, Repub- lican.	All others.
BROCKTON, — Ward 6, Precinct A, 6, B, 8, A,	107 152 81	62 54 52	133 262 322	- 1	BROCKTON — Con. Ward 7, Precinct B, Totals,	_	08	50 218	283 1,000	- -

Representatives in the General Court — Continued.

## Suffolk County.

First District.	James E. Maguire of Boston, Demo- cratic.	Lewis B. McKie of Boston, Republi- can.	Joseph J. Murley of Boston, Demo- cratic.	Ernest W. Wood- side of Boston. Republican.	All others.
Boston, -					
Ward I, Precinct I,	67	184	103	183	-
" 1, " 2,	- 66	216	83	189	-
"1, "3,	105	330	128	303	2
"1, "4,	115	300	143	265	-
"1, "5,	177	198	243	208	-
" 1, " <u>6,</u> · · · ·	258	95	350	91	1 -
$\frac{1}{4}$ $\frac{1}{1}$ $\frac{1}{4}$ $\frac{1}{4}$ $\frac{7}{8}$ $\frac{1}{1}$ $\frac{1}{1}$	261	172	317	178	1
" 1, " 8,	324	207	315	191	6
" 1, " 9, · · ·	167	175	142	139	-
Totals,	1,540	1,880	1,824	1,747	9

Second District.	Frederick Grant of Boston, Republi- can.	Bernard F. Hanrahan of Boston, Democratic.	John F. Sullivan of Boston, Demo- eratic.	All others.	Second District - Con.	Frederick Grant of Boston, Republi- can.	Bernard F. Hanrahan of Boston, Democratic.	John F. Sullivan of Boston, Demo- cratic.	All others.
Boston, — Ward 2, Precinct 1,	45 36 50 53 46	241 161 200 190 181	229 152 232 198 215		Boston — Con. Ward 2, Precinct 6,	90 55 49 424	187 287 286 1,733	248 364 259 1,897	-

Third District.	Horace H. Chapman of Boston, Repub- lican.	Joseph E. Ponovan of Boston, Demo- cratic.	Jeremiah F. McCarthy of Boston, Democratic.	John McKenzie of Boston, Repub- lican.	All others.
Boston,— Ward 3, Precinct 1,	134 27, 66 16 37 12	181 318 290 363 376 258 1,786	201 329 307 406 385 263 1,891	108 30 60 17 27 15	-

Representatives in the General Court — Continued.

Fourth District.	Gardner Bates of Boston, Repub- lican.	Thomas J. Carey of Boston, Socialist Independent.	John J. Hayes of Boston, Demo- cratic.	William F. Murray of Boston, Demo- cratic.	J. Frank O'Brien of Boston, Demo- eratic.	Stephen O'Leary of Boston, Socialist Independent.	Frank L. Omond of Boston, Repub- lican.	Jeremiah Ryan of Boston, Socialist Independent,	Charles E. Winston of Boston, Re- publican.	All others.
Boston,— Ward 4, Precinct 1,  " 4, " 2,  " 4, " 3,  " 4, " 4,  " 5, " 1,  " 5, " 2,  " 5, " 3,  " 5, " 6,  Totals,	27 90 104 46 22 64 116 68 17 65 44 47	15 9 23 12 6 13 18 21 16 10 14 12	260 142 201 203 209 150 161 335 227 102 244 168	236 138 199 183 186 137 175 344 239 101 244 167	254 139 193 181 191 138 167 319 233 97 271 182	. 10 74 17 9 4 11 16 16 12 10 9 6 — 194	23 10 92 39 13 55 97 55 15 53 38 38	8 75 13 9 5 9 18 12 14 6 9 4	22 10 91 39 14 54 54 10 52 35 39 518	

Fifth District.	William Bohan of Chelsea, In de- pendence League.	Frank F. Brennan of Chelsea, Demo- cratic.	Ignatius J. Carleton of Chelsea, Re- publican.	Eric Pirie of Chelsea, Socialist.	All others.
CHELSEA,— Ward 1, Precinct 1,	71 51 40 32	75 175 236 123 609	200 261 200 186 847	11 9 16 15 51	-

Sixth District.	David E. Davis of Boston, Republi- can.	Amos M. De Vito of Boston, Republi- can.	Thomas J. Grady of Boston, Demo- cratic.	Philip J. McGonagle of Boston, Demo- cratic.	All others.
BOSTON,— Ward 6, Precinct 1,	27 70 40 29 88 128 76 38	38 136 91 126 145 105 86 78	112 145 150 152 144 101 156 104	109 133 119 118 126 81 162 108	-

Representatives in the General Court — Continued.

Seventh District.	Bartholomew A. Brickley of Boston, Independence League.	Robert Disbrow of Boston, Republi- can.	John Quinn, Jr., of Boston, Demo- cratic Independ- ent.*	All others.	Seventh District—Con.	Bartholomew A. Brickley of Boston, Independence League. Democratic.	Robert Disbrow of Boston, Republi- can.	John Quinn, Jr., of Boston, Demo- cratic Independ- ent.*	All others.
Boston,— Ward 7, Precinct 1, " 7, " 2, " 7, " 3, " 7, " 4,	46 123 204 125	36 34 32 47	40 76 95 71	-	Boston — Con. Ward 7, Precinct 5, " 7, " 6, Totals,	253 145 896	9 12 170	120 479	-

Eighth District.	Sannel Hanlet of Boston, Republi- can.	Martin M. Lomas- ney of Boston, Democratic.	Pavid Mancovitz of Boston, Dem- ocratic.	Abraham Pearlstein of Boston, Inde- pendence League.	Jacob Senft of Boston, Republican.	All others.
Boston,— Ward 8, Precinct 1,	18 83 193 58 49 66	366 336 243 394 255 408	307 237 159 319 245 318	32 45 29 66 66 58 296	31 69 149 94 66 65	-

Ninth District.	Timothy F. Callalan of Boston, Democratic.	Weldon L. Crosman of Boston, Inde- pendence Leagne.	George II, Gardner of Boston, Re- publican.	Daniel L. Sullivan of Boston, Demo- cratic.	James B. Wennerberg of Boston, Republican.	All others.
Boston,— Ward 9, Precinct 1, " 9, " 2, " 9, " 3, " 9, " 4, " 9, " 5, " 9, " 6, Totals,	235 285 230 367 193 155 247	61 54 30 58 69 55 33 360	75 53 13 54 115 147 30 487	181 230 150 274 138 143 249	80 52 19 46 96 97 18	1

Representatives in the General Court — Continued.

Tenth District.	Lantie V. Blum of Boston, Demo- cratic.	J. Bernard Ferberof Boston, Republi- can.	Malcolm E. Nichols of Boston, Republican.	All others.	Tenth District—Con.	Lantie V. Blum of Boston, Demo- eratic.	J. Bernard Ferber of Boston, Republican.	Malcolm E. Nichols of Boston, Re- publican.	All others.
BOSTON, — Ward 10, Precinct 1,	118 104 68 62 51 81	60 134 132 143 140 208	52 153 128 129 131 195		BOSTON — Con. Ward 10, Precinct 7,	92 157 93 826	359 333 330 1,839	$   \begin{array}{r}     340 \\     321 \\     289 \\ \hline     1,738   \end{array} $	2

Eleventh District.	Grafton D. Cushing of Boston, Re- publican.	Charles H. Kaveney of Boston, Democratic.	Myron E. Pierce of Boston, Repub- lican.	Alexander S. Ryan of Boston, Demo- cratic.	All others
Boston,—		_			
Yard II, Precinct I,	235	70	228	84	2
11,	. 138	83	124	.77	-
11, 0,	. 162	126	159	127	j -
11, 1,	293	1.2	290	72	-
11, 0,	258	15	246	10	-
11, 0,	. 174	13	177 253	14	-
11, 1,	. 26I 273	29		34	-
" 11, " 8,		19	273	16	-
" 11, " 9,	. 465	43	449	36	
Totals,	. 2,259	475	2,199	470	2
·	,		·		

Twelfth District.	William E. Chester of Boston, Re- publican.	Seth Good of Boston, Prohibition.	James W. Hayes of Boston, Demo- cratic.	George E. Lovett of Boston, Repub- lican.	John C. Rand of Boston, Prohibi- tion.	Joseph P. Walsh of Boston, Demo- cratic.	All others.
Boston,—							
Ward 12, Precinct 1,	815	16	112	292	11	110	-
" 12, " 2,	294	4	. 75	274	5	70	-
" 12, " 3,	127	5	122	112	7	107	-
" 12, " 4,	266	8	141	245	8	156	-
" 12, " 5,	200	8	98	200	5	93	-
" 12, " 6,	159	10	276	139	3	272	-
" 12, " 7,	83	5	265	72	3	256	-
Totals,	1,444	56	1,089	1,334	42	1,064	-

Representatives in the General Court -- Continued.

Thirteenth District.	Thomas P. McDavitt of Boston, Demo- cratic.	James F. Powers of Boston, Deno- cratic.	All others.	Thirteenth Dis- trict Con.	Thomas P. McDavitt of Boston, Demo- cratic.	James F. Powers of Boston, Demo- cratic.
Boston,— Ward 13, Precinct 1, " 13, " 2, " 13, " 3, " 13, " 4, " 13, " 5,	182 178 169 212 241	208 206 196 234 312	-	Boston — Con. Ward 13, Precinct 6,	188 265 258 1,693	185   - 228   - 212   - 1,781   -

Fourteenth District.	Thomas F. Coogan of Boston, Inde- pendence League. Democratic.	Clarence F. Davis of Boston, Re- publican.	William P. Higgins of Boston, Demo- cratic.	George D. Nichols of Boston, Re- publican.	All others.
Boston. — Ward 14, Precinct 1,  " 14, " 2,  " 14, " 3,  " 14, " 4,  " 14, " 6,  " 14, " 7,  " 14, " 8,	309 328 225 251 285 208 282 304	64 38 53 89 107 123 100 134	305 335 218 211 223 162 258 275	57 26 58 71 103 106 101 121	-
Totals,	2,192	708	1,987	643	

Fifteenth District.	William Joseph Baker of Boston, Republican.	Edward D. Collins of Boston, Demo- cratic.	Patrick H. O'Con- nor of Boston, Democratic.	John Rath of Boston, Republican.	All others.
Boston,— Ward 15, Precinct 1,  " 15, " 2,  " 15, " 3,  " 15, " 4,  " 15, " 5,  " 15, " 6,  " 15, " 7,  " 15, " 8,	35 23 44 57 66 99 103 85	151 297 264 225 276 226 294 224	168 318 266 225 286 231 209 221	33 20 39 41 62 108 92 76	
Totals,	512	1,957	2,014	471	-

Representatives in the General Court — Continued.

Sixteenth District.	Herbert S. Frost of Boston, Republi-	William J. Lyons of Boston, Dem- ocratic Citizens.*	John M. McDonald of Boston, Demo- cratic.	William H. O'Brien of Boston, Demo- cratic.	Edward P. Upham of Boston, Re- publican.	All others.
	248 372	35 92 119 36 90 22	129 269 348 139 154 55	190 325 375 143 163 50	59 60 106 255 193 332	
" 16, " 7,	1,362	606	1,256	179	1,132	-

Seven	teer	ath E	)istr	ict.		James J. Conboy of Boston, Demo- cratic.	James M. Dorman of Boston, Inde- pendence League.	Charles J. Kidney of Boston, Inde- pendence League.	Jeremiah B. Scam- man of Boston, Republican.	Frederick M. J. Sheenan of Bos- ton, Democratic.	Adelva II. Wood of Boston, Repub- lican.
BOSTON, - 'ard 17, 1'r " 17, " 17, " 17, " 17,	ecin	ct 1, 2, 3, 4, 5,	:	:		203 203 132 163 210	37 41 46 77 35	58 83 96 181 86	31 27 104 159 36	180 186 108 150 171	27 22 117 171 30
" 17, " 17, " 17, " 17,	"	6, 7, 8, 9,	:	:	:	180 233 297 181	42 70 76 66	76 158 192 188	15 36 69 69	141 168 230 128	17 30 70 56
Totals,						1,802	490	1,118	546	1,462	540

Eighteenth District.	George L. Bush of Boston, Repub- lican.	Joshna A. Crawford of Boston, Re- publican.	Daniel J. Curley, Jr., of Boston, Democratic.	Thomas J. Fay of Boston, Demo- cratic.	All others.
Boston,— Ward 18, Precinct 1,	128 140 - 215 201 61 161	132 146 234 181 54 163	216 170 86 162 332 330	220 176 90 166 323 331	1 1 - 2

Representatives in the General Court.

Nineteenth District.	Florence J. Driscoll of Boston, Demo- cratic.	Michael Ivory of Boston, Repub- lican.	Samuel J. Madden of Boston, Demo- cratic.	Robert E. Noonan of Boston, Re- publican.	All others.
Boston,— Ward 19, Precinct 1,	292 201 364 320 218 244 387 367 231	118 55 46 40 74 110 52 87 81	262 184 353 305 193 221 363 339 231	149 53 71 60 75 118 108 105 94	
Totals,	2,624	663	2,451	833	-

Τv	vent	ieth	Dist	rict.		Harry H. Ham of Boston, Republi- can.	William Hoag of Boston, Republi- can.	Patrick II. Kelley of Boston, Demo- cratic.	Charles Addison Malley of Boston, Republican.	John R. McVey of Boston, Den.o- cratic.	Timothy J. O'Don- nell of Boston, Independence League.	L. Wesley Richardson of Boston, Prohibition.	Maurice J. Walsh of Boston, Demo- cratic.	All others.
Bos Ward	STON, 20, P	- recin	ct 1,	:	:	221 236	241 232	198 193	198 211	182 191	66 79	7 13	184 171	-
"	20,	"	3,		•	250	236 329	213 170	232 343	192 179	58 51	14 14	192 158	-
"	20, 20,	44	4, 5,	:	:	340 105	110	295	103	283	57	10	264	_
"	20,	6.6	6,	:	Ċ	220	206	232	218	229	87	12	213	-
6.6	20,	"	7,			317	326	134	306	132	53	12	127	-
66	20,	"	8,			407	389	74	391	79	28	14	69	-
"	20,	"	9,	•		262	256	114	272	104	39	10	114	-
	20,	"	10,	•	•	356	355	113 108	369 275	95 89	27 55	11 9	120 104	-
66	20, 20,	"	$\frac{11}{12}$ ,	•	•	227 302	225 302	126	305	114	29	21	114	=
44	20,		13,	:	•	186	181	113	188	110	39	10	110	=
6.6	20,	44	14,	:	:	252	219	312	212	279	79	16	270	_
44	20,	"	15,	·	÷	180	200	124	165	108	54	16	101	-
Т	otals,					3,861	3,807	2,519	3,788	2,366	801	189	2,311	-

Representatives in the General Court — Continued.

50	HOIK C	ounty -	Continued.				
Twenty-first District.	Robert P. Clarkson of Boston, Demo- cratic.	Thomas F. Cogan of Boston, Demo- cratic.	Alfred L. Freeman of Boston, Prohi- bition.	John M. Pease of Boston, Inde- pendence League.	John E. Rousna- niere of Boston, Republican.	Fred P. Warner of Boston, Republi- can.	All others.
Boston,— Ward 21, Precinct 1,  "21, "2,  "21, "3,  "21, "5,  "21, "6,  "21, "6,  "21, "8,  "21, "9,  "21, "9,  "21, "11,	144 138 174 124 136 110 173 118 133 88 116 96	119 126 124 201 97 62 124 69 78 56 84	9 12 5 18 8 9 15 3 3 4 5	59 52 35 58 43 24 62 18 20 44 13	213 147 136 227 205 227 175 221 212 169 160 121	179 160 132 218 214 200 192 214 255 182 146 120	1 - 2
Totals,	1,550	1,097	98	467	2,213	2,212	3
Twenty-second District.	Lewis R. Cohen of Boston, Inde- pendence League.	Willian F. Howes of Boston, Repub- lican Independ- ent.*	James H. Knight of Boston, Re- publican.	Jacob H. Mock of Boston, Repub- lican.	Charles J. F. O'Brien of Bos- ton, Democratic.	William F. O'Connor of Boston, Democratic.	All others.
Boston, — Ward 22, Precinct 1,	35 58 26 46 67 26 24 58	47 44 41 101 46 45 50 79	418 189 68 277 268 323 287 194	335 173 64 305 262 299 252 195	243 332 238 169 212 115 116 216	158 329 299 159 183 59 77 193	
Totals,	340	453	2,024	1,885	1,641	1,457	-
Twenty-third District.		John J. Conway of Ebston, Demo cratic.	J. Henry Leonard of Boston, Re- publican.	Jean P. Nickerson of Boston, Demo-	eratic.	A. S. Parker Weeks of Boston, Re- publican.	All others.
Boston, — Ward 23, Precinct 1,		112 273 165 274 212 254 202 339 238 2,069	175 162 191 244 205 374 300 262 81		93 281 186 242 204 114 63 64 94	154 101 102 206 341 425 362 280 138	

<sup>\*</sup> Nomination Paper.

Representatives in the General Court — Continued.

Twenty-fourth District.	Herbert W. Burr of Boston, Repub- lican.	Nathan S. Clark, Jr., of Boston, Democratic.	Thomas A. Horan of Boston, Demo- cratic.	Timothy A. Kelliher of Boston, Demo- cratic.	Andrew J. McCabe of Boston, Inde- pendence League.	Sanuel H. Mildran of Boston, Re- publican.	William B.Willcutt of Boston, Re- publican.	All others.
Boston, — Ward 24, Precinct 1,	137 181 265 263 260 211 308 247 239 286 280 231	188 155 110 116 134 187 110 111 158 104 142	192 174 99 127 93 131 107 103 129 89 123 116	173 153 160 140 92 141 162 115 139 104 143 131	50 56 72 45 37 28 46 38 102 51 56 58	122 189 262 284 263 185 297 241 231 280 277 214	110 146 237 237 264 184 290 240 244 280 270 213	
Totals,	2,908	1,642	1,483	1,533	639	2,845	2,715	-

Twenty-fifth District.	Joseph Abbott of Boston, Repub- lican.	Junius T. Auerbach of Boston, Inde- pendence League.	Thomas F. J. Callahan of Boston, Democratic Independent.*	Michael J. Coyle of Boston, Demo- cratic.	Lewis J. Hewitt of Boston, Repub- lican.	Francis B. McKin- ney of Boston, Democratic.	All others
BOSTON,— 'ard 25, Precinct 1,	147 339	46 38 34 41 43 55 52	125 26 12 64 32 28 33	122 88 85 173 248 207 224	255 332 288 97 138 316 173	191 70 74 192 291 239 265	
Totals,	1,570	309	320	1,147	1,599	1,322	-

Twenty-sixth District.	Willis J. Pennell of Chelsea, Social- ist.	William M. Robinson of Chelsea. Republican.	Thomas Supple of Chelsea, Inde- pendence League.	All others.	Twenty-sixth District - Con.	Willis J. Pennell of Chelsea, Social- ist.	William M. Robin- son of Chelsea, Republican.	Thomas Supple of Chelsea, Inde- pendence League.	All others.
CHELSEA, — Ward 3, Precinct 1, . " 3, " 2, . " 4, " 1, .	20 19 11	367 212 150	115 154 47	-	CHELSEA — Con. Ward 4, Precinct 2, .  Totals,	59	319 1,048	372	-

Representatives in the General Court — Continued.

## Suffolk County - Concluded.

Twenty	-se	vent	h D	istr	ict.		Peloss M. Bristol of Winthrop, Re- publican Citi- zens.*	James F. McGirr of Revere, Demo- cratic.	Ernest H. Pierce of Revere, Republi- can.	Edgar H. Whitney of Winthrop, Re- publican.	All others.
CHELSEA, -	-										
Ward 5, Prec	cinct	1,					128	58	295	223	-
" 5, '	•	2,				- 1	149	46	243	153	-
Revere, —						- 1			1		1
Precinct 1,						.	155	219	283	176	-
" $\frac{2}{3}$ ,		-				.	223	139	253	137	-
" 3,		•				.	109	143	227	151	-
" 4,						.	115	135	282	180	-
Winthrop,	•	•		•	•	.	678	133	559	766	-
Totals,						.	1,557	873	2,142	1,786	-

#### Worcester County.

Firs	t Di	stri	ct.			James Oliver of Athol, Republican.	All others.	Firs	t D	istr	ict-	– Cor	١,		James Oliver of Athol, Republi-	All others.
Athol,— Precinct 1,	:	:	:	:	:	297 463 39 80 27	1 2 - -	Royalstor Precinct 1, " 2, Totals,	:	:	:	:	:	:	37 19 962	3

Second District.	Frank. Barrell of Ashburnham, Republican.	Charles M. Day of Winchendon, Democratic Inde- pendent.*	William F. Learned of Gardner, Re- publican.	All others.	Second District - Con.	Frank. Barrell of Ashburnham, Republican.	Charles M. Day of Winchendon, Democratic Inde- pendent.*	William F. Learned of Gardner, Re- publican.	All others.
Ashburnham,	310 321 174 44	86 77 210 52 10	133 329 357 198 38	-	Templeton — Con. Precinct 2,	57 13 99 324 1,481	21 29 55 473 1,013	58 16 107 302 1,538	

<sup>\*</sup> Nomination Paper.

Representatives in the General Court — Continued.

## Worcester County - Continued.

Third District.	Edward W. Merrick of Holden, Inde- pendent Citizens.	Waterman L. Williams of Holden, Republican.	Edward W. Merrick of Holden, Independent Citizens. Waterman L. Williams of Holden.
Barre,	. 68 173	151 -	Rutland, 66 37 - Sterling, 61 108 -
Hubbardston,	62	51   -	Westminster,
Oakham,	. 40	23   -	· · · · · · · · · · · · · · · · · · ·
Princeton,	. 50	33 -	Totals, 576   671   -

Fourth District.	Andrew J. Leach of Brookfield, Democratic.	Herbert T. Maynard of North Brookfield, Republican,	All others.	Fourth District—Con.	Andrew J. Leach of Brookfield, Democratic.	Herbert T. Maynard of North Brookfield, Republican.	All others.
Brookfield, — Precinct 1,	15 43	113 36 52 76 11 38		North Brookfield,	81 89 44 47 501	300 175 63 103 967	-

Fifth'District.	Jonas Bemis of Charlton, Repub- lican.	Alexis Boyer, Jr., of Southbridge, Democratic.	All others.	Jonas Bemis of Charlen, Republicant of Southbridge, of Southbridge, Democratic.
Charlton,	143 454	33 875	-	Sturbridge,         .         .         .         125         69         -           Totals,         .         .         .         .         722         977         -

# Representatives in the General Court — Continued.

## Worcester County - Continued.

Sixth District.	Frank Collette, Jr., of Shener, Republican. Harry E. Sargent of Leice ster, Democratic. All others.	Sixth District - Con.	Frank Collette, Jr., of Spiencer, Republican. Harry E. Sargent of Leicester, Democratic. All others.
Auburu,	98 125 -	Paxton,	34 14 - 660 343 -
Precinct 1,	74   127   - 29   117   - 53   66   -	Totals,	948 792 -

Seventh	Di	stric	et.	Henry H. S. Anderson of Dudley, Democratic.	Louis E. Pattison of Webster, Republican.	George M. Wilson of Webster, Social- ist Independent.	All others.	Seventh District – Con.	Henry H. S. Anderson of Dudley, Democratic.	Louis E. Pattison of Webster, Re- publican.	George M. Wilson of Webster, Social- ist Independent.	All others.
Dudley, Oxford,	:	:	:	219 88	177 196	8 12	-	Webster, Totals,	565 872	758	82	-

Eig	ghth	ı Di	stri	ct.			Thomas F. Casey of Uxbridge, Demo- cratic.	Samuel V. Crane of Blackstone, Re- publican.	J. Frank Donabue of Grafton, Dem- ocratic.	Aaron F. Jones of Douglas, Repub- lican.	All others.
Blackstone,											
Precinct 1,							209	292	160	142	-
",							214	108	191	85	-
Donglas, .							131	175	129	198	-
Grafton, .							119	297	291	297	-
Millbury, .							221	210	277	208	-
Shrewsbury, Sutton, -	•	•	•	٠	•	•	4	171	66	164	-
Precinct 1,						.	26	70	58	71	-
11 2							38	45	56	44	-
Uxbridge,		•					305	215	181	205	-
Totals,						.	1,267	1,583	1,409	1,414	-

Representatives in the General Court — Continued.

## Worcester County-Continued.

Ninth District.						Charles L. Aldrich of Northbridge, Prohibition.	William P. Clarke of Milford, Demo- cratic.	S. Alden Eastman of Milford, Re- publican.	Michael T. Flaherty of Northbridge, Democratic,	Napoleon B. Johnson of Milford, Prohibition.	Edward C. Lyford of Upton, Repub- lican.	All others.
Hopedale, . Mendon, .						7	30	352	21	14	352	-
Mendon, .						S	18	78	13	11	71	-
Milford,						9	690	812	520	55	620	2
Northbridge,							194	363	255	18	348	-
Upton, .		•	•	•	•	5	58	213	44	8	237	-
Totals,						83	990	1,818	853	106	1,628	2

Tenth District.	Henry G. Burke of Clinton, Socialist.	William B. Dietz- man of Clinton, Democratic.	Joseph S. Gates of Westborough, Republican.	Gustave C. Kiesling of Clinton, Social- ist.	Charles Mayberry of Clinton, Re- publicau.	Peter F. O'Malley of Clinton, Inde- pendence League.	Thomas H. Reilly of Westborough, Democratic.	All others.
Berlin, Bolton, Boylston, Clinton, Northborough, Southborough, West Boylston, Westborough,	1 132 4 1 	7 7 6 783 29 34 14 62	88 56 51 716 168 124 66 436	96 1 2 -	53 53 816 160 119 67 381	2 2 2 403 14 20 7 63	3 4 2 431 35 34 13 162	1 1
Totals,	146	942	1,705	106	1,726	513	684	2

Eleve	ntb	Dis	stric	et.		William H. Brazier, Jr., of Fitchburg, Socialist.	Henry E. Cowdrey of Fitchburg, Re- publican.	David Curtis Nickerson of Leoninster, Republican.	Augustus D. Parker of Harvard, Democratic.	Frank H. Pope of Leominster, Democratic.	Timothy Richardson of Leoninster, Socialist.	All others.
FITCHBURG Ward 6,	, <u> </u>					87	324	264	182	294	51	-
Harvard, .						1	50	44	42	16	2	-
Lancaster,						2	118	106	18	33	1	i -
Leominster,						51	440	900	210	1,266	103	-
Lunenburg,	•	•			• 1	2	91	58	6	12	ì	-
Totals,					•	143	1,023	1,372	458	1,621	158	-

Representatives in the General Court — Continued.

## Worcester County - Continued.

Twelfth District.	Richard E. Anderson of Fitchburg, Socialist.	Benjamin A. Cook of Fitchburg, Re- publican.	Horace M. Kendall of Fitchburg, Democratic.	M. Fred O'Connell of Fitchburg, Democratic.	James D. Ryan of Fitchburg, So- cialist.	Frank S. Stone of Fitchburg, Re- publican.	All others,
FITCHBURG,— Ward 1,	30 103 33 36 29	242 270 336 402 292	302 280 159 101 189	376 392 272 229 258	68 100 35 38 39	213 237 303 330 289	-
Totals,	231	1,542	1,031	1,527	280	1,372	

Thirteenth District.	aniel E. Denny Worcester, R publican.	Frank P. Ryan of Worcester, Dem- ocratic.	All others.	[판정취 [호존 회 ]	All others.
Worcester, — Ward I, Precinct I,	310 68 335 269	42 139 78 36		V aCESTER,— Ward 2, Precinct 1,	-
Totals,	982	295	-	Totals, 378 873	-

Fifteenth District.						Cornelius J. Car- mody of Worces. ter, Democratic.	All others.	John F. McGrath of Wortester, Democratic.
WORCESTER,— Ward 3, Preclinet 1  " 3, " 2  " 3, " 3  " 3, " 4  Totals,	,	•		:		190 237 195 171 793	3 3	WORCESTER, — Ward 4, Precinct 1,

Representatives in the General Court — Concluded.

## Worcester County-Concluded.

Seventeenth District	·	John H. Thompson of Worcester. Democratic.	All others.	Oscar C. Hammarster, Republican. Clarke A. Orstrom of Worcester. Democratic.	_
WORCESTER,— Ward 5, Precinct 1,		245 262 349 270 1,126	-	WORCESTER, — Ward 6, Precinct 1,	

Nineteenth Dist	riet.	Andrew E. O'Connell of Worcester, Democratic.	Lucian B. Stone of Worcester, Re- publican.	"All others.	Twentieth Distr	ict.		James E. Hogan of Worcester, Dem- ocratic.	John H. Pickford of Worcester, Re- publican.	All others.
WORCESTER, — Ward 7, Precinct 1,		97 94	244 240 206 208 898		WORCESTER, — Ward 8, Precinct 1,	:	: : :	92 80 58 69 299	204 185 321 310	

Twenty-first Distr	rict.	Henry E. Dean of Worcester, Re- publican.	William H. Goggin of Worcester, Democratic.	All others.	Twenty-second District.	Timothy H. Murphy of Worcester, Democratic.	Robert M. Wash- burn of Worces- ter, Republican.	All others.
WORCESTER,— Ward 9, Precinct 1, " 9, " 2, " 9, " 3, " 9, " 4,  Totals,	· · ·	171 223 289 240	116 60 44 58 278	-	WORCESTER, — Ward 10, Precinct 1,  " 10, " 2, " 10, " 3, " 10, " 4,  Totals,	. 51 . 53 . 66 . 29	217 297 285 370 1,169	1 - 1

# District Attorney.

#### Northern District.

Cities and	•	John J. Higgins of Somerville, Inde- pendence League. Republican.	John J. McClure, Jr., of Lowell, Democratic.	All others.	John J. Higgins of Somerville, Inde-Republican. John J. McClure, Jr., of Lowell, Democratic.	All others		
Acton,				198 825 57 206 392 296 392 274 5,889 357 453 209 2,086 1,329 151 288 244	47 193 11 71 100 18 100 93 10 93 3,724 16 146 163 134 10 208 8628 38 109 109	5	Maynard,         455         226           MEDFORD,         1,840         343           MELROSE,         1,736         215           Natick,         1,105         703           Newtons,         3,401         963           North Reading,         82         12           Pepperell,         195         88           Reading,         753         106           Sherborn,         96         18           Shirley,         115         20           Somekville,         6,098         1,63           Stow,         88         13           Sudbury,         84         17           Tewksbury,         120         32           Townsend,         151         17           Tyngsborough,         59         11           Waltrilam,         2,750         96           Watertown,         1,070         59           Wayland,         242         85	
Hudson, Lexington, Lincoln, Littleton, LOWELL, MALDEN, MARLBOROUGH,	:		:	668 497 95 97 5,008 3,287 1,636	251 111 26 26 4,193 726 675		Westford,     198     5       Weston,     209     27       Wilmington,     105     14       Winchester,     636     165       WOBURN,     1,081     68       Totals,     49,513     19,143	1 2

#### Eastern District.

Cities ar	ıd	Tow	ns.	Clarence O. Libby of Merrimac, Socialist.	W. Scott Peters of Haverhill, Re- publican.	All others.	Cities and — Con.		vns		Clarence O. Libby of Merrimac, Socialist.	W. Scott Peters of Haverhill, Re- publican.	All others.
Amesbury,				182	718	_	Methuen,				128	659	_
Andover, .				96	666	J	Middleton, .				4	82	_
Beverlá,				200	1,448	1	Nahant,			.	12	140	-
Boxford,				2	67		Newbury, .				12	132	-
Danvers, .				142	683	-	NEWBURYPORT,				356	1,351	-
Essex, .				22	148	-	North Andover,				81	371	-
Georgelown,				48	210	-	Peabody,				331	1,107	-
GLOUCESTER,				331	2,308	-	Rockport, .				89	422	-
Groycland,				49	126	-	Rowley,				17	198	-
Hamilton,				10	165	-	SALEM,				680	3,483	-
HAVERIHLL,				891	2,767	-	Sallsbury, .	٠			69	88	-
Ipswich, .				50	470	-	Saugus,				113	606	-
LAWRENCE,				1,144	4,212	-	Swampscott, .				68	571	-
LYNN,				1,538	6,327	-	Topsfield,				11	103	-
Lynnfield,				14	105	-	Wenham,				5	103	-
Manchester,				37	262	-	West Newbury,				39	162	-
Marblehead,				287	923								
Merrimac,				75	151	_	Totals, .				7,433	31,334	2

# District Attorney - Continued.

# Southern District.

Cities	and	То	wns	3.	James M. Swift of Fall River, Re- publican.	All others.	Cities and Towns — Con.  Con.	All others.
Acushnet, .					92	_	Nantucket, 384	-
Attleborough,					1,340	-	NEW BEDFORD, 5,696	8
Barnstable.					603	- 1	North Attleborough,	1 -
Berkley, .					74	-	Norton, 106	-
Bourne, .					212	-	Oak Bluffs, 87	_
Brewster, .					73	- 1	Orleans, 95	-
Chatham, .					183	-	Provincetown, 260	
Chilmark, .					26		Raynham,	- 1
Dartmouth, .					174	-	Rehoboth, 59	
Dennis, .					249	-	Sandwich, 152	
Dighton,					101	- 1	Seekonk, 57	
Eastham, .					63	-	Somerset, 164	
Easton, .					303		Swansea, 144	
Edgartown, .					119	-	TAUNION, 2,886	
Fairhaven,					335	- 1	Tisbury,	. 1
FALL RIVER,					8,040	1	Truro, 64	-
Falmouth, .					344	-	Wellfleet, 87	-
Freetown.					116	-	West Tisbury, 51	
Gay Head,					25	- 1	Westport, 173	
Gosnold, .					11	-	Yarmouth, 214	-
Harwich, .					202	-		
Mansfield, .					382	-	Totals,	5 11
Mashpee, .					48	-		

#### Southeastern District.

Cities	Т	own	s.		Thomas E. Grover of Canton, Demo- cratic. Republi- can.	All others.	Thomas E. Grover of Canton, Demo- cratic. Republican.	All others.	
Abington,						558	-	Holbrook,	_
Avon,						216	-	llull,	-
Bellingham,		•	•	•		104	- 1	Ilyde Park, 1,325	6
Braintree,	•	•	•	•	•	630	2	Kingston,	_
Bridgewater,	٠	•	٠	•	•	374	1	Lakeville, 28	_
Brockton,	•	•	•	•	•	4,753	6	Marion, 87	-
Brookline,	•	•	•	•	•	2,686	-	Marshfield, 109	-
Canton, .	•	•	•		•	474	1	Mattapoisett, 88	-
Carver, .	•	•	•	•		48	-	Medfield, 170	-
Cohasset, .	•	٠				333	- 1	Medway, 212	-
Dedham,	•	•	•	•	•	850	1	Middleborough, 534	1
Dover,	•	•	•	•	•	54		Millis,	-
Duxbury,		٠	•			134		Milton, 693	.5
East Bridgewa	ter,		•			186	-	Needham, 384	, 3
Foxborough,						298	-	Norfolk, 64	-
Franklin, .						420	-	Norwell, 99	-
Halifax, .						35		Norwood,	-
Hanover, .						120	-	Pembroke,	-
Hanson, .						84	-	Plainville, 144	-
Hingham,						459	-	Plymouth, 824	-

## District Attorney - Continued.

## Southeastern District - Concluded.

Cities and Towns.						Thomas E. Grover of Canton, Demo- cratic, Republi- can.	All others.	Cities an	ıd To	owi	15 <del></del>	Con.		Thomas E. Grover of Canton, Demo- cratic. Republi- can.	All others.
Plympton,						43	-	Wareham,						154	-
QUINCY,						2,660	]	Wellesley.						394	1
Randolph,				•	•	419	-	West Bridger					٠	105	-
Rochester,					•	34	-	Westwood,						107	-
Rockland,						434	-	Weymouth,			•	•		1,053	2
Scituate, .						168	-	Whitman, .				•		609	17
Sharon, .						296	-	Wrentham,						146	-
Stoughton,						825	-								
Walpole, .						393	1	Totals,						26,890	35

#### Middle District.

Cities and I	ns.		George E. O'Toole of Clinton, Dem- ocratic.	George S. Taft of Uxbridge, Re- publican.	All others.	Cities and Tov	vns	- Co	n.	George E. O'Toole of Clinton, Dem- ocratic.	George S. Tuft of Uxbridge, Re- publican.	17. 17.	
Ashburnham, .				38	160	_	Northborough,				33	190	
Athol				168	582	-	Northbridge, .				184	481	-
Auburn				81	133	-	Oakham,				7	56	-
Barre,				30	197	- 1	Oxford,				66	207	١.
Berlin,				4	91	- 1	Paxton,				4	42	١.
Blackstone				405	320	-	Petersham, .				19	80	١.
Bolton,				5	61	- 1	Phillipston				2	27	١.
Boylston,				5	60	- 1	Princeton, .				1	7.7	١.
Brookfield,				7.5	172	-	Royalston, .				9	55	١.
Charlton,				42	128	- 1	Rutland,				21	72	١.
Clinton,				850	879	-	Shrewsbury, .				37	195	١.
Dana				4	36	-	Southborough,				45	143	١.
Douglas,				98	254	1	Southbridge, .				656	593	١.
Dudley,				165	194	- 1	Spencer,				341	508	١.
FITCHBURG.				1,173	2,326	- 1	Sterling				17	152	١.
fardner,				282	924	-	Sturbridge				63	120	١.
irafton,		· ·		120	382	-	Sutton				66	164	١.
lardwick.	Ĭ.			80	152	-	Templeton, .				64	251	١.
larvard	·	•	:	16	76	- 1	Upton				48	284	١.
lolden	•			38	238	2	Uxbridge, .	·			131	361	1.
lopedale,	•		·	30	394	<u>-</u>	Warren,		·		122	245	١.
Hubbardston				22	80	_	Webster,	·	·		505	731	١.
Lancaster,		·	:	26	138	1	West Boylston,				20	75	١.
Leicester, .	•			198	-248	-	West Brookfield.	Ċ			37	99	١.
Leominster, .	•	•		446	1.151	1	Westborough, .				118	462	١.
Lunenburg.	•	•	•	10	96	1	Westminster, .	Ċ			13	149	١.
Mendon,	•	•	Ċ	12	93	- 1	Winchendon.	Ċ			130	456	١.
Milford,	:	•	:	667	762	-	WORCESTER	:		:	4,828	8,275	١.
Millbury,	•	•	•	189	297		THE PART OF THE PA	•	•	•			_
New Braintree,	•	•	:	12	39	_	Totals, .				12,968	25,429	١,
North Brookfield,	•	•	•	90	263		10000-	•	•	•	,	,	1

## District Attorney - Continued.

## Western District.

Cities and Towns.	Thomas F. Cassidy of Adams, Demo- cratic.	Frank N. Morse of Chicopee, Socialist.	Stephen S. Taft of Springfield, Re- publican.	All others.	Cities and Towns - Con.	Thomas F. Cassidy of Adams, Democratic.	Frank N. Morse of Chicopee, Socialist.	Stephen S. Taft of Springfield, Republican.	All others.
Adams, Agawam, Altord, Bekekt, Beeket, Blandford, Brimfield, Cheshire, Chester, Chester, Clarksburg, Dalton, East Longmeadow, Egremont, Florida, Granville, Granville, Hampden, Hampden, Hancock, Hinsdale, Holland, HotYoke, Lanesborough, Lee, Lenox, Longmeadow, Monson, Monterey, Montgomery,	976 90 26 13 8 6 142 44 856 38 199 22 41 463 463 14 16 95 12,581 28 28 28 171 21 171 27 31	51 11 12 2 3 3 2 88 - 14 2 1 19 3 3 2 2 1 1 4 9 1 1 1 1 1 1 1 1 1 1 1 1 1 1 1 1	335 181 166 68 444 566 899 99 818 43 2399 80 86 34 499 470 470 228 136 60 228 136 81 149 149 149 149 149 149 149 149 149 14		Mount Washington, New Ashford, New Marlborough, North Adams, Otis, Palmer, Peru, Pritsfield, Russell, Sandisfield, Savov, Sheffield, Southwick, Strangfield, Tyringham, Wales, Washington, West Springfield, West Stockbridge, West Stockbridge, Willamstown, Willamstown, Windsor, Totals,	1 5 1 1 5 1 1 1 1 1 1 1 1 1 1 1 1 1 1 1	152 1412 1412 1414 142 144 144 152 144 148 148 148 148 148 148 148 148 148	11 10 57 886 40 410 23 1,662 29 43 41 133 153 64 5,130 169 9 38 42 18 45,130 19 19 18 18 18 18 18 18 18 18 18 18	1 1 2

#### Northwestern District.

Cities and Towns.	Richard W. Irwin of Northampton, Republican.	William J. Reilley of Amherst, Dem- ocratic.	All others.	Cities and To	wns.	– Co	n.	Richard W. Irwin of Northampton, Republican.	William J. Reilley of Amherst, Dem- ocratic.	All others.
Amherst, Ashfield, Belchertown, Bernardston, Buckland, Charlemont, Chesterfield, Colrain, Conway, Cummington, Deerfield, Easthampton, Eufledd, Erving, Gill, Goshen,	146 89 107 125 57 99 116 80 61 513 107	86 10 27 13 42 10 9 14 30 16 41 228 7 30 5 3		Granby, Greenfield, Greenwich, Hadley, Hatfield, Hawley, Heath, Huntington, Leverett, Leyden, Middlefield, Monroe, Monroe, New Salem, Northfield,				67 784 30 109 76 31 27 103 30 31 28 16 395 38 1,511 106	12 296 77 18 33 19 9 9 40 8 8 8 5 - 284 1 686 28	1 1

# District Attorney — Concluded.

#### Northwestern District - Concluded.

Cities and T	Гow	ns.	Richard W. Irwin of Northampton, Republican.	William J. Reilley of Amherst, Dem- ocratic.	All others.	Richard W. Irwin of Northampton.  Republican.  William J. Reilley of Amherst, Denoversite.
Orange,	:		 616 26 38 17 38 174 22 425 75 76	102 6 3 3 5 29 1 85 20 10		Ware,     466     327       Warwick,     21     6       Wendell,     27     8       Westhampton,     30     3       Whately,     48     23       Williamsburg,     149     115       Worthington,     57     5    Totals,  7,831  2,758

#### Suffolk District.

Cities and Towns.	Charles E. Burbank of Boston, So- cialist.	Joseph A. Dennison of Boston, Demo- cratic.	John B. Moran of Boston, Inde- pendence League. Non-Partisan.	Walter A. Webster of Boston, Re- publican.	All Others.	Cities and Towns — Con.	Charles E. Burbank of Boston, So- cialist.	Joseph A. Dennison of Boston, Demo- cratic.	John B. Moran of Boston. Inde- pendence League. Non-Partisan.	Walter A. Webster of Boston, Re- publican.	All others.
Boston, .	686	16,804	46,544	20,125	ı	Winthrop, .	5	213	515	631	-
Chelsea, . Revere, .	63 19	609 278	$\frac{2,401}{1,102}$	$\begin{bmatrix} -1,386 & -581 & -581 \end{bmatrix}$	-	Totals, .	773	17,904	50,562	22,723	1

## Sheriff.

# County of Barnstable.

Cities and Towns.		Ulysses A. Hu Barnstable, publican.	Henry M. Pero of Orleans, publican In pendent.*	All others.	Cities and Towns  — Con.  Hamstable, publican.  Henry M. Perro, P	All others.		
Barnstable, .				507	352	1	Orleans,	-
Bourne, .		•		137	120	- 1	Provincetown, 149 179	-
Brewster, .	•	•		10	92	-	Sandwich, 130 105	
Chatham, .				74	165	-	Truro, 32   38	-
Dennis, .				142	153	-	Wellfleet, 27 99	-
Eastham, .				22	65	-	Yarmouth, 138   117	-
Falmouth, .				212	243			
Harwich, .				46	238	-	Totals, 1,704   2,071	2
Mashpee, .				42	14	-		

#### County of Berkshire.

Cities and To	wns.	Joseph H. Maloney of Great Barring-	ton, Democratic.  John Nicholson of Pittsfield, Republican.	All others.	Joseph H. Maloney of Great Barring-ton, Democratic. John Nicholson of Pittsfield, Republican.
Adams, Alford, Becket, Cheshire, Clarksburg, Dalton, Egremont, Florida, Great Barrington, Hancock, Hinsdale, Lanesborough, Lee, Lenox, Monterey, Mount Washington, New Ashford,		5	80 826 25 19 8 74 85 127 70 39 271 49 87 3 36 48 459 117 41 650 166 10 42 4 9 6 11		New Martborough,         39         53         -           NORTH ADAMS,         898         1,442         -           Oits,         7         41         -           Peru,         15         32         -           PITTSFIELD,         1,391         2,201         -           Richmond,         10         29         -           Sandisfield,         17         44         -           Savoy,         10         44         -           Shetfield,         119         153         -           Stockbridge,         87         181         -           Tyringham,         19         42         -           Washington,         4         23         -           West Stockbridge,         70         98         -           Williamstown,         128         284         -           Windsor,         17         53         -           Totals,         4,608         7,407         -

<sup>\*</sup> Nomination Paper.

# Sheriff — Continued.

#### County of Bristol.

Cities and T	Гоv	vns.	•	Edwin H. Evans of Taunton, Demo- cratic. Republi- can.	Charles H. Wilson of Fall River, Pro- hibition.	All others.	Edwin H. Evans of Tantton. Denocartic. Republicant. Charles H. Wilson of Fall River, Pro-	All others.
Acushnet, . Attleborough, Berkley, . Dartmouth, . Dighton, . Easton, . Fairhaven, . FALL RIVER, Freetown				80 1,285 70 157 109 351 312 7,014 110	9 174 7 16 2 21 43 1,404	1	North Attleborough,         703         77           Norton,         106         6           Raynham,         70         11           Rehoboth,         58         6           Seekonk,         56         4           Somerset,         153         4           Swansea,         126         18           TAUNTON,         3,121         238           Westport,         141         30	
Mansfield, . NEW BEDFORD,	:	:	:	356 5,181	49 881	3	Totals, 19,559 3,017	4

## County of Dukes County.

Cities and Towns.	Jason L. Pexter of Edgartown, Re- publican.	All others.	Jason L. Dexter of Edigatiown, Republicant.
Chilmark,	131	2 -	Tisbury, 109 2 7 46 7
Edgartown,	26 12 94	-	Totals, 445 11

#### County of Essex.

			00411	- 3	or Beeck.				
Cities and Towns.	Sanuel A. Johnson of Salem, Deno- cratic. Republi- can.	Jason Spofford of Amesbury, So- cialist.	Alphens E. Tuttle of Gloucester, Prohibition.	All others.	Cities and Towns – Con.	Samuel A. Johnson of Salem, Demo- cratic, Republi- can.	Jason Spofford of Amesbury, So- cialist.	Alphens E. Tuttle of Gloncester, Prohibition.	All others.
Amesbury, Andover, Bryerry, Bryerry, Broford, Danvers, Essex, Goorgeown, Goorgeown, Groveland, Hamilton, HAVERHILL, Ipswich, LAWRENCE,	695 692 1,528 66 740 152 224 1,982 150 173 2,706 466 5,062	186 38 120 1 90 12 35 192 15 4 715 24 623	25 32 52 3 20 9 10 327 7 3 172 28 200		LYNN, Lynndeld, Manchester, Marblehead, Merrimae, Methuen, Middleton, Nahant, Newbury, NEWBURY PORT, North Audover, Peabody, Rockport,	 6,820 112 280 1,080 194 659 80 146 133 1,308 414 1,317 349	743 5 11 122 29 74 2 3 7 258 24 187 69	467 5 24 54 13 49 3 1 1 62 9 43 74	

## Sheriff - Continued.

#### County of Essex-Concluded.

Cities and Towns – Con.	Samuel A. Johnson of Salem, Demo- cratic. Republi- can.	Jason Spofford of Amesbury, So- cialist.	Alpheus E. Tuttle of Gloncester, Prohibition.	All others.	Cities and Towns – Con.		Sanuel A. Johnson of Salem, Demo- cratic. Republi- can.	Jason Spofford of Amesbury, So- cialist.	Alpheus E. Tuttle of Gloucester, Prohibition.	All others,
Rowley,	192 3,957 108 575 570	13 282 27 75 36	5 112 16 53 34	-	Topsfield, Wenham, West Newbury, Totals,	:	98 111 168 33,307	$ \begin{array}{c c} 2 \\ 3 \\ 24 \\ \hline 4,001 \end{array} $	6 5 12 1,936	2

## County of Franklin.

Cities and Towns.					Isaac Chenery of Montague, Demo- cratic. Republi- can.	All others.	Cities an	d T	'owr	ıs —	Con.	Isaac Chenery of Montague, Demo- cratic. Republi- can.	All others.	
Ashfield, . Bernardston, Buckland, Charlemont, Colrain, Conway, Decrifeld, . Erving, . Gill, . Greenfield, . Hawley, . Heath, . Leverett, . Levden, .						90 95 129 120 103 139 180 102 82 950 32 34 38 40	1 - 3	Monroe, Montague, New Salem, Northfield, Orange, Rowe, Shelburne, Shutesbury, Sunderland, Warwick, Wendell, Wataly,					 17 533 37 127 657 657 39 194 21 81 26 36 58	18

#### County of Hampden

Cities and Towns.	Embury P. Clark of Springfield, Re- publican.	Daniel J. O'Neil of Holyoke, Demo- cratic.	Joseph Orr of Chicopee, Socialist.	All others.	Cities and Towns – Con.	Embury P. Clark of Springfield, Republican.	Daniel J. O'Neil of Holyoke, Demo- cratic.	Joseph Orr of Chicopee, Socialist.	All others.
Agawam, Blandford, Brimfield, Chester, CHICOPEE, East Longmeadow, Granville, Hampden, Holland, HOLYOKE, Longmeadow, Ludlow, Monson,	 185 47 56 110 844 78 50 37 16 2,134 89 138 295	88 8 9 26 734 22 16 13 1 2,675 23 58 142	8 2 8 358 3 - 2 182 3 5		Montgomery, Palmer, Russell, Southwick, Springfield, Tolland, Wales, West Springfield, Westfield, Wilbraham, Totals,	 25 391 45 66 5,423 8 45 452 1,238 75	215 19 21 2,974 2 24 280 716 13 8,081	1 29 - 1 479 1 1 45 61 - - 1,198	1 - 2 1 - 4

# Sheriff — Continued.

### County of Hampshire.

Cities	and	. To	wns	· .	Jairus E. Clark of Northampton.Republican.	All others.	Cities and	Т	own	s – (	Con.	Jairus E. Clark of Northampton, Republican.	All others.
Amherst, .					426	- 1	NORTHAMPTON,					1,685	2
Belchertown,						-	Pelham, .					29	_
Chesterfield,					58	- 1	Plaintield, .					40	_
Cummington,					87	- 1	Prescott,					20	-
Easthampton,					631	-	South Hadley,					442	-
Entield, .					109	-	Southampton,					94	
Goshen, .					41	-	Ware,					631	-
Granby,					72	-	Westhampton,					33	_
Greenwich, 🕡					34	-	Williamsburg,					192	
Hadley, .		٠		•	117	- [	Worthington,					53	-
Hatñeld, 🗼					93	-							
Huntington,		•			120	-	Totals, .					5, 193	-2
Middlefield, .					31	-							

#### County of Middlesex.

Cities and Towns.		John R. Fairbairn of Cambridge, Republican.	Albion A. Weeks of Cambridge, Pro- hibition.	George W. Wilkins of Carlisle, Dem- ocratic.	All others.	Cities and Towns - Con.	John R. Fairbairn of Cambridge, Republican.	Albion A. Weeks of Cambridge, Pro- hibition.	George W. Wilkins of Carlisle, Dem- ocratic.	All ofhers
Acton, . Arlington, . Arlington, . Arlington, . Ashlay, . Ashland, . Ayer, . Bedford, . Bednont, . Billerica, . Boxborough, . Burlington, . Cambridge, . Carlisle, . Cambridge, . Carlisle, . Concord, . Dracut, . Dunstable, . Everett, . Framingham, . Groton, . Holliston, . Hopkinton, . Hudson, . Lexington, . Lincoln, .		203 842 60 197 177 95 400 281 30 54 6,201 29 339 412 207 1,877 1,194 268 228 244 544 588 14	3 34 22 7 13 14 14 14 15 15 15 15 15 15 15 15 15 15 15 15 15	50 189 10 70 102 20 98 9 8 3,311 27 123 157 12 345 640 35 116 203 207 102	2 1	Natick, Newton, North Reading, Pepperell, Reading, Sherborn, Shirley, Somerville, Stoneham, Stow, Sanfbury, Tewksbury, Tewksbury, Townsend, Tyngsborough, Wakefield, Waltilam, Waterlown, Wayland, Westford, Westford,	1,760 1,637 1,637 1,637 1,8362 1,89 1,741 1,95 1,685 1,685 1,758 1,85 1,1025 1,025 1,025 1,025 1,025 1,025 1,025 1,025 1,025 1,025 1,025 1,025 1,025 1,037 1	26 60 64 74 129 3 6 22 5 1 244 77 22 5 8 5 49 13 6 44 4	287 364 202 717 807 193 100 186 20 100 15 20 103 104 105 20 106 85 87 15 15	3
Littleton, LOWELL, MALDEN, MARLBOROUGH,		95 4,960 2,970 1,402	306 167 63	30 3,881 798 749	- 1 -	Winchester,	670 992 47,068	18 30 2,180	159 711 18,784	12

NUMBER OF VOTES RECEIVED BY EACH CANDIDATE FOR A STATE OFFICE AT THE ANNUAL STATE ELECTION, NOV. 5, 1907 — Continued.

### Sheriff — Continued.

### County of Nantucket.

		C	itie	s ar	ıd T	'owı	ns.				Josiah F. Barrett of Nantucket, Republican Citi- zeus.*	All others.
Nantucket,											460	_
Totals											460	

### County of Norfolk.

Cities and	To	wns.	Edward F. Brault of Quincy, Social- ist.	Sanuel II. Capen of Dedham, Demo- cratic. Repub- lican.	All others.	Cities a	nd Cor		vns	Edward F. Brault of Quincy, Social-ist.	Samuel H. Capen of Dedham, Demo- cratic. Repub- lican.	All others.
Avon, Bellingham, Braintree, Brookline, Canton. Cohasset, Dedham, Dover, Foxborough, Franklin.	:		 51 5 85 108 58 19 88 2 17 35	201 97 597 2,692 463 324 872 56 276 397	1 - 2 - 1	Needham, Norfolk, Norwood, Plainville, QUINCY, Randolph, Sharon, Stoughton, Walpole, Wellesley,				 43 10 85 2 435 72 21 136 58 28	367 57 713 142 2,428 426 286 742 345 371	
Holbrook, Hyde Park, Medtield, Medway, Millis, Millon,	:	:	48 176 7 16 7 48	223 1,294 172 218 109 690	- - - 1	Westwood, Weymouth, Wrentham, Totals,	:	:		187 5 1,859	110 974 145 15,790	-

### County of Plymouth.

Cities and Towns.	Francis J. Burke of Brockton, Social- ist.	Edward G. Knight of Hull, Prohibi- tion.	Henry S. Porter of Plymouth, Re- publican.	William E. Supple of Scituate, Dem- ocratic.	All others.	Cities and Towns – Con.	Francis J. Burke of Brockton, Social- ist.	Edward G. Knight of Hull, Prohibi- tion.	Henry S. Porter of Plymouth, Re- publican.	William E. Supple of Scituate, Dem- ocratic.	All others.
Abington, Bridgewater, BrockTon, Carver, Duxbury, East Bridgewater, Halifax, Hanover, Hanson, Hingham, Hull, Kingston, Lakeville, Marion, Marshfield,	90 19 1,268 1 4 26 - 9 13 10 1 1 2 1 1 3 1	26 13 140 3 2 3 1 7 4 31 14 6 1 4 5	502 348 3,916 46 137 170 34 120 777 429 104 205 299 77	135 67 1,121 7 26 36 3 7 5 117 33 34 4 4 13	1	Mattapoisett, Middleborough, Norwell, Pembroke, Plymouth, Plympton, Rochester, Rockland, Sciluate, Wareham, West Bridgewater, Whitman, Totals,	32 3 1 86 1 103 15 12 134	1 4 30 1 2 1 1 5 19 4 29 400	101 519 95 76 876 43 43 413 142 113 105 494	12 100 17 8 159 3 2 110 73 54 16 170 2,339	1 3

Number of Votes received by Each Candidate for a State Office at the Annual State Election, Nov. 5, 1907 — Continued.

### Sheriff - Concluded.

### County of Suffolk.

Cities and Towns.	James Donovan of Boston, Demo- cratic.	Charles W. Good- win of Boston, Prohibition.	Fred H. Seavey of Boston, Republi- can.	John Weaver Sher- man of Boston, Socialist.	All others.	Cities and Towns — Con.	James Donovan of Boston, Demo- cratic.	Charles W. Goodwin of Boston, Prohibition.	Fred H. Seavey of Boston, Republi- can.	John Weaver Sherman of Boston, Socialist.	All others.
Boston, Chelsea, Revere,	36,081 1,416 596	699 58 33	43,986 2,789 1,247	1,827 115 59	1 -	Winthrop, . Totals, .	$\frac{288}{38,381}$	807	1,039	2,013	<u>-</u>

### County of Worcester.

Cities and Towns.	Robert H. Chamber- lain of Worcester, Republican.	James Fisher of Uxbridge, Demo- eratic.	All others.	Cities and Tov	vns	— Co	n.	Robert H. Chamber- lain of Worcester, Republican.	James Fisher of Uxbridge, Demo- cratic.	All othone
Ashburnham,	58 62 169 132 932 33 228 201 2,223 915 358 157 73 238 381 81 111 1234	52 186 82 32 3 308 12 5 41 714 126 126 152 76 19 40 40 40 40 205 205 205 314 215 215 215 215 215 215 215 215 215 215	1	Northborough, Northbridge, Oakhann, Oxford, Paxton, Patrosham, Phillipston, Princeton, Royalston, Rutland, Southbridge, Southbridge, Speneer, Sterling, Sturbridge, Sutton, Templeton, Uyton, Uxbridge, Warren, West Brookiield, Westborough, Westborough, Westborough,				185 448 56 196 89 80 27 757 75 199 148 158 2522 144 2227 743 777 99 488	39 239 5 5 5 20 2 3 10 19 39 39 626 75 76 75 60 297 196 40 112 40 112 40 112 40 112 40 112 40 112 40 112 40 112 40 112 40 112 40 112 40 112 40 112 40 112 40 112 40 112 40 40 40 40 40 40 40 40 40 40 40 40 40	
Mendon,	72 730 290	35 710 203 14 94	-	Winchendon, . WORCESTER, .	:	:	:	466 8,344 25,166	143 4,616 13,022	

NUMBER OF VOTES RECEIVED BY EACH CANDIDATE FOR A STATE OFFICE AT THE ANNUAL STATE ELECTION, Nov. 5, 1907 - Concluded.

### Register of Probate and Insolveney.

(To fill vacancy.)

### County of Plymouth.

Cities and Towns.	Summer A. Chapman of Hanson, Prohibition. Republican.	Oliver Cushman of Brockton, Demo- cratic.	All others.	Cities and Towns — Con.	of Ha bition can. Cushn: cton, I	All others.
Abington,	469	194	_	Mattapoisett,	98 15	_
Bridgewater,	357	78	_	Middleborough,	504 143	-
Brockton	3,508	2,101	7	Norwell,	95   18	
Carver,	44	9	-	Pembroke,	90 10	
Duxbury,	125	35	-	Plymouth,	803 242	
East Bridgewater,	168	55		Plympton,	40 3	-
Halifax,	32	4		Rochester,	41 3	-
Hanover,	133	9	-	Rockland,	434 143	
Hanson,	96	12	-	Scituate,	155 - 42	
Hingham,	431	125	-	Wareham,	122 - 60	
Hull,	91	40	-	West Bridgewater,	103 - 28	
Kingston,	195	41	-	Whitman,	492 257	1
Lakeville	27	6	-	_		
Marion,	76	17	-	Totals,	8,847 3,701	$\pm 8$
Marshfield	118	11	-			

### Register of Probate and Insolvency.

(To fill vacancy.)

### County of Suffolk.

Citie Tov				Arthur W. Dolan of Boston, Demo- eratic.	Patrick Mahoney of Boston, Social- ist.	David T. Montagne of Boston, Repub- lican.	All others.	Cities and Towns – Con.	Arthur W. Dolan of Boston, Demo- eratic.	Patrick Mahoney of Boston, Social- ist.	David T. Montagne of Boston, Repub- lican.	All others.
Boston, Chelsea, Revere,	:	:	:	39,996 1,514 624	2,89I 195 105	36,599 2,339 1,132	1 -	Winthrop, Totals,	262 42,396	3,214	1,020	-

Article of Amendment to the Constitution authorizing the Governor, with the Consent of the Council, to remove Justices of the Peace and Notaries Public (Chapter 123, Resolves of 1907).

### County of Barnstable.

Cities	aı	nd T	'owı	ns.	Yes.	No.	Cities an	ad '	Tow	ns-	– Cor	١.	Yes.	No.
Barnstable, Bourne, . Brewster, Chatham, Dennis, . Eastham, Falmouth, Harwich, Maslmee.	:	:	:	:	256 85 34 60 88 24 193 81	78 57 6 88 19 89 67 17	Orleans, Provincetow Sandwich, Truro, Welffleet, Yarmouth, Totals,	n,		:	:	:	43 126 91 23 39 84 1,237	13 53 22 7 51 492

### County of Berkshire.

					1						
				635	147					25	15
				15	8	NORTH ADAMS, .				1,193	208
				43	10	Offis,			.	17	6
				94	20	Peru,					7
				34	9	PITTSFIELD,				1,587	540
				176	47	Richmond,				8	5
				37	11	Sandisfield,				22	13
				14	2	Savoy,				21	3
					122					107	24
				31	9	Stockbridge,				127	29
				78	20	Tyringham,				19	5
				34	8	Washington, .				13	2
				256	55	West Stockbridge,				77	17
					33						43
					10	Windsor,				35	4
gton,			٠.	8	1						
				6	2	Totals,			.	5,474	1,435
	ton,	ton,	ton,	ton,	15 43 43 43 443 443 444 45 46 47 47 47 48 47 48 48 48 48 48 48 48 48 48 48 48 48 48	15 8 43 10 94 20 34 9 176 47 37 11 14 2 100, 355 122 78 20 78 20 34 8 256 55 176 33 223 10 225 10	15	15	15	15	15   8   NORTH ADAMS,   1,193

### County of Bristol.

Acushnet, .				36	14	North Attlel	oro	ugh,				474	134
Attleborough,				 752	226	Norton, .						52	13
Berkley, .				39	- 8	Raynham,						35	7
Dartmouth, .				77	16	Rehoboth,						28	ā
Dighton, .				41	8	Seekonk,						32	2
Easton,				172	40	Somerset,						100	33
Fairhaven, .				164	65	Swansea,						72	21
FALL RIVER,				 5,390	2,234	TAUNTON,						1,768	471
Freetown, .				45	. 8	Westport,						63	10
Manstield, .				215	50	• •							
NEW BEDFORD,	٠	•	•	3,559	986	Totals,	٠	٠	٠	٠	•	13,117	4,351

### County of Dukes County.

Chilmark, Edgartown,	:			:		7 45	5 7	Tisbury, West Tisbur	·y,	:	:	:	:	45 17	25 3
Gay Head, Gosnold, Oak Bluffs,	:	:	:	:	:	57	7	Totals,	•	٠	•	•	•	186	47

Article of Amendment to the Constitution authorizing the Governor, with the Consent of the Council, to remove Justices of the Peace and Notaries Public (Chapter 123, Resolves of 1907) — Continued.

### County of Essex.

Cities	an	d T	owi	ıs.	i	Yes.	No.	Cities and To	owns.	- Con.	Yes.	No.
Amesbury,						458	102	Methuen, .			. 405	123
Andover,						403	69	Middleton, .			. 40	16
BEVERLY,						853	249	Nahant,		•	. 102	23
Boxford,					•	32	11	Newbury, .			. 55	19
Danvers,				•	•	464	145	NEWBURYPORT,			950	271
Essex, .			•	•	•	.76	23	North Andover,		•	. 240	63
deorgetown,	, •		•	٠	•	124	33	Peabody, .		•	898	178
GLOUCESTE	ĸ,		•	•		1,165	371	Rockport, .		•	. 218 . 69	112 22
Groveland,			•	•	•	68 83	29 14	Rowley,		•		475
Hamilton,	•	•	•	•	•		711	SALEM,		•	. 2,609 . 79	16
HAVERIILL	,	•	•	•	•	$\frac{1,843}{288}$	$\frac{62}{62}$	Salisbury, Saugus,		•	375	118
Ipswich, Lawrence,	•	•	•	•		3,173	1,427	Swampscott,	•	•	424	66
LYNN,		·	•	·		5,354	1,144	Topstield, .	: :		. 60	14
Lynnfield,		i.	- :	Ċ		56	9	Wenham, .			. 57	20
Manchester,						159	35	West Newbury,			. 88	27
Marblehead.						691	161	, , , , , , , , , , , , , , , , , , , ,				
Merrimac,						134	20	Totals, .			. 22,393	-6,178
							- 1					
						Cou	nty of	f Franklin.				
Ashfield,						36	12	Monroe,			. 7	6
Bernardston	,				. 1	45	4	Montague,			. 339	69
Buckland,		٠	٠		. !	70	13	New Salem, .			. 22	1
Charlemont,						54	14	Northfield, .			. 66	- 8
Colrain		٠			•	45	20	Orange, · ·			. 358	75
Conway,		•				57	18	Rowe, .			. 17	5
Deerfield,	•			•	•	97	76	Shelburne, .			. 112	13
Erving, .	٠	٠		•	•	48	14	Shutesbury, .		-		2
Gill,	•	•		•	•	37	9	Sunderland, .		•	. 41	4
Greenfield,	•	•	•	•	•	651	104	Warwick, .		•	. 10	2 8
Hawley,	•	•	•	•	•	13 13	$\frac{4}{2}$	Wendell, .		•	32	21
Heath, . Leverett,	•	•	•	•	•	16	1	Whately, .		•	. 52	21
Leyden, .	:	:	:	:	:	13	1	Totals, .			. 2,225	506
						Cou	nty of	Hampden.				!
Agawam,			_	_		138	32	Montgomery,			. 9	4
Blandford,					:	14	8	Palmer,	. :		. 331	78
Brimfield,					-			Russell,	•	-		8
						2.0					. 37	
Chester.					:	25 55	17	Sonthwick, .	: :	:	. 37 . 35	11
Chester, . Chicopee,			÷	:	:	55 . 901	$\frac{8}{17}$ $\frac{251}{}$	Southwick, . Springfield,	: :	:		
Chester, . CHICOPEE, East Longm	eadc	)w,	:	:		55 . 901 50	251 7	Southwick, .		:	. 35 . 4,696 . 4	887 -
Chester, CHICOPEE, East Longm Granville,	eado	w,	:	:		55 901 50 31	251 7 16	Sonthwick, . SPRINGFIELD, Tolland, . Wales,			35 4,696 4 27	11 887 - 13
Chester, CHICOPEE, East Longm Granville, Hampden,	eado :	ow,	:	:		55 901 50 31 19	251 7 16 8	Sonthwick, . SPRINGFIELD, Tolland, . Wales, . West Springfield,		:	. 4,696 . 4 . 27 . 419	11 887 - 13 82
Chester, CHICOPEE, East Longm Granville, Hampden, Holland,	eade	ow,	:	:		55   901   50   31   19   2	251 7 16 8 2	Sonthwick, SPRINGFIELD, Tolland, Wales, West Springfield, Westfield,		:	. 35 . 4,696 . 4 . 27 . 419 . 1,089	11 887 - 13 82 234
Chester, CHICOPEE, East Longm Granville, Hampden, Holland, HOLVOKE,	:	ow,	:	:		55 901 50 31 19 2 2,404	251 7 16 8 2 705	Sonthwick, . SPRINGFIELD, Tolland, . Wales, . West Springfield,		:	. 4,696 . 4 . 27 . 419	11 887 - 13 82
Chester, . CHICOPEE, East Longm Granville, Hampden, Holland, HOLYOKE, Longmeadov	:	ow,				55 901 50 31 19 2 2,404 57	251 7 16 8 2 705 12	Sonthwick, SPRINGFIELD, Tolland, Wales, West Springfield, Westfield, . Wilbraham, .			. 35 . 4,696 . 4 . 27 . 419 . 1,089 . 52	11 587 13 82 234 13
Chester, . CHICOPEE, East Longm Granville, Hampden, Holland, HOLYOKE, Longmeadov Ludlow,	:	ow,				55 901 50 31 19 2 2,404 57	251 7 16 8 2 705 12 19	Sonthwick, SPRINGFIELD, Tolland, Wales, West Springfield, Westfield,			. 35 . 4,696 . 4 . 27 . 419 . 1,089	11 887 - 13 82 234
Chester, . CHICOPEE, East Longm Granville, Hampden, Holland, HOLYOKE, Longmeadov Ludlow,	:					55 901 50 31 19 2 2,404 57	251 7 16 8 2 705 12	Sonthwick, SPRINGFIELD, Tolland, Wales, West Springfield, Westfield, . Wilbraham, .			. 35 . 4,696 . 4 . 27 . 419 . 1,089 . 52	11 887 13 82 234 13
Chester, CHICOPEE, East Longm Granville, Hampden, Holland, HOLVOKE,	:			:		55 901 50 31 19 2,404 57 117 221	251 7 16 8 2 705 12 19 57	Sonthwick, SPRINGFIELD, Tolland, Wales, West Springfield, Westfield, . Wilbraham, .		:	. 35 . 4,696 . 4 . 27 . 419 . 1,089 . 52	11 887 13 82 234 13
Chester, Chic OPEE, East Longin Granville, Hampden, Holland, HOLYOKE, Longmeador Luillow, Monson,	:	)w,	: : : : :	: : : : : :		55 901 50 31 19 2,404 57 117 221	251 7 16 8 2 705 12 19 57	Sonthwick, SPRINGFIELD, Tolland, Wates, West Springfield, Westfield, Wilbraham, Totals, Hampshire.		: : : : :	. 35 . 4,696 . 4 . 27 . 419 . 1,089 . 52	11 887 13 82 234 13
Chester, Chir Offee, East Longing Granville, Hampden, Holland, Hol.Yoke, Longineadov Ludlow, Monson,  Amherst, Belchertown	: : : : :	ow,	:	: : : : : :		55 901 50 31 19 2 2,404 57 117 221 Cour.	251 16 8 2 705 12 19 57	Sonthwick, SPRINGFIELD, Tolland, Wales, West Springfield, Westfield, Wilbraham, Totals,			35 4,696 4 27 419 1,089 52 10,733	11 887 13 82 234 13 2,472
Chester, Checker, Cast Longin Granville, Hampden, Holland, Hollyoke, Longineadov Ludiow, Monson,  Amherst, Belchertown Chesterfield,	: 	ow,		: : : : : :		55 901 50 31 19 2 2,404 57 117 221 Cour.	251 7 16 8 2 705 12 19 57 14 14 13	Sonthwick, SPRINGFIELD, Tolland, Wales, West springfield, Westfield, Wilbraham, Totals,  Hampshire.  NORTHAMPTON,			35 4,696 27 419 1,089 52 10,733	11 887 13 82 234 13 2,472
Chester, Cherce, Cast Longm Granville, Hampden, Hollvand, Hollvone, Longmeadov Ludfow, Monson, Amherst, Belchertown Chesterfield, Cummingto		ow,				55 901 50 31 19 2,404 57 117 221 Cour.	251 7 16 8 2 705 12 19 57 14 14 13 14	Sonthwick, Spreingfield, Tolland, Wades, West Springfield, Westfield, Wilbraham, Totals,  Hampshire.  NORTHAMPTON, Pelham, Plainfield, Prescott.			. 4,696 . 4,696 . 27 . 419 . 1,089 . 52 . 10,733	11 887 13 82 234 13 2,472
Chester, Chic Orete, East Longing Granville, Hampden, Holland, Hollow, Monson,  Amherst, Belchertown Chesterfield, Cummington Curthur Chesterfield, Cummington Easthampto						55 901 50 31 19 2,404 57 117 221 Cour 245 80 29 48 401	251 7 16 8 2 705 12 19 57 12 19 57 14 13 14 100	Sonthwick, SPRINGFIELD, Tolland, Wates, West Springfield, Westfield, Wilbraham, Totals,  Hampshire.  NORTHAMPTON, Pelham, Plainfield, Prescott, South Hadley,			. 35 4,696 . 47 . 419 . 1,089 . 52 . 10,733	11 887 13 82 234 13 2,472 617 3 3 6 6 84
Chester, Chie of Eest Longin Granville, Hampden, Holland, Holland, Luflow, Monson,  Amherst, Belchertown, Chesterfield, Cummington Easthampto Eutiled, Luflow, Easthampto Eutiled,						55 901 31 19 2 2,404 57 117 221 Cour 245 80 29 48 401 66	251 7 16 8 8 7 7 19 57 12 19 57 14 13 14 10 10 10 10 11 11 11 11 11 11	Sonthwick, SPRINGFIELD, Tolland, Wales, West Springfield, Westfield, Wilbraham, Totals,  Hampshire.  NORTHAMPTON, Pelham, Plainfield, Prescott, South Hadley, Southampton,		:	. 35 . 4,696 . 27 . 419 . 1,089 . 52 . 10,733	11 887 13 82 234 13 2,472 617 3 3 6 6 84 5
Chester, Chir Offee, East Longing Granville, Hampden, Holland, Holland, Longineadov Lurhow, Monson,  Amherst, Belchertown Chesterfield, Cummington Easthampto Eufield, Goshen,						55 901 31 19 2 2,404 517 117 221 Cour 245 80 29 48 401 66 19	251 71 16 8 2 705 12 19 57 aty of  50 14 13 14 100 5	Sonthwick, Spreingfield, Tolland, Wades, West Springfield, Westfield, Wilbraham, Totals,  Hampshire.  NORTHAMPTON, Pelham, Plainfield, Prescott, South Hadley, Sonthampton, Ware,		:	. 35 . 4,696 . 27 . 419 . 1,089 . 52 . 10,733	11 887 13 82 234 13 2,472 617 3 6 84 5 80
Chester, Chife Open East Longin Granville, Hampden, Holland, Hollyoke, Longineador Ludlow, Monson,  Amherst, Belchertown Chesterfield, Cummingtor Easthampto Enfield, Goshen, Granby,						55 901 31 19 2 2,404 57 117 221 Cour. 245 80 29 48 401 66 19 37	251 76 88 8 2 705 12 19 57 aty of 50 14 13 14 100 5 4 7	Sonthwick, SPRINGFIELD, Tolland, Wales, West Springfield, Westfield, Wilbraham, Totals,  Hampshire.  NORTHAMPTON, Pelham, Plainfield, Prescott, South Hadley, Sonthampton, Ware, Westhampton,		:	. 35 . 4,696 . 27 . 419 . 1,089 . 52 . 10,733	11 887 13 82 234 13 2,472 617 3 3 6 6 84 5 80
Chester, Chir Offee, East Longing Granville, Hampden, Holland, Holland, Holland, Longineadov, Monson,  Amherst, Belchertown Chesterfield, Cummingtor Easthampto Enfield, Granby, Granby, Granby, Greenwich,						55 901 50 31 19 2 2,404 57 117 221 Cour 245 80 48 401 19 37 12	251 71 16 8 2 705 12 19 57 2 19 57 14 14 100 5 4 7 8	Sonthwick, Spreingfield, Tolland, Wales, West Springfield, Westfield, Wilbraham, Totals,  Hampshire.  NORTHAMPTON, Pelham, Plainfield, Prescott, South Hadley, Sonthampton, Ware, Westhampton, Williamsburg,			. 35 . 4,696 . 94 . 27 . 1,089 . 1,089 . 522 . 10,733	11 887 13 82 234 13 2,472 617 3 8 8 8 8 9 8 9 8 9 8 9 8 9 8 9 8 9 8 9
Chester, Chrometer, Chrometer, East Longm Granville, Hampden, Holland, Holxoke, Longmeadov, Ludlow, Monson,  Amherst, Belchertown Chesterfield, Cummingtor Easthampto Goshen, Granby, Greenwich,						55 901 50 31 19 2 2,404 57 117 221 Cour 245 80 29 48 401 66 66 937 129	251 716 8 8 2 705 12 19 57 14 13 14 100 5 4 7 8 8 10	Sonthwick, SPRINGFIELD, Tolland, Wales, West Springfield, Westfield, Wilbraham, Totals,  Hampshire.  NORTHAMPTON, Pelham, Plainfield, Prescott, South Hadley, Sonthampton, Ware, Westhampton,			. 35 . 4,696 . 27 . 419 . 1,089 . 52 . 10,733	11 887 13 82 234 13 2,472 617 3 6 84 5 80
Chester, Cliff offee, East Longin Granville, Hampden, Hollvand, Hollvand, Holvoke, Longineadov Ludfow, Monson,  Amherst, Belchertowi Chesterfield, Goshen, Granby, Greenwich, Hadley,						55 901 50 31 19 2 2,404 57 117 221 Cour. 245 80 29 48 401 19 37 12 57	251 716 8 2 705 12 12 57 2 14 14 10 14 10 14 16 17 18 19 19 19 19 19 19 19 19 19 19	Sonthwick, Spreineffeld, Tolland, Wales, West Springfield, Westfield, Wilbraham, Totals,  Hampshire.  NORTHAMPTON, Pelham, Plainfield, Prescott, South Hadley, South Hadley, South Hampton, Ware, Westhampton, Williamsburg, Worthington,			. 35 . 4,696 . 27 . 419 . 1,089 . 52 . 10,733 . 18 . 18 . 18 . 243 . 31 . 381 . 18 . 199 . 30	11 887 13 82 2344 13 2,472 617 3 3 6 6 84 5 80 6 80 6 11
Chester, Checker, Checker, Checker, Charles Hampden, Hollvand, Hollvand, Hollvand, Ludlow, Monson, Chesterfield, Cummingtor Easthampto Goshen, Greenwich, Greenwich,						55 901 50 31 19 2 2,404 57 117 221 Cour 245 80 29 48 401 66 66 937 129	251 716 8 8 2 705 12 19 57 14 13 14 100 5 4 7 8 8 10	Sonthwick, Spreingfield, Tolland, Wales, West Springfield, Westfield, Wilbraham, Totals,  Hampshire.  NORTHAMPTON, Pelham, Plainfield, Prescott, South Hadley, Sonthampton, Ware, Westhampton, Williamsburg,			. 35 . 4,696 . 94 . 27 . 1,089 . 1,089 . 522 . 10,733	11 887 13 82 234 13 2,472 617 3 8 8 8 8 9 8 9 8 9 8 9 8 9 8 9 8 9 8 9

Article of Amendment to the Constitution authorizing the Governor, with the Consent of the Council, to remove Justices of the Peace and Notaries Public (Chapter 123, Resolves of 1907) — Continued.

### County of Middlesex.

Cities and	a 1	owi	ıs.		Yes.	No.	Cities and	Tov	vns-	- Con.	Yes.	No.
Acton,					129	15	Maynard, .				392	5:
Arlington, .	•		•		676	101	Medforb, .				1,238	21:
Ashby,	•		•		30	4	MELROSE, .				. 1,072	208
		•			163	30					925	171
					161	40	NEWTON, .				. 3,000	578
Bedford, .				•	-52	9	North Reading,	•			. 51	11
Belmont, .					304	55	Pepperell, .				. 132	31
Billerica, .				•	183	38	Reading, .				. 388	139
Boxborough,					12	7	Sherborn, .				. 61	1:
Burlington, .					23	5					. 70	10
Cambridge, .					5,853	1,385	SOMERVILLE,				4,545	94:
Parlisle,					20	14	Stoneham, .				560	17
helmsford, .					239	64	Stow,				. 49	
Concord, .					371	66	Sudbury, .				. 48	1.
)racut,					167	49	Tewksbury, .				. 66	2.
Dunstable, .					19	3	Townsend, .				. 82	1
EVERETT					1,345	282	Tyngsborough,				. 40	-
Framingham,					993	220	Wakefield, .				. 779	23
iroton,					104	23	WALTHAM, .				1.931	42
dolliston.					205	50	Watertown, .				. 882	21
Topkinton, .					217	61	Wayland, .				166	4
Indson,					462	101					140	ŝ
Lexington, .		÷			355	69	Weston,		÷		. 123	ĭ
incoln, .		:			50	8	Wilmington,				63	2
ittleton,		:	•		59	4	Winchester, .	÷	•		506	11
OWELL.		:	:	:	4,704	1,386	WOBURN	:	•		(1.21)	24
MALDEN, .	:	:	:		$\frac{4,704}{2,572}$	627	HOBERN, .	•	•	•	. 923	24
IARLBOROUGH.		:	•	:	997	331	Totals, .				38,697	9,00

### County of Nantucket.

			To	wn.				Yes.	No.
Nantueket,								274	66
								274	66

### County of Norfolk.

Cities	an	d T	owı	ns.		Yes.	No.	Cities ar	ıd	Tow	ns-	- Con	Yes.	No.
Dover, . Foxborough,			:	:		117 66 381 2,106 254 193 585 28 160 229 144 955	48 17 94 264 74 48 138 13 66 52 186	Plainville, QUINCY, Randolph, Sharon, Stoughton,			:		 250 32 392 63 1,622 286 159 430 227 261 49 698	45 14 115 17 482 82 35 116 80 53 22 232
Medfield, Medway, Millis,			:		:	101 145 63	16 33 18	Wrentham, Totals,				•	76 10,512	2,530

Article of Amendment to the Constitution authorizing the Governor, with the Consent of the Council, to remove Justices of the Peace and Notaries Public (Chapter 123, Resolves of 1907) — Concluded.

### County of Plymouth.

Cities	ar	ıd T	owr	ıs.		Yes.	No.	Cities ar	ıd '	row	ns –	- Con	•	Yes.	No.
Abington,						372	113	Mattapoisett						49	25
Bridgewater	,	•	•		•	256	69	Middleborou	0 ,		•	•	•	376 57	12:
Brockton,		•	•	•	•	3,368	1,571				•	•	•		
	•		•	•	•	21	12	Pembroke,	•	•	•	•	•	49	10
Duxbury,					•	84	23		•	•	•	•	•	655	175
East Bridge	wat	er,			•	125	43	Plympton,			•	•	•	20	10
Halifax, .				•		15	6	Rochester,	•				•	16	
Hanover,						74	19	Rockland,	•	•			•	352	10-
llanson, .						47	19	Scituate,						128	5.
Hingham,						326	53	Wareham,						120	4
Hull,						78	13	West Bridge	wat	er,				74	3
Kingston,						97	53	Whitman,						428	14
Lakeville.						24	5								
Marion, .						54	19	Totals,						7,325	2,78
Marshtield.						60	53	,							,

### County of Suffolk.

BOSTON, CHELSEA,						40,531	$9,267 \\ 397$	Winthrop,				713	153
Revere,	:	:	:	:	:	929	$\frac{397}{263}$	Totals,				44,063	10,080
						1					-		

### County of Worcester.

Ashburnham,			88	17	Northborough,			114	32
Athol,			435	113	Northbridge, .			277	54
Auburn, .			74	20	Oakham,			26	7
Auburn, . Barre,			109	10	Oxford,			128	30
Berlin,			47	10	Paxton,	٠		19	9
Blackstone, .			284	115	Petersham, .			48	9
Bolton,			37	8	Phillipston, .			17	4
Boylston, .			20	10	Princeton			39	4 5
Brookfield,			121	32	Royalston,			29	5
Charlton, .			103	18	Rutland,			42	12
Clinton,			949	183	Shrewsbury, .			108	34
Dana			21	5	Southborough,			148	39
Douglas, .		.	149	66	Southbridge, .			660	138
Dudley,			174	39	Spencer			384	104
Fitchburg.			1,777	568	Sterling.			88	17
Gardner, .			583	129	Sturbridge, .			96	19
Grafton, .			216	61	Sutton			81	39
Hardwick, .			108	26	Templeton, .			145	37
Harvard, .			37	7	Upton			136	56
Holden,			120	29	Uxbridge, .			222	53
Hopedale		.	168	50	Warren, .			179	49
Hubbardston,		.	52	12	Webster, .			727	128
Lancaster, .		.	68	17	West Boylston,			41	14
Leicester, .			181	59	West Brookfield,			58	22
Leominster, .			668	207	Westborough,			316	5:
Lunenburg, .			34	7	Westminster,			67	13
Mendon			43	14	Winchendon,			271	147
Milford, .			750	167	WORCESTER,			6,592	1,765
Millbnry, .			182	93					
New Braintree,			25	3	Totals, .			18,829	4,943
North Brookfield			148	56	,			.,	. ,

Aggregate of Votes for Article of Amendment to the Constitution authorizing the Governor, with the Consent of the Council, to remove Justices of the Peace and Notaries Public (Chapter 123, Resolves of 1907).

Count	ies.		Yes.	No.	Countie	es -	- Con	•	Yes.	No.
BARNSTABLE, .			1,237	492	MIDDLESEX,				38,697	9,008
Berkshire, .			5,474	1,435	NANTUCKET,				274	66
Bristol,			13,117	4,351	Norfolk				10.512	2,530
Dukes County.			186	47	PLYMOUTH.				7.325	2.787
Essex,			22,393	6.178	SEFFOLK				44,063	10,080
FRANKLIN, .			2,225	506	WORCESTER,				18,829	4,943
Hampden, .			10,733	2.472	,					
HAMPSHIRE, .			2,940	1.094	Totals.				178,005	35.989

### On Question of Acceptance of An Act to establish the Mount Sugar Loaf State Reservation, in the County of Franklin.

Cities	ar	ıd T	owr	ıs.		Yes.	No.		Cities an	d !	row	ns-	· Con	•	Yes.	No
Ashnield,						54	10		Monroe,						9	1
Bernardston						55	- 6		Montague,						437	56
Buckland,						80	21		New Salem,						27	-
harlemont,						62	9		Northfield,						69.	1.1
Colrain,						65	1.5		Orange, .						446	4:
onway,						57	16		Rowe, .						14	
eerfield,						146	56		Shelburne,						140	20
					.	67	9		Shutesbury.						9	
ill, .						54	6		Sunderland,						64	
reenfield,						851	102		Warwick,						1:2	
lawley,					- 1	12	5		Wendell,						27	
						15	3		Whately,						24	3
∠everett,						15	4									
evden,						19	1	- 11	Totals,						2,860	44

# On Question of Acceptance of the Act to establish the Deer Hill State Reservation, in the County of Hampshire.

Cities an	d T	own	ıs.		Yes.	No.	Cities and T	ow	ns-	- Con.		Yes.	No.
Amherst, .					239	93	NORTHALIPTON,					763	951
Belchertown,					6}	40	⊢Pelham,					13	11
Chesterfield, .					20	39	Plainfield, .					21	18
					81	15	Prescott					3	1
Easthampton,					333	220	South Hadley,				. !	188	200
Enfield,					55	16	Southampton,					26	2
Goshen,		Ċ			13	14	Ware,				.	422	83
Granby			÷	- 1	33	21	Westhampton.					6	121
Greenwich,		÷		•	ii	12	Williamsburg,					124	67
Hadley,		:	Ċ	•	38	48	Worthington,		·			28	16
	Ċ		Ċ	•	13	35	marting.						
Huntington,	:		:	•	93	27	Totals, .					2.631	1,99
Middlefield.	:	:	•		17	-1	1011115,	•	•	•		-,	.,

cexlvii Numbei

Cities:

BOSTON, CHELSE, Revere,

## NUMBER

# ASSESSED POLLS, REGISTERED VOTERS

AND

## Persons who Voted in Each Voting Precinct

AT THE

## STATE, CITY AND TOWN ELECTIONS,

TOGETHER WITH THE NUMBER OF NOTES RECEIVED BY EACH CANDIDATE FOR A STATE OFFICE IN THE YEAR 1909, WITH A STATEMENT OF OTHER MATTERS RELATING 10 ELECTIONS.

COMPILED IN THE OFFICE OF THE SECRETARY OF THE COMMONWEALTH.



#### BOSTON:

WRIGHT & POTTER PRINTING CO., STATE PRINTERS, 18 Post Office Square.

13.10

\*\*

STATE HOUSE, BOSTON.

# The Commonwealth of Massachusetts.

Office of the Secretary, Boston, Feb. 26, 1910.

To the Honorable Senate

and the House of Representatives.

I have the honor to submit herewith, in compliance with section 298, chapter 560, Acts of 1907, a report of the number of assessed polls, the number of registered male and female voters at the date of the last annual State election and city and town elections, and the total number of persons, both male and female, who voted at each such election in each city and town, and in every voting precinct of the several cities and towns, together with the number of votes received by each candidate for a State office at the last annual State election, arranged by cities, towns and districts.

### CORRUPT PRACTICES.

Under the provisions of chapter 560, Acts of 1907, there were received from candidates for nomination a total of 570 returns, of which 18 were premature, 146 were late, 28 were irregular, 10 were both late and irregular and 3 both premature and irregular.

The number of returns transmitted to the Attorney-General, as apparently in violation of law, was 205.

There were 453 returns of no payments, 81 payments to political committees, and 36 payments other than to political committees.

There were received from candidates for election a total of 433 returns, of which 1 was premature, 208 were late, 15 were irregular, and 20 both late and irregular.

The number of returns transmitted to the Attorney-General, as apparently in violation of the law, was 244.

There were 185 returns of no payments, 211 payments to political committees, and 37 payments other than to political committees.

There were also received from treasurers of political committees 248 returns, and 204 certificates stating that the aggregate receipts and disbursements did not exceed twenty dollars. Seventy-eight of the returns and 26 of the certificates were transmitted to the Attorney-General as apparently in violation of law.

Respectfully submitted,

WM. M. OLIN,
Secretary.

## Vote for Governor, 1909.

NAME.		Political Designation.	Votes.	Per Cent.
Eben S. Draper of Hopedalc, James H. Vahey of Watertown, Daniel A. White of Brockton, John A. Nicholls of Boston, Moritz E. Ruther of Holyoke, All others,		Republican, Democratic, Socialist, Prohibition, Socialist Labor,	190,186 182,252 10,137 5,423 2,999	48.64 46.62 2.59 1.38 .77

## Vote for Lieutenant Governor, 1909.

NAME.		Political Designation.	Votes.
Louis A. Frothingham of Boston, Eugene N. Foss of Boston, George G. Hall of Boston, . Ernest R. Knipe of Holyoke, Lawrence Yates of New Bedford, All others, .	 	Republican,	188,417 180,659 10,362 4,088 2,924 4

## Vote for Secretary, 1909.

NAME.			Political Designation.	Votes.
William M. Olin of Boston, David T. Clark of Williamstown Harriet D'Orsay of Lynn, . William G. Merrill of Malden,	· ,	 	Republican,	202,205 142,742 11,307 6,665
Henry C. Hess of Boston, . All others,			Socialist Labor,	3,960

## Vote for Treasurer and Receiver General, 1909.

NAME.		 Political Designation.	Votes.
Elmer A. Stevens of Somerville, James H. Bryan of Westfield, James B. Carr of Chelmsford, Daniel Parlin of Worcester, David Craig of Milford, All others,	 	 Republican, Democratic, Socialist, Prohibition, Socialist Labor,	199,549 143,975 11,469 5,763 3,696

## .Vote for Auditor, 1909.

NAME.		Political Designation.	Votes.
Henry E. Turner of Malden, Alexis Boyer, Jr., of Southbridge, Sylvester J. McBride of Watertown, Charles A. Chace of Swansea, Jeremiah P. McNally of Salem, All others,	 	Republican,	197,687 138,781 11,572 5,663 4,229

## Vote for Attorney-General, 1909.

NAME.		Political Designation.	Votes.
Dana Malone of Greenfield, Harvey N. Shepard of Boston, John Weaver Sherman of Boston, Henry M. Dean of Hyde Park, John A. Fredrikson of Quincy, All others,	 	Republican, Democratic, Socialist, Prohibition, Socialist Labor,	196,105 139,275 12,394 9,152 4,830

## Vote for Governor, 1908.

NAME.	Political Designation.	Votes.	Per Cent	
Eben S. Draper of Hopedale, James H. Vahey of Watertown, William N. Osgood of Lowell, James F. Carey of Haverhill, Willard O. Wylie of Beverly, Walter J. Hoar of Worcester, All others,	Republican, Democratic,		228,318 168,162 23,101 14,430 5,966 2,567 5	51.59 38.00 5.22 3.26 1.35 .58

## Number of Assessed Polls, Registered Voters and Persons who Voted at Elections.

Apparent inconsistencies in the report may be accounted for, in part, as follows:—

First. The number of assessed male polls includes aliens and other persons who are not qualified to become registered voters.

Second. The number of registered male voters includes persons who are exempt from taxation and therefore are not included in the number of assessed male polls.

Third. Many names of voters on the list at the State election are, by reason of change of residence, erased from the list of voters at municipal elections.

### Dates of Elections.

Town Elections.

February, March or April.

#### State Elections.

Tuesday after the first Monday in November.

### City Elections.

Beverly, .		2d Tuesday in December.
Boston, .		Tuesday next after 2d Monday in January.
Brockton, .		" 1st " December.
Cambridge,		" 2d " March.
Chelsea, .		No city election until the year 1911.
Chicopee, .		2d Tuesday in December.
Everett, .		" " "
Fall River, .		Tuesday next after 1st Monday in December.
Fitchburg, .		1st Tuesday in December.
Gloucester, .		Tuesday next after 1st Monday in December.
Haverhill, .		
Holyoke, .		2d Tuesday in December.
Lawrence, .		Tuesday next after 1st Monday in December.
Lowell, .		2d Tuesday in December.
Lynn, .		" "
Malden, .		" "
Marlborough,		1st "
Medford, .		2d " "
Melrose, .		u u u
New Bedford,		1st "

Newburyport,		Tues	day next	after 2d Mo	nday in De	ecember.
Newton, .				n December.	·	
North Adams,		3d	"	"		
Northampton,		1st	"	"		
Pittsfield,		"	6.6	"		
Quincy, .		"		"		
Salem, .		2d	4.	4.6		
Somerville, .			4.4	"		
Springfield, .		Tues	day next	t after 1st Mo	onday in D	ecember.
Taunton, .		4	,	" "	44	44
Waltham, .		1st 7	l'uesday i	in December.		
Woburn, .		2d	"	"		
Worcester, .		"	"	"		

## Number of Polling Places, 1909.

Town elections: 371, viz.: 297 towns, 1 each; 24 towns divided into voting precincts, 74.

State elections: 1,063, viz.: Boston, 205; 32 cities, 442; 57 towns, divided into voting precincts, 152; 264 towns, not divided into voting precincts, 1 each.

City elections: 33 cities, 647.

### TOWN BALLOT ACT.

The provisions of law by which ballots for town officers are provided at the expense of the town have been accepted by 230 towns, wherein the method of nominating and electing town officers is similar to that for State officers.

PRECINCT VOTING IN TOWNS AT ANNUAL TOWN ELECTIONS.

The provisions of law relative to precinct voting in towns at annual town elections have been accepted by the following towns:—

Abington,	Framingham,	Pepperell,
Athol,	Gardner,	Revere,
Barnstable,	Groveland,	Saugus,
Belmont,	Leicester,	Templeton,
Blackstone,	Methuen,	Wakefield,
Braintree,	Montague,	Warren,
Concord,	Palmer,	West Springfield,
Easton,	Peabody,	Weymouth.

## NUMBER

OF

# ASSESSED POLLS, REGISTERED VOTERS

AND

PERSONS WHO VOTED IN EACH VOTING PRECINCT

AT THE

STATE, CITY AND TOWN ELECTIONS
IN THE YEAR 1909.

Number of Assessed Polls, Registered Voters and Persons who Voted at Elections.

					E ELECT ov. 2, 19		CITY ELECTION, 1909.								
	o Vo	TIES, WARDS VOTING PRE- CINCTS.  As- sessed Polls.  Regis- tered who Voters.  Voters.		Date of Elec-	As- sessed Polls.		stered ters.	Persons who voted.							
				 Male.	Male.	Male.	tion.	Male.	Male.	Female.	Male,	Female			
	ВЕ	VERL	Y.												
Ward	1,			1,203	835	561	Dec. 14,	1,223	859	-	693	-			
**	2.			810	620	410	14,	814	627	11	515	4			
**	3,			1,012	640	412	14,	1,026	673	-	556	-			
**	4.			976	749	487	14,	986	770	2	622	-			
4.4	5,			682	496	355	14,	691	517	1	467	1			
"	6,			452	343	231	14,	459	350	23	308	7			
City	у,			5,135	3,683	2,456	_	5,199	3,796	37	3,161	12			

	STATE ELI	ECTION,	Nov. 2,	1909.		Сіту	Егестіо	N, 1910.		
CITIES, WARDS AND VOTING PRECINCTS.	Male Resi- dents as returned by	As- sessed Polls.	Regis- tered Voters.	Persons who voted.	Date of Elec-	As- sessed Polls.	sessed   Registered		Persons who voted.	
	the Listing Board, May 1, 1909.	Male.	Male.	Male.	tion.	Male.	Male.	Fe- male.	Male.	Fe- male.
Boston.										
Wd. 1, Pt. 1,	603	601	360	265	Jan. 11,	601	375	41	300	24
" 1, " 2,	625	608	400	289	11,	608	406	75	331	42
" 1, " 3,	917	916	589	459	11,	916	606	97	516	52
" 1, " 4,	920	887	566	417	11,	887	583	54	477	23
" 1, " 5,	973	933	584	417	11,	933	598	63	506	34
" 1, " 6,	1,089	1,080	533	383	11,	1,080	548	13	471	6
" 1, " 7,	1,168	1,141	693	502	11,	1,141	713	50	608	20
" 1, " 8,	1,156	1,140	759	560	11,	1,140	777	32	671	7
" 1, " 9,	807	803	501	385	11,	803	513	20	442	15
Ward, .	8,258	8,109	4,985	3,677	-	8,109	5,119	445	4,322	223
Wd. 2, Pt. 1,	920	828	384	255	Jan. 11,	828	398	16	338	7
2, 2,	709	622	309	198	11,	622	327	10	275	2
2, 3,	887	714	393	283	11,	714	410	14	354	8
2, 4,	820	732	343	240	11,	732	348	18	295	9
2, 5,	709	685	333	244	11,	685	337	10	299	7

Number of Assessed Polls, Registered Voters and Persons who Voted at Elections — Continued.

	STATE EL	ECTION,	Nov. 2,	1909.		Сітт	ELECTIO	on, 1910		
CITIES, WARDS AND VOTING PRECINCTS.	Male Residents as	As- sessed Polls.	Regis- tered Voters.	Persons who voted.	Date of Elec-	As- sessed Polls.	Regis Vot		Person	s who ted.
	the Listing Board, May 1, 1909.	Male.	Male.	Male.	tion.	Male.	Male.	Fe- male.	Male.	Fe- male.
Boston — Con.										
Wd. 2, Pt. 6,	789	723	463	316	Jan. 11,	723	471	28	392	10
" 2, " 7,	1,323	1,206	605	441	11,	1,206	636	15	550	6
2, 8,	1,142	1,074	482	345	11,	1,074	494	27	415	17
Ward, .	7,299	6,584	3,312	2,322	-	6,584	3,421	138	2,918	66
Wd. 3, Pt. 1,	649	637	468	351	Jan. 11,	637	476	79	414	40
" 3, " 2,	736	709	515	346	11,	709	533	77	438	32
" 3, " 3,	685	666	479	366	11,	666	488	113	422	55
" 3, " 4,	841	809	575	412	11,	809	581	95	497	36
" 3, " 5,	867	842	568	414	11,	842	578	107	513	41
" 3, " 6,	594	585	400	307	11,	585	401	88	361	31
Ward, .	4,372	4,248	3,005	2,196	-	4,248	3,057	559	2,645	235
Wd. 4, Pt. 1,	615	605	414	301	Jan. 11,	605	419	68	352	27
" 4, " 2,	686	716	373	247	11,	716	388	32	300	12
" 4, " 3,	833	825	470	330	11,	825	486	79	402	38
" 4, " 4,	675	681	379	255	11,	681	395	65	325	25
" 4, " 5,	591	628	343	258	11,	628	353	44	312	11
" 4, " 6,	650	651	292	207	11,	651	304	23	257	11
Ward, .	4,050	4,106	2,271	1,598	-	4,106	2,345	311	1,948	124
Wd. 5, Pt. 1,	770	759	423	304	Jan. 11,	759	451	41	368	19
" 5, " 2,	836	813	579	442	11,	813	598	106	528	56
" 5, " 3,	689	681	374	281	11,	681	382	31	321	10
" 5, " 4,	458	449	259	187	11,	449	270	34	217	10
" 5, " 5,	801	795	453	318	11,	795	456	62	391	24
" 5, " 6,	709	689	335	238	11,	689	348	32	291	12
Ward,	4,263	4,186	2,423	1,770	-	4,186	2,505	306	2,116	131
Wd. 6, Pt. 1,	1,658	1,276	204	177	Jan. 11,	1,276	207	14	185	2
" 6, " 2,	1,871	1,548	332	280	11,	1,548	337	19	299	5
" 6, " 3,	1,724	1,463	330	278	11,	1,463	342	14	300	2
" 6, " 4,	1,965	1,418	338	276	11,	1,418	350	4	296	1

Number of Assessed Polls, Registered Voters and Persons who Voted at Elections — Continued.

	STATE E	LECTION,	Nov. 2,	1909.		Сіту	ELECTION, 1910.			
Cities, Wards and Voting Precincts.	Male Residents as	As- sessed Polls.	Regis- tered Voters.	Persons who voted.	Date of Elec-	As- sessed Polls.	Regis Vot		Person	ns who
	the Listing Board, May 1, 1909.	Male.	Male.	Male.	tion.	Male.	Male.	Fe- male.	Male.	Fe- male.
Boston — Con.										
Wd. 6, Pt. 5,	2,174	1,582	429	359	Jan. 11,	1,582	444	21	387	8
" 6, " 6,	904	732	369	285	11,	732	393	13	332	8
" 6, " 7,	1,898	1,532	423	337	11,	1,532	434	10	380	4
" 6, " 8,	1,179	982	224	187	11,	982	238	12	220	5
Ward,	13,373	10,533	2,649	2,179	-	10,533	2,745	107	2,399	. 32
Wd. 7, Pt. 1,	771	456	148	120	Jan. 11,	456	156	15	134	6
" 7, " 2,	1,160	988	264	198	11,	988	278	32	225	15
" 7, " 3,	1,280	1,141	430	302	11,	1,141	453	32	358	12
" 7, " 4,	1,298	1,158	338	241	11,	1,158	362	19	266	7
" 7, " 5,	1,013	963	357	295	11,	963	363	39	297	11
	899	897	315	257	11,	897	318	18	275	7
Ward, .	6,421	5,603	1,852	1,413	-	5,603	1,930	155	1,555	58
Wd. 8, Pt. 1,	1,712	1,591	574	439	Jan. 11,	1,591	595	4	480	1
" 8, " 2,	2,325	1,898	591	428	11,	1,898	655	10	531	6
" 8, " 3,	1,357	1,305	665	496	11,	1,305	690	28	576	20
" 8, " 4,	1,752	1,672	656	532	11,	1,672	687	32	617	20
" 8, " 5,	1,790	1,565	455	378	11,	1,565	483	16	455	12
" 8, " 6,	1,790	1,622	675	533	11,	1,622	699	28	630	17
Ward, .	10,726	9,653	3,616	2,806	-	9,653	3,809	118	3,289	76
Wd. 9, Pt. 1,	1,629	1,648	467	339	Jan. 11,	1,648	494	13	418	6
" 9, " 2,	1,532	1,449	577	424	11,	1,449	609	22	516	12
" 9, " 3,	1,384	1,357	333	269	11,	1,357	337	7	315	2
" 9, " 4,	1,273	1,125	537	391	11,	1,125	576	11	473	3
" 9, " 5,	1,461	1,293	530	365	11,	1,293	559	28	438	15
" 9, " 6,	1,129	1,023	456	347	11,	1,023	502	27	426	13
" 9, " 7,	825	698	424	318	11,	698	437	11	370	7
Ward, .	9,233	8,593	3,324	2,453	-	8,593	3,514	119	2,956	58
Wd. 10, Pt. 1,	865	770	256	176	Jan. 11,	770	280	9	229	6
" 10, " 2,	862	737	309	215	11,	737	336	23	286	13

Number of Assessed Polls, Registered Voters and Persons who Voted at Elections — Continued.

	STATE E	LECTION	, Nov. 2	2, 1909.		Сітч	ELECTIO	on, 1910		
CITIES, WARDS AND VOTING PRECINCTS.	Male Residents as returned by	As- sessed Polls.	Registered Voters.	Persons who voted.	Date of Elec-	As- sessed Polls.	Regis Vot	tered ers.		s who
	the Listing Board, May 1, 1909.	Male.	Male.	Male.	tion.	Male.	Male.	Fe- male.	Male.	Fe- male.
Boston — Con.										
Wd. 10, Pt. 3,	849	852	291	226	Jan. 11,	852	326	33	276	20
" 10, " 4,	811	778	294	194	11,	778	322	24	258	13
" 10, " 5,	729	647	241	160	11,	647	305	12	238	5
" 10, " 6,	1,029	1,022	364	225	11,	1,022	425	29	333	18
" 10, " 7,	1,340	1,320	790	582	11,	1,320	841	90	713	50
" 10, " 8,	1,525	1,404	743	539	11,	1,404	789	74	675	55
" 10, " 9,	1,180	1,087	665	502	11,	1,087	700	130	599	109
Ward, .	9,190	8,617	3,953	2,819	-	8,617	4,324	424	3,607	289
Wd. 11, Pt. 1,	1,083	931	508	404	Jan. 11,	931	521	67	451	51
" 11, " 2,	1,210	1,035	335	236	11,	1,035	364	14	300	7
" 11, " 3,	1,181	1,078	488	386	11,	1,078	522	95	449	62
11, "4,	844	728	510	429	11,	728	534	182	479	140
" 11, " 5,	478	435	335	292	11,	435	345	157	305	118
" 11, " 6,	340	309	226	198	11,	309	236	106	216	70
" 11, " 7,	522	475	352	298	11,	475	363	150	327	114
" 11, " 8,	507	484	393	321	11,	484	410	166	371	121
" 11, " 9,	1,077	983	728	583	11,	983	763	171	681	133
Ward, .	7,242	6,458	3,875	3,147	-	6,458	4,058	1,108	3,579	816
Wd. 12, Pt. 1,	1,353	1,366	620	435	Jan. 11,	1,366	669	98	535	50
" 12, " 2,	1,069	1,026	530	388	11,	1,026	563	106	462	73
" 12, " 3,	841	829	354	252	11,	829	371	31	305	19
" 12, " 4,	1,357	1,273	603	437	11,	1,273	662	42	538	23
" 12, " 5,	1,197	1,092	490	360	11,	1,092	526	35	421	22
" 12, " 6,	1,439	1,322	609	466	11,	1,322	649	36	553	16
" 12, " 7,	1,014	952	489	377	11,	952	510	50	443	28
Ward, .	8,270	7,860	3,695	2,715	-	7,860	3,950	398	3,257	231
Wd. 13, Pt. 1,	933	875	353	245	Jan. 11,	875	366	15	308	1
" 13, " 2,	787	787	323	213	11,	787	336	11	287	3
" 13, " 3,	924	852	294	184	11,	852	317	9	253	4
" 13, " 4,	829	786	396	279	11,	786	415	18	351	11

Number of Assessed Polls, Registered Voters and Persons who Voted at Elections — Continued.

	STATE EL	ECTION,	Nov. 2,	1909.		Сіту	ELECTIO	n, 1910.		
CITIES, WARDS AND VOTING PRECINCTS.	Male Residents as returned by	As- sessed Polls.	Regis- tered Voters.	Persons who voted.	Date of Elec-	As- sessed Polls.	Regist Vote	tered ers.	Person	ns who
	the Listing Board, May 1, 1909.	Male.	Male.	Male.	tion.	Male.	Male.	Fe- male.	Male.	Fe- male.
Boston — Con.										
Wd. 13, Pt. 5,	929	897	399	284	Jan. 11,	897	416	31	357	12
" 13, " 6,	732	1,065	328	235	11,	1,065	348	27	298	11
" 13, " 7,	820	495	442	312	11,	495	449	13	381	7
" 13, " 8,	807	783	433	295	11,	783	455	23	382	7
Ward, .	6,761	6,540	2,968	2,047	-	6,540	3,102	147	2,617	56
Wd. 14, Pt. 1,	1,026	983	573	440	Jan. 11,	983	592	50	506	30
" 14, " 2,	888	822	533	412	11,	822	539	24	472	13
" 14, " 3,	577	569	427	323	11,	569	432	55	366	30
" 14, " 4,	752	748	528	396	11,	748	547	68	464	36
" 14, " 5,	960	909	613	450	11,	909	632	88	524	50
" 14, " 6,	841	774	510	365	11,	774	527	65	437	26
" 14, " 7,	858	847	567	426	11,	847	584	60	502	33
" 14, " 8,	1,068	968	675	483	11,	968	694	61	579	23
Ward, .	6,970	6,620	4,426	3,295	-	6,620	4,547	471	3,850	241
Wd. 15, Pt. 1,	575	578	335	249	Jan. 11,	578	344	17	283	3
15, " 2,	864	885	517	418	11,	885	526	52	436	22
" 15, " 3,	771	769	488	377	11,	769	501	63	432	28
" 15, " 4,	632	632	400	307	11,	632	419	60	350	28
" 15, " 5,	666	646	487	402	11,	646	494	84	438	40
" 15, " 6,	678	679	486	369	11,	679	497	96	412	45
" 15, " 7,	980	983	648	462	11,	983	663	78	547	44
" 15, " 8,	718	724	474	376	11,	724	479	50	414	24
Ward, .	5,884	5,896	3,835	2,960	-	5,896	3,923	500	3,312	234
Wd. 16, Pt. 1,	644	613	390	282	Jan. 11,	613	399	48	357	12
16, " 2,	1,108	1,072	681	477	11,	1,072	720	39	612	21
16, 3,	1,329	1,321	887	641	11,	1,321	924	53	801	21
16, 4,	1,091	1,094	723	510	11,	1,094	748	78	627	40
" 16, " 5,	991	979	640	456	11,	979	667	46	552	26
16, 11 6,	887	858	632	499	11,	858	651	132	561	72
16, 7,	1,246	1,232	751	588	11,	1,232	785	53	694	30
Ward, .	7,296	7,169	4,701	3,453	_	7,169	4,894	449	4,204	222

Number of Assessed Polls, Registered Voters and Persons who Voted at Elections — Continued.

	STATE EL	ECTION,	Nov. 2,	1909.		CITY	Елестіс	n, 1910.		
CITIES, WARDS AND VOTING PRECINCTS.	Male Residents as	As- sessed Polls.	Regis- tered Voters.	Persons who voted.	Date of Elec-	As- sessed Polls.	Regist Vote		Persons vote	
	the Listing Board, May 1, 1909.	Male.	Male.	Male.	tion.	Male.	Male.	Fe- male.	Male.	Fe- male
Boston — Con.										
Vd. 17, Pt. 1,	851	794	356	242	Jan. 11,	794	372	1	299	-
" 17, " 2,	687	654	422	320	11,	654	429	12	374	7
" 17, " 3,	705	662	406	307	11,	662	432	55	384	38
" 17, " 4,	1,015	941	650	500	11,	941	678	87	589	53
" 17, " 5,	665	616	410	287	11,	616	424	26	362	1
" 17, " 6,	628	583	341	236	11,	583	342	12	290	
" 17, " 7,	910	807	493	397	11,	807	507	26	453	1
" 17, " 8,	1,228	1,191	684	492	11,	1,191	710	20	609	
" 17, " 9,	838	770	531	416	11,	770	544	38	480	1
Ward, .	7,527	7,018	4,293	3,197	-	7,018	4,438	277	3,840	14
Vd. 18, Pt. 1,	1,027	958	546	373	Jan. 11,	958	578	24	463	1
" 18, " 2,	1,199	1,101	533	339	11,	1,101	562	18	439	
" 18, " 3,	1,170	1,108	556	335	11,	1,108	585	27	426	1
" 18, " 4,	1,412	1,313	655	405	11,	1,313	683	20	507	1
" 18, " 5,	1,012	922	603	398	11,	922	615	15	499	
" 18, " 6,	1,289	1,162	753	557	11,	1,162	764	61	655	3
Ward, .	7,109	6,564	3,646	2,407	_	6,564	3,787	165	2,989	
Wd. 19, Pt. 1,	1,127	1,164	669	483	Jan. 11,	1,164	705	41	594	
" 19, " 2,	696	719	400	273	11,	719	403	53	329	:
" 19, " 3,	929	945	552	431	11,	945	573	56	497	3
" 19, " 4,	900	896	532	416	11,	896	552	50	484	
" 19, " 5,	762	747	410	289	11,	747	438	57	366	
" 19, " 6,	962	909	569	422	11,	909	594	70	509	;
" 19, " 7,	890	872	668	535	11,	872	680	103	609	
" 19, " 8,	1,042	1,007	680	511	11,	1,007	688	61	600	
" 19 <b>,</b> " 9,	1,021	982	560	395	11,	982	593	18	502	
Ward, .	8,329	8,241	5,040	3,755	-	8,241	5,226	509	4,490	2
Wd. 20, Pt. 1,	1,036	1,003	662	495	Jan. 11,	1,003	695	80	589	
20, 2,	1,004	979	746	540	11,	979	772	63	649	:
" 20, " 3,	1,060	1,058	756	531	11,	1,058	821	121	658	
" 20, " 4,	1,209	1,155	861	655	11,	1,155	888	144	777	
·· 20, ·· 5,	1,034	1,003	664	474	11,	1,003	685	56	599	
" 20, " 6,	1,308	1,287	916	633	11,	1,287	948	56	784	

Number of Assessed Polls, Registered Voters and Persons who Voted at Elections — Continued.

		STATE EL	ECTION,	Nov. 2,	1909.		Сіту	Елестіо	N, 1910.		
WA	CITIES, ARDS AND VOTING RECINCTS.	Male Residents as returned by	As- sessed Polls.	Regis- tered Voters.	Persons who voted.	Date of Elec-	As- sessed Polls.	Regis Vot		Person vot	
•		the Listing Board, May 1, 1909.	Male.	Male.	Male.	tion.	Male.	Male.	Fe- male.	Male.	Fe- male.
В	OSTON — Cod.			•							
Wd.	20, Pt. 7,	909	896	730	562	Jan. 11,	896	744	118	659	68
**	20, " 8,	966	927	745	577	11,	927	780	213	685	132
**	20, " 9,	900	868	639	480	11,	868	671	64	567	31
	20, "10,	943	893	764	587	11,	893	790	126	669	70
**	20, "11,	954	919	619	442	11,	919	644	54	555	40
"	20, "12,	915	892	626	487	11,	892	641	109	558	71
14	20, "13,	883	823	568	401	11,	823	654	46	519	27
"	20, "14,	1,180	1,186	865	666	11,	1,186	896	87	790	38
••	20, "15,	910	840	558	406	11,	840	584	51	514	31
W	ard, .	15,211	14,729	10,719	7,936	-	14,729	11,213	1,388	9,572	783
Wd.	21, Pt. 1,	907	866	587	443	Jan. 11,	866	596	so	510	42
"	21, " 2,	803	<b>7</b> 57	477	348	11,	757	488	51	410	29
4.4	21, " 3,	743	711	506	376	11,	711	516	70	438	45
**	21, " 4,	831	765	546	395	11,	765	563	107	474	67
"	21, " 5,	911	849	581	430	11,	849	599	67	518	38
**	21, " 6,	719	662	477	381	11,	662	492	105	439	77
**	21, " 7,	921	859	555	424	11,	859	576	69	487	44
**	21, " 8,	741	692	511	410	11,	692	534	108	476	66
"	21, "9,	675	659	527	408	11,	659	537	141	479	88
**	21, "10,	691	635	407	316	11,	635	419	44	363	33
**	21, "11,	634	625	479	364	11,	625	499	90	458	65
	21, "12,	549	521	358	280	11,	521	368	58	321	33
V	Vard, .	9,125	8,601	6,011	4,575	_	8,601	6,187	990	5,373	627
Wd	. 22, Pt. 1,	1,191	1,200	841	662	Jan. 11,	1,200	878	81	767	43
"	22, " 2,	1,262	1,228	745	563	11,	1,228	766	33	654	13
**	22, " 3,	807	791	491	368	11,	791	515	7	441	3
**	22, " 4,	1,234	1,260	779	555	11,	1,260	830	76	715	47
**	22, " 5,	1,209	1,182	729	510	11,	1,182	748	32	626	17
"	22, " 6,	839	825	617	466	11,	825	651	109	559	66
4.6	22, " 7,	865	849	576	440	11,	849	596	122	522	87
**	22, " 8,	1,127	1,099	673	518	11,	1,099	708	66	609	37
V	Vard, .	8,534	8,434	5,451	4,082	-	8,434	5,692	529	4,893	313

NUMBER OF ASSESSED POLLS, REGISTERED VOTERS AND PERSONS WHO VOTED AT ELECTIONS -- Continued.

	STATE E	LECTION,	Nov. 2	, 1909.		Сітч	Election	N, 1910.		
CITIES, WARDS AND VOTING PRECINCTS.	Male Residents as	As- sessed Polls.	Regis- tered Voters.	Persons who voted.	Date of Elec-	As- sessed Polls.	Regis Vot	tered ers.	Person	ns who
T RECINCIS.	the Listing Board, May 1, 1909.	Male.	Male.	Male.	tion.	Male.	Male.	Fe- male.	Male.	Fe- male.
Boston — Con.										
Wd. 23, Pt. 1,	533	544	391	334	Jan. 11,	544	407	114	363	84
·· 23, ·· 2,	920	923	631	509	11,	923	637	29	579	13
" 23, " 3,	814	738	463	372	11,	738	471	18	416	10
" 23, " 4,	1,174	1,110	797	612	11,	1,110	816	65	718	37
·· 23, ·· 5,	1,366	1,279	947	677	11,	1,279	984	104	876	51
23, 6,	1,185	1,166	905	680	11,	1,166	927	97	813	46
23, 7,	856	844	699	575	11,	844	708	112	631	81
" 23, " 8,	839	829	672	553	11,	829	691	192	616	128
" 23, " 9,	576	557	403	313	11,	557	420	26	359	14
Ward, .	8,263	7,990	5,908	4,625	-	7,990	6,061	757	5,371	464
Wd. 24, Pt. 1,	856	838	543	401	Jan. 11,	838	559	33	466	17
" 24, " 2,	842	806	492	350	11,	806	537	70	469	29
" 24, " 3,	898	846	588	438	11,	846	618	80	542	34
4 24, 4,	806	761	602	472	11,	761	613	93	554	38
" 24, " 5,	773	742	576	447	11,	742	595	91	515	37
" 24, " 6,	719	677	507	435	11,	677	517	64	462	27
" 24, " 7,	819	796	578	430	11,	796	596	102	531	54
" 24, " 8,	1,053	1,027	701	511	11,	1,027	745	51	647	18
" 24, " 9,	1,139	1,102	716	483	11,	1,102	746	34	651	16
" 24, " 10,	930	897	592	445	11,	897	629	84	560	38
" 24, " 11,	793	763	591	440	11,	763	613	99	539	55
" 24, " 12,	1,094	934	631	456	11,	934	673	84	556	37
Ward, .	10,722	10,189	7,117	5,308	-	10,189	7,441	885	6,492	400
Wd. 25, Pt. 1,	1,362	1,269	799	582	Jan. 11,	1,269	819	66	669	28
" 25, " 2,	1,052	994	658	497	11,	994	678	115	578	56
" 25, " 3,	879	823	646	481	11,	823	665	123	576	76
" 25, " 4,	1,166	1,019	485	363	11,	1,019	509	29	453	g
" 25, " 5,	867	822	640	520	11,	822	652	98	579	59
" 25, " 6,	1,420	1,338	951	710	11,	1,338	971	115	836	57
" 25, " 7,	1,001	954	661	528	11,	954	683	111	610	71
Ward, .	7,747	7,219	4,840	3,681	-	7,219	4,977	657	4,301	356
City, .	202,175	189,760	107,918	80,416		189,760	112,265	11,912	95,895	6,483

Number of Assessed Polls, Registered Voters and Persons who Voted at Elections — Continued.

					STAT No	E Ецест ov. 2, 190	ion, 9.		Сіт	у Ењест	ions, 1909	).	
	D V	s, Wa	Pre-		As- sessed Polls.	Regis- tered Voters.	Persons who voted.	Date of Elee-	As- sessed Polls.		stered ters.		ns who ted.
					Male.	Male.	Male.	tion.	Male.	Male.	Female.	Male.	Female.
	Br	оскто	on.										
Ward		recin			1,231	685	473	Dec. 7,	1,243	751	12	633	1
**	1,	**	В,		1,257	948	644	7,	1,261	982	25	829	2
"	2,	**	Α,		987	642	479	7,	993	669	18	580	2
**	2,	**	В,		1,171	849	632	7,	1,175	884	9	771	2
44	3,	**	Α,		1,439	992	759	7,	1,442	1,026	18	890	7
44	3,	**	В,		1,078	758	542	7,	1,079	781	17	676	1
**	4,	**	Α,		957	607	491	7,	965	636	30	572	9
**	4,	**	В,		1,050	678	500	7,	1,051	702	15	618	2
**	5,	16	Α,		1,078	571	446	7,	1,095	614	14	547	2
**	5,	**	В,		1,246	782	540	7,	1,258	832	9	738	2
44	6,	**	Α,		1,057	522	334	7,	1,062	588	11	508	4
	6,	**	В,		1,792	842	498	7,	1,800	888	12	737	3
**	7,	4.6	Α,		1,130	769	509	7,	1,140	805	21	688	6
	7,	**	В,		1,092	747	495	7,	1,106	792	12	650	-
Ci	ty,				16,565	10,392	7,342	-	16,670	10,950	223	9,437	43
									}				
		BRID			701		999		-00	486	16	399	
Ward		recin		٠	791	445	329	Mar. 9,	783				-
	1,		2,	•	774	417	290	9,	751	461	15	381	-
	2,		1,	٠	886	510	387	9,	830	526	25	413	-
"	2,	"	2,	•	656	413	291	9,	634	447	15	344	-
"	3,	"	1,	٠	961	386	289	9,	872	392	27	302	_
**	3,	**	2,	•	606	334	245	9,	620	358	16	308	_
"	3,	**	3,	٠	782	433	302	9,	776	451	13	347	_
"	3,	"	4,	٠	679	356	255	9,	694	383	12	316	_
	4,	"	1,	٠	771	317	188	9,	748	340	4	253	
	4,		2,	٠	690	340	226	9,	694	358	28	274	1
	4,		3,	٠	762	342	234	9,	737	359	23	285	
**	4,	**	4,		720	363	277	9,	682	380	42	307	2
**	5,		1,		665	411	266	9,	633	413	24	317	1
**	5,	4.6	2,	٠	692	432	316	9,	650	460	41	363	1
**	5,	**	3,	٠	588	447	343	9,	584	468	116	358	8
"	5,	**	4,	٠	573	406	309	9,	588	435	116	337	10

Number of Assessed Polls, Registered Voters and Persons who Voted at Elections — Continued.

		-		Star N	re Elec ov. 2, 19	TION,		Ст	y Елест	non, 1909		
CITIE AND V	s, W. otine incts	Pre	-	As- sessed Polls.	Regis- tered Voters.	Persons who voted.	Date of Elec-	As- sessed Polls.	Regi Vo	stered ters.	Perso vo	ns who
				Male.	Male.	Male.	tion.	Male.	Male.	Female.	Male.	Female
Cambri			n.									
Ward 6, P				1,166	411	263	Mar. 9,	1,295	438	15	309	-
" 6,	**	2,		875	440	276	9,	954	496	37	347	1
" 6,	* *	3,		808	500	349	9,	809	523	47	414	-
" 6,	4.4	4,		680	470	334	9,	662	476	21	382	4
44 7,	66	1,		673	459	325	9,	761	514	69	394	1
" 7,	4.6	2,		640	419	290	9,	723	454	26	348	-
" 7,	4.4	3,		670	513	385	9,	750	551	104	425	1
" 7,	**	4,		615	396	286	9,	729	· 448	41	348	-
" 8,	4.6	1,		657	464	327	9,	738	513	137	383	19
·· 8,	"	2,		653	491	357	9,	778	545	150	406	9
" 8,	6.4	3,		803	538	364	9,	876	580	46	463	2
9,	* *	1,		753	556	407	9,	741	581	194	469	42
" 9,	**	2,		657	515	380	9,	669	540	159	442	42
" 9 <b>,</b>	"	3,		646	477	353	9,	661	486	81	391	5
" 10,		1,		613	454	342	9,	596	477	157	339	16
" 10,	64	2,		555	402	316	9,	526	401	115	303	22
" 10,	44	3,		500	339	234	9,	518	353	43	297	6
" 11,	14	1,		825	525	407	9,	759	534	57	412	5
" 11,	"	2,		879	517	371	9,	824	531	41	416	
" 11,	64	3,	•	862	451	294	9,	795	470	49	376	
11,		٥,	٠				9,			-		100
City,	•	٠	•	26,126	15,689	11,207	_	26,440	16,628	2,172	12,968	198
	ELSEA				200							
Ward 1, F	recin		٠	1,317	398	334		-	-	1	-	-
1,		2,	•	309	227	195	-	-	-	1	-	-
" 2,	"	1,		1,801	653	562	-	-	-	5	-	-
" 2,	"	$^2$ ,		368	136	117	-	-	-	3	-	-
" 3,	**	1,		281	232	206	-	-	-	8	-	-
" 3,	**	2,		1,004	650	552	-	-	-	6	-	-
" 4,	44	1,		257	106	87	-	-	-	1	-	-
"4,	"	2,		1,125	685	571	-	-	-	13	-	.
" 5,	**	1,		1,021	794	667	-	-	-	28	1	
" 5,	"	2,		838	667	550	-	-	_	7	-	-
City,				8,321	4,548	3,841	-	_	-	73	1	

<sup>\*</sup> No city election, see chap. 559, Acts 1908, voted for member of board of control, school committee and on the question of granting licenses for the sale of intoxicating liquors at State election, Nov. 2, 1909.

Number of Assessed Polls, Registered Voters and Persons who Voted at Elections — Continued.

				Stat N	re Elec $ov. 2, 19$	TION, 909.		Сіт	ELECT	ions, 1909	).	
	D V	s, W. oting incts	PRE	As- sessed Polls.	Regis- tered Voters.	Persons who voted.	Date of Elec-	As- sessed Polls.	Regi Vo	stered ters.	Perso vo	ns who
				Male.	Male.	Male.	tion.	Male.	Male.	Female.	Male.	Femal
	Сн	ICOPE	Œ.									
Vard	1,			905	335	234	Dec. 14,	906	340	2	308	-
**	2,			654	387	287	14,	657	392	32	364	-
4.4	3,			1,029	265	184	14,	1,033	273	29	257	
* *	4,			995	531	395	14,	999	539	72	480	
4.1	5,			1,185	645	515	14,	1,190	657	59	604	
"	6,			713	383	338	14,	716	391	33	358	
**	7, P	recin	ct A,	648	338	252	14,	651	341	35	311	
**	7,	**	В,	312	131	100	14,	313	132	4	120	
Cit	у,			6,441	3,015	2,305	-	6,465	3,065	266	2,802	
	Εv	ERET	T.									
Vard	1,			1,226	623	481	Dec. 14,	1,228	629	37	483	
**	2, P	recin	et 1,	1,063	583	438	14,	1,063	592	32	414	
**	2,	**	2,	589	367	262	14,	593	376	11	247	
**	3,	**	1,	1,263	750	545	14,	1,267	762	63	514	
**	3,	**	2,	989	535	365	14,	991	544	27	368	
4.6	4,			1,196	706	467	14,	1,196	708	40	498	
**	5,			1,138	628	457	14,	1,144	644	64	511	
**	6,			1,398	870	658	14,	1,408	880	148	662	
Cit	у,			8,862	5,062	3,673		8,890	5,135	422	3,697	1
	Fali	Riv	ER.									
Ward	1, P	recin	ct A,	1,798	879	631	Dec. 7,	1,798	918	92	846	5
**	1,	**	В,	1,893	805	638	7,	1,893	822	44	764	2
**	1,	**	С,	1,332	1,023	777	7,	1,332	1,057	226	970	9
44	2,	**	A,	1,332	584	457	7,	1,332	607	46	557	2
**	2,	**	В,	1,872	1,077	852	7,	1,872	1,102	155	1,000	5
**	3,	**	Α,	2,569	848	629	7,	2,569	886	74	821	2
**	3,	"	В,	1,406	477	335	7,	1,406	489	38	450	
**	4,	**	Α,	1,893	939	682	7,	1,893	977	147	884	2
"	4,	**	В,	1,500	1,026	782	7,	1,500	1,069	193	982	6
**	5,	"	Α,	2,048	790	565	7,	2,048	835	85	761	1
**	5,	**	В,	1,136	452	336	7,	1,136	492	57	456	
44	6,	**	Α,	2,182	948	396	7,	2,182	977	92	916	3
**	6,	**	В,	1,941	789	573	7,	1,941	826	65	772	2
	7,	**	Α,	1,150	487	353	7,	1,150	514	50	460	1

Number of Assessed Polls, Registered Voters and Persons who Voted at Elections — Continued.

					TE ELEC			Сіт	ELECT	ions, 1909	).	
AND V	es, W OTING	3 Pri	ē-	As- sessed Polls.	Regis- tered Voters.	Persons who voted.	Date of Elec-	As- sessed Polls.	Regi Vo	stered ters.		ns who
				Male.	Male.	Male.	tion.	Male.	Male.	Female.	Male.	Female
FALL F	RIVER	— С	on.									
Ward 7, I	Precin	ct B,		933	713	559	Dec. 7,	933	738	224	658	82
8,	44	Α,		1,343	802	557	7,	1,343	823	111	743	22
., 8,		В,		1,160	961	726	7,	1,160	977	329	874	138
" 9,	41	Α,		1,928	1,120	849	7,	1,928	1,162	179	1,049	51
" 9,	"	В,		1,664	756	591	7,	1,664	781	53	704	20
City,				31,080	15,476	11,288	-	31,080	16,052	2,260	14,667	771
	снви:	RG.										
Ward 1,			٠	1,524	1,000	777	Dec. 7,	1,534	1,034	246	954	30
" 2,	٠		٠	2,782	1,078	857	7,	2,786	1,131	160	1,048	65
" 3,				1,713	838	676	7,	1,723	858	159	808	66
" 4,				1,161	826	618	7,	1,177	861	94	767	1
" 5,				1,092	836	641	7,	1,105	877	152	781	3
" 6,				1,738	1,023	745	7,	1,749	1,069	274	958	89
City,	٠	٠		10,010	5,601	4,314	-	10,074	5,830	1,085	5,316	254
	UCEST											
Ward 1, P		ct 1,		818	667	454	Dec. 7,	822	675	-	541	-
" 2,	**	1,		1,422	834	582	7,	1,431	859	2	715	-
" 3,	**	1,		1,317	675	466	7,	1,324	697	4	563	2
" 4,	"	1,	•	858	499	322	7,	863	516	9	398	-
" 5,	**	1,		1,296	868	605	7,	1,307	892	9	749	-
" 6,	**	1,		686	516	374	7,	688	527	1	453	-
" 6,	**	2,		277	242	183	7,	279	250	1	221	-
" 7,	**	1,		588	381	275	7,	590	386	-	316	-
" 8,	41	1,		97	84	60	7,	101	90	-	79	-
" 8,	**	2,		182	154	126	7,	183	165	-	150	_
" 8,	**	3,		158	138	86	7,	159	137	-	114	_
City,				7,699	5,058	3,533	-	7,747	5,194	26	4,299	2
	VERHI											
Vard 1, P		et 1,		1,107	646	393	Dec. 7,	1,107	692	24	590	14
" 2,	**	1,		853	620	445	7,	853	648	67	573	14
" 3,	"	1,		1,462	617	451	7,	1,462	687	30	617	6
"4,		1,		1,255	962	509	7,	1,255	1,011	59	856	8

Number of Assessed Polls, Registered Voters and Persons who Voted at Elections — Continued.

					Sta No	re Elec ov. 2, 19	TION, 09.		Сіт	ELECT	ions, 1909	).	
	id V	es, Wa	Pre	-	As- sessed Polls.	Regis- tered Voters.	Persons who voted.	Date of Elec-	As- sessed Polls.		stered ters.		ns who
					Male.	Male.	Male.	tion.	Male.	Male.	Female.	Male.	Female.
Н	AVEI	RHILL -	— Co	n.									
Ward	l 5, F	recin	et 1,		1,565	544	339	Dec. 7,	1,565	565	10	477	4
"	5,	**	2,		1,062	645	435	7,	1,062	672	13	573	3
"	5,	"	3,		1,691	850	562	7,	1,691	886	17	783	4
"	3,	**	1,		827	693	433	7,	827	713	42	611	20
"	6,	**	2,		686	498	328	7,	686	530	12	489	-
"	6,	"	3,		628	521	297	7,	628	533	40	470	15
**	7,	**	1,		1,026	751	428	7,	1,026	788	91	662	6
"	7,	"	2,		745	532	290	7,	745	560	51	481	5
Cit	y,				12,907	7,879	4,910	-	12,907	8,285	456	7,182	99
	Hc	LYOK	Е.										
	1, F	recino	et A,	٠	889	369	254	Dec. 14,	894	385	60	347	54
41	1,	"	В,		1,103	577	397	14,	1,108	600	85	524	72
"	2,	**	Α,		1,366	524	353	14,	1,379	556	48	502	34
**	2,	"	В,		1,017	436	318	14,	1,023	447	37	395	31
**	3,	"	Α,		1,087	846	579	14,	1,093	866	240	791	141
"	3,	* 4	В,		975	464	320	14,	982	481	35	417	25
	4,	**	A,		1,329	315	227	14,	1,340	333	21	309	19
"	4,	"	В,		733	428	307	14,	744	444	61	395	50
**	5,	44	Α,		682	479	349	14,	690	494	158	428	105
**	5,	"	В,		684	521	397	14,	690	534	208	484	130
• •	6,	**	Α,		1,039	577	403	14,	1,044	597	161	521	111
**	6,	4.6	В,		998	618	473	14,	1,001	633	179	563	125
**	7,	**	Α,		920	829	595	14,	926	847	245	743	206
**	7,	"	В,		916	706	522	14,	916	728	288	624	239
Cit	ty,				13,738	7,689*	5,494	-	13,830	7,945	1,826	7,043	1,342
	LA	WREN	CE.										
Ward	1 1, 1	recin	ct 1,		947	629	407	Dec. 7,	957	659	-	577	-
**	1,	**	2,		1,675	485	295	7,	1,690	508	-	433	-
44	1,	**	3,		1,000	672	440	7,	1,003	684	-	578	-
16	2,	14	4,		1,025	471	287	7,	1,044	498	-	396	-
**	2,	"	5,		1,112	567	388	7,	1,118	577	-	488	-
44	2,	"	6,		1,124	881	641	7,	1,127	886	-	782	-
**	3,	"	7,		1,256	449	302	7,	1,277	485	- 1	415	-

<sup>\*</sup> Including 15 male voters in district annexed to Holyoke under chap. 480, Acts of 1909.

Number of Assessed Polls, Registered Voters and Persons who Voted at Elections — Continued.

					Sta' N	TE ELEC OV. 2, 19	TION, 909.		Сіт	Y ELECT	ions, 1909	).	
A	nd I		ARDS G PRI S.	E-	As- sessed Polls.	Regis- tered Voters.	Persons who voted.	Date of Elec-	As- sessed Polls.	Regi Vo	stered ters.		ons who oted.
					Male.	Male.	Male.	tion.	Male.	Male.	Female.	Male.	Female
L.	AWR1	ENCE	– Co	n.									
Var	d 3, 1	Precin	net 8,		1,264	443	280	Dec. 7,	1,273	459	-	402	-
* *	3,	44	9,		921	670	506	7,	927	683	-	618	-
* *	4,	14	10,		1,818	473	303	7,	1,831	505	-	424	-
* 1	4,	**	11,		859	559	399	7,	873	582	-	516	-
**	4,	**	12,		1,225	746	560	7,	1,231	767	- 1	686	-
"	5,	**	13,		1,336	658	432	7,	1,350	693	-	602	-
••	5,	**	14,		1,102	762	503	7,	1,109	772	- 1	658	_
"	5,	4.6	15,		1,114	700	438	7,	1,125	729		632	_
**	6,	* *	16,		1,376	842	516	7,	1,385	876	41	753	29
"	6,	**	17,		1,205	760	492	7,	1,218	784	88	671	84
41	6,	44	18,		1,034	683	405	7,	1,040	706	28	581	27
Cit	ty,				21,393	11,450	7,594	_	21,578	11,853	157	10,212	140
	T.	OWEL	T										
arc		recin			1,257	459	321	Dec. 14,	1,277	510	3	440	1
44	1,		2,		827	603	466	14,	835	618	23	562	2
44	1,	**	3,		645	493	379	14,	648	500	31	444	
	2,	**	1,		1,867	505	385	 14,	1,881	537	6	485	_
41	2,		2,		1,267	472	385	14,	1,283	493	8	456	_
44	2,		3,		814	530	412	14,	837	560	9	516	
	3.	"	1,		1,143	642	460	14,	1,146	653	6	562	
44	3,		2,		1,042	653	474	14.	1,049	670	1	597	
	3,		3,		809	662	501	14.	811	667	11	589	_
• •	4,		1,		869	441	336	14.	878	463	3	411	_
	4.	**	2,		697	481	393	14,	716	504	2	459	_
	4,	**	3.		750	557	432	14,	760	577	7	522	_
	5,	**	1,		829	368	277	14,	835	389	6	344	_
	5,	"	2,		589	424	355	14,	606	449	0		_
	5, 5,	**	3,		873	569	437	14,	881	585	- [	414 525	-
	6,	"	1,	•	2,291	599	430	14,	2,294		16		_
	6,	"	2,		1,293					618	16	534	 
44		**				662	520	14,	1,306	695	27	635	_
	6, 7	"	3,	•	1,158	501	386	14,	1,166	523	3	468	-
"	7, 7		1,	٠	673	541	397	14,	676	548	103	501	88
••	7,		2,	.	700	529	411	14,	712	546	77	494	54

Number of Assessed Polls, Registered Voters and Persons who Voted at Elections — Continued.

						TE ELEC ov. 2, 19			Сіт	Y ELECT	ions, 190	9.	
A	ND V	es, W otino incts	i Pre	5-	As- sessed Polls.	Regis- tered Voters.	Persons who voted.	Date of Elec-	As- sessed Polls.	Reg Vo	istered oters.	Perso	ns who ted.
					Male.	Male.	Male.	tion.	Male.	Male.	Female.	Male.	Female
I	LOWE	ell —	Con.										
Ward	17, F	recin	et 3,		980	683	497	Dec. 14,	987	692	77	626	62
4.6	8,	**	1,		706	584	431	14,	708	595	7	523	-
**	S,	4.1	2,		794	599	417	14,	795	609	2	541	-
44	8,	**	3,		900	626	419	14,	908	650	3	551	-
	9,		1,		721	535	427	14,	732	563	57	506	40
**	9,	44	2,		861	608	468	14,	868	630	45	567	29
4.6	9,		3,		859	618	483	14,	865	636	. 76	572	62
Ci	ty,				26,214	14,944	11,299	-	26,460	15,480	653	13,844	338
	L	YNN.											
Ward	1 1, P	recin	et 1,		676	569	416	Dec. 14,	676	577	13	503	7
"	2,	**	1,		730	569	348	14,	730	578	15	486	-
44	2,	* *	2,		748	548	377	14,	748	562	9	487	-
4.4	3,	41	1,		850	637	460	14,	850	666	28	594	6
4.4	3,	**	2,		1,038	808	507	14,	1,038	826	16	681	1
	3,	14	3,		1,101	694	423	14,	1,101	730	13	635	2
	3,	**	4,		1,038	750	484	14,	1,038	783	17	659	1
4.4	3,	1.4	5,		1,128	741	455	14,	1,128	773	11	651	_
**	4,	4.6	1,		1,192	783	591	14,	1,192	820	51	701	11
41	4,	**	2,		1,793	788	501	14,	1,793	880	24	722	4
**	4,	**	3,		1,210	512	350	14,	1,210	579	9	490	4
4.4	4,		4,		1,531	999	709	14,	1,531	1,043	33	907	2
**	5,	14	1,		1,675	607	403	14,	1,675	660	7	547	_
**	5,	**	2,		1,769	779	500	14,	1,769	842	31	717	8
4.4	5,	**	3,		1,380	935	655	14,	1,380	992	27	828	5
44	5,	44	4,		1,230	849	563	14,	1,230	895	37	771	7
**	6,		1,		1,274	656	406	14,	1,274	718	9	616	_
**	6,	41	2,		1,745	829	535	14,	1,745	876	6	740	2
**	6,	**	3,		1,055	685	474	14,	1,055	731	13	626	3
	6,	**	4,		1,124	589	452	14,	1,124	629	5	567	1
**	6,	14	5,		1,736	645	464	14,	1,736	693	3	621	
**	7.	**	1,		1,184	766	470	14.	1,184	797	7	690	_
Cit	. ,		٠,	•	27,207			,				01.0	

Number of Assessed Polls, Registered Voters and Persons who Voted at Elections — Continued.

			re Elector. 2, 19			Сіту	ELECTI	ions, 1909		
CITIES, WARDS AND VOTING PRE CINCTS.	-	As- sessed Polls.	Regis- tered Voters.	Persons who voted.	Date of Elec-	As- sessed Polls.		stered iters.		ns who
		Male.	Male.	Male.	tion.	Male.	Male.	Female.	Male.	Female
MALDEN.										
Ward 1,		1,630	1,065	770	Dec. 14,	1,631	1,092	66	869	2
" 2, Precinct 1,		806	522	470	14,	817	544	-	486	-
" 2, " 2,		656	424	374	14,	663	448	-	401	-
" 3,		1,444	1,015	796	14,	1,453	1,065	91	896	8
" 4, Precinct 1,		667	437	340	14,	670	463	37	396	4
" 4, " 2,		875	502	398	14,	884	533	20	447	1
" 5, " 1,		855	658	506	14,	858	661	62	544	4
" 5, " 2,		907	477	345	14,	907	484	35	381	-
" 6, " 1,		1,306	816	576	14,	1,306	821	47	602	2
" 6, " 2,		532	298	214	14,	532	304	25	222	-
" 7, " 1,		838	470	324	14,	839	477	59	360	6
" 7, " 2,		1,108	330	227	14,	1,111	341	5	251	_
City,		11,624	7,014	5,340	-	11,671	7,233	447	5,855	27
MARLBOROUGH.										
Ward 1,		663	526	452	Dec. 7,	669	527	-	476	-
" 2,		718	524	455	7,	727	527	-	483	_
"3,		691	514	428	7,	720	520	-	491	-
"4,		736	487	431	7,	746	511	-	483	_
" 5,		626	457	392	7,	628	466	47	426	-
"6,		596	453	393	7,	600	468	79	439	-
" 7,		596	490	411	7,	596	497	121	446	_
City,		4,626	3,451	2,962	-	4,686	3,516	247	3,244	-
MEDFORD.										
Vard 1,		728	447	304	Dec. 14,	728	451	4	314	1
" 2,	.	963	640	444	14,	963	646	37	219	3
" 3,		691	510	370	14,	691	510	62	144	11
" 4, Precinct 1,		625	397	301	14,	625	403	21	270	6
" 4, " 2,		512	336	242	14,	512	349	6	220	_
" 5,		1,293	597	426	14,	1,293	616	6	159	-
" 6, Precinct 1,		913	624	420	14,	913	628	29	126	4
" 6, " 2,		180	131	91	14,	180	132	4	38	_
" 7,		415	204	118	14,	415	207	3	71	_
City,	.	6,320	3,886	2,716		6,320	3,942	172	1,561	25

Number of Assessed Polls, Registered Voters and Persons who Voted at Elections — Continued.

				Stat N	re Elector. 2, 19	rion, 109.	CITY ELECTIONS, 1909.						
CITIES, WARDS AND VOTING PRE- CINCTS.			As- sessed Polls.	Registered Voters.	Persons who voted.	Date of Elec-	As- sessed Polls.	Registered Voters.		Persons who voted.			
				Male.	Male.	Male.	tion.	Male.	Male.	Female.	Male.	Female	
Mı	ELROS:	E.											
Ward 1,				522	394	270	Dec. 14,	522	405	35	309	4	
" 2,				760	512	329	14,	760	528	41	417	11	
" 3,				612	461	338	14,	612	465	44	368	5	
" 4,				496	379	288	14,	496	382	63	314	23	
" 5,				582	404	261	14,	582	408	19	299	4	
" 6,				753	541	378	14,	753	545	40	445	1	
" 7,				713	474	294	14,	713	480	14	388	2	
City,				4,438	3,165	2,158	-	4,438	3,213	256	2,540	50	
New	Benr	or <b>p.</b>											
Ward 1, F	recin	et 1,		2,279	938	669	Dec. 7,	2,284	986	3	912	2	
" 1,	**	2,		2,709	698	546	7,	2,717	754	5	716	3	
" 1,	**	3,		1,941	510	375	7,	1,950	544	-	513	-	
" 2,	**	4,		1,024	503	396	7,	1,037	535	13	493	1	
" 2,		5,		1,028	672	518	7,	1,034	693	17	640	8	
2,	"	6,		954	677	455	7,	957	695	16	630	5	
·· 3,	**	7,		884	563	362	7,	898	602	13	540	1	
" 3,	**	8,		699	579	407	7,	700	583	32	518	11	
" 3,		9,		846	610	330	7,	847	523	21	564	6	
" 4,	"	10,		993	583	347	7,	1,016	630	38	568	2	
" 4,	"	11,		769	566	380	7,	774	593	52	532	5	
" 4,	"	12,		877	630	351	7,	878	649	16	596	7	
" 5,	"	13,		1,854	626	399	7,	1,864	673	17	600	2	
<b>"</b> 5,	"	14,		824	580	419	7,	825	591	57	535	7	
'' 5,	**	15,		890	626	407	7,	891	643	31	578	3	
" 6,	4.6	16,		1,633	616	505	7,	1,638	648	4	617	3	
" 6,	"	17,		2,430	782	580	7,	2,441	816	7	751	3	
" 6,	**	18,		1,474	657	458	7,	1,485	683	3	641	1	
City,				24,108	11,416	7,904	~	24,236	11,841	345	10,944	70	
News	BURYF	ORT.											
Ward 1, Precinct 1, .			751	604	290	Dec. 14,	751	615	2	552	1		
" 2,	44	1,		613	389	250	14,	613	411	-	359	-	
" 3,	**	1,		932	673	395	14,	932	691	-	624	-	
" 4,	**	1,		744	512	285	14,	744	525	-	473	-	

Number of Assessed Polls, Registered Voters and Persons who Voted at Elections — Continued.

					re Elector. 2, 19		CITY ELECTIONS, 1909.					
CITIES, WARDS AND VOTING PRE- CINCTS.				As- sessed Polls.	Registered Voters.	Persons who voted.	Date of Elec-	As- sessed Polls.	Registered Voters.		Persons who voted.	
				Male.	Male.	Male.	tion.	Male.	Male.	Female.	Male.	Female
Newbu	RYPOR	т — С	on.									
Ward 5,	Precin	et 1,		692	492	305	Dec. 14,	692	518	4	450	-
" 6,	"	1,		886	679	422	14,	886	697	2	607	-
City, N	Ewtor	٠,		4,618	3,349	1,947	_	4,618	3,457	8	3,065	1
Ward 1,				653	297	252	Dec. 14,	653	296	3	116	-
" 1,	44	2,		713	454	373	14,	713	456	54	156	3
" 2,	"	1,		1,219	693	558	14,	1,221	711	31	527	2
" 2,	**	2,		617	458	345	14,	617	461	43	247	1
" 3,	"	1,		1,042	692	570	14,	1,043	698	63	310	3
" 3,	**	2,		547	428	341	14,	547	424	94	217	2
" 4,	**	1,		1,005	707	543	14,	1,011	742	48	577	2
" 4,	**	2,		222	117	80	14,	222	117	6	73	_
" 5,	**	1,		699	358	291	14,	699	359	44	131	3
" 5,	**	2,		854	543	406	14,	854	544	46	136	2
" 5,	**	3,		226	174	126	14,	226	173	23	73	3
" 6,	**	1,		755	474	370	14,	755	473	36	132	2
" 6,	**	2,		667	399	289	14,	667	400	28	127	2
·· 6,	**	3,		271	122	77	14,	271	124	9	22	1
" 7,	"	1,		993	666	513	14,	993	669	125	215	7
City,				10,483	6,582	5,134		10,492	6,647	653	3,059	33
Nor	тн Ар.	AMS.				1					.,	
Ward 1,				706	487	346	Dec. 21,	709	493	6	429	-
" 2,				686	457	361	21,	688	466	5	402	3
" 3,				671	500	425	21,	675	514	6	458	2
" 4,				996	566	464	21,	998	572	5	497	1
" 5,				789	629	522	21,	793	637	27	515	17
" 6,				755	470	358	21,	756	476	14	397	9
" 7,				970	510	410	21,	983	530	10	462	3
City,				5,573	3,619	2,886		5,602	3,688	73	3,160	35
	ГНАМРТ	ON.										
Ward 1,	•			713	484	391	Dec. 7,	713	522	26	460	3
" 2,	•			615	492	436	7,	615	521	146	473	79
" 3,				897	612	489	7,	897	647	25	574	7
" 4,			.	722	409	<b>3</b> 30	7,	722	411	27	362	13

Number of Assessed Polls, Registered Voters and Persons who Voted at Elections — Continued.

			Sta'. N	re Elector. 2, 19	rion, 009.		Сіт	Y ELECT	ions, 190	9.	
CITIES, AND VOTI	NG PRE	-	As- sessed Polls.	Regis- tered Voters.	Persons who voted.	Date of Elec-	As- sessed Polls.	Regi Vo	stered ters.		ns who
			Male.	Male.	Male.	tion.	Male.	Male.	Female.	Male.	Female
Northamp	ron — C	on.									
Ward 5,			647	519	426	Dec. 7,	647	542	35	488	4
" 6,			490	386	340	7,	490	404	49	377	7
" 7,			453	330	271	7,	453	347	30	316	
City,			4,537	3,232	2,683	-	4,537	3,394	338	3,050	113
PITTSF	IELD.										
		-	1,328	836	574	Dec. 7,	1,345	889	29	793	-
·	inet A,		1,644	528	396	7,	1,653	551	12	480	-
" 2,	В,			484	341	7,	]	496	9	428	-
" 3,			1,230	860	577	7,	1,245	891	8	774	-
" 4,			1,078	787	562	7,	1,082	805	15	705	-
" 5,			1,169	853	578	7,	1,179	879	25	779	18
" 6,			1,344	850	648	7,	1,353	884	28	785	21
" 7,			1,109	688	537	7,	1,136	750	12	683	-
City,			8,902	5,886	4,213	-	8,993	6,145	138	5,427	39
Quin	CY.										
Ward 1, Prec	inct 1,		793	522	431	Dec. 7,	799	531	3	452	-
" 1,	2,		908	645	478	7,	925	668	3	530	-
" 2,	1,		864	320	231	7,	869	341	-	279	-
2,	2,		894	494	396	7,	897	505	1	442	-
" 3, "	1,		883	545	429	7,	884	562	-	477	-
" 3,	2,		944	448	358	7,	944	454	- 1	383	-
" 4,	1,		710	463	324	7,	711	468	-	422	-
" 4,	2,		931	482	324	7,	931	485	-	428	-
" 5,	1,		765	567	439	7,	766	571	31	458	_
" 5,	2,		663	430	288	7,	664	440	-	335	-
" 6, "	1,		592	391	271	7,	592	391	-	302	-
6,	2,		592	376	277	7,	592	376	7	286	4
City,			9,539	5,683	4,246		9,574	5,792	45	4,794	4
SALI	EM.										
Ward 1, Prec			854	574	399	Dec. 14.	873	604	1	537	-
" 1, "	2,		611	378	219	14,	625	393	1	359	-
2,	3,		856	641	425	14,	868	664	9	605	2
2,	4,		1,034	752	509	14,	1,051	790	1	726	-
" 3, "	5,		718	450	277	14,	726	470	4	427	1

Number of Assessed Polls, Registered Voters and Persons who Voted at Elections — Continued.

					STA	TE ELEC	TION, 909.		Сіт	Y ELECT	ions, 1909		
А	ND V	es, W otine	g Pre	;-	As- sessed Polls.	Regis- tered Voters.	Persons who voted.	Date of Elec-	As- sessed Polls.		istered eters.		ns who ted.
					Male.	Male.	Male.	tion.	Male.	Male.	Female.	Male.	Female
	SA	LEM -	- Con										
War	d 3, I	Precin	et 6,		694	517	321	Dec. 14,	696	534	6	489	-
4.4	4,	**	7,		633	480	338	14,	642	<b>5</b> 0S	38	458	5
* 4	4,	14	8,		1,098	775	606	14,	1,101	798	20	732	2
**	5,	* 1	9,		1,927	778	474	14,	1,947	829	2	772	-
4.6	5,	61	10,		1,473	1,046	697	14,	1,485	1,094	6	996	-
**	6,	**	11,		878	716	484	14,	880	722	11	636	-
4.6	6,	**	12,		677	556	417	14,	678	568	2	522	-
Ci	ty,				11,453	7,663	5,166	-	11,572	7,974	101	7,259	10
	Sox	IERVI	LLE.										
	d 1, I	recin	ct 1,		1,243	640	455	Dec. 14,	1,243	640	46	401	39
**	1,	**	2,		521	285	203	14,	521	284	4	171	2
**	1,	44	3,		545	317	232	14,	545	320	11	224	5
**	1,	11	4,		612	291	221	14,	616	310	22	249	12
**	2,	**	1,		1,111	392	313	14,	1,113	402	3	225	-
1.6	2,	**	2,		1,400	644	505	14,	1,402	649	3	341	-
64	2,	61	3,		850	372	272	14,	850	384	1	230	-
	3,	4.4	1,		1,007	732	537	14,	1,007	738	34	382	1
**	3,	**	2,		1,201	752	570	14,	1,201	752	43	442	3
4.6	4,	**	1,		1,334	822	609	14,	1,335	822	18	417	1
44	4,	46	2,		973	626	478	14,	973	629	18	335	4
"	5,	"	1,		1,387	941	735	14,	1,387	942	34	531	3
4.4	5,	**	2,		698	428	320	14,	699	435	12	285	7
**	5,	**	3,		933	547	405	14,	934	553	8	367	1
**	6,	**	1,		1,441	854	582	14,	1,442	860	59	444	3
44	6,	44	2,		1,228	759	567	14,	1,228	763	14	359	2
"	6,	**	3,		1,067	717	519	14,	1,067	718	3	312	1
44	7,	**	1,		1,534	1,003	714	14,	1,534	1,008	123	539	108
**	7,	**	2,		982	600	447	14,	982	602	82	349	61
**	7,	**	3,		1,056	657	500	14,	1,056	665	39	358	26
Ci	ty,				21,123	12,379	9,184	-	21,135	12,476	577	6,961	279
	Spri	NGFII	ELD.										
Varo		recin			859	515	309	Dec. 7,	861	528	1	383	-
**	1,	**	В,		1,411	1,013	628	7,	1,412	1,026	9	740	3

Number of Assessed Polls, Registered Voters and Persons who Voted at Elections — Continued.

Cities, Wards And Voting Piece   Assessed Interest Nov. 2, 1990.   Assessed Voting Piece   Assessed Voties   Voters   Ward I, Precinct C,   926   606   340   Dec. 7,   926   616   9   436   5							AT EL	ECTION	s — Cor	mmueu.				
SPRINGFIELD Con.   Wale.   Male.   Male.   Male.   Date of the control of th						Stat No	E Ецест ov. 2, 19	09.		Сіт	y Елест	ions, 190	9.	
Male   Male   Male   Male   Male   Male   Male   Male   Female   Male   Male   Female   Male   Female   Male   Male   Female   Male   Male   Female   Male   Female   Male   Female   Male   Male   Male   Female   Male   Male   Male   Female   Male   Male   Male   Male   Female   Male   Male   Male   Female   Male   M	A	ND V	OTING	rds Pre-	-	sessed	tered	who	of Elec-	sessed	Regi Vo	stered ters.	Perso vo	ns who ted.
Ward 1, Precinct C.						Male.	Male.	Male.	tion.	Male.	Male.	Female.	Male.	Female.
Ward 1, Precinct C.	Sp	RING	TELD -	– Co	n.							,		
" 2, " A,						926	606	340	Dec. 7,	926	616	9	436	5
2, A, 1,365	**	1,	**	D,		936	620	401	7,	936	627	5	444	-
3, A, 881 440 242 7, 887 455 7 313	"	2,	**	Α,		1,263	727	509	7,	1,268	741	4	557	1
" 3, " B, . 1,084 518 299 7, 1,089 528 3 3 398 1 " 4, " A, . 1,278 723 482 7, 1,280 734 25 563 4 " 4, " B, . 1,326 929 560 7, 1,328 937 42 6681 7 " 5, " A, . 1,060 814 477 7, 1,061 820 44 608 8 " 5, " B, . 1,211 796 499 7, 1,213 807 13 601 1 " 6, " A, . 1,174 471 291 7, 1,175 485 3 364 1 " 6, " B, . 1,222 776 549 7, 1,222 794 19 663 5 " 7, " A, . 735 488 269 7, 1,222 794 19 663 5 " 7, " A, . 735 488 269 7, 1,027 794 19 663 5 " 7, " B, . 1,027 737 408 7, 1,027 749 22 537 3 " 7, " C, . 1,040 750 299 7, 1,041 773 6 477 - " 7, " D, . 975 762 459 7, 975 771 33 573 7 " 8, " A, . 1,276 800 456 7, 1,277 806 13 581 2 " 8, " B, . 1,107 774 410 7, 1,108 783 19 558 6 " 8, " C, . 1,626 633 359 7, 1,629 665 3 510 1 City, 24,155* 14,455 8,587 - 24,193* 14,726 291 10,788 56  " TAUNTON. Ward I, Precinct A, . 726 589 495 Dec. 7, 728 598 28 542 - " 1, " B, . 144 77 64 7, 144 77 - 69 - " 1, " C, . 178 107 91 7, 1,023 764 11 696 - " 3, 974 677 562 7, 1092 709 16 646 11 696 - " 4, Precinct A, . 784 612 527 7, 784 625 14 566 33 - " 4, " B, . 455 238 180 7, 460 243 - 214 - " 5, " A, . 620 464 410 7, 777 771 473 12 426 - " 5, " A, . 620 464 410 7, 777 771 473 12 426 - " 5, " A, . 620 464 410 7, 777 771 473 12 426 - " 6, 1,206 737 622 7, 1,212 752 18 683 2 " 7, Precinct A, . 787 573 517 7, 771 473 12 426 - " 6, 1,206 737 622 7, 1,212 752 18 683 2 " 7, Precinct A, . 777 573 517 7, 771 473 12 426 -	44	2,	**	В,		1,668	561	341	7,	1,673	593	3	442	-
. B, . 1,044 518 299 7, 1,280 734 25 563 4 4, A, . 1,278 723 482 7, 1,280 734 25 563 4 4, B, . 1,326 929 560 7, 1,328 937 42 6681 7 5, A, . 1,060 814 477 7, 1,061 820 44 608 8 5, B, . 1,211 796 499 7, 1,213 807 13 601 1 6, A, . 1,174 471 291 7, 1,175 485 3 364 1 6, B, . 1,292 776 549 7, 1,292 794 19 663 5 7, A, . 735 488 269 7, 735 488 8 359 1 7, B, . 1,027 737 408 7, 1,027 749 22 537 3 7, C, . 1,040 750 299 7, 1,041 773 6 477 7, D, . 975 762 459 7, 975 771 33 573 7 8, A, . 1,276 800 456 7, 1,277 806 13 581 2 8, B, . 1,107 774 410 7, 1,108 783 19 558 6 8, C, . 1,626 633 359 7, 1,629 665 3 510 1 City, 24,155* 14,455 8,587 - 24,193* 14,726 291 10,788 56 TAUNTON.  Ward 1, Precinct A, . 726 589 495 Dec. 7, 728 598 28 542 1, B, . 144 77 64 7, 144 77 - 69 1, B, . 144 77 64 7, 144 77 - 69 1, B, . 144 77 64 7, 144 77 - 69 1, B, . 144 77 64 7, 144 77 - 69 1, B, . 144 77 64 7, 144 77 - 69 1, B, . 144 77 64 7, 144 77 7 - 69 1, B, . 144 77 64 7, 144 77 7 - 69 1, B, . 144 77 664 7, 144 77 7 - 69 1, B, . 144 77 64 7, 144 77 7 - 69 1, B, . 144 77 64 7, 144 77 7 - 69 1, B, . 144 77 64 7, 144 77 7 - 69 1, B, . 144 77 66 7, 126 7, 128 764 11 696 1, 974 677 562 7, 992 709 16 646 11 646 1 4, Precinct A, . 784 612 527 7, 784 625 14 566 3 4, B, 455 238 180 7, 460 243 - 214 5, A, . 620 464 410 7, 7625 473 18 430 5, B, . 760 456 407 7, 777 470 473 12 426 6, 1,206 737 622 7, 1,212 752 18 683 2 7, Precinct A, . 777 573 517 778 517 778 555 7 541 -	**	3,	**	Α,		881	440	242	7,	887	455	7	313	_
" 4, " B, . 1,275   30   30   7,   1,232   937   42   681   7  " 5, " A, . 1,060   814   477   7,   1,061   820   44   608   88  " 5, " B, . 1,211   796   499   7,   1,213   807   13   601   1  " 6, " A, . 1,174   471   291   7,   1,175   485   3   364   1  " 6, " B, . 1,292   776   549   7,   1,292   794   19   663   5  " 7, " A, . 735   488   269   7,   735   488   8   359   1  " 7, " B, . 1,027   737   408   7,   1,027   749   22   537   3  " 7, " C, . 1,040   750   299   7,   1,041   773   6   477    " 7, " D, . 975   762   459   7,   1,277   806   13   581   2  " 8, " A, . 1,276   800   456   7,   1,108   783   19   558   6  " 8, " C, . 1,626   635   359   7,   1,629   665   3   510   1  City, 24,155*   14,455   8,587   -   24,193*   14,726   291   10,788   56  " TAUNTON.  Ward 1, Precinct A, . 726   589   495   Dec. 7,   728   598   28   542    " 1, " B, . 144   77   64   7,   1,44   77   -   69   -    " 1, " C, . 178   107   91   7,   1,78   110   2   102   -    " 2, 1,009   733   619   7,   1,023   764   11   696   -    " 1, " C, . 178   107   91   7,   1,78   110   2   102   -    " 2, 1,009   733   619   7,   1,023   764   11   696   -    " 4, Precinct A, . 784   612   527   7,   784   625   14   566   3    " 4, " B, . 455   238   180   7,   460   243   -   214   -    " 5, " A, . 620   464   410   7,   625   473   18   430   -    " 5, " B, . 760   456   407   7,   771   473   12   426   -    " 6, 1,206   737   622   7,   1,212   752   18   683   2    " 7, Precinct A, . 777   573   517   7,   781   585   7   541   -	**	3,	**	В,		1,084	518	299	7,	1,089	528	3	398	1
"5, "A, 1,060 814 477 7, 1,061 820 44 608 8 "5, "B, 1,117 796 499 7, 1,121 807 13 601 1 "6, "A, 1,174 471 291 7, 1,175 485 3 364 1 "6, "B, 1,292 776 549 7, 1,292 794 19 663 5 "7, "A, "A, 735 488 269 7, 735 488 8 359 1 "7, "B, 1,027 737 408 7, 1,027 749 22 537 3 "7, "C, 1,040 750 299 7, 1,041 773 6 477 - "7, "D, 975 762 459 7, 975 771 33 573 77 "8, "A, 1,1276 800 456 7, 1,277 806 13 581 2 "8, "B, 1,107 774 410 7, 1,108 783 19 558 6 "8, "C, 1,626 635 359 7, 1,629 665 3 510 1 City, 24,155* 14,455 8,587 - 24,193* 14,726 291 10,788 56  TAUNTON. Ward 1, Precinct A, 726 589 495 Dec. 7, 728 598 28 542 - "1, "C, . 1,009 733 619 7, 1,023 764 11 696 - "2, 1,009 733 619 7, 1,023 764 11 696 - "4, Precinct A, 784 612 527 7, 784 625 14 566 3 "4, "B, 455 238 180 7, 460 243 - 214 - 5, "A, "B, 455 238 180 7, 460 243 - 214 - 5, "A, "B, 455 238 180 7, 460 243 - 214 - 5, "A, "B, 1,266 737 622 7, 1,212 752 18 683 2 "5, "P, Precinct A, 1,266 737 622 7, 1,212 752 18 683 2 "7, Precinct A, 777 573 517 7, 781 585 7 541 -	4.1	4,	**	Α,		1,278	723	482	7,	1,280	734	25	563	4
"5, "B, 1,100   314   477   7,   1,001   850   44   605   8   "5, "B, 1,211   796   499   7,   1,213   807   13   601   1   "6, "A, 1,1,74   471   291   7,   1,175   485   3   364   1   "6, "B, 1,292   776   549   7,   1,292   794   19   663   5   "7, "A,   735   488   269   7,   735   488   8   359   1   "7, "B,   1,007   737   408   7,   1,027   749   22   537   3   "7, "C,   1,040   750   299   7,   1,041   773   6   477   -   "7, "D,   975   762   459   7,   975   771   33   573   7   "8, "A,   1,276   800   456   7,   1,277   806   13   581   2   "8, "B,   1,107   774   410   7,   1,108   783   19   558   6   "8, "C,   1,626   635   359   7,   1,629   665   3   510   1   City,   24,155*   14,455   8,587   -   24,193*   14,726   291   10,788   56    TAUNTON. Ward 1, Precinct A,   726   589   495   Dec.   7,   728   508   28   542   -   "1, "B,   144   77   64   7,   144   77   -   69   -   "1, "C,   1,788   107   91   7,   1,78   110   2   102   -   "2,   3,   3,   974   677   562   7,   992   709   16   646   1   "4, Precinct A,   784   612   527   7,   784   625   14   566   3   "4, "B,   455   238   180   7,   460   243   -   214   -   "5, "A,   620   464   410   7,   625   473   18   430   -   "5, "B,   7, Precinct A,   777   573   517   7,   781   585   7   541   -	44	4,	44	В,		1,326	929	560	7,	1,328	937	42	681	7
" 6, " A, . 1,174	44	5,	**	Α,		1,060	814	477	7,	1,061	820	44	608	8
0, A, 1, 1,14 471 291 7, 1,173 483 3 3 34 1  " 6, " B, 1,292 776 549 7, 1,292 794 19 663 5  " 7, " A, . 735 488 269 7, 735 488 8 359 1  " 7, " B, . 1,027 737 408 7, 1,027 749 22 537 3  " 7, " C, . 1,040 750 299 7, 1,041 773 6 477 -  " 7, " D, . 975 762 459 7, 975 771 33 573 7  " 8, " A, . 1,276 800 456 7, 1,277 806 13 581 2  " 8, " B, . 1,107 774 410 7, 1,108 783 19 558 6  " 8, " C, . 1,626 635 359 7, 1,629 665 3 510 1  City, 24,155* 14,455 8,587 - 24,193* 14,726 291 10,788 56  " A, . 1,276 800 495 Dec. 7, 728 598 28 542 -  " 1, " B, . 144 77 64 7, 144 77 - 69 -  " 1, " C, . 178 107 91 7, 178 110 2 102 -  " 2, 1,009 733 619 7, 1,023 764 111 696 -  " 3, 974 677 562 7, 992 709 16 646 1  " 4, Precinct A, . 784 612 527 7, 784 625 14 566 3  " 4, " B, . 455 238 180 7, 460 243 - 214 -  " 5, " A, . 620 464 410 7, 625 473 18 430 -  " 5, " B, . 760 456 407 7, 771 473 12 426 -  " 6, 1,206 737 622 7, 1,212 752 18 683 2  " 7, Precinct A, . 777 573 517 7, 781 585 7 541 -	44	5,	**	В,		1,211	796	499	7,	1,213	807	13	601	1
6, B, 1,292 776 349 7, 1,392 784 19 663 5 " 7, " A, . 735 488 269 7, 735 488 8 359 1 " 7, " B, . 1,027 737 408 7, 1,027 749 22 537 3 " 7, " C, . 1,040 750 299 7, 1,041 773 6 477 " 7, " D, . 975 762 459 7, 975 771 33 573 7 " 8, " A, . 1,276 800 456 7, 1,277 806 13 581 2 " 8, " B, . 1,107 774 410 7, 1,108 783 19 558 6 " 8, " C, . 1,626 635 359 7, 1,629 665 3 510 1 City, 24,155* 14,455 8,587 24,193* 14,726 291 10,788 56 " TAUNTON. Ward 1, Precinct A, . 726 589 495 Dec. 7, 728 598 28 542 " 1, " B, . 144 77 64 7, 144 777 69 " 1, " C, . 178 107 91 7, 178 110 2 102 " 2, 1,009 733 619 7, 1,023 764 11 696 " 3, 974 677 562 7, 992 709 16 646 1 " 4, Precinct A, . 784 612 527 7, 784 625 14 566 3 " 4, " B, . 455 238 180 7, 460 243 214 " 5, " A, . 620 464 410 7, 625 473 18 430 " 5, " B, . 760 456 407 7, 771 473 12 426 " 6, 1,206 737 622 7, 1,212 752 18 683 2 " 7, Precinct A, . 777 573 517 7, 781 585 7 541	44	6,	**	Α,		1,174	471	291	7,	1,175	485	3	364	1
1, A, 1, 135 488 299 7, 135 488 8 359 1 1 7, " B, 1 1,027 737 408 7, 1,027 749 22 537 3 1 7, " C, 1,040 750 299 7, 1,041 773 6 477 - 17, " D, 975 762 459 7, 975 771 33 573 7 18, " A, 1,276 800 456 7, 1,277 806 13 581 2 18, " B, " B, 1,107 774 410 7, 1,108 783 19 558 6 18, " C, 1,626 635 359 7, 1,629 665 3 510 1 1 City, 24,155* 14,455 8,587 - 24,193* 14,726 291 10,788 56 1 TAUNTON.  Ward 1, Precinct A, 726 589 495 Dec. 7, 728 598 28 542 - 11, " B, 144 77 64 7, 144 77 - 69 - 11, " C, 178 107 91 7, 178 110 2 102 - 12, 1,009 733 619 7, 1,023 764 11 696 - 13, 974 677 562 7, 992 709 16 646 1 14, Precinct A, 784 612 527 7, 784 625 14 566 3 14, " B, 455 238 180 7, 460 243 - 214 - 15, " A, 620 464 410 7, 625 473 18 430 - 15, " B, 760 456 407 7, 771 473 12 426 - 16, 1,206 737 622 7, 1,212 752 18 683 2 17, Precinct A, 777 573 517 7, 781 585 7 541 -	**	6,	**	В,		1,292	776	549	7,	1,292	794	19	663	5
1, B, C, C, C, C, C, C, C, C, C, C, C, C, C,	44	7,	**	Α,		735	488	269	7,	735	488	8	359	1
7, C, 1,040 750 299 7, 1,041 773 0 417 -  " 7, " D, 1 975 762 459 7, 975 771 33 573 7  " 8, " A, 1,1276 800 456 7, 1,277 806 13 581 2  " 8, " B, 1,107 774 410 7, 1,108 783 19 558 6  " 8, " C, 1,626 635 359 7, 1,629 665 3 510 1  City, 24,155* 14,455 8,587 - 24,193* 14,726 291 10,788 56  TAUNTON.  Ward 1, Precinct A, . 726 589 495 Dec. 7, 728 598 28 542 -  " 1, " B, 144 77 64 7, 144 77 - 69 -  " 1, " C, . 178 107 91 7, 178 110 2 102 -  " 2, 1,009 733 619 7, 1,023 764 11 696 -  " 3, 974 677 562 7, 992 709 16 646 11  " 4, Precinct A, . 784 612 527 7, 784 625 14 566 3  " 4, " B, . 455 238 180 7, 460 243 - 214 -  " 5, " A, . 620 464 410 7, 625 473 18 430 -  " 5, " B, . 760 456 407 7, 771 473 12 426 -  " 6, 1,206 737 622 7, 1,212 752 18 683 2  " 7, Precinct Λ, . 777 573 517 7, 781 585 7 541 -	**	7,	**	В,		1,027	737	408	7,	1,027	749	22	537	3
" 7, " D, " D, " 975       762       459       7, 975       771       33       573       7         " 8, " A, " A, " 1,276       800       456       7, 1,277       806       13       581       2         " 8, " B, " C, " 1,626       635       359       7, 1,629       665       3       510       1         City, "	44	7,	**	С,		1,040	750	299	7,	1,041	773	6	477	_
S, A, I, I, 270       800       436       7, I, 1,277       1,277       806       13       581       2         " 8, " B, I, 1,107       774       410       7, I, 1,08       783       19       558       6         " 8, " C, I, 1,626       635       359       7, I, 1,629       665       3       510       1         City, I and I a	44	7,		D,		975	762	459		975	771	33	573	7
3, B, 1,107       1/14       410       7, 1,629       665       3       510       1         City,	44	8,	**	Α,		1,276	800	456	7,	1,277	806	13	581	2
City,	"	8,	4.6	В,		1,107	774	410	7,	1,108	783	19	558	6
TAUNTON. Ward I, Precinct A, .	44	8,	"	С,		1,626	635	359	7,	1,629	665	3	510	1
Ward 1, Precinct A,	Ci	ty,				24,155*	14,455	8,587	_	24,193*	14,726	291	10,788	56
Ward 1, Precinct A,		Та	UNTON											
1,       13,       144       17       34       7,       144       17       -       69       -         1,       1,       1,       178       107       91       7,       178       110       2       102       -         2,       .       .       1,009       733       619       7,       1,023       764       11       696       -         3,       .       .       974       677       562       7,       992       709       16       646       1         4,       Precinct A,       .       784       612       527       7,       784       625       14       566       3         4,       1,       1,       455       238       180       7,       460       243       -       214       -         5,       1,       1,       464       410       7,       625       473       18       430       -         5,       1,       1,       2,       7,       7,       771       473       12       426       -         6,       1,       1,       206       737       622       7,       1,212       7	War					726	589	495	Dec. 7,	728	598	28	542	-
1,       C,       178       107       91       7,       178       110       2       102       -         " 2,       .       .       1,009       733       619       7,       1,023       764       11       696       -         " 3,       .       .       974       677       562       7,       992       709       16       646       1         " 4, Precinct A,       .       784       612       527       7,       784       625       14       566       3         " 4, " B,       .       455       238       180       7,       460       243       -       214       -         " 5, " A,       .       620       464       410       7,       625       473       18       430       -         " 5, " B,       .       760       456       407       7,       771       473       12       426       -         " 6,       .       .       1,206       737       622       7,       1,212       752       18       683       2         " 7, Precinet A,       .       777       573       517       7,       781       585 </td <td>**</td> <td>1,</td> <td>**</td> <td>В,</td> <td></td> <td>144</td> <td>77</td> <td>64</td> <td>7,</td> <td>144</td> <td>77</td> <td>-</td> <td>69</td> <td>-</td>	**	1,	**	В,		144	77	64	7,	144	77	-	69	-
2,	44	1,	**	С,		178	107	91	7,	178	110	2	102	_
"4, Precinct Λ, .     784     612     527     7,     784     625     14     566     3       "4, "B, .     455     238     180     7,     460     243     -     214     -       "5, "A, .     620     464     410     7,     625     473     18     430     -       "5, "B, .     760     456     407     7,     771     473     12     426     -       "6, .     .     1,206     737     622     7,     1,212     752     18     683     2       "7, Precinct Λ, .     777     573     517     7,     781     585     7     541     -	44	2,				1,009	733	619	7,	1,023	764	11	696	-
4, Freelict A,     784     612     527     7,     784     623     14     500     8       " 4, " B, . 455     238     180     7,     460     243     -     214     -       " 5, " A, . 620     464     410     7,     625     473     18     430     -       " 5, " B, . 760     456     407     7,     771     473     12     426     -       " 6, 1,206     737     622     7,     1,212     752     18     683     2       " 7, Precinct A, . 777     573     517     7,     781     585     7     541     -	44	3,				974	677	562	7,	992	709	16	646	1
" 5, " A, .     620     464     410     7, 625     473     18     430     -       " 5, " B, .     760     456     407     7, 771     473     12     426     -       " 6,     1,206     737     622     7, 1,212     752     18     683     2       " 7, Precinct Λ, .     777     573     517     7, 781     585     7     541     -	"	4, 1	recinc	t A,		784	612	527	7,	784	625	14	566	3
5, A, . 620 464 410 7, 625 443 18 430 -  " 5, " B, . 760 456 407 7, 771 473 12 426 -  " 6, 1,206 737 622 7, 1,212 752 18 683 2  " 7, Precinet Λ, . 777 573 517 7, 781 585 7 541 -	**	4,	44	В,		455	238	180	7,	460	243	-	214	-
5, B,	**	5,	**	Α,		620	464	410	7,	625	473	18	430	-
6, 1,205 737 622 7, 1,212 732 18 683 2 " 7, Precinct Λ, . 777 573 517 7, 781 585 7 541 -	**	5,	**	В,		760	456	407	7,	771	473	12	426	-
7, Freemet A,	**	6,				1,206	737	622	7,	1,212	752	18	683	2
" 7, " B, . 283 197 180 7, 285 200 2 189 -	44	7, 1	Precine	tΛ,		777	573	517	7,	781	585	7	541	-
	**	7,	"	В,		283	197	180	7,	285	200	2	189	-

<sup>\*</sup> Including 321 exempted veterans.

Number of Assessed Polls, Registered Voters and Persons who Voted at Elections — Continued.

	Stat N	re Elector. 2, 19	rion, 09.		Сіту	Егесті	ons, 1909		
CITIES, WARDS AND VOTING PRE- CINCTS.	As- sessed Polls.	Regis- tered Voters.	Persons who voted.	Date of Elec-	As- sessed Polls.	Regi Vo	stered ters.	Perso vo	ns who
	Male.	Male.	Male.	tion.	Male.	Male.	Female.	Male.	Female
Taunton — Con.									
Ward 8, Precinct A, .	860	494	431	Dec. 7,	865	501	5	460	-
" 8, " В, .	759	407	362	7,	767	423	6	394	
City,	9,535	6,361	5,467	-	9,615	6,533	139	5,958	6
WALTHAM.									
Ward 1,	1,101	882	734	Dec. 7,	1,101	891	35	776	6
" 2,	2,808	553	425	7,	808	561	37	489	2
" 3, Precinct 1, .	480	333	266	7,	480	333	5	304	_
" 3, " 2, .	759	418	322	7,	759	429	13	356	1
"4,	995	756	612	7,	995	780	26	687	2
"5,	987	743	578	7,	987	743	68	640	9
" 6, Precinct 1, .	768	615	478	7,	768	625	30	538	4
" 6, " 2, .	561	441	349	7,	561	456	46	389	5
" 7,	844	575	452	7,	844	593	17	537	1
City,	9,303	5,316	4,216	_	7,303	5,411	277	4,716	30
WOBURN.									
Ward 1,	712	558	386	Dec. 14,	726	580	325	522	143
" 2,	825	597	437	14,	826	610	261	552	142
" 3,	707	583	434	14,	709	590	336	528	174
"4,	754	558	420	14,	761	575	353	518	207
" 5,	377	279	174	14,	386	293	109	259	28
"6,	588	393	272	14,	590	405	218	359	113
" 7,	285	208	144	14,	285	214	98	193	51
City,	4,248	3,176	2,267		4,283	3,267	1,700	2,931	858
	1,210	0,11.0			1,233	7,	-,	-,	
Worcester. Ward 1, Precinct 1,	1,243	817	483	Dec. 14,	1,244	. 838	16	747	2
" 1, " 2, .	985	528	301	14,	988	554	7	507	-
" 1, " 3, .	885	701	499	14,	888	719	13	644	İ _
"1, "4, .	879	641	415	14,	882	662	20	589	2
	1,078	551	345	14,	1,084	577	9	510	
	1,254	693	437	14,	1,258	719	31	656	2
	1,065	762	480	14,	1,068	789	16	721	"
· 2, · 3, . · · 2, · · 4, .		705	408	14,	1,158	736	7	664	
2, 4, .	1,153				'	562	1		
" 3, " 1, .	1,156	516	289	14,	1,169	502	10	496	-

Number of Assessed Polls, Registered Voters and Persons who Voted at Elections — Continued.

				Stat N	re Elect ov. 2, 19	rion, 109.		Сіт	Y ELECT	ion, 1909		
CITIE AND VO		PRE	-	As- sessed Polls.	Regis- tered Voters.	Persons who voted.	Date of Elec-	As- sessed Polls.		stered ters.		ns who ted.
				Male.	Male.	Male.	tion.	Male.	Male.	Female.	Male.	Female
Worces	TER	— Co	n.									
Ward 3, P	reein	et 2,		1,124	554	391	Dec. 14,	1,130	573	11	523	-
" 3,	**	3,		1,452	629	415	14,	1,459	660	3	597	-
" 3,	"	4,		1,256	723	441	14,	1,258	749	6	684	-
"4,	"	1,		1,021	549	390	14,	1,026	570	1	534	-
" 4,	**	2,		1,359	536	374	14,	1,363	551	4	517	-
"4,	**	3,		760	546	376	14,	763	557	3	511	-
" 4,	**	4,		1,135	744	489	14,	1,141	770	1	688	-
·· 5,	**	1,		1,350	531	372	14,	1,356	559	6	494	-
·· 5,	**	2,		1,073	482	352	14,	1,079	495	2	446	_
·· 5,	44	3,		1,299	625	486	14,	1,306	645	19	604	_
" 5,	**	4,		1,103	667	517	14,	1,105	688	19	635	_
6,	"	1,		885	562	400	14,	891	574	15	535	1
" 6,	**	2,		1,214	696	452	14,	1,217	804	7	650	_
" 6,		3,		873	531	450	14,	877	548	10	525	5
6,		4,		901	607	460	14,	905	620	18	589	_
" 7,		1,		843	597	391	14,	848	624	27	573	
" 7,		2,	•	965	697	460	14,	968	722	12	649	4
" 7.	"	3,	•	847	621	390	14,	855	634	15	580	1
			٠							8	553	1
٠,	11	4,		852	606	384	14,	854	624			_
٥,		1,		745	555	318	14,	751	575	12	506	2
8,	"	2,		695	510	303	14,	697	524	15	453	3
٥,		3,	•	740	621	418	14,	746	647	52	579	3
" 8,	**	4,	٠	1,064	810	491	14,	1,067	836	16	753	1
" 9 <b>,</b>	**	1,	٠	1,024	544	351	14,	1,036	587	19	498	2
" 9,	**	2,	•	819	556	367	14,	822	582	36	514	7
" 9,	**	3,		825	642	423	14,	832	671	33	586	1
" 9,	**	4,		863	653	398	14,	871	676	17	595	-
" 10,	"	1,		1,076	547	316	14,	1,077	571	20	483	4
" 10,	**	2,		713	525	365	14,	714	534	36	480	-
" 10,	**	3,		829	660	432	14,	832	676	34	594	1
" 10,	"	4,		874	729	-00	14,	876	745	18	671	1
City,				40,277	24,769	16,329	-	40,461	25,747	624	23,133	42
3 Cities,				626,320	365,544	263,620	-	618,036	374,130	28,383	313,207	11,438

Number of Assessed Polls, Registered Voters and Persons who Voted at Elections — Continued.

	(F)			ECTIONS OR APRI	L, 1909)			re Elector, 2, 19	
Towns and Voting Precincts.	Date of Elec- tion,	As-3 sessed Polls.		istered ters.		ns who ted.	As- sessed Polls.	Regis- tered Voters.	Persons who voted.
	1909.	Male.	Male.	Female.	Male.	Female.	Male.	Male.	Male.
Abington.*									
Precinct 1,	Mar. 1,	734	614	67	363	1	731	602	408
" 2,	_	941	694	117	431	_	920	679	489
Town,		1,675	1,308	184	794	1	1,651	1,281	897
Acton.*									
Precinct 1,	Mar. 29,	187	142	18	_	_	201	142	87
" 2,	-	265	188	-	_	- 1	278	178	105
" 3,	-	210	168	40	_	-	212	161	110
Town,	-	662	498	58	422	-	691	481	302
AGAWAM.*									
Precinct A,	Apr. 5,	324	183	-	-	-	333	189	148
" В,	-	562	425	1	-	-	294	202	149
" C,	-	-	_	-	-	-	324	229	170
Town,	-	886	608	1	512	-	951	620	467
Andover.*						1			
Precinct 1,	Mar. 1,	1,654	1,200	15	-	-	1,682	1,178	1,012
" 2,	-	215	213	4	-	-	248	216	194
Town,		1,869	1,413	19	1,029	-	1,930	1,394	1,206
ATHOL.*									
Precinct 1,	Mar. 1,	753	683	27	629	-	758	663	409
" 2,	-	1,566	1,146	32	1,020	-	1,513	1,075	716
Town,	-	2,319	1,829	59	1,649	_	2,271	1,738	1,125
ATTLEBOROUGH.*									
Precinct E,	Mar. 1,	-	-	- 1	-	-	2,524	1,375	823
" S,	-	-	-	-	-	_	434	227	110
" W,	- 1	-	-	-	-	-	1,887	1,094	643
Town,	-	4,645	2,724	172	1,622	94	4,845	2,696	1,576
Barnstable.*				,					
Precinct 1,	Mar. 1,	135	149	-	-	-	145	144	121
· · 2,	-	96	92	-	-	-	104	90	81
" 3,	-	389	418	15	-	-	388	418	346
" 4,	-	76	107	7	-	-	88	101	83

<sup>\*</sup> Official ballots used at town elections.

Number of Assessed Polls, Registered Voters and Persons who Voted at Elections — Continued.

	(F			ECTIONS I OR APR	п., 1909)	).	Sta N	re Elector. 2, 19	rion, 109.
Towns AND VOTING PRE- CINCTS.	Date of Election,	As- sessed Polls.		stered ters.		ns who	As- sessed Polls.	Regis- tered Voters.	Persons who voted.
	1909.	Male.	Male.	Female.	Male.	Female.	Male.	Male.	Male.
Barnstable — Con.									
Precinct 5,	Mar. 1,	126	142	26	_	-	132	135	121
"6,	-	73	70	1	-	-	76	67	50
" <b>7,</b>	-	162	197	34	-	-	177	184	153
Town,	-	1,057	1,175	83	692	41	1,110	1,139	955
Belmont.*									
Precinct 1,	Mar. 1,	531	341	35	234	19	517	318	240
" 2,	-	790	506	25	237	1	855	485	363
Town,	-	1,321	847	60	471	20	1.372	803	603
BILLERICA.*									
Precinct 1,	Mar. 27,	363	323	11	-	-	374	317	198
" 2,		381	365	3			393	323	261
Town,	-	744	688	14	588	2	767	640	459
BLACKSTONE.*									
Precinct 1,	Mar. 8,	864	663	6	561	-	849	631	512
" 2,	-	564	421	10	385	5	491	401	330
Town,	-	1,428	1,084	16	946	5	1,340	1,032	842
Bourne.*									
Precinct A,	Mar. 1,	397	381	43	-	-	420	393	252
"В,		129	143	9			157	162	121
Town,	-	526	524	52	394	1	577	555	373
Boxford.									
Precinct 1,	Mar. 1,	104	87	8	-	-	103	87	40
" 2,	-	85	76	11			79	76	59
Town,	-	189	163	19	92	-	182	163	99
Braintree.		İ							
Precinct 1,	Mar. 1,	839	625	-	248	-	768	626	498
" 2,	-	652	509	3	262	2	634	493	370
" 3,		597	414	-	172	-	605	422	320
Town,	-	2,088	1,548	3	682	2	2,007	1,541	1,188

<sup>·</sup> Official ballots used at town elections.

Number of Assessed Polls, Registered Voters and Persons who Voted at Elections — Continued.

			(F			LECTIONS 1 OR APR		).	Sta N	TE ELEC ov. 2, 19	T10N, 909.
Town AND VOTIN CINCTS	g Pr	E-	Date of Election,	As- sessed Polls.		stered ters.		ns who ted.	As- sessed Polls.	Regis- tered Voters.	Persons who voted.
			1909.	Male.	Male.	Female.	Male.	Female.	Male.	Male.	Male.
Вкоокгіє	LD.*										
Precinct 1, .			Apr. 5,	396	315	13	-	-	406	319	205
" 2, .			-	198	174	14	-	-	204	168	186
Town, .			-	594	489	27	408	7	610	487	291
CHELMSFO	RD.*										
Precinct 1, .			Mar. 22,	663	471	-	-	-	661	463	277
" 2, .			-	512	344	-	-	-	568	336	249
" 3, .			- 1	105	69	-	-	-	100	66	46
Town, .			_	1,280	884	-	661	-	1,329	865	572
Concor	D.*										
Precinct 1, .	٠	٠	Mar. 29,	1,068	687	95	_	-	1,071	690	541
" 2, .				557	380	9			552	369	311
Town, .			-	1,625	1,067	104	329	1	1,623	1,059	852
DEERFIE	.b.*					100					
Precinct A, .			Mar. 1,	317	253	122	_	-	323	251	138
" В, .			-	262	176	79			260	171	61
Town, .	٠		-	579	429	201	342	106	583	422	199
DENNI											
Precinct 1, .	•	٠	Apr. 5,	82	81	-	-	-	80	79	67
2, .	•	٠	-	76	73	-	-	-	71	69	57
ა, .	٠	٠	-	194	190	-	-	-	190	188	105
4, .	٠	٠	-	134	134	-	-	-	132	132	103
υ, .	٠	٠		86	86				82	79	61
Town, .	٠		-	572	564	-	186	-	555	547	393
EASTON	.*										
Precinct 1, .			Mar. 1,	485	345	-	172	-	454	352	145
" 2, .			-	939	710	-	456	-	1,016	743	493
Town, .			-	1,424	1,055	-	628	-	1,470	1,095	638
Ervino											
Precinct 1, .	٠		Mar. 1,	157	124	-	-	-	174	124	81
" 2, .				179	121	-	-	-	176	113	75
Town, .			-	336	245	-	147	-	350	237	156

<sup>\*</sup> Official ballots used at town elections.

Number of Assessed Polls, Registered Voters and Persons who Voted at Elections — Continued.

	(F	To EBRUARY	OWN ELE , MARCE	ECTIONS I OR APR	ıt, 1909)			re Elector. 2, 19	
Towns AND VOTING PRE- CINCTS.	Date of Election,	As- sessed Polls.	Regi Vo	stered ters.		ns who ted.	As- sessed Polls.	tered	Persons who voted.
	1909.	Male.	Male.	Female.	Male.	Female.	Male.	Male.	Male.
Falmouth.*									
Precinct 1,	Feb. 16,	158	128	-	-	-	149	125	106
" 2,	-	755	607	-	_	-	814	593	480
Town,	-	913	735	-	448	-	963	718	586
Framingham.*									
Precinct 1,	Mar. 1,	605	485	33	402	13	574	467	371
" 2,	-	606	420	72	375	37	617	396	362
" 3,	-	1,162	898	55	797	19	1,111	850	694
"4,	-	676	565	30	498	15	673	522	449
"5,	-	731	487	53	443	11	618	452	375
Town,	-	3,780	2,855	243	2,515	95	3,593	2,687	2,251
FREETOWN.									
Precinct 1,	Mar. 29,	189	151	9	-	-	227	157	73
" 2,	-	152	121	34	-	- 1	182	122	42
Town,	-	341	272	43	SS	- 1	409	279	115
Gardner.*									
Precinct 1,	Mar. 1,	980	768	36	700	6	938	745	550
" 2,	-	2,310	1,211	8	1,141	-	2,391	1,143	841
" 3,	-	792	533	20	474	12	756	512	338
Town,	-	4,082	2,512	64	2,315	18	4,085	2,400	1,729
GILL.									
Precinct 1,	Mar. 1,	142	104	-	-	-	128	95	58
" 2,	-	90	51	- 1			88	51	28
Town,	-	232	155	-	61	-	216	146	86
Great Barrington.*									
Precinct A,	Mar. 22,	1,201	980	79	-	-	1,254	945	701
" В,	-	575	374	4	-	-	589	364	281
Town,	-	1,776	1,354	83	1,159	4	1,843	1,309	982
Groveland,*									
Precinct 1,	Mar. 15,	372	333	6-1	244	-	375	327	200
" 2,	_	265	199	41	179	-	241	198	143
Town,		637	532	105	423	_	616	525	343

<sup>\*</sup> Official ballots used at town elections.

Number of Assessed Polls, Registered Voters and Persons who Voted at Elections — Continued.

	(F	T EBRUARY	OWN EI	LECTIONS H OR APR	ıl, 1909)	١.	Sta: N	re Elector. 2, 19	rion, 09.
Towns AND VOTING PRE-	Date of Elec-	As- sessed Polls.	Regi Vo	stered ters.	Perso vo	ns who ted.	As- sessed Polls.	Regis- tered Voters.	Persons who voted.
	tion, 1909.	Male.	Male.	Female.	Male.	Female.	Male.	Male.	Male.
Hardwick.*									
Precinct 1,	Mar. 1,	253	174	56	_	-	247	166	103
" 2,	_	498	219	19	_	_	507	222	159
" 3,	_	115	69	-	_	_	125	125	42
Town,	-	866	462	75	339	52	879	513	304
Leicester.*									
Precinct 1,	Mar. 1,	389	294	65	233	8	387	290	204
2,	-	317	220	126	189	1	324	214	172
" 3,		183	182	14	146	1	260	168	116
Town,	-	889	696	205	568	10	971	672	492
LYNNFIELD.*									
Precinct 1,	Mar. 8,	-	-	-	-	-	135	127	78
2,		-	_			_	105	102	72
Town,	-	239	223	18	141	1	240	229	150
METHUEN.*									
Precinct 1,	Mar. 1,	1,910	1,306	-	1,081	-	1,926	1,244	733
" 2,	-	714	482		415	-	847	445	340
Town,	-	2,624	1,788	-	1,496	-	2,773	1,689	1,073
Middleborough.*									
Precinct 1,	Mar. 1,	148	109	7	-	-	154	104	63
" 2,	-	1,962	1,413	69	-	-	1,997	1,391	814
Town,	-	2,110	1,522	76	891	11	2,151	1,495	877
Montague.*									
Precinct 1,	Mar. 1,	1,382	901	118	760	40	1,361	858	545
" 2,	-	234	195	2	167	-	245	195	137
" 3,		292	210	6	155	2	272	206	106
Town,	-	1,908	1,306	126	1,082	42	1,878	1,259	788
NATICK.*									
Precinct 1,	Mar. 1,	2,668	2,274	986	-	-	2,710	2,228	1,810
" 2,		438	349	86	-	-	427	326	290
Town,	_	3,106	2,623	1,072	2,333	811	3,137	2,554	2,100

<sup>\*</sup> Official ballots used at town elections.

Number of Assessed Polls, Registered Voters and Persons who Voted at Elections — Continued.

	(F	T EBRUARY	OWN EI	ECTIONS OR APR	ıL, 1909)		Stat N	re Elect ov. 2, 19	rion, 109.
Towns AND VOTING PRE- CINCTS.	Date of Elec-	As- sessed Polls.	Regi Vo	stered ters.		ns who ted.	As- sessed Polls.	Regis- tered Voters.	Persons who voted.
	tion, 1909.	Male.	Male.	Female.	Male.	Female.	Male.	Male.	Male.
North Andover.*									
Precinct 1,	Mar. 1,	970	750	-	-	-	1,078	742	491
" 2,	-	338	251	2	-	-	361	241	144
Town,	-	1,308	1,001	2	799	2	1,439	983	635
Palmer.*						ŀ			
Precinct A,	Mar. 15,	743	617	27	518	-	804	611	457
" В,	-	437	255	3	222	_	431	252	191
" C,	_	512	225	1	208	-	523	216	183
" D,	_	412	143	2	126	_	419	141	104
Town,	_	2,104	1,240	33	1,074		2,177	1,220	935
Peabody.* Precinct 1	Mar. 8,	981	735	9	654	_	1,086	735	595
		1,376	904	20	798	_	1,462	866	713
		1,530	868	18	776	_	1,582	812	662
	_	593	388		336	_	579	382	295
1,		l		1		<u> </u>	-		
Town,	_	4,480	2,895	48	2,564	-	4,709	2,795	2,265
Pepperell.									
Precinct A,	Mar. 15,	402	317	34	263	10	375	297	133
"В,	-	510	365	5	331	_	497	343	184
Town,	-	912	682	39	594	10	872	640	317
REVERE.*									
Precinct 1,	Mar. 1,	1,095	832	120	731	49	1,129	806	507
" 2,	-	1,463	1,059	141	904	33	1,458	955	541
"3,	-	1,222	728	164	591	58	1,328	676	451
"4,	_	1,138	760	148	604	28	1,096	703	486
Town,	-	4,918	3,379	573	2,830	168	5,011	3,140	1,985
Rockland.*					1				
Precinct 1,	Mar. 1,	948	853	510	_	-	968	845	521
" 2,	_	1,047	932	482	_	_	1,032	926	530
Town,	-	1,995	1,785	992	1,170	26	2,000	1,771	1,051
<b>Rockport.</b> *									
Precinct 1,	Mar. 1,	377	284	34	_	-	333	283	179
. 2,		904	704	99	_	_	872	698	457
Town,		1,281	988	133	756		1,205	981	636

<sup>\*</sup> Official ballots used at town elections.

Number of Assessed Polls, Registered Voters and Persons who Voted at Elections — Continued.

	(F			ECTIONS OR APR	ıL, 1909)		Sta' N	re Elector. 2, 19	110N, 09.
Towns AND VOTING PRE- CINCTS.	Date of Elee- tion,	As- sessed Polls.		stered ters.		ns who	As- sessed Polls.	Registered Voters.	Persons who voted.
	1909.	Male.	Male.	Female.	Male.	Female.	Male.	Male.	Male.
ROYALSTON.									
Precinct 1,	Mar. 1,	127	110	2	_	-	137	110	63
" 2,	-	104	69	<u> </u>	_	-	85	70	32
Town,	-	231	179	2	131	_	222	180	95
Saugus.*									
Precinct 1,	Mar. 1,	730	589	17	448	-	740	569	383
" 2,	-	832	601	8	443	-	834	590	411
"3,	-	470	302	6	233	-	451	298	206
Town,	-	2,032	1,492	31	1,124	-	2,025	1,457	1,000
Somerset.									
Precinct 1,	Mar. 1,	342	222	11	-	-	361	216	130
" 2,	- 1	345	218	2	_	_	367	206	116
Town,	-	687	440	13	301	-	728	422	246
South Hadley.*									
Precinct A,	Mar. 15,	943	654	63	_	_	987	663	553
"В,	-	232	157	4	_	-	227	158	126
Town,	-	1,175	811	67	595	1	1,214	821	679
Sutton.*									
Precinct 1,	Mar. 15,	392	278	40	-	-	395	260	145
" 2,	-	370	199	-	-	-	351	178	116
Town,	-	762	477	40	394	4	746	438	261
TEMPLETON.*									
Precinct 1,	Mar. 1,	196	138	-	87	-	229	132	86
" 2,	-	182	155	-	118	-	219	155	90
" 3,	-	174	91	-	55	-	143	92	64
"4,	-	607	364	-	250	- 1	577	342	231
Town,	-	1,159	748	-	510	-	1,168	721	471
TRURO.									
Precinct A,	Feb. 8,	83	60	2	-	-	85	65	54
"В,		124	86	10	-	-	111	82	52
Town,		207	146	12	86	_	196	147	106

<sup>\*</sup> Official ballots used at town elections.

Number of Assessed Polls, Registered Voters and Persons who Voted at Elections — Continued.

	(F	T EBRUARY	OWN EL.	ECTIONS OR APR	ıL, 1909)		Sta'	re Electov. 2, 19	rion, 109.
Towns AND VOTING PRE- CINCTS.	Date of Elec-	As- sessed Polls.	Regis Vot	tered ers.		ns who	As- sessed Polls.	Regis- tered Voters.	Persons who Voted.
	1909.	Male.	Male.	Female.	Male.	Female.	Male.	Male.	Male.
Wakefield.*									
Precinct 1,	Mar. 1,	2,542	2,068	295	1,593	21	2,587	2,027	1,753
" 2,	_	406	331	76	233	41	410	341	290
Town,	-	2,948	2,399	371	1,826	62	2,997	2,368	2,043
Walpole.*									
Precinct 1,	Mar. 1,	941	613	11	_	-	964	604	440
" 2,	-	365	223	2	-	-	363	216	168
Town,	-	1,306	836	13	426	2	1,327	820	608
WARREN.*									
Precinct A,	Apr. 5,	655	495	155	435	94	649	443	303
" В,	-	564	238	26	221	12	565	217	141
Town,	_	1,219	733	181	656	106	1,214	660	444
WAYLAND.*									
Precinct 1,	Mar. 22,	236	198	40	_	_	251	197	143
" 2,	-	439	366	64	_	-	447	355	291
Town,	-	675	564	104	522	49	698	552	434
West Springfield.*									
Precinct A,	Apr. 5,	1,075	789	19	717	7	1,105	721	332
"В,	-	570	486	60	411	45	595	458	203
" C,	-	532	. 447	13	404	4	534	429	304
Town,	-	2,177	1,722	92	1,532	56	2,234	1,608	839
Westford.*									
Precinct 1,	Mar. 15,	261	202	9	-	-	264	200	150
" 2,	-	249	127	-	-	-	237	118	88
" 3,	_	107	65	1	_	-	110	62	47
"4,	_	124	64	-	-	-	137	62	48
Town,		741	458	10	379	2	748	442	333
WEYMOUTH.*									
Precinct 1,	Mar. 1,	586	386	80	269	-	529	359	281
" 2,	-	520	436	65	296	47	562	447	367
3,	_	734	661	91	410	38	744	643	558
4,		437	354	12	264		458	384	302

<sup>\*</sup> Official ballots used at town elections.

Number of Assessed Polls, Registered Voters and Persons who Voted at Elections — Continued.

	(F			ECTIONS 1 OR APR	ıl, 1909)			E ELECT OV. 2, 19	
Towns AND VOTING PRE- CINCTS.	Date of Election,	As- sessed Polls.		stered ters.		ns who ted.	As- sessed Polls.	Regis- tered Voters.	Persons who voted.
	1909.	Male.	Male.	Female.	Male.	Female.	Male.	Male.	Male.
Weymouth - Con.									
Precinct 5,	Mar. 1,	521	473	14	277	1	608	477	384
"6,	-	586	471	71	323	46	645	479	405
Town,	-	3,384	2,781	333	1,839	132	3,546	2,789	2,297
WILLIAMSBURG.*									
Precinct A,	Mar. 1,	211	180	16	-	-	214	187	165
" В,	-	354	215	5	-	-	363	231	199
Town,	-	565	395	21	358	4	577	418	364
YARMOUTH.*									
Precinct 1,	Feb. 8,	95	90	26	-	-	97	91	79
" 2,	-	71	68	3	-	-	75	67	63
" 3,		209	177	12	-	_	213	179	130
"4,	i - l	67	63	8	-	_	71	62	56
Town,	_	442	398	49	275	23	456	399	328
57 Towns,	-	86,030	62,726	6,341	47,194	1,971	87,477	61,042	43,441

<sup>\*</sup> Official ballots used at town elections.

Number of Assessed Polls, Registered Voters and Persons who Voted at Elections — Continued.

		(F			LECTIONS 1 OR APR	ıl, 1909)		STA'N	re Elector. 2, 19	rion, 909.
Towns.		Date of Elec-	As- sessed Polls.	Regi Vo	stered ters.		ns who ted.	As- sessed Polls.	Regis- tered Voters.	Persons who voted.
		tion, 1909.	Male.	Male.	Female.	Male.	Female.	Male.	Male.	Male.
Aeushnet,		Mar. 1,	325	235	76	176	51	316	232	92
Adams,*		Apr. 5,	2,752	1,950	118	1,777	3	2,711	1,882	1,397
Alford,		Mar. 22,	84	64	-	52	-	85	67	47
Amesbury,* .		Mar. 1,	2,702	1,984	146	1,290	10	2,714	1,862	1,269
Amherst,*		Mar. 1,	1,389	1,039	32	670	6	1,401	1,058	647
Arlington,*		Mar. 1,	2,762	1,876	118	522	1	2,799	1,858	1,272
Ashburnham,* .		Mar. 1,	505	388	19	326	7	505	388	241
Ashby,		Mar. 2,	275	238	14	146	-	235	234	114
Ashfield,*		Mar. 1,	262	229	-	105	-	274	228	101
Ashland,*		Mar. 1,	487	403	38	330	11	473	401	351
Auburn,*		Mar. 15,	591	420	160	376	154	639	408	278
Avon,*		Mar. 2,	558	452	4	313	-	557	458	305
Ayer, *		Apr. 5,	878	625	14	551	-	807	603	415
Barre,*		Mar. 1,	815	425	20	354	-	863	412	231
Beeket,*		Mar. 16,	276	204	-	162	-	293	199	132
Bedford,		Mar. 1,	301	254	19	87	-	299	249	158
Belehertown,* .		Mar. 1,	559	400	25	302	_	568	396	226
Bellingham,* .		Mar. 1,	421	256	-	113	_	414	241	148
Berkley,*		Mar. 8,	258	196	2	116	- 1	258	200	74
Berlin,		Mar. 1,	261	213	26	115	8	259	209	141
Bernardston, .		Mar. 1,	205	184	-	146	_	203	171	101
Blandford,		Mar. 1,	167	167	1	94	_	174	168	55
Bolton,*		Mar. 1,	216	157	30	108	14	207	156	107
Boxborough, .		Mar. 15,	88	72	_	61	-	95	73	54
Boylston,		Mar. 1,	182	143	5	92	-	203	138	79
Brewster,		Mar. 1,	209	223	15	180	5	210	234	131
Bridgewater,* .		Mar. 1,	1,370	914	10	542	-	1,384	935	606
Brimfield,		Mar. 22,	248	182	- 1	83	_	246	173	97
Brookline,*		Mar. 16,	7,233	4,787	547	2,919	126	7,231	4,562	3,246
Buckland,*		Mar. 1,	452	402	_	333	-	599	383	152
Burlington,* .		Mar. 1,	214	163	9	130	4	191	150	75
Canton,*		Mar. 1,	1,187	1,033	70	816	-	1,266	966	691
'arlisle,*		Mar. 1,	162	135	38	116	3	176	133	82
Carver,*	1	Mar. 1,	272	198	15	160		287	197	68

<sup>\*</sup> Official ballots used at town elections.

Number of Assessed Polls, Registered Voters and Persons who Voted at Elections — Continued.

		(F		OWN EL	ECTIONS H OR APH	пь, 1909)		St.	TE ELEC Tov. 2, 1	TION, 909.
Towns.		Date of Election,	As- sessed Polls.		istered eters.		ons who oted.	As- sessed Polls.	Regis- tered Voters.	Persons who voted.
		1909.	Male.	Male.	Female.	Male.	Female.	Male.	Male.	Male.
Charlemont, .		Mar. 1,	305	240	41	112	-	298	229	127
Charlton,*		Apr. 5,	557	454	54	392	24	612	425	182
Chatham,*		Feb. 1,	533	542	93	336	15	533	535	264
Cheshire,*		Mar. 22,	441	319	2	268	-	452	318	226
Chester,*		Mar. 29,	355	313	10	184	_	385	296	118
Chesterfield, .		Mar. 1,	160	167	27	95	-	167	156	93
Chilmark,		Mar. 8,	119	112	3	82	1	119	108	70
Clarksburg, .		Mar. 30,	282	191	-	44	-	223	187	119
Clinton,*		Mar. 1,	3,345	2,639	139	2,479	1	3,403	2,572	2,106
Cohasset,*		Mar. 1,	738	672	2	512	-	735	654	427
Colrain,*		Mar. 1,	476	300	2	169	_	465	277	136
Conway,*	.	Mar. 1,	372	303	20	189	- 1	333	283	146
Cummington,* .		Mar. 1,	201	191	60	154	26	180	172	95
Dalton,*	.	Mar. 22,	881	802	- 1	693	_	876	795	480
Dana,*	.	Mar. 1,	208	196	2	152	_	190	185	77
Danvers,*	.	Mar. 1,	2,512	1,850	75	1,382	51	2,538	1,900	1,248
Dartmouth, .		Mar. 1,	840	727	10	469	1	996	729	190
Dedham,*		Mar. 1,	2,248	1,713	57	1,260		2,294	1,681	1,275
Diabtan		Mar. 1,	566	346	_	125	_	575	328	118
D1 *		Mar. 15,	617	451	37	398	8	652	439	346
Dover,*	.	Mar. 1.	202	159	29	150	18	219	159	105
Dracut,*		Mar. 1,	922	735	41	623	15	870	695	440
Dudley,*	.	Apr. 5,	903	544	_	429	_	924	541	404
Dunstable,*	.	Apr. 5,	110	86	20	71	_	116	84	54
Duxbury,*	.	Mar. 8,	528	425	3	140	_	506	413	139
East Bridgewater,*		Mar. 1,	975	711	7	164	_	966	681	316
Foot I as seed to	.	Mar. 8.	376	220	3	119	_	417	230	173
Foothers.		Feb. 1,	145	135	63	64	3	143	136	86
Easthampton,* .		Mar. 8,	1,845	1,329	16	1,165	1	2,101	1,290	992
Edgartown,*		Mar. 8,	392	305	4	225	_	388	302	218
Egremont,		Mar. 22,	218	186	21	133	_	218	181	118
Enfield,*		Mar. 8,	238	204	13	166	1	254	201	142
Essex, .		Mar. 1,	480	432	_	183	_	475	418	303
Fairhaven,*		Mar. 1,	1,187	817		709		1,238	791	495

<sup>\*</sup> Official ballots used at town elections.

Number of Assessed Polls, Registered Voters and Persons who Voted at Elections — Continued.

		(Fi	T EBRUARY.	OWN EL	ECTIONS OR APRI	ıl, 1909)		Sta' N	re Elector. 2, 19	TION, 909.
Towns.		Date of Elec-	As- sessed Polls.	Regis Vo	stered ters.		ns who ted.	As- sessed Polls.	Regis- tered Voters.	Persons who voted.
		tion, 1909.	Male.	Male.	Female.	Male.	Female.	Male.	Male.	Male.
Florida, .		Mar. 1,	120	82	25	46	6	120	80	34
Foxborough,*		Mar. 1,	914	686	30	519	8	913	678	419
Franklin,* .		Mar. 3,	1,357	997	14	883	3	1,394	974	664
Gay Head, .		Mar. 2,	46	40	-	24	_	46	45	17
Georgetown,*		Mar. 8,	566	512	38	404	13	550	504	372
Goshen, .		Mar. 1,	78	64	-	32	-	71	64	41
Gosnold, .		Mar. 8,	39	37	-	21	-	45	36	19
Grafton,* .		Mar. 1,	1,310	895	6	794	3	1,272	854	553
Granby,* .		Mar. 15,	216	139	1	104	_	221	150	120
Granville,* .		Mar. 1,	222	202	12	80	_	232	199	102
Greenfield,*		Mar. 1,	3,183	2,376	51	1,950	3	3,189	2,317	1,444
Greenwich,*		Mar. 29,	130	112	34	47	_	126	112	70
Groton,* .		Apr. 5,	583	466	-	364	_	609	455	268
Hadley, .		Mar. 1,	595	360	25	254	3	597	347	219
Halifax, .		Mar. 1,	143	99	19	64	5	151	92	46
Hamilton,* .		Mar. 9,	459	355	18	295	3	475	347	231
Hampden,*		Apr. 5,	157	139	18	101	5	164	140	74
Hancock,* .		Mar. 1,	138	104	_	88	_	146	99	53
Hanover,* .		Mar. 1,	676	479	29	112	1	653	472	196
Hanson, .		Mar. 1,	437	325	30	110	3	430	310	125
Harvard,		Apr. 5,	320	234	20	130	_	323	231	112
Harwich,*		Feb. 1,	643	569	102	412	_	597	563	344
Hatfield,* .		Mar. 15,	560	337	7	263	_	541	325	223
Hawley, .		Mar. 1,	114	97	_	43	_	119	88	42
Ileath, .		Mar. 1,	111	95	_	64	-	112	88	49
Hingham,* .		Mar. 8,	1,188	1,091	_	350	_	1,205	1,116	798
Hinsdale,* .		Apr. 5,	341	253	_	227	_	329	249	150
Holbrook,* .		Mar. 1,	810	667	1	400	-	773	639	476
Holden,* .		Mar. 15,	577	417	103	314	_	548	414	240
Holland,		Apr. 5,	41	41	1	24		43	40	23
Holliston,* .		Mar. 1,	820	642	79	512	2	815	628	513
Hopedale, .		Mar. 1,	701	523	15	126	-	739	541	482
Hopkinton,*		Mar. 1,	789	717	1	601	1	765	683	542
Hubbardston,*	·	Mar. 1,	353	263	13	198		357	251	118

<sup>\*</sup> Official ballots used at town elections.

Number of Assessed Polls, Registered Voters and Persons who Voted at Elections — Continued.

	(F	T EBRUARY	own El	ECTIONS H OR APR	ıL, 1909)	).	Stat No	E ELECT	10N, 39.
Towns.	Date of Election,	As- sessed Polls.	Regi Vo	istered eters.	Perso	ns who	As- sessed Polls.	Regis- tered Voters.	Persons who voted.
	1909.	Male.	Male.	Female.	Male.	Female.	Male.	Male.	Male.
Hudson,*	Mar. 1,	2,086	1,470	55	1,310	6	2,056	1,392	1,082
Hull,	Mar. 1,	355	327	25	151	-	372	338	282
Huntington,*	Mar. 1,	398	308	84	262	2	446	311	250
Hyde Park,*	Mar. 1,	3,950	2,858	127	2,034	17	4,088	2,827	2,240
Ipswieh,*	Mar. 2,	1,326	999	29	856	-	1,208	963	608
Kingston,*	Mar. 6,	663	456	32	355	-	661	448	273
Lakeville,	Mar. 8,	281	196	26	159	7	287	198	62
Lancaster,	Mar. 15,	647	259	7	150	2	630	352	220
Lanesborough,	Mar. 5,	251	224	-	195	-	256	213	124
Lee,*	Apr. 5,	1,260	1,054	81	890	4	1,283	1,053	784
Lenox,*	Apr. 5,	821	707	-	602	-	936	712	422
Leominster,*	Mar. 1,	4,507	2,958	322	2,171	22	4,932	2,897	2,308
Leverett,	Mar. 1,	203	154	3	85	-	213	156	57
Lexington,*	Mar. 1,	1,412	993	287	809	29	1,444	993	677
Leyden,	Mar. 1,	101	91	-	70	-	102	86	45
Lincoln,	Mar. 1,	334	261	4	163	-	355	247	164
Littleton,	Mar. 29,	364	275	89	122	5	374	270	141
Longmeadow,*	Apr. 5,	280	215	12	97	_	271	213	132
Ludlow,*	Mar. 8,	1,108	449	1	390	_	1,109	442	232
Lunenburg,	Mar. 1,	349	280	30	176	1	367	271	151
Manchester,*	Mar. 1,	783	620	14	487	_	802	607	450
Mansfield,*	Mar. 1,	1,325	1,052	88	662	-	1,377	1,024	510
Marblehead,*	Mar. 15,	2,320	2,083	86	1,728	20	2,307	2,043	1,616
Marion,*	Mar. 2,	333	289	9	116	_	353	289	194
Marshfield,*	Mar. 1,	515	446	22	245	2	513	441	161
Mashpee,*	Mar. 1,	81	81	17	66	8	85	81	56
Mattapoisett,*	Feb. 1,	260	293	76	239	1	278	288	160
Maynard,*	Mar. 8,	1,652	947	142	868	4	2,236	912	733
Medfield,*	Mar. 1,	509	382	29	329	-	512	377	254
Medway,*	Mar. 1,	768	686	17	588	-	775	635	360
Mendon,*	Mar. 1,	265	210	6	148	1	284	213	141
Merrimae,*	Mar. 1,	611	473	5	363	1	619	459	332
Middlefield,*	Mar. 1,	87	64	8	33	_	77	61	27
Middleton,*	Mar. 1,	261	224	_	185		259	209	101

<sup>\*</sup> Official ballots used at town elections.

Number of Assessed Polls, Registered Voters and Persons who Voted at Elections — Continued.

	(F	T EBRUARY	own El	ECTIONS 1 OR APR	и, 1909)		Stat No	e Elect v. 2, 190	210N, 9.
Towns.	Date of Elec-	As- sessed Polls.	Regi Vo	stered ters.		ns who ted.	As- sessed Polls.	Registered Voters.	Persons who voted.
	tion, 1909.	Male.	Male.	Female.	Male.	Female.	Male.	Male.	Male.
Milford,*	Mar. 1,	3,366	2,396	221	2,107	-	3,708	2,402	2,023
Millbury,*	Mar. 15,	1,316	902	361	854	-	1,256	882	677
Millis,*	Mar. 1,	310	252	3	214	-	330	242	169
Milton,*	Mar. 1,	1,978	1,503	219	1,082	18	1,998	1,449	950
Monroe,	Mar. 15,	106	50	13	25	6	95	50	23
Monson,*	Apr. 5,	1,096	886	-	766	-	1,138	867	681
Monterey,	Mar. 29,	123	97	-	58	_	115	98	69
Montgomery,	Mar. 29,	75	64	-	37	-	72	61	19
Mount Washington, .	Mar. 22,	17	15	1	9	-	25	20	15
Nahant,*	Mar. 20,	377	312	67	268	-	356	323	217
Nantucket,*	Feb. 8,	849	767	116	622	11	820	765	637
Needham,*	Mar. 1,	1,272	893	158	582	17	1,360	867	538
New Ashford,	Apr. 5,	36	32	10	25	_ [	33	29	16
New Braintree,	Mar. I,	154	102	5	84	- 1	147	101	64
New Marlborough,* .	Mar. 15,	295	284	26	217	8	329	281	145
New Salem,	Mar. 1,	191	156	27	79	3	185	154	61
Newbury,	Mar. 2,	409	392	_	201	-	397	383	167
Norfolk,*	Mar. 1,	310	221	38	153	_	310	217	96
North Attleborough,*.	Mar. 15,	2,636	1,879	6	1,411	3	2,774	1,828	892
North Brookfield,* .	Apr. 5,	731	594	273	440	6	733	573	398
North Reading,* .	Mar. 1,	250	208	6	106	- 1	271	234	170
Northborough,*	Mar. 1,	546	390	11,	312	1	526	383	286
Northbridge,	Apr. 5,	2,432	1,155	20	169	_	2,709	1,160	920
Northfield,*	Mar. 1,	419	363	_	217	-	426	363	165
Norton,	Mar. 1,	623	437	35	95	-	626	429	147
Vorwell,*	Mar. 1,	512	360	3	178	1	507	356	198
Norwood,*	Mar. 1,	2,150	1,521	424	1,202	249	2,292	1,408	1,021
Oak Bluffs,*	Mar. 2,	293	239	20	181	-	295	244	188
Oakham,*	Apr. 5,	161	142	10	106	-	163	140	59
Orange,*	Mar. 1,	1,759	1,361	68	995	1	1,769	1,322	887
Orleans,	Feb. 1,	303	245	31	44	-	310	218	170
Otis,	Mar. 1,	159	129	2	85	-	165	123	84
Oxford,*	Apr. 5,	861	612	3	558	1	890	594	406
Paxton,*	Mar. 1,	96	85	2	66	_	92	79	54

<sup>\*</sup> Official ballots used at town elections.

Number of Assessed Polls, Registered Voters and Persons who Voted at Elections — Continued.

	(F	T ebruary	OWN E. MARCE	LECTIONS OR APR	ıl, 1909)		STAT	re Elector. 2, 19	110N, 09.
Towns.	Date of Elec-	As- sessed Polls.		stered ters.		ons who	As- sessed Polls.	Regis- tered Voters.	Persons who voted.
	tion, 1909.	Male.	Male.	Female.	Male.	Female.	Male.	Male.	Male.
Pelham,	Mar. 8,	119	98	5	72	-	126	90	45
Pembroke,	Mar. 1,	301	314	24	176	3	353	295	91
Peru,*	Mar. 1,	76	61	-	56	-	81	62	33
Petersham,* .	Mar. 1,	205	176	82	154	53	210	174	105
Phillipston, .	Mar. 1,	120	96	-	67	-	118	90	35
Plainfield,	Mar. 1,	107	106	10	73	-	110	104	69
Plainville,*	Mar. 15,	403	293	-	189	-	405	298	229
Plymouth,* .	Mar. 6,	3,205	2,234	181	1,621	10	3,285	2,161	1,474
Plympton,* .	Mar. 1,	160	146	2	90	2	162	141	66
Prescott,	Mar. 8,	102	85	4	44	-	105	85	66
Princeton,	Mar. 1,	273	201	16	138	-	279	187	77
Provincetown,* .	Feb. 8,	1,264	697	50	530	-	1,422	712	505
Randolph,* .	Mar. 1,	1,170	979	-	765	-	1,149	945	611
Raynham,	Mar. 8,	407	285	_	243	_	428	277	105
Reading,*	Mar. 1,	1,741	1,375	85	1,114	12	1,692	1,333	916
Rehoboth,*	Mar. 1,	531	326	_	187		517	343	195
Richmond,	Mar. 29,	138	120	_	34	-	139	124	59
Rochester,	Mar. 1,	248	190	_	56	_	261	185	75
Rowe,	Mar. 1,	184	97	20	66	9	175	99	47
Rowley,*	Mar. 8,	375	333	22	252	-	388	321	241
Russell,*	Mar. 1,	227	173	-	126	_	237	172	92
Rutland,*	Mar. 29,	312	238	7	124	_	314	232	98
Salisbury,*	Mar. 9,	448	434	21	388	9	463	428	207
Sandisfield,* .	Apr. 5,	172	154	23	116	- 1	190	145	99
Sandwich,*	Mar. 1,	373	366	62	198	1	357	352	275
Savoy,	Apr. 5,	156	123	32	93	_	146	120	60
Scituate,*	Mar. 1,	768	678	49	506	10	769	677	234
Seekonk,	Mar. 1,	515	320	_	128	_	595	320	66
Sharon,*	Mar. 1,	541	472	91	403	14	634	471	336
Sheffield,*	Mar. 29,	492	395	74	304	_	382	476	304
Shelburne,* .	Mar. 1,	457	373	36	283	1	439	357	196
Sherborn,* .	Mar. 1,	289	225	_	163	_	299	222	175
Shirley,*	Apr. 12,	432	299	23	257	11	421	295	162
Shrewsbury,* .	Mar. 1,	548	450	1	361		550	412	228

<sup>\*</sup> Official ballots used at town elections.

Number of Assessed Polls, Registered Voters and Persons who Voted at Elections — Continued.

	(F		OWN EL	ECTIONS 1 OR APR	ı <b>L, 1</b> 909)			E ELECT	
Towns.	Date of Elec-	As- sessed Polls.		stered ters.	Perso vo	ns who	As- sessed Polls.	Regis- tered Voters.	Persons who voted.
	tion, 1909.	Male.	Male.	Female.	Male.	Female.	Male.	Male.	Male.
Shutesbury, .	Apr. 5,	84	75	5	59	-	76	64	22
Southampton, .	Mar. 15,	246	173	13	114	-	233	175	102
Southborough,* .	Mar. 1,	557	378	-	300	-	563	370	302
Southbridge,* .	Apr. 5,	3,539	2,058	-	1,869	-	3,579	2,001	1,544
Southwick,* .	Apr. 5,	289	241	-	203	-	293	243	166
Spencer,*	Apr. 5,	1,933	1,596	-	1,461	-	1,969	1,555	1,181
Sterling,*	Mar. 1,	405	323	23	283	-	424	312	180
Stockbridge,* .	Apr. 5,	525	471	7	343	1	514	448	330
Stoneham,* .	Mar. 1,	2,187	1,614	233	1,248	24	1,538	2,236	1,017
Stoughton,* .	Mar. 1,	1,922	1,404	119	1,090	48	1,950	1,363	1,008
Stow,*	Mar. 15,	309	217	-	162	-	296	199	125
Sturbridge,* .	Apr. 5,	541	419	_	384	-	548	405	254
Sudbury,*	Mar. 22,	353	254	95	198	69	330	249	191
Sunderland, .	Mar. 1,	320	150	13	105	_	315	147	89
Swampscott,* .	Mar. 15,	1,518	1,269	66	1,056	24	1,506	1,214	724
Swansea,*	Mar. 1,	548	389	48	158	-	565	384	200
Tewksbury, .	Mar. 1,	470	326	33	221	-	511	327	246
Tisbury,*	Mar. 30,	329	280	25	227	5	353	282	210
Tolland,	Mar. 1,	59	44	-	32	_	51	44	20
Topsfield,*	Mar. 1,	278	259	-	182	-	281	235	143
Townsend,	Apr. 5,	567	444	-	209	-	555	443	245
Tyngsborough,* .	Apr. 5,	193	137	58	121	17	216	144	96
Tyringham, .	Apr. 5,	103	97	_	58	_	104	97	77
Upton,*	Mar. 1,	593	485	2	377	2	588	473	354
Uxbridge,*	Mar. 1,	1,184	754	41	614	8	1,172	775	581
Wales,*	Apr. 5,	133	116	-	92	-	130	113	74
Ware,*	Mar. 29,	2,132	1,366	36	1,260	7	2,359	1,323	1,072
Wareham,*	Mar. 2,	1,234	851	37	719	1	1,306	837	343
Warwick,	Mar. 1,	121	86	21	60	7	120	84	39
Washington,* .	Apr. 12,	82	76	_	56	-	82	72	35
Watertown,* .	Mar. 1,	3,056	2,459	155	1,926	15	3,662	2,371	1,980
Webster,*	Apr. 5,	2,823	1,845	10	1,454	-	2,823	1,744	1,358
Wellesley,*	Mar. 16,	1,345	935	120	300	6	1,366	906	562
Wellfleet,	Feb. 1,	323	310	1	214	_	324	300	162

<sup>\*</sup> Official ballots used at town elections.

Number of Assessed Polls, Registered Voters and Persons who Voted at Elections — Continued.

	(F			LECTIONS I OR APR	ıL, 1909)			re Elector. 2. 19	
Towns.	Date of Elec-	As- sessed Polls.		istered oters.		ns who	As- sessed Polls.	Regis- tered Voters.	Persons who voted.
	1909.	Male.	Male.	Female.	Male.	Female.	Male.	Male.	Male.
Wendell,*	Mar. 1,	156	125	20	111	-	148	127	58
Wenham,*	Mar. 1,	277	256	18	197	6	293	248	143
West Boylston,* .	Mar. 22,	319	225	57	156	2	313	228	121
West Bridgewater,*	Mar. 15,	610	475	2	309	-	637	443	239
West Brookfield,*	Apr. 5,	386	319	29	248	4	402	314	170
West Newbury,*.	Mar. 1,	443	387	14	313	-	451	388	281
West Stockbridge,*	Apr. 5,	322	283	17	250	- 1	390	284	178
West Tisbury, .	Mar. 22,	145	113	-	50	-	145	114	95
Westborough,* .	Mar. 1,	1,225	1,044	27	974	6	1,196	952	670
Westfield,*	Mar. 8,	3,855	2,790	66	2,254	18	3,864	2,742	2,140
Westhampton, .	Mar. 1,	99	92	-	49	-	86	89	58
Westminster, .	Mar. 1.	430	317	27	212	5	416	307	213
Weston,	Mar. 22,	613	410	-	126	-	606	412	285
Westport,	Mar. 8,	814	550	75	448	1	827	532	272
Westwood,*	Mar. 1,	303	229	23	161	21	338	212	107
Whately,	Mar. 1,	259	189	18	163	-	268	185	60
Whitman,*	Mar. 6,	2,284	1,658	448	998	7	2,303	1,588	1,127
Wilbraham,* .	Mar. 8,	532	280	2	214	1	552	274	143
Williamstown,* .	Mar. 29,	1,016	853	41	704	_	993	808	420
Wilmington,* .	Mar. 1,	488	315	2	212	1	515	305	181
Winchendon,* .	Mar. 1,	1,767	1,201	_	1,095	-	1,796	1,155	726
Winchester,* .	Mar. 1,	2,160	1,528	54	538	5	2,189	1,503	985
Windsor,	Mar. 1,	135	116	6	60	-	130	106	44
Winthrop,*	Mar. 1,	2,597	2,212	441	1,671	180	2,852	2,068	1,329
Worthington, .	Mar. 1,	167	142	20	87	_	173	139	70
Wrentham,* .	Mar. 15,	495	343	-	162	-	492	333	202
264 Towns, .	_	197,414	146,535	10,517	106,401	1,714	201,840	143,738	95,076

<sup>\*</sup> Official ballots used at town elections.

Number of Assessed Polls, Registered Voters and Persons who Voted at Elections — Concluded.

#### RECAPITULATION.


	STATI	E ELECTIO	N, 1909.	† C	ITY AND	Town EL	ECTIONS,	1909.
CITIES, TOWNS AND STATE,	As- sessed Polls.	Regis- tered Voters.	Persons who voted.	As- sessed Polls.		stered ters.		ns who ted.
	Male.	Male.	Male.	Male.	Male.	Female.	Male.	Female.
33 Cities,*	626,320	365,544	263,620	618,036	374,130	28,383	313,207	11,438
321 Towns,	289,317	204,780	138,517	283,444	209,261	16,858	15 <b>3</b> ,595	3,6 <b>85</b>
State,	915,637	570,324	402,137	901,480	583,391	45,241	466,802	15,123
	STATE	Елестіоз	v, 1908.	‡ C	ITY AND	Town Eli	ections,	1908.
State,	895,394	574,633	479,038	859,663	559,074	43,021	428,541	11,477

<sup>\*</sup> Total number of male residents of Boston as returned by the Listing Board, May 1, 1909, 202,175.

<sup>†</sup> Not including Chelsea.

<sup>‡</sup> Not including Cambridge and Chelsea.





### NUMBER OF VOTES

RECEIVED BY EACH

# CANDIDATE FOR A STATE OFFICE

AT THE

## ANNUAL STATE ELECTION,

NOVEMBER 2, 1909.

ARRANGED BY CITIES, TOWNS AND DISTRICTS.

NUMBER OF VOTES RECEIVED BY EACH CANDIDATE FOR A STATE OFFICE AT THE ANNUAL STATE ELECTION, Nov. 2, 1909.

#### County of Barnstable.

			For Gove	RNOR.		
CITIES AND TOWNS.	Eben S. Draper of Hopedale, Re- publican.	John A. Nicholls of Boston, Pro- hibition.	Moritz E. Ruther of Holyoke, So- cialist Labor.	James H. Vahey of Watertown, Democratie.	Daniel A. White of Brockton, So- cialist.	All others.
Barnstable, Bourne, Brewster, Chatham, Dennis, Eastham, Falmouth, Harwich, Mashpee, Orleans, Provincetown, Sandwich, Truro, Wellfleet, Yarmouth,	630 256 95 197 297 72 436 232 50 130 288 149 92 115 243	6 12 2 2 10 4 1 4 1 4 6 6 - 3 10 8 8 - 4	3 2 - 2 1 1 4 4 - 3 1 1 - 1 7	251 75 21 40 43 8 115 66 3 30 129 90 7 8 56	14 14 4 7 7 7 1 11 15 3 2 13 15 6 4 4	-
Totals,	0,202	70	17	942	120	
	County	of Berksh	nire.		L	
Adams, Alford, Blocket, Cheshire, Cheshire, Clarksburg, Dalton, Egremont, Florida, Great Barrington, Hancock, Hinsdale, Lanesborough, Lee, Lenox, Monterey, Mount Washington, New Ashford, New Marlborough, North Adams, Ottis, Peru, Pittisteld, Richmond, Sandisfield, Savoy, Sheflield, Savoy, Sheflield, Stockbridge, Tyringham, Washington, West Stockbridge, Williamstown, West Stockbridge, Williamstown, Windsor,	514 166 81 110 68 228 477 28 477 78 69 361 184 13 13 76 1,332 13 2,100 42 56 43 165 185 185 185 185 185 185 185 18	43 1 3 8 3 20 1 17 4 8 8 17 7 7 1 1 - 8 4 4 7 7 7 7 1 - - - - - - - - - - - - -	56 	583 266 43 93 38 174 40 40 60 60 60 44 334 188 14 2 3 47 1,311 15 15 17,733 19 99 23 99 23 99 78	119 1 2 4 5 42	
Totals,	6,927	270	216	5,679	472	

NUMBER OF VOTES RECEIVED BY EACH CANDIDATE FOR A STATE OFFICE AT THE ANNUAL STATE ELECTION, Nov. 2, 1909 — Continued.

#### County of Bristol.

	Count	y or Bristo	71.			
			For Gover	RNOR.		
CITIES AND TOWNS.	Eben S. Draper of Hopedale, Re- publican.	John A. Nicholls of Boston, Pro- hibition.	Moritz E. Ruther of Holyoke, So- eialist Labor.	James H. Vahey of Watertown, Democratic.	Daniel A. White of Brockton, Socialist.	All others.
Acushnet, Attleborough, Berkley, Dartmouth, Dighton, Easton, Fairhaven, Fall River, Freetown, Mansfield, Nort h Attleborough, Norton, Raynham, Rehoboth, Seekonk, Somerset, Swansea, TAUNTON, Westport, Totals,	71 970 67 139 92 306 305 4,791 98 293 3,349 432 98 79 146 45 153 152 2,549 190	3 73 1 9 3 9 12 184 1 26 154 22 8 8 3 10 1 7 10 75 12 623	6 -1 1 1 1 7 106 -3 3139 6 1 1 -2 2 2 81 2	14 436 6 34 18 290 146 5,940 14 164 3,855 392 13 18 73 29 2,408 42	2 64 - 1 15 3 186 - 11 180 24 - 1 2 - 1 3 69 9 1	1
	County of	Dukes Co	ounty.			
Chilmark, Edgartown, Gay Head, Gosnold, Oak Bluffs, Tisbury, West Tisbury, Totals,	157 13 15 117 148 67	5 2 1 - 2 4 3	- - 1 - 1 7 - 9	13 32 1 2 39 33 17	2 2 - 8 3 -	-
	Coun	ty of Esse	x.			
Amesbury, Andover, Beverly, Boxford, Danvers, Essex, Georgetown, Georgetown, Ghoucester, Groveland, Hamilton, Haverhill, Ipswich, Lawrence, Lynnfield, Manchester, Marblehead, Merrimac, Methuen, Middleton, Nahant, Newbury, Newbury, Newbury, Newbury, Newbury, Newbury,	698 702 1,459 74 700 156 210 1,868 171 160 2,144 347 2,602 4,674 101 256 820 202 623 63 64 134 125 1,002	10 18 79 3 19 11 13 44 6 3 92 14 65 230 2 15 44 12 35 2	5 6 20 - 5 1 4 25 2 1 41 3 47 86 3 3 5 2 3 1 1 1 1 1 1 1 1 1 1 1 1 1 1 1 1 1 1	488 407 7600 15 434 109 131 1,401 146 58 2,043 225 4,496 4,953 30 163 627 88 328 328 77 24 800	50 18 81 6 55 6 11 56 14 3 473 7 203 537 4 2 48 20 40 40 16 70	

County of Essex — Concluded

	County of E	Ssex — Co	ncluded.			
			For Gove	RNOR.		
CITIES AND TOWNS.	Eben S. Draper of Hopedale, Re- publican.	John A. Nicholls of Boston, Pro- hibition.	Moritz E. Ruther of Holyoke, So- cialist Labor.	James H. Vahey of Watertown, Democratic.	Daniel A. White of Brockton, So- cialist.	All others.
Swampscott, Fopsfield, Wenham,	939 331 156 2,323 112 581 473 102	14 26 14 - 51 11 29 15 1 4 12	6 12 17 45 3 15 7 1 2	241 1,194 204 77 2,450 63 275 188 32 27 82 27 82	8 34 49 2 156 10 61 21 2 - 11 - 2,077	1
	County	y of Frankl	lin.			
	1	· · · · · · · · · · · · · · · · · · ·				1
Buckland, Charlemont, Colrain, Conway, Deerfield, Erving, Gill, Greenfield, Hawley, Heath, Leverett, Leyden, Monroe, Montague, New Salem, Northfield, Orange, Rowe, Shelburne, Shutesbury, Shutesbury, Shutesbury, Shutesbury, Warwick,	84 75 78 110 119 99 131 813 71 813 39 42 43 37 23 355 49 120 589 135 21 26 27 28 44 3,326	1 1 5 2 2 2 2 2 2 2 2 2 2 2 2 2 2 2 2 2	2 1 1 2 4 - 23 - - 17 - 2 7 - 2 2 7 - 1 2 2 4 - - - - - - - - - - - - - - - - -	12 16 64 10 14 36 50 9 422 2 6 11 6 - 339 55 36 194 49 - 10 10 11 11 11 12 13 13 14 15 15 15 16 16 17 17 18 19 19 19 19 19 19 19 19 19 19	3 - - 1 2 9 10 2 127 - - - - 49 - - - 54 - - - 1 1 - - - - - - - - - - - - - -	
	County	of Hampo	len.			
Agawam, Blandford, Brinfield, Chester, Chicoppe, East Longmeadow, Granville, Hampden, Holland, Holyoke, Longmeadow, Longmeadow, Longmeadow, Ludlow,	242 44 68 72 863 114 54 41 20 1,776 103 129	12 1 2 1 20 5 1 - 60 - 3	5 - 1 - 37 1 - 1 1 - 188 1 2	176 9 23 36 1,206 38 33 27 27 2 3,168 27 85	7 1 1 7 87 5 - 1 1 185 1 3	-

#### County of Hampden - Concluded.

		Cot	inty of <b>H</b> a	mpden —	Concluded.			
					For Gove	RNOR.		
CITIES AND	TOWNS	š.	Eben S. Draper of Hopedale, Republican.	John A. Nicholls of Boston, Pro- hibition.	Moritz E. Ruther of Holyoke, So- cialist Labor.	James II. Vahey of Watertown, Democratic.	Daniel A. White of Brockton, So- cialist.	All others.
Monson, Montgomery, Palmer, Russell. Southwick, Springfield, Tolland, Wales, West Springfield, Westfield, Wilbraham, Totals,			373 12 483 43 119 4,330 12 40 408 1,089 82	9 -166 1 4 87 -2 10 21 4 259	7 -11 1 1 79 -1 12 17 2	258 7 384 45 33 3,465 5 25 345 882 51	17 	
			County	of <b>H</b> amps	hire.			
Amherst, Belchettown, Chesterfield, Cummington, Easthampton, Eanfield, Goshen, Granby, Greenwich, Hadley, Hatfield, Huntington, Middlefield, Norrhampton, Pelham, Plainfield, Prescott, South Hadley, South Hadley, Ware, Westhampton, Williamsburg, Worthington,			452 151 77 74 508 119 37 91 54 147 85 131 20 1,267 34 426 76 424 179 60 4,573	10 4 1 1 2 18 2 2 3 3 - 2 2 5 - 47 47 4 1 1 1 5 8 9 8 8 1 1 1 1 1 1 1 1 1 1 1 1 1 1 1 1	10 1 21 - - - 1 2 26 - - - - - - - - - - - - -	160 54 13 17 389 18 2 24 11 57 121 93 5 1,180 5 3 8 191 16 513 6 144 4	3 3 3 -1 23 -2 -1 1 1 4 -59 1 -6 -6 -7 85 -4 1	
			County	of Middle	sex.			
Acton, Arlington, Ashloy, Ashland, Ayer, Bedford, Belmont, Billerica, Boxborough, Burlington, CAMBRIGE, Carlisle, Chelmsford, Concord, Dracut,			203 784 84 197 209 111 396 254 36 51 4,570 56 318 517 211	5 16 3 2 - 2 5 5 5 1 - 82 - 9 7 6	1 4 1 5 4 - 3 1 1 - 3 9 2 2 3 4 4 5 4 5 4 4 5 5 4 4 5 5 6 7 8 7 8 8 7 8 8 8 8 8 8 8 8 8 8 8 8 8	85 421 22 129 184 41 181 168 13 23 6,119 20 209 285 193	1 14 4 4 2 2 1 1 183 - 14 7 8	-

County of Middlesex - Concluded.

						For Governor.						
CITIES	S AN	ND	тог	WNS.	Eben S. Draper of Hopedale, Re- publican.	John A. Nicholls of Boston, Pro- hibition.	Moritz E. Ruther of Holyoke, So- cialist Labor.	James H. Vahey of Watertown, Democratic.	Daniel A. White of Brockton, So- citlist.	All others.		
Dunstable, Everett, Framingham Groton, Holliston, Hopkinton, Holliston, Lexington, Lincoln, Littleton, Lexington, Lincoln, Littleton, Lowell, Malborou, Maylard, Malborou, Maylard, Medford, Medford, Newton, Melrose, Natiek, Newton, Medford, Reading, Somerville, Reading, Somerville, Somerville, Stoneham, Stow, Stoneham, Stow, Sudbury, Tewksbury, Tewksbury, Townsend, Tyngsboroug Wakefield, Waltham, Watertown, Waltham, Wilmington, Wilmington, Wilmington, Woburk, Totals,					36 1,762 1,081 180 261 180 261 224 532 482 104 103 3,105 2,717 1,259 339 1,585 1,408 832 3,155 123 123 171 665 166 113 5,569 187 67 983 2,312 766 150 187 67 983 2,312 766 150 187 67 983 2,312 766 150 187 683 2,312 766 150 187 693 3,312 766 150 187 693 187 693 187 694 194 194 194 198 198	98 16 3 5 7 7 7 9 3 -113 116 37 10 43 441 21 21 5 24 2 2 3 139 4 2 4 2 5 1 1 1 1 1 1 1 1 1 1 1 1 1	26 8 8 -2 2 2 7 	16 1,587 1,072 200 291 503 174 52 32 291 503 174 2,167 1,424 350 987 642 1,150 1,738 1,738 1,22 204 1,22 204 204 1,43 3,079 38 74 42 1,22 1,24 1,25 1,25 1,27 39 38 74 41 43 42 1,25 1,25 1,24 1,25 1,25 1,24 1,25 1,24 1,25 1,25 1,24 1,25 1,25 1,24 1,25 1,24 1,25 1,25 1,24 1,25 1,25 1,24 1,25 1,25 1,24 1,25 1,25 1,24 1,25 1,25 1,24 1,25 1,25 1,25 1,25 1,25 1,25 1,25 1,25	84 19 9 13 2 17 2 1 223 123 123 123 81 12 33 30 37 58 11 8 12 13 14 16 17 1 10 11 11 11 11 11 11 12 13 13 13 13 13 13 13 13 13 13	1		
					County	of Nantucl	cet.					
Nantucket,					375	6	4	152	29	-		
					County	of Norfol	k.					
Avon, Bellingham, Braintree, Brookline, Lanton, 'ohasset, Dedham, Dover, 'oxborough, 'ranklin, Lolbrook, Lyde Park,					112 82 677 2,180 323 238 657 73 251 369 243 1,077	4 4 6 29 4 6 7 3 11 11 4	-1 8 5 3 1 9 2 5 3 6 18	165 56 395 966 341 170 539 24 141 255 149 952	17 65 17 4 1 36 - 4 8 58			

County of Norfolk --- Concluded.

			For Gove	RNOR.		
CITIES AND TOWNS.	Elben S. Draper of Hopedale, Republican.	John A. Nicholls of Boston, Pro- hibition.	Moritz E. Ruther of Holyoke, So- cialist Labor.	James H. Vahey of Watertown, Democratic.	Daniel A. White of Brockton, So- cialist.	All others.
Millis, Milton, Needham, Norfolk, Norwood, Plainville, Quincy, Randolph, Sharon, Stoughton, Walpole, Wellesley, Westwood, Weymouth, Wrentham,	171 175 102 603 344 53 438 180 2,005 218 218 218 218 218 218 218 218 218 218	1 12 3 12 8 1 1 13 2 70 5 1 1 10 17 4 4 2 0 5	- - 2 4 2 2 3 8 4 4 33 - 2 8 1 1 9	76 152 55 301 151 38 503 29 1,913 350 103 469 262 145 23 975 27	1 6 3 6 22 - 34 6 97 24 4 47 23 8 8 71	
Totals,	. 13,269	317	141	9,725	646	1
	County	of Plymor	uth.			
BROCKTON, Carver, Carver, Duxbury, East Bridgewater, Halifax, Hanover, Hanson, Hingham, Hull, Kingston, Lakeville, Marion,	102 169 42 134 74 475 165 197 40 122 132 132 127 518 122 69 756 42 64 468 159 179 138 485	1) 13 111 1 1 2 1 4 9 18 11 1 1 1 3 2 4 4 17 2 2 2 3 3 3 9 318	9 3 37 1 - 1 1 2 2 1 1 1 2 2 1 1 2 2 1 1 2 2 1 1 2 2 1 2 2 1 2 2 2 1 1 2 2 2 1	367 194 3,192 14 34 98 3 3 98 31 265 88 62 19 306 64 17 587 16 7 7 473 62 128 76 486	60 8 826 2 1 39 -6 10 6 1 1 - - 4 4 - 1 1 3 3 - 6 10 5 2 10 6 10 - 5 2 1 1 1 1 1 1 1 1 1 1 1 1 1 1 1 1 1 1	
			_	5,120	-,	
	Count	y of Suffol	k.			
Revere,	1,604 805 912	471 54 33 21	404 35 8 3	47,628 1,827 1,012 367	1,154 101 79 5	8 -
Totals,	31,863	579	450	50,834	1,339	- 8

#### County of Worcester.

•		For Governor.						
CITIES AND TOWNS.	Eben S. Draper of Hopedale, Re- publican.	John A. Nicholls of Boston, Pro- hibition.	Moritz E. Ruther of Holyoke, So- cialist Labor.	James II. Vahey o f Watertown, Democratic.	Daniel A. White of Brockton, Socialist.	All others.		
Ashburnham, Athol, Athol, Auburn, Barre, Berlin, Blackstone, Bolton, Boylston, Brookfield, Charlton, Clinton, Dana, Douglas, Dudley, Frrchburg, Gardner, Grafton, Hardwick, Harvard, Holden, Hopedale, Hubbardston, Laneaster, Leicester, Leicester, Lunenburg, Mendon, Millbury, New Braintree, North Brookfield, Northbroough, Northbridge, Oakham, Oxford, Paxton, Petersham, Phillipston, Prineeton, Royalston, Rutland, Shrewsbury, Southbridge, Sutton, Templeton, Upton, Uxbridge, Warren, West Brookfield, West Brookfield, West Brookfield, West Brookfield, West Brookfield, West Brookfield, West Brookfield, West Brookfield, West Brookfield, West Brookfield, West Brookfield, West Brookfield, West Brookfield, West Brookfield, West Brookfield, West Brookfield, West Brookfield, West Brookfield, Westbrinster, Winchendon, Wencester,	153 659 133 174 122 227 87 69 174 137 788 44 191 184 2,167 926 312 165 79 197 425 223 1,274 127 425 46 218 46 218 46 218 46 218 47 242 40 60 60 185 199 60 185 199 60 185 199 60 185 199 60 185 199 60 185 199 199 199 199 199 199 199 199 199 19	6 18 6 4 3 14 8 1 4 5 18 4 4 4 5 18 4 4 5 18 4 4 5 18 5 19 2 6 6 1 1 2 2 3 3 5 5 16 6 6 6 6 6 6 6 6 6 6 6 6 6 6 6 6	1 11 1 1 1 1 1 1 1 2 1 5 - - - - - - - - - - - - -	74 373 123 48 14 568 9 7 102 134 1,139 25 137 193 3,748 25 137 29 33 48 253 853 18 253 853 18 253 853 18 255 884 965 283 13 157 75 306 8 9 131 12 21 21 21 21 22 25 266 88 267 30 261 7,346	2 45 5 1 1 - 7 2 1 1 2 2 1 1 - 1 5 5 1 1 0 2 2 2 2 2 2 2 2 2 2 2 2 2 2 2 3 6 4 4 5 5 8 8 1 1 2 2 4 4 8 8 - 10 - 1 1 - 3 3 1 1 9 1 6 6 7 1 1 4 4 4 0 4 5 5 8 6 6 1 1 1 4 4 0 4 5 5 8 6 6 1 1 1 6 6 7 2 6 0 9 3 5	11		

NUMBER OF VOTES RECEIVED BY EACH CANDIDATE FOR A STATE OFFICE AT THE ANNUAL STATE ELECTION, Nov. 2 1909 — Continued.

Aggregate of Votes.

		Aggregat	e or votes				
	- 1			For Gove	RNOR.		
COUNTIES.		Eben S. Draper of Hopedale, Re- publican.	John A. Nicholls of Boston, Pro- hibition.	Moritz E. Ruther of Holyoke, So- calist Labor.	James II. Vahey of Watertown, Democratic.	9 472 7 563 7 15 2 2,077 7 259 0 860 4 203 8 1,422 2 29	All others.
Barnstable,		3,282	70	17	942	120	-
Berkshire,		6,927	270	216	5,679	472	-
Bristol,		14,325	623	358	13,947	563	1
Dukes County,		561	17	9	137	15	-
Essex,		24,918	898	413	22,662	2,077	1
Franklin,		3,326	104	64	1,397	259	-
Hampden,	,	10,517	259	367	10,330	860	1
Hampshire,		4,573	159	83	3,034	203	-
Middlesex,		42,491	1,103	418	36,858	1,422	1
Nantucket,		375	6	4	152	29	-
Norfolk,		13,269	317	141	9,725	646	1
Plymouth,		8,647	318	101	6,728	1,197	1
Suffolk,		31,863	579	450	50,834	1,339	8
Worcester,		25,112	700	358	19,827	935	2
Totals,		190,186	5,423	2,999	182,252	10,137	16

#### County of Barnstable.

	For Lieutenant Governor.							
CITIES AND TOWNS.	Eugene N. Foss of Boston, Demo- cratic.	Louis A. Froth- ingham of Bos- ton, Republican.	George G. Hall of Boston, Social- ist.	Ernest R. Knipe of Holyoke, Pro- hibition.	Lawrence Yates of New Bedford, Socialist Labor.	All others.		
Barnstable, Bourne, Brewster, Chatham, Dennis, Eastham, Falmouth, Harwich, Mashpee, Orleans, Provincetown, Sandwich, Truro, Wellfleet, Yarmouth,	253 66 22 37 51 12 133 66 3 32 130 86 12 26 54	591 256 92 190 278 63 407 235 268 141 84 113 236	11 3 - 3 5 - 6 10 2 - 4 15 2 1 12 12 12 13 14 15 16 17 18 18 18 18 18 18 18 18 18 18	8 12 4 4 8 4 1 1 8 8 5 1 2 4 4 8 8 - 7 7	4 7 4 - - 4 4 2 1 1			
Totals,	983	3,128	64	72	27	-		
	County 569	of Berksh	ire.	23	57			
Alford, Beecket, Cheshire, Clarksburg, Dalton, Egremont, Florida. Great Barrington, Hancock, Hinsdale, Lanesborough, Lee, Lenox, Monterey, Mount Washington, New Ashford, New Mariborough, North Adams, Otis, Peru, Pittselld, Richmond, Sandisfield, Savoy, Sheffield, Savoy, Sheffield, Stockbridge, Tyringham, Washington, Washington, West Stockbridge,	28 39 36 31 47 43 5 406 10 40 350 195 14 2 2 47 1,260 17 16 16 100 104 23 9 77	15 81 107 72 225 70 26 454 37 76 72 345 181 49 12 13 37 6 1,333 76 1,22 2,058 44 151 176 44 151 176 42 39 90	1 4 3 1 35 1 19 1 1 2 2 2 9 9 12 - - - - - - - - - - - - - - - - - -	17 17 17 15 4 8 	3 3 3 14 			
Williamstown,	140 10 5,695	252 31 	3 - 451	205	240	- - 1		

#### County of Bristol.

		For I	JEUTENANT	Governor,	_	
CITIES AND TOWNS.	Eugene N. Foss of Boston, Demo- cratic.	Louis A. Froth- ingham of Bos- ton, Republican.	George G. Hall of Boston, Social- ist.	Ernest R. Knipe of Holyoke, Pro- hibition.	Lawrence Yates of New Bedford, Socialist Labor.	All others.
Acushnet, Attleborough, Berkley, Dartmouth, Dighton, Easton, Fairhaven, Fairhaven, Freetown, Mansfield, North Attleborough, North Attleborough, Raynham, Rehoboth, Seekonk, Somerset, Swansea, TAUNTON, Westport,	10 435 7 7 36 18 274 143 5,853 162 3,699 377 36 15 15 15 21 79 35 2,356 41	73 939 65 142 88 301 306 4,812 97 295 3,419 424 102 83 134 43 149 147 2,546 177	2 72 1 	4 63 1 6 3 7 9 129 1 27 97 17 2 3 9 1 4 8 8 48	-10 -2 -5 -5 -10 121 226 -6 -1 -221 1 -53 -1	
Totals,	13,625	14,342	557	451	439	-
	County of	Dukes Co	ounty.			
Chilmark, Edgartown, Gay Head, Gosnold, Oak Bluffs, Tisbury, West Tisbury, Totals,	11 34 1 2 38 38 33 14	40 152 14 14 115 135 67	- - - 4 -	6 1 1 2 3 3 3	1 3 8 -	-
1	Count	y of Essex	<u> </u>	l		
Amesbury, Andover, Beverly, Boxford, Danvers, Essex, Georgetown, GLOUCESTER, Groveland, Hamilton, HAVERHILL, LIPSWich, LAWRENCE, LYNN, Lynnfield, Manchester, Marblehead, Merrimac, Methuen, Middleton, Nahant, Newbury, Newbury,	479 456 727 18 430 109 131 1,276 133 61 1,981 232 4,575 4,725 4,725 4,725 4,725 4,725 26 78 29 798	684 637 1,489 71 691 155 204 1,851 173 160 2,116 2,116 2,533 4,796 102 255 799 197 610 68 129 117 983	64 13 87 5 5 5 7 12 83 14 - 511 9 202 451 5 3 5 8 19 41 3 2 2 12 65	10 19 56 3 12 7 3 333 4 2 777 13 43 187 13 29 10 24 2 - 1	10 8 18 - 9 1 3 311 2 4 48 48 3 555 108 2 1 13 - - - - - - - - - - - - -	

County of Essex — Concluded.

	County of !	Essex — Co	ncluded.			
		For I	JEUTENANT	Governor.		
CITIES AND TOWNS.	Eugene N. Foss of Boston, Demo- cratic.	Louis A. Froth- ingham of Bos- ton, Republican.	George G. Hall of Boston, Social- ist.	Ernest R. Knipe of Holyoke, Pro- hibition.	Lawrence Yates of N e w Bedford, Socialist Labor.	All others.
Rockport, Rowley, SALEM, Salisbury, Salisbury, Saugus, Swampscott, Topsfield, Wenham, West Newbury,	256 1,137 202 76 2,340 68 270 189 32 31 72 22,225	342 941 321 154 2,297 109 591 482 105 105 147 24,751	6 38 44 2 160 10 58 20 - 15	9 18 18 37 7 7 19 10 - 2 10	5 17 17 	
	County	y of Frank	lin.			
Buekland, Charlemont, Colrain, Conway, Deerfield, Erving, Gill, Greenfield, Hawley, Heath, Leverett, Leyden, Monroe, Montague, Northfield, Orange, Rowe, Shelburne, Shutesbury, Sunderland, Warwick, Wendell, Whately,	14 18 62 13 13 14 15 15 14 15 14 15 14 14 15 14 14 15 14 14 15 14 14 15 14 14 15 14 14 15 15 15 15 15 15 15 15 15 15 15 15 15	80 72 77 108 117 91 122 80 60 751 37 40 43 35 22 346 48 109 573 38 138 20 73 23 40 40	55 -1 1 1 6 9 2 128    55         	1 1 3 1 2 4 4 6 5 2 2 4 2 2 1 1 - - - - - - - - - - - - - - - -	1 2 2 - 1 5 3 3 - 27	
	County	of Hampo	len.			
Blandford, Brimfield, Chester, CHICOPEE, East Longmeadow, Granville, Hampden, Holland, HOLYOKE,	. 179 . 12 . 25 . 37 . 1,202 . 41 . 35 . 29 . 1 . 3,163 . 28	224 39 66 67 819 114 48 35 18 1,716 97 126	6 1 2 9 102 3 1 1 245 1 3	12 1 2 - 30 4 - 1 1 1 115 1 3	4 - - 16 2 - - - 90 4	

#### County of Hampden — Concluded.

1		For	LIEUTENANT	Governor		
CITIES AND TOWNS.	Eugene N. Foss of Boston, Demo- cratic.	Louis A. Froth- ingham of Bos- ton, Republican.	George G. Hall of Boston, Social- ist.	Brnest R. Knipe of Holyoke, Pro- hibition.	Lawrence Yates of N ew Bedford, Socialist Labor.	All others.
Monson, Montgomery, Palmer, Russell. Southwick, Springfield, Tolland, Wales, West Springfield, Westfield, Wildraham, Totals,	244 7 392 44 40 3,448 5 22 347 910 55	360 12 464 38 111 4,262 40 391 1,037 80	20 -13 2 2 431 -4 46 65  955	10 	6 -4 1 1 75 - 1 9 24 1	
	County	of Hamps	hire.			
Amherst, Belchertown, Chesterfield, Cummington, Easthampton, Eafield, Goshen, Granby, Greenwich, Hadley, Hatfield, Huntington, Middlefield, Northampton, Pelham, Plainfield, Prescott, South Hadley, Southampton, Ware, Westhampton, Ware, Westhampton, Williamsburg, Worthington,	172 61 14 17 382 13 2 255 9 61 121 91 5 1,159 7 7 7 7 186 16 520 7 147 5	440 140 72 73 501 121 36 87 53 139 79 122 21 1,252 25 426 75 397 41 174 59	1	10 6 1 1 19 2 3 4 4 - 1 1 1 4 4 4 1 1 - 188 8 8 9 9 8 10 3 10 10 10 10 10 10 10 10 10 10 10 10 10	1 -12 -2 -1 1 1 2 1 2 3  -3 -1 1 1 2 2 3  -4  7 7 7 7	
	County	of Middle	sex.			
Acton, Arlington, Ashloy, Ashland, Ashland, Ayer, Bedford, Belmont, Billeriea, Boxborough, Burlington, Cambridge, Carlisle, Chelmsford, Concord, Dracut,	93 441 23 136 180 43 190 161 14 22 6,092 22 211 291 193	197 778 82 189 208 109 387 261 35 50 4,582 317 502 208	2 10 1 8 8  3 19 2 2 1 186 6 6	3 8 3 3 3 2 1 7 3 3 - - 5 3 8 3 2 2 2 2 3 3 2 2 3 3 3 2 3 3 2 3 2	3 4 1 1 3 1 1 1 3 3 1 1 - - 3 3 - 3 1 - - - -	

County of Middlesex - Concluded.

	1	For	Lieutenant	Governor.		3
CITIES AND TOWNS.	Eugene N. Foss of Boston, Demo- cratic.	Louis A. Frothingham of Boston. Republican.	George G. Hall of Boston, Social- ist.	Ernest R. Knipe of Holyoke, Pro- hibition.	Lawrence Yates of N e w Bedford, Socialist Labor.	All others.
Dunstable, Everett, Framingham, Groton, Holliston, Holkinton, Hopkinton, Hudson, Lexington Lincoln, Littleton, Littleton, Littleton, Lowell, Malden, Marlborough, Maynard, Medford, North Reading, Peoperell, Reading, Sherborn, Shirley, Somerville, Stoneham, Stow, Sudbury, Tewsbaury, Townsend, Tyngsborough, Wakefield, Waltham, Watertown, Wakeford, Wayland, Westford, Weston, Wilmington, Wilmington, Winchester, Woburn, Totals,	15 1,544 1,061 76 211 276 498 184 62 39 6,505 2,211 1,348 349 1,041 705 1,146 1,857 38 119 230 44 44 3,187 431 39 42 75 431 22 900 1,662 1,130 1,74 108 61 39 321 1,268	37 1,813 1,062 175 259 230 505 464 94 95 4,217 2,607 1,283 3,29 1,351 799 1,388 1,351 120 173 641 115 108 80 137 145 182 5,512 5,512 5,512 5,512 2,277 748 80 2,277 748 195 207 1,27 627 888	80 24 9 9 2 23 3 3 199 140 78 9 31 22 49 47 1 10 4 4 2 3 3 158 158 158 17 17 17 17 18 18 19 10 10 11 10 11 10 11 10 11 10 11 10 11 10 10	56 11 1 5 6 9 6 3 1 75 73 31 7 25 16 26 26 26 27 3 3 19 19 3 11 15 15 16 26 17 18 19 19 19 19 19 19 19 19 19 19 19 19 19	26 8 -4 11 6 2 	
-	County	of Nantuc	ket.			
Nantucket,	. 145	359	13	6	8	-
	Count	y of Norfo	lk.			
Avon, Bellingham, Braintree, Brookline, Canton, Cohasset, Dedham, Dover, Foxborough, Franklin, Holbrook, Hyde Park,	157 57 386 1,109 339 159 507 18 146 258 138	119 81 675 2,012 325 239 674 76 239 369 236 1,053	19 2 61 15 5 2 40 2 4 7 62 77	- 2 5 15 3 1 4 3 7 8 8 3	1 2 10 5 1 2 7 1 1 4 7 16	

County of Norfolk - Concluded.

	 ounty of M	orioik — (	onemaed.			
		For 1	JEUTENANT	Governor.		
CITIES AND TOWNS	Eugene N. Foss of Boston, Demo- cratic.	Louis A. Froth- ingham of Bos- ton, Republican.	George C. Hall of Boston, Social- ist.	Ernest R. Knipe of Holyoke, Pro- hibition.	Lawrence Yates of New Bedford, Socialist Labor.	All others.
Medfield, Medway, Millis, Millis, Millis, Milton, Needham, Norfolk, Norwood, Plainville, QUINCY, Randolph, Sharon, Stoughton, Wulpole, Welfesley, Westwood, Weymouth, Wrentham, Totals,	\$0 153 51 312 168 36 452 34 1,844 337 104 462 239 162 24 964 28	167 181 105 587 327 57 464 177 2,063 224 214 458 281 372 71 1,113 156	1 8 3 6 22 2 35 8 108 28 28 41 24 9 7 777 4	1 9 - 6 6 6 - 8 8 2 39 9 4 4 - 8 8 11 1 5 - 14 3 3 - 196	- 1 6 2 1 1 10 2 2 26 2 - 7 5 5 2 1 9 1	
	County	of Plymou	ıth.			
			1			
Abington, Bridgewater, Brockton, Carver, Duxbury, East Bridgewater, Halifax, Hanover, Hanson, Hingham, Hull, Kingston, Lakeville, Marion, Marshfield, Mattapoisett, Middleborough, Norwell, Pembroke, Plympouth, Plympton, Rockland, Seituate, Wareham, West Bridgewater, Whitman, Totals,	352 198 3,081 18 31 85 4 41 32 273 85 72 17 55 31 21 312 66 16 572 16 8 442 67 129 462	419 369 3,178 44 105 179 40 132 71 459 154 188 41 120 124 122 509 116 69 740 470 154 171 144 510 8,730	666 9 731 1 35 - 6 11 9 4 4 1 1 4  12 2 2 1 1 465 5 2 65 - 7 14 99 144 15 16 17 18 18 18 18 18 18 18 18 18 18 18 18 18	18 9 75 1 - 2 1 6 8 14 9 1 - 2 2 3 13 1 1 2 2 2 3 13 14 2 2 3 3 4 3 4 4 5 6 8 8 8 8 8 8 8 8 8 8 8 8 8	5 2 91	
	 <u>                                     </u>				<u> </u>	
	 Count	y of Suffol	k.			_
BOSTON,	 46,575 1,701 928 412 49,616	29,081 1,624 897 872 32,474	1,303 110 80 9 1,502	275 35 12 8	318 25 13 4 360	2 2
	 I				l	ļ

County of Worcester.

		For 1	Lieutenant	GOVERNOR.		
CITIES AND TOWNS.	Eugene N. Foss of Boston, Demo- cratic.	Louis A. Froth- ingham of Bos- ton, Republican.	George G. Hall of Boston, Social- ist.	Ernest R. Knipe of Holyoke, Pro- hibition.	Lawrence Yates of N e w Bedford, Socialist Labor.	All others.
Ashburnham, Athol, Athol, Athol, Auburn, Barre, Berlin, Blackstone, Bolton, Boylston, Brookfield, Charlton, Clinton, Dana, Douglas, Douglas, Douglas, Dudley, Fffrehburg, Gardfon, Hardwick, Harvard, Holden, Hopedale, Hubbardston, Lancaster, Leicester, Leominster, Lunenburg, Mendon, Millord, Millord, Millord, Millord, Northborough, Northbridge, Dakham, Dxford, Paxion, Petersham, Phillipston, Princeton, Royalston, Rutland, Shrewsbury, Southbridge, Spencer, Sterling, Sturbridge, Warren, West Boylston, West Brookfield, West Brookfield, West Brookfield, West Brookfield, West Brookfield, West Brookfield, West Brookfield, West Brookfield, West Brookfield, West Brookfield, West Brookfield, West Brookfield, West Brookfield, West Brookfield, West Brookfield, West Brookfield, West Brookfield, Westborough, Winchendon, Winchendon, Winchendon, Winchendon, Winchendon,	78 365 118 47 12 558 111 12 558 111 8 97 32 1,149 27 134 191 1,732 660 196 196 196 197 42 251 191 44 1,053 27 42 251 19 162 68 285 8 139 111 162 68 285 8 139 111 162 24 3 6 6 15 30 6 15 30 11 15 30 15 30 15 30 15 30 15 30 30 31 30 30 30 30 30 30 30 30 30 30 30 30 30	147 645 133 171 123 230 86 67 167 138 783 41 197 178 898 301 170 75 192 393 86 169 215 1,256 873 313 199 215 70 46 220 399 170 46 213 199 199 170 46 220 399 170 46 213 199 199 170 46 220 399 170 46 213 199 199 170 178 193 193 199 199 199 199 199 199 199 199	2 49 4 1 1 - 7 2 2 3 1 92 1 5 1 3 2 4 5 6 6 6 6 7 9 - 8 - 1 5 5 3 0 6 6 - 2 2 4 4 1 4 2 8 8 5 6 6 6 6 6 6 6 6 6 6 6 6 6 6 6 6 6	56 16 2 3 4 8 7 1 4 5 11 4 1 - 25 49 11 1 1 2 2 3 3 12 2 2 4 4 11 1 2 5 3 17 2 6 11 1 2 5 3 7 7 7 7 7 7 7 7 7 7 7 7 7 7 7 7 7 7	1 16 1 2 2 - 1 1 6 6 15 5 2 4 40 10 4 4 1 1 23 5 5 1 2 2 4 4 4 - 2 2 20 9 9 1 1 - 2 2 20 9 9 1 1 7 - 2 2 3 3 3 10 17 7 1 5 5 1 3 83 83	

Aggregate of Votes.

		For	LICUTENANT	Governor		
COUNTIES.	Eugene N. Foss of Boston, Demo- cratic.	Louis A. Froth- ingham of Bos- ton, Republican.	George G. Hall of Boston, Social- ist.	Ernest R. Knipe of Holyoke, Pro- hibition.	Lawrence Yates of N e w Bedford, Socialist Labor.	All others.
Barnstable,	983	3,128	64	72	27	-
Berkshire,	5,695	6,778	451	205	240	1
Bristol,	13,625	14,342	557	451	439	-
Dukes County,	133	537	4	16	14	-
Essex,	22,225	24,751	2,074	691	473	-
Franklin,	1,467	3,173	261	98	62	-
Hampden,	10,357	10,176	955	322	238	-
Hampshire,	3,032	4,453	203	153	70	-
Middlesex,	37,218	41,923	1,395	734	391	1
Nantucket,	145	359	13	6	8	-
Norfolk,	9,685	13,145	684	196	132	-
Рьумочтн,	6,555	8,730	1,135	243	151	-
Suffolk,	49,616	32,474	1,502	330	360	2
Worcester,	19,923	24,448	1,064	571	319	-
TOTALS,	180,659	188,417	10,362	4,088	2,924	4

County of Barnstable.

		FOR SECRETARY.							
CITIES AND TOWNS.	David T. Clark of Williamstown, Democratic.	Harriet D'Orsay of Lynn, Social- ist.	Henry C. Hess of Boston, Social- ist Labor.	William G. Merrill of Malden, Pro- hibition.	William M. Olin of Boston, Repub- lican.	All others.			
Barnstable, Bourne, Bourne, Brewster, Chatham, Dennis, Eastham, Falmouth, Harwich, Mashpee, Orleans, Provincetown, Sandwich, Truro, Wellfleet,	123 39 8 30 29 4 71 37 3 19 64 64 64 64	7 3 - 1 4 1 4 10 - 1 3 17 2	6 - 1 3 3 1 - 3 3 3 1 - 4 3 3 2 2 1 1	16 15 5 10 8 2 9 8 8 - 4 4 10	629 256 91 186 264 60 417 234 50 129 258 138 89				
Yarmouth,	. 544	54	29	99	3,148				

#### County of Berkshire.

543 16 82 108 80 232 64 27	-
82 108 80 232 64	-
108 80 232 64	
80 232 64	-
232 64	-
64	-
	_
	_
	_
	_
	_
	_
	) -
	_
	-
	_
	-
	-
	-
	_
	-
	-
	-
	-
206	-
32	-
6,736	_
	37 74 68 322 180 50 13 11 71 1,346 50 12 2,055 41 151 174 39 25 83 206 32

#### County of Bristol.

			-				FOR SECRE	TARY.		
CITIE	CITIES AND TOWNS.		David T. Clark of Williamstown, Democratic.	Harriet D'Orsay of Lynn, Social- ist.	Henry C. Ikss of Boston, Socialist Labor,	William G. Merrill of Malden, Pro- hibition.	William M. Olin of Boston, Repub- lican.	All others.		
Acushnet, Attleboroug Berkley, Dartmouth Dighton, Easton, Fairhaven, Fairhaven, Fairhaven, Mansfield, New Bedern, North Attle Norton, Raynham, Rehoboth, Soekonk, Somerset, Swansea, TAUNTON, Westport, Totals,					7 316 4 27 12 27 12 231 100 4,544 10 113 2,822 292 8 13 15 64 30 1,573 30 10,231	1 73	2 14 -3 3 2 1 12 168 -4 4 208 12 1 1 2 2 2 79 1	4 78 2 10 4 11 13 205 3 27 186 23 4 4 3 9 1 7 11 98 12	73 975 67 138 83 334 313 5,178 96 329 3,818 457 107 88 127 47 156 143 2,641 182	
Edgartown, Edgartown, Gay Head, Gosnold, Oak Bluffs, Tisbury, West Tisbur	· · · · · · · · · · · · · · · · · · ·				20 1 - 21 19 10	3 - - - 3 1	- - 3 9	5 1 - 4 4 3	140 13 15 124 138 64	-
Totals,					80	7	12	17	535	-
					Count	y of Essex	··········	,		
Amesbury, Amesbury, Andover, Beverly, Boxford, Danvers, Essex, Georgetown, Gloucester Groveland, Hawilton, Haverhill, Ipswich, Lawrence, Lynn, Lynnfield, Manchester, Marblehead, Merrimac, Methuen, Middleton, Nahant, Newbury, Newburyy					358 314 491 11 298 71 78 797 98 40 1,318 139 3,970 3,305 17 106 472 64 162 162 164 165	64 12 90 5 62 7 13 99 15 - 575 10 252 669 8 4 4 58 20 44 22 21 39 90	7 9 22 - 10 4 3 49 3 74 9 107 1 1 1 1 1 18	17 26 75 2 23 9 7 57 8 3 130 19 98 253 3 18 43 12 45 2	719 705 1,576 7749 166 226 1,880 172 179 2,428 372 2,792 5,546 110 270 852 192 691 67 140 121 1,050	

County of Essex — Concluded.

			For Secre	CTARY.		
CITIES AND TOWNS.	David T. Clark of Williamstown, Democratic.	Harriet D'Orsay of Lynn, Social- ist.	Henry C. Hess of Boston, Socialist Labor.	William G. Merrill of Malden, Pro- hibition.	William M. Olin of Boston, Repub- lican.	All others.
North Andover, Peabody, Rockport, Rowley, Salesu, Salisbury, Saugus, Swampscott, Topsfield, Wenham, West Newbury, Totals,	172 892 119 65 1,615 44 161 107 20 17 47	12 57 53 4 187 8 64 26 - 20	4 25 22 1 80 1 13 7 1 1 2	13 35 21 1 72 12 30 19 1 5 12	388 981 343 155 2,524 122 626 626 522 112 108 153	
	County	y of Frankl	lin.			
Ashfield, Bernardston, Buckland, Charlemont, Colrain, Conway, Deerfield, Erving, Gill, Greenfield, Hawley, Heath, Leverett, Leyden, Monroe, Montague, Northfield, Orange, Rowe, Shelburne, Shutesbury, Sunderland, Warwick, Wendell, Whately,	8 15 39 11 12 30 46 37 8 8 349 7 9 6 6 4 32 131 4 4 29 10 9 19 12 2	1 1 1 1 1 1 1 1 1 1 1 1 1 1 1 1 1 1 1	27 	3 1 6 4 4 4 5 6 6 3 24 3 1 1 1 7 7 4 6 6 26 26 1 8 1 1 1 1 1 1 1 1 1 1 1 1 1 1 1 1 1	777 770 776 105 113 97 128 788 35 69 798 35 36 43 36 23 36 23 36 23 37 148 145 115 602 37 148 23 29 40 20 20 20 20 20 20 20 20 20 20 20 20 20	
Totals,	1,115	266	61	123	3,277	_
	County	of Hampo	len.			
Agawam, Blandford, Brimfield, Chester, Cincopee, East Longmeadow, Granyille, Hampden, Holland, Holyoke, Longmeadow, Longmeadow, Longmeadow, Ludlow,	158 11 20 34 963 33 34 21 1 2,718 26 74	6 1 1 7 95 2 1 252 2 2	7 -1 -42 -3 -3 -140 -3	12 1 3 - 29 5 - 2 116 4 3	231 40 70 74 934 117 50 35 20 1,925 97	

County of Hampden - Concluded.

					For Secret	TARY.		
CITIES AND	TOWNS		David T. Clark of Williamstown, Democratic.	Harriet D'Orsay of Lynn, Social- ist.	Henry C. Hess of Boston, Socialist Labor.	William G. Merrill of Malden, Pro- hibition.	William M. Olin of Boston, Repub- lican.	All others.
Monson,			201	16	8	17	367 11	_
Montgomery, Palmer,			323	13	14	22	480	_
Russell,			38	2	2	3	41	-
Southwick, Springfield, .			$^{37}_{2,826}$	456	79	114	$\frac{112}{4.618}$	-
Tolland			5	-	-	-	13	-
Wales, West Springfield,			25 296	4	11	1 14	$\frac{41}{417}$	_
West Springheid, . Westfield,		: 1	824	41 69	18	26	1,081	_
Wilbraham,			47	1	1	4	81	-
Totals,			8,722	971	332	380	10,992	1
			County	of Hampsh	ire.			
Amherst,			139	ı	2	8	462	_
Belchertown, .			42	-	4	8 5	143	-
Chesterfield, .			13 16	_	1	$\frac{1}{2}$	69 69	
Cummington, . Easthampton, .			336	21	26	16	526	-
Enfield,			8	1	-	2	120	-
Goshen,			3 20	- 1	1	2 2 3	35 85	-
Granby, Greenwich,			7	2	1 -	-	53 53	
Hadley,			41	_	1	2	142	-
Hatfield,			114	3	1	-	84	
Huntington, .			73 4	3	5	4	$\frac{124}{22}$	
Middlefield, Northampton, .			986	68	27	49	1,286	-
Pelham,			4	-	- 1	3	36	-
Plainfield,			6		=	1 2	59 48	
Prescott, South Hadley,			148	16	9	15	444	
Southampton, .			14		-	10	74	-
Ware,			455	77	14	15	425	-
Westhampton, Williamsburg,			6 141	3	3	$\frac{8}{12}$	39 174	
Worthington, .			4	2	-	1	58	-
Totals,			2,586	198	94	161	4,577	
			County	of Middle:	sex.			
Acton,			60	3	2	4	214	-
Arlington,			328	8	5	12	849	-
Ashby, Ashland,			12 86	1 4	1 4	$\frac{2}{7}$	85 206	
Ayer,		:	133	6	4	5	228	
Bedford,			27	-	-	1	111	-
Belmont,			136	$\frac{5}{21}$	$\frac{3}{2}$	9 6	420 277	
Billerica, Boxborough, .		:	123	21 1	2 -	- 0	41	
Burlington,		:	15	1		2	51	
Cambridge, .			5,248	197	55	112	4,891	-
Carlisle, Chelmsford,			17 165	1 15	1 4	3 10	48 333	
			1 109	1.)	· **	10	0.50	
Concord,		:	215	7	7	7	537	

County of Middlesex - Concluded.

			For Secre	TARY.		
CITIES AND TOWNS.	David T. Clark of Williamstown, Democratic.	Harriet D'Orsay of Lynn, Social- ist.	Henry C. Hess of Boston, Social- ist Labor.	William G. Merrill of Malden, Pro- hibition.	William M. Olin of Boston, Repub- lican.	All others.
Dunstable, Everrt, Everrt, Framingham, Groton, Holliston, Holliston, Hudson, Lexington, Littleton, Lowell, Malden, Marlborough, Marlborough, Medford, Waltham, Waltham, Watertown, Wayland, Westford, Westford, Westford, Wilmington, Winchester, Woburn, Totals,	16 841 782 50 162 236 404 139 40 32 5,475 1,336 258 673 381 1,068 258 673 3915 1,351 25 103 136 30 38 2,191 28 40 40 33 31 1,068 258 673 30 1,068 258 673 30 1,068 258 673 30 1,068 258 673 313 1,068 258 673 30 1,068 258 673 30 1,068 258 258 673 30 1,068 258 258 258 258 258 258 258 258 258 25	82 26 10 6 8 18 4 4 1 1 2222 144 40 23 51 58 1 9 6 6 1 1 177 16 1 1 1 1 1 1 1 1 1 1 1 1 1	42 16 9 3 3 11 74 60 33 7 15 5 13 17 1 5 1 1 1 2 2 1 1 1 1 2 1 1 1 1 1 1 1 1 1 1 1 1 1	101 33 35 12 20 9 9 1 127 260 60 19 43 43 29 27 7 23 3 3 7 13 29 29 41 19 43 43 44 29 29 43 44 45 46 46 47 47 47 47 47 47 47 47 47 47	34 2,112 1,036 182 282 232 532 483 99 97 4,787 2,803 1,307 3,63 1,737 1,508 874 123 108 6,015 84 107 108 6,015 84 107 108 108 108 108 108 108 108 108	
<u> </u>	County	of Nantuc	ket.			
Nantucket,	93	10	7	13	359	-
	County	of Norfol	k.			
Avon, Bellingham, Braintree, Braintree, Brookline, Canton, Cohasset, Dedham, Dover, Foxborough, Franklin, Holbrook, Hyde Park,	130 49 270 724 305 100 370 45 113 203 106 635	17 1 66 18 6 1 41 2 4 7 55 80	2 - 14 14 3 5 11 1 6 3 10 15	4 9 33 2 4 11 4 10 9 8 49	131 S2 712 2,245 341 259 753 73 255 393 233 1,198	

## County of Norfolk -- Concluded,

							For Secre	TARY.		
CITIES A	ND	TOW	VNS.		David T. Clark of Williamstown, Democratic.	Harriet D'Orsay of Lynn, Social- ist.	Henry C. Hess of Boston, Socialist Labor,	William G. Merrill of Malden, Pro- hibition.	William M. Olin of Boston, Repub- lican.	All others.
Medfield, Medway, Millis, Millis, Milton, Needlaam, Norfolk, Norwood, Plainville, QUINCY, Randolph, Sharon, Stoughton, Walpole, Westwood, Weymouth, Wrentham,					52 128 42 233 107 21 389 26 1,298 303 72 355 189 119 17 727 19	1 6 3 7 25 1 32 7 110 30 3 43 21 8 8 8 8 84 4	1 6 2 6 - 12 33 30 8 2 4 9 9 1 13	7 9 2 11 11 12 13 7 63 6 4 13 13 7 1 12 23 5 5	174 190 106 637 355 65 481 174 2,383 228 239 518 299 299 72 1,167 165	
Totals, .				.	7,117	691	186	347	14,227	
					County	of Plymou	ith.			
Abington, Bridgewater, Bridgewater, Carver, Cuxburv, East Bridgewater Hanover, Hanover, Hanson, Hull, Kingston, Lakeville, Harion, Marshfield, Mattapoisett, Middleborough, Norwell, Pembroke, Plymouth, Plympton, Rochester, Rocekland, Seituate, Vareham, Vest Bridgewater Whitman, Totals,					241 144 2,261 12 25 67 2 25 17 203 51 46 12 37 13 17 209 38 14 388 13 49 105 45 45 47 47,704	68 9 801 1 1 37 -5 11 8 8 2 3 1 1 1 -4 48 5 2 75 -1 11 17 11 11 17 11 11 11 11 1	12 4 86 	20 7 127 - 4 1 8 8 8 18 8 5 - - 6 21 2 3 19 3 4 3 4 3 4 3 4 3 4 4 5 6 6 6 7 8 8 8 8 8 8 8 8 8 8 8 8 8	464 393 3,636 48 109 187 42 142 74 496 157 196 13 131 139 120 559 127 68 782 44 456 563 564 566 9,601	1
					Counts	of Suffoll	k.			
								1		
Boston, . CHELSEA, . Revere, . Winthrop, .	•				39,551 1,109 629 238	1,407 141 84 9	666 41 21 12	634 76 22 18	31,298 1,785 1,043 980	-
Totals, .					41,527	1,641	740	750	35,106	-

#### County of Worcester.

			For Secret	TARY.		
CITIES AND TOWNS.	David T. Clark of Williamstown, Democratic.	Harriet D'Orsay of Lynn, Social- ist.	Henry C. Hess of Boston, Socialist Labor.	William G. Merrill of Malden, Pro- hibition.	William M. Olin of Boston, Repub- lican.	All others.
Ashburnham, Athol, Athol, Athol, Athol, Athol, Auburn, Barre, Berlin, Blackstone, Bolton, Boylston, Brookfield, Charlton, Clinton, Dana, Douglas, Dudley, Firchburg, Gardner, Gardner, Gardner, Gardner, Gardner, Helden, Helden, Helden, Helden, Helden, Hopedale, Hubbardston, Lancaster, Leicester, Lecominster, Lunenburg, Mendon, Millbury, New Braintree, North Brookfield, Northbroough, Northbridge, Oakham, Oxford, Paxton, Petersham, Phillipston, Princeton, Royalston, Rutland, Shrewsbury, Southbridge, Southbridge, Southbridge, Southbridge, Southbridge, Southbridge, Strewsbury, Southbridge, Southbridge, Southbridge, Southbridge, Southbridge, Sutton, Templeton, Upton, Uxbridge, Sutton, Templeton, Upton, Uxbridge, Warren, Webster, West Boylston, West Boylston, West Brookfield, West Broo	63 266 90 37 87 87 87 77 81 19 1,030 20 99 168 1,431 439 199 209 209 281 8 34 899 242 13 142 51 241 77 114 5 18 11 25 31 73 744 422 25 72 83 112 90 222 135 500 222 135 500 255 175 24 179 6,192	3 49 4 4 1 - 7 1 1 96 1 5 14 2553 330 13 3 5 5 1 1 2 5 5 1 1 1 3 3 5 5 6 6 6 1 2 2 8 10 - 9 - 1 1 1 9 17 5 5 5 4 4 4 355 5 7 7 7 7 3 3 7 264	19 1 1	8 17 7 7 3 5 14 6 6 1 1 4 5 6 6 6 3 3 8 8 7 4 5 13 6 6 6 6 4 13 3 7 7 12 11 13 6 6 18 10 21 1 1 2 2 3 6 6 18 10 2 1 1 1 2 2 3 8 10 2 1 1 1 1 2 2 3 8 10 2 1 1 1 1 2 2 3 8 10 2 1 1 1 1 1 1 1 1 1 1 1 1 1 1 1 1 1	152 683 142 175 125 234 87 176 68 176 180 2,223 310 176 777 218 180 2,223 310 176 777 192 391 1,287 115 88 315 220 232 41 257 45 20 66 67 77 45 20 66 67 77 45 20 66 67 77 45 20 66 67 77 45 47 47 47 47 48 48 49 49 49 49 49 49 49 49 49 49 49 49 49	

#### Aggregate of Votes.

	Aggreg		Jes.			
			For Secret	FARY.		
COUNTIES.	David T. Clark of Williamstown, Democratic.	Harriet D'Orsay of Lynn, Social- ist.	Henry C. Hess of Boston, Socialist Labor.	William G. Merrill of Malden, Pro- hibition.	William M. Olin of Boston, Repub- lican.	All others.
Barnstable,	541	54	29	99	3,148	-
Berkshire, .	5,310	439	250	291	6,736	-
Bristol,	10,231	647	511	711	15,352	-
Dukes County, .	80	7	12	17	535	-
Essex,	16,060	2,545	590	1,095	27,114	-
Franklin,	1,115	266	61	123	3,277	-
Hampden,	8,722	971	332	380	10,992	1
Hampshire,	2,586	198	94	161	4,577	-
MIDDLESEX, .	28,172	1,500	541	1,456	45,617	1
Nantucket,	93	10	7	13	359	-
Norfolk,	7,117	691	186	347	14,227	-
Plymouth, .	4,704	1,231	181	327	9,601	2
Suffolk,	41,527	1,641	740	750	35,106	-
Worcester,	16,481	1,107	426	895	25,564	-
Totals,	142,742	11,307	3,960	6,665	202,205	4

## County of Barnstable.

					For Treasu	RER AND R	ECEIVER GE	ENERAL.	
CITIES .	AND	TOV	VNS.	James H. Bryan of Westfield, Dem- ocratic.	James B. Carr of Chelmsford, So- cialist.	David Craig of Milford, Social- ist Labor.	Daniel Parlin of Worcester, Pro- hibition.	Elmer A. Stevens of Somerville, Republican.	All others.
Barnstable, Bourne, Brewster, Chatham, Dennis, Eastham, Falmouth, Harwich, Mashpee, Orleans, Provincetown, Sandwich, Truro, Wellfleet, Yarmouth,				124 37 9 29 33 4 66 41 3 15 62 66 6 10	9   5 5 8 1 3 2 18 3 1	4 2 2 2 2 4 1 1	14 13 3 11 7 7 3 10 10 - 2 3 3 9 - 5 3	611 252 96 185 258 55 411 237 51 129 264 135 89 108	
Totals, .				540	56	24	93	3,116	-

#### County of Berkshire.

	440	111	61	28		
Adams,	442	114	91	28	547	-
Alford,	25	1 9	_	1 2	17 82	-
Becket,	38	2	_			_
Cheshire,	90	I		8	106	-
Clarksburg,	24	3	4	_1	79	-
Dalton,	146	38	11	20	235	-
Egremont,	41	1	-	1	69	-
Florida,	3		_		26	-
Great Barrington,	393	23	11	18	442	-
Hancock,	9		_	4	38	-
Hinsdale,	60	1	-	8	74	-
Lanesborough,	41	1	_	-	68	-
Lee	341	7	9	19	340	-
Lenox,	185	10	12	5	179	-
Monterey,	18	1	-	_	46	-
Mount Washington,	3	-		_	12	-
New Ashford,	3	_	-	_	13	_
New Marlborough,	53	1	1	8	69	-
North Adams,	997	100	43	51	1,423	_
Otis,	17	1	2	_	47	-
Peru,	15	1	2	2	13	
Pittsfield,	1.631	144	70	48	2,099	_
Richmond,	15	_	_		40	-
Sandisfield.	28	1	_	2	51	-
Savoy,	16		-	_	42	
Sheffield,	94	4	2	4	151	
Stockbridge,	104	11	8	7	177	_
Tyringham,	23	-	_	_	40	
Washington, .	8	_	1	_	26	_
West Stockbridge,	81	1	_	1	86	-
Williamstown,	123	4	2	10	247	_
Windsor,	1 9	î	_	2	30	
Totals,	5,076	472	239	250	6,914	-
	3,0.0	2.0			.,,	

## County of Bristol.

					****	
	]	FOR TREASU	RER AND RI	ECEIVER GE	NERAL.	
CITIES AND TOWNS.	James H. Bryan of Westfield, Dem- ocratic.	James B. Carr of Chelmsford, So- cialist.	David Craig of Milford, Social- ist Labor.	Daniel Parlin of Worcester, Pro- hibition.	Elmer A. Stevens of Somerville, Republican.	All others.
Acushnet, Attleborough, Berkley, Dartmouth, Dighton, Easton, Fairhaven, Fatl. River, Freetown, Mansfield, North Attleborough, North Attleborough, Raynham, Rehoboth, Seekonk, Somerset, Swansea, TAUNYON, Westport,	6 319 4 25 13 236 97 4,584 10 109 2,816 302 19 9 13 14 64 26 1,578 30	3 74 - 2 1 19 6 202 - 10 242 30 1 1 2 2 1 - 3 94	- 11 1 1 1 1 1 1 1 1 1 1 1 1 1 1 1 1 1 1	6 71 2 11 4 5 9 217 175 20 4 3 3 9 - 6 12 104	71 974 65 136 82 312 314 5,125 324 3,791 444 108 87 131 44 158 142 2,579	
Totals,	10,274	692	480	700	15,178	
	County of	Dukes Co	unty.			
Chilmark, Edgartown, Gay Head, Gosnold, Oak Bluffs, Tisbury, West Tisbury, Totals,	9 18 1 - 21 16 9	- 1 - 1 4 - 6	- - - 4 10 -	5 2 - 4 3 2	41 135 13 15 121 128 65	
			ļ			1
	Coun	ty of Esse	ĸ.			_
Amesbury, Andover, Andover, Beverly, Boxford, Danvers, Essex, Georgetown, Gloucester, Groveland, Hamilton, Ilaverhill, Ipswich, Lawrence, Lynnfield, Manchester, Marblehead, Merrimac, Methuen, Middleton, Nahant, Newbury, Newburyport,	364 314 455 13 307 770 96 38 1,290 130 3,992 3,384 460 460 58 147 14 61 17 590	69 15 86 5 63 7 12 96 18 1 601 9 243 519 5 4 58 21 50 2 2 2 2 15 86 86 86 1 86	8 6 22 - 5 5 2 2 47 3 - 51 3 50 123 1 6 2 8 - 15 10 10 10 10 10 10 10 10 10 10 10 10 10	10 30 62 2 20 10 5 48 7 1 100 18 75 209 4 15 33 9 33 1 2 4	707 698 1,561 72 746 163 221 1,876 167 178 2,435 374 2,803 5,496 843 191 712 69 138 118 1,047	

County of Essex — Concluded.

	County of !	Essex — Co	oncluded.			
		For Treasu		eceiver Ge	NERAL.	
CITIES AND TOWNS.	James II. Bryan of Westfield, Dem- ocratic.	James B. Carr of Chelmsford, So- cialist.	David Craig of Milford, Social- ist Labor.	Daniel Parlin of Woreester, Pro- hibition.	Elmer A. Stevens of Somerville, Republican.	All others.
Peabody, Rockport, Rowley, SaleM, SaleBury, Saugus, Swampscott, Topsfield, Wenham, West Newbury,	175 912 115 60 1,595 38 148 100 20 15 47	8 57 49 3 187 9 60 27 2 18	7 19 17 -70 3 13 7 7 -1 2 542	8 33 22 1 51 11 25 10 1 3 10	385 962 346 156 2,488 124 636. 524 108 115 155	
	Count	y of Frank	lin.			
Deerfield, Erving, Gill, Greenfield, Hawley, Heath, Leverett, Leyden, Monroe, Monroe, Montague, New Salem, Northfield, Orange, Rowe, Shelburne, Shutesbury, Sunderland,	8 15 38 11 14 29 45 37 9 351 - 8 9 7 7 1 291 4 31 129 5 29 20 113 1,125	- 4 2 1 - 1 8 9 2 123 	2 3 1 21 16 1 1 1 1 1 1 1 1 1 1 1 1	2 1 3 1 4 6 6 2 3 2 2 2 1 2 - 1 - - - - - - - - - - - - -	75 70 81 105 112 93 126 78 65 789 37 36 42 346 42 346 327 147 147 18 73 39	
	County	of Hampo	len.			
Brimfield,	173 16 23 34 1,006 35 44 23 1 2,818 27 75	8 1 1 6 104 4 - 2 2 - 258 1	3 - 1 - 44 3 - 1 - 130 - 2	6 1 2 23 4 - - - 56 2 4	219 35 68 70 899 112 44 38 20 1,921 99	

County of Hampden - Concluded.

		For Treasu		ECEIVER GE	NERAL.	
CITIES AND TOWNS.	James H. Bryan of Westfield, Dem- ocratic.	James B. Carr of Chelmsford, So- cialist.	David Craig of Milford, Social- ist Labor.	Daniel Parlin of Worcester, Pro- hibition.	Elmer A. Stevens o f Somerville, Republican.	All others
Monson,	. 202	18	3 -	19	359 11	
Palmer,	331 47 59	12 1 -	7	22 3 4	471 36 89	
Springfield, Folland,	3,079 9 22	448	72	82 - 2 7	4,403 10 40	
Vest Springfield, Vestfield, Vilbraham,	1,2 <del>73</del> 50	39 56 -	12 18 -	13 4	380 707 80	
Totals,	9,697	967	298	254	10,245	
	County	of <b>H</b> ampsh	nire.			
mherst,	. 145	4	1	7	460	
elehertown,	. 46	2	1	$\begin{array}{c} 2 \\ 2 \\ 2 \end{array}$	$\frac{144}{67}$	
unimington,	15	_	-	2	73	
asthampton,	. 361	23	24	15	512	
nfield,	. 9	-	-	$\frac{2}{2}$	119	
Joshen,	3 20	-	- 2	4	35 84	
Freenwich,	. 7	1	- 1	- 1	53	
ladley,	. 47	1	1	1	138	
latfield,	. 115	5	1	1	79	
luntington, liddlefield,	92	5	4	4	$\frac{112}{21}$	
ORTHAMPTON,	1,016	68	24	49	1,267	ļ
elham,	. 4	1	-	3	36	
lainfield,	. 4	-	-	1	58	
rescott,	. 5 . 151	17	1 6	12	$\frac{46}{446}$	1
outhampton,	20	- 1	-	10	65	
Vare,	. 437	82	16	13	425	
Vesthampton,	: 6 142	- 3	3	8 12	$\frac{40}{174}$	
Vorthington,	. 5	1	-	1	54	
Totals,	. 2,668	210	84	153	4,508	-
	County	of Middle	sex.			<u>'</u>
Acton,	. 59	1	1	6	217	1
rlington,	327	11	5 1	15 3	846 86	
ashland,	. 84	5	4	3 7	205	
yer,	. 136	10	4	5	220	
Bedford,	25 138	- 4	5	1 6	117	1.
Belmont,	138	25	4	6	$\frac{415}{270}$	Ι.
Boxborough,	. 9	1	1	-	38	
Burlington,	. 12	1	_1	1	54	
Cambridge,	5,244	202	51	94	4,870 53	
						f.
Chelmsford.		24	6	10	324	1
Carrier,	$\begin{array}{c c} & 165 \\ 218 \\ 156 \end{array}$	24 5 8	6 1 5	$\begin{array}{c} 10 \\ 7 \\ 3 \end{array}$	324 531 232	

County of Middlesex - Concluded.

		FOR TREASE	RER AND R	ECEIVER GE	NERAL.	
CITIES AND TOWNS.	James II. Bryan of Westfield, Dem- ocratic.	James B. Carr of Chelmsford, So- cialist.	David Craig of Milford, Social- ist Labor.	Daniel Parlin of Worcester, Pro- hibition.	Elmer A. Stevens of Somerville, Republican.	411 .41
Dunstable,	15 818	99	38	78	$^{36}_{2,102}$	
ramingham,	783	26	19	26	1,109	
roton,	53	12		4	174	
Iolliston,	150 236	8 11	12	8 6	$\frac{278}{235}$	
Iudson,	410	17	9 7	16	514	
exington,	136	3	i	5	485	
incoln,	43	1	-	2	95	
ittleton,	30 5,415	$\frac{2}{249}$	90	3 94	99 4,809	
ALDEN,	1.337	149	58	151	2,831	
ARLBOROUGH,	1,082	76	35	47 22	1,289	
aynard,	264	12	10	22	360	
ELROSE,	660 369	37 22	16 10	38 33	1,731 1,493	
atick,	896	. 55	20	29	854	
EWTON,	1,336	68	19	51	3,215	
orth Reading,	24 97	9	1 1	3 9	$\frac{126}{176}$	
eading,	136	8	2	20	695	
ierborn, ,	25	1	1	3	122	
nirley,	36	105	37	2	107	
OMERVILLE,	2,170 305	195 18	9	157 23	$\frac{6,034}{564}$	
ow,	32	1	-	2	82	
idbury,	37	1	-	3	137	
ewksbury,	38 33	$\frac{9}{1}$	4	5 10	$\frac{169}{176}$	
yngsborough	19	2	1	-	68	
akefield,	598	56	18	24	1,074	
atertown,	1,277	$\frac{86}{42}$	18	29	2,430	
ayland,	855 143	7	11 5	17 5	918 245	
estford,	80	10	1	5 7 7 5	199	
eston,	33	-		7	225	
ilmington,	26 222	$\frac{2}{9}$	$\frac{1}{2}$	17	135 680	
OBURN,	1,081	17	$25^{-}$	19	993	
Totals,	28,029	1,621	567	1,145	45,542	-
	County	of Nantucl	ket.			
antucket,	107	11	6	9	344	
	County	of Norfol	k.			
von,	128	15	4	1	130	
ellingham,	46 268	3 62	14	10	80 719	
rookline.	740	19	9	28	2,221	
unton,	306	3	3	3	342	
ohasset,	103	2	.1	1	257	
edham,	392 15	42	11	12	733 74	
			5	8	261	
	106	4)	. ن			
oxborough,	198	8	6	8	396	
over, oxborough, ranklin, ollrook, yde Park,		8 57 76		8 5 37		

County of Morfolk - Concluded.

		1	FOR TREASU	RER AND RE	ceiver Ge:	NERAL.	
CITIES AND TOW	vns.	James H. Bryan of Westfield, Dem- ocratic.	James B. Carr of Chelmsford, So- cialist.	David Craig of Milford, Social- ist Labor.	Daniel Parlin of Worcester, Pro- hibition.	Elmer A. Stevens o f Somerville, Republican.	All others.
Medfield, Medway, Millis, Millis, Milton, Needham, Norfolk Norwood, Plainville, QUINCY, Randolph, Sharon, Stouchton, Walpole, Wellesley, Westwood, Weymouth, Werntham, Totals,		52 124 43 233 99 21 308 25 1,303 294 77 361 186 115 15 746 22	2 10 2 8 27 - 35 7 109 32 5 45 26 9 9 85 4	1 3 2 7 4 4 10 2 36 4 5 5 3 3 - 15 2 2 189	6 9 1 11 6 9 5 5 5 5 5 5 6 11 11 11 20 5 5	162 186 109 638 363 61 472 177 2,346 233 232 515 299 389 74 1,130 152	
		County	of Plymou	ith.			
Abington, Bridgewater, Brockton, Carver, Ouxbury, East Bridgewater, Halifax, Hanover, Hanson, Hingham, Hull, Kingston, Laskeville, Jarion, Jarshfield, Jarton, Jarshfield, Jattapoisett, Jiddleborough, Norwell, Pembroke, Plymouth, Plymouth, Plymoton, Rochester, Rockland, Seituate, Varelam, Vest Bridgewater, Vhitman, Totals,		237 138 2,257 12 22 64 11 26 18 212 53 49 14 36 18 15 202 32 14 380 13 6 10 13 6 14 334 44 44 334	69 7 830 1 1 1 3 9 5 5 13 10 2 4 4 1 1 3 - - 18 - - 18 - - - - - - - - - - - - -	9 2 70 1 1 - 6 1 1 5 2 1 1 - 1 5 5 2 1 1 - 1 5 5 1 7 7 7 4 2 13 164	20 10 104 2 2 1 4 4 2 6 8 14 7 7 3 - 1 11 4 22 3 2 19 2 19 17 9 17 9 17 9 17 9 17 9 17 17 17 17 17 17 17 17 17 17 17 17 17	449 394 3,622 47 108 183 42 142 142 149 156 193 41 130 122 119 551 132 69 767 44 55 494 167 177 177 142 566 9,476	
Totals,				1	910	J, X1 U	
		County	y of Suffoli	k.			
Soston, CHELSEA, Revere, Vinthrop,		40,191 1,102 641 240	1,449 122 85 11	510 32 23 7	523 45 16 18	30,385 1,820 1,016 956	
Totals,		42,174	1,667	572	602	34,177	

County of Worcester.

		For Treast	RER AND R	eceiver Ge	NERAL.	
CITIES AND TOWNS.	James H. Bryan of Westfield, Dem- ocratic.	James B. Carr of Chelmsford, So- cialist.	David Craig of Milford, Social- ist Labor.	Daniel Parlin of Worester, Pro- hibition.	Elmer A. Stevens of Somerville, Republican.	All others.
Ashburnham, Athol, Athol, Athol, Athol, Advburn, Barre, Berlin, Blares, Berlin, Bolton, Boylston, Brookfield, Charlton, Clinton, Dana, Douglas, Dudley, Firehburg, Gardner, Grafton, Hardwick, Harvard, Holden, Hopedale, Hobedale, Hubbardston, Lancaster, Leciester, Leciester, Leominster, Lunenburg, Mendon, Millord, Millbury, New Braintree, North Brookfield, Northbrough, Northbrough, Northbridge, Oakham, Oxford, Paxton, Petersham, Petersham, Petersham, Petersham, Petersham, Petersham, Petersham, Petersham, Postord, Paxton, Petersham, Pet	59 264 98 41 8 16 77 86 30 1,014 20 30 1,014 20 31 138 469 158 96 26 36 36 31 218 31 2218 358 93 44 881 121 139 50 251 144 11 22 32 32 774 4418 48 69 885 112 772 774 4418 28 69 885 112 129 505 181 1129 505 181 1129 505 181 1129 505 181 199 505 181 199 505 181 199 505 181 199 505 181 199 505 181 199 505 181 199 505 181 199 505 505 181 199 505 505 506 506 506 506 506 506 506 506	3 44 4 4 1 1 1 1 1 1 1 1 1 1 1 1 1 1 1 1	19 1 1 - 6 - 4 - 8 - 1 5 52 15 6 2 - 3 - 2 9 1 1 2 1 2 1 1 1 - 2 1 1 1 1 - 2 1 1 1 1	5 22 12 4 6 6 6 7 5 2 5 5 4 5 12 2 3 1 7 3 3 9 5 5 3 8 7 17 6 6 7 7 8 2 2 1 1 1 5 5 3 3 5 5 3 8 7 17 7 8 2 2 1 1 1 5 5 6 6 7 7 8 2 2 1 1 1 5 5 6 6 7 7 8 2 2 1 1 1 5 6 6 7 7 8 2 2 1 1 1 5 6 6 7 7 8 2 2 1 1 1 1 1 1 1 1 1 1 1 1 1 1 1 1 1	151 673 139 170 124 89 171 871 177 2.216 65 171 177 2.216 788 393 304 176 189 393 304 176 113 393 304 176 113 393 304 44 220 240 240 240 240 45 240 461 182 461 183 183 183 183 183 183 183 183 183 18	
Totals,	. 16,380	1,103	457	948	25,220	

### Aggregate of Votes.

	110510					
		For Treasu	JRER AND R	ECEIVER GE	NERAL.	
COUNTIES.	James II. Bryan of Westfield, Dem- ocratic.	James B. Carr of Chelmsford, So- cialist.	David Craig of Milford, Social- ist Labor.	Daniel Parlin of Worcester, Pro- hibition.	Elmer A. Stevens of Somerville, Republican.	All others.
Barnstable,	540	56	24	93	3,116	-
Berkshire,	5,076	472	239	250	6,914	_
Bristol,	10,274	692	480	700	15,178	-
Dukes County,	74	6	14	16	518	-
Essex,	16,008	2,407	542	891	26,999	-
Franklin,	1,125	266	60	109	3,127	-
Hampden,	9,697	967	298	254	10,245	2
Hampshire,	2,668	210	84	153	4,508	-
MIDDLESEX,	28,029	1,621	567	1,145	45,542	1
Nantucket,	107	11	6	9	344	-
Norfolk,	7,152	708	189	283	14,185	-
Рьумочтн,	4,671	1,283	164	310	9,476	2
Suffolk,	42,174	1,667	572	602	34,177	-
Worcester,	16,380	1,103	457	948	25,220	-
Totals,	143,975	11,469	3,696	5,763	199,549	5

#### County of Barnstable.

					For Audi	TOR.		
CITIES AN	D TOV	VNS.	Alexis Boyer, Jr., of Southbridge, Democratic.	Charles A. Chace of Swansea, Pro- hibition.	Sylvester J. Me- Bride of Water- town, Socialist.	Jeremiah P. Me- Nally of Salem, Socialist Labor.	Henry E. Turner of Malden, Re- publican.	All others.
Barnstable, Bourne, Brewster, Chatham, Dennis, Eastham, Falmouth, Harwich, Mashpee, Orleans, Provincetown, Sardwich, Truro, Welffeet, Yarmouth,			114 37 7 26 27 4 64 36 2 14 57 60 5 11	9 16 3 7 7 1 9 9 2 2 5 7 1 4	9 1 1 2 5 - 6 8 8 - 2 18 2 2 - 2	1 1 1 - 2 - - 1 1 1 - - 4 1 1	621 252 95 182 258 57 406 222 52 52 132 257 137 90 107	
Totals, .			497	83	56	12	3,106	-

#### County of Berkshire.

Adams,	421 26	40 1	122 1	50 1	531 15	_
Becket.	37	3	3		82	_
611 1:	91	6	1	1	107	_
	19	3	3	2	79	-
Clarksburg,	136	21	40	าเ	234	_
Dalton,	41	- 1	40	11	68	_
Egremont,	2	-	_	_	25	
Florida,			21	6	442	_
Great Barrington,	377	21	21	0	37	i -
Hancock,	9	4	_	_		_
Hinsdale,	59	7	3		72	_
Lanesborough,	39		1	1	70	_
Lee,	325	18	6	10	343	-
Lenox,	176	3	13	13	186	-
Monterey,	15	-	1	1	49	-
Mount Washington,	2	_		-	13	-
New Ashford,	3	- '	-	-	13	_
New Marlborough,	44	8	3	_	72	-
North Adams,	983	48	99	52	1.390	-
Otis,	14	_	1	2	47	-
Peru.	13	3	2	Ī.	14	_
Pittsfield,	1.593	47	143	75	2,096	-
	17	1.	110		39	-
	29	2	2	_	51	_
Sandisfield,	17	_	_		42	_
Savoy,	94	6	3	4	143	_
Shetheld,	97	9	10	11	174	_
Stockbridge,		9	10		41	
Tyringham,	24	-	-	_	26	_
Washington,	9	-		_		_
West Stockbridge,	81	1	2	-	84	_
Williamstown,	116	10	4	_	249	-
Windsor,	9	2		_	32	
Totals,	4,918	265	484	241	6,866	-

## County of Bristol.

	- Count	y of Bristo	71.			
			FOR AUDIT	OR.		
CITIES AND TOWNS.	Mexis Boyer, Jr., of Southbridge, Democratic.	Charles A. Chare of Swansea, Pro- hibition.	Sylvester J. Mc- Bride of Water- town, Socialist.	Jeremiah P. Mc- Nally of Salem, Socialist Labor.	Henry E. Turner of Malden, Re- publican.	All others.
cushnet, tttleborough, serkley, Dartmouth, Dighton, Saston, Sairhaven, Salt River, Freetown, Iansheld, Sew Bedford, Sorth Attleborough, Sorthon, Saynham, tehoboth, seekonk, somerset, swansea, Aunton, Saynham, Seekonk, Somerset, Swansea, Salt Salt Salt Salt Salt Salt Salt Salt	6 308 4 25 11 233 94 4,420 9 110 2.731 267 18 8 11 15 60 23 1,456	7 69 2 13 7 7 9 321 2 24 188 22 3 3 11 16 14 96 18	1 73	14 1 1 1 10 138 5 210 14 - - - - 2 1 95	69 944 66 132 82 326 312 5,035 95 324 432 108 81 126 46 148 141 2,559	
Totals,	9,836	835	662	492	14,916	
	County of	Dukes Co	ounty.			
Chilmark.  dgartown,  ay Head,  Josnold,  Jak Bluffs,  lisbury,  Vest Tisbury,	8 18 1 - 17 16 7	6 - - 3 4 3	- 2 - 2 3 -	1 - - 3 10 -	41 132 12 15 123 132 63	
Totals,	67	16	7	14	518	
	Count	y of Esse	ĸ.			
Amesbury, Andover, Beverly, Soxford, Danvers, Ssex, Jeorgetown, Jeotester, Jeoveland, Jamilton, Javerhill, pswich, Jawrence, Jynn, Jynnfield, Janchester, Jarbiehead, Jerrimae, Jethuen, Jiddleton, Vahant, Vewbury, Vewburyport,	363 301 415 11 281 71 80 706 85 38 1,219 122 3,921 3,220 14 101 450 55 155 13 58 14	10 25 65 3 22 6 4 49 4 4 108 17 67 212 4 15 34 11 36 2 2	67 14 84 5 5 5 7 7 13 88 88 18  594 9 256 484 4 3 3 55 19 48 4 4 3 3 13 88	5 5 5 26 1 15 3 2 60 2 1 52 3 73 149 2 2 1 2 1 2 1 2 3 3 3 4 7 1 1 1 1 1 1 1 1 1 1 1 1 1	688 679 1,537 745 162 214 1,828 168 174 2,421 363 2,775 5,485 107 267 838 184 690 66 133 119	

## County of Essex - Concluded.

				ounty of I					
						For Audi	TOR.		
CITIES AN	D TO	OWNS.	77	Alexis Boyer, Jr., of Southbridge, Democratic.	Charles A. Chace of Swansea, Pro- hibition.	Sylvester J. Mc- Bride of Water- town, Socialist.	Jeremiah P. Mc- Nally of Salem, Socialist Labor.	Henry E. Turner of Malden, Re- publican.	All others.
North Andover,				167	13	6	8	381	
Peabody, . Rockport, .				839 102	20 22	49 51	55 20	953 338	
Rowley, .			:	61	1	2	1	338 154	
SALEM,		. :		1,434	43	156	198	2,465	
Salisbury, .			.	40	12	11	2	115	
Saugus, . Swampscott,				137 97	29	54 25	14 6	631 525	
Fopsfield, .			:	20	14	20	9	104	
Venham, .				16	3	-	$\frac{2}{2}$	109	
West Newbury,				44	8	20	4	155	
Totals, .			.	15,210	889	2,302	789	26,676	
				County	of Frankl	in.			
Ashfield, .			.	7	2	-	-	75	
Bernardston, Buckland, .			.	13	1 3	4	1	69 72	
Charlemont,			:	38	1	1	3	104	
Colrain, .				12	3	-	-	108	
onway, .				28 43	7	1	$\begin{bmatrix} 1 \\ 2 \\ 2 \end{bmatrix}$	83	
Deerfield, . Erving, .			.	43 36	6	10	2	113 79	
Gill,				10	2	1	2	66	
Greenfield, .			.	341	27	122	23	760	
Hawley, .			- [	1	2	-	-	36	
Heath, Leverett, .			.	8 9	1	-	_	38 43	
Leyden, .			:	7	_	_	_	34	
Monroe, .			.	1			-	22	
Iontague, .			.	276	10	59	16	334	
New Salem, . Northfield, .				4 30	5 2	_	_	43 113	
Orange, .				113	24	55	6	584	
Rowe,			.	4	2 7	1	-	38	
Shelburne, . Shutesbury, .				30	7	_	-	139	1
Snutesbury, . Sunderland, .			:	10	4	_	-	19 73	
Varwick, .				9	1	-	1	21	
Vendell,				17	4	_	1	28	
Whately, .				11 069	1	2	- 50	39	
Totals, .				1,068	119	265	56	3,133	
				County	of Hampd	len.			
Agawam,				149	9	11	9	220	
Handford, . Brimfield, .				11 10	$\frac{1}{2}$	1 2	-	40 71	
hester.				33	2	6	_	70	
'HICOPEE, .				959	25	106	40	888	
East Longmeadow	٠.			31	4	3	4	115	i
Granville, . Hampden, .			-	36 23	-	1	- 1	49 38	
folland, .			: 1	1	1	_	-	19	
lolyoke, .				2,673	66	275	137	1,882	
Longmeadow,				25 78	2 5	2	- 4	96	
Ludlow				78	5			130	

## County of Hampden — Concluded

Monson									
CITIES AND TOWNS.    Company of Hampshire						For Audi	TOR.		
Montgomery,   5	CITIES AND	TOW.	NS.	Alexis Boyer, Jr., of Southbridge, Democratic.	Charles A. Chace of Swansea, Pro- hibition.	J. Wa	P. f Sal t Lal		All others.
Palmer, 327 14 16 9 452 Russell, 37 3 3 3 1 40 Southwick, 39 6 - 1 106 Southwick, 39 6 - 1 106 Southwick, 39 6 - 1 106 Southwick, 39 6 - 1 106 Southwick, 39 6 - 1 106 Southwick, 39 6 - 1 106 Southwick, 39 6 - 1 106 Southwick, 39 6 - 1 106 Southwick, 39 6 - 1 106 Southwick, 39 6 - 1 106 Southwick, 30 487 Rolland, 5 12 Rolland, 5 12 Rolland, 255 10 46 12 406 Rost Springfield, 285 10 46 12 406 Rost Springfield, 803 21 74 25 1,057 Willraham, 45 4 2 1 81  Totals, 8,610 282 1,056 329 10,654   County of Hampshire.  County of Hampshire.  County of Hampshire.  County of Hampshire.  County of Hampshire.  County of Hampshire.  County of Hampshire.  County of Hampshire.  County of Hampshire.  Amherst, 136 11 1 1 4 445 Selechertown, 42 4 1 1 2 131 Rosterfield, 115 1 - 1 66 Luminington, 332 15 27 19 513 Rosterfield, 115 1 - 1 66 Luminington, 332 15 27 19 513 Rosterfield, 11 1 1 1 1 1 1 1 1 1 1 1 1 1 1 1 1 1	Monson,					17	4		
Russell, 37 3 3 1 40 500thwick, 39 6 3 1 106 50thwick, 39 6 3 1 1 106 50thwick, 39 6 3 1 1 1 106 50thwick, 39 1 1 2 2 3 1 1 40 50thwick, 39 1 1 1 1 1 1 1 1 1 1 1 1 1 1 1 1 1 1	dontgomery, .					1.0	_		
Southwick   39			•						
SPERINGFIELD   2.827   93   487   80   4.477   Folland   5   -	Southwick,			. 39		-			
Vales   21	PRINGFIELD, .			. 2,827		487		4,477	
Nest Springfield,   285	Folland,			. 5		_	7		
Villaraham,   45   4   25   1,057   Villaraham,   45   4   2   1   81	Wates,								
Totals,   Section   Sect		•	•		21				
Totals,   S,610   282   1,056   329   10,654									1
County of Hampshire.   County of Hampshire.   County of Hampshire.   County of Hampshire.   County of Hampshire.   County of Hampshire.   County of Hampshire.   County of Hampshire.   County of Middlesex.	Totals,			8,610	282	1,056	329		
Sechetrown,				County	of Hampsl	hire.			
Chesterfield,	Amherst,			. 136			4		
Clummington,   15   2   -									
County of Middlesex   County of Middlesex					1		1		
County of Middlesex   County of Middlesex	Easthampton.			332			19		
Coshen   2	Enfield,	:		7	2		-	114	
Greenwich   6	Goshen,			. 2	2			34	
Malley	granby,					- 1			
County of Middlesex.   County of Middlesex	Hadley,								
Huntington,	Hatfield,			109	1				
NORTHAMPTON   977	Huntington, .			.   72	5		1	118	
Pellanfield, 4 3 1 36 Plainfield, 3 1 58 Prescott, 4 58 Prescott, 4 48 Prescott, 4 48 Prescott, 4 48 Prescott, 4 48 Prescott, 4 Prescott		•		. 3			99		
Plainfield,   3	Pelham,								
Present	Plainfield,			. 3					
Southampton, Vare,	Prescott,			. 4	-		-	48	
Nare.         449         13         80         15         410           Westhampton.         6         9         -         -         37           Villiamsburg.         134         12         3         3         168           Vorthington.         4         1         1         -         59           County of Middlesex.						20	9		
Vesthampton,   6   9   -	Nare.	•				80	15		
Villamsburg,   134   12   3   3   168   Vorthington,   4   1   1   -   59   Totals,   2,533   154   220   81   4,420	Nesthampton, .		:	. 6	9	-	-		
County of Middlesex.           Acton,         59         6         2         1         210           Artington,         314         17         11         4         832           1shlay,         13         3         1         2         81           1shland,         79         8         5         4         203           1geford,         23         2         -         -         113           3ellorica,         119         7         25         2         264           3oxborough,         8         2         -         -         38           3urlington,         14         2         1         -         46           2AMBRIDGE,         5,138         99         204         58         4,789           2arlisle,         16         2         1         -         52           2belmistord,         156         5         15         11         333           2concord,         2213         9         4         2         2         52	Williamsburg,			. 134				168	
County of Middlesex.  Acton, 59 6 2 1 210 Arlington, 314 17 11 4 832 Ashby, 13 3 1 2 81 Ashband, 79 8 5 4 203 Ayer, 126 5 7 4 227 Bedford, 23 2 113 Belmont, 137 4 10 4 405 Billerica, 119 7 25 2 264 Boxborough, 8 2 38 Burlington, 14 2 1 - 46 Burlington, 14 2 1 - 46 Burlington, 14 2 1 - 46 Burlington, 14 2 1 - 46 Burlington, 14 2 1 - 46 Burlington, 16 2 1 - 52 Carlisle, 16 2 1 - 52 Chelmsford, 156 5 15 11 333 Concord, 213 9 4 2 523		•							
Acting ton,	Totals,	•	•	2,533	154	220	81	4,420	
Arlington,				County	of Middles	sex.			
Ishby.     13     3     1     2     81       Isshland.     79     8     5     4     203       Ayer.     126     5     7     4     227       Sedford,     23     2     -     -     113       selmont,     137     4     10     4     405       Sillerica,     119     7     25     2     264       3oxborough,     8     2     -     -     -     38       3urlington,     14     2     1     -     46       Cambridge,     5,138     99     204     58     4,789       Parlisle,     16     2     1     -     52       Chelmstord,     156     5     15     11     333       Concord,     213     9     4     2     523	Acton,				6				
Ashland,     79     8     5     4     29/3       Ayer,     126     5     7     4     227       Sedrord,     23     2     -     -     113       3elmont,     137     4     10     4     405       3illerica,     119     7     25     2     264       3oxborough,     8     2     -     -     38       3urlington,     14     2     1     -     46       AMBRIDGE,     5,138     99     204     58     4,789       Carlisle,     16     2     1     -     52       Chelmsford,     156     5     15     11     333       Concord,     213     9     4     2     523	Arnington,				17		4		
Bedford,     23     2     -     -     113       Belmont,     137     4     10     4     405       Billerica,     119     7     25     2     264       Boxborough,     8     2     -     -     38       Burlington,     14     2     1     -     46       AMBRIDGE,     5,138     99     204     58     4,789       Parlisle,     16     2     1     -     52       Chelmsford,     156     5     15     11     333       Poncord,     213     9     4     2     523	Ashland,				8	5	4	203	
3edford,     23     2     -     -     113       3elmont,     137     4     10     4     405       3illerica,     119     7     25     2     264       3oxborough,     8     2     -     -     38       3urlington,     14     2     1     -     46       2AMBRIDGE,     5,138     99     204     58     4,789       2arlisle,     16     2     1     -     52       Chelmsford,     156     5     15     11     333       Concord,     213     9     4     2     523	Ayer,			. 126	5	7	$\hat{4}$	227	
3oxborough,     8     2     -     -     38       3urlington,     14     2     1     -     46       2Ambridge,     5,138     99     204     58     4,789       2arlisle,     16     2     1     -     52       Chelmsford,     156     5     15     11     333       Concord,     213     9     4     2     523					2	-	-		
3oxborough,     8     2     -     -     38       3urlington,     14     2     1     -     46       2Ambridge,     5,138     99     204     58     4,789       2arlisle,     16     2     1     -     52       Chelmsford,     156     5     15     11     333       Concord,     213     9     4     2     523					4		4		
CAMBRIDGE,     5,138     99     204     58     4,789       Carlisle,     16     2     1     -     52       Chelmsford,     156     5     15     11     333       Concord,     213     9     4     2     523					9	20			
CAMBRIDGE,     5,138     99     204     58     4,789       Carlisle,     16     2     1     -     52       Chelmsford,     156     5     15     11     333       Concord,     213     9     4     2     523	Burlington,				2	1			
Parlisle,     16     2     1     -     52       Chelmsford,     156     5     15     11     333       Concord,     213     9     4     2     523	AMBRIDGE, .			. 5,138	99	204	58	4,789	
Concord,					2			52	
		•		. 156	5 0				
	Dracut,		:	152	5	11	$\frac{2}{2}$	323 222	

County of Middlesex - Concluded.

			For Audi	TOR.		
CITIES AND TOWNS.	Alexis Boyer, Jr., of Southbridge, Democratic.	Charles A. Chace of Swansea, Pro- hibition.	Sylvester J. Me- Bride of Water- town, Socialist.	Jeremiah P. Me- Nally of Salem, Socialist Labor.	Henry E. Turner of Malden, Re- publican.	All others.
Watertown, Wayland, Westford, Weston, Wilmington, Winchester, Wob CRN,	53 143 233 387 131 40 31 5,413 1,146 1,067 250 626 360 882 1,281 23 97 133 24 35 2,100 280 30 31 31 40 40 40 40 40 40 40 40 40 40	81 26 2 8 9 13 4 4 2 3 3 99 136 35 58 52 3 35 58 52 2 4 4 1 1 31 29 9 12 6 6 7 9 4 4 15 21 1,091	90 29 11 10 7 22 23 147 81 16 36 22 223 147 81 16 16 36 22 10 1 1 2 1 1 2 1 1 2 1 1 1 2 2 2 3 1 1 1 1	33 23 - 9 6 6 9 1 1 - 8 80 47 33 31 10 15 7 17 46 2 1 2 2 - 1 15 15 18 18 19 19 19 19 19 19 19 19 19 19 19 19 19	35 2,091 1,085 276 231 517 474 95 96 4,703 3,150 1,254 1,710 1,465 847 3,143 124 175 107 5,909 553 81 137 169 1,068 2,401 1,668 2,401 239 239 202 218 137 670 960	
		of Nantuc				
Nantucket,	. 98	15	11	3	334	
	Count	y of Norfo	lk.			
Avon, Bellingham, Braintree, Braintree, Canton, Cohasset, Dedham, Dover, Foxborough, Franklin Hyde Park,	127 40 260 719 295 100 358 17 106 196 95 623	5 8 10 28 2 3 11 2 9 9 8 37	18 64 16 4 2 43 2 4 6 59 71	1 3 12 25 4 20 6 4 5 24	129 80 703 2,188 336 258 729 72 248 382 239 1,165	

### County of Norfolk — Concluded.

			For Audi	TOR.		
CITIES AND TOWNS.	Alexis Bover, Jr of Southbridge, Democratic.	Charles A. Chace of Swanseu, Pro- hibition	Sylvester J. Mc-Bride of Water-town, Socialist.	Jeremiah P. Mc- Nally of Salem, Socialist Labor.	Henry E. Turner of Malden, Re- publican.	All others.
Medfield, Medway, Millis, Millis, Milton, Needham, Norfolk, Norwood, Plainville, QUINCY, Randolph, Sharon, Stoughton, Walpole, Wellesley, Westwood,	51 118 38 227 96 22 374 22 1,252 274 71 345 168 115	3 8 2 10 12- 17 4 46 8 4 10 16 11	2 10 5 11 25 23 33 8 114 28 5 43 27 12 8	1 4 1 5 2 2 12 2 39 8 - 5 10 4	164 187 110 634 356 61 474 178 2,351 221 233 508 291 383 74	
Weymouth,	699 20 6,844	18 10 303	81 3 707	$\frac{18}{1}$	1,122 156 14,032	-
		of Plymo				
	County	or Frymo	u on .		I	,
Abington, Bridgewater, Brockton, Carver, Duxbury, East Bridgewater, Halifax, Hanover, Hanson, Hull, Kingston, Lakeville, Marion, Marshfield, Mattapoisett, Middleborough, Norwell, Pembroke, Plympouth, Plympton, Rockland, Scituate, Warsham, West Bridgewater, Whitman, Totals,	135 2,158 11 22 59 1 26 18 205 45 51 14 35 19 12 184 33 33 13 35 11 7 308 49 98	27 7 104 4 - 5 2 2 3 6 6 16 6 6 1 2 2 2 2 3 2 19 2 2 18 2 18 3 18 4 4 2 18 18 18 18 18 18 18 18 18 18 18 18 18	66 66 846 1 2 38 - 5 10 7 2 3 3 1 5 - - - - - - - - - - - - -	8 4 4 755	434 385 3,575 42 107 181 42 140 755 489 162 193 399 139 127 766 43 553 127 766 44 488 170 168 170 144 168 170 144 168 170 168 170 170 170 170 170 170 170 170	
	Coun	ty of Suffo	lk.			
Boston, Chelsea, Revere, Winthrop,	613	492 42 20 16	1,502 115 82 13	633 32 29 6	30,161 1,801 1,019 947	=
Totals,	41,037	570	1,712	700	33,928	-

#### County of Worcester.

			FOR AUDIT	or.	
CITIES AND TOWNS.	Alexis Bover, Jr., of Southbridge, Democratie.	Charles A. Chaee of Swansea, Pro- hibition.	Sylvester J. Me- Bride of Water- town, Socialist.	Jeremiah P. Mo- Nally of Salem, Socialist Labor.	Henry E. Turner of Mulden, Re- publican.
shburnham, thol, uburn, arre, erlin, lackstone, olton, oylston, rookfield, harlton, linton, ana, loouglas, udley, rrchburg, ardner, rafton, lardwick, larvard, ollen, loopedale, lubbardston, ancaster, eicester, eominster, unenburg, lendon, lilloury, lew Braintree, forth Brookfield, orthbrough, orthbridge, akham, xford, axton, etersham, hillipston, rinceton, toyalston, tutland, hrewsbury, outhbrough, outhbridge, akham, xford, axton, etetring, tutland, hrewsbury, outhbridge, pencer, turbridge, utton, 'empleton, 'pton, 'xbridge, varren, Vest Boylston, Vest Brookfield, Vest Brookfie	58 258 258 103 7 506 9 7 7 28 1,006 21 1,413 1,414 1,413 1,413 1,413 1,413 1,413 1,413 1,413 1,413 1,414 1,413	4 24 55 3 55 12 7 1 15 4 4 4 4 4 4 4 4 4 4 4 4 4 4 4 4 4	3 52 4 2 - 6 1 - 2 3 3 98 1 4 15 5 25 1 1 1 6 6 1 1 5 5 4 8 8 5 - 4 4 8 8 12 - 8 - 1 1 - 2 12 1 1 4 3 3 3 8 8 1 3 1 5 1 6 6 1 2 5 7 2 5 8	2 15 1 1 -7 -2 -18 -18 -18 -18 -19 -19 -19 -19 -19 -19 -19 -19 -19 -19	150 636 138 170 125 226 85 67 168 135 862 44 220 159 2,202 907 2900 171 73 191 391 87 7,177 225 1,240 113 85 5 271 113 85 6 735 1,240 213 201 44 213 201 44 213 201 44 213 201 44 213 201 44 214 215 217 217 218 218 219 219 219 219 219 219 219 219 219 219

### Aggregate of Votes.

			For Audi	rok.		
COUNTIES.	Alexis Boyer, Jr., of Southbridge, Democratic.	Charles A. Chace of Swansea, Pro- hibition.	Sylvester J. Me- Bride of Water- town, Socialist.	Jeremiah P. Me- Nally of Salem, Socialist Labor.	Henry E. Turner of Malden, Re- publican.	All others.
Barnstable,	497	83	56	12	3,106	
Berkshire,	4,918	265	484	241	6,866	
Bristol,	9,836	835	662	492	14,916	:
Dukes County,	. 67	16	7	14	518	
Essex,	15,210	889	2,302	789	26,676	
Franklin,	1,068	119	265	56	3,133	
Hampden,	8,610	282	1,056	329	10,654	
Hampshire,	2,533	154	220	81	4,420	
MIDDLESEX,	27,104	1,091	1,724	619	45,131	
Nantucket,	. 98	15	11	3	334	
Norfoik,	6,844	303	707	220	14,032	
Plymouth,	. 4,458	306	1,271	160	9,385	
Suffolk,	41,037	570	1,712	700	33,928	
Worcester,	. 16,501	735	1,092	513	24,588	
Totals,	. 138,781	5,663	11,572	4,229	197,687	_

### County of Barnstable.

		For	ATTORNEY	GENERAL.		
CITIES AND TOWNS.	Henry M. Dean of Hyde Park, Prohibition.	John A. Fredrik- son of Quiney, Socialist Labor.	Dana Malone of Greenfield, Re- publican.	Harvey N. Shep- ard of Boston, Democratic.	John Weaver Sher- man of Boston, Socialist.	All others.
Barnstable, Bourne, Brewster, Chatham, Dennis, Eastham, Falmouth, Harwich, Maslipee, Orleans, Provincetown, Sandwich, Truro, Wellfleet,	18 21 5 15 9 2 2 22 15 - 4 10 14 2	7 3 2 4 1 2 5 5 7 7 - 11 2 1	604 241 89 173 252 55 399 218 51 127 247 134 87	125 34 8 24 28 3 62 40 3 19 58 63 6 61 12	16 9 1 4 7 1 3 12 1 1 2 5 19 3 19	
Yarmouth,	145	49	3,015	32 517	87	

#### County of Berkshire.

	1					
Adams,	. 47	63	570	382	110	_
Alford,	. 1	1	15	25	1	-
Becket,	. 3	1	84	36	3	-
Cheshire,	. 14	1	103	84	1	-
Clarksburg,	. 1	3	80	20	4	-
Dalton,	. 21	15	240	133	39	-
Egremont,	. 1	_	65	42	_	_
Florida,	_	1	24	4	1	_
Great Barrington,	. 26	9	443	372	27	-
Hancock,	. 4	_	37	9		_
Hinsdale,	. 10	_	73	60	1	
Lanesborough,	. 2	-	68	38	1	_
Lee,	. 27	11	337	330	5	-
Lenox,	. 7	12	187	176	11	_
Monterey,	.   -	_	49	15	-	-
Mount Washington,	.   -	_	13	2	-	_
New Ashford,	. 1		12	2	_	-
New Marlborough,	. 11	_	67	47	1	-
NORTH ADAMS,	. 88	61	1.457	905	97	
Otis,	. 2	_	46	14	1	-
Peru,	. 2	4	11	14	3	-
Pittsfield,	. 80	76	2,094	1,540	162	-
Richmond,		_	40	16	_	-
Sandisfield,	. 3	1	50	27	1	-
Savoy,			42	16	_	-
Sheffield,	. 6	3	142	93	6	-
Stockbridge,	. 10	7	174	100	14	-
Tyringham,		-	41	22		-
Washington,		1	25	8	1	_
West Stockbridge,	. 6	_	81	81	1	-
Williamstown,	. 14	3	246	118	6	-
Windsor,	. 1	-	33	8	1	-
Totals,	. 388	273	6,949	4,739	498	-

# County of Bristol.

	Count	y of Bristo	1.			
		For	ATTORNEY-	General.		
CITIES AND TOWNS.	Henry M. Dean of Hyde Park, Prohibition.	John A. Fredrik- son of Quiney, Socialist Labor.	Dana Malone of Greenfield, Re- publican.	Harvey N. Shepard of Boston, Democratic.	John Weaver Sherman of Boston, Socialist.	, All others.
Acushuet, Attleborough, Berkley, Dartmouth, Dighton, Easton, Fairhaven, FALL RIVER, Freetown, Mansfield, North Attleborough, North Attleborough, North Attleborough, Sekonk, Somerset, Swansea, TAUNTON, Westport, Totals,	10 103 2 19 9 13 222 364 3 3 3 3 3 3 5 3 1 1 1 10 19 9 13 22 3 14 4 3 3 3 3 3 3 5 1 1 1 1 1 1 1 1 1 1 1 1 1	16 2 1 -6 10 188 -5 221 14 -2 1 -3 2 96 3	67 940 61 127 78 316 307 5,061 93 306 3,620 426 107 83 126 45 148 138 2,565 169 14,783	6 305 5 26 12 226 89 4,237 7 118 2,696 280 20 10 5 14 65 24 1,395 30	1 76 1 - 20 6 233 4 9 269 31 2 2 9 2 1 4 9 2 7 7 7 7	1
	County of	Dukes Co	unty.			
Chilmark, Edgartown, Gay Head, Gosnoft, Oak Bluffs, Tisbury, West Tisbury, Totals,	6 3 1 1 - 13 6 5 5 34	- - - - 4 11 1	41 137 11 16 112 130 63	9 18 2 - - 18 18 7 - 72	3 3 -	-
	Count	y of Essex				
		Ī				
Amesbury, Andover, Andover, Beverly, Boxford, Danvers, Essex, Georgetown, GLOUGESTER, Groveland, Hamilton, HAVERHILL, Ipswich, LAWRENCE, LYNN, Lynnfield, Manchester, Marblehead, Merrimac, Wethuen, Middleton, Nabant, Newbury, Newburyport,	16 31 95 4 21 10 7 7 7 3 9 10 153 20 136 322 3 19 50 12 44 1 5 2 3	14 9 9 31	698 693 1,495 726 160 207 1,824 163 2,361 2,361 2,795 5,287 110 259 793 180 676 69 127 118 996	361 305 434 12 301 70 88 750 86 40 1,244 141 3,839 3,326 103 498 62 21 609	66 16 97 4 70 7 7 8 116 22 8 594 594 570 4 55 18 43 2 2 2 13 8 7	

County of Essex — Concluded.

		FOR ATTORNEY-GENERAL.							
CITIES AND TOWNS	5.	Henry M. Dean of Hyde Park, Prohibition.	John A. Fredrik- son of Quincy, Socialist Labor.	Dana Malone of Greenfield, Re- publican.	Harvey N. Shepard of Boston, Democratic.	John Weaver Sherman of Boston, Socialist.	All others.		
North Andover, eabody, tockport, kowley, saleshury, salisbury, saugus, swampscott, 'opsfield, Venham, Vest Newbury,  Totals,		11 41 26 2 98 9 34 21 2 5 14	11 25 28 3 93 1 24 7 1 2 4	374 950 325 151 2,403 116 593 492 105 105 143 26,086	175 881 114 59 1,527 48 158 121 19 22 53	11 58 51 4 188 10 65 26 3 - 17			
		County	of Frank	lin.					
Ashfield, Sernardston, Suckland, Charlemont, Colrain, Conway, Deerfield, Crving, Sill, Greenfield, Greenfield, Heath, Leeverett, Leeverett, Leyden, Hontone,		2 1 3 4 4 6 6 6 6 4 2 2 2 6 3 3 - 2 1 1 1 1 4 4 4 2 2 6 6 6 6 6 6 7 1 1 1 1 1 1 1 1 1 1 1 1 1	1 1 2 2 - 3 3 3 3 3 - 24 - - - - - - - - - - - - - - - - -	80 71 84 105 113 90 132 83 72 919 35 38 44 35 21 107 589 37 152 19 73 23 30 40	9 15 37 10 12 30 37 31 6 264 - 5 6 5 6 5 2 2267 4 38 137 6 29 - 11 9 16 11	-3 1 1 1 10 9 2 107 -1 			
		County	of Hampo	len.					
Agawam, Bhadford, Brinfield, Blester, Incoper, Incoper, Incoper, Itanyille, I		14 1 3 2 47 7 1 - 1 121 4 4	$\begin{array}{c} \frac{4}{2} \\ -\frac{41}{4} \\ -\frac{1}{4} \\ -\frac{1}{7} \\ -\frac{1}{2} \end{array}$	225 38 68 72 970 110 48 38 19 1,979 96	149 12 18 29 862 29 32 24 1 2,518 672	8 1 2 7 106 5 2 - - 281 2 3			

County of Hampden - Concluded.

				Cou	inty of Ha	mpden — (	Concluded.			
For Attorney-General.										
CITIES AN	TIES AND TOWNS.  n, omery, or of the control of the		Henry M. Dean of Hyde Park, Prohibition.	John A. Fredrikson of Quincy, Socialist Labor.	Dana Malone of Greenfield, Republican.	Harvey N. Shepard of Boston, Democratic.	John Weaver Sherman of Boston, Socialist.	All others.		
Monson, Montgomery, Palmer, Russell, Southwick, Springfield, Tolland, Wales, West Springfield, Westfield, Wilbraham, Totals,					18 1 24 5 6 174 - 3 14 30 5	7 7 7 1 85 - 15 26 - 342	356 10 476 43 104 4.546 14 40 408 1,070 80	178 5 306 40 2,700 4 19 278 798 40 8,176	22 1 12 1 1 470 - 3 44 74 1	-
					County	of Hamps	hire.			
Amherst, Belchertown, Chesterfield, Cunmington, Easthampton, Enfield, Goshen, Granby, Greenwich, Hadley, Hatfield, Huntington, Middlefield, Northampton, Pelnam, Plainfield, Prescott, South Hadley, South hampton, Ware, Westhampton, Williamsburg, Worthington,					11 3 2 2 26 2 2 2 2 2 3 7 7 - 57 5 1 1 8 11 21 8 17 2 2 2 2 2 2 2 2 2 3 3 7 7 7 7 8 1 1 1 2 2 2 2 2 2 2 2 2 2 2 2 2	2 1 20 1 	473 146 666 74 551 116 34 84 54 145 91 126 20 1,331 56 51 443 71 422 39 180 59	125 41 13 12 300 11 3 21 7 38 103 67 4 4 883 3 3 4 128 144 15 6 119 4	3 	
Acton, Arlington, Ashloy, Ashland, Aver, Bedford, Belmont, Billeriea, Boxboroush, Burlington, Camisle, Chelmsford, Concord, Dracut,					County  4 27 2 10 7 3 12 11 1 3 155 2 9 15 8	of Middle  2 6 1 8 4 - 3 3 - 89 1 7 4 7	211 812 86 193 215 111 400 263 38 47 4.798 47 330 516 219	60 335 13 86 131 25 120 119 10 14 5,078 166 210	2 14 2 5 8 8 -25 24 -25 1 16 7 9	- - - - - - - - - - - - - - - - - - -

County of Middlesex — Concluded.

	For Attorney-General.							
CITIES AND TOWNS.	Henry M. Dean of Hyde Park, Prohibition.	John A. Fredrik- son of Quiney, Socialist Labor.	Dana Malone of Greenfield, Re- publican.	Harvey N. Shepard of Boston, Democratic.	John Weaver Sherman of Boston. Socialist.	All others.		
Dunstable, Everett, Framingham, Groton, Holliston, Holpkinton, Hopkinton, Lexington, Littelon, Littelon, Lowell, Malden, Marlborough, Marlborough, Marlborough, Marlborough, Melrose, Natick, Neuton, North Reading, Pepperell, Reading, Sherborn, Shirley, Somerville, Stome, Stow, Sudbury, Townsend, Tyngsborough, Wakfield, Waltham, Watertown, Wayland, Westford, Woburn, Totals,	1 1111 377 5 20 12 227 8 4 3 174 171 60 23 71 64 45 78 13 32 33 4 200 38 8 12 16 67 54 8 12 17 17 18 18 18 18 18 18 18 18 18 18 18 18 18	46 28 8 8 8 12 - - - 97 121 50 12 21 13 23 42 2 1 61 11 - - - - - - - - - - - - -	34 2,025 1,099 1,76 266 238 502 474 90 93 4,736 2,779 1,273 356 1,653 3,129 162 687 114 109 5,757 542 79 131 164 171 70 1,024 2,376 81 2,376 81 1,024 2,376 3,376 4,736 3,447 1,653	15 867 745 50 152 227 386 141 47 34 5,335 1,310 1,052 251 676 107 138 33 34 2,268 295 31 35 40 40 1,247 600 1,247 67 67 67 67 67 67 67 67 67 67 67 67 67		22		
	County	of Nantucl	set.	_				
Nantucket,	21	10	331	100	10	_		
	Count	y of Norfol	k.					
Avon, Bellingham, Braintree, Brookline, Canton, Cohnsset, Dedham, Dover, Foxborough, Franklin, Holbrook, Hyde Park,	4 10 17 42 11 4 36 2 14 21 8 165	3 - 21 8 5 - 11 1 6 6 9 23	130 80 686 2,153 320 248 702 68 246 379 228 1,097	128 46 271 787 296 106 380 18 106 192 97 626	19 4 77 23 10 3 46 2 5 10 60 75	1		

County of Norfolk - Concluded.

					- 00	ounty of N	OLIOIK — ( )	onchuded.					
						FOR ATTORNEY-GENERAL.							
CITIES AND TOWNS.					Henry M. Dean of Hyde Park, Prohibition.	John A. Fredrikson of Quincy, Socialist Labor.	Dana Malone of Greenfield, Re- publican.	Harvey N. Shepard of Boston, Democratic.	John Weaver Sher- man of Boston, Socialist.	All others.			
Medfield, Medway, Millis, Millis, Millis, Needham, Nortolk, Norwood, Plainville, Quincy, Randolph, Sharon, Stoughton, Wellesley, Westwood, Weymouth, Wrentham, Totals,						6 17 2 18 18 5 5 20 9 80 12 9 13 23 11 3 41 7	3 5 2 8 4 4 2 21 1 2 78 5 1 11 12 11 6 6 - 17 4	166 180 110 629 340 54 497 177 2,268 227 226 499 282 378 70 1,099 156	52 116 36 236 106 26 340 23 1,292 289 73 362 177 124 16 720 20	2 6 3 8 29 - 31 6 118 31 5 43 30 9 8 84 4			
							)	,	.,				
						County	of Plymou	ıtn.			1		
bington, bington, bington, bridgewater Brockton, Carver, Duxbury, Last Bridge falifax, fanover, Ianson, Hingham, Iull, Lingston, akeville, farion, Iarshfield, lattapoiset liddleboror well, embroke, lymouth, lympton, Cockland, cituate, Vareham, Vest Bridge Whitman, Totals,	t, ugh,					31 14 163 5 1 5 1 8 7 7 27 10 1 - 6 5 8 29 3 3 3 3 3 3 2 1 10 9 40	12 3 141 3 1 1 2 1 2 1 1 2 2 2 2 - 1 1 - 1 9 - - 1 1 8 1 1 2 1 1 1 1 1 1 1 1 1 1 1 1 1 1	421 389 3,485 39 102 176 41 132 70 481 156 197 38 126 131 116 521 121 67 729 43 53 479 160 169 144 525 9,111	239 139 2,138 13 26 67 2 26 26 20 193 51 49 15 33 17 12 209 42 14 392 13 7 314 393 41 339	75 7 913 2 146 -7 112 11 2 2 7 16 1 2 27 1 1 59 5 2 82 82 3 9 22 132			
							1	1	-1	-,			
						Count	y of Suffol	k.					
oston, HELSEA, levere, Vinthrop,		:				994 84 31 27	685 46 18 15	29,677 1,791 982 929	39,867 1,073 674 267	1,637 117 89 11			
Totals,					.	1,136	764	33,379	41,881	1,854			

# County of Worcester.

		For	ATTORNEY-	GENERAL.		
CITIES AND TOWNS.	Henry M. Dean of Hyde Park, Prohibition.	John A. Fredrikson of Quincy, Socialist Labor.	Dana Malone of Greenfield, Re- publican.	Harvey N. Shepard of Boston, Democratic.	John Weaver Sher- man of Boston, Socialist.	All ofbers
shburnham, thol, uburn, arre, erlin, lackstone, olton, oylston, rookfield, harlton, linton, ana, linton, ana, louelas, budley, rrehburg, ardner, rrafton, lardwick, larvard, toiden, lopedale, lubbardston, aneaster, eeminster, eominster, dorth Brookfield, forthbrough, forthbridge, bakham, kxford, axton, etersham, hillipston, rrineeton, toyalston, lutland, hrewsbury, outhbridge, buttand, hrewsbury, outhbridge, button, rinceton, toyalston, lutland, hrewsbury, outhbridge, button, loyalston, lutland, hrewsbury, outhbridge, button, loyalston, lutland, hrewsbury, outhbridge, button, loyalston, lutland, loyalston, loyals	11 23 9 6 5 20 7 2 6 6 6 27 5 5 8 89 64 19 2 2 10 11 11 3 3 7 4 1 6 5 5 3 0 1 1 1 1 1 2 1 2 1 3 1 3 1 1 1 2 1 1 2 1 1 1 1	16 4 1 - 4 - 4 1 - 4 - 4 1 15 7 688 222 42 6 6 1	148 676 133 168 125 252 83 168 125 166 139 872 44 214 181 2,206 930 172 185 391 1,269 113 1,269 113 230 201 570 41 225 40 83 32 62 62 63 184 83 184 89 69 63 184 89 132 293 214 282 242 244 89 87 887 887 887 887 887 887 887 887 8	57 256 100 36 8 8 483 8 6 6 86 990 21 101 164 1,361 464 1,361 464 1,361 33 36 212 25 39 9 9 39 863 212 135 539 105 107 107 108 109 109 109 109 109 109 109 109	8 50 5 3 - 7 1 - 2 2 104 1 7 15 271 266 10 5 - 3 6 6 1 1 1 3 8 8 8 2 3 3 4 4 4 1 5 - 2 7 7 7 7 7 7 8 - 1 3 18 15 5 - 1 4 5 5 4 5 5 1 60 0 - 6 6 9 5 8 3 17 3 17 3 17 3 17 3 17 3 17 3 17 3	
Totals,	1,214	547	24,956	15,724	1,200	

Aggregate of Votes.

		For	R ATTORNEY	GENERAL.		
COUNTIES.	Henry M. Dean of Hyde Park, Prohibition.	John A. Fredrik- son of Quincy. Socialist Labor.	Dana Malone of Greenfield, Re- publican.	Harvey N. Shepard of Boston,	John Weaver Sher- man of Boston, Socialist.	All others.
Barnstable,	. 145	49	3,015	517	87	-
Berkshire,	. 388	273	6,949	4,739	498	-
Bristol,	. 1,208	570	14,783	9,570	762	1
Dukes County,	. 34	16	510	72	6	-
Essex,	1,340	741	26,086	15,723	2,517	-
Franklin,	. 130	61	3,417	997	245	-
HAMPDEN,	. 485	342	10,943	8,176	1,046	-
Hampshire,	. 204	103	4,666	2,324	214	_
Middlesex,	. 1,753	822	44,264	27,827	1,771	2
Nantucket,	. 21	10	331	100	10	_
Norfolk,	. 628	274	13,695	7,061	751	1
PLYMOUTH,	. 466	258	9,111	4,564	1,433	
Suffolk,	. 1,136	764	33,379	41,881	1,854	-
Worcester,	. 1,214	547	24,956	15.724	1,200	1
TOTALS,	9,152	4,830	196,105	139,275	12,394	5

First District.	Charles O. Bright- man of New Bed- ford, Republi- can.	John McCarty of Abington, Social- ist.	Thomas F.O'Brien of Fall River, Democratic.	All others.	First District — Con.	Charles O. Bright- man of New Bed- ford, Republi- can.	John McCarty of Abington, Socialist.	Thomas F. O'Brien of Fall River, Democratic.	All others.
Abington, Aeushnet, Barnstable, Bourne, Brewster, Bridgewater, Brockton, Carver, Chatham, Chilmark, Cohasset, Dantmouth, Dennis, Duxbury, East Bridgewater, Eastham, Edgartown, Fall River, Falmouth, Freetown, Gay Head, Gosnold, Halifax, Hanvor, Hanson, Harwich, Hingham,	436 83 628 264 95 398 3,646 184 43 256 107 187 359 5,359 426 98 147 43 143 143 143 143 144 145 145 145 145 145 145 145 145 145	122 - 13 4 4 - 10 1,113 5 5 4 4 4 3 47 - 13 264 5 5 13 10 15	218 4 1100 35 8 131 131 131 131 233 8 97 21 20 59 3 13 4,610 57 97 1 1 1 1 1 1 1 1 1 1 1 1 1		Marion, Marshfield, Mashpee, Mattapoisett, Middleborough, Nantucket, New Bedford, Oak Bluffs, Orleans, Pembroke, Plympiton, Provincetown, Rochester, Rockland, Sandwich, Scituate, Somerset, Swansca, Tisbury, Truro, Wareham, Wellfleet, West Brideewater, West Tisbury, West Jibury, Whitman,	138 135 51 125 579 360 4,711 132 126 131 68 776 48 482 273 63 482 144 163 152 137 90 184 1601 165 68 196	5 1 1 2 2 20 16 310 2 2 - - - - - - - - - - - - -	27 11 12 22 15 185 99 2,255 18 15 13 348 10 58 3 342 22 18 62 22 18 63 93 93 93	1
Hull,	163 200 43	6 5 3	46 46 10	=	Yarmouth, Totals,	243	2,453	12,094	8

Second District.	J. Stearns Cushing of Norwood, Re- publican.	Charles W. Guy of Quiney, Demo- cratic.	Frederic II. Lord of Quincy, So- cialist.	All others.	Second District — Con.	J. Stearns Cushing of Norwood, Re- publican.	Charles W. Guy of Quincy, Demo- cratic.	Frederic II. Lord of Quincy, So- cialist.	All others.
Attleborough, Avon,	1,015 130	301 127	92 22	-	Needham, Norfolk,	357 63	97 21	33 2	-
Bellingham, Berkley	85 64	47 5	3		North Attleborough, Norton.	$\frac{462}{106}$	267 20	36 1	-
Boston, —	01	,	1		Norwood,	504	426	27	-
Wards 20, 21, 23, 24,	11,553	8,649	443	-	Plainville,	184	23	8	-
Braintree,	700	278	85	-	QUINCY,	2,096	1,589	177	-
Brookline,	2,202	728	26	-	Randolph,	223	288	34	-
Canton,	346	293	5	-	Raynham,	88 137	8	2	_
Dedham, Dighton,	740 87	388 12	52		Rehoboth,	50	13	1	
	71	20	_		Sharon.	235	76	5	_
Dover, Easton,	323	231	22	_	Stoughton,	511	353	51	_
Foxborough.	266	98	7	_	TAUNTON,	2,722	1,407	119	-
Franklin,	387	185	13	-	Walpole,	315	168	38	-
Holbrook,	240	94	63	-	Wellesley,	382	112	16	-
Hyde Park,	1,196	629	87	-	Westwood,	75	17	8	-
Mansfield,	340	111	13	-	Weymouth,	1,118	718	106	-
Medfield,	169	53	3		Wrentham,	162	21	5	-
Medway,	188	119	13	-	m . i	20,000	10.901	1 020	
Millis,	111	40	4	-	Totals,	30,628	18,284	1,639	-
Milton,	625	241	14	-					

Third District.	Andrew P. Hickey of Boston, So- cialist.	Ward W. Jones of Boston, Repub- lieun.	William F. Murray of Boston, Denn- ocratic.	All others.
Boston, — Wards 2, 3, 4, 5, 6, 7, 8, 9, 12, 13, 14, 15, 16, 17, 18, 19, 22, Cambridge,—	1,415	9,879	28,630	2
Wards 1, 2, 3, 4,	94	628	2,249	
Totals,	1,509	10,507	30,879	2

Charles D. Butterworth O. Somervorth, Somervorth, Somervorth, Somervorth, Socialist.		Celdon B. Foster of Everett, Dem- ocratic.	Walter S. Glidden of Somerville, Republican.	All others.	Fourth District — Con.	Charles E. Butterworth of Somerville, Socialist.	Celdon B. Foster of Everett, Dem- ocratic.	Walter S. Glidden of Somerville, Republican.	All others.
Boston, — Wards 1, 10, 11, 25, .	334	4,378	7,380	1	Malden,	207 38	1,350 411	$\frac{2,855}{1,479}$	1
Cambridge, -	501	2,010	1,000	1	Revere,	112	639	1.606	_
Wards 5, 6, 7, 8, 9, 10, 11,	190	2,943	4,145	-	Somerville, Winthrop,	366 23	2,295 260	5,711 735	1
Chelsea,	146	1,018	1,889	-	• •				
Everett,	138	1,025	1,907	_	Totals,	1,554	14,319	27,107	3

Fifth District.	William H. Gove of Salem, Re- publican.	Henry Hobbs of Wenham, Dem- ocratic.	Jason Spofford of Amesbury, So- cialist.	All others.	Fifth District — Con.	William H. Gove of Salem, Re- publican.	Henry Hobbs of Wenham, Democratic.	Jason Spofford of Amesbury, So- cialist.	All others.
Amesbury, Andover, Beverly, Boxford, Danvers, Essex, Georgetown. GLOUCESTER, Groveland, Hamilton. HAVERHILL, Ipswich, LAWRENCE, LYNN,— Wards 1, 2, 3, 4, 5, 7, Manchester, Marblehead, Merrimac,	697 693 1,590 69 747 156 213 1,876 164 163 2,341 358 2,867 4,631 257 836 182	333 305 497 16 319 83 86 720 90 152 1,279 154 3,865 2,282 118 508	121 18 100 7 72 9 22 149 23 3 721 11 298 466 7 67	1 1 2	Methuen, Middleton, Nahant, Newbury, Newbury, NewBurryport, North Andover, Peabody, Rockport, Rowley, SaleM, Salisbury, Swampscott, Topsfield, Wenham, West Newbury, Totals,	729 67 130 117 1,020 385 1,017 338 149 2,836 132 519 104 101 144 25,628	144 18 67 18 547 169 881 118 61 1,536 45 106 22 22 32 32	58 3 1 15 144 15 63 66 2 212 212 13 30 2 2 27 2,774	1 - 2

Sixth District.	Henry G. Burke of Lowell, So- cialist.	Charles H. Callahan of Lowell, Democratic.	Herbert E. Fletcher of Westford, Republican.	All others.	Sixth District — Con.	Henry G. Burke of Lowell, So- cialist.	Charles II. Callahan of Lowell, Democratic.	Herbert E. Fletch- er of Westford, Republican.	All others.
Acton, Arlington, Arlington, Ashby, Ashland, Ayer, Bedford, Belmont, Billerica, Boxborough, Burlington, Carlisle, Chelmsford, Draeut, Dunstable, Framingham, Groton, Holliston, Holliston, Holliston, Lexington, Littleton, Littleton, Lynn, Lynn, Ward 6, Lynnfield, Marlborough,	3 15 2 8 12 10 10 26 1 1 3 21 114 114 115 117 118 118 119 2 326 148 7 118	56 306 306 11 85 130 266 130 8 14 133 161 207 154 14 701 52 150 236 396 128 41 17 5,459 1,051 14 1.058	220 839 81 1203 223 1111 398 271 38 51 56 348 525 525 229 37 1,079 285 526 4,795 865 102 1,336	11	Maynard, Medford, Natick, Natick, Newton, North Reading, Pepperell, Reading, Saugus, Sherborn, Shirley, Stoneham, Stow, Sudbury, Tewksbury, Townsend, Tyngsborough, Wakefield, Waltham, Watertown, Wayland, Westford, Westford, Westford, Wilmington, Winchester, Woburn,	16 93 66 95 3 11 12 75 2 2 10 1 2 10 1 2 7 4 1 1 4 1 1 3 3 9	262 586 890 1,314 96 133 128 24 34 24 292 28 3 3 14 568 1,232 840 138 77 32 26 219 1,082	357 1,697 872 3,156 122 180 695 625 5119 108 83 132 164 176 75 1,059 2,368 911 237 206 217 141 673 965	

Seventh District.	J. Lovell Johnson of Fitchburg, Republican.	Harlan C. Whit- comb of Fitch- burg, Socialist.	Abel S. Wolfe of Auburn, Demo- cratic.	All others.	Seventh District — Con.	J. Lovell Johnson of Fitchburg, Republican.	Harlan C. Whit- comb of Fitch- burg, Socialist.	Abel S. Wolfe of Auburn, Demo- cratic.	All others.
Ashburnham, Athol, Auburn, Barre, Berlin, Bellin, Blackstone, Bolton, Boylston, Brimfield, Brookfield, Charlton, Clinton, Dana, Donglas, Dudley, Firchnerg, Gardner, Grafton, Hardwick, Hardwick, Harvard,	158 658 124 169 124 255 93 70 67 175 139 892 45 220 277 2,587 985 309 36 176	3 74 33 3 1 5 5 1 - 3 5 2 2 119 - 3 5 2 46 6 14 1 7 -	53 250 134 37 8 492 5 25 25 102 173 1,136 447 154 25 96 25		Holland, Hopedale, Hubbardston, Laneaster, Leicester, Leominster, Ludlow, Lunenburg, Mendon, Milford, Millbury, Monson, New Braintree, North Brookfield, Northbridge, Oakham, Oxford, Palmer, Paxton, Petersham,	19 398 86 181 220 1,275 140 121 86 753 318 369 44 220 43 238 487 42 80	9 3 3 5 113 4 4 5 5 5 8 12 21 4 8 8 10 11 19 27	1 32 17, 25, 217, 503 70, 7, 35, 85,1 121, 48, 232, 8117, 295, 7, 15,	

Seventh District — Con.	J. Lovell Johnson of Fitchburg, Republican.	J. Lovell J of Fitt Republic Republic Comb of burg, Sooth		All others.	Seventh District — Con.	ovell Jol Fitch publicar an C. In nb of F		Abel S. Wolfe of Auburn, Demo- crutic.	All others.
Princeton, Royalston, Rutland, Shrewsbury, Southborough, Southbridge, Spencer, Sterling, Sturbridge, Stutton, Templeton, Upton, Uxbridge,	66 69 66 187 201 644 499 141 154 139 302 222 282	- 1 - 3 2 27 23 23 1 1 4 8 8 5 3	3 10 21 29 68 766 402 25 71 86 105 81		Wales, Warren, Webster, West Boylston, West Brookfield, Westborough, Westborough, Westminster, Wilbraham, Winchendon, WORCESTER, Totals,	45 250 667 92 98 416 170 85 399 8,528	4 41 78 - 8 16 5 1 16 344	18 120 479 21 53 167 19 43 158 5,951 16,240	-

	Eigh	ith	Dist	rict.		Frank C. Bryant of Montague, So- cialist.	Joseph B. Ely of Westfield, Dem- ocratic.	Thomas A. Frissell of Hinsdale, Pro- hibition.	August H. Goet- ting of Spring- field, Republi- can.	All others.
Adams, Agawam, Agawam, Alford, Alford, Anhlerst, Ashfield, Beeket, Belchertown, Blandford, Buckland, Charlemont, Chester, Charterfield, Chtcorpe, Clarksburg, Colrain, Conway, Cummington Dalton, Deerfield, East Longme East hampton Egremont, Erving, Florida, Gill, Granby, Granby, Granby, Granby, Great Barring Greenfield, Greenwich, Hadley, Hancock,	adow,					147 9 16 -23 4 22 23 4 22 23 139 7 1 1 13 4 36 2 1 18 2 2 18 18 18 18 18 18 18 18 18 18	401 158 26 140 7 37 42 15 12 44 9 89 13 13 921 17 139 42 32 32 32 32 32 33 9 10 8 8 8 9 8 8 8 8 8 8 8 8 8 8 8 8 8	42 11 10 2 3 3 1 1 4 7 7 2 2 35 4 4 7 7 5 3 3 3 4 4 7 5 4 1 2 2 4 4 1 2 2 4 4 1 2 2 4 4 4 4 4 4	555 227 15 454 76 80 129 66 38 69 102 97 97 97 925 75 71 111 64 66 226 127 115 525 69 127 115 69 226 127 115 69 20 20 20 20 20 20 20 20 20 20	

					U	OUNCILLOR	£.			
Eighth	Distric	ct (	Con.			Frank C. Bryant of Montague, So- cialist.	Joseph B. Ely of Westfield, Dem- ocratic.	Thomas A. Frissell of Hinsdale, Pro- hibition.	August H. Goctting of Spring- field, Republican.	All others.
Hawley, Heath, Hawley, Heath, Hinsdale, HOLYOKE, HUNLINGER, HUNLINGTON, Lanesborough, Lee, Lee, Leyden, Leyden, Longmeadow, Middlefield, Monroe, Montague, Monterey, Montgomery, Mount Washington New Ashford, New Marlborough, New Salem, NORTH ADAMS, NORTHADAMS, NORTHAMPTON, NORTHAMPTON, NORTHAMPTON, Rothhampton, Peru, PITTSFIELD, Plainfield, Prescott, Richmond, Rowe, Russell, Sandisfield, Savoy, Sheffield, Shelburne, Shutesbury, South Hadley, South Hadley, South Hadley, South Hadley, South Hadley, South Hadley, South Hadley, Warwick, Washington, Ware, Warwick, Washington, Ware, Warwick, Washington, Wendell, West Springfield, West Springfield, West Stockbridge, Warwick, Washington, Warwick, Washington, Warwick, Washington, Wendell, West Springfield, West Springfield, West Springfield, West Springfield, West Springfield, Westhampton, Williamstown, Windsor, Worthington,						1 352 6 6 2 12 29	- 8 50 2,642 74 40 336 177 9 6 29 4 2 256 15 7 2 3 45 4 962 929 29 133 17 4 13 1,594 4 14 6 35 29 15 100 34 - 146 21 146 21 146 21 18 303 78 1,093 6 18 303 78 1,093 6 13 135 124 8 3	3 1 24 89 7 7 3 6 14 2 1 1 3 1 1 1 5 6 68 675 7 7 2 2 2 1 1 3 5 130 2 2 4 4 2 1 6 6 7 7 18 10 12 7 8 8 4 127 8 8 4 127 8 18 10 1 1 1 1 1 1 1 1 1 1 1 1 1 1 1 1	35 34 41,893 120 64 32 94 170 41 19 33 47 10 13 13 13 13 10 42 1,397 1,204 112 564 46 36 12 2,024 48 40 20 434 44 44 45 46 46 47 47 49 40 40 40 40 40 40 40 40 40 40	
Totals, .				٠	•	2,515	16,589	1,121	23,531	1

Berkshire	Dis	trict.		John H. Smith of Dalton, Prolii- bition.	William Turtle of Pittsfield, Dem- ocratic - Repub- lican.	All others.	Berkshire trict — 6			John II. Smith of Dalton, Prohi- bition.	William Turtle of Pittsfield, Dem- ocratic - Repub- lican.	All others.
Adams, .				173 33	908 165	-	NORTH ADAMS,			272	2,160	1
Cheshire, . Clarksburg, .				14	165 86	_	Peru, . Pittsfield, .		•	11 597	$\frac{16}{2,911}$	~
				161	258					2	51	
Dalton, . Florida, .				2	26	_	Williamstown,	•		40	313	2
Haucock,	•		•	6	41	_	Windsor,	•		10	25	_
linsdale, .				31	107		Willeson, .	•	•		20	
anesborough.		•		17	85	~	Totals, .			1,371	7,164	3
New Ashford,	Ċ	:		2	12	-		•		-,	.,-/-	

Berkshire, Har Hampden			Allen T. Treadway of Stock-bridge, Democratic-Republican.	All others.	Berkshire, Hampshire and Hampden District — Con.  Ray of Stock— Graffe - Republi- Graffe - Republi- Graffe - Republi- Graffe - Republi- Graffe - Republi- Graffe - Republi- Graffe - Republi-	All others.
Agawam,			337	_	Mount Washington, 14	_
Alford,	 ·		35	-	New Marlborough,	_
Becket,			88	-	NORTHAMPTON, 1,939	_
Blandford,		.	49	-	Otis,	_
Chester,		. !	86	-	Plainfield,	-
Chesterfield,			65	1	Richmond,	
Cummington, .		. 1	77	1	Russell,	_
East Longmeadow,		.	127	-	Sandisfield, 68	_
Easthampton, .		.	778		Sheffield,	_
Egremont,		.	97	-	Southampton, 92	_
Goshen,		.	32	-	Southwick,	_
Granville,			71	-	Stockbridge,	-
Great Barrington, .			779	-	Tolland,	_
Hatfield,			156	-	Tyringham, 65	
Huntington,		.	167	-	radingoon,	_
Lee,		.	635	1	West Stockbridge, 145	
Lenox,		.	336	-	Westhampton,	_
Longmeadow, .		.	107	-	Williamsburg,	_
Middlefield,		-	20	-	Worthington, 57	_
Monterey,		.	64	-		
31		.	15	-	Totals,	3

First Bristol District.	William J. Kenney of Attleborough, Democratic.	John L. Rankin of Taunton, Republican.	George Frederick W. Wright of At- tleborough, So- cialist.	All others.	First Bristol District — Con.	William J. Kenney of Attleborough, Democratic.	John L. Rankin of Taunton, Re-	George Frederick W. Wright of At- tleborough, So- ciulist.	All others.
Attleborough, Berkley, Dighton, Easton, Mansfield, N. Attleborough, Norton,	389 5 11 237 118 300 19	936 63 92 329 330 447 110	128 1 - 17 22 48 1	-	Raynham, Rehoboth, Seekonk,	9 13 17 1,359 2,477	82 137 46 3,302 5,874	2 2 1 110 332	3

Second Bristol D	istrict.	William Moran of Fall River, Dem- ocratic.	Joseph Turner of Fall River, Republican.	All others.	Second Bristol trict — Cor		William Moran of Fall River, Dem- ocratic.	Joseph Turner of Fall River, Republican.	All others.
Fall River, . Somerset,	: :	5,164 71	5,816 164				31 5,266	6,133	-
Third Bristol	Distric		Samuel Ross of New Bedford, Democratic-Re- publican.	All others.	Third Bristol Dis	trict —	Con.	Samuel Ross of N ew Bedford, Democratic-Re- publican.	All others.
Acushnet,	: :	:	61 131 370 89	1 1 - -	New Bedford,	:	: :	6,059 178 6,888	35 - 37
Cape District.	Clarkson P. Bearse of Harwich, Democratic.	Thomas Pattison of Barnstable, Republican.	John E. White of Tisbury, Repub- lican Citizens Nom. Paper.	All others.	Cape District — Con.	Clarkson P. Bearse of Harwich, Democratic.	Thomas Pattison of Barnstable, Republican.	John E. White of Tisbury, Repub- lican Citizens Nom. Paper.	All others.
Barnstable, Bourne, Brewster, Chathann, Chilmark, Dennis, Easthum, Edgartown, Falmouth, Gay Head, Gosnold, Harwich, Mashpee,	18 13 2 11 2 5 2 2 12 12 15 15 1	566 119 67 101 11 205 24 55 247 2 6 120 45	356 221 56 145 54 166 59 154 318 14 10 199		Nantucket, Oak Bluffs, Orleans, Provincetown, Sandwich, Tisbury, Truro, Wellfleet, West Tisbury, Yarmouth,	43 5 3 18 20 3 4 3 3 4 190	174 17 77 231 93 34 46 54 6 190	381 154 85 236 135 167 45 92 84 128 3,269	1
First Essex District.	William R. Henry of Lynn, Social- ist.	James H. Moulton of Swampscott, Democratic.	George H. Newhall of Lynn, Republican.	All others.	First Essex District — Con.	William R. Henry of Lynn, Social- ist.	James H. Moulton of Swampscott, Democratic.	George H. New- hall of Lynn, Republican.	All others.
Lynn, — Wards 1, 2, 3, 4, 5, 7, Nahant,	464	1,949 58	5,312 136	-	Swampscott, Totals,	28 494	2,185	484 5,932	-

Andover,

LAWRENCE, Methuen,  $\begin{array}{r} 728 \\ 3,372 \\ 822 \end{array}$ 

 $\frac{354}{3,936}$ 

North Andover, .

Totals, .

397

5,319

200

4,687

NUMBER OF VOTES RECEIVED BY EACH CANDIDATE FOR A STATE OFFICE AT THE ANNUAL STATE ELECTION, Nov. 2, 1909 — Continued.

тне А	NNUAL	STAT			n, Nov. 2, 1909 - TORS.	Con	tinned	•	
Second Essex Di	strict.	Clifford B. Bray of Beverly, Republican.	Franklin M. Coakley of Salem, Democratic.	All others.	Second Essex: trict — Con		Clifford B. Bray of Beverly, Republican.	Franklin M. Coak- ley of Salem, Democratic.	All others.
Beverly, Danvers, Marblehead,	: :	1,737 774 878	448 330 521	-	SALEM, Totals,		2,577 5,966	1,749 3,048	2
			1						
Third Essex Dis	strict.	Frank C. Richardson of Essex, Democratic.	James E. Tolman of Gloucester, Republican.	All others.	Third Essex I trict Con		Frank C. Richardson of Essex, Democratic.	James E. Tolman of Gloucester, Republican.	All others.
Essex,		223 1,115 63 227 185 22	2,229 156 344 228 124	1 1	Rowley, Salisbury,		76 57 32 29 73	148 123 103 103 141	-
NEWBURYPORT, . Rockport,	: :	22 735 180	1,023 376	-	Totals,	•	3,017	5,167	2
Fourth Essex District.	Charles S. Grieves of Amesbury, Socialist.	Arthur L. Nason of Haverhill, Republican.	David F. Roche of Haverhill, Democratic.	All others.	Fourth Essex District — Con.	Charles S. Grieves o f Amesbury, Socialist.	Arthur L. Nason of Haverhill, Republican.	David F. Roche of Haverhill, Democratic.	All others.
Amesbury, Boxford, Georgetown, Groveland,	119 7 18 14	766 78 252 231	312 11 72 66	- - - 3	Merrimac, Middleton, Peabody,	23 4 62	212 70 985	53 14 897	-
HAVERHILL,	565	3,099	976	3	Totals,	812	5,693	2,401	3
								,	
Fifth Essex Dis	trict.	George Bunting of Methuen, Re- publican.	Dennis E. Halley of Lawrence, Democratic.	All others.	Fifth Essex D		George Bunting of Methuen, Republican.	Dennis E. Halley of Lawrence, Democratic.	All others.

	Franklin and Hampshire District.				George I. Varney of Montague, So- cialist.	All others.	Dennis E. Farley of Erving, Regist.  George I. Varney of Montague, Socialist.	All others.
Amherst, Ashfield, Belchertown Bernardston Buckland, Charlemont Colrain, Conway, Deerfield, Enving, Gill, Granby,				511 80 151 78 86 110 115 114 114 115 68 77 99 893	32 1 14 5 18 3 8 16 33 3 51 5 316	1	Leyden,         37         4           Monroe,         22         2-           Montague,         413         22-           Montague,         40         13           New Salem,         40         13           Northfield,         119         11           Orange,         581         18           Pellam,         40         1           Prescott,         49         2           Rowe,         36         3           Shelburne,         154         18           Shutesbury,         17         1           South Hadley,         489         74           Sunderland,         78         1           Ware,         536         244	-
Greenfield, Greenwich, Hadley, Hawley, Heath, Leverett,				54 152 39 41 45	5 - 1 1	-	Ware,       536       244         Warwick,       26       2         Wendell,       29       19         Whately,       44       3         Totals,       5,685       1,322	

Fi	rst l	Hamj	pden	ı Di:	stric	t.		Alva E. Fenton of Springfield, So- cialist.	John F. Malley of Springfield, Democratic.	Thomas S. Walsh of Springfield, Republican.	All others.
Springfield,								556	3,414	4,164	-
Totals, .								556	3,414	4,164	-

Second Hampden District.	John Hall, Jr., of West Springfield, Socialist.  Daniel D. Ma- honey of Hol-	yoke, Republican. Democratic. All others.	Second Hampden District — Con.	John Hall, Jr., of West Springfield, Socialist. Daniel D. Ma-	honey of Ilolyoke, Republican. Democratic.
CHICOPEE,	736 4,	428   - 242   1 510   -	Westfield,		1,612 11 7,792 12

				121	274 FY	TORS.				
First Middles District.	ex	James S. Cannon of Newton, Democratic.	Clarence L. Connors of Water-town, Socialist.	Henry C. Mulligan of Natick, Re- publican.	All others.	First Middlesex District — Con.	James S. Cannon of Newton, Democratic.	Clarence L. Connors of Water-town, Socialist.	Henry C. Mulligan of Natick, Re- publican.	All others.
Ashland, . Framingham, Holliston, . Hopkinton, .		108 952 171 253	8 37 17 9	199 1,101 273 233	- - -	Sherborn,	34 899 37	80 1	119 847 217	-
Natick, Newton, .	:	963 1,654	55 80	984 3,031	-	Totals,	5,071	289	7,004	_
Second Middlesex District.	John P. Brennan of Cambridge,	Francis W. Hancock of Cambridge, Socialist.	Albin M. Richards of Cambridge, In dependence League.	Thorndike Spald- ing of Cam- bridge, Repub- liem.	All others.	Third Middle- sex District.	Charles V. Blanch- ard of Somer- ville, Republi- can.	Orton D. Field of Somerville, So- cialist.	George A. Glidden of Somerville, Democratic.	All others.
Cambridge, — Wards 5, 6, 7, 8, 9, 10, 11,	2,93	3 163	119	4,319		Somerville,	5,962	262	2,263	1
Totals,	2,93		119	4,319	-	Totals,	5,962	262	2,263	1
Fourth Mic Distric		sex	Wilmot R. Evans, Jr., of Everett, Republican.	Richard E. Hersom of Everett, Democratic.	All others.	Fourth Middle District — Co		Wilmot R. Evans, Jr., of Everett, Republican.	Richard E. Hersom of Everett, Democratic.	All others.
Everett, . Malden, .		: :	2,379 3,068	853 1,370	- 1	Melrose, Totals,		1,535 6,982	427 2,650	-
						Totals,		0,502	2,000	
Fifth Mid Distri		ex	John J. Burns of Waltham, Dem- ocratic.	John L. Harvey of Waltham, Re- publican.	All others.	Fifth Middlesex trict — Con		John J. Burns of Waltham, Dem- ocratic.	John L. Harvey of Waltham, Re- publican.	All others.
Belmont, Concord, Hudson, Lexington, Lincoln, Marlborough,			153 235 508 156 48 1,332 316	401 536 517 473 90 1,343 380	1	Stow, Sudbury, Waltham, Wayland, Totals,		34 33 1,543 151 4,509	84 140 2,366 250 6,580	

Sixth Middlesex District.	John J. Butler of Wakefield, Dem- ocratie.	J. Howell Crosby of Arlington, Re- publican.	All others.	Sixth Middlesex District — Con.	John J. Butler of Wakefield, Dem- ocratic.	J. Howell Crosby of Arlington, Re- publican.
Arlington,		967 1,723 555	-	Winchester,	236 1,122	687 - 986 -
Wakefield,	871	1,034	-	Totals,	3,514	5,952

Seventh Middlesex District.	Frank P. Bennett, Jr., of Saugus, Republican.	James Kingsley of Acton, Demo- cratic.	William S. Trefry of Billerica, So- cialist.	All others.	Seventh Middlesex District — Con.	Frank P. Bennett, Jr., of Sangus, Republican.	James Kingsley of Acton, Demo- cratic.	William S. Trefry of Billerica, So- eialist.	All others.
Acton, Ayer, Bedford, Billerica, Boxborough, Burlington, Carlisle, Littleton, Lowell, Wards 5, 9,	195 221 107 241 35 50 63 95 796	\$7 139 35 103 15 16 12 39	2 13 2 84 - 1 2 3 67	1 1 1 1 1 1 1	Lynn, — Ward 6, Lynnfield, North Reading, Reading, Saugus, Tewksbury, Westford, Wilmington,	1,008 110 126 688 812 165 204 137 5,053	986 16 23 154 92 45 74 26	140 6 2 12 53 14 12 3	-

Eighth Middlesex District.	Henry J. Draper of Lowell, Dem- ocratic.	Joseph H. Hibbard of Lowell, Re- publican.	John S. McCann of Lowell, So- cialist.	All others.	Eighth Middlesex District — Con.	Henry J. Draper of Lowell, Dem- ocratic.	Joseph H. Hib- bard of Lowell, Republican.	John S. McCann of Lowell, So- cialist.	All others.
Ashby, Chelmsford, Dracut, Dunstable, Groton, Lowell, — Wards 1, 2, 3, 4, 6, 7, 8,	22 185 149 14 55	80 337 247 39 182	2 23 14 - 10	-	Pepperell, Shirley, Townsend, Tyngsborough,	113 47 60 27 4,696	171 100 159 58 5,639	11 1 2 268	-

			s	ENA	TORS.					
First Norfolk District.	James E. Foley of Randolph, Democratie.	Albert Hess of Randolph, So- cialist.	Eugene C. Hult- man of Quincy, Republican.	All others.		Norfolk t — Con.	James E. Foley of Randolph, Democratic.	Albert Hess of Randolph, So- cialist.	Eagene C. Hult- man of Quincy, Republican.	All others.
Braintree, Canton,	283 308 109 685	79 4 66 85	700 332 238 1,190	-	Quincy, Randolp Weymou	b,	1,337 308 782	155 57 98	2,436 211 1,112	-
Milton,	248	18	633	-	Tota	ls,	4,060	562	6,852	_
									-	
Second Norfo District.	olk	James M. Lyneh of Avon, Dem- ocratic.	Bradley M. Rock- wood of Frank- lin, Republican.	All others.		d Norfolk rict — Con.		James M. Lynch of Avon, Dem- ocratie.	Bradley M. Rock-wood of Frank-lin, Republican.	All others.
Avon, Bellingham, Brookline, Dedham, Dover, Foxborough, Franklin, Medfield, Medway, Millis,		149 49 836 449 18 108 167 53 126 41	128 92 2,171 730 74 266 452 173 199 112	1 1	Norfolk, Norwood Plainville Sharon, Stoughte Walpole, Wellesley Westwoo Wrentha	e,		24 432 22 82 389 186 132 18 22	66 481 187 238 525 309 386 73 169	2 - 1 -
Needham,	• •	113	361	-	Tota	ls,	• •	3,416	7,192	5
First Plym	nouth I	District.			Orion L. Griswold of Whitman, Prohibition.	John M. Hayes of Abington, Dem- ocratic.	Melvin S. Nash of Hanover, Re-	puonean.	Elmer A. Wright of Whitman, So- cialist.	All others.
Abington, Carver, Cohasset, Duxbury, East Bridgewater, Halifax, Hanover, Hanson, Hingham, Hull, Kingston, Marshfield, Norwell, Pembroke, Plympoth, Plympton, Rockland, Scituate, Whitman, Totals,					22 25 5 1 8 2 6 8 20 8 1 2 3 3 2 8 1 1 2 7 8 8 7 8 8 1 1 2 1 2 1 2 1 1 2 1 2 1 2 1 2 1 2	256 15 104 21 65 3 17 16 204 51 46 13 23 9 363 11 289 42 279	4759 447 247 1055 185 39 1566 78 485 159 200 1404 152 77 778 842 588 172 537		73 2 2 2 44 - 5 14 8 2 6 6 1 - 1 72 9 71 1 191 504	6

				S	ENA	TORS.						
Second Plymouth District.		George J. Alcott of Bridgewater, Socialist.	E. Gerry Brown of Brockton, Dem- ocratic.	Roland M. Keith of Bridgewater, Republican.	All others.	Secc Plym District	outh	n.	George J. Alcott of Bridgewater, Socialist.	E. Gerry Brown of Brockton, Dem- ocratic.	Roland M. Keith of Bridgewater, Republican.	All others.
Bridgewater, . BROCKTON, . Lakeville, . Marion, . Mattapoisett, .	:	47 747 3 6	129 3,147 9 38	412 3,170 42 129	-	Rochester, Wareham, West Bridg		r, .	3 17 19	100 57	60 183 152	-
Mattapoisett, . Middleborough,		3 22	18 261	121 540	1 -	Totals	•		867	3,763	4,809	1
First Suffoll District.	K	Lewis Burnham of Boston, Repub- lican.	George F. Murphy of Boston, Dem- ocratic.	Harry R. Rose of Revere, Social- ist.	All others.	First S District			Lewis Burnham of Boston, Repub- lican.	George F. Murphy of Boston, Democratic.	Harry R. Rose of Revere, Social- ist.	All others.
Boston, — Ward 1,		1,614	1,668	87	5	Winthrop,			966	272	27	_
Chelsea, . Revere,		1,916 1,004	1,143 644	139 156	-	Totals		•	5,500	3,727	409	5
								·				
Second Suffolk Dis- trict.	Joseph A. Caggi- ano of Boston,	Republican. Stephen O'Leary of Boston, So-	George E. Parker, Jr., of Cambridge, In dependence League.	Richard S. Teeling of Boston, Dem- ocratic.	All others.	Third S Distr		K	William C. Lane of Cambridge, Republican.	Joseph P. Lomasney of Boston, Democratic.	Patrick Mahoney of Boston, So- cialist.	All others.
Boston, — Wards 2, 3, 4, 5, . Cambridge, — Wards 1, 2, 3, .	92		150 42	5,815 1,778	1	Boston, Wards 6, 7, Cambril Ward 4, .			1,190 390	3,884 413	275 38	-
Totals,	1,10		192	7,593	1	Totals	, .		1,580	4,297	313	1
	-											
Fou	ırth	Suffolk	: Distri	ct.		Thomas II. Bro- phy of Boston, Sociolist		Charles II. Clark	of Boston, Republican.	James H. Doyle of Roston Dono-	cratie.	All others.
Boston, — Wards 9, 12, 17,							327		2,394		4,917	-

327

2,394

4,917

					ATORS.					
Fifth Suffolk District.	Anthony A. Barrett of Boston, Democratic.	George W. Galvin of Boston, So- cialist.	Ceorge Holden Tinkham of Boston, Repub- lican.	All others.	Sixth S Distr		Charles D. Cheney of Boston, Re- publican.	William F. Kinder of Boston, So- cialist,	Patrick II. O'C'on- nor of Boston, Democratic.	
Boston, — Wards 10, 11, 25,	2,562	207	6,263	1	Boston, Wards 13, 1	 14, 15, 16,	2,633	342	7,756	
Totals,	2,562	207	6,263	1	Totals,		2,633	342	7,756	
Seventh Suffolk District.	John J. Butler of Boston, Demo- cratic.	Jacob II. Mock of Boston, Republican.	Leon Weiner of Boston, Social- ist.	All others.	Eighth S Distr	Suffolk ict.	Robert P. Clark- son of Boston, Democratic.	Moses J. Konikow of Boston, So- cialist.	W. Prentiss Parker of Boston, Re- publican.	A 11 cells and
Boston, — Wards 18, 19, 22,	5,382	3,743	328	2	Boston, Wards 20, 2	1,	5,320	241	6,144	
Totals,	5,382	3,743	328	2	Totals,		5,320	241	6,144	
Ni	nth Su	ffolk D	istrict.			Gideon B. Abbott of Boston, Re-	publican.	Michael J. Murray of Boston, Dem-	octribic.	All others.
Boston, — Vards 23, 24,						5,1	138	4,1		1 1
Firs	t Word	ester I	District.			Edward A. Harris of Worcester,	Democratic.	John H. Pickford of Woreester, Re- mblican		All others.
WORCESTER, — Vards 4, 5, 6, 7, 8, 9, 1	10.					4,3	52	6,11		<u> </u>

4,352

6,110

Seco Worce Distr	ster	Olof Bokelund of Worcester, So- cialist.	Daniel E. Denny of Worcester, Re- publican.	Peter P. McGovern of Worcester, Democratic.	All others.	Second Worcester District — Con.	Olof Bokelund of Woreester, So- cialist.	Daniel E. Denny of Worcester, Re- publican.	Peter P. McGovern of Worcester, Democratic.	All others.
Berlin, . Bolton, . Boylston, Clinton, . Harvard, Holden, . Lancaster,		 112 - 8 1	127 89 67 876 84 197 174	$\begin{array}{c} 9 \\ 10 \\ 4 \\ 1,015 \\ 22 \\ 25 \\ 30 \end{array}$		Sterling, West Boylston, Workester, Wards 1, 2, 3, Totals,	1 1 186 313	135 93 2,567 4,409	29 19 1,751 2,914	-

Third Worcester District.	Levi H. Green- wood of Gard- ner, Republican.	John F. Harring- ton of Leomin- ster, Socialist.	Edward N. Sibley of Ashburnham, Democratic.	All others.	Third Worcester District — Con.	Levi II. Greenwood of Gardner, Republican.	John F. Harrington of Leoninster, Socialist.	Edward N. Sibley of Ashburnham, Democratic.	All others.
Ashburnham, Athol, Firchburg, Gardner, Leominster, Lunenburg,	107 675 2,254 1,065 1,260 105	3 70 373 36 171 6	120 270 1,382 490 501 21	-	Royalston, Westminster, Winchendon,	69 161 391 6,087	2 6 13 680	$ \begin{array}{r} 12\\28\\192\\\hline 3,016 \end{array} $	-

Fourth Worcester District.	George F. Birch of Milford, Repub- lican.	John F. Meaney of Blackstone, Democratic.	All others.	Fourth Worcester District Con.	George F. Birch of Milford, Republican.	John F. Meaney of Blackstone, Democratic.	All others.	
Auburn, Blackstone, Douglas, Grafton, Hopedale, Mendon, Milford, Milford, Milfbury, Northborough, Northbridge,	. 110 . 175 . 178 . 221 . 354 . 75 . 745 . 272 . 169 . 451	142 644 151 262 91 61 1,141 343 89 406	1	Oxford, Shrewsbury, Southborough, Sutton, Upton, Uxbridge, Webster, Westborough, Totals,		205 177 195 127 138 224 563 373	161 38 86 111 184 304 700 239	1 2 - 4

Worcester and Hampden District.	Walter B. Mellen of Brookfield, Republican.	George W. Miller of North Brook- field, Socialist.	Harry E. Sargent of Leicester, Democratic.	All others.	Worcester and Hampden District—Con.	Walter B. Mellen o f Brookfield, Republican.	George W. Miller of North Brook- field, Socialist.	Harry E. Sargent of Leicester, Democratie.	All others.
Barre, Brimfield, Brookfield, Charlton, Dana, Dudley, Hampden, Hardwick, Holland, Hubbardston, Leicester, Ludlow, Monson, New Braintree, North Brookfield, Oakham,	179 70 209 133 46 178 38 177 21 89 186 143 376 49 223 44	5 2 4 2 2 1 20 2 7 6 23 - 12 1	37 22 70 39 173 23 95 1 1 9 279 68 196 13 130 9		Palmer, Paxton, Petersham, Phillipston, Princeton, Rutland, Southbridge, Spencer, Sturbridge, Templeton, Wales, Warren, West Brookfield, Wilbraham, Totals,	501 41 80 31 65 68 630 476 158 297 44 238 103 87	22 1 - - - - - - - - - - - - -	310 10 17 1 1 5 24 776 532 75 113 18 133 57 42	1

# Representatives in the General Court.

# Barnstable County.

	First District.								Herbert I. Chipman of Sandwich, Independent.	John W. Dalton of Sandwich, Inde- pendent Citizen. Democratic.	Asa L. Pattee of Falmouth, Re- publican.	Isaae Small of Bourne, Repub- lican Citizens.*	All others.
Barnstable Precinct 1,	e, —								2	56	51	8	
Precinct 1,	٠	•	•	•	•	•	•	•	- É	46	22	1	
$\frac{1}{3}$ ,	•	•		•	•	•	•	•	6 7	164	124	25	_
" 4,	•	•	•	•	•	•	•	•	3	23	123	20	-
5,	•	•	•	•	•	•	•		9	50	42 47 25	5	-
" e,	•	•	•	•	•	•	•	•		18	25	9	_
" 6,	•	•	•	•	•	•	•	•	4 3	23 50 18 33	104	2 5 2 6	-
Bourne, -		•	•	•	•	•	•	•	· ·	00	101		
Precinct A,									16	56	44	128	_
B.	•	•	•	•	•	•	•	•	8	56 57	32	18	_
Falmouth.	_	•	•	•	•	•	•	•	•	0'	0.2		
Precinct 1,	,								_	39	56	9	-
2.	•	•	•	•	•	•	•	•	10	108	325	22	-
Mashpee,	•	•	•	•	•	•	•	•	10	5	51		-
Sandwich,	•	•	•	•	•	•	•	•	29	188	48	7	1 -
bandwich,	•	•	•	•	•	•	•	•			10		_
Totals,									97	843	971	236	-

Seco	nd l	Disti	rict.		Henry Allen Ellis of Yarmouth, Republican.	All others.	Second Dis	stric	et -	C	on,		Henry Allen Ellis of Yarmouth, Republican.	All others.
Chatham, . Dennis, — Precinct 1,				 	198 45 45 70 73 54 263		Yarmouth, — Precinct 1,			:		:	60 49 98 40 995	- - 1 -

Third District.	Michael J. Cava- naghof Province- town, Republi- can.	Alfred W. Cush- man of Province- town, Republi- can Citizen.*	All others.	Third District — Con.	Michael J. Cava- naghof Province- town, Republi- can.	Alfred W. Cush- man of Province- town, Republi- can Citizens.*	All others.
Brewster,	. 48 22 58 265 . 25	65 59 98 234		Truro — Con. Precinct B, Wellfleet, Totals,	10 30 458	40 119 634	-

<sup>\*</sup> Nomination Paper.

Representatives in the General Court — Continued.

Berkshire County.

First District.	Lincolu Brecken- ridge of North Adams, Demo- cratic.	Robert B. Harvie of North Adams, Republican In- dependent.*	James Tracy Potter of North Adams, Republican.	First District — Con.	Lincoln Brecken- ridge of North Adams, Demo- cratic.	Robert B. Harvie of North Adams, Republican In- dependent.*	James Tracy Potter of North Adams, Republican.
Clarksburg, Florida,	41 3 189 265	42 9 135 97	34   - 19   - 93   - 88   -	N. Adams — Con. Ward 5,	181 20 699	131 16 430	199 22 455

Second District.	mer A. Hall lorth Adam tepublican.	John H. Riley of North Adams, Democratic.	Third District.	Eugene B. Bowen of Cheshire, Re- publican. John J. Hughes of Adams, Demo- cratic. All others.
North Adams, — Ward 1,	230 188 186 151 755	105 - 154 - 150 - 230 -	Adams, Cheshire, Hinsdale, New Ashford, Peru, Windsor, Totals,	382 937 - 109 106 - 87 62 - 12 4 - 10 23 - 35 8 - 635 1,140 -

Fourth District.	Charles J. Palmer of Lanesborough, Democratic.	Franklin Sturgis, Jr., of Lanes- borough, Repub- lican.	All others.	Fourth District — Con.	Charles J. Palmer of Lanesborough, Democratic.	Frauklin Sturgis, Jr., of Lanes- borough, Repub- lican.
Dalton,	176 10 46	262 39 75	-	PITTSFIELD, — Ward I, Williamstown, Totals,	256 130 618	284 2 257 - 917 2

<sup>\*</sup> Nomination Paper.

Representatives in the General Court — Continued.

Berkshire County — Concluded.

Fifth District.	John B. Cummings of Pittsfield, Democratic.	Charles R. Foote of Pittsfield, Re- publican.	All others.	Sixth	Sixth District.						All others.
PITTSFIELD, — Ward 2, Precinct A,	208 175 406 268 1,057	170 146 216 251 783		PITTSFIEL Ward 3, " 4, " 5, Totals,	.D, -	- : :	:		220 147 193 560	313 396 356 1,065	

Seventh District.	Charles H. Shay- lor of Lee, Re- publican.	Robb de P. Tytus of Tyringham, Democratic.	All others.	Seventh District — Con.	Charles H. Shay- lor of Lee, Re- publican.	Robb de P. Tytus of Tyringham, Democratic.
Becket,	61 262 194 42 61 39	67 502 207 27 75 45		Richmond, Sandisfield, Tyringhanı, Washington, Totals,	40 47 26 23 795	15 - 51 - 50 - 12 - 1,051 -

Eighth District.	Frank Curtiss of Sheffield, Demo- cratic.	Frank A. Palmer of Stockbridge, Republican.	All others.	Eighth District — Con.	Frank Curtiss of Sheffield, Demo- cratic.	Frank A. Palmer of Stockbridge, Republican.
Alford, Egremont, Great Barrington, Precinet A, B, Mount Washington,	26 72 344 114 7	20 44 341 149 8	-	Sheffield, Stockbridge, West Stockbridge, Totals,	$ \begin{array}{r}     220 \\     114 \\     72 \\     \hline     969 \end{array} $	77 198 105 - 942 -

# Representatives in the General Court -- Continued.

# Bristol County.

First District.	Percy B. Ball of North Attlebor- ough, Socialist.	John Devlin of North Attle- borough, Demo- cratic.	Samuel M. Hol- man of Attle- borough, Repub- lican.	William E. Payson of Norton, Re- publican.	Charles E. Streeter of Attleborough, Socialist.	All others.
Attleborough, — Precinct E, S, S, S, S, S, S, S, S, Seekonk, Seekonk, Seekonk,	47 5 46 91 1	$\begin{bmatrix} 251 \\ 26 \\ 120 \\ 420 \\ 17 \\ 17 \end{bmatrix}$	460 74 432 412 89 51	359 51 345 350 118 42	94 4 88 43 3 1	
Totals,	191	851	1,518	1,265	233	

Second District.	William N. How- ard of Easton, Republican.	Phillip Wilde of Easton, Demo- cratic.	All others.	William N. Howard of Easton, Republican. Phillip Wilde of Easton, Beaton, Democratic. All others.	
Easton, — Precinct 1,	124 252 341	10 206 112	-	Raynham,	

		Tì	nird	Dist	rict.							William A. Bellamy of Taunton, Republican.	Michael J. Kenney of Taunton, Re- publican Inde- pendent.*	All others.
Taunton, — Ward 5, Precinct A,												246		
ward 5, Freeingt A,	•	•	•	٠						•	-	219	178	-
э, в,	•										.	139	248	-
1, A,	•	•									.	227	249	-
1, D,			-								-	126	49	-
o, A,											. 1	291	116	-
" 8, " В,	•	•	•	•	•		•	•	٠	•	.	198	133	-
Totals,					•	•						1,200	973	-

# Representatives in the General Court — Continued.

# Bristol County — Continued.

		Fo	urth	<b>D</b> is	trict	; <b>.</b>					James B. Dorgan of Taunton, Democratic.	Harry R. Holt of Taunton, Re- publican.	All others.
TAUNTON, — Ward 2,						:		·			$\frac{165}{245}$	378 271	-
" 4, Precinct A, B,	:	:	:	:	:	:	:	:	:	:	106 66	352 85	-
Totals,											582	1,086	-

Fifth District.	John P. Field of Taunton, Demo- cratic.	Ellery L. Goff of Rehoboth, Republican.	All others.	William T. Dunn of Dartmouth, Democratic.  Daniel W. Kendricke Fairhaven, Republican.	All others.
Berkley,	7 15 8 117	65 92 183 318	-	Acushnet, 10 78 Dartmouth, 52 122 Fairhaven, 62 391 Freetown, — Precinct 1, 7 60	-
Ward 1, Freeinet A,	117 9 18 313 487	48 61 223 990	-	Totals,	

			Sever	nth l	Dist	rict.		Gerrett Geils, Jr., of New Bedford, Republican In- dependent.*	Charles Lewin of New Bedford, Republican.	Laurence S. Perry of New Bedford, Republican.	John J. Purcell of New Bedford, Democratic.	All others.
Ward	EW Bd 1, 1 1, 1, 2, 2, 2, 3, 3, 3, 3,	Sedfo Precin	RD, — et 1, 2, 3, 4, 5, 6, 7, 8, 9.				 	 256 142 101 180 230 194 181 227 123	366 318 208 167 225 214 127 130 156	253 203 120 166 222 212 212 286 196	135 142 92 93 103 83 51 32	2
,	Fotal:	s, .						1,634	1,911	1,870	769	2

<sup>·</sup> Nomination Paper.

Representatives in the General Court — Continued.

# Bristol County -- Continued.

	Eighth	Di	stric	:t.					Thomas A. Cunniff of New Bedford, Democratic.	Andrew P. Doyle of New Bedford, Republican.	Edward R. Hathaway of New Bedford, Republican.	All others.
New Bedford, -									103	196	221	
Vard 4, Precinct 10,					•		•	- 1	90	230	262	1
" 4, " 12,	·		·	·	÷	·	·	- :	117	174	214	1 -
., 5, ., 13,									140	188	218	-
0, 14,	•			•				-	124	230	271	1
" 5, " 15, " 15, " 16,		•	•	•		•		.	$\frac{116}{235}$	$\frac{217}{228}$	264 261	-
6, 17,	•	:	•		•	•			242	316	273	1 -
" 6, " 18,					·	÷	·		199	249	209	1
Totals, ,									1,366	2,028	2,193	5

		Nint	h D	istri	ct.		William Biltcliffe of Fall River, Democratic.	William Booth of Fall River, Re- publican.	William H. Gifford, 3d, of Westport, Democratic.	Fred Moore of Fall River, Republi- can.	All others.
" $\frac{1}{2}$ ,	ER, cinc					 	173 189 359 128 250 18	317 303 321 198 384 61	275 308 357 184 378 214	312 231 341 227 415 57	
Totals,		٠					1.117	1,584	1,716	1,583	-

Tenth District.		Edward F. Harrington of Fall River, Demo-	Joseph Menard of Fall River, Re- publican,	Joseph A. Parks of Fall River, Democratic.	John Wadsworth of Fall River, Republican.	All others.	
FALL RIVER,— Ward 3, Precinct A,	:		338 234 418 444 314 248	154 47 106 189 135 47	374 217 428 463 284 210	138 38 97 187 160 36 656	-

# Representatives in the General Court — Continued.

# Bristol County -- Concluded.

	F	Eleve	nth	Dist	rict.			Israel Brayton of Fall River, Republican.	David P. Keefe of Fall River, Re- publican.	Cornelius L. Sullivan of Fall River, Demo- cratic.	Isaac B. Willetts of Pall River, Republican.	All others.
" 7, " 7, " 8, " 8, " 9, " 9,	eino	et A, B, A, B, A, B, A,						 322 241 155 371 255 553 440 307	374 293 218 435 372 574 573 358	250 266 167 139 270 147 329 211	430 316 174 335 301 490 540 364	
Somerset, Precinct 1, 2, Swansea, Totals,	:	:	:			:	:	78 87 133 2,942	74 84 134 3,489	48 24 29 1,880	67 71 127 3,215	=

# County of Dukes County.

First District.					Hamilton J. Greene of Oak Bluffs, Republican.	All others.	First District—Con.	Hamilton J. Greene of Oak Bluffs, Republican.	All others.
Chilmark, Edgartown,			:	:	48 167	-	Tisbury,	158 82	4
Gay Head, Gosnold, Oak Bluffs,		:	:	:	16 18 152	-	Totals,	641	4

#### Essex County.

First	First District.				Bailey Sargent of Merrimac, Dem- ocratic.	Ralph II. Sargent of Merrimac, Re- publican.	All others.	Second District.	Morris J. Donahue of Haverhill, So- cialist.	A. Franklin Priest of Haverhill, Re- publican.	All others.
Amesbury, Merrimac, Totals,	•			:	518 168 686	643 147 790	-	Haverinll,— Ward 1, Precinct 1,	87 45 129 261	259 354 211 824	

Representatives in the General Court — Continued.

Third District.	Parkman B. Flanders of Haverhill, Socialist.	Henry G. Wells of Haverhill, Re- publican.	All others.	Fourth District.	Albert L. Bartlett of Haverhill, Re- publican.	Charles H. Morrill of Haverhill, Socialist. All others.
Haverhill, — Ward 4, Precinct 1,	159 70 124 34 387	312 313 123 231 979	-	Haverhill, — Ward 5, Precinct 1,	173 284 172 629	149 140 361 - 650 -

		Fifth	Dis	strict	t.				Alfred J. Burckel of Lawrence, Re- publican.	Edgar G. Holt of Mcthuen, Repub- lican.	Joseph A. Shine of Lawrence, Democratic.	All others.
Lawrence, — Ward 1, Precinct 1,									257 110 322 138 128 298	199 91 241 130 128 269	134 189 138 137 252 357	-
Methuen, — Precinct 1, 2, Totals,	:	: •	•	:	:	•	:	:	448 202 1,903	483 189 1,730	179 96 1,482	1 -

Sixth District.	William A. Hester of Lawrence, Democratic.	William J. Meade of Lawrence, Democratic Independent.*	All others.	Sixth District — Con.	William A. Hester of Lawrence, Democratic.	William J. Meade of Lawrence, Democratic In- dependent.*	All others.
Lawrence, — Ward 3, Precinct 7,	145 139 256 151	116 119 203 96	-	LAWRENCE — Con. Ward 4, Precinct 11, 4, 12, Totals,	189 292 1,172	131 202 867	1 - 1

<sup>\*</sup> Nomination Paper.

Representatives in the General Court — Continued.

Seventh District.	Thomas Dyer of Lawrence, Democratic.	James R. Tetler of Lawrence, Re- publican.	All others.	Eighth District.	William J. Graham of Lawrence, Democratic. Re- publican.	All others.
LAWRENCE, — Ward 5, Precinct 13,	124 112 146 382	291 354 259 904	1 - 1	LAWRENCE, — Ward 6, Precinct 16,	406 433 329 1,168	-

		Nir	nth 1	Distr	ict.						Samuel II. Bout- well of Andover, Republican.	Joseph L. Burns of Andover, Dem- ocratic.	All others.
Andover, — Precinct 1,		:	:	:	:	:	:	:	:	:	507 107	482 85	1 -
Totals,											614	567	1

Tenth District.	William Halliday of North Ando- ver, Republican.	:	William Halliday of North Ando- ver, Republican. All others.
Boxford, — Precinct 1,	30 55	HAVERHILL — Con. Ward 7, Precinct 2,  North Andover, —	195 2 379 1
Precinct 1,	57	Precinct I,	120 -

Representatives in the General Court - Continued.

Eleventh District.	James B. Carbrey of Peabody, Democratie.	W. Fred Munroe of Peabody, Republican.	All others.	Eleventh District — Con.	James B. Carbrey of Peabody, Democratic.	W. Fred Munroe of Peabody, Republican.
Peabody, — Precinct 1,	243 339 422	335 348 216	-	Peabody — Con. Precinct 4,	79 1,083	208 -

Twelfth District.	John Henry Cogswell of Lynn, Republican.	Lyman B. Frazier of Lynn, Demo- cratic.	Martin Lewis Quinn of Swampscott, Republican.	Sidney M. Shat- tuck of Swamp- scott, Demo- cratic.	All others.
Lynn, — Ward 3, Precinct 1,	298 343 250 324 311 426	145 147 167 101 121 91	258 296 181 277 244 503	73 81 88 66 64 157	-

Thirteenth District.	Arthur B. Breed of Lynn, Repub- lican.	John S. Cormack of Lynn, Repub- lican.	A. Herbert Den- nett of Lynn, Socialist.	John A. McAuliffe of Lynn, Demo- cratic.	Joseph H. Murray of Lynn, Demo- cratic.	Morris Stone of Lynn, Socialist.	All others.
Lynn, — Ward 1, 5, Precinct 1, 5, 2, 5, 3, 5, 4, 7, Lynnfield, — Precinct 1, 2, .	187 121 255 389 347 220 59 36	118 99 229 340 321 175 51 26	17 29 30 29 18 41	261 167 155 185 175 185 175 185	78 220 191 200 158 161	21 33 31 19 17 36	
Totals,	1,614	1,359	167	1,159	1,022	162	-

Representatives in the General Court - Continued.

Fourteenth District.	Robert H. Coffee of Lynn, Demo- cratic.	Fred W. Ford of Lynn, Republi- can.	Charles C. Keane of Lynn, Social- ist.	Sidney P. Kenyon of Lynn, Demo- cratic.	Maurice J. Lauziere of Lynn, Social- ist.	James M. Noyes of Lynn, Repub- lican.	All others.
Lynn, — Ward 2, Precinct 1,	109 116 183 249 177 352 80	207 212 356 256 164 314 103	14 9 20 28 33 24 2	64 72 106 127 80 236 55	11 8 19 22 35 33 -	213 236 337 170 114 251 106	

Fifteenth District.	Isaac E. Graves of Saugus, Demo- cratic.	James A. Halliday of Saugus, Re- publican.	Frank E. Holt of Lynn, Republi- can.	Phillip C. Lynde of Lynn, Social- ist.	Charles W. Pratt of Saugus, So- cialist.	John H. Twomey of Lynn, Dem- ocratic.	All others.
Lynn, — Ward 6, Precinct 1,	113	181	200	25	23	159	_
" 6, " 2,	165	233	247	48	39	186	-
" 6, " 3,	143	194	228	22	22	220	-
" 6, " 4,	252	72	85	20 37	15	341	-
" 6, " 5,	258	51	64	37	25	345	-
Precinct 1,	80	264	204	15	30	43	_
" 2	85	302	227	22	29	36	-
" 3,	49	138	113	5	7	33	-
Totals,	1,145	1,435	1,368	194	190	1,363	-

Sixteenth District.	Arthur S. Adams of Marblehead, Republican.	Charles Robinson of Marblehead, Independent.	John G. Stevens of Marblehead, Democratic.	All others.
Marblehead,	879	213	494	i-
Totals,	879	213	494	-

Representatives in the General Court — Continued.

Seventeenth District.	Charles E. Elvsen of Salem, Re- publican.	Peter P. Griffin of Salem, Demo- eratic.	All others.	Seventeenth District — Con.	Charles E. Ebsen of Salem, Re- publican.	Peter P. Griffin of Salem, Demo- cratic.	All others.
SALEM, — Ward 1, Precinct 1,	170 93 332	195 104 78	-	Salem — Con. Ward 2, Precinct 4, Totals,	297 892	196	<u>-</u>

Eighteenth District.	Lyman E. Hurd of Salem, Re- publican.	James J. Welch of Salem, Dem- ocratic.	All others.	Nineteenth District.	Dennis F. Foley of Salem, Dem- ocratic.	James L. Kimball of Salem, Re- publican.
Salem, — Ward 3, Precinct 5, 3, 6, 5, 9, 5, 10, Totals,	186 163 197 487 1,033	72 146 221 172 611	-	Salem,— Ward 4, Precinct 7,	122 436 82 213 853	197 - 137 - 380 - 192 - 906 -

Twentieth District.	A. Preston Chase of Danvers, Republican.	Parker S. Davis of Beverly, Repub- lican.	Richard T. Fen- nessey of Dan- vers, Democratic.	All others.	Twentieth District — Con.	A. Preston Chase of Danvers, Re- publican.	Parker S. Davis of Beverly, Repub- lican.	Richard T. Fennessey of Danvers, Democratic	All others.
Beverly, — Ward 1,	275 241 253 307 196	344 282 270 331 208	133 61 65 56 56		BEVERLY — Con. Ward 6, Danvers, Totals,	118 807 2,197	120 564 2,119	59 511 940	-

Representatives in the General Court - Continued.

Twenty-first District.	Raymond C. Allen of Manchester, Republican.	Frank A. Foster of Manchester, Democratic.	Daniel F. McCornack, of Choucester, Republican Independent.*	All others.
GLOUCESTER, — Ward 4, Precinct 1, 5, 1, 8, 1, 8, 2, 8, 3, Manchester,	103 211 23 79 47 303	43 75 8 15 4 111	143 289 28 16 28 19	-

Twenty-sec	ond	Dis	trict		James C. Hanrahan of Gloucester, Republican Citizen.*	James A. MacDon- ald of Glouces- ter, Republican Independent.*	George A. Ricker of Gloucester, Republican.	All others.
GLOUCESTER, — Ward 3, Precinct 1,	:	:	•	:	155 85 13 105	150 92 11 22	129 158 152 132	-
Totals,					358	275	571	-

Twenty-third District.									Charles E. Elwell of Rockport, Re- publican Inde- pendent.*	Melvin Haskell of Gloucester, Re- publican.	All others.		
GLOUCEST Ward 1, Pre " 1, Rockport, Precinct 1,	eine	t 1, 2,		:	:		:	:	:	:	151 236 99 340	281 329 63 103	-
Totals,											826	776	-

Representatives in the General Court — Continued.

# $\textbf{Essex County} \leftarrow \textbf{Concluded}.$

Twenty	∕-foι	ırth	Dist	trict.	Arthur D. Story of Essex, Republi- can.	All others.	Twer t		ourt — Co		is-	Arthur D. Story of Essex, Republi- can.	All others.
Essex, . Hamilton, Ipswich, . Middleton, Rowley, .		:			251 194 420 75 164	1	Topsfield, Wenham, Totals,	· ·	:	:	:	1,305	1 - 4

Twenty-fifth District.	Clarence J. Fogg of Newburyport, Republican.	All others.	Twenty-fifth District — Con.	Clarence J. Fogg of Newburyport, Republican.	All others.
Newburyport, — Ward 1, Precinct 1,	233 188 291		Newburyport — Con. Ward 4, Precinct 1,	215 927	-

Twenty-sixth District.	Samuel F. Coffin of West New- bury, Demo- eratic.	Albert C. Reed of Georgetowu, Re- publican.	All others.	Twenty-sixth District — Con.	Samuel F. Coffin of West Newbury, Demo-cratic.	Albert C. Reed of Georgetown, Re- publican.	All others.
Georgetown,	127 54	230 104	-	Salisbury,	91 170	100 103	-
Ward 5, Precinct 1, 6, "1,	213 189	82 210	-	Totals,	844	829	-

Representatives in the General Court - Continued.

# Franklin County.

Fir	st :	Dist	rict.			William B. Avery of Charlemont, Republican.	All others.	First	Dist	trict	— C	on.		William B. Avery of Charlemont, Republican.	All others.
Ashfield, Buckland,						86	3	Monroe, .						22	-
Charlemont,	٠	•	•	•	.	91 119	2	Rowe, Shelburne,	٠	•	٠	•	•	43 168	2
Colrain, .	:	:		Ċ	: 1	121	-	Whately,	:	:	•	:	•	45	-
Conway,						116	-	- ·		•	•	•	•		
Hawley, .					.	37	-	Totals,						893	8
Heath, .			٠		.	45	-								

	Seco	ond 1	Dist	rict.		Henry Bond of Greenfield, Re- publican.	Edward P. Harrison of Greenfield, Democratic.	Walter S. Hutehins of Greenfield, Socialist.	All others.
Greenfield, .						717	450	226	-
Totals, .						717	450	226	_

Th	ird	Dist	rict.			John W. Haigis of Montague, Dem- ocratic. Repub- lican.	All others.	John W. Hairis of Montage. Dent. Repul. Repul. Repul. Repul. Repul. Repul.	All others.
Bernardston, Deerfield,						68	-	Leyden,	-
Precinct A, B,			÷		:	97 52	1	Montague, — Precinct 1,	5
Gill, — Precinct 1,						49	-	3,	1 -
Leverett,	:		:	:	:	22 49	-	Totals,	7

Representatives in the General Court — Continued.

# Franklin County — Concluded.

Fourth District.	John E. Monroe of Orange, Demo- eratic.	Alton A. Upton of Orange, Repub- lican.	All others.	John E. Monroe of Crattic.  Alton. A. Upton of Orange, Republican.  All others.
Erying, — Precinct 1,	15 37 10 49 349	52 25 44 95 495	- - - 1	Shutesbury,     2     19     -       Warwick,     15     22     -       Wendell,     20     32     -       Totals,     497     784     1

# Hampden County.

First District.	Edward D. Cushman of Monson, Republican. John P. Herlihy	ocratic. All others.	Edward D. Cush- man of Monson, Republican. John P. Herlihy of Monson, Deno- eratic. All others.
Brimfield,	65	27 -	Palmer — Con.
Holland,	22		Precinct C,
Monson,	362	309 -	" D, 37   61   -
Palmer, —			Wales,
Precinct A,		139 -	1
"В,	63	109 -	Totals, 1,011 718 -

Seco	ond	Dist	rict.		Harley D. Aldrich of West Spring- field, Socialist.	William J. Arnold of Granville, Democratic.	James F. Barry of Agawam, Dem- ocratic.	James M. Chapin of West Spring- field, Socialist.	William F. Fletcher of Southwick, Republican.	George B. Robinson of East Longmeadow, Republican.	All others.
Agawam, — Precinct A,					6 3 5 1 4 4 1 1 2 4 - 3 -	56 32 30 16 37 16 60 17 20 62 7 33 13	111 108 81 10 28 61 17 28 32 91 7 38 55 3	5 4 3 1 3 3 1 2 3 3 -	19 53 90 37 62 63 48 27 64 104 11 35 122	21 35 78 32 56 102 27 38 88 110 9 35 83 7	1
Precinct A, B, C, Wilbraham, Totals,		•			58 25 20 1 138	142 42 112 44 751	198 48 131 47 1,094	30 15 14 2 92	109 126 70 1,108	116 134 70 1,108	- - - 1

Representatives in the General Court — Continued.

# Hampden County - Continued.

Third District.	John Henry Cur- tiss of Spring-	field, Republi- can.	William C. Fronk of Springfield, Socialist.	Leon J. Gour of Springfield, Democratic.	All others.	Third District-	-Con.	John Henry Curtiss of Springfield, Republican.	William C. Fronk of Springfield, Socialist.	Leon J. Gour of Springfield, Democratic.	All others.
Springfield, — Ward 1, Precinct A, " 1, " B, " 1. " C.		143 344 193	23 38 19	120 205 114	=	Springfield — Ward 1, Precinct Totals,		94	17	269 708	-

Fourth District.	John J. Harrington of Springfield, Republican.	Samuel C. Roberts of Springfield, Socialist.	Michael J. Scully of Springfield, Democratic.	All others.	Fourth District—Con.	John J. Harrington of Springfield, Republican.	Samuel C. Roberts of Springfield, Socialist.	Michael J. Scully of Springfield, Democratic.	[All others.
Springfield, — Ward 2, Precinct A, 2, "B, 3, "A,	. 94 . 96 . 124	15 12 17	373 196 84	-	Springfield — Con, Ward 3, Precinct B,	143	68	117 770	-

Fifth District.	James B. Fowler of Springfield, Socialist.	John Kuhn of Springfield, So- cialist.	Albert P. Langtry of Springfield, Democratic. Republican.	Paul I. Lombard of Springfield, Republican.	Frederick W. Otto of Springfield, Democratic.	All others.
Springfield, — Ward 4, Precinct A,	25 46 18 51 12 40	16 21 8 41 6 33	211 321 297 204 118 216	199 312 310 191 110 206	221 170 131 216 146 269	1 2
Totals,	192	125	1,367	1,328	1,153	3

Representatives in the General Court — Continued.

# Hampden County -- Continued.

Sixth District.	Charles T. Holt of Springfield, Republican.	Patrick J. Phelan of Springfield, Socialist.	All others.	Sixth District Con.	Charles T. Holt of Springfield, Republican.	Patrick J. Phelan of Springfield, Socialist.	All others.
Springfield, — Ward 7, Precinct A, " 7, " B, " 7, " C,	163 302 204	60 47 58	-	Springfield — Con. Ward 7, Precinct D, Totals,	385	208	1

Seventh District.	Peter Schmitt of Springfield, So- cialist.	Ernest A. Witt of Springfield, Republican.	All others.	Seventh District — Con.	Peter Schmitt of Springfield, So- cialist.	Ernest A. Witt of Springfield, Re- publican.
Springfield, — Ward 8, Precinct A,	96 42	306 315	-	Springfield — Con. Ward 8, Precinct C,	209	207 -

Eighth District.	John J. Barry of Chicopee, Dem- ocratic. Alphonse E. Rob- erts of Chicopee, Republican.	Julius A. Whiting of Chicopee, So- cialist.	Ninth District.	Joseph Haller of Holyoke, Social- ist.  Francis X. Quigley of Holyoke, Democratic. Re- publican.
Chicopee, — Ward 1,	. 163 58 . 149 120 . 86 84 . 188 185 . 178 308 . 220 104 . 130 101 . 68 22 . 1,182 982	3 - 8 - 10 - 16 - 10 - 7 - 4 - 74 -	HOLYOKE, — Ward 1, Precinct A,	17 202 - 20 344 - 38 280 - 61 212 - 30 175 - 24 244 -

Representatives in the General Court — Continued.

## Hampden County — Concluded.

Tenth District.	Samuel Butcher of Holyoke, Republican. Thomas Davies of	Holyoke, Dem- ocratic. Carl William Koch- ler of Holyoke, Socialist. All others.	Eleventh District.	Edward A. Buckland of Holyoke, Socialist.	Jens J. Madsen of Holyoke, Re- publican. Thomas F. Mc- Cullough of Hol- yoke, Demo- cratic.	All others.
HOLYOKE, — Ward 3, Precinct A,	58 1 102 2 60 3	350 20 - 156 89 - 269 20 - 367 27 - 142 156 -	HOLYOKE, — Ward 5, Precinct A, 5, B, 7, A, 7, B, Totals,	. 11 . 9 . 25 . 35 . 80	74 256 135 248 352 193 276 195 837 892	-

		Tw	relftl	h Di	stric	t.			Frank S. Dewey of Westfield, Democratic.	Charles M. Gard- ner of Westfield, Republican.	All others.
Westfield,									958	1,147	1
Totals,									958	1,147	1

#### Hampshire County.

First District.	Charles A. Mont-gomery of North-ampton, Republican.	Alfred J. Preece of Northampton, Democratic.	All others.		All others.
NORTHAMPTON, — Ward 1,	160 258 274 161 142	209 169 181 159 266		NORTHAMPTON — Con. Ward 6,	<u>-</u>

Representatives in the General Court — Continued.

#### Hampshire County - Concluded.

Second I	Distr	ict.		Edward P. Egan of Easthampton, Democratic.	Leonard F. Hardy of Huntington, Republican.	All others.	Second Distric	et –	Co	n.	Edward P. Egan of Easthampton, Democratic.	Leonard F. Hardy of Huntington, Republican.	All others.
Chesterfield, Cummington,				16 16	68 73	-	Westhampton, Williamsburg,				7	40	-
Easthampton,	•	٠	•	503	435	_	Precinct A, .				22	119	i _
Goshen, .		Ĭ.		2	33	-	" В, .				113	68	-
Huntington,				44	195	-	Worthington,				4	59	-
Middlefield,				5	18	_	m					4 000	
Plainfield, .					58	_	Totals, .				758	1,236	-
Southampton,				23	70	_							

Third District.	Frank II. Smith of Hadley, Repub- lican.	All others.	Fourth District.	George F. Eastman of Grauby, Democratic.	Waldo H. Peirce of Prescott, Re- publican.	Edwin E. Rich- ardson of Ware, Socialist.	All others.
Amherst, Hadley, Hatfield, South Hadley, Precinct A, B, Totals,	514 162 128 414 102 1,320	2 2	Belchertown,	 84 18 61 5 7 6 409	117 115 57 61 33 56 366 805	2 -1 2 - 198 - 203	-

#### Middlesex County.

First	Distric	t.		William Cava- naugh of Cam- bridge, Socialist.	G. Harry Hodg- kins of Cam- bridge, Repub- lican.	Jeremiah J. Leonard of Cambridge, Socialist.	Joseph J. Reed of Cambridge, Democratic.	Thomas Ryan of of Cambridge, Democratic.	All others.
Cambridge, — Ward 1, Precinct 1,				7 9 1 3 9 5 5 11 2 47	73 777 81 59 58 38 70 58	7 8 2 - 4 1 10 6	259 197 272 209 230 208 223 187	209 167 283 207 203 161 204 169	

## Representatives in the General Court — Continued.

Second District.	James W. Bean of Cambridge, Republican.	Julius Meyers of Cambridge, Republican.	Harry A. Penniman of Cambridge, Republican.	Edmond R. Ride- out of Cam- bridge, Socialist.	Lewis G. Spach- man of Cam- bridge, Socialist.	John Tiefenthal, Jr., of Cam- bridge, Socialist.	All others.
Cambridge, — Ward 4, Precinet 1,  " 4, " 2,  " 4, " 3,  " 4, " 4,  " 5, " 1,  " 5, " 2,  " 5, " 4,  " 6, " 1,  " 6, " 2,  " 6, " 3,  " 6, " 4,  " 7, " 1,  " 7, " 2,  " 7, " 4,	61 123 134 179 120 171 267 259 156 173 206 264 184 122 295	62 115 133 171 115 169 255 246 164 177 209 260 204 150 306 186	57 117 128 162 108 163 266 247 161 179 215 265 188 116 292	22 21 24 27 20 17 11 17 36 29 25 21 17 16 20 25 25 21 20 25 25 25 25 25 25 25 25 25 25 25 25 25	19 18 18 22 15 12 10 13 30 19 13 12 17 14 15 22	20 15 18 24 16 12 11 10 32 16 15 12 18 16 12 18	3 1 1
Totals,	2,890	2,922	2,838	348	269	265	5

Third	Distr	rict.		Michael J. Anglin of Cambridge, Democratie.	Russell D. Crane of Cambridge, Republican.	George L. Dow of Cambridge, Republican.	John T. Morris of Cambridge, So- cialist.	Russell A. Wood of Cambridge, Republican.	All others.
Cambridge, — Ward 8, Precinct 1,				96 72 234 83 140 167 65 56 160 133 217 222	209 247 88 286 217 170 238 229 53 240 130 55	196 237 72 284 197 138 239 219 49 227 113 46	15 12 16 24 20 11 12 12 10 23 22 22	214 256 127 207 224 173 252 237 82 263 157 79	
Totals,				1,645	2,162	2,017	199	2,361	-

Representatives in the General Court — Continued.

Fourth	Dist	trict.		Henry E. Bothfeld of Newton, Re- publican.	George H. Ellis of Newton, Repub- lican.	Michael J. Moore of Newton, So- cialist.	Eugene E. Murphy of Newton, Dem- ocratic.	Patrick J. Powers, Jr., of Newton, Socialist.	Thomas W. White of Newton, Denrocatic. Republican.	All others.
Newton, — Ward 1, Precinct  1, 2, 2, 3, 4, 5, 5, 6, 6, 7,	1, 2, 1, 2, 1, 2, 1, 2, 1, 2, 3, 1, 2, 3,			56 219 261 277 240 270 302 31 126 310 94 258 195 66 399	42 207 239 276 245 290 310 26 128 314 100 264 213 70	9 12 10 5 22 7 7 18 1 40 11 2 10 11	168 123 243 35 254 33 160 38 74 68 18 74 68 66	11 15 13 7 23 2 17 2 32 32 7 2 17 10 0	81 237 287 283 283 283 345 35 207 305 105 295 214 70 425	1 1 1
Totals, .		٠,		3,104	3,146	175	1,414	167	3,460	3

Fifth District.		Thomas F. Kearns of Waltham, Democratic.	Thomas A. Mellor of Waltham, Democratic.	Nathan A. Tufts of Waltham, Re- publican.	Robert N. Turner of Waltham, Re- publican.	All others.
WALTHAM,		0.45	101	800	405	
Ward 1,	.	$\frac{345}{176}$	181 104	$\frac{390}{251}$	405 228	_
" 3, Precinct 1,	. ]	176	104	251 65	53 53	_
3, Frecinct 1,	- 1	205	130	132	109	_
$\frac{\partial}{\partial t}$ , $\frac{\partial}{\partial t}$ , $\frac{\partial}{\partial t}$ , $\frac{\partial}{\partial t}$	.	268	136	361	344	1 -
" 5,	.	126	59	442	423	_
" 6, Precinct 1,	.	69	54	383	394	_
" 6, " 2,	.	44	26	275	288	_
" 7,		321	234	137	106	-
Totals,		1,752	1,064	2,436	2,350	_

		Si	xth	Dist	rict.						George C. Fairbanks of Natick, Republican,	Michael F. Mc- Grath of Natick, Democratic.	All others.
Natick, — Precinct 1,	:	:	:	:	÷	·	:	:	:	:	885 116	875 159	=
Totals,											1,001	1,034	-

Representatives in the General Court — Continued.

			uiesex (		0		
Seventh Distric	t.	David C. Ahearn of Framingham, Democratic.	Charles N. Hargraves of Framinglum, Republican.	All others.	Seventh District—Con.	David C. Ahearn of Framingham, Democratic.	Charles N. Hargraves of Framingham, Republican.
Framingham, — Precinct 1,	:	206 249 380 221	150 105 270 215	-	Framingham — Con. Precinct 5,	241 1,297	126 866
Eighth District	·.	Dudley Clark of Sherborn, Re- publican.	Alfred S. Hayes of Hopkinton, Democratic.	hers.	Eighth District—Con.	Dudley Clark of Sherborn, Re- publican.	lfred S. Hayes of Hopkinton, Democratic.
		J. D of S pub	Alfred of J	All others.		J. Duc of She public	Alfred of II Demo

Ninth District.	Ovide S. Leduc of Marlborough, Socialist. Carthy of Marl- borough, Dem- ocratic.	Republican. All others.		istrict – on.		Ovide S. Ledue of Marlborough, Socialist.	Carthy of Marl- borough, Dem- ocratic.	Winfield Temple of Marlborough, Republican.	All others.
Marlborough, — Ward 1,	7 258 17 7 367 7 29 253 12 39 211 15 3 224 14	5 - War 1 - War 4 -	ARLBORO d 6, 7, Totals,	OUGH(	on.	13 4 102	262 246 1,821	106 150 928	-

Tenth District.	Albert Batley of Maynard, Re- publican.	Lawrence H. Murphy of Hudson, Democratic.	All others.	Tenth District = Con.	Albert Battey of Maynard, Re- publican. Lawrence H. Mur- phy of Hudson, Democratic.
Boxborough,	40 447 429	11 600 287	-	Stow,	74 50 - 990 948 -

Representatives in the General Court — Continued.

Eleventh District.	John M. Fletcher of Westford, Dem- ocratic.	Elisha D. Stone of Ayer, Republi- can.	All others.	Eleventh District — Con.	John M. Fletcher of Westford, Dem- ocratic.	Elisha D. Stone of Ayer, Republi- can.	All others.
Acton, — Precinct 1,	 15 23 26 126 21 71 107	66 75 73 260 50		Chelmsford — Con. Precinct 3, Littleton, Westford, — Precinct 1, 2, 3, 4, Totals,	15 39 71 36 16 23 589	20 93 76 39 22 21 1,108	-

Twelfth	Dis	strict	;•	Savillion W. Long- ley of Shirley, Republican.	All others.	Twelfth Dis	trict	— (	on.	Savillion W. Long- ley of Shirley, Republican.	All others.
Ashby,	:	:	:	 88 38 194 107 89	3	Shirley, Townsend, Tyngsborough, Totals, .	:	:	:	121 194 76 907	1 - - 5

Thirteenth District.	Wintlirop II. Fairbank of Sudbury, Democratic.	Charles W. Prescott of Concord, Republican.	Thirteenth District—Con.	Winthrop H. Fairbank of Sulbury, Democratic. Charles W. Prescott of Concord, Republican.
Bedford,	329 124 97	82 - 192   - 173   - 49   -	Wayland, — Precinct 1,	74 65 - 163 116 - 114 155 -
Sudbury,	95	91 -	Totals,	1,057 923 -

## Representatives in the General Court — Continued.

Fourteenth District.	John J. Mahoney of Lowell, Dem- ocratic Independ- ent.* Democratic.	Aaron E. Fanner of Draeut, So- cialist. George H. Stevens of Draeut, Re- publican.	All others.	Fifteenth District.	John E. Kearns of Lowell, Demo- cratic.	All others.
Dracut,	. 131 . 153 . 160 . 110 . 554	6 283 15 135 9 284 4 254 34 956	-	Lowell, — Ward 2, Precinct 1, 2, 2, 2, 3, Totals,	299 323 350 972	-

Sixteenth District.	Martin F. Conley of Lowell, Dem- ocratic.	James Gunn of Lowell, Socialist.	James F. Robinson of Lowell, Republican.	All others.	Sixteenth District — Con.	Martin F. Conley of Lowell, Democratic.	James Gunn of Lowell, Socialist.	James F. Robinson of Lowell, Republican.	All others.
Lowell, — Ward 4, Precinct 1,  " 4, " 2,  " 4, " 3,  " 5, " 1, .	247 326 340 208	8 5 12 6	64 50 61 50		Lowell — Con.   Ward 5, Precinct 2,	$\frac{297}{370}$ $1,788$	11 4 46	37 46 308	=

Seventeenth District.	Erson B. Barlow of Lowell, Re- publican.	William J. Carroll of Lowell, Socialist.	Thomas A. Golden, of Lowell, Dem- ocratic.	George E. March- and of Lowell, Republican,	Stephen F. Mona- han of Lowell, Democratic.	John II. Murphy of Lowell, So- cialist,	All others.
Lowell, — Vard 3, Precinct 1,	278	17	79	298	94	12	
3, 4 2,	347	17	51	315	68	14	-
" 3, " 3,	384	15	56	363	61	S	-
" 6, " 1,	221	3	123	277	127	6	-
" 6, " 2,	147	13	320	139	294	13	
" 6, " 3,	154	12	120	218	101	4	-
" 7, " 1,	208	10	138	200	150	5	-
" 7, " 2,	147	4	205	137	229	5	-
" 7, " 3,	231	10	164	279	169	8	-
Totals,	2,117	101	1,256	2,226	1,293	75	_

<sup>\*</sup> Nomination Paper.

Representatives in the General Court — Continued.

Eighteenth District.	Frank Burgess of Lowell, Socialist.	Charles T. Kill- partrick of Lo- well, Republican.	All others.	Eighteenth District — Con.	Frank Burgess of Lowell, Socialist.	Charles T. Kill- partrick of Lo- well, Republican.	All others.
Lowell, — Ward 8, Precinct 1,	26 61	352 305	_	Lowell—Con. Ward 8, Precinct 3,	83	210 867	<u>-</u> -

Nineteenth District.	Albert C. Blaisdell of Tewksbury, Republican.	Thomas S. Cuff of Lowell, Demo- cratic.		Nineteenth Di- trict — Con.		Albert C. Blaisdell of Tewksbury, Republican.	Thomas S. Cuff of Lowell, Demo- cratic.	All others.	
Billerica, — Precinct 1,	148 116 165 248	40 122 251 200	1 -	Lowell — Con. Ward 9, Precinct 3, Tewksbury, Totals,		:	145 157 979	328 68 1,009	1

Twentieth District.		George F. Bean of Woburn, Republican.	Walter S. Campbell of North Read- ing, Democratic.	Joseph D. Gowing of North Read- ing, Republican.	Michael J. Meagher of Woburn, Dem- ocratic.	All others.	Twentieth District — Con.	George F. Bean of	Woburn, Repub- lican.	Walter S. Campbell of North Read- ing, Democratic.	Joseph D. Gowing of North Read- ing, Republican.	Michael J. Meagher of Woburn, Dem- ocratic.	All others.
Burlington, .		32	18	30	29	_	WOBURN — Con.						
North Reading,		96	41	133	15	-	Ward 4,	.	193	143	181	197	-
Reading, .		659	150	640	111		" 5,		51	88	40	96	1 -
Wilmington, .		126	28	121	19	-	" 6,	. 1	160	61	146	80	-
WOBURN,							. 7		54	64	51	71	-
Ward 1,		119	194	106	243	-	1	·					
44 0	Ċ	170	196	151	213	l –	Totals, .	. 1	,815	1,162	1,737	1.321	-
4		155	179	138	247				,		-,		1

## Representatives in the General Court — Continued.

Twenty-first District.									Josiah S. Bonney of Wakefield, Re- publican.	Charles A. Dean of Wakefield, Dem- oeratie.	All others.		
Wakefield, — Precinct 1,	:	:			:	:	:	:	:	:	786 166	936 120	2
Totals, .										.	952	1,056	2

Twenty-second District.	John H. Clausen of Melrose, Demo- eratie. Arthur S. Davis of Melrose Remub.	liean. All others.	Twenty-second District — Con.	John H. Clausen of Melrose, Dem- oeratie.	Arthur S. Davis of Melrose, Repub- lican.
Melrose, — Ward 1,	69 89	223   - 240   - 232   - 240   -	Melrose — Con. Ward 5,	67 110 111 518	181 - 244 - 164 - 1,524 -

Twenty-third District.	Philip Appel of Malden, Social- ist.	Alvin E. Bliss of Malden, Republican.	Charles E. Den- nett of Malden, Republican.	Holden Kenneally of Malden, So- cialist.	Thomas P. Riley of Malden, Dem- ocratic.	Lynde Sullivan of Malden, Republican.	John D. Williams of Malden, So- cialist.	All others.
MALDEN, — Ward 1, 2, Precinct 1, 2, 2, 3,	27 3 12 13 13 13 8 14 18 29 6 21 31	440 24 22 470 489 481 334 200 323 127 144 70	416 13 14 420 175 159 325 189 295 140 135	16 9 10 10 14 9 13 17 23 8 13	381 435 347 364 169 232 207 142 196 92 185	387 28 21 485 152 140 280 178 339 118 122 73	31 9 9 17 20 12 13 24 23 33 7 7 24 28	1 1 1
Totals,	195	2,524	2,322	163	2,881	2,323	227	5

Representatives in the General Court — Continued.

Twenty-fourth District.	Charles W. Atkins of Everett, Re- publican.	James F. Cava- nagh of Everett, Republican.	Fred P. Greenwood of Everett, Inde- pendent Citizens.	Clinton E. Hobbs of Everett, Dem- ocratic.	John F. O'Connor of Everett, Dem- ocratic.	All others.
EVERETT, — ard 1, " 2, Precinct 1, " 2, 3, " 1, " 3, " 2, " 4, " 4, " 5,	187 227 167 313 190 248 213 335	320 229 134 314 183 262 251 354	92 141 100 146 113 128 137 196	53 55 32 68 46 70 63 114	91 55 31 84 50 63 62 79	
Totals,	1,880	2,047	1,053	501	515	_

Twenty-fifth District.	Guy R. Anderson of Somerville, Democratic.	William M. Armstrong of Somerville, Republican.	William N. Cartwright of Somerville, Democratic.	Lewis N. Gilman of Somerville, Socialist.	Sidney B. Keene of Somerville, Republican.	Edward C. Monahan of Somerville, Democratic.	John L. Mulholland of Somerville, Socialist.	Thomas R. Taylor of Somerville, Socialist.	Charles L. Under- hillof Somerville, Republican.	All others.
Somerville, — Ward I, Precinct I, 2, 1, 2, 1, 4, 2, 4, 2, 4, 2, 4, 2, 4, 2, 4, 2, 4, 2, 4, 2, 5, 1, 2, 5, 2, 5, 3,	89 44 75 156 85 147 106 61 107 68 157	285 142 105 30 414 375 415 355 563 212 183	84 26 65 142 72 119 88 43 43 87 58	11 10 15 4 18 17 19 19 20 11	289 124 111 18 382 350 399 349 540 201 164	74 24 46 154 70 120 77 35 82 58	10 5 10 5 5 14 10 13 15 11	11 8 11 4 11 15 12 15 21 11 9	295 131 99 23 391 363 417 334 537 202 186	3
Totals,	1,095	3,079	919	153	2,927	881	102	128	2,978	3

Twenty-sixth District.	William Brown of Somerville, Dem- ocratic.	Zebedee E. Cliff of Somerville, Re- publican.	Leon M. Conwell of Somerville, Republican.	Nicholas II. Flynn of Somerville, Socialist.	Clayton S. Hunt of Somerville, Socialist.	Richard Pigott of Somerville, So- cialist.	William L. Waugh of Somerville, Republican.	All others.
SOMERVILLE, — Ward 2, Precinct 1,  " 2, " 2, " 3,  " 6, " 1,  " 6, " 2,  " 6, " 3,  " 7, " 1,  " 7, " 2,  " 7, " 3,	218 261 153 164 147 110 119 63 94	58 201 94 345 377 407 574 347 387	58 196 96 377 379 387 540 318 341	35 58 20 34 26 18 28 21	22 45 14 30 33 16 33 32 14	13 21 8 21 26 13 22 22 9	54 193 83 334 375 377 506 325 353	
Totals,	1,329	2,790	2,692	258	239	155	2,600	

Represen				eneral Court — Connty — Continued.	atin	ued.		
Twenty-seventh District.	Wilton B. Fay of Medford, Repub- lican.	Whitfield L. Tuck of Winchester, Democratic.	All others.	Twenty-seventh District — Con.		Wilton B. Fay of Medford, Repub- lican.	Whitfield L. Tuck of Winchester, Democratic.	All others.
Medford, — Ward 3,	251 295 70	90 94 13	-	Winchester, Totals,		1,277	269 466	-
Twenty-eighth District.	Charles H. Brown of Medford, Re- publican.	Richard J. Dwyer of Medford, Democratic.	All others.	Twenty-eighth District — Con.		Charles H. Brown of Medford, Re- publican.	Richard J. Dwyer of Medford, Democratic.	All others.
Medford, — Ward 1,	163 263 141 127	121 157 149 103	-	Medford — Con. Ward 5, 7, Totals,	:	300 83 1,077	104 28 662	-
Tw	enty-nir	nth <b>D</b> is	stric	t.		Edwin A. Bayley of Lexing ton,	republican.	All others.
Arlington,	: :					955 560 1,515		-
Thirtieth District.	Watertown, ublican. 1 B. Holland Watertown,	nocratic. ss. A. Whit- of Water- n, Socialist.	ners.	Thirtieth District	1 1	Watertown, ublican. 13. Holland Watertown,	ocratic.  s A. Whit- of Water- i, Socialist.	hers.

Thirtieth District.	James H. L. Coon of Watertown, Republican.	Joseph B. Holland of Watertown, Democratic.	Charles A. Whitney of Watertown, Socialist. All others.	Thirtieth District — Con.	James H. L. Coon of Watertown, Republican. Joseph B. Holland of Watertown, Democratic. Democratic ney of Watertown, Socialist. All others.
Belmont, — Precinct 1,	147 245	65 75	1 -	Watertown,	970 819 69 1 1,362 989 82 1

#### Representatives in the General Court - Continued.

#### Middlesex County — Concluded.

		Thi	rty-i	îrst	Dis	trict	•				Joseph W. Holden of Stoneham, Republican.	All others.
Stoneham,											738	13
Totals,										.  -	738	13

## Nantucket County.

		Fi	irst	Dist	rict.			Edward H. Perry of Nantucket, Republican.	Benjamin Sharp of Nantucket, In- dependent Citi- zens.	All others.
Nantucket, .								301	324	-
Totals, .								301	324	-

#### Norfolk County.

First	Di	stri	ct.	Edmond H. Bowler of Dedham,	William G. Moseley of Needham, Republican.	All others.	Second Di	stric	t.	Robert E. Green of Brookline, Dem- ocratic.	James J. Lynch of Brookline, Dem- ocratic.	Joseph Walker of Brookline, Re- publican.	Norman H. White of Brookline, Republican.	All others.
Dedham, Needham, Totals,			:	503 88 591	699 403 1,102	1 - 1	Brookline, Totals,			912	705 705	2,135	1,941	- 4

Third District.	Robert B. Campbell of Hyde Park, Republican.	Henry A. Iley- dacker of Hyde Park, Socialist Citizen.*	Joseph M. Kiggen of Hyde Park, Democratic.	All others.	Fourth District.	F. Elliot Cabot of Milton, Demo- eratic.	Roger Wolcott of Milton, Repub- lican. All others.
Hyde Park,	1,201	42	943	-	Canton,	309 232	340 - 675 -
Totals,	1,201	42	943	-	Totals,	541	1,015 -

<sup>\*</sup> Nomination Paper.

Representatives in the General Court — Continued.

## Norfolk County -- Continued.

Fifth District.	Charles W. Hanscon of Quincy, Socialist. Michael T. Sullivan Of Quincy, Democratue. William R. Thomas	All others.	Fifth rict — Con.	Charles W. Hans- con of Quincy,	Michael T. Sullivan of Quincy, Democratic.	William R. Thomas of Quincy, Republican.	All others.
14 g' 14 g'	. 12 170 9 136	Quincy 180 - Ward 3, 1 180 - 3, 3 182 - Total	r — Con. Precinct 1,	. 227	135	177 177 1,126	<u>-</u>

Sixth District.	James M. Flaherty of Quincy, Dem- ocratic.	Louis F. R. Lange- lier of Quincy, Republican.	John A. L. Ross of Quincy, Socialist.	All others.	Seventh	Dis	trict.	Frederick W. Cochran of Wey- mouth, Socialist.	John W. Cronin of Weymouth, Republican.	John F. Dwyer of Weymouth, Democratic.	All others.
Quincy, — Ward 4, Precinct 1,	242 181 78 38 84 70 693	61 117 330 227 174 186 1,095	$ \begin{array}{r} 4 \\ 10 \\ 13 \\ 16 \\ 10 \\ 12 \\ \hline -65 \end{array} $	-	Weymouth Precinct 1,	, <del></del>		 5 19 6 4 13 13 60	148 187 136 169 195 197	116 146 410 123 163 181 1,139	

Eighth District.	Charles C. Mellen of Braintree, Re- publican.	Frederick W.Whiteomb of Holbrook, Democratic.	All others.	Eighth District — Con.	Charles C. Mellen of Braintree, Re- publican.	Frederick W Whitecomb of Holbrook, Democratic. All others.
Avon, Braintree, — Precinct 1,	125 300 220	162 189 133	_	Braintree — Con. Precinct 3, Holbrook, Totals,	$\frac{158}{227}$ $\frac{1,030}{}$	146 - 231 - 861 -

Representatives in the General Court - Continued.

#### Norfolk County — Concluded.

Ninth District.		ct.	Clyde W. Broomell of Sharon, Dem- ocratic.	J. Matthew Hayes of Stoughton, So- cialist.	Henry E. Holbrook of Stoughton, Re- publican.	All others.	Julius Guild of Walpole, Republican.  Cornelius E. Hale of Walpole, Democratic.	All others.
Randolph, Sharon, . Stoughton, Totals,	:	:	310 134 285 729	34 3 45	242 192 647 1,081	-	Norwood,	1
							Totals,	1

Ele7	ent/	h Di	istri	ct.	Richard Walden Hale of Dover, Republican.	All others.	Twe	lfth	ı Dis	trict		Fred P. Chapman of Franklin, Re- publican.	All others.
Dover, . Medfield, Medway, Millis, . Norfolk, . Wellesley,		:			78 184 228 124 64 420	- 2	Bellingham, Foxborough, Franklin, Plainville, Wrentham, Totals,	:	:	:	:	 104 293 508 193 176	$\frac{\frac{1}{2}}{\frac{1}{7}}$

#### Plymouth County.

		F	irst	Dist	rict.			Frank H. Lanman of Plymouth, Republican.	Richmond Talbot of Plymouth.	All others.
Plymouth,								673	604	1
Totals,								 673	604	1

Representatives in the General Court - Continued.

## Plymouth County — Continued.

Second	Dist	rict.		Edgar L. Hitchcock of Marshfield, Democratic.	William S. Moore of Duxbury, Re- publican.	All others.	Third Di	stric	ct.	George A. Cole of Hingham, Dem- ocratic.	Harold G. Leavitt of Hingham, Pro- hibition.	Clarence V. Nick- erson of Hull, Republican.	All others.
Duxbury, . Marshfield, .				21 33	113 122	-	Cohasset, Hingham,			264	4	145	-
Norwell			•	50	127	_	Hull.	•		407 19	13 5	$\frac{366}{252}$	-
Pembroke, .				15	69	_		•			-	202	
Scituate, .				59	163	-	Totals,			690	22	763	-
Totals, .				178	594	_							

Fourth D	Charles S. Beal of Rockland, Re- publican.	Cieorge E. Mans- field of Rock- land, Demo- cratic.	All others.	Fifth District.	Lawson H. Comee of Abington, So- cialist.	Charles B. Gaffney of Abington, Pro-hibition.	Maurice Kane of Whitman, Re- publican.	Benjamin F. Peterson of Whitman, Democratic.	All others.		
Hanover, Hanson, Rockland,— Precinct 1, .	:	:	145 82 239	37 23 264	1	Abington, — Precinct 1,	35 53 99	11 37 28	179 228 476	146 131 473	-
Totals,			771	524	2	Totals,	187	76	883	750	1

Sixth District.	Henry S. Griffith of Carver, Dem- ocratic.	Walter K. Perry of Marion, Re- publican.	All others.	Seventh District.	George E. Doane of Middleborough, Republican.	George Fox Tucker of M i d d lebor- ough, Independ- ent, Democratic.	All others.
Carver,	43 17	21 37	_	Halifax, Kingston,	40 196	5 54	-
Marion,	24	166	-	Middleborough, —			
Mattapoisett,	32	115	-	Precinct 1,	51	10	-
Rochester,	35	34	-	" 2,	419	363	-
Wareham, .	143	160		Plympton,	44	19	
Totals,	291	533	-	Totals,	750	451	-

Representatives in the General Court — Continued.

Plymouth County — Concluded.

Eighth District.	Albert E. Brown of Bridgewater, Democratic.	Orvis F. Kinney of West Bridge- water, Republi- can.	All others.	Ninth District.	Thomas B. Hickey of Brockton, Democratic.	Albin F. Nordbeck of Brockton, Re- publican. Henry A. Sund- berg of Brock- ton, Socialist.
Bridgewater, East Bridgewater, West Bridgewater,	196 88 43	360 190 181	-	Brockton, — Ward 3, Precinct A,	243	323 175 344 95
Totals,	327	731	-	$^{\prime\prime}_{}$ $^{}_{}$ $^{}_{}$ $^{}_{}$ $^{}_{}$ $^{}_{}$ $^{}_{}$ $^{}_{}$ $^{}_{}$ $^{}_{}$ $^{}_{}$	392	63 29 260 60
				Totals,	. 898	990   359

Tenth District.	Portus B. Hancock of Brockton, Democratic.	Isaac Lifshitz of Brockton, So- cialist.	Timothy J. Meade of Brockton, Democratic.	Franklin E. Osborne of Brockton, Socialist.	Horatio G. Pratt of Brockton, Re- publican.	Herbert A. Snow of Brockton, Re- publican.	All others.
Brockton, — Vard I, Precinct A,	244 284 256 381 282 320	22 19 9 20 41 39	228 215 210 342 289 318	25 25 14 22 36 38	194 301 192 196 74 136	177 362 214 224 86	-
Totals,	1,767	150	1,602	160	1,093	1,204	-

Eleventh District.	W. Charles Foley of Brockton, Democratic George Swam of Brockton, Bublican. William E. Weeney of Brockton, Socialist.	Eleventh District — Con.	W. Charles Foley of Broekton. Democratic. George Swam of Broekton, Broekton, William E. Sweeney of Brockton, Socialist.
Brockton, — Ward 6, Precinct A, 6, " B, 7, " A,	. 143 128 46 1 . 134 257 91 - . 115 343 31 -	BROCKTON — Con. Ward 7, Precinct B, Totals,	. 126   280   78   - . 518   1,008   246   1

Representatives in the General Court — Continued.

#### Suffolk County.

	Firs	st L	distri	ct.		Benjamin Fred Bates of Boston, Republican.	John Joseph Morris of Boston, Dem- ocratic.	Theodore L. Sorenson of Boston, Democratic.	Ernest W. Woodside of Boston, Republican.	All others.
Boston, — Ward 1, Precin " 1, " " 1, " " 1, " " 1, " " 1, " " 1, " " 1, " " 1, " " 1, "	ct 1, 2, 3, 4, 5, 6, 7, 8, 9,				 	 154 199 292 245 187 82 172 199 275	61 60 99 101 186 232 255 291 128	88 73 99 147 197 237 312 348 135	155 175 275 219 156 71 132 137	
Totals,						1,805	1,413	1,636	1,457	-

Second District.	Michael J. Brophy of Boston, Dem- ocratic.	Dennis A. O'Neil of Boston, Dem- ocratic.	All others.	Michael J. Brophy of Boston, Demois A. O'Neil of Boston, Democratic.	All others.
Boston, — Ward 2, Precinct 1,	181 149 215 169 178	200 151 221 169 167	-	Boston — Con. Ward 2, Precinct 6,	- - -

Third	Dist	rict.		Ralph Hodgkins of Boston, Re- publican.	James L. Houri- han of Boston, Republican.	William J. Murray of Boston, Dem- ocratic.	Max Sedar of Boston, Socialist.	David B. Shaw of Boston, Demo- cratic.	All others.
Boston, — Ward 3, Precinct 1, " 3, " 2, " 3, " 3, " 3, " 4, " 3, " 5, " 3, " 6,  Totals,	:	:	 :	 119 29 53 12 31 5	98 26 42 13 30 6	179 253 247 324 316 263 1,582	3 8 13 1 5 4	205 237 251 297 302 233 1,525	-

Representatives in the General Court — Continued.

Boston, -							
Ward 4, Precinct 1, 4, 2, 4, 3, 4, 4, 5, 4, 6, 5, 1, 5, 2, 5, 3, 5, 4, 5, 4, 5, 4, 5, 5, 4, 5, 4, 5, 4, 5, 5, 6, Totals,	21 253 63 162 64 218 32 196 15 205 46 127 107 153 50 331 23 223 49 109 39 231 31 171 540 2,379	255 165 214 203 208 131 163 336 227 110 228 183	243 156 210 191 196 127 157 325 214 103 221 174	14 59 74 28 15 45 96 40 19 49 25 32	12 57 59 24 12 43 89 20 40 28 28 28	6 1 5 2 8 3 10 8 6 5 5 8 3 3	- - - - - - - - - - - - - - - - - 1

Fifth District.		Ignatius J. Carleton of Chelsea, Republican.	Eugene M. Cash- man of Chelsea, Democratic.	Samuel D. Levine of Chelsea, So- cialist.	All others.	Ignatius J. Carleton Orchised, Republican. Eugene M. Cashman of Chelsen, Republican. Eugene M. Cashman of Chelsen, Democratic. Samuel D. Levine of Chelsen, Socialist. All others.
CHELSEA, — Ward 1, Precinct 1, . " 1, " 2, . " 2, " 1, .	:	156 82 248	140 105 230	14 1 27		CHELSEA — Con.     57     38     9     -       Ward 2, Precinct 2,     543     513     51     -

Sixth District.	Richard L. Babson of Boston, Re- publican Citi- zens.*	James J. Bowdren of Boston, Re- publican Citi- zens.*	George E. Dixon of Boston, Re- publican.	Albert Holbrook of Boston, Repub- lican Citizen's.*	Francis D. O'Don- nell of Boston, Democratic.	Jerome A. Petitti of Boston, Re- publican.	Alfred Scigliano of Boston, Demo- cratic.	Alexander G. Vaccaro of Boston, Republican Citizens.*	All others.
Boston,— Ward 6, Precinct 1,	2 1 1 1 4 19 3 3 3	2 3 1 4 3 15 4 -	45 102 94 97 134 136 103 63	1 3 - 7 11 6 2	119 113 110 141 150 101 171 84	49 143 143 109 145 124 105 84	84 105 125 129 179 96 183 73	3  9 2 3 5	

<sup>\*</sup> Nomination Paper.

## Representatives in the General Court — Continued.

Seventh District.	John L. Donovan of Boston, Dem- ocratic.	John Quinn, Jr., of Boston, Dem- ocratic Inde- pendent.*	Hubert Riley of Boston, Socialist.	All others.	Seventh District Con.	John L. Donovan of Boston, Deni- ocratic.	John Quinn, Jr., of Boston, Dem- ocratic Inde- pendent.*	Hubert Riley of Boston, Socialist.	All others.
Boston, — Ward 7, Precinct 1, " 7, 2, " 7, 3, " 7, 4,	35 83 154 149	69 92 114 75	1 5 13 7		Boston — Con. Ward 7, Precinct 5,	184 113 718	99 132 581	31	-

Eighth District.	E. Dwight Fullerton of Boston, Republican.	Martin Jordan of Boston, Socialist,	David Mancovitz of Boston, Dem- ocratic.	Robert K. Mc- Kirdy of Boston, Democratic.	Simon Mikels of Boston, Repub- lican.	All others.
Boston, — Ward 8, Precinet 1,  8, 2, 8, 3, 8, 5, 8, 6,  Totals,	 17 75 198 70 41 70 471	26 14 20 31 24 33	359 286 216 358 260 377	338 289 222 318 212 350 1,729	27 53 130 64 39 55	1

Ninth	Disti	rict.				John Bailey of Boston, Repub- lican.	Timothy F. Callahan of Boston, Democratic.	Herbert A. Sleeper of Boston, Re- publican.	Daniel L. Sullivan of Boston, Dem- ocratic.	All others.
Boston, — Ward 9, Precinct 1,						56 52	194	55	200 275	_
· · · · · · · · · · · · · · · · · · ·					.		257	53	275	-
υ, ο, .						16	187	14	164	1
2, 4, .					.	42 106	240 161	41 103	272 180	-
					•		129		187	_
$\begin{array}{cccccccccccccccccccccccccccccccccccc$	•			•	.	108 27	196	110 27	221	_
., ., .	•		•	•			100			
Totals,						407	1,364	403	1,502	1 1

<sup>\*</sup> Nomination Paper.

Representatives in the General Court — Continued.

	Т	'ent	h I	Distr	ict.	_		Channing H. Cox of Boston, Re- publican.	John H. Finnerty of Boston, Dem- ocratic.	George W. Galvin of Boston, So- cialist.	David T. Montague of Boston, Republican.	All others.
Boston, - Vard 10, Pr '' 10, '' 10, '' 10, '' 10, '' 10, '' 10, '' 10, '' 10, '' 10,	recine	et 1, 2, 3, 4, 5, 6, 7, 8,	:					47 100 134 117 103 154 409 337 344	102 75 59 44 25 39 91 113 59	18 18 18 11 5 15 26 24	49 117 139 120 105 159 446 373 400	
Totals,								1,745	607	152	1,908	-

				Ele	vent	h D	istri	ct.			Courtenay Crocker of Boston, Re- publican.	Grafton D. Cush- ing of Boston, Republican.	All others.
B	oston,												
Wa	rd 11, F	recino	t 1.								266	264	-
**	11,	4.4	2.							.	126	120	-
4.4	11.	4.4	3,								226	225	-
4.4	11,		4,								335	347	-
4.4	11,	4.4	5,								258	269	-
4.4	11,	**	6,								164	173	-
4.4	11,	4.4	7,								244	253	-
4.4	11,	4.4	8,								286	289	-
**	11,		9,								486	491	-
	Totals	, -								.	2,391	2,431	_

Twelfth	Dist	tric	t.	Seth F. Arnold of Boston, Repub- lican.	John P. Brady of Boston, Demo- cratic.	Freeman O. Emerson of Boston, Republican.	Louis Marcus of Boston, Socialist.	Alexander R. Tolland of Boston, Democratic.	Harold M. Tracy of Boston, So- cialist.	All others.
Boston, — Ward 12, Precinct 12, 12, 12, 12, 12, 12, 12, 12, Totals,	1, 2, 3, 4, 5, 6,			 268 256 90 215 187 121 50	102 69 110 169 108 286 241	267 265 101 200 184 119 58	9 11 9 12 8 10 7	119 77 120 159 107 261 272	6 7 3 9 7 6 5	-

## Representatives in the General Court - Continued.

		ī	hirt	eent	h D	istri	ict.			Edward T. J. Noonan of Boston, Democratic.	James F. Powers of Boston, Dem- ocratic.	All others.
Boston,	_											
Boston, - Ward 13, Pr	ecino	et 1,							.	193	173	-
" 13,		2,								158	148	-
" 13,	"	3,							.	148	147	-
13,	"	4, 5,								220	218	-
13,	**	5,							-	226	210	
'' 13,	**	6, 7,							-	181	159	1
" 13,		7,								234	214	-
" 13,	"	8,					•		.	220	220	
Totals,									.	1,580	1,489	1

Fourteenth District.  Boston. — Ward 14, Precinct 1,							George Ward Boland of Boston, Republican.	William A. Buck- ley of Boston, Socialist.	Thomas F. Coogan of Boston, Dem- ocratic.	William P. Hickey of Boston, Dem- ocratic.	John J. Murphy of Boston, Re- publican.	All others.
Ward 14, Pr	ecine	et 1, 2, 3, 4, 5, 6, 7, 8,					 59 27 62 94 117 122 100 132	13 8 10 17 21 15 10 15	243 148 170 194 216 169 183 250	288 273 177 204 205 154 208 220	134 205 136 156 174 163 215 208	-
Totals,							713	109	1,573	1,729	1,391	-

	Fift	eentl	n Di	stric	t.				William E. Bowden of Boston, Re- publican.	Edward D. Collins of Boston, Democratic.	Francis L. Colpoys of Boston, Dem- ocratic.	Michael J. Reidy of Boston, Citi- zens. Republi- can.	All others.
								1			1	1	!
Boston, -								1	0.7				
Ward 15, Precin								-	27	152	87	105	-
15,	2,							.	11	197	219	209	-
" 15, "	3,							. !	28	216	211	146	-
" 15, "	4,							!	35	160	161	128	-
" 15, "	5,		-						34	142	217	227	_
11 15, "	6,			•		•	•		66	231	148	137	_
" 15, "	· ·	•	•				•	.	73	222	237	173	_
10,	5.						•	.	53	228	195	102	_
" 15, "	8,							•	5.0	223	130	102	
Totals, .									327	1,548	1,475	1,227	-

Representatives in the General Court - Continued.

	Sixte	eenth	ı D	istri	ct.			Charles J. Beatey of Boston, Re- publican.	George L. Ells-worth of Boston, Republican.	Henry Friedman of Boston, So- cialist.	James H. Kelly of Boston, Dem- ocratic.	William H. O'Brien of Boston, Dem- ocratic.	All others.
Boston, - Ward 16, Pr " 16, " 16, " 16, " 16, " 16, " 16,	ecine	t 1, 2, 3, 4, 5, 6, 7,				:	:	73 69 154 276 234 352 257	58 64 113 237 184 319 156	8 9 9 7 6 4 27	175 366 433 183 198 116 247	160 334 421 212 201 133 279	
Totals,								1,415	1,131	70	1,718	1,740	-

	S	even	teer	nth l	Disti	rict.				Francis J. Brennan of Boston, Dem- ocratic.	Francis L. Daly of Boston, Dem- ocratic.	George N. Hard- ing of Boston, Republican.	Adelva H. Wood of Boston, Re- publican.	All others.
Boston, - Ward 17, Pre	ecino	et 1,								165	161	29	31	-
" 17, " 17,	44	$\frac{2}{3}$ ,	:	:	:	:	:	:	:	$\frac{249}{130}$	231 139	30 133	29 125	_
" 17,	**	4,							-	255	257	182	159	-
" 17, " 17,	4.6	5, 6,		:	:	:	:		:	$\frac{207}{176}$	201 177	41 27	45 26	1 =
" 17,		7,							.	303	293	46	40	-
" 17, " 17,		8, 9,		:	:		:	:	:	$\frac{341}{257}$	345 268	66 89	73 85	-
Totals,										2,083	2,072	643	613	-

Eighteenth District.										Joshua A. Craw- ford of Boston. Republican.	Daniel F. Cronin of Boston, Dem- ocratic.	Michael F. O'Brien of Boston, Dem- ocratic.	Augustin H. Scales of Boston, Re- publican.	All others.
Boston,	_													
Ward 18, Pr	recino	et 1,							.	109	199	195	95	-
" 18,	**	2								142	152	134	104	_
" 18,	4.6	3,								193	90	81	165	-
" 18,	4.4	4								171	173	157	153	-
" 18,	4.4	5,								40	302	298	35	_
" 18,	* *	6,								128	363	354	107	-
Totals,										783	1,279	1,219	659	-

Representatives in the General Court — Continued.

## $\textbf{Suffolk County} \longrightarrow \mathrm{Continued}.$

Nineteenth District.	Joseph J. Goode of Boston, Demo- eratic Independ- ent.*	George Lohr of Boston, Repub- lican.	Henry E. Lunt of Boston, Re- publican.	James J. Kelley of Boston.	William J. Kohler of Boston.	Daniel J. McCarthy of Boston.	All others.
Boston,							
Ward 19, Precinct 1,	249	92	87	49	82	127	-
" 19, " 2,	124	45	37	45	58	58	1
" 19, " 3,	186	23	22	60	120	222	-
" 19, " 4,	163	21	23	88	156	113	-
19, 5,	120	62	51	36	36	63	-
" 19, " 6,	186	104	102	35	73	69	-
" 19, " 7,	258	46	41	19	146	273	-
" 19, " 8,	249	88	60	11	151	190	_
" 19, " 9,	171	94	51	13	115	93	-
Totals,	1,706	575	474	356	937	1,208	1

	Boston, —  ard 20, Precinct 1,						Harry R. Cumming of Boston, Republican.	Roswell G. Hall of Boston, Dem- ocratic.	Harry H. Ham of Boston, Repub- lican.	John H. Keefe, Jr., of Boston, Democratic.	Arthur G. McVey of Boston, Dem- ocratic.	Thomas M. Vinson of Boston, Re- publican.	All others.
$\mathbf{R}\epsilon$	STON	_											
			et 1.				202	206	191	222	185	180	-
41	20.	"	2.				215	258	215	264	258	211	-
4.5		4.4	3.				230	230	237	235	247	236	-
8.8	20,	1 4	4,	Ċ			340	243	330	221	256	329	-
+ 4	20,	9.4	5,				99	305	85	306	290	101	-
+ 4	20,	4.4	6.	·			233	298	222	282	316	264	_
4.0	20,	5.4	7,				316	238	308	160	182	312	-
6.4	20,	6.6	8,				394	137	388	91	111	410	-
+ 4	20.	11	9,				301	183	259	140	134	264	-
4.4	20	* *	10,				380	166	366	127	121	403	-
4.4	20,	4.4	11,				242	131	228	124	122	265	-
1.4	20,	4.6	12,				274	202	266	138	157	265	-
1.6	20,	4.4	13				174	158	165	144	155	172	-
	20,	4.4	14,				227	337	219	339	374	245	_
5.4	20,	4.4	15,				181	143	170	121	128	171	-
	Totals,						3,808	3,235	3,649	2,914	3,036	3,828	_

<sup>\*</sup> Nomination Paper.

Representatives in the General Court — Continued.

Т	wer	ıty-fii	rst ]	Distr	ict.		John Carr of Boston, Republican.	Joseph P. Lans of Boston, Social- ist.	Eugene McGilli- cuddy of Boston, Democratic.	John H. O'Brien of Boston, Dem- ocratic.	John E. Rousman- iere of Boston, Republican.	All others.
Boston, - Ward 21, Pr	ecin	ct 1, 2, 3, 4, 5, 6, 7, 8, 9, 10, 11, 12,					225 140 154 235 222 237 191 273 225 189 206 119	5 6 5 3 16 4 11 13 7 8 2	145 150 167 111 117 78 150 95 112 76 102 118	148 150 159 118 158 96 182 94 118 92 106 112	216 141 151 233 221 232 179 259 234 184 215	-
Totals,							2,416	84	1,421	1,533	2,380	_

Twenty-second District.	Charles E. Dow of Boston, Repub- lican.	James F. Griffin of Boston, Dem- ocratic.	James H. Knight of Boston, Re- publican.	James P. Maguire of Boston, Dem- ocratic.	All others.
Boston, -	0.40	0.10	007	101	
Ward 22, Precinct 1,	340	218 327	397 178	191 329	-
" 22, " 3,	46	267	50	266	
" 22, " 4,	264	192	290	180	_
" 22, " 5,	208	202	262	198	_
" 22, " 6,	. 303	94	322	94	-
" 22, " 7,	. 278	120	281	120	_
" 22, " 8,	. 162	253	180	251	-
Totals,	1,731	1,673	1,960	1,629	-

Twent	y-th	ird :	<b>D</b> ist	rict.	John J. Conway of Boston, Dem- ocratic.	Francis M. Cumings of Boston, Democratic.	J. Henry Leonard of Boston, Re- publican.	Winslow Rouse of Boston, Social- ist.	George W. Smith of Boston, Re- publican.	William L. Sweet of Boston, So- cialist.	All others.
Boston,									Ī	1	
Ward 23, Pr	ecino	et 1.			128	156	175	1	156	1	_
" 23,		2,			317	378	96	9	81	12	_
'' 23,	* *	3.			226	270	101	6	45	5	_
" 23,		4,			315	322	215	17	189	10	_
" 23,	"	5,			297	233	317	25	326	23	_
·· 23,	**	6,			259	140	433	19	363	18	_
** 23,	1.6	7,			201	73	372	20	383	17	_
" 23,		8,			360	108	284	5	211	8	-
" 23,	"	9,			233	142	95	4	72	3	-
Totals,					2,336	1,822	2,088	106	1,826	97	~

## Representatives in the General Court — Continued.

Twenty-fourth District.	Charles L. Carr of Boston, Re- publican.	Arthur G. Cum- mings of Boston, Democratic.	Thomas P. Curtin of Boston, Dem- ocratic.	Joseph E. Fitzger- ald of Boston, Democratic.	Charles Fuller of Boston, Social- ist.	Samuel II. Mildram of Boston, Republican.	Leonard G. Roberts of Boston, Republican.	All others.
Boston, — Ward 24, Precinct 1, 24, 2, 2, 24, 3, 24, 6, 24, 6, 24, 6, 24, 6, 24, 8, 24, 9, 24, 9, 24, 10, 24, 10, 24, 11, 24, 11, 24, 12, Totals,	165 126 235 235 274 204 260 309 241 281 242 248	235 152 126 140 129 171 115 147 189 120 147 176	178 167 191 173 130 179 118 147 182 123 162 171	175 171 104 149 111 157 101 135 157 106 136 143	13 8 16 13 10 5 13 9 31 14 7 10	140 153 237 275 253 179 260 315 245 281 281 245 245	100 106 225 242 261 202 255 297 235 279 236 236	1 2 3

Twenty-fifth District.	Patrick H. Barry of Boston, Dem-	Joseph B. Brown of Boston, Re-	Martin Hays of Boston, Repub- lican.	George H. McDermott of Boston, Democratic.	All others.	Twenty-fifth District — Cor		Patrick H. Barry of Boston, Democratic.	Joseph B. Brown of Boston, Re- publican.	Martin Hays of Boston, Repub- lican.	George H. McDermott of Boston, Democratic.	All others.
Boston, — Ward 25, Precinct 1 25, " 25, " 3 25, " 25, " 4 25, " 5	87 73 187	205 335 303 53 125	258 359 373 150 180	329 104 98 203 291		Boston — Con. Ward 25, Precinct 25, Totals,	6, 7,	261 274 1,399	342 207 1,570	394 225 1,939	263 238 1,526	1

Twenty-sixth District.	William M. Robinson of Chelsea, Republican.	David White of Chelsea, Repub- lican Citizen.*	All others	Twenty-sixth District — Con.	:	William M. Robin- son of Chelsea, Republican.	David White of Chelsea, Repub- lican Citizen.*	All other .
Chelsea, — Ward 3, Precinct 1, 3, 2, 4, 1,	91 220 50	$\begin{array}{c} 96 \\ 299 \\ 27 \end{array}$	-	Chelsea — Con. Ward 4, Precinct 2, Totals,	.	772	99 521	-

<sup>\*</sup> Nomination Paper.

Representatives in the General Court — Continued.

#### $\textbf{Suffolk County} \leftarrow \textbf{Concluded}.$

Twenty-seventh District.	Charles Garbutt of Revere, Demo- cratic.	Samuel A. Segee of Revere, Repub- lican.	Samuel L. Siegel of Revere, So- cialist.	Clarence A. War- ren of Chelsea, Republican.	All others.	Twenty-s District –		Charles Garbutt of Revere, Demo- cratic.	Samuel A. Segee of Revere, Repub- lican.	Samuel L. Siegel of Revere, So- cialist.	Clarence A. War- ren of Chelsea. Republican.	All others.
Chelsea, —						Revere — C	Con.					
Ward 5, Precinct 1, .	96	337	23	397	-	Precinct 3.		168	239	25	178	-
" 5, " 2	95	279	24	329	-	" 4,		166	303	31	207	-
Revere, —						Winthrop,		269	818	35	812	-
Precinct 1	231	231	42	212	-							
2,	192	279	67	216	-	Totals,		1,217	2,486	247	2,351	-

#### Worcester County.

Fi					James Oliver of Athol, Republi- can.	All others.	James Oliver of Athol, Republican.	All others.
Precinct 1,	:				 340 555 59 82 34	-	Royalston, — Precinct 1,	=

Second District.	Charles M. Day of Winchendon, Democratic.	Charles N. Edgell of Gardner, Re- publican.	Herbert W. Gale of Gardner, Dem- ocratic.	Louis Leland of Templeton, Republican.	All others.	Second Dis — Con			Charles M. Day of Winchendon, Democratic.	Charles N. Edgell of Gardner, Re- publican.	Herbert W. Gale of Gardner, Dem- ocratie.	Louis Leland of Templeton, Republican.	All others.
Ashburnham,	79	121	55	116	- '	Templeton -	– Cor	1.	00			*0	
Gardner, — Precinct 1,	98	346	148	291	_	Precinct 2,		•	23 37	54 16	16 32	58 20	_
11001100 1,	227	429	272	285	_	" 4		•	42	127	18	166	_
" 3,	94	151	148	142	_	Winchendon,	÷		373	284	155	301	-
Templeton, —													
Precinct 1	18	49	14	63	-	Totals,			991	1.577	858	1,442	-

Representatives in the General Court — Continued.

## Worcester County - Continued.

Third District.	Wickliffe H.Water-house of West-minster, Republican.	
Barre,	181	1 Rutland,
Holden,	202	1 Sterling,
Hubbardston,	94	1 Westminster,
Oakham,	46	-
Princeton,	68	- Totals, 1,002

Fourth District.	Joel Lysander Powers of Hard- wick, Republi- can.	Louis E. Snow of West Brookfield, Socialist.	All others.	Fourth District — Con.	Joel Lysander Powers of Hard- wick, Republi- can.	Louis E. Snow of West Brookfield, Socialist.	All others.
Brookfield, — Precinct 1,	. 131 52 . 92 107 . 17 52	5 25 6 1	1 1 1 1 1	North Brookfield, Warren,— Precinct A,	244 178 74 92 1,039	52 55 37 42 223	7 - 7

Fifth District.	John Jensen Beck of Southbridge, Republican.	Wilfrid J. Lamou- reux of South- bridge, Demo- cratic.	All others.	Fifth District — Con.	John Iensen Beck of Southbridge, Republican.	Wilfrid J. Lamoureux of South-bridge, Demo-	All others.
Charlton,	143	30		Sturbridge,	171	70	_
Southbridge,	596	930	-	Totals,	910	1,030	-

Representatives in the General Court — Continued.

Worcester County — Continued.

Sixth District.	Alfred Arseneault of Spencer, Dem- ocratic.	Herbert H. Capen of Spencer, Re- publican.	All others.	Alfred Arseneault of Spencer, Deuroctule.  Ilerbert H. Cupen of Spencer, Republican.  All others.
Auburn,	124	134	-	Paxton,
Precinct 1,	47 123 36	149 37 73	=	Totals,

Seventh District.	Lawrence J. Dugan of Webster, Democratic.	Horace L. Lamson of Oxford, Re- publican.	All others.	Seventh District — Con.	Lawrence J. Du- gan of Webster, Democratic.	Horace L. Lamson of Oxford, Re- publican.
Dudley,	246 127	149 264	-	Webster,	806 1,179	513 - 926 -

Eighth Distric	t.	Robert F. Brown of Millbury, Democratic.	Samuel V. Crane of Blackstone, Republican.	Joseph J. Kelley of Uxbridge, Dem- ocratic.	Samuel Nield of Millbury, Republican.	Eighth Di Con	t	Robert F. Brown of Millbury, Democratic.	Samuel V. Crane of Blackstone, Republican.	Joseph J. Kelley of Uxbridge, Dem- ocratic.	Samuel Nield of Millbury, Republican.	All others.
Blackstone, — Precinct 1,	:	246 197 109 192 351 31	232 98 196 253 211 179	279 210 98 216 193 27	130   - 82   - 167   - 247   - 354   - 153   -	Sutton,— Precinct I, 2, 2, 1 Uxbridge, .  Totals,		102 245 1,473	118 223 1,512	98 349 1,470	107 172 1,412	

## Representatives in the General Court — Continued.

## Worcester County - Continued.

Ninth Distri	ct.	William R. Burke of Milford, Dem- ocratic.	Stephen C. Durrell of Northbridge, Republican.	Adin A. Messinger of Hopedale, Re- publican.	= - 5	All others.	Ninth District — Con.	;	William R. Burke of Milford, Dem- ocratic.	Stephen C. Durrell of Northbridge, Republican.	Adin A. Messinger of Hopedale, Re- publican.	William H. Miskell of Upton, Dem- ocratic.	All others.
Hopedale, . Mendon,		129 69	324 62	393 74	35 40	-	Upton,		154	128	133	191	-
Milford,	:	1,388 302	493 621	613 502	879 224	1	Totals, .		2,042	1,628	1,715	1,369	1

Tenth	Dis	trict	·.		George A. Brigham of Northborough, Republican.	Charles H. Gentsch of Clinton, Dem- ocratic.	George Knorr of Clinton, Social- ist.	Robert Lawrance of Clinton, So- cialist.	Thomas H. Riley of Westborough, Democratic.	Amos T. Saunders of Clinton, Re- publican.	All others.
Berlin, Bolton, Boylston, Clinton, Northborough,		:	:	:	123 83 65 766 233	12 8 4 1,161 36	94 4	100 2	6 6 3 1,019 60	114 85 68 770 180	- - - -
Southborough, West Boylston, Westborough, Totals, .	:	:	:		200 85 358 	68 20 165 1,474	$\frac{2}{7}$	10	75 19 330 1,518	163 87 296 1,763	=

Eleventh District.	William H. Bra- zier, Jr., of Fitch- burg, Socialist.	John Mulgrew of Leominster, So- cialist.	Augustus D. Parker of Harvard, Democratic.	Harry L. Pierce of Leominster, Republican.	Frank H. Pope of Leominster, Democratic.	Augustus L. Whitney of Leominster, Republican.	All others.
Fitchburg, Ward 6,	68	38	200 36	380 70	337 24	248 52	-
Lancaster,	1	î	22	144	73	119	-
Leominster,	52	79	274	1,512	1,454	739	! -
Lunenburg,	5	3	11	110	57	58	-
Totals,	126	122	543	2,216	1,945	1,216	_

## Representatives in the General Court — Continued.

#### Worcester County — Continued.

Two	elft	h Di	stric	t.	Richard E. Anderson of Fitchburg, Socialist.	Charles A. Babbitt of Fitchburg, Democratic.	Louis N. M. Des Chenes of Fitch- burg, Republi- can.	Henry T. Esta- brook of Fitch- burg, Socialist.	Fred X. Fredrick of Fitchburg, Democratic.	Frank O. Hardy of Fitchburg, Republican.	All others.
FITCHBUR Ward 1, 2, 3, 4, 5,		-	:	:	37 93 53 35 42	375 344 266 187 209	267 388 276 289 312	60 82 77 60 62	286 249 180 84 111	332 384 352 416 412	
Totals,					260	1,381	1,532	341	910	1,896	-

Thirteenth District.	Clarence W. Hobbs Jr., of Worcester, Republican.	Thomas McGovern of Worcester, Democratic.	All others.	Fourteenth District.	John P. Holmgren of Worcester, Re- publican.	All others.
Wordester, — Ward 1, Precinct 1,	376 71 386 352 1,185	75 201 84 43 403	-	Worcester, — Ward 2, Precinct 1,	184 225 348 291	-

Fifteenth District.	Cornelius J. Carmody of Worcester, Democratic.	Louis J. Grenier of Worcester, Re- publican.	All others.	Sixteenth District.	Louis E. Feingold of Worcester, Re- publican.	James H. Mellen of Worcester, Dem- ocratic.
Worcester, — Ward 3, Precinct 1,	210 300 220 138 868	59 58 151 271 539	-	WORCESTER, — Ward 4, Precinct 1,	71 38 43 142 294	278 - 301 - 307 - 298 - 1,184 -

Representatives in the General Court — Concluded.

## Worcester County - Concluded.

Seventeenth District.	John B. Belanger of Worcester, Re- publican.	Michael A. Henebery of Worcester, Democratic.	John H. Thompson of Worcester, Democratic Independent.* All others.	Eighteenth Dis- trict.	Oscar C. Hammarstrom of Worcester, Republican.	Joseph S. McDon- ough of Worees- ter, Democratic.	All others.
Worcester, — Ward 5, Precinet 1, " 5, " 2, " 5, " 3, " 5, " 4,  Totals,	65 44 49 101 259	140 120 257 321	153 - 166 - 164 - 66 -	Worcester, — Ward 6, Precinct 1, 2, 6, 2, 6, 3, 6, 4, Totals,	116 224 391 230 961	264 197 46 167	

Nineteenth District.	Harrison J. Co- nant of Worces- ter, Republican.	Peter J. McLoughlin of Woreester, Democratic.	All others.	Twentieth District.	Henry M. Shangh- nessy of Worces- ter, Democratic.	Arthur M. Stone of Worcester, Re- publican.	All others.
Worcester, — Ward 7, Precinct 1,	260 272 241 265	94 153 126 94	-	Worcester, — Ward S, Precinct 1, 'S, '' 2, 'S, '' 3, 'S, '' 4, 'Totals,	109 88 70 104	191 191 318 355	1 -

Twenty-first District.	Henry E. Dean of Worcester, Re- publican Inde- pendent.*	John F. H. Mooney of Worcester, Democratic.	George A. Reed of Worcester, Re- publican.	All others.	Twenty-second District.	Robert M. Wash- burn of Worces- ter, Republican.	All others.
Worcester, — Ward 9, Precinct 1, 9, 2, 9, 3, 9, 4,	43 83 148 97	162 98 52 81	132 172 211 203	-	Worcester, — Ward 10, Precinct 1,	237 305 348 452	2 -
Totals,	371	393	718	-	Totals,	1,342	2

Sheriff.

(To fill vacancy.)

#### County of Franklin.

Citie	s a	nd T	'owr	ıs.		William M. Smead of Greenfield, Republican.	All others.	Cities an	d	Town	.s	Con		William M. Smead of Greenfield, Republican.	All others.
Ashfield,						85	_	Monroe, .					.	21	_
Bernardston,						89	-	Montague,					.	533	22
Buckland,						106	- 1	New Salem,					.	53	-
Charlemont,						112	-	Northfield,					.	134	-
Colrain, .						124	-	Orange, .						677	2
Conway,						114	-	Rowe, .					.	41	-
Deerfield,						157	2	Shelburne,						177	-
Erving, .	,					105	2	Shutesbury,					.	20	-
Gill						80	-	Sunderland,					.	79	-
Greenfield,						1,134	3	Warwick,						27	-
Hawley, .						37	-	Wendell, .						40	-
Heath, .					.	42	-	Whately,						48	-
Leverett,						47	-								
Leydon, .						37	-	Totals,						4,119	31

## Sheriff.

(To fill vacancy.)

#### County of Hampshire.

Cities and Towns.	Maurice Fitzgerald of Ware, Demo- cratic.	Thomas A. Orcutt of Northampton, Republican.	Strong A. Phelps of Westhampton, Prohibition.	All others.	Cities and Towns — Con.	Maurice Fitzgerald of Ware, Demo- cratic.	Thomas A. Oreutt of Northampton, Republican.	Strong A. Phelps of Westhampton, Prohibition.	All others.
Amherst, Belchertown, Chesterfield, Cummington, Easthampton, Easthampton, Goshen, Granby, Greenwich, Hadley, Hatfield, Huntington, Middlefield,	290 108 20 29 510 52 3 41 25 107 151 144 7	333 113 66 64 431 80 34 72 41 107 68 92 20	12 1 2 1 21 21 2 1 3 1 - 2 2		NORTHAMPTON, Pelham, Plainfield, Prescott, South Hadley, Southampton, Ware, Westhampton, Williamsburg, Worthington,	1,404 10 5 12 341 37 724 8 174 12	1,153 32 58 47 313 54 311 41 173 55	29 3 - 1 10 7 8 6 6 6 - -	-

Register of Probate and Insolvency.

(To fill vacancy.)

## County of Hampden.

Cities and Towns.	Frank G. Hodskins of Springfield, Democratic. Republican.	Edgar N. Whitaker of Holyoke, So- cialist.	All others.	Cities and Towns — Con.	Frank G. Hodskins of Springfield, Democratic, Republican.	Edgar N. Whitaker of Holyoke, So- cialist,
Agawam,	350	23	_	Montgomery,	14	1 -
Blandford	50	1	-	Palmer,	688	48 -
Brimfield,	87	2	-	Russell,	65	8 -
Chester,	89		-	Southwick,	137	2 -
Снісорев,	1,558	278	-	Springfield,	6,704	763 -
East Longmeadow,	132	11	-	Tolland,	17	-   -
Granville,	74	2	-	Wales,	58	5 -
Hampden,	51	5	-	West Springfield,	630	84 1
Holland,	19		-	Westfield,		157 2
HOLYOKE,	3,791	942	-	Wilbraham,	119	5 -
Longmeadow,	113	.3	-	4F + 1	17 100	2.402
Ludlow,	195	17 38	-	Totals,	17,122	2,402
Monson,	500	38	-			

## $District\ Attorney.$

(To fill vacancy.)

#### Suffolk District.

Cities and Towns.	Arthur D. Hill of Boston, Repub- lican.	Morris Jolles of Boston, Social- ist.	Alonzo D. Moran of Boston, Non- Partisan.	Joseph C. Pelletier of Boston, Dem- ocratic.	All others.	Cities and Towns — Con.	Arthur D. Hill of Boston, Repub- lican.	Morris Jolles of Boston, Social- ist.	Alonzo D. Moran of Boston, Non- Partisan.	Joseph C. Pelletier of Boston, Dem- ocratic.	All others.
Возтом, .	35,336	879	3,056	38,547	3	Winthrop, .	961	8	22	325	-
CHELSEA, . Revere, .	1,939 1,102	85 49	149 72	1,349 733	=	Totals, .	39,338 100-100	1,021	3,299	40,954	3

## NUMBER

OF

# ASSESSED POLLS, REGISTERED VOTERS

AND

## PERSONS WHO VOTED IN EACH VOTING PRECINCT

AT THE

## STATE, CITY AND TOWN ELECTIONS,

Together with the Number of Votes received by Each Candidate for a State Office in the Year 1910, with a Statement of Other Matters relating to Elections.

COMPILED IN THE OFFICE OF THE SECRETARY OF THE COMMONWEALTH.



#### BOSTON:

WRIGHT & POTTER PRINTING CO., STATE PRINTERS.

18 Post Office Square.

1911.



## The Commonwealth of Massachusetts.

Office of the Secretary, Boston, Feb. 13, 1911.

To the Honorable Senate

and the House of Representatives.

I have the honor to submit herewith, in compliance with section 298, chapter 560, Acts of 1907, a report of the number of assessed polls, the number of registered male and female voters at the date of the last annual State election and city and town elections, and the total number of persons, both male and female, who voted at each such election in each city and town, and in every voting precinct of the several cities and towns, together with the number of votes received by each candidate for a State office at the last annual State election, arranged by cities, towns and districts.

In further compliance with the law above quoted, I call attention to the fact that although an amendment to the Constitution authorizing the use of voting machines at all elections was agreed to, in accordance with the requirements of Article IX. of the Amendments to the Constitution, by the General Court of 1909 and the General Court of 1910, no resolve for the submission of that amendment was passed by the General Court of 1910; in consequence of which (and as advised by the Attorney-General) I did not cause the question to be placed upon the official ballot at the last State election. In his letter of advice to this office the Attorney-General refers to Article IX. of the Amendments to the Constitution, which reads, in part, as follows:—

if, in the general court next chosen as aforesaid, such proposed amendment shall be agreed to by a majority of the senators and two-thirds of the members of the house of representatives present and voting thereon, then it shall be the duty of the general court to submit such proposed amendment to the people.

He adds, "If the General Court has not passed the necessary resolve, you should not put the question on the ballot." In view of the specific direction of the Constitution that the General Court shall submit proposed amendments to the people, and of the opinion of the Attorney-General that the Secretary of the Commonwealth has no authority to place the question on the official ballot until the General Court has passed a resolve directing him so to do, I suggest that appropriate action be taken at the present session.

Jan.

### RETURNS UNDER THE "CORRUPT PRACTICES" LAW.

Under the provisions of chapter 560, Acts of 1907, there were received from candidates for nomination a total of 664 returns, of which 26 were premature, 133 were late, 29 were irregular, 7 were both late and irregular, and 3 both premature and irregular.

The number of returns transmitted to the Attorney-General, as apparently in violation of law, was 198.

There were 502 returns of no payments, 93 payments to political committees, 54 payments other than to political committees, and 15 payments both to political committees and other than political committees.

There were received from candidates for election a total of 579 returns, of which 1 was premature, 190 were late, 20 were irregular, and 26 both late and irregular.

The number of returns transmitted to the Attorney-General, as apparently in violation of the law, was 237.

There were 257 returns of no payments, 212 payments to political committees, 67 payments other than to political committees, and 43 payments both to political committees and other than political committees.

Total expenditures for Total expenditures for						\$43,485 94 116,423 92
Grand total, .						\$159,909 86

There were also received from the treasurers of political committees 314 returns, and 179 certificates stating that the aggregate receipts and disbursements did not exceed twenty dollars. Ninety-four of the returns and 19 of the certificates were transmitted to the Attorney-General as apparently in violation of law.

The total receipts were			\$198,785 641
The total expenditures or disbursements, .			191,027 481
The total balance unexpended,			9,031 83
The total liabilities,			16,116 92
The total amounts promised, but not paid,			141 00

### Respectfully submitted,

WM. M. OLIN,

Secretary.

<sup>&</sup>lt;sup>1</sup> The total amount returned by committees as receipts was \$234,671.61, and as disbursements \$226,913.45. Of these amounts, \$35,885.97 was returned both as receipts and disbursements by more than one committee.

#### Vote for Governor, 1910. 1

NAME.		Political Designatio	Votes.	Per Cent.	
Eugene N. Foss of Boston, . Eugene N. Foss of Boston, .		Democratic, . Democratic Progr		207,647	47.10
Eugene N. Foss of Boston, . Eben S. Draper of Hopedale,		3.7		1 440	$ \begin{array}{r r} 3.19 \\ 1.74 \\ 44.05 \end{array} $
Daniel A. White of Brockton, John A. Nicholls of Boston,		Socialist, Prohibition, .		11,396 3,277	$2.59 \\ .74$
Moritz E. Ruther of Holyoke, All others,	•	Socialist Labor, .	. – .	$\begin{array}{c} 2,613 \\ 20 \end{array}$	.59

#### Vote for Lieutenant Governor, 1910.

NAME.	Political Designation.	Votes.		
Louis A. Frothingham of Boston, Thomas F. Cassidy of Adams, Patrick Mahoney of Cambridge, William G. Merrill of Malden, Henry C. Hess of Boston, All others,			Republican,	205,243 $197,057$ $11,446$ $5,191$ $4,735$ $2$

### Vote for Secretary, 1910.

NAME.	Political Designat	Votes.			
William M. Olin of Boston, Charles J. Martell of Boston, Harriet D'Orsay of Lynn, William E. Thomas of Boston, Andrew Mortenson of Somerville, All others,			Republican, Democratic, Socialist, Prohibition, Socialist Labor,		207,337 181,326 13,584 5,559 5,129

#### Vote for Treasurer and Receiver General, 1910.

NAME.	Political Desig	Votes.			
Elmer A. Stevens of Somerville, Benjamin F. Peach of Lynn, Sylvester J. McBride of Watertown, Carl Fredrikson of Worcester, Thomas A. Frissell of Hinsdale, All others,		Republican, Democratic, Socialist, . Socialist Labor, Prohibition,			203,748 179,862 13,319 5,771 5,237 4

### Vote for Auditor, 1910.

NAME.	Political Designat	Votes.			
Henry E. Turner of Malden, . Charles C. Paine of Barnstable, Ambrose Miles of Lynn, John Holt of Worcester, Jeremiah P. McNally of Salem, All others,			Republican, Democratic, Socialist, Prohibition, Socialist Labor,	· · ·	200,781 177,517 13,262 5,940 5,667

### Vote for Attorney-General, 1910.

NAME.	Political Designat	Votes.				
James M. Swift of Fall River, John B. Ratigan of Worcester, Harold Metcalf of New Bedford, Dennis McGoff of New Bedford, All others,		•	Republican, . Democratic, . Socialist, Socialist Labor,	· · ·		207,611 177,781 14,444 5,083

#### Vote for Governor, 1909.

NAME.	Political Designat	Votes.	Per_Cent.		
Eben S. Draper of Hopedale, James H. Vahey of Watertown, Daniel A. White of Brockton, John A. Nicholls of Boston, . Moritz E. Ruther of Holyoke, All others,	 Republican, . Democratic, . Socialist, Prohibition, . Socialist Labor,			190,186 182,252 10,137 5,423 2,999 16	48.64 46.62 2.59 1.38 .77

7

### Number of Assessed Polls, Registered Voters and Persons who Voted at Elections.

Apparent inconsistencies in the report may be accounted for, in part, as follows: --

First. The number of assessed male polls includes aliens and other persons who are not qualified to become registered voters.

Second. The number of registered male voters includes persons who are exempt from taxation and therefore are not included in the number of assessed male polls.

Third. Many names of voters on the list at the State election are, by reason of change of residence, erased from the list of voters at municipal elections.

#### DATES OF ELECTIONS.

Town Elections.

February, March or April.

#### State Elections.

Tuesday after the first Monday in November.

#### City Elections.

Beverly, .				2d Tuesda	ay in De	cember		
Boston, .								n January.
Brockton, .				"		1st	"	December.
Cambridge,			•	"	"	9.1	44	March.
C1 1			•	No city el				
								511.
Chicopee, .				2d Tuesda	ay m De	ecember	•	
Everett, .				"		* *		
Fall River,				Tuesday 1	next afte	er 1st M	Ionday	in December.
Fitchburg,				1st Tuesd				
Gloucester,								in December.
Haverhill,					61			66
TT 1 1				1st Tuesd	av in D	ecembe:	r	
Lawrence, .								in December.
Lowell	•	•	•					in December.
Lowell, .		•		2d Tuesda	ay m De	ecemper.	•	
Lynn, .								
Malden, .				"		"		
Marlborough,				1st "		4.6		
Medford, .				2d "		4.4		
Melrose, .						"		
New Bedford,				1st "		44		
,								

Newburyport,		-Tuesd	lay next	after 2d Mo	nday in I	December.
Newton, .		-2d Tu	iesday ir	ı December.		
North Adams,		3d		"		
Northampton,		1st	"	"		
		**	"	"		
O .		"	"	"		
0.1		2d	"	"		
Somerville,		44	"	"		
Springfield,		Tuesd	lav next	after 1st M	onday in i	December.
Taunton, .		"		" "	ı.ï	"
Waltham, .		1st Tu	uesdav i	n December		
Woburn, .		2d	"	"		
Worcester,		+ 6	"	"		

#### Number of Polling Places, 1910.

Town elections: 375, viz.: 295 towns, 1 each; 26 towns divided into voting precincts, 80.

State elections: 1,069, viz.: Boston, 205; 32 cities, 447; 57 towns, divided into voting precincts, 153; 264 towns, not divided into voting precincts, 1 each.

City elections: 33 cities, 652.

#### TOWN BALLOT ACT.

The provisions of law by which ballots for town officers are provided at the expense of the town have been accepted by 235 towns, wherein the method of nominating and electing town officers is similar to that for State officers.

#### PRECINCT VOTING IN TOWNS AT ANNUAL TOWN ELECTIONS.

The provisions of law relative to precinct voting in towns at annual town elections have been accepted by the following towns:—

Abington,	Framingham,	Pepperell,
Agawam,	Gardner,	Revere,
Athol,	Groveland,	Saugus,
Attleborough,	Leicester,	Templeton,
Barnstable,	Methuen,	Wakefield,
Belmont,	Montague,	Warren,
Blackstone,	Palmer,	West Springfield,
Braintree,	Peabody,	Weymouth.
Concord,	. ,	•
Easton,		

## NUMBER

OF

## ASSESSED POLLS, REGISTERED VOTERS

AND

PERSONS WHO VOTED IN EACH VOTING PRECINCT

AT THE

STATE, CITY AND TOWN ELECTIONS
IN THE YEAR 1910.

Number of Assessed Polls, Registered Voters and Persons who Voted at Elections.

				STAT No	E ELECT ov. 8, 19	10N,		CIT	ELECT	ion, 1910.		
AND V	es, W. oting incts	Pre	) <del>-</del>	As- sessed Polls.	Regis- tered Voters.	Persons who voted.	Date of Elee-	As- sessed Polls.	Regis Vo	stered ters.		ns who ted.
				Male.	Male.	Male.	tion.	Male.	Male.	Female.	Male.	Female
В	EVERL	Υ.				4						
Ward 1,	•	٠	•	1,299	856	649	Dec. 13,	1,312	885	-	766	-
" 2,				832	626	486	13,	837	634	12	541	5
" 3,				1,057	651	489	13,	1,063	661	-	555	-
" 4,				1,039	816	651	13,	1,043	824	3	677	-
" 5,				807	566	432	13,	812	581	2	525	1
" 6,				467	348	289	13,	470	353	21	298	5
City,				5,501	3,863	2,996	-	5,537	3,938	38	3,362	11
J	Bostor	v.					1911.					
Vard 1,	Precin	ct 1,		629	380	288	Jan. 10,	629	381	38	190	21
" 1,	"	2,		587	363	278	10,	587	361	73	183	35
" 1,	**	3,		886	582	474	10	886	579	97	330	37
" 1,	14	4,		876	565	449	10,	876	562	<b>5</b> 3	296	20
" 1,	**	5,		967	584	458	10,	967	582	62	303	20
" 1,	**	6,		1,187	527	429	10,	1,187	506	11	274	4
1,	**	7,		1,149	696	551	10,	1,149	693	46	386	12
" 1,	**	8,		1,205	803	649	10,	1,205	803	27	431	s
" 1,	**	9,		829	527	441	10,	829	525	19	334	13
Ward,				8,315	5,027	4,017	-	8,315	4,992	426	2,727	170
Ward 2,	Precir	net 1,		832	390	308	Jan. 10,	832	391	15	207	1
" 2,	**	2,		666	298	232	10,	666	296	8	149	2
" 2,	**	3,		768	391	312	10,	768	391	14	225	3
·· 2,	""	4,		745	321	258	10,	745	320	17	198	3
·· 2,		5,		660	339	277	10,	660	338	10	180	4
·· 2,	**	6,		688	468	356	10,	688	465	23	228	6
·· 2,		7,		1,271	589	484	10,	1,271	591	13	335	4
2,	**	8,		1,015	470	388	10,	1,015	475	22	269	$\epsilon$
Ward,				6,645	3,266	2,615		6,645	3,267	122	1,791	20

Number of Assessed Polls, Registered Voters and Persons who Voted at Elections — Continued.

				$\frac{STAT}{Nc}$	E ELECT v. 8, 19	10N,		Сіту	ELECT	on, 1911.		
CITIES AND VC	s, Wa DTING NCTS.	rds Pre-		As- sessed Polls.	Regis- tered Voters.	Persons who voted.	Date of Elec-	As- sessed Polls.		stered ers.		ns who
				Male.	Male.	Male.	tion.	Male.	Male.	Female.	Male.	Female
Возто	N (	Con.										
Vard 3, P		t 1,	٠	661	469	374	Jan. 10,	661	467	54	283	32
3,	44	2,		730	529	411	10,	730 .	527	71	278	23
" 3,	**	3,		682	491	414	10,	682	497	102	343	4
" 3,	**	1,		789	534	430	10,	789	537	82	338	3
" 3,	**	5,	٠	819	556	481	10,	819	567	91	350	3
" 3,	**	6,		586	381	324	10,	586	380	81	253	2
Ward,		•		4,267	2,960	2,434	-	4,267	2,975	481	1,845	19
Vard 4, P	recine	et 1,		628	448	352	Jan. 10,	628	449	67	278	1
., 4,	4.4	2,		720	389	277	10,	720	388	26	209	1
" 4,	**	3,		874	467	376	10,	874	466	72	266	2
" 4,		4,		673	381	300	10,	673	380	59	214	:
" 4,	**	5,		648	338	275	10,	648	336	40	203	:
" 4,	**	6,		673	288	220	10,	673	286	22	155	1
Ward,				4,216	2,311	1,800	-	4,216	2,305	286	1,325	9
Ward 5, P	recin	et 1,		730	418	316	Jan. 10,	730	417	42	253	
·· 5,	**	2,		804	579	488	10,	804	577	96	401	
·· 5,	**	3,		688	383	292	10,	688	383	31	241	
" 5,	14	4,		451	275	208	10,	451	274	33	137	
" 5,		5,		762	434	350	10,	762	433	55	304	ļ
" 5,	**	6,		677	339	283	10,	677	339	28	241	,
Ward,				4,112	2,428	1,937	-	4,112	2,423	285	1,577	1
Ward 6, F	recin	et 1.		1,273	187	160	Jan. 10,	1,273	187	6	107	
6,	64	2,		1,518	312	264	10,	1,518	308	13	148	
" 6,	14	3,		1,414	307	248	10,	1,414	307	15	176	
" 6,	**	4,		1,504	316		10,	1,504	318	4	186	
" 6,	"	5,		1,758	374	į	10,	1,758	375	19	207	
" 6,	**	6,		754	381		10,	754	386		204	
·· 6,	14	7,		1,597	390		10,	1,597	382		234	
" 6,	"	ς,		1,077	217		10,	1,077	217		133	
Ward,		٠,	٠	10,895	2,484			10,895	2,480		1,395	-

Number of Assessed Polls, Registered Voters and Persons who Voted at Elections — Continued.

					STAT N	re Elect	rion, 10.		Сіт	Y ELECT	1911.		
Ci	8, Precinct 1, 8, " 2, 8, " 3, 8, " 4, 8, " 5, 8, " 6,				As- sessed Polls.	Regis- tered Voters.	Persons who voted.	Date of Elec-	As- sessed Polls.		stered ters.		ns who
					Male.	Male.	Male.	tion.	Male.	Male.	Female.	Male.	Female
Ве	osto	on — (	Con.										
					412	126	105	Jan. 10,	412	126	13	74	4
"	7,	41	2,		911	259	202	10,	911	258	28	128	12
"	7,	**	3,		1,247	431	357	10,	1,247	428	33	218	15
	7,		4,		1,095	324	242	10,	1,095	319	12	179	6
**	7,	**	5,		1,005	352	297	10,	1,005	349	35	195	8
**	7,	**	6,		899	291	236	10,	899	292	15	165	4
Ware	d,				5,569	1,783	1,439	-	5,569	1,772	136	959	49
Ward 8	8. P	recinc	t 1.		1,388	533	457	Jan. 10,	1,388	540	4	338	_
					2,130	637	497	10,	2,130	586	10	358	8
		6.4			1,436	639	510	10,	1,436	650	29	347	18
		++			1,566	657	558	10,	1,566	663	25	383	14
		.,			1,520	442	385	10,	1,520	451	16	268	10
" 8	8,	**			1,592	646	554	10,	1,592	657	24	416	16
Ware	d,				9,632	3,554	2,961	-	9,632	3,547	108	2,110	66
1.						100	940					010	_
				•	1,645	468	368	Jan. 10,	1,645	470	11	213	5
,	,			•	1,495	578	456	10,	1,495	577	22	298	7
					1,439	305	248	10,	1,439	306	4	143	2
;	9,	"	4,	•	1,160	546	432	10,	1,160	544	12	262	3
	9,		5,	•	1,304	554	402	10,	1,304	558	27	219	9
:	9,	.,	6,		1,002	511	394	10,	1,002	512	24	256	13
·	9,	.,	7,	٠	680	435	353	10,	680	436	13	224	7
Ware	Ι,	•	•	٠	8,725	3,397	2,653	-	8,725	3,403	113	1,615	46
Ward 1	10, 1	?recin	et 1,		772	268	205	Jan. 10,	772	268	9	143	6
·· i	10,		2,		765	333	252	10,	765	333	19	159	9
" 1	10,		3,		927	308	235	10,	927	310	28	161	14
'' 1	10,	14	4,		836	319	228	10,	836	318	23	130	10
" 1	10,	4.4	5,		715	248	163	10,	715	247	10	90	4
'' 1	10,	**	6,		1,101	385	274	10,	1,101	386	26	145	17
1	ю,	"	7,	١.	1,414	753	594	10,	1,414	751	98	378	58

Number of Assessed Polls, Registered Voters, and Persons who Voted at Elections — Continued.

			Sta N	re Etec ov. 8, 19	rion, 010.		Ст	Y ELEC	rion, 1911		
CITIES AND VO			As- sessed Polls.	Regis- tered Voters.	Persons who voted.	Date of Elec-	As- sessed Polls.	Regi Vo	stered ters.		ns who ted.
			Male.	Male.	Male.	tion.	Male.	Male.	Female.	Male.	Γemale
Возто	v — (	Con.						]			
Ward 10, P	recin	et 8, .	1,451	738	558	Jan. 10,	1,451	739	74	334	50
" 10,	**	9, .	1,111	681	542	10,	1,111	672	114	340	100
Ward,			9,092	4,033	3,051	-	9,092	4,024	401	1,880	. 268
Ward 11, P	recin	et 1, .	993	507	388	Jan. 10,	993	507	65	239	45
" 11,	44	2, .	1,144	341	257	10,	1,144	340	10	156	2
" 11,	4.4	3, .	1,070	459	378	10,	1,070	461	92	<b>26</b> 0	60
" 11,	"	4, .	702	510	426	10,	702	505	187	329	140
" 11,	**	5, .	415	338	300	10,	415	335	151	235	110
" 11,	**	6, .	300	227	198	10,	300	226	99	150	72
" 11,	* 4	7, .	528	362	309	10,	528	359	142	213	97
" 11,	**	8, .	487	386	334	10,	487	384	170	262	118
" 11,	44	9, .	1,093	762	604	10,	1,093	755	164	384	113
Ward,			6,732	3,892	3,194	-	6,732	3,872	1,080	2,228	757
Ward 12, P	recin	et 1, .	1,508	681	512	Jan. 10,	1,508	684	85	257	45
" 12,	4.4	2, .	1,085	554	426	10,	1,085	557	97	232	60
" 12,	**	3, .	829	361	272	10,	829	360	32	162	19
" 12,	"	4, .	1,320	619	473	10,	1,320	616	39	281	24
" 12,	4.6	5, .	1,136	502	352	10,	1,136	503	24	208	16
" 12,	**	6, .	1,292	632	492	10,	1,292	646	25	340	11
" 12,	**	7, .	1,345	497	412	10,	1,345	500	48	272	30
Ward,			8,515	3,846	2,939	-	8,515	3,866	350	1,752	205
Ward 13, P <sub>1</sub>	recino	et 1, .	902	355	280	Jan. 10,	902	351	14	210	1
" 13,		2, .	783	332	259	10,	783	329	12	162	2
" 13,	**	3, .	863	283	216	10,	863	282	9	153	4
" 13,	* 4	4, .	827	382	313	10,	827	384	17	236	9
" 13,	**	5, .	927	395	319	10,	927	398	24	248	10
" 13,	**	6, .	780	343	290	10,	780	344	27	214	8
13,	"	7, .	822	443	350	10,	822	444	11	244	6
" 13,	**	8, .	781	421	304	10,	781	421	20	204	3
Ward,			6,685	2,954	2,331		6,685	2,953	134	1,671	43

Number of Assessed Polls, Registered Voters and Persons who Voted at Elections — Continued.

				Stat No	E ELECT	10N, 10.		Сіт	Y ELECT	ion, 1911.		
AND V	es, Wa oting cincts.	rds Pre-	se	As- essed Polls.	Registered Voters.	Persons who voted.	Date of Elec-	As- sessed Polls.	Regis Vo	stered ters.	Person	ns who ted.
			3	Iale.	Male.	Male.	tion.	Male.	Male.	Female.	Male.	Female.
Bost	on — (	Con.										
Ward 14,	Precin	et 1,	.	1,018	585	451	Jan. 10,	1,018	576	49	336	28
" 14,	**	2,		820	540	423	10,	820	536	26	308	14
" 14,	**	3,		553	440	344	10,	553	440	55	252	27
" 14,	**	4,		733	543	419	10,	733	532	69	305	37
" 14,	**	5,		949	637	475	10,	949	631	87	343	45
" 14,	"	6,	.	743	495	391	10,	743	502	65	257	33
" 14,		7,	-	850	576	471	10,	850	579	58	320	28
" 14,	"	8,		988	669	508	10,	988	667	73	379	31
Ward,				6,654	4,485	3,482	-	6,654	4,463	482	2,500	243
Ward 15,	Precin	ict 1,		558	314	215	Jan. 10,	558	313	15	132	1
" 15,	"	2,		860	542	431	10,	860	542	48	270	14
" 15,	**	3,		813	522	397	10,	813	522	56	274	25
" 15,	"	4,		622	410	292	10,	622	409	58	212	27
" 15,	"	5,		696	504	419	10,	696	504	76	301	37
" 15,	* *	6,		713	493	369	10,	713	490	92	262	39
" 15,	**	7,		984	641	463	10,	984	640	77	325	41
" 15,		8,		726	499	391	10,	726	497	49	292	20
Ward,				5,972	3,925	2,977	-	5,972	3,917	471	2,068	204
Ward 16,	Precin	et 1.		656	407	298	Jan. 10,	656	407	45	187	11
" 16,		2,		1,081	- 695	518	10,	1,081	695	33	319	11
" 16,	**	3,		1,338	928	711	10,	1,338	932	54	437	22
" 16,	**	4,	- 1	1,108	727	557	10,	1,108	727	76	317	37
" 16,	**	5,		1,017	652	509	10,	1,017	655	41	318	26
11 16,	**			903	651	525	10,	903	648	130	352	76
" 16,	**	7,		1,249	763	606	10,	1,249	763	52	373	25
Ward,				7,352	4,823	3,724	-	7,352	4,827	431	2,303	208
Ward 17,	Precir	net 1.		795	383	286	Jan. 10,	795	388	_	200	_
1 17		2,	.	610	413	332	10,	610	413	12	239	7
17.	**	3,		688	425	349	10,	688	427	53	232	33
17.	**	4,		961	682	564	10,	961	684	80	380	48
			1		002	001	20,	"		1		1

Number of Assessed Polls, Registered Voters and Persons who Voted at Elections — Continued.

					STAT No	е Егест ov. 8, 19	10N, 10.		Сіт	Y ELECT	ion, 1911		
A N	D V	s, War oting incts.	rds Pre-		As- sessed Polls.	Regis- tered Voters.	Persons who voted.	Date of Elec-	As- sessed Polls.		stered ters.		ns who ted.
					Male.	Male.	Male.	tion.	Male.	Male.	Female.	Male.	Female.
1	Bosto	ox — (	on.								ļ		
Ward	17,	Precin	ct 5,		639	413	340	Jan. 10,	639	416	26	211	11
"	17,	**	6,		596	319	265	10,	596	319	9	172	5
**	17,	**	7,		788	503	438	10,	788	503	26	291	7
**	17,	**	8,		1,218	715	599	10,	1,218	717	19	386	4
44	17,	**	9,		786	530	449	10,	786	526	37	289	16
Wa	rd,				7,081	4,383	3,622	-	7,081	4,393	262	2,400	131
Ward	18,	Precin	ct 1,		984	560	405	Jan. 10,	984	561	24	273	8
**	18,	**	2,		1,088	522	352	10,	1,088	523	12	206	2
44	18,	**	3,		1,125	578	384	10,	1,125	582	27	202	13
**	18,		4,		1,357	651	434	10,	1,357	649	24	263	10
"	18,	**	5,		942	574	428	10,	942	571	14	338	2
61	18,	**	6,		1,204	731	575	10,	1,204	730	56	432	25
We	rd,				6,700	3,616	2,578	-	6,700	3,616	157	1,714	60
Ward	ł 19,	Precin	et 1.		1,223	700	522	Jan. 10,	1,223	706	47	347	13
	19,	**	2,		728	403	286	10,	728	405	43	204	12
"	19,	41	3,		940	<b>5</b> 75	444	10,	940	572	73	316	27
	19,		4,		896	546	425	10,	896	545	46	319	11
"	19,	**	5,		739	408	306	10,	739	408	46	219	17
	19,		6,		916	570	438	10,	916	569	62	338	25
41	19,		7,		902	688	566	10,	902	686	97	434	30
44	19	**	8,		1,066	711	584	10,	1,066	711	58	416	21
	19,	**	9,		1,021	567	431	10,	1,021	569	19	333	11
Wε	ırd,				8,431	5,168	4,002		8,431	5,171	491	2,926	167
Wor	1 20	Preein	of 1		995	697	550	Jan. 10,	995	693	77	359	46
11	20,	* 1 CC III	2,		1,019	787	628	10,	1,019	788	60	398	
"	20,	44			1,019	806	605	10,	1,080	807	114	400	1
"	,	**	3,	٠	1	902	718		1,190	899	146	477	
	20,		4,		1,190			10,		719	49	393	1
	20,	"	5,	٠	1,056	718	557	10,	1,056			427	
	20,	"	6,		1,422	1,024	743	10,	1,422	1,021	54		
••	20,		7,	٠	987	784	616	10,	987	780	116	378	49

Number of Assessed Polls, Registered Voters and Persons who Voted at Elections — Continued.

			STA	TE ELEC	710N, 910.		Ст	Y ELECT	rion, 1911		
CITIES AND VO			As- sessed Polls.	Regis- tered Voters.	Persons who voted.	Date of Elec-	As- sessed Polls.	Regi Vo	stered ters.		ns who ted.
			Male.	Male.	Male.	tion.	Male.	Male.	Female.	Male.	Female
Возто	N (	Con.									
Ward 20, I	Precir	et 8,	. 1,011	818	674	Jan. 10,	1,011	815	208	391	116
" 20,		9,	. 922	697	560	10,	922	697	62	334	23
'' 20 <b>,</b>	44	10,	. 997	841	680	10,	997	837	120	395	51
" 20,	**	11,	. 1,004	666	519	10,	1,004	667	50	309	27
·· 20,	14	12,	. 943	689	546	10,	943	687	62	331	58
·· 20,	11	13,	. 900	635	473	10,	900	634	50	252	22
" 20,	**	14,	. 1,249	919	727	10,	1,249	912	76	463	29
" 20,	44	15,	. 1,002	636	489	10,	1,002	637	53	289	25
Ward,		•	. 15,777	11,619	9,085	-	15,777	11,593	1,297	5,596	629
Ward 21, F	recin	ct 1,	. 891	573	444	Jan. 10,	891	572	77	281	39
" 21,	14	2,	. 709	468	378	10,	709	467	48	219	20
" 21,	**	3,	. 742	501	379	10,	742	505	74	248	39
" 21,		4,	. 734	534	412	10,	734	536	95	270	50
" 21,	"	5,	. 866	585	439	10,	866	587	60	273	29
21,	**	6,	. 711	505	402	10,	711	505	101	253	58
" 21,		7,	. 850	566	449	10,	850	565	66	285	24
" 21,	.,	8,	. 749	541	441	10,	749	541	108	290	52
" 21,	**	9,	. 660	522	410	10,	660	523	128	266	59
" 21,		10,	. 645	439	341	10,	645	437	44	205	18
" 21,	44	11,	. 669	509	412	10,	669	506	ss	260	50
" 21,	"	12,	. 529	352	281	10,	529	351	58	191	35
Ward,			. 8,755	6,095	4,788	-	8,755	6,095	947	3,041	473
Ward 22, I	reeir	et 1,	. 1,241	909	753	Jan. 10,	1,241	910	88	514	36
" 22,	**	2,	. 1,220	709	565	10,	1,220	711	31	399	9
11 22,	4.5	3,	. 824	491	379	10,	824	490	7	267	1
" 22,	**	4,	. 1,293	837	656	10,	1,293	840	68	403	31
·· 22,	**	_	. 1,218	714	555	10,	1,218	714	27	366	13
" 22,	14		. 847	653	518	10,	847	652	108	336	59
4 22,	"	-	. 850	582	475	10,	850	588	122	319	92
" 22,	**	8,	. 1,097	701	560	10,	1,097	702	67	391	35
Ward,		•	8,590	-	4,461		8,590	5,607	518	2,995	276

Number of Assessed Polls, Registered Voters and Persons who Voted at Elections — Continued.

					TE ELEC			Cı	TY ELEC	rion, 1911		
AND V	S, WA	Pre	-	As- sessed Polls.	Regis- tered Voters	Persons who voted.	Date of Elec-	As- sessed Polls.		stered ters.		ns who
				Male.	Male.	Male.	tion.	Male.	Male.	Female.	Male.	Female
Возте	os — (	Con.										
Ward 23, 1		ct 1,	٠	552	408	360	Jan. 10,	552	405	114	257	77
" 23,	* *	2,		987	662	564	10,	987	660	33	366	23
" 23,		3,	٠	785	446	383	10,	785	448	18	256	8
" 23,	**	4,		1,181	854	699	10,	1,181	854	58	446	33
" 23,	**	5,		1,301	995	778	10,	1,301	994	97	514	30
" 23,	**	6,		1,284	984	781	10,	1,284	984	98	504	39
" 23,	4.4	7,		903	733	649	10,	903	739	118	522	83
" 23,	"	8,		864	689	591	10,	864	687	180	438	104
" 23,	**	9,		579	412	328	10,	579	409	26	198	9
Ward,				8,436	6,183	5,133	-	8,436	6,180	742	3,501	406
Ward 24, F	recin	et 1,		758	514	410	Jan. 10,	758	514	31	298	15
" 24,	+ 4	2,		813	512	406	10,	813	511	66	221	23
" 24,	* *	3,		867	625	485	10,	867	625	74	281	31
" 24,	**	4,		761	605	500	10,	761	602	88	257	26
" 24,	**	5,		787	607	494	10,	787	604	89	288	39
" 24,	**	6,		681	499	435	10,	681	498	59	307	14
" 24,	**	7,		815	624	514	10,	815	620	94	324	43
" 24,		8,		1,239	854	648	10,	1,239	853	50	361	32
" 24,	**	9,		1,216	784	614	10,	1,216	786	31	362	8
" 24,	**	10,		964	639	518	10,	964	637	81	334	30
" 24,	64	11,		773	607	494	10,	773	607	100	306	45
" 24,	**	12,		983	667	507	10,	983	668	75	300	33
Ward,				10,657	7,537	6,025	-	10,657	7,525	838	3,639	339
Vard 25, P	recine	et 1,		1,326	804	625	Jan. 10,	1,326	804	62	265	23
" 25,	**	2,		1,057	663	514	10,	1,057	662	111	276	49
" 25,	**	3,		983	705	564	10,	983	700	119	302	69
" 25,		4,		1,150	476	372	10,	1,150	478	24	202	4
" 25,	44	5,		850	658	543	10,	850	655	93	356	49
" 25,	**	6,		1,550	976	788	10,	1,550	976	113	424	66
" 25,	"	7,		911	679	568	10,	911	682	102	388	58
Ward,				7,827	4,961	3,974		7,827	4,957	624	2,213	318
City,				195,632	110,326	87,241		195,632	110,223	11,269	57,771	5,530

Number of Assessed Polls, Registered Voters and Persons who Voted at Elections — Continued.

					Stat No	e Elector. 8, 1:	rion, 10.		Сіт	Y ELECT	ron, 1910.		
	o Ve	s, Wa DTING NCTS.			As- sessed Polls.	Regis- tered Voters.	Persons who voted.	Date of Elec-	As- sessed Polls.	Regi Vo	stered ters.		ns who te l.
					Male.	Male.	Male.	tion.	Male.	Male.	Γemale.	Male.	Female
	D												
Ward		ockto recino			1,248	704	517	Dec. 6,	1,261	751	13	611	6
44	1,		В,		1,301	987	799	6,	1,304	1,013	22	861	3
**	2,	**	Α,		920	620	500	6,	923	641	19 .	548	3
"	2,		В,		1,177	892	727	6,	1,181	914	11	782	4
"	3,		Α,		1,498	1,033	868	6,	1,499	1,062	17	917	4
	3,	"	В,		1,121	775	597	6,	1,121	796	18	655	3
44	4,	**	Α,		996	649	538	6,	999	661	30	553	
"	4,	"	В,		1,049	698	580	6,	1,051	718	15	604	. 1
	5,	"	Α,		1,062	557	414	6,	1,069	582	14	500	-
**	5,	**	В,		1,282	819	614	6,	1,284	837	s	695	-
4.4	6,	44	Α,		1,114	563	442	6,	1,123	595	11	507	
"	6,	"	В,		1,872	885	666	6,	1,875	939	12	794	
4.6	7,		Α,		1,152	792	611	6,	1,156	831	20	704	(
4.	7,	**	В,		1,270	796	618	6,	1,271	825	12	647	-
Cit	у,				17,062	10,770	8,521	-	17,117	11,165	222	9,378	4:
		IBRID				!						201	
		recin		٠	830	427	315	Mar. 15,	799	467	16	391	
4.6	1,	41	2,	•	800	404	312	15,	786	441	12	348	1
**	2,	4.6	1,		936	502	350	15,	893	523	24	397	1
4.6	2,	**	2,	•	657	387	293	15,	664	428	14	344	
**	3,	**	1,	٠	950	374	268	15,	968	406	25	317	
**	3,	"	2,		571	294	244	15,	609	343	15	277	1
**	3,	44	3,	٠	789	411	306	15,	791	459	12	334	
**	3,	**	4,	٠	678	349	274	15,	689	389	11	310	
**	4,	"	1,	٠	769	289	207	15,	778	342		257	
**	4,	**	2,		646	351	250	15,	690	351	26	261	
**	4,	**	3,		777	351	266	15,	770	373	20	296	
**	4,	"	4,		711	378	305	15,	727	395	38	305	
44	5,	"	1,		656	414	323	15,	665	418	24	302	
**	5,	"	2,		670	455	362	15,	696	445	39	351	
44	5,	**	3,		596	455	386	15,	590	<b>45</b> 3	108	347	
4.4	5,	**	4,		668	414	349	15,	576	418	99	305	

Number of Assessed Polls, Registered Voters and Persons who Voted at Elections — Continued.

				STA'	re Electov. S, 19	E10N, 10.		Сіт	<b>у</b> Елест	ion, 1910		
CITI AND V	ES, W OTING	7 Pre	:-	As- sessed Polls.	Regis- tered Voters.	Persons who voted.	Date of Elec-	As- sessed Polis.		stered ters.	Perso vo	ns who ted.
				Male.	Male.	Male.	tion.	Male.	Male.	Female.	Male.	Female
Самв			n.									
Ward 6,	Precin		٠	1,335	398	280	Mar. 15,	1,174	426	14	271	-
" 6,		2,		947	431	339	15,	886	462	33	291	
" 6,	**	3,	٠	835	480	389	15,	810	512	47	383	-
" 6,	"	4,		710	471	390	15,	691	489	64	364	3
" 7,		1,		642	455	356	15,	679	468	62	349	-
" 7,	**	2,		654	431	331	15,	652	438	23	319	-
" 7,	4.	3,		666	484	403	15,	677	529	95	380	1
" 7,	**	4,		640	415	312	15,	624	415	31	303	-
" 8,	**	1,		635	443	347	15,	673	487	129	340	8
" 8,	**	2,		658	497	401	15,	681	524	132	364	1
" 8,	"	3,		816	534	404	15,	815	565	36	423	_
9,	**	1.		779	554	443	15,	764	576	186	440	12
" 9,	**	2,		673	527	424	15,	665	525	154	401	9
" 9,	**	3,		701	515	418	15,	654	495	78	395	2
" 10.	**	1,		610	473	413	15,	615	464	152	340	. 8
" 10,	**	2.		581	424	371	15,	559	419	112	311	9
			•	556	358	293	15,	512	365	43	293	4
" 10,	44	3,	•						538	56	425	2
" 11,	"	1,	•	856	547	457	15,	827				1
" 11,		2,		921	548	457	15,	883	528	32	411	1
11,	**	3,	٠	886	447	358	15,	864	468	47	382	
City,	٠			26,805	15,687	12,396	-	26,396	16,344	2,013	12,327	75
Ci	HELSE.	A.*						· ·				
Ward 1,	Precin	ct 1,	٠	1,356	393	328	-		-	1	-	-
" 1,	**	2,		491	259	251	-	-	-	1	-	-
" 2,	**	1,		1,723	620	565	-	- 1	-	4	-	-
" 2,		2,		639	228	209	-	-	-	2	-	2
" 3,	**	1,		458	306	284	-	-	-	8	-	-
" 3,		2,		1,004	650	584	-	-	-	6	-	-
4,	**	1,		361	155	131	-	-	_	2	-	-
' 4,		2,		1,089	657	583	_	_	-	11	_	1
" 5,	**	1,		994	805	701	_		_	23	_	1
" 5,		2,		852	660	571	_	_	_	7	_	_
City,		-,		8,967	4,733	4,207				65		4

<sup>\*</sup> No city election, see chap. 559, Acts 1908, voted for member of board of control, school committee and on the question of granting licenses for the sale of intoxicating liquors at State election, Nov. 8, 1910.

Number of Assessed Polls, Registered Voters and Persons who Voted at Elections — Continued.

				STAT	TE ELECT DV. 8, 19	rion, 10.		Сіт	Y ELECT	non, 19 <b>1</b> 0		
CITIES, AND VOT	ENG			As- scssed Polls.	Regis- tered Voters.	Persons who voted.	Date of Elee-	As- sessed Polls.	Regis	stered ters.	Perso:	ns who ted.
				Male.	Male.	Male.	tion.	Male.	Male.	Female.	Male.	Female
Снісо	OPEE	· ·								:		
Ward 1,			٠	879	328	242	Dec. 13,	879	330	4	300	-
" 2,				743	401	323	13,	743	409	31	365	-
" 3,				1,013	277	204	13,	1,013	297	30	261	-
" 4,				999	539	406	13,	999	549	71	463	-
" 5,				1,278	669	526	13,	1,278	684	58	589	-
6,				682	376	315	13,	682	380	33	343	-
" 7, Pre	eine	t A,		1	349	280	13,	1	374	35	343	-
7,	4.6	В,		976	149	116	13,	976	158	4	151	_
City,				6,570	3,088	2,412	-	6,570	3,181	266	2,815	_
Eve	RETT				•	1						
Ward 1,				1,232	628	507	Dec. 13,	1,234	636	27	388	-
" 2, Pre	cinc	t 1,		1,099	589	455	13,	1,102	596	35	349	19
·· 2,	44	2,		671	370	278	13,	672	374	14	202	4
" 3,	44	1,		1,300	767	581	13,	1,301	780	60	411	22
" 3,		2,		1,115	563	429	13,	1,117	567	23	288	8
" 4,				1,199	681	<b>51</b> 8	13,	1,199	685	29	366	3
., 5,				1,197	630	490	13,	1,198	635	61	435	28
" 6,	_			1,506	938	773	13,	1,513	955	126	576	33
City,		·	•	9,319	5,166	4,031		9,336	5,228	375	3,015	117
FALL	r Rivi	- 10	•	0,020	.,	-,0						
Ward 1, Pre				1,226	619	511	Dec. 6,	1,226	636	49	526	25
" 1,		В,		1,940	807	679	6,	1,941	826	49	695	24
" 1,	**	C,		1,005	759	635	6,	999	787	160	668	89
" 1,	4.6	D,		1,070	602	480	6,	1,068	622	129	512	63
		Α,		1,936	901	761	6,	1,936	919	92	786	32
	* 4	В,		1,217	834	694	6,	1,217	860	128	701	44
·	4.6	Α,		2,606	853	669	6,	2,606	876	77	746	17
•	4 4	В,	•	1,380	455	361	6,	1,380	477	35	399	8
		Α,		1,298	559	443	6,	1,298	567	124	482	70
•		В.		1,281	785	630	6,	1,282	827	104	697	32
		ъ, С,	•	957	657	552	6,	956	681	137	578	61
4,			•		797	620	6,	2,117	831	76	690	22
θ,	4	Α,		2,116						58	398	8
υ,		В,	٠	1,161	440	344	6,	1,167	458			
6,		Α,		2,350	980	837	6,	2,350	1,018	96	917	19

Number of Assessed Polls, Registered Voters and Persons who Voted at Elections — Continued.

						TE ELEC OV. 8, 18			Сіт	<b>у</b> Егест	ion, 1910		
А	ADA.	es, W otino	: Pri	E-	As- sessed Polls.	tered	Persons who voted.	Date of Elec-	As- sessed Polls.	Regi Vo	stere l ters.		ns who
					Male.	Male.	Male.	tion.	Male.	Male.	Female.	Male.	Female
		River Precin			1 005	620	ent	Dec. 6,	1.04		0.1		0.4
11411		r recin		•	1,885	830	694	,	1,884	857		751	34
4.6	7, 7,		A,		1,157	495	383	6,	1,157	511	47	421	15
**		6.6	В,		997	731	609	6,	978	754	239	634	79
	8,		Α,		1,379	859	697	6,	1,378	884	118	757	20
	S,		В,		1,213	1,006	838	6,	1,212	1,020	341	850	115
	9,		Α,	٠	912	741	610	6,	913	758	146	618	49
4.6	9,	**	В,		1,247	574	463	6,	1,246	587	46	484	19
4.6	9,	4.6	C,		1,511	638	509	6,	1,510	658	48	556	12
Ci	ty,				31,844	15,922	13,019	-	31,821	16,414	2,380	13,866	857
		снвст	RG.		1				1.				
War				•	1,585	1,022	825	Dec. 6,	1,592	1,057	246	902	1
	2,				3,035	1,154	960	6,	3,045	1,193	155	1,013	20
1.6	3,	٠	٠	٠	1,738	843	729	6,	1,743	863	156	746	78
4.4	4,				1,261	794	681	6,	1,271	825	88	713	4
6.6	5,				1,158	876	699	6,	1,166	903	137	755	7
4.4	6,				1,886	1,070	869	6,	1,891	1,115	259	948	126
Ci	ty,				10,663	5,759	4,763	-	10,708	5,956	1,041	5,077	236
	GLO	CEST	ER.										
Varc	i 1, P	recino	et 1,		824	676	461	Dec. 6,	827	682	-	564	-
1.4	2,	* 4	1,		1,429	813	568	6,	1,436	827	2	693	-
"	3,	4 .	1,	.	1,320	696	511	6,	1,326	701	4	559	1
4.6	4,	4.4	1,		881	483	356	6,	890	485	9	396	-
4.4	5,	* *	1,		1,184	840	639	6,	1,195	861	9	730	-
1.6	6,		1,	. +	681	512	401	6,	683	526	1	4.14	-
	6,	6.6	2,		280	250	206	6,	280	252	1	217	_
4.4	7,	**	1,	. !	564	366	278	6,	566	367	_ '	290	_
4.4	8,		1,		110	79	64	6,	112	84	_ 1	78	_
	8,	4.1	2,		195	160	122	6,	195	165	- 1	133	_
4.6	8.		3,		169	129	86	6,	170	131	_	112	_
Cit	- ,				7,637	5,004	3,692		7,680	5,081	26	4,216	1
		ERHII	J.,	- 1	.,	-,	0,000		.,500	0,001	20	1,210	•
Vard					1,142	633	481	Dec. 6,	1,142	658	21	574	7
4.4	2,				899	634	518	6,	899	644	71	552	14
66	3,				1,470	614	523	6,	1,470	639	31	566	4

Number of Assessed Polls, Registered Voters and Persons who Voted at Elections — Continued.

					Stat No	те Егест ov. 8, 19	10N,		Сіт	Y ELECT	ion, 1910.		
	D V	S, WA OTING INCTS.			As- sessed Polls.	Regis- tered Voters.	Persons who voted.	Dute of Elec-	As- sessed Polls.	Regi Vo	stered ters.	Person	ns who ted.
					Male.	Male.	Male.	tion.	Male.	Male.	Female.	Male.	Female
На	VER	HILL -	- Con	١.									
Ward	4,				1,291	990	649	Dec. 6,	1,291	1,005	66	819	4
4.6	5, I	recine	t 1,		1,375	518	352	6,	1,375	531	12	435	5
44	5,	**	2,		996	648	446	6,	996	656	13	529	5
"	5,	"	3,		1,690	837	581	6,	1,690	851	16	727	4
**	6,	"	1,		839	679	503	6,	839	688	45	587	10
**	6,	**	2,		719	527	415	6,	719	535	13	486	1
"	6,		3,		654	550	397	6,	654	556	44	477	19
"	7,	**	1,		1,078	790	524	6,	1,078	805	90	684	5
**	7,	**	2,		769	556	364	6,	769	570	53	470	6
Cit	у,				12,922	7,976	5,753	-	12,922	8,138	475	6,906	84
	H	OLYOK	v								3		
Ward		Precinc			982	364	301	Dec. 6,	983	369	54	337	_
**	1,	**	В,		1,132	604	488	6,	1,141	610	82	542	_
**	2,	**	Α,		1,369	513	396	6,	1,382	532	39	465	_
	2,	44	В,		1,052	437	346	6,	1,070	469	38	408	-
**	3.	**	Α,		1,130	874	672	6,	1,133	887	253	780	2
**	3,	**	В,		1,038	438	345	6,	1,043	454	32	377	_
**	4,	**	Α,		1,489	313	255	6,	1,491	326	20 .	300	2
44	4,	**	В,		749	429	348	6,	759	448	58	400	1
**	5.	**	Α,		698	470	376	6.	706	480	145	418	7
**	5,	**	В,		746	530	436	6,	752	545	208	468	8
**	6,	"	Α,		1,126	603	468	6,	1,132	627	131	505	1
**	6,	"	В,	•	1,044	623	515	6,	1,052	636	171	547	6
**	7,	**	Α,	•	987	823	672	6,	991	837	236	699	11
	7,	**	В,		949	699	558	6,	951	718	288	610	11
Cit					14,491	7,720*		-	14,586	7,938	1,755	6,856	49
	Ļл	WREN	Œ.										
Ward	11, 1	Precin	et 1,		1,021	680	533	Dec. 6,	1,023	689	- 1	502	_
**	1,	**	2,		. 2,266	452	338	6,	2,271	464	-	333	-
**	1,	**	3,		1,066	661	520	6,	1,072	670	-	476	-
**	2,	••	4,		929	431	303	6,	938	442	-	285	-
	2,		5,		1,251	587	404	6,	1,270	599	_	435	-

<sup>\*</sup> Including 20 male voters in district annexed to Holyoke under chap, 480, Acts of 1909.

Number of Assessed Polls, Registered Voters and Persons who Voted at Elections — Continued.

					STAT	re Electov. 8, 19	10X,		Сіт	ч Елест	10N, 1910.		
	vd V		ards Pre	:-	As- sessed Polls,	Regis- tered Voters.	Persons who voted.	Date of Elec-	As- sessed Polls.	Regi Vo	stered ters.	Perso vo	ns who ted.
					Male.	Male.	Male.	tion.	Male.	Male.	Female.	Male.	Femal
L	AWRI	ENCE	— Co	n.									
		recir		,	1,129	925	729	Dec. 6,	1,135	937	- 1	699	
63	3,		7,		1,344	489	361	6,	1,351	503	-	373	
4 4	3,	#4	s,		1,562	419	287	6,	1,567	431	-	331	
**	3,	4.4	9,		983	684	557	6,	986	692	_	577	
"	4,	4.6	10,		1,638	392	295	6,	1,645	403	1	282	
44	4,	4.1	11,		947	583	457	6,	948	591	-	435	
44	4,	14	12,		1,391	766	611	6,	1,396	776	-	598	
* *	5,	4+	13,		1,377	672	483	6,	1,390	687	-	493	
**	5,	**	14,		1,132	808	648	6,	1,136	814	_	528	
4.4	5,	44	15,		1,116	711	507	6,	1,123	720	-	480	
	6,	* *	16,		1,552	876	650	6,	1,554	889	-	621	
64	6,		17,		1,291	788	608	6,	1,293	793	_	574	
4.6	6,	**	18,		1,115	713	502	6,	1,116	718	_	444	
Cit	у,				23,110	11,637	8,793	-	23,214	11,818	1	8,466	
	Le	WEL	t										
ard	1, P	recin	et 1,		1,293	455	341	Dec. 13,	1,307	500	2	423	
**	1,	4.4	2,		845	593	490	13,	849	613	19	544	
"	1,	4.6	3,		676	509	431	13,	677	525	21	464	
* *	2,	**	1,		1,662	485	379	13,	1,678	513	3	449	
11	2,	**	2,		1,385	447	389	13,	1,401	470	4	432	
"	2,	4.4	3,		819	512	436	13,	832	528	6	487	
"	3,	**	1,		1,192	628	479	13,	1,201	657	5	558	
4.6	3,	**	2,	٠	1,060	664	525	13,	1,071	691	6	598	
4.4	3,	**	3,		829	662	529	13,	832	669	10	570	-
4.4	4,	4.6	1,		921	425	339	13,	929	445	2	382	
4.6	4,	**	$^2$ ,		788	471	406	13,	794	484	2	445	
44	4,	"	3,		711	544	451	13,	725	564	4	500	
44	5,		1,		915	377	311	13,	924	397	2	341	
	5,	44	2,		651	431	367	13,	659	447	-	400	
	5,	4.6	3,		797	519	451	13,	814	545	35	494	
	6,		1,		2,336	573	485	13,	2,340	593	24	529	
"	6,		2,		1,487	661	543	13,	1,490	685	12	605	
	6,	"	3,		1,203	505	418	13,	1,205	524	6	465	

Number of Assessed Polls, Registered Voters and Persons who Voted at Elections — Continued.

				Stat No	E ELECT	10.		Сіт	Y ELECT	ion, 1910		
CITIE AND VO	s, Wa oting incts.	Pre-		As- sessed Polls.	Regis- tered Voters.	Persons who voted.	Date of Elec-	As- sessed Polls.		stered ters.	Person	ns who
				Male.	Male.	Male.	tion.	Male.	Male.	Female.	Male.	Female
Low	ELL -	- Con										
Ward 7, P	recino	t 1,		687	550	443	Dec. 13,	690	555	102	469	-
" 7,	**	2,		734	545	458	13,	738	555	63	497	-
" 7,	**	3,		1,028	714	576	13,	1,035	731	76	645	-
" 8,	**	1,		735	611	485	13,	735	615	8	522	-
" 8,	"	2,		807	583	436	13,	808	594	4	520	-
" 8,		3,		956	618	442	13,	964	636	3	525	-
" 9,	"	1,		729	559	496	13,	737	575	51	521	-
9,	4.4	$^2$ ,		865	620	529	13,	877	642	43	543	-
" 9,	**	3,		878	629	546	13,	884	648	69	585	-
City,				26,989	14,890	12,181	-	27,196	15,401	582	13,513	16
u Ward 1, P	recino	et 1,		717	559	406	Dec. 13,	717	583	13	516	5
" 2,	**	1,		753	572	421	13,	753	591	15	524	5
" 2,	**	2,		793	554	419	13,	793	586	11	534	2
" 3,	**	1,		878	644	505	13,	878	675	37	593	12
" 3,	"	2,		1,058	825	614	13,	1,058	862	22	745	5
" 3,	**	3,		1,107	686	505	13,	1,107	737	13	654	3
·· 3,	**	4,		1,061	778	561	13,	1,061	828	23	711	11
" 3,		5,		1,173	769	564	13,	1,173	825	18	721	8
" 4,	**	1,		1,195	764	671	13,	1,195	797	54	700	26
4.	"	2,		1,678	729	501	13,	1,678	818	23	685	9
" 4,	"	3,		1,290	507	381	13,	1,290	562	9	477	3
" 4,	**	4,		1,593	1,001	760	13,	1,593	1,062	42	926	14
" 5,	**	1,		1,696	582	419	13,	1,696	631	8	555	4
" 5,	"	2,		1,707	766	566	13,	1,707	824	50	714	29
" 5,	**	3,		1,436	983	744	13,	1,436	1,018	49	905	26
" 5,	44	4,		1,283	878	668	13,	1,283	923	58	825	37
6,		1,		1,451	705	480	13,	1,451	760	14	662	4
·· 6,	"	2,		1,963	854	639	13,	1,963	894	13	783	5
" 6,		3,		1,227	693	547	13,	1,227	727	17	629	9
" 6,	**	4,		1,077	625	508	13,	1,077	641	12	570	8
" 6,	**	5,		1,909	640	510	13,	1,909	668	23	608	18
" 7.		1,	•	1,231	795	556	13,	1,231	828	16	724	7
City,			•	28,276	15,909	11,915		28,276	16,840	540	14,761	250

Number of Assessed Polls, Registered Voters and Persons who Voted at Elections — Continued.

			STAT	re Elec	T10N,		Сіт	Y Elect	riov, 1910		
AND V	es, War oting l incts.		As- sessed Polls.	Regis- tered Voters	Persons who voted.	Date of Elec-	As- sessed Polls.		stered ters.	Perso vote	ns who
			Male.	Male.	Male.	tion.	Male.	Male.	Female.	Male.	Female
М	ALDEN.										
Ward 1,			1,886	1,081	862	Dec. 13,	1,688	1,087	66	643	2
" 2, I	Precinct	i,	872	545	460	13,	874 .	567	_	499	-
" 2,	4.4	2,	734	422	364	13,	736	436	-	394	-
" 3,			1,520	1,064	857	13,	1,521	1,078	92	672	4
" 4, F	Precinct	1,	714	450	362	13,	714	456	37	341	-
" 4,	4.6	2,	942	517	402	13,	943	525	20	395	1
" 5,		1,	979	671	545	13,	980	675	62	469	5
" 5,	4 4	2,	835	493	391	13,	835	503	37	358	2
" 6,	44	1,	1,332	824	651	13,	1,332	834	47	586	1
" 6,	44	2,	572	330	259	13,	572	333	26	232	1
" 7,	"	1,	976	498	384	13,	976	506	59	396	2
" 7,	**	2,	1,116	356	283	13,	1,119	364	5	288	_
City,			12,278	7,251	5,820	-	12,290	7,364	451	5,273	18
MARL	BOROUG	н.									,
Ward 1,			660	534	455	Dec. 6,	660	527	-	465	-
" 2,			711	515	442	6,	711	519	-	429	_
<b>"</b> 3,			679	515	460	6,	679	519	250	439	180
" 4,			737	495	453	6,	737	499	46	437	1
" 5,			603	424	377	6,	603	434	-	373	_
" 6,			592	466	422	6,	592	472	-	404	-
" 7,			566	479	417	6,	566	480	-	418	-
City,			4,548	3,428	3,026	-	4,548	3,450	296	2,965	181
ME	EDFORD.		1								
Ward 1,			817	493	426	Dec. 13,	. 817	506	4	337	3
" 2,			980	651	537	13,	980	657	37	374	19
" 3,			699	519	446	13,	700	523	65	274	28
" 4, P	recinct	1,	629	397	346	13,	629	407	18	300	8
" 4,	**	2,	510	355	302	13,	510	374	7	283	-
" 5,			1,395	639	528	13,	1,395	646	6	385	_
" 6, P	recinct	1,	914	611	500	13,	914	613	28	241	12
" 6,	"	2,	200	133	108	13,	200	134	4	53	_
" 7,			423	221	172	13,	423	221	4	143	1
City,			6,567	4,019	3,365		6,568	4,081	173	2,390	71

Number of Assessed Polls, Registered Voters and Persons who Voted at Elections — Continued.

				Stat No	e Elector. 8, 19	rion, 10,		Сіт	Y ELECT	rion, 1910		
	ρV	s, W. otino incts	Pre-	As- sessed Polls.	Regis- tered Voters.	Persons who voted.	Date of Elec-	As- sessed Polls.	Regi Vo	stered ters.	Perso vo	ns who
				 Male.	Male.	Male.	tion.	Male.	Male.	Female.	Male.	Female
	Мв	ELRO-	Ε.									
Ward	1,			523	392	316	Dec. 13,	523	392	32	183	1
"	2,			758	526	429	13,	758	531	34	300	-
"	3,			610	444	367	13,	610	445	38	278	1
"	4,			513	380	311	13,	513	385	62	230	3
44	5,			602	395	321	13,	602	396	18	215	-
4.6	6,			756	553	434	13,	756	560	33	301	-
44	7,			724	491	370	13,	724	496	14	278	-
City	7,			4,486	3,181	2,548	-	4,486	3,205	231	1,785	5
N	EW	Вер	FORD.									
Ward	1, P	recin	ct 1,	3,107	1,057	825	Dec. 6,	3,113	1,090	3	943	1
**	1,	44	2,	3,139	763	609	6,	3,142	776	4	682	1
44	1,	**	3,	2,263	520	407	6,	2,267	539	- 1	454	-
"	2,	44	4,	1,173	490	384	6,	1,174	504	12	430	-
"	2,	**	5,	1,115	718	582	6,	1,118	729	16	615	3
**	2,	"	6,	1,006	687	496	6,	1,009	698	15	567	6
"	3,	"	7,	974	564	411	6,	976	675	11	447	-
44	3,	"	8,	720	577	465	6,	722	587	29	479	4
**	3,	**	9,	874	608	413	6,	877	624	19	504	4
" .	4,	44	10,	1,035	580	423	6,	1,039	611	38	492	1
	4,	"	11,	824	579	429	6,	826	593	45	499	3
"	4,	**	12,	943	658	434	6,	944	675	15	540	2
	5,	**	13,	1,939	616	436	6,	1,942	628	16	519	8
**	5,		14,	860	601	481	6,	860	607	54	502	13
**	5,	11	15,	988	660	491	6,	988	671	29	546	10
**	6,	44	16,	2,011	711	604	6,	2,017	726	5	640	4
**	6,	**	17,	2,643	769	601	6,	2,646	790	7	665	_
	6,	**	18.	1,765	676	534	6.	1,770	702	3	595	_
City				27,379	11,834	9,025	-	27,430	12,225	321	10,119	60
		RYPO	RT.									
Ward				724	589	375	Dec. 13,	733	619	1	540	1
41	2,	**	1,	610	381	285	13,	624	400	- 1	369	_
**	3,	**	1,	884	665	450	13,	888	689	-	605	-
**	4,	4.4	1,	716	500	328	13,	720	520	_	463	_

Number of Assessed Polls, Registered Voters and Persons who Voted at Elections — Continued.

					STAT	re Erro	rion, 10.		$C_{1T}$	Y ELECT	ion, 19 <b>1</b> 0.		
C11 and	TIES, V VOTIN	NG	rds Pre	-	As- sessed Polls.	tered	Persons who voted.	Date of Elec-	As- sessed Polls.	Regi Vo	stered ters.		is who
					Male.	Male.	Male.	tion.	Male.	Male.	Female.	Male.	Female
VEWBU	RYPOI	RT ·	– C	on.									
Vard 5	, Preci	nct	1,		688	488	347	Dec. 13,	697	500	-	434	-
" 6,			1,		894	658	487	13,	896	678	7	597	
City,					4,516	3,281	2,272	-	4,558	3,406	8	3,008	1
	NEWT	ON											
Vard 1,			1,		740	304	274	Dec. 13,	743	312	3	293	-
" 1,			2,		699	467	394	13.	699	469	54	255	12
1, 2,	**		1,		1,235	711	598	13,	1,237	718	29	512	1
14 2,			2,		619	441	379	13,	619	441	38	234	
3,	**		1,		1,033	672	586	13,	1,038	682	60	423	
" 3,	**		2,		547	419	361	13,	547	423	90	219	1
" 4,			1,		1.004	726	586	13,	1,006	728	46	195	(
" 4,			2,		223	120	95	13,	223	120	6	86	
5.			1,		752	368	332	13,	752	368	45	81	
" 5,			2,		863	537	448	13,	863	537	42	119	-
" 5,			3,		233	177	144	13,	234	177	23	48	
" 6,	1.4		1,		773	509	435	13,	773	509	31	134	
6,			2,		657	419	352	13,	657	419	29	95	1
" 6,			3,		251	124	99	13,	251	124	s	24	
7.			1,		995	672	582	13	995	670	117	192	
City,					10,624	6,666	5,665		10,637	6,697	621	2,910	4
-	RTH A	A D.A	MS.										
Vard 1					787	486	417	Dec. 20,	792	500	6	426	
" 2,					730	478	386	20,	731	488	5	412	
" 3,					666	506	430	20,	670	514	5	441	
" 4	, .				962	552	441	20,	962	561	5	471	
·· 5.					794	642	524	20,	797	649	35	532	2
6,					797	473	386	20,	799	481	15	389	
. 7	, .			,	1,000	506	421	20,	1.002	512	11	445	
City,					5,736	3,643	3,005	-	5,753	3.705	82	3.116	4
No	RTHAN	MPT	ox.										
Vard 1					767	521	463	Dec. 6,	767	527	25	460	
" 2					644	515	466	6,	644	526	145	463	3
3,					960	623	581	6,	960	636	25	573	
" 4,					704	401	365	6,	704	407	26	354	1

Number of Assessed Polls, Registered Voters and Persons who Voted at Elections — Continued.

				STAT N	re Electov. 8, 19	HON, 10.		Сіт	Y ELECT	ron, 1910.		
AND Vo	s, Wa oting incts.	rds Pre	-	As- sessed Polls.	Regis- tered Voters.	Persons who voted.	Date of Elec-	As- sessed Polls.	Regi Vo	stered ters.	Perso	ns who ted.
				Male.	Male.	Male.	tion.	Male.	Male.	Female.	Male.	Female
Northa	MPTON	C	on.									
Ward 5,	٠	٠		643	527	473	Dec. 6,	643	532	35	454	. 7
" 6,		•		504	411	373	6,	504	421	45	379	8
7,		٠		450	336	300	6,	450	344	28	309	
City,				4,672	3,334	3,021	-	4,672	3,393	329	2,992	59
	rsfiel	D.	Ì				_					
Ward 1,	•	•		1,442	857	647	Dec. 6,	1,448	874	29	750	-
2, P	recinc			1,002	570	472	6,	1,008	586	12	508	-
" 2,	**	В,		1,021	544	400	6,	1,024	574	9	471	-
" 3,				1,462	909	728	6,	1,467	924	7	791	1
" 4,				1,216	862	693	6,	1,221	886	18	751	6
'' 5,				1,198	865	671	6,	1,200	874	25	756	-
" 6,			. !	1,454	887	689	6,	1,462	911	28	759	
" 7,			. ,	1,344	764	608	6,	1,349	785	13	680	8
City,				10,139	6,258	4,906		10,179	6,414	141	5,466	15
Q	UINCY.											
Ward 1, P	recinc	t 1,	•	807	564	469	Dec. 6,	811	569	3	453	-
" 1,	14	2,		1,082	698	590	6,	1,085	706	3	533	-
" 2,	"	1,		872	339	267	6,	873	341	-	272	-
" 2,	**	2,		861	511	434	6,	863	516	1	417	-
" 3,	**	1,		885	581	497	6,	890	589	-	486	-
" 3,	"	2,	. 1	898	448	387	6,	905	457	-	376	_
" 4,	**	1,		724	485	424	6,	724	487	-	432	_
" 4,	**	2,		903	478	390	6,	908	489	- 1	416	_
., 5,	"	1,		794	603	514	6,	794	604	29	416	_
" 5,	**	2,		697	465	385	6,	698	469	_	281	_
" 6,	* *	1,	.	708	471	401	6,	710	473	_	373	_
6,	"	2,	.	553	356	305	6,	553	359	7	266	3
City,		Ċ		9,784	5,999	5,066		9,814	6,059	43	4,751	3
	ALEM.			-,		3,000			.,		-7.0-	
Vard 1, P		i. 1,		918	606	506	Dec. 13,	934	622	1	569	_
1,		2,		669	379	290	13,	689	392	- 1	347	-
·· 2,	**	3,		827	638	523	13,	846	654	9	583	2
·· 2,	**	4,		1,064	807	631	13,	1,073	821	1	733	_
" 3,	**	5,		692	423	323	13,	704	436	6 :	388	1

Number of Assessed Polls, Registered Voters and Persons who Voted at Elections — Continued.

					STAT	re Elect	10N,		Сіт	y Елест	1910 non,		
A	nd V	es, W	: Pre	-	As- sessed Polls.	Regis- tered Voters.	Persons who voted.	Date of Elec-	As- sessed Polls.	Regi Vo	stered ters.	Perso:	ns who
					Male.	Male.	Male.	tion.	Male.	Male.	Female.	Male.	Female
		см —											
		Precir			708	529	441	Dec. 13,	724	548	8	487	-
**	4,	**	7,	٠	629	489	394	13,	635	497	54	441	1
44	4,	**	8,		1,122	793	710	13,	1,128	806	20	748	-
4.4	5,	**	9,		2,054	794	585	13,	2,066	819	1	748	-
"	5,	**	10,	٠	1,537	1,116	882	13,	1,565	1,137	10	1,015	-
**	6,	**	11,		900	727	605	13,	906	732	9	645	-
**	6,	64	12,		702	574	493	13,	708	579	5	522	
Ci	ty,				11,822	7,875	6,386		11,978	8,043	124	7,226	4
Wor.		ervii Precin			1,307	636	464	Dec. 13,	1,307	651	44	352	5
***	1,	. recin	2.	•	510	257	194	13,	510	264	4	132	3
		44		٠				· ·			1		_
	1,	**	3,	•	532	296	239	13,	533	307	10	183	-
	1,	**	4,	•	608	289	231	13,	616	315	18	257	-
	2,	"	1,	٠	1,095	381	298	13,	1,101	396	3	229	-
	2,		2,	٠	1,453	630	506	13,	1,454	646	4	310	-
**	2,	4.6	3,	٠	839	374	298	13,	842	382	1	184	-
	3,	14	1,		1,022	697	543	13,	1,022	700	41	315	11
"	3,	**	2,		1,262	755	622	13,	1,264	761	38	384	5
**	4,	4.6	1,		1,367	802	617	13,	1,368	820	19	368	1
4.4	4,		2,		998	619	494	13,	1,000	626	17	277	1
"	5,	4.4	1,		1,414	916	759	13,	1,414	929	29	465	3
**	5,	4.6	2,		705	424	342	13,	705	428	13	210	3
4.4	5,	4.4	3,		949	556	462	13,	950	563	7	297	-
4.6	6,	**	1,		1,593	865	644	13,	1,593	876	54	330	7
**	6,	4.4	2,		1,281	752	588	13,	1,283	767	13	304	1
**	6,		3,		1,090	708	569	13,	1,090	712	2	257	1
4.4	7,	4.6	1,		779	579	487	13,	779	585	26	229	4
	7,	44	2,		1,160	685	562	13,	1,161	696	109	311	11
**	7,	"	3,		937	529	418	13,	938	538	62	225	3
	7,	44	4,		837	547	444	13,	838	560	29	258	_
Cit					21,738	12,297	9,781		21,768	12,522	543	5,877	56
		NGFIE	ELD.				-						
Varo		recin			880	478	361	Dec. 6,	881	504	2	397	-
44	1,	4.6	В,		932	634	466	6,	933	653	8	487	1

Number of Assessed Polls, Registered Voters and Persons who Voted at Elections — Continued.

					E ELECT ov. 8, 19			С	ITY ELE	стіом, 191	0.	
Cm and	ries, V Votin cinct	G Pri	E-	As- sessed Polls.	Regis- tered Voters.	Persons who voted.	Date of Elec-	As- sessed Polls.	Regi Vo	stered ters.		ns who
				Male.	Male.	Male.	tion.	Male.	Male.	Female.	Male.	Female
Sprin Ward 1	GFIELD Proci			1,009	541	422	Dec. 6.	1,011	572	11	463	3
" 1		D,		774	504	424	6,	774	513	2	401	_
" 1		Ε,		917	588	463	6,	919	603	4	461	Ì -
" 2		Α,		1,299	682	546	6,	1,302	700	2	561	-
" 2		В,		2,084	519	378	6,	2,088	531	3	384	_
" 3		Α,		903	392	275	6,	906	404	5	291	1
" 3		В.		1,001	471	337	6,	1,008	490	3	366	1
" 4	. "	Α,		1,342	709	549	6,	1,342	724	24	534	3
" 4	. "	В,		1,339	928	700	6,	1,340	951	54	667	15
·· 5		Α,		1,068	790	616	6,	1,069	801	45	586	13
·· 5		В,		1,237	757	552	6,	1,237	773	15	563	3
6		Α,		1,177	448	330	6,	1,180	460	2	331	1
" 6		В,		1,339	777	616	6,	1,342	799	18	632	8
., 7		Α,		762	478	338	6,	762	485	7	348	_
7		В,		1,089	768	559	6,	1,091	785	26	551	(
" 7		C,		1,179	825	546	6,	1,179	841	5	558	-
" 7		D		1,106	838	656	6,	1,106	851	33	612	
8		Α,		1,365	836	605	6,	1,366	850	15	576	8
" s		В,		1,233	838	607	6,	1,234	854	20	580	7
8		С,		1,714	664	508	6,	1,715	679	3	516	1
City,	•			25,749*	14,465	10,854		25,785	14,823	307	10,865	78
,	TAUNT	ON										
Ward 1				736	589	412	Dec. 6,	736	589	27	407	-
" 1	, "	В,		131	69	56	6,	131	71	-	53	-
" 1	, "	С,		192	99	69	6,	192	100	2	60	
·· 2	, .			1,046	740	588	6,	1,053	748	10	568	
., 3				993	637	516	6,	1,000	638	11	507	
" 4	, Preci	net A,		1,064	622	491	6,	1,061	628	15	464	;
" 4	٠,	В,		490	220	154	6,	492	223	-	155	
" 5		Α,		650	453	379	6,	653	459	17	375	
5	, "	В,		776	440	325	6,	781	445	11	322	
6	i, .			1,155	686	514	6,	1,158	690	18	519	-
7	, Preci	net A,		790	563	426	6,	794	568	5	440	-

<sup>\*</sup> Including 312 exempted veterans.

Number of Assessed Polls, Registered Voters and Persons who Voted at Elections — Continued.

					STAT	т Ецест эv. 8, 19	ΓΙΟΝ, (10),		Сіт	y Elect	ion, 1910.		
ANI	ρV	es, W. oting incis.	Pre	-	As- sessed Polls.		Persons who	Date of Elec-	As- sessed Polls.		stered ters.		ns who
					Male.	Male.	Male.	tion.	Male.	Male.	Female.	Male.	Female
т,	FENT	ron —	Con				1						
		Precinc			286	191	121	Dec. 6,	286	192	2	131	
4.4	8,		Λ,		858	479	358	6,	860	480	4	359	_
	8,	**	В,		741	395	308	6,	747	397	6	313	-
City	ς,				9,908	6,183	4,717	_	9,947	6,228	128	4,673	3
	W.	ALTHA:	м.										
Vard	1,				1,131	927	806	Dec. 6,	1,131	954	32	849	2
4.6	2,				805	544	450	6,	805	554	38	469	1
4.6	3, 1	recin	et 1,		482	333	280	6,	482	340	5	314	-
	3,	**	2,		779	401	339	6,	779	417	11	363	_
4.6	4,				967	779	676	6,	967	795	25	693	2
+4	5,				1,029	731	609	6,	1,029	755	64	651	3
6.6	6, I	Precinc	t 1,	,	772	648	529	6,	772	654	29	573	2
4.4	6,	4.5	2,		578	437	361	6,	578	448	46	386	2
6.6	7,				860	591	500	6,	860	593	14	546	_
City	ζ,				7,403	5,391	4,550		7,403	5,510	264	4,844	12
	W	OBURI	٧.										,
Vard					751	579	462	Dec. 13,	760	593	323	528	181
4.6	2,				828	621	510	13,	838	646	259	579	196
6.6	3,				754	585	446	13,	758	598	332	536	211
6.6	4,				767	575	472	13,	772	587	342	521	224
6.6	5,				393	293	244	13,	398	305	106	268	60
4.6	6,				639	414	349	13,	640	420	211	368	140
4.6	7,				290	211	157	13,	292	215	100	193	59
City	ς,				4,422	3,278	2,640	_	4,458	3,364	1,673	2,993	1,071
	Wo	RCEST	ER.										
Vard	1, I	Precin	et 1,		1,333	860	656	Dec. 13,	1,337	881	20	744	1
4.4	1,	**	2,		1,066	527	398	13,	1,074	559	10	491	3
4.4	1,	**	3,		905	712	568	13,	911	739	46	627	21
4.4	1,	**	4,		911	661	512	13,	921	692	29	589	7
4.6	2,	4.4	1,		1,156	530	395	13,	1,166	562	9	469	-
44	2,	**	2,		1,287	694	521	13,	1,296	721	31	616	-
"	2,	**	3,		1,091	763	614	13,	1,096	799	15	680	-
4.4	2,		4,		1,282	777	548	13,	1,282	802	7	676	_
	3,	6.6	1,		1,034	476	359	13,	1,061	510	10	425	

Number of Assessed Polls, Registered Voters and Persons who Voted at Elections — Continued.

					e Elector. 8, 19			C	TTY ELE	стюм, 19	10.	
and Vo	EITHES, WARDS O VOTING PRE- CINCTS.  RCESTER — Con 3, Precinet 2, 3, 3, 4, 4, 1, 1, 4, 2, 4, 3, 4, 1, 5, 1, 5, 2, 5, 3, 5, 1, 6, 1, 6, 2, 6, 1, 6, 1, 6, 1, 6, 1, 7, 1, 7, 1, 2, 1, 7, 1, 7, 1, 7, 1, 2, 1, 1, 7, 1, 2, 1, 1, 7, 1, 2, 1, 1, 7, 1, 2, 1, 1, 1, 1, 1, 1, 1, 1, 1, 1, 1, 1, 1,			As- sessed Polls.	Regis- tered Voters.	Persons who voted.	Date of Elec-	As- sessed Polls.		stered ters.		ns who
				Male.	Male.	Male.	tion.	Male.	Male.	Female.	Male.	Female
Worces	TER -	– Coi	1.									
Ward 3, Pr	reeinc	et 2,		1,136	534	457	Dec. 13,	1,140	547	9	479	-
" 3,	* *	3,		1,618	630	511	13,	1,628	647	3	563	-
" 3,	14	4,		1,277	757	581	13,	1,291	784	6	660	-
" 4,	**	1,		1,069	546	446	13,	1,078	569	1	511	-
" 4,	**	2,		1,548	536	455	13,	1,564	559	4	510	-
" 4,	**	3,		780	540	460	13,	791	550	3	504	-
" 4,	**	4,		1,177	742	616	13,	1,192	776	1	674	_
" 5,	4.4	1,		1,451	481	347	13,	1,469	518	4	423	_
" 5,	"	2,		1,106	438	360	13,	1,120	466	2	415	-
" 5,		3,		1,451	614	503	13,	1,458	626	16	554	
" 5.		4.		1,167	680	545	13,	1,173	711	17	626	_
	4.6			1,064	589	525	13,	1,078	615	15	585	-
				1,270	705	605	13,	1,292	732	6	674	2
	4.4			897	536	489	13,	908	549	10	516	3
	.,			927	613	520	13,	931	626	17	568	2
				818	549	438	13,	831	579	26	482	
			•			543	13,	1,000	740	12	632	
	"			996	711			920		15	554	
٠,		3,	•	914	636	497	13,		654			1
٠,		4,	•	910	636	515	13,	921	657	8	565	
8,		1,	•	813	547	418	13,	820	575	10	468	2
" 8,	4.6	2,	٠	744	507	374	13,	745	524	15	433	3
٠٠ 8,	"	3,	٠	808	668	523	13,	811	678	44	559	1
" 8,	**	4,		1,156	827	620	13,	1,158	845	17	696	2
" 9,	1.4	1,		1,155	552	405	13,	1,178	591	14	479	-
" 9,	* 1	2,		794	547	413	13,	804	571	35	456	3
" 9,	4.5	3,		854	617	488	13,	863	638	31	527	1
" 9 <sub>1</sub>	6.6	4,		100	620	455	13,	908	647	12	518	-
" 10,	4.6	1,		1,098	501	371	13,	1,105	533	18	422	3
" 10,	4.1	2,		757	525	417	13,	759	543	37	463	-
" 10,	41	3,		797	626	499	13,	801	641	29	538	1
** 10,	1.6	4,		939	787	639	13,	945	805	21	685	-
City,				42,157	24,797	19,606		12,826	25,761	635	22,056	57
33 Cities,				650,016	371,630	294,379		612,091	373,915	27,418	265,638	9,052

		(F1	Tebruary,	OWN EL March	ECTIONS OR APRI	L, 1910)		Sta N	TE ELECTOR. 8, 1	910.
Towns AND VOTING PRE- CINCTS.		Date of Elec- tion,	As- sessed Polls.	Regi: Voi	stered ters.		ns who ted.	As- sessed Polls.	Regis- tered Voters.	Persons who voted.
		1910.	Male.	Male.	Female.	Male.	Female.	Male.	Male.	Male.
Abington.*										
Precinct 1,		Mar. 7,	733 .	607	66	367	-	743	619	480
" 2,		-	921	695	114	506	-	962	700	558
Town,		-	1,654	1,302	180	873	-	1,705	1,319	1,038
Acton.*										
Precinct 1,		Mar. 28,	201	143	15	-	-	185	146	103
" 2,		-	278	184	-	-	-	265	186	137
" 3,		-	212	168	39	-	-	208	162	130
Town,		-	691	495	54	392	_	658	494	370
Agawam.*										
Precinct A,		Apr. 4,	335	194	-	-	-	340	203	175
" В,		-	294	204	-	-	_	295	207	151
" C,		-	324	225	-	-	-	335	231	171
Town,		-	953	623	-	468		970	641	497
Andover.*			}							
Precinct 1,		Mar. 7,	1,682	1,184	14	-	-	1,567	1,223	1,055
" 2,		-	248	220	2	-	-	260	225	198
Town,		-	1,930	1,404	16	700	1	1,827	1,448	1,253
Атног.*										
Precinct 1,		Mar. 7,	769	695	25	608	1	786	665	514
" 2,		_	1,534	1,128	33	1,016	-	1,588	1,090	847
Town,	٠	-	2,303	1,823	58	1,624	1	2,374	1,755	1,361
Attleborough.*				1 000						
Precinct E,	٠	Mar. 7,	2,524	1,392	77	1,105		2,577	1,388	1,044
" S,	٠	-	434	235	-	142		472	222	155
" W, .	٠	-	1,887	1,133		819	-	1,971	1,130	861
Town,	٠	-	4,845	2,760	175	2,066	39	5,020	2,740	2,060
Barnstable.*										
Precinct 1,	٠	Mar . 7,	145	150		103		147		1
" 2,		-	104	90		51	1	112		
" 3,	٠	-	388	417		307		404		
"4,		-	88	100	19	74	2	86	104	88

<sup>\*</sup> Official ballots used at town elections.

Date	As-	Town Elections (February, March or April, 1910).						10.
of Elec-	sessed Polls.	Registered Voters.		Persons who voted.		As- sessed Polls.	Regis- tered Voters.	Persons who voted.
tion, 1910.	Male.	Male.	Female.	Male.	Female.	Male.	Male.	Male.
		<u>-</u>						
Mar. 7,	132	137	27	86	7	137	142	121
-	76	72	1	37	-	84	74	51
-	177	182	34	108	-	194	189	154
-	1,110	1,148	99	766	13	1,164	1,191	971
Mar. 7,	518	325	34	234	-	524	327	270
-	860	501	25	317	_	923	536	448
-	1,378	826	59	551	-	1,447	863	718
Mar. 26,	374	324	10	-	-	384	320	245
-	393	341	3	_	-	393	323	262
-	767	665	13	478	4	777	643	507
Mar. 14,	849	655	6	568	- 1	853	633	476
-	491	411	9	370	6	504	398	316
-	1,340	1,066	15	938	6	1,357	1,031	792
Mar. 7,	427	417	44	-	-	425	414	299
-	163	170	11	-	_	185	191	163
-	590	587	55	417	• -	610	605	462
1								
Mar. 7.	103	89	8	_	_ [	109	88	41
1		7.1	1	_	_	84	73	55
-	182	163	19	90		193	161	96
Mar 7	768	635		108	_ 1	828	648	512
			2					389
								340
								1,241
	Mar. 7,  Mar. 14,  Mar. 7,	- 76 - 177 - 1,110  Mar. 7, 518 - 860 - 1,378  Mar. 26, 374 - 393 - 767  Mar. 14, 849 - 491 - 1,340  Mar. 7, 427 - 163 - 590  Mar. 7, 103 - 79 - 182  Mar. 7, 768 - 634 - 605	- 76 72 - 177 182 - 1,110 1,148  Mar. 7, 518 325 - 860 501 - 1,378 826  Mar. 26, 374 324 - 393 341 - 767 665  Mar. 14, 849 655 - 491 411 - 1,340 1,066  Mar. 7, 427 417 - 163 170 - 590 587  Mar. 7, 103 89 - 79 74 - 182 163  Mar. 7, 768 635 - 634 508 - 605 425	- 76 72 1 - 177 182 34 - 1,110 1,148 99  Mar. 7, 518 325 34 - 860 501 25 - 1,378 826 59  Mar. 26, 374 324 10 - 393 341 3 - 767 665 13  Mar. 14, 849 655 6 - 491 411 9 - 1,340 1,066 15  Mar. 7, 427 417 44 - 163 170 11 - 590 587 55  Mar. 7, 103 89 8 - 79 74 11 - 182 163 19  Mar. 7, 768 635 634 508 3 - 605 425 -	- 76 72 1 37 - 177 182 34 108 - 1,110 1,148 99 766  Mar. 7, 518 325 34 234 - 860 501 25 317 - 1,378 826 59 551  Mar. 26, 374 324 10 393 341 3 767 665 13 478  Mar. 14, 849 655 6 568 - 491 411 9 370 - 1,340 1,066 15 938  Mar. 7, 427 417 44 163 170 11 590 587 55 417  Mar. 7, 103 89 8 79 74 11 182 163 19 90  Mar. 7, 768 635 - 108 - 634 508 3 113 - 605 425 - 71	- 76 72 1 37 - 177 182 34 108 - 1,110 1,148 99 766 13  Mar. 7, 518 325 34 234 - 860 501 25 317 - 1,378 826 59 551 -  Mar. 26, 374 324 10 - 393 341 3 - 767 665 13 478 4  Mar. 14, 849 655 6 568 - 491 411 9 370 6 - 1,340 1,066 15 938 6  Mar. 7, 427 417 44 - 163 170 11 - 590 587 55 417 -  Mar. 7, 103 89 8 - 79 74 11 - 182 163 19 90 -  Mar. 7, 768 635 - 108 - 634 508 3 113 - 605 425 - 71 -	-	- 76 72 1 37 - 84 74 - 177 182 34 108 - 194 189 - 1,110 1,148 99 766 13 1,164 1,191  Mar. 7, 518 325 34 234 - 524 327 - 860 501 25 317 - 923 536 - 1,378 826 59 551 - 1,447 863  Mar. 26, 374 324 10 - 384 320 - 393 341 3 - 393 323 - 767 665 13 478 4 777 643  Mar. 14, 849 655 6 568 - 853 633 - 491 411 9 370 6 504 398 - 1,340 1,066 15 938 6 1,337 1,031  Mar. 7, 427 417 44 - 425 414 - 163 170 11 - 185 191 - 590 587 55 417 - 610 605  Mar. 7, 103 89 8 108 655 - 70 182 163 19 90 - 193 161  Mar. 7, 768 635 - 108 - 828 648 - 634 508 3 113 - 665 500 - 605 425 - 71 - 588 422

<sup>\*</sup> Official ballots used at town elections.

	(F	T EBRUARY	Town En	LECTIONS 1 OR APR	н. 1919).		Stat N	E ELECT ov. 8, 19	210N, 910.
Towns AND VOTING PRE- CINCTS.	Date of Election,	As- sessed Polls.	Regi	istered oters.	Persons who voted.		As- sessed Polls.	Regis- tered Voters	who
	1910.	Male.	Male.	Female.	Male.	Female.	Male.	Male.	Male.
Brookfield.*									
Precinct 1,	. Apr. 4,	406	315	13	-	- 1	372	323	240
" 2,		204	160	14		-	244	154	115
Town,	. –	610	475	27	346	1	616	477	355
Chelmsford.*	1								
Precinct 1,	. Mar. 28,	666	468		-	~	575	400	265
" 2,	.   -	570	334			-	546	340	258
" 3,		101	69	-		- 1	110	73	56
4,	.   -	-	-		-	-	116	73	68
Town,	. –	1,337	871	-	533	-	1,347	886	647
Concord.*									
,	Mar. 28,	1,075	709	90	220	5	1,044	683	557
" 2,		551	380	11	131	-	598	377	331
Town,	-	1,629	1,089	101	351	5	1,642	1,060	888
Deerfield.*				, - 1					
Precinct A,	Mar. 7,	334	314	151	- 1	-	360	278	221
" В,		278	186	86			252	177	90
Town,	-	612	500	237	394	153	612	455	311
Dennis.									
Precinct 1,	Apr. 4,	80	79	-	- [	-	82	81	67
2,	-	71	69	-	-	-	77	76	56
ა,	-	190	188	-	-	-	193	192	104
4,	-	132	132	-	-	-	146	142	93
" 5,	-	82	79				82	81	58
Town,	-	555	547	-	55	-	580	572	378
Easton.*	36						40.0	00-	407
Precinct 1,	Mar. 7,	454	392	-	320	-	491	385	188
<u>-,</u>		1,002	780		621		1,066	774	603
·	-	1,456	1,172	-	941	-	<b>1</b> ,557	1,159	791
ERVING.	M. 7		***					***	^-
Precinct 1,	Mar. 7,	174	126	-	- 1	-	189	133	95
4,		176	118				170	121	108
Town,	-	350	244	-	170	-	359	254	203

<sup>\*</sup> Official ballots used at town elections.

Number of Assessed Polls, Registered Voters and Persons who Voted at Elections — Continued.

	(	Town Elections (February, March or April, 1910).							10N,
Towns AND VOTING PRE- CINCTS.	Date of Elec-	As- sessed Polls.	Registered Voters.		Persons who voted.		As- sessed Polls.	Regis- tered Voters.	Persons who voted.
	tion, 1910.	Male.	Male.	Female.	Male.	Female.	Male.	Male.	Male.
Falmouth.*									
Precinct 1,	Feb. 15,	147	125	-	-	-	150	125	100
" 2,	_	801	611	_	_	-	818	593	474
Town,		948	736	-	587	-	968	718	574
Framingham.*									
Precinct 1,	Mar. 7,	625	467	33	410	6	590	454	369
" 2,	-	613	425	77	386	61	593	415	371
" 3,	-	1,195	893	68	782	31	1,126	925	765
" 4,	-	711	552	35	518	15	656	524	450
" 5,	_	753	472	59	386	18	594	426	355
Town,		3,897	2,809	272	2,482	131	3,559	2,744	2,310
FREETOWN.									
Precinct 1,	Mar. 28,	227	139	8	-	-	222	152	96
" 2,	-	182	115	33			182	112	56
Town,	-	409	254	41	120	-	404	264	152
GARDNER.*									
Precinct 1,	Mar. 7,	915	752	38	644	8	851	738	621
" 2,	-	2,339	1,203	8	1,094	2	2,387	1,147	961
" 3,	-	741	524	18	457	3	794	500	395
Town,	-	3,995	2,479	64	2,195	13	4,032	2,385	1,977
GILL.							ļ. 1	0.0	
Precinct 1,	Mar. 7,	128	98	-	-	-	141	96	53
" 2,		88	49	-			93	50	35
Town,	-	216	147	-	80	-	234	146	88
GREAT BARRINGTON,*				1					
Precinct A,	Mar. 28,	1,254	952	91	-	-	1,269	933	734
" В,		589	369	5		-	591	356	300
Town,	-	1,843	1,321	96	1,058	38	1,860	1,289	1,034
Groveland.*	1								
Precinct I,	Mar. 14,	379	331	61	243	22	375	333	243
" 2,		241	200	41	180	_	241	197	154
Town,	-	620	531	102	423	22	616	530	397

<sup>\*</sup> Official ballots used at town elections.

	(F	T EBRUAR1	STATE ELECTION, Nov. 8, 1910.						
Towns AND VOTING PRE- CINCTS.	Date of Election,	As- sessed Registered Voters.		Persons who voted.		As- sessed Polls.	Regis- tered Voters.	Person who voted.	
	1910.	Male.	Male.	Female.	Male.	Female.	Male.	Male.	Male.
Hardwick.*									
Precinct 1,	Mar. 7,	247	163	50	_	-	260	161	83
" 2,	_	507	223	15	-		515	225	163
. 3,	_	125	69	3	_	-	129	65	45
Town,	_	879	455	68	266	_	904	451	291
Leicester.*									
Precinct 1,	Mar. 7,	387	292	57	202	9	388	281	224
2,	- 1	330	226	114	185	1	317	207	182
" 3,	- )	272	175	14	144	2	246	167	124
Town,	_	989	693	185	531	12	951	655	530
Lynnfield.				1					
Precinct 1,	Mar. 14,	140	127	14	~-	-	165	132	108
" 2,		100	92				119	100	82
Town,	- :	240	219	14	168	- 1	284	232	190
METHUEN.*			1 201		000		0.000		800
Precinct 1,	Mar. 7,	1,926	1,291	_	932	j	2,066	1,296	393
2,		847	458		377		852	446	941
Town,	- 1	2,773	1,749	-	1,309	- 1	2,918	1,742	1,334
MIDDLEBOROUGH.*		4.50	100				***	105	
Precinct 1,	Mar. 7,	153	108	7	-	-	160	105	57
		1,998	1,527	71			2,160	1,531	947
Town,	-	2,151	1,635	78	1,233	1	2,320	1,636	1,004
MONTAGUE.*									
Precinct 1,	Mar. 7,	1,339	885	116	744	10	1,369	861	681
" 2,	- ;	240	204	2	163	-	252	201	179
" 3,	(	247	206	6	150	_	273	196	135
Town,	-	1,826	1,295	124	1,057	10	1,894	1,258	995
Natick.*									
Precinct 1,	Mar. 7,	2,729	2,302	1,033	-	-	2,717	2,244	1,864
" 2,		425	331	92			435	324	294
Town,	-	3,154	2,633	1,125	2,281	738	3,152	2,568	2,158

<sup>\*</sup> Official ballots used at town elections.

Number of Assessed Polls, Registered Voters and Persons who Voted at Elections — Continued.

Date of Election, 1910.  Mar. 7,  -  Mar. 21,	As- sessed Polls.  Male.  1,093 365 1,458 815 438	804 250 1,054	rered ers.  Female.	vot	remale.	As- sessed Polls. Male.	Registered Voters. Male.	Persons who voted. Male.
1910. Mar. 7,	1,093 365 1,458	804 250 1,054	- 2			1,083	790	
-	365 1,458 815	1,054	2	-	-			576
-	365 1,458 815	1,054	2	-	-			576
-	1,458	1,054			_ '	267		
Mar. 21,	815		2			307	242	177
Mar. 21,				865	2	1,450	1,032	753
Mar. 21,								
-	438	636	24	561	- '	966	632	489
-		265	3	241	-	428	262	197
i i	529	225	1	205	-	564	218	185
-	421	146	2	127	- 1	403	138	102
-	2,203	1,272	30	1,134	_	2,361	1,250	973
Mar. 14,	1,097	750	8	664	- !	1,112	767	643
_	1,478	894	17	766	-	1,392	874	754
	1,601	835	16	723	_	1,660	842	718
-	588	414	-	366	_	582	410	325
	4,764	2,893	41	2,519	-	4,746	2,893	2,440
Mar. 21,	380	310	27	239	1	427	302	209
- 1	499	358	5	296	-	543	343	264
-	879	668	32	535	1	970	645	473
Mar. 7,	1,158	855	111	719	20	1,180	827	586
-	1,512	1,048	143	925	22	1,486	1,001	673
-	1,344	760	150	659	15	1,384	722	549
_	1,109	789	138	650	11	1,180	756	555
-	5,123	3,452	542	2,953	68	5,230	3,306	2,363
							1	
Mar. 7,	968	865	501	_	-	1,058	885	675
_	1,032	968	474	_	-	1,106	971	709
-	2,000	1,833	975	1,346	141	2,164	1,856	1,384
Mar. 7,	<b>3</b> 33	285	30	_	-	330	275	169
_	872	698	83	_	_	891	698	481
				741	4		973	650
	Mar. 14,	Mar. 14, 1,097 - 1,478 - 1,601 - 588 - 4,764  Mar. 21, 380 - 499 - 879  Mar. 7, 1,158 - 1,512 - 1,344 - 1,109 - 5,123  Mar. 7, 968 - 1,032 - 2,000  Mar. 7, 333	Mar. 14, 1,097 750 - 1,478 894 - 1,601 835 - 588 414 - 4,764 2,893  Mar. 21, 380 310 - 499 358 - 879 668  Mar. 7, 1,158 855 - 1,512 1,048 - 1,344 760 - 1,109 789 - 5,123 3,452  Mar. 7, 968 865 - 1,032 968 - 2,000 1,833  Mar. 7, 333 285 - 872 698	- 2,203 1,272 30  Mar. 14, 1,097 750 8 - 1,478 894 17 - 1,601 835 16 - 588 414 4,764 2,893 41  Mar. 21, 380 310 27 - 499 358 5 - 879 668 32  Mar. 7, 1,158 855 111 - 1,512 1,048 143 - 1,344 760 150 - 1,109 789 138 - 5,123 3,452 542  Mar. 7, 968 865 501 - 1,032 968 474 - 2,000 1,833 975  Mar. 7, 333 285 30 - 872 698 83	—       2,203       1,272       30       1,134         Mar. 14,       1,097       750       8       664         —       1,478       894       17       766         —       1,601       835       16       723         —       588       414       —       366         —       4,764       2,893       41       2,519         Mar. 21,       380       310       27       239         —       499       358       5       296         —       879       668       32       535         Mar. 7,       1,158       855       111       719         —       1,512       1,048       143       925         —       1,344       760       150       659         —       1,109       789       138       650         —       5,123       3,452       542       2,953         Mar. 7,       968       865       501       —         —       1,032       968       474       —         —       2,000       1,833       975       1,346         Mar. 7,       333       285 <t< td=""><td>—       2,203       1,272       30       1,134       —         Mar. 14,       1,097       750       8       664       —         —       1,478       894       17       766       —         —       1,601       835       16       723       —         —       588       414       —       366       —         —       4,764       2,893       41       2,519       —         Mar. 21,       380       310       27       239       1         —       499       358       5       296       —         —       879       668       32       535       1         Mar. 7,       1,158       855       111       719       20         —       1,512       1,048       143       925       22         —       1,344       760       150       659       15         —       1,109       789       138       650       11         —       5,123       3,452       542       2,953       68         Mar. 7,       968       865       501       —       —         —       1,032</td><td>—       2,203       1,272       30       1,134       —       2,361         Mar. 14,       1,097       750       8       664       —       1,112         —       1,478       894       17       766       —       1,392         —       1,601       835       16       723       —       1,660         —       588       414       —       366       —       582         —       4,764       2,893       41       2,519       —       4,746         Mar. 21,       380       310       27       239       1       427         —       499       358       5       296       —       543         —       879       668       32       535       1       970         Mar. 7,       1,158       855       111       719       20       1,180         —       1,512       1,048       143       925       22       1,486         —       1,344       760       150       659       15       1,384         —       1,109       789       138       650       11       1,180         —       5,123</td><td>—       2,203       1,272       30       1,134       —       2,361       1,250         Mar. 14,       1,097       750       8       664       —       1,112       767         —       1,478       894       17       766       —       1,392       874         —       1,601       835       16       723       —       1,660       842         —       588       414       —       366       —       582       410         —       4,764       2,893       41       2,519       —       4,746       2,893         Mar. 21,       380       310       27       239       1       427       302         —       499       358       5       296       —       543       343         —       879       668       32       535       1       970       645         Mar. 7,       1,158       855       111       719       20       1,180       827         —       1,512       1,048       143       925       22       1,486       1,001         —       1,344       760       150       659       15       1,384</td></t<>	—       2,203       1,272       30       1,134       —         Mar. 14,       1,097       750       8       664       —         —       1,478       894       17       766       —         —       1,601       835       16       723       —         —       588       414       —       366       —         —       4,764       2,893       41       2,519       —         Mar. 21,       380       310       27       239       1         —       499       358       5       296       —         —       879       668       32       535       1         Mar. 7,       1,158       855       111       719       20         —       1,512       1,048       143       925       22         —       1,344       760       150       659       15         —       1,109       789       138       650       11         —       5,123       3,452       542       2,953       68         Mar. 7,       968       865       501       —       —         —       1,032	—       2,203       1,272       30       1,134       —       2,361         Mar. 14,       1,097       750       8       664       —       1,112         —       1,478       894       17       766       —       1,392         —       1,601       835       16       723       —       1,660         —       588       414       —       366       —       582         —       4,764       2,893       41       2,519       —       4,746         Mar. 21,       380       310       27       239       1       427         —       499       358       5       296       —       543         —       879       668       32       535       1       970         Mar. 7,       1,158       855       111       719       20       1,180         —       1,512       1,048       143       925       22       1,486         —       1,344       760       150       659       15       1,384         —       1,109       789       138       650       11       1,180         —       5,123	—       2,203       1,272       30       1,134       —       2,361       1,250         Mar. 14,       1,097       750       8       664       —       1,112       767         —       1,478       894       17       766       —       1,392       874         —       1,601       835       16       723       —       1,660       842         —       588       414       —       366       —       582       410         —       4,764       2,893       41       2,519       —       4,746       2,893         Mar. 21,       380       310       27       239       1       427       302         —       499       358       5       296       —       543       343         —       879       668       32       535       1       970       645         Mar. 7,       1,158       855       111       719       20       1,180       827         —       1,512       1,048       143       925       22       1,486       1,001         —       1,344       760       150       659       15       1,384

<sup>\*</sup> Official ballots used at town elections.

		T (Februai	OWN E1	ECTIONS CH OR A	PRIL, 191	10).	STATE ELECTION, Nov. 8, 1910.					
Towns AND VOTING PRE- CINCTS.	Date of Election,	As- sessed Registered Voters.			Persons who voted.		As- sessed Polls.	tered	Persons who voted.			
	1910.	Male.	Male.	Female.	Male.	Female.	Male.	Male.	Male.			
ROYALSTON.												
	Mar. 7,	137	102	2	-	-	135	107	70			
" 2,		85	63	_	~	-	83	59	38			
Town,	-	222	165	2	101	-	218	166	108			
Saugus.*						1						
Precinct 1,	Mar. 7,	743	608	14	455	-	775	519	463			
44 2,	-	837	611	11	441	4	911	604	479			
" 3,	-	456	313	6	243	1	496	315	267			
Town,	-	2,036	1,532	31	1,139	5	2,182	1,438	1,209			
Somerset.						1.						
Precinct 1,	Mar. 7,	361	214	11		- 1	342	207	146			
" 2,	- ,	367	202	2	-	-	390	207	133			
Town,	-	728	416	13	94	-	732	414	279			
South Hadley.*												
Precinct A,	Mar. 21,	992	663	70	-	- 1	975	659	596			
" В,	- 1	227	154	4	-	-	233	159	127			
Town,	- 1	1,219	817	74	673	29	1,208	818	723			
Sutton.*												
Precinct 1,	Mar. 21,		-	- :	-	- 1	383	273	185			
. 2,	-	-		-	-	-	328	164	133			
Town,	-	725	470	40	377	5	711	437	318			
Templeton.*						1						
Precinct 1,	Mar. 7,	230	136	-	104	-	225	135	93			
" 2,	~	219	169	- 1	137	-	237	161	108			
" 3,	-	143	91	_	77	- 1	121	83	68			
4,	-	577	353	-	314	-	601	344	272			
Town,	-	1,169	749	_	632	-	1,184	723	541			
TRURO.*						1						
Precinct A,	Feb. 7,	85	65	2	-	- 5	81	64	51			
В,		111	81	10	_	-	95	69	46			
Town,	-	196	146	12	98	-	176	133	97			

<sup>\*</sup> Official ballots used at town elections.

Number of Assessed Polls, Registered Voters and Persons who Voted at Elections — Continued.

	(F			LECTIONS H OR APR	ıL, 1910)			TE ELEC	
TOWNS AND VOTING PRE- CINCTS.	Date of Elec- tion,	As- sessed Polls.		stered ters.		ns who ted.	As- sessed Polls.	Regis- tered Voters.	Persons who voted.
	1910.	Male.	Male.	Female.	Male.	Female.	Male.	Male.	Male.
Wakefield. *									
Precinct 1,	Mar. 7,	2,587	2,039	291	1,411	22	2,628	2,040	1,785
" 2,	-	410	339	75	243	4	422	343	308
Town,	-	2,997	2,378	366	1,654	26	3,050	2,383	2,093
Walpole.*									
Precinct 1,	Mar. 7,	991	631	10	-	- 1	992	671	498
2,	-	374	213	2	-	_	402	212	172
Town,	-	1,365	844	12	649	-	1,394	883	670
Warren.*									 
Precinct A,	Apr. 6,	637	469	160	391	33	641	460	336
" В,	-	548	218	24	201	5	547	211	162
Town,	-	1,185	687	184	592	38	1,188	671	498
Wayland,*									 
Precinct 1,	Mar. 28,	256	204	53	-	_	244	206	156
2,	***	452	364	97	_	-	665	347	305
Town,		708	568	150	<b>5</b> 38	114	909	553	461
West Springfield.*				1					
Precinct A,	Mar. 28,	1,105	771	16	549		1,064	665	396
" В,	-	595	469	60	298	22	626	463	277
" C,	-	534	435	13	363	2	548	430	345
Town,	-	2,234	1,675	89	1,210	24	2,238	1,558	1,018
Westford.*				1					
Precinct 1,	Mar. 21,	259	200	9	-	- '	251	207	179
" 2,	-	236	122	- ,	-	- 1	234	117	101
3,	-	109	63	1 .		- :	124	65	55
" 4,	- /	135	61	-		-	137	61	55
Town,	-	739	446	10	361	2	743	450	390
Weymouth.*									
Precinct 1,	Mar. 7,	529	375	81	222	- 1	531	377	308
2,	-	562	450	77	287	-	594	459	382
" 3,	-	744	645	207	526	-	770	651	581
" 4,	-	458	346	27	243	- 1	459	349	288

<sup>\*</sup> Official ballots used at town elections.

## Number of Assessed Polls, Registered Voters and Persons who Voted at Elections — Continued.

	(F		own El , March	ECTIONS OR APRI	L, 1910)			re Elector. S, 19	
Towns AND VOTING PRE- CINCIS.	Date of Elec-	As- sessed Polls.		stered ters.		ns who ited.	As- sessed Pells.	tered	Persons who voted.
	1910.	Male.	Male.	Female.	Male.	Female.	Male.	Male.	Male.
Weymouth - Con.	1							-	
Precinct 5,	Mar. 7,	608	497	58	314		617	510	388
6,	_	645	480	84	315		688	507	451
Town,	-	3,546	2,793	534	1,907	-	3,659	2,853	2,398
WILLIAMSBURG.*									
Precinct A,	Mar. 7,	214	184	14	-		221	191	168
" В,	-	367	228	6	-	-	389	229	215
Town,		581	412	20	346	5	610	420	353
Yarmouth.*									
Precinct 1,	Feb. 7,	97	92	26	-	-	105	89	82
2,	-	75	67	3	-	- 1	80	70	64
" 3,		213	188	12		- 1	229	178	134
4,	- 1	71	66	10	-	- 1	70	64	47
Town,	_	456	413	51	305	7	451	401	327
57 Towns,	_	87,977	62,950	6,603	47,004	1,659	89,820	62,198	48,522

<sup>\*</sup> Official ballots used at town elections.

Number of Assessed Polls, Registered Voters and Persons who Voted at Elections — Continued.

	(F	T EBRUARY	OWN EI	ECTIONS I OR APR	и, 1910	).	Stat N	e Elect ov. 8, 19	ion, 10.
Towns.	Date of Elec-	As- sessed Polls.		stered ters.		ns who ted.	As- sessed Polls.	Regis- tered Voters.	Person who voted.
	tion, 1910.	Male.	Male.	Female.	Male.	Female.	Male.	Male.	Male.
Acushnet,	. Mar. 7,	316	217	74	113	25	350	221	102
Adams,*	. Apr. 4,	2,764	1,906	121	1,669	2	2,743	1,859	1,496
Alford,	. Mar. 21,	85	68	-	44	-	90	66	47
Amesbury,*	. Mar. 7,	3,543	1,922	140	1,647	7	2,954	1,897	1,553
Amherst,*	. Mar. 7,	1,401	1,047	32	717	4	1,397	1,086	836
Arlington,*	. Mar. 7,	2,800	1,906	122	431	5	2,789	1,944	1,594
Ashburnham,* .	. Mar. 7,	505	398	54	280	45	517	394	291
Ashby,	. Mar. 8,	278	237	13	123	-	258	229	169
Ashfield,*	. Mar. 7,	274	230	20	91	3	275	224	111
Ashland,*	. Mar. 7,	473	418	36	368	10	475	405	322
Auburn,*	. Mar. 21,	641	438	158	378	11	644	419	314
Avon,*	. Mar. 1,	577	444	4	319	1	576	441	332
Lyer,*	. Apr. 4,	841	597	-	506	_	925	601	460
Barre,*	. Mar. 7,	868	419	19	287	-	957	418	303
Becket,*	. Mar. 15,	293	205	-	162	-	275	196	127
Bedford,	. Mar. 7,	299	262	19	181	1	305	248	194
Belchertown,* .	. Mar. 7,	568	412	27	316	2	550	414	324
Bellingham,* .	. Mar. 7,	418	245	-	116	-	400	248	166
Berkley,*	. Mar. 7,	258	204	2	90	-	241	214	122
Berlin,	. Mar. 7,	259	210	22	120	7	254	209	174
Bernardston,*	. Mar. 7,	206	182	_	160	-	196	181	96
Blandtord, .	. Mar. 7,	172	159	1	70	_	171	154	83
Bolton,*	. Mar. 7,	207	162	28	93	10	209	166	141
Boxborough, .	. Mar. 21,	95	78	-	63	-	100	77	58
Boylston,	. Mar. 7,	193	141	5	92	_	212	156	128
Brewster,	. Mar. 12,	210	210	22	114	-	225	231	156
Bridgewater,* .	Mar. 7,	1,401	944	10	608	1	1,493	985	791
Brimfield,	. Mar. 28,	246	173	_	90	-	238	169	88
Brookline,*	. Mar. 2,	7,270	4,710	525	2,849	208	7,537	4,823	3,964
Buckland,*	. Mar. 7,	449	416	-	365	-	462	412	229
Burlington,* .	. Mar. 7,	191	154	9	120	4	187	148	106
Canton,*	. Mar. 7,	1,192	994	66	800	_	1,196	977	810
Carlisle,*	. Mar. 7,	171	130	36	107	3	169	138	118
Carver,*	. Mar. 7,	288	211	15	145		307	210	111

<sup>\*</sup> Official ballots used at town elections.

Number of Assessed Polls, Registered Voters and Persons who Voted at Elections — Continued.

Towns.  Charlemont, Charlton,* Chatham,* Cheshire,* Chester,* Chesterfield, Chilmark, Clarksburg, Clinton,* Cohasset,* Colvain,* Conway,* Cummington,*	Date of Elec- tion, 1910.	As- sessed Polls.	Por:						
Charlton,*		i ons.		stered ters.		ns who ted.	As- sessed Polls.	Regis- tered Voters.	Persons who voted.
Charlton,*		Male.	Male.	Female.	Male.	Female.	Male.	Male.	Male.
Chatham,*	Mar. 7,	318	191	35	102	-	293	220	156
Cheshire,*	Apr. 4,	612	432	49	272	5	637	409	247
Chester,*	Feb. 7,	533	531	91	260	9	516	537	312
Chesterfield,	Mar. 28,	453	314	2	264	-	453	309	221
Chilmark,	Mar. 7,	388	303	10	230	- :	365	290	148
Clarksburg,	Mar. 7,	167	155	26	88	- !	164	152	102
Clinton,*	Mar. 14,	119	111	2	71	1	117	108	52
Cohasset,*	Mar. 22,	267	187		31	-	227	173	119
Colrain,*	Mar. 7,	3,403	2,594	130	2,403	1	3,271	2,591	2,274
Conway,*	Mar. 7,	735	681	6	579	5	737	667	481
	Mar. 7,	465	312	19	261	13	471	302	141
Cummington,*	Mar. 7,	333	280	19	180	2	323	277	163
	Mar. 7,	184	171	59	123	3	168	169	125
Daltou,*	Mar. 21,	861	831	_	692	_	913	811	607
Dana,*	Mar. 7,	217	189	3	146	_	216	182	121
Danvers,*	Mar. 7,	2,538	1,930	70	1,129	4	2,568	1,912	1,490
Dartmouth,	Mar. 7,	1,006	735	10	167	_	1,042	733	237
Dedham,*	Mar. 7,	2,301	1,735	55	1,439	_	2,309	1,725	1,502
Dighton,	Mar. 7,	575	333	_	122	_	567	338	253
Douglas,*	Mar. 21,	658	443	36	382	6	611	423	384
Dover,*	Mar. 7,	221	171	32	153	15	217	162	110
Dracut,*	Mar. 7,	870	729	103	598	83	874	682	468
Dudley,*	Apr. 4,	913	533		450	_	980	529	418
Dunstable,*	Mar. 7,	114	86	18	69	7	124	82	57
Duxbury,*	Mar. 7,	506	415	3	96		550	412	286
East Bridgewater,* .	Mar. 7,	966	688	6	145	_	982	725	554
East Longmeadow,* .	Mar. 14,	414	246	3	188	_	447	235	147
Eastham,	Feb. 7,	143	143	60	70	4	150	135	97
Easthampton,* .	Mar. 14,	2,170	1,384	16	1,132	1	2,176	1,385	1,201
Edgartown,*	10	397	304	4	232		395	307	192
Egremont,	Mar. 21,	216	173	19	94	_	191	160	82
Enfield,*	35 01	254	204	14	159		256	200	151
Essex,		478	417	14	180	_	477	411	286
Fairhaven,*	Lizur,	710	411	1 -1	100	1 **	1 2//	411	1 400

<sup>\*</sup> Official ballots used at town elections.

Number of Assessed Polls. Registered Voters and Persons who Voted at Elections — Continued.

		(F			LECTIONS H OR APR	ıl, 1910)	).	Sta N	TE ELEC	TION, 10.
Towns.		Date of Elec-	As- sessed Polls.		stered ters.		ns who ted.	As- sessed Polls.	Regis- tered Voters.	Persons who voted.
		tion, 1910.	Male.	Male.	Female.	Male.	Female.	Male.	Male.	Male.
Florida, .		Mar. 7,	108	80	23	53	3	124	80	37
Foxborough,*		Mar. 7,	920	717	29	546	-	940	714	567
Franklin,* .		Mar. 7,	1,454	1,020	12	842	3	1,496	1,005	746
Gay Head, .		Mar. 1,	46	46	-	21	-	37	40	27
Georgetown,*		Mar. 14,	550	505	37	344	5	539	512	405
doshen, .		Mar. 7,	71	64	- 1	41	-	65	65	45
Sosnold, .		Mar. 14,	45	33	-	13	-	46	37	20
Grafton,* .		Mar. 7,	1,301	879	8	767	5	1,333	837	591
Franby,*		Mar. 21,	203	140	13	103	10	218	145	120
Granville,*		Mar. 7,	223	199	10	88		215	185	72
Greenfield,*		Mar. 7,	3,314	2,486	59	2,036	9	3,242	2,341	1,681
Greenwich,*		Mar. 28,	137	112	32	81	-	137	113	60
iroton,* .		Apr. 4,	609	455	- 1	344	-	603	452	347
ladley, .		Mar. 7,	590	352	24	251	_	584	337	257
falifax, .		Mar. 7,	152	94	17	57	4	142	92	57
familton,* .		Mar. 8,	475	365	17	316	2	506	379	302
lampden,*		Apr. 4,	153	111	18	117	3	172	140	103
Iancock.*		Mar. 7,	147	101	- 1	52	_	144	100	86
lanover,*		Mar. 7,	652	467	30	112	3	653	464	283
fanson, .		Mar. 7,	430	314	35	85	4	443	317	240
larvard, .		Apr. 4,	323	232	31	116	5	313	235	147
Iarwieli,*		Feb. 7,	584	574	101	380	-	584	568	316
latfield,* .		Mar. 21,	541	328	6	266	-	559	329	291
lawley,		Mar. 7,	119	89	- 1	44	-	117	85	24
leath, .		Mar. 7,	112	90	_	59	_	112	95	52
lingham,* .		Mar. 7,	1,206	1,110	_	237		1,227	1,121	818
Finsdale,* .		Mar. 14,	329	248	_	201		315	247	167
lolbrook,* .		Mar. 7,	773	647	1	521	_	796	642	444
Iolden,* .		Mar. 21,	548	428	120	336	70	554	438	271
Iolland,		Apr. 4,	43	41	1	29	_	40	37	23
Iolliston,* .		Mar. 7,	796	640	77	519	3	791	632	463
Iopedale, .		Mar. 7,	739	542	14	112	_	765	544	493
lopkinton,*		Mar. 7.	765	699	87	573	74	736	678	536
lubbardston,*	. ,	Mar. 7,	338	256	11	207		339	252	147

<sup>\*</sup> Official ballots used at town elections.

Number of Assessed Polls, Registered Voters and Persons who Voted at Elections — Continued.

	(F			ECTIONS I OR APRI	ь, 1910			OV. 8, 19	
Towns.	Date of Election,	As- sessed Polls.	Regi Vo	stered ters.		ns who ted.	As- sessed Polls.	Regis- tered Voters.	Persons who voted.
	1910.	Male.	Male.	Female.	Male.	Female.	Male.	Male.	Male.
Hudson,*	Mar. 7,	2,077	1,435	62	1,261	15	2,037	1,353	1,141
Hull,	Mar. 7,	372	339	24	130	-	421	334	249
Huntington,* .	Mar. 7,	444	327	76	284	1	438	336	269
Hyde Park,* .	Mar. 7,	4,088	2,860	136	1,939	38	4,100	2,869	2,353
Ipswich,*	Mar. 8,	1,231	1,007	110	851	87	1,177	964	708
Kingston,* .	Mar. 5,	661	454	32	352	1	664	453	338
Lakeville,*	Mar. 7,	287	209	26	129	4	301	209	SO
Lancaster,	Mar. 21,	620	362	7	133	-	619	379	284
Lanesborough, .	Mar. 28,	256	228	-	155	-	278	219	132
Lee,*	Apr. 4,	1,292	1,064	81	794	-	1,308	1,080	721
Lenox,*	Apr. 4,	898	721		589	-	990	729	410
Leominster,* .	Mar. 7,	4,932	2,949	306	2,189	79	5,268	3,004	2,523
Leverett,	Mar. 7,	213	158	3	97	-	195	151	71
Lexington,* .	Mar. 7,	1,444	973	280	400	8	1,490	984	838
Leyden,	Mar. 7,	96	88	-	68	- 1	92	89	51
Lincoln,	Mar. 7,	357	255	4	145	-	341	258	194
Littleton,*	Mar. 28,	192	263	84	185	16	336	262	190
Longmeadow,* .	Mar. 28,	273	227	10	145	-	312	239	185
Ludlow,*	Apr. 11,	1,109	459	2	410	1	1,117	446	342
Lunenburg,* .	Mar. 7,	367	281	28	125	5	381	290	195
Manchester,* .	Mar. 7,	803	623	20	507	11	825	603	471
Mansfield,*	Mar. 7,	1,384	1,039	92	681	_	1,470	1,030	645
Marblehead,* .	Mar. 14,	2,314	2,043	88	1,649	20	2,316	1,995	1,669
Marion,*	Mar. 8,	351	289	77	174	69	362	293	191
Marshfield,* .	Mar. 7,	520	450	19	256	_	564	430	203
Mashpee,*	Mar. 7,	85	80	25	65	17	82	82	48
Mattapoisett,* .	Feb. 7,	278	289	70	247	-	250	283	249
Maynard,*	Mar. 14,	2,235	975	157	887	94	2,061	953	812
Medfield,*	Mar. 7,	512	381	28	280	-	511	375	290
Medway,*	Mar. 7,	854	648	17	580	_	880	657	416
Mendon,*	Mar. 7,	284	199	6	145	1	288	200	150
Merrimae,*	Mar. 7,	622	486	4	401	-	716	506	391
Middlefield,* .	Mar. 7,	77	65	8	51	_	81	71	31
Middleton,* .	Mar. 7,	259	259	_	188	Ì	257	222	133

<sup>\*</sup> Official ballots used at town elections.

Number of Assessed Polls, Registered Voters and Persons who Voted at Elections — Continued.

	(F		OWN EL , Marce	ECTIONS FOR APRI	rL, 1910)			е Елест ov. 8, 19	
Towns.	Date of Election,	As- sessed Polls.		stered ters.		ns who ted.	As- sessed Polls.	Regis- tered Voters.	Persons who voted.
	1910.	Male.	Male.	Female.	Male.	Female.	Male.	Male.	Male.
Milford,*	Mar. 7,	3,725	2,418	205	1,967	3	3,903	2,440	2,072
Millbury,*	Mar. 21,	1,256	908	347	840	-	1,220	878	701
Millis,*	Mar. 7,	330	239	3	127	- 1	318	250	182
Milton,*	Mar. 7,	2,025	1,551	213	1,225	14	2,053	1,527	1,277
Monroe,	Mar. 14,	95	46	12	18	-	92	41	19
Monson,*	Apr. 4,	1,150	883	- 1	750	_	1,158	854	644
Monterey,	Mar. 28,	115	102	-	85	-	109	96	55
Montgomery,	Mar. 28,	74	59	!	31	_ '	66	61	32
Mount Washington, .	Mar. 28,	25	19	1	10	-	27	21	16
Nahant,*	Mar. 19,	367	322	63	289	2	368	338	275
Nantucket,*	Feb. 14,	820	772	108	560	13	852	765	318
Needham,*	Mar. 7,	1,360	916	150	740	10	1,388	930	692
New Ashford,	Apr. 4,	33	26	10	19	_	30	25	20
New Braintree,	Mar. 7,	147	100	5	82	2	134	96	70
New Marlborough,* .	Mar. 21,	335	283	26	228	4	336	276	103
New Salem,	Mar. 7,	185	151	27	57	2	183	151	63
Newbury,	Mar. 1,	397	379	_	133	-	387	377	250
Norfolk,*	Mar. 7,	318	219	35	164	_	306	234	142
North Attleborough,*.	Mar. 21,	2,740	1,897	_	1,569	_	2,894	1,876	1,322
North Brookfield,* .	Apr. 4,	733	599	273	452	2	812	581	467
North Reading,*	Mar. 7,	271	234	4	161	_	270	235	182
Northborough,*	Mar. 7,	536	394	9	319	1	531	393	319
Northbridge,	Apr. 4,	2,326	1,148	18	129		2,852	1,154	966
Northfield,*	Mar. 7,	428	372	-	235	1	419	377	188
Norton,*	Mar. 7,	626	434	35	246	_ 1	724	457	233
Norwell,*	Mar. 7,	507	364	3	195	_	506	400	328
Norwood,*	Mar. 7,	2,217	1,461	392	1,075	2	2,550	1,459	1,168
Oak Bluffs,*	Mar. 1,	295	253	21	206	1	295	251	123
Oakham,*	Apr. 4,	163	146	10	83	_	161	143	76
Orange,*	Mar. 7,	1,771	1,320	65	978	- 1	1,736	1,295	963
Orleans,	Feb. 7,	311	257	31	60	- 1	319	258	194
Otis,	Mar. 7,	152	122	2	87	_ {	152	123	81
Oxford,*	Арг. 4,	807	596	11	445	7	915	590	469
Paxton,*	Mar. 7,	92	83	2	69	2	96	80	54

<sup>\*</sup> Official ballots used at town elections.

Number of Assessed Polls, Registered Voters and Persons who Voted at Elections — Continued.

	(F			ECTIONS OR APR	гь, 1910)		Stat N	re Electov. 8, 19	rion, 10.
Towns.	Date of Elec-	As- sessed Polls.	Regi	stered oters.	Perso	ns who ted.	As- sessed Polls.	Regis- tered Voters.	Person who voted.
	tion, 1910.	Male.	Male.	Female.	Male.	Female.	Male.	Male.	Male.
Pelham,	Mar. 14,	123	97	5	66	-	117	94	48
Pembroke,	Mar. 7,	345	301	23	94	3	365	297	145
Peru,*	Mar. 7,	82	61	-	38	-	72	62	45
Petersham,*	Mar. 7,	215	177	82	154	17	210	172	139
Phillipston, .	Mar. 7,	112	96	_	81	-	118	97	61
Plainfield,	Mar. 7,	110	104	10	77	-	110	109	87
Plainville,*	Mar. 21,	405	302	-	215	-	420	332	275
Plymouth,* .	Mar. 5,	3,291	2,225	190	1,788	16	3,221	2,181	1,674
Plympton,* .	Mar. 7,	163	141	2	85	-	166	146	97
Prescott,	Mar. 14,	105	84	4	56		100	84	49
Princeton,	Mar. 7,	279	185	24	93	6	248	176	102
Provincetown,* .	Feb. 14,	1,425	744	50	585	_	1,280	731	459
Randolph,* .	Mar. 7,	1,156	969	-	700	_	1,126	927	711
Raynham,*	Mar. 14,	444	306	1	246	-	429	303	180
Reading,*	Mar. 7,	1,696	1,369	96	1,083	29	1,723	1,356	1,081
Rehoboth,*	Mar. 7,	503	342	- 1	172	- '	539	326	167
Richmond,	Mar. 28,	141	107	-	56	- '	122	104	65
Rochester,	Mar. 7,	266	197	-	48	- '	261	195	112
Rowe,	Mar. 7,	175	95	21	54	7	127	93	47
Rowley,*	Mar. 14,	390	316	. 22	247	- 1	386	313	238
Russell,*	Mar. 7,	239	162	-	130	- 1	231	163	97
Rutland,*	Apr. 28,	314	238	5	175	-	296	220	126
Salisbury,*	Mar. 8,	472	436	31	391	23	487	428	260
Sandisfield,* .	Apr. 4,	190	139	19	87	_	176	126	66
Sandwich,*	Mar. 7,	370	345	58	264	-	382	359	281
Savoy,	Apr. 4,	146	119	28	74	-	143	118	78
Scituate,*	Mar. 7,	769	701	65	529	34	775	687	376
Seekonk,	Mar. 7,	580	317	10	102	7	634	333	100
Sharon,*	Mar. 7,	650	497	86	387	4	627	495	415
Sheffield,*	Mar. 28,	477	386	78	293	25	464	379	262
Shelburne,* .	Mar. 7,	438	371	34	298	1	442	354	268
Sherborn,*	Mar. 7,	301	224	-	166	-	301	217	123
Shirley,*	Apr. 18,	415	306	20	250	4	547	307	198
Shrewsbury,* .	Mar. 7,	552	437	1	360		600	423	290

<sup>\*</sup> Official ballots used at town elections.

# Number of Assessed Polls, Registered Voters and Persons who Voted at Elections — Continued.

	(F:			LECTIONS H OR APR	п., 1910	).	Stat N	ov. 8, 1	rion, 910.
Towns.	Date of Election,	As- sessed Polls.		stered ters.		ns who ted.	As- sessed Polls.	Regis- tered Voters	Persons who voted.
	1910.	Male.	Male.	Female.	Male.	Female.	Male.	Male.	Male.
Shutesbury,	Apr. 4,	76	61	5	38	-	72	52	22
Southampton,	Mar. 21,	234	175	-	49	- 1	244	183	140
Southborough,* .	Mar. 7,	568	389	-	299	- 1	565	390	330
Southbridge,* .	Apr. 4,	3,625	2,061		1,771	-	3,673	1,991	1,628
Southwick,* .	Apr. 4,	293	255	-	209	-	297	250	133
Spencer,*	Apr. 4,	1,969	1,616		1,426		1,921	1,499	1,184
Sterling,* .	Mar. 7,	426	315	20	256		445	312	206
Stockbridge,*	Apr. 4,	514	449	7	342	1	529	474	382
Stoneham,* .	Mar. 7,	2,256	1,602	231	1,289	11	2,282	1,608	1,376
Stoughton,*	Mar. 7,	1,943	1,397	118	1,110	9	2,061	1,409	1,121
Stow,*	Mar. 21,	296	213	_	159		313	219	177
Sturbridge,* .	Apr. 4,	548	394	_	350	-	577	391	238
Sudbury,*	Mar. 28,	333	255	132	212	108	339	257	202
Sunderland,	Mar. 7,	315	147	13	86	_	315	146	114
Swampscott,* .	Mar. 21,	1,508	1,293	134	1,093	98	1,598	1,287	913
Swansea,* .	Mar. 7,	566	393	44	270	_ 1.	561	398	243
Γewksbury,	Mar. 7,	505	331	31	241	-	519	332	230
Γisbury,*	Mar. 1,	349	285	27	92	3	348	285	183
Tolland,	Mar. 7,	51	42		33	- 1	52	42	15
Topsfield,*	Mar. 7,	273	251		154	_	243	252	148
Townsend, .	Apr. 11,	554	440		165	_	535	419	302
Tyngsborough,*	Apr. 4,	216	147	55	94	8	229	151	106
Tyringham, .	Apr. 4,	98	98	_	40		100	85	62
Upton,*	Mar. 7,	588	468	2	372	1	553	485	379
Uxbridge,*	Mar. 7,	1,172	762	41	598		1,240	761	594
Vales,*	Apr. 4,	129	98		62		111	100	58
Ware,*	Mar. 28,	2,388	1,391	36	1,222	5	2,130	1,340	1,142
Wareham,* .	Mar. 7,	1,306	876	37	702	3	1,331	876	592
Warwick,	Mar. 7,	120	87	28	61	19	116	84	36
Aashington,	Mar. 14,	84	73		52		75	72	41
Watertown,	Mar. 7,	4,011	2,483	160	2,058	32	3,586	2,384	1,948
Webster,*	Apr. 4,	2,929	1,808	9	1,478		3,099	1,753	1,429
Wellesley,*	Mar. 28,	1,366	952	128	697	1	1,411	982	693
Wellfleet,	Feb. 7,	325	304	1	116		318	289	178

<sup>\*</sup> Official ballots used at town elections.

Number of Assessed Polls, Registered Voters and Persons who Voted at Elections — Continued.

	(F			LECTIONS H OR APR	нь, 1910	).	Stat N	ov. 8, 19	10N, 10.
Towns.	Date of Elec- tion,	As- sessed Polls.		stered ters.		ns who ted.	As- sessed Polls.	Regis- tered Voters.	Persons who voted.
	1910.	Male.	Male.	Female.	Male.	Female.	Male.	Male.	Male.
Wendell,*	Mar. 7,	146	128	21	92	-	149	124	70
Wenham,*	Mar. 7,	293	241	18	126	- !	290	244	169
West Boylston,* .	Mar. 28,	313	227	50	151	1	333	218	174
West Bridgewater,*	Mar. 21,	633	449	2	256	2	627	442	381
West Brookfield,*	Apr. 4,	402	317	28	211	11	381	312	218
West Newbury,*	Mar. 7,	464	431	13	182	-	474	381	239
West Stockbridge.*	Apr. 4,	360	291	16	225	-	376	290	191
West Tisbury, .	Mar. 21,	145	. 114	-	42	-	138	104	68
Westborough,* .	Mar. 7,	1,257	994	27	869	4	1,285	992	849
Westfield,*	Mar. 14,	3,867	2,827	61	2,327	17	4,292	2,739	2,071
Westhampton, .	Mar. 7,	107	92	- 1	49	-	101	92	63
Westminster, .	Mar. 7,	416	305	22	190	2	403	300	218
Weston,	Mar. 28,	608	413	-	96	_	583	410	315
Westport,*	Mar. 14,	828	537	69	285	-	852	518	230
Westwood,*	Mar. 7,	303	219	23	130	-	350	224	165
Whately,	Mar. 7,	268	187	15	157	9	253	181	115
Whitman,*	Mar. 12,	2,222	1,634	429	1,143	74	2,242	1,662	1,342
Wilbraham,* .	Mar. 14,	552	275	2	132	-	553	257	151
Williamstown,* .	Mar. 21,	995	816	48	622	6	982	814	557
Wilmington,* .	Mar. 7,	512	334	1	148	1	525	350	278
Winehendon,* .	Mar. 7,	1,799	1,176		1,071	-	1,765	1,146	959
Winehester,* .	Mar. 7,	2,189	1,570	58	948	11	2,268	1,611	1,249
Windsor,	Mar. 7,	138	103	5	60	_	130	101	45
Winthrop,*	Mar. 7,	2,846	2,313	446	1,737	33	2,948	2,317	1,870
Worthington, .	Mar. 7,	161	152	22	97	_	169	144	78
Wrentham,* .	Mar. 21,	493	330	-	141	_ :	503	332	232
261 Towns,		203,723	146,570	10,856	104,978	1,889	296,377	145,345	108,449

<sup>\*</sup> Official ballots used at town elections.

# Number of Assessed Polls, Registered Voters and Persons who Voted at Elections — Concluded.

### RECAPITULATION.

	State	ELECTION	v, 1910.	* C:	ITY AND	Town Ele	ections, 1	1910.
Cities, Towns and State.	As- sessed Polls.	Regis- tered Voters.	Persons who voted.	As- sessed Polls.		stered ers.		ns who
	Male.	Male.	Male.	Male.	Male.	Female.	Male.	Female
33 Citles,	. 650,016	371,630	294,379	642,091	373,915	27,418	265,638	9,052
321 Towns,	. 296,197	207,543	156,971	291,700	209,520	17,459	151,982	3,548
State,	. 946,213	579,173	451,350	933,791	583,435	41,877	417,620	12,600
	STATE	Election	x, 1909.	* Cı	ITY AND	Town Ele	ections, 1	1909.
State,	. 915,637	570,324	102,137	901,480	583,391	45,241	466,802	15,123

<sup>\*</sup> Not including Chelsea.





### NUMBER OF VOTES

RECEIVED BY EACH

## CANDIDATE FOR A STATE OFFICE

AT THE

## Annual State Election,

NOVEMBER 8, 1910.

ARRANGED BY CITIES, TOWNS AND DISTRICTS.

#### County of Barnstable.

			I	or Gove	ERNOR.			
CITIES AND TOWNS.	Eben S. Draper of Hopedale, Republican.	Eugene N. Foss of Boston, Demo- cratic.	Eugene N. Foss of Boston, Demo- c r a t i c Pro- gressive Nom. Paper.	Eugene N. Foss of Boston,	John A. Nicholls of Boston, Pro- hibition.	Moritz E. Ruther of Holyoke, So- cialist Labor.	Daniel A. White of Brockton, So- cialist.	All others,
Barnstable, Bourne, Brewster, Chatham, Dennis, Eastham, Falmouth, Harwich, Mashpee, Dleans, Provincetown, Sandwich, Furo, Wellfleet, Yarmouth, Totals,	512 277 85 185 203 68 354 176 37 103 151 144 48 107 210	375 139 56 105 144 222 167 73 227 90 35 53 101 1.689	42 18 3 	9 7 	6 7 2 4 3 3 - 12 2 - 2 2 6 6 - 3 1	3 1 1 1 1 1 - - 1 - 1 - - 1 - - 1 - - 9	3 1 - 2 - 1 8 8 - 1 1 14 2 1 1 2 1 1 3 5	
		Cou	nty of Berk	shire.				
Adams, Mford, Seeket, Dheshire, Deshire, Darksburg, Dalton, Seremont, Torida, Freat Barrington, Iancock, Iinsdale, Anesborough, Are, Anesborough, Are, Anesborough, Are, Anon, Mount Washington, New Ashford, Now Marlborough, North Adams, Dits, Peru, Presseled, Richmond, andisfield, andisfield, andisfield, asyoy, theffield, tockbridge,	593 16 78 106 81 267 58 28 461 57 74 312 159 45 12 14 57 1,213 55 19 2,237 44 37 55 117 200 35	592 24 41 89 27 231 19 8 43 13 79 46 292 198 10 4 4 6 6 35 1,110 16 20 2,058 18 23 24 21 21 21 21 21 21 21 21 21 21 21 21 21	62 1 2 6 3 222 3 1 19 2 - - 1 23 11 - - - - - - - - - - - - -	8 1 1 - 1 1 5 5 17 7 9 9 - 13 13 - 1 7 5 - 2 2 - 2	9 1 1 1 1 1 9 1 1 1 1 1 9 1 1 2 2 2 2 2	47 4 1 1 3 6 6 - 2 2 - 4 4 5 5 - 1 1 37 - 1 1 80 3	113 1 1 2 36 - 16 - - 7 9 - - - - - - - - - - - - -	

### County of Bristol.

		Co	unty of Bri	stol.				
			J	or Gov	ERNOR.			
CITIES AND TOWNS.	Eben S. Draper of Hopedale, Re- publican.	Eugene N. Foss of Boston, Demo- cratic.	Eugene N. Foss of Boston, Demo- eratic Pro- gressive Nom. Paper.	Eugene N. Foss of Boston.	John A. Nicholls of Boston, Pro- hibition.	Moritz E. Ruther of Holyoke, So- cialist Labor.	Daniel A. White of Brockton, So- cialist.	All others.
Acushnet, Attleborough, Berkley, Durtmouth, Dighton, Easton, Fairhaven, Falt River, Freetown, Mansfield, North Attleborough, North Attleborough, Raynham, Rehoboth, Seekonk, Somerset, Swansea, Tatnton, Westport, Totals, Chilmark, Edgartown, Gay Head, Gosnold, Oak Bluffs, Tisbury,	72 1,053 99 150 171 342 291 5,572 291 5,572 116 315 3,605 627 140 104 121 54 181 184 1,897 170 15,264	21 726 17 67 55 344 434 4399 531 68 64 26 42 77 36 6 2,266 37 15,531 <b>County</b>	1 77 3 3 7 21 5 360 1 285 42 11 8 1 2 5 6 241 3 1,113 7 of Dukes	1 36	3 57 1 5 2 6 7 81 11 76 25 5 5 3 5 25 5 25 5 25 4 324	1 14 	1 80 1 4 4 3 1 5 5 3 170 2 5 4 4 3 3 4 4 3 3 6 6 6 5 6 6 6 3	2
West Tisbury,	114 47 409	203	- 8		1 11	3 - 4	- 2	-
			ounty of Es	sex.				
Amesbury, Andover, Andover, Beyerly, Boxford, Danvers, Essex, Georgetown, GLOUCESTER, Groveland, Hamilton, HAVERHILL, Ipswich, LAWRENCE, LYNN, Lynnfield, Manchester, Marbiehead, Merrimae, Methuen, Middleton, Nahant, Newbury, Newburyport,	859 642 1,597 65 697 135 194 1,864 166 181 2,237 2,666 4,433 113 224 704 221 668 83 175 188 1,084	535 482 993 19 503 121 1472 171 271 587 64 200 5,170 5,876 64 200 777 111 411 88 46 943	47 41 97 1 25 9 15 100 14 4 163 6 259 424 4 15 76 14 34 	22 25 31 55 22 39 9 11 84 120 - 13 21 8 11 8 11 10 11 11 11 11 11 11 11 11 11 11 11	9 11 52 3 10 4 3 38 3 1 57 12 49 146 13 3 5 1 7	9 125 	70 151 141 7 89 8 8 33 72 20 2 495 580 580 590 591 10 91	

County of Essex - Concluded.

		ounty of	Essex — Co	oneluded.				
			1	or Gov	ERNOR.			
CITIES AND TOWNS.	Eben S. Draper of Hopedale, Republican.	Eugene N. Foss of Boston, Demo- eratic,	Eugene N. Foss of Boston, Demo- c r a t i c Pro- gressive Nom. Paper.	Eugene N. Foss of Boston.	John A. Nicholls of Boston, Pro- hibition.	Moritz E. Ruther of Holyoke, So- cialist Labor.	Daniel A. White of Brockton, So- cialist.	All others.
North Andover, Peabody, Rockport, Rowley, Salesm, Salisbury, Sangus, Swannjscott, Topsfield, Wenham, West Newbury, Totals,	363 873 311 146 2,446 136 604 525 97 107 144	307 1,265 242 72 3,161 85 406 297 44 48 70	23 94 18 5 237 10 42 28 3 2 6	22 44 5 84 - 15 8 1 2 6	7 17 18 - 34 10 19 11 1 2 3	6 25 4 - 90 4 16 2 - 1 - -	10 57 40 4 195 8 73 23 - 4 8	
			1					l
		Cou	nty of Fra	nklin.				
Ashfield, Dernardston, Buckland, Charlemont, Colrain, Cornay, Deerfield, Ervine, Gill, Greenfield, Hawley, Heath, Leverett, Leyden, Monroe, Montague, New Salem, Northfield, Orange, Rowe, Shelburne, Shuderland, Warwick, Wendelf, Whately, Totals,	136 113 108 185 108 66 861	12 16 16 102 16 16 102 16 16 16 16 16 16 16 16 16 16 16 16 16	3 	222	1 1 1 1 1 1 1 1 1 1 1 1 1 1 1 1 1 1 1	2 2 4 1 1 2 2 1 1 2 5 5 - 1 1 0 - 1 1 - 1 1 1 1 1 1 1 1 1 1 1 1	55 33 -1 88 111 -2 121 	1
		Cou	nty of <b>H</b> am	pden.				
Agawam, Blandford, Blandford, Chester, Chicofee, East Longmeadow, Granville, Hampden, Holkind, Holvoke, Ludgmeadow, Ludlow,	235 65 57 76 812 93 41 63 16 2,069 121 161	183 16 26 45 1,256 41 26 35 5 3,334 49 161	16 16 1 3 105 2 3 1 201 201 2 2 -	16 	5 2 1 2 7 7 - - - 3 1 1	6 - - 3 19 - - - 168 - 5	9 -1 9 79 2  -170 3 4	

County of Hampden - Concluded.

		ounty of	Hampden	Conen	ided.			
			]	For Govi	ERNOR,			
CITIES AND TOWNS.	Eben S. Draper of Hopedale, Re- publican.	Eugene N. Foss of Boston, Demo- cratic.	Eugene N. Foss of Boston, Demo- cratic Pro- gressive Nom. Paper.	Биgene N. Foss of Boston.	John A. Nicholls of Boston, Pro- hibition.	Moritz E. Ruther of Holyoke, So- cialist Labor.	Daniel A. White of Brockton, So- cialist.	All others.
Monson. Montgomery, Palmer. Russell. Southwick. Sphingfeld, Wales, West Springfield, West Springfield, Westfield, Wilbraham, Totals,	343 222 430 555 90 5,262 8 31 472 944 98	236 8 432 36 35 4,286 7 19 437 890 42	10 35 5 208 - 1 27 47 5	8 10 205 - 34 - 397	1 10 1 3 64 7 9 1 156	7 6 2 104 1 7 18 1 1 347	16 -21 1 1 489 -2 39 80  926	
		Coun	ity of Ham	pshire.				
Amherst, Belchertown, Chosterfield, Cummington, Easthampton, Easthampton, Enfield, Goshen, Granby, Greenwich, Hadley, Hatfield, Huntington, Middlefield, Northampton, Pelham, Plainfield, Prescott, South Hadley, South Hadley, Ware, Westhampton, Williamsburg, Worthington,	70 102 575 119 38 87 46 151 122 132 24 1,352 32 81 38 415 112 381 47 194 69	226 82 16 14 44 44 44 464 21 2 23 3 140 92 6 1,342 5 9 2339 177 610 8 168 9 9 9 9 9 9 9 9 9 9 9 9 9	10 4 2 1 52 - - 1 1 9 13 - - 68 - - 8 - - - - - - - - - - - - -		8 2 3 2 10 4 2 2 1 - 3 - 7 - 20 3 10 6 3 5 6 - 95	3 1 3 1 22 2 2 2 2 2 15 - - 2 3 2 7 7	5 3 2 1 1 29 29 - - - 1 1 9 77 77 1 1 2 - - - - - - - - - - - - - - - - -	
		Cour	aty of Midd	lesex.				
Acton, Arlington, Ashby, Assiband, Ayer, Bedford, Belmont, Billerica, Boxborough, Burlington, Cambride, Carlisle, Chelmsford, Concord, Dracut,	113 188 198 135 408 259 36 79 4,672 77 345 488	102 587 41 95 206 50 251 198 18 20 6,567 26 228 321 208	6 49 5 11 11 3 18 11 1 4 428 3 37 15	7 32 4 - 28 - 13 5 - - 244 1 2 32 7	4 6 1 2 2 - 5 3 - - 58 1 3 1	- 6 2 2 - 2 - 1 33 1 2 - 4	3 11 3 5 7 1 9 20 - 176 1 18 4 7	

County of Middlesex - Concluded.

			1	or Gove	RNOR.			
CITIES AND TOWNS.	Eben S. Draper of Hopedale, Republican.	Eugene N. Foss of Boston, Demo- cratic.	Eugene N. Foss of Boston, Demo- c r a t i c Pro- gressive Nom. Paper.	Eugene N. Foss of Boston.	John A. Nicholls of Boston, Pro- hibition.	Moritz E. Ruther of Holyoke, So- cialist Labor.	Daniel A. White of Brockton, So- cialist.	All others.
Ounstable, Ounstable, Overett,	37 1,714 1,090 231 234 500 493 113 114 3,883 2,758 1,224 356 1,655 1,424 908 3,387 125 5,047 115 5,047 111 111 111 111 1121 197 69 851 1,275 863 232 220 247 758 956	18 1,784 1,004 1,784 1,003 198 250 467 273 72 655 2,421 1,490 384 1,386 1,115 1,336 335 34 46 3,847 581 53 35 37 88 66 62 998 1,788 914 1,662 128 58 81 400 1,417	185 63 11 10 14 37 16 3 4 308 205 107 23 113 95 18 119 5 34 2 6 308 5 8 7 4 4 5 7 15 34 2 6 308 119 15 34 15 4 15 15 15 15 15 15 15 15 15 15 15 15 15	-40 40 40 40 9 11 10 60 60 -1 153 37 12 -2 22 -1 118 3 17 15 -4 4 162 30 4 4 136 153 37 115 -4 162 17 18 18 18 18 18 18 18 18 18 18	- 47, 21, 22, 3, 5, 5, 13, 3, 3, 1, 1, 78, 61, 21, 2, 4, 24, 13, 27, - 5, 5, 11, 1, 1, 2, 26, 88, 244, 1, - 5, 11, 1, 1, 2, 26, 88, 244, 1, - 5, 11, 1, 1, 2, 26, 88, 244, 1, - 5, 11, 1, 2, 26, 88, 244, 1, - 5, 11, 1, 2, 26, 26, 27, 3, 3, 3, 3, 3, 3, 3, 3, 3, 3, 3, 3, 3,	277 5 5 - 2 2 - 5 5 - 1 48 43 7 7 5 5 5 5 5 5 - 1 44 3 3 1 1 2 2 7 7 1 1 4 2 5 5 3 3 1 6 3 5 5	129 30 8 4 4 23 7 7 2 5 156 193 32 20 43 27 44 69 9 9 9 1 1 1 1 1 1 1 1 1 1 1 1 1 1 1	
		Cour	nty of Nan	ucket.				
Nantucket,	. 161	123	8	6	5	1	2	
		Cor	unty of No	rfolk.				
	101	171	30	3	2	9	18	
Avon, Bellingham, Braintree, Brookline, Canton, Colasset, Dedham, Dover, Foxhorough, Franklin, Holbrook, Hyde Park,	.   104 86 588 2,410 343 237 674 68 294 351 213	171 56 481 1,324 390 177 640 36 201 318 139 1,066	30 12 22 83 20 25 62 - 30 24 19 86	3 1 26 74 34 30 37 	2 3 8 11 2 1 4 3 11 5 - 20	2 8 8 9 11 11 4 4 3 19	78 78 12 6 23 43 1 8 74	

County of Norfolk -- Concluded.

	(	County o	f Norfolk -	- Conclud	led.			
			I	or Gov	ERNOR,			
CITIES AND TOWNS.	Eben S. Draper of Hopedale, Re- publican.	Eugene N. Foss of Boston, Demo- cratic.	Eugene N. Foss of Boston, Demo- c r a t i c Pro- gressive Nom. Puper.	Engene N. Foss of Boston.	John A. Nicholls of Boston, Pro- hibition.	Moritz E. Ruther of Holyoke, So- cialist Labor.	Daniel A. White of Brockton, So- eiglist.	All others.
Medfield, Medway, Millis, Millis, Millis, Norfolk, Norfolk, Norwood, Plainville, QUINCY, Randolph, Sharon, Stoughton, Walpole, Wellesley, Westwood, Weymouth, Wrentham,	411 74 522 198 2,302 236 249 489	86 195 77 456 199 50 532 2,183 371 123 508 270 207 41 1,041 43	9 15 2 32 13 7 47 7 161 25 14 61 11 17 2 74 3	6 24 177 6 - 2 29 3 10 16 2 2 75 6 6	1 3 1 4 6 - 9 9 1 26 1 2 5 4 4 3 1 16 2 2 5	1 6 2 - 14 3 3 224 1 - 5 5 2 3 10 - 129	3 5 1 11 28 1 1 25 6 6 6 142 22 8 39 32 11 10 62 4 4 7717	
		Cour	nty of Plym	outh.				
	378	486	43	21	14	5	70	· ·
Abington, Bridgewater, Brockton, Carver, Duxbury, East Bridgewater, Halifax, Hanover, Hanson, Hingham, Hull, Kingston, Lakeville, Jarion, Marshfield, Mattapoisett, Middleborough, Norwell, Pembroke, Plympton, Rochester, Rockland, Seituate, Vareham, Vest Bridgewater, Vhitman, Totals,	377 3,061 47 162 235 35 167 119 425 138 204 38 123 132 177 443 171 471 89 698 82	323 3,815 47 116 209 6 86 86 86 87 99 120 36 49 60 45 45 45 421 121 121 122 134 222 650 179 290 190 190 190 190 190 190 190 1	23 330 4 -24 15 10 9 30 9 - 2 2 42 42 42 42 41 73 - 2 57 17 41 11 36	33 180 6 -1 11 1 8 3 15 -1 1 2 2 2 -2 2 3 13 15 4 4 18 4 18	55 53 22 -4 4 4 4 12 6 6 2 -2 12 12 -1 10 -1 16 3 3 3 5 5 2 3 3	4 22 - 1 3 5 - 1 14 - 1 - 4 - 3 - 6 - 6	10 897 2 3 51 - 6 6 17 4 1 2 - 1 8 8 1 1 1 8 1 1 1 8 1 1 1 1 1 1 1 1 1 1 1 1 1	
			inty of Suf	folk.				
Boston,	27,836 1,447 859 1,098	50,471 2,210 1,181 652	3,301 116 102 64	1,781 59 40 10	264 21 7 6	311 28 16 4	1,576 95 106 18	-
Totals,	31,240	54,514	3,583	1,890	298	359	1,795	8

County of Worcester.

			J	or Govi	ERNOR.			
CITIES AND TOWNS.	Elen S. Draper of Hepedale, Republican.	Eugene N. Foss of Buston, Demo- cratic.	Eugene N. Foss of Boston, Demo- e ratie Pro- gressive Nom. Paper.	Eugene N. Foss of Boston.	John A. Nicholls of Boston, Pro- hibition.	Moritz E. Ruther of Holyoke, So- cialist Labor.	Daniel A. White of Brockton, So- cialist.	All others.
Oana, Douglas, Dudley, Этснвикс, .	. 108 . 196 . 164 . 915 . 79 . 182 . 151	88 437 138 732 21 15 9 140 69 1,097 168 228 1,812 633 334 116 32 336 366 367 37 39 39 39 325 181 192 192 192 193 194 192 193 194 194 194 194 195 195 195 195 195 195 195 195	6 22 11 3 3 39 - 3 7 4 28 - 5 10 164 62 15 5 3 - 1 4 74 4 5 5 3 2 7 13 - 14 4 4 4 6 4 4 3 5 5 2 7 7 2 5 1 2 2 5 2 8 5 2 4	7 - 9 6 6 - 13 80 80 8 6 8 8 145 8 4 6 6 19 9 139 9 12 1 1 - 9 9 6 6 6 2 2 12 14 1 10 19 9 - 6 6 10 19 1 1 1 1 1 1 1 1 1 1 1 1 1 1 1 1 1	4 13 3 2 3 3 2 4 3 2 4 3 2 4 1 2 3 3 2 4 4 2 3 3 4 4 2 3 4 4 2 4 3 4 4 4 4 5 6 6 7 1 1 1 1 1 1 1 1 1 1 1 1 1	1 30 2 1 1 1 1 1 1 1 1 1 1 1 1 1 1 1 1 1 1	2	

Aggregate of Votes.

				For Gov	ERNOR.			
COUNTIES.	Eben S. Draper of Hopedale, Republican.	Eugene N. Foss of Boston, Demo- cratic.	Eugene N. Foss of Boston, Demo- eratic Pro- gressive Nom. Paper.	Eugene N. Foss of Boston.	John A. Nicholls of Boston, Pro- hibition.	Moritz E. Ruther of Holyoke, So- cialist Labor.	Daniel A. White of Broekton, So- ciulist.	All others.
BARNSTABLE, .	2,660	1,689	179	81	50	9	35	_
Berkshire, .	7,008	6,352	397	149	152	211	446	-
Bristol,	15,264	15,531	1,113	409	324	226	663	2
DUKES COUNTY, .	409	203	8	5	11	4	2	-
Essex,	25,342	27,241	1,892	776	602	460	2,422	-
RANKLIN,	3,632	1,873	124	40	78	55	304	1
Hampden,	11,594	11,605	671	397	156	347	926	-
Hampshire,	4,961	3,590	220	49	95	81	196	-
Inddlesex,	42,729	41,219	2,837	1,612	655	355	1,505	3
NANTUCKET, .	161	123	8	6	5	1	2	-
Norfolk,	14,076	11,433	913	643	155	129	717	2
PLYMOUTH,	8,886	9,077	798	454	184	76	1,373	2
UFFOLK,	31,240	54,514	3,583	1,890	298	359	1,795	9
Vorcester,	26,211	23,197	1,309	1,142	512	300	1,010	1
TOTALS,	194,173	207,647	14,052	7,653	3,277	2,613	11,396	20

#### County of Barnstable.

CITIES AND TOWNS.	iomas F. Cassidy of Adams, Democratic Independent Nom,	Froth- of Bos- ublican.	ess of ocial-	oney idge,	Pro-	
	Thomas F. sidy of Ad Democratic dependent Paper.	Louis A. Froth- inglam of Bos- ton, Republican.	Henry C. Hess of Boston, Social- ist Labor.	Patrick Mahoney of Cambridge, Socialist.	William G. Merrill of Malden, Pro- hibition.	100
Barnstable,	298	526	6	7	15	
Bourne,	102	283	10	2	15	
Brewster,	38	77	2 3	-	4	
Chatham,	58 98	190 215	3 1	2	4 7	
Dennis,	98	71	1 -	_	í	
Castham,	133	377	5	4	6	
Iarwich,	80	181	2	8	3	
Iashpee,	7	39	ĩ	_	-	
rleans,	43	120	1	1	3	
rovineetown,	202	159	5		$\frac{3}{7}$	
andwich,	94	136	4	14		
ruro,	15 50	70 102	2	1	7	
Vellfleet,	72	216	5		2	
Totals,	1,304	2,762	47	40	77	
Totals,	1,001	2,102				
	County	of Berkshi	re.			
dams,	801	478	51	100	5	
lford,	24	15	-	1	2 2 2	
ecket,	35 111	76 04	$\frac{1}{2}$	1 1	2 9	İ
heshire,	43	94 70	1	1	2	
larksburg,	264	251	9	40	15	
gremont,	21	53	2	-	-	
lorida,	9	28	_	-	-	
reat Barrington,	440	451	14	21	21	
laneock,	18	51	-	-	6	
linsdale,	84	7.1	-	2	3	
anesborough,	68	$\frac{60}{287}$	7	8	17	
ee,	347 219	154	10	10	17	
enox,	7	44	- 10	10	1	
ount Washington,	4	12	-	- 1		
ew Ashford,	5	13	-	-	-	
lew Marlborough,	33	56	-	.7	5	
ORTH ADAMS,	1,655	1,117	30	54	24	
tis,	14 21	47 16	_	2 2	1 3	
eru,	2,329	2.051	82	173	29	
ichmond,	14	44	02	1	_	
andisfield,	24	33	1	- 1	2	
avov,	20	48	1	-	1	
heffield,	82	137	2	5	7	
tockbridge,	135	183	11	14	4	
yringham, .	16	35	1	Ξ 1	1_	
ashington,	6 94	26 82	1	1	4	
/est Stockbridze,	237	276	7	4	10	
		~ (1)		-	2	i
indsor,	11	30	- 1	-	4 1	

#### County of Bristol.

			Count	y of Bristo	ı.			
				For	LIEUTENANT	Governor.		
CITIES A	ND T	OWNS.	Thomas F. Cassidy of Adams, Democratic Independent Nom. Paper.	Louis A. Froth- ingham of Bos- ton, Republican.	Henry C. Hess of Boston, Social- ist Labor.	Patrick Mahoney of Cambridge, Socialist.	William G. Merrill of Malden, Pro- hibition.	All others.
Acushnet, Attleborough, Berkley, Dartmouth, Dighton, Easton, Fairhaven, Fatth River, Freetown, Mansfeld, New Bedford, North Attleborou Norton. Raynham, Reboboth, Seekonk, Somerset, Swansea, TAUNTON, Westport, Totals,	igh,		14 628 31 343 132 5,818 23 2,95 4,068 495 405 41 28 72 31 2,025 27	75 1,145 100 161 178 351 322 5,768 118 366 3,820 658 144 118 111 65 181 184 2,182 161	3 26 1 1 1 1 5 11 198 198 1 6 6 195 2 2 4 4 - 1 1 3 3 - 1 1 3 3 4 - 1 1 3 3 4 - 1 5 5 3 3 3 3 3 3 3 3 3 3 3 3 3 3 3 3 3	2 80 - 4 4 3 20 3 221 - 8 266 35 - 4 1 - 7 7 7	4 80 1 1 8 4 11 11 138 2 2 6 14 4 34 6 6 5 6 6 1 1 8 8 5 3 5 5 5 38	
	•					191	338	
			 County of	Dukes Co	unty.			
Chilmark, Edgartown, Gay Head, Gosnold, Oak Bluffs, Tisbury, West Tisbury,			 10 49 - 3 27 43 13	33 110 24 15 76 110 45	1 - 4 2 -	1 2 2 4	4 2 - 3 5 3 7	-
			Coun	ty of Essex				
Amesbury, Andover, Beverly, Boxford, Danvers, Essey, Georgetown, GLOUCESTER, Groveland, Hamilton, HAVERHILL, Ipswich, LAWBENCE, LYNN, LYNN, Lynnfield, Manchester, Marblehead, Merrimac, Methuen, Middleton, Nahant, Newbury, Newbury,			485 397 849 15 545 103 126 1,262 156 81 2,339 214 5,097 5,344 178 727 97 357 28 83 36 826	879 683 1,744 69 759 146 203 1,923 172 199 2,455 420 2,786 5,036 5,036 122 249 760 231 741 88 173 187	9 5 30 - 10 3 6 67 3 1 61 7 105 170 4 4 26 5 29 - 1 1 38	81 20 132 6 79 10 30 92 21 3 466 6 6 264 506 3 4 4 22 20 61 6	12 26 74 3 19 4 5 6 133 18 71 216 4 12 36 4 14 46 14 46 16 17 2 2 2 2 2 2 2 2 2	

County of Essex — Concluded.

	1	For I	JEUTENANT	Governor.		
CITIES AND TOWNS	Thomas F. Cassidy of Adams. Democratic Independent Nom. Paper.	Louis A. Froth- ingham of Bos- ton, Republican.	Henry C. Hess of Boston, Social- ist Labor.	Patrick Mahoney of Cambridge, Socialist.	William G. Merrill of Malden, Pro- hibition.	All others.
North Andover, Peabody, Rockport, Rowiey, Salem, Salisbury, Saugus, Swampscott, Topsfield, Wenham, West Newbury, Totals,	302 1,242 200 62 3,050 70 234 252 35 40 59	387 932 321 150 2,562 133 672 589 102 110 142	9 29 17 2 163 3 3 8 - 3 1	12 45 39 5 5 229 16 64 21 - 1 10	10 31 22 1 60 10 22 15 2 4 4	-
	County	of Frankl	in.			
Ashfield, Bernardston, Buekkand, Charlemont, Colrain, Conway, Deerfield, Erving, Gill, Greenfield, Hawley, Heath, Leverett, Leyden, Monroe, Monroe, Northfield, Orange, Rowe, Shelburne, Shutesbury, Sunderland, Warwick, Wendell, Whately,	. 16 . 13 . 78 . 18 . 18 . 17 . 41 . 73 . 58 . 10 . 543 .	8.5 71 111 120 111 105 188 100 70 871 49 43 13 397 49 120 573 34 196 20 91 30,590		55 3	1	
	County	of Hampde	en.			
		229		16		
Agawam, Blandford, Brimfield, Chester, Cheopee, East Longmeadow, Granville, Hampden, Holkand, Holvoke, Longmeadow, Ludlow,	178 15 24 41 1,287 36 21 42 7 3,412 49 136	229 60 57 80 837 94 37 49 16 2,021 120 168	11 - 4 40 3 - - - - 138 1 9	11 1 12 92 4 - - 242 3 6	8 2 1 27 17 2 2 1 56 2 5	-

County of Hampden - Concluded.

		County of Ha	mpacii (	om rudeu.			
		-	For 1	JEUTENANT	GOVERNOR.		
CITIES AND	O TOWNS.	Thomas F. Cassidy of Adams, Democratic Independent Nom. Paper.	Louis A. Froth- ingham of Bos- ton, Republican.	Henry C. Hess of Boston, Social- ist Labor.	Patrick Mahoney of Cambridge, Socialist.	William G. Merrill of Malden, Pro- hibition.	All others.
Monson, Montgomery, Palmer, Russell, Southwick, Springfield, Vales, West Springfield, Westfield, Wilbraham, Totals,		239 8 441 36 26 4,276 5 17 397 893 44 11,640	334 21 425 54 85 5,312 8 32 467 950 95	7 -0 4 11 123 -1 22 27 2 27 413	18 1 20 1 2 446 - 3 40 86 - 994	7 12 2 96 1 12 21 1 249	-
4		County	of <b>H</b> ampsh	ire.			
Amherst, Belchertown, Chesterfield, Chummington, Easthampton, Enfield, Goshen, Granby, Grenwich, Hadley, Hatfield, Huntington, Middlefield, Nornampton, Plainfield, Prescott, South Hadley, South Hadley, Southampton, Ware, West hampton, Williamsburg, Worthington,		212 73 15 20 478 20 22 23 9 72 130 88 5 5 1,316 10 6 7 231 17 568 6 150 6	562 201 67 92 554 120 39 80 47 145 115 123 25 1,338 34 74 74 38 406 104 388 46 181 66	3 6 2 2 2 6 - 1 1 6 6 - 3 2 2 2 15 - 1 1 5 - 1 1 1 1 1 1 1 1 1 1 1 1 1	2 4 2 2 2 4 2 2 2 2 2 2 2 2 2 2 2 2 2 2	14 3 3 4 20 4 2 3 - - - 26 3 - - - 10 9 14 5 8 2 137	
		County	of Middles	ex.			
Acton, Arlington, Ashby, Ashkand, Ayer, Bedford, Belmont, Billerica, Boxborough, Burlington, Cambride, Carlisle, Chelmsford, Concord,		86 551 32 92 198 41 234 174 19 17 6,385 225 208 301 183	233 926 106 201 212 137 434 278 39 77,024 369 512 215	1 4 2 8 4 2 3 7 71 1 3 2 12	3 16 4 6 7 1 9 14 - - 195 1 20 3	10 11 2 5 5 8 4 4 - 89 1 4 6 3	

County of Middlesex — Concluded.

			LIEUTENANT	Governor.		
CITIES AND TOWNS	Thomas F. Cassidy of Adams, Democratic Independent Nom. Paper.	Louis A. Froth- ingham of Bos- ton, Republican.	Henry C. Hess of Boston, Social- ist Labor.	Patrick Mahoney of Cambridge, Socialist,	William G. Merrill of Malden, Pro- hibition.	All oftons
Dunstable, Everett, Framingham, Groton, Holliston, Holliston, Holliston, Lowell, Lexington, Lincoln, Littleton, Lowell, Madden, Marlborough, Marlborough, Marlborough, Melrose, Natick, Newton, North Reading, Pepperell, Reading, Sherborn, Shirley, SomeRville, Stomeham, Stow, Stow, Stow, Stow, Stow, Waktham, Tyngsborough, Waktefield, Waktham, Watertown, Wayland, Westford, Westord, Wilmington, Wilmington, Wilmington, Winchester, Wobbun, Totals,	15 1,548 958 958 958 185 247 505 247 588 43 6,244 2,241 1,427 361 1,770 35 163 268 27 62 3,632 549 49 49 46 59 56 891 1,843 1,934 1,104 1,843 1,926 1,843 1,926 1,843 1,926 1,843 1,926 1,843 1,843 1,843 1,843 1,843 1,844 1,341 1,344 1,344 1,344	38 2,048 1,140 213 247 239 514 107 123 4,755 2,950 1,261 366 1,855 1,612 247 736 87 114 139 209 73 1,000 2,377 872 225 245 225 245 245 246 247 87 114 139 209 73 1,000 2,377 872 245 245 245 245 246 247 247 247 247 247 247 247 247 247 247	13 13 13 13 13 15 15 15 137 56 222 10 27 16 22 24 - 1 59 111 1 1 - 3 15 15 137 16 16 22 21 10 10 11 11 11 11 11 11 11 11 11 11 11	117 33 10 8 8 5 24 5 3 3 208 185 185 185 185 185 185 185 185 185 18	76 35 4 6 4 19 5 1 1114 106 29 10 37 43 21 49 2 8 13 3 2 118 30 4 2 12 6 12 2 3 3 5 14 6 6 10 9 26 1,041	
	County	of Nantuc	ket.			
Nantucket,	. 106	179	3	2	3	
	Count	y of Norfo	k.			
Avon, Bellingham, Braintree, Brookline, Canton, Cohnsset, Dedham, Dover, Foxborough, Franklin, Holbrook, Hyde Park,	166 57 390 1,278 372 154 638 27 171 285 145 1,026	126 84 659 2,494 370 277 725 74 315 394 224 1,088	3 2 17 8 5 6 13 	16 4 81 29 10 3 43 2 5 8 55 65	3 3 7 13 4 2 11 4 14 12 1 1 32	

County of Norfolk - Concluded.

				1					
					For 1	JEUTENANT	Governor.		
CITIES	AND	TOW	NS.	Thomas F. Cassidy of Adams, Democratic Independent Nom.	Louis A. Froth- ingham of Bos- ton, Republican.	Henry C. Hess of Boston, Social- ist Labor.	Patrick Mahoney of Cambridge, Socialist.	William G. Merrill of Malden, Pro- hibition.	All others
Jedfield, Jedway, Jellway, Jillis, Jillis, Jillis, Jellon, Norfolk, Norwood, Plainville, Juncy Andolph, Sharon, Stoughton, Valpole, Vellesley, Vestwood,				72 163 61 494 176 51 491 2,013 383 120 488 240 196 34	192 222 95 773 437 84 549 204 2,482 250 264 521 318 431 102	3 5 2 5 5 1 13 2 47 6 1 4 9 6	2 5 15 26 1 28 6 130 26 5 39 43 10	3 7 4 9 6 - 12 4 50 4 4 9 9 9 9 9 3	
Weymouth, Wrentham, Totals,				967 41 10,652	1,124 172 15,050	19 1 219	70 2 743	23 3 265	
				County	of Plymou	th.			_
Abington,				. 442	410	10	61	26	-
Bridgewater, Brockton, Carver, Duxbury, Cast Bridgew Halifax, Hanover, Hanover, Hanson, Hull, Singston, Askeville, Harion, Harshfield, Hattapoisett, Hiddleboroug Norwell, Pembroke, Hympton, Rochester, Rockland, Seituate, Varcham, Vest Bridgew Whitman, Totals,	h,			266 3,570 46 81 164 15 66 66 53 249 73 85 26 38 40 377 98 41 654 62 12 12 602 139 237 76 501	427 3,560 45 166 272 35 179 132 459 134 221 41 128 147 169 504 184 90 762 55 86 191 204 164 618	8 103 1 1 2 2 2 1 1 1 5 2 4 1 1 3 - 2 35 1 1 1 1 7 - 16 235	9 764 2 5 45 1 7 14 8 1 4 - 3 - 4 11 1 64 2 2 67 1 16 10 75	9 118 4 1 5 3 6 7 15 6 2 2 2 3 25 - 1 15 4 2 19 6 8 8 36 36 33 331	
				County	y of Suffoll	ζ.			
				T 1			1		_
Boston, Chelsea, Revere, . Vinthrop,		:		. 50,438 . 1,872 . 1,105 . 559	29,826 1,720 1,027 1,204	677 56 35 5	1,531 90 94 13	410 38 21 18	-
Totals,				. 53,974	33,777	773	1,728	487	

### County of Worcester.

	FOR LIEUTENANT GOVERNOR.									
CITIES AND TOWNS.	Thomas F. Cassidy of Adams, Democratic Independent Nom. Paper.	Louis A. Froth- ingham of Bos- ton, Republican.	Henry C. Hess of Boston, Social- ist Labor.	Patrick Mahoney of Cambridge, Socialist.	William G. Merrill of Malden, Pro- hibition.					
shburnham,	78 416	177 741	1 39	2 68	5 19					
uburn,	124	147	2	5	5					
Barre,	60	205	_	5 7	2					
Berlin,	13	152	1	<u>-</u>	3					
Blackstone,	510	182	12	8	11					
Solton,	13	116	- ;	1	4					
Soylston,	11	102	1	1	5					
Brookfield,	122	201	7	3	5					
Charlton,	59	166		1	6 7					
Clinton,	1,027 27	942 76	15 1	98 3	3					
Oouglas,	132	202	8	6	6					
Oudley,	203	164	6	10	3					
ITCHBURG,	1,778	2,344	70	277	53					
Gardner,	608	1,072	23	37	45					
Grafton,	195	319	7	11	11					
Iardwick,	118	144	-	$\frac{2}{2}$	5					
Harvard,	30 53	103 192	1	4	5					
Iopedale,	43	418		3	9					
Iubbardston,	25	108	_	2	2					
ancaster,	46	210	2	-	4					
eicester,	240	230	5	1	8 27					
eominster,	883	1,322	20	67 5 5	27					
Junenburg,	25 36	146 92	$\frac{1}{2}$	9 5	3 7					
lendon,	1,075	769	14	32	20					
Iillbury,	301	307	13	32 7	12					
New Braintree,	16	49	-	_	1					
North Brookfield,	174	244	2	2 3	3					
Vorthborough,	84	215	$\frac{1}{7}$		4					
Vorthbridge,	298 14	547 55		11	19 1					
Oxford,	157	249	6	13	3					
Payton,	10	36	-	1	1					
etersham,	37	87	2	1						
hillipston,	5	52	-	-	$\frac{2}{2}$					
Princeton,	9 21	88 79	_	1	3					
Royalston,	34	79 79	_	1	3					
Shrewsbury,	58	208	1		2					
outhborough,	99	201	2	1	3					
outhbridge,	907	573	26	15	19					
pencer,	530	453	16	14	22 4					
sterling,	40 i	150 136	1	-	8					
utton,	104	131	6	3	14					
empleton,	134	314	4	3	11					
ptou,	98	240	6	5	7					
xbridge,	238	285	6	5	18					
Varren,	192 687	235	7	18 50	12 23					
Vebster,	687	555 127	21	50	23					
Vest Brookfield,	71	125	i	9	2					
Vestborough,	271	497	6	7	16					
Vestminster,	28	166	2	5	4					
Vinchendon,	288	494	13	4	11					
Vorcester,	8,477	9,023	173	275	267					

#### Aggregate of Votes.

		For 1	- JEUTENANT	Governor.		
COUNTIES.	Thomas F. Cassidy of Adams, Democratic Independent Nom. Paper.	Louis A. Froth- ingham of Bos- ton, Republican.	Henry C. Hess of Boston, Social- ist Labor.	Patrick Mahoney of Cambridge, Socialist.	William G. Merrill of Mydden, Pro- hibition.	All others.
Barnstable,	1,304	2,762	47	40	77	
Berkshire,	7,191	6,392	233	441	169	-
Bristol,	14,157	16,208	534	731	538	_
Dukes County,	145	413	7	4	17	-
Essex,	25,034	27,262	790	2,405	983	-
Franklin,	1,744	3,590	87	297	113	-
Hampden,	11,640	11,551	413	994	249	-
Hampshire,	3,464	4,845	106	235	137	-
MIDDLESEX,	38,201	46,240	727	1,534	1,041	1
Nantucket,	106	179	3	2	3	-
Norfolk,	10,652	15,050	219	743	265	1
Plymouth,	8,007	9,929	235	1,178	331	-
Suffolk,	53,974	33,777	773	1,728	487	_
Worcester,	21,438	27,045	561	1,114	781	-
TOTALS,	197,057	205,243	4,735	11,446	5,191	2

### County of Barnstable.

	ł			FOR SECRET	ARY.		
CITIES AND TOWN	is.	Harriet D'Orsay of Lynn, Social- ist.	Charles J. Martell of Boston, Dem- ocratic.	Andrew Morten- son of Somer- ville, Socialist Labor.	William M. Olin of Boston, Re- publican.	William E. Thomas of Boston, Prohibition.	All others
Barnstable,		10	229	4	554	13	
Bourne,		11	76	4	283	13	
Brewster,		1	36	1 1	76	4	
Chatham,		1	49 82	$\frac{1}{2}$	$\frac{179}{205}$	$\frac{4}{7}$	
Eastham,		1	12	1	66	4	
Salmouth,		4	117	4	367	8	
Harwich,		7	74	3	176	9	.
Iashpee,		-	6		39	_	
Orleans,		1	47		119	4	-
rovincetown,		3	177	3	164	5	
andwich,		16	84	2	141	9	
Pruro,		1 1	13 42	2 2 3	73 92	4	'
venneet,		1	66	1	223	3	
							-
Totals,		59	1,110	30	2,757	83	
danis,		150	of Berksh	63	574	24	-
dford,		1	26	-	15	2 1	
Becket,		1 5	35 86	2	75 106	4	
Clarksburg,		3	21	2	82	3	
Oalton,		46	209	11	275	18	١.
Sgremont,		-	21		57	_	
lorida,		- 1	4	-	30	-	
Freat Barrington,		24	433	14	458	18	
Iancock,		1	15	-	53	3	
linsdale,		4	69	- 1	86	3	
anesborough,		14	$\frac{46}{323}$	1 8	74 300	18	
enox,		13	202	11	157	6	
lonterey,		-	8	i	44	_	
Iount Washington,		-	2	-	14		
lew Ashford,		_	4	-	13	1	
ew Marlborough,		1	32		60	5	'
CORTH ADAMS,		97	1,220 16	44	1,339 50	29 3	
eru,			20	2	19	1	
ITTSFIELD,		196	2,032	101	2,247	55	
ichmond,		-	15	- /	45	~	
andisfield		-	25	1	34	1	
avoy,		1	22	- 1	50	I	
heffield,		6	97	1	134	4	-
tockbridge,		19	128	6	191	5	
yringham,		-	23 9	1	32 25	1	
ashington,		4	91	2	82 82	1	
illiamstown,	1 1	12	193	3	289	18	
Vindsor,	: :1	-	-	-	33	2	-
	-						
Totals,		598	5,923	275	7,043	227	-

### County of Bristol.

			FOR SECRET	ARY.		
CITIES AND TOWNS.	Harriet D'Orsay of Lynn, Social- ist.	Charles J. Martell of Boston, Dem- ocratic.	Andrew Morten- son of Soner- ville, Socialist Labor.	William M. Olin of Boston, Re- publican.	William E. Thomas of Boston, Prohibition.	All others.
Acushnet, Attleborough, Berkley, Dartmouth. Dighton, Easton, Fairhaven, Frict River, Freetown, Mansfield, North Attleborough, North Attleborough, Norton, Raynham, Rehoboth, Seekonk, Somerset, Swansea, Talento,	2 88 2 4 3 16 6 254 9 383 37 4 5 4 6 8 132 2	13 589 11 44 27 344 127 5,493 184 3,664 451 61 30 19 29 66 27 1,741	1 38 1 2 1 10 4 4 172 1 6 6 189 19 - 3 - 1 1 10 1 2 10 1 10 10 10 10 10 10 10 10 10 10 10 1	75 1,114 97 164 171 366 316 5,416 5,416 378 3,821 646 143 115 111 69 181 169 2,086	4 80 1 7 3 4 4 13 201 18 184 185 6 8 8 4 1 3 10 69	
Westport,	966	12,968	551	152	661	-
<u> </u>	County of	Dukes Co	unty.			
Chilmark, Edgartown, Gay Head, Gosnold, Oak Bluffs, Tisbury, West Tisbury, Totals,	3 - - 1 5 - - 9	11 49 1 3 25 40 9	1 - - 2 4 - 7	34 107 25 17 76 106 49	4 3 - 5 3 2	-
	Coun	ty of Essex				1
Amesbury, Andover, Beverly, Boxford, Danvers, Essex, Georgetown, Gloucester, Groveland, Hamilton, Haverhill, Ipswich, Lawrence, Lynnfield, Manchester, Marblehead, Merrimac, Methuen, Middleton, Nahant, Newbury, Newburyporr,	100 15 144 4 92 8 30 117 24 5 529 713 3 2 63 21 88 4 5 7	450 352 703 13 487 86 99 1,135 136 70 2,024 186 5,082 4,648 35 156 638 94 269 24 68 32 80 80 80 80 80 80 80 80 80 80	8 5 44 1 16 2 2 50 50 4 4 3 68 68 6 97 192 2 2 3 3 25 3 3 22 1 1 3 3 3 1	841 719 1,755 72 777 159 215 1,801 175 202 2,579 423 2,826 5,305 132 261 748 222 744 90 173 191 1,127	21 17 63 3 14 5 2 83 7 6 113 13 13 26 206 3 3 13 248 9 1	

County of Essex — Concluded.

									-
					_	For Secre	rary.		
CITIES	AND	TOW	VNS.	Harriet D'Orsay of Lynn, Social- ist.	Charles J. Martell of Boston, Dem- ocratic.	Andrew Mortenson of Somerville, Socialist Labor.	William M. Olin of Boston, Re- publican.	William E. Thomas of Boston, Prohibition.	
orth Andove	er,			. 14	247	9	411	9	
eabody,				. 60	1,091	42	927 325	29	
oekport,				45	175 64	10	159	20	
owley, .				257	2,632	109	2,599	57	
ALEM, . disbury,				11	70	2	137	12	
ugus, .				75	253	23	689	28	
vampscott,				34	189	7 3	621	14	
opsfield,				.   -	29	3	107	1	
enham,				. 5	30	2	116	-	
est Newbur	V , .			. 9	55	1	141	5	
Totals,				. 2,897	22,423	797	27,769	948	1
				Count	y of Frank	lin.			
shfield,					11	1	82	1	
ernardston,				. 6	13	_	72	-	
uckland,				. 4	65	2	114	$\frac{2}{3}$	
harlemont,				.   -	14	1	122	3	
olrain, .				-	18		110	1 5	
onway,				. 3	37 72	- 3 3	97	5	
eerfield,				. 15	72		181 98	4 3	
rving, .				. 13	43 10	4 1	98 68	2	
ill, reenfield,				112	470	30	895	33	
awley,					_	_	23	1	
eath, .				. 1	8	_	41	~	
everett,				. 2	6	2	45	3	
eyden, .					6	~	42	_	
onroe, .					417	11	15 403	- 5	-
ontague,		-		. 56	417	11	48	3	
ew Salem, orthfield,				2 2	46	2	122	4	
range, .				. 83	175	17	588	25	
owe, .					6	-	33	2 2	
elburne,				. 2	48	1	193	2	
iutesbury,				.   -	-	-	20	2	
inderland,				. 2	18		89 23	2	
arwick, endell,				1	9 20	1	31	2	
endell, hately,		-		1 1	32	1	55	ĩ	
Totals,				306	1,553	81	3,610	104	-
i otals,					1,000		3,020		
				Count	y of Hampo	len.			
gawam,				. 12	175	4	234	10	
landford,				. 1	16	_	60 50	2	
rimfield,				. 1	24 39	4	59 81	2	
hester,				99	1,267	38	838	$2\tilde{6}$	
nicopee, ast Longmes	dow .		•	. 6	33	38 3	99	-	
ranville,	arow,			:   -	28	-	39	1	i
ampden,			:		36	-	52	1	
olland,				.   -	7	-	15	_	
OLYOKE,				. 264	3,313	155	1,978	66	
				. 3	51	-	120	2	
ongmeadow, udlow,				7	124	6	166	8	

County of Hampden - Concluded.

							'oncluded.			
							FOR SECRE	TARY.		
CITIES AN	D	TOW	INS.		Harriet D'Orsay of Lynn, Social- ist.	Charles J. Martell of Boston, Dem- ocratic.	Andrew Mortenson of Sonierville, Socialist	William M. Olin of Boston, Re- publican.	William E. Thomas of Boston, Prohibition.	All others
Ionson, .				. '	19	205	7	334	7	
Iontgomery, Palmer,					1 18	5 398	12	23 445	18	
Russell,					5	25	3	58	1	
Southwick, .					2	34	1	84	3	
PRINGFIELD,			-		536	3,761	139	5,670	93	
Colland,	٠			. 1	2	6	1	7	-	Ì
Vales, Vest Springfield,	٠				38	$\frac{17}{389}$	1 13	$\frac{34}{472}$	$\frac{1}{12}$	
Vestfield, .	•				76	868	25	987	29	
Vilbraham, .					1	41	2	101	2	
Totals, .				.	1,099	10,862	414	11,956	285	-
					County	of Hampsl	nire.			
mherst					6	185	3	573	11	
mherst, . Selchertown, .						61	-	197	6	Ι.
hesterfield, .			-		3	17	2	63	3	
ummington,					5 3 2 42	15	-	96	3	
asthampton,			-	-	42	414	25	596	14	
nfield, oshen,					_	16 3	1 -	116 33	4	
ranby, .	•		-		1	27	_	77	$\frac{3}{2}$	
reenwich, .					1	7	-	43	_	
adley,				.	-	64	-	141	4	
atfield,					4	145	1	108	_	
untington, . iddlefield,				.	9	80 4	11	$\frac{118}{25}$	3	
ORTHAMPTON,	•			:	99	1,203	33	1,330	37	
elham,	:				1	10	-	33	3	
lainfield, .					-	4	-	74	-	
rescott, .					-	5		38		
outh Hadley,	٠				20	200	16	419	13	
outhampton, are,	•	•	•		60	15 571	18	101 396	11	
esthampton,				:	-	9	-	44	7 5	
illiamsburg,				.	4	173	2	176	9	
orthington,	•	٠	٠	.  -	-	6		63	3	
Totals, .	•	•		.	258	3,234	113	4,860	141	
					County	of Middles	sex.			
eton,					3	91		241	7	
rlington, . shby,	٠				19	507 32	7	938 100	10 3	
shland,					4	89	1 5	196	3	
					5	194	3	217	4	
yer,					1	37	1	132	2	
ver, edford,				-	10 21	214 165	6 7	440	9	
yer, edford, elmont,						100		283	3	
yer, edford, elmont, illerica,							_	40		
yer, edford, elmont, illerica, exborough,	-		:		=	13	_	40 73		
yer, edford, elmont, illerica, exborough, urlington, ambridge,			:			13 16 6,174	136	40 73 5,005	- 95	
yer, edford, elmont, illerica, oxborough, urlington, ambridge, arlisle,			:		230	13 16 6,174 25	136 1	5,005 68	- 95	
yer, edford, elmont, illerica, oxborough, urlington, AMBRIDGE, arlisle, belmsford, oncord,					_	13 16 6,174	136	73 5,005	_	

County of Middlesex — Concluded.

						FOR SECRETARY.									
CITIES	ANI	O T(	:WC	NS.		Harriet D'Orsay of Lynn, Social- ist.	Charles J. Martell of Boston, Dem- ocratic.	Andrew Morten- son of Somer- ville, Socialist Labor.	William M. Olin of Boston, Re- publican.	William E. Thomas of Boston, Prohibition.	All others				
Dunstable,					- 1	1 131	15 1,281	- 53	$\frac{36}{2,051}$	$^{1}_{64}$					
Everett, . Framingham,						33	867	14	1,137	36					
iroton,						11	95	î	209	4					
Holliston,						15	165	4	242	4					
Topkinton, .						7	232	6	240	6					
ludson,		*				33 8	472 226	8 2	510 529	14 3					
exington,					- 1	9	60	1	110	1					
ittleton,						2 5	47	4	117	Î					
OWELL,					.	245	6,535	114	4,524	110					
lalden,						208	1,896	64	3,023	88					
I ARLBOROUGI	Ι,					47 22	1,423 339	19 10	1,185 364	25 11					
laynard, Leprorp, .						49	1,052	28	1,913	34					
lelrose,					- 1	31	598	23	1,647	26					
Vatiek, .					.	49	969	50	872	22 47					
YEWTON,						80	1,596	31	3,489 125	47					
vorth Readin Pepperell,	g,				.	10	32 172	3	238	1 7 17					
Reading,			:			17	235	6	745	17					
herborn,						I	24 57	_	90	2 2					
hirley, .						2	57	$\frac{2}{187}$	114						
OMERVILLE,					-	219 23	3,035 477	187	5,694 693	108 32					
toneham, tow,						1	42	1	120	2					
Sudbury,						i	40	2 6	139						
'ewksbury,						12	48	6	141	6					
lownsend,						ī	47 23	2 2 17	197	12 1					
Cyngsborough Vakefield,	,					68	782	17	74 1.004	20					
Valtham,						69	1,641	28	2,469	35					
Vatertown,						45	831	21	911	17					
Vayland,						23	146	10	245	6					
Vestford,						12 3	102 45	3 -	221 241	S 5					
Veston, Vilmington,						3	45		194	5					
Vinchester,						10	326	2 8	818	13					
Voburn,						35	1,371	45	1,015	14					
Totals,						1,868	35,596	972	46,522	964					
				-		County	of Nantuc	ket.							
Santucket,						4	83	8	181	4					
						Coun	ty of Norfo	lk.							
Lyon, .						19	163	3	123	7					
Bellingham,						6	. 56	3	90	3					
Braintree,		,				79	375	11	675	10					
Brookline,						33	1,097	8	2,561 364	21					
'anton, . 'ohasset,					- 1	6 2	385 150	8 5	364 272	2					
Dedham,						57	506	14	789	4 5					
)over, .						1	21	9	74	3					
osborough,						9	155	6	328	15					
franklin,						S 5.7	267	4	407 220	15 7 2					
Holl-gook, Hyde Park,						57 77	117 866	30	1,144	28					

County of Norfolk — Concluded.

CITIES AND TOWNS.   CITI	Andrew Morten- son of Somer- ville, Socialist Labor.	William M. Olin of Boston, Republican.	William E. Thomas of Boston, Prohibition.	All of hore
Medfield,         1         60           Medway,         7         150           Millis,         3         59           Wilton,         14         367           Needham,         28         162           Norfolk,         -         46           Norwood,         39         463           Plainville,         11         36	Andrew son of ville, Labor.	William M. of Boston, publican.	<u>\$</u>	All of hors
Medway,     7     150       Millis,     3     59       Milton,     14     367       Needham,     28     162       Norfolk,     -     46       Norwood,     39     463       Plainville,     11     36	6	213		
Randolph,     19     374       sharon,     10     110       stoughton,     43     455       valpole,     41     225       Vellesley,     16     184       Vestwood,     10     34       Veymouth,     72     952       Vrentham,     8     31       Totals,     812     9,609	7 3 9 2 41 3 1 6 10 - 2 21 -	97 784 434 82 553 196 2,582 256 266 266 244 314 446 102 1,089 172	8 1 1 10 17 17 12 8 111 4 4 7 7 7 7 5 9 5 9 5 5 1339	
		10,000	000	
County of Plymout	n.			
abington,         64         367           bridgewater,         15         243           BROCKTON,         793         3,232           arver,         2         35           Duxbury,         5         78           Last Bridgewater,         48         135           Ialifax,         -         10           Ianover,         12         52           Ianson,         16         37           Inigham,         7         238           Iull,         2         57           Kingston,         5         70           akeville,         1         24           Iarion,         2         29           Iarshfield,         1         42           Iattapoisett,         3         31           Iiddleborough,         12         31           forwell,         3         81           embroke,         2         32           lymouth,         77         540           lymouth,         77         540           lymoth,         2         21           tochester,         3         540           cituate,         4         1	14 10 101 2 2 2 1 2 - 4 - 3 3 1 2 - - 2 2 4 - - 2 2 1 2 2 1 2 2 2 1 1 2 2 2 1 2 2 2 1 2 2 2 2 1 2 2 2 2 2 2 2 3 2 3	451 416 3,771 48 169 275 36 189 133 480 127 218 42 124 150 162 540 190 98 760 59 77 562 195 213 164 636	23 10 132 6 1 10 4 4 9 19 7 6 2 2 4 6 6 25 3 - 23 2 2 2 1 1 1 6 6 1 1 1 6 6 7 1 1 1 1 1 1 1 1 1	
County of Suffolk				_
Country of Sunois		1		
OSTON,         1,909         46,677           HELSEA,         149         1,527           evere,         114         913           (inthrop,         28         433           Totals,         2,200         49,550	800 63 34 6	29,772 1,724 1,095 1,254	594 56 35 23 708	-

County of Worcester.

1							
			For Secre	TARY.			
CITIES AND TOWNS.	Harriet D'Orsay of Lynn, Social- ist.	Charles J. Martell of Boston, Dem- ocratic.	Andrew Mortenson of Somerville, Socialist	William M. Olin of Boston, Re- publican.	William E. Thomas of Boston, Prohibition.	All others.	
Ashburnham, Athol, Auburn, Surre, Serlia, Slackstone, Solton, Soylston, Srookfield, Charlton, Clinton, Dana, Douglas, Dudley, Pre-HBURG, Sardner, Srafton, Lardwick, Larvard, Iolden, Iopedale, Lubbardston, Ancaster, Lecester, Leominster, Lanenburg, Lendon, Lillbury, Lew Braintree, Northbridge, Lakham, Northbridge, Lakham, Northorough, Northbridge, Lakham, Princeton, Lutland, Lirdwide, Lubbardston, Ancaster, Lecester, Leominster, Lendon, Lillbury, Lew Braintree, Lorth Brookfield, Lorthborough, Lorthbridge, Lakham, Northorough, Lorthbridge, Lakham, Lorthbridge, Lakham, Lorthbridge, Lakham, Lorthbridge, Lakham, Lorthbridge, Lakham, Lorthbridge, Lakham, Lorthbridge, Lakham, Lorthbridge, Lakham, Lorthbridge, Lakham, Lorthbridge, Lakham, Lorthbridge, Latton, Lutland, Littland, 66 4 9 9 9 1 1 1 101 4 1 1 101 4 5 100 295 4 1 8 2 2 2 6 6 4 2 7 1 7 3 4 4 5 5 5 5 5 7 7 7 1 1 1 7 1 1 1 1 1 1 1 1	83 352 130 56 11 553 11 122 63 1,109 229 1,764 139 229 1,764 45 245 252 837 16 39 1,016 45 252 1,764 45 252 1,764 45 252 1,764	36 55 2 -7 7 -1 19 24 4 1 1 63 22 4 4 1 1 2 1 2 1 2 1 2 1 3 1 1 2 1 2 1 1 1 1	171 746 151 208 152 171 112 103 196 166 947 74 195 147 2,292 1,043 333 154 105 193 409 101 213 244 1,313 244 1,313 244 213 244 215 89 214 52 259 39 83 84 84 84 84 88 88 88 88 88 88 88 88 88	6 22 6 1 2 2 5 5 5 2 2 3 4 8 4 4 6 8 8 4 5 4 5 1 7 8 1 1 1 1 2 2 3 2 4 4 6 8 1 7 1 3 3 5 10 18 8 7 13 8 15 7 13 8 15 7 13 8 15 7 15 8 15 16 16 16 16 16 16 16 16 16 16 16 16 16			
Vebster, Vest Boylston, Vest Brookfield, Vestborough, Vestminster, Vinehendon, Vorcester, Totals,	45 1 9 7 6 11 309	736 28 72 253 26 294 8,174 21,213	14 2 1 6 - 12 205	534 134 115 504 164 471 9,175 27,018	16 1 1 14 4 8 276		

Aggregate of Votes.

	For Secretary.							
COUNTIES.	Harriet D'Orsay of Lynn, Social- ist.	Charles J. Martell of Boston, Dem- ocratic.	Andrew Mortenson of Somerville, Socialist Labor.	William M. Olin of Boston, Re- publican.	William E. Thomas of Boston, Prohibition.	All others.		
Barnstable,	59	1,110	30	2,757	83	- -		
Berkshire,	598	5,923	275	7,043	227	-		
Bristol,	966	12,968	551	15,709	661	-		
DUKES COUNTY,	9	138	7	414	17	-		
Essex,	2,897	22,423	797	27,769	948	-		
Franklin,	306	1,553	81	3,610	104	-		
HAMPDEN,	1,099	10,862	414	11,956	285	1		
Hampshire,	258	3,234	113	4,860	141	1		
MIDDLESEX,	1,868	35,596	972	46,522	964	-		
Nantucket,	4	83	8	181	4	-		
Norfolk,	812	9,609	218	15,368	339	1		
PLYMOUTH,	1,300	7,064	235	10,285	370	-		
SUFFOLK,	2,200	49,550	903	33,845	708	-		
Worcester,	1,208	21,213	525	27,018	708	-		
TOTALS,	13,584	181,326	5,129	207,337	5,559	3		

Totals,

# Number of Votes received by Each Candidate for a State Office at the Annual State Election, Nov. 8, 1910 — Continued.

## County of Barnstable.

		1	For Treasu	RER AND R	ECEIVER GE	NERAL.	
CITIES AND T	Carl Fredrikson of Woreester, Socialist Labor.	Thomas A. Frissell of Hinsdale, Prohibition.	Sylvester J. Mc- Bride of Water- town, Socialist.	Benjamin F. Peach of Lynn, Democratic.	Elmer A. Stevens of Somerville, Republican.	All others.	
sarnstable, Sourne, Sourne, Srewster, Shatham, Jennis, Sastham, Salmouth, Sarwich, Sarwich, Salmoute, Srews		10 4 1 1 3 2 6 6 3 1 1 1 3 2 2 7	16 18 3 7 7 7 - - - - - - - - - - - - - - - -	6 1 2 2 3 7 - 2 1 14 1	233 85 38 42 76 11 117 5 47 175 86 13	521 274 74 181 204 60 352 171 37 115 154 135 71	
Totals,		38	100	42	1,101	2,655	
		County	of Berkshi	ire.			
dams, Iford, lecket, heshire. larksburg, latton, lerent Barrington, lancock, linsdale, ancesborough, ee, eenox, onterey, ount Washington, lew Marlborough, few Marlborough, forth ADAMS, tis, eru, tis, eru, irrtsfield, linford, lichmond, andisfield,		74 	26 25 77 3 30 	135 1 3 3 4 44 44 22 4 10 15 90 184 1	461 27 34 88 23 212 22 4 4 433 16 65 43 330 200 7 7 2 5 3 3 1,165 17 20 2,011 15 23	591 14 174 100 81 254 53 68 76 289 153 41 14 13 59 1,321 48 2,196 43 36	

326

362

554

5,819

6,900

# County of Bristol.

						Count	ty of Bristo	1.			
							For Treasu	RER AND R	ECEIVER GE		
CITIE						Carl Fredrikson of Worester, Socialist Labor.	Thomas A. Frissell of Hinsdale, Prohibition.	Sylvester J. Mc-Bride of Water-town, Socialist.	Benjamin F. Peach of Lynn, Democratic.	Elmer A. Stevens of Somerville, Republican.	All of hors
Acushnet, Attleborough Berkley, Dartmouth, Dighton, Easton, Fairhaven, Fall River Freetown, Mansfield, New Berro North Attlel Norton, Raynham, Rehoboth, Somerset, wansea, FAUNTON, Vestport,						2 34 1 1 4 16 7 245 8 230 18 - - 3 1 1 1 1 2	4 73 -7 5 3 8 190 15 163 36 5 5 5 4 1 5 7 5 6	2 97 - 3 1 17 7 261 3 10 4 4 4 4 4 2 1 1 4 6 104	15 548 8 43 26 330 127 5,075 438 3,675 438 30 17 27 69 28 1,714 25	76 1,153 99 161 165 361 305 5,510 114 376 646 142 118 109 69 181 168 2,095	
Tetals,		٠	٠	•	•	635	<b>5</b> 93	910	12,469	15,751	
						County of	Dukes Co	unty.			
Chilmark, Edgartown, Gay Head, Gosnold, Oak Bluffs, Fisbury, Vest Tisbury Totals,	; ; ;					2 - - 2 4 - 8	3 2 7 7 2 3	- - 1 1 1 - 3	11 47 1 3 27 39 11	34 107 23 13 72 104 46	-
						Coun	ty of Essex				
Amesbury, Andover, BEVERLY, BONFORD, Danvers, Essex, Georgetown, GLOUCESTER GROVELAND, HAVERHILL, pswich, LAWRENCE, LYNN, LYNN, LYNN, LAWRENCE, Merhuen, Middleton, Nahant, Newbury, Ewburypo						16 9 34 - 20 3 4 63 4 2 65 11 90 172 2 18 3 3 1 1 1 1 25	18 15 62 3 10 7 4 4 58 4 4 88 15 69 178 4 13 21 15 40 2 2 2 2	90 16 143 6 84 9 30 103 26 3 548 6 6 295 5559 4 3 59 20 83 4 - 8	536 358 728 17 490 88 103 1,148 138 77 1,964 189 5,618 40 169 718 98 264 24 24 85 35 818	\$18 693 1,691 68 769 155 200 1,736 172 192 2,587 405 2,812 4,517 125 243 687 215 745 89 159 182 1,096	

County of Essex — Concluded.

					County of E	ussex — Con	iciuded.			
					F	OR TREASU	RER AND RI			
CITIES	AND	TOW	VNS.		Carl Fredrikson of Worcester, Socialist Labor.	Thomas A. Frissel of Hinsdale, Prohibition.	Sylvester J. Me- Bride of Water- town, Socialist.	Benjamin F. Peach of Lynn, Democratic	Elmer A. Stevens of Somerville, Republican,	All of here
North Andove Peabody,	r, .				11	.9	10	244	412	
Rockport,					35 14	24 23	62 44	$\frac{1,094}{177}$	913 306	
Rowley, .					_	1	3	67	152	
SALEM,					110	39	269	2,561	2,551	
Salisbury, Saugus.					27	11 26	13 <b>5</b> 9	$\frac{75}{286}$	131 665	
swampscott, .					5	15	15	257	561	
Topsfield, .						2	1	34	99	
Wenham,					2	2 2 2	2	42	103	
West Newbury	, .						11	49	139	
Totals,		٠		٠.	787	808	2,709	23,610	26,388	
					County	of Frankli	n.			
Ashfield, .					-	3	_	13	81	
Bernardston, .					1	_	5 5 - - 2 12 9 1	13	81 70 79	-
Buckland, . Charlemont, .			•		1	3 1	3	69 14	79	
olrain,					1	2	_	15	120 107	
Conway, . Deerfield, .					1	2 2 6	2	38 72	103	
Deerfield, .					6	6	12	72	174	
Erving, Gill,					1	6	9	40 12	92 67	
Freenfield,					37	35 35	$12\frac{1}{2}$	459	869	
Hawley, .					-	1		-	23	
Heath,					1	1	7.0	8	40	-
everett, . .eyden,					1	2	4	6	44 41	
Ionroe						2	_	4	15	
iontague, .					, 20	6	56	406	393	-
New Salem, .					1	1	1	.5	50	-
Northfield, . Fange,					11	$\frac{6}{23}$	91	50 180	119 571	-
Rowe,					-	20	_	5	34	-
helburne, .				Ċ	2	2 3 - 3	2	52	185	-
hutesbury, .					-	-	-	-	21	-
Sunderland, . Varwick, .				٠	1	3 1	1	16 9	89 23	-
Vendell.				:	_	î	1	18	33	_
Vhately, .					-	1	2	31	54	-
Totals, .			•		89	111	314	1,544	3,497	-
					County	of Hampde	n.			
gawam.					7	10	11	178	222	
gawam, landford, .					-	3	1	16	222 58	-
Brimfield, .					1	3 2 2	1 11	25 39	56 80	-
hester, . incopee, .				11	50	26	104	1,180	856	
last Longmead	low,				1	1	4	37	98	
Franville, .					_	1	_	29	40	-
lampden, .				. 1	2	1	2	34	50	-
Iolland, .					167	85	276	$\frac{5}{3,104}$	$\frac{17}{2,105}$	~
					1.01		-10		*,1UU	_
lotyoke, .ongmeadow,					1	6	$\frac{2}{9}$	52	112	_

County of Hampden - Concluded.

					Co	unty of Ha	ampuen — (	oncluded.			
							For Treasu	RER AND R	ECEIVER GE	NERAL.	
CITIES	AN	D	TOW	ns.		Carl Fredrikson of Worcester, Socialist Labor.	Thomas A. Frisself of Hinsdale, Prohibition.	Sylvester J. Mc-Bride of Water-town, Socialist.	Benjamin F. Peach of Lynn, Democratic.	Elmer A. Stevens of Somerville, Republican,	All others.
Monson, Montgomery,						8	5 1	23	200	326 22	-
Palmer, . Russell, . Southwick,		:	:	:		19 4	14 3 4	27 3 2	379 26 32	431 54 87	
SPRINGFIELD,		:		:		155	131	$53\tilde{6}$	3,746	5,585	_
Tolland,						_	-	-	6	9	
Wales, West Springfi	eld.	٠			•	3 25	26	$\frac{3}{64}$	16 368	33 446	_
Westfield,		:				29	25	78	891	961	-
Wilbraham,						1	2	1	43	94	-
Totals,						478	352	1,158	10,531	11,946	-
						County	of Hampsh	ire.			
Amherst,	1					3	14	7	194	550	_
Belchertown,						4	9		65	186	
Chesterfield,						4	3 2	5 2 2 2 37	16	63 96	-
Cummington Easthampton	,				:	26	12	37	18 397	609	_
Enfield, .		÷				- 1	2	-	13	118	-
Goshen, .						2	4 3	13	.3	34 75	-
Granby, Greenwich,						- 2	- -	13	14 8	44	_
Hadley, . Hatfield,	:					- 1	5	2	62	138	_
						=	3	.4	139	106	-
Huntington, Middlefield,						5	9	14	76	$\frac{115}{25}$	_
NORTHAMPTO	Ň.		:	:		41	37	96	1,171	1,331	1
Pelham, .				÷		-	3	1	10	33	-
Plainfield,						-	1	_	3	73	-
Prescott, South Hadley				•		16	20	17	201	35 414	-
Southampton	,	Ċ		:		ī	10	_	16	101	-
Ware,						11	15	67	555	399	-
Westhampton Williamsburg	,	•	•		• 1	2	5 9	6	7 169	$\frac{45}{173}$	_
Worthington,	٠.	:	·	÷		=	5	2	5	63	-
Totals,						115	172	275	3,151	4,826	1
						County	of Middles	ex.	I		1
Acton, .						2	3	2	86	244	_
Arlington,						9	14	15	501	936	-
Ashby, . Ashland,						7	2 4	4 3	29 79	101 193	_
Ayer, .	:	:	:	:	:	4	2 4 7	5	189	$\frac{133}{215}$	
Bedford,						7	= 1	1	38	131	-
Belmont, Billerica,						7	8 2	14 19	217 163	422 284	_
Boxborough,		:		:		-	-	19	163	38	_
Burlington,						-	1	-	17	75	-
Cambridge,						102	85	238	6,136	4,999	-
Carlisle, . Chelmsford,	•	٠	•	٠	•	1 4	3 7	1 20	25 185	$\frac{71}{365}$	-
Concord,			:	:	1.	2 3	3 7 2 3	9	282	497	-
Dracut, .						3	3	11	187	219	-
								1			i

## County of Middlesex — Concluded.

		For Treasu	RER AND R			
CITIES AND TOWNS.	Carl Fredrikson of Woreester, Socialist Labor.	Thomas A. Frissell of Hinsdale, Prohibition.	Sylvester J. Mc- Bride of Water- town, Socialist.	Benjamin F. Peach of Lynn, Democratic.	Elmer A. Stevens of Somerville, Republican.	All others.
Dunstable, Everett, Framingham, Groton, Holliston, Holliston, Hopkinton, Hopkinton, Lexington, Littleton, Lowell, Malden, Malden, Malden, Malden, Marnard, Medford, Medford, Medford, Newton, North Reading, Pepperell, Reading, Sherborn, Shirley, Somerville, Stomeham, Stowend, Tyngsborough, Wakfield, Wattham, Wattham, Wattham, Wattham, Wattham, Wattham, Wattham, Wattham, Wattham, Wattham, Wattham, Wattham, Wattham, Wattham, Wattham, Wattham, Wattham, Wattham, Westford, Westford, Weston, Wilmington, Winchester, Woburn, Totals,	1 129 69 22 13 29 18 22 18 2 2 2 58 9 1 1 1 4 2 1 255 35 15 10 0 3 2 2 7 7 40 827	1 59 25 3 4 4 5 100 3 1 1 1 80 91 1 35 14 31 28 26 39 1 1 5 11 1 1 3 88 8 30 3 2 5 11 1 1 7 32 9 9 2 7 7 4 8 12 18 866	1 1177 500 10 12 15 29 5 5 3 5 5 222 198 59 23 57 30 50 98 12 - - 2 184 24 24 21 10 - 5 13 13 13 14 14 29 14 14 29 14 14 14 14 14 14 14 14 14 14 14 14 14	15 1,384 829 96 164 226 458 227 61 53 6,270 1,895 1,279 330 1,050 1,952 1,584 31 174 233 24 61 3,071 469 42 344 1,344 35,038	37 1,889 1,117 200 232 239 506 519 107 113 4,760 2,959 1,228 360 1,846 1,619 892 3,447 125 238 742 87 7112 5,860 684 114 130 142 193 72 987 2,421 987 2,421 987 2,421 199 190 239 190 190 239 190 190 246,373	
	County	of Nantuc	cket.			
Nantucket,	. 2	6	3	84	178	-
	Coun	ty of Norfo	lk.			
Avon, Bellingham, Braintree, Brookline, Canton, Colhasset, Dedham, Dover, Foskorough, Franklin, Holbrook, Hyde Park,	3 3 16 17 3 2 12 11 6 17 25	6 2 5 12 1 1 - 9 3 18 13 4 31	23 4 83 32 8 6 53 2 12 10 56 83	164 61 368 1,161 386 135 523 22 156 257 110 860	119 87 671 2,483 364 282 759 71 313 401 216 1,115	

County of Norfolk — Concluded.

				1	FOR TREASU	RER AND R	ECEIVER GE	NERAL.	
CITIES	CITIES AND TOWNS.			Carl Fredrikson of Worcester, Socialist Labor.	Thomas A. Frissell of Hinsdale, Prohibition.	Sylvester J. Me- Bride of Water- town, Socialist.	Benjamin F. Peach of Lynn, Democratic.	Elmer A. Stevens of Somerville, Republican.	All orthors
Medfield, Medway, Millis, . Miltin, . Needham, Norfolk, Norwood, Plainville, QUINCY, . Randolph, Sharon, . Stoughton, Wellesley, Westwood, Weymouth, Wrentham, Totals,				2 3 4 10 8 4 10 2 57 4 1 7 9 9 3 2 19 4 4	3 10 1 7 11 1 9 7 7 54 3 5 13 8 4 2 19 1	1 7 2 13 27 - 35 7 7 133 17 5 40 37 18 12 80 6	65 156 57 365 163 49 460 34 1.714 370 110 460 222 190 25 879 31	188 207 100 769 433 78 545 205 2,568 245 262 525 309 435 103 1,684 174	
				County	of Plymou	th.			
bington, bridgewater, crockton, arver, buxbury, ast Bridgewa talifax, lanover, lanover, lanson, tingham, tull, tingston, askeville, larion, larshfield, lattapoisett, tiddleborougl torwell, corwell, embroke, lymouth, lympton, tochester, tockland, cituate, areham, est Bridgewa hitman,				17 7 191 1 1 3 - - 3 3 1 3 3 - 2 1 4 7 3 3 2 1 1 1 1 3 1 1 1 1 1 1 1 1 1 1 1 1	19 77 100 3 2 6 6 6 7 21 4 1 - 5 1 2 25 1 23 3 3 17 4 8 8 8 32	60 17 762 3 5 47 	364 241 3,205 34 85 128 10 51 35 247 60 70 31 32 44 25 312 84 25 312 19 14 524 19 66 446	427 405 3,686 50 154 271 37 176 131 458 126 223 34 117 145 161 526 191 97 744 58 73 58 73 58 73 58 74 75 196 210 76 76 77 74 74 75 76 76 76 77 76 77 77 77 77 77 77 77 77	
Totals, .	٠			338	314	1,257	7,007	10,015	-
				County	y of Suffoll	k.			
oston, . HELSEA, . evere, . inthrop, .	:		: :	928 62 40 22	524 32 10 20	1,865 145 110 22	46,596 1,447 939 448	28,863 1,755 1,065 1,208	-
Totals, .				1,052	586	2,142	49,430	32,891	-

## County of Worcester.

	FOR TREASURER AND RECEIVER GENERAL.								
CITIES AND TOWNS.	Carl Fredrikson of Worcester, Socialist Labor.	Thomas A. Frissell of Hinsdale, Prohibition.	Sylvester J. Me- Bride of Water- town, Socialist.	Benjamin F. Peach of Lynn, Democratic.	Elmer A. Stevens of Somerville, Republican.	All others.			
Ashburnham, Athol, Athol, Auburn, Barre, Barre, Berlin, Blackstone, Bolton, Boylston, Brookfield, Blarlton, Blinton, Dana, Douglas, Dudley, FfrehBurg, Gardner, Grafton, Hardwick, Harvard, Holden, Hopedale, Hubbardston, Lancaster, Leicester, Leicester, Lecominster, Lumenburg, Mendon, Millord, Millbury, New Braintree, North Brookfield, Northborough, Northbridge, Dakham, Dxford, Paxton, Petersham, Phillipston, Primeeton, Royalston, Rutland, Shrewsbury, Southbridge, Suttbon, Revalston, Revalston, Revalston, Revalston, Revalston, Revalston, Royalston, Rutland, Shrewsbury, Southbridge, Spencer, Sterling, Sturbridge, Sturbridge, Sturbridge, Sturbridge, Warren, Webster, West Boylston, West Brookfield, Westborough, Westbronglh, Westbrinster, West Brookfield, Westbronglh, Westbrinster, Westbronglh, Westbrinster, Weinhendon, Worcester, Winchendon, Worcester, Westbronglh, Westbrinster, Weinhendon, Worcester, Westbronglh, Westbrinster, Weinhendon, Worcester, Westbronglh, Westbrinster, Weinhendon, Worcester, Westbronglh, Westbrinster, Weinhendon, Worcester, Westbronglh, Westbrinster, Winchendon, Worcester, Westbrinster, Winchendon, Worcester, Westbrinster, Winchendon, Worcester,	1 39 7 7 2 - 9 1 1 1 1 - 20 3 3 1 4 4 7 7 5 2 9 10 6 7 7 1 1 1 1 1 1 1 1 1 1 1 1 1 1 1 1 1	4 19 5 3 2 6 7 1 5 5 10 3 8 2 4 4 5 2 1 9 20 3 8 10 15 7 14 10 15 7 14 10 15 3 2 2 5 5 5 5 5	3 71 5 9 - 15 1 - 4 95 3 3 10 42 6 6 3 2 2 5 5 3 3 6 6 7 1 6 9 5 6 7 1 1 1 1 1 1 1 1 1 1 1 1 1 1 1 1 1 1	93 338 338 131 58 10 536 12 9 126 61 1,099 219 1,680 1,559 1,74 107 28 46 41 24 245 785 177 394 303 16 176 178 181 189 9 377 3 10 188 92 951 180 188 92 951 180 188 92 951 180 188 92 951 180 188 92 951 180 188 92 951 180 180 180 180 180 180 180 180 180 18	160 718 145 202 152 175 112 101 193 165 930 70 197 154 2,310 1,036 319 150 106 193 399 191 211 211 231 243 252 366 243 456 243 456 243 456 243 456 252 366 458 458 466 9,124				
Totals,	831	688	1,174	20,386	26,818	-			

Aggregate of Votes.

	_		FOR TREASU	RER AND R	ECEIVER GE	NERAL,	
COUNTIES.		Carl Fredrikson of Worester, Socialist Labor.	Thomas A. Frissell of Hinsdale, Prohibition.	Sylvester J. Me- Bride of Water- town, Socialist.	Benjamin F. Peach of Lynn, Democratic	Elmer A. Stevens of Somerville, Republican.	All others.
Barnstable, .		38	100	42	1,101	2,655	-
Berkshire,		326	362	554	5,819	6,900	-
Bristol,		635	593	910	12,469	15,751	-
Dukes County, .		8	17	3	139	399	-
Essex,		787	808	2,709	23,610	26,388	-
Franklin,		89	111	314	1,544	3,497	-
Hampden,		478	352	1,158	10,531	11,946	-
Hampshire,		115	172	275	3,151	4,826	1
MIDDLESEX,		827	866	1,966	35,038	46,373	1
NANTUCKET,		2	6	3	84	178	-
Norfole,		245	262	812	9,553	15,111	2
Рьумочти,		338	314	1,257	7,007	10,015	-
Suffolk,		1,052	586	2,142	49,430	32,891	-
Worcester,		831	688	1,174	20,386	26,818	-
Totals,		5,771	5,237	13,319	179,862	203,748	4

## County of Barnstable.

					For A		For Audi			
CITIES	CITIES AND TOWNS.			John Holt of Worcester, Pro- hibition.	Jeremiah P. Me- Nailly of Salem, Socialist Labor.	Ambrose Miles of Lynn, So- cialist.	Charles C. Paine of Barnstable, Democratic.	Henry E, Turner of Malden, Re- publican.		
Barnstable,					13 17	$\frac{1}{2}$	6 4	345 110	$\frac{466}{253}$	
						_	4	46		
Brewster, .					4				70	
hatham, .					6	~	1	57	172	
Dennis,					3	1	2	94	188	
lastham, .				. !	1	~	-	18	60	
almouth, .					10	5	2	138	345	
farwich, .					6	2	9	90	167	i
lashpee,					- 1	1	_	5	40	
rleans,					3	1	2	60	107	
rovincetown,					6	3	4	187	139	
andwich, .					7	2	13	98	127	
ruro,				- 1	1	-	1	17	67	1
Vellfleet, .					6	2	1	45	82	
`armouth, .				-	2	_	1	76	211	
Totals,					85	20	46	1,386	2,494	
dans,					22	66	136	451	581	
dford,				1	2 2		1	26	14	ì
Becket,				.	2	2	2	33	74	
'heshire, .				.	3	1	2	89	100	
larksburg, .					1	2	4	22	85	
Oalton,					22	11	44	211	265	
gremont,					-	-	-	24	54	
lorida,					_		-	4	30	
reat Barrings	on, .				16	12	23	425	448	
lancock, .					5	- 1	- 6	16	54	
linsdale,					4	1	1	67	79 72	ſ
anesborough					22	1 15	9	44 320	288	
ee, enox,					5	16 16	11	198	158	
enox, . lonterey, .				.	1	10	11	198	44	
ionterey, Iount Washin	mon.			•	-	_	_	9	14	
lew Ashford,	g(OII,					_	_	2 5	13	
New Marlboro	ngh.	•		•	6	_	_	35	59	
VORTH ADAMS			•	.	39	63	91	1,143	1,320	
itis,			•	.	4	1	-	17	47	
eru,					3	î	_	20	18	
TTSFILLD,					58	116	214	2,010	2,174	
lichmond, .					-		-	16	42	1
andisfield					2	1	2	23	33	1
avoy,					1	-	1	21	49	
avov, heffield,					7	-	6	92	130	
tockbridge, .					4	7	19	125	187	
'yringham, .				.	1	-	-	21	35	
Vashington, .					-		-	10	26	1
Vest Stockbric	lge, .				3	2 5	$\frac{1}{7}$	94	83	
restrict a du										
Villiamstown, Vindsor.					13	5	7	190 8	286 32	

# County of Bristol.

		y of Bristo	1.			
			- Гок Апрі	TOR.		
CITIES AND TOWNS.	John Holt of Woreester, Pro- hibition.	Jeremiah P. Me- Nally of Salem, Socialist Labor.	Ambrose Miles of Lynn, So- rinlist.	Charles C. Paine of Barnstable, Democratic.	Henry E. Turner of Malden, Re- publican.	All others.
Acushnet, Atuleborough, Berkley, Dartmouth, Dighton, Easton, Fall, River, Freetown, Mansfield, North Attleborough, Norton, Raynham, Rehoboth, Seekonk, Somerset, Swansea, TAUNTON, Westport, Totals, Chilmark, Edgartown,	. 3	1 32 - 3 2 7 7 274 2 6 6 236 24 1 2 2 - 1 2 2 80 - 680 Dukes Co		16 551 6 45 28 335 126 4,987 26 181 3,635 431 67 30 1,671 27	73 1,091 90 155 160 347 297 5,599 111 367 3,733 628 137 109 106 64 180 163 2,060 146	
Edgartown, Gay Head, Gosnold, Oak Bluffs, Tisbury, West Tisbury,	3   3   3   3   3   3   3   3   3   3	- - 3 4	1 - - 1	14 1 4 25 43 12	102 25 14 73 98 47	
Totals,	. 13	7	2	142	393	_
	Coun	ty of Essex		l		
Amesbury, Andover, Beverly, Boxford, Danvers, Essex, Georgetown, Gloucester, Groveland, Hawilton, Hawithon, Hawithon, Lawrenhill, Lynnfield, Manchester, Marblehead, Merrimae, Methuen, Middleton, Nahant, Newbury, Newburyport,	13 23 62 3 62 3 13 4 4 54 55 5 5 101 17 77 77 77 218 3 9 20 15 47 - 4 1 16	6 6 34 2 23 4 4 3 73 10 111 234 1 4 25 4 28 2 2 2 2	96 18 153 7 90 9 24 111 21 5 573 6 281 742 2 5 58 20 85 6 3 10	433 368 707 16 471 84 108 1,097 133 74 1,897 177 177 4,986 4,714 38 166 657 97 265 22 27 32	796 676 1,657 677 152 197 1,747 168 397 2,518 397 2,774 5,064 125 244 709 213 730 91 161 185 1,074	

County of Essex — Concluded.

								For Audi	ror.		
CITIES	ANI	<b>T</b> (	OW1	NS.		John Holt of Worester, Pro- hibition.	Jeremiah P. Me- Nally of Salem, Socialist Labor.	Ambrose Miles of Lynn, So- cialist.	Charles C. Paine of Barnstable, Democratic.	Henry E. Turner of Malden, Re- publican.	All offices
North Andov Peabody,	er,				:	15 26	9 81	12 56	250 1,034	393 904	
Rockport, Rowley, .			٠			28	15	46	171 69	306 147	
SALEM, .						39	259	$26\hat{7}$	2,349	2,505	
Salisbury,					.	11	1	15	74	123	
augus, .						$\frac{41}{22}$	21	75	243 193	663	
Swampseott, Fopsfield,						3	8	35	33	589 96	
Venham,			:			2	2	2	34	111	1
Vest Newbur	у,					4	1	11	56	133	
Totals,						905	1,048	2,966	21,905	26,677	
						County	of Frankli	in.			
Ashfield,					.	2	-	_	15	78	
Bernardston,					.	-	_	4	15	67	
Buckland, Charlemont,		-		*		2	1 -	3	67 13	100 122	
Colrain, .				•		2		_	18	106	
Conway,	:				:	4	-	2	41	97	
Deerfield,					.	11	5 2 1	12	62	172	
Erving, . Fill, .					- 1	$\frac{6}{1}$	2	11 1	38 9	91 68	
Greenfield,						32	40	118	453	822	
lawley,						1	-	-		23	
Ieath, .						$\frac{1}{2}$	-	1	9	38	
everett, Leyden, .			٠	٠		1	1	3	7 6	44 39	
donroe, .						- 1	-	-	4	14	
lontague,						8	18	55	397	377	
New Salem,						3 5	3	-	6 48	50 115	
Northfield, Orange, .			•			23	9	91	178	555	
lowe, .					:	2	-	-	6	33	
helburne,						5	1	1	49	188	
Shutesbury, Sunderland,						$\frac{1}{3}$	_	-	17	20 85	
Varwick,	:			:	:	2	1	1	9	21	
Vendell,						2	- 1		23	32	
Vhately,	•		•			1	1	1	31	53	-
Totals,	•	•			.	121	83	304	1,521	3,410	
						County	of Hampd	en.			_
Agawam, Blandford,						13 2	8	11 1	179 17	216 56	
Brimfield,			:		:	1	_	1	28	55	
Chester, .						2	1	14	37	75	
'HICOPEE,	widow					31 3	$\frac{54}{2}$	94	1,165 36	857 96	
East Longme Granville,	at dow.				•	1	_	1	27	37	
Hampden,	:		;			2	2	i	29	51	
Holland,						-	-	-	6	15	
Holyoke, Longmeadov						80 5 7	183	264 4	3,056 51	2,033 106	
Longmeadov Ludlow, .						ð	5	11	120	160	1

County of Hampden - Concluded.

					For Audi	ror.		
CITIES A	ND	TOWNS.	John Holt of Worcester, Pro- hibition.	Jeremiah P. Me- Nally of Salem, Socialist Labor,	Ambrose Miles of Lynn, So- cialist.	Charles C. Paine of Barnstable, Democratic.	Henry E. Turner of Malden, Re- publican.	
lonson, lontgomery, almer, tussell, outhwick, pringfield, folland, fales, fest Springfield festfield, filbraham,			3 22 2 2 128 - 2 16 22 3	10 1 17 3 1 208 - - 25 39 1	20 12 2 1 522 - 2 36 80 1	202 6 391 29 31 3,722 6 17 381 885 45	323 20 423 54 86 5,437 8 33 452 928 93	
Totals, .			347	561	1,081	10,466	11,614	
			County	of Hampsh	ire.	-		,
amherst, selchertown, chesterfield, cummington, clast hampton, infield, soshen, Granby, Greenwich, Hadley, Hatfield, Huntington, Hiddlefield, Northampton, celham, couth Hedley, outh Hedley, outh Hedley, vare, Vesthampton, Villiamsburg, Vorthington, Totals,			19 6 3 4 15 3 2 4 - 4 3 3 5 - 45 4 1 1 8 9 14 7 8 2	3 4 2 31 1 1 2 6 - 43 1 - 18 1 15 - 2 - 130	5 3 2 2 45 - - 1 1 - - 2 11 - 93 - - 18 1 59 - 3 1	197 67 16 15 398 13 2 23 8 67 142 69 5 1,143 9 5 5 195 15 549 8 163 6	540 183 61 91 580 112 35 74 44 137 109 117 25 1,290 32 71 36 405 98 391 43 171 61 4,706	
			County	of Middles	ex.			
Acton, Arlington, Arlington, Ashby, Ashbund, Ayer, Bedford, Belmont, Billerica, Boxborough, Burlington, Cambridge, Carlisle, Chelmsford, Concord, Draeut,			6 18 2 4 5 1 12 3 - 1 87 - 6 8	1 7 8 6 6 - 7 5 - 82 2 10 3	1 16 4 4 5 5 2 2 2 25 18 8 - 201 1 22 6	84 508 27 80 192 40 200 157 14 18 6,131 26 183 278 183	236 903 98 193 207 133 418 276 69 4,884 4,884 478 221	

County of Middlesex - Concluded.

			FOR AUDI	TOR.		
CITIES AND TOWNS.	John Holt of Worcester, Pro- hibition.	Jeremiah P. Mc- Nally of Salem, Socialist Labor.	Ambrose Miles of Lynn, So- cialist.	Charles C. Paine of Barnstable, Democratic.	Henry E. Turner of Malden. Re- publican.	All others.
Dunstable, Everett, Fvramingham, Groton, Holliston, Holliston, Hopkinton, Lusengton, Littleton, Lowell, Malden, Marleorough, Marleorough, Medford, Makefield, Waltham, Watertown, Waltham, Wastord, Westord, Westord, Westord, Wilmington, Wilmington, Windsh, Totals,	1 58 25 3 3 7 7 13 1 1 2 2 1 1 106 6 12 2 4 4 1 108 3 1 1 1 3 3 1 1 1 1 1 1 1 1 1 1 1 1 1	1 63 24 1 7 9 9 25 6 6 1 1222 558 222 15 5 25 25 15 15 222 24 1 1 1 1 1 1 1 1 1 1 1 1 1 1 1 1	124 127 127 128 87 70 30 6 3 5 219 171 191 198 198 198 198 198 198 19	16 1,210 825 98 171 228 440 229 64 51 6,183 1,696 1,277 324 1,031 554 4953 31 1,589 228 26 60 3,064 41 781 1,583 801 1,584 801 1,585	37 2,029 1,033 198 234 490 509 98 1,08 4,655 3,236 1,199 3,47 1,816 1,630 849 819 825 728 85 55 125 238 728 85 729 144 185 72 963 2,414 185 72 963 2,414 185 72 1963 2,414 185 72 1963 2,414 187 72 187 187 187 187 187 187 187 187 187 187	
	County	of Nantuc	ket.			
Nantucket,	. 7	2	1	89	171	-
	Count	y of Norfol	k.			
Avon, Bellingham, Braintree, Brookline, Canton, Cobasset, Dedham, Dover, Foxhorough, Franklin, Holbrook, Hyde Park,	7 4 4 6 6 22 1 1 3 6 6 6 3 15 9 9 1 1 3 35	5 - 14 15 6 3 19 2 6 6 6 6 6 2 6	21 5 86 . 34 . 7 3 53 53 1 5 15 5 54 78	163 59 371 1,169 393 146 517 25 158 254 118 849	117 85 650 2,424 355 263 749 67 309 401 209 1,089	

County of Norfolk — Concluded.

				For Audi	TOR.		
CITIES ANI	) TOWNS.	John Holt of Worcester, Pro- hibition.	Jeremiah P. Me- Nally of Salem, Socialist Labor.	Ambrose Miles of Lynn, So- cialist.	Charles C. Paine of Barnstable, Democratie.	Henry E. Turner of Mulden, Re- publican.	All others.
Medfield, Medway,	: :	. 2	1 6	$\frac{2}{4}$	65 151	180 206	
Millis,		. 1		$\frac{4}{2}$	59	94	_
Milton,		. 8	2 7 7	11	363	771	-
Needham,		. 13		32	163	417	-
Norfolk,		2	10	3	54	74	-
Norwood,		c c	4	33	450	534	-
Plainville,		. 59	48	8 141	35 1,711	199	1
QUINCY, Randolph,		. 7	10	19	361	$^{2,546}_{232}$	
Sharon,		:   i	8 3	6	113	254	-
Stoughton,		. 9	10	38	453	518	-
Valpole,		9 7	8	39	211	316	-
Vellesley,		. 7	8 2	14	198	419	-
Vestwood,		. 1	1	13	32	100	-
Veymouth,		.   18	27	71	875	1,070	-
Vrentham,		. 3	3	6	33	167	-
Totals,		. 278	255	804	9,549	14,865	
		County	of Plymou	ith.			
1. '		. 24	17	62	252	107	
Abington, Bridgewater,		. 11	6	15	353 242	405 404	! :
Brockton,		122	98	824	3,255	3,553	
Carver,		. 122 5	i	2	41	39	١.
Ouxbury,		1	1	6	92	148	-
East Bridgewater, .		. 5	4	48	129	259	-
Ialifax,		. 4	-	1	10	.37	-
Ianover,		. 4	3	13	50	177	
Hanson, Hingham,		90	3	17 7	$\frac{41}{252}$	$\frac{119}{452}$	1
Tull,		. 6	2	<u>.</u>	65	123	
Kingston,		. 4	$\tilde{2}$	5	71	217	
akeville,			_	_	28	33	١.
Iarion,		. 4	- 1	3	33	113	
Iarshfield,	*	.   -	-	-	50	141	-
lattapoisett, .		. 6	-	4	33	151	1 -
liddleborough, .		. 22	5	12 2 2 79 2 3	328	503	-
Norwell, Pembroke,		. 2	1	2	84 33	188 95	-
lymouth,		. 16	30	79	527	722	]
lympton,		. 3	1	2	21	. 57	-
Rochester,		. 3	-	3	16	71	-
Rockland,		. 14	14	92	525	533	-
cituate,		. 7	7	5	133	194	'
Vareham,		. 11	4	20 16	215 66	198 149	'
Vest Bridgewater, . Vhitman,		31	18	102	455	589	
Totals,		. 337	210	1,342	7,148	9,670	-
		Coun	ty of Suffol	k.			
		500	070	1.044	40.005	20.00=	
Boston,		. 536	876	1,844	46,607	28,397	
CHELSEA,		. 49	55 31	150 110	1,443 915	1,682	
Revere, Vinthrop,		. 22	6	28	445	1,053 1,203	:
Totals, .		623	968	2,132	49,410	32,335	

County of Worcester.

CITIES AND TOWNS.    Column	All others.
Athol, 29 28 68 354 683 Auburn, 111 3 3 3 133 139 Barre, 4 4 3 8 58 200 Berlin, 3 14 147 Blackstone, 8 3 3 13 538 167 Bolton, 5 - 1 12 109 Brookfield, 8 1 5 125 189 Brookfield, 7 2 2 2 59 161 Clinton, 9 9 23 97 1,089 923 Dana, 5 1 3 28 70 Duglas, 9 - 4 136 195 Duglas, 9 - 4 136 195 Duglas, 9 - 4 136 195 Crarton, 45 68 309 1,685 2,256 Gardner, 47 22 42 531 1,009 Crafton, 25 6 12 171 301 Hardwick, 3 3 2 110 142 Hardwick, 3 3 3 2 110 142 Hardwick, 7 1 4 4 44 191 Hopedale, 12 - 5 41 392 Hubbardston, 5 - 2 24 98 Hubbardston, 5 - 2 24 98 Hubbardston, 5 - 2 24 98 Hubbardston, 5 - 2 24 98 Hubbardston, 5 - 2 24 98 Hubbardston, 5 - 2 24 98 Hubbardston, 5 - 2 24 98 Hubbardston, 5 - 2 24 98 Hubbardston, 5 - 2 24 98 Lancaster, 3 1 1 447 207	-
Leominster, 28 22 66 759 1,269 Lunenburg, 3 1 5 18 142 Mendon, 3 2 5 40 88 Milford, 21 32 35 985 726 Milford, 21 32 35 985 726 Milford, 20 9 8 296 276 New Braintree, 2 1 1 - 17 45 North Brookfield, 6 4 4 171 244 North Brookfield, 6 4 4 171 244 North Brookfield, 6 4 4 171 244 North Brookfield, 6 4 4 171 244 North Brookfield, 6 14 5 8 286 546 Oakham, 2 2 - 15 46 Oxford, 14 5 8 156 242 Paxton, 2 2 - 8 15 46 Oxford, 14 5 8 156 242 Paxton, 2 2 - 8 377 83 Phillipston, 2 1 1 1 37 83 Phillipston, 2 1 1 1 37 83 Phillipston, 2 1 1 1 1 8 8 75 Royalston, 4 1 1 1 8 75 Royalston, 4 1 1 1 1 8 75 Royalston, 4 1 1 1 1 8 75 Shrewsbury, 4 1 1 1 1 8 75 Shrewsbury, 4 1 1 1 1 8 8 75 Southborough, 2 1 1 3 90 197 Southbridge, 18 10 15 951 552 Spencer, 30 17 13 504 412 Sterling, 3 - 3 3 50 17 13 504 412 Sterling, 3 - 3 50 152 Sterling, 3 - 3 50 152 Sterling, 3 - 3 50 152 Sterling, 3 - 3 50 152 Sterling, 3 - 3 50 152 Sterling, 3 - 3 50 152 Sterling, 3 - 3 50 152 Sterling, 3 - 3 50 152 Sterling, 3 - 3 50 152 Sterling, 3 - 3 50 152 Sterling, 3 - 3 50 152 Sterling, 3 - 3 50 152 Sterling, 3 - 3 50 152 Sterling, 3 - 3 50 152 Sterling, 3 - 3 50 152 Sterling, 3 - 3 50 152 Sterling, 3 - 5 50 152 Sterling, 3 - 5 50 152 Sterling, 3 - 5 50 152 Sterling, 3 - 5 50 152 Sterling, 3 - 5 50 152 Sterling, 3 - 5 50 152 Sterling, 3 - 5 50 152 Sterling, 3 - 5 50 152 Sterling, 3 - 5 50 152 Sterling, 3 - 5 50 152 Sterling, 3 - 5 50 152 Sterling, 3 - 5 50 152 Sterling, 3 - 5 50 152 Sterling, 3 - 5 50 152 Sterling, 3 - 5 50 152 Sterling, 3 - 5 50 152 Sterling, 5 50 16 183 222	

NUMBER OF VOTES RECEIVED BY EACH CANDIDATE FOR A STATE OFFICE AT THE ANNUAL STATE ELECTION, Nov. 8, 1910 — Continued.

Aggregate of Votes.

			For Audi	TOR.		
COUNTIES.	John Holt of Worrester, Pro- hibition.	Jeremiah P. Me- Nally of Salem, Socialist Labor.	Ambrose Miles of Lynn, So- cialist.	Charles C. Paine of Barnstable, Democratic.	Henry E. Turner of Malden, Re- publican.	All others.
Barnstable,	. 85	20	46	1,386	2,494	-
Berkshire,	. 247	324	580	5,767	6,894	-
Bristol,	. 661	680	809	12,300	15,616	-
Dukes County,	. 13	7	2	142	393	-
Essex,	905	1,048	2,966	21,905	26,677	-
Franklin,	. 121	83	304	1,521	3,410	-
Hampden,	347	561	1,081	10,466	11,614	-
Hampshire,	176	130	246	3,120	4,706	. 1
Middlesex,	993	816	1,745	34,506	45,864	-
Nantucket,	. 7	2	1	89	171	
Norfolk,	278	255	804	9,549	14,865	
Раумочтн,	337	210	1,342	7,148	9,670	
Suffolk,	623	968	2,132	49,410	32,335	
Worcester,	1,147	563	1,204	20,208	26,072	-
Totals,	5,940	5,667	13,262	177,517	200,781	2

## County of Barnstable.

					County of Ba	arnstable.			
					***************************************	For Atт	ORNEY-GENER	AL.	
CITIES AN	DI	rown	š.		Dennis McGoff of New Bedford, Socialist Labor.	Harold Metcalf of New Bedford, Socialist.	John B. Ratigan of Worrester, Democratic.	James M. Swift of Fall River, Republican.	All others.
arnstable,					4	8	213	574	-
rewster,	•		•		3	3	86 40	288 80	_
hatham,					2	4	40 43	80 184	-
ennis,					3	2	78	207	
astham,			·		ĭ	-	11	66	_
almouth,					5	9	111	377	_
arwich,					4	9	65	185	-
ashpee,					-	-	4	40	-
rleans,					7	3 7	41	120	-
rovincetown, .					5	7 14	163	159	-
andwich,			•		4	14	80 13	142 69	-
ellfleet,					1	2	43	88	_
armouth,				:	i	ī	61	223	-
Totals,					34	63	1,052	2,802	-
Jane 2					County of E		471	000	
dams, lford,	•	•	•	•	70	137 1	471 28	606 15	
ecket,		- :	•		2	i	34	73	-
heshire,					1	3	86	104	-
arksburg, .					2	2	25	81	-
alton,				. 1	16	48	199	288	-
gremont,			•			-	23 4	55 20	-
lorida, reat Barrington,				•	14	29	430	30 451	~
ancock,					-	29	15	59	_
insdale,						6	69	83	_
inesborough, .					-	1	42	71	-
e,					11	10	336	295	-
enox,					11	12	. 202	160	
onterey, ount Washington,	•				_	_	$\frac{8}{2}$	45 14	
ew Ashford, .					_	_	5	13	
ew Marlborough,					1	2	35	60	-
ORTH ADAMS, .					63	86	1,172	1,328	-
tis,					-	1	16	48	-
TTSFIELD,					105	199	$\frac{19}{2.015}$	$\frac{19}{2,250}$	-
ichmond,					100	199	15	44	
ndisfield,					2	_	24	35	_
ivoy,						1	22	50	-
æffield,					3	6	89	137	-
ockbridge,					8	16	144	194	-
yringham, .						1	19	34	-
ashington, est Stockbridge,		-		٠	1	- 4	9 94	26 85	
illiamstown, .			*	•	1 4	9	190	305	_
indsor,	:				-	ΐι	8	30	-
·		•							
Totals,					316	579	5,850	7,088	-

# County of Bristol.

								RNEY-GENER	AL.	
CITIES	ANI	) T (	)WX	s.		Dennis McGoff of New Bedford, Socialist Labor,	Harold Metcalf of New Bedford, Socialist.	John B. Ratigan of Worcester, Democratic.	James M. Swift of Fall River, Republican.	All others
Acushnet, .						4 37	5	12	75	
Attleborough,					-	37	103	501	1,234	
Berkley, . Dartmouth,	•	*	٠		•	3	$\frac{1}{9}$	5 39	103 170	1
Dighton, .	:	:	:	:		3	1	19	177	
laston, .						2	19	316	373	
airhaven, .						. 5	16	98	336	
ALL RIVER,					. [	199	216	3,999 22	7,408	
reetown, . lansfield, .			-			1 5	10	181	$\frac{121}{397}$	
EW BEDFORD	:		:	:		302	637	2,774	4,524	
orth Attleboro						27	38	418	691	
orton, .					-	4	-	51	154	
aynham, . lehoboth, .	•					$\frac{1}{2}$	$\frac{6}{3}$	29 17	120 118	
ekonk, .	:					ĩ	1	25	70	
omerset, .						2	4	63	198	
wansea, .						-	6	24	185	
aunton, . estport, .	•				-	49	101	1,515 11	2,424 182	
Tetals, .				•	-	648	1,178	10,119	19,060	
					Co	unty of Dul	zes County			-
						uncy of Dur	les County.			1
hilmark, .					-	-	-	12	36	
dgartown,					.	2	1	48	107	
ay Head, .						_	- 1	1	$\frac{25}{14}$	
ak Bluffs, .	:					3	2	26	76	
isbury,						4	3	38	110	
est Tisbury,						-	1	6	54	
Totals, .	•		•	•	.	9	8	131	422	
						County of	Essex.			
	-									
mesbury, .					.	9	93	448	809	
ndover, .	:		:	•	:	5	21	356	704	
ndover, . EVERLY, .	:			•		5 31 -			$704 \\ 1,724 \\ 70$	
ndover, . EVERLY, . oxford, . anvers, .	:		:	•		31 - 21	$\begin{bmatrix} 21 \\ 160 \\ 6 \\ 94 \end{bmatrix}$	$\begin{array}{c} 356 \\ 691 \\ 16 \\ 475 \end{array}$	$\begin{array}{c} 704 \\ 1,724 \\ 70 \\ 776 \end{array}$	
ndover, . EVERLY, . oxford, . anvers, . ssex, .	:		:	•		5 31 - 21 2	$\begin{array}{c} 21 \\ 160 \\ 6 \\ 94 \\ 11 \end{array}$	356 691 16 475 80	$\begin{array}{c} 704 \\ 1,724 \\ 70 \\ 776 \\ 156 \end{array}$	
ndover, . EVERLY, . oxford, . lanvers, . essex, . eorgetown,	:		:			5 31 - 21 2 6	21 160 6 94 11 30	356 691 16 475 80 101	704 1,724 70 776 156 200	
ndover, . EVERLY, . oxford, . anvers, . ssex, . eorgetown, LOUCESTER,	:					5 31 - 21 2 6 59 5	21 160 6 94 11 30	356 691 16 475 80 101 1,090	704 1,724 70 776 156 200 1,790	
ndover, EVERLY, oxford, anvers, ssex, eorgetown, LOUCESTER, roveland, amilton,						5 31 - 21 2 6 59 5	$\begin{array}{c} 21 \\ 160 \\ 6 \\ 94 \\ 11 \\ 30 \\ 113 \\ 19 \\ 7 \end{array}$	$\begin{array}{c} 356 \\ 691 \\ 16 \\ 475 \\ 80 \\ 101 \\ 1,090 \\ 134 \\ 73 \end{array}$	704 1,724 700 776 156 200 1,790 174 194	
ndover, EVERLY, Oxford, anvers, ssex, eorgetown, LOUCESTER, roveland, amilton, AVERHILL,						5 31 - 21 2 6 59 5 5 5	$\begin{array}{c} 21 \\ 160 \\ 6 \\ 94 \\ 11 \\ 30 \\ 113 \\ 19 \\ 7 \\ 589 \\ \end{array}$	356 691 16 475 80 101 1,090 134 73 1,936	704 1,724 70 776 156 200 1,790 174 194 2,610	
ndover, EVERLY, Soxford, Sanvers, SSSEX, eorgetown, LOUCESTER, roveland, amilton, AVERHILL, Swich,						5 31 - 21 2 6 59 5 2 54 7	21 160 6 94 11 30 113 19 7 589	356 691 16 475 80 101 1,090 134 73 1,936	704 1,724 70 776 156 200 1,790 174 194 2,610 401	
ndover, EVERLY, SVERLY, SVERLY, SALVERS, SSEX, LOUCESTER, FOVERLAND, AVERHILL, SWICH, AWRENCE, YNN,						5 31 - 21 2 6 59 5 5 5	21 160 6 94 11 30 113 19 7 589 7	356 691 16 475 80 101 1,090 134 73 1,936 178 4,996	704 1,724 70 776 156 200 1,790 174 194 2,610 401 2,850	
ndover, EVERLY, oxford, anvers, ssex, eorgetown, LOUCESTER, roveland, amilton, AVERHILL, sswich, AWRENCE, YNN, ynnfield,						5 31 21 2 6 59 5 5 2 54 7 102 169	21 160 6 94 111 30 113 19 7 589 7 282 632	356 691 16 475 80 101 1,090 134 73 1,936 178 4,996 4,785	704 1,724 70 776 156 200 1,790 174 194 2,610 401 2,850 5,188	
ndover, EVERLY, oxford, anvers, ssex, eorgetown, toucester, roveland, amilton, AVERHILL, sswich, AWRENCE, YNN, ynnfield, anchester,						5 31 21 2 6 59 5 2 54 7 102 169 1	21 160 6 94 111 30 113 19 7 589 7 282 632 3 1	356 691 16 475 80 101 1,090 134 73 1,936 178 4,986 4,785 37	704 1,724 70 776 156 200 1,790 174 194 2,610 401 2,850 5,188 124 258	
ndover, EVERLY, oxford, anvers, ssex, eorgetown, LOUCESTER, iroveland, familton, faverhill, pswich, AWRENCE, YNN, ynnfield, lanchester, farblehead,						5 31 21 2 6 59 5 2 54 7 102 169 1 2 2 6	21 160 6 94 111 30 113 19 7 589 7 282 632 3 1 62	356 691 16 475 80 101 1,090 134 73 1,936 178 4,996 4,785 37 164 627	704 1,724 770 776 156 200 1,790 174 194 2,610 401 2,850 5,188 124 258 756	
ndover, EVERLY, oxford, anvers, ssex, eorgetown, houcester, roveland, amilton, AVERHILL, pswich, AWRENCE, YNN, ynnfield, anchester, arblehead, terrimac,						5 31 21 2 6 59 5 54 7 102 169 1 1 2 26 3	21 160 6 94 111 30 113 119 7 589 7 282 632 3 1 62 23	356 691 16 475 80 101 1,990 134 73 1,936 178 4,996 4,785 37 164 627 94	704 1,724 1,724 776 156 200 1,790 1,790 1,74 2,610 401 2,850 5,188 124 258 756 218	
ndover, everely, oxford, anvers, ssex, ieorgetown, icoucester, iroveland, familton, Averhill, pswich, Awrence, YNN, ynnfield, lanchester, larblehead, lerrimae, lethuen, liddleton,						5 31 21 2 6 59 5 5 2 2 54 7 102 189 1 2 26 3 3 3 6	21 160 6 94 111 30 113 19 7 589 7 282 632 3 1 62	356 691 16 475 80 101 1,990 134 73 1,936 4,785 4,996 4,785 37 164 627 94 266 22	704 1,724 770 776 156 200 1,790 174 194 2,610 401 2,850 5,188 124 258 756	
mesbury, ndover, everly, oxford, oxford, oxford, oxford, oxford, eorgetown, icoucester, iroveland, amilton, amilton, awerhill, pswich, awrence, ynnfield, anchester, larblehead, lerrimac, fethuen, iddleton, ahant,						5 31 21 26 6 59 5 5 2 54 7 102 169 1 2 26 3 3 3 6	21 160 6 94 111 30 113 19 7 589 7 282 632 3 1 62 23 92 7 4	356 691 16 475 80 101 1,090 134 73 1,936 178 4,996 4,785 37 164 627 94 266 22 72	704 1,724 1,724 770 776 156 200 1,790 174 194 2,610 401 2,850 5,188 124 258 756 218 755 87 167	
ndover, everely, oxford, anvers, ssex, ieorgetown, icoucester, iroveland, familton, Averhill, pswich, Awrence, YNN, ynnfield, lanchester, larblehead, lerrimae, lethuen, liddleton,						5 31 21 2 6 59 5 5 2 2 54 7 102 189 1 2 26 3 3 3 6	21 160 6 94 111 30 113 19 7 589 7 282 632 3 1 62 23 92	356 691 16 475 80 101 1,990 134 73 1,936 4,785 4,996 4,785 37 164 627 94 266 22	704 1,724 1,724 70 776 156 200 1,790 1,794 2,610 2,850 5,188 124 258 756 218 755 87	

# NUMBER OF VOTES RECEIVED BY EACH CANDIDATE FOR A STATE OFFICE AT THE ANNUAL STATE ELECTION, Nov. 8, 1910 — Continued.

						For Atto	RNEY-GENER	L.	
CITIES	ANI	D T	OWN	Is.	Dennis McCoff of N ew Bedford, Socialist Labor.	Harold Metcalf of N ew Bedford, Socialist.	John B. Ratigan of Worcester, Democratic.	James M. Swift of Fall River, Republican.	All cofficers
forth Andover eabody, tockport, towley, ALEM, alisbury, augus, wampscott, opsfield, cenham,					9 50 16 - 113 2 18 8 - 1	11 61 54 4 312 14 82 36 - 2	251 1,073 173 68 2,466 70 242 197 27 35	404 919 322 147 2,570 130 687 600 102 111 136	
Totals, .					788	2,991	22,098	27,417	
					County of 1	Franklin.			
shfield, Bernardston, buckland, harlemont, Johrain, Johrain, Johrain, Johrain, Johrain, Johrain, Johrain, Johrain, Johrain, Johrain, Johrain, Johrain, Johrain, Johrain, Johraine, Johrain						- 4 5 5 3 10 15 15 2 137	15 14 60 13 19 41 67 40 10 476 - 8 10 5 4 401 6 48 181 - 15 11 26 32	76 68 105 121 107 101 187 95 68 873 23 41 48 39 15 397 50 120 582 34 183 21 89 23 29 56	
Agawam, Blandford, Brimfield, Thester, Jusconses, East Longmead framyille, Lampden, Holland, Louyoke, Jongmeadow,	ow,				11	12 1 1 1 10 106 4 - - 295	184 19 26 39 1,187 35 29 31 6 3,102	222 57 57 851 98 38 55 15 2,066	

# County of Hampden - Concluded.

		(	Count	y of Hampde	<b>n</b> — Conclude	d.		
			-		For Aтто	RNEY-GENERA	t	
CITIES AN	D TOV	VNS.		Dennis McGoff of New Bedford, Socialist Labor.	Harold Metcalf of New Bedford, Socialist.	John B. Ratigan of Worcester, Democratic.	James M. Swift of Fall River. Republican.	All others.
Monson, Montgomery, Palmer, Russell, Southwick, Springfield, Tolland, Wales,				10 	22 1 24 1 2 558 -	214 6 396 26 35 3,792 6 18	318 22 443 58 83 5,534 8	
West Springfield, Westfield, Wilbraham,	:		:	17 28 2	42 81 3	377 888 44	474 955 97	-
Totals,				428	1,177	10,637	11,851	-
			C	ounty of Ha	mpshire.			
Amherst, Belchertown, Chesterfield, Cummington, Easthampton, Enfield, Goshen, Granby, Greenwich, Hadley, Hatfield, Huntington, Middlefield, NORTHAMPTON, Plelham, Plainfield, Prescott, South Hadley, Southampton, Ware, Westhampton, Williamsburg, Worthington,				1 4 1 1 30	8 4 4 3 4 41 1 1 - 2 - 3 14 - 130 1 - 24 2 61 - 3 1 1 302	191 63 16 15 404 15 3 25 6 64 143 76 4 4 1,167 10 4 5 198 16 561 8 169 7	551 193 63 91 116 36 75 44 142 108 114 24 1,295 33 73 36 421 109 392 45 177 62	1
				County of h	inddiesex.	1		
Acton, Arlington, Arlington, Ashby, Ashby, Ashland, Ayer, Bedford, Belmont, Billeriea, Boxborough, Burlington, Cambridge, Carlisle, Chelmsford, Concord, Draeut,				2 5 7 5 1 1 3 9 - 1 81 3 4 4 3 9	4 26 4 6 6 2 9 17 — 275 2 27 7 16	78 512 33 81 190 40 212 158 12 18 6,052 26 188 279 182	248 914 96 198 210 130 428 283 38 70 5,011 62 338 493 223	

County of Middlesex — Concluded.

			ORNEY-GENER	AL.	
CITIES AND TOWNS.	Dennis McGoff of N e w Bedford, Socialist Labor.	Harold Metcalf of New Bedford, Socialist.	John B. Ratigan of Worcester, Democratic.	James M. Swift of Fall River, Republican.	All others.
Dunstable, Everett, Framingham, Groton, Holliston, Holliston, Hudson, Lexington, Lincoln, Littleton, Littleton, Lowell, Madden, Marriand, Marriand, Marriand, Marriand, Marriand, Mederord, Marriand, Mederord, North Reading, Pepperell, Reading, Sherborn, Shirley, Sooneham, Stow, Stoueham, Stow, Stoueham, Townsend, Tyngsborough, Wakefield, Wakefield, Wakefield, Wakeford, Westford, Westford, Westford, Westford, Wilmington, Wilmington, Windelester, Wobburn, Totals,		159 34 12 8 8 35 6 3 5 241 236 49 22 60 31 61 82 1 216 25 3 1 12 72 74 50 27 13 - 4 15 31	14 1,210 857 97 174 233 457 235 59 48 6,252 1,844 1,313 335 1,026 - 559 960 1,602 30 1,602 30 3,044 462 39 40 52 47 786 1,609 820 1,47 98 44 43 320 1,365	38 2,034 1,125 203 236 237 502 517 106 115 4,694 2,979 1,224 356 1,633 892 3,443 123 240 731 86 112 5,681 693 116 134 145 191 70 978 2,443 926 2,37 221 241 193 799 1,011	
	County of I	Vantucket.			
Nantucket,	. 3	1	89	193	_
	County of	Norfolk.			
Avon, Bellingham, Braintree, Braintree, Brookline, Canton, Cohasset, Dedham, Dover, Froxborough, Franklin, Holbrook, Hyde Park,	2 1 8 20 6 2 11 1 1 5 2 3 2 7	26 4 93 40 8 5 57 2 9 13 55 77	158 56 366 1,123 391 143 541 18 154 264 113 873	123 91 673 2,499 360 270 733 71 327 400 215 1,113	

County of Norfolk - Concluded.

dedifield,	ledfield, ledway, lillis, .	ES .	ANI	) Т	ZWC	s.			tealf of edford,	tatigan resser, ic.	Swift River, un.	
dedical	ledway, Iillis,							Dennis Ne w Sociali	Harold Me New B Socialist.	B. W	James M. of Fall Republica	All others.
County of Plymouth.   Strington,   14	Keedham, Korfolk, Korfolk, Vorwood, Plainville, Plainville, Randolph, haron, toughton, Valpole, fellesley. Festwood,							4 6 7 2 8 3 52 5 1 6 4 	9 1 15 36 1 35 8 147 20 6 42 44 16 13 84	150 56 363 157 47 460 32 1,738 364 109 450 213 184 27 869	209 97 775 439 76 554 208 2,562 251 263 527 319 436 101 1,077	
County of Plymouth.   County of Plymouth.	Totals,				-			222	877	9,513	15,123	:
bridgewater,         4         21         232         420           BROCKTON.         142         822         3,124         3,769           Carver.         6         3         26         46           Duxbury.         1         6         78         160           ast Bridgewater.         5         49         121         275           falifax.         -         -         9         40           fanover.         2         14         47         178           fanson,         -         18         39         126           fingham,         3         9         233         478           full,         2         -         64         121           fingston,         3         4         68         223           akeville,         1         -         24         40           farshfield,         -         3         43         143           fattapoisett,         1         3         43         143           fattatapoisett,         1         3         43         143           fattatapoisett,         1         3         29         96	*							County of P	lymouth.	•		
	ridgewater Brockton, Carver, Duxbury, Duxbury, Duxbury, Sast Bridge Halifax, Hanson, Hingham, Hull, Cingston, akeville, Harshfield, Harthfield, Hattapoiset Hiddleboror Norwell, Plymouth, Plymouth, Plymoton, Cockland, cituate, Vareham, Vest Bridge Whitman,	tt,						4 142 6 1 5 - 2 3 3 1 1 1 1 2 2 3 2 3 2 3 2 3 2 3 2 3	21 822 3 6 49 - 14 18 9 - 4 - 5 3 3 14 - 3 81 4 86 7 22 16 112	232 3,124 26 78 121 9 47 39 233 64 68 24 30 43 22 293 80 29 506 19 12 127 196 67	$\begin{array}{c} 420 \\ 3,769 \\ 46 \\ 160 \\ 275 \\ 40 \\ 178 \\ 126 \\ 478 \\ 121 \\ 223 \\ 40 \\ 126 \\ 143 \\ 166 \\ 554 \\ 187 \\ 96 \\ 756 \\ 756 \\ 217 \\ 155 \\ 629 \\ \end{array}$	
County of Suffolk.	oston, Helsea, Revere, Inthrop, Totals,	:	:	:	:	:	:	809 73 32 10	2,010 146 114 33	47,044 1,460 952 449 49,905	28,765 1,745 1,058 1,217 32,785	

County of Worcester.

						FOR ATT	ORNEY-GENER	IAL.	
					ت بـوم				İ
CITIES ?	AND	TOWN	vs.		Dennis McCoff of New Bedford, Socialist Labor.	Harold Metcalf of New Bedford, Socialist.	John B. Ratigan of Worcester, Democratic.	James M. Swift of Fall River, Republican.	VIII officer.
shburnham,					_	6	83	169	
thol,					34	66	368	725	
uburn, .					2	6	142	144	
arre,					1	7	62	205	
erlin, .					1	-	11	153	
lackstone, .					4	10	556	168	
olton, .					-	1	11 11	114 99	ĺ
oylston, . rookfield, .					_	6	121	190	
harlton, .					_	2	161	170	
linton, .					25	91	1,110	929	
ana,					2	3	28	71	
ouglas, .					1	6	136	198	
udley, .					1	10	234	147	
ITCHBURG,					58	325	1,716	2,279	
ardner,					26	50	547	1,020	
rafton, .					8 2	6	186	315	
ardwick, .					2	$\frac{2}{2}$	115 31	145 108	
arvard, . olden, .					9	4	55	181	
opedale, .					$\frac{2}{1}$	4	46	406	
ubbardston,						3	25	101	
ancaster, .					- 1	$\frac{3}{2}$	41	214	
eicester, .					1	5	260	228	
eominster,					18	73	799	1,298	
unenburg,					- 1	7	13	143	
endon, .					2	6	37	91	
ilford, .					19 7	33	1,076	725	
illbury, ew Braintree,					í	8	330 17	276 45	
orth Brookfield			•		4	4	176	243	
orth brookheid orthborough,					4	5	87	211	
orthbridge,					2	7	305	561	
akham, .	: :			Ċ	_	i	11	48	
xford, .					3	10	174	233	
axton, .					-	1	7	39	
etersham, .					1	2	34	84	
hillipston,					-	→	4	50	
rinceton, .					- 1	-	10 19	82 75	
oyalston, . utland, .				*	1 _		34	82	
hrewsbury,		,	•		_		56	212	
outhborough,					1	2	94	196	
outhbridge,					8	$\frac{2}{14}$	976	551	
pencer,					17	17	540	426	
erling, .					-		37	149	
turbridge, .					$\frac{2}{4}$	1 2	82	130	
itton, .					4	3	120 130	127 310	1
empleton, . pton, .					4 3	8	130 98	235	
xbridge, .					6	4	237	301	
arren,		•		:	5	19	185	237	
ebster, .					24	51	735	517	
est Boylston,					2	-	28	129	
est Brookfield,					-	9	69	128	
estborough,					4	11	268	494	
estminster,					1	3	23	164	
inchendon,					11	8	281	460	
ORCESTER,					173	289	9,021	8,438	
Totals, .					492	1,218	22,069	25,969	
TOTALS, .					402	1,218	22,009	20,000	

# Aggregate of Votes.

						For Atte	ORNEY-GENER	AL.	
				Dennis McGoff of New Bedford, Socialist Labor.	Harold Metcalf of New Bedford, Socialist.	John B. Ratigan of Woreester, Democratic.	James M. Swift of Fall River, Republican.	All others.	
BARNSTABLE,					34	63	1,052	2,802	-
Berkshire,					316	579	5,850	7,088	-
Bristol, .					648	1,178	10,119	19,060	-
Dukes County,					9	s	131	422	-
Essex, .					788	2,991	22,098	27,417	-
Franklin, .					79	339	1,559	3,551	-
HAMPDEN, .					425	1,177	10,637	11,851	-
Hampshire,				.	105	302	3,170	4,794	1
Middlesex,					762	2,026	34,782	46,334	-
NANTUCKET,					3	1	89	193	-
Norfolk					222	877	9,513	15,123	2
PLYMOUTH, .					273	1,382	6,807	10,222	1
Suffolk, .					924	2,303	49,905	32,785	3
Worcester,					492	1,218	22,069	25,969	-
Totals,				.	5,083	14,444	177,781	207,611	7

Representative in the 62d Congress.

## District No. 1.

CITIES AND TOWNS.	Louis B. Clark of West Spring- field, Socialist.	George P. Lawrence of North Adams, Republican.	Edward Morgan Lewis of Williams- town, Democratic	All others.	CITIES AND TOWNS.	Louis B. Clark of West Spring- field, Socialist.	George P. Lawrence of North Adams, Republican.	Edward Morgan Lewis of Williams- town, Democratic.	All others.
Adams,	142	634	569	-	Middlefield,	-	25	5 5	-
Agawam,	35	231	167	_	Monroe,	_	13 42	9	-
Alford,	_	14 83	29 14	_	Monterey,	1	20	8	-
Ashfield,	3	78	35	_	Montgomery,	1	14	2	-
Becket, Bernardston,	5	66	14	_	New Ashford,	_	14	4	-
Blandford,	1	63	16	_		2	62	33	
Buckland,	3	107	99	_	North Adams, .	76	1.357	1.420	
Charlemont	-	118	21		Otis.	10	51	1,420	
Theshire,	2	112	85	_	Peru,	3	19	21	
Chester,	16	73	46	-	Pittsfield,	244	2.291	2,215	
Chesterfield,	4	61	19	~	Plainfield.	-17	75	5	
Clarksburg,	_	87	26	_	Richmond,		42	20	١.
Colrain,	_	103	20	_	Rowe,	_	31	12	
onway,	3	104	43	_	Russell.	5	55	31	
Cummington,	5	93	21	_	Sandisfield,	ĭ	35	24	١ -
Dalton,	54	268	254		Savoy,	î	53	21	-
Deerfield	14	179	81	-	Sheffield	7	129	99	
Egremont	_	56	22	1	Shelburne,	3	168	88	
Florida	_	31	5	- '	Southampton, .	3	104	21	١.
Gill.	2	65	18	-	Southwick	4	87	32	١.
Goshen	_	38	2	-	Stockbridge,	14	188	145	
Granville,	-	40	29	-	Tolland,	-	S	б	
Great Barrington, .	30	438	489	-	Tyringham,	_	34	23	١ -
Greenfield,	155	817	610	-	Washington,		26	10	
Hancock,	-	59	15	-	West Springfield, .	109	448	383	
Hatfield,	6	109	148	-	West Stockbridge, .	2	79	98	
Hawley,	_	24	_	-	Westfield,	102	964	943	
Heath,	-	41	9	-	Westhampton, .	-	47	8	
Hinsdale,	3	83	72	-	Whately,	3	57	35	
Holyoke,	354	2,107	3,314	! -	Williamsburg,	5	173	175	
Huntington,	14	140	73	-	Williamstown, .	7	200	337	
Lanesborough, .	_	75	11	-	Windsor,	-	32	9	
Lee,	16	303	350	-	Worthington,	-	66	7	
Lenox,	15	161	214	-					-
Leyden,	1	38	7		Totals,	1,476	14,109	13,244	

#### District No. 2.

CITIES AND TOWNS.	Alva E. Fenton of Springfield, Socialist.	Frederick H.Gillett of Springfield, Republican.	William G. Mc- Kechnicof Spring- field, Democratic	All others.	CITIES AND TOWNS.	Alva E. Fenton of Springfield, Socialist.	Frederick H. Gillett of Springfield, Republican.	William G. Mc- Kechnie of Spring- field, Democratic.	All others.
Amherst, Athol,	8 81 10	496 705 207	287 487 66	<u>1</u>	Belehertown, . Brimfield, Brookfield,	6 1 1	192 56 196	87 28 143	-

Representative in the 62d Congress — Continued.

## District No. 2 — Concluded.

CITIES AND TOWNS.	Alva E. Fenton of Springfield, Socialist.	Frederick II. Gillett of Springfield, Republican.	William G. Me- Kechnie of Spring- field, Democratic.	All others.	CITIES AND TOWNS.	Alva E. Fenton of Springfield, Socialist.	Frederick II. Gillett of Springfield, Republican.	William G. Mc- Kechnie of Spring- field, Democratic.	All others.
Chicopee,	89 3 2 50	773 76 97 545 118	1,440 $29$ $42$ $541$ $26$		Oakham, Orange, Palmer, Pelham, Petersham,	95 19 -	56 524 407 30 81	17 291 494 14 38	-
Erving,	12 1 	84 75 42 143	68 36 13 92	=	Phillipston, Prescott, Royalston, Shutesbury	- - -	51 37 78 19	6 9 22 2	=
Hampden, Hardwick, Holland,	2 3 1	51 142 15	47 132 6	-	South Hadley, Springfield,	$\frac{26}{476}$	404 4,838 86	253 5,206 24	-
Leverett, Longmeadow, Ludlow, Monson,	5 1 9 19	44 100 146 327	$\begin{array}{c} 17 \\ 78 \\ 167 \\ 268 \end{array}$	-	Wales,	3 61 22 2	34 374 237 19	19 630 206 14	-
Montague, New Braintree, New Salem, North Brookfield,	55 1 5	381 46 49 236	491 17 9 204	-	Wendell, . West Brookfield, . Wilbraham,	3 6 1	36 124 88	26 79 56	- -
North Brookheid, . Northampton, . Northfield,	91 2	1,263 114	1,486 61	-	Totals,	1,177	14,242	13,774	1

#### District No. 3.

CITIES .	AND	то	WNS		John A. Thayer of Worcester. Democratic.	Charles G. Wash- burn of Worees- ter, Republican.	All others.	CITIES AND	то	WNS.	John A. Thayer of Worcester, Democratic.	Charles G. Wash- burn of Worces- ter, Republican.	All others.
Auburn,				.	159	142	- '	Shrewsbury,			72	201	_
Charlton,					74	165	~	Southbridge,			1,045	547	-
Douglas,					175	188	-	Spencer, .			604	451	-
Dudley,	,			. 1	250	156	~	Sturbridge, .			99	133	-
Grafton,					231	314	-	Sutton, .			143	142	-
Holden,					57	201	-	Uxbridge, .			298	272	-
Leicester,					282	229		Webster, .			765	593	-
Millbury,					377	285		West Boylston,			37	127	-
Northbridge	١,			. [	393	511	- 1	Westborough,			335	477	-
Oxford,					209	232		WORCESTER, .			9,579	9,067	-
Paxton,				. !	17	34							_
Rutland,				. 1	42	77		Totals, .			15,243	14,544	_

Representative in the 62d Congress — Continued.

(For regular term.)

### District No. 4.

CITIES AND TOWNS.	John J. Mitehell of Marlborough, Democratic.	James D. Ryan of Fitchburg, Socialist.	William H. Wilder of Gardner, Republican.	All others.	CITIES AND TOWNS.	John J. Mitchell of Marlborough, Democratic.	James D. Ryan of Fitchburg, Socialist.	William H. Wilder of Gardner, Republican.	All others.
Harvard,	49 122 246 62 26 24 16 12 1,235 426 2,173 1,168 696 128 42 33 652 50 1,240	1 3 3 4 4 2 2 5 7 7 5 7 7 7 7 7 7 7 7 7 7 7 7 7 7	222 155 97 180 192 118 142 107 39 106 877 413 2,119 1,007 1,159 95 101 430 212		Littleton, Lunenburg, Marlborough, Maynard, Natick, Northborough, Pepperell, Princeton, Shirley, Southborough, Sterling, Stow, Studbury, Templeton, Townsend, Waltham, Waltham, Wayland, Westford, Weston, Winchendon,	76 46 1,958	6 5 24 17 17 17 18 18 2 12 17 17 17 17 17 17 17 17 17 17 17 17 17	100 123 952 316 773 1b8 229 79 103 103 141 129 292 191 2,260 205 1194 162 216 435	
Lexington, . Lincoln,	310 89	6	475 94	-	Totals, .	. 16,835	767	16,965	_

# (To fill vacancy. Unexpired term.)

### District No. 4.

			1719	STEIC	No. 4.		
CITIES AND TOWNS.		John J. Mitchell of Marlborough, Democratic.	William H. Wilder of Gardner, Republican.	All others.	CITIES AND TOWNS.	John J. Mitchell of Marlborough, Democratic.	William H. Wilder of Gardner, Republican.
Acton, Ashburnham, Ashby, Ashland, Ayer, Bedford, Berlin, Botton, Botton, Concord, Firchburg, Franingham, Cardher, Groton, Harvard, Hubbardston, Laneaster, Leominster,		125 110 48 124 250 59 21 25 16 1,222 407 2,191 1,171 685 127 641 53 34 641 53 1,210	217 152 89 175 182 114 140 105 36 101 84 407 2,061 1994 4,1132 190 98 422 207 1,049	1 - 2	Northborough, Pepperell, Princeton, Shirley, Southborough, Sterling, Stow, Studbury, Templeton, Townsend, Waltham, Waykand, Westford, Westminster,	72 477 1,957 449 1,236 1,236 200 200 151 151 52 152 184 788 2,054 162 183 184 184 184 185 184 185 186 186 186 186 187 187 187 187 187 187 187 187 187 187	100 115 943 314 765 184 226 73 107 159 141 103 114 289 2,247 2,247 2,14 162 217 422
Lexington, Lincoln,		314 87	93	- 1	Totals,	16,688	16,664

Representative in the 62d Congress — Continued.

## District No. 5.

CITIES AND TOWNS.	Butler Ames of Lowell, Repub- lican. James H. Carni- chael of Lowell, Democratic.	All others AND	TOWNS.	Butler Ames of Lowell, Republican.	James H. Carmichael of Lowell, Democratic.	All others.
Andover, Billerica, Burlington, Carlisle, Chelmsford, Draeut, Dunstable, LAWRENCE, LOWELL, Lynnfield,	732 408 316 156 82 13 71 27 410 208 239 199 35 18 3,256 5,124 5,858 5,980	Methuen, North Andover, North Reading, Reading, Tewksbury, Tyngsborough, Wilmington, Totals,		902 426 131 726 151 81 207	328 264 29 249 63 18 42 13,163	1 4

#### District No. 6.

CITIES AND TOWNS.	James F. Carey of Haverhill, Socialist.	Augustus P. Gard- ner of Hamilton, Republican.	William H.O'Brien of Boston, Den- ocratic.	All others.	CITIES AND TOWNS.	James F. Carey of Haverhill, Socialist.	Augustus P. Gard- ner of Hamilton, Republican.	William H.O'Brien of Boston, Dem- ocratic.	All others.
Amesbury,	136	801	470	_	Middleton,	6	94	26	_
Beverly,	226	1,838	735	-	Newbury,	14	192	33	-
Boxford,	7	68	16	~	NEWBURYPORT,	188	1,133	791	-
Danvers,	117	794	497	- 1	Peabody,	84	1,045	1,154	-
Essex,	14	175	85	-	Rockport,	44	323	232	-
Georgetown,	89	185	97	1	Rowley,	8	139	80	-
Gloucester,	120	1,961	1,367	-	Salem,	370	2,901	2,612	-
Groveland,	45	172	141	-	Salisbury,	20	132	77	-
Hamilton,	4	233	55	-	Swampscott,	61	610	208	-
HAVERHILL,	936	2,451	2,002	- '	Topsfield,	3	100	37	-
Ipswich,	16	447	199	-	Wenham,	5	124	32	-
Manchester,	8	242	201	~	West Newbury, .	18	143	61	-
Marblehead,	94	750	720	-					
Merrimae,	34	219	110	-	Totals,	2,667	17,272	12,038	1

## District No. 7.

CITIES TOW:		Walter H.Creamer of Lynn, Demo- cratic.	W. Larbrop Meaker of Revere, Direct People's Candi- date.	Ernest W. Roberts of Chelsea, Republican.	All others.	CITIES AND TOWNS.		Walter H.Creamer of Lynn, Demo- cratic.	W. Lathrop Meaker of Revere, Direct People's Candi- date.	Ernest W. Roberts of Chelsea, Republican.	All others.
CHELSEA, EVERETT, LYNN, MALDEN, MELROSE, Nahant,	:	 1,572 1,355 5,738 2,112 714 101	89 130 721 206 237 3	2,072 2,121 4,676 2,929 1,396 154		Revere, Saugus,	:	967 332 521 925 14,337	174 102 35 140 1,837	1,043 658 674 901 16,624	-

Representative in the 62d Congress — Continued.

## District No. 8.

CITIES AND TOWNS.	Frederick S. Deitrick of Cambridge, Demo-	Samuel W. McCall of Winchester, Republican.	CITIES AND T	rowns.	Frederick S. Deitrick of Cambridge, Demo- eratie.	Samuel W. McCall of Winchester, Republican.	All others.
Arlington,	610 250	873 - 420 -	Winchester, WOBURN,		289 1,356	892 1,144	-
CAMBRIDGE,	6,683	5,031 -	Hobers,		1,000		
Medford,	1,172 3,482	$\begin{array}{c ccccccccccccccccccccccccccccccccccc$	Totals,		13,842	15,854	1

#### District No. 9.

CITIES AND TOWNS.	John A. Keliher of Boston, Demo- cratic Independ- ent, Nom. Paper.	William F. Murray of Boston, Dem- ocratic.	William II. Oakes of Boston, Re- publican.	All others.
Boston, — Wards 1, 2, 3, 4, 5, 6, 7, 8, 9, 12 (Prec. 6 and 7), Winthrop,	8,787 1,250	11,416 236	1,736 345	1
Totals,	10,037	11,652	2,081	1

## District No. 19.

				-
	CITIES AND TOWNS.	James M. Curley of Boston, Dem- ocratic.	J. Mitchel Galvin of Boston, Re- publican.	All others.
Boston, Wards 13, 14, 15, 16, 17, 20, Milton, Quincy,		17,893 417 2,035	12,245 819 2,719	
Totals,		20,345	15,783	1

Representative in the 62d Congress — Continued.

## District No. 11.

CITIES AND TOWNS.	William Dudley Cotton, Jr., of Boston, Repub- lican.	Andrew J. Peters of Boston, Den- ocratic.	All others.
Boston, — Wards 10, 11, 12 (Prec. 1, 2, 3, 4, 5), 18, 19, 21, 22, 23, 25,	13,033	18,933	2
Totals,	13,033	18,933	2

## District No. 12.

CITIES AND TOWNS.	Daniel J. Daley of Brookline, Democratic.	John W. Weeks of Newton, Re- publican.	All others.	Daniel J. Daley of Brookline, Democrafic of Newton, Republican.	All others.
Avon, Bellingham, Blackstone, Braintree, Brookline, Canton, Dedham, Dover, Foxborough, Franklin Holbrook, Holliston, Hopedale, Hopkinton, Hyde Park, Medfield, Medway, Mendon, Milford,	186 63 569 449 1,539 419 667 29 190 330 162 190 63 259 1,014 7 7 46 1,159	123 97 196 673 2,353 372 746 68 328 328 226 253 412 239 1,174 199 223 91		Needham,         206         439           Newton,         1,887         3,570           Norfolk,         65         75           North Attleborough,         566         663           Norwood,         548         561           Plainville,         48         214           Randolph,         407         246           Sharon,         133         261           Sherborn,         32         91           Stoughton,         496         563           Upton,         108         243           Walpole,         286         323           Watertown,         915         939           Wellesley,         234         418           Westwood,         41         104           Weynouth,         1,041         1,116           Wrentham,         40         179           Totals,         14,696         19,037	1 1

Representative in the 62d Congress — Concluded.

### District No. 13.

CITIES AND TOWNS.	William S. Greene of Fall River, Republican.	James F. Morris of Fall River, Democratic.	All others.	CITIES AND	TOW:	<b>3</b> 8.	William S. Greene of Fa 11 River, Republican.	James F. Morris of Fall River, Democratic.	All others.
Acushnet,	79	18	_	Nantucket, .			196	96	_
Berkley,	104	9	-	NEW BEDFORD,			4,672	3,587	9
Chilmark,	36	11	-	Oak Bluffs, .			- 83	31	_
Dartmouth,	162	58	-	Rehoboth, .			115	19	-
Dighton,	185	28	-	Rochester, .			79	21	-
Edgartown,	120	49		Seekonk, .			61	33	_
Fairhaven,	331	136	-	Somerset, .			198	70	~
FALL RIVER,	6,673	5,452	-	Swansea, .			, 186	36	-
Freetown,	124	19	~	Tisbury, .			106	47	-
Gay Head,	25	2	-	Westport, .			174	32	1
Gosnold,	15	4	-	West Tisbury,			57	5	1
33	126	36	-						
Marion,	172	32		Totals, .			14,079	9,831	11

#### District No. 14.

CITIES AND TOWNS,	Robert O. Harris of East Bridge- water, Republi- can.	John McCarty of Abington, So- cialist.	Thomas C.Thucher of Yarmouth, Democratic.	All others.	CITIES AND TOWNS.		Robert O. Harris of East Bridge- water, Republi- can.	John McCarty of Abington, So- cialist.	Thomas C.Thacher of Yarmouth, Democratic.	All others.
Abington,	433	65	481	_	Mansfield, .		322	2	294	_
Attleborough,	1,049	95	816	-	Marshfield, .		120	_	79	-
Barnstable,	382	3	540	-	Mashpee, .		35	-	11	
Bourne,	238	4	184	-	Middleborough,		468	13	491	
Brewster,	55	-	86	-	Norton,		143	1	72	-
Bridgewater,	452	16	288	-	Norwell,	. '	199	-	111	-
Brockton,	3,337	775	4,120	1	Orleans,	. 1	85	1	98	-
Carver,	56	1	47	-	Pembroke, .		90		46	
Chatham,	128	-	145		Plymouth, .	. :	755	79	747	-
Cohasset,	222	3	226	~	Plympton, .		51	2	39	-
Dennis,	106	-	249	-	Provincetown,	.	128	_	278	
Duxbury,	156	3	114	-	Raynham, .		118	4	50	_
East Bridgewater, .	407	24	103	-	Rockland, .		554	81	665	
Eastham,	43	-	48	-	Sandwich, .		103	13	147	1
Easton,	360	21	376	-	Scituate,		173	-1	182	_
Falmouth,	317	5	221	-	Taunton, .		2,073	110	2,249	1
Halifax,	43	_	13	-	Truro,	- 1	43	1	46	-
Hanover,	182	6	82	-	Wareham, .			17	279	-
Hanson,	153	12	48	-	Wellfleet,	. '	78	1	82	_
Harwich,		7	146	-	West Bridgewater,		176	9	85	-
Hingham,	404	S	350	1	Whitman, .	. '	688	82	511	_
Hull,	76	2	141	-	Yarmouth, .		133	-	181	-
Kingston,	218	5	98		400			1.600		
Lakeville,	38	-	31	-	Totals, .		15,753	1,480	15,686	4

## COUNCILLOR.

First	District.		Charles O. Bright- man of New Bed- ford, Republi- can.	Joseph Palme of New Bedford, Socialist.	All others.	First District —	Con.	Charles O. Bright- man of New Bed- ford, Republi- can.	Joseph Palme of New Bedford, Socialist.	All others.
Abington. Acushnet,			447 81 586	153 5	2	Marion	: :	134 144 40	6 9	2
Barnstable.	•	•	319	67 24	_	Mashpee,		168	1 5	-
Bourne, Brewster.			91	3	_	Middleborough.		579	81	-
3rewster, Bridgewater,			434	61	_	Nantucket.		191	21	1 -
Brockton,		•	4.146	1.915	3	NEW BEDFORD.		5.627	1.516	3
arver.			52	14	-	Norwell.		189	9	
hatham.			190	9	_	Oak Bluffs		84	11	
hilmark.	•		35	ĭ		Orleans,		123	7	-
ohasset.			293	26	1	Pembroke		99	11	_
Dartmouth.			169	17	-	Plymouth,		783	240	_
Dennis.			211	24	-	Plympton,		59	5	
Duxbury,			166	12	_	Provincetown, .		172	30	_
East Bridgev	vater,		274	74	-	Rochester,		80	9	-
Eastham,			58	4	-	Rockland,		566	217	-
Edgartown,			117	3	-	Sandwich, .		145	34	-
Fairhaven,			373	47	-	Scituate,		196	23	-
FALL RIVER			7,144	1,529	-	Somerset,		191	18	-
Falmouth,			402	27	-	Swansea,		179	10	-
Freetown,			129	4	-	Tisbury,		116	8	~
Gay Head,			22	_		Truro,		74	5	-
Gosnold,			13	3	-	Wareham,		234 97	60 7	
Halifax,			45 183	22	-	Wellfleet, West Bridgewater,		169	31	-
Hanover,			183	22 22	_	West Tisbury,		51	- 31	_
Hanson,			190	26	_	West risbury,		167	8	
Harwich, Hingham,			190 490	20 41		Whitman,	• •	682	250	1
Hull, .			127	11	1 -	Yarmouth.		224	250	1 1
Hull, . Kingston,			217	23	_	raimoun,		4	9	
Lakeville,			47	6		Totals,		28,735	6.817	12

Second District.	J. Stearns Cushing of Norwood, Re- publican.	Jean P. Nickerson of Boston, Dem- ocratic.	All others.	Second District — Con.	J. Stearns Cushing of Norwood, Republican.	Jean P. Nickerson of Boston, Dem- ocratic.	All others.
Attleborough,	1,166	606	_	Needham,	421	184	_
Avon,	128	165	-	Norfolk,	75	54	-
Bellingham,	89	64	-	North Attleborough,	670	472	-
Berkley	98	7	-	Norton,	136	54	-
Boston, -	1			Norwood,	598	471	-
Wards 20, 21, 23, 24,	11,115	11,557	6	Plainville,	207	36	-
Braintree,	666	402	-	Quincy	2,519	1,812	1
Brookline,	2,415	1,210	-	Randolph,	237	365	-
Canton,	358	397	-	Raynham,	107	43	-
Dedham,	747	551	-	Rehoboth,	109	15	-
Dighton,	162 71	23 22	-	Seekonk,	68	26	-
Dover,		335	_	Sharon,	263 509	112 472	-
Easton,	343 317	161	-	Stoughton,	2.077	1,687	_
Franklin	406	278	_	Wolnele	326	228	
Holbrook.	212	128	_	Wallanter	412	202	_
IIl. Deels	1,107	897	ī	117	103	37	_
M C - 1 - 1	372	190	1	Wassest	1.068	890	_
Madfald	186	58	_	Wasanthan	1,008	41	_
Medway,	215	153	1	wrentnam,	105	41	
Millio	97	58	_	Totals,	31,087	21,832	8
	747	366	1 -	Totals,	91,087	21,002	0
Milton,	747	300	-		1		

# COUNCILLOR.

Third District.	John Quinn, Jr. of Boston, Pem- ocratic.	Simon C. Weil of Boston, Re- publican.	All others.
Boston, — Wards 2, 3, 4, 5, 6, 7, 8, 9, 12, 13, 14, 15, 16, 17, 18, 19, 22, CAMBRIDGE, —	33,540	9,335	3
Wards 1, 2, 3, 4,	2,469	608	-
Totals,	36,009	9,943	3

Fourth District.	Walter S. Glidden of Somerville, Republican.	George T. Rendle of Boston, Dem- ocratic.	All others.	Fourth District — Con.	Walter S. Glidden of Somerville, Republican.	George T. Rendle of Boston, Dem- ocratic.	All others.
Boston, — Wards 1, 10, 11, 25, CAMBRIDGE, — Wards 5, 6, 7, 8, 9, 10, 11, CHELSEA, EVERETT, MALDEN,	7,027 4,339 1,749 2,030 2,907	5,836 3,805 1,509 1,398 2,085		Melrose, Revere, Somerville, Winthrop, Totals,	1,546 1,006 5,372 1,140 27,116	677 977 3,489 484 20,260	1 - 1

Fifth District.	William H. Gove of Salem, Re- publican.	Nathan Hunting- ton of Merrimae, Socialist.	John H. Sheedy of Salem, Dem- ocratic.	All others.	Fifth District — Con.	William H. Gove of Salem, Re- publican.	Nathan Hunting- ton of Merrimae, Socialist.	John H. Sheedy of Salem, Dem- ocratic.	All others
Amesbury,	781	115	405	_	Methuen,	750	106	248	
Andover,	695	26	340		Middleton,	85	12	25	-
BEVERLY,	1,688	176	660		Nahant,	165	3	74	
Boxford,	72	6	15	_	Newbury,	183	12	34	
Danvers,	774	102	473	-	NEWBURYPORT, .	1,075	152	742	-
Essex,	150	16	80	_	North Andover,	399	18	240	
deorgetown,	183	38	91	1	Peabody,	934	72	1,069	
LOUCESTER,	1,776	130	1,070	-	Rockport,	298	5.1	173	
froveland,	159	22	126	_	Rowley,	144	4	69	
Hamilton,	198	8	66	-	SALEM,	2,692	340	2,503	
IAVERHUL,	2,549	677	1,777	-	Salisbury,	123	22	67	
pswich,	397	12	168	-	Swampscott,	606	37	188	
AWRENCE,	2,814	558	4,749	_	Topsfield,	100	2	30	
LYNN, -					Wenham,	111	3	32	
Vards 1, 2, 3, 4, 5, 7,	4,391	588	3,227		West Newbury,	134	16	54	
lanchester,	252	4	167	-					
larblehead,	738	81	624	-	Totals,	25,617	3,451	19,670	
derrimac, , ,	201	39	84						

## COUNCILLOR.

Sixth District.	Herbert E. Fletcher of Westford, Re- publican.	J. Kelso Mairs of Waltham, Dem- ocratic.	All others.	Sixth District — Con.	Herbert E.Fletcher of Westford, Re- publican.	J. Kelso Mairs of Waltham, Dem- ocratic.	All others.
Acton, Arlington, Arlington, Ashloy, Ashland, Ayer, Bedford, Belmont, Billerica, Boxborough, Burlington, Carlisle, Chelmsford, Concord, Dracut, Dracut, Dunstable, Framingham, Groton, Holliston, Hopkinton, Hudson, Lexington, Lincoln, Littleton, Lowell, Lynn, Ward 6.	244 912 977 194 223 38 715 419 488 238 37 1,086 240 513 487 101 126 5,210	\$1 532 311 \$2 185 40 220 160 220 160 14 17 23 174 270 183 16 795 795 795 172 238 444 231 63 46 6,009	1	Maynard, Medford, Netick, Natick, Newton, North Reading, Pepperell, Reading, Saugus, Sherborn, Shirley, Stoneham, Stow, Sudbury, Tewksbury, Townsend, Tyngsborough, Wakefield, Waltham, Watertown, Wasjand, Westford, Westford, Welln, Winchester, Woburn,	877 3,330 251 762 662 84 113 1688 115 127 985 2,296 913 245 242	327 1,046 944 1,633 28 5154 215 260 23 35 38 39 470 23 35 38 39 470 23 37 96 1,720 836 1163 94 55 54 22 33 34 34 35 36 37 37 38 38 38 38 38 38 38 38 38 38 38 38 38	1

Seventh District.	Stephen K. Edwards of South- bridge, Demo- cratic.	Winfield S. Sehuster of Douglas, Republican.	All others.	Seventh District — Con.	Stephen K. Edwards of South-bridge, Democratic.	Winfield S. Schuster of Douglas, Republican.	All others.
Ashburnham,	. 83	157		Holland.	S	13	_
Athol.	409	688	_	Hopedale,	50	397	
Auburn,	141	145	_ :	Hubbardston,	23	95	_
Barre,	. 63	197	- 1	Lancaster,	41	200	_
Berlin.	. 13	142	_	Leicester.	259	228	-
Blackstone,	. 541	191	1	Leominster,	759	1.191	_
Bolton,	. 13	111	-	Ludlow,	127	162	-
Boylston,	. 11	96	_	Lunenburg,	18	131	_
Brimfield,	26	55	_	Mendon,	44	92	_
Brookfield	. 126	184	_	Milford,	1.034	727	_
Charlton,	. 67	160	_	Millbury,	306	321	-
Clinton,	. 1.075	945	_	Monson,	225	314	-
Dana,	. 30	73	-	New Braintree,	17	44	
Douglas,	. 102	268	- 1	North Brookfield,	187	232	-
Dudley,	. 237	167		Northborough,	85	197	-
FITCHBURG,	1,770	2,224	- 1	Northbridge,	304	572	-
Gardner,	. 527	975	- 1	Oakham,	13	48	
Grafton,	. 181	319	- 1	Oxford,	154	261	-
Hampden,	. 33	49	- 1	Palmer,	413	400	-
Hardwick,	. 118	145	-	Paxton,	10	36	-
Harvard,	. 29	101	-	Petersham,	40	74	-
Holden,	. 46	190	-	Phillipston,	4	48	-

#### COUNCILLOR.

Seventh	Dist	trict	— Co	on,	Stephen K. Edwards of South-bridge, Democratic.	Winfield S. Schuster of Douglas, Republican.	All others.	Seventh Di	strict -	— Co	n.	Stephen K. Edwards of South-bridge, Democratic.	Winfield S. Schuster of Douglas, Republican.	All others.
Princeton,					10	80	_	Wales,				22	32	-
Royalston,					21	74	-	Warren				210	221	-
Rutland,					41	69	-	Webster, .				709	604	-
Shrewsbury					57	208	-	West Boylston				28	124	_
Southborous					102	183	-	West Brookfie				80	117	-
Southbridge	,			,	1,013	545	-	Westborough,				265	493	-
Spencer,					554	434	-	Westminster,				28	160	-
Sterling,					35	140	-	Wilbraham, .				47	86	-
Sturbridge,					85	136	- 1	Winchendon,				258	428	-
Sutton,					113	152	-	WORCESTER, .				8,230	9,306	-
Templeton.					126	297	-					-		_
Upton, .					104	225	-	Totals, .				22,134	27,797	1
Uxbridge,					234	318	~							

Eighth District.	Edward A. Buckland of Holyoke, Socialist.	Joseph B. Ely of Westfield, Dem- ocratic.	August H. Goet- ting of Spring- field, Repub- lican.	All others.	Eighth District — Con.	Edward A. Buckland of Holyoke, Socialist.	Joseph B. Ely of Westfield, Democratic.	August H. Goetting of Springfield, Republican.
damsgawmlfordmherstshfieldecket, .elehertown, .ernardston, .landford, .mckland, .mckland, .mckland, .mckland, .mckland, .mckland, .mckland, .mckland, .mckland, .mckland, .mcoper, .lester, .mesterfield, .mcoper, .lorain, .onway, .ummington, .alton, .eerfieldast Longmeadow, .asthampton, .gremont, .mfield, .rving, .lorida, .idl, .i	1666 16 11 13 3 3 3 3 1 7 7 -5 13 3 17 6 2 2 3 4 58 13 5 68 - 7 12 7 158	447 180 25 211 114 38 600 15 19 64 12 90 43 15 1,160 25 18 211 23 16 44 44 10 10 47 460 497	588 228 14 528 79 76 194 62 53 103 122 53 103 129 60 841 81 106 98 91 275 178 92 58 74 88 88 77 83 84 84 84 84 84 84 84 84 84 84 84 84 84	1	Haneock, Hatfield, Hawley, Heath, Hinsdale, Holyoke, Huntington, Lanesborough, Lee, Lenox, Leverett, Leyden, Longmendow, Middlefield, Monroe, Montague, Monteronery, Monteronery, Monteronery, Monteronery, New Ashford, New Sallem, New Sallem, North Adams, Northfield, Orange, Otis, Pelham, Peru, Pritsfield, Peru, Pritsfield, Prescott, Richmond,	66 	15 142 	58   -8   -1   -1   -1   -1   -1   -1   -

#### COUNCILLOR.

Eighth District — Con.	Edward A. Buckland of Holyoke, Socialist.	Joseph B. Ely of Westfield, Dem- ocratic.	August H. Goetting of Springfield, Republican.	All others.	Eighth District — Con.	Edward A. Buckland of Holyoke, Socialist.	Joseph B. Ely of Westfield, Dem- ocratic.	August H. Goet- ting of Spring- field, Repub- lican.	All others.
Sandisfield, Savoy, Sheffield, Shelburne, Shutursbury, South Hadley, Southampton, Southwick, SPRINGFIELD, Stockbridge, Sunderland, Tolland,	1 55 4 	24 20 95 49 	35 50 132 181 19 394 103 81 5,480 183 89 8		Warwick, Washington, Wendell, West Springfield, West Stockbridge, Westfield, Westhampton, Whately, Williamsburg, Williamstown, Windsor, Worthington,	3 1 45 6 106 2 1 8 15	9 10 23 394 96 1,139 9 31 165 206 8	22 26 26 464 79 721 43 55 175 275 31 63	1
Tyringham, Ware,	77	23 353	32 383	-	Totals,	3,203	20,567	25,052	2

Berkshire District.	John H. Mack of North Adams, Democratic.	John H. Smith of Dalton, Prohi- bition.	William Turtle of Pittsfield, Republican.	All others.	Berkshire District — Con.	John H. Mack of North Adams, Democratic.	John H. Smith of Dalton, Prohi- bition.	William Turtle of Pittsfield, Re- publican.	All others.
Adams, Cheshire, Clarksburg, Dalton, Florida, Hancock, Hinsdale, Lanesborough, New Ashford,	698 94 35 260 11 16 63 48 6	33 3 6 66 1 5 7 1	568 117 73 230 25 56 91 70 13		NORTH ADAMS, Peru, Pritsfield, Savoy, Williamstown, Windsor, Totals,	1,546 22 2,066 31 263 5	106 2 184 1 20 5 440	1,127 16 2,358 41 246 32 5,063	-

Berkshire, Hampshire and Hampden District.	Thomas J. Kearin of Great Barrington, Democratic.	Allen T. Treadway of Stockbridge, Republican.	All others.	Berkshire, Hampshire and Hampden District—Con.	Thomas J. Kearin of Great Barrington, Democratic	Allen T. Treadway of Stockbridge, Republican.	All others.
Agawam,	185	224	_	Mount Washington,	5	11	_
Alford,	25	18	-	New Marlborough,	32	66	-
Becket,	39	78	-	NORTHAMPTON,	1,246	1,446	
Blandford,	14	54	-	Otis,	9	56	
Chester,	36	83	***	Plainfield,	5	72	-
Chesterfield,	17	67	-	Richmond,	18	43	-
Cummington,	18	96	-	Russeli,	34	52	-
East Longmeadow,	36	98	-	Sandisfield,	23	38	-
Easthampton,	459	615	-	Sheffield,	100	142	
Egremont,	18	61	-	Southampton,	17	109	_
Goshen,	4	35	-	Southwick,	34	84	-
Granville,	17	36	-	Stockbridge,	151	209	-
Great Barrington,	489	495	-	Tolland,	.5	9	-
Hatfield,	142	115		Tyringham,	18	30	_
Huntington,	91	124	-	Washington,	10	20	-
Lee,	321	340	-	West Stockbridge,	100	86	-
Lenox	225	168	- 1	Westhampton,	10-	47 185	1
Longmeadow,	55	110	-	Williamsburg,	167	185 62	_
Middlefield,	13	23	- 1	Worthington,	8	62	-
Montgomery,	8	42 21	_	Totals,	4,209	5,670	1

First Bristol District.	Charles S. Chace of Dighton, Republican.	licha Der	All others.	First Distric			Charles S. Chace of Dighton, Republican.	Richard P. Coughlin of Taunton, Democratic.	All others.
Attleborough, Berkley, Dighton, Easton, Munsfield, North Attleborough, Norton,	1,107 109 231 341 346 557 141	772 9 18 386 258 619 73	1 1 1 1 1	Raynham, Rehoboth, Seekonk, TAUNTON, Totals,			$ \begin{array}{r} 126 \\ 126 \\ 64 \\ 2,172 \end{array} $ 5,323	$ \begin{array}{r} 45 \\ 21 \\ 30 \\ 2,304 \\ \hline 4,565 \end{array} $	-

		5	ENA	TORS.			
Second Bristol District.	William Moran of Fall River, Democratic.	Joseph Turner of Fall River, Re- publican.	All others.	Second Bristol District — Con.	William Moran of Fall River, Dem- ocratic.	Joseph Turner of Fall River, Re- publican.	All others.
FALL RIVER, Somerset,	5,868 84	6,298 182	-	Swansea,	35 5,987	6,658	-
Third Bristol District.	James A. Reed of N e w Bedford, Democratic.	Samuel Ross of New Bedford, Republican.	All others.	Third Bristol District — $\operatorname{Con}$ .	James A. Reed of N ew Belford, Democratic.	Samuel Ross of New Bedford, Republican.	All others.
Acushnet,	28 73 150 30	61 138 298 108	-	New Bedford,	3,670 37 3,988	4,396 137 5,138	3 - 3
Cape District.	Augustus L. Thorn- dike of Brewster, Democratic.	John E. White of Tisbury, Repub- lican.	All others.	Cape District — Con.	Augustus L. Thorn- dike of Brewster, Democratic.	John E. White of Tisbury, Repub- lican.	All others.
Barnstable, Bourne, Brewster, Chatham, Chilmark, Dennis, Eastham, Edgartown, Falmouth, Gay Head, Gosnold, Harwich, Mashpee,	321 98 92 60 10 121 20 45 148 2 2 93 3	550 302 49 188 39 196 58 129 364 24 15 179 40		Nantucket, Oak Bluffs, Orleans, Provincetown, Sandwich, Tisbury, Truro, Wellfleet, West Tisbury, Yarmouth, Totals,	93 23 77 209 108 42 24 56 9 82	200 86 99 148 131 131 59 91 55 202	
First Essex District.	A. Herbert Den- nett of Lynn, Socialist.	George II. Newhall of Lynn, Republican.	All others.	First Essex District — Con.	A. Herbert Den- nett of Lynn, Socialist.	George H. New- hall of Lynn, Republican.	All others.
Lynn, — Wards I, 2, 3, 4, 5, 7,	1,513 20	5,701 192	-	Swampscott,	1,640	6,557	-

Second Essex District.	Arthur S. Adams of Marblehead, Republican.	Benjamin H. Bla- ney of Marble- head, Socialist Citizens.	Robert C. Schneider of Salem, Democratic.	All others.	Second Essex District — Con.	Arthur S. Adams of Marblebead, Republican.	Benjamin II. Bla- ney of Marble- head, Socialist Uitizens.	Robert C. Schneider of Salem, Democratic.	Allothers
Beverly, . Danvers, .	1,625	132 88	791 521	_	SALEM,	2,378	215	2,971	
Marblehead, .	936	79	580	_	Totals,	5,677	514	4,863	

Third Essex District.	Timothy S. Herlihy of Newbury-port, Democratic.	James E. Tolman of Gloucester, Republican.	All others.	Third Essex District — Con.	Timothy S. Herlihy of Newbury-port, Democratic.	James E. Tohnan of Gloucester, Republican.
Essex, GLOUCESTER, Hamilton, Ipswich, Manchester, Newbury, Newbury, Rockport,	83 993 83 205 178 39 919 162	166 2,308 186 410 248 179 1,081 384		Rowley, Salisbury, Topsfield, Wenham, West Newbury, Totals,	70 84 31 39 63 2,949	147   - 126   - 98   - 107   - 139   - 5,579   -

Fourth Essex District.	James B. Carbrey of Peabody, Democratic.	Newell G. Moulton of Haverhill, Socialist.	Arthur L. Nason of Haverhill, Re- publican.	All others.	Fourth Essex District — Con.	James B. Carbrey of Peabody, Democratic.	Newell G. Moulton of Haverhill, Socialist.	Arthur L. Nason of Haverhill, Re- publican.
Amesbury, Boxford,	342 15 79 87 1,273	82 5 33 14 550	931 72 233 240 3,455	- - 1	Merrimae,	$ \begin{array}{r} 67 \\ 23 \\ 1,121 \\ \hline 3,007 \end{array} $	23 5 59 771	254 - 92 - 1,038 - 6,315 1

Fifth E	ssex	c Dis	trict		George Bunting of Methuen, Re- publican.	Dennis E. Halley of Lawrence, Democratic.	All others.	Fifth Essex District — Con.	George Bunting of Methuen, Re-	Dennis E. Halley of Lawrence, Democratic.	All others.
Andover, Lawrence, Methuen,	:		:	:	672 3,446 934	447 4,986 313	-	North Andover, Totals,	. 421	6,030	-

Franklin and Hampshire District.	Charles P. Aldrich of Greenfield, Demoeratic.	Frank C. Bryant of Montague, Socialist.	John H. Schoon- maker of Ware, Republican.	All others.	Franklin and Hampshire District — Con.	Charles P. Aldrich of Greenfield, Democratic.	Frank C. Bryant of Montague, Socialist.	John H. Schoon- maker of Ware, Republican.	All others.
Amherst,	243	5	526	1	Leyden, .	10	-	35	
Ashfield,	25	-	72	1	Monroe, .	5		12	-
Belehertown,	58	6	210	1	Montague,	433	78	369	-
Bernardston,	18	4	61	-	New Salem,	6	_	48	-
Buckland,	87	3	100	-	Northfield,	60	2	109	-
Charlemont,	13	-	118	-	Orange,	240	102	538	-
Colrain,,	20	1 3	108	-	Pelham,	12	-	28 40	-
Conway,	53	13	84	-	Prescott,	6	1	29	_
Deerfield,	102 13		160 123	-	Rowe, Shelburne,	77	2	165	
Enfield,	15 56	16	81			11		165	-
Erving, . Gill, .	21	3	58		Shutesbury, South Hadley,	228	32	406	
Granby,	29	0	77	_	Sunderland,	34	1	68	
Greenfield.	716	141	728	_	Ware,	476	70	530	
Greenwich,	8	141	47		Warwiek,	9	2	23	
Hadley,	74		145	_	Wendell,	21	3	32	-
Hawley,	1	_	22	_	Whately,	50	3	49	
Heath.	17	_	28		THE CLY .				
Leverett,	10	5	42	_	Totals,	3,243	498	5,287	3

First Hampden District.	Jenness K. Dexter of Springfield, Republican.	Mareus A. Klemmer of Springfield, Socialist.	John F. Malley of Springfield, Democratic,	All others.
Springfield,	. 4,578	481	5,295	-
Totals,	4,578	481	5,295	

Second Hampden District.	Fredrick Childs of Holyoke, Re- publican.	John R. Kirwin of Westfield, So- cialist.	Francis X.Quigley of Holyoke, Democratic.	All others.	Second Hampden District — Con.	Fredrick Childs of Holyoke, Re- publican.	John R. Kirwin of Westfield, So- cialist.	Francis X.Quigley of Holyoke, Democratic.	All others.
Снісорев,	844 1,883	89 213	1,321 3,827	-	Westfield,	864	168	958	_
West Springfield, .	436	51	433	- 1	Totals,	4,027	521	6,539	-

Maynard,

Number of Votes received by Each Candidate for a State Office at THE ANNUAL STATE ELECTION, Nov. 8, 1910 — Continued.

				S	ENA	TORS.					
First Mid Distri	dlesex ct.		James S. Cannon of Newton, Dem- ocratic.	Henry C.Mulligan of Natick, Re- publican.	All others.	First Midd District —	lesex Con.		James S. Cannon of Newton, Dem- ocratic.	Henry C. Mulligan of Natick, Re- publican.	All others.
Ashland, Framingham, Holliston, Hopkinton, Natick,			113 1,033 201 260 984	180 1,098 225 223 1,067		Sherborn, . Watertown, . Weston, .			$ \begin{array}{r} 41 \\ 1,015 \\ 65 \\ \hline 6,055 \end{array} $	78 799 224 6,809	-
NEWTON,			ond if,	2,915					ille,	n s lle,	
Second M Distr		ex .	George J. Raymond of Cambridge, Independent, Democratic.	Harry N. Stearns of Cambridge, Republican.	All others.	Third Midd District	llesex		Charles V. Blanchard of Somerville, Republican.	John Diggins of Somerville, Democratic.	All others.
Cambridge, — Wards 5, 6, 7, 8, 9	), 10, 11,		3,723	4,825	-	Somerville,			5,536	3,562	
Totals, .			3,723	4,825	-	Totals, .			5,536	3,562	1
Fourth Middlesex District.	Judah Appel of Everett, So- cialist.	Wilmot R. Evans, Jr., of Everett,	Thomas H.Gilman of Melrose, Repub- lican Independent	Nom. Paper. Richard E. Herson of Everett,	All others.	Fourth Middlesex District — Con.	Judah Appel of Everett, So- cialist.	Wilmot R. Evans, Jr., of Everett,	Thomas H.Gilman of Melrose, Repub- lican Independent	Nom. Paper. Richard E. Herson of Everett,	Demoeranc.
EVERETT,	144 260	2,099 2,73	28- 5 27-		-	Melrose, Totals,	$-\frac{26}{430}$	6,031		_	
Fifth Mid Distri			Edwin A. Bayley o f Lexington, Republican.	Roger Sherman Hoar of Concord, Democratic.	All others.	Fifth Midd District	llesex Con.		Edwin A. Bayley of Lexington, Republican.	Roger Sherman Hoar of Concord, Democratic.	All others.
Belmont, Concord, Hudson, Lexington, Lincoln, Markborough,			340 382 432 509 79 1,112	330 477 632 310 98 1,668		Stow,			95 101 2,135 195	69 80 2,181 244 6,543	

Sixth 1 Dis	Charles II. Brown of Medford, Re- publican.	Joseph J. Donahue of Medford, Dem- ocratic.	All others.	Sixth Middlesex District — Con.	Charles H. Brown of Medford, Re- publican.	Joseph J. Donahue of Medford, Dem- ocratic.	All others.	
Arlington, Medford,		879 1,879	583 1,273	_	Winchester,	756 1,054	370 1,426	2
Stoneliam, Wakefield,		698 ± 1,003	526 889	_	Totals,	6,269	5,067	2

Seventh Middlesex District.	Frank P. Bennett, Jr., of Saugus, Republican.	Philip A. Kiely of Lynn, Denrocatic. All others.	Seventh Middlesex District — Con.	Frank P. Bennett, Jr., of Sangus, Republican	Philip A. Kiely of Lynn, Dem- ocratic. All others.
Acton,	237 216 132	$\begin{array}{c ccccccccccccccccccccccccccccccccccc$	LYNN, — Ward 6, Lynnfield,	. 795 . 123	1,641 - 45 - 29 -
Billerica, Boxborough, Burlington, Carlisle,	262 37 71 71	151 - 15 - 18 - 25 -	North Reading,   Reading,   Saugus,   Tewksbury,   Saugus,   Sau	129 729 800 142	271 - 292 - 65 -
Littleton, Lowell, Wards 5, 9,	115	1,738	Westford, Wilmington,	222	117 - 47 -
mards o, r,		1,100	Totals,	. 5,067	4,879 1

Eighth Middlesex District.	Joseph II. Hib- bard of Lowell, Republican.	Fisher II. Pearson of Lowell, Dem- ocratic.	Eighth Middlesex District — Con.	Joseph II. Hib- bard of Lowell, Republican.	Fisher H. Pearson of Lowell, Dem- ocratic.	All others.
Ashby, Chelmsford, Draeut, Dunstable, Groton, Lowell, Wards 1, 2, 3, 4, 6, 7, 8,	97 397 234 30 198 4,873	45 - 207 - 206 - 20 - 108 - 4,084 1	Pepperell, Shirley, Townsend, Tyngsborough, Totals,	240 97 186 57 6,409*	186 77 60 41 5,034	1

First Norfolk District.	George L. Barnes, of Weymouth, Republican.	Rednor P. Coombs of Quincy, Dem- ocratic.	Albert Hess of Randolph, So- cialist.	All others.	First Norfo District — C	George L. Barnes, of Weymouth, Republican.	Rednor P. Coombs of Quincy, Dem- ocratic.	Albert Hess of Randolph, So- cialist.	All others.
Braintree, Canton,	634 337 217 1,056	419 411 117 938	86 7 61 73	5	QUINCY, . Randolph, Weymouth,	 2,130 228 1,203	2,406 375 911	132 41 81	1 -
Milton,	742	434	17	-	Totals,	 6,547	6,011	498	6

Secon D		Norfo	olk	William F. Humphrey of Brookline, Democratic	Charles H. Pearson of Brookline, Republican.	All others.	Secon Distri			William F. Hum- phrey of Brook- line, Democratic	Charles H. Pearson of Brookline, Republican.	All others.
Avon, .				182	116	-	Norfolk,			56	75	-
Bellingham,				68	87	- 1	Norwood,			545	508	-
Brookline,				1,524	2,220	-	Plainville,			48	204	-
Dedham,				729	644	-	Sharon,			131	246	-
Dover, .				.26	69	-	Stoughton,			504	496	-
Foxborough	•			177	309	-	Walpole,			258	307	-
Franklin,				290	387	-	Wellesley,			233	395	-
Medfield,				80	171		Westwood,			37	96	-
Medway,				162	206	-	Wrentham,			39	168	i -
Millis, . Needham,	:			$\frac{64}{202}$	93 416	1	Totals,			5,355	7,213	1

First P	lymo	outh	Dist	rict.		John A. Billings of Rockland, Socialist.	Washington Clark of Rockland, Prohibition.	Melvin S. Nash of Hanover, Re- publican.	Benjamin F. Peter- son of Whitman, Democratic.	All others.
Abington,						77 3	19	470 44	356 42	_
Carver, .					.	2	4 3	269	157	_
Cohasset, Duxbury,		-			.	5	3	154	91	_
East Bridge	· ·					48	9	265	136	_
Halifax, .	wate	τ, .			-	40	2 3	37	12	_
Hanover,					.	13	5	203	34	i _
					. 1	12	7	126	42	1 -
Hanson, .						9	12	428	278	
Hingham, Hull,						i)	13 7	119	59	_
Kingston,					. [	8	3	211	82	_
Marshfield,		•			.	0	3	143	47	_
						2	i	213	71	_
Norwell, .					. ]	1	1	98	30	_
Pembroke,					- 1	106	17	740	566	_
Plymouth,	-				.	2	17	56	26	
Plympton,					.	151	23	649	421	_
Rockland,					•	3	6	185	146	-
Scituate,		-			. 1	121	24	584	513	_
Whitman,	٠.				.	121	24	334	010	
Totals,						566	145	4,994	3,109	-

Second Plymouth District.	George B. Cush- man of Brock- ton, Socialist.	Roland M. Keith of Bridgewater, Republican.	John O'Connell of Brockton, Dem- ocratic.	All others.	Second Plymouth District — Con.	George B. Cush- man of Brock- ton, Socialist.	Roland M. Keith of Bridgewater, Republican.	John O'Connell of Brockton, Dem- ocratic.	All others.
Bridgewater,	18 925 5	476 3,551 37	$\begin{array}{c} 226 \\ 3,544 \\ 24 \end{array}$	-	Rochester, Wareham, West Bridgewater,	5 28 21	77 203 156	14 203 74	-
Marion,	5 28 34	123 139 526	32 18 324	_	Totals,	1,069	5,288	4,459	

First Suffolk District.	Edward J. Grainger of Winthrop, Democratic.	Edward B. Newton of Winthrop, Republican.	All others.	First Suffolk District — Con.	Edward J. Grainger of W in t h r o p , Democratic.	Edward B.Newton of Wintbrop, Re- publican.
Boston, — Ward I,	2,438	1,296		Winthrop,	714	1,111
CHELSEA,	9.097	1,685 965	_	Totals,	6,403	5,057
nevere,	1,224	505			v	

Second Suffolk District.	James A. Hatton of Boston, Dem- ocratic.	Henry C. Weeks of Boston, Re- publican.		Third Suffolk District.	Giovanni G.Crisafi of Boston, Re- publican.	Michael DeCicco of Boston, Dem- ocratic Citizens Nom. Paper.	Joseph P. Lomas- ney of Boston, Democratic.	All others.
Boston, — Wards 2, 3, 4, 5, Cambridge, — Wards 1, 2, 3,	6,824 1,854	1,056 259	-	Boston, — Wards 6, 7, 8,	961 340	486	3,731	1
Totals,	8,678	1,315		Ward 4,	1,301	524	4,235	1

	F	ourth	ı Sui	folk	Dist	rict.			James H. Doyle of Boston, Dem- ocratic.	Charles R. Fuller of Boston, Re- publican.	All others.
Boston, — Wards 9, 12, 17,									5,911	2,335	2
Totals, .									5,911	2,335	2

Fifth Suffolk District.	Francis B.McKin- ney of Boston, Democratic.	George Holden Tinkham of Boston, Repub- lican.	Sixt Di	h Suffolk istrict.	Jumes F. Powers of Boston, Dem- ocratic.	Charles H. S.Rob- inson of Boston, Republican.	All others,
Boston, — Wards 10, 11, 25,	. 3,890	5,653	Boston, - Wards 13, 1	4, 15, 16,	. 9,077	2,466	3
Totals,	3,890	5,653	Totals,		9,077	2,466	3
Seventh Suffolk District.	Charles II. Bryant of Boston, Re- publican.	James P. Timilty of Boston, Democratic.	Eight Di	h Suffolk istrict.	Martin P. F. Curley of Boston, Democratic.	Harry H. Ham of Boston, Re- publican.	All others.
Boston, — Wards 18, 19, 22,	. 4,040	6,084	Boston, - Wards 20, 2	l,	7,081	6,088	
Totals,	. 4,040	6,084	Totals,		7,081	6,088	_
Ninth Suffolk	District.		Samuel II. Mildram of Boston, Repub- lican Independent Nom. Paper.	Michael J. Murray of Boston, Dem- ocratic.	Lyman R. Swett of Boston, Re- publican.	All others.	
Boston, — Vards 23, 24,			1,078	5,420	4,169		_
Totals,			1,078	5,420 ~	4,169		-
First Wo	orcester L	District.		John H. Hunt of Woreester, Dem- ocratic.	John H. Pickford of Worcester, Re- publican.	All others.	-
WORCESTER, Wards 4, 5, 6, 7, 8, 9, 10,				6,327	6,050		
Totals,				6,327	6,050		

Secon I		orces rict.	ster		Cornelius J. Carmody of Worcester, Democratic.	Daniel E. Deuny of Woreester, Re- publican.	All others.	Second Worces District — Co		Cornelius J. Car- mody of Worces- ter, Democratic.	Daniel E. Denny of Woreester, Re- publican.	All others.
Berlin, Bolton, .	:				11 16	147 108	_	Sterling, West Boylston,		46 30	134 130	-
Boylston, Clinton,	:	-	-	:	13 1,128	99 885	_	Worcester, — Wards 1, 2, 3,		2.843	2,763	-
Harvard, Holden, Lancaster,	:				32 55 42	94 191 201	-	Totals, .	-	4,216	4,752	-

Third Worcester District.	Levi H. Greenwood of Gardner, Republican.	John F.Harrington of Leominster, Socialist.	Edward N. Sibley of Ashburnham, Democratic.	All others.	Third Worcester District — Con.	Levi H. Greenwood of Gardner, Republican.	John F. Harrington of Leoninster, Socialist.	Edward N. Sibley of Ashburnham, Democratic.	All others.
Ashburnham, . Athol, Firchburg, . Gardner,	119 699 2,218 968	2 81 332 66	155 410 1,775 648	-	Royalston,	76 143 452	1 5 10	18 41 299	-
Leominster, Lunenburg,	1,242 134	138 6	733 19	-	Totals,	6,051	641	4,098	-

Fourth Worcester District.	Joseph S. Gates of Westborough, Republican.	John C. Lynch of Milford, Dem ocratic.	All others.	Fourth Worcester District Con.	Joseph S. Gates of Westborough, Republican,	John C. Lynch of Milford, Dem- ocratic.	All others.
Auburn,	148	140	_	Oxford.	248	171	_
Blackstone,	161	604	-	Shrewsbury,	213	56	_
Douglas,	210	139	-	Southborough,	198	101	-
Grafton,	309	232	-	Sutton.	136	131	
Hopedale,	387	82	-	Upton,	231	118	-
Mendon,	81	59	-	Uxbridge,	268	286	-
Milford,	632	1,300	-	Webster,	539	808	-
Millbury,	279	355	-	Westborough,	538	277	-
Northborough,	208	90	-				
Northbridge,	522	349	-	Totals,	5,308	5,298	_

Worcester and Hampden District.	Michael T. Kane of Ludlow, Democratic.	Walter B. Mellen of Brookfield, Republican.	All others.	Worcester and Hampden District — Con.	Michael T. Kane of Ludlow, Democratic.	Walter B. Mellen o f Brookfield, Republican.	All others.
Barre,	69	201	_	Palmer,	478	415	_
Brimfield,	29	55	- 1	Paxton,	8	40	_
Brookfield,	125	222	-	Petersham,	34	80	-
Charlton,	71	159	- '	Phillipston,	5	50	-
Dana,	31	74	-	Princeton,	12	80	-
Dudley,	258	149	-	Rutland,	43	73	-
Hampden,	41	50	-	Southbridge,	1,022	545	-
Hardwick,	142	137	-	Spencer,	629	441	-
Holland,	7	16	-	Sturbridge,	102	129	-
Hubbardston,	29	98		Templeton,	157	288	-
Leicester,	262	228	-	Wales,	23	29	_
Ludlow,	185	144	-	Warren,	239	222	-
Monson,	291	308	-	West Brookfield,	90	118	
New Braintree,	17	49	-	Wilbraham,	71	76	-
North Brookfield,	195	247	-				-
Oakham,	20	46	-	Totals,	4,685	4,769	-

# Representatives in the General Court.

#### Barnstable County.

		Firs	st Di	stric	t.			John D. W. Bod- fish of Barn- stable, Inde- pendent.	John W. Dalton of Sandwich, Dem- ocratic,	Asa L. Pattee of Falmouth, Re- publican.	All others.
Barnstable											
Precinct 1.	٠.						.	27	26	55	
·· 2,							.	26	30	22	-
							.	119	152	81	
4.							.	32	28	25	-
., 5,								52	34	32	_
" 6,								13	10	27	-
7,								19	20	110	_
Bourne, -											
Precinct A,							.	51	102	123	_
" В,							.	28	55	69	-
Falmouth,							- 1				
Precinct 1,							.	10	41	48	_
" 2,								27	130	301	-
Iashpee,								1	13	34	
Sandwich,							-	31	179	60	-
Totals,							.	436	820	987	_

Second Dis	tric	t.	Benjamin D. Gif- ford of Chat- ham, Republi- can.	osiber Nickerson of Chatham, Re- publican Inde- pendent.	of Dennis, Independent Citizens. Democratic.	All others.	Secon District —	<b>d</b> · Con	Benjamin D. Giffford of Chatham, Republican.	Osborn Nickerson of Chatham, Re- publican Inde- pendent.*	Louis B. F. Raycroft of Dennis, Inde- pendent Citizens. Democratic	All others.
Chatham,			165	132	9	_	Harwich, Yarmouth	<u>.</u>	112	116	67	-
Dennis. —			00		10		Precinct 1,		50	6	17	-
Precinct 1,	•		23	18	19	-	2,		47	1	8	-
2,			26	11	14	-	3,		93	23	12	-
3,			. 20	13	64	-	4,		21	4	18	-
4,			33	17	20	-						_
·· 5.			36	9	10	-	Totals,		626	350	258	

Third	Dist	rict.		Alfred W. Cushman of Provincetown, Republican.	All others.	Third District — Con.		Alfred W. Cush- man of Prov- incetown, Re- publican.	All others.
Brewster, Eastham, Orleans, Provincetown, Truro, — Precinct A,	:			99 75 138 257 41	1 -	Truro — Con. Precinct B, Wellfleet, Totals,	:	37 108 755	- - 1

<sup>\*</sup> Nomination Paper.

Representatives in the General Court — Continued.

### Berkshire County.

			F	'irst	Dist	rict.						Lincoln Brecken- ridge of North Adams, Demo- cratic.	Albert G. Nichols of North Adams, Republican.	All others.
Jarkahura												43	70	
larksburg, lorida, North A					:	:	÷				:	10	23	_
North A Vard 3,	DAM	s, —										291	117	
11 4	•		•			•					.	273	140	
" 5.	•	•	•		•			•	•		:	299	186	_
avoy, .			·		:		÷			÷		22	50	_
Totals,											.	938	586	-

Second District.	Patrick H. Moloney of North Adams, Republican.	William A. O'Hearn of North Adams, Democratic.	All others.	Third District.	John J. Hughes of Adams, Demo- cratic.	Walter P. Smith of New Ashford, Republican.
NORTH ADAMS, - Ward 1,	267 144 148 132	122 216 212 256		Adams, Cheshire, Hinsdale, New Ashford, Peru, Windsor,	911 105 76 - 20 8	410 - 92 - 81 - 20 - 33 -
Totals,	. 691	806	-	Totals,	1,120	656 -

	Fo	ourtl	ı Dis	strict	·.			Michael Hennes- sey of Dalton, Democratic.	Charles L. Laphan of Han- cock, Republican.	All others.
Dalton, Hancock,			00	÷	ė			364 4	199 80	-
Lanesborough, PITTSFIELD, Ward 1, Williamstown,			0		:			58 353 212	68 225 300	-
Totals, .								991	872	-

Representatives in the General Court — Continued.

Berkshire County — Concluded.

Fifth District.	Henry E. Kloseman of Pitts-field, Republican.	Michael F. Quinn of Pittsfield, Democratic.	All others.	Sixth District.	John J. Bastion of Pittsfield, Dem- ocratic.	Clifford II. Dickson of Pittsfield, Republican.
PITTSFIELD, — Ward 2, Precinct A, 2, B, 6,	191 204 249	245 168 391 303		PITTSFIELD, — Ward 3,	428 268 315	262 - 400 - 317 -
Totals,	925	1,107	_	Totals,	1,911	979 -

Seventh District.	John E. Merritt of Otis, Repub- lican.	Norman Shannon of Becket, Dem- ocratic.	All others.	Seventh District — Con.	John E. Merritt of Otis, Repub- lican.	Norman Shannon of Becket, Dem- ocratic.	All others.
Becket, Lee, Lenox, Monterey, New Marlborough,	48 224 153 41 53	76 468 238 10 46	1 1 1 1	Richmond, Sundisfield, Tyringham, Washington,	42 40 29 25	18 25 30 11	-
Otis,	47	34	-	Totals,	702	956	-

Eighth District.	Franklin A. Palmerof Stock- bridge, Repub- lican.	Alexander Sedg- wick of Stock- bridge, Demo- cratic.	All others.	Eighth District - Con.	Franklin A. Palmer of Stock- bridge, Repub- lican.	Alexander Sedgwick of Stock-bridge, Demo- ocratic.	All others.
Alford,	25 57	15 23	- 1	Sheffield, Stockbridge, .	144 149	108 218	-
Great Barrington, -			_	West Stockbridge,	92		-
Precinct A,	374 112	319 170	_	Totals, .	967	1 948	
Mount Washington,	11	5	- 1				

 $Representatives\ in\ the\ General\ Court -- Continued.$ 

#### Bristol County.

First	: Di	stric	t.			Henry G. Dan- forth of Norton, Republican.	John Devlin of North Attle- borough, Demo- cratic.	Edwin A. Sweeney of Attleborough, Republican.	All others.
Attleborough, — Precinct E,					1	378	443	678	_
" S		:				67	56	80	-
" W,					.	452	264	630	-
North Attleborough,						491	716	614	-
Norton,						175	50	121	-
Seekonk,	٠					65	32	51	-
Totals,					.	1,628	1,561	2,174	-

		Se	cond	Dis	trict	•			William N. How- ard of Easton, Republican.	Timothy J. Lincoln of Raynham, Democratic.	All others.
Easton, — Precinct 1,									123	52	-
2,									242	331	-
Mansfield,								- 1	357	244	-
Raynham,				٠	•			.	62	110	_
Totals,									784	737	-

		Thi	rd D	istric	ct.				William A. Bellamy of Taunton, Democratic. Republican.	All others.
TAUNTON, — Vard 5, Precinct A,									208	_
" 5, " B.									298 237 278	_
									278	_
/, A,				•					101	1
ι, Β,										1
ο, Δ.,									288	1
" 8, " B,									219	~
Totals,									1,421	2

## Representatives in the General Court — Continued.

Bristol County - Continued.

		Fo	urth	Dia	trict	•				Frank B. Fox of Taunton, Re- publican.	Clifford L. King of Taunton, Dem- ocratic.	All others.
Taunton, — Ward 2, .										304	248	
ward 2, .					-			-		304 160	314	_
" 4, Precinct	i									279	178	
		•					•		•	33	112	-
4,	В,									30	112	
Totals										 776	852	-

Fifth District.	John P. Field of Taunton, Dem- ocratie.	Ellery L. Goff of Rehoboth, Republican.	All others.	Sixth District.	Nathan Winslow Davis of Free- town, Republi- can.	William T. Dunn of Dartmouth, Democratie.	All others.
Berkley,	. 12 38	95 176	-	Acushnet, . Dartmouth, .	73 141	18 69	-
Rehoboth,	13	142	-	Fairhaven, . Freetown, —	294	169	-
Ward 1, Precinct A,	. 152	232	-	Precinct 1, .	83	7	-
" I, " B,	. 13	36	-	2, .	. 41	10	-
" 6, " C,	. 26 277	36 179	-	Total	632	273	
0,	. 211	179		Totals,	. 002	210	_
Totals,	531	896	_				

` Seven	th D	distri	ict.			Charles Lewin of New Bedford, Republican.	Laurence S. Perry of New Bedford, Republican.	John J. Purcell of New Bedford, Democratic.	All others.
New Bedford, -									
Ward 1, Precinct 1,						453	328	422	-
" 1, " 2,						315	149	354	-
" 1, " 3,						229	101	235	1
" 2, " 4,						176	131	235	1
" 2, " 5,						317	275	263	2
" 2 " 6,						293	267	180	2
" 3, " 7,						206	228	163	_
" 3, " 8,					1.	245	335	126	3
" 3, " 9,		:		:		217	260	148	1
Totals,					.	2,451	2,074	2,126	10

Representatives in the General Court — Continued.

Bristol County - Continued.

Eighth	Distr	rict.		Thomas A. Cunnifi of New Bedford, Democratic.	Andrew P. Doyle of New Bedford, Republican.	Edward R. Hathaway of New Bedford, Republican.	Charles A. Mc-Avoy of New Bedford, Democratic.	All others.
NEW BEDFORD, -								
ard 4, Precinct 10,				160	214	241	107	-
4, 11,				122	214	257	83	-
4, 12,				167	207	198	139	-
0. 10.				179	193	198	144	1
0, 14,				146	250	270	144	1
' 5, '' 15,				154	243	267	129	-
' 6, '' 16,				 225	249	210	321	
6, "17,				 223	271	176	283	-
6, "18,				204	272	205	195	-
Totals,				1,580	2,113	2,022	1,545	2

Ninth Dis	strict.			William Bilteliff of Fall River, Democratic.	William Booth of Fall River, Re- publican.	William H. Gifford, 3d, of Westport, Demostratic.	Bernard McCabe of Fall River, Labor Candi- date.	Fred Moore of Fall River, Republi- can.	All others.
FALL RIVER, -									
Ward 1, Precinct A,				149	223	232	26	206	-
" 1, " B, .				289	321	327	23	182	-
1, 0, .			- 1	231	277	285	19	289	-
" 1, " D,				157	221	202	15	211	-
2, A,				207	362	299	35	343	-
" 2, " B, .				208	317	310	20	308	-
Westport,				19	66	179	1	67	-
Totals,				1,260	1,787	1,834	139	1,606	_

Tenth Distr	rict.		Joseph Gamache of Fall River, Republican.	Edward F. Harrington of Fall River, Democratic.	Joseph G. Jackson of Fall River, People's.	James McConnell of Fall River, Republican.	Joseph A. Parks of Fall River, Democratic.	All others.
Fall River, — Ward 3, Precinct A,  " 3, " B,  " 4, " A,  " 4, " B,  " 4, " C,  " 5, " A,  " 5, " B,			153 51 61 56 141 110 43	335 213 218 405 260 312 241	72 50 97 101 67 81 38	97 31 61 48 127 140 34	429 231 270 405 323 331 203	-
Totals,			615	1,984	506	538	2,192	-

Representatives in the General Court — Continued.

#### Bristol County — Concluded.

Eleventh District.		David P. Keefe of Fall River, Republican.	Joseph F. Mooney of Fall River, Democratic.	Frank Mulveny of Fall River, Republican.	Isaac E. Willetts of Fall River, Republican.	All others.
FALL RIVER, — Ward 6, Precinct A,		345	565	291	414	_
" 6, " B, " B.	.	289 193	$\frac{445}{226}$	267 138	325 168	
" 7, " B, ! ! ! !	.	434	231	340	. 365	_
" 8, " A,	:	401	371	316	342	_
" 8. " B,	.	640	247	560	583	-
" 9, " A,		413	244	328	399	
" 9, " B,		264	193	237	282	-
" 9, " C,		287	217	255	296	-
Somerset, — Precinct 1,		86	56	79	77	-
34 2		97	35	86	80	-
Swansea,	.	169	44	170	161	-
Totals,	.	3,618	2,874	3,067	3,492	-

#### County of Dukes County.

First District.	William J. Look of Tisbury, Re- publican.	All others.	First District - Con.	William J. Look of Tishury, Re- publican.	All others.
Chilmark, Edgartown, Gay Head,	42 135 24	-	Tisbury, . West Tisbury,	$\frac{145}{60}$	_
Gosnold, Oak Bluffs,	16 96	-	Totals, .	518	-

#### Essex County.

First District.		Samuel I. Collins of Amesbury, Republican.	Charles S. Grieves of Amesbury, Socialist.	Andrew H. Paton o f Amesbury, Democratic.	All others.	Second District.	Daniel F. Clohecy o f Haverhill, Republican.	Morris J. Donahoe of Haverhill, So- cialist.	James H. Fitzger- ald of Haverhill, Democratic.	All others.
Amesbury	:	824 202 1,026	77 19 96	590 137 727		Haverhill, — Ward 1, Precinct 1, 2, 1, 3, 1, Totals,	172 210 211 593	42 17 25 84	236 221 265 722	

Representatives in the General Court — Continued.

Essex County — Continued.

Third District.	Claude Huntress of Haverhill, Democratic.	Charles Albert Mitchell of Ha- verhill, Socialist.	Henry G. Wells of Haverhill, Republican.	All others.	Fourth District.	Charles II. Morrill of Haverhill, So- cialist.	Edward M. Tracy of Haverhill, Republican.	All others.
Haverhill, — Ward 4, Precinct 1,	184 138 250 80 652	90 36 25 17	339 302 107 276	-	HAVERHILL, — Ward 5, Precinct 1, 5, 2, 3, 3, Totals,	207 250 436 893	105 156 81 342	-

Fifth District.	Alfred J. Burckel of Lawrence, Republican.	Samuel Rushton of Methuen, Re- publican.	John C. Sanborn of Lawrence, Democratic.	Frederick W. Schapp of Law- rence, Demo- cratic.	All others.
Lawrence, — Vard 1, Precinct 1,					
Vard 1, Precinct 1.	289	177	202	258	-
1, 2,	104 327	74	187	196	-
	327	169	190	254	-
4, 4,	115	89	163	144	-
" 2, " 5,	99	76	273	251	-
2, " 6,	258	198	445	403	-
Methuen, -	410	501	99.7	0.17	١,
Precinct I,	416	521	337	247 65	,
	159	283	95	60	
" 2,					

Sixth District.	Eugene A. McCarthy, Jr., of Lawrence, Democratic.	All others.	Sixth District - Con.	Eugene A. McCarthy, Jr., of Lawrence, Democratic.	All others.
Lawrence, — Ward 3, Precinct 7,	277 285 419 221		LAWRENCE — Con. Ward 4, Precinct 11, 4, 12. Totals,	$\frac{312}{465}$ $1,979$	-

# Representatives in the General Court — Continued.

Essex County - Continued.

Seventh District.	John II. Cronin of Lawrence, Democratic.	Charles II. Morgan of Lawrence, Republican.	All others.	Eighth District	William W. Burridge of Lawrence, Republican.	William J. Graham o f Lawrence, Democratic.	All others.
Lawrence, — Ward 5, Precinct 13,	191 277 246	253 350 249	-	LAWRENCE, — Ward 6, Precinct 16, 6, 17, 6, 18,	 234 132 199	376 457 284	-
Totals,	714	852	-	Totals,	 565	1,117	-

			N	inth	Dist	trict.				Joseph L. Burns of Andover, Dem- ocratic.	Harry M. Eames of Andover, Re- publican.	All others.
Andover, — Precinct 1,								:	:	419 104	614 91	
Totals,									.	523	705	-

Tenth District.	William Halliday of North Ando- ver, Republican.	All others.	Tenth District — Con.	William Halliday of North Ando- ver, Republican.	All others.
Boxford, — Precinct 1,	26 39 124 42 268	1	Haverhill — Con. Ward 7, Precinct 2, North Andover, — Precinct 1,	195 377 130 1,201	1 2

Representatives in the General Court — Continued.

Essex County — Continued.

		Ele	vent	h Di	stric	t.				W. Fred Munroe of Peabody, Re- publican.	Charles R. O'Con- nell of Peabody, Democratic.	All others.
Peabody,	_								Ì			
recinct 1,									-	299	315	1
4,										317	414	_
., 3,										186	501	_
4,						•	•			175	130	
Totals,										977	1,360	1

	Tw	velftl	n Dis	strict	5.				John Henry Cogswell of Lynn, Republican.	Martin Lewis Quinn of Swampscott, Re- publican.	All others.
Lynn, — /ard 3, Precinct 1,									0.00	0.70	
ard 3, Precinct 1,									360	352 412	-
o,,									460 320	278	-
0. 0.								.		417	_
υ, Ψ,									$\frac{406}{393}$	338	_
ο, ο,										338	-
wampscott, .					•		•		626	686	2
Totals,								.	2,565	2,483	2

Thirteenth 1	District.		Francis M. Hill of Lynn, Republi- can.	William S. Hoyt of Lynn, Demo- cratic.	Michael S. Keenan of Lynn, Re- publican.	John A. McAuliffe of Lynn, Demo- eratic.	All others.
Lynn, — Ward !, " 5, Precinct 1, " 5, 2, " 5, 3, " 5, 4, Lynnfield, —		:	. 168 98 . 200 . 374 . 305	122 178 242 333 328 221	94 173 248 304 251 154	252 206 226 252 254 224	-
Precinct 1,	: :	:	78 42 1,567	1,486	39 30 1,293	18 23 1,455	=

# Representatives in the General Court — Continued.

 $\textbf{Essex} \quad \textbf{County} \leftarrow \text{Continued}.$ 

Fourteenth District.	Frank W. Atkins of Lynn, Re- publican.	Arthur Bogue of Lynn, Demo- cratic.	Fred W. Ford of Lynn, Repub- lican.	Sidney P. Kenyon of Lynn, Demo- cratic.	Maurice J.Lauzicre of Lynn, Social- ist.	All others.
LYNN, — Ward 2, Precinct 1,	252 230 343 173	137 161 273 296	198 204 313 209	93 123 170 178	18 18 16 30	- -
" 4, " 3,	105 248 151	206 411 92	127 244 147	141 297 61	$\frac{40}{40}$	=
Totals,	1,502	1,576	1,412	1,063	164	-

Fifteenth District.	Horace H. Atherton of Saugus, Republican.	Michael II. Cotter of Lynn, Dem- ocratic.	Albert C. Day of Saugus, Republican Independent.*	Herbert M. Forristall of Saugus, Democratic.	Frank E. Holt of Lynn, Republi- can.	John G. Norris of Lynn, Socialist.	Charles W. Pratt of Saugus, Socialist.	James N. Rowse of Saugus, Repub- lican Progres- sive.*	All others.
Lynn, Ward 6, Precinct 1,	190 238 217 91 40	196 297 252 335 399	18 13 15 10 6	176 245 214 289 317	202 217 225 87 41	$   \begin{array}{r}     22 \\     48 \\     25 \\     21 \\     31   \end{array} $	21 35 17 14 18	37 53 36 21 43	-
Saugus, — Precinct 1,	243 207 176	106 93 60	56 29 11	136 211 57	187 173 131	23 25 6	26 41 7	30 73 28	-
Totals,	1,402	1,738	158	1,645	1,263	201	179	321	-

Sixteenth District.							Charles Robinson of Marblehead, Independent.	John G. Stevens of Marblehead, Democratic.	Elias White, Jr., of Marblehead, Republican.	All others.		
Marblehead,									381	704	549	_
Totals,								. [	381	704	549	-

<sup>\*</sup> Nomination Paper.

Representatives in the General Court — Continued.

Essex County — Continued.

Seventeenth District.							James D. Burns of Salem, Dem- ocratic.	George W. Dawson of Salem, Socialist Citizens.	Charles E. Ebsen of Sulem, Re- publican.	All others.
Salem, — Ward 1, Precinct 1,	$\frac{2}{3}$ ,			289 175 169 244	32 22 28 52	162 78 316 306				
Totals,						.	877	134	862	-

Eighteenth District.	Lyman E. Hurd of Salem, Re- publican.	James J. Welch of Salem, Demo- cratic.	All others.	Nineteenth District.	Michael Kelly of Salem, Demo- cratic.	James L. Kimball of Salem, Re- publican.	Franklin H. Went- worth of Salem, Socialist.	All others.
SALEM,— Ward 3, Precinct 5,	171 163 173 535	132 254 349 303 1,038	-	Salem, — Ward 4, Precinct 7, 4, 8, 6, 11, 6, 12, Totals,	122 467 101 229	181 98 381 171 831	78 116 105 81 380	-

Twe	ntie	th D	istri	ct.		Wilbert O. Dwinell of Danvers, So- cialist Citizens.	Richard T. Fennessey of Danvers, Democratic.	Herman A. Mac-Donald of Bev-erly, Republican.	C. Webster Marshall of Beverly, Democratic.	John L. Saltonstall of Beverly, Re- publican.	Herbert B. Sanford of Beverly, So- cialist Citizens.	All others.
BEVERLY												
Ward 1,						29	163	300	193	302	42	
" 2,						19	80	290	125	300	20	1
4 3,						25	111	234	171	229	25	
44.						23	95	395	163	393	28	-
" 5,						19	68	226	139	205	28	-
" 6,	•	•	•	•	•	1	63	175	77	163	4	-
Danvers,			:		:	201	705	563	325	592	72	-
Totals,						317	1,285	2,183	1,193	2,184	219	1

# Representatives in the General Court — Continued.

Essex County - Continued.

Twenty	t Dis	trict	. <b>.</b>		H. Bert Knowles of Gloucester, Republican.	Ernest S. Parsons of Gloucester, Republican In- dependent.*	Arthur C. Thurston of Gloucester, Democratic.	All others.		
GLOUCESTER, -										
ard 4, Precinct 1,							147	38	145	-
5, 1,							261	53	281	-
0, 1,							26	5	26	-
0, 2,						.	56	15	35	_
" 8, " 3,							41	12	31	-
lanchester						.	201	28	199	-
Totals,							732	151	717	

Twenty-sec	ond	Dist	trict.		Clarence W. Cava- naughof Glouces- ter, Independent Citizen.	Charles P. Hennessey of Gloucester, Democratic.	William F. Poole of Gloucester, Re- publican Citi- zens'.*	George A. Ricker of Gloucester, Republican.	All others.
GLOTCESTER, -									
Ward 3, Precinct 1,					57	171	80	174	-
" 6, " 1,					83	79	95	123	-
0, 2,					1.1	10	39	141	-
" 7, " 1,					18	64	59	113	-
Totals,					172	324	273	551	_

	Tw	enty	-thir	d Di	stric	t.		Charles E. Elwell of Rockport, Re- publican.	Charles F. Green of Rockport, Re- publican Inde- pendent.*	Simeon B. Hotch-kiss of Glouces- ter, Democratic.	All others.
GLOUCEST Ward 1, Pres " 2, Rockport, Precinct 1, " 2,	ine	- t 1, 1,	:					253 223 102 295	33 36 7 94	132 263 46 74	-
Totals,		•						873	170	515	-

Representatives in the General Court — Continued.

Essex County - Concluded.

	T	'wen	ty-f	ourtl	n Dis	strict	t.			Willis L. Augur of Ipswich, Demo- eratic.	C. Augustus Norwood of Hamilton, Republican.	All others.
Essex,									.	90	159	-
Hamilton.										49	238	-
Ipswich,		-								162	489	-
Middleton,										23	80	-
Rowley,										78	142	-
Topsfield,										35	100	-
Wenham,										43	112	_
Totals,									.	480	1,320	_

Twenty-fifth District.	Clarence J. Fogg of Newburyport, Republican.	All others.	Twenty-fifth District — Con.	Clarence J. Fogg of Newburyport, Republican.	All others.
Newburyport, — Ward 1, Precinct 1,	256 184 281	-	Newburyport — Con. Ward 4, Precinct 1,	224 945	-

Twenty-sixth District.	Albert H. Beckford of Newbury-port, Republican Progressive.*	Frank A. Coker of Newburyport, Independent.	Albert C. Recd of Georgetown, Republican.	George L. Whitmore of Newburyport, Democratic.	All others.
Georgetown,	9 3	24 19	257 165	92 47	
Newburyport, — Ward 5, Precinct 1,	17 16	20 47	66 175	227 227	_
Salisbury, West Newbury,	4 6	7 11	116 132	112 73	1
Totals,	55	128	911	778	1

<sup>\*</sup> Nomination Paper.

Representatives in the General Court — Continued.

#### Franklin County.

First District.			William B. Avery of Charlemont, Republican.	Charles A. Hall of Ashfield, Dem- ocratic.	All others.	First Dis	tric	et —	C <b>o</b> n.	William B. Avery of Charlemont, Republican.	Charles A. Hall of Ashfield, Dem- ocratic.	All others.
Ashfield, Buckland,			62 120 131 112 103	45 89 15 20 48	-	Monroe, Rowe, Shelburne, Whately,	:		:	12 33 189 60	4 9 65 41	-
Hawley,			21 43	2 8	-	Totals,		•	٠	886	346	-

	Seco	nd I	Distri	ict.			Harold H. Flower of Greenfield, Republican.	Walter S. Hutehins of Greenfield, Socialist Citizens'.	Harry E. Ward of Greenfield, Democratic.	All others.
Greenfield,							733	182	664	_
Totals,						.	733	182	664	-

Third District.	John W. Haigis of Montague, Republican.	John O'Connell of Montague, Dem- ocratic.	George I. Varney of Montague, So- cialist Citizens.	All others.	Third District — Con.	John W. Haigis of Montague, Republican.	John O'Connell of Montague, Democratic.	George I. Varney of Montague, So- cialist Citizens.	All others.
Bernardston, Deerfield, —	62	17	2	-	Leyden, Montague, —	36	9	-	-
Precinct A	115	71	4	-	Precinct 1.	418	216	21	-
"В,	70	15	1	-	2,	115	46	4	-
Gill, —					" 3,	103	10	13	] -
Precinct 1,	45	4	1	-	Sunderland,	81	22	-	-
Leverett,	28 45	9	3	-	Totals,	1,118	423	52	-

### Representatives in the General Court — Continued.

### Franklin County — Concluded.

Fourth District.	Charles F. Rob- bins of Orange, Democratic.	Herbert M. Rogers of Orange, So- cialist Citizen's.	Alton A. Upton of Orange, Repub- lican.	All others.	Fourth District — Con.	Charles F. Robbins of Orange, Democratic.	Herbert M. Rogers of Orange, So- cialist Citizen's.	Alton A. Upton of Orange, Repub- lican. All others.
Erving,— Precinct 1,	29 42 6 64 355	4 6 - 3 118	44 28 49 108 452		Shutesbury, Warwick, Wendell, Totals,	1 12 29 538	1 3 135	20   - 22   - 25   - 748   -

#### Hampden County.

First District.	Henry W. Holbrook of Palmer, Republican.	John S. MacQuaid of Monson, Dem- ocratic.	All others.	First District—Con.	Henry W. Holbrook of Palmer, Republican.	John S. MacQuaid of Monson, Dem- ocratic.	All others.
Brimfield, Holland, Monson, Palmer, Precinct A, B,	49 15 316 291 58	32 6 277 165 121	-	Palmer — Con. Precinct C	125 42 32 928	47 49 21 718	-

	Sec	cond	Dis	trict.		Aaron Bagg, Jr., of West Spring- field, Republi- can.	James F. Barry of Agawam, Dem- ocratic.	Sylvester H. Pee- bles of Bland- ford, Republi- can.	John W. Phelon of Granville, Dem- ocratic.	All others.
Agawam, -	_									
Precinct A,						24	153	15	45	-
" В,						51	112	31	29	
" C,						91	93	65	27	_
Blandford,						44	13	70 30	15 38	-
Chester, .	٠.					62	94	30 77		-
East Longme	eado	w,				80	50		21	-
Granville,						26	4.1	28 45	24 21	-
Hampden,						44	44	83	38	-
Longmeadow	٠,					93	81		38 89	-
Ludlow, .						148	141	129 22	89	_
Montgomery	, .					20	9			_
Russell,						52	43	40 63	24 25	-
Southwick, Tolland, .	-					67	56 5			_
Tolland, .						7	Э	9	4	-
West Sprin	gfiel	d, —				4.50	0.07		110	
Precinct A,						156	267	71	118	_
" В,						199	96	139	34	-
" C,						176	182	114	99	-
Wilbraham,						82	54	74	32	
Totals,						1,422	1,537	1,105	689	-

# Representatives in the General Court — Continued.

Hampden County - Continued.

	Thi	rd <b>I</b>	Distri	ct.			John J. Carmody of Springfield, Democratic.	John Henry Cur- tiss of Spring- field, Republi- can.	William H. Ruscoc of Springfield, Socialist.	All others.
Springfield, - Vard 1, Precinct " 1, "	— А, В,						167 148 168	151 266 211	16 $23$ $22$	-
" 1, " " " " " " " " " " " " " " " " " "	D, E,	-					276 233	109 171	$\frac{21}{21}$	_
Totals, .						. [	992	908	105	-

	Fo	ourth	n Dis	trict	i <b>.</b>			John J. Harring- ton of Spring- field, Republi- can.	Michael J. Scully of Springfield, Democratic.	All others.
Springfield, — Ward 2, Precinct A,								110	002	
Ward 2, Precinct A,					4			113	392	_
2, D,								108	217	-
9, .1,								135	103	-
" 3, " В,								159	144	-
Totals,								515	856	-

Fifth District.	Willo Hedman of Springfield, So- cialist.	Johan F. A. Hoppe of Springfield, Socialist.	Walter J. LaFrancis of Springfield, Democratic.	Albert P. Langtry of Springfield, Republican.	Paul I. Lombard of Springfield, Republican.	Frederick W. Otto of Springfield, Democratic.	All others.
Springfield, — Ward 4, Precinct A,  " 4	16 31 14 40 4 30	19 35 19 37 9 30 149	213 162 108 207 159 289	235 404 416 228 99 205 1,587	221 407 402 213 109 208	209 170 125 182 138 261 1,085	- - - -

# Representatives in the General Court — Continued.

## Hampdon County - Continued.

	Sixtl	n Dis	strict	t.		Charles T. Holt of Springfield, Republican.	William Manning of Springfield, Democratic.	Patrick J. Phelan of Springfield, Socialist.	All others.
Springfield, Ward 7, Precinct 7, 7, 7, 7, 7, 7, 7, 7, 7, 7, 7, 7, 7,	A, B, C, D,				 	146 354 336 496	140 137 135 126	31 31 39 17	- - - -
Totals, .				•		1,332	538	118	-

" 8, " B,					J. Watson Flan- nery of Spring- field, Demo- cratic.	Peter Schmitt of Springfield, So- cialist.	Ernest A. Witt of Springfield, Republican.	All others.	
8, D,	:	:	:			179 148 232	65 38 32	320 379 196	
Totals,						559	135	895	-

Eighth District.	John J. Barry of Chicopee, Dem- ocratic.	Charles F. Mc- Devitt of Chico- pee, Republican.	All others.	Ninth District.	George R. Burns of Holyoke, Democratic.	All others.
Chicopee, — Ward 1,	179 202 120 247 311 261 176 77	45 98 65 127 177 39 95 33		Holyoke,— Ward I, Precinct A,	222 377 306 235 183 282	-

Representatives in the General Court — Continued.

Hampden County - Concluded.

Tenth District.	Thomas Davies of Holyoke, Democratic.	George C. Robert of Holyoke, Republican.	All others.	Eleventh District.	Jens J. Madsen of Holyoke, Republican.	Thomas F. Me-Cullough of Holyo ke, Dem-ocratic.
Holyoke, — Ward 3, Precinct A,	383 195 271 365	253 87 176 114	-	HOLYOKE, — Ward 5, Precinct A,	66 164 403 278	288 - 255 - 233 - 257 -
Totals,	1,214	630	-	Totals,	911	1,033

		Τw	velft!	h Dis	stric	t.			Florence W. Burke of Westfield, Democratic.	Harry B. Putnam of Westfield, Re- publican.	All others.
Westfield,									967	1,024	1
Totals,									967	1,024	1

#### Hampshire County.

				F	'irst	Dist	rict.						Richard March of Northampton, Republican.	Alfred J. Preece of Northamp- ton, Democratic.	All others.
N	ORTHAM	pmo.	NT												
War	d 1.	FIU.	., —									- 1	155	279	1
"	2,			- 1	•		•	•	•	•	•	. 1	221	213	_
4.4	3,					•	•	•	•	•	•	.	272	242	_
4.6	4,	Ċ		•		- :	:	•		•		: 1	154	196	1
44	5,									•			149	299	-
4.6	6,								i.	i.	i.		159	182	_
**	7,											.	145	132	-
	Totals,												1,255	1,543	2

Representatives in the General Court — Continued.

Hampshire County — Concluded.

Second Distri	ct.		Leonard F. Hardy of Huntington, Republican.	Austin R. McCarthy of Easthampton, Democratic.	All others.	Second District	– Con	Leonard F. Hardy of Huntington, Republican.	Austin R. McCarthy of East-hampton, Democratic.	All others.
Chesterfield,	:	:	70 88	19 23	-	Westhampton, Williamsburg, —		41	10	1
Easthampton,		-	598 36	499	_	Precinct A,		122 57	31 146	-
Goshen, Huntington,	:		194	66	_	Worthington,		68	9	_
Middlefield,			22	4	-	. ,				
Plainfield, Southampton, .	:		67 99	7 23	1	Totals,		1,462	840	2

Third District.	John J. Betsold of Hatfield, Dem- ocratic.	Harry L. Howard of Hatfield, Re- publican.	All others.	Fourth District	Henry Provost of Ware, Socialist.	Edgar E. Sargent of Belchertown, Democratic.	Willard A. Taylor of Granby, Re- publican.	All others.
Amherst,	212 108 179 201	541 124 101 340	1 - -	Belchertown, . Enfield, Granby, Greenwich, . Pelham,	3 - 1 - 1	138 39 53 22 13	168 104 65 37 30	
Totals,	718	1,192	1	Prescott, Ware,	1 140 146	569 843	35 347 786	-

#### Middlesex County.

Firs	t Dis	strict	t.		Joseph J. Reed of Cambridge, Democratic	Thomas Ryan of Cambridge, Democratic.	Joseph A. Sullivan of Cambridge, Denocratic Independent.	All others.
Cambridge, — Ward 1, Precinct 1,					196 225 274 214 210 195 248 201	140 151 226 180 167 134 190 162	148 78 78 59 58 61 50 45	-
Totals,					1,763	1,350	577	-

<sup>\*</sup> Nomination Paper.

Representatives in the General Court — Continued.

Middlesex County - Continued.

Second District.	James W. Bean of Cambridge, Republican.	Herman Bird of Cambridge, In- dependent.	James J. Casey of Cambridge, Democratic.	Henry J. Mahoney of Cambridge, Democratic.	Robert H. O'Neil of Cambridge, Democratic.	Harry A. Penni- man of Cam- bridge, Repub- lican.	Charles J. Wood of Cambridge, Republican.	All others.
CAMBRIDGE, — Ward 4, Precinct 1, 4, 2, 4, 3, 4, 4, 4, 5, 1, 5, 2, 5, 4, 4, 6, 1, 6, 2, 6, 2, 6, 2, 6, 4,	34 98 105 140 84 137 256 260 171 265 158 115 260	13 21 25 32 21 29 34 52 18 40 47 56 42 15	131 118 127 123 193 192 105 63 108 99 170 90 157 169 86	127 114 115 115 115 117 177 108 58 93 99 155 80 152 166 78	129 119 122 140 184 178 96 60 101 91 147 73 145 165 74	34 99 97 110 66 120 231 237 131 200 165 260 155 109	33 97 99 125 78 122 235 251 129 187 169 266 158 119	
" 7, " 4,	2,563	525	2,011	1,921	1,914	2,413	2,537	

Third District.	Russell D. Crane of Cambridge, Republican.	George L. Dow o f Cambridge. Republican.	Edward Ferguson o f Cambridge, Democratic	Michael M. O'Con- nor of Cam- bridge, Demo- cratic.	Russell A. Wood o f Cambridge, Republican.	All others.
Cambridge, — Ward 8, Precinct 1, 2,	. 186 255 96 306 217 174 280 260 66 253 155	186 265 87 296 204 159 278 255 54 238 152 42	130 112 260 129 186 242 121 102 194 161 244 264	131 107 254 108 187 169 106 78 186 186 162 272	209 279 122 315 230 170 294 254 97 278 218	-
Totals,	 . 2,297	2,216	2,145	2,034	2,573	-

# Representatives in the General Court — Continued.

#### Middlesex County - Continued.

Fourth District.	Henry E. Bothfeld of Newton, Re- publican.	George II. Ellis of Newton, Re- publican.	Edward J. Glaney of Newton, Democratic.	Timothy D. Murphy of Newton, Democratic.	Daniel O'Connell of Newton, Democratic.	Thomas W. White of Newton, Republican.	All others.
Newton, — Ward 1, Precinct 1,	63 230 268 282 234 275 314 41 136	61 219 259 272 242 276 312 35 130	153 113 241 64 238 54 178 32 80	164 112 233 62 234 52 168 34 92	156 106 235 63 236 52 178 36 88	60 216 263 283 248 276 323 38 196	
5; 2; 5; 3; 6; 1, 6, 2;	310 111 294 232 82 434	315 110 299 234 82 454	96 24 105 80 12 86	92 18 97 77 10 84	89 23 94 76 10 88	290 111 288 237 80 447	-
Totals,	3,306	3,300	1,556	1,529	1,530	3,356	-

Fifth	Dist	rict.			John J. Egan of Waltham, Dem- ocratic.	Thomas F. Kearns of Waltham, Democratic.	Nathan A. Tufts of Waltham, Republican.	Robert N. Turner of Waltham, Republican.	All others.
T WALTHAM, -									
Ward 1,					265	382	377	420	-
" 2,				.	150	200	231	234	-
" 3, Precinct 1,				.	180	203	46	43	-
" 3, " 2,					181	223	94	100	-
" 4,					236	312	330	339	-
5,				. !	107	169	411	389	-
" 6, Precinct 1,					64	108	413	410	-
" 6, " 2,					48	77	255	248	
" 7,					299	358	112	105	-
Totals,					1,530	2,032	2,269	2,288	-

		S	ixth	Dist	rict.				George C. Fairbanks of Natick, Republican.	Michael F. Mc- Grath of Natick, Democratic.	All others.
Natick, — Precinct 1,	:		:		:	:		:	870 109	944 170	1
Totals,									979	1,114	1

# Representatives in the General Court — Continued.

Middlesex County - Continued.

Seventh District.	David C. Ahearn of Framingham, Democratic. Edward W. Blod- gett of Framing- ham, Republi- can.	Eighth District.	Daniel P. Day of Hopkinton, Re- publican. William F. Engley of Hopkinton, Democratic.
Framingham, — Precinct 1,	220 139 246 112 416 331 241 198 224 123 1,347 903	Ashland,	196 98 - 243 192 - 242 268 - 86 29 - 767 587 -

	Ninth District.											Charles F. Mc-Carthy of Marl-borough, Democratic.	Joseph Walker of Marlborough, Republican.	All others.
Marlbore	oug	н, —												
Ward 1,											.	$\frac{284}{365}$	160	-
												365	65	-
" 3.												293	148	-
" 4,											. 1	232	185	_
" 5.									-			204	161	_
" 6,	•	•			•	•						271	134	_
" 7,	•	•										$\frac{1}{267}$	138	
• •	•		•					•	-			201	100	
Totals,											.	1,916	991	-

		Te	nth	Dist	rict.			George W. W. Edson of Stow, Democratic.	Edward F. Wheeler of Stow, Republican.	All others.		
Boxborough, Hudson, Maynard,	,									18	37	-
Hudson,									. 1	628	449 367	-
Maynard,										628 387 54		-
Stow, .										54	121	-
Totals,									. [	1,087	974	-

# Representatives in the General Court — Continued.

 ${\bf Middlesex} \ {\bf County-Continued}.$ 

Eleventh District.	Edward Fisher of Westford, Dem- ocratic.	James H. Wilkins of Carlisle, Re- publican.	All others.	Eleventh District Con.	Edward Fisher of Westford, Dem- ocratic.	James II. Wilkins of Carlisle, Republican.
Acton, — Precinct I,	26 42 37 249 34 111 161	73 81 74 165 81 144 82	1111111	Chelmsford, — Precinct 3, 4, Littleton, Westford, — Precinct 1, 2, 2, 4, Totals,	30 43 103 114 64 25 37 1,076	14 - 18 - 71 - 60 - 29 - 24 - 16 - 932 -

Twelfth District.	David H. Damon of Ashby, Re publican.	Charles F. Worcester of Townsend, Democratic.	All others.	Twelfth District — Con.	David H. Damon of Ashby, Re- publican.	Charles F. Worcester of Townsend, Democratic.	All others.
Ashby,	105 38 160 139 81	62 15 162 49 153	-	Shirley, Townsend, Tyngsborough, Totals,	103 170 73 869	78 103 27 649	-

Thirteenth District.	Anthony J. Do- herty of Lincoln, Democratic.	Waldo L. Stone of Sudbury, Re- publican.	All others.	Thirteenth District Con.	Anthony J. Do- herty of Lincoln Democratic.	Waldo L. Stone of Sudbury, Re- publican.	All others.
Bedford, Concord, Precinct 1, 2, Lincoln, Sudbury,	225 135 112 42	127 284 172 68 149	-	Wayland, — Precinct 1,	$ \begin{array}{r} 44 \\ 129 \\ 62 \\ \hline 796 \end{array} $	103 146 233 1,282	

Representatives in the General Court — Continued.

Middlesex County - Continued.

Fourteenth District.	James H. Rogers of Lowell, Dem- ocratic,	George H. Stevens of Ducut, Republican.	All others.	Fifteenth District.	Dennis A. Murphy of Lowell, Denn- ocratic.	Thomas Parkinson of Lowell, Republican. All others.
Dracut,	217	226	-	Lowell, — Ward 2, Precinct 1,	261	74 -
Ward 1, Precinct 1,	177	144	-	" 2, " 2,	306	57   -
$\frac{1}{1}, \frac{1}{1}, \frac{2}{1}, \dots$	213	259	-	" 2, " 3,	354	45 -
" 1, " 3,	139	284	-	Totals,	921	176 -
Totals,	746	913	_	Totals,	921	110 -

Sixteenth District.	James Blakely of Lowell, Republican.	Eugene F. Toomey of Lowell, Dem- ocratic.	All others.	$ \begin{array}{c} \textbf{Sixteenth} \\ \textbf{District} - \textbf{Con}. \end{array} $	James Blakely of Lowell, Re- publican.	Eugene F. Toomey of Lowell, Dem- ocratic.	All others.
Lowell, Ward 4, Precinet 1,	65 49 58 52	253 327 378 241	-	Lowell, — Ward 5, Precinct 2,	35 52 311	316 380 1,895	

Seventeen	Seventeenth District.					Erson B. Barlow of Lowell, Re- publican.	Thomas A. Golden of Lowell, Dem- ocratic,	George E. March- and of Lowell, Republican.	Stephen F. Monaban of Lowell, Democratic	All others.
Lowell, — Ward 3, Precinct 1,										
Ward 3, Precinct 1,						299	91	302	136	-
" 3, " 2,						404	69	340	193	-
" 3, " 3,						409	67	372	98	-
" 6, " 1,						252	146	299	152	_
" 6, " 2,						186	238	121	310	-
" 6, " 3,						201	140	222	148	
" 7, " 1,	-	-				262	154	217	164	_
" 7, " 2,						174	232	148	222	-
" 7, " 3,						325	196	325	203	-
Totals,						2,512	1,333	2,346	1,536	_

### Representatives in the General Court — Continued.

### Middlesex County - Continued.

Eighteenth District.	Charles T. Kill- partrick of Lo- well, Republi- can.	All others.	Eighteenth District — Con.	Charles T. Kill- partrick of Lo- well, Republi- can.	All others.
Lowell, — Ward 8, Precinct !,	393 322	_	Lowell Con. Ward 8, Precinct 3,  Totals,	956	<u>-</u>

Nineteenth District.	Thomas S. Cuff of Lowell, Demo- eratic.	Frederick P. Mar- ble of Lowell, Republican.	All others.	$egin{aligned}  extbf{Nineteenth} \  extbf{District} & -  ext{Con.} \end{aligned}$	Thomas S. Cuff of Lowell, Demo- cratic.	Frederick P. Marble of Lowell, Republican.
Billerica, Precinct 1,	60 153	170 92	- 1	Lowell – Con. Ward 9, Precinct 3, Tewksbury,	357 99	177   - 121   -
Lowett, — Ward 9, Precinct 1, "9, "2,	308 238	176 282	-	Totals,	1,215	1,018 1

T	ven	tietl	ı Di	stric	t.			George F. Bean of Woburn, Republican.	Herbert N. Buck of Wilmington, Republican.	George L. Flint of Reading, Dem- ocratic.	Joseph H. Parker, Jr., of Woburn, Democratic.	All others.
Burlington,								46	58	19	44 28	_
North Readin	<u>cr</u> ,							103	118 620	43 389	270	-
Reading.								581 129	230	36	47	-
Wilmington, Woburn, -	•		•			•	- 1	129	250	30		-
Ward I.						,	.	112	113	268	328	-
** 2,								153	162	261	316	_
** 3,								126	130	215	204	-
" 4, .							. [	168	146	199	297	-
4 5, .								41	45	150	174	_
6,								181	186	92	140	-
4 7, 1							-	43	18	82	104	-
Totals,						,		1,683	1,856	1,751	2,042	_

## Representatives in the General Court — Continued.

 $\label{eq:middlesex_county} \textbf{Middlesex} \ \ \textbf{County} - \text{Continued}.$ 

		T	vent	y-firs	st Di	istric	t.				Charles A. Dean of Wakefield, Democratie.	George E. Walker of Wakefield, Re- publican.	All others.
Wakefield, — Precinct 1,			: : : :				:	:	:	1,024 88	737 215	-	
Totals,											1,112	952	-

Twenty-second District.	John H. Clausen of Melrose, Dem- ocratic.	Arthur S. Davis of Melrose, Re- publican.	George R. Fannum of Melrose, Re- publican gressive.*	All others.	Twenty-second District — Con.	John H. Clausen of Melrose, Dem- ocratie.	Arthur S. Davis of Melrose, Republican.	George R. Farnum of Melrose, Re- publican Pro- gressive.*	All others.
Metrose, Ward 1,	64 90 78 33	173 197 180 195	60 124 88 76		Melrose — Con. Ward 5,	63 88 122 538	162 168 134 1,209	76 158 91 	-

Twenty-third District.	Philip Appel of Malden, So- cialist.	Alvin F. Bliss of Malden, Republican.	Charles M. Blodget of Malden, Republican.	Eugene Glennon of Malden, Dem- ocratic.	Frank E. Granger of Malden, Dem- ocratie.	Truman R. Hawley of Malden, Republican.	Frank E. Simpson of Malden, Dem- ocratic.	Samuel Stein of Malden, Social- ist.	John D. Williams of Malden, So- cialist.	All others.
MALDEN, — Ward I, 2, Precinct I, 2, 2, 3, 4, Precinct I, 4, 2, 5, 1, 5, 2, 6, 1, 6, 2, 6, 1, 6, 2, 7, 1,	21 5 10 19 7 9 15 28 52 6 28	503 73 48 498 205 212 359 218 339 160 180	506 688 27 168 223 187 346 222 401 188 201	234 368 296 235 94 138 104 100 136 50	220 201 132 193 81 107 119 98 145 53 139	541 29 22 518 213 176 359 216 332 166 171	200 174 126 208 107 104 107 81 110 44 105	17 5 8 19 6 2 13 20 28 6 24	24 3 8 16 6 7 16 21 37 5 24	1
" 7, " 2, . Totals,	239	2,879	2,942	1,943	1,622	2,825	$\frac{53}{1,449}$	36 175	200	- <del>-</del> 1

<sup>\*</sup> Nomination Paper.

Representatives in the General Court — Continued.

Middlesex County — Continued.

Twenty-fourth District.	James F. Cava- nagh of Everett, Republican.	Fred P. Greenwood of Everett, Republican.	Michael McNamara of Everett, Dem- ocratic.	All others.	Twenty-fourth District Con.		James F. Cava- nagh of Everett, Republican.	Fred P. Green- wood of Everett, Republican.	Michael McNamara of Everett, Dem- ocratic.	All others.
EVERETT, — Ward 1,  " 2, Precinct 1,  " 2, " 2,  " 3, " 1,  " 3, " 2,	252	159 249 167 311 207	299 163 85 205 160		EVERETT — Con. Ward 4,	-	302 270 449 2,309	252 244 421 2,010	$ \begin{array}{r} 210 \\ 202 \\ 277 \\ \hline 1,601 \end{array} $	

Twenty-fifth District.	William M. Armstrong of Somerville, Republican.	Joseph T. Cotter of Somerville, Democratic,	William T. McCarthy of Somerville, Democratic.	Ray R. Rideout of Somerville, Republican.	Charles Leo Shea of Somerville, Democratic.	Charles L. Under- hill of Somer- ville, Republi- can.	All others.
SOMERVILLF, — Ward 1, Precinct 1,	277 127 116 21 375 374 376 334 514 194 193	128 41 93 168 131 204 139 112 191 100 217	122 38 98 175 125 186 141 85 167 96 206	266 115 104 16 324 321 366 319 498 188	132 47 88 160 120 171 189 111 158 89 212	251 116 93 14 325 324 326 300 473 195	- - - - - 1
Totals,	2,901	1,524	1,439	2,695	1,477	2,597	1

Twenty-sixth District.	Zebedee E. Cliff of Somerville, Re- publican.	Leon M. Conwell of Somerville, Republican.	Charles W. El-dridge of Somerville, Republican.	Joseph A. Haley of Somerville, Democratic.	Bernard J. Sheridan of Somerville, Demo	John L. White of Somerville, Democratic.	All others.
SOMERVILLE, Ward 2, Precinct 1, 2, 2, 3, 4, 2, 4, 3, 5, 6, 1, 1, 6, 2, 3, 7, 1, 1, 7, 2, 3, 7, 3, 3, 7, 4, 4, 7, 4, 4,	28 128 62 306 336 360 341 380 260 291	29 121 55 324 348 351 317 358 227 278	36 132 63 328 357 414 347 372 221 266	229 305 186 226 165 117 105 119 112 113	198 294 174 239 173 133 113 130 111 129	184 277 157 232 172 125 115 121 105 124	1
Totals,	2,492	2,408	2,536	1,677	1,697	1,612	1

Representatives in the General Court — Continued.

Middlesex County — Continued.

Twenty-seventh District.	Henry Bishop of Winchester, Democratic.	William P. Callahan of Winchester, Citizens Nomination.	Wilton B. Fay of Medford, Republican.	All others.	Twenty-eighth District.	Richard J. Dwyer of Medtord, Democratic.	Benjamin F. Haines of Med- ford, Republi- can.	All others.
MEDFORD, — Ward 3, — 6, Precinct 1, — 6, 2, Winchester, Totals,	129 142 20 234 525	13 19 2 249 283	253 299 81 689	-	Medford, — Ward 1, 2, 2, 4, Precinct 1, 2, 5, 2, 7, Totals,	. 139 213 206 139 . 166 49	272 306 127 150 341 116	-

	Т	wen	ty-ni	inth	Dist	rict.			John G. Brackett of Arlington, Republican,	Roger W. Homer of Atlington Democratic.	All others.
Arlington, Lexington,									832 489	703 282	-
Totals.									1,321	985	

	Thi	irtiet	h Di	istric	:t.			James H. L. Coon, of Watertown, Republican.	Joseph II. Me.Vally of Watertown, Democratic.	All others.
Belmont, — Precinct 1, 2, Watertown,					*			138 248 892	118 168 974	=
Totals, .								1,278	1,260	-

Number of Votes received by Each Candidate for a State Office at

THE AN	NUAL	State	ELECT	CION	v, Nov. 8,	1910 –	– Cont	inued.		
Re	present				neral Cour nty — Conclud		ntinue	d.		
7	Phirty-fi	rst Dist	trict.			Charles Fred Buck of Stoneham, Republican In-	dependence	Joseph W. Holden o f Stoneham, Republican.	All others.	
Stoneham,						632		671		-
Totals,				•		632	:	671		-
			Nant	ucke	t County.					
		First D	istrict.				jan	of Nantucket, Republican In- dependent.*	All others	All Contras
Nantucket, Totals,								260		4
	_====		Nor	folk	County.		1			
First District.	James II. Chissel of D e d h a m, Deniocratic.	Horatio Hathaway, Jr., of Dedham, Republican.	George C. Stearns of Dedham, Re- publican Inde- pendent.*	All others.	Secon Distric	d et.	Robert E. Green of Brookline, Democratic.	Joseph Walker of Brookline, Re- publican.	Norman H. White of Brookline, Re- publican.	Alf others.
Dedham, Needham,	551 196	620 363	273 83	-	Brookline,		1,557	2,541	2,260	1
Totals,	747	983	356	-	Totals,		1,557	2,541	2,260	1
		Astley le Park, ican.	Murray Park.					Shea of Demo-	oger Wolcott of Milton, Repub- lican.	
Third Distric	t.	Harry E. A of Hyde J Republican	David W. Murray of Hyde Park.	All others.	Fourth	n Districe	t.	James II. Milton, cratic.	Roger Wolcott of Milton, Repub- lican.	All others.
**   *		1.000						100	050	

$ \begin{array}{c ccccccccccccccccccccccccccccccccccc$	Third District.	Harry E. Astlof Myde Par Republican.	David W. Murr of Hyde Park.	All others.	Fourth District.	James II. Shea Milton, Dem cratic.	Roger Wolcott Milton, Repu lican. All others.
	-			-	Milton,	510	733 -

<sup>\*</sup> Nomination Paper.

Representatives in the General Court — Continued.

Norfolk County - Continued.

Fifth District.	Fred H. Lord of Quincy. Social- ist. Michael T. Sulli- van of Quincy. Democratic.	William R. Thomas of Quincy, Re- publican.	Fifth District — Con.	Fred H. Lord of Quincy, Social- ist.	Michael T. Sullivan of Quincy, Democratic.	William R. Thomas of Quincy, Re- publican.	All others.
Quincy, — Ward 1, Precinct 1,	8 151 19 216	291 - 338 -	Quincy — Con. Ward 2, Precinct 1,	11 17	252 135	215 212	-
$\frac{1}{2}$ , $\frac{2}{2}$ , $\frac{1}{2}$ , $\frac{1}{2}$ , $\frac{1}{2}$	S 157 13 245	93 -	Totals,	76	1,156	1,315	-

Sixth District.	Jeremiah W. Don- ovan of Quincy, Socialist.	Louis F. R. Lange- lier of Quincy, Republican.	John J. McDevitt of Quincy, Dem- ocratic.	All others.	Seventh District.	Fred W. Cochran o f Weymouth, Socialist.	John W. Cronin o f Weymouth, Republican.	John F. Dwyer o f Weymouth, Democratic.	All others.
Quincy,— Ward 4, Precinct 1,	2 11 8 4 10 13	55 98 383 278 205 177	352 270 107 96 177 102	-	Weymouth, — Precinct I,	19 12 2 12 12 9	153 169 134 152 195 222 1,025	136 177 421 129 158 298	-

	F	Eight	h D	istric	t.			Albert Douglass Atkinson of Braintree, So- cialist.	James M. Lynch of Avon, Dem- ocratic.	Henry M. Storm of Braintree, Re- publican.	All others.
Avon,								19	198	103	-
Braintree, Precinct 1,								112	150	230	_
2,	•	•			•		: I	37	126	208	
" 3.	•	•						25	113	185	_
Tolbrook,								25 55	149	211	-
Totals,							.	248	736	937	-

# Representatives in the General Court — Continued.

### Norfolk County - Concluded.

Ninth Di	stric	t.	John R. Ludding- ton of Randolph, Socialist.	Jeremiah O'Leary of Sharon, Dem- ocratie.	Daniel B. White of Randolph, Republican.	All others.	Tenth District.	Willie W. Baker of Westwood, Republican.	Cornelius E. Hale of Walpole, Democratic.	All others.
Randolph, Sharon, Stoughton,			20 3 35	372 200 541	285 200 500	-	Norwood,	. 565 . 293 . 83	554 164 79	1
Totals,			58	1,113	985	-	Westwood,	. 102	50 847	1

Eleven	th	Dist	rict.	J. Herbert Baker of Medfield, Re- publican.	Edward M. Bent of Medfield Democratic.	All others.	Twelfth	Disti	rict.	Fred P. Chapman of Franklin, Re- publican.	Edward W. Welch of Foxborough, Democratic.	All others.
Dover,				58	48	-	Bellingham,			94	64	-
Medfield,				156	125	_	Foxborough,			316	215	-
Medway,				185	198	~	Franklin,			433	264	-
Millis, .				78	92	_	Plainville, .			203	46	i -
Norfolk,				73	62	-	Wrentham, .			175	38	-
Wellesley,				396	238	-	Totals, .			1.221	627	-
Totals,				946	763	-	rotars, .			1,221	021	_

#### Plymouth County.

First District.							Frederick D. Bart- lett of Phym- outh, Demo- ocratic.	Frank II. Lanman o f Plymouth, Republican.	All others.	
Plymouth,								853	703	-
Totals,								853	703	_

# Representatives in the General Court — Continued.

### Plymouth County - Continued.

Secor	ıd	Distr	ict.	Lloyd Franklin Hammond o f Norwell, Repub- lican.	doseph F. Merritt of Norwell, Democratic.	All others.	Third District.	William H. Hen- nessy of Hing- ham, Demo- ocratic.	Clarence V. Nick- erson of Hull, Republican.	All others.
Duxbury,				110	98	-	Cohasset (Norfolk County),	133	305	_
Marshfield,				110	85	-	Hingham,	395	386	-
Norwell.				143	174	-	Hull,	25	208	-
Pembroke,				72	65	-				
Scituate,				148	193	-	Totals,	553	899	-
Totals,				613	615	-				

Fourth District.	George E. Bowker of Hanson, Re- publican.	Edwin E. Church- ill of Hanson, So- cialist Citizens.	Albert Hobart of Rockland, Re- publican Inde- pendent.*	George F. Mans- field of Rockland, Democratic.	George W. Severance of Hanson, Prohibition.	All others.	Fifth District.	Prank W. Gifford of Whitman, So- cialist.	Clarence W. Harding of Whitman,	Maurice Kane of Whitman, Republican.	All others.
Hanover, Hanson, Rockland,—	185 168	6 16	14	57 40	7 6	-	Abington, — Precinct 1,	31 35	249 263	177 209	_
Precinct 1,	$\frac{220}{310}$	25 22	38 18	364 314	6	-	Whitman,	85	639	556	-
Totals, .	883	69	70	775	28	-	Totals,	151	1,151	942	-

Sixth District.	Edward C. Bodfish of Wareham, Democratic. Horace F. Field of Mattapoisett, Republican.	All others.	Seventh District.	Alexander Holmes of Kingston, Re- publican.	Charles M. Hutchison of Middle-borough, Republican Independ-ent.*	William T. Way of Plympton, Dem- ocratic.	All others.
Carver,	$\begin{array}{ccc} 65 & & 36 \\ 34 & & 36 \end{array}$	-	Halifax,	29 189	15 58	10 66	-
Marion,	73   115	-	Middleborough, —	20	_	40	
Mattapoisett,	$\begin{array}{c ccccccccccccccccccccccccccccccccccc$	-	Precinct 1,	29 323	101	$\frac{13}{352}$	-
Wareham,	481 81	-	Plympton,	34	194 7	50	_
Totals,	735 529	-	: Totals,	604	281	491	_

<sup>\*</sup> Nomination Paper.

Representatives in the General Court — Continued.

Plymouth County — Concluded.

Eighth Distric	et.		Edward A. Mac-Master of Bridge water, Demo-cratic.	Edward T. Morse of East Bridge- water, Repub- lican.	All others.	Ninth District.		Olander Benson of Brockton, So- cialist.	Thomas B. Hickey of Brockton, Democratic.	Albin F. Nord- beck of Brock- ton, Republican.	All others.
Bridgewater, East Bridgewater,			390 197	343 314	-	Brockton, — Ward 3, Precinct A,		246	264	328	
West Bridgewater,	:	:	106	143	-	" 3, " В,		101	109	377	
Totals,			693	800		" 4, " A, A, B,	:	54 101	405 177	$\frac{66}{286}$	
			i			Totals,		502	955	1,057	

Tenth District.	Frank Connell of Brockton, So- cialist.	Portus B. Hancock of Brockton, Democratic.	Timothy J. Meade of Brockton, Democratic.	C. Gust Nelson of Brockton, Re- publican.	Franklin E. Osborne of Brockton, Socialist.	Oscar F. Sager of Brockton, Re- publican.	All others.
BROCKTON, — Ward 1, Precinct A,	 31 31	312 379	281 275	146 335	30 30	171 437	-
" 2, " A, B, :	 17 23 45	296 474 304	250 409 310	159 196 46	$\begin{bmatrix} & 11 \\ 20 \\ 31 \end{bmatrix}$	176 254 76	-
" 2, " B, " A, " A, " B, " B, " B, " B, " B	 58 58	371	371	110	45	160	
Totals,	 205	2,136	1,896	992	167	1,274	-

Eleve	nth I	Distr	ict.		John P. Buckley of Brockton, Democratic.	Thomas II. Flood of Brockton, Socialist.	William G. Smith of Brockton, Republican.	All others.
Brockton, — 'ard 6, Precinct A, '' 6, '' B, '' 7, '' A, '' 7, '' B,					295 290 229 268	33 64 26 66	101 283 313 263	=
Totals,					1,082	189	960	-

Representatives in the General Court — Continued.

### Suffolk County.

First Distri	ct.	Edward C. R. Bag- ley of Boston, Republican.	Benjamin Fred Bates of Boston, Republican.	Joseph A. Hoey of Boston, Dem- ocratic,	Theodore I. So- renson of Boston Democratic.	All others.
Boston, — ard 1, Precinct 1,						
ard I, Precinct I,		. 171	148	79	104	-
1, 4, ,		. 187	155	64	85	_
1, 2, .		. 282	263	139	150	_
1, 4, .		. 247	212	147	182	_
Ι, θ, .		. 194	164	218	205	-
1, " 6, .		. 94	108	234	252	-
1, 1, .		. 195	150	294	308	-
" I, " 8, .		. 316	177	295	360	-
1, "9, .		. 175	230	155	185	_
Totals,		. 1,861	1,607	1,625	1,831	

Second District.	Thomas J. Boyd of Boston, Re- publican.	Michael J. Brophy of Boston, Dem- ocratic.	Andrew P. Hickey of Boston, So- cialist.	Dennis A. O'Neil of Boston, Dem- ocratic.	All others.
Boston, — Ward 2, Precinct 1,					
Ward 2, Precinct 1,	35	216	59	167	-
±, 2,	21	169	7	146	-
2, 0,	35	240	10	219	-
" 2, " 4,	27	199	13	180	-
" 2, " 5,	32	199	26	187	-
" 2, " 6,	69	232	31	209	-
., 2, ., 7,	38	387	15	329	
" 2, " 8,	40	245	28	236	-
Totals,	297	1,887	189	1,673	_

Third	Dist	rict.			James J. Brennan of Boston, Dem- ocratic.	Daniel T. Calla- han of Boston, Republican.	John W. MacLean of Boston, Re- publican.	William J. Murray of Boston, Dem- ocratic.	All others.
Boston, —									
Ward 3, Precinct 1,				. !	200	149	75	193	-
" 3, " 2,					287	131	23	253	-
" 3, " 3,					275	129	32	248	-
" 3, " 4,					281	93	11	316	_
" 3, " 5,					324	138	24	313	_
" 3, " 6,				.	237	81	7	236	-
Totals,					1,604	721	172	1,559	-

Representatives in the General Court — Continued.

Fourth District.	James H. Brennan of Boston, Dem- ocratic.	Patrick B. Carr of Boston, Demo- eratic.	Herbert B. Devter of Boston, Re- publican.	Arthur W. Forbush of Boston, Republican.	James I. Green of Boston, Demo- cratic.	Herbert L. Wolff of Boston, Re- publican.	All others.
Boston, -							
Vard 4, Precinct 1,	294	299	18	15	280	17	-
4,	189	191	63	58	178	61	-
4, 0,	268	268	58	59	261	56	-
4, 4,	216	226	27	31	223	29	-
" 4, " 5,	211	220	18	15	213	12	-
4, 0,	141	147	39	46	134	43	-
0, 1, , , ,	190	176	79	86	173	93	-
5. 2	365	372	52	45	353	43	-
· · · · · · · · · · · · · · · · · · ·	219	220	10	9	210	12	-
" 5, " 4,	131	128	45	40	126	43	-
0, 0,	271	257	27	26	243	30	-
" 5, " 6,	220	205	27	28	204	25	-
Totals,	2,715	2,709	463	458	2,598	464	

Fifth District.	James J. Beigin of Chelsea, Demo- cratic Independ- ent.*	Ignatius J. Carleton of Chelsea, Republican.	Louis R. Kiernan of Chelsea, Dem- ocratic.	All others.	Fifth District — Con.		James J. Bengm of Chelsea, Demo- cratic Independ- ent.*	Ignatius J. Carleton of Chelsea, Republican.	Louis R. Kiernan of Chelsea, Dem- ocratie.	All others.
Chelsea, — Ward 1, Precinct I,	19	133	138	_	Chelsea — Con. Ward 2, Precinct 2,		9	69	114	
1, 1 ecinet 1, .	25	87	129		ward 2, 1 recinct 2,		-	0.5	114	
" 2, " 1,	14	154	303	_	Totals, .	.	60	443	684	-

<sup>\*</sup> Nomination Paper.

# Representatives in the General Court — Continued.

\$	Seventh	n Dist	trict.			William II. Coblentz of Boston, Republican.	William A. H. Crowley of Bos- ton, Democratic	John L. Donovan of Boston, Denr- ocratie Inde- pendent.*	All others.
Boston, Vard 7, Precinct 1 " 7, " 2 " 7, " 3 " 7, " 4 " 7, " 5	,	:				22 32 33 33 1	$\begin{array}{c} 43\\110\\191\\72\\197\end{array}$	36 47 114 126 93	- 1 -
7, 6					.	5	730	105 521	

Eighth District.	Hugh L. Black-well of Boston, Republican Progressive.*	Adolphus M. Burroughs of Boston, Democratic.	Martin M. Lomas- ney of Boston, Democratic	John W. Vaughan of Boston, Citi- zens' Independ- ent. Republican.	Zaroch Waronoff of Boston, Repub- lican Progres- sive.*	Jacob Wasserman of Boston, Citi- zens' Independ- ent. Republican.	All others.
Boston, — Ward S, Precinct 1,	19	322 323	360 371	29 57	15 13	63 66	_
" 8, " 3,	58 19 10	226 337 169	$\frac{268}{346}$ $\frac{212}{212}$	149 92 75	23 8 13	119 149 136	-
" 8, " 6,	7	328	368	110	18	134	
Totals,	113	1,705	1,925	512	90	667	-

Ninth District.	Nicholas Carafo- tias of Boston, Republican.	Daniel L. Con- nolly of Boston, Democratic.	John S. Driscoll of Boston, Dem- ocratic Inde- pendent.*	Joseph Leonard of Boston, Demo- eratic.	Thomas C. Murch of Boston, Re- publican.	All others.
Boston, —						
Ward 9, Precinct 1,	32	160	117	187	33	-
" 9, " 2,	24	159	224	220	34	-
" 9, " 3,	9	146	44	122	10	-
9, 4,	32	215	115	294	33	
" 9, " 5,	75	175	98	192	93	-
" 9, " 6,	120	172	62	186	121	-
" 9, " 7,	22	226	67	219	25	-
Totals,	314	1,253	727	1,420	349	-

<sup>\*</sup> Nomination Paper.

101 158

 $\frac{218}{124}$ 

 $\frac{261}{276}$ 

1,301

166 137

1,082

220

141  $\begin{array}{c} 310 \\ 302 \end{array}$ 

1,435

168 134

49

1,089

Totals,

Number of Votes received by Each Candidate for a State Office at THE ANNUAL STATE ELECTION, Nov. 8, 1910 — Continued.

Representatives in the General Court — Continued.

					Suff	olk (	County — C	ontinued.			
	Ten	ath Dis	strict.				Channing H. Cox of Boston, Re- publican.	John J. Foley of Boston, Denio- cratic.	David T. Montague of Boston, Republican.	Martin F. Quigley of Boston, Den- ocratic.	All others.
Boston, Ward 10, P. " 10, " 10, " 10, " 10, " 10, " 10, " 10, " 10, " 10, " Totals,	64 64 64 64 64 64 64	1,					43 97 115 112 94 148 377 302 362 1,650	126 104 97 73 39 88 164 183 126	43 107 109 103 74 134 368 302 343	107 88 83 66 36 74 147 166 120	
							£ å	e-	-i i	Jo-o	
		onth D	istrict	; <b>.</b>			Cornelius A. Ahern of Boston, Dem- ocratic.	Courtenay Crocker of Boston, Re- publican.	Grafton D. Cushing of Boston, Republican.	James Tobin of Boston, Demo- cratic.	All others.
Boston, - Ward 11, Pr " 11, " 11, " 11, " 11, " 11, " 11, " 11, " 11, " 11, " 11,	44 44	1, 2, 3, 4, 5, 6, 7, 8, 9,					154 116 154 100 35 33 44 38 123	168 77 154 272 232 150 236 257 425	172 91 153 283 251 150 237 274 431	138 110 147 87 38 31 45 43 119	- - - - -
Totals,							797	1,971	2,042	758	-
	Twel	fth Di	strict.				Seth F. Arnold of Boston, Repub- lican.	George T. Daly of Boston, Dem- ocratic.	Freeman O. Emerson of Boston, Republican.	James J. Murphy of Boston, Dem- ocratic.	All others.
Boston, Ward 12, Pr	ecinct	1,					243	199	263	160	_

Representatives in the General Court — Continued.

			_			 		1			10	.1 -7	
		irteen	th	Dist	rict.			James J. Moyni- han of Roscon.	zens'.*	William L.V	Newton of Boston, Democratic	William J. Sullivan of Boston, Democratic.	All others.
Boston, - Vard 13, Pr " 13, " 13, " 13, " 13, " 13, " 13, " 13,	ecinct	1, 2, 3, 4, 5, 6, 7, 8,				 		1 1 1	16 28 99 80 33 23 87 26		175 115 102 135 207 158 119	137 134 117 160 160 158 210 167	- - - - -
Totals,								1,0	92		1,186	1,243	-
	Fourt		n D	istri	ct.		Jacob C Bildher	of Boston, Republican.	Thomas J. Casey of Boston, Dem-	oeratie.	Charles D. Cheney of Boston, Re- publican.	William P. Hickey of Boston, Dem- ocratic.	All others.
Boston, Ward 14, Pr " 14, " 1	recinct	21, 2, 3, 4, 5, 6, 7, 8,						54 29 35 96 124 120 95 135		319 324 267 255 274 227 311 305	49 23 36 88 114 100 96 126	332 318 253 255 263 215 288 288	-
Totals,								688	2,	282	632	2,208	
													-
	Fifte	enth	Dis	stric	t.		P. Commission of J. Co.	poys of Boston, Democratic.	Dexter R. Neal	publican.	Augustus G. Nowlin of Boston, Republican.	Michael J. Reidy of Boston, Dem- ocratic.	All others.
Boston, Ward 15, Pr. " 15, " 15, " 15, " 15, " 15, " 15, " 15, " 15, " 15,	recinct	1, 2, 3, 4, 5, 6, 7, 8,				 		173 352 307 228 319 248 335 277		21 12 32 29 48 68 88 49	17 7 28 27 44 71 81	327 224 334 242	1
-											-		1

<sup>\*</sup> Nomination Paper.

### Representatives in the General Court — Continued.

	Six	teent	h Di	stric	t.		Charles J. Beatey of Boston, Re- publican.	Edward B. Callender of Boston, Republican.	John F. McCar- thy of Boston, Democratic.	John D. McGivern of Boston, Dem- ocratic.	All others.
Boston,											
Yard 16, P	recine	et 1,					72	53	195	182	-
"" 16,		2,					101	79	355	351	-
16,	* *	3,					143	127	506	485	-
16,	* *	4,					237	207	282	236	-
" 16,		5,					194	166	284	235	-
'' 16,	* *	6,					323	301	170	137	_
'' 16,	**	7,					189	122	359	329	-
Totals,							1,259	1,055	2,151	1,955	

Seventeenth District.	Francis J. Bren- nan of Boston, Democratic.	John D. Connors of Boston, Dem- ocratic.	Thomas Grieve of Boston, Repub- lican.	Thomas M. Joyce of Boston, Dem- ocratic Citizen.*	All others.
Boston,					
Vard 17, Precinct 1,	194	176	29	60	-
17, " 2,	211	199	23	100	-
" 17, " 3,	171	132	126	125	-
" 17, " 4,	282	233	176	206	-
" 17, " 5,	208	171	40	143	-
17, " 6,	155	145	31	97	-
" 17, " 7,	288	289	29	116	-
" 17, " 8,	375	414	62	154	-
" 17, " 9,	276	250	77	146	-
Totals,	2,160	2,009	593	1,147	_

Eighteenth District.	Charles Alexander of Boston, Re- publican.	Daniel F. Cronin of Boston, Dem- ocratic.	Charles A. Heintz of Boston, Re- publican.	Michael F.O'Brien of Boston, Dem- ocratic.	All others.
Boston, Ward IS, Precinct 1, " 18, " 2, " 18, " 3, " 18, " 4, " 18, " 5, " 18, " 6,	110 143 219 188 53 141	205 164 106 172 317 345	93 114 167 147 56 149	213 136 95 170 312 346	
Totals,	854	1,309	726	1,272	_

<sup>\*</sup> Nomination Paper.

Representatives in the General Court — Continued.

Nineteenth District.	Timothy J. Ahern of Boston, Dem- ocratic.	William Lohr of Boston, Repub- lican.	Henry E. Lunt of Boston, Re- publican.	James Metherney of Boston, Dem- ocratic.	All others.
Boston, —					
Ward 19, Precinct 1,	352	103	100	319	-
" 19, " 2,	194	39	34	183	
" 19, " 3,	355	33	29	340	-
" 19, " 4,	343	30	39	300	-
" 19, " 5,	194	59	62	196	_
" 19, " 6,	282	89	99	267	-
" 19, " 7,	452	48	48	420	-
" 19, " 8,	424	79	68	431	-
" 19, " 9,	265	106	82	258	-
Totals,	2,861	586	561	2,714	

# Representatives in the General Court — Continued.

Twenty-first District.						
Boston   State   Sta	Twenty-first District.	John Carr of Boston, Republican.	James T. Kenney of Boston, Dem- ocratic.	Morris L. Morrisson of Boston, Democratic.	John E. Rousmaniere of Boston, Republican.	All others.
Twenty-second District.   District.   Twenty-second District.   Twenty-third District.   Twenty-third District.   Twenty-third District.   Twenty-third District.   Twenty-third District.   Twenty-third District.   Twenty-third District.   Twenty-third District.   Twenty-third District.   Twenty-third District.   The Totals,   The Tota	Boston,—  Ward 21, Precinct 1,  " 21, " 2,  " 21, " 3,  " 21, " 4,  " 21, " 5,  " 21, " 7,  " 21, " 7,  " 21, " 8,  " 21, " 9,  " 21, " 10	118 132 206 196 219 173 248 206 169 161	220 211 180 182 143 218 149 148 129 151	201 175 145 174 152 207 160 176 140 207	106 111 187 187 194 146 228 185 151	
Boston,	Totals,	2,107	2,111	2,048	1,930	-
Boston,						
Twenty-third District.   202		Charles Graumann of Boston, Re- publican.	James F. Griffin of Boston, Dem- oeratic.	James H. Knight of Boston, Re- publican.	James P. Maguire of Boston, Dem- ocratic.	All others.
Twenty-third District.   Twenty-third Distri	99 5	115 45 298 202 328 242	357 279 273 268 139 174	161 57 276 216 328 264	353 265 252 280 143 172	
$ \begin{array}{c ccccccccccccccccccccccccccccccccccc$	Totals,	1,712	2,144	1,822	2,106	-
$ \begin{array}{c ccccccccccccccccccccccccccccccccccc$						
$ \begin{array}{cccccccccccccccccccccccccccccccccccc$	Twenty-third District.	John J. Conway of Boston, Dem- ocratic.	William M. Me-Morrow of Boston, Democratic.	Courtland G. Morse of Boston, Republican.	George W. Smith of Boston, Re- publican.	All others.
0.511 0.511 1.020 1.000	23, 3,	312 178 337 360 363 285 325	421 316 489 402 269 168 111	11 67 154 240 305 314 373	96 44 155 312 402 390 241	
	m l	2,511	2,511	1,836	1,882	-

Representatives in the General Court — Continued.

Twenty-fourth District.	Charles 1. Carr of Boston, Re- publican.	Arthur G. Cummings of Boston, Democratic.	Thomas P. Curtin of Boston, Dem- ocratic.	Joseph E. Fitzger- ald of Boston, Democratic.	James A. Hart of Boston, Repub- lican.	Leonard C. Roberts of Boston, Republican.	All others.
Boston.—  Ward 24, Precinct I,  24, 22,  24, 3,  24, 4,  24, 5,  24, 6,  24, 6,  24, 7,  24, 8,  24, 9,  24, 10,  24, 11,  24, 11,	177 112 214 251 259 190 287 319 230 283 283 228 238	257 237 159 172 177 183 192 255 296 191 197 237	210 228 245 173 176 176 185 250 302 193 224 236	213 226 151 172 157 183 164 224 270 176 177 209	92 107 238 261 286 203 292 322 246 274 250 208	82 102 204 237 259 197 276 308 230 282 213 193	1 3
Totals,	2,788	2,553	2,598	2,322	2,779	2,583	4

Twenty-fifth District.	Joseph B. Brown of Boston, Re- publican.	Thomas F. J. Callahan of Boston, Democratic.	Allen Ctark of Boston, Demo- eratic.	Martin Hays of Boston, Repub- lican.	All others.
Boston, —  Ward 25, Precinct 1,	217 292 330 48 135 346 218	327 133 131 256 320 321 275	284 190 191 243 329 335 2 4	228 269 322 101 158 335 20	
Totals,	1,606	1,763	1,856	1,620	-

Twenty-sixth District.	Melvin B. Breath of Chelsea, Democratic.	James E. Supple of Chelsea, Re- publican.	All others.	$ \begin{array}{c} \textbf{Twenty-sixth} \\ \textbf{District} - \textbf{Con}. \end{array} $	Melvin B. Breath of Chelsea, Democratic.	James E. Supple of Chelsea, Re- publican.
CHELSEA, — Ward 3, Precinct 1,	153 358 77	$   \begin{array}{c}     111 \\     205 \\     46   \end{array} $	-	CHELSEA — Con. Ward 4, Precinct 2, Totals,	265 853	263 - 625 -

# Representatives in the General Court — Continued.

Suffolk County - Concluded.

Twenty-seventh District.	Hugh M. McKay of Revere, Re- publican.	Alfred Tewksbury of Winthrop, Re- publican.	All others.	Twenty-seventh District — Con.	Hugh M. McKay of Revere, Re- publican.	Alfred Tewksbury of Winthrop, Re- publican.	All others.
CHELSEA, —	368	399		Revere — Con.	336	0.45	
Ward 5, Precinct 1,	308	287	-	Precinct 3,	357	245 262	-
	505	201	-	Winthrop,	1.090	1.535	-
Revere, — Precinct 1,	442	307	_	wintinop,	1,090	1,000	_
			_	Totale	3.495	3 603	_
	597	568	-	Totals,	3,498	3,603	

#### Worcester County.

First District.	John A. Carter of Petersham, Re- publican Inde- pendent.*	Frank E. Gibbs of Petersham, Democratic.	Merrick E. Hildreth of Petersham, Republican.	Harrie M. Pike of Athol, Independent Labor.	All others.	First District — Con.	John A. Carter of Petersham, Re- publican Inde- pendent.*	Frank E. Gibbs of Petersham, Democratic.	Merrick E. Hildreth of Petersbam, Republican.	Harrie M. Pike of Athol, Inde- pendent Labor.	All others.
Athol, — Precinct 1, 2, Dana, Petersham, . Phillipston,	 26 38 17 15 2	109 159 33 59 5	230 339 61 62 46	140 296 9 1 2		Royalston, — Precinct 1,	5 6 109	385	50 15 803	4 6 458	

Second District.	Wendell P. Clark of Winchendon, Republican.	Charles M. Day of Winchendon, Democratic.	George N. Dyer of Gardner, Dem- ocratic.	Charles N. Edgeil of Gardner, Re- publican.	All others.	Second District — Con.	Wendell P. Clark of Winchendon, Republican.	Charles M. Day, of Winehendon, Democratic.	George N. Dyer of Gardner, Dem- ocratic.	Charles N. Edgell of Gardner, Re- publican.	All others.
Ashburnham, .	147	94	68	142	-	Templeton — Con.					
Gardner, =-						Precinct 2,	46	40	36	55	-
Precinct 1,	319	118	271	315	-	3,	10	43	45	16	-
4 2,	293	300	443	373	_	4	117	79	73	142	-
Templeton, —	179	102	193	152	-	Winchendon,	387	438	302	329	_
Precinct 1,	50	25	26	60	_	Totals,	1,548	1,239	1,457	1,584	-

<sup>\*</sup> Nomination Paper.

## Representatives in the General Court — Continued.

Third District.				William H.Wheeler of Hubbardston, Republican.	All others.	William H. Wheeler of Hubbardston. Republican.	All others.	
Barre, Holden,					217 204	-	Rutland,	-
Hubbardston	,			:	133	-	Westminster,	2
Oakham, Princeton,		:			54 85	1	Totals,	3

Fourth District	÷.	Eli M. Converse of West Brookfield, Republican.	James N. F. Quinlan of Warren, Democratic.	All others.	Fourth District -	– Cor	ı.	Eli M. Converse of West Brookfield, Republican.	James N. F. Quin- lan of Warren, Democratic.	All others.
Brookfield, — Precinct 1,		147 54 51 83 9 47	77 53 23 72 31 17	-	North Brookfield, Warren, — Precinct A,			246 166 59 126 988	189 151 87 84 784	-

	Fi	fth :	Distr	ict.				Cary C. Bradford of Southbridge, Republican.	Wilfrid J. Lamoureux of South- bridge, Demo- cratic.	All others.
Charlton, . Southbridge, Sturbridge, .								169	63	_
Southbridge.								575	1,026	_
Sturbridge, .								157	64	-
Totals, .							.	901	1,153	-

## Representatives in the General Court — Continued.

		S	ixth	Dist	rict.				Alfred Arseneault of Spencer, Democratic.	Edward Warren of Leicester, Re- publican.	All others.
Auburn,									144	149	-
Leicester, Precinct 1,	_								52	168	_
2.								.	135	42	-
" <sup>2</sup> , 3,								.	42	42 78	-
Paxton,									17	34	-
Spencer,			÷	·					729	422	-
Totals,									1,119	893	_

		Sev	ventl	n Dis	strict					Byron Clark of Oxford, Repub- lican.	Lawrence J. Dugan of Webster, Democratic	All others.
Oudley, Oxford, . Vebster,									.	154	259 202	-
oxiord, .										235		_
Vebster,						•		•		443	953	_
Totals,										. 832	1,414	_

	Eig	ghth	Dis	trict.			Herbert A. Cook of Shrewsbury, Republican.	George J. Dudley of Sutton, Re- publican.	Edward N.Jenekes of Douglas, Dem- ocratic.	John F. Meaney of Blackstone, Democratic.	All others.
Blackstone	. —										
Precinct 1,						.	73	74	317	388	-
2,							49	47	228	234	_
Douglas,							143	141	233	163	-
Grafton,						.	283	275	182	228	-
Millbury,							228	287	302	364	-
Shrewsbury, Sutton,							203	176	45	61	-
Precinct 1,							54	83	78	90	1
" 2,					ì		20	40	91	59	-
Uxbridge,							237	237	267	316	1
Totals,						.	1,290	1,360	1,743	1,903	2

# Representatives in the General Court — Continued.

	N	inth	Dist	rict.		William R. Burke of Milford, Dem- ocratic.	James R. Ferry of Northbridge, Republican.	Edwin F. Lilley of Milford, Re- publican.	William H. Miskell of Upton, Den- ocratic.	All others.
Hopedale,						120	329	385 77	61	_
Mendon, Milford,						$\frac{56}{1,333}$	79 518	77 857	37 843	-
Northbridge,	•			•		310	693	345	226	_
Upton, .						113	184	179	174	_
Totals,						1,932	1,803	1,843	1,341	+

Tenth District.	William H. Dietz- man of Clinton, Democratic.	George Knorr of Clinton, Social- ist.	Robert Lawrance of Clinton, So- cialist.	Thomas II. Reilly of Westborough, Democratic.	Amos T. Saunders of Clinton, Re- publican.	Augustus E.Wright of Southborough, Republican.	All others.
Berlin,	22	2	1	14	137	133	-
Bolton,	22	1	1	11	110	101	-
Boylston,	15		-	13	93	92	-
Clinton,	1,238	122	122	1,068	904	791	-
Northborough,	92	3	4	102	194	183	-
Southborough,	104	2	1	94	163	205	-
West Boylston,	42	-	2	28	117	110	-
Westborough,	260	8	11	429	432	370	-
Totals,	1,795	138	142	1.759	2,150	1,985	

Eleven	th I	Distr	ict.	Thomas U. Benson of Fitchburg, Socialist.	Henry H. Fuller of Lancaster, Re- publican.	Charles II. Howe of Leominster, Republican.	Frank H. Pope of Leominster, Democratic.	James H. Sheehan of Fitchburg, Democratic.	George H. Snow of Leoninster, Republican Citi- zens'.*	Harry A. Webber of Leominster, Socialist.	All others.
<b>F</b> ITCHBURG	,										
Ward 6, . Harvard,				68	302 94	278 89	409 40	377 28	16	38	_
Lancaster,				1	202	165	76	33	4	2	_
Leominster,				67	1,084		1,322	605	110	60	_
						1,241					_
Lunenburg,				6	120	109	47	22	4	4	_
Totals,				144	1,802	1,882	1,894	1,065	136	105	-

<sup>\*</sup> Nomination Paper.

# Representatives in the General Court — Continued.

Twelfth District.	Richard E. Anderson of Fitchburg.	Charles A. Babbitt of Fitchburg, Democratic.	Andrew Davidson of Fitchburg, So- cialist.	Louis N. M. Dos Chenes of Fitch- burg, Republi- can.	Frank O. Hardy of Fitchburg, Re- publican.	Daniel W. Teehan of Fitchburg, Democratic.	All others.
Fitchburg, — Ward 1,	53 103 54 39 26	446 443 307 207 220	$\begin{array}{r} 44 \\ 107 \\ 52 \\ 47 \\ 39 \end{array}$	214 346 277 317 325	276 342 337 414 403	469 446 301 226 249	-
Totals,	275	1,623	289	1,479	1,772	1,691	-

Thirteenth District.	Francis E. Deig- nan of Worcester, Democratic.	Clarence W. Hobbs Jr., of Worcester, Republican. All others.	Fourteenth District.	Frederick W. Hurlburt of Worcester, Republican. Charles S. Murphy of Worcester, Democratic.
Worcester, - Ward 1, Precinct 1,	- 136 272 - 135 - 84	87 - 409 -	Wordester, - Ward 2, Precinct 1, 2, 2, 2, 3, 2, 4,	190 174 - 231 220 - 414 157 - 339 138 -
Totals,	. 627	1,351 -	Totals,	. 1,174 689 -

Fitteenth District.	John C. Mahoney of Worcester Democratic.	Michael F. Malone of Worcester, In- dependent.	Henry L. Proul- of Worcester Republican.	All others.	Sixteenth District.	John T. Planagar of Worcester Democratic	All others.
Workester Ward 3, Precinct 1,	229 227 246 220	58 177 86 56	50 37 154 270		Worcester, Ward 4, Precinct 1, 4, 2, 4, 3, 4, 4,	370 369 405 488	-
Totals,	922	377	511		Totals,	1,632	-

Representatives in the General Court — Concluded.

Worcester County - Concluded.

Seventeenth District.	Michael A. Hene- bery of Worces- ter, Democratic.	All others.	Frederick Mideley of Morester, Republican Charles A.Orstrom of Morester,	Democratic. All others.
Worcester. — Ward 5, Precinct 1.	256 289	_		78 - 37 -
" 5, " 3,	416 425	-	" 6, " 3, 252 25	28 - 94 -
Totals,	1,386	-	Totals, 901 1,13	37 -

Nineteenth District.	Thomas J. Bowen of Worcester, Democratic.	Albert H. Silvester of Worcester, Republican.	All others.	Twentieth District.	James F. Butler of Worcester, Dem- ocratic.	Arthur M. Stone of Worcester, Republican.
Workester Ward 7, Precinct 1	161 261 231 209 862	250 257 246 266 1,019	4	Workester, — Ward 8, Precinct 1, 8, 2, 8, 3, 8, 4, Totals,	165 144 125 171 605	222 - 196 - 361 - 405 - 1,184 -

Twenty-first District.	Oscar E. Arkwell of Worcester, Republican.	John F.H.Mooney of Worrester, Democratic.	George A. Reed of Worcester, Republican Citi-	All others.	Twenty-second District.	John M. Thayer of Worcester, Democratic.		All others.
Worcester. — Ward 9, Precinct 1,, 9,, 2,, 3,, 9,, 4, Totals,	120 163 217 183 683	141 84 63 90 378	123 145 193 158 619	-	WORCESTER, — Ward 10, Precinct, 1, 10, 10, 10, 10, 10, Totals,	119 105 137 107 468	231 286 338 496	

# District Attorney.

### Northern District.

_ <u></u>			. Higgins erville, R ican.	James J. Irwin of Everett, Demo- cratic.	All others.	Cities and I	Cowns	— Со	on.	John J. Higgins of Somerville, Republican.	James J. Irwin of Everett, Demo- cratic.	All others	
Acton.				230	98	-	Maynard.				377	355	_
Arlington,		•		934	531	- 1	MEDFORD,				1,870	1,056	-
Ashby, .				107	30	- 1	Melrose,				1,545	677	_
shland.				201	81	-	Natick, .				924	1.003	_
Aver.				215	195	-	NEWTON,				3,325	1.655	-
Bedford.				133	44	-	North Readir	ıg, .			122	32	1 -
Belmont.				421	236	-	Pepperell,		,		238	178	-
Billerica.				353	122	2	Reading,				720	233	1
Boxborough,		-		38	15		Sherborn,				86	26	-
Burlington,				67	27	-	Shirley, .				115	59	-
AMBRIDGE,				5,522	5,841	-	SOMERVILLE,				6,057	3,066	-
Carlisle, .				72	25	-	Stoneham,				689	490	-
helmsford,		,		377	206	-	Stowe, .				118	44	! -
Concord,				489	281	1 -	Sudbury,				130	41	-
Dracut, .				232	181	-	Tewksbury,				148	60	1 -
Dunstable,				38	17		Townsend,				187	57	-
EVERETT,				1,906	1,626	-	Tyngsborough	1, .			77	23	-
Framingham	,			1,144	863	- 1	Wakefield,				999	861	-
froton, .				205	98		WALTHAM,				2,373	1,759	-
Holliston,				246	183	-	Watertown,				943	833	-
Hopkinton,				241	241	-	Wayland,				251	168	-
Hudson,				520	473	-	Westford,				224	106	-
exington,				525	228	-	Weston, .				222	58	-
Lincoln,				102	65	-	Wilmington,				194	48	-
Littleton,				116	48	-	Winchester,				803	340	-
LOWELL,				5,310	6,108	-	WOBURN,				1,051	1,414	1 -
IALDEN,				2,981	2,018	-							-
IARLBOROUG	H.			1.314	1.290		Totals,				47.827	35,813	1 3

#### Eastern District.

Cities and Towns.	Henry C. Attwill of Lynn, Republican.	William R. Henry of Lynn, Social- ist.	Charles D. Smith of Gloucester, Democratic.	All others.	Cities and Towns — Con.	Henry C. Attwill	ynn,	William R. Henry of Lynn, Social- ist.	Charles D. Smith of Cloucester, Democratie.	All orthogra
Amesbury,	823	95	445	-	Methuen,		775	92	296	-
Andover,	697	18	370	-	Middleton, .		88	5	25	-
Beverly,	1,536	155	924	-	Nahant,	.	181	1	66	-
Boxford,	72	7	15	-	Newbury, .		178	11	37	-
Danvers,	755	105	520	i	Newburyport,		1,051	117	850	-
Essex,	123	14	121		North Andover,		4()()	17	260	-
Georgetown,	197	38	101	-	Peabody,		995	68	1,109	-
Gloucester,	1,427	112	1,763	-	Rockport, .	.	265	47	254	-
Groveland,	170	24	139		Rowley,		142	5	75	-
Hamilton,	186	6	83		Salem,	.   1	2,477	294	2,887	-
Haverhill,	2,583	618	1,963		Salisbury,	.	129	18	82	-
Ipswich,	319	11	204				705	91	239	-
LAWRENCE,	2,845	376	5,067	1	Swampscott, .	.	628	36	185	
LYNN,	6,200	698	4,101		Topsfield, .		97	-	36	-
Lynnfield,	123	5	36	-	Wenham,	.	100	4	46	
Manchester,	201	6	227		West Newbury,		142	10	63	-
Marblehead,	715	79	706			1-				_
Merrimae,	212	24	103		Totals, .	.   2	7,537	3,207	23,398	1 -

### District Attorney — Continued.

### Southern District.

Cities and Towns.	Edward T. Bannon of New Bedford, Independent Citizens. Joseph T. Kenney of New Bedford, Democratic, Re-	All others.	Edward T. Ramon of New Bedford.  Undependent Citizens. Joseph T. Kenney of New Bedford. Denocratic. Republicans. Denocratic. Republicans.
Acushnet. Attleborough, Barnstable, Berkley, Bourne, Brewster, Chatham, Chilmark, Dartmouth, Dennis, Dighton, Eastham, Easton, Edgartown, Fairhaven, FALL RIVER, Falmouth, Freetown, Gay Head, Gosnold, Harwich, Mansfield.	38 499 662 1,082 329 4110 10 87 137 2060 35 7 31 88 127 7 31 88 115 118 160 26 146 25 36 250 368 16 115 170 269 5,591 5,796 191 1,062 11 116 1 17 7 12 62 156 67 444		Nantucket,         137         138         -           New Bedford,         4,303         3,865         7           North Attleborough,         181         883         -           Norton,         41         150         -           Oak Bluffs,         44         49         -           Orleans,         55         93         -           Provincetown,         56         195         -           Raynham,         62         85         -           Rehoboth,         35         82         -           Sandwich,         37         157         -           Seekonk,         45         47         -           Somerset,         73         167         -           Swansea,         70         134         -           Taunton,         1,607         2,409         -           Tisbury,         23         85         -           Truro,         20         52         -           Welffleet,         23         75         -           West Tisbury,         16         37         -           West Tisbury,         16         37         -

#### Southeastern District.

Cities and Towns.	Albert F. Barker of Brockton, Republican.	Charles E. Burbank of East Bridgewater, Socialist.	Moses H.McGaug- hey of Braintree, Democratic.	All others.	Cities and Towns — Con.	Albert F. Barker of Brockton, Re- publican.	Charles E. Burbank of East Bridgewater, Socialist.	Moses H. Mc- Gaughey of Braintree, Dem- ocratic.	All others.
Abington,	449	79	352	-	Holbrook,	191	47	188	_
Avon,	127	18	167	-	Hull,	129	_	60	-
Bellingham,	92	9	55	-	Hyde Park,	1,155	104	793	-
Braintree,	598	80	463	- 1	Kingston,	228	6	67	-
Bridgewater,	424	27	208	- 1	Lakeville,	40	1	21 27 34	-
Brockton,	4,113	890	2,948	-	Marion,	130	3	27	-
Brookline,	2,504	60	1,059	- 1	Marshfield,	147	3	34	-
Canton,	377	6	381		Mattapoisett,	159	3	24 57	-
Carver,	46	6	32	-	Medfield,	193	5	57	-
Cohasset,	262	.5	141	-	Medway,	216	6 34	$\frac{148}{276}$	-
Dedham,	762 73	55	517 19	- 1	Middleborough,	545 99		55	-
Duxbury,	164	4 7	70		Millis,	770	20	347	<u> </u>
East Bridgewater, .	285	66	102		Mandham	427	41	155	_
Foxborough,	331	13	139	_	Norfelk,	76	4	47	_
Franklin,	408	16	248	_	NT11	198	1	68	_
Halifax,	43	3	7	_	NT1	554	37	459	~
Hanover,	192	13	39		Pembroke,	101	4	21	_
Hanson,	164	14	23	_	Plainville,	209	17	26	_
Hingham,	469	9	227	-	Plymouth,	801	122	460	-

### District Attorney — Continued.

### Southeastern District - Con.

Cities a		Albert F. Barker of Brockton, Re- publican.	Charles E. Burbank of East Bridgewater, Socialist.	Moses II. Me- Gaughey of Braintree, Dem- ocratie.	All others.	Cities and Towns — Con.	Albert F. Barker of Brockton, Re- publican.	Charles E. Burbank of East Bridgewater, So- cialist.	Moses II. Me- Gaughey of Braintree, Dem- ocratie.	All others.
Plympton,		60	3	18	-	Wareham,	217	28	172	-
QUINCY, .	-	2,610	155	1,715	1	Wellesley	436	17	167	-
Randolph, Rochester,		236 78	21 6	389 10	1	West Bridgewater, Westwood,	170 96	20 16	50 ± 27	-
Rockland,		536	94	528		XX7	1,083	102	890	-
Scituate, .		197	6	119	_	11.1	676	125	394	-
Sharon.		264	13	100		Whitinan, Wrentham,	170	6	28	_
Stoughton,	*	530	49	434		mientham,	170	0	40	
Walpole, .	٠	337	38	199		Totals	25,947	2,538	15,770	2

#### Middle District.

Cities and I	Cowns.	James A. Stiles of Gardner, Re- publican.	Thomas H. Sullivan of Millbury, Democratic.	All others.	Cities and Towns	s — Con.	James A. Stiles of Cardner, Re- publican.	Thomas H. Sullivan of Millbury, Democratic.	All others
Ashburnham.		172	80	_	Northborough.		207	92	-
Athol		761	427	-	Northbridge,		537	328	-
Auburn.		146	144	-	Oakham		51	15	-
Barre,		202	60	i -	Oxford,		237	184	-
Berlin.		149	11	-	Paxton,		37	10	-
Blackstone		167	567	-	Petersham		83	34	-
Bolton		118	11	-	Phillipston		52	4	-
Boylston.		99	11	-	Princeton		84	10	_
Brookfield.		193	128	-	Royalston,		78	16	_
Charlton		171	60	-	Rutland		77	37	-
Clinton.		943	1,157	-	Shrewsbury,		194	74	-
Dana		75	30	-	Southborough,		196	97	-
Douglas, .		202	139	-	Southbridge,		564	1,001,	-
Dudley,		140	263	-	Spencer,		438	577	-
Fitchburg, .		2,475	1,758	-	Sterling,		148	39	-
Gardner, .		1,132	574		Sturbridge,		132	83	-
Grafton,		300	238		Sutton,		127	147	-
Hardwick, .		147	122	-	Templeton,		326	142	-
Harvard, .		104	30	- 1	Upton,		240	97	
Holden,		186	58	-	Uxbridge,		282	269	-
Hopedale, .		399	58	-	Warren,		243	200	-
Hubbardston,		102	29		Webster, .		525	806	-
Lancaster, .		210	45		West Boylston,		129	30	-
Leicester, .		220	272		West Brookfield, .		126	75	-
Leominster, .		1,290	828		Westborough,		491	286	-
Lunenburg, .		132	17		Westminster,		150	33	
Mendon,		92	41		Winchendon, .		463	309	-
Milford,		708	1,104	-	Worcester,		8,740	9,336	-
Millbury,		203	475	-					-
		44	19	-	Totals,		26,484	23,273	-
North Brookfield,		242	186	-				1	

### District Attorney — Continued.

#### Western District.

Cities and Towns.	Christopher T.Callahan of Holyoke, Demo- eratic.	John Hall, Jr., of West Springfield, Socialist.	Stephen S. Taft of Springfield, Re- publican.	All others.	Cities and Towns — Con.	Christopher T.Callahan of Holyoke, Demo-	John Hall, Jr., of West Springfield, Socialist.	Stephen S. Taft of Springfield, Republican.	All others.
Adams, Agawam, Alford, Becket, Blandford, Brimfield, Cheshire, Chester, Chester, Chropee, Clarksburg, Dalton, East Longmeadow, Egremont, Florida, Granville, Granville, Granville, Hancock, Holland, Holyoke, Lanesborough, Lee, Lenox, Longmeadow, Ludlow, Monson, Monterey, Montgomery,	585 214 26 36 36 32 22 20 38 1,387 38 20 31 46 45 15 7 4,372 46 348 207 64 160 227 7	141 24 1 3 1 5 15 15 123 3 2 6 6 - - - 3 2 2 6 - - - 2 2 2 2 1 1 1 1 1 1 1 1 1 1 1 1 1	580 208 16 77 56 62 1000 779 752 86 273 38 44 60 81 16 1,275 74 300 165 114 1335 114 144 335 43 22		Mount Washington, New Ashford, New Marlborough, North Adams, Otis, Palmer, Peru, Pritsfield, Richmond, Russell, Sandisfield, Sandisfield, Savoy, Sheffield, Southwick, Springfield, Stockbridge, Tolland, Tyringham, Wales, Washington, West Springfield, West Stockbridge, West Stockbridge, West Stockbridge, West Stockbridge, West Stockbridge, West Stockbridge, Wilbraham, Williamstown, Windsor,	2 5 35 1,468 12 440 20 2,108 13 39 26 6 4,723 142 20 188 9 427 95 966 51 1208 7		14 12 62 1,190 54 430 2,236 58 46 35 54 49 135 84 5,068 191 1 8 35 25 43 5 5 8 4 5 8 4 5 8 4 9 135 8 191 191 8 1 191 19	

#### Northwestern District.

Cities and Towns.	William A. Daven- port of Green- field, Demo- cratic.	Richard W. Irwin of Northamp- ton, Republican.	All others.	Cities and Tov	vns -	Cor	a.	William A. Daven- port of Green- field, Demo- cratic.	Richard W. Irwin of Northamp- ton, Republican.	All others.
Amherst,	228	542	_	Granby,				29	77	-
Ashfield.	26	71	-	Greenfield, .				957	639	-
Belchertown,	67	200	l –	Greenwich, .				12	42	-
Bernardston,	35	53	-	Hadley,	Ċ			64	159	-
Buckland,	122	85	-	Hatfield, .				147	116	-
Charlemont,	41	103	-	Hawley, .				2	21	-
Chesterfield,	19	64	-	Heath,				17	31	-
Colrain,	44	89	-	Huntington, .				77	131	-
Conway,	56	90	-	Leverett, .				18	39	-
Cummington,	21	96	_	Levden,				18	29	-
Deerfield,	139	141	i –	Middlefield, .				6	22	-
Easthampton,	420	653	-	Monroe,				4	14	-
Enfield,	22	113	-	Montague, .				521	381	-
Erving,	85	77		New Salem, .				7	48	-
Gill,	23	63	-	NORTHAMPTON,				1,015	1,741	-
Goshen,	4	38	-	Northfield, .				62	112	-

# District Attorney — Concluded.

#### Northwestern District - Con.

Cities and	To	wns	— С	on.	William A. Daven- port of Green- field, Demo- cratic.	Richard W. Irwin of Northampton, Republican.	All others.	Cities and To	wns	— Co	on.	William A. Daven- port of Green- field, Demo- cratic.	Richard W. Irwin of Northamp- ton, Republican.	All others.
Orange, .					334	511		Ware				606	415	_
Pelham, .					12	31	-	Warwick,				11	22	-
Plainfield,					10	68	-	Wendell, .				36	23	
Prescott,					4	36	-	Westhampton,				9	45	-
Rowe, .					16	28	-	Whately, .				52	54	-
					105	149	-	Williamsburg,				159	198	-
Shutesbury,					5	15	-	Worthington, .				8	64	-
South Hadley					264	399	-						0.00.	
Southampton					20	104	-	Totals, .				5,983	8,324	-
Sunderland,					24	82	-							

#### Suffolk District.

	C	ities	and	Tow	ns.			Thomas G. Connolly of Boston, Socialist.	Alonzo D. Moran of Boston, Non- Partisan.	Joseph C. Pelletier of Boston, Re- publican. Dem- ocratic.	All others.
Boston,							.	2,846	5,945	68,659	6
Chelsea,								164	246	2,786	-
Revere, .							. 1	145	194	1,711	-
Winthrop,								47	106	1,485	-
Totals,							. [	3,202	6,491	74,641	6

### Sheriff.

### County of Barnstable.

Citie	es ar	nd To	wns			Henry M. Perciva of Orleans, Re publican.	All others.	Cities and	To	owns	— C	on.		Henry M. Perciva of Orleans, Re publican.	All others.
Barnstable,						743 335	5	Orleans,						141	-
Bourne, . Brewster, .		-				116	1 -	Provincetown, Sandwich,	•					255 198	1
Chatham,				•		222	_	Truro, .					- 1	77	1 -
Dennis, .						275	-	Wellfleet, .						111	-
Eastham, .						80	-	Yarmouth,						265	-
Falmouth,						407	-								-
Harwich, . Mashpee, .		:			:	233 42	_	Totals,	•					3,500	7

#### County of Berkshire.

Cities and Towns.	John Nicholson of Pittsfield, Republican.	Frederick R. Ziegler of Pittsfield, Democratic.	All others.	Cities and Towns — Con.	John Nicholson of Pittsfield, Republican.	Frederick R. Ziegler of Pittsfield, Democratic	All others.
Adams,	758 20	498 25	-	New Marlborough, North Adams,	48 1,554	38 1,166	-
Becket,	88	30	_	Otis,	53	16	
Cheshire,	117	83	-	Peru,	22	18	-
Clarksburg,		21		Pittsfield,	2,520	2,126	-
Dalton,		254	i –	Richmond,	45	17	-
Egremont,	61	19	-	Sandisfield,	37	25	-
Florida,	26	8	-	Savoy,	52	22	-
Great Barrington,		439	-	Sheffield,	156	86	-
Hancock,	60	16	-	Stockbridge,	225	126	-
Hinsdale,	106	55	-	Tyringham,	43	15	-
Lanesborough,		47	-	Washington,	26	11	-
Lee,	362	316	~	West Stockbridge,	97	85	-
Lenox,	205	189	-	Williamstown,	319	195	
Monterey, Mount Washington,	43	11	-	Windsor,	33	6	-
New Ashford,	14 13	$\frac{2}{6}$	-	Totals,	8,079	5,971	-

# Sheriff — Continued.

### County of Bristol.

Cities	and	l <b>T</b> c	wns		Edwin H. Evans of Taunton, Demo- cratic. Republi- can.	All others.	Cities ar	nd T	<b>Fow</b> n	s — (	Con.	Edwin H.Evansof Taunton, Demo- ocratic. Repub- lican.	Allothons
Acushnet,				,	78	-	North Attleb	orou	gh,			954	
Attleborough,					1,567	-	Norton, .					186	j -
Berkley, .					105	-	Raynham,					149	-
Dartmouth,					183	-	Rehoboth,					114	- 1
Dighton, .					191	-	Seekonk, .					88	-
Easton, .				-	496	-	Somerset,					238	-
Fairhaven,					399		Swansea, .		-	-		181	1 -
FALL RIVER,					8,727	-	TAUNTON,					3,470	-
Freetown,					129	-	Westport, .					171	i -
Mansfield,					493	-						I	
New Bedfor	D.				6,464	3	Totals,					24,383	3

#### County of Dukes County.

Citie	s an	d To	wns	,		Jason E. Dexter of Edgartown, Republican.	All others.	Cities an	d T	'own	s — (	on.		Jason L. Dexter of Edgartown, Republican.	All others.
Chilmark, Edgartown,						40 146	1	Tisbury, . West Tisbury,					:	122 55	1
Gay Head, Gosnold, Oak Bluffs,				:	:	25 17 90	-	Totals,						495	2

### County of Essex.

Cities and	Tow	vns.	Samuel A. Johnson of Salem, Demo- cratic. Repub- lican.	Jason Spofford of Amesbury, So- cialist.	All others.	Cities and	Tow	ns	- Con.	Samuel A. Johnson	of Salem, Demo- cratic. Repub- lican.	Jason Spofford of Amesbury, So- cialist.	All others.
Amesbury, .			976	235	_	LYNN, .					8,521	1,213	-
Andover, .			893	54	- 1	Lynnfield,					148	12	-
BEVERLY, .			2.029	239	-	Manchester,					347	18	-
Boxford,			76	10		Marblehead,					1,217	185	1
Danvers, .			1,076	168	-	Merrimae,					258	44	-
Essex,			200	21	-	Methuen,		,			952	154	-
Georgetown, .			253	53	-	Middleton,					95	11	-
Gloucester,			2,419	306	-	Nahant,					205	10	-
Groveland, .			224	37	-	Newbury,					191	18	-
Hamilton, .			245	21	-	Newburypo					1,494	344	***
Haverhill, .			3,623	982	-	North Andov	er,				558	46	-
łpswich, .			510	46	-	Peabody,		,			1,624	152	-
LAWRENCE, .			6,265	880	-	Rockport,				,	400	73	-

## Sheriff — Continued.

### County of Essex — Concluded.

Cities and	Tot	wns	— C	on.	Samuel A. Johnson of Salem, Demo- cratic. Repub- lican.	Jason Spofford of Amesbury, So- cialist.	All others.	Cities and T	owns	— Con	Sanuel A.Johnson of Salem, Demo- cratic. Repub- lican.	Jason Spofford of Amesbury, So- cialist,	All others.
Rowley, . Salexi, . Salisbury, Saugus, . Swampscott,			:		186 4,714 157 817 703	13 569 41 141 57	-	Topsfield, Wenbam, West Newbury Totals,			 114 130 159 41,779	6,193	- - 1

### County of Franklin.

Cities and Towns.	James B. Bridges of Deerfield, Re- publican. Edward H. Erhard	of Orange, Independent Progressive.  Edson J. Pratt of	Erving, Demo- eratic. All others.	Cities and Towns — Con.	James B. Bridges of Deerfield, Re- publican.	Edward H.Erhard of Orange, Independent Progressive.	Edson J. Pratt of Erving, Demo- cratic.	All others.
Ashfield, Bernardston, Buckland, Charlemont, Colrain, Conway, Deerfield, Erving, Gill, Greenfield, Hawley, Heath, Leverett, Leyden,	69 29 100 110 87 57 198 37 40 638 20 22 24 26	2 2 11 2 6 5 4 5 2 159	32 - 59 - 108 - 32 - 41 - 96 - 102 - 45 - 812 - 45 - 20 - 20 - 102	Monroe, Montague, New Salem, Northfield, Orange, Rowe, Shelburne, Shutesbury, Sunderland, Warwick, Wendell, Whately, Totals,	 13 264 38 51 413 25 101 15 80 16 22 57	444 1 9 197 2 9 9	5 633 18 123 310 18 149 6 31 16 40 57	

#### County of Hampden.

Cities and Towns.	Embury P. Clark of Springfield, Republican.	George Day of West-Springfield, Socialist.	Daniel J. O'Neil of Holyoke, Demo- cratic.	All others.	Cities and Towns — Con.	Embury P. Clark of Springfield, Republican.	George Day of WestSpringfield, Socialist.	Daniel J. O'Neil of Holyoke, Dem- ocratie.	All others.
Agawam, Blandford, Brimfield, Chester, CHICOPEE, East Longmeadow, Granville, Hampden, Holland, HOLYOKE, Longmeadow, Ludlow, Monson,	259 61 61 82 942 102 15 2,025 126 187 350	23 	164 18 22 36 1,205 33 25 45 7 3,579 46 120 220		Montgomery, Palmer, Russell, Southwick, Springfield, Tolland, Wales, West Springfield, Westfield, Wilbraham, Totals,	22 474 57 100 6,083 8 35 511 1,056 100	1 27 2 575 - 3 87 115 2	6 381 33 26 3,676 7 18 350 823 44 10,884	

# ASSESSED POLLS, ETC.

Number of Votes received by Each Candidate for a State Office at the Annual State Election, Nov. 8, 1910 — Continued.

# Sheriff — Continued.

### County of Hampshire.

Cities and	Cities and Towns.					All others.	Cities and Towns -	- Con.	George S. Buckner of Easthamp- ton, Republican.	Maurice Fitzgerald of Northanipton, Democratic.	All others.
Ambaret				352	466	Ι.,	NORTHAMPTON, .		1,171	1,770	
Belchertown, .	•			137	168		Pelham,		28	19	-
Chesterfield				39	59	-	Plainfield,		77	6	-
Cummington,				56	35	-	Prescott,		34	13	-
Easthampton,				750	444		South Hadley, .		276	436	
Enfield,				82	63	-	Southampton, .		83	54	-
Goshen,				40	3	-	Ware,		280	840	-
Granby, .				47	69	-	Westhampton, .		43	17	1
Greenwich, .				34	25		Williamsburg, .		174	200	-
Hadley,				94	159	-	Worthington, .		58	20	-
Hatfield, .				81	208	-					-
Huntington,				99	158	-	Totals,		4,088	5,239	1
Middletield, .				23	7	-					

#### County of Middlesex.

Cities and	Town	ns.		John R. Fairbairn of Cambridge, Republican.	Whitfield L. Tuck of Winchester, Democratic.	All others.	Cities and Towns — Con.	John R. Fairbairn of Cambridge, Republican.	Whitfield L. Tuck of Winchester, Democratic.	All others.
Acton,				244	84	3	Maynard,	363	330	-
Arlington, .				943	519	-	Medford,	1,851	1,028	-
Ashby,				104	29	-	MELROSE,	1,556	630	-
Ashland, .				195	85	-	Natick,	957 3,380	964	=
Ayer,				223	193	-	NEWTON,	122	$\frac{1,514}{30}$	_
Bedford, .				137	37	-	North Reading,	242	171	_
Belmont, .				429	216	-	Pepperell,	721	238	1
Billerica, .				305	119	1	Reading,	94	238	1
Boxborough, .				39				117	61	_
Burlington, .				69	24	-	Shirley,	5.999	2.941	_
Cambridge, .				5,816	5,510 24	-	SOMERVILLE,	695	478	_
Carlisle, .				72	204	-	Stoneham,	124	34	_
Chelmsford, .		-		374		-	Stow,	124	38	_
Concord, .				503	267	-	Sudbury,	151	50	_
Dracut,				233 37	186 16	-	Tewksbury,	186	54	_
Dunstable, .		-				-	Townsend,	78	23	
EVERETT,				2,082	1,261 812	-	Wakefield,	1.015	813	-
Framingham,				1,173	94	-		2.465	1,602	_
Groton,				212	180	-	Waltham,	953	805	_
Holliston, .				250 253	226	-	Watertown,	255	160	
Hopkinton, .						-	Wayland,	229	100	_
Hudson, .				547	444 231	_	Westford,	234	54	-
Lexington,				516 108	60	1		195	47	! _
Lincoln, .					46	_	Wilmington,	790	353	_
Littleton, .	-		٠	121			Winchester,	1,036	1,407	_
Lowell, .				5,193	6,106	1	WOBURN,	060,1	1,407	1
Malden, . Marlborough,	:	:		3,003 1,314	1,880 1,256	_	Totals,	48,431	34,098	6

### Sheriff — Continued.

### County of Nantucket.

		С	ities	and	. Tov	vns.				Josiah F. Barrett of Nantucket, Republican In- dependent.*	All others.
Nantueket,										277	-
Totals,										277	-

### County of Norfolk.

Cities	and	To	wns.		Samuel H. Capen of Dedham, Democratic. Republican.	All others.	Cities 3	nd T	Cown	s —	Con.	Samuel H. Capen of Dedham, Demoeratic. Republican.	All others.
Avon, .					239		Needham,	٠.				511	-
Bellingham,					131	-	Norfolk, .					113	-
Braintree,					882	-	Norwood,					813	1 -
Brookline,					3,130	-	Plainville,	-				211	! -
Canton, .					632	2	Quincy, .					3,584	1
Cohasset, .					356	-	Randolph,					448	1
Dedham, .					1,139	1	Sharon, .					327	1
Dover, .					88	- i	Stoughton,					802	-
Foxborough,					408	-	Walpole, .					447	-
Franklin, .					538	- i	Wellesley,					535	-
Holbrook,					252	-	Westwood,					127	-
Hyde Park.					1,664	5	Weymouth,					1,518	1
Medfield, .					228	-	Wrentham,					180	-
Medway, .					316	l							
Millis, .					131	-	Totals,					20,729	12
Milton, .					979	-							

### County of Plymouth.

Cities a	and	Tov	vns.		Charles Douglas of Plymouth, So- cialist.	Henry S. Porter of Plymouth, Republican.	All others.	Clarkes Douglas of Plymouth, Socialist.  Henry S. Porter of Plymouth, Republican.	All others.
Abington,					162	562	2	Mattapoisett,	-
Bridgewater,					82	461	-	Middleborough,	-
Brockton,					1,831	5,034	2		-
Carver, .		•			19	61	-		1
Duxbury,	•	•			19 89	193 315	-		-
East Bridgev	vater	, .		•	89	315	-		-
Halifax, .		•		•	21	202	-		1
Hanover,		•			21	143	-	Rockland,   262   700     Seituate,   37   254	1
Hanson,	•	٠			41	528	-	Wareham,	-
Hingham, Hull.		•		•	14	151	1	West Bridgewater, 32 188	_
		•		•	26	250	_	Whitman,	1
Kingston,		•	•	•	8	46	1 🗆	Wintinan,	
Lakeville, Marion,	•	•	•	•	14	134	1 -	Totals, 3,509 12,778	7
Marshfield,	:	:	:	:	13	160	-	Totals, 3,500 12,770	_

<sup>\*</sup> Nomination Paper.

## Sheriff — Concluded.

### County of Suffolk.

	С	ities	and	Tow	ns.			William M. Macdonald of Boston, Democratic Citizens.*	Fred H. Seavey of Boston, Repub- lican. Demo- cratic.	John Weaver Sherman of Boston, Socialist.	All others.
Boston,								19,250	54,278	3,443	3
Chelsea,							- 1	655	2,338	187	
Revere,								518	1,358	159	-
Winthrop,								423	1,246	34	-
Totals,								20,846	59,220	3,823	3
-						 				1	

#### County of Worcester.

Cities and Towns.	Benjamin D. Dwin- nell of Fiteliburg, Republican.	John B. N. Soulliere of Worcester, Democratic.	All others.	Cities and Towns	Con.	Benjamin D. Dwin- nell of Fitchburg, Republican.	John B. N. Soulliere of Worcester, Democratic.	All others
Ashburnham,	. 176	80	_	Northborough, .		. 208	93	-
Athel,	. 751	420	-	Northbridge,		. 540	323	1
Auburn, ,	. 146	1.15	-	Oakham,		. 51	13	-
Barre,	. 204	63	-	Oxford,		. 248	172	1 -
Berlin,	. 150	13		Paxton,		. 41	S	-
Blackstone,	. 176	559	-	Petersham,		. 87	35	-
Bolton,	. 119	10	-	Phillipston,		. 52	4	-
Boylston,	. 102	12	~	Princeton,		. 83	- 8	-
Brookfield,	. 197	129	-	Royalston,		. 83	15	-
Charlton,	. 172	59	-	Rutland,		. 80	34	-
Clinton,	. 960	1,131	-	Shrewsbury,		. 194	74	1 -
Dana,	. 77	28	-	Southborough,		. 190	98	-
Donglas,	. 188	150	-	Southbridge,		. 539	1,042	-
Dudley,	. 145	254	-	Spencer,	,	. 412	660	-
Fitchburg,	. 2,795	1,501	-	Sterling,		. 147	38	-
Gardner,	1,040	617	-	Sturbridge,		. 139	79	-
Grafton,	. 316	211	- 1	Sutton,		. 121	133	-
Hardwick,	. 148	121	- 1	Templeton,		. 311	143	-
Harvard,	. 108	28	-	Upton,		. 239	100	-
Holden,	. 193	53	-	Uxbridge,		305	242	-
Hopedale, , ,	. 397	57	-	Warren,		230	220	-
Hubbardston,	. 104	23	-	Webster,		. 514	804	-
Lancuster,	. 213	39	-	West Boylston,		. 129	32	-
Leicester,	. 235	252	-	West Brookfield, .		130	.72	1 -
Leominster, .	1,332	788	-	Westborough, .		. 499	279	-
Lunenburg,	. 149	13	-	Westminster,		. 162	24	-
Mendon,	. 92	44	-	Winchendon,		471	326	-
Milford,	. 726	1,097	-	Worcester,		. 8,378	9,664	1
Millbury,	. 263	393	-			22.5	20.00-	0
New Braintree,	. 45	18	i I	Totals,		. 26,546	23,230	2
North Brookfield,	. 244	187						

<sup>\*</sup> Nomination Paper.

Question of Direct Nominations, under the Provisions of Chapter 520, Acts of 1910.

#### Third Bristol Senatorial District.

City and Towns.				Yes.	No.	City and Towns — Con. Yes.	No.
Acushnet, Dartmouth,				52 109	13	New Bedford, 5,321 Westport,	696 11
Fairhaven, . Freetown, .				238 51	60 7	Totals, 5,850	798

#### Fourth Essex Senatorial District.

City ar	nd T	own	3.		Yes.	No.	City an	d T	lown	ıs —	Con.	Yes.	No.
Amesbury, .					862	108	Merrimae.					242	2
Boxford.					55	11	Middleton,					 55	
Georgetown.					237	34	Peabody,					1,192	41
froveland, .				.	237	30							
JAVERHILL,					3,902	378	Totals,					 6,782	1,00

#### Second Middlesex Senatorial District.

	С	ity.					Yes.	No.
Cambridge, — Wards 5, 6, 7, 8, 9, 10, 11,							5,730	974
Totals,					,		5,730	974

#### Fifth Bristol Representative District.

Cit	y ar	ıd T	own	8.	Yes.	No.	City and T	'ow	ns —	Con	Yes.	No.
Berkley, Dighton, Rehoboth,					45 76 57	19 17 13	TAUNTON, — Wards 1, 6, . Totals, .				562 740	70 119

### Tenth Essex Representative District.

City and Towns.	Yes.	No.	City and Towns — Con.	Yes.	No.
Boxford,	55 224 643	8 33 57	North Andover,	1,330	52 150

### Twelfth Essex Representative District.

		Cit	y an	d T	own.				Yes.	No.
Lynn, — Ward 3, . Swampseott,	:								1,785 566	132 68
Totals,								-	2,351	200

Question of Direct Nominations, under the Provisions of Chapter 520, Acts of 1910 — Continued.

### Twenty-third Essex Representative District.

			City	and	Tov	⊽n.			Yes.	No.
GLOUCEST Wards 1, 2, Rockport,		:							 422 276	66 57
Totals,									 698	123

#### Third Franklin Representative District.

	T	owns	•		Yes.	No.	Towns — Con.	Yes	s. No.
Bernardstor Deerfield,	ì,				40 139	4 29	Montague, Sunderland.	. 5	14 50
Gill, .				. 1	50	6	Summeriant,		11
Leverett.					25	2	Totals,	8	30 11
Leyden,					21	3			

#### Fourth Hampshire Representative District.

	owns		Yes.	No.	Town	 		Yes.	No.
Belchertown, Enfield,			112 52	20 18	Prescott, Ware,			13 592	5
Granby, Greenwich, . Pelham, .			 $\frac{46}{24}$	6 3 2	Totals, .			857	11

### Thirteenth Middlesex Representative District.

	To	wns.			Yes.	No.	To	wns -	- Con.		Yes.	No.
Bedford, Concord,					103 518	15 96	Wayland, Weston,				287 184	36 35
Lincoln, Sudbury,	:			:	90 95	16 31	Totals,			-	1,277	229

### Twenty-seventh Middlesex Representative District.

	- <u>-</u>	Cit	y ar	nd T	own.				Yes.		No.
MEDFORD, Wards 3, 6, Winchester,								:	669 691		92 209
Totals,								.	1,360		301

# Question of Direct Nominations, under the Provisions of Chapter 520, Acts of 1910 — Concluded.

### Ninth Norfolk Representative District.

			To	wns	•					Yes.	No.
						~		_	 i		
Randolph,										358	63
Sharon, .										240	41
Stoughton,										611	65
Totals,										1,209	169

### Sixth Plymouth Representative District.

	Т	'own:	s.	1	Yes.	No.	Т	'o w	ns -	Con.		Yes.	No.
Carver,					44		Rochester,					36	7
Lakeville, Marion,	:			: 1	29 93	10	Wareham,					297	30
Mattapoiset	t,			.	82	31	Totals,					581	93

#### Seventh Plymouth Representative District.

	Towns.									Yes.	No.		
Halifax, . Kingston, Middleborous Plympton,							:	:	:			 26 152 594 42	7 29 46 8
Totals,												 814	90

#### Eighth Plymouth Representative District.


		То	wns.				Yes.	No.
Bridgewater, . East Bridgewater, West Bridgewater,			:				395 217 135	54 31 25
Totals, .							747	110

#### Eleventh Worcester Representative District.

City	and	Town	ıs.		Yes.	No.	City and	row:	ns —	Con.	Yes.	No.
Firchburg Ward 6,	. —				461	76	Leominster, Lunenburg,	:	:	:	1,199 60	108 14
Harvard, Lancaster,				:	67 132	16 21	Totals, .				1,919	235









16.		



