
FRAGILE
DO NOT
PHOTOCOPY









## NUMBER

of

## ASSESSED POLLS, REGISTERED VOTERS

AND


## PERSONS WHO VOTED IN EACH VOTING PRECINCT

AT THE

### STATE, CITY AND TOWN ELECTIONS

Together with the Number of Votes received by Each Candidate for Nomination and for Election for a State Office and for Election for a State Committee in the Year 1920, with a Statement of Other Matters relating to Elections

COMPILED IN THE OFFICE OF THE SECRETARY OF THE COMMONWEALTH



BOSTON
WRIGHT & POTTER PRINTING CO., STATE PRINTERS
32 DERNE STREET

1920

ŧ.

## The Commonwealth of Massachusetts

Office of the Secretary, Boston, Jan. 18, 1921.

To the Honorable Senate

and the House of Representatives

I have the honor to submit herewith, in compliance with section 330, chapter 835, Acts of 1913, a report of the number of assessed polls, the number of registered male and female voters at the date of the last annual State election and city and town elections, and the total number of persons, male and female, who voted at each such election in every city and town, and in every voting precinct therein, together with the number of votes received by each candidate for nomination and for election for a State office, and for election for a State committee.

In further compliance to the law above quoted, I submit the following recommendations: —  $\,$ 

That because of the increase in the number of registered voters in the several districts and divisions of the Commonwealth, by reason of the addition of female voters, I respectfully recommend that the limit in the amounts of political expenses of candidates for public office be increased.

I also recommend for the consideration of the General Court the question of the feasibility of the rotating of names of candidates on the official ballots at State Primaries.

RETURNS UNDER THE "CORRUPT PRACTICES" LAW.

Under the provisions of chapter 835, Acts of 1913, as amended by chapter 783, Acts of 1914, chapter 83, General Acts of 1917, and chapter 149, Acts of 1920, there were received from candidates for nomination a total of 718 returns, of which 92 were late, 39 were premature, 9 were irregular, 3 were both premature and irregular, and 34 were both late and irregular; 183 failed to file returns.

The number of returns to be transmitted to the Attorney-General as apparently in violation of law was 157.

There were 237 returns of no payments, 4 payments to political committees, 500 payments other than to political committees, and 27 payments both to political committees and others.

There were received from candidates for election a total of 511 returns, of which 62 were late, 9 were irregular, and 8 both late and irregular; 113 failed to file returns.

The number of returns transmitted to the Attorney-General as apparently in violation of the law was 79.

There were 166 returns of no payments, 89 payments to political committees, 167 payments other than to political committees, and 89 payments both to political committees and others.

Total expenditures for nominations as shown by returns, Total expenditures for elections as shown by returns, .		\$94,247 58,686	
Grand total,			341

There were also received from the treasurers of political committees 253 returns, and 139 certificates stating that the aggregate receipts and disbursements did not exceed \$20. Sixty-two of the returns and 20 of the certificates were transmitted to the Attorney-General as apparently in violation of the law. Ninety-four failed to file returns, and were also reported to the Attorney-General.

The net receipts were	\$297,342 78 2
(A decrease of \$151,677.14 over 1919.)	
The net expenditures or disbursements were	271,614 32 <sup>2</sup>
(A decrease of \$136,608.42 over 1919.)	
The total balance unexpended was	25,728 46
The total liabilities were	19,766 81

## Respectfully submitted,

### ALBERT P. LANGTRY,

Secretary.

 $<sup>^1</sup>$  Of this amount, \$26,436.40 was returned by candidates as paid to political committees, a decrease of \$3,959.69 as compared with 1919.

<sup>&</sup>lt;sup>2</sup> The gross amount returned by committees as receipts was \$481,841.12, and as disbursements, \$456,112.66. Of these amounts, \$184,498.34 was returned both as receipts and disbursements by more than one committee.

## Vote for Governor, 1920.

NAME.	Political Designation.	Votes.	Per Cent.
Channing H. Cox of Boston, Walter S. Hutchins of Greenfield, Patrick Mulligan of Boston, John J. Walsh of Boston,	Republican, Socialist, Socialist Labor, Democratic,	643,869 20,079 6,383 290,350 16	67.02 2.09 .67 30.22

## Vote for Lieutenant Governor, 1920.

NAME.	Political Designation.	Votes.	
Marcus A. Coolidge of Fitchburg, David Craig of Milford, Alvan T. Fuller of Malden, Thomas Nicholson of Methuen, Robert M. Washburn of Boston, All others,	Democratic,	270,32- 6,97: 506,31: 18,870 133,480	

## Vote for Secretary, 1920.

NAME.	Political Desig	Votes.				
Frederic W. Cook of Somerville, Edward E. Ginsburg of Brookline, Anthony Houtenbrink of Boston, Edith M. Williams of Brookline, . All others, .		Republican, Democratic, Socialist Labor, Socialist,			.	629,785 240,063 6,748 24,704 25

## Vote for Treasurer and Receiver General, 1920.

NAME.	Political Desig	Votes.					
George H. Jackson of Lynn, . James Jackson of Westwood, Louis Marcus of Boston, . Patrick O'Hearn of Boston, . Albert L. Waterman of Boston, All others,			Citizen, Republican, Socialist, Democratic, Socialist Labor,				25,484 609,452 21,021 251,646 6,540

## Vote for Auditor, 1920.

NAME.	Political Desig	Votes.				
Alonzo B. Cook of Boston, Alice E. Cram of Boston, Stephen J. Surridge of Lynn, Herbert H. Thompson of Haverhill, All others,		Republican, Democratic, Socialist Labor, Socialist,				611,490 265,180 7,032 20,797 24

## Vote for Attorney-General, 1920.

NAME.	Political Desig	Votes.				
J. Weston Allen of Newton, Morris I. Becker of Boston, John Weaver Sherman of Boston, Michael L. Sullivan of Salem,		Republican, Socialist Labor, Socialist, . Democratic,				612,354 $7,017$ $22,245$ $270,601$ $2$

## Vote for Governor, 1919.

NAME.	Political Designation.	Votes.	Per Cent.
Calvin Coolidge of Northampton, Richard H. Long of Framingham, William A. King of Springfield, Ingvar Paulsen of Boston, Charles B. Ernst of Worcester, All others,	 Republican, . Democratic, . Socialist, Socialist Labor, Prohibition, .	 317,774 192,673 7,041 2,321 1,679 3	60.94 36.95 1.35 .44 .32

# Number of Assessed Polls, Registered Voters and Persons who voted at Elections.

Apparent inconsistencies in the report may be accounted for, in part, as follows:—

First. — The number of assessed male polls includes aliens and other persons who are not qualified to become registered voters.

Second. — The number of registered voters includes persons who are exempt from taxation and therefore are not included in the number of assessed polls.

Third. — Many names of voters on the list at the State election are, by reason of change of residence, erased from the list of voters at municipal elections.

#### Dates of Elections.

### Town Elections.

February, March or April. 1

#### Next State Election.

Tuesday after the first Monday in November, 1922 (biennial).

### City Elections.

### Mayor

				Mayor.		
Attleboro,				Philip E. Brady, .		2d Tuesday in December.
Beverly,	•			Frank D. Tuttle, .	٠	Tuesday next after 2d Monday in December.
Boston,		٠	٠	Andrew J. Peters, .	٠	6th Tuesday next after the annual State Election.
Brockton,		٠		Roger Keith,		Tuesday next after 1st Monday in December.
Cambridge	(Plan	В),	•	Edward W. Quinn,		Tuesday next after 1st Monday in December.
Chelsea,	•		•	Melvin B. Breath,		Tuesday next after 2d Monday in December.
Chicopee,			٠	James E. Higgins,		1st Tuesday after the 1st Monday in December.
Everett,				Christopher Harrison,		2d Tuesday in December.
Fall River,	•			James H. Kay, .		Tuesday next after 1st Monday in December.
Fitehburg (	Plan	В),		John B. Fellows, .		Tuesday next after 1st Monday in December.
Gloucester,	•		•	Percy W. Wheeler,		Tuesday next after 1st Monday in December.

<sup>&</sup>lt;sup>1</sup> Norwood, third Monday of January (chapter 197, Acts of 1914).

### City Elections — Concluded.

### Mayor.

Haverbill,		Parkman B. Flanders,		Tuesday next after 1st Monday in December.
Holyoke,		John F. Cronin, .		1st Tuesday in December.
Lawrence,		William P. White,		2d Tuesday in December.
Leominster,		Henry F. Sawtelle,		Tuesday next after 1st Monday in December.
Lowell,		Perry D. Thompson,		2d Tuesday in December.
Lynn,		Walter H. Creamer,		2d Tuesday in December.
Malden,		John V. Kimball, .		2d Tuesday in December.
Marlborough, .		Patrick A. Sullivan,		1st Tuesday in December.
Medford,		Benjamin F. Haines,		2d Tuesday in December.
Melrose,		Angier L. Goodwin,		2d Tuesday in December.
Methuen, 1		Samuel Rushton, .	٠	Tuesday next after 1st Monday in December.
New Bedford, .		Charles S. Ashley,		1st Tuesday in December.
Newburyport (Plan B	), .	David P. Page, .		Tuesday next after 1st_Monday in December.
Newton,		Edwin O. Childs, .		2d Tuesday in December.
North Adams, .		Harvey A. Gallup,		2d Tuesday in December.
Northampton, .		Michael J. FitzGerald,		1st Tuesday in December.
Peabody,		William A. Shea, .		Tuesday next after 1st Monday in December.
Pittsfield,		Michael W. Flynn,		1st Tuesday in December.
Quiney (Plan A), .		William A. Bradford,		Tuesday next after 1st Monday in December.
Revere,		Thomas A. Noone,		2d Tuesday in December.
Salem (Plan B), .		Dennis J. Sullivan,		Tuesday next after 1st Monday in December.
Somerville,	٠	Charles W. Eldridge,		2d Tuesday in December biennially, beginning in 1919.
Springfield,		Edwin F. Leonard,		Tuesday next after 1st Monday in December.
Taunton,	٠	Leo H. Coughlin, .		Tuesday next after 1st Monday in December.
Waltham (Plan D),	٠	George R. Beal, .		Tuesday next after 1st Monday in December.
Westfield,		George W. Searle,		Tuesday next after 1st Monday in December.
Woburn,		Bernard J. Golden,		2d Tuesday in December.
Worcester,		Peter F. Sullivan, .		2d Tuesday in December.

## Number of Polling Places, 1920.

Town elections: 389, viz., 286 towns, 1 each; 30 towns, divided into voting precincts, 103.

State election: 1,206, viz., Boston, 221; 37 other cities, 538; 71 towns, divided into voting precincts, 202; 245 towns, not divided into voting precincts, 1 each.

City elections. 38 cities, 741.

<sup>&</sup>lt;sup>1</sup> Act of incorporation as a city declared unconstitutional by Supreme Judicial Court Jan. 7, 1921.

### TOWN BALLOT ACT.

The provisions of law by which ballots for town officers, are provided at the expense of the town have been accepted by 263 towns, wherein the method of nominating and electing town officers is similar to that for State officers.

PRECINCT VOTING IN TOWNS AT ANNUAL TOWN ELECTIONS.

The provisions of law relative to precinct voting in towns at annual town elections have been accepted by the following towns: —

Abington,
Agawam,
Athol,
Barnstable,
Belmont,
Braintree,
Brookline,
Concord,
Easton,
Framingham,

Gardner,
Grafton,
Groveland,
Hardwick,
Leicester,
Montague,
Newbury,
North Andover,
Palmer,
Pepperell,

Saugus,
Templeton,
Wakefield,
Warren,
Watertown,
Westport,
Westwood,
West Springfield,
Weymouth,
Yarmouth.



## NUMBER

OF

## ASSESSED POLLS, REGISTERED VOTERS

AND

PERSONS WHO VOTED IN EACH VOTING PRECINCT

AT THE

STATE, CITY AND TOWN ELECTIONS
IN THE YEAR 1920

Number of Assessed Polls, Registered Voters and Persons who voted at Elections.

		Sta: N	re Election ov. 2, 1920	ON, ).	CITY ELECTION, 1920.						
CITIES, WARDS AND VOTING PR CINCTS.		As- sessed Polls (Male).	Registered Voters.	Persons who voted.	Date of Election.	As- sessed Polls (Male).	Regis- tered Voters.	Persons who voted.			
Attleboro.											
Ward 1, Precinct A,		763	574	495	Dec. 14	763	598	397			
" 1, " В,		681	369	333	14	681	392	337			
· · · · · · · · · · · · · · · · · · ·	.	1,038	1,301	1,208	14	1,038	1,402	1,176			
" 3,		1,070	1,300	1,201	14	1,070	1,393	1,177			
"4,		1,111	1,024	913	14	1,111	1,142	973			
"5,		1,471	1,336	1,208	14	1,471	1,511	1,272			
City,		6,134	5,904	5,358	-	6,134	6,438	5,332			
Beverly.											
Ward 1, Precinct 1,		1,053	927	781	Dec. 14	1,068	1,028	923			
1, 2,		979	986	869	14	984	1,083	951			
" 2,		1,094	1,213	1,043	14	1,095	1,290	1,08€			
" 3,		1,541	1,163	1,024	14	1,551	1,267	1,133			
" 4, Precinct 1,		815	1,003	916	14	818	1,045	926			
" 4, " 2,		818	931	851	14	820	1,000	864			
" 5,		1,521	1,521	1,344	14	1,526	1,628	1,381			
. 6,		582	643	587	14	582	677	581			
City,		8,103	8,387	7,415	-	8,444	9,018	7,84			
Boston.											
Ward 1, Precinct 1,		1,138	1,164	1,029	Dec. 14	1,139	1,175	251			
" 1, " 2,		988	1,009	902	14	989	1,013	20-			
"1, "3,		716	808	713	14	718	812	210			
1, 4,		806	694	584	14	806	700	17			
" 1, " 5,		941	710	594	14	941	723	15			
"1, "6,		810	698	599	14	811	705	18			
·· 1, ·· 7,		1,023	999	877	14	1,023	1,008	32			
1, 8,		1,092	875	754	14	1,094	891	30			
Ward,		7,514	6,957	6,052	-	7,521	7,027	1,79			
Ward 2, Precinct 1,		1,004	720	606	Dec. 14	1,005	740	21			
2, 2,		1,182	653	534	14	1,182	660	14			
2, 3,		976	671	551	14	976	. 681	15			

Number of Assessed Polls, Registered Voters and Persons who voted at Elections — Continued.

Comma Winner	STA N	TE ELECTI	ON, 0.		CITY ELEC	TION, 1920	).
CITIES, WARDS AND VOTING PRE- CINCTS.	As- sessed Polls (Male).	Regis- tered Voters.	Persons who voted.	Date of Election.	As- sessed Polls (Male).	Regis- tered Voters.	Persons who voted.
Boston — Con.							
Ward 2, Precinct 4, .	. 1,594	658	535	Dec. 14	1,596	667	153
" 2, " 5, .	. 1,375	552	451	14	1,375	556	174
" 2, " 6, .	. 2,191	659	551	14	2,194	673	16
" 2, " 7, .	. 1,186	553	446	14	1,188	560	14
" 2, " S, .	. 954	664	535	14	954	673	21
Ward,	. 10,462	5,130	4,209	-	10,470	5,210	1,36
Ward 3, Precinct 1, .	. 1,036	753	611	Dec. 14	1,039	767	25
" 3, " 2, .	. 784	. 771	671	14	786	777	33
" 3, " 3, .	. 839	682	556	14	839	691	25
" 3, " 4, .	. 846	647	532	14	846	655	24
" 3, " 5, .	. 805	798	683	14	805	819	29
" 3, " 6, .	. 677	791	667	14	677	798	32
" 3, " 7, .	. 740	836	719	14	740	849	35
Ward,	. 5,727	5,278	4,439	-	5,732	5,356	2,06
Ward 4, Precinct,1, .	. 931	758	629	Dec. 14	931	764	27
" 4, " 2, .	. 848	671	557	14	849	676	29
"4, "3, .	. 798	795	648	14	799	814	30
"4, "4, .	. 767	903	782	14	768	918	44
" 4, " 5, .	. 581	629	541	14	581	637	35
"4, "6, .	. 631	675	555	14	631	685	34
"4, "7, .	. 675	757	630	14	675	773	38
Ward,	. 5,231	5,188	4,342	-	5,234	5,267	2,40
Ward 5, Precinct 1, .	. 4,714	890	~ 752	Dec. 14	4,717	904	30
"5, "2, .	. 4,198	875	740	14	4,204	885	25
"5, "3, .	. 3,229	989	806	14	3,232	996	38
"5, "4, .	. 3,103	1,241	1,124	14	3,105	1,246	50
" 5, " 5, .	. 1,817	1,100	943	14	1,820	1,106	43
"5, "6, .	. 1,443	874	718	14	1,445	888	30
" 5, " 7, .	. 3,310	1,055	879	14	3,312	1,071	38
Ward,	. 21,814	7,024	5,962	-	21,835	7,096	2,56
Ward 6, Precinct 1, .	. 1,707	754	619	Dec. 14	1,708	760	21
"6, "2, .	. 2,013	595	481	14	2,013	605	16

Number of Assessed Polls, Registered Voters and Persons who voted at Elections — Continued.

		***				те Е <b>ьест</b> Jov. 2, 192			CITY ELEC	Tion, 1920	
		WARI ING P			As- sessed Polls (Male).	Regis- tered Voters.	Persons who voted.	Date of Election.	As- sessed Polls (Male).	Regis- tered Voters.	Persons who voted.
Во	STON	— Co	on.								
Ward 6, P	recino	t 3,			1,630	640	489	Dec. 14	1,634	651	192
" 6,	**	4,	٠		1,642	599	483	14	1,644	610	183
6,	**	5,			1,788	841	688	14	1,791	864	275
6,	++	6,			762	709	539	14	764	718	249
6,	**	7,			1,150	1,034	879	14	1,150	1,042	333
6,	**	8,			1,537	772	645	14	1,537	778	222
6,	**	9,			1,628	966	793	14	1,631	983	292
Ward, .					13,857	6,910	5,616	-	13,872	7,011	2,122
Ward 7, Pr	ecine	t 1,			1,190	949	855	Dec. 14	1,194	973	305
7,	**	2,			2,065	966	796	14	2,065	990	260
7,	**	3,			2,322	1,021	838	14	2,324	1,044	273
7,	**	4,			2,233	1,372	1,193	14	2,237	1,389	345
7,	44	5,			2,085	1,081	915	14	2,086	1,101	260
7,	11	6,			1,891	1,002	884	14	1,894	1,023	197
7,	44	7,			1,559	1,298	1,155	14	1,560	1,309	338
7,	**	8,			1,941	1,458	1,264	14	1,944	1,484	386
7,	**	9,			1,689	1,420	1,278	14	1,690	1,447	379
Ward, .					16,975	10,567	9,178	-	16,994	10,760	2,743
Ward 8, Pr	ecine	t 1,			1,574	697	587	Dec. 14	1,574	713	163
8,	**	2,			1,560	793	712	14	1,563	823	266
** 8,	**	3,		٠,	1,635	992	894	14	1,636	1,025	300
8,	1.6	4,			979	1,257	1,154	14	980	1,299	528
·· 8,	4.4	5,			1,858	694	570	14	1,862	717	205
8,	**	6,			838	1,339	1,213	14	839	1,366	. 651
8,	44	7,			939	1,285	1,155	14	939	1,317	553
" S,	**	8,			1,506	1,717	1,381	14	1,512	1,763	532
" 8,	**	9,			1,659	1,575	1,424	14	1,661	1,641	366
Ward, .					12,548	10,349	9,090	_	12,566	10,664	3,564
Ward 9, Pr		t 1,			1,109	557	446	Dec. 14	1,109	567	207
" 9,	4.6	2,			926	511	395	14	926	519	210
9,	**	3,			861	540	442	14	861	553	190
9,	**	4,			1,050	638	523	14	1,051	653	247

Number of Assessed Polls, Registered Voters and Persons who voted at Elections — Continued.

				 AI EE						<del></del>
a					TE ELECTION 2, 1920		(	CITY ELEC	гюн, 1920.	
AND	VOTI	Ward ng Pi ts.	S RE-	As- sessed Polls (Male).	Regis- tered Voters.	Persons who voted.	Date of Election.	As- sessed Polls (Male).	Regis- tered Voters.	Persons who voted.
Во	STON	— Co	n.							
Ward 9, Pr	ecinc	t 5,		1,161	568	443	Dec. 14	1,163	578	188
9,	44	6,		1,034	629	517	14	1,035	636	236
·· 9,	44	7,		878	721	609	14	879	731	307
9,	**	8,		822	651	554	14	823	664	264
9,	"	9,		908	877	747	14	909	899	375
Ward, .				8,749	5,692	4,676	-	8,756	5,800	2,224
Ward 10, F	recin	et 1,		823	664	551	Dec. 14	823	671	253
" 10,	**	2,		800	736	626	14	801	744	282
" 10,	**	3,		917	768	661	14	918	790	278
" 10,	**	4,		836	842	730	14	837	866	308
" 10,		5,		944	864	727	14	946	880	318
" 10,	"	6,		965	965	828	14	965	987	335
" 10,	"	7,		903	933	795	14	903	945	346
" 10,	**	8,		888	795	658	14	889	812	252
" 10,	**	9,		809	852	739	14	810	871	307
Ward, .				7,885	7,419	6,315		7,892	7,566	2,679
Ward 11, P	recin	et 1,		960	515	412	Dec. 14	960	534	196
" 11,		2,		852	576	462	14	852	598	253
" 11,	**	3,		779	427	334	14	779	441	148
" 11,	**	4,		672	660	562	14	672	681	212
" 11,	**	5,		808	870	736	14	808	895	265
" 11,	**	6,		1,218	950	815	14	1,223	1,003	282
" 11,	**	7,		856	997	891	14	856	1,030	354
" 11,	**	8,		884	1,081	958	14	884	1,111	413
" 11,	**	9,		840	797	699	14	842	821	264
Ward, .				7,869	6,873	5,869	_	7,876	7,114	2,387
Ward 12, I	recir	net 1,		1,316	568	452	Dec. 14	1,316	<b>5</b> 83	134
12,	••	2,	,	853	439	348	14	853	447	147
12,	"	3,		854	642	527	14	855	651	207
" 12,	* 4	4,		781	625	516	14	783	633	176
" 12,	**	5,		895	899	778	14	895	918	302
" 12,	**	6,		827	723	601	14	827	735	208
				 	<u> </u>	<u> </u>	11	<u>'</u>	-	

Number of Assessed Polls, Registered Voters and Persons who voted at Elections — Continued.

					1			0			
Cm	TES	Wari	ng		STA N	TE ELECT	ion, 0.	<u>-</u> _	CITY ELEC	TION, 1920	
AND	Voti	ng P	RE-		As- sessed Polls (Male).	Registered Voters.	Persons who voted.	Date of Election.	As- sessed Polls (Male).	Registered Voters.	Persons who voted.
Bos	STON	— Сс	n.					i			
Ward 12, P	гесin	ct 7,			869	675	548	Dec. 14	870	689	224
" 12,		8,			1,014	778	650	14	1,015	810	250
" 12,	14	9,			885	833	701	14	885	871	350
Ward, .					8,294	6,182	5,121	-	8,299	6,337	1,998
Ward 13, P	recin	ct 1,			1,612	928	784	Dec. 14	1,614	942	186
" 13,	**	2,			1,232	808	708	14	1,233	823	133
" 13,	4.4	3,			1,225	1,153	1,015	14	1,225	1,159	205
`` 13,	**	4,			1,122	818	689	14	1,122	824	183
" 13,	* *	5,			922	864	747	14	922	869	263
" 13,	* *	6,			823	866	749	14	824	871	312
" 13,	**	7,			877	797	675	14	878	803	229
" 13,	**	8,			831	822	712	14	832	836	263
'' 13,		9,			623	611	485	14	623	618	150
Ward, .					9,267	7,667	6,564	-	9,273	7,745	1,924
Ward 14, P	recin	ct 1,			1,461	1,775	1,527	Dec. 14	1,461	1,798	497
" 14,	**	2,			792	664	531	14	794	674	227
" 14,	**	3,		.	709	. 708	568	14	709	715	235
" 14,	"	4,		.	751	888	739	14	752	907	350
" 14,	**	5,			835	1,019	880	14	836	1,038	399
" 14,	**	6,			759	879	750	14	759	888	319
" 14,	**	7,		. }	899	839	693	14	901	859	214
" 14,	**	8,			627	600	513	14	627	613	202
" 14,	**	9,			719	894	814	14	719	908	330
Ward,					7,552	8,266	7,015	-	7,558	8,400	2,773
Ward 15, Pr	ecino	et 1,			988	819	684	Dec. 14	988	838	256
" 15,	* *	2,			885	878	742	14	885	893	278
" 15,	**	3,		. [	1,070	988	832	14	1,071	1,002	313
" 15,	6.6	4,		.	973	736	644	14	974	751	239
" 15,	**	5,			875	809	714	14	875	833	229
" 15,	**	6,		.	890	876	777	14	890	888	276
" 15,	**	7,			874	781	677	14	875	792	258

Number of Assessed Polls, Registered Voters and Persons who voted at Elections — Continued.

Cities, Wards and Voting Pre- cincts.					Sta N	TE ELECTI Ov. 2, 192	ON, 0.		CITY ELEC	rion, 1920.	
AND '	Voti	ng Pi			As- sessed Polls (Male).	Regis- tered Voters.	Persons who voted.	Date of Election.	As- sessed Polls (Male).	Regis- tered Voters.	Persons who voted.
Bos	TON -	– Coi	n.								
Ward 15, Pr	ecino	t 8,			739	731	664	Dec. 14	740	746	279
" 15,	15	9,		. [	818	933	823	14	818	952	289
Ward .					8,112	7,551	6,557	-	8,116	7,695	2,417
Ward 16, Pr	ecino	et 1,			1,025	1,074	942	Dec. 14	1,025	1,101	354
" 16,	4.4	2,			812	896	794	14	813	927	313
" 16,	**	3,			818	918	813	14	819	932	278
" 16,	* *	4,			973	854	740	14	975	884	295
" 16,		5,			1,110	913	762	14	1,111	933	214
" 16,	6.6	6,			1,020	917	. 798	14	1,020	939	207
" 16,		7,			954	1,103	970	14	954	1,113	353
" 16,	**	8,			1,072	980	869	14	1,072	1,000	178
" 16,	**	9,			1,028	1,176	1,041	14	1,030	1,184	254
Ward, .					8,812	8,831	7,729	-	8,819	9,013	2,446
Ward 17, Pr	ecino	et 1,			820	751	632	Dec. 14	821	779	265
" 17,	44	2,			764	792	688	14	764	812	347
" 17,	**	3,			1,023	638	560	14	1,026	656	313
" 17,	**	4,			780	831	722	14	780	855	258
" 17,	41	5,			1,029	1,261	1,113	14	1,029	1,280	418
" 17,	41	6,			780	1,006	912	14	780	1,029	314
'' 17,	**	7,			1,231	1,329	1,172	14	1,233	1,365	433
" 17,	**	8,			759	876	753	14	759	887	273
" 17,	**	9,			988	957	836	14	988	974	304
Ward, .	٠	٠	•		8,174	8,441	7,388	-	8,180	8,637	2,925
Ward 18, Pr	ecin	et 1,			853	743	633	Dec. 14	853	765	156
" 18,		2,			1,545	880	724	14	1,547	905	106
" 18,		3,			830	875	758	14	830	920	332
118,	**	4,			820	1,016	889	14	820	1,059	338
" 18,	**	5,			733	966	855	14	735	1,008	274
" 18,		6,			918	961	833	14	920	1,013	311
" 18,	1.4	7,			903	717	600	14	903	724	227

Number of Assessed Polls, Registered Voters and Persons who voted at Elections — Continued.

Crm	CITIES, WARDS AND VOTING PRE- CINCTS.				Sta N	TE ELECTI OV. 2, 192	ON, 0.	(	CITY ELEC	rion, 1920.	
AND	VOTI:	ng Pi	RE-		As- sessed Polls. (Male).	Regis- tered Voters.	Persons who voted.	Date of Election.	As- sessed Polls. (Male).	Regis- tered Voters.	Persons who voted.
Bos	TON -	— Co	n.								
Ward 18, Pr	ecin	et 8,		.	930	960	835	Dec. 14	931	980	253
18,		9,		.	766	951	857	14	766	992	277
Ward, .	٠				8,298	8,069	6,984	-	8,305	8,366	2,274
Ward 19, Pı	ecin	et 1,			994	1,057	902	Dec. 14	995	1,076	237
'' 19,	* *	2,			742	1,148	1,013	14	942	1,175	347
19,	••	3,			1,157	905	783	14	1,157	911	157
·· 19,	4.6	4,			795	1,040	906	14	795	1,056	268
19,	**	5,			920	885	757	14	920	895	212
·· 19,		6,			810	1,060	909	14	812	1,083	350
19,	**	7,			863	877	767	14	864	907	261
19,		8,			692	1,058	949	14	692	1,077	386
·· 19,	**	9,			671	985	893	14	671	1,000	342
Ward, .					7,644	9,015	7,879	-	7,848	9,180	2,560
Ward 20, Pr	ecin	ct 1,			964	919	769	Dec. 14	964	940	205
·· 20,		2,			852	823	717	14	853	830	216
20,	**	3,			974	1,128	1,004	14	974	1,152	372
20,	**	4,			883	1,050	904	14	883	1,061	311
20,	**	5,			1,029	1,206	1,058	14	1,030	1,242	303
20,	1.6	6,			746	654	563	14	747	663	175
20,		7,			838	851	731	14	839	863	246
20,	"	8,			986	1,071	910	14	986	1,087	230
20,	**	9,		.	778	937	818	14	778	949	255
Ward, .					8,050	8,639	7,474	-	8,054	8,787	2,313
Ward 21, Pr	ecin	et 1,			1,663	1,155	965	Dec. 14	1,664	1,168	165
21,	"	2,			1,466	1,175	999	14	1,466	1,187	149
" 21,	**	3,			1,256	936	773	14	1,257	954	170
" 21,		4,			924	838	720	14	924	851	196
21,	**	5,		.	928	1,036	907	14	930	1,065	289
21,		6,			743	1,004	901	14	743	1,022	377
·· 21,		7,			771	896	800	14	771	923	273

Number of Assessed Polls, Registered Voters and Persons who voted at Elections — Continued.

C	Cities, Wards and Voting Pre- cincts.					TE ELECTI lov. 2, 192			CITY ELEC	TION, 1920	
	Vоті	NG P			As- sessed Polls. (Male).	Regis- tered Voters.	Persons who voted.	Date of Election.	As- sessed Polls. (Male).	Registered Voters.	Persons who voted.
Bos	TON	Co	n.								
Ward 21, Pr	ecin	et 8,			795	918	836	Dec. 14	796	931	374
" 21,	**	9,		.	762	749	629	14	763	771	177
Ward, .					9,308	8,707	7,530	-	9,314	8,872	2,170
Ward 22, Pr	ecin	et 1,		-	853	1,140	1,035	Dec. 14	854	1,154	465
" 22,	* *	2.			845	936	857	14	845	949	380
·· 22,	4.4	3,			968	899	794	14	970	920	390
·· 22,	**	4,		.	938	801	707	14	941	824	312
22,	* *	5.			851	1,054	946	14	851	1,075	509
·· 22,	* *	6.			889	1,029	925	14	889	1,044	485
" 22,	4.	7,			745	1,070	997	14	745	1,086	557
22,		8.			703	827	745	14	704	844	376
22,		9,			1,079	1,272	1,114	14	1.079	1,295	408
Ward, .					7,871	9,028	8,120		7,878	9,191	3,889
Ward 23, Pr	ecino	et 1,			940	1,180	1,071	Dec. 14	941	1,196	330
·· 23,	4.4	2,			855	1,062	942	14	855	1,074	352
23,	* *	3,			854	946	831	14	854	960	182
23,	**	4,			839	1,050	929	14	839	1,061	279
23,	4.4	5.			789	1,213	1,127	14	790	1,231	407
23,	* *	6.			768	1,158	1,063	14	768	1,169	427
·· 23,		7,			922	1,402	1,295	14	922	1,414	538
·· 23,	**	8,			780	1,043	948	14	781	1,059	470
" 23,	4.6	9,			908	918	805	14	908	934	198
Ward, .					7,655	9,972	9,011		7,658	10,098	3,183
Ward 24, Pr	ecino	et 1,			788	760	670	Dec. 14	788	776	235
" 24,	**	2,			924	903	802	14	924	917	210
" 24,	**	3,		.	1,012	1,071	929	14	1,013	1,084	140
24,	**	4,			707	942	857	14	707	947	210
24,	4.6	5,			1,118	1,025	904	14	1,120	1,033	200
" 24,		6,			957	1,181	1,100	14	957	1,184	269

Number of Assessed Polls, Registered Voters and Persons who voted at Elections — Continued.

	Cities, Wards and Voting Pre- cincts.				Sta N	re Election. 2, 1920	on, ).	(	CITY ELEC	rion, 1920.	
	Vote	ng Pf			As- sessed Polls (Male).	Registered Voters.	Persons who voted.	Date of Election.	As- sessed Polls (Male).	Registered Voters.	Persons who voted.
Bos	TON .	– Coi	a.								
Ward 24, P	recino	t 7,		.	956	643	549	Dec. 14	956	647	120
" 24,	**	8,			819	906	827	14	819	908	200
Ward, .					7,281	7,431	6,638	-	7,284	7,496	1,584
Ward 25, P	recino	et 1,			1,091	1,183	1,049	Dec. 14	1,091	1,200	298
" 25,	**	2,			903	985	878	14	904	1,008	306
" 25,	44	3,			923	1,155	1,036	14	924	1,176	257
" 25,	**	4,			1,040	1,045	924	14	1,040	1,071	201
" 25,	"	5,			1,075	1,014	870	14	1,076	1,036	190
" 25,	**	6,			894	1,129	1,024	14	894	1,138	254
25,	4.5	7,			860	989	867	14	860	1,005	316
" 25,	14	8,			901	990	873	14	901	1,009	315
Ward, .					7,687	8,490	7,521	-	7,690	8,643	2,137
Ward 26, P	recin	et 1,			1,093	1,073	954	Dec. 14	1,093	1,085	252
26,	**	2,			890	839	744	14	890	850	200
26,	**	3,			1,119	811	726	14	1,119	814	134
" 26,	٠٠.	4,			866	1,160	1,053	14	866	1,179	467
·· 26,	**	5,			986	1,225	1,096	14	987	1,252	305
26,	**	6,			952	1,142	1,016	14	952	1,155	332
Ward, .					5,906	6,250	5,589	-	5,907	6,335	1,690
City, .					238,542	199,926	172,868	-	238,931	203,666	62,187
	Вкос	KTON									
Ward 1, Pr	recinc	t A,			1,615	1,138	996	Dec. 7	1,620	1,319	1,091
" 1,	**	В,			868	1,322	1,175	7	870	1,415	1,171
" 1,	**	C,			1,021	1,287	1,177	7	1,022	1,379	1,129
" 2,	**	Α,			1,081	1,037	869	7	1,083	1,120	922
·· 2,	**	В,			943	1,230	1,105	7	944	1,332	1,162
·· 2,	**	С,			825	1,166	1,087	7	828	1,253	1,090
" 3,		Α,			1,140	1,328	1,140	7	1,141	1,418	1,185
" 3,	"	В,			1,110	1,343	1,216	7	1,114	1,440	1,229
" 3,	**	С,			897	1,243	1,113	7	900	1,319	1,120
" 4,	6.4	Α,			1,076	1,107	953	7	1,080	1,286	1,124
" 4,	**	В,			1,151	1,325	1,174	7	1,153	1,423	1,223
					·		<u> </u>	1	<del></del>		

Number of Assessed Polls, Registered Voters and Persons who voted at Elections — Continued.

_						A1 131			emucu.			
	C	mire	WARI	ng			TE ELECT			City Elec	TION, 1920	).
	AND	· Vot	ING P	RE-	•	As- sessed Polls (Male).	Registered Voters.	Persons who voted.	Date of Election.	As- sessed Polls (Malc).	Registered Voters.	Persons who voted.
	Bro	OCKTO	n — (	Con.								
War	d 5, P	recin	ct A,			1,379	1,087	940	Dec. 7	1,384	1,204	1,046
	5,	44	В,			1,068	1,142	944	7	1,071	1,265	1,083
"	6,	**	Α,			1,207	1,001	854	7	1,212	1,121	995
"	6,	44	В,			1,681	991	872	7	1,683	1,123	990
44	6,	44	C,			872	1,028	924	7	876	1,119	976
**	7,	**	Α,			1,262	1,307	1,161	7	1,262	1,421	1,210
**	7,	**	В,			887	1,089	941	7	890	1,191	980
**	7,	**	C,			1,219	1,309	1,182	7	1,220	1,416	1,234
Ci	ty, .					21,302	22,480	19,823	-	21,353	24,564	20,960
			RIDGE									
	d 1, P			•	٠	793	326	234	Dec. 7	793	347	255
**	1,	**	2,	•		936	464	386	7	936	483	365
**	2,	14	1,	٠	•	1,163	593	431	7	1,163	600	274
**	2,	14	2,		٠	751	461	341	7	751	478	207
**	3,	"	1,			919	344	276	7	919	347	246
**	3,	"	2,	٠		670	362	267	7	670	379	. 303
**	3,	"	3,			834	537	411	. 7	834	593	324
**	3,	**	4,			707	508	408	7	707	517	343
44	4,	44	1,		. }	652	289	220	7	652	304	183
**	4,	**	2,			797	733	641	7	797	735	450
**	4,	**	3,			8 <b>0</b> 8	589	526	7	808	599	405
**	4,	"	4,			948	837	734	7	948	860	507
**	5,	**	1,			799	778	647	7	799	792	482
**	5,	**	2,			702	827	737	7	702	854	569
**	5,	"	3,			985	1,494	1,372	7	985	1,548	1,046
**	5,	**	4,			1,019	1,205	1,088	7	1, <b>0</b> 19	1,204	702
**	6,	**	1,			1,333	<b>52</b> 8	444	7	1,333	526	223
**	6,	**	2,		.	1,232	905	781	7	1,232	9 <b>0</b> 8	412
**	6,	"	3,			945	909	780	7	945	918	481
**	6,	**	4,			962	1,195	1,018	7	962	1,190	730
**	7,	**	1,		.	1,068	964	836	7	1,068	973	534
**	7,	**	2,		.	888	840	709	7	888	863	559
**	7,	**	3,		.	958	1,135	981	7	958	1,146	640
44	7,	**	4,		.	1,039	902	762	7	1,039	902	490
							1	i	1			

Number of Assessed Polls, Registered Voters and Persons who voted at Elections — Continued.

Cities, Wards		TE ELECTI OV. 2, 192			CITY ELEC	TION, 1920	
AND VOTING PRE- CINCTS.	As- sessed Polls (Male).	Regis- tered Voters.	Persons who voted.	Date of Election.	As- sessed Polls (Male).	Regis- tered Voters.	Persons who voted.
Cambridge — Con.							
Ward 8, Precinct 1,	1,000	1,404	1,204	Dec. 7	1,000	1,404	877
" 8, " 2,	1,109	1,510	1,360	7	1,109	1,531	898
. 8, . 3,	797	863	709	7	797	886	665
"9, "1,	1,206	1,786	1,528	7	1,206	1,780	887
9, 2,	871	1,391	1,188	7	871	1,382	943
9, 3,	1,079	1,398	1,188	7	1,079	1,413	828
"9, "4,	592	641	525	7	592	645	377
" 10, " 1,	907	1,435	1,291	7	907	1,429	806
" 10, " 2,	790	1,245	1,082	7	790	1,222	698
" 10, " 3,	962	973	765	7	962	997	537
"11, "1,	1,084	1,393	1,213	7	1,084	1,383	777
"11, "2,	1,171	1,350	1,122	7	1,171	1,354	871
" 11, " 3,	1,049	1,062	894	7	1,049	1,059	750
City,	34,525	34,176	29,099	-	34,525	34,551	20,644
Chelsea.							
Ward 1, Precinct 1,	1,392	554	429	Dec. 14	1,401	604	475
" 1, " 2,	1,070	808	677	14	1,076	885	768
" 2, " 1,	2,089	649	523	14	2,096	735	607
·· 2, ·· 2,	1,736	660	526	14	1,743	718	556
" 3, " 1,	1,375	1,352	1,151	14	1,386	1,482	1,187
" 3, " 2,	1,187	1,000	830 °	14	1,196	1,099	918
"4, "1,	655	358	283	14	658	394	335
"4, "2,	1,325	1,043	886	14	1,335	1,163	981
" 5, " 1,	1,558	1,545	1,298	14	1,579	1,619	1,256
" 5, " 2,	1,089	1,084	1,060	14	1,091	1,168	1,016
City,	13,476	9,053	7,663	-	13,561	9,867	8,099
Снісорее.							
Ward 1,	1,096	473	386	Dec. 7	1,087	481	309
	1,042	1,098	896	7	1,044	1,105	754
. 3,	1,338	549	434	7	1,345	558	361
" 4, Precinct A,	826	918	814	7	831	979	670
" 4, " B,	698	529	445	7	703	526	288

Number of Assessed Polls, Registered Voters and Persons who voted at Elections — Continued.

	1						
G W	STA N	TE ELECTI OV 2, 1920	on,	(	TITY ELEC	rion, 1920	
CITIES, WARDS AND VOTING PRE- CINCTS.	As- sessed Polls (Male).	Regis- tered Voters.	Persons who voted.	Date of Elec- tion.	As- sessed Polls (Male).	Regis- tered Voters.	Persons who voted.
CHICOPEE — Con.							
Ward 5,	1,746	1,541	1,319	Dec. 7	1,785	1,573	793
	970	736	636	7	979	734	439
" 7, Precinct A,	1,633	1,223	1,004	7	1,640	1,229	705
" 7, " В,	482	380	285	7	488	382	153
City,	9,831	7,447	6,219	-	9,902	7,567	4,472
EVERETT.							
Ward 1,	1,228	923	735	Dec. 14	1,295	960	879
" 2, Precinct 1,	1,341	1,180	1,011	14	1,375	1,205	913
" 2, " 2,	872	962	814	14	908	991	771
"3, "1,	1,561	1,859	1,537	14	1,622	1,930	1,482
"3, "2,	1,574	1,597	1,367	14	1,640	1,633	1,211
"4,	2,029	1,916	1,615	. 14	2,057	1,958	1,484
"5,	1,461	1,277	1,035	14	1,510	1,306	1,015
" 6, Precinct 1,	968	1,307	1,128	14	1,003	1,362	1,121
"6, "2,	927	1,044	839	14	967	1,083	825
City,	11,961	12,065	10,081	-	12,377	12,428	9,701
FALL RIVER.							
Ward 1, Precinct A,	1,851	1,474	1,284	Dec. 7	1,851	1,635	1,414
"1, "B,	2,075	1,411	1,220	7	2,075	1,612	1,428
"1, "C,	1,163	1,623	1,439	7	1,163	1,819	1,603
"1, "D,	1,276	1,387	1,192	7	1,276	1,553	1,350
" 2, " A,	1,288	968	843	7	1,288	1,084	995
" 2, " В,	1,243	1,042	934	7	1,243	1,165	1,058
" 2, " C,	1,133	1,425	1,263	7	1,133	1,593	1,424
" 3, " A,	2,530	1,287	1,140	7	2,530	1,451	1,302
" 3, " В,	1,089	533	450	7	1,089	592	530
"4, "A,	1,200	877	747	7	1,200	982	869
"4, "В,	1,159	1,289	1,107	7	1,159	1,421	1,266
"4, "C,	964	1,329	1,137	7	964	1,458	1,291
"5, "A,	1,517	983	847	7	1,517	1,109	993
" 5, " B,	1,819	995	834	7	1,819	1,098	963
"6, "A,	1,587	1,151	1,001	7	1,587	1,295	1,156

Number of Assessed Polls, Registered Voters and Persons who voted at Elections — Continued.

	STA	те Елест	ON.		~ 5		
CITIES, WARDS	N	lov. 2, 192	0.		CITY ELEC	TION, 1920	
AND VOTING PRE- CINCTS.	As- sessed Polls (Male).	Regis- tered Voters.	Persons who voted.	Date of Election.	As- sessed Polls (Male).	Regis- tered Voters.	Persons who voted.
FALL RIVER - Con.							
Ward 6, Precinct B,	2,097	986	840	Dec. 7	2,097	1,121	991
" 6, " C,	1,213	1,300	1,140	7	1,213	1,440	1,286
" 7, " A,	1,074	670	576	7	1,074	738	617
"7, "В,	1,061	1,420	1,255	7	1,061	1,572	1,317
" 8, " A,	1,429	1,671	1,516	7	1,429	1,851	1,640
" 8, " B,	1,090	1,776	1,579	7	1,090	1,856	1,536
" 8, " C,	631	835	734	7	631	904	781
" 9, " A,	1,237	1,934	1,660	7	1,237	2,058	1,735
"9, "В,	1,332	958	785	7	1,332	1,072	870
" 9, " C,	1,520	888	758	7	1,520	1,033	919
City,	34,578	30,212	26,281	-	34,578	33,512	29,334
Fitchburg.							
Ward 1,	1,894	2,482	2,116	Dec. 7	1,933	2,510	2,057
" 2, Precinct A,	1,434	1,338	1,154	7	1,474	1,380	1,077
" 2, " B,	1,885	1,286	1,150	7	1,933	1,309	1,100
" 3,	1,667	1,696	1,522	7	1,723	1,747	1,440
" 4,	1,546	1,739	1,573	7	1,573	1,763	1,388
" 5,	1,290	1,762	1,532	7	1,317	1,774	1,370
" 6	2,191	2,526	2,109	7	2,231	2,555	1,959
City,	11,907	12,829	11,156	-	12,184	13,038	10,391
GLOUCESTER.			0.4		000	1 040	704
Ward 1,	825	1,004	841	Dec. 7	826	1,043	794
" 2,	1,413	1,147	856	7	1,414	1,237	950
" 3,	1,195	1,006	763	7	1,199 716	1,064 715	776 498
4,	882	670	511		1,228	}	
" 5,	1,224	1,232	1,082	7 7	712	1,360 800	1,038 620
o, riecinco i,	711	765	657	7	298	423	337
" 6, " 2,	298	408	360	7	518	423	359
', ' ' '	518	462	403	7		102	
" 8, Precinct 1,	95	99	91	1	95		66 209
" 8, " 2,	250	277	263	7	251 170	306 208	163
"8, "3,	169	233	178	7	7,427	7,735	5,810
City,	7,580	7,303	6,005		1,421	1,100	5,010

Number of Assessed Polls, Registered Voters and Persons who voted at Elections — Continued.

		~	. 17	I7			TE ELECTI OV. 2, 1920		(	CITY ELEC	rion, 1920.	
		CITIES VD VC CI		g Pr		As- sessed Polls (Male).	Registered Voters.	Persons who voted.	Date of Election.	As- sessed Polls (Male).	Regis- tered Voters.	Persons who voted.
		Hav	ER	HILL.								
Ward	11,					1,391	1,093	939	Dec. 7	1,391	1,126	687
14	2,					940	1,273	1,141	7	940	1,294	858
"	3,					1,092	829	697	7	1,092	845	534
"	4,	Preci	$_{ m nct}$	1,		873	1,137	1,016	7	873	1,156	717
**	4,	**		2,		69 <b>0</b>	872	750	7	690	892	589
**	5,	•	•	1,		1,543	705	594	7	1,543	733	435
**	5,	**	ı	2,		1,658	1,274	1,077	7	1,658	1,302	847
**	5,	•	•	3,		2,111	1,532	1,306	7	2,111	1,574	994
**	6,	41	•	1,		1,113	1,774	1,581	7	1,113	1,804	1,152
**	6,	•	•	2,		713	883	807	7	713	909	595
**	6,			3,		1,034	1,591	1,460	7	1,034	1,619	1,067
44	7,	4	•	1,		1,130	1,703	1,544	7	1,130	1,720	962
44	7,	4	•	2,		1,302	1,748	1,662	7	1,302	1,780	1,164
Ci	ty,					15,590	16,414	14,574	-	15,590	16,754	10,601
		Но	LYC	OKE.								
War	d 1,	Prec	inct	Α,		1,273	799	665	Dec. 7	1,278	827	- 674
**	1,			В,		1,285	1,076	914	7	1,288	1,121	872
44	2,		•	Α,		1,469	988	855	7	1,472	1,050	778
**	2,	•	•	В,		1,100	694	617	7	1,103	745	595
**	3,	4		A,		659	963	837	7	659	980	650
**	3,	. •	•	В,		1,278	956	806	7	1,280	1,002	731
**	3,		•	С,		606	832	717	7	607	844	503
**	3,	•	•	D,		673	1,004	862	7	674	1,017	678
"	4,	. '	•	Α,		1,211	390	340	7	1,212	396	325
**	4,	, '		В,		810	548	476	7	811	568	471
**	5,	٠ ،	•	A,		879	1,038	899	7	881	1,059	741
**	5	, '	•	В,		872	1,177	1,050	7	875	1,198	828
**	6,	, '	•	A,		1,168	1,196	1,011	7	1,170	1,236	842
**	6,	, '	•	В,		1,329	1,325	1,201	7	1,335	1,382	1,135
**	7,	, '	•	Α,		720	1,075	1,225	7	721	1,349	925
**	7,	, '	•	В,		591	989	760	7	592	1,000	548
**	7	, '	•	C,		745	1,153	958	7	747	1,165	772
**	7,	, '	•	D,		802	1,297	1,105	7	802	1,307	841
C	ity,					17,470	17,500	15,298	-	17,507	18,246	12,909

Number of Assessed Polls, Registered Voters and Persons who voted at Elections — Continued.

				те Е <b>ь</b> есті Iov. 2, 192		•	City Elec	TION, 1920	
AND	TIES, WARI VOTING P CINCTS.	RE-	As- sessed Polls (Male).	Regis- tered Voters.	Persons who voted.	Date of Election.	As- sessed Polls (Male).	Regis- tered Voters.	Persons who voted.
L	AWRENCE.								
Ward 1, Pr	ecinct 1,		1,281	1,488	1,350	Dec. 14	1,290	1,544	1,164
" 1,	" 2,		1,302	506	434	14	1,310	538	421
" 1,	" 3,		1,229	1,342	1,207	14	1,233	1,360	987
" 2,	" 4,		981	635	556	14	994	659	451
2,	" 5,		1,117	1,143	1,013	14	1,124	1,174	905
·· 2,	" 6,		1,153	1,751	1,571	14	1,154	1,794	1,443
" 3,	" 7,		983	704	591	14	993	722	552
" 3,	" 8,		613	462	390	14	616	472	361
" 3,	" 9,		1,131	1,390	1,194	14	1,136	1,427	1,198
" 4,	" 10,		1,194	496	411	14	1,198	508	389
" 4,	" 11,		960	1,025	916	14	966	1,049	805
" 4,	" 12,		1,244	1,258	1,128	14	1,252	1,286	1,045
" 5,	" 13,		1,873	1,448	1,289	14	1,881	1,486	1,126
" 5,	" 14,		1,386	1,684	1,536	14	1,392	1,714	1,254
" 5,	" 15,		1,379	1,434	1,282	14	1,389	1,471	1,141
" 6,	·· 16,		1,365	1,468	1,290	14	1,372	1,521	1,199
" 6,	17,		1,244	1,251	1,122	14	1,248	1,288	1,054
" 6,	" 18,		928	972	838	14	930	983	732
" 6,	·· 19,		1,015	1,316	1,209	14	1,019	1,334	1,078
City, .			22,378	21,773	19,327	_	22,497	22,330	17,305
Lı	EOMINSTER								
Ward 1,			875	990	894	Dec. 7	909	992	318
·· 2,			1,701	1,177	1,054	7	1,757	1,195	388
" 3,			1,244	1,119	971	7	1,289	1,134	605
" 4,			845	1,004	920	7	874	1,009	420
" 5,			1,192	1,609	1,459	7	1,318	1,618	726
City, .			5, 857	5,899	5,298	-	6,147	5,948	2,457
	Lowell.								
Ward 1, Pr	ecinct 1,		1,248	665	563	Dec. 14	1,256	714	433
" 1,	" 2,		982	1,273	1,138	14	989	1,330	971
" 1,	" 3,		766	1,196	1,074	14	772	1,245	850
" 2,	" 1,		1,557	478	420	14	1,565	531	357

Number of Assessed Polls, Registered Voters and Persons who voted at Elections — Continued.

_					AI EL		Con					
		TIES,	Wan	ne.	Sta N	те Е <b>L</b> есті ov. 2, 192	on, 0.	CITY ELECTION, 1920.				
		CINC	ing P		As- sessed Polls. (Male).	Regis- tered Voters.	Persons who voted.	Date of Election.	As- sessed Polls. (Male).	Regis- tered Voters.	Persons who voted.	
	Lo	WELL	— C	on,								
Ward	2, P	recine	et 2,		1,293	475	420	Dec. 14	1,295	498	370	
••	2,	**	3,		1,007	742	648	14	1,014	809	639	
**	3,	**	1,		1,542	1,149	989	14	1,551	1,248	795	
**	3,	**	2,		1,577	1,326	1,164	14	1,577	1,416	878	
**	3,	**	3,		1,151	1,618	1,432	14	1,149	1,685	1,156	
**	4,	**	1,		787	579	496	14	788	603	414	
**	4,	14	2,		770	800	690	14	772	841	635	
••	4,	**	3,		758	962	807	14	762	1,008	683	
**	5,	**	1,		1,029	435	372	14	1,032	453	296	
	5,	**	2,		605	570	492	14	604	614	443	
+4	5,	**	3,		1,035	972	875	14	1,036	1,026	758	
**	6,	"	1,		2,638	1,438	1,271	14	2,644	1,654	1,058	
44	6,	**	2,		1,440	1,070	918	14	1,444	1,143	756	
**	6,	**	3,		1,680	1,296	1,136	14	1,682	1,362	837	
**	7,	**	1,		948	1,279	1,109	14	954	1,392	876	
**	7,	"	2,		840	1,115	957	14	850	1,222	- 864	
**	7,	**	3,		1,393	1,542	1,373	14	1,396	1,699	1,120	
**	8,	**	1,		1,343	1,941	1,740	14	1,343	1,994	1,378	
**	8,	**	2,		1,176	1,625	1,448	14	1,179	1,692	1,109	
**	8,	**	3,		1,058	1,080	933	14	1,061	1,159	678	
**	9,	**	1,		·876	1,212	1,061	14	876	1,287	883	
**	9,	**	2,		697	1,150	1,034	14	698	1,200	825	
44	9,	**	3,		1,043	1,527	1,342	14	1,049	1,554	1,022	
**	9,	**	4,		455	480	441	14	454	498	312	
Cit	у, .				31,694	29,995	26,343	-	31,792	31,877	21,396	
		Ly	NN.									
Ward	l 1,				1,048	1,407	1,286	Dec. 14	1,048	1,410	384	
	2, F	recin	ct 1,		1,075	1,459	1,286	14	1,075	1,457	490	
**	2,	**	2,		860	1,085	978	14	860	1,095	360	
**	3,	**	1,		970	1,565	1,428	14	970	1,565	726	
**	3,	**	2,		898	1,363	1,248	14	898	1,366	557	
**	3,	**	3,		1,134	1,367	1,184	14	1,134	1,377	534	
**	3,	**	4,		1,079	1,494	1,344	14	1,079	1,494	656	

Number of Assessed Polls, Registered Voters and Persons who voted at Elections — Continued.

								re Election 2, 1920		(	CITY ELECT	rion, 1920.	
	AN	CITIES, D VOT CIN	WA ING CTS.	RDS PR	; E÷		As- sessed Polls. (Male).	Registered Voters.	Persons who voted.	Date of Election.	As- sessed Polls. (Male).	Registered Voters.	Persons who voted.
		Lynn	— C	on.									
Ward	13,	Precin	ct 5,			.	1,035	1,216	1,091	Dec. 14	1,035	1,220	397
"	3,	**	6,			.	920	1,186	1,057	14	920	1,188	477
**	4,	"	1,			.	1,386	1,875	1,668	14	1,386	1,880	709
**	4,	"	2,				1,180	1,223	1,051	14	1,180	1,238	390
44	4,	**	3,				1,944	885	747	14	1,944	908	292
"	4,	**	4,				1,141	1,340	1,212	14	1,141	1,346	573
44	4,	**	5,				757	1,011	918	14	757	1,016	554
44	5,	**	1,				959	554	526	14	959	556	197
**	5,	4.4	2,			. ]	2,136	1,177	975	14	2,136	1,190	438
44	5,	44	3,			.	1,114	1,563	1,280	14	1,114	1,572	614
44	5,	**	4,				1,571	2,085	1,806	14	1,571	2,093	781
**	5,	**	5,	,			690	991	889	14	690	994	423
44	6,	**	1,	,			1,517	1,188	1,034	14	1,517	1,192	275
44	6,	**	2	,			1,873	1,616	1,432	14	1,873	1,620	337
41	6,	**	3	,			1,243	1,480	1,334	14	1,243	1,486	527
"	6,	**	4	,			1,016	1,227	1,091	14	1,016	1,232	427
44	6,	**	5	,			1,570	1,160	1,029	14	1,570	1,170	306
44	7,	**	1				932	1,167	1,047	14	932	1,176	811
**	7,	**	2	,			592	787	713	14	592	794	505
Ci	ty,						30,640	33,471	29,654	-	30,640	33,635	12,740
		Ма	LDE:	v.									
War	d 1,	Precin	ct 1				1,168	1,692	1,523	Dec. 14	1,192	1,687	869
"	1,	44	2				665	827	756	14	676	836	522
**	2,	**	1	,			1,002	1,079	956	14	1,008	1,087	502
**	2,	**	2				861	769	676	14	867	763	362
"	3,	"	1			٠.	950	1,519	1,399	14	972	1,498	841
**	3,	**	2	,			825	1,174	1,029	14	832	1,156	704
41	4,		1	,			762	972	880	14	775	985	510
**	4,		2				1,016	965	834	14	1,026	957	498
	5,	"	1	,			1,191	1,553	1,419	14	1,209	1,559	811
**	5,			2,			1,053	1,049	901	14	1,071	1,053	496
**	6,	**		١,			1,580	1,629	1,459	14	1,587	1,635	743
44	6,			2,			786	793	722	14	794	807	311

Number of Assessed Polls, Registered Voters and Persons who voted at Elections — Continued.

Q W		STA N	TE ELECTI Iov. 2, 192	on, 0.	CITY ELECTION, 1920.				
CITIES, WARDS AND VOTING PRE CINCTS.	; <b>-</b>	As- sessed Polls (Male).	Regis- tered Voters.	Persons who voted.	Date of Election.	As- sessed Polls (Male).	Regis- tered Voters.	Persons who voted.	
Malden - Con.									
Ward 7, Precinct 1,		1,406	1,006	851	Dec. 14	1,422	998	446	
" 7, " 2,		1,353	575	495	14	1,366	578	317	
City,		14,618	15,602	13,900	-	14,797	15,599	7,932	
Marlborough.		-90-							
Ward 1,		555	942	837	Dec. 7	555	978	853	
" 2,		570	874	780	7	570	884	763	
" 3,		542	887	769	7	542	914	785	
"4,		614	923	818	7	614	928	804	
"5,		506	843	770	7	506	865	710	
"6,		508	842	763	7	508	872	762	
"7,		542	921	846	7	542	930	787	
City,		3,837	6,232	5,583	_	3,837	6,371	5,464	
Medford.									
Ward 1,		1,731	1,962	1,698	Dec. 14	1,643	2,060	1,437	
" 2,		1,493	1,817	1,600	14	1,495	1,882	1,370	
" 3, Precinct 1,		1	1,462	1.277	14	)	1,500	1,153	
" 3, " 2,		1,209	288	245	14	1,210	287	216	
" 4, " 1,		1	1,135	1,015	14	899	1,184	902	
"4, "2,		1,696	1,046	922	14	797	1,044	780	
" 5, " 1,		)	1,196	1,053	14	1,127	1,270	861	
" 5, " 2,		2,685	1,438	1,270	14	1,561	1,563	1,151	
" 6, " 1,		1	2,041	1,864	14	1,423	2,101	1,667	
"6, "2,		2,142	932	862	14	720	951	636	
" 7, " 1,		)	330	293	14	)	γ 3 <b>4</b> 0	261	
" 7, " 2,		847	618	527	14	848	642	486	
City,		11,803	14,265	12,626	-	11,723	14,824	10,920	
Melrose.									
Ward 1,		721	1,143	1,080	Dec. 14	617	1,151	654	
. 2,		899	1,305	1,209	14	780	1,307	790	
" 3, Precinct 1,		h _	<b>540</b>	505	14	)	<b>∫</b> 541	361	
" 3, " 2,		764	544	477	14	649	549	347	
٠٠ 4,		623	1,033	947	14	544	1.037	692	

Number of Assessed Polls, Registered Voters and Persons who voted at Elections — Continued.

	Sta N	TE ELECTION OV. 2, 1920	on,		CITY ELEC	rion, 1920.	
CITIES, WARDS AND VOTING PRE- CINCTS.	As- sessed Polls (Male).	Registered Voters.	Persons who voted.	Date of Election.	As- sessed Polls (Male).	Registered Voters.	Persons who voted.
Melrose — Con.							
Ward 5,	694	896	808	Dec. 14	595	897	540
6,	801	1,160	1,048	14	699	1,164	802
" 7, Precinct 1,	)	816	710	14	} 701	∫ 811	569
" 7, " 2,	819	176	146	14		176	99
City,	5,321	7,613	6,930	-	4,585	7,633	4,854
Methuen.*							
Ward 1,	689	996	920	Dec. 7	689	1,014	494
	835	1,189	1,106	7	835	1,211	621
" 3,	872	1,120	982	7	872	1,122	626
"4,	441	575	516	7	441	603	319
5,	887	1,192	1,084	7	887	1,215	863
City,	3,724	5,072	4,608	_	3,724	5,165	2,923
New Bedford.							
Ward 1, Precinct 1,	2,216	1,697	1,496	Dec. 7	2,225	1,755	1,358
" 1, " 2,	2,118	1,497	1,344	7	2,124	1,571	1,299
"1, "3,	2,160	1,179	1,057	7	2,172	1,227	1,040
1, 4,	1,796	1,057	924	7	1,804	1,086	907
·· 2, ·· 5,	2,609	805	687	7	2,627	841	684
" 2, " 6,	1,218	934	812	7	1,228	1,003	854
" 2, " 7,	1,199	1,349	1,198	7	1,203	1,416	1,160
2, 8,	1,013	1,183	1,025	7	1,023	1,250	980
·· 3, ·· 9,	1,443	1,061	888	7	1,450	1,124	871
" 3, " 10,	734	1,188	1,064	7	735	1,224	985
" 3, " 11,	818	1,102	929	7	818	1,140	895
" 3, " 12,	982	1,016	887	7	982	1,069	845
"4, "13,	1,450	1,111	940	7	1,466	1,188	908
·· 4, ·· 14,	738	821	735	7	743	858	673
" 4, " 15,	908	1,118	961	7	910	1,171	895
4, 16,	940	1,197	1,060	1 7	942	1,245	948
5, 17,	2,585	944	763		2,612	986	735
5, 18,	1,089	1,201	1,039		1,098	1,232	98
5, 19,	781	962	850	1 :	7 785	989	796

<sup>\*</sup> Charter declared unconstitutional by Supreme Court, Jan. 7, 1921.

Number of Assessed Polls, Registered Voters and Persons who voted at Elections — Continued.

	Sta N	TE ELECTI Ov. 2, 1920	on,	(	CITY ELEC	rion, 1920.	
Cities, Wards and Voting Pre- cincts.	As- sessed Polls (Male).	Regis- tered Voters.	Persons who voted.	Date of Election.	As- sessed Polls (Malc).	Registered Voters.	Persons who voted.
New Bedford — Con.							
Ward 5, Precinct 20,	1,002	1,261	1,116	Dec. 7	1,009	1,337	1,063
" 6, " 21,	2,223	855	741	7	2,236	887	752
" 6, " 22,	2,297	1,298	1,152	7	2,309	1,349	1,171
"6, "23,	2,173	882	771	7	2,183	917	794
" 6, " 24,	1,512	1,561	1,389	7	1,519	1,605	1,348
City,	36,004	27,279	23,828	-	36,203	28,470	22,942
NEWBURYPORT.							
Ward 1,	749	941	767	Dec. 7	749	950	328
	1,047	1,134	941	7	1,047	1,140	364
" 3,	722	853	679	7	722	859	337
"4,	715	877	717	7	715	878	333
	749	1,063	882	7	740	1,066	468
" 6,	729	1,019	858	7	729	1,024	333
City,	4,711	5,887	4,844	_	4,702	5,917	2,163
NEWTON.							
Ward 1, Precinct 1,	650	555	505	Dec. 14	655	550	130
"1, "2,	859	1,115	1,065	· 14	869	1,166	242
" 2, " 1,	873	1,301	1,202	14	882	1,306	233
· · 2, · · · 2, · · ·	880	1,498	1,354	14	889	1,450	307
" 2, " 3,	636	466	415	14	648	468	122
" 3, " 1,	1,344	1,678	1,538	14	1,362	1,675	371
"3, "2,	675	1,136	1,036	14	679	1,124	316
"4, "1,	1,288	1,844	1,704	14	1,293	1,842	1,022
" 4, " 2,	191	221	198	14	192	222	146
" 5, " 1,	860	787	695	14	865	784	150
"5, "2,	1,159	1,749	1,614	14	1,162	1,736	250
" 5, " 3,	421	734	687	14	423	738	114
"6, "1,	953	1,544	1,449	` 14	966	1,519	291
" 6, " 2,	773	1,024	940	14	793	1,020	243
"6, "3,	402	550	505	14	407	548	123
" 7, " 1,	1,369	1,957	1,792	14	1,380	1,948	417
City,	13,333	18,159	16,699	-	13,465	18,096	4,477

Number of Assessed Polls, Registered Voters and Persons who voted at Elections — Continued.

0				Sta N	TE ELECTI OV. 2, 192	on, ).	CITY ELECTION, 1920.				
AND V	ES, I		E-	As- sessed Polls (Male).	Regis- tered Voters.	Persons who voted.	Date of Election.	As- sessed Polls (Male).	Regis- tered Voters.	Persons who voted.	
Nor	тн .	Adams	š.								
Ward 1,				718	953	834	Dec. 14	718	961	587	
2,				754	825	714	14	756	854	593	
" 3,				729	979	877	14	729	986	673	
" 4,				1,033	993	857	14	1,033	995	668	
" 5,				909	1,265	1,128	14	910	1,283	849	
" 6,				900	842	721	14	901	846	570	
" 7,				832	774	639	14	834	796	539	
City, .				5,875	6,631	5,770	-	5,881	6,721	4,479	
Non	тна	MPTON	ξ.								
Ward 1,				773	1,033	900	Dec. 7	773	1,080	839	
·· 2,				527	1,307	1,162	7	527	1,383	954	
" 3,				1,014	1,287	1,156	7	1,014	1,361	1,004	
" 4,				658	977	910	7	658	1,026	732	
5,				626	957	831	7	626	1,019	743	
" 6,				584	965	861	7	584	993	781	
7,				489	611	541	7	489	620	473	
City, .				4,671	7,137	6,361	-	4,671	7,482	5,526	
P	EAB	ODY.									
Ward 1,				814	975	878	Dec. 7	814	1,044	938	
2,				1,199	963	880	7	1,186	1,016	910	
" 3,				728	991	921	7	727	1,059	971	
1. 4,				1,661	782	698	7	1,653	841	757	
5.				1,092	958	886	7	1,089	996	902	
., 6,				966	1,227	1,134	7	946	1,290	1,170	
City, .				6,460	5,896	5,397	-	6,415	6,246	5,648	
Pı	TTSE	TELD.									
Ward 1, Pre	cinc	t A,		1,028	803	708	Dec. 7	1,030	871	711	
" 1,		В,		868	954	848	7	869	1,018	822	
" 2,	14	Α,		1,034	1,141	999	7	1,038	1,238	744	
·· 2,		В,		1,015	1,305	1,179	7	1,016	1,437	1,164	
" 3,	4.4	Α,		741	1,123	992	7	741	1,165	951	
" 3,		В,		1,157	1,017	840	7	1,158	1,037	744	

Number of Assessed Polls, Registered Voters and Persons who voted AT ELECTIONS — Continued.

C		Sta N	те Ецест Iov. 2, 192	ion, 0.		CITY ELEC	TION, 1920	
Cities, Wards and Voting Pre- cincts,		As- sessed Polls (Male).	Regis- tered Voters.	Persons who voted.	Date of Election.	As- sessed Polls (Male).	Regis- tered Voters.	Persons who voted.
Pittsfield — Cor	1.							
Ward 4, Precinct A, .		786	1,265	1,151	Dec. 7	789	1,276	908
"4, "В, .		861	1,333	1,228	7	861	1,351	995
" 5, " A, .		797	1,016	912	7	798	1,063	827
" 5, " В, .		909	1,045	931	7	909	1,094	830
" 6, " A, .		886	1,114	980	7	889	1,149	872
" 6, " В, .		860	684	609	7	865	720	542
" 7, " A, .		794	865	738	7	800	916	707
"7, "В, .		938	1,017	864	7	941	1,109	891
City,		12,674	14,682	12,979	-	12,704	15,444	11,708
QUINCY.								
Ward 1, Precinct 1,		1,135	1,284	1,148	Dec. 7	1,139	1,343	1,144
" <b>1</b> , " 2, .		1,884	1,909	1,722	7	1,894	2,069	1,700
" 2, " 1, .		1,450	754	628	7	1,457	796	597
" 2, " 2, .		1,299	1,025	889	7	1,300	1,085	873
" 3, " 1, .		1,207	1,241	1,100	7	1,216	1,335	1,155
" 3, " 2, .		1,071	704	635	7	1,071	751	. 668
"4, "1, .		712	864	768	7	717	887	798
"4, "2, .		1,023	725	626	7	1,027	762	672
" 5, " 1, .		1,344	1,782	1,616	7	1,347	1,817	1,351
" 5, " 2, .		1,677	2,130	1,972	7	1,682	2,157	1,619
" 6, " 1, .		1,186	1,335	1,215	7	1,190	1,351	1,075
" 6, " 2, .		1,067	1,155	1,042	7	1,069	1,173	932
City,	٠,	15,055	14,908	13,361	_	15,109	15,526	12,584
Revere.								
Ward 1,		1,531	1,912	1,545	Dec. 14	1,539	2,060	1,067
" 2,		2,373	1,947	1,597	14	2,388	2,205	1,219
" 3,		1,989	1,888	1,588	14	2,002	2,120	1,411
"4,		1,894	1,823	1,450	14	1,882	2,044	1,120
		738	749	631	14	743	846	622
City,		8,525	8,319	6,811	-	8,554	9,275	5,439
SALEM.				,				
Ward 1, Precinct 1,	•	802	709	606	Dec. 7	810	736	651
" 1, " 2, .		935	722	589	7	941	765	644

Number of Assessed Polls, Registered Voters and Persons who voted at Elections — Continued.

_				AT EL	201101112	Con	н					
		~	117			STA N	те Ецест Jov. 2, 192	ion, 0.		CITY ELEC	TION, 1920	
	AN	id Vo	, War ting I ncts.	DS PRE-		As- sessed Polls (Male).	Regis- tered Voters.	Persons who voted.	Date of Election.	As- sessed Polis (Male).	Regis- tered Voters.	Persons who voted.
		SALEX	ı — Co	n.								
War	d 2,	Precir	et 3,			1,063	1,364	1,176	Dec. 7	1,084	1,446	1,007
	2,		4,			933	1,150	995	7	950	1,200	946
64	3,	**	5,			702	674	587	7	719	706	486
"	3,	4.4	6,			623	786	665	7	627	823	674
**	4,	**	7,			703	903	851	7	719	960	716
**	4,		8,			1,086	1,078	891	7	1,092	1,242	1,054
6 (	5,	**	9,			1,410	1,202	1,081	7	1,427	1,301	1,057
**	5,	**	10,			1,875	2,547	2,149	7	1,894	2,663	1,744
**	6,		11,			969	1,286	1,175	7	971	1,338	689
4.4	6,	* #	12,			966	1,315	1,112	7	973	1,378	617
C	ity,					12,067	13,736	11,877	-	12,207	14,558	10,285
		SOME	RVILLE	*								
War		Precir		•		1,580	1,242	1,072	_	_	_	_
11	1,		2,	•		1,103	970	795	_	_	_	_
	1,		3,	•		563	454	372	_	_	_	
	1,		4,	•		603	316	260	_	_	_	
"	2,		1,	•		961	537	454	_		_	_
	2,	4.6	2,	•	•	1,762	1,282	1,121	_	_	_	
4.6	2,	4.	3,	•		742	563	459	_	_	_	_
4.4	3,		1,	•		1,398	1,670	1,471	_	_	_	
14	3,	**	2,			1,289	1,440	1,275		_	_	_
4.6	4,		1,	•		1,433	1,430	1,263	_		_	_
4.6	4,	4.4	2,	•		1,375	1,350	1,212	_	_	_	_
6.6	5,		1,	•	•	1,521	1,769	1,636	_	_	_	_
44	5,	4.4	2,	•		1,164	1,318	1,180	_	_	_	_
44	5,		3,	•		997	1,120	953	_	_	_	_
**	6,	4.4	1,	•		1,144	1,120	1,040	_	_	_	_
	6,		2,	•		1,336	1,201	1,001	_	_ [	_	_
4.6	6,		3,			987	1,092	1,006	_	_	_	<u>.</u>
4.6	6,	**	4,	•		1,298	1,482	1,383	-	_	_	_
"	7,	"	1,	•		1,131	1,442	1,339	_	_	_	-
**	7,	"	2,			1,375	1,574	1,435	_	_	_ :	_
"	7,		3,	•		1,561	1,656	1,510	_	_	_	_
			J,			1,501	1,050	1,010				

<sup>\*</sup> Biennial city elections under Chap. 98, Special Acts of 1919.

Number of Assessed Polls, Registered Voters and Persons who voted AT ELECTIONS — Continued.

Cities, Wards And Voting Pr Cincts.  Somerville — C	E-		ov. 2, 192	0	l	OIII ELEC	TION, 1920	•
Somerville — C		As- sessed Polls (Male).	Registered Voters.	Persons who voted.	Date of Election.	As- sessed Polls (Male).	Registered Voters.	Persons who voted.
	on.							
Ward 7, Precinct 4,		1,116	1,309	1,227	-	-	-	_
" 7, " 5,		830	988	915	-	-	-	-
City,		27,269	27,401	24,379	-	-	_	-
Springfield.								
Ward 1, Precinct A,		1,447	1,003	848	Dec. 7	1,448	1,061	429
" 1, " В,		1,232	1,096	949	7	1,235	1,129	458
" 1, " C,		1,172	962	812	7	1,175	976	392
" 1, " D,		887	899	731	7	887	907	321
" 2, " A,		1,224	715	590	7	1,224	727	287
" 2, " В,		1,438	716	572	7	1,442	726	291
" 2, " C,		2,416	815	562	7	2,420	821	240
" 2, " D,		1,159	913	746	7	1,159	925	343
" 2, " E,		1,001	913	762	7	1,001	923	334
" 3, " A,		675	448	373	7	675	458	201
" 3, " В,		1,234	871	742	7	1,236	873	287
" 3, " C,		917	743	653	7	918	751	273
" 3, " D,		1,511	804	686	. 7	1,514	815	308
" 4, " A,		1,029	1,241	1,082	7	1,029	1,244	488
" 4, " B,		1,231	1,197	1,054	7	1,231	1,198	492
" 4, " C,		1,063	1,025	905	7	1,063	1,030	408
" 4, " D,		1,000	1,134	1,026	7	1,000	1,142	466
" 5, " A,		1,323	1,236	1,048	7	1,324	1,250	428
" 5, " В,		681	1,055	960	7	681	1,056	477
" 5, " C,		752	1,016	928	7	752	922	481
" 5, " D,		1,241	1,330	1,181	7	1,241	1,327	513
" 6, " A,		1,243	691	565	7	1,244	691	218
" 6, " В,		849	791	683	7	850	800	316
" 6, " C,		1,021	1,398	1,271	7	1,021	1,392	498
" 6, " D,		868	1,124	1,029	7	868	1,126	445
" 7, " A,		1,186	1,242	1,083	7	1,186	1,254	457
" 7, " В,		813	978	867	7	813	976	429
" 7, " С,		1,108	1,240	1,125	7	1,109	1,253	437
" 7, " D,		1,328	1,613	1,481	7	1,328	1,634	592

Number of Assessed Polls, Registered Voters and Persons who voted at Elections — Continued.

O W	STA N	TE ELECTION. 2, 192	ion, 0.	CITY ELECTION, 1920.					
Cities, Wards and Voting Pre- cincts.	As- sessed Polls (Male).	Regis- tered Voters.	Persons who voted.	Date of Election.	As- sessed Polls (Male).	Regis- tered Voters.	Persons who voted.		
Springfield — Con						,			
Ward 8, Precinct A, .	912	699	599	Dec. 7	913	716	255		
" 8, " В, .	1,004	962	885	7	1,005	968	403		
" 8, " C, .	907	1,103	1,008	7	910	1,109	484		
" 8, " D, .	1,278	1,435	1,315	7	. 1,281	1,446	557		
" 8, " Е, .	1,030	927	805	7	1,030	931	317		
" 8, " F, .	1,595	681	573	7	1,597	684	184		
City,	39,775	35,016	30,499	-	39,810	35,241	13,509		
TAUNTON.									
Ward 1, Precinct A, .	982	1,207	1,072	Dec. 7	982	1,272	958		
" 1, " В, .	168	159	147	7	168	165	118		
" 1, " C, .	207	165	149	7	207	167	101		
" 2, " A, .	625	584	502	7	. 625	637	491		
·· 2, ·· В, .	471	616	552	7	471	645	453		
" 3,	1,061	906	769	7	1,061	991	769		
" 4, Precinct A, .	955	1,235	1,113	7	955	1,284	965		
"4, "В, .	579	371	314	7	579	386	259		
" 5, " A, .	804	924	790	7	804	1,009	746		
" 5, " В, .	954	811	691	7	954	878	694		
" в,	1,131	989	848	7	1,131	1,069	845		
" 7, Precinct A, .	905	848	718	7	905	897	653		
"7, "В, .	291	294	263	7	291	301	230		
" 8, " A, .	838	848	758	7	838	910	679		
" 8, " В, .	786	647	539	7	786	682	484		
City,	10,757	10,604	9,225	-	10,757	11,293	8,445		
Waltham.									
Ward 1, Precinct 1, .	1,067	1,317	1,177	Dec. 7	1,085	1,333	384		
" 1, " 2, .	538	746	678	7	545	746	203		
" 2,	1,072	1,320	1,174	7	1,115	1,325	378		
" 3, Precinct 1, .	502	513	444	7	509	514	107		
" 3, " 2, .	772	549	465	7	791	552	139		
" 4,	1,241	1,454	1,300	7	1,254	1,465	493		
" 5,	1,264	1,320	1,148	7	1,291	1,327	448		
" 6, Precinct 1,	1,057	1,487	1,337	7	1,085	1,495	453		

Number of Assessed Polls, Registered Voters and Persons who voted at Elections — Continued.

0 - 1	¥7	_	Sta N	TE ELECTI Ov. 2, 192	on, 0.		City Elec	TION, 1920	
CITIES, V AND VOTIE CINC	vg Pi	S RE-	As- sessed Polls (Male).	Regis- tered Voters.	Persons who voted.	Date of Election.	As- sessed Polls (Male).	Registered Voters.	Persons who voted.
WALTHAM	— C	on.							
Ward 6, Precinct	2,		788	907	832	Dec. 7	795	907	314
" 7, .			964	759	685	7	975	764	192
City,			9,265	10,372	9,240	-	9,445	10,428	3,111
Westfi	ELD.								
Ward 1, .			-	_	-	Dec. 21	_	958	827
" 2, .			-	-	-	21	-	1,180	1,009
".3, .			_	_	-	21	_	1,169	960
"4, .			-	-	-	21	_	1,095	888
"5, .			_	-	- 1	21	-	1,115	917
City,			_		-	-	5,321	5,517	4,601
Wobu	RN.								
Ward 1,			797	1,265	1,064	Dec. 14	821	1,333	1,158
2, .			908	1,194	1,026	14	937	1,308	1,123
" 3, .			847	1,057	990	14	863	1,241	1,081
" 4, .			808	1,160	967	14	828	1,248	1,053
" 5, .			380	590	469	14	395	636	558
" 6, .			810	890	764	. 14	828	959	784
" 7, .			301	392	331	14	311	425	382
City,			4,851	6,548	5,611		4,983	7,150	6,139
Worces	STER.								
Ward 1, Precinct	1,		1,239	1,397	1,249	Dec. 14	1,246	1,543	1,232
" 1, "	2,		1,202	1,162	1,047	14	1,215	1,298	952
" 1, "	3,		1,148	1,791	1,650	14	1,171	1,876	1,350
" 1, "	4,		1,653	1,663	1,509	14	1,672	1,807	1,237
" 2, "	1,		1,406	977	855	14	1,418	1,104	854
2,	2,		1,365	1,124	1,039	14	1,367	1,206	913
2,	3,		928	1,138	1,052	14	933	1,228	907
" 2, "	4,		977	1,227	1,119	14	979	1,302	898
" 2, "	5,		1,115	944	832	14	1,119	1,036	733
" 3, "	1,		2,211	932	839	14	2,219	1,066	897
" 3, "	2,		2,254	1,003	863	14	2,282	1,191	933
" 3, "	3,		2,171	915	815	14	2,199	1,057	844
" 3, "	4,		1,689	924	814	14	1,698	1,045	835

Number of Assessed Polls, Registered Voters and Persons who voted at Elections — Continued.

	~					Stat N	re Electro ov. 2, 1920	ON, ).		CITY ELECT	ion, 1920.	
	AND	VOTI	Wards ng Pi rs.	S E-		As- sessed Polls (Male).	Registered Voters.	Persons who voted.	Date of Election.	As- sessed Polls (Male).	Regis- tered Voters.	Persons who voted.
	Word	ESTE	cr — (	on.								
Vard	4, Pre	cinct	1,			1,552	845	753	Dec. 14	1,563	928	781
	4,		2,			1,301	1,072	972	14	1,312	1,240	1,048
	4,		3,			1,574	1,231	1,082	14	1,591	1,437	1,104
6.6	4,	* *	4,		.	1,905	1,781	1,596	14	1,924	2,087	1,673
	5,	4.4	1,			2,635	1,062	941	14	2,660	1,190	1,039
6.4	5,		2,			1,154	1,099	982	14	1,169	1,244	1,10
**	5,	4.4	3,		.	1,520	995	881	14	1,530	1,139	968
	5,	**	4,			1,296	1,074	962	14	1,307	1,238	1,07
	6,	* *	1,			826	703	611	14	831	828	610
6 6	6,	* *	2,			1,023	999	927	14	1,026	1,068	86
	6,	* *	3,			1,282	1,375	1,264	14	1,285	1,493	1,28
4.4	6,		4,			1,219	1,247	1,181	14	1,220	1,316	1,07
4.4	6,	"	5,			1,178	1,318	1,199	14	1,191	1,488	1,21
4.4	7,	**	1,			1,167	1,525	1,342	14	1,174	1,648	1,25
4 4	7,		2,			1,105	1,458	1,295	14	1,120	1,542	1,12
	7,	4.6	3,			1,326	1,748	1,547	14	1,339	1,861	1,43
4 4	7,		4,			1,338	1,354	1,180	14	1,344	1,497	1,10
4.4	8,		1,			1,293	1,337	1,205	14	1,311	1,495	1,14
4.4	8,		2,			1,252	1,461	1,334	14	1,268	1,625	1,30
4.6	8,		3,			1,165	1,538	1,398	14	1,176	1,684	1,27
6.4	8,	4 4	4,			940	1,262	1,150	14	945	1,364	1,05
6.6	9,		1,			1,619	1,275	1,125	14	1,642	1,457	1,05
	9,	4.4	2,			1,357	1,387	1,235	14	1,362	1,551	1,12
44	9,	* *	3,			1,062	1,114	997	14	1,068	1,236	9
4.6	9,		4,			1,018	1,451	1,357	14	1,027	1,553	1,1
6.6	10,	**	1,			1,229	1,264	1,130	14	1,244	1,402	9
4.6	10,		2,			1,141	1,480	1,343	14	1,160	1,596	1,19
6 1	10,	4.4	3,			1,058	1,437	1,291	14	1,062	1,556	1,10
4.4	10,		4,			1,199	1,935	1,835	14	1,202	2,035	1,5
Ci	ity, .					57,092	53,024	47,798	-	57,571	58,557	45,3
	ities,					829,555	789,217	690,788	_	810,053	796,687	460,6

Number of Assessed Polls, Registered Voters and Persons who voted AT ELECTIONS — Continued.

	(F			ECTIONS I OR APR	п., 1920)		Stat No	те Ецест ov. 2, 19	rion, 20.
Towns and Voting Precincts.	Date of Election,	As- sessed Polls.	Regi Vo	stered ters.		ns who	As- sessed Polls.	Regis- tered	Persons who
	1920.	Male.	Male.	Female.	Male.	Female.	Male.	Voters.	voted.
ABINGTON.* Precinct 1,	Mar. 8	864	654	92	368	-	867	1,092	942
" 2,	-	986	676	99	380	-	991	1,115	943
Town,	-	1,850	1,330	191	748	-	1,858	2,207	1,885
Precinet 1,	Mar. 1	189	139	32	-		175	236	207
" 2,	-	293	167	21	_	-	263	314	278
" 3,	_	221	158	31	-	_	235	350	324
Town,	-	703	464	84	78	8	673	900	809
AGAWAM.*	,	740	075		104		470	400	900
Precinct A,	Mar. 1	540 432	275 212	2	194 145	-	476 388	428 339	360
" B,	_	473	256	15	125	1	423	464	296 425
Town,		1,445	743	17	464	1	1,287	1,231	1,081
Andover.*		1,440	140	11	404		1,201	1,201	1,001
Precinct 1,	Mar. 1	2,058	1,568	137	_	_	2,054	3,123	2,808
" 2,		259	224	2			269	395	355
Town,	-	2,317	1,792	139	1,167	42	2,323	3,518	3,163
Arlington.*		2,011	1,102	103	1,101	"	2,020	0,010	0,100
Precinct 1,	Mar. 1	3,697	2,545	193	_	_	3,990	5,473	4,933
2,	_	1,591	1,116	5	_	_	1,708	2,285	2,081
Town,	_	5,288	3,661	198	1,665	29	5,698	7,758	7,014
Ashburnham.*		.,			, , , , ,			.,	.,
Precinct 1,	Mar 1.	_	_	_	_	_	314	427	392
2,	_	_	_	_	-	_	216	233	201
Town,	_	620	420	54	250	_	530	660	593
ATHOL.*									
Precinct 1,	Feb. 2	1,036	709	18	415	_	1,052	1,191	1,031
2,	_	2,254	1,235	21	805	-	2,133	1,860	1,641
Town,		3,290	1,944	39	1,220	_	3,185	3,051	2,672
Auburn.*									
Precinet 1,	Feb. 2	479	404	127	_	_	557	710	640
2,	_	464	362	125		-	527	576	521
Town,	_	943	766	252	380	65	1,084	1,286	1,161

<sup>\*</sup> Official ballots used at town elections.

Number of Assessed Polls, Registered Voters and Persons who voted at Elections — Continued.

	(F	T EBRUARI	OWN EI	ECTIONS H OR APR	rr, 1920	).	Sta N	TE ELEC ov. 2, 19	rion, 20.
Towns and Voting Precincts.	Date of Election,	As- sessed Polls.		stered ters.		ns who ted.	As- sessed Polls.	Regis- tered	Persons
	1920.	Male.	Male.	Female.	Male.	Female.	Male.	Voters.	voted.
BARNSTABLE.*									
Precinct 1,	Mar. 1	182	157	2	107	-	190	262	212
" 2,	-	149	84	1	59	-	149	112	102
" 3,	-	637	515	44	401	12	641	733	594
" 4,	-	150	95	27	64	-	134	146	120
" 5,	-	189	173	53	131	3	199	265	214
"6,	-	92	77	2	60	-	100	91	80
" 7,	-	185	154	47	116	-	174	227	165
Town,	-	1,584	1,255	176	938	15	1,587	1,836	1,487
Barre.*									
Precinct 1,	Mar. 1	469	317	16	_	_	480	584	481
" 2,	-	431	157	_	_	_	398	249	213
Town,	-	900	474	16	256	1	878	833	694
Belmont.*									
Precinct 1,	Mar. 8	760	512	149	227	44	742	1,027	949
" 2,	-	1,245	777	69	231	35	1,291	1,605	1,451
" 3,	-	1,040	718	73	116	35	1,052	1,635	1,523
Town,	-	3,045	2,007	291	574	114	3,085	4,267	3,923
Billerica.*				4					
Precinct 1,	Feb. 14	597	475	161	_	_	595	787	660
2,	_	660	523	162	_	_	588	921	772
Town,		1,257	998	323	760	105	1,183	1,708	1,432
,		-,					-,	-,,,,,,	-,
Bourne.*									
Precinct A,	Mar. 3	477	443	112	-	-	473	696	561
" В,		347	204	17	-	-	357	339	290
Town,	-	824	647	129	372	-	830	1,035	851
Boxford.									
Precinct 1,	Mar. 1	101	78	4	-	-	85	144	116
. 2,	- 1	93	70	10	-	-	79	114	96
Town,	-	194	148	14	68	-	164	258	212

<sup>\*</sup> Official ballots used at town elections.

Number of Assessed Polls, Registered Voters and Persons who voted at Elections — Continued.

	(F	T EBRUARY	OWN EI , Marci	ECTIONS 1 OR APR	ı <b>L, 1</b> 920)		Star N	re Elec ov. 2, 19	710N, 920.
Towns and Voting Precincts.	Date of Election,	As- sessed Polls.		stered ters.		ns who	As- sessed Polls.	Regis- tered	Persons
	1920.	Male.	Male.	Female.	Male.	Female.	Male.	Voters.	voted.
Braintree.*									
Precinct 1,	Mar. 1	1,069	734	72	356		1,056	1,233	1,116
" 2,	-	870	702	165	340	-	859	1,316	1,162
" 3,	-	942	731	43	452	-	975	1,234	1,012
Town,	-	2,881	2,167	280	1,148	-	2,890	3,783	3,290
Brookfield.*									
Precinct 1,	Mar. 1	398	336	10	_	_	327	557	489
" 2,	-	237	150	5	-	_	206	256	224
Town,	-	635	486	15	141	-	533	813	713
Brookline.*									
Precinct 1,	Mar. 2	1,143	792	72	351	4	1,233	2,011	1,894
2,	_	1,358	811	45	376	2 .	1,449	2,131	2,001
3,	_	1,085	725	98	384	6	1,198	1,865	1,714
4,	_	1,167	717	58	268	5	1,179	1,323	1,179
" 5,	_	1,025	701	88	201	3	994	1,436	1,264
6,	_	997	650	105	232	2	1,016	1,546	1,392
7,	_	1,144	834	63	331	5	1,270	2,134	1,989
8,	_	1,140	796	91	259	5	1,177	2,017	1,895
9,	_	956	671	84	313	8	996	1,472	1,320
Town,	_	10,015	6,697	704	2,715	40	10,512	15,935	14,648
CHELMSFORD.*									
Precinct 1,	Feb. 2	718	560	126	_	_	741	1,029	889
2,	_	648	424	128	_	_ :	649	792	694
" 3,	_	125	86	9	_	_	112	145	130
4,	_	141	96	15	_	_	141	166	150
Town,	-	1,632	1,166	278	532	2	1,643	2,132	1,863
Concord.*									
Precinct 1,	Feb. 23	1,073	816	530	73	2	949	1,695	1,432
" 2,	_	695	421	189	27	_	634	856	725
Town,		1,768	1,237	719	100	2	1,583	2,551	2,157

<sup>\*</sup> Official ballots used at town elections.

Number of Assessed Polls, Registered Voters and Persons who voted at Elections — Continued.

	(F		OWN EL	ECTIONS OR APR	ır, 1920)		Stat No	re Elector. 2, 19	rion, 20.
Towns and Voting Precincts.	Date of Election,	As- sessed Polls.		stered ters.	Perso vo	ns who ted.	As- sessed Polls.	Regis- tered	Persons who
	1920.	Male.	Male.	Female.	Male.	Female.	Male.	Voters.	voted.
Dеднам.*									
Precinct 1,	Mar. 1	-	817	68	-		1,127	1,556	1,443
" 2,	-	-	172	25	-		304	334	274
" 3,	-	-	694	15	-	-	1,082	1,087	1,015
" 4,	-	_	517	24		_	730	979	883
Town,		3,205	2,200	132	1,053	36	3,243	3,956	3,615
DEERFIELD.*									
Precinct A,	Mar. 1	546	282	-	-	-	433	414	305
" В,	-	296	197		-		242	346	212
Town,	-	842	479	200	164	5	675	760	517
Dennis.									
Precinct 1,	Mar. 15	102	101	-	-	-	104	154	123
" 2,	-	67	63	-	-	-	70	108	' 88
" 3,	-	178	174	- 1	-	-	180	235	163
" 4,	-	124	120	-	-	-	126	189	146
" 5,	-	69	65	_	_		73	105	83
Town,	-	540	523	-	132	-	553	791	603
Dighton.*									
Precinct A,	Mar. 15	312	179	7	-	-	326	284	240
" В,	-	170	109	4	-	-	168	182	159
" C,	-	259	132	9		-	261	208	174
Town,	-	741	420	20	128	-	755	674	573
Easton.*									
Precinct 1,	Mar. 8	188	128	23	20	-	190	236	209
" 2,	_	1,027	750	143	226	-	1,035	1,403	1,272
" 3,	.   -	321	226	38	29	-	340	392	368
Town,	-	1,536	1,104	204	275	-	1,565	2,031	1,849
ERVING.									
Precinct 1,	Feb. 2	187	110	-	-	-	191	159	119
" 2,		207	122	2	-		241	156	130
Town,		394	232	2	48	-	432	315	249

<sup>\*</sup> Official ballots used at town elections.

Number of Assessed Polls, Registered Voters and Persons who voted AT ELECTIONS — Continued.

	/r	Т	own El	ECTIONS	1000)		STAT	re Elect	rion,
Towns and Voting Precincts.	Date of Election,	As- sessed Polls.	Regi	stered ters.	Perso	ns who ted.	As- sessed Polls.	Registered	Persons who
	1920.	Male.	Male.	Female.	Male.	Female.	Male.	Voters.	voted.
Fairhaven.*									
Precinct 1,	. Feb. 2	1,365	981	12	-	-	1,360	1,707	1,544
" 2,		460	198	6	-		532	383	350
Town,	.   -	1,825	1,179	18	273	2	1,892	2,090	1,894
Falmouth.*									
Precinct 1,	. Feb. 10	191	135	52	-	-	175	241	199
2, ,		984	626	133	-	_	974	1,054	868
Town,		1,175	761	185	569	54	1,149	1,295	1,067
Framingham.*									
Precinct 1,	. Mar. 1	621	494	142	319	-	613	994	879
2,		626	415	111	261	-	642	685	577
" 3,	.   -	1,661	1,398	351	931	-	1,750	2,460	2,234
4,	.   -	961	693	111	444	-	1,093	1,004	874
5,		1,076	587	108	366	-	1,158	780	. 671
Town,		4,945	3,587	823	2,321	-	5,256	5,923	5,235
Freetown.*									
Precinct 1,	Mar. 29	219	157	16	_	-	239	256	212
2,		226	129	20		-	228	186	107
Town,		445	286	36	166	-	467	442	319
Gardner.*									i.
Precinct 1,	Mar. 1	1,132	857	207	627	3	1,224	1,492	1,309
. 2,	.   -	3,023	1,404	162	1,137	2	1,089	1,032	920
" 3,	.   -	821	525	109	388	2	1,946	1,082	935
" 4,		-			_		808	772	676
Town,		4,976	2,786	478	2,152	7	5,067	4,378	3,840
GILL.									
Precinct 1,	. Mar. 1	138	93	8	-	-	151	180	161
		112	50	1			112	95	78
Town,	.   -	250	143	9	51	-	263	275	239

st Official ballots used at town elections.

Number of Assessed Polls, Registered Voters and Persons who voted at Elections — Continued.

	(F			ECTIONS 1 OR APR	ır, 1920)		Stat No	re Elector. 2, 19	20.
Towns and Voting Precincts.	Date of Election,	As- sessed Polls.		stered ters.		ns who	As- séssed Polls.	Regis- tered	Persons who
	1920.	Male.	Male.	Female.	Male.	Female.	Male.	Voters.	voted.
GRAFTON.*									
Precinct 1,	Feb. 2	387	335	-	175	-	380	618	574
" 2,	-	453	354	-	131	-	480	648	610
" 3,	_	494	313	-	238	_	495	508	471
Town,	-	1,334	1,002	-	544	-	1,355	1,774	1,655
GREAT BARRINGTON.*									
Precinct A,	Mar. 15	1,124	- 997	119	-	-	1,245	1,709	1,298
" В,	-	555	380	11	-		485	694	535
Town,	-	1,679	1,377	130	954	2	1,730	2,403	1,833
GROVELAND.*									
Precinct 1,	Mar. 8	461	354	51	94	-	433	651	581
" 2,		282	201	29	27		227	355	321
Town,	-	743	555	80	121	-	660	1,006	902
Hardwick.*									
Precinct 1,	Feb. 2	190	119	42	72	-	202	209	158
" 2,	-	501	246	30	208	-	525	435	379
" 3,	_	109	71	21	58	-	119	125	102
Town,	_	800	436	93	338		846	769	639
Holbrook.*									
Precinct 1,	Mar. 1	689	551	19	-	-	639	916	849
" 2,	-	232	179	2		_	245	279	254
Town,	-	921	730	21	510	-	884	1,195	1,103
Leicester.*									
Precinct 1,	Feb. 2	424	276	177	192	-	409	550	499
" 2,	_	382	265	129	212	-	391	475	389
" 3,	_	324	200	82	172	-	339	318	255
Town,	-	1,130	741	388	576	-	1,139	1,343	1,143
LYNNFIELD.*									
Precinct 1,	Mar. 8	194	189	16	-	-	178	333	286
" 2,		201	188	3			165	290	250
Town,	-	395	377	19	153	-	343	623	536

<sup>\*</sup> Official ballots used at town elections.

Number of Assessed Polls, Registered Voters and Persons who voted AT ELECTIONS — Continued.

	(F	TEBRUARY	OWN EI	ECTIONS	иг, 1920.	)	Sta'	re Elec ov. 2, 19	TION, 020.
Towns and Voting Precincts.	Date of Election,	As- sessed Polls.	Regi	stered ters.	Perso	ns who	As- sessed Polls.	Regis- tered	Person:
	1920.	Male.	Male.	Female.	Male.	Female.	Male.	Voters.	voted.
MIDDLEBOROUGH.*									
Precinct 1,	Mar 1	138	82	8	-	-	136	146	116
" 2,		2,317	1,532	212	-		2,221	2,725	2,271
Town,	-	2,455	1,614	220	924	44	2,357	2,871	2,387
MONTAGUE.*									
Precinct 1,	Mar. 1	1,802	1,009	174	570	29	1,509	1,582	1,272
" 2,	-	272	176	55	86	-	318	272	224
" 3, . '	-	297	197	25	67	13	304	292	219
Town,	-	2,371	1,382	254	723	42	2,131	2,146	1,715
Natick.*	İ								
Precinct 1,	Mar. 1	3,234	2,428	1,624	_	_	3,202	4,785	4,144
" 2,	-	336	284	155	_	_	320	552	525
Town,		3,570	2,712	1,779	2,088	24	3,522	5,337	4,669
NEWBURY.*									
Precinct 1,	Mar. 16	235	190	_	50	_	229	340	302
" 2,	- 1	232	200	13	50	_	203	326	277
Town,		467	390	13	100		432	666	579
North Andover.*									
Precinct 1,	Mar. 1	1,274	1,169	21	936	11	1,312	1,488	1,332
2,	-	421	329	19	235	7	417	552	488
" 3,	-	_	-	_	-	_	_	567	512
Town,	-	1,695	1,498	40	1,171	18	1,729	2,607	2,332
Palmer.*									
Precinct A,	Feb. 2	979	682	38	426	1	1,174	1,243	1,145
"В,	_	429	276	2	185	_	444	454	403
" C,	_	667	308	1	251	_ ]	758	511	472
" D,	_	373	179	1	133	_	388	318	285
Town,	_	2,448	1,445	42	995		2,764	2,526	2,305
PELHAM.			,			-	_,,,,_	-,	_,,,,
Precinct 1,	Feb. 2	103	79	2	-	_	92	134	114
" 2,	-	46	35	2	_	-	38	49	32
Town,		149	114	4	33		130	183	146

<sup>\*</sup> Official ballots used at town elections.

Number of Assessed Polls, Registered Voters and Persons who voted at Elections — Continued.

	(F	T EBRUARY	own El , Marce	ECTIONS I OR APR	п., 1920)		Stat No	re Elect	710N, 20.
Towns and Voting Precincts.	Date of Election,	As- sessed Polls.		stered ters.		ns who ted.	As- sessed Polls.	Regis- tered	Persons who
	1920.	Male.	Male.	Female.	Male.	Female.	Male.	Voters.	voted.
Pepperell.*									
Precinct A,	Feb. 23	346	246	50	80	-	355	471	407
" В,	_	503	343	40	112	-	507	602	503
Town,	-	849	589	90	192	-	862	1,073	910
ROCKLAND.*									
Precinct 1,	Mar. 8	1,009	932	308	-	-	1,140	1,670	1,418
" 2,	-	1,140	1,063	372	-	-	950	1,864	1,562
Town,	-	2,149	1,995	680	1,297	-	2,090	3,534	2,980
ROCKPORT.*									
Precinct 1,	Mar. 1	349	234	19	-	-	311	373	301
2,	-	902	670	66	-	_	901	1,092	898
Town,	-	1,251	904	85	676	1	1,212	1,465	1,199
ROYALSTON.									
Precinct 1,	Mar. 1	109	84	15	-	-	110	147	125
. 2,	-	143	72	12	-	-	149	135	117
Town,	_	252	156	27	31	-	259	282	242
Saugus.*				,					
Precinct 1,	Mar. 1	667	469	132	265	68	688	878	774
" 2,	-	815	538	161	269	65	854	1,171	1,066
" 3,	-	834	453	47	195	22	857	838	753
"4,	-	383	285	81	116	30	402	531	492
" 5,	-	356	211	35	87	8	365	378	317
Town,	-	3,055	1,956	456	932	193	3,166	3,796	3,402
SEEKONK.					ĺ				
Precinct 1,	Feb. 2	280	186	4	_	-	280	296	253
" 2,	-	575	295	34	-	-	575	554	400
Town,	-	855	481	38	31	-	855	850	653
Shirley.*									
Precinct A,	Feb. 2	91	76	10	-	-	99	114	104
" В,	-	482	284	13		_	501	439	391
Town,	-	573	360	23	106	2	600	553	495

<sup>\*</sup> Official ballots used at town elections.

Number of Assessed Polls, Registered Voters and Persons who voted at Elections — Continued.

	(F	T EBRUARY	OWN EL , March		ıL, 1920)		Stat No	E ELECT	20.
Towns and Voting Precincts.	Date of Election,	As- sessed Polls.		stered ers.		ns who ted.	As- sessed Polls.	Regis- tered	Persons who
	1920.	Male.	Male.	Female.	Male.	Female.	Male.	Voters.	voted.
Somerset.									
Precinct 1,	Mar. 1	390	213	44	-	- 1	376	399	367
" 2,	_	604	318	58			600	594	511
Town,	-	994	531	102	66	-	976	993	878
SOUTH HADLEY.*									
Precinct A,	Mar. 22	1,242	837	102	_	_	1,256	1,572	1,439
"В,	-	331	205	42	-	-	339	510	489
Town,	-	1,573	1,042	144	351	5	1,595	2,082	1,928
Sutton.*									
Precinct 1,	Feb. 2	240	149	56	_	_	216	253	199
	_	261	142	1	_	_	292	166	145
" 3,	_	169	89	8	_	_	171	136	120
Town,	_	670	380	65	232	2	679	555	464
Templeton.*									
Precinct 1	Mar. 1	210	105	_	40	_	205	172-	159
" 2		225	155	_	83	_	241	251	214
" 3,		122	75	_	30	_	122	128	109
" 4,	_	500	322	1	109	_	456	532	465
Town,		1,057	657	1	262	-	1,024	1,083	947
Truro.*									
<b>D</b>	Feb. 16	80	54	16	_	_	69	77	56
" B,	Feb. 10	107	73	23			66	98	69
Town,		187	127	39	54	-	135	175	125
		101	12.	00		1	100	110	120
Wakefield.*		2 405		204	004	40	0.405	0.050	2.005
Precinct 1,	Mar. 1	2,405	1,516	204	984		2,435	2,656	1
۵,	_	582	438	63	197		613	831	768
Town,		898	730	378	1 645		936	1,335	1,178
		3,885	2,684	3/8	1,645	81	3,984	4,822	4,271
Walpole.*									
•	Mar. 1	915	892	178	-	-	1,132	1,372	1,192
2,		430	341	61			482	530	440
Town,	-	1,345	1,233	239	645	7	1,614	1,902	1,632

<sup>\*</sup> Official ballots used at town elections.

Number of Assessed Polls, Registered Voters and Persons who voted at Elections — Continued.

	(I	TEBRUAR	OWN EI	ECTIONS H OR APR	ıL, 1920	).	Star N	re Elector. 2, 19	rion, 20.
Towns and Voting Precincts.	Date of Election,	As- sessed Polls.	Regi Vo	stered ters.	· Perso	ns who ted.	As- sessed Polls.	Regis- tered	Persons who
	1920,	Male.	Male.	Female.	Male.	Female.	Male.	Voters.	voted.
Warren.*									
Precinct A,	Feb. 2	531	398	154	309	113	518	704	626
В		491	228	44	174	33	478	331	276
Town,	-	1,022	626	198	483	146	996	1,035	902
WATERTOWN.*									
Precinct 1,	Mar. 1	_	520	44	225	5	752	1,266	1,197
2,	-	-	488	55	246	2	1,670	1,282	1,166
" 3,	-	-	640	207	370	23	1,017	1,531	1,406
"4,	-	-	618	104	331	14	840	1,430	1,345
. 5,	_	-	636	200	463	24	764	1,393	1,297
" 6,			634	90	332	7	1,038	1,410	1,333
Town,	-	6,086	3,536	700	1,967	75	6,081	8,312	7,744
·WAYLAND.*									
Precinct 1,	Feb. 2	256	205	60	-	-	257	416	342
. 2,	_	365	297	102	_	_	365	536	448
Town,	_	621	502	162	336	-	622	952	790
WELLESLEY.*									
Precinct 1,	Mar. 1	-	485	86	_	-	667	1,178	1,074
2,	_	-	498	109	_	_	626	1,015	923
3,	-	-	307	34	_	-	357	536	503
Town,	-	1,831	1,290	229	613	11	1,650	2,729	2,500
WEST SPRINGFIELD.*						i i			
Precinct A,	Feb. 16	1,661	726	49	414	11	1,522	1,091	881
" B,	_	1,368	910	198	496	73	1,298	1,734	1,503
· · · C,		947	670	127	443	53	914	1,287	1,156
Town,	-	3,976	2,306	374	1,353	137	3,734	4,112	3,540
Westford.*									
Precinct 1,	Feb. 9	260	189	17	-	_	279	352	313
n a,	-	265	127	1	_	_	274	187	166
· · · · · · · · · · · · · · · · · · ·	-	104	52	1	_	_	92	103	90
. 4,	_	220	84	_	-	-	226	138	124
Town,	-	849	452	19	60	_	871	780	693

<sup>\*</sup> Official ballots used at town elections.

Number of Assessed Polls, Registered Voters and Persons who voted at Elections — Continued.

	(F	To	OWN EL	ECTIONS OR APRI	L, 1920)		Stati No	E ELECT.	ion,
Towns and , Voting Precincts,	Date of Election,	As- sessed Polls.	Regis Vot	stered ers.		ns who ted.	As- sessed Polls.	Regis- tered	Persons who
	1920.	Male.	Male.	Female.	Male.	Female.	Male.	Voters.	voted.
Westport.*									
Precinct A,	Mar. 8	395	254	36	210	2	424	353	291
" В,	-	451	362	44	277	11	461	506	389
Town,	-	846	616	80	487	13	885	859	680
WESTWOOD.*							25.4		
Precinct 1,	Mar. 1	219	188	79	129	1	251	334	284
" 2,		231	161	79	115	7	207	296	256
Town,	-	450	349	158	244	8	458	630	540
WEYMOUTH.*		ľ							
Precinct 1,	Mar. 8	767	532	67	79	-	821	908	792
2,	-	706	541	66	96	_	701	802	683
" 3,	-	881	660	216	160	1	873	1,032	853
"4,	-	580	416	27	54	-	504	655	565
" 5,	_	803	612	73	96	_	865	1,101	956
" 6,		763	541	89	84		773	869	755
Town,	-	4,500	3,302	538	569	1	4,537	5,367	4,604
WILLIAMSBURG.*									
Precinct A,	Mar. 1	-	-	-	-	_	238	365	330
" В,	-		-				269	357	332
Town,	-	520	412	49	223	27	507	722	662
Winthrop.*									
Precinct 1,	Mar. 1	1,025	819	254	-	-	1,105	1,705	1,535
" 2,	-	1,222	1,018	293	-	-	1,278	2,072	1,890
" 3,	j -	1,072	712	85	-	-	1,230	1,462	1,339
" 4,	-	750	465	72			855	1,084	1,001
Town,	-	4,069	3,014	704	1,819	21	4,468	6,323	5,765
YARMOUTH.*		l					ļ		
Precinct 1,	Feb. 9	86	83	39	66	3 29	92	143	124
2,	-	82	63	6	49	1	92	85	71
" 3,	-	165	159	16	133	5	174	220	187
"4,		96	62	7	50	) 1	97	79	56
Town,	-	429	367	68	297	7 36	455	527	438
Towns,	-	126,116	86,342	14,755	45,109	1,429	127,180	159,654	140,57

<sup>\*</sup> Official ballots used at town elections.

Number of Assessed Polls, Registered Voters and Persons who voted at Elections — Continued.

	(F			ECTIONS H OR APR	нь, 1920)	).	Sta N	TE ELEC	TION, 220.
Towns.	Date of Election,	As- sessed Polls.		stered ters.		ns who ted.	As- sessed Polls.	Regis- tered	Persons who
	1920.	Male.	Male.	Female.	Male.	Female.	Male.	Voters.	voted.
Acushnet,	Mar. 1	659	365	65	272	11	732	607	502
Adams,*	Mar. 1	3,179	2,320	501	1,698	-	2,742	3,562	2,931
Alford,	Mar. 15	78	61	-	40	-	73	81	68
Amesbury,*	Mar. 8	3,015	2,160	191	1,465	-	3,353	4,015	3,584
Amherst,*	Mar. 1	1,461	1,245	69	611	2	1,662	2,198	1,966
Ashby,	Mar. 2	272	201	15	38	-	246	305	225
Ashfield,*	Mar. 1	247	215	35	107	-	245	294	232
Ashland,*	Mar. 1	545	447	130	325	23	573	792	721
Avon,*	Mar. 2	584	452	67	159	_	557	759	639
Ayer,*	Feb. 2	948	653	11	453	5	722	1,091	958
Becket,*	Mar. 30	273	212	_	70	-	297	324	261
Bedford,*	Mar. 1	343	329	30	219	2	331	572	504
Belchertown,*	Feb. 2	601	454	21	310	_	517	687	570
Bellingham,*	Mar. 1	553	323	- 1	141	-	625	533	442
Berkley,*	Mar. 15	256	168	5	73	-	265	283	221
Berlin,*	Mar. 1	227	208	30	97	9	267	386	356
Bernardston,*	Feb. 2	208	178	45	64	2	188	286	243
Blackstone,*	Mar. 8	1,185	667	5	18	-	1,127	1,129	1,009
Blandford,*	Feb. 2	162	131	_	65	_	156	214	164
Bolton,*	Feb. 2	207	164	32	54	2	204	283	246
Boxborough,*	Feb. 2	97	79	15	49	3	98	134	106
Boylston,*	Mar. 1	227	171	10	122	5	248	304	267
Brewster,	Mar. 1	224	224	40	168	22	183	336	259
Bridgewater,*	Mar. 1	1,906	1,153	178	294	30	1,906	1,982	1,633
Brimfield,*	Feb. 2	283	177	80	64	12	279	296	221
Buckland,*	Feb. 2	426	413	8	256	-	415	606	486
Burlington,*	Feb. 2	276	164	16	39	-	254	308	282
Canton,*	Mar. 1	1,422	1,163	715	844	31	1,464	2,262	1,985
Carlisle,*	Feb. 9	147	113	35	75	19	151	193	173
Carver,*	Mar. 1	342	214	8	125	-	280	326	226
Charlemont,	Feb. 2	257	196	21	72	-	246	291	244
Charlton,*	Feb. 2	620	391	70	168	1	529	589	469
Chatham,*	Feb. 2	488	512	127	348	3	563	768	510
Cheshire,*	Feb. 2	428	312	23	222	10	400	451	393

<sup>\*</sup> Official ballots used at town elections.

Number of Assessed Polls, Registered Voters and Persons who voted at Elections — Continued.

	(F	T EBRUARY	own El		ıL, 1920)		Stat N	re Elect ov. 2, 19	210N,
Towns.	Date of Election,	As- sessed Polls.	Regis Vot	stered ers.		ns who ted.	As- sessed Polls.	Regis- tered	Persons who
	1920.	Male.	Male.	Female.	Male.	Female.	Male.	Voters.	voted.
Chester,	Feb. 2	412	290	26	63	-	360	420	310
Chesterfield,	Mar. 1	154	135	35	54	5	157	185	155
Chilmark,	Feb. 2	106	91	6	53	-	92	127	88
Clarksburg,*	Feb. 10	274	203	-	115	-	335	300	280
Clinton,*	Mar. 1	3,606	2,573	103	2,103	3	3,278	4,608	4,174
Cohasset,*	Mar. 1	809	784	284	608	2	947	1,323	1,102
Colrain,*	Feb. 2	480	348	42	213	-	483	558	470
Conway,*	Feb. 2	264	233	14	80	-	259	298	235
Cummington,*	Feb. 2	143	144	84	84	34	140	235	182
Dalton,*	Feb. 2	1,122	910	_	179	_	1,089	1,646	1,439
Dana,*	Mar. 1	188	145	9	83	3	180	266	206
Danvers,*	Mar. 22	3,119	2,270	650	547	2	3,045	4,340	3,409
Dartmouth,*	Mar. 1	1,487	990	32	171		1,280	1,212	940
Donglas,*	Mar. 15	623	366	37	210	_	620	572	532
Dover,*	Mar. 1	200	197	53	133	1	272	384	332
Dracut,*	Feb. 2	1,207	795	228	501	10	1,200	1,246	1,016
Dudley,*	Mar. 22	1,142	548	_	332	_	1,047	829	731
Dunstable,*	Mar. 1	115	92	32	47	8	112	144	125
Duxbury,*	Mar. 13	515	444	54	223	_	553	708	577
East Bridgewater,* .	Mar. 27	1,042	787	244	566	1	1,050	1,324	1,174
East Longmeadow,* .	Feb. 2	671	432	96	352	79	681	726	593
Eastham,	Feb. 2	134	127	45	56	2	126	194	143
Easthampton,*	Mar. 8	3,003	1,634	52	1,185	1	2,548	2,803	2,444
Edgartown,*	Feb. 3	352	291	26	166	-	332	390	289
Egremont,*	Mar. 22	164	136	16	93	_	151	212	184
Enfield,*	Feb. 2	240	187	10	115	-	214	321	286
Essex,*	Mar. 1	518	404	_	186	-	515	635	533
Florida,	Feb. 2	102	53	13	33	7	85	87	58
Foxborough,*	Mar. 1	962	811	53	448	_	931	1,398	1,220
Franklin,*	Feb. 10	1,970	1,188	20	800	_	1,677	2,066	1,877
Gay Head,	Feb. 28	55	55	_	44	_	40	61	41
Georgetown,*	Mar. 8	559	442	78	93	1	583	812	672
Goshen,	Feb. 2	75	68	_	39	_	72	93	77
Gosnold,	Mar. 29	33	41	-	24	_	34	55	46

<sup>\*</sup> Official ballots used at town elections.

Number of Assessed Polls, Registered Voters and Persons who voted at Elections — Continued.

	(F	T EBRUARY	OWN EL	ECTIONS 1 OR APR	п., 1920)			re Elect	
Towns.	Date of Election,	As- sessed Polls.	Regi Vo	stered ters.		ns who ted.	As- sessed Polls.	Regis- tered	Persons who
	1920.	Male.	Male.	Female.	Male.	Female.	Male.	Voters.	voted.
Granby,	Feb. 16	214	128	28	55	5	205	224	190
Granville,*	Feb. 16	211	167	2	102	-	213	236	190
Greenfield,*	Mar. 1	4,961	3,394	164	1,413	10	5,110	5,416	4,242
Greenwich,*	Feb. 9	115	104	24	29	-	110	174	134
Groton,*	Feb. 2	674	511	61	392	38	686	931	810
Hadley,*	Feb. 2	746	338	26	127	-	666	508	403
Halifax,*	Mar. 1	145	95	19	51	7	160	158	143
Hamilton,*	Mar. 9	492	394	105	295	11	525	715	610
Hampden,*	Feb. 2	171	128	12	61	-	173	178	134
Hancock,*	Feb. 2	134	103	_	89	_	139	139	117
Hanover,*	Mar. 1	734	521	26	131	1	865	825	703
Hanson,*	Mar. 1	593	397	55	i30	7	543	645	552
Harvard,*	Feb. 2	338	263	82	172	-	337	497	439
Harwich,*	Feb. 2	579	554	70	344	_	528	739	514
Hatfield,*	Feb. 2	707	340	4	237	- 1	631	577	520
Hawley,	Feb. 2	97	79	_	48	_	106	115	81
Heath,	Feb. 2	106	86	-	47	-	102	123	88
Hingham,*	Mar. 15	1,405	1,243	65	304		1,392	2,183	1,949
Hinsdale,*	Feb. 2	332	233	5	100	_	268	354	304
Holden,*	Feb. 2	842	541	130	251	12	842	925	774
Holland,	Feb. 16	40	37	1	21	_	41	45	43
Holliston,*	Mar. 1	828	664	174	429	3	831	1,180	962
Hopedale,	Mar. 1	814	488	9	73	_	914	1,072	1,028
Hopkinton,* .	Mar. 1	744	597	217	426	90	603	1,073	925
Hubbardston,* .	Feb. 2	336	234	88	71	1	339	392	308
Hudson,*	Mar. 9	2,591	1,540	320	1,036	6	2,644	2,893	2,429
Hull,*	Mar. 1	594	556	171	319	3	596	794	559
Huntington,* .	<b>F</b> εb. 2	411	355	105	278	-	430	586	440
Ipswich,*	Mar. 8	1,472	1,034	241	718	45	1,843	1,643	1,399
Kingston,*	Mar. 6	718	459	36	116	_	832	832	701
Lakeville,*	Mar. 1	401	242	42	50	-	372	363	294
Lancaster,*	Mar. 15	604	397	39	109	1	627	716	578
Lanesborough,*	Feb. 2	287	233	-	56	_	272	340	279
Lee,*	Feb. 9	1,244	977	313	226	17	1.088	1,692	1,312

<sup>\*</sup> Official ballot: used at town elections.

Number of Assessed Polls, Registered Voters and Persons who voted . At Elections — Continued.

	(F	T EBRUARY	OWN EL	ECTIONS OR APR	ıL, 1920)	.		E ELECT	
Towns.	Date of Election,	As- sessed Polls.	Regis Vot	stered ers.		ns who ted.	As- sessed Polls.	Regis- tered	Persons who
	1920.	Male.	Male.	Female.	Male.	Female.	Male.	Voters.	voted.
Lenox,*	Feb. 2	985	745	78	561	19	976	1,298	1,119
Leverett,	Feb. 2	212	157	11	35		179	210	124
Lexington,*	Mar. 1	1,843	1,293	210	658	4	1,622	2,488	2,252
Leyden,	Mar. 1	92	80	13	49	5	89	121	94
Lincoln,*	Mar. 1	322	293	42	154	6	327	515	419
Littleton,*	Feb. 9	370	270	68	80	4	370	500	448
Longmeadow,* .	Feb. 16	712	519	86	64	-	781	1,119	1,020
Ludlow,*	Feb. 2	1,679	736	29	600	13	1,760	1,199	1,062
Lunenburg,* .	Mar. 1	453	326	58	140	25	433	555	482
Manchester,* .	Feb. 10	764	665	22	401	1	800	1,122	980
Mansfield,*	Mar. 1	1,668	1,292	165	641	11	1,663	2,102	1,801
Marblehead,* .	Feb. 16	2,355	2,118	98	1,062	5	2,348	3,721	3,188
Marion,*	Mar. 2	390	297	66	154	-	444	474	352
Marshfield,* .	Mar. 1	536	458	102	222	1	532	730	561
Mashpee, *	Mar. 1	76	68	- 1	53	_	68	71	49
Mattapoisett,* .	Feb. 3	364	346	40	251	_	392	549	506
Maynard,*	Feb. 9	2,165	1,052	116	468	_	2,146	1,823	1,628
Medfield,*	Mar. 1	486	425	49	306	_	528	770	670
Medway,*	Mar. 1	886	596	18	137	_	723	1,059	871
Mendon,*	Mar. 1	259	203	11	48	-	294	351	317
Merrimac,*	Mar. 1	573	491	19	153	_	632	985	914
Middlefield,* .	Feb. 9	70	58	6	29	_	65	90	74
Middleton,*.	Mar. 8	305	303	12	169	7	284	425	384
Milford,*	Mar. 1	3,567	2,499	110	1,772	1	3,483	4,208	3,800
Millbury,*	Feb. 2	1,395	1,084	212	816	_	1,497	1,790	1,556
Millis,*	Feb. 9	412	343	70	81	_	442	559	511
Millville,	Feb. 2	665	499	51	438	44	665	777	702
Milton,*	Mar. 6	2,471	2,110	731	975	208	2,780	4,363	3,897
Monroe,	Mar. 10	57	30	14	14	3	44	55	33
Monson,*	Feb. 2	1,116	776	19	207	7	1,080	1,468	1,322
Monterey,	Feb. 2	80	81	_	50	_	82	110	89
Montgomery, .	Feb. 2	51	42	_	21	_	60	65	56
Mount Washington,	Feb. 2	21	22	_	11	_	23	34	29
Nahant,*	Mar. 20	503	449	86	321	25	506	776	652
	1141. 20	1 000	1.0		051		""		

<sup>\*</sup> Official ballots used at town elections.

Number of Assessed Polls, Registered Voters and Persons who voted at Elections — Continued.

	(F	T EBRUARY	OWN EI	ECTIONS H OR APR	п., 1920.	)	Stat N	re Elect ov. 2, 19	20.
Towns.	Date of Election,	As- sessed Polls.	Regis Vo	stered ters.		ns who ted.	As- sessed Polls.	Regis-	Persons who
	1920.	Male.	Male.	Female.	Male.	Female.	Male.	Voters.	voted.
Nantucket,*	Feb. 9	989	787	184	506	4	950	1,113	863
Needham,*	Mar. 8	2,054	1,467	500	1,033	73	2,072	2,760	2,446
New Ashford,	Feb. 2	24	23	-	17	_	26	36	34
New Braintree,	Feb. 2	133	87	5	46	-	128	131	102
New Marlborough.* .	Mar. 15	275	208	54	157	-	265	382	235
New Salem,	Feb. 2	145	112	37	30	_	131	176	144
Norfolk,*	Mar. 1	282	238	80	152	-	269	489	301
North Attleborough,*.	Mar. 15	2,445	1,882	81	1,160	2	2,591	3,394	3,056
North Brookfield,* .	Feb. 9	791	590	280	288	1	761	1,199	957
North Reading,* .	Mar. 1	378	319	10	166	_	311	494	414
Northborough,*	Mar. 1	591	433	93	267	_	555	797	737
Northbridge,*	Apr. 5	3,073	1,535	249	832	106	3,262	2,642	2,453
Northfield,*	Feb. 2	512	365	53	146	3	460	631	563
Norton,*	Mar. 1	743	503	59	97	-	662	899	762
Norwell,*	Mar. 8	493	358	40	166	1	491	582	475
Norwood,*	Jan. 19	3,810	2,073	323	233	8	4,175	3,862	3,394
Oak Bluffs,*	Feb. 4	312	274	45	202	1	358	397	288
Oakham,*	Feb. 2	149	120	9	26	_	149	224	187
Orange,*	Mar. 1	1,864	1,272	53	814	3	1,675	2,135	1,830
Orleans.*	Feb. 2	324	341	85	242	43	316	533	413
Otis,	Feb. 2	134	109	21	66	10	126	146	116
Oxford,*	Mar. 1	999	674	10	425	_	1,010	1,107	987
Paxton,*	Mar. 1	117	89	23	45	1	142	164	136
Pembroke,*	Mar. 1	430	287	24	75	-	467	401	328
Peru,*	Mar. 8	54	43	12	12	_	50	56	45
Petersham,*	Feb. 2	212	165	108	96	20	176	294	219
Phillipston,	Mar. 1	101	86	30	38	5	98	138	96
Plainfield,	Mar. 1	101	96	9	55	_	106	143	130
Plainville,*	Mar. 1	394	303	3	123	1	416	550	506
Plymouth,*	Mar. 6	3,539	2,193	267	₽25	70	3,562	3,641	3,116
Plympton,*	Mar. 6	142	117	34	65	1	149	185	157
Prescott,	Feb. 2	81	80	2	27	_	77	105	. 87
Princeton,	Feb. 2	220	161	20	52	2	235	252	203
Provincetown,*	Feb. 9	1,034	722	151	505	27	972	995	637

<sup>\*</sup> Official ballots used at town elections.

Number of Assessed Polls, Registered Voters and Persons who voted at Elections — Continued.

	(F	T EBRUAR	OWN EL	ECTIONS H OR API	RIL, 1920)	).	Stat N	re Elect	rion, 20.
Towns.	Date of Election,	As- sessed Polls.		stered ters,	Perso vo	ns who ted.	As- sessed Polls.	Regis- tered	Persons who
	1920.	Male.	Male.	Female.	Male.	Female.	Male.	Voters.	voted.
Randolph,*	Mar. 1	1,296	1,195	166	789	6	1,143	2,127	1,830
Raynham,*	Mar. 8	499	292	3	138	-	546	442	357
Reading,*	Mar. 1	1,994	1,687	84	750	2	1,980	3,268	2,981
Rehoboth,*	Mar. 1	604	355	37	118	6	572	536	434
Richmond,*	Feb. 2	199	142	4	100	2	162	207	190
Rochester,	Apr. 5	297	190	-	74	-	279	247	193
Rowe,	Mar. 1	101	63	14	23	2	100	97	79
Rowley,*	Mar. 8	344	295	18	182	-	395	479	422
Russell,*	Mar. 1	348	282	-	204	_	365	394	342
Rutland,*	Feb. 2	410	281	5	42	-	408	421	327
Salisbury,*	Mar. 9	592	485	25	331	-	604	679	548
Sandisfield,*	Feb. 13	186	98	6	38	-	155	109	86
Sandwich,*	Mar. 1	379	396	43	268	1	403	579	468
Savoy,	Feb. 2	131	92	14	51	-	125	127	90
Scituate,*	Mar. 8	797	779	171	525	3	711	1,240	998
Sharon,*	Mar. 1	717	553	189	405	3	732	1,076	. 977
Sheffield,*	Mar. 1	490	327	59	190	15	45,9	476	378
Shelburne,*	Feb. 2	423	363	54	218	1	410	662	570
Sherborn,*	Mar. 1	403	273	49	105	1	408	474	410
Shrewsbury,*	Feb. 2	1,078	605	2	247	_	1,110	1,210	1,114
Shutesbury,	Feb. 2	63	36	3	21	-	58	67	52
Southampton,	Feb. 9	219	167	_	60	_	224	326	279
Southborough,*	Mar, 1	588	441	127	285	61	496	740	634
Southbridge,*	Mar. 1	4,571	2,673	152	2,095	87	4,367	4,436	4,066
Southwick,*	Mar. 29	389	262	-	152		335	380	322
Spencer,*	Mar. 1	1,652	1,375	_	1,015	_	1,581	2,064	1,819
Sterling,*	Feb. 2	390	332	23	188	2	389	508	441
Stockbridge,*	Feb. 9	588	448	53	252	2	567	749	646
Stoneham,*	Mar. 1	2,126	1,824	201	1,187	-	2,034	3,344	2,988
Stoughton,*	Mar. 6	2,263	1,548	209	804	_	2,179	2,743	2,488
Stow,*	Feb. 16	323	228	-	81	_	304	424	374
Sturbridge,*	Feb. 2	456	344	8	143	-	519	503	414
Sudbury,*	Feb. 2	322	259	109	150	_ !	335	473	403
Sunderland,*	Feb. 2	311	167	14	60	1	299	265	234
	<u> </u>	11				-			

<sup>\*</sup> Official ballots used at town elections.

Number of Assessed Polls, Registered Voters and Persons who voted at Elections — Continued.

	(F	T EBRUARY	OWN EL		ıL, 1920).		Stat N	E ELECT	210N, 20.
Towns.	Date of Election,	As- sessed Polls.		stered ters.	Person	ns who ted.	As- sessed Polls.	Regis- tered	Persons who
	1920.	Male.	Male.	Female.	Male.	Female.	Male.	Voters.	voted.
Swampscott,*	Feb. 16	2,269	1,845	236	1,226	19	2,364	3,645	3,192
Swansea,*	Mar. 1	514	383	87	119	1	752	740	630
Tewksbury,	Feb. 2	574	399	64	270	-	625	692	582
Tisbury,*	Feb. 3	327	280	29	136	3	313	427	3 <b>5</b> 3
Tolland,	Feb. 2	67	42	-	23	-	60	55	44
Topsfield,*	Mar. 2	278	276	46	174	-	253	397	326
Townsend,*	Mar. 1	466	389	5	155	-	466	635	540
Tyngsborough,*	Mar. 1	381	223	52	80	2	277	384	327
Tyringham,	Feb. 9	81	81	12	35	_	79	129	108
Upton,*	Feb. 2	431	399	31	232	_	452	789	742
Uxbridge,*	Mar. 1	1,463	1,012	128	670	2	1,580	1,834	1,662
Wales,*	Feb. 2	114	101	9	69	4	133	185	160
Ware,*	Feb. 2	2,044	1,348	55	1,025	6	1,973	2,370	2,126
Wareham,*	Mar. 2	1,494	931	85	527	16	1,356	1,432	1,061
Warwick,	Feb. 2	99	75	28	42	13	92	114	94
Washington,*	Mar. 1	86	60	-	30	_	72	80	67
Webster,*	Mar. 22	3,174	2,104	97	1,714	22	3,060	3,360	3,021
Wellfleet,	Feb. 9	268	247	1	124	-	235	341	278
Wendell,*	Mar. 1	117	93	17	69	1	105	130	73
Wenham,*	Mar. 1	271	253	26	167	_	355	481	432
West Boylston,*	Feb. 2	398	269	32	75	_	395	532	473
West Bridgewater,* .	Mar. 1	847	544	5	264	1	757	865	792
West Brookfield,* .	Feb. 9	347	298	23	109	_	365	495	407
West Newbury,*	Mar. 1	454	355	156	178	48	472	626	508
West Stockbridge,* .	Feb. 2	360	214	12	115	2	314	380	307
West Tisbury,	Feb. 16	92	88	-	37	_	92	138	116
Westborough,*	Mar. 1	1,225	1,087	116	800	45	1,186	1,912	1,754
Westfield,*	Mar. 1	4,450	3,008	341	1,736	27	5,243	5,186	4,659
Westhampton,	Mar. 1	88	83	_	37		86	147	125
Westminster,	Mar. 1	412	279	20	75	4	414	440	382
Weston,*	Mar. 22	658	499	132	93	_	645	1,004	909
Whately,*	Feb. 2	279	152	7	103	-	280	219	181
Whitman,*	Mar. 6	2,310	1,833	429	961	1	2,355	3,517	3,068
Wilbraham,*	Feb. 2	680	294	9	57	-	691	495	399

<sup>\*</sup> Official ballots used at town elections.

## Number of Assessed Polls, Registered Voters and Persons who voted at Elections — Concluded.

				(F	TEBRUARY		STATE ELECTION, Nov. 2, 1920.					
Towns.			Date Electi		As- sessed Polls.		stered ters.		ns who ted.	As- sessed Polls.	Regis- tered	Persons who
			1920		Male.	Male.	Female.	Male.	Female.	Male.	Voters.	voted.
Williamstown,*			Feb.	9	1,000	846	81	571	14	1,228	1,369	1,169
Wilmington,*			Mar.	1	664	535	139	325	2	663	906	738
Winchendon,*			Mar.	1	1,793	1,156	196	799	11	1,809	1,852	1,629
Winchester,*			Mar.	1	2,484	2,214	267	1,315	22	2,483	4,436	4,018
Windsor, .			Feb.	2	195	91	2	41	-	118	118	86
Worthington,*	٠.		Mar.	9	139	124	13	52	-	140	184	156
Wrentham,*			Mar.	1	517	375	12	242	1	508	658	557
Towns, .				-	186,988	134,461	17,982	73,823	1,841	186,330	230,214	197,774

<sup>\*</sup> Official ballots used at town elections.

#### RECAPITULATION.

			STATE	ELECTION	v, 1920.	CITY AND TOWN ELECTIONS, 192					
	ries, ND S		As- sessed Polls (Male).	Regis- tered Voters.	Persons who voted.	As- sessed Polls (Male).		stered ters.		ns who	
Cities,			829,555	789,217	690,788	810,053	7	96,687	4	60,639	
Towns,			313,510	389,868	338,350	313,104	2	53,540	1	22,202	
State,			1,143,065	1,179,085	1,029,138	1,123,157	1,0	50,227	5	82,841	
			STATE	ELECTION	7, 1919.	Сп	Y AND T	own Elec	ctions, 19	19.	
			Male.	Male.	Male.	Male.	Male.	Female.	Male.	Female.	
State,			1,110,223	660,971	529,314	1,114,063	663,703	110,671	387,436	27,701	

		Ó	
	, lo		

#### NUMBER OF VOTES

RECEIVED BY EACH

# CANDIDATE FOR ELECTION AS DELEGATE AND ALTERNATE DELEGATE TO THE REPUBLICAN NATIONAL CONVENTION

AT THE

## PRESIDENTIAL PRIMARY

APRIL 27, 1920

ARRANGED BY CITIES, TOWNS AND DISTRICTS



Number of Votes received by Each Candidate for Election as Delegate and Alternate to the Republican National Convention at the Presidential Primary, April 27, 1920.

Delegates at Large.\*

District 1.

Cities and Towns.	Henry Cabot Lodge of Na- hant.	Frederick H. Gillett of Spring- field.	W. Murray Crane of Dalton.	Edward A. Thurston of Fall River.	Louis A. Frothing- ham of Easton.	Alvan T. Fuller of Malden.	Thomas W. Law-son of Scituate.	Samuel W. McCall of Winchester.	Russell A. Wood of Cambridge.	All Others.
Adams, Alford, Ashfield, Becket, Blandford, Buckland, Charlemont, Cheshire, Chester, Chester, Chesterfield, Clarksburg, Colrain, Conway, Cummington, Dalton, Egremont, Florida, Goshen, Granville, Great Barrington, Greenfield, Hancock, Hawley, Heath, Hinsdale, HOLYOKE, Huntington, Lee, Lenox, Leyden, Middlefield, Monroe, Monterey, Monterey, Mount Washington, New Ashford, New Marlborough, North Adams, Otis, Peru, Pittsfield, Richmond, Rowe, Russell, Sandisfield, Sandisfield, Sandisfield, Sandisfield, Sandisfield, Sheliburne, Southwick, Stockbridge,	166 5 13 13 23 19 18 38 8 9 16 51 12 14 251 14 251 15 124 228 13 7 14 12 1,265 67 99 13 11 17 08 8 8 8 36 2 1,248 8 8 36 2 1,248 6 16 16 16 16 16 16 16 16 16 16 16 16 1	151 2 17 17 13 19 23 44 44 13 13 15 48 14 16 270 6 - - 5 15 13 3 243 13 13 15 15 15 15 15 16 27 16 27 17 18 18 18 19 19 19 19 19 19 19 19 19 19	179 6 29 18 24 17 23 46 46 46 46 19 15 16 320 6 - 5 16 150 241 17 7 16 19 1,009 27 73 142 10 12 10 12 17 10 12 18 18 18 18 18 18 18 18 18 18 18 18 18	127 3 11 19 19 19 12 17 4 4 8 8 12 238 6 6 - 2 16 109 192 11 17 13 12 836 836 84 58 77 77 77 77 77 77 77 77 77 7	41 17 4 18 5 7 7 3 3 5 7 7 7 2 3 3 6 9 1 1 4 20 10 10 20 11 4 4 11 4 4 12 13 13 14 20 10 10 10 10 10 10 10 10 10 1	34 2	50 -1 1 3 -3 4 4 1 1 -5 2 2 1 1 1 2 2    1 1 1 4      1 1   	7 8	28 4 1 1 1 1 5 2 1 1 4 7 1 2 2 2 1 1 2 4 7 1 2 2 2 2 2 1 1 1 1 1 1 1 1 1 1 1 1 1	

<sup>\*</sup> Four to be elected.

### $Delegates\ at\ Large*-- Continued.$

			Distric	t 1 — Co	ncluded					
Cities and Towns.	Henry Cabot Lodge of Na- hant.	Frederick H. Gillett of Spring- field.	W. Murray Crane of Dalton.	Edward A. Thurston of Fall River.	Louis A. Frothing- ham of Easton.	Alvan T. Fuller of Malden.	Thomas W. Law-son of Scituate.	Samuel W. McCall of Winchester.	Russell A. Wood of Cambridge.	All Others.
Tolland, Tyringham, Washington, West Stockbridge, Westfield, Westhampton, Williamstown, Williamstown, Windsor, Worthington, Total,	5 11 9 10 288 9 52 11 10 4,879	6 12 9 14 337 13 53 11 11 4,958	12 10 15 316 11 59 12 11 5,203	2 8 7 13 242 11 39 9 10	6 2 3 57 2 50 - 1	2 1 2 2 55 2 32 - - 1,024	714	3 3 8 91 2 42 - - 1,738	2 1 1 3 28 23 1 - 727	
			3	District	2.					
Agawam, Amherst, Belchertown, Bernardston, Chicopee, Doerfield, East Longmeadow, East hampton, East hampton, Enfield, Erving, Gill, Granby, Hadley, Handley, Handley, Handley, Hampton, Mortague, North Ampton, Northfield, Pelham, Shutesbury, South Hadley, Springfield, Ware, Warwick, Wendell, West Springfield, Whately, Wilbraham, Williamsburg, Total,	35 258 28 28 19 274 62 43 192 30 20 22 11 43 16 25 56 79 466 37 725 220 2,310 32 20 2,310 32 4,310 4	60 347 29 20 308 71 53 217 37 20 30 10 54 19 31 16 69 69 91 515 45 26 6 61 2,818 47 84 9 6 278 22 33 102 53 53 53 53 53 54 54 54 54 54 54 54 54 54 54 54 54 54	49 322 29 19 267 62 51 200 34 42 20 55 15 30 18 94 54 78 494 47 44 41 22 2,612 44 71 8 5 260 25 267 27 28 29 20 20 20 20 20 20 20 20 20 20	31 234 24 13 224 45 41 174 26 16 17 10 40 40 13 26 45 70 451 25 24 27 11 1,881 32 24 26 17 10 40 40 40 40 40 40 40 40 40 4	21 102 7 4 47 10 8 33 10 3 7 - 8 4 4 4 4 11 12 2 13 2 14 21 15 11 12 2 13 3 4 4 11 11 12 12 13 13 13 13 13 14 15 16 16 16 16 16 16 16 16 16 16	9 38 7 46 8 5 12 - 1 1 3 2 2 1 1 4 8 13 32 2 1 14 8 13 32 2 1 27 20 - 28 - 33 3 3 818	3 19 4 4 7 7 3 3 2 8 8 3 3 1 7 7 1 1 7 8 163 11 7 1 4 15 5 7 1 1 3 3 3 67	27 126 6 4 4666 17 12 44 4 13 6 6 6 2 2 29 7 7 4 2 1 3 3 3 3 3 3 3 3 3 3 3 3 3 3 5 6 6 6 7 1 1 2 1 2 1 3 1 3 1 3 1 3 1 3 1 3 1 3 1	9 28 1 1 26 4 3 8 8 1 1 1 1 4 6 6 10 20 7 7 - 3 3 206 6 4 9 9 1 1 1 21 - 3 3 3 3 455	2
		,		District :				-,		
Ashburnham, Ashby, Athol, Barre, Boylston, Brimfield,	36 21 128 57 23 12	33 19 130 47 21 14	31 19 112 42 19 12	30 17 88 42 14	8 8 61 26 5 6	9 9 47 27 6 4	7 4 43 12 7 2	9 11 91 26 8 8	1 8 23 14 3 2	-

<sup>\*</sup> Four to be elected.

#### Delegates at Large\* — Continued.

#### District 3 — Concluded.

	Cabot of Na-	II. Gil- pring-	Crane	Thurs- Fall	othing- aston.	uller of	. Law- tuate.	McCall ester.	Wood ridge.	
Cities and Towns.	Henry Lodge c	Frederick II. Gillett of Spring-field.	W. Murray Crane of Dalton.	Edward A. ton of River.	Louis A. Frothing- ham of Easton.	Alvan T. Fuller of Malden.	Thomas W. Lawson of Scituate.	Samuel W. McCall of Winchester.	Russell A. Wo of Cambridge.	All Others.
Brookfield, Charlton, Charlton, Clinton, Dana, Dana, Dudley, FITCHBURG, Gardner, Greenwich, Hardwick, Holden, Holland, Hubbardston, Lancaster, Leicester, Leicester, Leicester, Leominster, New Salem, North Brookfield, Oakham, Orange, Oxford, Palmer, Paxton, Petersham, Phillipston, Prescott, Princeton, Royalston, Rutland, Southbridge, Spencer, Sterling, Sturbridge, Templeton, Townsend, Wales, Warren, West Brookfield, Westminster, Winchendon,	42 31 176 422 210 6 45 71 14 29 9 49 49 42 21 133 55 51 28 15 21 16 6 7 7 17 18 19 19 19 19 19 19 19 19 19 19	40 27 125 13 12 348 187 7 50 63 12 35 41 13 7 221 19 86 9 9 15 128 48 141 128 48 141 128 48 141 14 24 49 60 61 27 18 18 61 27 18 18 18 18 18 18 18 18 18 18 18 18 18	38 30 30 153 11 11 355 169 6 42 42 22 90 1177 466 133 155 15	32 23 39 99 6 10 290 144 43 30 193 17 62 55 55 9 30 193 12 12 12 12 12 12 13 13 14 14 14 13 14 14 14 15 16 16 16 16 16 16 16 16 16 16 16 16 16	12 9 126 6 5 198 8 11 120 20 21 142 100 20 3 3 3 14 4 3 3 76 6 - - - - - - - - - - - - -	13 5 101 6 2 140 95 2 7 21 3 10 16 8 135 10 9 3 4 4 7 4 6 6 6 11 13 13 13 13 13 13 13 13 13	4 571 47 1066 777 12 12 12 12 13 110 8 8 16 6 4 67 12 12 13 12 14 6 6 14 4 7 7 7 7 8 8 8 8 16 6 17 18 18 18 18 18 18 18 18 18 18 18 18 18	15 7 7 111 11 17 193 900 6 6 23 3 7 14 152 13 3 9 2 8 8 20 3 3 78 18 8 2 12 2 13 11 1 1 1 1 1 1 1 1 1 1 1 1 1	7 9 60 6 5 75 3 4 4 5 5 6 6 5 3 3 78 7 7 4 3 3 5 6 6 6 2 4 8 8 1 2 1 1 4 4 2 2 5 5 8 15 5 8 15 5 8 15 5 6 6 4 4 4 2 2 4 4 6 6 5 10 5 6 2	1
	ı			District	4.					
Auburn,	85 49 142 261 84 100 31 198 144 78 137	67 37 111 199 69 82 22 148 134 55 130 95	71 36 115 207 84 82 28 158 132 50 135 99	59 36 77 189 64 80 22 130 116 49 117	24 15 118 77 27 18 12 71 52 29 47	15 7 44 52 17 26 11 55 51 18 47	17 13 39 45 15 28 9 52 34 15 20 23	32 16 77 84 29 33 18 95 63 29 44 38	19 8 40 52 13 18 8 48 26 25 23 22	

<sup>\*</sup> Four to be elected.

#### Delegates at Large\* — Continued.

District 4 — Concluded.

				District	t 4 — Co:	neluded.					
Cities and Tow	ns.	Henry Cabot Lodge of Na- hant,	Frederick H. Gil- lett of Spring- field.	W. Murray Crane of Dalton.	Edward A. Thurston of Fall River.	Louis A. Frothing- ham of Easton.	Alvan T. Fuller of Malden.	Thomas W. Law-son of Scituate.	Samuel W. McCall of Winchester.	Russell A. Wood of Cambridge.	All Others.
Sutton,		78 57 121 260 3,991	62 50 107 203 3,432	$\begin{array}{c} 62\\51\\99\\199\\3,214\end{array}$	63 48 101 165 2,811	21 17 52 113 1,313	26 11 43 131 1,519	7 9 34 75 917	32 16 62 128 1,328	$\begin{array}{c} 29 \\ 6 \\ 42 \\ 62 \\ 628 \end{array}$	- - - - -
Total, .		5,934	5,003	4,822	4,204	2,036	2,104	1,352	2,124	1,069	-
				r	)istrict 8	i.					,
Acton, Andover, Ayer, Bedford, Berlin, Belford, Berlin, Billeriea, Bolton, Boxborough, Burlington, Carlisle, Chelmsford, Concord, Draeut, Dunstable, Groton, Harvard, Hudson, Lincoln, Littleton, Lowell, Maynard, Methuen, Northborough, Pepperell, Reading, Shirley, Stow, Tewksbury, Tyngsborough, Westford, Wilmington, Woburn,		85 430 50 78 53 1000 24 14 27 20 166 65 8 66 40 152 30 303 60 39 388 34 37 45 30 47 31 216	67 365 34 46 82 19 10 21 19 129 129 167 56 7 7 53 36 6 8 8 8 8 229 41 37 29 41 37 29 43 45 45 21 37 29 46 46 45 22 45 46 46 46 46 47 48 48 48 48 48 48 48 48 48 48 48 48 48	777 346 33 622 46 98 20 12 19 18 141 157 55 7 52 28 108 30 43 1,687 7 306 335 35 37 41 26 444 25 138	65 271 25 35 79 79 14 8 18 16 138 128 50 7 44 44 44 44 44 41 1,568 33 30 209 28 30 30 31 31 31 31 31 31 31 31 31 31	27 160 25 30 27 65 16 6 6 9 65 62 21 1 70 10 21 639 69 177 30 6 11 13 10 16 11 15 17 17 17 17 18 18 18 18 18 18 18 18 18 18 18 18 18	15 174 21 25 13 40 8 8 4 5 8 8 8 3 42 11 13 12 2 5 3 4 4 9 6 6 171 18 177 6 6 6 10 9 9 9 6 10 9 9 9 10 9 10 9 10	8 57 21 16 12 34 8 1 1 5 15 15 15 15 15 15 15 15 15 15 15	32 149 24 26 26 70 14 3 6 10 85 5 5 5 7 19 19 19 19 19 19 19 19 19 19 19 19 19	5 555 11 11 25 11 12 12 13 10 48 10 15 5 5 22 22 3 3 8 8 3 8 26 10 11 7 4 4 6 6 6 6 6 6 6 7 8 8 8 8 8 8 8 8 8 8 8 8	11
Total, .		4,985	4,104	4,075	3,488	1,946	1,752	1,044	2,054	867	5
Amesbury, . Beverly, . Danvers, .	:	229 537 336	188 419 256	177 380 265	136 347 207	111 288 152	155 253 168	68 220 105	87 287 156	· 64 164 68	=
Essex, Georgetown, GLOUCESTER, Groveland, Hamilton, HAVERHILL, Ipswich, Manchester,		68 61 661 53 65 1,467 86 97	57 57 478 34 44 1,138 67 62	52 57 493 40 41 1,093 59 69	40 55 418 34 29 940 55 59	37 19 250 30 34 707 35 47	32 12 292 23 21 695 28 35	21 8 181 21 16 527 10 19	33 16 248 28 35 665 27 35	16 11 140 10 8 355 9	1

<sup>\*</sup> Four to be elected.

Delegates at Large\* — Continued.

District 6 — Concluded.

				Distric	t 6 — Co	ncluded.					
Cities and T	fowns.	Henry Cabot Lodge of Na- hant.	Frederick H. Gillett of Spring- field.	W. Murray Crane of Dalton.	Edward A. Thurston of Fall River.	Louis A. Frothing- ham of Easton.	Alvan T. Fuller of Malden.	Thomas W. Law-son of Scituate.	Samuel W. McCall of Winchester.	Russell A. Wood of Cambridge.	All Others.
Marblehead, Merrimac, Newbury, Newbury, Newburyror Rockport, Rowley, Salisbury, Salisbury, Swampscott, Topsfield, Wenham, West Newbur		176 71 72 411 166 46 1,130 34 461 53 38 44	142 59 60 332 127 36 830 27 374 45 25 36	147 51 61 290 127 32 799 29 356 43 36 36	122 52 55 247 121 33 682 24 294 40 20 35	93 38 18 159 37 17 470 11 170 13 27 11	81 33 15 189 38 11 517 11 161 13 14 11	43 20 11 109 34 8 290 10 75 1 18 5	80 29 18 126 38 17 441 15 126 7 24 11	39 14 10 84 21 8 261 8 54 4 10 9	
Total,		6,362	4,893	4,736	4,045	2,774	2,808	1,820	2,549	1,326	1
				:	District	7.					
Boxford, . LAWRENCE, LYNN, . LYNN, . LYNDED, Middleton, Nahant, . North Andov North Readir PEABODY, Saugus, . Total,		23 776 2,038 49 39 63 137 41 338 248 3,752	12 582 1,464 38 30 47 113 28 260 155	18 599 1,452 43 30 48 115 33 268 147 2,753	12 507 1,130 36 29 37 92 28 229 121	15 311 976 15 10 26 71 16 115 132	11 325 941 14 11 13 53 8 128 128	11 235 685 9 10 7 49 5 67 118	20 361 940 24 15 18 76 17 103 146	10 166 344 7 4 5 34 5 40 46	-
					District	8.					
Arlington, Belmont, CAMBRIDGE, Lexington, MEDFORD, MELROSE, Stoneham, Wakefield, Watertown, Winchester, Total,		618 265 1,480 261 1,061 715 254 296 436 644 6,030	494 211 1,154 193 721 588 179 241 340 559	494 213 1,115 177 733 561 164 244 330 496	354 130 771 139 501 399 135 185 251 369	252 126 812 136 566 382 121 133 228 264	288 132 660 122 660 407 118 106 213 242	113 35 377 41 334 163 89 64 89 112	253 122 781 87 627 364 133 109 206 283	95 37 383 36 197 109 38 58 71 62	-
•		1	1	<u> </u>	1			<u> </u>	I		
			1		District	9.	1				
CHELSEA, EVERETT, MALDEN, . REVERE, . SOMERVILLE, Winthrop,		545 971 936 572 2,241 545	318 523 626 291 1,438 397	350 543 626 297 1,458 418	238 385 399 227 1,038 309	283 640 454 349 1,260 245	446 825 800 501 1,818 321	201 544 285 305 780 174	314 734 457 409 1,419 275	118 221 177 124 516 89	- - - - 5

<sup>\*</sup> Four to be elected.

#### Delegates at Large\* — Continued.

#### District 10.

		Ι	District 1	.0.					
Henry Cabot Lodge of Na- hant.	Frederick H. Gil- lett of Spring- field,	W. Murray Crane of Dalton.	Edward A. Thurston of Fall River.	Louis A. Frothing- ham of Easton.	Alvan T. Fuller of Malden.	Thomas W. Law-son of Scituate.	Samuel W. McCall of Winchester.	Russell A. Wood of Cambridge.	All Others.
807	629	639	509	291	269	186	321	115	
807	629	639	509	291	269	186	321	115	
		г	District 1	1.					
4,380	3,522	3,496	2,371	2,095	1,559	1,014	1,716	507	
4,380	3,522	3,496	2,371	2,095	1,559	1,014	1,716	507	
		r	District 1	12.					
2,495	1,943	1,932	1,484	1,049	883	603	1,150	374	
2,495	1,943	1,932	1,484	1,049	833	603	1,150	374	
		1	District	13.					
57 18	51 16	46 15	36 15	31 4	15 1	20 5	20 7	10 5	
1,909 27 464 120 56 332 56 78 46 195 263 2,241 11 41 128 41 128 761 71 286 153 39	1.689 23 33 93 46 68 31 171 222 1.972 35 40 43 32 29 601 53 31 43 35 40 43 35 40 43 33 32 43 43 33 34 43 43 34 43 43 43 43 43 43	1,609 27 325 90 51 221 43 78 83 33 168 205 505 1,904 9 30 30 35 39 595 55 262 130 37	1,254 18 241 78 39 191 41 61 23 169 1,447 7 33 34 48 482 488 488 184 9	932 13 299 65 30 113 15 16 62 7 90 165 860 11 12 72 35 39 112 72	673 11 269 35 19 107 20 64 107 854 7 7 13 27 11 65 346 65 346 19 96 44	232 4 150 9 23 73 73 10 31 10 32 294 5 8 8 6 6 7 22 24 24 39 9	554 10 223 35 27 27 17 11 23 24 71 120 733 77 13 25 12 60 319 27 102 25 16	1555 3 1004 21 6 6 5 5 5 32 22 219 2 8 6 13 3 5 16 43 32 42 219 219 219 219 219 219 219 21	
	2,495 2,	A 380   3,522	Color   Colo	District   1	No.   Section   Section	Color	District 11.     District 12.     District 13.   District 13.	District 11.	District 11.

<sup>5,256</sup> \* Four to be elected.

3,804

1,484

3,266

1,043

6

2,921

7.009

8,308

Total,

6,774

#### Delegates at Large\* — Continued.

#### District 14.

Cities and Towns.	Henry Cabot Lodge of Na- hant.	Frederick H. Gillett of Springfield.	W. Murray Crane of Dalton.	Edward A. Thurston of Fall River.	Louis A. Frothing- ham of Easton.	Alvan T. Fuller of Malden.	Thomas W. Law- son of Seituate.	Samuel W. McCall of Winchester.	Russell A. Wood of Cambridge.	All Others.
Abington, Avon, Boston (Ward 24), Braintree, Brockton, Canton, Dedham, East Bridgewater, Easton, Foxborough, Holbrook, Milton, Norwood, QUINCY, Randolph, Rockland, Sharon, Stoughton, West Bridgewater, Westwood, Weymouth, Whitman,	75 29 304 244 1,024 66 283 31 148 99 70 408 235 1,100 60 76 61 119 51 63 270 102	63 16 248 200 660 50 51 21 26 70 71 54 311 202 773 43 49 87 43 42 199 82	59 25 252 187 666 50 193 30 74 78 61 181 824 335 181 824 99 45 47 185 83	49 14 189 143 548 39 136 27 54 66 40 230 151 557 26 41 46 68 29 28 147 67	27 13 118 94 709 45 136 12 246 34 33 3224 105 611 32 36 51 71 31 33 116 45	21 13 132 96 642 26 117 14 74 27 22 182 82 543 27 27 33 38 24 21 115	11 16 78 51 438 12 68 7 101 35 25 25 33 60 391 30 38 25 36 19 23 38 42 22	38 18 134 79 478 129 112 50 31 195 94 600 38 42 48 52 25 41 118 43	10 8 43 24 236 5 5 37 14 11 11 10 11 10 17 17 17 11 10 13	1
Total,	4,927	3,572	3,626	2,695	2,822	2,310	1,663	2,395	862	1
	1	1 100		District	1					
ATTLEBORO, Berkley, Dighton, Fall River, Freetown, Lakeville, Mansfield, North Attleborough, Norton, Raynham, Rehoboth, Seekonk, Somerset, Swansea, TAUNTON, Westport, Total,	512 33 67 2,702 35 15 88 262 51 37 26 11 51 45 961 35	298 23 58 2,205 31 11 56 185 27 24 12 42 39 581 30	295 23 200 2,092 34 9 64 163 36 29 24 17 41 41 636 29	257 9 48 2,610 35 8 45 216 27 21 26 10 50 42 515 38	376, 21, 23, 903, 8, 7, 67, 138, 41, 11, 10, 12, 606, 2, 2,247,	335 4 13 906 3 5 48 65 20 7 2 5 9 3 477 15	237 6 17 538 1 2 22 22 12 62 13 2 6 6 - 3 32 6 6 - 1,742	315 13 21 721 4 3 64 473 20 9 9 4 8 6 6 12 431 5	199 8 155 446 4 2 188 49 8 -1 3 8 8 182  956	16
Total,	4,931	0,047	0,093	0,907	2,247	1,917	1,242	1,709	990	10
			1	District	16.					
Acushnet, Barnstable, Bourne, Brewster, Bridgewater, Carver, Chatham, Chilmark, Cohasset, Dartmouth,	26 163 186 33 86 17 37 3 97 37	25 121 110 25 75 12 28 1 74 33	24 132 129 25 84 14 31 3 78 34	25 98 105 24 60 11 25 2 51	3 100 140 9 41 11 9 - 42 6	78 123 6 36 12 6 - 30 2	2 52 79 5 30 11 13 1 50 3	5 75 93 7 40 16 7 2 40 4	2 42 77 2 23 6 5 2 9	- - - - - - - - -

<sup>\*</sup> Four to be elected.

#### Delegates at Large\* — Continued.

District 16 — Concluded.

Cities and Towns.	Henry Cabot Lodge of Na- hant.	Frederick H. Gillett of Spring-field.	W. Murray Crane of Dalton.	Edward A. Thurston of Fall River.	Louis A. Frothing- ham of Easton.	Alvan T. Fuller of Malden.	Thomas W. Law-son of Scituate.	Samuel W. McCall of Winchester.	Russell A. Wood of Cambridge.	All Others.
Dennis, Duxbury, Eastham, Edgartown, Fairhaven, Fairhaven, Falmouth, Gay Head, Gosnold, Halifax, Halifax, Hanover, Hanson, Harwich, Hingham, Hull, Kingston, Marshfield, Mashpee, Mattapoisett, Middleborough, Nantucket, New Bedford, Norwell, Oak Bluffs, Orleans, Pembroke, Plympton, Provincetown, Rochester, Sandwich, Seituate, Tisbury, Truro, Warcham, Wellfleet, West Tisbury, Yarmouth, Total,	102 18 13 36 66 61 13 14 14 42 16 64 5 139 37 43 23 50 11 11 45 120 21 45 120 120 120 120 120 120 120 120 120 120	61 18 62 94 47 78 8 90 10 10 10 11 11 12 13 13 14 11 12 13 13 14 14 13 13 14 14 15 16 16 16 16 16 16 16 16 16 16	79 18 77 34 98 98 11 13 14 38 16 16 43 31 32 43 31 19 9 36 84 31 1,301 18 16 157 13 63 19 44 36 35 12 35 20 3 32 3,286	60 14 5 28 87 46 67 11 11 11 13 6 10 10 10 10 10 10 11 11 11 11	38 14 40 24 44 43 3 3 5 7 9 15 10 10 10 10 10 10 10 10 10 10	29 16 1 1 11 21 33 3 2 7 7 5 5 39 8 8 10 7 7 14 4 3 6 6 5 2 7 7 5 19 8 4 4 13 3 5 120 6 6 20 34 4 9 12 7 30 6 6 3 14 1,388	21 12 3 3 15 12 2 13 15 12 2 27 3 6 6 7 16 4 4 4 4 4 4 4 11 11 2 2 3 3 15 15 12 2 13 16 16 16 16 16 16 16 16 16 16 16 16 16	45 13 2 11 123 36 6 2 10 14 7 7 3 3 52 6 8 8 13 18 6 8 8 14 4 49 11 576 11 11 576 11 12 13 14 15 16 16 16 16 16 16 16 16 16 16	12 6 4 4 6 11 20 1 1 1 1 4 2 2 3 3 7 7 3 3 4 4 4 5 1 1 1 6 3 3 4 2 2 3 3 3 3 4 4 5 6 6 1 9 7 6 7 7 8 7 8 8 9 8 9 9 9 9 9 9 9 9 9 9 9 9	
,	-,-50	-,	-,	-,	-,00	-,0-0	-,,-	-,5-5		

<sup>\*</sup> Four to be elected.

# $Delegates \ at \ Large*$ — Concluded.

## Aggregate of Votes.

	D	istrie	ets.	Henry Cabot Lodge of Na- hant.	Frederick H. Gillett of Spring- field.	W. Murray Crane of Dalton.	Edward A. Thurston of Fall River.	Louis A. Frothing- ham of Easton.	Alvan.T. Fuller of Malden.	Thomas W. Law-son of Scituate.	Samuel W. McCall of Winchester.	Russell A. Wood of Cambridge.	All Others.
1, 2, 3, 4, 5, 6, 7, 8, 9, 10, 11, 12, 13, 14, 15,				4,879 4,854 3,106 5,934 4,985 6,362 3,752 6,030 807 4,380 2,495 8,308 4,927 4,931 4,056	4,958 5,830 2,745 5,003 4,104 4,893 2,729 4,680 3,592 1,943 7,009 3,572 1,943 3,572 3,647 3,237	5,203 5,265 2,777 4,822 4,075 4,736 2,753 4,527 3,692 639 3,496 6,774 3,623 6,774 3,623 3,593 3,286	3,828 4,033 2,192 4,204 3,488 4,045 2,221 3,234 2,596 509 2,371 1,484 5,256 2,695 3,957 2,883	1,372 1,578 1,245 2,036 1,946 2,774 1,687 3,020 3,231 2,095 1,049 3,804 2,822 2,247 1,548	1,024 818 1,002 2,104 1,752 2,808 1,632 2,948 4,711 269 1,559 883 3,266 2,310 1,917 1,388	714 367 773 1,352 1,044 1,820 1,196 1,417 2,289 186 1,014 603 1,484 1,663 1,242 1,139	1,738 1,704 1,340 2,124 2,054 2,549 1,720 2,965 3,608 321 1,716 1,150 2,921 2,395 1,709 1,526	727 455 562 1,069 867 1,326 661 1,245 1,15 507 374 1,043 862 956 648	1 2 1 5 1 - 5 - 2 - 6 1 16
	Tot	al,		75,616	62,094	61,196	48,996	32,745	30,391	18,303	31,540	12,503	40

<sup>\*</sup> Four to be elected.

## Alternate Delegates at Large.\*

#### District 1.

Cities and Towns.	Butler Ames of Lowell.	Chandler Bullock of Worcester.	Gurdon W. Gordon of Spring-field.	Butler R. Wilson of Boston.	All Others.
Adams, Alford, Ashfield, Becket, Blandford, Buckland, Charlemont, Cheshire, Chester, Chester, Chester, Clarksburg, Colrain, Conway, Cummington, Dalton, Egremont, Florida, Goshen, Granville, Great Barrington, Grenfield, Haneock, Hawley, Heath, Hinsdale, Holvoke, Holvoke, Holvoke, Holvoke, Houtoke, Holvoke, Holloke, Holvoke, Holvoke, Holloke, Holvoke, Holloke, Holvoke, Holloke, Holvoke, Holloke, Holvoke, Holloke, Holvoke, Holvoke, Holvoke, Holloke, Holvoke, Holloke, Holvoke, Holloke, Holvoke, Holloke, Holloke, Holvoke, Holloke, Holvoke, Holloke, Holvoke, Holloke, Ho	175 6 12 14 18 19 26 39 11 12 20 36 13 14 203 36 13 14 109 203 12 21 15 1,073 40 104 105 11 17 9 8 9 19 10 4 1,225 9 19 10 14 1,225 9 19 19 13 13 13 13 13 13 13 23 23 29 335	168 5 11 14 19 19 19 25 36 11 11 11 21 32 2 - 5 13 111 13 201 11 14 21 301 11 14 12 6 8 8 8 8 9 354 4 1,187 9 18 11 13 22 2 14 1,187 9 18 10 11 11 3 22 2 31 11 33 22 31 33 33	184 6 11 14 22 21 24 38 11 11 11 22 35 13 15 210 2 - 7 16 120 210 13 4 12 210 13 4 12 14 1,156 48 8 8 9 369 104 14 14 17 9 8 8 8 9 369 10 14 14 14 1,20 19 18 10 15 16 25 34 12 20 36 36 36 36 36 36 36 36 36 36 36 36 36	167 5 11 13 20 24 36 10 10 10 20 33 11 12 119 10 4 14 109 199 10 4 11 14 1,059 40 17 53 103 13 103 13 103 13 10 6 8 8 9 1 1 1 1 3 2 0 1 1 1 3 2 0 3 0 3 3 0 3 0 3 0 3 0 3 0 3 0 3 0	

<sup>\*</sup> Four to be elected.

 $Alternate\ Delegates\ at\ Large* -- Continued.$ 

						District 1 -	– Concluded			
Cities	s and	d To	owns			Butler Ames of Lowell.	Chandler Bullock of Worcester.	Gurdon W. Gordon of Spring- field.	Butler R. Wilson of Boston.	All Others.
Tolland, Tyringham, Washington, West Stockbri Westfield, Westhampton Williamstown, Windsor, Worthington, Total,						5 9 10 15 318 10 66 10 10	4 10 10 14 317 10 68 9 9	5 10 10 15 338 11 69 10 10	4 8 8 14 304 10 63 9 9	- - - - - - - - - - 6
						Dist	rict 2.	1	<u>                                     </u>	
Agawam, Amherst, Berhardston, Bernardston, Chicoper, Deerfield, East Longmes Easthampton, Enfield, Erving, Gill, Granby, Hadley, Hampden, Hatfield, Leverett, Longmeadow, Ludlow, Montague, Northampton, South Hadley Springfield, Sunderland, Ware, Warwick, Ware, Warwick, Warell, West Springfie Whately, Wilbraham, Williamsburg,	, , , , , , , , , , , , , , , , , , ,					41 301 22 17 221 53 47 190 37 13 20 9 40 8 8 25 13 91 60 79 393 45 20 2 205 2,309 36 88 9 5 2,309 37 39 40 88 25 25 20 20 20 20 20 20 20 20 20 20	39 295 294 18 212 51 45 51 195 37 12 18 9 41 8 24 13 90 54 76 385 41 21 2 210 2,274 36 89 10 42 37 10 21 21 21 21 21 21 21 21 21 21 21 21 21	50 315 24 17 241 52 51 39 13 17 8 42 12 24 13 92 60 78 393 42 21 3 395 21 25 21 21 22 24 24 24 25 26 27 28 28 28 28 28 28 28 28 28 28	36 290 211 17 210 51 45 186 37 12 16 7 41 8 23 13 87 54 76 379 40 19 2 198 2,262 36 8 8 4 238 198 23 198 24 25 26 27 28 28 28 28 28 28 28 28 28 28 28 28 28	
Total,	•	•		٠	٠	4,768	4,703	5,117	4,630	2
						Dist	rict 3.			
Ashburnham, Ashby, . Athol, . Barre, . Boylston, Brimfield,		:			:	36 24 124 62 19 9	38 20 128 64 24 10	33 20 122 61 19 10	33 21 122 58 18 9	-

<sup>\*</sup> Four to be elected.

## Alternate Delegates at Large\* — Continued.

## $\textbf{District 3} \leftarrow \textbf{Concluded}.$

									-	
Cities	and	l To	wns	•		Butler Ames of Lowell.	Chandler Bullock of Worcester.	Gurdon W. Gordon of Springfield.	Butler R. Wilson of Boston.	All Others.
Brookfield, Charlton, Charlton, Charlton, Dana, Dudley, FirchBurg, Gardner, Gardner, Gardner, Gardner, Holden, Palmer, Pakton, Pakton, Petersham, Potersham, Potersham, Royalston, Royalston, Rutland, Southbridge, Spencer, Sturbridge, Fempleton, Fownsend, Wales, Warren, West Brookfiel Warren, West Brookfiel West Brookfiel West Brookfiel West Brookfiel West Brookfiel West Brookfiel	· · · · · · · · · · · · · · · · · · ·					39 27 190 11 16 407 203 6 44 71 14 33 48 38 303 22 85 8 16 43 14 14 20 10 - 29 25 17 81 66 76 76 76 76 76 76 76 76 76 76 76 77 77	37 29 188 14 17 420 204 6 47 73 12 34 30 40 307 21 83 9 16 14 137 63 133 14 21 9 - 28 28 27 17 82 78 78 9 9	38 28 188 13 16 398 200 5 45 71 13 33 47 40 297 21 82 9 16 50 14 140 20 14 20 14 20 16 17 18 20 14 14 20 20 14 20 20 14 20 20 20 20 20 20 20 20 20 20	39 26 187 10 16 402 195 6 44 69 12 32 45 335 286 22 82 9 16 38 13 136 56 128 13 20 9 - 28 23 15 80 63 77 74 24 8 40 125 38 27 32 64 2,949	,
	•				.	9,013		0,020	2,010	
						Dis	trict 4.	I	1	
Auburn, . Blackstone, Douglas, . Grafton, . Hopedale, Hopkinton, Mendon, . Milford, . Millbury, . Millvile, . Northbridge, Shrewsbury,						80 39 141 210 81 79 32 186 128 64 156	92 41 146 240 79 78 31 184 149 63 157	72 34 134 217 79 75 31 180 126 56 155 98	71 38 132 217 78 77 29 178 129 56 156 97	

<sup>\*</sup> Four to be elected.

## $Alternate\ Delegates\ at\ Large*--- Continued.$

						District 4	Concluded	•		
Cities	3 an	d To	owns	•		Butler Ames of Lowell.	Chandler Bullock of Worcester.	Gurdon W. Gordon of Spring-field.	Butler R. Wilson of Boston.	All Others.
Sutton, Upton, Uxbridge, Westborough, WORCESTER,	:	:				75 54 139 248 3,654	81 57 142 244 4,159	73 52 140 237 3,571	75 51 136 238 3,527	- - - -
Total,						5,468	6,060	5,330	5,285	-
						Dist	rict 5.			
Acton, Andover, Ayer, Bedford, Berlin, Bolton, Bolton, Bosborough, Burlington, Carlisle, Chelmsford, Concord, Dracut, Dunstable, Groton, Hudson, Lincoln, Littleton, Lowell, Maynard, Methuen, Northborough Pepperell, Reading, Stow, Tymgsborough Westford, Wilmington, Woburn,						79 455 48 83 49 131 26 12 18 30 175 162 72 71 43 147 2,037 21 477 2,037 368 56 368 56 31 417 28 39 42 31 48 48 42 224	75 411 446 70 50 118 27 12 17 26 146 145 60 43 143 143 143 144 1,744 1,744 1,744 323 62 31 386 62 83 39 48 38 38 38 38	73 408 441 72 49 119 26 12 16 27 150 58 6 68 42 144 20 42 1,744 332 56 30 379 379 26 36 36 36 38 38 38 48 48 32 214	74 411 42 70 50 122 26 111 17 26 144 155 59 67 41 141 19 43 1,756 345 57 34 380 30 37 36 27 48 34 209	
Total,		٠	٠	٠	٠	5,137	4,600	4,577	4,613	1
						Dist	rict 6.			
Amesbury, Beverly, Danvers, Essex, Georgetown, GLOUCESTER, Groveland, Hamilton, HAVERHILL, Ipswich, Manchester,						239 495 323 69 50 511 48 64 1,321 67 72	222 457 303 67 46 472 44 58 1,205 61 68	219 477 303 67 45 471 45 57 1,216 59 68	226 474 306 71 46 486 46 54 1,223 63 66	1

<sup>\*</sup> Four to be elected.

## Alternate Delegates at Large\* — Continued.

## $\textbf{District 6} \leftarrow \textbf{Concluded}.$

Cities	s an	d <b>T</b> o	wns		Butler Ames of Lowell.	Chandler Bullock of Worcester.	Gurdon W. Gordon of Spring- field.	Butler R. Wilson of Boston.	All Others.
Marblehead, Merrimae, Newbury, Newbury, Newbury, Rosekport, Rowley, Salisbury, Swampsoott, Topsfield, Wenham, West Newbury					159 71 55 329 111 43 931 36 395 43 42 38	154 67 51 2992 101 42 855 33 373 42 38 39	152 68 51 298 103 41 846 34 374 41 39 39	152 67 51 297 106 42 880 33 374 40 37 39	
,				 	Dist	rict 7.		<u> </u>	
Boxford, LAWRENCE, LYNN, Lynnfield, Middleton, Nahant, North Andove North Readin PEABODY, Saugus, Total,	er, g,				29 824 1,818 46 39 42 162 50 297 246	26 738 1,651 38 37 42 132 38 276 234	26 731 1,654 41 34 42 135 39 281 233 3,216	28 734 1,705 40 35 44 136 40 283 234 3,279	1 1 - 2
					Dist	rict 8.			
Arlington, Belmont, Cambridge, Lexington, Medford, Melrose, Stoneham, Wakefield, Watertown, Winchester, Total,					599 262 1,423 237 984 672 239 276 454 607	580 253 1,365 220 906 653 226 269 443 582	672 244 1,369 221 893 638 221 270 443 573	574 249 1,388 221 915 638 222 278 445 568	-1 4 4 
				 •			5,544	0,450	
				 	Dist	rict 9.			
CHELSEA, EVERETT, IALDEN, EVERE, OMERVILLE, Vinthrop,					440 898 816 526 2,222 473	391 814 756 493 2,094 455	385 805 759 495 2,100 450	414 866 768 524 2,144 456	- - 2 -
Total,				-	5,375	5,003	4,994	5,172	2

<sup>\*</sup> Four to be elected.

## Alternate Delegates at Large\* — Continued.

#### District 10.

Cities and Towns.	Butler Ames of Lowell.	Chandler Bullock of Woreester.	Gurdon W. Gordon of Spring- field.	Butler R. Wilson of Boston.	All Others.
Boston: — Wards 1, 2, 3, 4, 5, 6,	611	572	572	577	_
Total,	611	572	572	577	_

#### District 11.

Boston: —		9.000	3.655	3,626	3,699	9
Wards 7, 8, 13, 14, 15, 16, 22, 23,	•	3,806	3,000	3,020	3,099	- 3
Total,		3,806	3,655	3,626	3,699	3

#### District 12.

Boston: —					
Wards 9, 10, 11, 12, 17, 18, 19, 20, 21,	2,133	2,020	2,023	2,046	
Total,	2,133	2,020	2,023	2,046	-

#### District 13.

						- 1	1	1	
Ashland, .					55	50	49	51	_
Bellingham,	Ċ				18	18	18	18	-
Boston (Ward	ls 25.	. 26).			731	703	698	709	-
					1,783	1,739	1,698	1,691	_
Dover, .					31	31	31	30	_
Framingham,					458	439	439	433	-
					124	122	125	122	1
					58	56	56	58	-
MARLBOROUG	н,			. '	261	254	245	245	-
Medfield, .					45	44	44	43	-
Medway, .					64	64	62	63	-
Millis, .					43	40	41	40	-
Natick, .					173	168	161	165	-
Needham,				- 1	251	245	243	243	-
NEWTON,					1,967	1,905	1,901	1,902	1
Norfolk, .					14	14	14	14	-
Plainville,					33	33	32	32	_
Sherborn,					41	40	38	37	-
Southborough	ι,				45	44	44	42	-
Sudbury, .					29	28	29	28	-
Walpole, .					117	110	120	109	-
Waltham,					695	688	674	677	-
Wayland, .					61	59	59	57	-
Wellesley,				-	262	258	257	255	i -
Weston, .					132	129	127	125	-
Wrentham,					40	38	36	36	
Total,					7,531	7,319	7,241	7,225	2

<sup>\*</sup> Four to be elected.

REPUBLICAN.

## Alternate Delegates at Large\* — Continued.

#### District 14.

					Disci	rict 14.					
Cities	and	Towns			Butler Ames of Lowell.	Chandler Bullock of Worcester.	Gurdon W. Gordon of Spring-field.	Butler R. Wilson of Boston.	All Others.		
Abington, Avon, Boston (Ward Braintree, BROCKTON, Canton, Dedham, East Bridgewa Easton, Foxborough, Holbrook, Milton, Norwood, QUINCY, Randolph, Rockland, Sharon, Stoughton, West Bridgewa Westwood, Weymouth, Whitman,	:				60 31 294 222 964 67 269 28 148 91 74 422 245 1,004 54 69 76 108 48 58 241 105	60 29 275 213 940 65 263 26 144 92 68 414 237 948 50 67 77 111 45 56 236 97	58 31 276 215 930 63 252 26 136 93 68 404 236 68 941 49 68 72 109 45 55 238 99	59 30 275 214 931 65 255 27 141 92 941 229 947 52 66 71 112 49 54 235 98			
Total,				. '	4,678	4,508	4,464	4,482	-		
ATTLEBORO, Borkley, Dighton, FALL RIVER, Freetown, Lakeville, Mansfield, North Attlebo Norton, Raynham, Rehoboth, Seekonk, Somerset, Swansea, TAUNTON, Westport, Total,	orough				537 24 66 2,489 30 7 91 225 44 24 15 44 31 829 28	486 24 66 2,434 27 8 83 222 40 24 14 42 31 760 26	521 25 65 2,370 27 8 84 222 240 20 24 14 42 30 751 27	518 24 64 2,440 27 7 84 226 41 24 15 43 30 777 27 4,371			
					1,010			.,,,,,			
District 16.											
Acushnet, Barnstable, Bourne, . Brewster, . Bridgewater, Carver, . Chatham, Chilmark, Cohasset, Dartmouth,					26 155 207 27 93 20 37 1 76 34	25 152 193 24 90 18 31 1 71 32	26 148 193 24 92 20 31 -72 32	27 151 200 25 88 16 33 - 71 32	-		

<sup>\*</sup> Four to be elected.

## Alternate Delegates at Large\* — Continued.

## District 16 — Concluded.

Cities and	l Towns.	Butler Ames of Lowell.	Chandler Bullock of Worcester.	Gurdon W. Gordon of Spring- field.	Butler R. Wilson of Boston.	All Others.
Dennis, Duxbury, Eastham, Edgartown, Fairhaven, Falmouth, Gay Head, Gosnold, Halifax, Hannover, Hanson, Harwich, Hingham, Hull, Kingston, Marshfield, Mashpee, Mattapoisett, Middleborough, Nantucket, New Bedford, Narwich, Oak Bluffs, Orleans, Pembroke, Plymouth, Plympton, Provincetown, Rochester, Sandwich, Scituate, Tisbury, Truro, Warcham, Wellfleet, West Tisbury, Yarmouth, Total,		1,525 27	77 22 5 5 27 77 77 65 6 11 18 35 36 135 33 34 42 12 36 103 22 1,482 26 16 45 11 170 13 45 15 149 74 45 19 59 17 55 88	77 19 6 27 78 6 27 78 11 11 17 33 18 36 132 34 33 25 41 11 28 98 12 1,455 15 45 21 1,69 13 45 15 15 49 71 16 4 60 3,556	78 200 5 78 64 7 7 11 11 19 33 130 32 22 26 42 9 30 102 22 1,477 25 15 14 44 44 44 44 47 77 79 39 19 19 11 11 19 19 19 19 19 19 19 19 19	
		3,701	0,017	0,000	3,590	1

<sup>\*</sup> Four to be elected.

## Alternate Delegates at Large\* — Concluded.

## Aggregates of Votes.

		1	Distr	icts.			Butler Ames of Lowell.	Chandler Bullock of Worcester.	Gurdon W. Gordon of Spring-field.	Butler R. Wilson of Boston.	All Others.	
1,						.	4,634	4,493	4,785	4,393	6	
2,						.	4,768 3,078	4,703	5,117	4,630	2 3	
3,							3,078	3,106	3,025	2,949	3	
						- 1	5,468	6,060	5,330	5,285	-	
4, 5,						. !	5,137	4,600	4,577	4,613	1	
6, 7,							5,512	5,080	5,113	5,179	1	
7.							3,553	3.212	3,216	3,279	2	
8.						. i	3,553 5,753	5,497	5,544	5,498	$\frac{2}{6}$	
9,							5,375	5,003	4,994	5,172	2	
0,							611	572	572	577	-	
1,						. 1	3,806	3,655	3,626	3,699	3	
2,							2,133	2,020	2,023	2,046	_	
3,						. ]	7.531	7.319	7,241	7,225	2	
4,	Ĭ.						4,678	4,508	4,464	4,482	_	
5,							4,508	4,311	4,270	4,371	_	
6,							3,761	3,617	3,556	3,590	1	
-	Tota	1,					70,306	67,756	67,453	66,988	29	

<sup>\*</sup> Four to be elected.

## District Delegates.\*

#### District 1.

Cities and Towns.	J. Arthur Baker of Pittsfield.	Azro A. Coburn of Holyoke.	George F. Kelly of Holyoke.	James R. Savery of Pittsfield.	William F. Whiting of Holyoke.	All Others.
Adams, Alford, Ashfield, Becket, Blandford, Buckland, Charlemont, Cheshire, Chester, Chester, Chesterield, Clarksburg, Colrain, Conway, Commington, Dalton, Egremont, Florida, Goshen, Granville, Great Barrington, Greenfield, Hancock, Hancock, Hamley, Heath, Hinsdale, HOLYOKE, Huntington, Laeeborough, Lee, Lenox, Leyden, Middlefield, Monroe, Monterey, Montgomery, Mount Washington, New Ashford, New Marlborough, North Adams, Otis, Peru, Prifsfield, Plainfield, Richmond, Rowe, Russell, Sandisfield, Savoy, Sheffield, Shelburne, Southampton, Southwick, Stockbridge,	114 70 10 10 12 16 20 28 3 6 101 12 2 5 5 8 109 12 2 9 6 228 228 228 229 42 110 12 7 7 7 7 7 7 7 9 9 22 9 9 12 12 14 15 16 16 17 17 18 18 18 18 18 18 18 18 18 18	31 1 3 3 5 5 4 4 13 3 3 2 1 1 5 1 1 1 1 1 1 1 1 1 1 1 1 1	7 1 1 1 1 1 1 1 1 1 1 1 1 1 1 1 1 1 1 1	140 4 6 16 18 11 12 34 13 13 12 4 8 8 205 2 - 3 9 108 688 10 15 5 6 17 508 27 21 58 97 3 4 4 11 242 7 1 1,274 5 16 5 10 2 4 22 18 13 20 32	116 14 14 17 25 18 22 25 10 111 18 13 2 125 17 77 187 6 8 10 1,267 42 16 43 31 8 5 5 2 2 39 7 7 7 9 10 18 10 13 2 2 2 2 2 2 2 2 2 2 2 2 2 2 2 2 2 2	

<sup>\*</sup> Two to be elected.

## $District\ Delegates*-- {\bf Continued.}$

## District 1 — Concluded.

Cities and Towns.	J. Arthur Baker of Pittsfield.	Azro A. Coburn of Holyoke.	George F. Kelly of Holyoke.	James R. Savery of Pittsfield.	William F. Whiting of Holyoke.	All Others.
Tolland, Tyringham, Washington, West Stockbridge, Westfield, Westhampton, Wildiamstown, Windsor, Worthington,	2 7 7 15 81 5 69 6 4	- 2 1 91 6 16 16	2 2 1 22 2 2 3 -	1 7 9 14 257 2 38 7 8	5 7 5 5 291 7 34 7	-
Total,	2,366	1,621	528	3,491	3,710	3

#### District 2.

Cities and Towns.	George A. Bacon of Springfield.	of Springfield. George B. Church-ill of Amherst.	All Others.	Cities and Towns.	George A. Baeon of Springfield.	Henry L. Bowles of Springfield.	George B. Church- ill of Amherst.	All Others.
Agawam, Amherst, Belchertown, Bernardston, CHICOPEE, Deerfield, East Longmeadow, Easthampton, Enfield, Erving, Gill, Granby, Hadley, Hampden, Hatfield, Leverett, Longmeadow, Ludlow, Ludlow,	34 107 10 8 195 36 38 124 21 9 9 4 20 9 13 8 71	51 30 254 356 24 23 16 15 217 155 29 52 40 27 134 166 31 25 10 15 15 22 7 8 8 29 13 26 7 15 88 29 54 29 54 29		Montague, Northampton, Northfield, Pelham, Shutesbury, South Hadley, Seningfield, Sunderland, Ware, Ware, Warwick, Wendell, West Springfield, Whotely, Wilbraham, Williamsburg,	57 213 32 7 1 108 1,921 25 51 3 2 238 6 17 41 3,487	57 313 30 16 4 159 2,469 20 73 5 4 243 13 27 58	61 344 35 25 231 1,138 46 75 9 4 76 22 14 83	1

#### District 3.

Cities and Towns.	Freelon Q. Ball of Monson.	Albert H. Stone of Gardner.	All Others.	Cities and Towns.	Freelon Q. Ball of Monson.	Albert H. Stone of Gardner.	All Others.
Ashburnham,	33 24 131	34 27 143	-	Barre,	$\frac{68}{21}$ 12	65 23 14	-

<sup>\*</sup> Two to be elected.

## District Delegates\* — Continued.

District 3 - Concluded.

Cities and Towns.	Freelon Q. Monson.	Gardner.		Freelon Q. Monson.	Albert H. S Gardner.	All Others.
Brookfield, Charlton, Clinton, Dana, Dudley, Firchhuerg, Gardner, Greenwich, Hardwick, Holden, Hubbardston, Lancaster, Leosunsyster, Leominster, Lunenburg, Monson, New Braintree, New Salem, North Brookfield, Oakham, Orange, Oxford.	39 25 187 14 17 419 233 7 47 75 13 34 49 39 313 23 99 10 17 48 15 155 59	43	Palmer, Paxton, Patton, Petersham, Phillipston, Prescott, Princeton, Royalston, Rutiand, Southbridge, Spencer, Sterling, Sturbridge, Templeton, Townsend, Wales, Warren, West Boylston, West Brookfield, Westminster, Winchendon, Total,	141 13 20 9 9 24 14 77 73 3 28 82 27 9 43 131 45 26 34,71	135 13 25 9 - 30 26 15 80 77 78 26 85 24 10 42 137 46 25 333 3333	

#### District 4.

Cities	an	nd To	owns		Frank B. Hall of Worester.	Francis Prescott of Grafton.	Albert F. Richardson of Worcester.	Walter E. Schuster of Douglas.	All Others.
Auburn, Blackstone, Douglas, Grafton, Hopedale, Hopkinton, Mendon, Milford, Millbury, Millville, Northbridge, Shrewsbury, Sutton, Uyton, Uxbridge, Westborough, Worcester,					44 20 14 160 54 27 16 84 27 87 58 27 87 55 26 34 76 146 1,838	48 25 11 278 63 27 27 29 99 54 80 82 71 36 58 83 163 1,902	82 37 255 122 33 101 25 151 190 24 97 96 77 34 96 234 3,745	76 66 273 173 101 37 101 25 158 190 97 104 65 93 20 116 219 3,143	
Total,					2,766	3,100	5,399	4,884	1

<sup>\*</sup> Two to be elected.

## District Delegates\* — Continued.

#### District 5.

Cities and Towns.	Frank E. Dunbar of Lowell.  Gardner W. Pear-	Louis Pfeiffer of Bedford.	All Others.	Cities and Towns.	Frank E. Dunbar of Lowell.	Gardner W. Pearson of Lowell.	Louis Pfeiffer of Bedford.	All Others.
Acton,	418 38 47 47 47 47 47 47 47 47 47 47 47 47 47	50 24 50 24 50 24 67 67 68 68 98 88 98 88 98 88 98 88 17 18 66 67 99 4 18 66 67 19 10 10 10 10 10 10 10 10 10 10	1	Lincoln, Littleton, LOWELL, Maynard, METHUEN, Northborough, Pepperell, Reading, Shirley, Stow, Tewksbury, Tyngsborough, Westford, Wilmington, Wobern,	22 45 1,972 71 325 53 31 373 26 33 43 27 44 32 202	13 42 1,925 64 332 52 33 370 27 30 43 30 33 36 206	10 14 377 47 62 8 3 91 6 14 15 5 18 10 45	2

#### District 6.

Cities and Towns.	William S. Felton of Salem.	Frederick H. Tarr of Rockport.	William H. Root of Haverhill.	George v. I., Meyer of Hamilton.	Cities and Towns.	William S. Felton of Salem.	Frederick II. Tarr of Rockport.	William H. Root of Haverhill.	George v. L. Meyer of Hamilton.
Amesbury, Beverly, Danvers, Essex, Georgetown, Gloucester, Groveland, Hamilton, HAVERHILL, Inswich, Manchester, Marblehead, Merrimac,	109 323 205 38 27 359 23 28 567 30 32 82 33	93 308 170 40 27 485 25 21 478 32 42 82 26	199 332 225 51 39 338 47 54 1,502 52 57 136 64	188 384 238 61 41 409 47 68 1,301 65 68 145 54	Newbury, NewburyPort, Rockport, Rowley, Salem, Salisbury, Swampscott, Topsfield, Wenham, West Newbury, Total,	37 183 100 16 796 29 237 24 27 22 3,327	39 183 152 24 505 24 247 19 29 24 3,075	33 313 60 28 647 20 225 29 25 28 4,504	34 333 61 33 744 16 248 33 26 28 4,625

<sup>•</sup> Two to be elected.

## District Delegates\* — Continued.

#### District 7.

Cities and Towns.	Archie N. Frost of Lawrence.	Charles A. Little-field of Lynn.	Cities and Towns.	Archie N. Frost of Lawrence.	Charles A. Little- field of Lynn.
Boxford, Lawrence, Lynn, Lynnfield, Middleton, Nahant,	34 943 1,864 46 37 46	30 827 2,111 46 37 53	North Andover, North Reading, PEARODY, Saugus, Total,	173 42 318 247 3,750	137 46 321 265 3,873

#### District 8.

Cities and Town	s.	Philip R. Ammidon of Cam-bridge.	Edwin T. Mc- Knight of Med- ford.	Louis Parkhurst of Winchester.	Cities and Towns.	Philip R. Ammidon of Cambridge.	Edwin T. Mc- Knight of Med- ford.	Louis Parkhurst of Winchester.	
Arlington,		475 218 1,468 188 650 582	281 115 735 108 722 359	529 214 1,034 180 848 524	Stoneham,	. 170 248 344 395 . 4,738	151 168 243 281 3,163	209 231 324 710 4,803	

#### District 9.

Citie	s ar	d To	wns		Charles W. Eldridge of Somerville.	Herbert P. Was-gatt of Everett.	Fred P; Green- wood of Everett.	George A. Miles of Somerville.	All Others.	
CHELSEA, EVERETT, MALDEN, . REVERE, . SOMERVILLE, Winthrop, Total,		:	:		356 537 565 371 2,149 430	376 956 573 332 1,442 409	299 761 521 310 1,035 194 3,120	212 394 471 265 1,251 180	2	

<sup>\*</sup> Two to be elected.

## $District\ Delegates*-- Continued.$

#### District 10.

	Ci	ties	and	Tow	ns.				Charles L. Burrill of Boston.	Anthony S. Veader of Boston.
Boston: — Wards 1, 2, 3, 4, 5, 6,									679	221
Total,								.   -	679	221

#### District 11.

Cities and Towns.	Gaspar G. Bacon of Boston.	Charles II. Innes of Boston.	All Others.
Boston: — Wards 7, 8, 13, 14, 15, 16, 22, 23,	4,307	4,241 4,241	4

#### District 12.

Cities and Towns.	J. Mitchell Galvin of Boston.	Herbert S. Frost of Boston.	Samuel B. Finkel of Boston.	J. Waldo Pond of Boston.
Boston: — Wards 9, 10, 11, 12, 17, 18, 19, 20, 21,	2,024	2,009	880	833
Total,	2,024	2,009	880	833

<sup>\*</sup> Two to be elected.

## District Delegates\* — Continued.

#### District 13.

Cities	s ar	ıd To	wns	•	John H. Sher- burne of Brook- line.	Thomas W. White of Newton.	Frank H. Fales of Framingham.	William F. Gareelon of Newton.	James F. Wolff of Boston.	All Others.
Ashland, Bellingham, Boston (Wa: Brookline, Dover, Framingham Franklin, Holliston, Marlborous Medfield, Medway, Millis, Natick, Needham, Newton, Newton, Southboroug Sudbury, Walpole, Waltham, Wayland, Wellesley, Weston, Weston, Weston, Weston,	GH,	225, 26)			34 22 573 1,664 24 234 234 234 234 234 217 128 214 1,221 27 25 36 27 73 519 45	22 19 446 1,221 15 158 30 169 37 62 26 116 155 1,346 14 26 22 478 39 141 67 21	34 22 275 542 100 444 444 58 28 109 33 11 16 102 85 763 4 16 31 25 11 88 329 38 329 38	47 1 378 793 17 293 35 114 24 12 110 157 1,520 2 16 36 23 16 72 408 38 170 94 20	2 -80 37 16 -6 -5 16 13 2 12 28 61 -2 -3 3 3 8 46 5 11 2 2 2 2 12 2 2 12 2 2 3 3 1 4 1 1 2 2 1 2 1 2 1 2 1 2 1 2 1 2 1 2	22
Total,					5,587	4,787	3,305	4,457	352	2

#### District 14.

Cities and Towns.	Louis A. Coolidge of Milton.	Harry H. Williams of Brockton.	Eugene R. Stone of Quincy.	Cities and Towns.	Louis A. Coolidge of Milton.	Harry H. Williams of Brockton.	Eugene R. Stone of Quincy.
Abington,	72	77	10	Norwood	255	233	26
Avon	34	31	5	Quincy,	978	537	1,010
BOSTON (Ward 24),	325	283	57	Randolph	67	53	18
Braintree,	233	208	66	Rockland,	79	75	13
BROCKTON,	1,126	1,216	229	Sharon,	80	71	14
Canton,	68	56	12	Stoughton,	114	120	22
Dedham,	271	235	82	West Bridgewater, .	56	59	9
East Bridgewater,	29	29	2	Westwood,	65	54	12
Easton,	167	185	46	Weymouth,	266	218	70
Foxborough,	98	93	11	Whitman,	108	106	19
Holbrook,	74	73	21	m	7.010	1 100	1 004
Milton,	478	420	80	Total,	5,043	4,432	1,834

<sup>\*</sup> Two to be elected.

## $District\ Delegates*-- {\bf Concluded}.$

#### District 15.

Cities and Towns.	Benjamin R. Acornley of Fall River.	Walter E. McLane of Fall River.	Joseph E. Warner of Taunton.	Cities and	d To	owns	Benjamin R. Acornley of Fall River.	Walter E. McLane of Fall River.	Joseph E. Warner of Taunton.
Attledoro, Berkley, Dighton, Fall River, Frectown, Lakeville, Mansfield, North Attleborough, Norton,	206 3 29 2,410 18 7 37 86 15	$\begin{array}{c} 370 \\ 30 \\ 35 \\ 2,785 \\ 14 \\ 5 \\ 47 \\ 220 \\ 23 \end{array}$	586 31 84 1,324 31 14 108 268 58	Raynham, Rehoboth, Seekonk, Somerset, Swansea, TAUNTON, Westport,			 11 8 9 37 29 248 22 3,175	13 22 8 35 29 425 20	40 26 17 37 25 1,368 28 4,045

#### District 16.

Cities and Towns.	John D. W. Bod- fish of Barn- stable.	Evan S. S. Keith of Bourne.	Ward M. Parker of New Bedford.	Cities and Towns.	John D. W. Bod- fish of Barn- stable.	Evan S. S. Keith of Bourne.	Ward M. Parker of New Bedford.
Acushnet, Barnstable, Bourne, Brewster, Bridgewater, Carver, Chatham, Chilmark, Cohas et, Dartmouth, Dennis, Duxbury, Eastham, Edgartown, Falmouth, Gay Head, Gosnold, Halifax, Hanover, Hanson, Harwich, Hingham, Hull, Kingston,	9 9 20 15	22 197 300 27 92 22 39 3 85 30 95 27 75 8 8 8 12 12 12 13 14 14 14 14 14 14 14 14 14 14 14 14 14	19 102 70 4 4 53 6 8 2 25 29 18 6 6 3 3 9 8 8 11 12 15 4 5 5 7	Marion, Marshfield, Mashpee, Mattapoisett, Middleborough, Nantueket, New Bedford, Norwell, Oak Bluffs, Orleans, Pembroke, Plymouth, Plympton, Provincetown, Rochester, Sandwich, Seituate, Tisbury, Truro, Wareham, Wellfleet, West Tisbury, Yarmouth, Total,	11 25 7 16 92 16 598 20 10 38 10 132 12 40 9 9 36 44 44 44 46 25 55 13 45 25 25 25 25 25 25 25 25 25 2	24 45 13 45 129 31 1,272 26 16 17 44 22 210 11 66 19 67 78 28 24 83 83 19 65 83	2 2 2 2 2 2 2 2 2 2 2 2 2 2 2 2 2 2 2

<sup>\*</sup> Two to be elected.

## Alternate District Delegates.\*

#### District 1.

Cities and Towns.	Edgar L. Gillett of Westfield.	Irving L. Johnson of Holyoke.	George E. Turner of Lenox.	John H. Water- house of North Adams.	Cities and Towns.	Edgar I., Gillett of Westfield.	Irving L. Johnson of Holyoke.	enox.	John H. Water- house of North Adams.
Adams, Alford, Ashfield, Becket, Blandford, Buekland, Charlemont, Chester, Chester, Chesterfield, Clarksburg, Convay, Cummington, Dalton, Egremont, Florida, Goshen, Granville, Graville, Grest Barrington, Greenfield, Hancock, Hawley, Heath, Hinsdale, Holyoke, Lanesborough, Lee, Lendy,	90 3 3 6 6 12 2 33 13 12 28 8 12 2 12 2 12 12 12 12 12 12 14 14 14 14 14 14 14 15 5 5 0 17 39 33 53 35 35 16 6 17 7 18 18 18 18 18 18 18 18 18 18 18 18 18	46 3 3 5 5 3 3 9 9 9 6 6 13 3 6 6 6 6 5 5 7 5 5 8 8 400 87 7 3 3 3 4 4 5 1,146 18 11 14 22 2 2 8	955 5 6 6 6 5 5 6 6 6 122 9 9 100 3 3 3 3 8 12 2 2 3 3 6 6 7 7 1 1 8 8 4 3 10 100 8 8 4 3 15 9 5	156 2 2 4 11 17 7 12 26 26 6 15 5 107 7 2 2 2 5 107 9 4 6 6 6 6 6 1 9 9 8 8 2 6 6 7 7 7 18 13 10 9 10 9 10 9 10 9 10 9 10 9 10 9 10 9	Monroe, Monterey, Monterey, Monterey, Monterey, Mount Washington, New Ashford, New Marlborough, Noeth Adams, Otis, Peru, Peru, Pittsfield, Plainfield, Richmond, Rowe, Russell, Sandisfield, Savoy, Sheffield, Shelburne, Southampton, Southwick, Stockbridge, Tolland, Tyringham, Washington, West Stockbridge, Westfield, Westhampton, Williamstown, Williamstown, Williamstown, Windson, Worthington,	4 8 8 8 7 7 2 2 8 8 1611 8 8 7 5 7 7 14 4 9 9 7 14 1 5 5 10 10 10 10 10 10 11 11 11 11 11 11 11	2 2 5 5 7 4 4 2 2 5 5 9 4 9 6 6 2 2 3 7 6 6 4 4 8 8 2 - 10 11 17 11 2 12 2 2 2 6 6 3 3 138 8 6 6 15 5 2 8 8	3 8 8 - 2 2 3 3 4 4 2 2 6 8 8 3 3 2 5 7 2 2 2 8 8 8 3 3 1 4 4 2 1 5 7 8 8 1 1 1 9 2 5 5 2 2 4 4 2 5 5 5 5 5 5 5 5 5 5 5 5	5 1 1 1 1 5 5 4 4 4 4 9 9 2 2 2 2 7 1 6 6 4 4 1 1 6 6 6 6 6 6 1 5 5 7 7 7 7 7 7 7 7 7 7 7 7 7 7 7 7 7
Leyden, Middlefield,	11	7	3	3	Total,	3,512	2,369	2,159	2,448

#### District 2.

Cities and Town	s.	Walter D. Cowls of Amherst.	Samuel W. Lee of Northampton.	Cities a	nd <b>T</b>	own	s.	Walter D. Cowls of Amherst.	Samuel W. Lee of Northampton.
Agawam, Amherst, Belchertown, Bernardston, CHICOPEE, Deerfield, East Longmeadow, Easthampton, Enfield,		46 319 31 17 222 57 49 191 35	46 288 24 17 223 50 48 205	Erving, Gill, Granby, Hadley, Hampden, Hatfield, Leverett, Longmeadow, Ludlow,				16 19 8 41 12 24 18 82 55	16 17 9 44 12 26 13 84 55

<sup>\*</sup> Two to be elected.

## $Alternate\ District\ Delegates*-- Continued.$

## District 2 — Concluded.

Cities and Towns.	Walter D. Cowls of Amherst.	Samuel W. Lee of Northampton.	Cities and Towns.	Walter D. Cowls of Amherst.	Samuel W. Lee of Northampton.
Montague, Northampton, Northfield, Pelham, Shutesbury, South Hadley, Springfield, Sunderland, Ware,	78 403 40 21 5 204 2,278 37 87	$\begin{array}{c} 77\\469\\39\\18\\4\\207\\2,249\\33\\81\end{array}$	Warwick, Wendell, West Springfield, Whately, Wilbraham, Williamsburg,  Total,	9 6 231 17 28 79 4,765	8 3 236 18 29 85 4,766

#### District 3.

Cities and Towns.	Bernard W. Doyle of Leominster.	Joseph G. E. Page of Southbridge.	Cities and Towns.	Bernard W. Doyle of Leominster.	Joseph G. E. Page of Southbridge.
Ashburnham, Ashby, Athol, Barre, Boylston, Brimfield, Brookfield, Charlton, Clinton, Dana, Dudley, FITCHBURG, Gardner, Greenwich, Hardwick, Holden, Holland, Hubbardston, Lancaster, Leicester, Leominster, Lunenburg, Monson, New Braintree, New Salem.	31 22 22 24 24 25 25 25 25 25 25 25 25 25 25 25 25 25	30 222 1333 61 23 111 113 39 28 190 13 16 6 395 20 77 14 30 47 73 88 306 66 20 80 80 80 80 80 80 80 80 80 80 80 80 80	Oakham, Orange, Oxford, Palmer, Paxton, Petersham, Phillipston, Prescott, Princeton, Royalston, Rutland, Southbridge, Spencer, Sterling, Sturbridge, Templeton, Townsend, Wales, Warren, West Boylston, West Brookfield, Westminster, Winchendon,	13 136 58 117 12 19 9 - - 28 21 11 11 75 64 67 68 8 8 37 126 8 8 37 126 126 127 127 128 129 129 129 129 129 129 129 129 129 129	14 145 62 140 12 21 1 9 - - 29 21 13 87 7 71 17 4 26 66 24 10 43 136 39 25 39 43 16 67
New Salem, North Brookfield,	. 17 35	18 43	Total,	2,926	3,063

<sup>\*</sup> Two to be elected.

## Alternate District Delegates\* — Continued.

#### District 4.

Cities and Towns.	Chester D. Heywood of Worcester.	John W. Slattery of Westborough.	All Others.	Cities and Towns.	Chester D. Heywood of Worcester.	John W. Slattery of Westborough.	All Others.
Auburn, Blackstone, Douglas, Grafton, Hopedale, Hopkinton, Mendon, Milford, Millbury, Millville,	72 24	54 30 122 212 55 60 20 160 115 58	1 1	Northbridge, Shrewsbury, Sutton, Upton, Uxbridge, Westborough, Worcester,  Total,	137 110 82 53 148 270 3,993 5,856	118 91 65 50 127 232 3,032 4,601	

#### District 5.

Cities and Towns.	Kimball G. Colby of Methuen.	Wilford D. Gray of Woburn.	Louis Ellenwood of Reading.	All Others.	Cities and Towns.	Kimball G. Colby of Methuen.	Wilford D. Gray of Woburn.	Louis Ellenwood of Reading.	All Others.
Acton,	45 386 42 54 40 81 11 14 23 135 54 7 62 41	39 321 41 46 40 78 21 11 17 22 133 137 49 7 58	20 108 8 33 9 63 8 - 5 7 38 31 16 - 11		Lincoln, Littleton, Lowell, Maynard, Methuen, Northborough, Pepperell, Reading, Shirley, Stow, Tewksbury, Tyngsborough, Westford, Wilmington, Woburn,	12 39 1,706 57 343 48 28 196 24 27 36 30 43 28 171	16 38 1,572 59 292 47 27 264 29 26 32 26 39 35 221	8 12 382 38 79 11 4 340 7 13 7 5 11 12 7	2

#### District 6.

Cities and Towns.	William H. Mc-Sweency of Salem.	Gayden W. Morrill of Newburyport.	Charles S. Good- ridge of Swamp- scott.	William F. Run- nells of New- buryport.	William H. Messaweeney of Saweeney of Salem.  Gayden W. Morrill of Newburyport.  Charles S. Goodridge of Swampscott. William F. Runburyport.
Amesbury, Beverly,	202 372 263	234 369 266	78 369 142	78 236 107	Essex, 62 61 28 25 Georgetown,

<sup>\*</sup> Two to be elected.

## $Alternate\ District\ Delegates*-- Continued.$

## District 6 - Concluded.

Cities and Towns.	William H. Mc-Sweeney of	Gayden W. Morrill of Newburyport.	Charles S. Good- ridge of Swamp- scott.	William F. Run- nells of New- buryport.	Cities and Towns.	William H. Mc-Sweeney of Salem.	Gayden W. Morrill of Newburyport.	Charles S. Good- ridge of Swamp- scott.	William F. Run- nells of New- buryport.
Groveland, Hamilton, HAVERHILL, Ipswich, Manchester, Marblehead, Merrimac, Newbury, Newbury, Rockport,	137 47 29 314	39 52 1,234 52 55 133 54 41 398 89	26 24 519 26 33 66 29 25 116 55	22 14 472 30 27 63 29 35 258 49	Rowley, SALEM, Salisbury, Salisbury, Swampscott, Topsfield, Wenham, West Newbury, Total,	32 950 16 209 35 34 23 4,685	29 844 17 237 35 32 31 4,808	12 417 22 217 18 20 25	24 310 26 193 14 15 26 2,264

#### District 7.

Cities and Towns.	Fabrizio Pitoe- chelfi of Law- rence.	Eugene B. Fraser of Lynn.	Cities and Towns.	Fabrizio Pitoe- chelli of Law- rence.	Eugene B. Fraser of Lynn.
Boxford, LAWRENCE, LYNN, Lynnfield, Middleton, Nahaut,	25 740 1,417 33 27 42	28 748 2,064 42 36 51	North Andover,	120 34 252 208 2,898	136 41 288 250 3,684

#### District 8.

Cities and Towns.	John Dike of Melrose.	Alexandra Carlisle Pfeiffer of Lex- ington.	All Others.	Cities and Towns.	John Dike of Melrose.	Alexandra Carlisle Pfeiffer of Lex- ington.	All Others.
Arlington,	564 236 1,329 203 888 723	559 233 1,286 214 831 582	- 1 - -	Stoneham,	230 289 423 542 5,427	212 268 414 530 5,129	

<sup>\*</sup> Two to be elected.

## Alternate District Delegates\* — Continued.

## District 9

				Dist	rict 9.						
Cities and Towns.	Andrew A. Casassa of Revere.	John B. Kimball of Malden.	William P r e b l e Jones of Somer- ville.	All Others.	Cities ar	nd Tow	ns.	Andrew A. Casassa of Revere.	John B. Kimball of Malden.	William P r e b l e Jones of Somerville.	All Others.
CHELSEA,	426 514 449	400 833 838	203 492 438	-	SOMERVILL Winthrop,	Е,		1,004 487 3,497	1,776 479 4,782	152	14 - 14
Revere,	617	456	210		Total,		•	3,437	4,102	3,100	
				Dist	rict 10.						
	Cities	and	Towns					John J. Musgrave of Boston,		All Others.	
Boston: — Wards 1, 2, 3, 4, 5, 6,								666			3
Total,								666			3
				Dist	rict 11.						
Cities and Town	ns.		Barnard Morrison	OI DOSCOIII.	Hubert W. Ross of Boston.	William H. Hardy	of Boston.	Benjamin E. Rob-	inson of Boston.		All Culers,
Boston: — Wards 7, 8, 13, 14, 15, 16	, 22, 23,		2,77	74	2,474	1,3	83	1,5	39		2
Total,			2,77	74	2,474	1,3	83	1,5	39		2
			-	Dist	rict 12.						
	Cities	and	Towns	3.				Tilton S. Bell of Boston.		Willard W. Hib- bard of Boston.	
Boston: — Wards 9, 10, 11, 12, 17, 1	18, 19, 2	0, 21,						2,243 2,243		2,2	
								,			

<sup>\*</sup> Two to be elected.

## Alternate District Delegates\* — Continued.

#### District 13.

Cities and Towns.	William W. Ollendorf of Medway.	Benjamin Loring Young of Wes-	Howard A. Cross- man of Need- ham.	All Others.	Cities and To	William W. Ollendorf of Medway.	Benjamin Loring Young of Wes- ton.	Howard A. Cross- man of Need- ham.	All Others.	
Ashland, Bellingham, Bosron (Wards 25, 26), Brookline, Dover, Framingham, Franklin, Holliston, Marlborough, Medfield, Medway, Millis, Natick, Needham.	54 23 525 1,415 25 303 105 46 196 41 82 45 126 102	57 23 675 1,753 23 418 103 57 249 41 77 40 173 211	10 1 226 382 15 152 33 17 87 10 12 11 78 260		NEWTON, Norfolk, Plainville, Sherborn, Southborough, Sudbury, Walpole, WALTHAM, Wayland, Wellesley, Weston, Wrentham, Total,		1,342 15 26 31 32 27 95 544 51 218 103 23	1,990 11 31 37 45 28 113 719 70 249 151 29	691 2 8 166 18,8 37 213 20 68 31 17	1

#### District 14.

Cities and Towns.	Philip S. Dalton of Milton.	Walter Rapp of Brockton.	All Others.	Cities and Towns.	Philip S. Dalton of Milton.	Walter Rapp of Brockton.	All Others.
Abington, Avon, Boston (Ward 24), Braintree, BROCKTON, Canton, Dedham, East Bridgewater, Easton,	$\begin{array}{c} 60 \\ 29 \\ 301 \\ 215 \\ 1,009 \\ 65 \\ 272 \\ 19 \\ 154 \end{array}$	62 31 283 203 1,049 63 247 19 170	1	Norwood, QUINCY, Randolph, Rockland, Sharon, Stoughton, West Bridgewater, Westwood, Weymouth	243 1,026 56 68 66 108 51 55 232	229 928 58 71 64 109 52 48 226	
Foxborough,	87 69 484	81 70 388	-	Whitman,	4,760	4,551	1

#### District 15.

Cities and	d T	owns	3.	Arthur F. Gehrung of Attleboro.	Charles H. Macomber of Berkley.	All Others.	Cities and Towns.	Arthur F. Gehrung of Attle-	Charles H. Macomber of Berkley.	All Others.
ATTLEBORO, Berkley, Dighton,	:	:	:	496 24 58	455 33 73	<u>1</u> -	FALL RIVER, Freetown, Lakeville,	2,360	31	- - -

<sup>\*</sup> Two to be elected.

# $Alternate\ District\ Delegates *- {\bf Concluded}.$

#### District 15 — Concluded.

Cities and Towns.	Arthur F. Gehrung of Attleboro.	Charles H. Macomber of Berkley.	All Others.	Cities and T	'owns		Arthur F. Gehrung of Attleboro.	Charles H. Macomber of Berkley.	All Others.
Mansfield, North Attleborough, Norton, Raynham, Rehoboth, Seekonk,	85 190 40 25 26 14	82 180 44 30 31 15		Somerset,	:	:	42 32 676 30 4,133	42 36 966 36 4,469	- - - - 1

#### District 16.

Cities and Towns.	John Halliwell of New Bedford.	Thomas Otis of Barnstable.	All Others.	Cities and Towns.	John Halliwell of New Bedford.	Thomas Otis of Barnstable.	All Others.
Acushnet, Barnstable, Bourne, Brewster, Bridgewater, Carver, Chatham, Chilmark, Cohasset, Dartmouth, Dennis, Duxbury, Eastham, Edgartown, Fairhaven, Fairhaven, Falmouth, Gay Head, Gosnold, Hulliax, Hanover, Hanson, Harwich, Hingham, Hull, Kingston,	26 152 183 21 24 21 32 22 72 72 72 72 72 72 72 72 35 61 17 6 29 80 64 11 12 12 17 13 33 19 19 12 12 13 14 17 17 18 18 18 18 18 18 18 18 18 18 18 18 18	23 180 219 23 91 21 21 37 37 26 34 67 20 8 8 8 8 8 8 9 9 9 9 9 9 1 9 1 1 1 1 1 1		Marion, Marshfield, Mashpee, Mattapoisett, Middleborough, Nantucket, New Bedford, Norwell, Oak Bluffs, Orleans, Pembroke, Plymouth, Plympton, Provincetown, Rochester, Sandwich, Scituate, Tisbury, Truro, Wareham, Wellfleet, West Tisbury, Yarmouth, Total,	24 43 10 38 101 26 1,780 26 17 40 19 168 13 47 15 49 62 24 26 56 14 77 55	25 44 11 34 104 28 1,379 17 17 17 17 44 20 178 14 49 14 54 27 69 16 7 58	

<sup>\*</sup> Two to be elected.



## NUMBER OF VOTES

RECEIVED BY EACH

# CANDIDATE FOR ELECTION AS DELEGATE AND ALTERNATE DELEGATE TO THE DEMOCRATIC NATIONAL CONVENTION

AT THE

# PRESIDENTIAL PRIMARY

APRIL 27, 1920

ARRANGED BY CITIES, TOWNS AND DISTRICTS



Number of Votes received by Each Candidate for Election as Delegate and Alternate to the Democratic National Convention at the Presidential Primary, April 27, 1920.

Delegates at Large.\*

#### District 1.

Cities and Towns.	David I. Walsh of Fitchburg.	Richard H. Long of Framingham.	Joseph C. Pelletier of Boston.	Daniel F. Doherty of Westfield.	Joseph F. O'Con- nell of Boston.	All Others.
Adams, Alford, Ashfield, Ashfield, Becket, Blandford, Blandford, Bluckland, Charlemont, Cheshire, Chester, Chester, Chesterfield, Clarksburg, Colrain, Conway, Cummington, Dalton, Egremont, Florida, Goshen, Granville, Great Barrington, Greenfield, Hancock, Hath, Hinsdale, Holyoke, Heath, Hinington, Lanesborough, Lee, Leyden, Middlefield, Monroe, Montgomery, Montgom	33 4 1 14 10 3 4 1 14 10 3 3 2 2 19 1 1 2 20 1,270 27 1 23 71 - 1 1 7 2 315 - 4 2 315 - 4 2 315 - 1 1 1 1 1 1 1 1 1 1 1 1 1 1 1 1 1 1	36 4 27 4 4 - 14 7 4 3 4 1 - 15 2 17 18 2 - 1 17 934 16 1 20 555 - 2 1 - 1 268 - 3 263 - 3 263 - 1 1 3 24 17 17	34 3 2 5 5 5 3 1 14 7 4 3 4 1 - 19 907 17 - 21 19 907 17 - 3 1 - 1 2 79 - 3 260 - 1 1 3 260 - 1 1 3 260 - 1 1 3 260 - 1 1 1 3 260 - 1 1 1 1 1 1 1 2 2 2 4 16	36 3 2 8 6 6 3 - 14 13 5 1 - 17 1 - 2 19 20 2 - 1 19 10 27 24 - 23 60 - 2 2 - 1 2 7 1 1 3 282 1 3 282 1 3 282 1 1 3 282 1 1 3 282 1 1 3 282 1 1 3 282 1 1 3 282 - 1 1 3 282 - 1 1 3 3 282 - 1 3 3 3 282 - 1 3 3 3 3 3 3 3 3 3 3 3 3 3 3 3 3 3 3	8	

<sup>\*</sup> Four to be elected.

## Delegates at Large\* — Continued.

## District 1 — Concluded.

District 1 — Concluded.											
Cities and Towns.	David I. Walsh of Fitchburg.	Richard H. Long of Framingham.	Joseph C. Pelletier of Boston.	Daniel F. Doherty of Westfield.	Joseph F. O'Connell of Boston.	All Others.					
Tolland, Tyringham, Washington, West Stockbridge, Westfield, Westhampton, Williamstown, Windsor, Worthington, Total,	10 185 - 13 2 - 2,216	137 137 12 12 1 -	154 2 1,735	1,968	- 1 3 44 - 9 - -	1					
	Ι	District 2.			-						
Agawam, Amherst, Belchertown, Bernardston, Chicopee, Deerfield, East Longmeadow, Easthampton, Eaffeld, Erving, Gill, Granby, Hadley, Hadley, Hadley, Hampden, Ilatfield, Leverett, Longmeadow, Ludlow, Montague, Northampton, Northfield, Pelham, Shutesbury, South Hadley, Springfield, Ware, Warwick, Warwick, Wendell, West Springfield, Whately, Wilbraham, Williamsburg, Total,	20 23 5 103 6 8 13 2 7 1 1 - 3 5 5 5 5 5 18 21 116 - 2 2 5 5 54 4 4 2 3 1,069	11 22 3 - 79 6 7 12 2 2 7 2 2 5 4 4 15 19 96 2 2 17 400 11 45 3 3 4 4 1 1 1 8 1 8 1 8 1 8 1 8 1 8 1 8 1 8	12 32 32 89 6 7 10 3 7 2 2 - 3 5 5 5 16 21 102 - 2 2 428 43 4 4 - 3 3 3 4 4 - 3 3 3 4 4 8 8 8 8 8 8 8 8 8 8 8 8 8 8 8	20 30 5 94 6 6 10 3 6 1 - 4 5 4 4 17 21 121 - 2 - 24 533 1 52 2 2 4 4 3 1 1 1 1 1 1 1 1 1 1 1 1 1	6 15 2 2 4 1 2 5 5 1 2 2 1 1 2 2 5 5 6 6 39 9 - 11 148 15 - 14 1 7 7 310	2					
	D	District 3.		1	I						
Ashburnham, Ashby, Athol, Barre, Boylston, Brimfield,	$\begin{array}{c} 5 \\ 2 \\ 24 \\ 10 \\ 4 \\ 1 \end{array}$	6 2 19 11 4 2	3 1 25 9 3 2	2 2 2 2 2 9 3 2	1 1 6 - 1	- - - - -					

<sup>\*</sup> Four to be elected.

## Delegates at Large\* — Continued.

#### District 3 — Concluded.

Cities and Towns.	David I. Walsh of Fitchburg.	Richard H. Long of Framingham.	Joseph C. Pelletier of Boston.	Daniel F. Doherty of Westfield.	Joseph F. O'Con- nell of Boston.	All Others,				
Brookfield, Charlton, Charlton, Clinton, Dana, Dudley, FITCHBURG, Gardner, Greenwich, Hardwick, Holden, Holland, Hubbardston, Lancaster, Leicester, Leicester, Leicester, Lenenburg, Monson, New Braintree, New Salem, North Brookfield, Oakham, Orange, Oxford, Palmer, Paxton, Petersham, Phillipston, Prescott, Princeton, Royalston, Rutland, Southbridge, Spencer, Sterling, Sturbridge, Templeton, Townsend, Wales, Warren, West Brookfield, Westminster, Winchendon, Total,	5 177 3 12 223 39 - 30 6 1 2 4 15 59 6 6 6 6 3 1 1 2 4 - - - - - - - - - - - - -	8 4 145 20 180 355 27 6 6 1 2 2 2 155 40 9 9 5 5 49 1 1 3 3 1 1 3 3 2 2 70 20 5 5 9 177 5 5 2 9 4 4 3 3 4 4 6 6 796	7 5 157 4 10 194 366 30 5 5 1 1 3 3 133 52 2 - 12 2 - 12 2 87 7 22 5 5 8 19 4 4 3 3 6 6 31 4 4 5 5 869	7 4 158 4 11 175 33 3 - 30 6 6 1 1 3 3 14 4 47 - 16 6 3 - 10 - 10 5 61 1 2 2 1 59 9 16 5 8 8 17 4 4 3 3 6 6 25 3 3 3 3 4 4 6 6 - 805	5 1 34 36 68 8 8 -6 1 1 	2 2				
District 4.										
	30 1 323 39 32 32	10 148 4 25 3 29 2 281 29 28 21 -	10 147 3 299 3 21 1 278 34 29 26	9 147 3 266 3 222 1 262 33 27 23	3 8 2 7 1 13 - 47 9 6 6 6 -	1				

<sup>\*</sup> Four to be elected.

Delegates at Large\* — Continued.

District 4 — Concluded.											
Cities	and '	<b>F</b> own	s.		David I. Walsh of Fitchburg.	Richard H. Long of Framingham.	Joseph C. Pelletier of Boston.	Daniel F. Doherty of Westfield.	Joseph F. O'Connell of Boston.	All Others.	
Sutton, . Upton, . Uxbridge, Westborough, Worcester,					18 6 48 15 1,418	14 5 35 13 1,047	13 6 44 13 1,088	10 6 38 12 1,058	$\begin{array}{c} 3 \\ -12 \\ 2 \\ 308 \end{array}$	- - - -	
Total,					2,161	1,694	1,745	1,680	427	2	
					1	District 5.				•	
Acton, Andover, Ayer, Bedford, Berlin, Billerica, Bolton, Bosborough, Burlington, Carlisle, Chelmsford, Concord, Dracut, Dunstable, Groton, Lincoln, Littleton, Lowell, Maynard, Methuen, Northborough Pepperell, Reading, Shirley, Stow, Tewksbury, Tyngsborough Westford, Wilmington, Woburn, Total,					6 32 10 77 1 8 1 4 3 27 26 8 8 2 4 4 13 3 1 1581 11 12 8 9 6 1 5 5 8	6 23 10 8 9 1 4 1 2 27 18 9 9 2 5 3 3 3 2 4 8 8 9 5 1 1 1 1 1 1 2 2 7 1 8 1 8 9 1 1 8 1 8 1 8 8 8 9 1 8 1 8 8 8 8	6 28 8 8 1 7 7 1 2 2 23 26 10 2 2 5 3 3 15 3 2 5 500 11 1 9 1 1 2 1 2 1 2 1 2 1 1 2 1 1 1 1	6 27 10 7 1 1 4 1 2 24 23 9 2 6 3 3 3 3 485 9 10 6 6 1 9 5 1 1 5 7 7 1 7 1 7 1 7 1 7 1 7 1 7 1 7	12 2 3 1 3 - 1 - 1 3 8 8 2 - 4 - 7 - 7 - 2 156 4 - 6 - 6 - 7 - 6 - 1 1 1 1 2 2 2 3 1 1 1 2 2 2 2 3 2 3 2 3		
							l	I	1	1	
District 6.											
Amesbury, BEVERLY, Danvers, Essex, Georgetown, GLOUCESTER, Groveland, Hamilton, HAVERHILL, Ipswich, Manchester,					23 48 23 2 3 40 6 4 140 3 3	19 42 21 4 3 36 7 5 114 3 3	21 43 21 3 4 31 6 6 125 4	20 42 24 2 4 30 6 6 108 3 3	4 14 5 - 1 15 - 5 49 5	1 - 3	

<sup>\*</sup> Four to be elected.

Delegates at Large\* — Continued.

District 6 - Concluded.

District 6 — Concluded.											
Cities	and	То	wns.			David I. Walsh of Fitchburg.	Richard H. Long of Framingham.	Joseph C. Pelletier of Boston.	Daniel F. Doherty of Westfield.	Joseph F. O'Con- nell of Boston.	All Others.
Marblehead, Merrimac, Newburv, Newburyo, Rockport, Rowley, Salisbury, Salisbury, Swampscott, Fopsfield, Wenham, West Newbu	RT,					8 6 4 25 8 4 189 2 14 2 3 8 8 568	9 5 1 22 9 6 168 2 11 2 3 5 500	6 6 2 28 10 8 156 2 12 2 3 4	6 6 2 20 4 8 8 132 2 12 2 3 5 5 450	3 1 1 13 3 6 6 2 - 4 - - 1	1
						I	District 7.				
Boxford, LAWRENCE, LYNN, Lynnfield, Middleton, Nahant, North Ando North Read PEABODY, Saugus, Total,	ver,					563 613 3 1 3 9 - 177 24 1,393	462 554 3 2 4 8 8 - 131 18	464 562 3 3 4 8 145 22	139 20 1,162	129 109 109 1 1 1 3  75 5	-
						1	District 8.				
Arlington, Belmont, Cambridge Lexington, Medford, Medford, Melrose, Stoneham, Wakefield, Watertown, Winchester, Total,						55 16 1,499 12 77 35 20 70 36 26	38 14 1,242 9 63 24 15 59 30 19	52 17 1,371 11 68 32 19 68 34 23	51 1.5 1,258 11 54 30 17 59 35 21	19 3 287 4 31 13 2 24 5 6	3 3 1 1 4
						:	District 9.				
CHELSEA, EVERETT, MALDEN, REVERE,	· · ·		:	:		87 74 55 41 309	60 57 52 36 234	75 61 49 37 257	60 58 47 32 213 19	24 27 10 10 73	-

<sup>\*</sup> Four to be elected.

## Delegates at Large\* — Continued.

	D	istrict 10.				
Cities and Towns.	David I. Walsh of Fitchburg,	Richard H. Long of Framingham.	Joseph C. Pelletier of Boston.	Daniel F. Doherty of Westfield.	Joseph F. O'Connell of Boston.	All Others.
Boston: — Wards 1, 2, 3, 4, 5, 0,	2,033	1,834	1,941	1,764	350	3
Total,	2,033	1,834	1,941	1,764	350	3
	D	istrict 11.				
Boston: — Wards 7, 8, 13, 14, 15, 16, 22, 23, .	1,412	1,143	1,324	1,133	481	3
Total,	1,412	1,143	1,324	1,133	481	3
Total,	4,348	3,599	3,976	3,383	1,225	6
			9	11	1	
Ashland, Bellingham, Boston (Wards 25, 26), Brookline, Dover, Framklin, Holliston, Marlborough, Medfield, Medway, Millis, Natick, Needham, Newton, Norfolk, Plainville, Sherborn, Southborough, Sudbury, Walpole, Waltham, Waltham, Wayland, Wellesley, Weston,	12 5 395 75 1 95 11 61 6 7 3 65 9 106 4 2 2 23 74 112 65 65 95 106 4 2 106 106 106 106 106 106 106 106 106 106	12 335 61 94 7 7 11 45 4 5 3 63 7 83 4 2 16 60 61 7	4 365 73 1 86 86 8 9 57 7 4 67 8 101 1 2 2 21 71 12 9	-5 334 62 -86 7 86 7 8 54 4 4 7 3 55 6 96 3 10 2 19 65 11	1 121 42 1 24 3 1 33 1 2 2 2 19 1 43 1 1 - 7 - 6 19	

<sup>\*</sup> Four to be elected.

855

942

867

335

1,011

Total,

 $Delegates \ at \ Large*$  — Continued.

## District 14.

Cities	and	Town	s.		David I. Walsh of Fitchburg.	Richard H. Long of Framingham.	Joseph C. Pelletier of Boston.	Daniel F. Doherty of Westfield.	Joseph F. O'Con- nell of Boston.	All Others.
Abington, Avon, Boston (Ware Braintree, Brackton, Canton, Dedham, East Bridgew Easton, Foxborough, Holbrook, Milton, Norwood, Quincy, Randolph, Rockland, Sharon, Stoughton, West Bridgew West Wood, West Bridgew Mest Wood, West Midden, West Midden, West Midden, West Midgew Mest Weymouth, Whitman,	ater,				33 25 91 17 435 10 81 3 44 - 16 88 34 28 29 15 41 6 2 29	20 19 70 17 310 10 58 2 31 - 11 9 222 61 17 18 15 36 7 1 1 23 23 23	30 24 81 17 346 9 74 3 38 - 16 8 31 74 22 24 15 43 33 38 27 33	29 23 69 16 328 7 57 2 35 - 15 7 26 61 19 18 16 40 6 2 27	13 10 29 6 93 4 12 - 8 - 10 2 11 41 16 12 4 10 2 11 8 12 13	
Total,			•		1,076	780	922	936	305	-
					I	District 15.				
ATTLEBORO, Berkley, Dighton, FALL RIVER, Freetown, Lakeville, Mansfield, North Attleb Norton, Raynham, Rehoboth, Seekonk, Somerset, Swansea, TAUNTON, Westport,	:	zh,			48 -1 290 -2 2 15 1 2 - - 3 1 76 3	39 -1 241 -1 -3 -1 11 -2  -2 -2 -1 -60 -2	41 240 - 2 3 13 14 - - - 2 2 3 13 14 - - - - - - - - - - - - -	38. 	20 	
Total,					444	364	373	372	155	
District 16.										
Acushnet, Barnstable, Bourne, Brewster, Bridgewater, Carver, Chatham, Chilmark, Cohasset, Dartmouth,					3 18 8 1 11 11 - - 10 3	2 17 8 6 10 1 - - 8 4	3 21 9 6 10 1 - 9 2	3 17 7 6 9 1 - 7 2	1 9 1 4 1 1 - - 3 1	33

<sup>\*</sup> Four to be elected.

## $Delegates\ at\ Large*-- Continued.$

District 16 - Concluded.

Cities and Towns.	David I. Walsh of Fitchburg.	Richard H. Long of Framingham	Joseph C. Pelletier of Boston.	Daniel F. Doherty of Westfield.	Joseph F. O'Connell of Boston.	All Others.
Dennis, Duxbury, Eastham, Edgartown, Fairhaven, Fairhaven, Gay Head, Gosnold, Halifax, Hanover, Hanson, Harwich, Hingham, Hull, Kingston, Marion, Marshfield, Mashpee, Mattapoisett, Middleborough, Nantucket, Nantucket, Nantucket, New Bedforough, Norwell, Oak Bluffs, Orleans, Pembroke, Plymonth, Plympton, Provincetown, Rochester, Sandwich, Scituate, Tisbury, Truro, Wareham, Welffleet, West Tisbury, Yarmouth,	1 2 4 7 7 7 7 1 1 2 2 1 4 6 1 2 9 2 2 7 7 1 3 3 6 6 1 1 7 7 1 1 7 1 7 1 7 1 7 1 7 1 7 1	1 1 1 2 3 3 2 5 5 - - 1 1 1 1 - 10 1 1 2 1 1 2 1 1 1 1 1 1 1 1 1 1 1 1	1 1 3 3 6 8 8	1 3 3 8 8 1 1 1 2 2 1 1 1 8 8 108 3 1 1 4 4 6 6 5 1 1 8 8 1 1 5 5 1 1 1 8 8 1 1 5 5 1 1 1 8 8 1 1 5 5 1 1 1 8 8 1 1 5 5 1 1 1 8 8 1 1 5 5 1 1 1 8 8 1 1 5 5 1 1 1 8 8 1 1 5 5 1 1 1 8 8 1 1 5 5 1 1 1 1	16 3 1 7 3 2 2 2 2 3 8 3 1 1 1 8 1 1 16 2 2 4	5
Total,	304	271	305	263	123	15

<sup>\*</sup> Four to be elected.

## $Delegates\ at\ Large*$ — Concluded.

## Aggregate of Votes.

$ \begin{array}{c ccccccccccccccccccccccccccccccccccc$		Dist	tricts	S.		David I. Walsh of Fitchburg.	Richard II. Long of Framingham.	Joseph C. Pelletier of Boston.	Daniel F. Doherty of Westfield.	Joseph F. O'Con- nell of Boston.	All Others.
Total 22 287 18 291 19 732 18.567 5.974 55	2,					929 2,161 890 568 1,393 1,846 587 2,033 1,412 4,348 1,011 1,076 444	820 796 1,694 753 500 1,182 1,513 457 1,834 1,143 3,599 855 780 364	869 1,745 795 504 1,211 1,695 499 1,941 1,324 3,976 942 922 373	1,680 764 450 1,162 1,551 429 1,764 1,133 3,383 867 936 372	310 265 427 253 194 323 394 150 350 481 1,225 335 305	4 -3 3 6 7 - - 15

<sup>\*</sup> Four to be elected.

## Alternate Delegates at Large.\*

### District 1.

Cities and Towns.	Susan W. Fitz-Gerald of Boston.	Mary A. Carson of Pittsfield.	Mary Keegan Shu- man of Boston.	Helen G. Thayer of Worcester.	All Others.
Adams, Alford Ashfield, Becket, Blandford, Buekland, Charlemont, Cheshire, Chester, Chester, Chesterfield, Clarksburg, Colrain, Conway, Cummington, Dalton, Egremont, Florida, Goshen, Granville, Great Barrington, Grenfield, Hancock, Hawley, Heath, Hinsdale, Hotyoke, Huntington, Lee, Lenox, Leyden, Middlefield, Monroe, Monterey, Montgonery, Mount Washington, New Ashford, New Ashford, New Marlborough, North Adams, Otis, Peru, Pittsfield, Richmond, Rowe, Russell, Sandisfield, Sanoy, Sheffield, Sanoy, Shefield, Sanoy, Sheffield, Sanoy, Shefield, Sanoy, Shefield, Shelburne, Southwick, Stockbridge,	31 4 11 5 32 - 15 6 22 4 21 - 11 14 23 1 - 18 788 15 - 16 59 - 2 1 7 1 1 7 2 2 2 2 1 3 3 3 3 3 3 3 3 3 3 3 3 3	29 3 26 4 4 2 12 6 6 2 2 4 1 - - - - - - - - - - - - -	27 3 1 1 5 4 2 - 12 6 2 2 4 1 - 22 14 23 1 - 16 621 10 - 16 49 - 1 1 1 65 - 2 200 - 1 1 2 1 2 1 2 1 3 3 3 13	28 4 1 3 4 1 4 6 3 2 4 1 6 3 2 1 1 6 1 6 3 2 1 1 6 1 1 1 2 1 2 1 1 2 1 1 2 1 1 2 1 1 2 1 1 2 1 1 2 1 1 2 1 1 2 1 1 2 1 1 2 1 2 1 1 2 1 1 2 1 1 2 1 1 2 1 1 2 1 1 2 1 1 2 1 1 2 1 1 2 1 1 2 1 2 1 1 2 2 1 2 2 1 2	88

<sup>\*</sup> Four to be elected.

## Alternate Delegates at Large \* — Continued.

						District 1 -	→ Concluded.			
Cities	s and	d To	wns	•		Susan W. Fitz-Gerald of Boston.	Mary A. Carson of Pittsfield.	Mary Keegan Shu- man of Boston.	Helen G. Thayer of Worcester.	All Others.
Tolland, . Tyringham, Washington, West Stockbri Westfield, Westhampton, Williamstown, Windsor, . Worthington, Total,						140 - 13 2 - 1,540	1,378	- 4 1 8 129 - 13 2 1,304	- 4 1 6 131 - 13 2 2 - 1,320	
						Dist	rict 2.			
Agawam, Amherst, Belchertown, Bernardston, Chicopee, Deerfield, East Longmee Easthampton, Enfield, Erving, Gill, Granby, Hadley, Hampden, Hatfield, Leverett, Longmeadow, Ladlow, Montague, Northampton Northfield, Pelham, Shutesbury, South Hadley Springfield, Ware, Warwick, Wendell, West Springfie Whately, Wilbraham, Williamsburg, Total,	, , , , , , , , , , , , , , , , , , ,					14 24 5 7 7 14 3 6 2 4 3 6 2 2 4 3 7 15 20 88 - 2 20 432 - 54 2 - 54 2 - 55 15 854	11 20 5 5 - 56 4 6 12 3 6 6 2 - 2 3 3 4 - 5 11 18 69 - 2 - 2 - 3 5 - 5 - 5 - 6 - 2 - 2 - 3 - 4 - - - - - - - - - - - - - - - -	10 20 4 - 58 4 6 12 3 5 5 2 2 3 3 - 5 10 17 74 - 2 2 3 6 10 17 7 4 4 6 10 10 10 10 10 10 10 10 10 10 10 10 10	11 23 6 - 63 4 4 6 15 3 6 2 - 2 3 4 - 5 11 17 72 - 2 - 17 72 - 2 - 4 - 5 - 15 - - - - - - - - - - - - -	1
District 3.										
Ashburnham, Ashby, . Athol, . Barre, . Boylston, Brimfield,		:	:	:		3 1 20 8 3 2	3 2 19 8 2 2	3 2 16 8 2 2	4 2 18 8 8 3 2	- - - - -

<sup>\*</sup> Four to be elected.

## Alternate Delegates at Large\* — Continued.

#### District 3 — Concluded.

				District 3	- Concraded.			
Cities	and To	owns		Susan W. Fitz-Gerald of Boston.	Mary A. Carson of Pittsfield.	Mary Keegan Shu- man of Boston.	Helen G. Thayer of Worcester.	All Others.
Brookfield, Charlton, Charlton, Clinton, Dana, Dudley, Dana, Graedner, Greenwich, Hardwick, Holden, Holland, Hubbardston, Lancaster, Leicester, Leicester, Leicester, Leicester, Leicester, Leominster, Lunenburg, Monson, New Braintree New Salem, North Brookfio Oakham, Orrange, Oxford, Palmer, Partou, Petersham, Royalston, Rutland, Southbridge, Spencer, Sturbridge, Templeton, Townsend, Wales, Warren, West Boylston West Brookfield Westminster, Winchendon, Total,	eld, .			7 6 137 2 11 155 29 - 27 4 4 13 36 6 - 8 5 5 44 1 1 2 2 2 2 68 14 6 6 9 16 6 7 3 3 3 7 7 728	6 2 124 2 2 124 2 14 2 14 2 14 2 14 15 1 1 1 1 1 1 1 1 1 1 1 1 1 1 1 1 1	7 3 128 2 10 139 29 - 25 4 11 4 12 33 - 12 2 - 5 - 8 5 38 5 1 - 2 2 2 64 11 6 9 16 9 16 7 3 6 28 1 3 5 7	6 4 127 2 9 149 30 - 25 4 1 1 4 13 36 12 2 5 - 8 8 5 40 1 2 1 2 2 7 3 1 2 6 9 9 1 9 1 9 1 9 1 9 1 9 1 9 1 9 1 9 1	
				Dist	trict 4.			
Auburn, . Blackstone, Douglas, . Grafton, . Hopedale, Hopkinton, Mendon, . Milford, . Millbury, . Millville, . Northbridge, Shrewsbury,				9 96 3 26 3 25 1 234 35 26 21	10 91 3 22 3 21 1 213 31 25 20	9 88 3 25 3 20 1 218 31 25 19	10 90 4 25 3 20 1 212 34 24 21	1

<sup>\*</sup> Four to be elected.

## Alternate Delegates at Large\* — Continued.

## District 4 - Concluded

					District 4 —	- Concluded.			
Cities	an	d To	wns		Susan W. Fitz- Gerald of Bos- ton.	Mary A. Carson of Pittsfield.	Mary Keegan Shu- man of Boston.	Helen G. Thayer of Worcester.	All Others.
Sutton, . Upton, . Uxbridge, Westborough, Worcester,		:			17 6 39 5 1,017	12 6 31 5 866	14 6 31 5 876	14 6 35 7 980	- - - -
Total,					1,563	1,360	1,374	1,486	1
					Distr	ict 5.			
Acton, Andover, Ayer, Bedford, Berlin, Billerica, Billerica, Billerica, Bolton, Boxborough, Burlington, Carlisle, Chelmsford, Concord, Dracut, Dunstable, Groton, Harvard, Hudson, Lincoln, Littleton, Lowell, Maynard, Methuen, Northborough Pepperell, Reading, Shirley, Stow, Tewksbury, Tyngsborough Westford, Wilmington, Woburn,					3 29 6 7 7 1 1 6 1 1 2 1 1 3 19 16 7 7 1 1 5 3 3 3 3 4 5 9 11 1 6 1 1 7 1 1 7 1 1 1 1 1 1 1 1 1 1	3 26 6 6 6 1 7 7 1 1 2 1 9 16 7 7 1 1 5 3 3 418 10 11 6 6 1 8 4 1 5 5 2 2 5 70	3 27 6 6 1 1 2 2 20 16 8 1 5 3 3 415 10 6 1 7 3 415 10 6 1 7 3 1 4 1 1 1 1 1 1 1 1 1 1 1 1 1 1 1 1 1	3 27 6 6 1 7 1 3 1 2 27 16 7 1 5 3 3 11 3 3 417 11 10 6 1 7 1 1 7 1 1 4 1 7 1 1 1 1 1 1 1 1 1 1	
Total,					715	667	665	670	-
					Dist	rict 6.			
Amesbury, Beverly, Danvers, Danvers, Essex, Georgetown, GLOUGESTER, Groveland, Hamilton, HAVERHILL, IDSWich, Manchester,				 	21 36 20 1 33 34 7 8 109 4 6	18 44 18 1 3 34 7 7 93 4 5	20 44 18 1 3 32 6 7 90 4 5	20 44 17 1 3 33 7 7 7 94 4 5	

<sup>\*</sup> Four to be elected.

## $Alternate\ Delegates\ at\ Large*--- Continued.$

#### District 6 - Concluded.

						District 6	— Concluded.			
Cities	s ar	ıd To	owns	ı.		Susan W. Fitz- Gerald of Bos- ton.	Mary A. Carson of Pittsfield.	Mary Keegan Shu- man of Boston.	Helen G. Thayer of Worcester.	All Others.
Marblehead, Merrimae, Newbury, Newburyton Rockport, Rowley, Salisbury, Swampscott, Topsfield,	: : : :					7 4 3 16 5 5 145 1 12 2 2 7	6 5 2 17 5 6 126 1 10 2	8 4 2 15 5 6 125 1 10	8 6 2 16 5 7 124 1 9 2 2 7	- - - - - - - -
Wenham, . West Newburg Total,	y;	:	:	:	:	$\frac{\tilde{7}}{458}$	2 7 423	2 2 6 416	$\frac{\tilde{7}}{424}$	
						Dis	trict 7.			
Boxford, . LAWRENCE, LYNN, Lynnfield, Middleton, Nahant, North Andov North Readin PEABODY, Saugus, Total,	er,					403 379 1 2 .4 6 - 127 14	369 328 1 2 2 2 6 - 110 14	373 338 1 2 2 6 - 115 14	369 340 1 2 2 5 - 111 14	2
						Dis	trict 8.			
Arlington, Belmont, . Cambridge, Lexington, Medford, Medford, Melrose, Stoneham, Wakefield, Watertown, Winchester, Total,						51 14 978 8 57 30 13 52 23 24	45 13 866 8 52 29 11 43 21 20	48 13 896 9 55 30 11 46 21 20	45 14 858 9 53 30 10 42 21 20	
						Dis	trict 9.			
CHELSEA, EVERETT, MALDEN, . REVERE, . SOMERVILLE, Winthrop,	:	:	:	:	:	58 60 49 37 207 19	45 51 45 34 182 17	48 52 47 35 182 17	45 51 44 35 174 18	- - - - - -
Total,	•	٠.	•	•	•	430	374	991	307	

<sup>\*</sup> Four to be elected.

## Alternate Delegates at Large\* — Continued.

#### District 10.

Cities and Towns.	Susan W. Fitz-Gerald of Boston.	Mary A. Carson of Pittsfield.	Mary Keegan Shu- man of Boston.	Helen G. Thayer of Worcester.	All Others.
Boston: — Wards 1, 2, 3, 4, 5, 6,	1,131	1,024	1,051	1,017	_
Total,	1,131	1,024	1,051	1,017	-

#### District 11.

Boston: — Wards 7, 8, 13, 14, 15, 16, 22, 23, .	960	828	878	871	1
Total,	960	828	878	871	1

#### District 12.

Boston: — Wards 9, 10, 11, 12, 17, 18, 19, 20, 21,	2,402	2,069	2,158	2,094	1
Total,	2,402	2,069	2,158	2,094	1

#### District 13.

				١.,				
				10	8	8	8	-
Bellingham,				5	5	5	5	-
Boston (Ward				247	220	225	216	-
				61	53	59	55	-
Dover,								-
Framingham,				85	79	85	81	-
Franklin, .				9	9	8	9	-
Holliston,				12	10	10	9	-
Marlborough	ł,			52	48	47	48	-
Medfield, .				4	3	3	3	_
Medway, .				4	4	4	4	-
Millis, .				4 ~	4	4	4	-
Natick, .				55	52	54	55	_
Needham,				8	6	6	6	
NEWTON,				83	72	73	74	-
Norfolk, .				3	2	3	2	-
Plainville,				2	2 2 2	2	2	_
				1	2	1	2	-
Southborough,				6	6	7	7	_
Sudbury, .				2	2	2	2	_
Walpole, .				18	14	14	13	-
WALTHAM,				60	53	55	51	-
Wavland				7	6	7	6	4
Wellesley,				8	8	8	8	-
Weston, .				3	3	3	3	_
Wrentham.				3	3	3	3	_
Total,				752	674	696	676	4
								•

<sup>\*</sup> Four to be elected.

## Alternate Delegates at Large\* — Continued.

#### District 14

					Distr	rict 14.			
Citie	s and	T	owns	•	Susan W. Fitz- Gerald of Bos- ton.	Mary A. Carson of Pittsfield.	Mary Keegan Shu- man of Boston.	Helen G. Thayer of Worcester.	All Others.
Abington, Avon, Boston (Ware Braintree, BROCKTON, Canton, Dedham, East Bridgew: Easton, Foxborough, Holbrook, Milton, Norwood, QUINCY, Randolph, Rockland, Sharon, Stoughton, West Bridgew Westwood, Weymouth, Whitman, Total,	ater,				20 21 62 12 293 8 47 2 33 - 14 7 7 61 23 15 28 6 - 17 27	18 19 53 11 249 9 35 2 28 - 10 6 20 49 19 12 13 24 6 6 - 18 24	17 20 57 11 256 8 41 2 30 - 9 6 22 55 21 14 15 24 6 - 17 25 - 656	17 19 52 12 249 9 35 2 28 - 9 6 20 48 18 12 13 24 6 - 17 25	2
					Dist	rict 15.			
ATTLEBORO, Berkley, Dighton, FALL RIVER, Freetown, Lakeville, Mansfield, North Attleb- Norton, Raynham, Rehoboth, Seekonk, Somerset, Swansea, TAUNTON, Westport, Total,	oroug	h,			43 -1 218 -3 5 13 1 1 - - - 2 1 57 2 3 47	38 - 1 204 - 3 5 11 1 1 - - 2 1 5 4 2 3 3 3 5 3 3 5 3 1 1 1 2 4 2 2 3 3 3 3 4 4 3 4 4 3 4 3 4 3 4 3	38 - 1 197 - 3 5 11 1 - - 2 1 51 2 3 3 3 3 3 5 3 3 5 11 1 2 3 3 3 3 3 3 3 3 4 4 5 5 6 7 8 7 8 8 8 8 8 8 8 8 8 8 8 8 8	38 - 194 - - 3 5 12 1 - - 2 1 5 4 2 3 3 3 3 4 3 5 12 1 - - - - - - - - - - - - -	-
					Dist	rict 16.			
Acushnet, Barnstable, Bourne, Brewster, Bridgewater, Carver, Chatham, Chilmark, Cohasset, Dartmouth,					 4 15 6 5 5 1 - - 6 3	4 15 4 5 3 - - - 4 2	4 16 3 5 3 - - - 4 2	4 15 4 5 3 - - - 4 4	1

<sup>\*</sup> Four to be elected.

## Alternate Delegates at Large\* — Continued.

### District 16 — Concluded.

Cities a	and To	wns.	Susan W. Fitz- Gerald of Bos- ton.	Mary A. Carson of Pittsfield.	Mary Keegan Shu- man of Boston.	Helen G. Thayer of Woreester.	All Others.
Dennis, Duxbury, Eastham, Edgartown, Fairhaven, Fairhaven, Falmouth, Gay Head, Gosnold, Halifax, Hanover, Halifax, Hanson, Harwich, Hingham, Hull, Kingston, Marshfield, Mashpee, Mattapoisett, Middleborough, Nanucket, New Bedford, Orleans, Pembroke, Plympton, Provincetown, Rochester, Sandwich, Scituate, Tisbury, Truro, Wareham, Wellfleet, West Tisbury, Yarmouth,			- 1 1 5 6 1 1 - 9 9 3 1 1 2 - 1 3 12 2 - 1 13 3 1 2 - 7 112 3 1 7 4 1 1 - 7 1 1 1	- 1 1 4 6 6 1 1 - 8 8 3 1 2 - 1 3 10 7 7 107 3 1 2 - 2 5 - 6 3 3	1 4 6 6 1 1 3 10 7 6 6 3 1 - 9	- 1 1 4 6 1 1 3 9 1 2 - 1 1 3 9 7 107 3 1 2 - 14 1 5 5 - 5 3 1 - 7 1 1 - 10	1 1
Total, .			264	241	241	248	8

<sup>\*</sup> Four to be elected.

## $Alternate\ Delegates\ at\ Large*-- Concluded.$

#### Aggregate of Votes.

			Dis	strict	ts.		Susan W. Fitz- Gerald of Bos- ton.	Mary A. Carson of Pittsfield.	Mary Keegan Shu- man of Boston.	Helen G. Thayer of Worcester.	All Others.
1, 2, 3, 4, 5, 6, 7, 8, 9, 10, 11, 12, 13, 14, 15,							1,540 854 728 1,563 715 458 936 1,250 430 1,131 960 2,402 752 738 347 264	1,378 713 676 1,360 667 423 832 1,108 374 1,024 828 2,069 674 625 323 241	1,304 718 675 1,374 665 416 851 1,149 381 1,051 878 2,158 696 656 313 241	1,320 743 704 1,486 670 424 844 1,102 367 1,017 871 2,094 676 621 314	S 14 1 1 2 2 1 1 4 7 - 8
	Tota	ıl,					15,068	13,315	13,526	13,501	47

<sup>\*</sup> Four to be elected.

## District Delegates.\*

### District 1.

Cities and Towns.	David T. Clark of Williamstown.	DeWitt C. DeWolf of Chester.	Joseph B. Ely of Westfield.	Michael J. Garvey of Pittsfield.	Daniel A. Martin of Holyoke.	Thomas J. O'Con- nor of Holyoke.	Francis X. Quigley of Holyoke.
Adams, Alford, Ashfield, Beeket, Blandford, Buekland, Charlemont, Chesbire, Chester, Chester, Chester, Chester, Chesterneld, Clarksburg, Colrain, Conway, Cummington, Dalton, Egremont, Florida, Goshen, Granville, Great Barrington, Greanfield, Haneock, Hawley, Heath, Hinsdale, Holyoke, Huntington, Lee, Lenox, Leyden, Middlefield, Monroe, Monterey, Montgomery, Mount Washington, New Ashford, New Marlborough, North Adams, Otis, Peru, Pittisfield, Richmond, Rowe, Russell, Sandisfield, Sandisfield, Sandisfield, Sandisfield, Sandisfield, Sandisfield, Sandisfield, Sandisfield, Shelburne, Southampton, Southwick, Stockbridge, Tolland, Tyringham,	18 3 2 9 9 2 1 1 1 2 1 3 3 1 1 1 1 1 2 1 3 3 1 1 1 1	2 - 1 1 6 - 1 2 13 3 3 - 1 2 6 2 6 2 2 2 33 3 4 3 - 7 2 1 1 - 9 9 2 2 1 3 2 2 1 3 3 2 2 1 3 3 2	15 3 3 2 10 8 8 2 1 1 13 3 3 3 3 2 2 1 1 1 2 4 4 2 2 8 13 3 5 5	30 2 - 17 - 17 - 17 - 17 - 17 - 17 - 15 7 2 - - 15 48 3 9 45 - - - 1 2 2 2 2 2 2 3 4 5 - - - - - - - - - - - - -	3	10	9

<sup>\*</sup> Two to be elected.

## $District\ Delegates*-- {\bf Continued}.$

#### District 1 — Concluded.

Cities and Towns.	David T. Clark of Williamstown.	DeWitt C. DeWolf of Chester.	Joseph B. Ely of Westfield.	Michael J. Garvey of Pittsfield.	Daniel A. Martin of Holyoke.	Thomas J. O'Connor of Holyoke.	Francis X. Quig- ley of Holyoke.
Washington, West Stockbridge, Westfield, Westmapton, Williamstown, Windsor, Worthington, Total,	20 20 1 - 351	43	1 107 - 17 2 - 783	8 86 - 3 1 - 622	100 - 1 - - - 1,128	102 -4   1,172	2 25 - 1 - - - 825

#### District 2.

Cities and Towns.	James D. Lynch of Springfield.	William G. Mc- Kechnie of Springfield.	Lawrence F. O'Brien of Springfield.	Roland D. Sawyer of Ware,	All Others.
Agawam, Amherst, Belchertown, Bernardston, CHICOPFE, Deerfield, East Longmeadow, Easthampton, Enfield, Erving, Gill, Granby, Hadley, Hadley, Hampden, Hatfield, Leverett. Longmeadow, Ludlow, Montague, NORTHAMPTON, Northfield, Pelham, Shutesbury, South Hadley, SPRINGFIELD, Sunderland, Ware, Warwick, Wendell, West Springfield, Whately, Wilbraham, Williamsburg,	14 20 1 - 41 2 2 3 3 11 1 6 6 1 1 - 2 2 1 1 1 3 3 1 1 1 1 6 1 1 1 1 1 1 1 1 1 1	15 19 3 -76 3 4 4 9 2 2 3 2 2 -4 4 11 3 18 62 1 10 359 1 18 12 32 32 32 14 14	5 5 5 1 1 2 2 2 3 2 1 1 1 1 1 2 2 2 6 6 2 8 2 2 1 1 1 1 1 1 1 1 1 1 1 1 1 1 1 1	9 17 6 6 2 3 2 7 7 3 3 1 - 2 2 3 16 8 61 - 1 1 98 4 2 2 2 4 - 18	1
Total,	685	681	330	626	1

<sup>\*</sup> Two to be elected.

## District Delegates\* — Continued.

#### District 3.

Legomister   17   42   43   -   West Boylston   3   3   -	Cities and Towns.		Mareus A. Coolidge of Fitchburg.	Thomas II. Shea of Fitchburg.	All Others.	Cities and Towns.	George A. Moore of Palmer.	Mareus A. Coo- lidge of Fitch- burg.	Thomas H. Shea of Fitchburg.	All Others.
Vow Salam	Ashby, Athol, Barre, Boylston, Brimfield, Brookfield, Charlton, Clinton, Dana, Dudley, Firchburg, Gardner, Greenwich, Hardwick, Holden, Holland, Hubbardston, Lancaster, Leominster, Lunenburg, Monson,	2 13 10 4 3 5 5 4 8 8 53 23 23 21 1 1 1 2 12 17 13	2 19 4 2 8 2 58 3 10 221 33 - 21 4 1 1 1 1 8 42 - - - - - - - - - - - - - - - - - -	17 14 4 3 145 11 9 .186 16 11 - - 2 8 43 - 43 - 2 8		Orange, Oxford, Palmer, Paxton, Petersham, Phillipston, Prescott, Princeton, Ruylaston, Rutland, Southbridge, Spencer, Sterling, Sturbridge, Templeton, Townsend, Wales, Warren, Webster, West Brookfield, Westminster,	6 8 40 - 3 1 2 577 13 4 9 14 6 3 3 6 18 3 2 4	8 4 33 1 1 - 2 1 79 18 5 9 19 10 3 6 6 24 3 5	3 3 35 - - - 2 1 33 9 - 1 1 8 2 - 3 8 - 2 1	1

#### District 4.

Cities and To	wns.	Charles F. Campbell of Worcester.	John E. Swift of Milford.	John F. Delaney of Woreester.	Mark N. Skerrett of Woreester.	Cities and Towns.	Charles F. Campbell of Woreester.	John E. Swift of Milford.	John F. Delaney of Worcester.	Mark N. Skerrett of Worcester.
Auburn, Blackstone, Douglas, Grafton, Hopedale, Hopkinton, Mendon, Milford, Millbury, Millville,		20 1 268 25	8 140 2 16 2 22 22 2 325 27 27	5 18 1 7 1 11 - 24 9 6	4 7 1 14 1 5 - 15 7 5	Northbridge, Shrewsbury, Sutton, Upton, Uxbridge, Westborough, Worcester, Total,	20 -13 5 37 12 1,206 1,831	17 9 6 41 11 661 1,316	5 -9 -10 1 380 -487	3 - 2 - 5 4 509 - 587

<sup>\*</sup> Two to be elected.

## $District\ Delegates*-- Continued.$

#### District 5.

Cities and Towns.	Humphrey O'Sul- livan of Lowell.	Joseph P. Dona- hue of Lowell.	All Others.	Cities and Towns.	Humphrey O'Sullivan of Lowell.	Joseph P. Dona- hue of Lowell.	All Others.
Acton,	55 344 99 77 1100 	5 31 9 6 1 10 - 2 2 25 25 9 9 2 1 6 10 10 10 10 10 10 10 10 10 10 10 10 10	1 1 1 1 1 1 1 1 1 1 1 1 1 1 1 1 1 1 1 1	LOWELL, Maynard, Mathuen, Northborough, Pepperell, Reading, Shirley, Stow, Tewksbury, Tyngsborough, Westford, Wilmington,	3 3 4 604 11 13 13 12 2 2 11 1 6 1 5 1 2 6 6 90 935	3 3 567 10 11 10 1 1 1 1 1 5 5 1 3 6 6 8 6 8 7 6	9

#### District 6.

Cities and Towns.	James D. Burns of Salem.	George F. McNa- mara of Haver- hill.	Michael L. Sullivan of Salem.	All Others.	Cities and Towns.	D.	George F. McNa- mara of Haver- hill.	Michael L. Sullivan of Salem.	All Others.
Amesbury, Beverly, Danvers, Essex, Georgetown, GLOUCESTER, Groveland, Hamilton, HAYERHILL, Ipswich, Manchester, Marblehead, Merrimac,	13 35 13 4 4 33 7 7 88 3 4 4 4 7	14 16 8 2 4 23 4 4 118 4 6	16 35 25 1 3 24 5 27 75 3 1	1 1 1 2 1 1 1 1 1 1 1 1 1 1 1 1 1 1 1 1	Newburyport, Rockport, Rowley, Salem, Salisbury, Swampscott, Topsfield, Wenham,	 1 18 5 5 168 - 11 3 - 6	1 24 5 6 45 7 2 2 8	2 19 2 4 154 1 9 1 3 -	2

<sup>\*</sup> Two to be elected.

## District Delegates\* — Continued.

#### District 7.

Cities and Towns.	Charles M. Boyle of Peabody.	James A. Donovan of Lawrence.	Charles H. Mc- Glue of Lynn.	John R. Wallace of Lynn.	All Others.
Boxford,				-	- 2
LAWRENCE,	. 288	517 200	155 378	68 347	2
LYNN,	. 150	200	940	941	_
Lynnfield, Middleton, Nahant, North Andover,	. 2	5	1	_	_
Nahant	·   ~ ~ ~ ~ ~	ĩ	3	3	_
North Andover	. 4	7	ĭ	_	-
North Reading,	.   -	-		-	-
Peabody,	. 167	105	67	23	-
Saugus,	. 6	7	15	12	
Total,	. 620	841	621	453	2

#### District 8.

Cities	ı an	d To	wns.		Edward A. Couni- han, Jr. of Cam- bridge.	John L. McDonald of Cambridge.	Miehael A. O'Leary of Cambridge.	Edward W. Quinn of Cambridge.	Whitfield L. Tuck of Winchester.
Arlington, Belmont, CAMBRIDGE, Lexington, MEDFORD,	:	:	:	:	20 18 1,110 4 31	28 4 252 4 18	20 4 315 3 18	36 14 1,510 7 43	$\begin{array}{c} 15 \\ 2 \\ 41 \\ 4 \\ 34 \end{array}$
Melrose, Stoneham, Wakefield, Watertown, Winchester,		:		:	14 6 38 17 6	8 3 32 14 2	12 3 14 11 7	19 11 53 27 6	21 6 15 2 17
Total,					1,264	365	407	1,726	157

#### District 9.

Cities a	nd To	owns	•	Daniel H. Bradley of Somerville.	Daniel J. McGilli- cuddy of Malden.	Maurice F. Ahearn of Somerville.	Cities and Town	s.	Daniel H. Bradley of Somerville.	Daniel J. McGilli- enddy of Malden.	Mauriee F. Ahearn of Somerville.
CHELSEA, EVERETT, MALDEN, REVERE,	:	:		48 56 38 25	57 54 53 33	23 25 14 10	Somerville, Winthrop, Total,	:	219 17 403	92 17 306	232 4 308

<sup>\*</sup> Two to be elected.

## District Delegates\* — Continued.

#### District 10.

Cities and Towns.	James A. Hatton of Boston.	Thomas A. Niland of Boston.	All Others.
Boston: — Wards 1, 2, 3, 4, 5, 6,	1,790	1,829	3
Total,	1,790	1,829	3

#### District 11.

Cities and Towns.	James H. Doyle of Boston.	Francis M. Costello of Boston.
Boston: — Wards 7, 8, 13, 14, 15, 16, 22, 23,	1,318	1,259
Total,	1,318	1,259

#### District 12.

Cities and Towns.	Patrick Bowen of Boston.	James F. Powers of Boston.	Robert E. Bigney of Boston.	Edward P. Barry of Boston.	Thomas D. Lavelle of Boston.	All Others.
Boston: — Wards 9, 10, 11, 12, 17, 18, 19, 20, 21,	3,100	2,936	941	1,282	455	9
Total,	3,100	2,936	941	1,282	455	9

<sup>\*</sup> Two to be elected.

## $District\ Delegates*$ — Continued.

#### District 13.

Cities and Towns.	Daniel H. Coakley of Boston.	Martin T. Hall of Natick.	Patrick J. Duane of Waltham.	All Others.	Cities and T	owns.	Daniel H. Coakley of Boston.	Martin T. Hall of Natick.	Patrick J. Duane of Waltham.	All Others.
Ashland, Bellingham, Boston (Wards 25, 26), Brookline, Dover, Framingham, Franklin, Holliston, Marlborrough, Medfield, Medway, Millis, Natick, Natick,	13 4 367 64 1 79 8 10 53 6 6 6 3 3 51 8	$\begin{array}{c} 10 \\ 3 \\ 281 \\ 46 \\ 1 \\ 85 \\ 7 \\ 10 \\ 49 \\ 4 \\ 7 \\ 4 \\ 68 \\ 6 \end{array}$	1 1 96 37 - 23 3 1 27 1 3 1 1 12 2	1	Newton, Norfolk, Plainville, Sherborn, Southborough, Sudbury, Walpole, Waltham, Wayland, Wellesley, Weston, Wrentham, Total,		 83 3 10 10 11 19 60 11 9 3 4	70 2 2 3 8 2 12 51 9 9 1 4	37 - - - - - - - - - - - - -	2

#### District 14.

Cities and Towns.	Chester W. Ford of Rockland.	John A. Kiggen of Boston.	Frank A. Manning of Brockton.	William H. Powers of Brockton.	William J. Sullivan of Quincy.	All Others.
Abington, Avon, Boston (Ward 24), Braintree, Brockton, Canton, Dedham, East Bridgewater, Easton, Foxborough, Holbrook, Milton, Norwood, Quincy, Randolph, Rockland, Sharon, Stoughton, West Bridgewater, Westwood, Weymouth, Whitman,	2 3 13 7 25 1 9 - 3 - 2 4 8 25 4 17 2 6 1 1 1 8 6	8 4 4 69 3 24 66 65 - 4 - 3 4 4 7 7 17 5 6 9 1 - 1 5 8	38 25 21 9 440 6 52 3 27 - 15 24 15 24 15 24 15 24 15 24 15 24 15 24 16 16 17 24 18 18 18 18 18 18 18 18 18 18	12 10 14 7 315 8 34 2 43 - 11 1 7 19 11 8 5 25 1 6 16	6 5 42 10 34 3 12 - 9 - 7 7 7 7 7 7 4 9 7 1 1 1 1 1 1 1 1 1 1 1 1 1	3 2
Total,	147	249	818	560	279	6

<sup>\*</sup> Two to be elected.

## $District\ Delegates *-- Concluded.$

#### District 15.

Cities and Towns.	Dominick F. Corrigan of Fall River.	Thomas F. Hig- gins of Fall River.	Dominick F. Corrigan of Fall River.  Thomas F. Higgins of Fall River.
ATTLEBORO, Berkley, Dighton, FALL RIVER, Freetown, Lakeville, Mansfield, North Attleborough, Norton,	43 1 282 - 3 4 13	45 - 1 281 - 3 4 14	Raynham,       1       1         Rehoboth,       -       -         Seekonk,       -       -         Somerset,       3       3         Swansea,       1       1         TAUNTON,       68       72         Westport,       2       2         Total,       421       427

#### District 16.

Cities and Towns.	John H. Backus, Jr., of New Bed- ford.	Thomas C. Thacher of Yarmouth.	All Others.	Cities and Towns.	John H. Backus, Jr., of New Bed- ford.	Thomas C. Thacher of Yarmouth.	All Others.
Acushnet, Barnstable, Bourne, Brewster, Bridgewater, Carver, Chatham, Chilmark, Cohasset, Dartmouth, Dennis, Duxbury, Eastham, Edgartown, Fairhaven, Falmouth, Gay Head, Gosnold, Halifax, Hanover, Hanson, Harwich, Hingham, Hull, Kingston,	4 23 7 7 4 9 9 2 4 4 5 5 8 8 1 1 4 4 2 2	4 27 10 3 3 12 11 14 4 2 3 3 2 5 6 6 8 8 1 1 4 14 3 2	1	Marion, . Marshfield, Mashpee, Mattapoisett, Middleborough, Nantucket, Norwell, Oak Bluffs, Orleans, Pembroke, Plymouth, Plympton, Provincetown, Rochester, Sandwich, Scituate, Tisbury, Truro, Wareham, Wellfleet, West Tisbury, Yarmouth, Total,	2 - 3 10 9 145 4 1 3 3 - 11 2 2 4 4 - 10 5 1 1 7 7 1 1 - 11 326	2 -4 12:9 9 131 4 2 20 3 3 -7 -0 10 6 1 1 4 4 2 20 13:14 4 2 20 14:14 14	1

<sup>\*</sup> Two to be elected.

## Alternate District Delegates.\*

### District 1.

Cities and Towns.	Catherine M. Walsh of Pitts- field.	Anna McMahon of Pittsfield.	All Others.	Cities and Towns.	Catherine M. Walsh of Pitts-field.	Anna McMahon of Pittsfield.	All Others,
Adams,	-	-	14	Monroe,	-	-	-
Alford,	-		-	Monterey,	-	-	2 2
Ashfield,		-	-	Montgomery,	- 1	-	2
Becket,	4	4	-	Mount Washington, .	-	- [	-
Blandford,		- 1	-	New Ashford,	-	-	_
Buckland,	-		-	New Marlborough,		7 (	- 1
Charlemont,	-		-	North Adams,	1	1	1
Cheshire,		-	-	Otis,		_	-
Chester,	-	-	-	Peru,		_	22
Chesterfield,	-	-	-	PITTSFIELD,		_	22
Clarksburg,	-	-	_		_	_	
Colrain,	-			Richmond,	_	_	
Conway,	1 -	_	_	Russell,	_	_	_
Cummington,		_	5	Sandisfield,	_	-	_
Dalton,	1 [	_	-	Savov.	_	- 1	_
Egremont		_	_	Sheffield,	-	- 1	_
Goshen.		_	_	Shelburne.	_	-	1
Granville.	-	_	_ '	Southampton,	_	-	1
Great Barrington,	1 1	. 1	_	Southwick,	_	-	-
Greenfield.	-	_	_	Stockbridge,	- 1	-	~
Hancock,	i	-	_	Tolland,	-	- 1	-
Hawley,		-	-	Tyringham,			-
Heath.	-	-	-	Washington,	-	-	-
Hinsdale,	-	-	2	West Stockbridge,	-	-	1
HOLYOKE,	1	1	20	Westfield,	-	-	S
	.   -	-	7	Westhampton,		- 1	_
	.   -	-	-	Williamstown,	1	1	-
		-	-	Windsor,	_	-	_
		-	3	Worthington, .	_	-	_
Leyden,	.   -	-	-	m 1	8	8	89
Middlefield,	.   -	-	-	Total,	8	8	99

#### District 2.

Cities and Towns.	James H. Mulcare of Springfield.	Annie O'Keefe of Northampton.	All Others.	Cities and Towns.	James H. Mulcare of Springfield.	Annie O'Keefe of Northampton.	All Others.
Agawam, Amherst, Belchertown, Bernardston, Chicopee, Deerfield, East Longmeadow, Easthampton, Enfield,	19 17 7 69 4 4 16 4	2	2	Erving, Gill, Granby, Hadley. Hampden, Hatfield, Leverett, Longmeadow, Ludlow,	3 2 2 4 4 4 - 6 13	5 1 1	3

<sup>\*</sup> Two to be elected.

## Alternate District Delegates\* — Continued.

#### District 2 — Concluded.

Cities and Towns.	James H. Mulcare of Springfield.	Annie O'Keefe of Northampton.	All Others.	Cities and Towns.	James H. Mulcare of Springfield.	Annie O'Keefe of Northampton.	All Others.
Montague, Northampton, Northfield, Pelham, Shutesbury, South Hadley, Springfield, Sunderland, Ware,	18 78 1 20 451 - 52	38 - - - 7 - 5	1 3 - 1 15 - 1	Warwick, Wendell, West Springfield, Whately, Wilbraham, Williamsburg, Total,	36 5 1 14 851	60	- - - - 1 27

#### District 3.

Cities and Towns.	Wilfrid J. Lamoureux of South-bridge.	Bernard A. Me- Manus of Fitch- burg.	Austin J. Kittredge of Clinton.	Ralph G. Lucier of Fitchburg.	All Others.
Ashburnham, Ashby, Athol, Barre, Boylston, Brimfield, Brookfield, Charlton, Clinton, Dana, Dudley, FITCHBUIG, Gardner, Greenwich, Hardwick, Holden, Holland, Hubbardston, Lancaster, Leicester, Leicester, Lunenburg, Monson, New Braintree, New Salem, North Brookfield, Oakham, Orange, Oxford, Palmer, Paxton, Petersham, Phillipston, Prescott, Princeton, Royalston, Rutland, Southbridge,	3 12 12 13 14 7	5 - 15 7 2 2 4 4 3 5 4 1 12 1777 277 - 23 3 - 1 3 12 31 - 8 8 3 - 5 - 6 6 40 - 2 1 1 2 2 2 47	3 2 9 4 2 - 6 1 164 2 5 62 6 - 3 5 5 1 1 3 5 5 20 - 4 1 - 3 - 2 1 14	1 2 1 4 1 1 73 1 1 73 1 1 1 1 1 1 1 1 1 1 1 1 1	1

<sup>\*</sup> Two to be elected.

## Alternate District Delegates\* — Continued.

#### District 3 — Concluded.

Cities and Towns.	Wilflid J. Lamoureux of South- bridge.	Bernard A. Mc- Manus of Fitch- burg.	Austin J. Kittredge of Clinton.	Ralph G. Lucier of Fitchburg.	All Others.
Spencer, Sterling, Sturbridge, Templeton, Townsend, Wales, Warren, Webster, West Boylston, West Brookfield, Westminster, Winchendon, Total,	16 3 9 12 3 3 3 20  2 1 6	13 4 7 14 2 3 5 21 2 2 3 8	5 2 - 8 1 - 4 9 2 1 - 2 2 376	8 6 2 1 1 1 1 1 2 2 5 0	1

#### District 4.

Cities and Towns.	Thomas J. Degnan of Worcester.	Frank W. McCooey of Blackstone.	George D. Morse of Worcester.	Cities and Towns.	Thomas J. Degnan of Worcester.	Frank W. McCooey of Blackstone.	George D. Morse of Worcester.
Auburn, Blackstone, Douglas, Grafton, Hopedale, Hopkinton, Mendon, Milford, Millbury, Millville,	10 147 2 28 2 20 1 276 32 27	8 168 2 288 3 21 1 280 31 29	3 4 1 5 1 6 - 13 6 2	Northbridge,	22 - 12 - 3 - 36 - 11 - 1,183 - 1,812	23 15 5 44 11 758 1,427	3 -9 -6 -383 -442

#### District 5.

Cities and Towns.			Katherine F. Mc-Carthy of Lowell.	Anna Loretto Mc- Gowan of Wo- burn.	Cities and Towns.	Katherine F. Mc- Carthy of Lowell.	Anna Loretto Mc- Gowan of Wo- burn.			
Acton, . Andover, Ayer, . Bedford, Berlin, .	:	:	:	:		3 27 8 5	3 27 8 4 1	Billerica, Bolton, Boxborough, Burlington, Carlisle,	6 1 1 1 3	6 1 1 1 2

<sup>\*</sup> Two to be elected.

## $Alternate\ District\ Delegates\ *-- Continued.$

#### District 5 - Concluded.

Cities ar	ıd T	Fown	ıs.	Katherine F. Mc-Carthy of Lowell.	Anna Loretto Mc- Gowan of Wo- burn.	Katherine F. Mc-Carthy of Lowell.  Anna Locetto Me-Carchy of Me-Carchy of We-Carchy
Chelmsford, Concord, Dracut, Dunstable, Groton, Harvard, Hudson, Littleton, LOWELL,				21 24 7 1 5 2 13 2 3 475	20 25 7 1 5 3 13 2 3 419	Northborough,         6           Pepperell,         1           Reading,         7           Shirley,         4           Stow,         1           Tewksbury,         4           Tyngsborough,         1           Westford,         3           Wilmington,         4           Woburn,         70
Maynard, METHUEN, .	:	:	:	11 11	10 11	Total,

#### District 6.

Cities and Towns.	Theresa W. Creeden of Danvers.	Marguerite O'Brien of Gloucester.	All Others.	Cities and Towns.	Theresa W. Creeden of Danvers.	Marguerite O'Brien of Gloucester.	All Others.
Amesbury, Beverly, Danvers, Essex, Georgetown, GLOUCESTER, Groveland, Hamilton, HAVERHILL, Ipswich, Manchester, Marblehead, Merrimae,	23 38 20 2 5 33 5 7 87 3 4 5 5	5	9	Newbury, Newburyport, Rockport, Rowley, Sallem, Sallsbury, Swampscott, Topsfield, Wenham, West Newbury, Total,	3 19 5 6 160 1 11 2 2 7	8 13	11

#### District 7.

Cities an	d T	owns	•	Genevieve McGlue of Lynn.	Margaret G. Kennedy of Lawrence.	All Others.	Cities and Towns.		Genevieve McGlue of Lynn.	Margaret G. Ken- nedy of Law- rence.	All Others.
Boxford, Lawrence, Lynn, Lynnfield, Middleton, Nahant,				330 295 1 2 5	28 - - 1	3 -	North Andover, North Reading, PEABODY, Saugus, Total,	:	100 8 749	29	3

<sup>\*</sup> Two to be elected.

Alternate District Delegates\* — Continued.

#### District 8.

Cities and Towns.	Gladys U. Bragdon of Melrose.	Gertrude P. Daly of Medford.	Gladys U. Brug-don of Melrose.  Gertrude P. Daly of Medford.
Arlington,	46 14 856 7 47	49 15 953 10 62	Stoneham,       14       14         Wakefield,       44       46         Watertown,       20       21         Winchester,       16       20
Melrose,	34	33	Total, 1,098 1,223

#### District 9.

Cities and Towns.	James J. Corbett of Somerville.	Agnes E. Blood of Somerville.	Cities and Towns.	James J. Corbett of Somerville.	Agnes E. Blood of Somerville.
CHELSEA,	61 64 50 36	48 56 45 35	Somerville,	251 17 479	198 16 398

#### District 10.

Cities and Towns.	Patrick J. Melody of Boston.	Robert Robinson of Boston.	All Others.
Boston: — Wards 1, 2, 3, 4, 5, 6,	1,400	1,327	1
Total,	1,400	1,327	1

<sup>\*</sup> Two to be elected.

## $Alternate\ District\ Delegates*-- Continued.$

#### District 11.

Cities and Towns.	John T. Kennedy of Boston.	James M. Lyons of Boston.
Boston: — Wards 7, 8, 13, 14, 15, 16, 22, 23,	1,140	1,101
Total,	1,140	1,101

#### District 12.

Cities and Towns.	Daniel J. Gallagher of Boston.	William J. Manning of Boston.	William J. Holland of Boston.	Herbert A. Kenny of Boston.	Marguerite M. O'Brien of Bos- ton.
Boston: — Wards 9, 10, 11, 12, 17, 18, 19, 20, 21,	2,854	2,699	715	610	383
Total,	2,854	2,699	715	610	383

#### District 13.

Cities and Towns.	Daniel J. Daley of Brookline.	Frank P. O'Don- nell of Marlbor- ough.	Daniel J. Daley of Brookline. Frank P. O'Donnell of Marlbornell of	ough.
Ashland, Bellingham, Boston (Wards 25, 26), Brookline, Dover, Framingham, Franklin, Holliston, Marlborough, Medfield, Medway, Millis, Natiek, Natiek,	11 6 343 76 1 86 10 13 57 6 8 4 63 7	12 6 315 63 1 95 9 13 65 4 8 8 3 60 6	Norfolk   3   Plainville   2   2   Sherborn   3   3   5   5   5   5   5   5   5   5	94 3 1 3 10 2 21 56 9 8 4 3 74

<sup>\*</sup> Two to be elected.

## Alternate District Delegates\* — Continued.

### District 14.

Cities and Towns.	Martha E. D. White of Boston.	Gertrude Frances Hayes of Abing- ton.	All Others.	Cities and Towns	•	Martha E. D. White of Boston.	Gertrude Frances Hayes of Abington.	All Others.
Abington,	15	11	1	Norwood,		_	_	8
Avon,	-		-	Quincy, .		1	1	1
Boston (Ward 24),	-	- 1	-	Randolph,			1	_
Braintree,	-	-	- 1	Rockland,		-	- 1	8
Brockton,	-	-	5	Sharon,		-	-	_
Canton,	-	- 1		Stoughton,		-	- 1	12
Dedham,	-		3	West Bridgewater,		-	- 1	-
East Bridgewater,	_	-	2	Westwood,		-	-	-
Easton,	-	-	-	Weymouth,			-	1
Foxborough,	-	-	-	Whitman,		-	-	24
Holbrook,	-	-	6					
Milton,	-	-	-	Total,		16	12	71

#### District 15.

Cities and Towns.	James A. O'Brien of Fall River.	Arthur J. B. Cartier of Fall River.	James A. O'Brien of Fall River.	Arthur J. B. Cartier of Fall River.
Attleboro, Berkley, Dighton, Fall River, Freetown, Lakeville, Mansfield, North Attleborough,	43 - 275 - 2 4 13	43 - 250 - 2 4 14	Raynham,       1         Rehoboth,       -         Seekonk,       -         Somerset,       2         Swansea,       1         TAUNTON,       71         Westport,       2	1 - 2 1 59 2
Norton,	1	1	Total, 415	

#### District 16.

Cities and Towns.	August L. Thorn- dike of Brewster.	Nellie L. Sullivan of Fall River.	All Others.	Cities and Towns.	August L. Thorn-dike of Brewster.	Nellie L. Sullivan of Fall River.	All Others.
Acushnet, Barnstable, Bourne, Brewster, Bridgewater, Carver, Chatham, Chilmark,	3		- - - 6 - -	Cohasset, Dartmouth, Dennis, Duxbury, Eastham, Edgartown, Fairhaven,		-	3

<sup>\*</sup> Two to be elected.

## Alternate District Delegates\* — Concluded.

#### District 16 — Concluded.

Cities and Towns.	August L. Thorn-dike of Brewster.	Nellie L. Sullivan of Fall River.	All Others.	Cities and Towns.	August L. Thorn- dike of Brewster.	Nellie L. Sullivan of Fall River.	All Others.
Gay Head, Gosnold, Halifax, Hanover, Hanson, Harwich, Hingham, Hull, Kingston, Marion, Marshfield, Mashpee, Mattapoisett, Middleborough, Nantucket, New Bedford, Norwell,			1 22 21	Oak Bluffs, Orleans, Pembroke, Plymouth, Plympton, Provincetown, Roohester, Sandwich, Scituate, Tisbury, Truro, Wareham, Wellfleet, West Tisbury, Yarmouth, Total,	8 8	77	

<sup>\*</sup> Two to be elected.

## NUMBER OF VOTES

RECEIVED BY EACH

# REPUBLICAN CANDIDATE FOR NOMINATION FOR A STATE OFFICE AND FOR ELECTION FOR THE STATE COMMITTEE

AT THE

## ANNUAL STATE PRIMARY SEPTEMBER 7, 1920

ARRANGED BY CITIES, TOWNS AND DISTRICTS



Number of Votes received by Each Republican Candidate for Nomination for a State Office and for Election for the State Committee AT THE ANNUAL STATE PRIMARY, SEPT. 7, 1920.

#### Governor.

	Cour	nty of	Barnstable.		
Cities and Towns.	Channing H. Cox of Boston.	All Others.	Cities and Towns.	Channing II. Cox of Boston.	All Others.
Barnstable, Bourne, Brewster, Chatham, Dennis, Eastham, Falmouth, Harwich, Mashpee,	446 351 49 150 206 19 224 108	1	Sandwich,	63 179 133 28 91 128	1
Adams, Alford, Becket, Cheshire, Clarksburg. Dalton, Egremont, Florida, Great Barrington, Hancock, Hinsdale, Lanesborough, Lee, Lenox, Monterey, Mount Washington, New Ashford,	200 4 24 39 23 111 19 12 245	inty of	Peru,	10 370 14 1,083 28 28 5 12 35 129 6 6 6 37 111 9	
		ounty	of Bristol.	. 316	

Acushnet, ATTLEBORO, Berkley, Dartmouth, Dighton, Easton, Fairhaven, FALL RIVER,		:		181 555 37 204 149 257 416 4,236	-	North Attleboro Norton, . Raynham, . Rehoboth, . Seekonk, . Somerset, . Swansea, . Taunton, .			316 336 123 68 32 88 102 1,797	-
Fairhaven,	:	:	:				:	:		1

## Governor — Continued.

#### County of Dukes County.

				Coun	ty of D	ukes County.
Cities and	Town	ns.		Channing H. Cox of Boston.	All Others.	Channing H. Cox of Boston.
Chilmark, Edgartown,				27 109 14	-	Tisbury,
Gay Head,	:	:		18 67	-	Total,
					County	of Essex.
A				554	_	Methuen,
Amesbury, Andover				833	-	Middleton, 94 -
BEVERLY,				1,319	2	Nahant,
Boxford,				77		Newbury,
Danvers,				1,077 59	-	Newburyport, 1,342 - North Andover,
Essex, Georgetown,				197	_	North Andover,
GLOUCESTER,				1,136	-	Rockport,
Groveland,				199	-	Rowley,
Hamilton, .				147	-	SALEM,
HAVERHILL,				3,790	-	
Ipswich,				$\frac{511}{2,513}$	_	Saugus,
LAWRENCE,				5,323	_	Topsfield,
Lynnfield,				148	- 1	Wenham,
Manchester,				235	1	West Newbury, 157 -
Marblehead,				862	-	Total
Merrimae,				314	-	Total,
				Co	unty of	Franklin.
Ashfield,				13		Monroe,
Bernardston,			-	90	- 1	Montague,
Buckland,				33	-	New Salem, 39 -
Charlemont,				62	-	Northfield,   115   -
Colrain,				69	_	
Conway,				$\frac{20}{246}$		Rowe,
Deerfield, Erving,			i i	38	_	Shutesbury, 13 -
Gill,				69	-	Sunderland, 153 -
Greenfield, .			.	446	1	Warwick,
Hawley,				8	_	Wendell,
Heath,			.	13 50	_	
Leverett, . Leyden,				25	-	Total,
				Co	unty of	Hanpden.
						1 010
Agawam, .				106	-	HOLYOKE,
Blandford,				18 39	_	Ludlow, 139 -
Brimfield, Chester,				8	_	Monson,
Спектег,				268	-	Montgomery, 5 -
East Longmeadow,				88	-	Palmer,
Granville, .			- 1	21	_	Russell,
Hampden,				28 21	_	Southwick,
Holland,	•		١ . ا	41	-	DI MINGPILIDI

## Governor — Continued.

#### County of Hampden - Concluded.

				Cox						Cox	
Cities and	Tow	ns.		Channing H. of Boston.	All Others.	Cities and	Towns	3.		Channing H. of Boston.	All Others.
				Chan of F	AH O					Chan of I	OHA
Tolland,				5	_	Wilbraham, .				69	
Wales,				34 808 462	-	Total, .		٠		9,539	4
				Cor	inty of	Hampshire.					
Amherst,				605	_	NORTHAMPTON,				1,418	1
Belchertown,				43	-	Pelham,				$\frac{56}{23}$	-
Chesterfield, . Cummington, .				49 56	_	Plainfield, . Prescott, .				15	-
Easthampton, .				563	$\frac{-}{2}$	South Hadley,			:	467	-
Enfield,				58	-	Southampton,				61	
Goshen,				17		Ware,			•	132 46	
Granby,				17 13	_	Westhampton, Williamsburg,				181	-
Hadley, .				108	_	Worthington,				28	-
Hatfield,				115	-					4.400	
Huntington, . Middlefield, .	:	:		77 14	_	Total, .				4,162	3
				1	unty of	Middlesex.					
Acton,				204	_	Maynard, .				$\frac{175}{3,048}$	
Arlington, Ashby,		•		1,260 87	_	MEDFORD, . MELROSE, .				2,687	
Ashland,				148	_	Natiek,				753	
Ayer,				126	-	NEWTON,				3,675	
Bedford,				103	-	North Reading,				112 82	
Belmont, Billerica,			•	440 506	1	Pepperell, . Reading, .				838	
Boxborough, .				40		Sherborn, .				117	
Burlington,				96		Shirley, .				86	
Cambridge, .				4,241	1	SOMERVILLE,		٠		7,326 398	
Carlisle, Chelmsford,	٠.			$\frac{65}{307}$	_	Stoneham, . Stow,				110	
Concord,			. !	370	-	Sudbury, .				61	
Dracut				199	-	Tewksbury				112	
Dunstable, Everett,	٠			$\frac{22}{3,797}$	$\frac{1}{2}$	Townsend, . Tyngsborough,			•	127 85	
Framingham, .				1,117		Wakefield,				981	
Groton,	·			179		WALTHAM, .				1,646	
Holliston,				159		Watertown, .				1,089	
Hopkinton, Hudson,	•			179 391	_	Wayland, . Westford, .				113	
Lexington,		:	:	407	_	Weston, .	: :			297	
Lincoln,				131	_	Wilmington,				81	
				146	-	Winchester, . WOBURN, .				1,240 576	
				5,330 3,071	_	WOBURN, .				310	
Lowell,		•		624	-	Total, .				49,691	11
LOWELL,	:					<del></del>					
LOWELL,	:	•		Cot	inty of	Nantucket.					
Littleton,				Cot	inty of	Nantucket.				144	
Lowell,	•			Con	unty of	Nantucket.				144	

Governor — Continued.

## County of Norfolk.

					unty of	NOTIOIR.
Cities ar	nd T	'owns	3.	Channing H. Cox of Boston.	All Others.	Channing H. Cox of Boston.
Avon, Bellingham, Braintree, Brookline, Canton, Cohasset, Dover, Foxborough, Franklin, Holbrook, Medfield, Medway, Millis, Milton,				68 46 1,047 2,948 161 313 507 93 206 614 183 146 120 118 562	1	Needham,         510         -           Norfolk,         59         -           Norwood,         639         -           Plainville,         72         -           QUINCY,         4,067         -           Randolph,         146         -           Sharon,         200         -           Stoughton,         188         1           Walpole,         2235         -           Wellesley,         558         -           Westwood,         117         -           Weymouth,         617         -           Wentham,         107         -           Total,         14,647         3
				Con	unty of	Plymouth.
Abington, Bridgewater, Brockton, Carver, Cuxbury, East Bridgewat Halifax, Hanover, Hanson, Hingham, Hull, Kingston, Lakeville, Marion, Marshfield,	er,			203 299 2,972 85 96 101 39 154 94 400 150 169 37 81 209		Mattapoisett, 131 - Middleborough, 440 - Norwell, 184 - Pembroke, 100 1 Plymouth, 876 - Plympton, 35 - Rochester, 52 - Rockland, 480 - Scituate, 285 - Wareham, 336 - West Bridgewater, 217 - Whitman, 221 - Total, 8,446 1
				C	ounty o	of Suffolk.
Boston, Chelsea, Revere,		:		21,002 1,754 1,446	6 -	Winthrop,
				Co	unty of	f Worcester.
Ashburnham, Athol, . Auburn, Barre, Berlin, . Blackstone, . Bolton, Boylston, Brookfield, . Charlton, . Clinton, . Dana, .				 217 672 364 364 110 29 86 42 214 62 474 50		Douglas,       92         Dudley,       65         FTCHBURG,       2,291         Gardner,       765       1         Grafton,       360         Hardwick,       80       -         Harvard,       91       -         Holden,       406       -         Hopedale,       207       -         Hubbardston,       93       -         Lancaster,       198       -         Leicester,       133       -

## Governor — Concluded.

#### County of Worcester - Concluded.

Cities and Towns.	Channing H. Cox of Boston.	All Others.	Cities and Towns.	Channing H. Cox of Boston.	All Others.
LEOMINSTER, Lunenburg, Mendon, Millon, Milloun, Millyille, New Braintree, North Brookfield, Northborough, Northborough, Northbridge, Oakham, Oxford, Paxton, Petersham, Phillipston, Princeton, Royalston, Rutland, Shrewsbury,	1,085 122 50 373 297 58 211 209 126 241 68 433 48 471 32 68 51 124 221	1	Southborough, Southbridge, Spencer, Sterling, Sturbridge, Sturbridge, Sutton, Templeton, Upton, Uxbridge, Warren, Webster, West Brookfield, Westbrough, Westminster, Winchendon, Worcester,	76 541 192 169 79 73 157 126 282 69 546 128 86 444 103 331 5,688	1

#### Aggregate of Votes.

Counties.	Channing H. Cox of Boston.	· Counties.	Channing H. Cox of Boston.
BARNSTABLE, BERKSHIRE, BRISTOL, DUKES COUNTY, ESSEX, FRANKLIN, HAMPEN, HAMPSHIRE,	2,187   1 2,818   -1 15,868   1 453   -2 28,803   3 2,704   1 9,539   4 4,162   3	MIDDLESEX, NANTUCKET, NORFOLK, PLYMOUTH, SUFFOLK, WORCESTER, TOTAL,	49,691 11 144 - 14,647 3 8,446 1 26,158 6 20,255 9 185,875 43

### Lieutenant Governor.

#### County of Barnstable.

Cities and Towns.	Charles L. Burrill of Boston.	Alvan T. Fuller of Malden.	Albert P. Langtry of Springfield.	Joseph E. Warner of Taunton.	All Others.
Barnstable,	146	113	59	176	_
Bourne,	110	82 10	49 20	164 10	_
Brewster, .	41	28	11	100	_
Chatham,	63	36	64	66	
Dennis, Eastham,	. 8	4	2	6	_
Folmouth	79	67	71	34	_
Falmouth, Harwich, Mashpee,	37	22	25	20	1
Mashpee.	. 8		2	6	
Orleans,	. 26	16	16	9	-
Provincetown,	35	19	12	177	-
Sandwich,	45	27	22 8	52	2
Truro.	11	6	8	5	-
Truro, Wellfleet,	. 15	9	52	13	3
Yarmouth,	28	26	51	41	
Total,	. 666	465	464	879	6

#### County of Berkshire.

Adams, 36 10 73 116 — Alford, — — — 4 — — — — — — — 4 — — — — — — —							
Alford, 5 2 17 1 1 - Recket, 5 2 17 1 1 - Recket, 5 29 4 - Clarksburg, 6 5 29 4 - Clarksburg, 7 - 2 21 6 7 - Clarksburg, 7 - 2 21 8 4 6 45 - Clarksburg, 8 46 45 - Clarksburg, 9 - 6 1 8 46 45 - Clarksburg, 9 - 6 1 8 46 45 - Clarksburg, 9 - 6 1 8 46 45 - Clarksburg, 9 - 6 1 9 5 9 112 - Clarksburg, 9 - 6 1 9 5 9 112 - Clarksburg, 9 - 6 1 9 5 9 112 - Clarksburg, 9 - 6 1 9 5 9 112 - Clarksburg, 9 - 6 1 9 5 9 112 - Clarksburg, 9 - 6 1 9 5 9 112 - Clarksburg, 9 - 6 1 9 5 9 112 - Clarksburg, 9 - 6 1 9 5 9 112 - Clarksburg, 9 - 6 1 9 5 9 112 - Clarksburg, 9 - 6 1 9 5 9 112 - Clarksburg, 9 - 6 1 9 5 9 112 - Clarksburg, 9 - 6 1 1 1 1 1 1 1 1 1 1 1 1 1 1 1 1 1 1	Adama		26	10	73	116	_
Becket, 5 2 17 1 - Cheshire, 6 5 29 4 - Cheshire, 6 5 29 4 - Clarksburg, - 2 2 21 6 - Clarksburg, - 2 2 21 6 6 - Dalton, 21 8 46 45 - Egremont, 1 2 4 13 - Florida, 5 - 6 1 - 6 1 - Cheshire, 76 19 59 112 - Cheshire, 76 10 1 15 6 - Cheshire, 76 10 1 15 6 - Cheshire, 76 10 1 15 6 - Cheshire, 77 - 7 - 7 - 7 - 7 - 7 - 7 - 7 - 7 - 7			30				_
Cheshire, 6 5 29 4 - Clarksburg, - 2 21 6 6 - Dalton, 21 8 46 45 - Dalton, 21 8 46 45 - Dalton, 21 8 46 45 - Egremont, 1 2 4 13 - Florida, 5 - 6 1 1 - Great Barrington, 76 19 59 1112 - Hancock, 5 1 6 3 - Hinsdale, 6 4 6 3 - Hinsdale, 6 4 6 3 - Lanesborough, 10 1 15 6 - Lec, 111 1 332 10 - Lenox, 20 5 22 103 - Monterey, 3 - 7 - 7 - Monterey, 3 - 7 - 7 - Monterey, 3 - 7 - 7 - Month Washington, 2 1 5 - 1 3 - New Ashford, 5 - 1 3 - New Ashford, 5 - 1 3 - New Ashford, 5 - 6 2 - North Adams, 118 80 127 95 1 Otis, - 2 - 8 7 - 7 - Peru, 1 1 - 4 - Peru, 1 1 - P			-	9		1	_
Clarksburg, 21 8 46 45 — Dalton, 21 8 46 45 — Dalton, 21 8 46 45 — Dalton, 31 2 4 13 — Egremont, 32 4 13 — Florida, 35 — 6 1 — 6 1 — Great Barrington, 36 19 59 1112 — Hancock, 36 1 6 3 — Hinsdale, 4 6 3 — Hinsdale, 6 6 4 6 3 — Hinsdale, 10 1 1 15 6 6 — Lanesborough, 10 1 1 15 6 6 — Lanesborough, 11 1 1 32 10 — Leo, 11 1 1 32 10 — Monterey, 3 — 7 — — Mount Washington, 20 5 22 103 — New Ashford, 5 — 1 3 — 7 — — Mount Washington, 2 1 5 — 1 3 — New Marlborough, 3 — 6 6 2 — Norrh Abams, 3 — 6 6 2 — Norrh Abams, 3 — 8 7 — Peru, 1 — 4 7 — Peru, 1 — 4 4 — — Pritsfield, 319 118 337 395 — Richmond, 319 118 337 395 — Richmond, 310 — 1 1 — 4 1 — Savoy, 310 — 1 1 — 4 1 — Savoy, 32 — 1 1 — 4 1 — Sandisfield, 31 — 31 — 4 1 — Sandisfield, 31 — 31 — 31 — 31 — 31 — 31 — 31 — 31						1	
Dalton,	Cheshire, .		6	9		4	
Egremont,	Clarksburg, .					10	-
Florida, 5 - 6 1 - 6 1 - 76 1	Dalton,						-
Florida.	Egremont	.		2		13	-
Great Barrington, 76 19 59 112 - Hancock, 5 1 6 3 - Hinsdale, 6 4 6 3 - Lanesborough, 10 1 15 6 - Lec, 111 1 232 10 - Lec, 111 1 332 10 - Lenox, 20 5 22 103 - Monterey, 3 - 7 7 Mount Washington, 2 1 5 - 1 3 New Ashford, 5 - 1 3 New Marlborough, 3 - 6 2 - North Adams, 118 80 127 95 1 Otis, 2 - 8 7 Peru, 1 1 3 4 7 Peru, 1 1 1 3 1 1 1 3 1 1 1 1 1 1 1 1	Florida.	. 1		- 1		1	-
Hancock, 5 1 6 3 - Hinstale, 6 4 6 3 - Hinstale, 6 4 6 3 - Hinstale, 6 6 4 6 3 - Lanesborough, 10 1 15 6 - Lanesborough, 11 1 1 32 10 - Leo, 11 1 1 1 1 1 1 1 1 1 1 1 1 1 1 1 1 1			76	19	59		-
Hinsdale, 16 4 6 3 - Lanesborough, 10 1 15 6 - Lec, 111 1 25 6 - Lec, 111 1 1 32 10 - Lec, 111 1 1 32 10 - Lenox, 20 5 22 103 - Monterey, 3 - 7 7 Mount Washington, 2 1 5 - 1 3 - New Ashford, 5 - 1 3 - New Ashford, 5 - 6 2 - North Adams, 118 80 127 95 1 North Adams, 118 80 127 95 1 Otis, 2 - 8 7 - Peru, 1 1 - 4 Peru, 1 1 - 4 Peru, 1 1 - 4 1 Peru, 1 1 1 - 1 1 1 1 1 1 1 1 1 1 1 1 1 1 1	Hancock		5	1	6		_
Lanesborough,	Hinedala			4	6	3	_
Lenox,   20   5   22   103   108   109	Langsharaugh			î	15	6	_
Lenox, 20 5 22 103 - Monterey, 3 - 7 - 7 Monterey, 3 - 6 2 Morrison Marlborough, 3 - 6 2 Morrison Marlborough, 3 - 6 2 Morrison Marlborough, 118 80 127 95 1 Otis, 2 - 8 7 9 - 9 9 9 9 9 9 9 9 9 9 9 9 9 9 - 9 9 9 9 9 9 9 9 9 9 - 9 9 9 -	Lanesburough, .			î		10	_
Monterey, 3 - 7	Lec,			ŝ		103	_
Mount Washington,   2	Lenox,				7	100	_
New Ashford, 5 - 1 3 - New Marlborough, 3 - 6 9.2 - 7.5 1 North Adams, 118 80 127 95 1 North Adams, 128 95 1 North Adams,	Monterey,					_	_
New Marlborough, 3 - 6 2 - North Marlborough, 118 80 127 95 1 North Adams, 118 80 127 95 1 Otis, 2 - 8 7 - 8 7 - 9 1 1 - 4 - 9 1 1 1 1 1 1 1 1 1 1 1 1 1 1 1 1 1 1	Mount Washington,		<u>z</u>	1	1	9	
North Adams,   118   80   127   95   1	New Ashtord,			-	1		_
Otis,         2         -         8         7         -           Peru,         1         -         4         -         -           Peru,         11         -         18         337         395         -           Richmond,         12         -         16         -         -         -           Sandisfield,         1         -         4         1         -         -           Savoy,         -         -         11         -<				_			-
Peru,   319   118   337   395   -	NORTH ADAMS,			80			1
Peru,         1         -         4         -         -           Prttsfilld,         319         118         337         395         -           Richmond,         12         -         16         -         -           Sandisfield,         1         -         4         1         -           Savoy,         -         -         11         -         -           Sheffield,         12         7         17         4         -           Stockbridge,         15         2         7         130         -           Tyringham,         1         -         5         1         -           West Stockbridge,         21         1         20         5         -           West Stockbridge,         21         1         20         5         -           Williamstown,         46         20         35         28         -           Windsor,         -         2         5         4         -	Otis.		2	-	8	7	_
Pritsfield,         319         118         337         395         -           Richmond,         12         -         16         -         -           Sandisfield,         1         -         4         1         -           Savoy,         -         -         11         -         -           Sheffield,         12         7         17         4         -           Stockbridg,         15         2         7         130         -           Tyringham,         1         -         5         1         -           Weshington,         1         -         7         -         -         -           Williamstown,         46         20         35         28         -           Windsor,         -         2         5         4         -	Peru		1	-	4		_
$ \begin{array}{c ccccccccccccccccccccccccccccccccccc$			319	118		395	_
$ \begin{array}{c ccccccccccccccccccccccccccccccccccc$			12	-	16	- 1	-
Savov.         -         -         11         -         -           Sheffield,         12         7         17         4         -           Stockbridge,         15         2         7         130         -           Tyringham,         1         -         5         1         -           Was Shington,         1         -         7         -         -           West Stockbridge,         21         1         20         5         -           Williamstown,         46         20         35         28         -           Windsor,         -         2         5         4         -			1	~	4	1	-
Sheffield,     12     7     17     4     -       Stockbridge,     15     2     7     130     -       Tyringham,     1     -     5     1     -       Washington,     1     -     7     -     -       West Stockbridge,     21     1     20     5     -       Williamstown,     46     20     35     28     -       Windsor,     -     2     5     4     -				_	11	-	-
Stockbridge,   15   2   7   130   -			12	7	17	4	_
Tyringham,				,	7	130	_
Nashington,   1					5	1	_
West Stockbridge, 21 1 20 5 - Williamstown, 46 20 35 28 - Windsor, 2 5 4 -				_	7		_
Williamstown,	Washington, .				20		_
Windsor,	West Stockbridge, .			1			
Windsor,	Williamstown,		46				_
Total,	Windsor,		-	2	5	4	
10tal,	Total		764	291	962	1.098	1
	Total,		,01	201	1	,,,,,,	

#### REPUBLICAN.

## Lieutenant Governor — Continued.

#### County of Bristol.

Cities	and To	owns	•		Charles I., Burrill of Boston.	Alvan T. Fuller of Malden.	Albert P. Langtry of Springfield.	Joseph E. Warner of Taunton.	All Others.
Acushnet, AttleBoro,	: :	:	:		51 92 1	22 98 2	26 66	106 391 39	-
Berkley, Dartmouth,		•			44	14	17	159	-
Dighton, .			·	.	7	6	1	183	-
Easton, .				. !	100	65	52	103 286	
airhaven,					72 1,322	49 758	51 686	$^{2.058}_{2.058}$	_
Fall River, Freetown,			•		5	10	13	47	_
Mansfield,		•	•		60	71	41	335	- 5
Vew Bedfor	D			: 1	1,913	888	976	3,691	10
New Bedfor North Attlebo	rough,				57	52	40	206	-
Norton, .				- !	47	47	8	341	-
Raynham,					6 2	15 4	3	144 88	
Rehoboth,			•		8	5	5	14	_
Seekonk, . Somerset,					21	10	15	49	
Swansea, .			i.	.	33	10	12	70	_
ΓAUNTON,				-	62	160	25	2,205	_
Westport, .					22	4	10	43	
Total,				. [	3,925	2,290	2,048	10,558	15
CI II					County of D			10	1 _
Chilmark, Edgartown, Gay Head, Gosnold, Oak Bluffs, Tisbury, West Tisbury					9 23 3 7 10 51 8	2 23 1 2 23 39 3	5 40 12 8 13 34 4	10 24 - 2 30 62 40	·
Edgartown, Gay Head, Gosnold, . Oak Bluffs, Tisbury, .				:	9 23 3 7 10 51	2 23 1 2 23 39	5 40 12 8 13 34	24 - 2 30 62	
Edgartown, Gay Head, Gosnold, . Oak Bluffs, Tisbury, . West Tisbury				:	9 23 3 7 10 51 8	2 23 1 2 23 39 3	5 40 12 8 13 34 4	24 - 2 30 62 40	-
Edgartown, Gay Head, Gosnold, Oak Bluffs, Tisbury, West Tisbury, Total,				:	9 23 3 7 10 51 8	2 23 1 2 23 39 3 39 3 93	5 40 12 8 13 34 4 116	24 2 30 62 40 168	
Edgartown, Gay Head, Gosnold, Oak Bluffs, Tisbury, West Tisbury.  Total,  Amesbury, Andover,				:	9 23 3 7 10 51 8 111  County	2 23 1 2 2 3 3 3 9 3 9 3 9 3	5 40 12 8 13 34 4 116	24 -2 30 62 40 168	-
Edgartown, Gosy Head, Gosnold, Oak Bluffs, Tisbury, West Tisbury  Total,  Amesbury, Andover, Andover,				:	9 23 3 7 10 51 8 111  County  135 257 388	2 23 1 2 2 3 39 3 3 93 3 93	5 40 12 8 13 34 4 116	24 -2 30 62 40 -168	
Edgartown, Gay Head, Gosnold, Oak Bluffs, Tisbury, West Tisbury,  Total,  Amesbury, Andover, BEVERLY, BEVERLY, BOXOOI,				:	9 23 3 7 10 51 8 111  County  135 257 388 23	2 23 1 2 2 3 39 3 93 93 of Essex.	5 40 12 8 13 34 4 116	24 2 30 62 40 168 228 219 380 27	
Edgartown, Gay Head, Gosnold, Oak Bluffs, Fisbury, West Tisbury, Total,  Amesbury, Andover, BEVERLY, Boxford, Danvers,				:	9 23 3 7 10 51 8 111  County  135 257 388 23 204	2 23 1 2 23 39 3 3 93 3 93	5 40 12 8 13 34 4 116	24 -2 30 62 40 -168	
Edgartown, Gay Head, Gosnold, Oak Bluffs, Tisbury, West Tisbury, Total,  Amesbury, Andover, BEVERLY, Boxford, Danvers, Essex, Georgetown,				:	9 23 3 7 10 51 8 111  County  135 257 388 23 204 16 59	2 23 1 2 23 39 39 3 3 993 of Essex.	71 150 263 13 34 4 116	24 	2
Edgartown, Gosnold, Gosnold, Oak Bluffs, Tisbury, West Tisbury, Total,  Amesbury, Andover, Beverkly, Boxford, Danvers, Essex, Georgetown, Gloucester,					9 23 3 7 10 51 8 111  County  135 257 388 23 204 16 59 396	2 23 1 2 2 3 39 3 3 93 3 93	5 40 12 8 13 34 4 116	24 2 30 62 40 168 228 219 389 27 296 16 57 296	2
Edgartown, Gay Head, Gosnold, Oak Bluffs, Tisbury, West Tisbury, Total,  Amesbury, Andover, Beverly, Beverly, Boxford, Danvers, Georgetown, GLOUESTER, Groveland,					9 23 3 7 10 51 8 111  County  135 257 388 28 294 16 59 396 48	2 23 1 2 2 3 39 3 93 93 93 93 93 93 93 93 93 93 93	5 40 12 8 13 34 4 116 7 150 263 13 179 7 35 221 45	24 2 30 62 40 168 228 219 389 27 296 57 296 80	
Edgartown, Gay Head, Gosnold, Oak Bluffs, Tisbury, West Tisbury, Total,  Amesbury, Andover, Boxford, Danvers, Essex, Georgetown, GLOUCESTER, Groveland, Hamilton,					9 23 3 7 10 51 8 111  County  135 257 388 204 16 59 396 48 55	2 23 1 2 23 39 3 3 93 3 93 3 93 93 93 93 93 93 93	71 150 263 179 77 35 221 45	24 -2 30 62 40 168 228 219 389 27 296 16 80 24	
Edgartown, Gosy Head, Gosnold, Oak Bluffs, Tisbury, West Tisbury, Total,  Amesbury, Andover, Beverly, Boxford, Danvers, Georgetown, Gloucester, Groveland, Hamilton, HAYERHILL,					9 23 3 7 10 51 8 111  County  135 257 388 23 204 16 59 396 48 52 1,000	2 23 1 2 23 39 39 3 93 93 93 93 93 93 93 93 93 93	71 150 263 13 34 4 116	24 -2 30 62 40 168 228 219 389 27 296 16 57 296 80 24 1,845	2 - 2 2 2 - 1
Edgartown, Gay Head, Gosnold, Oak Bluffs, Tisbury, West Tisbury, Total,  Amesbury, Andover, BEVERLY, Boxford, Danvers, Essex, Georgetown, GLOUCESTER, Groveland, Ilamilton, HAVERHILL, Ipswich,					9 23 3 7 10 51 8 111  County  135 257 388 204 16 59 396 48 55	2 23 1 2 23 39 3 3 93 3 93 3 93 93 93 93 93 93 93	71 150 263 179 77 35 221 45	24 -2 30 62 40 168 228 219 389 27 296 16 57 296 80 24 1,845 85 646	2 - 2 2 2 - 1
Edgartown, Gosy Head, Gosnold, Oak Bluffs, Tisbury, West Tisbury, Total,  Amesbury, Andover, Beverly, Boxford, Danvers, Essex, Georgetown, Gloucester, Groveland, Hamilton, Haverhill, Ipswich, Lawrence,					9 23 3 7 10 51 8 111  County  135 257 388 388 204 16 59 396 48 52 1,000 177 936 1,800	2 23 1 2 2 3 39 3 93 93 93 93 93 93 93 93 93 93 93	71 150 263 13 34 4 116	24 	2 - 2 2 2 - 1
Edgartown, Gay Head, Gosnold, Oak Bluffs, Tisbury, West Tisbury, Total,  Amesbury, Andover, Beverly, Boxford, Danvers, Georgetown, Gloucester, Groveland, Hawilton, Hawerell, Lawrence, Lynnfield,					9 23 3 7 10 51 8 111  County  135 257 388 204 16 59 396 48 48 52 1,000 177 936 1,800	2 23 1 2 23 39 3 3 93 3 93	71 116 71 116 71 116 71 116 71 116 71 116 77 35 221 45 47 47 517 145 467 687 42	24 	2 2 2 2 2 2 2 2 2 2 2 2 2 2 2 2 2 2 2 2
Edgartown, Gay Head, Gosnold, Oak Bluffs, Tisbury, West Tisbury, Total,  Amesbury, Andover, Beverly, Boxford, Danvers, Essex, Georgetown, GLOUESTER, Groveland, Hamilton, HAVERHILL, LAWRENCE, LYNN, LAWRENCE, LYNN,					9 23 3 7 10 51 8 111  County  135 257 388 388 204 16 59 396 48 52 1,000 177 936 1,800	2 23 1 2 2 3 39 3 93 93 93 93 93 93 93 93 93 93 93	71 150 263 13 34 4 116	24 	2 2 2 2 1

## Lieutenant Governor — Continued.

#### County of Essex - Concluded.

Citie	s an	ıd To	owns	•		Charles L. Burrill of Boston.	Alvan T. Fuller of Malden.	Albert P. Langtry of Springfield.	Joseph E. Warner of Taunton.	All Others.
METHUEN,						397	293	184	294	-
diddleton,					.	24	25	30	24	-
lahant, .						52	80	40	58 28	-
lewbury,					. 1	73	40	59		_
EWBURYPO					- 1	387	459	259	520 111	3
North Andov	er,				.	242	160	109 99	325	9
EABODY,						239	226 36	46	131	_
Rockport,					- }	54	36 44	40	9	1
Rowley, .					- 1	44 750	1,227	353	677	1
alem, .					- 1	39	25	32	19	
alisbury,						153	256	69	83	_
augus,					. 1	445	429	108	272	_
wampscott,	•					27	26	26	33	_
Fopsfield, Venham,					.	31	29	24	30	_
vennam, . Vest Nowbu				•	.	39	57	39	27	_
Vest Newbu	ry,			•	.  -	99	91	- 00		
Total,					- 1	8,976	9,938	4,671	8,265	15

#### County of Franklin.

		_								
Ashfield, .						7	-	5	4	-
Bernardston.						20	3	48	29	-
Buckland,						5	2	6	22	-
Charlemont,	•			-		19	11	30	5	
Colrain, .		•	•			16	10	16	38	
Conway, .	•	•				4	1	11	3	-
Deerfield,	•	•		•		78	35	92	70	-
Erwing,	•	•			•	10	6	17	5	_
Erving, .	•					28	8	26	12	
Gill,	•					78	38	223	140	2
Greenfield,						10	9.5	6	110	-
Hawley,						6	1	7	_	_
Heath, .							1	4	23	_
Leverett,						22	4		5	
Leyden, .						7	6	11	2	_
Monroe, .						1	2	101	001	
Montague,						156	75	181	221	1
New Salem.						7	1	18	14	
Northfield,						33	20	38	26	1
Orange.						89	71	84	285	-
Rowe, .						8	2	9	4	-
Shelburne,	•		•			14	22	24	23	1
Shutesbury,	:		•		•	10	ī	2	-	_
Sunderland.	•	•			•	29	12	42	92	-
Warwick, .	•		•		•	- 9	3	-6	7	-
	•		•			5		7	2	-
Wendell, .	•					6	1	26	ī	_
Whately, .			•			}	•	20		
Total,						667	337	949	1,032	5
_ 5004,	•	•	•	•					1	

## County of Hampden.

		 	 			1	1	1
Agawam.				20	12	68	21	-
Agawam, . Blandford,	:	Ċ		4		13	2	-
Brimfield,				10	4	27	2	-
Chester, .				-	-	7	_	_
				1				

## Lieutenant Governor — Continued.

#### County of Hampden - Concluded.

Cities and Towns.	Charles L. Burrill of Boston.	Alvan T. Fuller of Malden.	Albert P. Langtry of Springfield.	Joseph E. Warner of Taunton.	All Others.
CHICOPEE, East Longmeadow, Granville, Hampden, Holland, Holvoke. Longmeadow, Ludlow, Monson, Montgomery, Palmer, Russell, Southwick, Springfeleld, West Springfield, Westfield, Westfield, Wilbraham,	55 14 2 11 352 28 18 80 3 119 - 1 914 2 11 225 85 6	29 7 1 5 156 100 8 41 - 58 2 490 - 5 82 36 4	245 49 11 20 17 551 80 48 120 3 165 11 3,585 3 26 455 164	70 21 11 2 - 315 22 17 87 - 96 10 26 1,087 - 2 150 184 31	- - - 4 1 1 - 2 - - - - - - - - - - - - - - - -
Total,	1,961	950	5,721	2,156	41

## County of Hampshire.

Amherst.						176	57	250	151	_
Belchertown,						8	6	33	5	
Chesterfield,		•				6	6	41	3	_
Cummington,			:		•	13	3	40	. 5	
Easthampton,					•	129	53	193	242	4
Enfield, .		•		•		111	3	43	5	-
				•		11	1	9	7	_
Goshen,						4	1 1	14		
Granby,						1	1 1	14	3	_
Greenwich,						3	3	.7	_2	_
Hadley, .						24	9	55	26	-
Hatfield, .						31	9	52	30	-
Huntington,						10	4	42	26	-
Middlefield,						3	2	6	2	-
NORTHAMPTON,		Ċ				324	$9\bar{2}$	601	485	8
Pelham,	'	•	•	•	•	1i	ī	35	- 8	_
Plainfield,		•		•	•	5	î	17	ĭ	_
Prescott.					•	9	2		2	_
Prescott,	•	•				88	28	151	228	2
South Hadley,					•		25			4
Southampton,						4	1	44	12	_
Ware,						23 _	7	78	35	_
Westhampton,						12	1	32	4	-
Williamsburg,						59	9	61	77	-
Worthington,						13	-	15	1	-
		- 1	•							
Total,						959	299	1,826	1,361	14

#### County of Middlesex.

Acton, . Arlington,	:	:	:	:	78 345 28	47 386 12	36 232 36	56 369 8	-
mondy, .	•	•	•	•	28	1.2	""		

## Lieutenant Governor — Continued.

## County of Middlesex - Concluded.

obuilty of middlesex—Concaded,										
Cities	and To	owns	s.		Charles L. Burrill of Boston.	Alvan T. Fuller of Malden.	Albert P. Langtry of Springfield.	Joseph E. Warner of Taunton.	All Others.	
Ashland, Ayer, Bedford, Bedford, Belmont, Bellerica, Boxborough, Burlington, Cambridge, Carlisle, Chelmsford, Concord, Dracut, Dunstable, Everett, Framingham, Groton, Holliston, Hopkinton, Hudson, Lexington, Lincoln, Littleton, Lowell, Malden, Malden, Malden, Marlborough, Medick, Newton, North Reading, Pepperell, Reading, Sherborn, Shirley, Somerville, Sudbury, Tewksbury, Townsend, Tyngsborough, Waltham, Watertown, Wayland, Westford, Weston, Wilmington, Wilmington, Wilmington, Wilmington, Winderett, Woburn,					35 35 35 34 113 157 14 36 1,284 16 59 6 593 334 32 62 48 65 133 46 40 1,655 279 197 50 817 444 200 1,106 1,206 242 26 242 26 32 1,270 1,310 1,410	211 411 233 1600 112 28 1,237 122 69 90 27 6 3,581 311 33 48 80 20 21 20 33 1,603 1,801 208 1,170 15 267 18 21 4,872 182 15 30 10 21 12 290 443 376 33 11 50 21 21 342 342 342 342 342 342	57 20 21 78 170 14 41 41 668 23 79 70 69 9 314 195 31 34 50 63 94 18 56 1,187 310 45 50 694 317 270 57 270 58 131 14 50 31 15 16 31 17 27 31 31 31 31 31 31 31 31 31 31 31 31 31	50 47 54 128 135 4 16 1,380 19 105 121 61 105 124 424 351 98 27 422 203 351 351 98 27 42 423 433 10 57 412 465 178 178 178 177 67 67 67 67 67 67 67 67 67	11 2 2 2 2 1 1 1 2 2 2 2 2 1 1 1 2 2 2 2 2 1 1 1 2 2 2 2 2 1 1 1 2 2 2 2 2 1	
Total, .					12,136	22,150	8,441	12,642	51	

## County of Nantucket.

Nantucket,			30	13	23	91	-
Total,			30	13	23	91	_

# Lieutenant Governor — Continued.

## County of Norfolk.

Cities	s an	d T	'own	s.	Charles L. Burrill of Boston.	Alvan T. Fuller of Malden.	Albert P. Langtry of Springfield.	Joseph E. Warner of Taunton.	All Others.
Avon, Bellingham, Braintree, Brookline, Canton, Cohasset, Dedham, Dover, Foxborough, Franklin, Holbrook, Medfield, Medway, Millis, Millis, Milton, Norfolk, Norwood, Plainville, QUINCY, Randolph, Sharon, Stoughton, Walpole, Wellesley, Westwood, Weymouth, Wrentham,					23 177 328 1,096 51 100 145 24 41 231 55 44 32 27 168 133 14 171 17 1,338 28 49 50 198 33 34 49	35 10 347 763 41 73 167 21 54 164 49 43 27 32 129 136 20 160 10 1,561 27 67 155 27 180 32	12 11 249 458 19 62 82 14 33 122 53 37 6 28 90 98 26 89 10 755 22 24 64 64 64 64 16 78 42 112 113	9 12 263 704 62 106 62 106 146 35 96 179 53 19 54 39 237 120 2 232 232 43 807 104 43 114 114 152 28 210 27	31
Total,		٠		•	4,680	4,453	2,665	3,997	51
					County o	f Plymouth	•		
Abington, Bridgewater, Brockton, Carver, Cuxbury, East Bridgewa Halifax, Hanson, Hingham, Hull, Kingston, Lakeville, Marion, Marshfield, Mattapoisett, Middleborougl Norwell, Pembroke, Plymouth, Plympton, Rockester, Rockland, Scituate, Wareham, West Bridgewa Whitman,	· · · · · · · · · · · · · · · · · · ·				59 92 976 9 32 26 11 45 38 113 91 32 7 24 50 41 80 67 32 285 9 11 137 60 83 70 47	66 58 1,108 14 14 24 28 69 23 29 5 11 68 30 85 48 21 228 17 7 120 52 41 52 57	41 71 457 9 20 15 12 44 28 76 15 93 2 9 26 18 18 26 26 22 160 10 5 72 21 55 27 55	40 93 637 68 23 37 111 46 10 167 46 42 28 39 82 44 267 64 33 32 33 10 29 173 179 190 81	2
Total,					2,527	2,327	1,438	2,754	25

## Lieutenant Governor — Continued.

#### County of Suffolk.

Cities and Towns.						Charles L. Burrill of Boston.	Alvan T. Fuller of Malden.	Albert P. Langtry of Springfield.	Joseph E. Warner of Taunton.	All Others.
Boston, . Chelsea, Revere, . Winthrop,	:	:		:		7,233 357 309 433	6,739 1,461 1,108 1,107	3,452 143 177 276	5,706 306 216 311	20 - 10
Total,						8,332	10,415	4,048	6,539	30

#### County of Worcester.

Ashburnham,					72	40	68	47	_
Athol		•			162	129	106	335	1 _
					142	72	98	125	_
Auburn, .					123	92	75	74	-
Barre, .									-
Berlin, .					33	20	32	34	_
Blackstone,					8	13	5	7	1
Bolton, .					21	13	32	27	-
Boylston,					12	4	15	9	-
Brookfield,					79	44	57	58	-
Charlton					13	6	38	6	-
Clinton, .					117	89	71	253	-
Dana					19	15	16	9	_
Douglas, .					21	92	12	5	
Dudley, .	•	•			18	5	19	35	-
Fitchburg,					766	500	547	659	4
Gardner, .					218	111	130	383	17
		•					108		
Grafton, .					96	48		144	_
Hardwick,					23	13	37	23	
Harvard, .					18	13	46	22	-
Holden, .					143	100	83	103	1
Hopedale,					53	24	109	30	-
Hubbardston,					29	18	33	16	~
Lancaster.					60	48	35	63	_
Leicester, .					29	38	22	59	-
LEOMINSTER.		•	-		356	242	186	365	7
Lunenburg,			•		43	23	22	37	l i
Mendon.			•		16	15	12	9	
Milford, .	:	•	•	: :	98	69	110	129	1
Millbury,					108	74	73	64	1
	•				28	22	23	19	_
Millville, .					6	3	10	2	
New Braintree								34	
North Brookfi					91	45	51		_
Northborough.					28	29	35	42	
Northbridge,					78	36	93	56	1
Oakham, .					12	17	23	18	-
Oxford, .					198	95	119	63	1
Paxton, .					13	5	28	2	-
Petersham.					31	11	18	16	-
Phillipston,					8	1	11	10	-
Princeton,		•			11	i 4	40	13	-
Royalston,	٠,	•			11	21	14	10	_
Rutland, .					48	30	30	31	1 -
Shrewsbury,					77	54	59	48	1 _
Sarewsbury, Southborough,				٠.	26	18	16	18	_
			•		113		124	279	_
Southbridge,						53			_
Spencer, .					52	29	100	42	l :
Sterling, .					37	42	62	32	1
Sturbridge,					21	11	36	10	_
Sutton, .					22	16	31	13	-
Templeton,					65	23	63	29	-
Upton, .					23	23	24	71	1
					i				Į.

## Lieutenant Governor — Concluded.

## County of Worcester - Concluded.

Cities	Cities and Towns.					Charles L. Burrill of Boston.	Alvan T. Fuller of Malden.	Albert P. Langtry of Springfield.	Joseph E. Warner of Taunton.	All Others.
Uxbridge, Warren, . Webster, . West Boylstor West Brookfie Westborough, Westmiuster, Winchendon, Worcester.	ld,					86 20 184 41 30 111 39 113 1,786	63 3 86 26 26 68 27 78 1,600	35 28 98 52 18 110 19 92 1,183	125 23 242 13 12 179 22 62 1,498	- - 5 - - 3 - 3 46
Total,						6,305	4,535	4,842	6,164	93

#### Aggregate of Votes.

(	Counties.						Alvan T. Fuller of Malden.	Albert P. Langtry of Springfield.	Joseph E. Warner of Taunton.	All Others.
BARNSTABLE, BERKSHIRE, BERISTOL, DUKES COUN ESSEX, FRANKLIN, HAMPSHIRE, MIDDLESEX, NANTUCKET, NORFOLK, PLYMOUTH, SUFFOLK, WORCESTER,	:					666 764 3,925 111 8,976 1,961 959 12,136 30 4,680 2,527 8,332 6,305	465 291 2,290 93 9,938 337 950 299 22,150 13 4,453 2,327 10,415 4,535	464 962 2,048 116 4,671 949 5,721 1,826 8,441 23 2,665 1,438 4,048 4,842	879 1,098 10,558 168 8,265 1,032 2,156 1,361 12,642 91 3,997 2,754 6,539 6,164	6 1 15 - 15 5 41 14 51 - 51 25 30 93
TOTAL,	٠.					52,039	58,556	38,214	57,704	347

## Secretary.

## County of Barnstable.

Cities and Towns.	James W. Bean of Cambridge.	Frederic W. Cook of Somerville.	Samuel W. George of Haverhill.	James G. Harris of Medford.	Russell A. Wood of Cambridge.	All Others.
Barnstable, Bourne, Brewster, Chatham, Dennis, Eastham, Falmouth, Harwich, Mashpee, Orleans, Provincetown, Sandwich, Truro, Wellfleet, Yarmouth,	155 93 11 31 64 7 67 26 10 11 32 35 7 12	152 91 24 70 79 10 44 54 54 18 68 45 45 535 43	36 85 2 10 14 1 1 44 4 4 - 6 13 25 7 7	29 47 10 10 10 10 18 8 8 9 17 5 10 4 4 20	66 62 12 39 36 1 35 13 3 14 24 26 2 9	2
Total,	. 588	740	260	188	367	4

#### County of Berkshire.

Adams,		. 76	61	8	27	39	-
Alford,		.   -	1	-	-	1	-
Becket,		. 2	10	2		9	_
Cheshire, .		. 11	9	12	3	7	-
Clarksburg,		. 7	11	1	2	9	-
Dalton,		. 31	42	12	9	18	-
Egremont,		. 2	15	1	~	1	-
Florida,		. 6	4	-	1	2	-
Great Barrington,		. 61	79	15	24	56	-
Hancock,		. 1 2	6	_	2	1 2	_
Hinsdale, .		2 2	11	1	5	i	
Lanesborough, .			8	_	16	6	-
Lee,		. 13	13	11	8	7	_
Lenox,		. 16	16	3	78	30	-
Monterey,		. 1	2	1	1	2	-
Mount Washington,		. 3	3	-	1	1	-
New Ashford,		. 4	. 2	-	1	2	_
New Marlborough,		. 2	5	1	1	1	-
NORTH ADAMS, .		. 110	122	35	35	99	-
Otis		.   2	4	2	2	5	-
Peru,		. 1	-	1	-	2	-
PITTSFIELD,		. 312	262	78	214	258	1
Richmond,		.   7	5	1	5	9	_
Sandisfield,		. 1	2	-	1	2	-
Savoy,		.   -	12	-	-	_	-
Sheffield,		. 10	10	-	8	9	-
Stockbridge,		. 18	21	18	70	9	1
Tyringham,		. 1	6	_	_		_
Washington,		.   ~	3	1	2		_
West Stockbridge, .		. 17	12	1	2	10	-
Williamstown		. 28	22	21	16	28	-
Windsor,		. 4	1	3	2		-
			<u>-</u>		ļ		
Total,		. 752	780	229	536	625	2
.,		1	1	1			

# Secretary — Continued.

## County of Bristol.

					1 .					
Citie	es and	Town	ns.		James W. Bean of Cambridge.	Frederic W. Cook of Somerville.	Samuel W. George of Haverhill.	James G. Harris of Medford.	Russell A. Wood of Cambridge.	All Others.
Acushnet, ATLLEDORO, Berkley, Dartmouth, Dighton, Easton, Fairhaven, Fath River Freetown, Mansfield, New Beder North Attlel Norton, Raynham, Rehoboth, Seekonk, Somerset, Swansea, TAUNTON, Westport, Total,	DRD,				44 165 3 46 46 69 97 17 79 1,637 45 101 51 6 9 14 22 415 11	62 139 14 70 40 67 130 28 129 2,580 54 141 30 7 23 21 610 24	11 46 7 13 13 23 19 671 469 143 22 144 60 7 25 24 216 3 1,816	15 50 4 17 16 29 39 385 4 83 33 542 33 16 11 - 1 5 10 201 7	40 173 70 35 96 92 1,046 10 114 1,382 47 69 35 8 9 14 31 333 29	
				• 1	•,000	0,000	1,010	1,468	3,640	2
					County	of Dukes (	County.			
Chilmark, Edgartown, Gay Head, Gosnold, Oak Bluffs, Tisbury, West Tisbury					32 1 7 31 40 5	8 44 5 5 20 50 4	- 6 · 1 1 6 37 38	1 7 2 - 5 15 3	7 13 7 3 11 31 4	1 - - - - - -
10131,				.	120	136	89	33	76	1
					Cou	nty of Ess	ex.			
Amesbury, Andover, Beverly, Boxford, Danvers, Essex, Georgetown, GLOUCESTER Groveland, Hamilton, HAVERHILL, Ipswich, LAWRENCE, LYNN, Lynnfield, Manchester, Marblehead, Merrimac,					89 239 257 14 239 10 230 230 25 462 95 515 1,427 25 51 178 29	52 161 312 4 332 13 18 255 19 27 322 136 754 1,407 63 57 214 26	372 206 432 43 288 22 128 379 141 60 3,008 135 797 936 23 64 240 225	16 699 108 4 94 4 9 83 8 11 213 33 161 452 17 21 48 7	50 111 213 10 168 9 15 178 27 28 268 88 451 1992 118 32 121	

## Secretary — Continued.

#### County of Essex - Concluded.

Cities and Towns.	James W. Bean of Cambridge.	Frederic W. Cook of Somerville.	Samuel W. George of Haverhill.	James G. Harris of Medford.	Russell A. Wood of Cambridge.	All Others.
METHUEN, Middleton, Mahant, Newbury, Newbury, NEWBURYPORT, North Andover, PEABODY, Rockport, Rockport, Rowley, SALEM, Salisbury, Saugus, Swampscott, Topsfield, Wenham, West Newbury,	203 22 32 23 176 122 173 38 32 542 15 109 284 16 16	270 13 47 37 269 133 248 83 36 672 22 130 265 14 32 21	363 37 44 95 656 220 192 69 44 693 52 86 259 48 30	99 8 15 4 79 29 61 21 6 265 3 105 108 6 10 8	187 18 44 22 227 101 123 29 12 442 15 84 224 12 17 13	
Total,	. 5,741	6,464	10,492	2,185	4,379	-

#### County of Franklin.

Ashfield,						6	2		2	3	_
Bernardston,						29	18	4	7	36	-
Buckland,						17	4	1	_	4	_
Charlemont,						17	28	3	4	8	_
Colrain, .		•	•	-		27	15	4	5	22	_
Conway,	:	•	•			6	4	3	5	2	_
Deerfield,	•	•			•	74	45	31	42	36	_
Erving, .		•		•		8	12	0,	2	11	_
CIU.	٠		•			32	9	3 7	6	10	
Gill,	٠		•		•	145	89	66	63	71	_
Greenfield,	•	•			•		3	00	3		_
Hawley,	٠					1 1	ა 5	-	3	1	_
Heath, .	٠					4	9	1	į į	_	_
Leverett,						20	12	4	5	3	-
						11	2 2	9	2	3	-
Monroe, .						6	2		4	_ 1	-
Montague,						211	127	30	60	88	-
New Salem,						12	10	3	4	11	_
Northfield,						24	31	14	12	22	_
Orange, .						180	108	42	47	83	_
		•		•		9	5	1	1	3	_
Shelburne,	:	•	•	•		26	12	8	14	12	
Shutesbury,			•	•	•	5	15		1 12	1 3	
Sunderland,		•	•		•	32	73	12	20	18	_
	٠		•			10	6	1 4	2	3	
Warwick,	٠		•	•	•	3	4	7	1 1	4	_
Wendell,		•				11	9	4	3	1	
Whately,	٠		•	•	•	11	9	4		1	
Total,						926	640	255	315	459	_

## County of Hampden.

Agawam, Blandford, Brimfield, Chester,	:	:	:	33 6 11 1	36 6 14 3	6  2 1	17 2 6 2	21 5 6 1	- - -
								ļ	

# Secretary — Continued.

# County of Hampden - Concluded.

Cities and Towns.	James W. Bean of Cambridge.	Frederic W. Cook of Som rville.	Samuel W. George of Haverhill.	James G. Harris of Medford.	Russell A. Wood of Cambridge.	All Others.
Chicopee, East Longmeadow, Granville, Hampden, Holland, Hollvoke, Longmeadow, Ludlow, Monson, Montgomery, Palmer, Russell, Southwick, Springfield, Wales, West Springfield, Wilbraham,	73 24 3 9 5 340 29 17 82 2 89 5 5 7 212 101	91 222 10 8 320 37 36 59 2 98 9 19 1,635 3 7 263 151 28	22 7 1 3 - 112 8 5 19 - 29 4 5 402 1 7 77 32 3	39 5 -1 3 189 200 114 59 -7 78 1 1 1 1,175 -7 130 50 13	45 32 7 10 7 295 30 15 70 1 91 91 91 11 162 86 19	1
Total,	2,406	2,867	746	1,813	1,909	3

## County of Hampshire.

					1					
Amherst, .					220	150	38	94	79	_
Belchertown, .					12	4	4	13	ı ğ	_
Chesterfield, .				·	18	10	$\hat{4}$	107	6	_
Cummington.					13	15	17	10	13	_
Easthampton,	•		•	•	203	152	43	88	87	_
Enfield,	•	•	•	•	18	27	3	00	°7	_
Goshen,	•	•	•	•	10	3	1	1		_
Granby.	•	•		•		8	1	2	3	_
Greenwich.	•	•	•	•	2 8	2	1	4	0	_
TT 11					31	41			2	-
Hadley, Hatfield, .					42	28	2	18	9	-
				•			18	10	19	
Huntington, .				•	12	22	4	15	16	-
Middlefield, .				•	4	1	1	2	2	-
NORTHAMPTON,					429	333	79	225	236	1
Pelham, .					15	18	2	7	11	-
Plainfield, .					9	3	4	3	4	-
Prescott, .					4	8	2	1	1	_
South Hadley,					107	157	40	67	76	
Southampton,					10	17	5	8	17	_
Ware,					33 `	56	12	18	14	_
Westhampton,					7	24	3	3	8	_
Williamsburg,					74	55	6	19	32	_
Worthington,					9	12	ž	l i	4	
	-			•					- 4	
Total, .					1,293	1,146	291	619	658	1
					1	r	l	l		

#### County of Middlesex.

Acton, .					44	81	28	17	35	-
Arlington,	•			•	353	421	133 20	156	232	-
Ashby, .	•	•	•		24	25	20	4	6	-

# $Secretary — {\bf Continued.}$

## County of Middlesex - Concluded.

	 Julity Of In					
Cities and Towns.	James W. Bean of Cambridge.	Frederic W. Cook of Somerville.	Samuel W. George of Haverhill.	James G. Harris of Medford.	Russell A. Wood of Cambridge.	All Others.
Ashland, Ayer, Bedford, Bedford, Belmont, Billerica, Boxborough, Burlington, CAMBRIDGE, Carlisle, Carlisle, Concord, Draeut, Dunstable, Everett, Framingham, Groton, Holliston, Hopkinton, Hudson, Lexington, Lincoln, Littleton, Lowell, Malden, Marlborough, Markoro, North Reading, Pepperell, Reading, Somerville, Somerville, Somerville, Somerville, Somerville, Sudbury, Tewksbury, Townsend, Tyngsborough, Wattham, Watertown, Wayland, Westford, Wayland, Westford, Woberen,	38 21 19 197 105 3 35 2,390 14 79 84 57 749 217 29 31 44 82 210 118 56 1,214 596 153 27 27 266 9 15 28 27 266 188 27 27 266 188 27 27 282 27 282 27 282 27 282 27 282 27 282 27 282 27 282 27 282 27 282 27 282 27 282 282	52 42 29 112 197 113 45 644 16 61 131 37 38 84 202 22 1,144 1,103 215 85 975 913 1,029 28 207 21,144 1,103 21,103	10 21 5 54 47 1 263 6 45 37 8 8 297 125 20 24 13 14 42 8 8 1,067 285 41 23 120 448 182 41 23 151 48 10 19 152 212 89 157 13 203 98 5,489	15 13 56 35 80 21 11 210 18 52 63 36 15 554 15 554 15 554 17 1,39 47 1,139 556 128 86 270 9 8 133 29 11 129 56 8 8 133 8 133 8 133 8 133 8 9 158 9 158 9 17,365	37 31 6 76 91 4 16 997 14 72 699 2 699 2 275 36 44 35 47 75 26 42 1,040 457 104 119 129 139 149 149 159 169 179 189 199 199 199 199 199 199 19	1 1
101111,	 ,					l

#### County of Nantucket.

Nantucket,		<u> </u>	34	29	30	14	25	
Total,			34	29	30	14	25	-

# Secretary — Continued.

## County of Norfolk.

			· · · · · · · · · · · · · · · · · · ·			
Cities and Towns.	James W. Bean of Cambridge.	Frederic W. Cook of Somerville.	Samuel W. George of Haverhill.	James G. Harris of Medford.	Russell A. Wood of Cambridge.	All Others.
Avon, Bellingham, Braintree, Brookline, Canton, Cohasset, Dedham, Dover, Froxborough, Franklin, Holbrook, Medfield, Medway, Millis, Milton, Norod, Plainville, QUINCY, Randolph, Sharon, Stoughton, Walpole, Wellesley, Westwood, Weymouth, Wrentham,	22 10 328 \$14 42 75 123 11 41 170 59 25 32 39 95 16 159 16 1,133 27 55 61 63 125 20 137 29	21 23 306 682 33 91 127 42 85 192 36 29 39 41 178 24 1,285 71 31 50 44 170 51 190 31	8 2 96 421 199 28 699 4 4 8 566 21 533 18 155 76 4 63 199 354 4 63 20 25 26 26 35 93 10 41 16	12 7 105 359 377 28 58 9 40 64 44 10 57 40 11 60 4 396 61 13 32 22 57 11 127 127	14 7 205 541 388 74 118 20 32 117 92 107 14 120 122 855 34 55 39 51 101 122 111 101 102 103 103 104 105 105 105 105 105 105 105 105	1
Total,	3,826	4,295	1,753	1,667	2,879	1
	Count	y of Plym	outh.			
Abington, Bridgewater, Brockton, Carver, Duxbury, East Bridgewater, Halifax, Hanover, Hanson, Hingham, Hull, Kingston, Lakeville, Marion, Marshfield, Mattapoisett, Middleborough, Norwell, Pembroke, Plymputh, Plympton, Rochester, Rockland, Seituate, Warcham, West Bridgewater, Whitman,	62 82 872 872 20 20 25 20 48 38 100 43 43 6 24 44 77 123 45 36 10 10 18 10 67 87 67 80	48 103 816 21 31 31 5 39 28 100 61 47 19 78 29 105 25 338 15 10 97 61 81 43 71	18 22 218 7 7 10 9 2 13 11 107 6 21 2 6 13 7 7 33 16 7 3 3 4 3 8 20 20 21 11 11 11 11 11 12 13 14 15 16 16 17 17 18 18 18 18 18 18 18 18 18 18	19 32 323 7 7 13 18 2 17 7 35 20 18 7 6 6 25 6 4 4 6 10 10 15 4 4 6 11 11 15 2 2 2 3 4 4 6 11 11 11 11 11 11 11 11 11 11 11 11 1	49 57 636 17 28 18 9 26 15 57 25 34 6 13 34 17 108 20 9 9 4 4 7 7 74 61,	2
Total,	<b>2,342</b>	2,348	714	1,032	1,599	2

# Secretary — Continued.

## County of Suffolk.

Citi	Cities and Towns.					James W. Bean of Cambridge.	Frederic W. Cook of Somerville.	Samuel W. George of Haverhill.	James G. Harris of Medford.	Russell A. Wood of Cambridge.	All Others.
Boston, Chelsea, Revere, Winthrop,	:	:		:		4,615 307 313 323	8,179 784 556 718	2,309 167 115 367	2,259 $266$ $180$ $134$	3,884 392 335 330	1 - -
Total,						5,558	10,237	2,958	2,839	4,941	1

#### County of Worcester.

Ashburnham,	52	100	1.4	10	07	
Ashburnnam,		102	14	13	27	-
Athol,	168	158	63	133	126	-
Auburn.	93	120	36	34	80	-
Barre,	88	105	31	51	50	_
Berlin,	34	51	4	9	16	_
Blackstone,	14	9	2			_
Diackstone,				2	5	_
Bolton,	13	27	14	9	24	_
Boylston,	10	23	3	1	3	_
Brookfield,	62	51	27	47	30	-
Charlton,	l ii	25	11	9 *	4	
Clinton,	92	155	99	43	82	_
***	14		2		20	_
		11		1		_
Douglas,	25	19	40	10	23	_
Dudley	15	33	4	8	13	-
FITCHBURG	613	722	325	186	443	-
Gardner,	232	186	134	45	114	1
Grafton,	81	189	26	21	51	
Hardwick,	23	21	13	12	16	_
77 1		42				_
Harvard,	17		16	4	17	_
Holden,	86	136	36	44	85	_
Hopedale,	56	59	48	12	32	-
Hubbardston, ,	20	48	6	5	16	_
Lancaster,	42	43	49	21	42	_
Leicester,	14	46	41	15	18	_
LEOMINSTER,	280	310	125	102	197	_
T 1	35	33	26	3	31	1
Lunenburg,						1 -
Mendon,	11	19	_5	5	11	
Milford,	110	89	56	19	74	-
Millbury,	60	109	23	44	50	-
Millville,	25	19	9	8	18	_
New Braintree,	8	8	2	2	1	-
North Brookfield	62	68	28	17	29	_
Northborough,	22	49	22	17	14	_
Northbridge,	67	47	49	44	42	-
	15		30	4	8	_
Oakham,		14				_
Oxford,	111	127	36	66	102	_
Paxton,	12	19	4	6	5	-
Petersham,	14	17	14	3	12	_
Phillipston,	11	13	2	3	$\frac{2}{7}$	-
Princeton,	16	41	2	3	7	_
Royalston,	10	24	9	5	10	_
Rutland,	33	46	10	9	24	_
Changles			21	24	36	_
Shrewsbury,	54	94				_
Southborough,	11	26	14	6	15	-
Southbridge,	87	94	283	27	64	-
Spencer,	36	76	21	26	34	_
Sterling,	30	52	38	16	39	_
Sturbridge,	20	14	10	ž	16	_
Sutton,	17	23	6	9	16	_
Tompleton	48	41	20	11	36	_
Templeton,					30 41	
Upton,	22	33	34	8	41	_
	1					

# Secretary — Concluded.

## County of Worcester - Concluded.

Cities and Towns.	James W. Bean of Cambridge.	Frederie W. Cook of Somerville.	Samuel W. George of Haverhill.	James G. Harris of Medford.	Russell A. Wood of Cambridge.	All Others.
Uxbridge, Warren, Webster, West Boylston, West Brookfield, Westborough, Westminster, Winchendon, Workester,	83 16 132 36 26 121 28 91 1,470	116 22 150 43 26 143 36 86 1,969	15 72 13 4 27 9 22 657	$\begin{array}{c} 23 \\ 12 \\ 86 \\ 18 \\ 10 \\ 47 \\ 9 \\ 26 \\ 640 \end{array}$	51 117 117 19 8 99 14 63 932	- - - - - - 3 4
Total,	. 5,105	6,477	2,767	2,099	3,585	9

#### Aggregate of Votes.

					_				
Cour	ntie	s.	e	James W. Bean of Cambridge.	Frederie W. Cook of Somerville.	Samuel W. George of Haverhill.	James G. Harris of Medford.	Russell A. Wood of Cambridge.	All Others.
BARNSTABLE, BERKSHIRE, BRISTOL, DUKES COUNTY, ESSEN, FRANKLIN, HAMPDEN, HAMPBHIRE, MIDDLESEN, NANTUCKET, NORFOLK, PLYMOUTH, SUFFOLK, WORCESTER,				588 752 3,856 120 5,741 926 2,406 1,293 11,003 3,826 2,342 5,558 5,105	740 780 5,508 136 6,464 640 2,867 1,146 19,755 2,348 10,237 6,477	260 229 1,816 89 10,492 255 746 291 5,489 1,753 714 2,958 2,767	188 536 1,468 33 2,185 315 1,813 619 7,365 14 1,667 1,032 2,839 2,099	367 625 3,640 76 4,379 459 1,909 658 8,010 25 2,879 1,599 4,941 3,585	. 4 2 2 1 - 3 1 4 - 1 2 1 9
TOTAL, .				43,550	61,422	27,889	22,173	33,152	30

#### Treasurer.

#### County of Barnstable.

Cities an	d T	owns	Fred J. Burrell of Medford.	James Jackson of Westwood.	All Others.	Cities and To	owns.	Fred J. Burrell of Medford.	James Jackson of Westwood.	All Others.
Barnstable, Bourne, Brewster, Chatham, Dennis, Eastham, Falmouth, Harwich, Mashpee,		:	 155 77 11 59 67 1 48 30 12	321 37 77 138 15 185 71	5 - - 2 2 - 12 4	Orleans,		9 67 31 17 17 35 636	48 62 109 6 54 69 1,192	6 - 16 - 45

#### County of Berkshire.

Adams, . Alford, . Becket, . Cheshire, Clarksburg, Dalton, . Egremont,			41 2 1 4 2 18 1	170 1 24 37 2 89	- - 16 - 17	New Marlborough, NORTH ADAMS, Ottis, Peru, Pittsfield, Richmond, Sandisfield,	2 83 1 4 253 4 2	8 260 15 - 830 22 -	- - - - 3
Hancock, Hinsdale, Lanesborough Lee, Lenox, Monterey, Mount Washin New Ashford,	ngton		2 7 6 24 - 4	12 12 49 105 8 -	2 11 - - 2 6	Tyringham, Washington, West Stockbridge, Williamstown, Windsor, Total,	 1 12 48 3 609	28 31 6 2,056	71

## County of Bristol.

Acushnet, ATTLEBORO, Berkley, Dartmouth, Dighton, Easton, Fairhaven, FALL RIVER, Freetown,	:		103 225 2 105 37 126 155 1,709 25	23 249 34 75 108 96 155 1,526	- 1 - 3 - 4 - 28	North Attle' Norton, Raynham, Rehoboth, Seekonk, Somerset, Swansea, TAUNTON, Westport,	boro	ugh,	 55 127 58 39 2 12 28 664 31	281 231 64 30 20 64 76 809 39	- - - - - -
Freetown, Mansfield, New Bedford,	:	:	$\begin{array}{c} 25 \\ 105 \\ 3,544 \end{array}$	335 1,153	28 1 13	Westport, Total,			7,152	5,368	50

## Treasurer — Continued.

# County of Dukes County.

Cities and To	wns.	Fred J. Burrell of Medford.	James Jackson of Westwood.	All Others.	Cities and Towns.	Fred J. Burrell of Medford.	James Jackson of Westwood.	All Others.					
Chilmark, . Edgartown, . Gay Head, . Gosnold, . Oak Bluffs, .		10 19 - 1 30	16 -7 15 32	79 8 1	Tisbury, West Tisbury, Total,	. 37 8 . 105	133 45 248	- 88					
County of Essex.													
Amesbury, Andover, Beverly, Boxford, Danvers, Essex, Georgetown, Gloucester, Groveland, Hamilton, HAVERHILL, Ipswich, LAWRENCE, LYNN, Lynnfield, Manchester, Marblehead, Merrimae,		91 119 462 8 284 13 59 493 16 1,580 176 1,213 1,609 7 18 241 73	403 686 585 65 65 65 65 446 59 145 1,407 205 770 2,674 97 227 658 188	120 2 21 17 7 - - - - - - - - - - - - - - - - -	METHUEN, Middleton, Nahant, Newbury, NEWBURYPORT, North Andover, PEABODY, Rockport, Rowley, Salisbury, Salisbury, Sangus, Swampscott, Topsfield, Wenham, West Newbury,	. 445 20 24 445 493 186 1599 70 30 30 30 1388 186 16 23 23	458 76 197 120 645 343 599 152 71 1,764 53 285 936 87 72 104	3 18 1 1 - - 4 2 1 - 1 2 1					
			Co	unty of	Franklin.								
Ashfield, Bernardston, Buckland, Charlemont, Colrain, Conway, Deerfield, Erving, Gill, Greenfield, Hawley, Heath, Leverett, Leyden,		1 13 13 27 45 4 45 6 19 126 	14 68 13 - 18 12 208 25 49 187 9 10 34 29	28 - 3 1	Montoe,	3 275 2 2 1 124 3 3 155 1 200 1 3 3 2 2 794	4 	20 4 - 1 13 - 247					
			Co	unty of	Hampden.								
Agawam, Blandford, Brimfield, Chester, CHICOPEE, East Longmeadov Granville, Hampden, Holland,		39 4 10 54 11 4 10 7	55 12 18 8 180 71 20 17 13	2 1 - - 3 -	Holyoke, Longmeadow, Ludlow, Ludlow, Monson, Montgomery, Palmer, Russell, Southwick, Springfield,	256 8 19 94 - 92 3 4 911	752 118 28 161 - 336 21 32 4,313	1 -4 -4   3					

## Treasurer — Continued.

### County of Hampden - Concluded.

Cities and Towns.	Fred J. Burrell of Medford.	James Jackson of Westwood.	All Others.	Cities and To	wns.	Fred J. Burrell of Medford.	James Jackson of Westwood.	All Others.
Tolland,	-	5 26	-	Wilbraham, .		14	-	51
West Springfield,	253 78	439 364	1	Total, .		1,876	6,989	70
		Cou	inty of	Hampshire.			, 1	
Amherst, Belchertown, Chesterfield, Cummington, Easthampton, Enfield, Goshen, Granby, Greenwich, Hadley, Hatfield, Huntington, Middlefield,	74 9 11 22 169 5 4 1 7 9 10 3	538 30 37 33 311 54 13 11 12 98 102 61 7	3 	NORTHAMPTON, Pelham, Plainfield, Prescott, South Hadley, Southampton, Ware. Westhampton, Williamsburg, Worthington,		172 4 4 2 30 5 22 3 26 8	1,169 48 14 10 474 52 109 34 156  3,373	33 4 4 2 2
		Co	unty of	Middlesex.				
Acton, Arlington, Arlington, Ashby, Ashland, Ayer, Bedford, Belmont, Billerica, Boxborough, Burlington, Cambridge, Carlisle, Carlisle, Concord, Dracut, Dunstable, Everett, Framingham, Groton, Holliston, Hopkinton, Hudson, Lexington, Littleton, Lowell, Malden, Marlborough, Marlborough,	1,763 232 24 41 36 31 16 12 2	195 1,183 82 107 108 372 314 119 44 1,150 61 222 379 123 21 1,366 819 169 120 135 148 2,865 1,787 437	1 129	Maynard, Medford, Melrose, Natick, Newton, North Reading, Pepperell, Reading, Sherborn, Shirley, Somerville, Stoneham, Stow, Sudbury, Tewksbury, Townsend, Tyngsborough, Wakefield, Waltham, Watertown, Wayland, Westord, Weston, Wilmington, Winchester, Woburn,		21 1,189 544 180 295 285 7 69 19 2,382 3 3 10 20 15 19 19 135 199 164 166 27 69 21 69 116 12,702	135 1,603 1,824 3,487 82 73 774 110 65 3,140 267 113 47 65 102 27 72 718 852 93 3127 306 45 1,056 440 30,636	2.11
		Con	unty of	Nantucket.			1	
Nantucket, Total						65 65		49

Treasurer — Continued.

## County of Norfolk.

Cities and Towns.	Fred J. Burrell of Medford.	James Jackson of Westwood.	All Others.	Cities and Towns.	Fred J. Burrell of Medford.	James Jackson of Westwood.	All Others.
Avon, Bellingham, Braintree, Brookline, Canton, Cohasset, Dedham, Dover, Foxborough, Franklin, Holbrook, Medfield, Medway, Millis, Milton,	9 32 343 130 14 46 64 1 27 174 54 13 7 13 28	64 12 547 3,105 157 288 421 96 197 512 106 139 107 101 582	1 1 1	Needham, Norfolk, Norwood, Plainville, Quincy, Randolph, Sharon. Stoughton, Walpole, Wellesley, Westwood, Weymouth, Wrentham, Total,	27 77 79 17 1,255 48 4 68 24 19 7 99 10	529 57 564 53 2,481 97 205 135 221 568 129 104 11,577	422
		Co	unty of	Plymouth.			
Abington, Bridgewater, BrockTon, Carver, Duxbury, East Bridgewater, Halifax, Hanover, Hanson, Hingham, Hull, Kingston, Lakeville, Marion, Marshfield,	26 36 48 11	153 261 1,467 63 59 - 14 101 43 390 135 102 27 59 148	1 1 2 4 4 - 8 8 - 6	Mattapoisett, Middleborough, Norwell, Pembroke, Plymouth, Plympton, Rochester, Rockland, Scituate, Wareham, West Bridgewater, Whitman,	24 131 33 41 204 20 5 161 92 106 69 30 2,386	108 245 140 48 628 15 44 232 194 215 113 185	12 - - - - - - - 6 - - - - - - - - - - -
		(	County	of Suffolk.			
	5,734 941 679	11,680 471 661	49	Winthrop,	7,744	1,349	49
		С	ounty	of Worcester.			
Ashburnham, Athol, Auburn, Barre, Berlin, Blackstone, Bolton, Brookfield, Charlton, Clinton, Dana,	. 52 . 152 . 222 . 135 . 135 . 5 . 11 . 14 . 63 . 12 . 156	564 	107	Gardner, Grafton, Hardwick, Harvard, Holden, Hopedale, Lancaster,	6 12 825 101 78 25 77 125 111 125 13	58 1,292 717 259 49 84 227 209 82 133	2 - 5

## Treasurer — Concluded.

#### County of Worcester - Concluded.

Cities and Towns.	Fred J. Burrell of Medford.	James Jackson of Westwood.	All Others.	Cities and Towns.	Fred J. Burrell of Medford.	James Jackson of Westwood,	All Others.
LEOMINSTER, Lunenburg, Mendon, Milford, Milford, Millbury, Millyille, New Braintree, North Brookfield, Northbridge, Oakham, Oxford, Paxton, Petersham, Phillipston, Princeton, Royalston, Rutland, Shrewsbury,	247 27 11 100 82 41 7 67 14 48 8 258 9 18 8 1 10 52 24	715 107 30 246 188 20 	8 102 4 1	Southborough, Southbridge, Spencer, Sterling, Sturbridge, Sutton, Templeton, Upton, Uxbridge, Warren, West Boylston, West Boylston, West Brookfield, Westborough, Westminster, Winchendon, Worcester,	12 78 30 21 25 25 21 10 68 15 265 19 6 52 12 86 1,048	57 439 176 141 30 42 147 123 209 46 219 108 75 396 89 173 4,459	

#### Aggregate of Votes.

Counties.	Fred J. Burrell of Medford.	James Jackson of Westwood.	All Others.	Counties.	Fred J. Burrell of Medford.	James Jackson of Westwood.	All Others.
BARNSTABLE, BERKSHIRE, DRISTOL, DUKES COUNTY, ESSEX, FRANKLIN, HAMPDEN, HAMPSHIRE,	636 609 7,152 105 9,323 794 1,876 600	1,192 2,056 5,368 248 15,333 1,382 6,989 3,373	45 71 50 88 209 247 70 32	MIDDLESEX, NANTUCKET, NORFOLK, PLYMOUTH, SUFFOLK, WORCESTER, TOTAL,	12,702 65 2,619 2,386 7,744 4,951 51,562	30,636 49 11,577 5,189 14,161 14,071 111,624	2,111 426 59 49 430 3,887

# Auditor.

## County of Barnstable.

Cities an	d <b>T</b>	owns	Walter P. Babb of Lynn.	Alonzo B. Cook of Boston.	All Others.	Cities and Towns.	Walter P. Babb of Lynn.	Alonzo B. Cook of Boston.	All Others.
Barnstable, Bourne, Brewster, Chatham, Dennis, Eastham, Falmouth, Harwich, Mashpee,			76 94 13 35 41 2 54 22 4	372 274 37 119 166 17 157 82 11	11111	Orleans,	15 34 32 8 14 33 477	52 119 107 19 58 99	-

#### County of Berkshire.

	49	163	_	New Marlborough,		-	11	
•	Î		l – i	NORTH ADAMS		108	299	-
	1 1 1		- 1			7	10	_
٠	9		_			2	3	-
٠	. 61		1 _		•	206	851	_
	9				•	200		
٠			1 1			3	- 22	
			- 1			4	= = 1	_
		12	- 1			4		_
	81	164	1					-
	- 5	8	_	Stockbridge,		53	83	-
•	7	14	-	Tyringham		-	7	-
	13		_			4	4	_
				West Stockbridge		1 17	26	_
•			1	William strum		20		_
	44	104		Williamstown, .	•	1 00	15	_
	2	7	_	Windsor,		3	- 1	-
	4	4	- 1					
	5	4	-	Total,		829	2,160	1
		1				1		
		3 7 9 9 20 8 2 2 1 13 16 44 4 2 2 2 4 4	. 1 3 3 21 7 36 9 21 20 96 6 8 13 . 2 12 2 12 2 12 4 1 4 1 104 2 7 7 4 4 4 4 4 4	. 1 3	1   3   -   North Adams,   Otis,   -   Otis,   -       7   36   -   Peru,   -       9   21   -             20   96   -               8   13   -               8   13   -             81   164   1               5   8                     7   14   -                 13   18   -                   16   38   -                     16   38   -                     2   7                       4   4	1	1	1

#### County of Bristol.

		- 1	. 1	1	ı i				ı		
Acushnet, ATTLEBORO, Berkley, Dartmouth, Dighton, Easton, Fairhaven, FALL RIVER, Freetown,			52 116 4 41 37 81 77 1,103 16	128 454 36 183 124 219 318 3,346 47	-	North Attle Norton, Raynham, Rehoboth, Seekonk, Somerset, Swansea, TAUNTON, Westport,	boro	ugh,	 50 94 30 15 8 6 19 333 24	277 250 114 63 25 82 93 1,544 54	1
FALL RIVER,	:			3,346	1	TAUNTON,	:	:			1

# Auditor — Continued.

## County of Dukes County.

			., 01 -	ukes County.			
Cities and Towns.	Walter P. Babb of Lynn.	Alonzo B. Cook of Boston.	All Others.	Cities and Towns.	Walter P. Babb of Lynn.	Alonzo B. Cook of Boston.	All Others.
Chilmark,	7 33 3 4 13	16 75 12 13 65	-	Tisbury,	43 3 106	131 51 363	-
		c	county	of Essex.			
Amesbury, Andover, Beyerry, Boxford, Danvers, Essex, Georgetown, Grouester, Groveland, Hamilton, Haverhill, Ipswich, Lawrence, Lynn, Lynnfield, Manchester, Marblehead, Merrimae,	203 261 365 25 324 11 67 72 57 72 51 1,426 160 876 4,846 63 55 432 116	364 553 982 51 726 47 108 903 130 99 2,457 331 1,771 1,050 92 177 438 179		METHUEN, Middleton, Nahant, Newbury, Newbury, NewBURYPORT, North Andover, PEABODY, Rockport, Rowley, SALEM, Salisbury, Saugus, Swampscott, Topsfield, Wenham, West Newbury,	338 54 108 52 435 194 347 56 28 924 36 335 786 39 23 36 31 3401	7777 47 102 143 934 402 491 187 103 1,759 67 215 437 64 80 117	
		Co	unty o	f Franklin.			
Ashfield, Bernardston, Buckland, Charlemont, Colrain, Conway, E-crfield, Erving, Gill, Greenfield, Hawley, Heath, Leverett, Leyden,	3 23 9 17 23 4 62 3 19 73 2 7	8 67 22 43 53 17 163 32 45 362 7 7 7		Monroe, Montague, New Salem, Northfield, Orange, Rowe, Shelburne, Shutesbury, Sunderland, Warwick, Wendell, Whately,	10	10 349 29 76 335 14 52 7 132 15 9 21	-
		Co	unty o	f Hampden.			
Agawam, Blandford, Brimfield, Chester, CHICOPPE, East Longmeadow, Granville, Hampden, Holland,	31 3 9 2 67 13 6 5	82 15 29 6 217 72 16 27 15	-	HOLYOKE. Longmeadow, Ludlow, Monson, Montgomery, Palmer, Russell, Southwick, Springfield,	1	981 115 72 208 4 37 16 36 4,541	1

## Auditor — Continued.

## County of Hampden - Concluded.

Cities and Towns.	Walter P. Babb of Lynn.	Alonzo B. Cook of Boston.	All Others.	Cities and Towns.	Walter P. Babb of Lynn.	Alonzo B. Cook of Boston.	All Others.
Tolland,	2 8	3 29	-	Wilbraham,	. 9	68	-
Wales,	0.10	577 339	-	Total,	. 2,240	7,505	1
		Co	unty of	Hampshire.			
Amherst, Belehertown, Chesterfield, Cummington, Easthampton, Enfield, Goshen, Granby, Grenwich, Hadley, Hatfield, Huntington, Middlefield,	9 11 123 18	465 38 39 44 463 45 19 14 12 73 88 61	1	NORTHAMPTON, Pelham. Pelham. Plainfield, Prescott, South Hadley, Southampton, Ware, Westhampton, Williamsburg, Worthington,	. 339 . 11 . 8 . 11 . 111 . 3 . 22 . 66 . 37 . 5	1,012 38 16 15 355 52 117 40 149 24 3,187	
		Co	unty of	Middlesex.		'	
Acton, Arlington, Arlington, Ashland, Ashland, Ayer, Bedford, Belmont, Billerica, Boxborough, Burlington, Cambige, Carlisle, Chelmsford, Concord, Dracut, Dunstable, Everett, Framingham, Groton, Holkiston, Hopkinton, Hudson, Lexington, Lincoln, Littleton, Lowell, Malden, Marlborough,	19 766 141 100 300 815 155 788 95 755 11 8177 2667 37 37 37 144 91 35 32 1,493	150 1,029 53 1112 98 95 3389 371 26 85 3,471 54 2444 3040 137 187 150 122 143 251 342 96 6 112 4,058 2,352 511	unty of	Maynard, Medford, Melrose, Natick, Natick, Newton, North Reading, Pepperell, Reading, Sherborn, Shirley, Somerville, Stoneham, Stow, Sudbury, Tewksbury, Townsend, Tyngsborough, Wakefield, Waltham, Watertown, Wayland, Westford, Weston, Wilmington, Winchester, Woburn, Total,	. 67 . 567 . 763 . 183 . 787 . 38 . 27 . 1,207 . 30 . 144 . 27 . 30 . 14 . 27 . 26 . 32 . 322 . 322 . 322 . 322 . 322 . 323 . 30 . 31 . 32 . 32 . 32 . 32 . 32 . 32 . 32 . 32	106 2,660 1,955 556 2,924 79 51 607 99 64 6,308 342 85 48 74 100 63 675 1,299 888 84 122 171 68 993 345 129 396 396 396 396 396 396 396 396 396 39	1
Nantucket,				. 20	113		-
Total,				. 20	113		-

## Auditor — Continued.

## County of Norfolk.

		Ü	ounty o	f Norfolk.			
Cities and Towns.	Walter P. Babb of Lynn.	Alonzo B. Cook of Boston.	All Others.	Cities and Towns.	Walter P. Babb of Lynn.	Alonzo B. Cook of Boston.	All Others.
Avon, Bellingham, Braintree, Brookline, Canton, Cohasset, Dedham, Dover, Foxborough, Franklin, Holbrook, Medfield Medway, Millis, Milton,	17 12 304 669 90 65 167 34 61 167 67 33 37 34 206	59 39 798 2,285 82 241 359 56 153 456 137 109 82 82 387		Needham, Norfolk Norwood, Plainville, QUINCY, Randolph, Sharon, Stoughton, Walpole, Wellesley, Westwood, Weymouth, Wrentham, Total,	186 11 190 16 861 35 130 76 66 155 29 148 22	344 51 451 64 3,311 129 82 135 175 410 95 478 94	1 1
		Co	unty of	Plymouth.			
Abington, Bridgewater, BROCKTON, Carver, Duxbury, East Bridgewater, Halifax, Hanover, Hanson, Hull, Kingston, Lakeville, Marion, Marshfield,	58 70 693 15 20 26 7 21 31 76 38 38 39 8 24 33	145 234 2,221 60 79 83 30 128 65 329 131 122 30 50 157		Mattapoisett,	34 107 44 23 194 13 11 78 48 71 74 37	97 334 145 76 578 25 37 372 231 231 142 197	1
		C	County	of Suffolk.			
Boston,	4,089 448 432	17,059 1,443 1,123	2 -	Winthrop,	324 5,293	1,623	2
		C	ounty o	f Worcester.			
Ashburnham, Athol, Auburn, Barre, Berlin, Blackstone, Bolton, Boylston, Brookfield, Charlton, Clinton, Dana,	125 79 26 11 9 7 51	162 478 263 250 89 23 78 32 169 51 389 39		Douglas, Dudley, Firchburg, Gardner, Grafton, Hardwick, Harvard, Holden, Hopedale, Hubbardston, Lancaster, Leicester,	48 22 570 273 80 21 22 123 52 19 42 14	71 57 1,751 428 292 71 71 286 160 76 157 126	2

## Auditor — Concluded.

# County of Worcester — Concluded.

Cities and Towns.	Walter P. Babb of Lynn.	Alonzo B. Cook of Boston,	All Others.	Cities and Towns.	Walter P. Babb of Lynn.	Alonzo B. Cook of Boston.	All Others.
LEOMINSTER,	209 31 11 75 71 26 5 5 51 119 52 13 142 15 16 3 12 28	853 101 45 300 242 48 14 148 109 199 57 310 35 47 30 57 49 199		Southborough, Southbridge, Spencer, Sterling, Sturbridge, Sutbridge, Sutton, Templeton, Uybron, Uxbridge, Warren, Webster, West Boylston, West Boylston, West Brookfield, Westborough, Westminster, Winchendon, Worcester,	11 101 42 43 15 18 44 19 9 181 29 25 128 22 63 1,323	62 454 149 130 58 60 120 113 256 56 376 376 323 76 253 4,517	1

#### Aggregate of Votes.

Counties.	Walter P. Babb of Lynn.	s.	Counties.	Walter P. Babb of Lynn.	Alonzo B. Cook of Boston.	All Others.
BARNSTABLF, BERKSHIRE, BRISTOL, DUKES COUNTY, ESSEX, FRANKLIN, HAMPDEN, HAMPSHIRE,	$\begin{bmatrix} 829 & 9 \\ 3,772 & 12 \\ 106 & 13,401 & 16 \\ 706 & 1 \\ 2,240 & 7 \end{bmatrix}$	1,689 - 2,160 1 1 2,738 1 1 363 - 6,383 - 1,1918 - 7,505 1 3,187 1	MIDDLESEX,	11,408 20 3,888 1,893 5,293 4,910 49,876	39,670 113 11,144 6,329 21,248 15,670	2 2 1 2 4 15

# $Attorney \hbox{-} General.$

#### County of Barnstable.

Cities and Towns.	J. Weston Allen of Newton.	All Others.	J. Weston Allen of Newton.
Barnstable, Bourne, Brewster, Chatham, Dennis, Eastham, Falmouth, Harwich, Mashpee,	434 362 48 157 210 18 207 103 15	1	Orleans,       62       -         Provincetown,       148       -         Sandwich,       135       -         Truro,       26       -         Wellfleet,       69       -         Yarmouth,       134       -         Total,       2,128       1

#### County of Berkshire.

					207	- 1	New Marlborough,				11	_
Alford, .					4	- 1	North Adams, .				391	_
Becket, .					24	-	Otis,				17	_
Cheshire, .					45		Peru			. 1	5	_
Clarksburg,					30	-	Pittsfield,				1,151	_
Dalton, .				.	114	-					27	_
Egremont, .					20	-	Sandisfield,	- 1			4	_
Florida, .					14		Savoy,				10	_
Great Barring					249		Sheffield,		i.		40	_
Hancock, .		Ċ			13	-	Stockbridge, .	Ċ	- 1		133	_
Hinsdale,			•		21	_	Tyringham, .		•		7	_
Lanesborough	•			.	32	_	Washington, .				8	_
Lee,			•		56	_	West Stockbridge,	•			42	_
Lonos,		•		•	145	_	Williamstown, .				100	_
Monterey,				.	10	_	Windsor,			٠.	100	_
Mount Washir	arton.				10		Willusof,	•			10	
					0		Trata1				9.050	
New Ashford,				•	8	_	Total,				2,956	-
					l							

#### County of Bristol.

Acushnet, .		.	175		North Attleborough,	.	325	2
ATTLEBORO.		.	566	-	Norton,	. 1	364	_
Berkley,			39		Raynham,	.	137	-
Dartmouth,		.	220	- 1	Rehoboth,	.	78	_
Dighton, .		.	170	-	Seekonk,		33	-
Easton, .	,	.	275	-	Somerset,		90	-
Fairhaven.			404	_ !	Swansea,	. ]	117	_
FALL RIVER.			4.319		TAUNTON,	. [	1,825	1
Freetown, .			70	-	Westport,	.	77	_
Mansfield.			432			-		
NEW BEDFORD,			6.413	1	Total,	.	16,129	4
				· ·		- 1		

# Attorney-General — Continued.

## County of Dukes County.

Chilmark, 24 - Tisbury, 17- Edgartown, 109 - West Tisbury, 44- Gay Head, 15 - Gosnold, 12 - Total, 460  County of Essex.	
Gosnold,	
County of Essex.	)   -
Committee of more	
Amesbury. 552 - Methuen 1.08	,
31:11	
Andover,	2 -
Boxford	7   -
Danvers	8 -
Essex,	
	7 -
	9 -
Groveland, 194 - Rowley, 12 Hamilton, 153 - Salem, 2,57	5 -
HAVERHILL,	0 -
Inswich	5 -
	2 -
Lynn,	
Lynnfield,       .       .       151       -       Wenham,       .       .       .       9         Manchester,       .       <	
Marchester,	9
Merrimac,	
County of Franklin.	
	3   -
Bernardston,	
	1 -
Charlemont,	
Conway	2 -
Deerfield,	1 -
Erving,	3   -
Gill,	9 -
	4 -
	2 -
Leverett,	
Leyden,	2 -
County of Hampden.	
Agawam,	3 -
Blandford	2 -
Brimfield	
	4 -
Chester,	6 -
Chester,	-
Chester,       8       -       Monson,       26         CHICOPEE,       269       -       Montgomery,       .         East Longmeadow,       85       -       Palmer,       .       .	7 -
Chester,       8       -       Monson,       26         CHICOPEE,       269       -       Montgomery,       .         East Longmeadow,       85       -       Palmer,       .       .         Granville,       24       -       Russell,       .       .	

# Attorney-General — Continued.

County of Hampden - Concluded.

Cities and	d <b>T</b> o	wns.		J. Weston Allen of Newton.	All Others.	Cities an	ıd T	own	s.		J. Weston Allen of Newton.	All Others.
Folland, .				5 39	_	Wilbraham, .					73	
Wales, . West Springfield, Westfield, .				857 440	-	Total, .	٠	•	•	٠	9,870	3
				Co	unty of	Hampshire.						
A b t				603		NORTHAMPTON,					1,362	
Amherst, . Belchertown,				45	_	Pelham, .	:		:		52	_
Chesterfield,	:		: :		_	Plainfield, .					23	_
Cummington,				54	-	Prescott, .					14	-
Easthampton,				576	-	South Hadley,	•		•	•	472	-
Enfield,	•	•		57 18	_	Southampton, Ware,			•	•	59 140	_
Goshen, . Granby, .	•	•		19	_	Westhampton,	•	•	:		45	_
Greenwich,	•			15	_	Williamsburg,			·		189	_
Hadley, .				113	-	Worthington,					30	-
Hatfield, .				124	_	m . 1					4 440	
Huntington, Middlefield, .				73 12	_	Total, .	•	٠	•	٠	4,142	_
				Co	l of	Middlesex.						
				1	- unity of	III III III III III III III III III II					1	
Acton,				210	1	Maynard, .					169	-
Arlington, .					-	MEDFORD, .	٠				3,072	-
Ashby,					_	Melrose, . Natick, .	٠	•	•	•	2,696 745	_
Ashland, .		•		1 440	_	Newton,		•	•		3,763	-
Ayer, Bedford, .	•	•		111	_	North Reading,	:	:	Ċ	:	118	_
Belmont, .	:	:		458	-	Pepperell, .					77	-
Billerica, .				504	-	Reading, .					856	_
Boxborough,					_	Sherborn, .	٠	•	•	•	120 94	1
Burlington, .		•			1	Shirley, . Somerville,	•	•	•	•	7,298	_
Cambridge, Carlisle, .	•	•		4,216 68	-	Stoneham, .	•	•	•		413	_
Chelmsford,	•	•	: :	0.15	-	Stow,	÷		÷		110	-
Concord, .	:	:	: :	393	-	Sudbury, .					58	-
Dracut, .				208	-	Tewksbury,	•				100	
Dunstable, .	•			3,773	-	Townsend, .	•	•	•	•	129 96	-
Everett, .		•		1 075	=	Tyngsborough, Wakefield,		•	•	:	969	_
Framingham, Groton,	•			182	_	WALTHAM,	:	:	÷	:	1,687	
Holliston,		:		152	_	Watertown, .					1,106	-
Hopkinton, .					-	Wayland, .					113	-
Hudson,				394		Westford,	•	•	٠	•	136 308	_
	٠			424 141	-	Weston,	•	•	•	:	88	_
Lexington, .				1 240	1 -	Winchester,	:	·	·	÷	1,258	1
Lexington, . Lincoln, .				5,403		WOBURN, .					602	1
Lexington, .				2,974	-						14.000	
Lexington, . Lincoln, . Littleton, .	:					Total, .	•	•	•	•	14,990	5
Lexington, . Lincoln, . Littleton, . Lowell, .	:	:	•	661								
Lexington, . Lincoln, . Littleton, . Lowell, . Malden, .	:	:	•		unty of	Nantucket.						
Lexington, . Lincoln, . Littleton, . Lowell, . Malden, .	:	: 			ounty of	Nantucket.					131	
Lexington, . Lincoln, . Littleton, . Lowell, . MALDEN, . MARLBOROUGH,	:	:			ounty of	Nantucket.					131	-

# Attorney-General — Continued.

#### County of Norfolk.

Cities and Towns.	J. Weston Allen of Newton.	All Others.	J. Weston Allen of Newton.  All Others.
Avon, Bellingham, Braintree, Brookline, Canton, Cohasset, Dedham, Dover, Foxborough, Franklin, Holbrook, Medfield, Medway, Millis, Milton,	77 48 1,069 2,923 168 298 524 93 210 628 194 138 125 110 586	1	Needham,         519         -           Norfolk,         58         -           Norwood,         634         -           Plainville,         81         -           Quincy,         4,027         -           Randolph,         161         1           Sharon,         204         -           Stoughton,         205         -           Walpole,         239         -           Wellesley,         564         -           Weymouth,         622         -           Wrentham,         111         -           Total,         14,737         3
	Co	unty of	Plymouth.
Abington, Bridgewater, BROCKTON, Carver, Duxbury, East Bridgewater, Halifax, Hanover, Hanson, Hull, Kingston, Lakeville, Marion, Marshfield,	201 301 2,861 79 103 109 36 146 98 405 159 158 36 76 197		Mattapoisett,       127       -         Middleborough,       432       -         Norwell,       191       -         Pembroke,       102       -         Plymouth,       791       -         Plympton,       39       -         Rochester,       52       -         Rockland,       455       -         Scituate,       261       -         Wareham,       300       -         West Bridgewater,       209       -         Whitman,       230       -         Total,       8,154       -
	c	ounty o	of Suffolk.
Boston,	20,923 1,780 1,430	3 -	Winthrop,
	Co	unty of	Worcester.
Ashburnham, Athol, Auburn, Barre, Berlin, Blackstone, Bolton, Boylston, Brookfield, Charlton, Clinton, Dana,	202 634 358 341 116 30 88 40 222 60 503 51		Douglas,       117       -         Dudley,       74       -         FITCHBURG,       2,291       -         Gardner,       689       -         Grafton,       366       -         Hardwick,       91       -         Harvard,       91       -         Holden,       403       -         Hopedale,       214       -         Hubbardston,       94       -         Lancaster,       203       -         Leicester,       139       -

# Attorney-General — Concluded.

## County of Worcester — Concluded.

Cities and Towns.	J. Weston Allen of Newton.	All Others.	J. Weston Allen of Newton.
Leominster, Lunenburg, Mendon, Milford, Millbury, Millbury, Millbury, Millbury, Millbury, Morthbrough, Northbridge, Oakham, Oxford, Paxton, Petersham, Phillipston, Princeton, Royalstou, Rutland, Rutland,	1,048 131 50 365 304 69 21 202 130 246 70 446 49 63 33 69 52 121		Southborough,         72           Southbridge,         538           Spencer,         182           Sterling,         171           Sturbridge,         69           Stutton,         75           Templeton,         164           Upton,         132           Uxbridge,         292           Warren,         68           Webster,         521           West Brookfield,         81           Westborough,         454           Westminster,         101           Winchendon,         296           Worcester,         5,804           Total,         20,280

#### Aggregate of Votes.

Counties.	J. Weston Allen of Newton.	All Others.	Counties.	J. Weston Allen of Newton.	All Others.
BARNSTABLE, BERKSHIRE, DISSTOL, DUKES COUNTY, ESSEX, FRANKLIN, HAMPDEN, HAMPSHIRE,	2,128 2,956 16,129 460 28,403 2,692 9,870 4,142	1 4 - 3 - 3	MIDDLESEX, NANTUCKET, NORFOLK, PLYMOUTH, SUFFOLK, WORCESTER, TOTAL,	14,990 131 14,737 8,154 26,037 20,280 186,109	5 -3 -4 -3 -26

 $\label{eq:Repullican} Representative \ in \ the \ \emph{67th Congress}.$ 

District 1.	Allen T. Treadway of Stockbridge.	District 1—Con.	Allen T. Treadway of Stockbridge.
Adams, Alford, Ashfield, Becket, Blandford, Buckland, Charlemont, Cheshire, Chester, Chesterfield, Clarksburg, Colrain, Conway, Cummington, Dalton, Egremont, Florida, Goshen, Granville, Great Barrington, Greenfield, Hancock, Hawley, Heath, Hinsdale, HOLYOKE, Huntington, Lanesborough, Lee, Lenox,	205 4 12 18 20 34 59 36 8 49 24 112 17 54 112 17 13 18 24 254 434 434 434 13 6 12 17 1,309 72 30 55 140	Monroe, Monterey, Montgomery, Mount Washington, New Ashford, New Marlborough, North Adams, Otis, Peru, Pirtsfield, Richmond, Rowe, Russell, Sandisfield, Savoy, Sheffield, Shelburne, Southampton, Southwick, Stockbridge, Tolland, Tyringham, Washington, West Stockbridge, West field, Westhampton, Williamstown, Williamstown, Williamstown, Windsor, Worthington,	7 8 6 8 7 9 375 13 3 3 1,075 224 22 21 6 1 13 8 79 9 38 130 4 7 7 8 8 40 427 441 115 6 31
Leyden,	12	Total,	5,815

District 2.	Frederick H. Gillett of Springfield.	John Hall of West Springfield.	All Others.	District 2 — Con.	Frederick H. Gillett of Springfield.	John Hall of West Springfield.	Ail Others.
Agawam,	106 592 42 92	18 48 3 4	- 1 -	CHICOPEE,	241 228 82 539	59 21 7 56	- - -

# REPUBLICAN. Representative in the 67th Congress — Continued.

District 2—Co	on,	Frederick H. Gillett of Spring- field.	John Hall of West Springfield.	All Others.	District 2 — Con.	Frederick H. Gillett of Springfield.	John Hall of West Springfield.	All Others.
Enfield, Erving, Gill, Granby, Hadley, Hampden, Hatfield, Leverett, Longmeadow, Ludlow, Montague, Northampton, Northfield, Pelham,		4 400	4 4 4 8 7 7 3 5 8 15 198 93 10 5		Shutesbury, South Hadley, Springfield, Sunderland, Ware, Warwiek, Wendell, West Springfield, Whately, Wilbraham, Williamsburg, Total,	13 456 5,146 154 131 19 14 654 31 69 185	43 940 11 9 3 - 316 1 9 14	

· District 3.	Arthur H. Lowe of Fitchburg.	Calvin D. Paige of Southbridge.	District 3 — Con.	Arthur H. Lowe of Fitchburg.	Calvin D. Paige of Southbridge.
Athol, Barre, Barre, Boylston, Brimfield, Brookfield, Charlton, Clinton, Dana, Dudley, Fircheurg, Gardner, Gardner, Greenwich, Hardwick, Holden, Hubbardston, Lancaster, Leoainster, Leoainster, Leoainster, Leoanser, Monson, Mew Braintree,	. 137 . 64 . 553 . 237 . 7 . 7 . 31 . 44 . 91 . 10 . 2,059 . 543 . 178 . 26 . 100 . 100 . 2,059 . 543 . 178 . 6 . 7 . 7 . 7 . 7 . 91 . 10 . 10	112 28 281 1990 35 39 2390 61 487 13 65 758 372 14 91 256 62 23 71 113 126 696 664 282	Oakham, Orange, Oxford, Palmer, Paxton, Petersham, Phillipston, Prescott, Princeton, Royalston, Rutland, Southbridge, Spencer, Sterling, Sturbridge, Templeton, Townsend, Wales, Warren, Webster, West Brookfield, Westminster, Winchendon,	11 257 79 175 5 16 6 17 2 4 4 4 4 71 4 5 33 10 5 5 8 8 76 9 9 157 2 2 14 2 12 12 12 12 12 12 12 12 12 12 12 12 1	666 308 417 284 44 62 62 15 13 61 32 97 542 193 150 71 119 59 37 61 471 112 68 94 196
New Salem, North Brookfield,	30 44	12 187	Total,	6,323	8,197

# Representative in the 67th Congress — Continued.

District 4.	Samuel E. Winslow of Worcester.	All Others.	Sumuel E. Winslow of Worcester,	All Others.
Auburn, Blackstone, Douglas, Grafton, Hopedale, Hopkinton, Mendon, Milford, Millbury, Millville,	352 29 106 355 202 161 49 359 304 57		Northbridge,         218           Shrewsbury,         233           Sutton,         66           Upton,         130           Uxbridge,         287           Westborough,         420           Worcester,         5,409           Total,         8,737	11

:	Dis	trict	5.	•	John Jacob Rogers of Lowell.	All Others.	District 5—Con.	All Others.
Acton, . Andover, . Ayer, . Bedford, Berlin, . Billerica, Bolton, Boxborough Burlington, Carlisle, Chelmsford Concord, Draeut, . Quustable, Groton, Harvard,	•				176 841 114 91 102 491 88 28 110 59 294 338 183 17 145	-	Littleton, Lowell, 5,1 Maynard, 1,6 Meffuen, 1,6 Pepperell, Reading, Shirley, Stow, Tewksbury, Tyngsborough, Westford, 1 Wellmington,	05
Hudson,		:	:	:	349	-	Total,	66 1

	Dis	trict	6.		Willfred W. Lufkin of Essex.	All Others.	District	6 —	Con.		Willfred W. Lufkin of Essex.	All Others.
Amesbury, Beverly, Danvers,	:	:	:	:	572 1,306 1,087	-	Essex,	:	:	:	60 181 1,161	$\frac{1}{2}$

# $Representative\ in\ the\ 67th\ Congress -- {\bf Continued.}$

District 6 — Con.	Willfred W. Lufkin of Essex.	All Others.	District 6 — Con.	Willfred W. Lufkin of Essex.	All Others.
Groveland, Hamilton, HAVERBILL, Ipswich, Manchester, Marblehead, Merrimac, Newbury, Newbury, Rockport, Rockport,	203 147 3,737 497 233 872 317 193 1,311 249	-	Rowley, SALEM, Salisbury, Salisbury, Topsfield, Wenham, West Newbury, Total,	128 2,729 101 1,122 105 104 154 16,569	1 - - - - - - 4

Dist	trict	7.		Robert S. Maloney of Lawrence.	All Others.	Robert S. Maloney of Lawrence.	All Others.
Boxford, Lawrence, Lynn, Lynnfield, Middleton, Nahant,		:	 	56 2,191 4,266 119 86 147	- 2 - 1 -	North Andover,       478         North Reading,       83         PEARODY,       712         Saugus,       348         Total,       8,487	3

District 8.	Frederick W. Dallinger of Cambridge.	All Others.	District 8 — Con.	Frederick W. Dallinger of Cambridge.	All Others.
Arlington,	1,156 428 4,028 343 2,828 2,464	- 1 - -	Stoneham,	1,060	1

# $Representative\ in\ the\ 67th\ Congress -- {\bf Continued.}$

	Dis	trict	9.		William G. Andrew of Somerville.	Nelson B. Clark of Malden,	Fred P. Greenwood of Everett.	Charles L. Manser of Everett.	Ray R. Rideout of Somerville.	Charles I., Under- hill of Somer- ville.
CHELSEA, EVERETT, MALDEN, REVERE, SOMERVILLE Winthrop,				:	181 142 87 102 426 110	345 487 1,162 184 330 263	433 2,186 621 244 1,162 402	89 559 37 62 206 54	533 1,095 723 574 2,592 424	642 533 884 640 3,460 819
Total,					1,048	2,771	5,048	1,007	5,941	6,978

District 10.	Harry C. Daggett of Boston.	James E. Maguire of Boston.	James W. H. Myrrick of Boston.	All Others.	District 11.	George Holden Tinkham of Boston.	All Others.
Boston: — Wards 1, 2, 3, 4, 5, 6, Total,	553 553	583 583	516	3 3	Boston: — Wards 7, 8, 13, 14, 15, 16, 22, 23, . Total,	10,113	2

District 12.	Harrison H. Atwood of Boston.	Robert M. Bowen of Boston.	All Others.
Boston: — Wards 9, 10, 11, 12, 17, 18, 19, 20, 21,	4,454	1,213	I
Total,	4,454	1,213	1

District 13.	Robert Luce of Waltham.	William H. Mur- p h y , J r., o f Brookline.	All Others.	District 13 — Con.	Robert Luce of Waltham.	William H. Mur- p h y, J r., o f Brookline.	All Others.
Ashland, Bellingham, Boston: —	143 37 1,391	9 13 269	-	Brookline,	2,648 84 1,007 531	369 6 114 98	- - -

# $Representative\ in\ the\ 67th\ Congress -- {\bf Continued.}$

District 13 — Con.	Robert Luce of Waltham.	William H. Mur- phy, Jr., of Brookline.	All Others.	District 13 — Con.	Robert Luce of Waltham.	William H. Murphy, Jr., of Brookline.	All Others.
Holliston, Marlborough, Medfield, Medway, Millis, Natick, Needham, Newron, Norfolk, Plainville, Sherborn,	145 574 130 110 114 711 507 3,413 57 74 105	14 59 14 7 5 92 35 361 6 4 8	1	Southborough, Sudbury, Walpole, WALPHAM, Wayland, Wayland, Weston, Wrentham, Total,	67 54 212 1,463 105 527 280 108	6 7 16 195 4 42 14 -	1

District 14.	Louis A. Frothing- ham of Easton.	All Others.	District 14	Con.		Louis A. Frothing- ham of Easton.	All Others.
Abington,	195	-	Norwood,			612	-
Avon,	67	-	Quincy, Randolph,		:	3,939 150	_
Ward 24,	922	_	Rockland,			459	1
Braintree,	1,031	_ i	Sharon,			205	-
Brockton,	2,772	-	Stoughton,			200	1
Canton,	165	-	West Bridgewater,			197	-
Dedham,	508	-	Westwood,			109 601	_
East Bridgewater,	96	_	Weymouth,			222	_
Easton,	301	_	Whitman,			222	
Foxborough,	203	_	Total,			13,723	2
Holbrook,	195 574	-	Total,	•	•	10,720	_

District 15.				William S. Greene of Fall River.	Di	stri	ct 15	— Co	on.		William S. Greene of Fall River.
Attleboro,				522 36	Raynham, Rehoboth,						$\frac{140}{71}$
Berkley, Dighton			.	165	Seekonk,	•				.	31
FALL RIVER,				4,366	Somerset,					.	31 87
Freetown, .		Ċ		65	Swansea,					.	110
Lakeville, .				36	TAUNTON,						1,796
Mansfield,				395	Westport,						73
North Attleborough,	:			$\frac{320}{339}$	Total,						8,552

 $Representative\ in\ the\ 67th\ Congress -- {\bf Concluded}.$ 

District 16.	Joseph Walsh of New Bedford.	Harold Winslow of New Bedford.	All Others.	District 16 — Con.	Joseph Walsh of New Bedford.	Harold Winslow of New Bedford.	All Others.
Acushnet, Barnstable, Bourne, Brewster, Bridgewater, Carver, Chatham, Chilmark, Cohasset, Dartmouth, Dennis, Duxbury, Eastham, Edgartown, Fairhaven, Fairhaven, Hanouth, Halifax, Hanover, Hanson, Harwich, Hingham,	134 378 344 40 227 53 131 8 242 177 194 88 14 94 362 230 8 15 102 85 103 373	93 145 69 162 37 52 27 77 41 24 6 25 127 52 127 52 127 52 127 52 127 56 4		Marion, Marshfield, Mashpee, Mattapoisett, Middleborough, Nantucket, New Bedford, Norwell, Oak Bluffs, Orleans, Pembroke, Plymouth, Plympton, Provincetown, Rochester, Sandwich, Scituate, Tisbury, Truro, Wareham, Wellfleet, West Tisbury, Yarmouth,	69 168 11 109 284 153 5,070 139 61 53 76 820 23 216 46 117 223 102 24 280 79 49	17 61 5 44 216 31 3,419 60 17 18 29 226 15 34 8 31 197 94 91 91 96	1

# Councillor.

First District		Harry H. Williams of Brockton.	All Others.	First District — Con.	Harry H. Williams of Brockton.	All Others.
Abington, Acushnet, Barnstable, Bourne, Brewster, Bridgewater, Brockton, Carver, Chatham, Chilmark, Cohasset, Dartmouth, Dennis, Duxbury, East Bridgewater, Eastlam, Edgartown, Fairhaven, Fairhaven, Falmouth, Freetown, Gay Head, Gosenold, Halifax, Hanoover, Hanson, Harwich, Hingham, Hull, Kingston,		. 191 . 173 . 424 . 355 . 477 . 300 . 2,968 . 79 . 146 . 23 . 282 . 211 . 199 . 90 . 107 . 199 . 4,222 . 194 . 20 . 194 . 194 . 194 . 195 . 195	1	Marshfield, Mashpee, Mattapoisett, Middleborough, Nantucket, New Bedford, Orleans, Pembroke, Plymouth, Plympton, Provincetown, QUINCY, Rochester, Rockland, Sandwich, Scituate, Somerset, Swansea, Tisbury, Truro, Wareham, Wellfleet, West Bridgewater, West Dishury, Westport, Weynouth, Whitman, Yarmouth,	181 15 112 433 119 6,085 188 711 64 94 728 38 135 3,782 47 433 131 243 83 1152 154 29 29 26 67 20 67 20 78 88 83 115 115 115 115 115 115 115 11	1
Lakeville,	:	. 35 75	=	Total,	23,760	2

Second District.	Horace A. Carter of Needham.	Second District — Con.	Horace A. Carter of Needham.
ATTLEBORO,	525 66 37 9,446 1,020	Brookline, Canton, Dedham, Dighton, Dover, Easton,	2,811 170 505 153 85 260

Seco	Second District — Con.					Horace A. Carter of Necdham.	Second District — Con.						Horace A. Carter of Needham.	
Holbrook, Mansfield, Medfield, Medway, Millis, Milton, Needham, Norfolk, North Attle		ough,					199 190 409 141 119 116 566 543 51 325	Raynham, Rehoboth, Seekonk, Sharon, . Stoughton, TAUNTON, Walpole, Watertown, Wellesley, Westwood,						130 72 31 199 208 1,654 235 1,049 550 112
Norton, . Norwood, Plainville, Randolph,	:	:	•			•	$\begin{array}{c} 324 \\ 621 \\ 75 \\ 151 \end{array}$	Wrentham, Total,						23,257

Third District.	E. Coleman Brown of Boston.	William L. Roberts, Sr., of Boston.
Boston: — Wards 2, 3, 4, 5, 6, 9, 10, 11, 12, 13, 14, 15, 17, 18, 20,	3,267	. 1,820
Wards 1, 2,	19	6
Total,	3,286	1,826

F	ourtl	n Dis	trict.			Arthur F. Blan- chard of Cam- bridge.	John J. Martin of Boston.	John C. F. Slayton of Melrose.	All Others.
Belmont, . Boston: —						145	92	236	_
Wards 1, 7, 8, CAMBRIDGE: —						840	2,959	1,195	1
Wards 3, 4, 5,	6, 7, 8	3, 9, 10	0. 11.		.	2,137	1,102	1,199	1
CHELSEA, .					.	202	1,125	837	_
EVERETT, .					.	402	1,626	2.662	_
MALDEN,					.	351	638	2,662 2,290	_
MELROSE, .					. 1	86	493	2,505	_
REVERE,					.	300	838	588	-
Somerville, .					.	1,789	1,987	3,939	-
Winthrop, .					.	181	1,166	762	_
Total, .						6,433	12,026	16,213	2

Fifth District.	James F. Ingraham of Peabody.	All Others.	Fifth District — Con.	James F. Ingraham of Peabody.	All Others.
Amesbury, Andover, Beverry, Boxford, Danvers, Essex, Georgetown, GLOUESTER, Groveland, Hamilton, HAVERHILL, Ipswich, LAWRENCE, LYNN: Wards 1, 2, 3, 4, 5, 7, Marchester, Marbehead,	527 773 1,191 69 1,042 63 149 1,056 171 146 3,324 435 2,365 4,342 210 761	1	METHUEN, Middleton, Nahant, Newbury, Newbury, Newburyrort, North Andover, Peabody, Rockport, Rowley, Salem, Salisbury, Swampscott, Topsfield, Wenham, West Newbury, Total,	1,027 100 165 177 1,138 508 873 236 121 2,551 92 1,084 101 97 139	

Sixth District.	Smith J. Adams of Lowell.	Edward W. Berry of Winchester.	Edward B. Eames of Reading.	Fred O. Lewis of Lowell.	Charles Sumner Smith of Lincoln.	All Others.
Acton, Arlington, Arlington, Ashland, Ashland, Ayer, Bedford, Billerica, Boxborough, Burlington, Carlisle, Concord, Dracut, Dunstable, Franningham, Groton, Holkiston, Hopkinton, Hudson, Lexington, Littleton, Lowell, Lynn: Ward 6, Lynnfield, Marlinghon, Marborough, Marpard, Mardon, Meddon, Mardon, Meddon, Mardon, Mard	21 132 20 19 17 8 96 4 15 3 76 28 28 20 33 1 134 20 33 43 26 33 43 26 37 15 1,399 88 99 75 1,75 1,76	15 275 6 13 3 45 18 2 12 16 6 10 12 55 9 130 56 11 19 7 887 56 243	24 151 27 28 10 136 26 26 26 27 32 4 252 22 33 33 47 48 22 14 418 231 73 175 91 583 144 380	11 24 3 28 22 16 195 3 4 21 143 130 9 147 31 9 10 33 19 1 8 3,201 3 42 16 171	135 652 19 43 65 36 101 19 66 21 69 326 8 428 107 49 81 268 245 137 98 818 144 48 342 48 373 2,259	1

Sixth District — Con.	Smith J. Adams of Lowell.	Edward W. Berry of Winchester.	Edward B, Eames of Reading.	Fred O. Lewis of Lowell.	Charles Sunner Smith of Lincoln	All Others.
North Reading, Pepperell, Reading, Saugus, Sherborn, Shirley, Stoneham, Stow, Sudbury, Tewksbury, Tewksbury, Fownsend Fyngsborough, Wakefield, Walland, Wayland, Westford, Westford, Wilmington, Winchester, Woburn,	8 22 32 386 11 19 25 12 8 20 18 24 104 90 7 11 15 8 54 46	7 11 14 58 10 7 49 1 3 3 8 8 3 64 53 4 6 6 5 7 788 64	94 20 598 172 21 14 194 7 12 34 10 15 441 161 9 57 82 262	3 6 10 37 25 6 13 10 1 21 13 34 46 47 5 19 3 1 22 26	24 238 146 35 42 129 78 31 33 66 24 281 1,386 84 92 253 20 285 226	1 1 1 5

Seventh District.	Frederic C. Nichols of Fitchburg.	John A. White of North Brook- field.	Seventh District — Con.	Frederic C, Nichols of Fitchburg.	John A. White of North Brook- field.
Ashburnham, Athol, Auburn, Barre, Barre, Bellingham, Berlin, Blackstone, Bolton, Boylston, Brimfield, Brockfield, Charlton, Clinton, Dana, Douglas, Douglas, Dudley, Franklin, Gardner, Grafton, Hampden, Hardwick, Harvard, Holden,	191 432 133 106 60 199 37 8 5 34 2204 33 32 202 2,186 222 584 215 9 8 47	26 234 227 1115 19 50 50 10 48 219 49 264 18 106 555 434 319 203 141 26 86 40 232	Holland, Hopedale, Hubbardston, Lancaster, Leicester, Leicester, Ludlow, Lunenburg, Mendon, Milford, Millbury, Millville, Monson, New Braintree, North Brookfield, Northborough, Northbridge, Oakham, Oxford, Palmer, Paxton, Petersham, Phillipston, Princeton,	7 98 41 121 27 789 27 107 18 154 103 33 31 101 4 25 66 61 112 8 146 107 16 25	14 104 48 72 113 289 57 30 31 182 199 137 188 258 59 132 70 202 228 32 31 33 34 35 36 37 38 38 39 30 31 31 31 31 32 31 31 31 31 31 31 31 31 31 31

Seventh District — Con.				Frederic C. Nichols of Fitchburg.	John A. White of North Brook- field.	Seventh Dist	Frederic C. Nichols of Fitchburg.	John A. White of North Brook- field.					
Royalston, .					43	15 78	Wales,					5	34 58
Rutland, .	•			•	39 75	150	Warren, . Webster, .	•	•		٠.	$\frac{10}{206}$	321
Shrewsbury, Southborough,					47	22	West Boylston,	•	•	•	٠.	35	100
Southbridge,	•				287	282	West Brookfield,	•	•	•	:	18	66
Spencer, .					28	190	Westborough,	•	•		- :	200	222
Sterling, .	•	•			78	92	Westminster,	•	•	•	- :	72	32
Sturbridge, .	•	•	•		12	67	Wilbraham, .	•	•	•		18	61
Sutton, .	•				25	48	Winchendon,	•	•	•	:	134	236
Templeton, .	•				107	53	WORCESTER,	Ť	•	•	:	2,099	3,659
Upton, .	•				64	68		•	•	•			
Uxbridge, .	,				115	157	Total					10,642	11,585

Eighth District.	Francis W. Aldrich of West Spring- field.	John B. Hull of Great Barring- ton.	Eighth District — Con.	Francis W. Aldrich of West Spring- field.	John B. Hull of Great Barring- ton.
Adams, Agawam, Alford, Alford, Ashfield, Becket, Belehertown, Bernardston, Blandford, Buckland, Charlemont, Cheshire, Chesterfield, CHICOPEE, Clarksburg, Colrain, Conway, Cummington, Dalton, Deerfield, East Longmeadow, Easthampton, Egremont, Enfield, Erving, Florida, Gill, Goshen, Granby, Granville, Granville, Granville, Granting, Granville, Granville, Granting, Greenfield, Greenwich,	55 69 69 287 3 1 21 44 4 10 30 0 10 1 177 190 9 53 13 278 278 278 278 278 278 278 278 278 278	164 59 4 302 7 23 18 48 16 17 27 27 29 21 24 42 20 20 20 20 20 20 20 21 21 24 22 23 24 26 66 66 66 66 66 66 66 66 66 66 66 66	Hadley, Hancock, Hatfield, Hawley, Heath, Hinsdale, Holyoke, Huntington, Lanesborough, Lee, Lenox, Leverett, Leyden, Longmeadow, Middlefield, Monroe, Montague, Montgomery, Montgomery, Mout Washington, New Ashford, New Marlborough, New Salem, North Adams, Northampton, Northfield, Orange, Otis, Pelham, Peru, Pittspilld, Plainfield, Plainfield, Plainfield, Prescott, Richmond,	53 6 6 6 1 2 9 2 802 18 6 9 9 13 21 1 1 7 60 3 4 311 2 1 2 1 2 2 1 3 2 2 2 1 3 2 2 1 3 2 1 2 2 1 2 2 1 2 2 1 2 2 1 2 2 1 2	53 6 57 6 3 18 442 53 26 51 140 25 70 10 8 198 198 198 192 17 239 641 11 44 201 16 3 3 992 16 8 8

## Councillor — Concluded.

Eighth Di	istri	ct —	Con.		Francis W. Aldrich of West Spring- field.	John B. Hull of Great Barring- ton.	Eighth District—Con.	Francis W. Aldrich of West Spring- field.	John B. Hull of Great Barring- ton.
Rowe, Russell, Sandisfield, Savoy, Sheffield, Shelburne, Shutesbury, South Hadley, Southampton, Southwick, Springfield, Stockbridge, Sunderland,					12 12 2 2 7 41 3 276 19 7 3,664 40	7 10 3 8 34 38 7 182 39 2,126 112 102	Ware, Warwick, Washington, Wendell, West Springfield, West Stockbridge, Westfield, Westhampton, Whately, Williamsburg, Williamstown, Windsor, Worthington,	93 15 2 7 531 4 163 12 17 91 25 3 12	45 7 7 6 411 43 281 26 15 79 85 7
Tolland, . Tyringham,	:	:	:	:	3 -	7	Total,	9,514	9,252

## Senators.

Cape and Plymouth District.  Barnstable, Bourne, Carver, Chilmark, Dennis, Duxbury, Eastham, Edgartown, Falmouth,	Elmer L. Briggs 6 25 25 26 26 27 27 28 28 28 28 28 28 28 28 28 28 28 28 28	John W. Churchill John W. Churchill 187 187 188 188	All Others,	Cape and Plymouth District — Con.  Mashpee, Nantucket, Oak Bluffs, Orleans, Pembroke, Plymouth, Plympton, Provincetown, Sandwich, Tisbury, Truro,	Elmer I. Briggs 521 #12 258 88 of Plymouth.	John W. Churchill of Plymouth.	All Others.
Gay Head, Gosnold, Halifax, Hanson, Harwich, Kingston,	2 7 29 48 60 89	14 10 10 54 41 105	- - - - -	Wellfleet, West Tisbury, Yarmouth, Total,	2,272	29 39 63 2,531	1
First Bristol Distr	rict.	Silas D. Reed of Taunton.	All Others,	First Bristol District —	- Con.	Silas D. Reed of Taunton.	All Others.
Attleboro,		568 38 179 273 427 321 403	-	Raynham,		141 81 33 1,807 4,271	1
Second Bristol District.			Walter E. McLane of Fall River.	Third Bristol Distri	ct.	John Halliwell of New Bedford.	All Others.
FALL RIVER, Somerset, Swansea, Total,			4,534 85 108 4,727	Acushnet,		175 214 397 68 7,013 69	3

Plymouth District.	William B. Bald- win of Brockton.	Edward N. Dahlborg of Brockton.	Eddy P. Dunbar of West Bridge- water.	Joseph D. Poitras of Brockton.	Plymouth District — Con.	William B. Bald- win of Brockton.	Edward N. Dahlborgof Brockton.	Eddy P. Dunbar of West Bridge- water.	Joseph D. Poitras of Brockton.
Bridgewater,	43 964 17 3 37 101	67 1,213 40 11 24 27	198 482 53 28 18	15 733 10 - - 2	Middleborough, Rochester, Wareham, West Bridgewater, Total,	91 18 115 39 1,428	139 14 51 33 1,619	153 21 54 167 1,188	107 143 16 1,026

Norfolk and Plymouth District.				David S. McIntosh of Quincy.	Elwin Temple Wright of Rock- land.	Norfolk Dis		ad Pl et — (	uth		David S. McIntosh of Quincy.	Elwin Temple Wright of Rock- land.		
Abington,						36	178	QUINCY,					2,984	1,747
Cohasset,		-		٠		148	159	Rockland,				.	$\frac{49}{112}$	541 157
Hanover,	٠					$\frac{12}{97}$	150 324	Scituate, Weymouth,				.	201	498
Hingham, Hull			٠	•		103	64	Whitman,	*	-	•	٠	85	15
farshfield.		•	•	•		103 56	146	Williams,	*			.		10.
Marsnneid, Norwell.			:	:	:	43	165	Total,				.	3,926	4,28

Norfolk District.					Frank G. Allen of Norwood.	Norf		Frank G. Allen of Norwood.					
Avon,							74	Norfolk,					63
Braintree,							1,048	Norwood,					677
Canton, .						-	167	Plainville,					78
Dedham,							517	Randolph,		-		.	163
Dover, .							92	Sharon, .					204
Foxborough,							217	Stoughton,					208
Holbrook,				-	٠.		197	Walpole,					247
Medfield,							142	Wellesley,					561
Medway,							122	Westwood,				-	134
Millis, .							114	Wrentham,					118
Milton, .							577						0.010
Needham,							520	Total,				.	6,240

Norfolk and Suffolk District.	Wesley E. Monk of Watertown.	Wesley E. Monk of Watertown.
Boston: — Wards 25, 26,	1,489	Watertown, 1,098
manus 20, 20,	2,787	Total,

First Suffolk District.	Andrew A. Casassa of Revere.	All Others.	Second Suffolk District.	Benjamin F. Thompson of Boston.
Boston: — Ward I, CHELSEA, REVERE, Winthrop, Total,	513 1,742 1,464 1,785 4,504	2	BOSTON: — Wards 3, 4, 5, CAMBRIDGE: — Wards 1, 2,	430 27 457

Third Suffolk District.	Albert R. Beneks of Boston.	Fourth Suffolk District.	Lamy Rivoire of Boston,
Boston: — Wards 9, 10, 11,	595 595	Boston: — Wards 2, 6, 12,	662

Fifth Suffolk District.	William Russell Scarritt, Jr., of Boston.	Wellington Wells of Boston.	Sixth Suffolk District.	James F. Hanley of Boston.	George Philip Taylor of Boston	
Boston: — Wards 7, 8,	467	3,849	Boston: — Wards 13, 14, 15,	733	966	
Total,	467	3,849	Total,	733	966	

	Seno	tors —	Continued.			
Seventh Suffolk District.	Raymond P. Delano of Boston.	Fred Saul Mayer of Boston.	Eighth Suffolk District.	George W. P. Babb of Boston.	Addison P. Beards- ley of Boston.	Frank Seiberlich of Boston.
Boston: — Wards 17, 18, 20,	1,455 1,455	500	Boston: — Wards 16, 22, 23, Total,	. 1,953	1,922	1,535
Ninth Suf	folk Dis	trict.		Henry S. Clark of Boston.	Elihu D. Stone	of Boston.
Boston: — Wards 19, 21, 24,				2,393 2,393		346
First Essex District.	Joseph L. Barry of Lynn.	Martin Lewis Quinnof Swamp- scott.	Second Essex I	District.	Raymond O. Brackettof Marblehead.	Raymond H. Trefry of Mar- blehead.
Lynn: — Wards 1, 2, 3, 4, 5, 7, Nahant, Swampscott, Total,	2,040 118 312 2,470	2,976 81 944 4,001	Beverly,		718 621 234 1,560 3,133	794 568 888 1,519 3,769
Third Essex District.	Carl C. Emery of Newburyport.	All Others,	Third Essex Distr	rict — Con.	Carl C. Emery of Newburyport.	All Others.
Essex,	58 1,045 149 419 210 191 1,482 233	1	Rowley,		124 95 99 98 124 4,327	3

Fourth Essex District.	Arthur L. Nason of Haverhill.	Albert P. Wadleigh of Merrimac.	Arthur I. Nason  Althort P. Wadleigh	iTi.
Amesbury, Boxford, Georgetown, Groveland,	137 30 74 122	493 48 133 140	Middleton,	$368 \\ 34 \\ 269$
HAVERHILL,	2,540	2,093	Total, 3,576 3,576	578

Fifth Essex I	)istri	ct.	Frederick Butler of Lawrence.	James W. Robertson of North Andover.	Samuel Rushton of Methuen.	Fifth Essex District — Con.	Frederick Butler of Lawrence.	James W. Robert- son of North Andover.	Samuel Rushton of Methuen.
Andover, . Lawrence, .			$\frac{424}{1,830}$	290 584	153 549	North Andover,	168	435	111
METHUEN,			488	262	536	Total,	2,910	1,571	1,349

First Middlesex District.	Edward L. Mc- Manus of Fram- ingham.	William J. Naphen of Natick.	Wilbur A. Wood of Hopkinton.	Second Middlesex District.	George H. Carrick of Cambridge:	All Others.
Ashland,	31	35	106	Belmont,	435	_
Framingham,	505	159	577	Cambridge: —		
Holliston,	47	18	100	Wards 4, 5, 6, 7, 8, 9, 10, 11,	3,963	1
Hopkinton,	7	1	203			
Natick,	226	650	112	Total,	4,398	1
NEWTON,	854	1,515	1,289			
Sherborn,		32	70			
Weston,	46	181	62			
Total,	1,745	2,591	2,519			

Third Middlesex District.	Charles M. Austin of Somerville.	John F. Foster of Somerville.	All Others.	Fourth		Alvin E. Bliss of Malden.					
Cambridge: — Ward 3, Somerville,	32 4,779	11 2,848	- 1	EVERETT, MALDEN, MELROSE,	:	:	:		:		3,537 2,966 2,677
Total,	4,811	2,859	1	Total,			٠	٠	٠	٠	9,180

Fifth Middlesex District.				John M. Gibbs of Waltham.	Fifth Mi	ddle	sex I	Distr	ict –	- Con	•	John M. Gibbs of Waltham.			
Concord, Hudson,							380 382	Stow, . Sudbury,							105 63
Lexington,	:		:	:	:	: 1	410	WALTHAM,		:		:	:		1,701
incoln, .						.	137	Wayland,							109
IARLBOROUG Iaynard,	н,	:	:	:	:		613 158	Total,							4,058

Sixth M	idd	llese	k Dis	trict	•	Eden K. Bowser of Wakefield.	Lewis Parkhurst of Winchester.	Sixth Midd	lese	x Dis	strict	;-0	on.	Eden K. Bowser of Wakefield.	Lewis Parkhurst of Winchester.
	:	:	:	:		448 1,049	799 2,074	Winchester, Woburn,	:	:	:	:	:	61 191	1,287 413
Stoneham, Wakefield,	:	:	:	:	:	264 1,014	159 117	Total,						3,027	4,849

Seventh Middlesex District.	Maurice A. Buck of Billerica.	Gardner W. Pearson of Lowell.	All Others.	Seventh Middlesex District — Con.	Maurice A. Buck of Billerica.	Gardner W. Pearson of Lowell.	All Others.
Acton, Ayer, Bedford, Billerica, Boxborough, Burlington, Carlisle, Littleton, Lowell: Wards 5, 9,	56 43 100 678 6 81 39 45	151 95 29 49 30 36 31 103	1	LYNN: — Ward 6, Lynnfield, North Reading, Reading, Saugus, Tewksbury, Wilmington, Total,	104 37 51 254 112 70 59	416 111 69 600 391 53 36	

Eighth Middlesex District.	E. Gaston Campbell of Lowell.	Frank H. Putnam of Lowell.	Elghth Midd — C		x Di	stric	t	E. Gaston Campbell of Lowell.	Frank H. Putnam of Lowell.
Ashby, Chelmsford, Dracut, Unstable, Groton, Lowell:—	17 72 68 3 26	62 263 162 20 160	Pepperell, . Shirley,	:	:	:		16 11 20 22 14	61 86 98 75 121
Wards 1, 2, 3, 4, 6, 7, 8,	1,799	3,326	Total, .					2,068	4,434

First Worcester District.	Christian Nelson of Worcester.	Second Worcester District.	Harry A. Cooke of Worcester.
Worcester: — Wards 5, 6, 7, 8, 9,	2,999	Worcester: — Wards 1, 2, 3, 4, 10,	2,727
Total,	2,999	Total,	2,727

Third Word	ester	Dist	trict.	Walter A. Hardy of Fitchburg.	All Others.	Third Worceste	r Di	strict	<b>:</b> — C	Con.	Walter A. Hardy of Fitchburg.	All Others.
FITCHBURG,	:			 219 626 2,445 692 1,043 133 31	- 1 - - -	Royalston, Templeton, Westminster, Winchendon, Total,	:		:		40 161 103 295 5,788	1

Fourth Worcester District.	L. Adelard Breault of Auburn.	Charles W. Gould of Milford.	William L. Johnson of Uxbridge.	Fourth Worcester District — Con.	L. Adelard Breault of Auburn.	Charles W. Gould of Milford.	William L. John- son of Uxbridge.
Auburn, Bellingham, Blackstone, Douglas, Franklin, Grafton, Hopedale, Mendon, Milford, Millbury, Millville, Northborough,	366 10 5 46 45 104 3 1 24 101 18	170 26 9 9 336 180 166 27 320 114 35 43	19 17 20 26 299 137 51 32 93 154 44 72	Northbridge, Oxford, Shrewsbury, Southborough, Sutton, Upton, Uxbridge, Webster, Westborough, Total,	73 237 69 6 22 5 27 417 14 1,607	65 134 100 43 28 97 38 133 151	140 125 65 25 34 41 266 108 310

Worcester and Hamp	Fred E. Cady of	J. Warren Moulton	Warren E. Tarbell	Waterman L. Wil-	Worcester and Hamp-	Fred E. Cady of	J. Warren Moulton	Warren E. Tarbell	Waterman L. Williams of Holden.
den District.	Monson.	of Rutland.	of Brookfield.	liams of Holden.	den District — Con.	Monson.	of Rutland.	of Brookfield.	
Barre, Berlin, Bolton, Boylston, Brimfield, Brookfield, Charlton, Clinton Dana, Dudley, Hampden, Hardwick, Harvard, Holden,	13 2 6 2 177 177 1 1 99 9 16 9 3 3 9 2 2	222 67 38 19 12 63 19 188 31 4 2 36 32 84	133 36 25 5 11 201 39 204 18 47 19 43 42 11	43 16 17 16 5 5 5 39 3 8 3 12 10 389	Holland, Hubbardston, Lancaster, Leicester, Ludlox, Monson, New Braintree, North Brookfield, Oakham, Palmer, Paxton, Petersham, Princeton, Rutland,	3 1 29 7 37 327 7 - 243 4 - 1	16 99 73 33 14 42 15 45 27 14 20 35 57 150	4 6 81 95 37 3 177 35 212 29 21 3 16	- 1 14 7 3 3 3 12 21 15 2 8 8 8

Worcester and Hamp- den District — Con.	red E. Cac Monson.	J. Warren Moulton of Rutland. Warren E. Tarbell	of Brookfield. Waterman L. Williams of Holden.	Worcester and Hamp- den District — Con.	Fred E. Cady of Monson.	J. Warren Moulton of Rutland.	Warren E. Tarbell of Brookfield.	Waterman L. Williams of Holden.
Southbridge,	296 13 3 15 17 21	60 1 113 10 10	97   25   8   37   34   18   18   6	West Boylston,	1 16 12 1,258	40 26 6 1,755	42 42 53 2,225	54 2 3 805

Berkshire District.	William C. Moulton of Pittsfield.	Berkshire District — Con.	William C. Moulton of Pittsfield.
Adams,	218	NORTH ADAMS,	384
Cheshire,	43	Pittsfield,	1,140
Clarksburg,	27	Savoy,	12
Dalton,	117	Williamstown,	109
Florida,	14	Windsor,	10
Hancock,	14		
Lanesborough,	32	Total,	2,127
New Ashford,	7		

Berkshire, Hamp Hampden Di			nd	Leonard F. Hardy of Huntington.	All Others.	Berkshire, Hamp Hampden Distri			nd	Leonard F. Hardy of Huntington.	All Others.
Agawam, Alford,				111	-	Otis,				17 5	-
Becket,	:		:	21	_	Peru,			•	26	_
Blandford,				17	-	Russell,				22	_
Chester,				5	-	Sandisfield,				5	_
Easthampton, .				581	-	Sheffield,				40	-
Egremont,				20	-	Southampton, .				60	-
Granville,				26	-	Southwick,				35	-
Great Barrington,			•	255	-	Stockbridge, .	•		•	147	-
Hinsdale,	•		•	20 76	-	Tolland,			•	5	-
Huntington, . Lee,		•	•	57	_	Tyringham, . Washington, .		•		8	
Lenox,	•	•	•	147	_	West Springfield,			:	848	_
Monterey,	:	•		10	_	West Stockbridge,		•		43	_
Montgomery, .			:	5	_	Westfield,		•		442	1
Mount Washington,		:		8	_	Westhampton, .				45	_
New Marlborough,				12	_						
NORTHAMPTON, .				1,397	-	Total,				4,527	1

## Senators — Concluded.

Franklin and F Distric	Iamp t.	shire	•	Lyman W. Griswold of Greenfield.	All Others.	Franklin and Hampshire District — Con.	Lyman W. Griswold of Greenfield.	All Others.
Amherst, Ashfield, Belchertown, Bernardston, Buckland, Charlemont, Chesterfield, Colrain, Conway, Cummington, Deerfield, Enfield, Enfield, Erving, Gill, Goshen, Granby, Greenfield, Hatfield, Hatfield, Hatfield, Hatley, Hawley, Heath, Leverett,				581 14 43 98 64 50 74 20 56 237 69 20 20 19 440 10 111 124 14 550	1	Montague,	29 13 13 14 14 107 471 53 22 13 21 76 5 452 152 152 135 135 135 135 135 135 135 135	1

First Hampden District.	George D. Chamberlain of Springfield.	All Others.	John D. Ryan of Holyoke.
East Longmeadow,	87 137 4,853	- - 2	CHICOPEE,
Total,	5,077	2	Total,

## Representatives in the General Court.

#### County of Barnstable.

:	Firs	t Dis	stric	t.			Edward C. Hinck- ley of Barnstable.	s	ecoi	nd D	istri	ct.			Richard H. Heffer of Dennis.
Barnstable, Bourne,							472 367	Chatham, Dennis,							151 207
Falmouth,					:	:	214	Harwich.	:		:	·	Ċ		105
Mashpee,							17	Yarmouth,						. '	121
Sandwich,							138	Total,							584
Total,							1,208	Total,		•	٠		•		384

Third	trict.		Jerome S. Smith of Provincetown.	All Others.	Third	l Di	stric	t — (	Con.		Jerome S. Smith of Provincetown.	All Others.	
Eastham .	:		:	 52 17 44 211	-	Truro, . Wellfleet, Total,	:	:	:	:	•	31 79 434	1

### County of Berkshire.

First Distri	ct.		James Tracy Pot- ter of North Adams.	All Others.	Second District.	Walter Haigh of North Adams.	John B. Locke of Williamstown.	George B. Water- man of Williams- town.	William H. Wood- head of North Adams.
Clarksburg, Florida,		:	25 13	_	Hancock,	2 -	12 5	1 4	-
NORTH ADAMS: — Wards 3, 4, 5, 6, Savoy,			212	1	NOFTH ADAMS: — Wards 1, 2, 7, Williamstown,	72 1	4 63	19 83	139 5
Total,			253	1	Total,	75	84	107	144

# Representatives in the General Court — Continued.

### County of Berkshire - Concluded.

	Thir	d Di	stric	et.		Elmer L. McCulloch of Adams.	Th	ird I	Distr	ict –	- Con		Elmer L. McCulloch of Adams.
Adams, . Cheshire, Hinsdale, Peru, .	:	:	:	:	:	224 38 20 5	Windsor, Total,						10 297

Fourth District.	Charles R. Foote of Pittsfield.	Robert T. Kent of Pittsfield.	John C. Marshall of Pittsfield.	J. Fred McGuire of Pittsfield.	John Glenn Orr of Pittsfield.
Lanesborough,	$\begin{smallmatrix}25\\1,024\end{smallmatrix}$	13 469	19 851	13 212	20 902
Total,	1,049	482	870	225	922

F	'ifth	n Di:	stric	t.		Charles H. Shaylor of Ļee.	Sixth District.	Orlando C. Bidwell of Great Barrington.	Dwight B. Cornell of Great Barrington.	William L. DuBois of West Stock- bridge.
Becket, . Dalton, . Lee, . Lenox, . Monterey,	:		:			23 114 56 145 10	Alford,	8 8	14	36 - 4
Otis, Richmond, Tyringham, Washington,			:	:	:	16 26 7 8	Sandisfield, Sheffield, Stockbridge, West Stockbridge, .	29	3 1 2 -	1 10 115 47
Total,		٠				405	Total,	361	20	217

# Representatives in the General Court — Continued.

### County of Bristol.

First District.	William Plattner of North Attl- borough.	George M. Worrall of Attleboro.	Second District.	Arthur M. Round of Norton.	Austin M. Sweet of Norton.	Robert Turner of Mansfield.	George S. Wood of Norton.
ATTLEBORO,	552 337 889	567 310 877	Easton,	39 19 64 122	192 281 305 778	21 20 - 41	91 232 161 484

	T	hird	Dist	trict.			Matthew A. Higgins of Taunton.	James E. Walsh of Taunton.	All Others.
Taunton: — Wards 5, 7, 8,							384	271	1
Total, .							384	271	1

Fourth D	istri	ct.		Edmund Bassett of Taunton.	John D. Fahey of Taunton.	Thomas J. Morton of Taunton.	Berton T. Mowry of Raynham.	Stanton C. Peck of Taunton.	Thomas H. Sherry of Taunton.	Frederick J. Smith of Taunton.
Raynham, .				31	15	54	13	36	18	-
TAUNTON: — Wards 2, 3, 4,			.	197	81	497	8	100	170	112
Total, .				228	96	551	21	136	188	112

# Representatives in the General Court — Continued.

## County of Bristol - Continued.

	Fift	h Di	stric	t.		Albert C. Goff of Rehoboth.	Dougle Shreet	Herbert Wing of Dartmouth.
Berkley, Dighton, Rehoboth, Seekonk, TAUNTON: - Wards 1, 6					 	40 168 89 28 448	Acushnet, 187 Dartmouth, 51 Fairhaven, 321 Freetown, 66 Total, 625	39 200 150 16 405

Seventh District.		Alfred M. Bessette of New Bedford.	D. Herbert Cook of New Bedford.	Bernard McCabe of New Bedford.
New Bedford: — Wards 1, 2, 3,		2,713	2,469	893
Total,	.	2,713	2,469	893

Eighth District.	harles Cate of New Bedford.	ndrew P. Doyle of New Bedford.	nmuel Higgin- bottom of New Bedford.	dgar Frank How- land of New Bedford.	Samuel Morris of New Bedford.	ilbert G. South- worth of New Bedford,	Frederick D. Sowle of New Bedford.
New Bedford: — Wards 4, 5, 6, Total,	701	2,296	1,297	2,271 2,271	918	1,902	2,065

## Representatives in the General Court — Continued.

### County of Bristol - Concluded.

Ninth District.	Robert Howard of	Frank Lake of	Robert L. Manley	Joseph J. Porter	Isaac U. Wood of
	Fall River.	Fall River.	of Fall River.	of Fall River.	Fall River.
FALL RIVER: — Wards I, 2,	736	171	1,098	550	964
	7	4	14	50	74
	743	175	1,112	600	1,038

		Ter	nth l	Distr	ict.				James Howarth of Fall River.
FALL RIVER: — Wards 3, 4, 5, .									262
Total, .									262

Eleventh District.	James T. Bagshaw of Fall River.	William Cyrill Crossley of Fall River.	Thomas C. Crow- ther of Fall River.	Ernest A.Laroeque of Fall River.	Francis X. LeBoeuf of Fall River.	George Ormerod of Fall River.	Alexander Swindells of Fall River.
FALL RIVER: — Wards 6, 7, 8, 9, Somerset, Swansea, Total,	1,894	1,846	1,004	1,581	771	515	876
	68	60	51	22	12	14	31
	86	83	70	36	22	17	24
	2,048	1,989	1,125	1,639	805	546	931

#### County of Dukes County.

First District.	William J. Look of Tisbury.	All Others.	First District — Con.	William J. Look of Tisbury.	All Others.
Chilmark,	 29 105 18 18 76	- - - 1	Tisbury,	194 54 494	- 1

# 

### County of Essex.

First Dist	rict.		George L. Briggs	of Amesbury.		Seco	nd Di	strict.		Brad D. Harvey	of Haverhill.	Fred M. Knight of Haverhill.
Amesbury, Merrimac, Salisbury,	: :		1	607 307 106		RHILL: ls 1, 2,	3, .			·	612	352 352
Total,			1,	020								
	Thir	d Dist	rict.			<del>, - *;</del>		Tesov S Abbott			Charles A. Willey	
HAVERHILL: — Wards 4, 6,									1,120			16
Total,			· ·	·	•		.		1,120	1		
Fourth District.	J. Bradford Davis of Haverhill.	Narcisse F. Deneau of Haverhill.	Paul H. Graham of Haverhill.	Daniel G. Hall of Haverhill.	Lewis R. Hovey of Haverhill.	Alfred A. Jenkins of Haverhill.	Frank A. Oberti of Haverhill.	George B. Poore of Haverhill.	Charles H. Ryan of Haverhill.	Francis Scalese of Haverhill.	H. Roland Ville- neuve of Haver- hill	George P. Webster of Boxford.
Boxford,	19 111 77 805	3 7	4 6 3 68	5 21 50 293	20 95 108 467	13 12 31	17 21 68 466	6 10 9 50	* 1 4 10 414	- - - 10	3	1
Total,	1,015		81	369	690	172	572	75	429	10	211	-  <del>-</del> -
Fifth District.	James C. Crombie of Lawrence.	Robert W. Dow of Methuen.	John Seal of Law- rence.	William L. Sted- man of Methuen			Sixth	Distr	ict.			William J. Walshe of Lawrence.
Lawrence: — Wards 1, 2, METHUEN: — Wards 1, 2, 3, 4, 5,	. 497	331	281	420	Wa	RENCE: rds 3,	4, .					302

# Representatives in the General Court — Continued.

	Cou	ınty	of Esse	<b>эх</b> — Со	ntinued.				
Seventh District.		Benjamin C. Ames of Lawrence.	Charles I. Hughes	of Lawrence.	Albert L. Kerr of Lawrence.	Charles H. Morgan of Lawrence.	William T. Roaf	of Lawrence.	Harry Simpson of Lawrence.
Lawrence: — Ward 5,		213		63	364	280		8	319
Total,		213		63	364	280		8	319
Eighth District.	Ambrose Godin of	Lawrence.	James Radcliffe of Lawrence.		Ninth 1	District.		Charles E. Abbott of Andover.	William J. Miller of North An- dover.
Lawrence: — Ward 6, Total,		16	367		er, . ton, . Andover, tal, .			773 60 193 1,026	38 507
Tenth District.		8	Walter T. Creese of Danvers.		Elever	nth Distric	ct.		James E. McVann of Peabody.
Danvers,			1,157 142 99 97	Реаво То	DY, .				823
Total,			1,495						823
Total,		<u></u>	1,495						
Twelfth District.	Arthur W. Barker of Lynn.		Mial W. Chase of Lynn.	Charles B. Froth- ingham of Lynn.	John Hayes of	Michael S. Keenan of Lynn.		Kalph A. McLane of Lynn.	Charles Symonds of Lynn.

# $Representatives\ in\ the\ General\ Court -- \ Continued.$

County of Essex - Continued.

Thirteenth District.  Lynn: — Wards 1, 6, 7, Lynnfield,		Vernon W. Evans of Saugus.	Charles F. Haw-	John Nelson of Lynn.	Fred A. Hutchin- son of Lynn.	All Others.
Saugus,		1,336	1,258	183	292	16
	!				<u> </u>	<del></del>
Fourteenth District.		Charles H. Annis of Lynn.	Frank R. Austin of Lynn.	George H. New- hall of Lynn.	Harry E. Pinkham of Lynn.	William R. Salter of Lynn.
Wards 3, 4,	:	1,950 131	903 60	2,284 166	1,395 96	1,027 74
Total,		2,081	963	2,450	1,491	1,101
	_				. 1	
Fifteent	h	District.			James D. Bentley of Swampscott.	J. Frank Dalton of Salem.
SALEM: — Ward 3, Swampscott,	:	: : :	: :	: :	35 1,026	267 231
Total,				· ·	1,061	498
Sixteenth District.		Frank L. Arm- strong of Mar- blehead.	Simeon E. Coffin of Marblehead.	Fred R. Cooksey of Marblehead.	John N. Osborne of Marblehead.	William E. Sargent of Marble-head.
Marblehead,		120	364 364	462	125 125	81

## Representatives in the General Court — Continued.

		County	of Esse	x — Concluded.			
Seventeenth Dis	trict.		Chauncey Pepin of Salem.	Eighteenth Dist	rict.		George J. Bates of Salem.
Salem: — Wards 1, 5, Total,		-	995	Salem: — Wards 2, 4, 6,			1,403
Nineteenth Dis	trict.		James A. Torrey of Beverly.	Twentieth Distric	t.	Joseph E. Herrick of Beverly.	All Others.
Beverly: — Wards 1, 2, 3, 5, Total,			812	Beverly: Wards 4, 6, Essex, Manchester,		490 58 211 759	1 2
• Twenty-first District.	Francis A. Me- Donald of Gloucester.	John Thomas of Gloucester.	James E. Tolman of Gloucester.	Twenty-second Dist	rict.	Walter S. Hale of Rockport.	All Others.
GLOUCESTER: — Wards 3, 4, 5, 6, 8,	114	604	416	GLOUCESTER: — Wards 1, 2, 7, Rockport, Total,	: :	258 266 524	2
Twenty-third District.	Charles G. Hull of Ipswich.	Albert F. Welsh of Ipswich.	All Others.	Twenty-fourth District.	Timothy D. Donahue of Newbury-	Clarence J. Fogg of Newburyport.	Frank M. Kelley of Newburyport.
Ipswich,	411 163 100 112 138	282 40 84 23 25	- 2	Newburyport: — Wards 1, 2, 3, 4, 5,  Total,	662	337	738 738
West Newbury,	100	20		II.		ļ	l

## Representatives in the General Court — Continued.

### County of Franklin.

First District.					Walter H. Kemp of Colrain.	Fir:	st D	istri	ct	Con.		Walter H. Kemp of Colrain.		
Ashfield, Buckland, Charlemont, Colrain, Conway, Hawley, Heath,			:	:			17 34 64 78 21 10	Monroe, . Rowe, . Shelburne, Whately, Total,	:	:	:	:	:	 13 20 87 33 391

Second District.	George K. Pond of Greenfield.	Third District.	Fred C. Haigis of Montague.	Andrew C. Warner of Sunderland.
Greenfield,	456 456	Bernardston, Deerfield, Gill, Leverett, Leyden, Montague, Sunderland, Total,	25 89 57 9 15 789 12	79 215 26 61 19 121 176

Fourth District.	Everett W. Coleman of Orange.	Charles S. Warner of Northfield.	Fourth	. <b>D</b> is	stric	t — (	Con.		Everett W. Cole man of Orange.	Charles S. Warner of Northfield.
Erving, New Salem, Northfield,	19 15 43	24 28 82	Warwiek, Wendell,	:	:	:	:		19 14	7 1
Orange,	295 12	283	Total,	•	•	٠	•	•	417	426

Representatives in the General Court — Continued.

#### County of Hampden.

	Co	unty o	of Hampe	den.				
First District.		Omer E. Bradway of Monson.		First Dis	strict — Co	n,		Omer E. Bradway of Monson.
Brimfield,		42 25 303 384	Wales,	tal, .				795
Second District.	Herbert L. Miller of Southwick.	Frederick A. Warren of Wilbra-	.	econd Dist	rict — Con.		Herbert L. Miller of Southwick.	Fre lerick A. Warren of Wilbraham.
Agawam, Blandford, Chester, East Longmeadow, Granville, Hampden, Longmeadow, Ludlow,	114 19 7 78 26 31 126 75	100 20 8 22 33 122 8	Russe South Tollar West Wilbra	wick, .			768 65 1,378	20 22 33 4 4 8 782 75
Third District				William H. Grady of Springfield.	John Mitchell of Springfield.			Nicholas G. V. Nestor of Spring- field.
Springfifld: — Wards 1, 2,				356 356	37			203
Fourth District.	Chauncey A. Ben	nett of Spring- field.	George W Bow- n an of Spring- field.	Julius F. Carman of Springfield.	James E. Davis of Springfield.	William H. Gage	of Springfield.	Merle D. Graves of Springfield.
Sprinofield: — Wards 3, 6, 7,	-	729 729	430	955 955	848		240 240	1,343
iouai,	.   .		-00	1				

# Representatives in the General Court — Continued.

County of Hampden - Continued.

Fifth District.	Joseph E. King of Springfield.	Arthur E. Little- field of Spring- field.	All Others.	Sixth District.	Theodore F. Dwight of Springfield.	C. Wesley Hale of Springfield.
Springfield: — Ward 4,	510	791	1	Springfield: - Ward 5,	325	679
Total,	510	791	1	Total,	325	679
Seventh Distric	t.	Samuel F. Brown of Springfield.	William Ferrier of Springfield.	Eighth District.		Leo P. Senecal of Chicopee.
Springfield: — Ward 8,		722	279	Chicopee,		273 273
		<u> </u>	Ninth	District		
		Tenth		District.  ination.	4	Holyoke.
Holyoke: — Wards 3, 6, Total,		Tenth	No non	nination.		of Holyoke.
Wards 3, 6,			No non	nination.	Dexter A. Snow of Westfield.	320
Total, .		ahan	No non	nination.	Dexter A. Snow of Westfield.	320 320 VII Others.

## Representatives in the General Court — Continued.

### County of Hampshire.

		Fir	st D	istri	ct.				William Grant of Northampton.
NORTHAMPTON, .									1,422
Total,									1,422

Second District.						Frank E. Lyman of Easthampton.	Second	Dist	rict -	– Co	n.	Frank E. Lyman of Easthampton.
Chesterfield, Cummington, Easthampton, Goshen,	:		:	:		50 57 609 20	Southampton, Westhampton, Williamsburg, Worthington,					62 46 190 30
Huntington, Middlefield, Plainfield,	:	:		:	:	71 13 19	Total, .					1,167

Third District.	Henry E. Paige of Amherst.	Fourth I	District.		Fred D. Walker of Belchertown.	All Others.
Amherst, Hadley, Hatfield, South Hadley, Total,	 636 113 125 452 1,326	Belchertown, Enfield, Granby, Greenwich, Pelham, Prescott, Ware, Total,		 	38 60 18 11 50 12 133	3 2 5

County of Middlesex.

First District.

No nomination.

## Representatives in the General Court — Continued.

### County of Middlesex - Continued.

Second District.	Harold M. Brad- bury of Cam- bridge.	Roland E. Brown of Cambridge.	Clarence P. Kidder of Cambridge.	Julius Meyers of Cambridge.	Clement G. Morgan of Cambridge.	George F. Seamon of Cambridge.	Ralph R. Stratton of Cambridge.
Cambridge: — Wards 4, 5, 6, 7,	1,120	391	1,700	1,161	717	305	1,390

Third District.	George W. Angus of Cambridge.	Arthur E. Beane of Cambridge.	Louis L. Green of Cambridge.	Arthur K. Reading of Cambridge.	Fourth District.	John C. Brimble- com of Newton.	Bernard Early of Newton.	Reuben Forknall of Newton.	Abbott B. Rice of Newton.
Cambridge: — Wards 8, 9, 10, 11,	574	1,758	1,684	1,627	Newton,	2,037	2,874	2,386	3,216
Total,	574	1,758	<u> </u>	1,627	Total,	2,037	2,874	2,386	3,216

Fifth District.	Albert W. Bullock of Waltham.	George G. Moyse of Waltham.	William Reed Bige- low of Natick.  Joseph T. Wignot	
Waltham,	1,643	1,664	· · · · · · · · · · · · · · · · · · ·	55 55

Seventh District.	Edgar A. Bowers of Framingham.	All Others.	William P. Kingsbury of Hollis- bury of Hollis-	All Others.
Framingham,	1,110	2	Ashland, 148 Holliston, 144 Hopkinton, 177 Sherborn, 121 Total, 599	1

# Representatives in the General Court — Continued.

### County of Middlesex — Continued.

Ninth District.	J. Clovis Dandenault of Marl-borough.	William Thomas Pine of Marl- borough.	Tenth District	II. Prescott Burroughs of Box-	Frederick P. Glazier of Hudson.	
Marlborough,	308	493	Boxborough, Hudson, Maynard, Stow, Total,		43 69 92 52 256	351 92 68 513

Eleventh District.						Alfred W. Hart- ford of Westford.	Twelfth District.							Howard B. White of Ayer.	
Acton, . Bedford,							193 105	Ashby, . Ayer, .			٠			-	88 146
Carlisle, .				•			66	Dunstable,		:				.	19
Chelmsford,	:	:					308	Groton, .		·				.	178 78 96
Littleton,							146	Pepperell,						.	78
Tyngsboroug							92	Shirley,							96
Westford,							120	Townsend,						.	131
Total,							1,030	Total,				,			736

Th	Thirteenth District.						Benjamin Loring Young of Weston.	Loon H. Eacrett of Lowell.	Harry W. Leavitt of Lowell.	
Concord, Lincoln, .				:	:	:	404 146	Lowell: — Wards 1, 2, 9, 1,165	1,300	
Sudbury, Wayland, Weston,				:		:	54 114 315	Total,	1,300	
Total,			•				1,033			

# Representatives in the General Court — Continued.

### County of Middlesex - Continued.

Fifteenth District.	Henry Achin, Jr., of Lowell.	Adelard Berard of Lowell.	William D. Blan- chard of Lowell.	Victor Francis Jewett of Lowell.	Clinton P. Tuttle of Lowell.
Lowell: — Wards 3, 6, 7, 8,	3,313	2,355	1,546	3,220	1,375
Total,	3,313	2,355	1,546	3,220	1,375

#### Sixteenth District.

No nomination.

Seventeenth District	Edward February		Clyde Chandler Burlington.	All Others.	Eighteent	h D	istric	t.	Samuel W. Mendum of Woburn.	Walter S. Parker of Reading.	All Others.
Billerica, Burlington, Dracut, North Reading, Tewksbury, Wilmington, Total,	:	414 104 181 102 74 69	129 40 20 - 35 16 - 240	13 -	Reading, Stoneham, Woburn, Total,	:	:	•	760 348 612 1,720	878 394 526 1,798	1

	1	Vinet	ceent	h D	istri	Maynard Cler Cler Cler Cler Cler Cler Cler Cler					Loring P. Jordan of Wakefield.	
Wakefield,										297	279	560
Total,									.	297	279	560

# $Representatives\ in\ the\ General\ Court -- {\bf Continued.}$

### County of Middlesex - Continued.

Twe	ntiet	h Di	stric	t.		James B. Brown of Everett.	Frank M. Carpenter of Everett.	John F. Casey of Everett.	Joseph L. Larson of Everett.	Elmer E. Spear of Everett.
Everett,						2,494	411	1,661	2,355	2,007
Total,					.	2,494	411	1,661	2,355	2,007

Twenty-first District.	Elbridge G. Davis of Malden.	Lloyd Makepeace of Malden.	George Louis Richards of Malden.	Fred Henry Towns of Malden.	Twenty	7-Se	cond	l Dis	trict	•	William A. Carrie of Melrose.	Harry C. Woodill of Melrose.
MALDEN,	2,245	2,346	2,356	1,654	MELROSE,						1,365	1,700
Total,	2,245	2,346	2,356	1,654	Total,						1,365	1,700

Twenty-third District.	William J. Bell of Somerville.	George A. Berry of Somerville.	Harvey E. Frost of Somerville.	Fred W. Gilbert of Somerville.	Lee C. Kitson of Somerville.	Wallace E. Loveless of Somerville.	Charles H. Manzer of Somerville.	Jesse S. Newcomb of Somerville.	Justin P. Nowell of Somerville.		James J. Rudd of Somerville.	Walter H. Snow of Somerville.	All Others.
Somerville: — Wards 1, 3, 4, 5, .	1,731	881	2,187	398	102	898	877	653	394	924	362	1,642	1
Total,	1,731	881	2,187	398	102	898	877	653	394	924	362	1,642	1

Twenty-fourth District.	Albert W. Belcher of Somerville.	James A. Butler of Somerville.	Warren C. Daggett of Somerville.	William P. French of Somerville.	Wilbur F. Lewis of Somerville.	Walter C. Mentzer of Somerville.	George W. Pratt of Somerville.	Frank A. Teele of Somerville.	John M. Woods of Somerville.	All Others.
Somerville: — Wards 2, 6, 7, .	341	1,007	2,526	1,234	2,119	488	923	1,371	1,592	1
Total,	341	1,007	2,526	1,234	2,119	488	923	1,371	1,592	1

# $Representatives\ in\ the\ General\ Court -- {\bf Continued}.$

## County of Middlesex — Concluded.

	Twent	y-fifth I	)istri	ct.						Richard B Co.	lidge of Medford.
Medford: — Ward 3,		: :	:							1	398 ,219
Total,										1	,617
Twenty-sixth District.	Leon B. Cash of Medford.	Thomas D. Collins of Medford.	Richard D. Crock-	well of Mediord.	Frederick F. Hockaday of Medford.	Joseph J. Lounie	or more or	Lewis H. Peters of Medford.	1	George T. Sampson of Medford.	Oscar L. Soderlund of Medford.
MEDFORD: — Wards 1, 2, 4, 5, 6, 7, Total,	458 458	1,089	1,0		365		48	796 796		605	485 485
Twenty-seventh Dis	trict.	Charles C. Warren of Arlington.			Twenty-	əight	h D	istrict.		Guy L. Weymouth of Belmont.	All Others.
Arlington,		. 1,26		Lex	mont, . ington, . Total, .					465 403 868	1
			`						_		
Twenty-nint	h Distric	t.			George II. Dale of Watertown.			John McCree of Watertown.			All Others.
Watertown,					946 946			207			1

# Representatives in the General Court — Continued.

### County of Nantucket.

			Fir	st D	istri	ct.					Arthur W. Jones of Nantucket.
Nantucket,											159
Total, .										.	159

#### County of Norfolk.

	First District.					Samuel H. Wragg of Needham.	Second	Dist	rict.		Don Linnaeus Clark of Brook- line.	Erland F. Fish of Brookline.	Renton Whidden of Brookline.
Dedham, Needham,						509 535	Brookline,			•	974	2,365	2,034
Total,						1,044	Total,	•	•	٠	974	2,365	2,034

Third District.	Russell T. Bates of Quincy.	William G. Geekie of Quincy.	Frederick A. Holbrook of Quincy.	Allan R. McDon- ald of Quincy.	John R. Nelson of Quincy.	Temple A. Winsloe of Quincy.
Quincy,	3,085	691	1,467	2,593	2,395	2,302
Total,	3,085	691	1,467	2,593	2,395	2,302

F	lilton,						Talbot Aldrich of Canton.	1	Fift	h <b>D</b> i	stric	t.		Prince H. Tirrell of Weymouth.
			:	:	:		159 567 119	Weymouth, Total,		•				627 627
Total,							845							

# $Representatives\ in\ the\ General\ Court -- {\rm Continued}.$

## County of Norfolk — Concluded.

s	aintree,					Allen Lawson of Braintree.	Henry N. Longley of Braintree.	S	even	th D	istri	ict.		Walter F. Stephens of Randolph.
	n,			42 628 152	Randolph, Sharon, . Stoughton,	:	:	:		:	167 192 208			
Total,	Total,					834	822	Total,						567

`	Eigh	th D	istri	ct.		Frederic W. King- man of Walpole.	N	John H. Faulk of Dover.					
Norwood, Walpole,	:	:	:			635 239	Dover, . Medfield,	:		-			92 140 116
Total,	•			٠		874	Medway, Millis, Norfolk, Wellesley,	:	:	:	:		104 56 532
							Total,						1,040

Tenth District.	Jacob F. Geb of Franklin.	Joseph G. Ray of Franklin.	Matthew J. Van Leenven of Franklin.	All Others.	Tenth District — Con.	Jacob F. Geb of Franklin.	Joseph C. Ray of Franklin.	Matthew J. Van Leenven of Franklin.	All Others.
Bellingham, Foxborough, Franklin, Plainville,	29 48 536 40	15 81 270 13	9 87 97 23	- 1 -	Wrentham,	<b>34</b> 687	445	22 238	

# $Representatives \ in \ the \ General \ Court -- Continued.$

### County of Plymouth.

	Firs	t Dis	stric	t.		Alfred P. Richards of Plymouth.	Second 1	rict.	Abraham S. Feinberg of Marsh-field.	Ernest H. Sparrell of Norwell.	All Others.		
Plymouth, Total,						892 892	Duxbury, Marshfield, Norwell, Pembroke, Scituate, Total,		:		79 126 13 52 30	34 119 210 58 309	3 3

Third District.	John Q. Knowles of Hull.	Walter Shuebruk of Cohasset.	Arthur C. Sampson of Hanson.
Cohasset,	40 71 51	323 352 143	Hanover,
Total,	162	818	Total,

Fifth District.					Frank N. Coulson of Whitman.	All Others.		Frank E. Barrows of Carver.							
Abington, Whitman, Total,	•		•			186 224 410	186 – 224 I	Carver, . Lakeville, Marion, . Mattapoisett Rochester, Wareham,			:	:			94 41 81 138 51 340

Seventh District.

Total,

#### REPUBLICAN.

# $Representatives\ in\ the\ General\ Court -- {\bf Continued}.$

County of Plymouth - Concluded.

Eighth District.

	Morrill S Middle	All Othe						George l of Eas
Halifax,	37 157 463 38	_ 	Bridgewa East Bri West Bri	ater, . dgewater, dgewater,	:		:	271 110 211 592
Total,	695	1	100					
Ninth District	t.			Charles R. Hill- berg of Brockton.		Patrick Peterson of Brockton.		Emil K. Steele of Brockton.
Вкосктом: — Wards 3, 4,				496		286		408
Total,		•	.	496		286		408
Tenth District.	Herbert A. Bartlett	of Brockton.	Ezra W. Clark of Brockton.	Thomas F. Lee of	Brockton.	S. Alfred Spear of Brockton.		John A. Thomas of Brockton.
Brockton: — Wards 1, 2, 5,	. 5	14	673	5	12	325		283
Total,	. 5	14	673		12	325		283
		-					-	Į.
Eleventh District.			Fred F. Beal of Brockton.	A. Webster Butler of Brockton.		Frank W. Eaton of Brockton.		Oliver B. Poole of Brockton.
Brockton: — Wards 6, 7,			222	28	3	370		95
		_					1	

222

283

370

95

# Representatives in the General Court — Continued.

#### County of Suffolk.

First District.	Edward J. Cox of Boston.	Arthur F. Langley of Boston.	Alphonse Palumbo of Boston.	Stephen C. Sullivan of Boston.	Second District.	·	Crescenzo De Si- mone of Boston.
Boston: — Ward 1,	494	212	47	310	Boston: — Ward 2,	141	180
Total,	494	212	47	310	Total,	141	180

Third District.	Frank L. Omond of Boston.	William A. Palmer of Boston.	Fourth District.	Cornelius F. Galvin of Boston.
Boston: — Ward 3,	109	128	Boston: — Ward 4,	67
Total,	109	128	Total,	67

Fifth District.	Joseph A. Langone of Boston.	Giuseppe Lariccia of Boston.	John J. McCor- mack of Boston.	Eiser Spotnitz of Boston.	Sixth Distric	ct.	Sarah Goddard of Boston.	Mary A. Harris of Boston.	Alice E. Moran of Boston.
Boston: — Ward 5, Total,	197	144	153	61	Boston: — Ward 6, . Total, .		284	272	258 258

Seventh District.	Warren J. Adams of Boston.	George Y. Banchor of Boston.	William J. Conlon of Boston.	Davis B. Keniston of Boston.	John F. B. Litch-field of Boston.	James A. Sanborn of Boston.	John Sargent of Boston.	Frank E. Shute of Boston.	Albert A. Sutherland of Boston.
Boston: — Ward 7,	363	556	1,762	1,982	631	274	154	71	1,801
Total,	363	556	1,762	1,982	631	274	154	71	1,801

# $Representatives\ in\ the\ General\ Court -- \ Continued.$

### County of Suffolk - Continued.

Eighth District.	James M. Hunnewell of Boston.	Henry L. Shattuck of Boston.	G. Kendrick Smith of Boston.
Boston: — Ward 8,	1,692	1,562	315
Total,	1,692	1,562	315

#### Ninth District.

No nomination.

Tenth District.	Henry J. Kogel of Boston.	Miles V. Murphy of Boston.	Eleventh District.	Alfred Ray Mitchell of Boston.	All Others.
Boston: — Ward 10,	247	227	Boston: — Ward 11,	176	1
Total,	247	227	Total,	176	1

		Tw	elfth	Dis	trict	`			William M. Jordan of Boston.	George W. Milli- ken of Boston.
Boston: — Ward 12,									227	182
Total,									227	182

# Representatives in the General Court — Continued.

County of Suffolk - Continued.

Thirteent	h Di	stric	t.	William Foster Brown of Boston.	Matthew Washington Bullock of Boston.	Frank Gaston Hill of Boston.	Andrew Berkeley Lattimore of Boston.	William T. Miller of Boston.	Uriah N. Murray of Boston.	Augustin Henry Scales of Boston.	Robert Edwin Scott of Boston.	Charles Hayward Seales of Boston.
Boston: — Ward 13, Total, .				153	398	205 205	472	63	184	83 83	160	159

Fourteenth District.	Henry R. Roche- fort of Boston.	Fifteenth District.	Herbert E. Meyer of Boston.	Domenico Scordino of Boston.
Boston: — Ward 14,	. 280	Boston: — Ward 15,	368	244
Total,	. 280	Total,	368	244

Sixteenth District.	Elijah Adlow of Boston.	Thomas H. Bates of Boston.	Katharine W. Dowling of Boston.	Barnard Morrison of Boston.	Jacob Pofeher of Boston.	John S. Richardson of Boston.	Coleman Silbert of Boston.	Edmund Weber of Boston.
Boston: — Ward 16,	738	96	444	520	84	682	1,046	649
Total,	738	96	444	520	84	682	1,046	649

Seventeenth District.	Albert H. Casey of Boston.	Frank S. Atwood of Boston.	All Others.	Louis S. Blackstone of Boston.  Joseph H. Brody of Boston.
Boston: — Ward 17,	482	9	2	Boston: —   Ward 18,

 $Representatives\ in\ the\ General\ Court -- {\bf Continued}.$ 

County of Suffolk - Continued.

Nineteenth District.	Alexander Bann- wart of Boston.	Charles E. Beatty of Boston.	Chester C. Brett of Boston.	Frank L. Brier of Boston.	Herbert W. Burr of Boston.	Peter F. Costello of Boston.	Sylvester Kauf- man of Boston.	Howard V. Knight of Boston.	Charles Shulman of Boston.	All Others.
Boston: — Wards 19, 20, .	147	758	439	1,366	1,329	715	528	781	932	1
Total,	147	758	439	1,366	1,329	715	528	781	932	1

Twentie	th D	distri	ict.	Frank McDonald of Chelsea.	Edward E. Willard of Chelsea.	Twenty-fi	rst I	Distri	ct.	Elmer E. Dawson of Winthrop.	C. Joseph Harvey of Winthrop.	Winthrop Magee of Winthrop.
CHELSEA: — Wards 4, 5, REVERE: — Ward , Total,				318 111 429	886 277 1,163	Winthrop, Total,				1,352 1,352	161	697

Twenty-second District.	Oscar C. Blaney of Boston.	Seymour C. Butler of Boston.	Robert W. S. Cox of Boston.	Freeman O. Emerson of Boston.	George A. Gilman of Boston.	Benjamin C. Lane of Boston.	William J. Miller of Boston.	William H. Morgan of Boston.	George Penshorn of Boston.	Harry G. Scamp- ton of Boston.	Emil S. Schrift-giesser of Boston.
Boston: — Wards 22, 23,	1,277	377	532	1,209	1,557	1,367	381	407	1,332	473	212
Total,	1,277	377	532	1,209	1,557	1,367	381	407	1,332	473	212

Twenty-third District.	George E. Bemister of Chelsea.	Thomas I. Carleton of Chelsea.	Edward J. Carlon of Chelsea.	Arthur Carolan of Chelsea.
CHELSEA: — Wards 1, 2, 3,	241	402	301	147
Total,	241	402	301	147

# Representatives in the General Court — Continued.

County of Suffolk - Concluded.

Twenty-fourth District.	Maurice N. Abrahamson of Boston.	Walter J. Carlson of Boston.	Leo S. Hamburger of Boston.	Leroy S. Harris of Boston.	John F. Hurley of Boston.	Walter E. Jackson of Boston.	William D. Lancaster of Boston.	Kenneth C. Macdonald, Jr., of Boston.	Hyman A. Maga- zine of Boston.	Frank B. Phinney of Boston.	Charles A. Ufford of Boston.
Boston: — Wards 21, 24,	648	256	1,085	816	160	486	1,114	490	646	1,175	781
Total,	648	256	1,085	816	160	486	1,114	490	646	1,175	781

Twenty-fifth District.	Martin Hays of Boston.	All Others.	Francis B. Mc-Kinney of Boston.
Boston: — Ward 25, Total,	1,084	4	Boston: — 6 13 Total,

Twenty-seventh District.												Herbert S. Grutch- field of Revere.		
REVERE: — Wards 1, 2, 3, 5,														1,167
Total, .														1,167

#### County of Worcester.

Fir	st	Dist	rict.		Almond Smith of Athol.	Clifton E. Walcott of Barre.	Second Distri	ict.	Charles H. Hartshorn of Gardner.	George Herbert Herrick of Win- chendon.	James Edward Young of Win-
Athol, . Barre, . Dana, . Petersham, Phillipston, Total,					662 81 26 28 6	135 360 37 53 27 612	Gardner, Hubbardston, Royalston, Rutland, Templeton, Winchendon,		807 88 45 107 144 253	278 21 19 36 62 81 497	524 72 28 76 121 344 1,165

# Representatives in the General Court — Continued.

### County of Worcester -- Continued.

Third District.	Joseph C. Paige of Hardwick.	All Others.	F	our	th D	istri	ct.		Alonzo B. David- son of Leicester.
Hardwick, New Braintree, North Brookfield, Oakham, Spencer, West Brookfield,	94 23 198 69 175 82 641	4	Brookfield, Charlton, Leicester, Paxton, Sturbridge, Warren,					 	228 62 142 49 67 64

Fifth District.	Felix Gatineau of Southbridge.	Sixth District.	Georgo J. Brunell of Webster. Charles N. Turner of Oxford.
Dudley,	72 571	Auburn,	230 263 192 400 484 21
Total,	643	Webster,	906 87

Sev	Charles F. Holman						Louis E. Jacobs of Millville,	Eig	hth 1	Distri	ct.			Eben S. Draper of Hopedale.
Douglas, Millbury,						$\frac{105}{355}$	13 12	Blackstone, Hopedale,				:		$\frac{29}{224}$
Millville,						37	75	Mendon, .						52
Sutton,						65	14	Northbridge,						245
Uxbridge,						235	59	m . 1						***
Total,						797	173	Total,					•	550

# $Representatives\ in\ the\ General\ Court -- \ Continued.$

### County of Worcester — Continued.

Ninth Dis	Ninth District.					Ninth Di	stric	t — (	Con.	Elbert M. Crockett of Milford.	Howard S. Shepard of Shrews-bury.
Grafton, Milford,				288 417 184 62	305 330 227 66	Upton, Westborough, Total,	:		<i>.</i>	131 379 1,461	119 414 1,461

Te	Tenth District.				Frank H. Baldwin of Boylston.	George C. F. Hudson of Clinton.	Tenth District — Con.	Frank II. Baldwin of Boylston.	George C. F. Hudson of Clinton.
Berlin, Bolton, Boylston, Clinton, Harvard, Holden, Lancaster,					107 76 34 416 82 333 172	108 81 33 491 84 311 184	Northborough,	112 63 166 114 1,675	111 60 164 115

Eleventh District.	Thomas J. Ames of Leominster.	John C. Hull of Leominster.	George H. Snow of Leominster.	Antoine D. Vallee of Leominster.	Alfred H. Whitney of Ashburnham.
Ashburnham, . Fitchburg: — Ward I, Leominster, . Westminster, .	38 109 561 15	113 210 861 84	88 38 87 3	22 66 412 1	234 231 449 100
Total,	723	1,268	216	501	1,014

# $Representatives\ in\ the\ General\ Court -- \ Continued.$

#### County of Worcester - Continued.

Twelfth District.	Louis N. Des- Chenes of Plymouth.	Henry H. Wheelock of Fitchburg.	Thirteenth District.	Edwin G. Norman of Worcester.
FITCHBURG: — Wards 2, 3, 4, 5, 6, Lunenburg, Total,	1,610 101 1,711	2,031 130 2,161	Worcester: — Ward 1,	642 642

Fourteenth District.	Albert T. Wall of Worcester.	Fifteenth District.	Augustus L. La- cava of Worces- ter.
Worcester: — Ward 2,	608	Worcester: — Ward 3,	6
Total,	608	Total,	6

										of
		Si	xtee	nth	Dist	rict.				Oliver Blair Worcester.
Vorcester: — Ward 4, .										254
Total, .										 254

#### Seventeenth District.

No nomination.

# Representatives in the General Court — Concluded.

County of Worcester — Concluded.

Eighteenth District.	Carl J. Rolander of Worcester.	Nineteenth District.	Clarence Milton Hall of Worces- ter. Herbert F. Winn	of Worcester.
Worcester: — Ward 6,	519	Worcester: — Ward 7,	218	656
Total,	519	Total,	218	656

Twentieth District.	James B. Coulson of Worcester.	William A. Lytle of Worcester.	Walter L. Mellen Worcester.	Twenty-first District.	Oscar E. Arkwell of Worcester.	George F. Brooks of Worcester.	John A. Clough of Worecster.	John E. Parks of Worcester.
Worcester: — Ward 8, Total,	89	432	470	Worcester: — Ward 9,	274	300	195	79

	Twenty-second District.											Charles S. Holden of Worcester.		
WORCESTER: — Ward 10,														1,008
Total,														1,008

# County Commissioners.

County	of	Bar	nsta	ble.	Benjamin F. Bourne of Bourne,	Frank G. Thacher of Barnstable.	County of	Ва	rnst	able	C	on.	Benjamin F. Bourne of Bourne.	Frank G. Thacher of Barnstable.
Barnstable,					348	448	Orleans,						55	55
Bourne,				•	387 33	286 38	Provincetown						103 111	13 <del>4</del> 107
	•				110	132	Sandwich, Truro,						16	22
Chathani,					146	183	Wellfleet,				-		60	60
Dennis,			*			12		•	-				113	128
Eastham.					13		Yarmouth,	•				*	116	120
					181	173 88	Total,						1,770	1,876
Harwich,					85		Total,	•	•				1,770	1,010
Mashpee,			-		9	10								

County of Berkshire.	Frank Howard of Pittsfield.	Robert S. Tillot- son of Lenox.	All Others.	County of Berkshire — Con.	Frank Howard of Pittsfield.	Robert S. Tillotson of Lenox.	All Others.
Adams, Alford, Becket, Cheshire, Clarksburg, Dalton, Egremont, Florida, Great Barrington, Hancock, Hinsdale, Lanesborough, Lee, Lenox, Monterey,	200 4 22 45 26 119 14 14 138 16 18 32 52 120	158 2 20 31 21 92 17 92 201 3 13 23 55 137		New Marlborough, NORTH ADAMS, Otis, Peru, Peru, Pritsfield, Richmond, Sandisfield, Savoy, Sheffield, Stockbridge, Tyringham, Washington, West Stockbridge, Williamstown, Windsor,	12 366 12 5 1,146 27 3 12 130 6 8 39 105	7 279 12 2 1,008 22 3 9 26 103 6 7 25 54 6	- - - 2 2 - - - 7 7
Mount Washington, New Ashford,	8 8	$\frac{4}{5}$	=	Total,	2,862	2,364	9

County of Bristol.	John I. Bryant of Fairhaven.	Richard E. Warner of Taunton.	All Others.	County of Bristol — Con.	John I. Bryant of Fairhaven.	Richard E. Warner of Taunton.	All Others.
Acushnet,	170 513 34 198	117 540 39 191	-	Dighton, Easton,	$^{144}_{218}_{424}_{3,862}$	171 249 367 3,924	- - -

 $County\ Commissioners -- {\bf Continued}.$ 

County of Bristol — Con.	John I. Bryant of Fairhaven.	Richard E. Warner of Taunton.	All Others.	County	of B Con.	risto	ol .	John I. Bryant of Fairhaven.	Richard E. Warner of Taunton.	All Others.
Freetown, Mansfield, New Bedford, North Attleborough, Norton, Raynham, Rehoboth,	64 329 6,507 316 249 112 61	58 414 5,647 318 366 146 85	3 -	Seekonk, Somerset, Swansea, TAUNTON, Westport, Total,				27 80 106 1,666 72 15,152	29 87 110 1,992 74 14,924	5

County of Dukes County.	George L. Donaldson of West Tisbury.	Frederick W. Smith of Oak Bluffs.	All Others.	County of Dukes County — Con.	George L. Donald- son of West Tis- bury.	Frederick W. Smith of Oak Bluffs.	All Others.
Chilmark,	26 101 18 17 49	15 81 14 13 73	1 - - -	Tisbury,	186 51 448	149 38 383	1

County of Essex.	G. Arthur Bodwell of Salem.	Charles D. Brown of Gloucester.	Benjamin B. Gil- man of Haver- hill.	James C. Poor of North Andover.	
Amesbury, Andover, Beverly, Boxford, Danvers, Essex, Georgetown, Gloucester, Groveland, Hamilton, Haverrill, Ipswich, Lawrene, Lynnfield, Manchester, Marblehead, Merrimac,	167	128	54	341	355
	371	622	36	280	723
	746	368	281	230	738
	21	10	6	47	57
	786	143	204	337	595
	19	43	3	9	30
	37	27	10	173	95
	203	1,021	143	162	616
	22	37	20	220	113
	72	53	18	31	96
	654	373	422	3,985	1,764
	170	178	45	120	283
	748	387	227	1,134	2,204
	2,714	1,330	1,002	1,750	2,650
	62	37	22	33	110
	78	132	14	38	143
	406	177	137	259	434
	77	29	16	280	177

County of Essex—Con.						G. Arthur Bodwell of Salem.	Charles D. Brown of Gloueester,	Frank H. Forsyth of Salem.	Benjamin B. Gil- man of Haver- hill.	James C. Poor of North Andover.
METHUEN, Middleton, Nahant, Newbury, Newbury, Newburyport, Rockport, Rowley, Salem, Salisbury, Saugus, Swampscott, Tonsfield						388 62 109 42 228 143 547 54 35 2,254 21 238 564 50	146 20 41 78 936 75 96 208 56 294 48 123 248 10	75 20 31 4 82 33 166 20 2 1,028 3 89 202 7	543 28 40 97 610 272 182 18 27 393 45 237 372 39	987 68 95 144 626 584 550 167 113 1,204 242 657 96
Topsfield, Wenham, West Newbury Total,	,				:	12,170	21 27, 6,962	14 3 4,445	26 107 12,458	70 117 16,956

County of Franklin. B. Avery of Charlemont.					William B. Avery of Charlemont.	Allen C. Burnham of Montague.	William B. Avery of Charlemont.	Allen C. Burnham of Montague.
Ashfield, Bernardston Buckland, Charlemont, Colrain, Conway, Deerfield, Erving, Gill, Greenfield, Hawley, Heath, Leverett,					17 75 34 64 77 20 214 32 44 437 10 15	10 76 26 44 53 15 194 33 59 416 8 7 32	Monroe, 12 Montague, 328 New Salem, 34 Northfield, 88 Orange, 400 Rowe, 22 Shelburne, 89 Shutesbury, 12 Sunderland, 1552 Warwick, 23 Wendell, 13 Whately, 30	12 504 29 89 358 13 59 12 115 17 17 12 25
Leyden,			:	:	26	25	Total, 2,306	2,243

County of Hampden.	William H. Ensign of Westfield.	Percy N. Hall of Westfield.  Charles C. Spell- man of Spring-		County of Hampden — Con.	William H. Ensign of Westfield.	Percy N. Hall of Westfield.	Charles C. Spell- man of Spring- field.	All Others.
Agawam,	77 14 20		7 9 8	Chester, Снісорее, East Longmeadow, .	3 157 54	6 119 30	6 207 77	-

County of Hampden — Con.	William H. Ensign of Westfield.	Percy N. Hall of Westfield.	Charles C. Spell- man of Spring- field.	All Others.	County of Hampden — Con.	William H. Ensign of Westfield.	Percy N. Hall of Westfield.	Charles C. Spell- man of Spring- field.	All Others.
Granville, Hampden, Holland, Holland, Holvoke, Longmeadow, Ludlow, Monson, Montgonery, Palmer, Russell,	12 22 16 708 99 57 156 3 217	18 21 4 613 45 36 114 5 167 15	10 27 16 801 135 75 237 3 321	2	Southwick, SPRINGFIELD, Tolland, Wales, West Springfield, Westfield, Wilbraham, Total,	14 3,503 5 26 570 233 32 6,009	31 1,785 13 372 310 45 3,804	16 5,119 5 34 708 276 60 8,288	2

County of Hampshire.	N. Seelye Hitch- cock of East- hampton.	Frank M. Sibley of Ware.	All Others.	County of Hampshire — Con.	N. Seelye Hitch- cock of East- hampton.	Frank M. Sibley of Ware.	All Others.	
Amherst, Belchertown, Chesterfield, Cummington, Easthampton, Enfield, Goshen, Granby, Greenwich, Hadley, Hatfield, Huntington, Middlefield,	548 36 41 50 502 46 17 17 9 112 119 72 13	460 41 40 45 463 51 11 16 12 91 89 58		Northampton, Pelham, Pelham, Plainfield, Prescott, South Hadley, Southampton, Ware, Westhampton, Williamsburg, Worthington,	1,319 47 22 13 439 57 115 41 172 26 3,833	1,106 48 19 12 371 51 139 36 153 20 3,442	1	

Cor	ıntı	y of :	Midd	llese	x.			Arthur W. Colburn of Dracut.	Alfred L. Cutting of Weston.	George A. Good- win of Somer- ville.	Walter D. Ward- well of Cam- bridge.
Acton, . Arlington,					54 303	150 779	32 259	122 888			
Ashby, . Ashland, .								303 35 37	58	5	37
Ashland, .							- 1	37	108	23	92 82
Ayer, Bedford, .								$\frac{45}{32}$	91 87	29 15	82 83
Belmont,								94	338	68	351
Billerica, .								377	211	111	164 24 52
Boxborough,							- 1	$\frac{5}{78}$	28 45	$\begin{smallmatrix} 3\\25\end{smallmatrix}$	24
Burlington,								78	45	25	52

							Arthur W. Colburn of Dracut.	Alfred L. Cutting of Weston.	George A, Good- win of Somer- ville.	Walter D. Ward-well of Cambridge.
Cambridge							904	2.296	980	3,743
Carlisle,							39	31	4	48
Chelmsford, .						. !	251	157	56	93
Concord,							96	324	46	230
Dracut,		,					222	78	25	44
Dunstable,						.	16	11	2	9
Everett,							1,402	1,567	1,412	1.926
Framingham, .							334	814	147	571
Groton,							83	128	28	108
Holliston,							64	114	24	75
Hopkinton, .							64	112	27	98
Hudson,							89	299	58	251
Lexington, .						.	75	306	60	302
Lincoln,							14	124	12	114
Littleton, .							3.5	117	l îī	110
LOWELL,							4,849	2,180	1.127	1.717
IALDEN, .						. 1	942	1.672	834	1,699
MARLBOROUGH,						. 1	171	506	104	347
Maynard, .							48	120	28	86
MEDFORD, .							918	1.507	1.099	1,682
MELROSE							789	1,458	625	1,552
Natick							259	566	96	351
NEWTON,							1.025	2,861	424	2,244
North Reading.							45	71	29	67
Pepperell, .						.	44	51	7	30
Reading,							273	572	143	553
REVERE,							497	765	410	796
Sherborn, .							34	80	10	60
Shirley,							49	52	20	39
OMERVILLE, .						. 1	2.021	3,057	3,704	4,302
Stoneham, .						.	92	276	65	283
Stow,						.	29	85	10	. 68
Sudbury, .						. 1	20	53	1 7	25
ewksbury, .						.	87	49	8	29
Cownsend, .							47	. 77	20	65
'yngsborough,						- 1	66	61	14	32
Vakefield, .						.	301	597	251	500
VALTHAM, .						- 1	486	1,529	246	1.037
Vatertown, .							317	765	161	748
Vayland,						1	31	99	. 7	52
Vestford,						.	56	89	9	89
Veston,							44	302	9	241
Vilmington, .						. !	37	56	13	63
Vinchester, .						- 1	263	880	145	787
Vinthrop,						.	553	947	482	982
Voburn, .					٠	.	281	387	125	309
Total, .						.	19,422	30,143	13,694	30,452

County of Norfolk.	Frederick L. Fisher of Norwood.	Harrison C. Hum- phrey of Quincy.	John F. Merrill of Quincy.	Evan F. Richardson of Millis.	All Others.
Avon,	36 23 461	18 3 460	43 16 581	34 27 363	1

County	of No	rfolk -	— Соп	Frederick L. Fisher of Norwood.	Harrison C. Hum- phrey of Quincy.	John F. Merrill of Quincy.	Evan F, Richardson of Millis.	All Others.
Brookline, Canton, Cohasset, Dedham, Dover, Foxborough, Franklin, Holbrook, Medfield, Medway, Millis, Millis, Millon, Needham, Norfolk, Norwood, Plainville, QUINCY, Randolph, Sharon, Stoughton, Walpole, Wellesley, Westwood, Weymouth, Werntham,				1,309 124 137 309 25 123 345 82 92 52 32 308 276 32 649 1,090 114 114 114 114 118 344 270 65	482 27 65 109 10 27 86 56 58 12 9 243 77 1 1 38 2,819 33 33 43 36 110 23 326	1,730 74 191 255 47 86 229 125 34 68 60 274 233 26 173 41 2,657 112 107 103 93 258 35 300 45	1,689 95 137 304 73 141 403 99 106 115 218 377 65 176 176 171 102 107 116 119 283 501 261 69	
Total,				6,823	5,287	7,976	6,853	7

County of Plymouth.	Frederick T. Bailey of Scituate.	Jere B. Howard of Brockton.	Oddinij di I ijindum Com.	Brockton.
Abington, Bridgewater, Brockton, Carver, Duxbury, East Bridgewater, Halifax, Hanover, Hanson, Hingham, Hull, Kingston, Lakeville, Maroin, Marshfield,	159 251 2,253 66 95 79 33 137 85 369 137 162 24 62 214	148 248 2,823 59 70 96 32 110 82 284 105 135 32 55 123	Norwell,         190           Pembroke,         93           Plymouth,         719           Plympton,         36           Rochester,         42           Rockland,         394           Scituate,         279           Wareham,         233           West Bridgewater,         160           Whitman,         202	85 334 132 67 609 33 37 381 194 212 211 207

REPUBLICAN.

 ${\it County~Commissioners} - {\it Concluded}.$ 

Ashburnham,	Cou	inty o	f Wor	rceste	r.		Warren Goodale of Clinton.	Walter B. Mellen of Brookfield.	Arthur C. Moore of Southbridge.	All Others.
Westborough,     378     334     138     -       Westminster,     88     31     64     -       Winchendon,     226     145     155     -       WORCESTER,     4,267     2,576     2,957     -	Athol, Athol, Auburn, Barre, Berlin, Bellackstone, Bolton, Boylston, Brookfield, Charlton, Clinton, Dana, Douglas, Douglas, Dudley, Frrchburg, Grafton, Hardwick, Harvard, Holden, Hopedale, Hubbardston, Laneaster, Leicester, Leicester, Lunenburg, Mendon, Millbury, Millville, New Braintree, Northbridge, Oakham, Oxford, Paxton, Petersham, Phillipston, Princeton, Royalston, Shrewsbury, Southborough, Southborough, Southborough, Southbridge, Spencer, Sturbridge, Sturbridge, Warren, West Brookfiel	Ad,					474 239 246 107 23 76 35 113 29 453 36 106 44 1,846 582 230 61 89 309 191 76 189 103 37 295 214 31 14 86 113 193 37 289 393 31 14 86 113 193 37 289 39 39 31 14 86 113 193 37 289 39 39 39 30 31 31 40 20 31 41 42 31 42 42 34 42 42 42 42 42 42 44 42 42 44 42 42 44 42 44 42 44 42 44 42 44 44	314 146 165 39 25 32 117 21 196 22 104 37 869 321 178 869 321 178 52 54 46 65 15 176 61 52 30 199 27 28 10 13 28 10 13 28 10 13 28 10 14 149 74 21 27 60 46 77 50 60 46 334 334 331 145 2,576	294 241 163 106 9 58 28 147 50 297 19 22 39 1,408 358 219 42 61 218 144 49 81 87 573 84 311 237 172 39 9 194 551 151 265 155 155 155 155 156 288 1511 166 388 169 194 51 517 265 17 27 28 28 169 194 51 51 58 58 151 58 58 151 58 58 151 58 58 58 151 58 58 58 58 58 58 58 58 58 58 58 58 58	

## Sheriff.

Cour	nty	of B	arns	table	е.	Henry M. Percival of Orleans.	County	of :	Barn	stab	Ie	Con.		Henry M. Percival of Orlcans.
Barnstable, Bourne, . Brewster, Chatham, Dennis, . Eastham, Falmouth,	:				:	426 340 53 164 224 17 201	Provincetown Sandwich, Truro, Wellflect,							58 164 105 32 76 142
Harwich, Mashpee,						105 17	Total,	•					.	2,124

County of Ber	kshii	re.	John Nicholson of Pittsfield.	All Others.	John Nicholson of Pittsheld.  All Others.
Adams, Alford, Becket, Cheshire, Clarksburg, Dalton, Egremont, Florida, Great Barrington, Hancock, Hinsdale, Lanesborough, Lee, Lenox, Monterey, Mount Washington, New Ashford,			217 3 25 45 29 116 20 14 253 21 31 56 148 10 8		New Marlborough,         12         —           NORTH ADAMS,         393         —           Otis,         17         —           Peru,         5         —           PITTSFIELD,         1,171         I           Richmond,         27         —           Sandisfield,         6         —           Savoy,         10         —           Sheffield,         40         —           Stockbridge,         144         —           Tyringham,         7         —           Washington,         9         —           West Stockbridge,         45         —           Williamstown,         114         —           Windsor,         9         —           Total,         3,029         1

County of Bristol.	Isaac E. Willetts, of Taunton.	All Others.	County of Bristol — Con.	Isaac E. Willetts of Taunton.	All Others.
Acushnet,	. 182 . 555 . 38 . 219	-	Dighton,	168 260 400 4,408	- - -

County of Bristol — Con.	Isaac E. Willetts of Taunton.	All Others.	County	of :	Brist	ol —	Con.		Isaac E. Willetts of Taunton.	All Others.
Freetown, Mansfield, New Bedford,	68 421 6,275	- - 1	Seekonk, Somerset, Swansea,						32 89 109	- - -
North Attleborough,	324 350 143 83	-	Taunton, Westport,					:	1,973 77 16,174	1

County of D	County of Dukes County.					Walter H. Renear of Tisbury.	County of Dukes County — Con.		Harry J. Horton of Tisbury.	Walter H. Renear of Tisbury.
Edgartown, .					3 29	29 91	Tisbury,	:	84 9	131 49
Gay Head, . Gosnold, . Oak Bluffs, .			:	:	8 4 12	9 16 73	Total,	٠	149	398

County	f Esse	x.	Eben T. Brackett of Lynn.	A. Preston Chase of Danvers.	William F. Craig of Lynn.	Porter C. Croy of Haverhill.	Charles E. Good-hue of Ipswich.	Arthur G. Wells of Lynn.
Amesbury, Andover, Beverly, Boxford, Danvers, Essex, Georgetown, Gloucester, Groveland, Hamilton, Haverhill, Ipswich, Lawrence, Lynn, Lynnfield, Manchester, Matblehead, Merrimac,			. 144 355 . 151 . 33 . 33 . 1 . 88 . 78 . 79 . 90 . 22 . 181 . 765 . 180 . 90	89 342 14 989 3 21 94 10 9 210 13 142 157 11 38	48 112 63 3 9 1 4 112 23 343 6 343 9 452 1,234 29 105 22	277 257 149 29 84 8 51 179 135 36 2,730 3 718 65 4 21 98 222	82 263 271 16 36 19 120 296 44 45 189 620 411 112 98 193 20	156 112 497 14 157 30 11 495 28 915 65 873 3,611 3,611 37 306 48

# 

METHUEN,         57         28         80         434         210           Middleton,         -         40         9         12         16           Nahant,         39         9         42         6         43           Newbury,         9         19         5         62         60           Newbury,roft,         63         97         78         256         481           North Andover,         29         27         40         227         138	374 31 67
PEABODY,         25         244         19         140         51           Rockport,         32         14         13         31         64           Rowley,         4         4         6         12         97           SALEM,         257         919         191         422         478           Salisbury,         4         6         15         46         10           Saugus,         84         15         94         16         24           Swampscott,         125         49         309         34         41           Topsfield,         1         39         8         7         28           Wenham,         7         9         3         8         57           West Newbury,         4         11         8         60         24           Total,         2,209         3,990         3,526         6,839         4,662	46 694 185 455 104 15 851 29 318 680 34 28 54

Coun	ıty	of l	Fran	klin	•		James B. Bridges of Deerfield.	County	7 of	Fra	nklir	ı — (	Con.		James B. Bridges of Deerfield.
Ashfield, Bernardston, Buckland,			:	:			15 90 34	Monroe, . Montague, New Salem,							13 538 41
Charlemont, Colrain,							68 80	Northfield, Orange,	:						113 483
Conway, Deerfield,							$\frac{21}{259}$	Rowe, . Shelburne,		:				:	19 81
Erving, . Gill, .							40 62	Shutesbury, Sunderland.							12 171
Greenfield, Hawley, .		÷	·	÷			455	Warwick, Wendell,	÷			÷			23 16
Heath, . Leverett,						:	13 58	Whately,	:	:				:	35
Levereit, Leyden, .		:	:	1	:		31	Total,							2,780

Cou	nty	of H	Iamp	oden.		Embury P. Clark of Springfield.	County of Hampden — Con.	Embury P. Clark of Springfield.
Agawam, Blandford, Brimfield,	:	:				120 20 38	Chester,	8 262 87

County of Hampden — Co	n.	Embury P. Clark of Springfield.	County of Hampden — Con.	Embury P. Clark of Springfield.
Granville,		25 37	Southwick,	34 5,770
Holland,		25	Tolland,	5
HOLYOKE,		1,301	Wales,	35
Longmeadow,		142	West Springfield,	831
Ludlow,		91	Westfield,	454
Monson,		298	Wilbraham,	78
Montgomery,		6 396	Total,	10,086
Palmer,		23	Total,	10,080

County of Hampshire	Albert G. Beck-mann of North-ampton.	Frederick L. Frost of Easthampton.	Frank H. Guinan of Northampton.	All Others.	County of Hampshire — Con.	Albert G. Beck-mann of North-ampton.	Frederick L. Frost of Easthampton.	Frank H. Guinan of Northampton.	All Others.
Amherst, Belchertown, Chesterfield, Cummington, Easthampton, Easthampton, Goshen, Granby, Greenwich, Hadley, Hatfield, Huntington, Middlefield,	254 13 15 31 59 21 1 3 6 47 71 30 6	144 18 24 15 553 5 6 3 1 38 24 29 6	211 11 24 17 35 33 13 13 6 29 36 24 2	-	Northampton, Pelham, Plainfield, Preseott, South Hadley, Southampton, Ware, Westhampton, Williamsburg, Worthington,	1,052 17 10 8 56 12 58 25 82 10 1,887	258 26 1 5 362 39 20 21 51 17	347 17 9 4 88 11 67 1 75 4	1 1

County of M	iiddle	esex	•	John R. Fairbairn of Cambridge.	All Others.	John R. Fairbairn of Cambridge.	All Others.
Acton, Arlington, Ashloy, Ashland, Ayer, Bedford, Belmont, Billerica, Boxborough, Burlington, CAMBRIDGE,				203 1,240 80 136 137 112 449 491 36 108 4,235	- - - - - - 3 - 1	Carlisle,         63           Chelmsford,         308           Concord,         376           Dracut,         208           Dunstable,         20           Everett,         3,635           Framingham,         1,012           Groton,         174           Holliston,         155           Hopkinton,         177           Hudson,         374	1

County of Middlesex — Con.	John R. Fairbairn of Cambridge.	All Others.	John R. Fairbairn of Cambridge.
Lexington,	407	_	Stoneham,
Lincoln,	131	- !	Stow,
Littleton,	143	- 1	Sudbury,
Lowell,	5,219	- 1	Tewksbury, 94 -
MALDEN,	2,855	-	Townsend,
Marlborough,	632	-	Tyngsborough, 93 -
Maynard,	164	-	Wakefield, 949 -
Medford,	2,956	-	Waltham, 1,663   -
Melrose,	2,594	-	Watertown, 1,057 -
Natick,	709	-	Wayland,
Newton,	3,562	-	Westford,
North Reading,	113	-	Weston,
Pepperell,	77	-	Wilmington,
Reading.	827	-	Winchester,
Sherborn,	112	-	Woburn,
Shirley,	90	-	m . 1
Somerville,	7,014	-	Total, 48,252 5

County of Nantucket.									Joseph A. Johnson, Jr., of Nan- tucket.	Warren B. Chase of Nantucket.	All Others.
Nantucket,									19	18	4
Total,									19	18	4

County of Norfolk.					Samuel H. Capen of Dedham.	County of Norfolk — Con.							Samuel H. Capen of Dedham.		
Avon, .							76	Needham,							513
Bellingham, Braintree.							46	Norfolk,							62
Brookline,					•	.	1,029 2,788	Norwood, Plainville,	٠	•					647 76
Canton, .						. [	170	Quincy, .	•	•		•			3,801
Cohasset,						.	299	Randolph,			•				158
Dedham,						:	522	Sharon, .			· .		Ċ		203
Dover, .						. j	. 91	Stoughton,							211
Foxborough,						.	209	Walpole,							232
Franklin,						.	601	Wellesley,							542
Holbrook,						.	191	Westwood,							129
Medfield,						- 1	136	Weymouth,							601
Medway,						-	117	Wrentham,							115
Millis, . Milton, .			:			:	$\frac{115}{568}$	Total,							14,248

County of Plymouth.	Earl P. Blake of of Plymouth.	All Others.	County of Plymo	Earl P. Blake of Plymouth.	All Others.		
Abington, Bridgewater, Brockton, Carver, Duxbury, East Bridgewater, Halifax, Hanover, Hanson, Hingham, Hull, Kingston, Lakeville, Marshfield,	84 103 114 36 148 103 399 162 172 39	1	Mattapoisett, Middleborough, Norwell, Pembroke, Plymouth, Plympton, Rochester, Rockland, Scituate, Wareham, West Bridgewater, Whitman,			148 433 197 99 928 40 48 472 265 308 227 238	1 1

County of S	uffol	k.	Edward G. Graves of Boston.	John A. Keliher of Boston.	All Others.	County of Suffolk — Con.	Edward G. Graves of Boston.	John A. Keliher of Boston.	All Others.
Boston, . Chelsea, . Revere, .	:		8,861 637 528	12,609 1,467 1,178	2	Winthrop,	879 10,905	1,147	

County of Worcester.	Albert F. Richardson of Worcester.	All Others.	Albert F. Richardson of Worcester.
Ashburnham, Athol, Auburn, Barre, Berlin, Blackstone, Bolton, Boylston, Brookfield, Charlton, Clinton,	205 622 413 304 116 29 85 44 224 60 497	-	Dana     56     -       Douglas     116     -       Dudley     70     -       Fitchburg     2,264     -       Gardner     677     1       Grafton     361     -       Hardwick     95     -       Harvard     92     -       Holden     429     -       Hopedale     213     -       Hubbardston     98     -

# 

County of Worcester — Con.	Albert F. Richardson of Worcester.	All Others.	Albert F. Richard-son of Worcester.	All Others.
Lancaster, Leicester, Leominster, Lunenburg, Mendon, Milford, Millbury, Millville, New Braintree,	201 137 1,041 126 47 354 324 66 22	-	Shrewsbury,         242           Southborough,         71           Southborldge,         552           Spencer,         181           Sterling,         175           Sturbridge,         68           Sutton,         75           Templeton,         159           Upton,         139           Uxbridge,         288	-
North Brookfield, Northborough, Northbridge, Oakham, Oxford, Paxton, Petersham, Philli ston, Princeton, Royalston,	203 132 251 74 486 51 64 32 69 41 135		Uxbridge,     288       Warren,     66       Webster,     536       West Boylston,     137       West Prookfield,     81       Westborough,     453       Westminster,     104       Winchendon,     299       Worcester,     6,054       Total,     20,606	1

County Treasurer.

County of Barnstable.	John C. Bearse of Barnstable.	All Others.	County of Barr	John C. Bearse of Barnstable.	All Others.		
Barnstable,	494	-	Orleans, .			69	-
Bourne,	370	4	Provincetown,			104	-
Brewster,	51	-			٠.	134	-
Chatham,	157	- 1				29	_
Dennis,	222	-				68	-
Eastham,	18	-	Yarmouth, .			140	-
Falmouth,	206	-				0.001	
Harwich,	107	-	Total, .			2,081	5
Mashpee,	16	1			-		

County of Hampshire.	Frederick W. Bement of Northampton.	Frank E. Davis of Northampton.	Harry L. Howard of Hatfield.	Frederick Abbott of Pelham.	Kirk H. Stone of Northampton.	All Others.
Amherst, Belchertown, Chesterfield, Cummington, Easthampton, Enfield, Goshen, Granby, Greenwich, Hadley, Hatfield, Huntington, Middlefield, NORTHAMPTON, Pelham, Plainfield, Prescott, South Hadley, South Hadley, Ware, Westhampton, Williamsburg, Worthington,	23 12 7 26 127 24 7 4 4 5 13 22 19 8 229 3 1 44 10 40 40 14	23 9 5 103 9 26 6 3 1 4 9 1 147 4 - 26 3 50 - 28 - 28 - 28 - 29 - 20 - 20 - 20 - 20 - 20 - 20 - 20	11 2 - 1 55 5 - 1 1 7 123 22 - 25 26 5 20 6 5 2 2	593 222 18 1 106 21 1 7 7 3 22 1 9 3 91 58 3 7 7 1 19 3 10 4	24 4 31 34 218 5 8 2 1,217 10 1 8 48 9 28 131 3	1
Total,	672	439	326	1,400	1,886	3

Register of Deeds.

(To fill vacancy.)

Southern Essex District.					Charles Cabot Johnson of Na- hant.	Moody Kimball of Newburyport.	Charles Capot Johnson of Na-hant.	Moody Kimball of Newburyport.
Amesbury, Beverly, Boxford, Danvers, Essex, Georgetown, GLOUCESTER, Groveland, Hamilton, HAVERHILL, Ipswich, LVNN, Lynnfield, Manchester, Marblehead,					125 488 45 374 17 82 305 117 36 1,813 163 4,148 72 71 382 138	473 910 37 734 43 106 890 114 2,206 379 1,560 75 148 465	Middleton,         38           Nahant,         201           Newbury,         108           Newbury,         363           PEABODY,         446           Rockport,         60           Rowley,         33           SALEM,         988           Salisbury,         42           Saugus,         297           Swampscott,         777           Topsfield,         30           Wenham,         31           West Newbury,         55           Total,         11,841	100 1,853 70 236 437

# Clerk of Courts.

Franklin	Co	unty	·•	Hugh E. Adams of Greenfield.	Homer Sherman of Charlemont.	Franklin	Co	ount	y — (	Con.	Hugh E. Adams of Greenfield.	Homer Sherman of Charlemont.
Ashfield, Bernardston, Buckland, Charlemont, Colrain, Conway, Deerfield, Erving, Gill, Greenfield, Hawley, Heath, Leverett, Leyden,				7 555 3 5 30 12 182 182 17 47 278 1	10 48 34 74 50 9 86 22 25 215 9 15	Monroe, Montague, New Salem, Northfield, Orange, Rowe, Shelburne, Shutesbury, Sunderland, Warwick, Wendell, Whately,					1 399 26 70 273 1 28 6 117 19 8 22	12 173 17 47 197 23 67 7 40 7 7 13

## Register of Probate and Insolvency.

(To fill vacancy.)

County of Hampden.	John A. Denison of Longmeadow.	All Others.	County of Hampden — Con.	John A. Denison of Longmeadow.	All Others.
Agawam, Blandford, Brimfield, Chester, CHICOPEE, East Longmeadow, Granville, Hampden, Holland, HOLYOKF, Longmeadow, Ludlow, Monson,	109 18 33 8 251 82 23 32 23 1,196 145 86 280		Montgomery, Palmer, Russell, Southwick, Springfield, Wales, West Springfield, Westfield, Wilbraham, Total,	4 368 17 34 5,454 5 38 830 428 71 9,535	1

## Associate County Commissioner.

County of B	erk	shire	•		James H. Punderson of Stock-bridge.	County of Berkshire — Con.	James H. Punder- son of Stock- bridge.
Adams,					205	New Marlborough,	10 367
Alford,	٠	•	•	•	3 24	North Adams,	15
Pecket, Cheshire,		•			43	Peru,	5
Clarksburg	•	•	•	•	28	PITTSFIELD,	1,093
Dalton,	•	•	•	•	111	Riehmond,	26
Egremont,	•	•			20	Sandisfield,	4
Florida,		·	ì		. 12	Savoy,	10
Great Barrington, .					240	Sheffield,	38
Hancock,					10	Stockbridge,	134
Hinsdale,					19	Tyringham,	7
Lanesborough, .					31	Washington,	9
Lee,					56	West Stockbridge,	43
Lenox,					147	Williamstown,	100
Monterey,					9	Windsor,	10
Mount Washington,					8	m , )	0.045
New Ashford, .					8	Total,	2,845

Associate County Commissioner — Concluded.

County of Hampden.	Henry B. Spencer of Holyoke.	County of Hampden — Con.	Henry B. Spencer of Holyoke.
Agawam, Blandford, Brinnfield, Chester, CHCOPEE, East Longmeadow, Granville, Hampden, Holland, HOLYOKE, Longmeadow, Ludlow,	110 18 34 8 263 79 23 28 22 1,282 134 87	Montgomery, Palmer, Russell, Southwick, Springfield, Tolland, Wales, West Springfield, Westfield, Wilbraham, Total,	373 19 32 5,346 5 38 836 426 71

### Members of State Committee.

Cape and Plymouth 1	District	Charles L. Gifford of Barnstable.	All Others.	Cape and Plyr	mout Con.	th D	istric	ct	Charles L. Gifford of Barnstable.	All Others.
Barnstable, Bourne, Brewster, Carver, Chatham, Chilmark, Dennis, Duxbury, Eastham, Edgartown, Falmouth, Gay Head, Gosnold, Halifax, Hanson, Harwich, Kingston,		22 - 23 - 28	80 	Mashpee, Nantueket, Oak Bluffs, Orleans, Pembroke, Plymouth, Provincetown, Sandwich, Tisbury, Truro, Wellffeet, West Tisbury, Yarmouth, Total,					12 - 3 3 - 16 - 5 38 - 5 4 - -	1 14 5 5 2 7 1 1 8 - 1 4

First Bristo	l Dis	strict		Joseph V. Curran of Attleboro.	First E	<b>S</b> rist	ol D	istric	ct —	Con.	Joseph V. Curran of Attleboro.
ATTLEBORO,				555	Raynham,						122
Berkley,	•	•	•	36	Rehoboth,						77
Dighton,				 145	Seekonk,						32
Easton,				248	TAUNTON,						1,605
Mansfield,	•			407	m						
North Attleborough,				322	Total,						3,885
Norton,				336							

Second Bristol District.	Arnold D. Gardner of Swansea.	Alonzo W. Lawson of Fall River.	All Others.	Mark M. Duff of New Bedford.	All Others.
FALL RIVER,	1,745 71 97 1,913	2,688 25 25 2,738	1	Acushnet,     175       Dartmouth,     194       Fairhaven,     370       Freetown,     66       New Bedford,     6,176       Westport,     71       Total,     7,052	2 - 2

## Members of State Committee — Continued.

Plymouth District.	Fred D. Rowe of Brockton.	Plymouth District—Con.	Fred D. Rowe of Brockton,
Bridgewater, BROCKTON, East Bridgewater, Lakeville, Marion, Mattapoisett,	278 2,824 100 33 71 120	Middleborough, Rochester, Wareham, West Bridgewater, Total,	396 47 271 201 4,341

Norfolk a	ınd	Plym	iout	h Di	stric	et.	James T. Kirby of Whitman.	Norfolk a		Plym — Co		n Dis	stric	t	James T. Kirby of Whitman.
Abington,						.	187	Quincy,						.	3,650
Cohasset,		•	•	•		.	$\frac{284}{142}$	Rockland, Scituate,		•	•	٠	•	.	$\frac{436}{245}$
Hanover, Hingham,			•	•		٠	392	Weymouth,	•		•	•	•	.	586
				•	•	٠ ا	155	Whitman,			•	•	•	-	204
Hull, Marshfield,	•		•	•	•	٠ ا	183	wnitman,	•	•	•	•	•	.	204
Norwell,	:	:	:	:	•		188	Total,							6,652

No	orfo	olk D	istri	ict.			Harlie E. Thompson of Plainville.	Norfo	olk l	Distr	ict -	Co	n.		Harlie E. Thompson of Plainville.
Avon, .							69	Norfolk,						.	59
Braintree,		•		•			$\frac{974}{167}$	Norwood, Plainville,		•	•	•	•	- 1	$\frac{605}{75}$
Canton, . Dedham,			•	•	•		478	Randolph,				•	•	- 1	147
	•	•			•		88	Sharon, .		•	•			- 1	193
Foxborough,			•		•		194	Stoughton,	•	•	•	•	•	. 1	202
Holbrook,			•	•	•	:	191	Walpole,	•	•	•		•	.	224
Medfield,				•	•	:	128	Wellesley,		•	•		:		524
Medway,							111	Westwood,						.	111
Millis, .							107	Wrentham,						. 1	108
Milton,							550							- 1	
Needham,							494	Total,						. 1	5,799

# $Members\ of\ State\ Committee -- {\bf Continued.}$

Norfolk and Suffolk District.	Harry Maynard Fletcher of Boston.	Norfolk and Suffolk District — Con.  Hary  Hercher of Bos-
Boston: — Wards 25, 26,	1,483 2,704	Watertown,

First Suffolk District.	Harry W. James of Chelsea. George E. Leet of Boston.	Second Suffolk District.	William E. White of Boston.	All Others.
Boston: — Ward 1,	88 454 1,553 401 1,025 399 763 867 3,429 2,121	Boston: — Wards 3, 4, 5,	414 28 442	1 -

Third Suffolk District.	Edward H. Willey of Boston.	Fourth Suffolk District.	James W. H. Myrick of Boston.
Boston: — Wards 9, 10, 11,	592	Boston: — Wards 2, 6, 12,	719
Total,	592	Total,	719

Fifth Suffolk District.	Francis R. Bangs of Boston.	Sixth Suffolk District.	Samuel E. Courtney of Boston.	William M. Curtis of Boston.	Hubert W. Ross of Boston.	Augustine Henry Scales of Boston.
Boston: — Wards 7, 8,	4,122	Boston: — Wards 13, 14, 15,	655	561 561	355 355	130

Members of	of State Co	mm	<i>ittee</i> — Conti	nued.		
Seventh Suffolk District.	Herbert S. Frost of Boston.		Eighth Suffolk	c District.	Russell E. Gately of Boston.	Herman Hormel of Boston.
Boston: — Wards 17, 18, 20,  Total,	. 1,858	Вс	oston: — Wards 16, 22, 23, Total,		2,038	2,697
Ninth Suffolk Distri	et.		Isidore H. Fox of Boston.	Willard W. Hibbard of Boston.	Tolling Morest Af	Boston.
Boston: — Wards 19, 21, 24,			661	2,494 2,494		669 669
Wiret Reser District.	Wilham A. Baid- win of Lynn. Charles S. Good- ridge of Swamp- scott.		Second E	ssex District.		William S. Felton of Salem.
Nahant,	2,773 1,924 79 101 393 785 3,245 2,810	D M S.	everly, anvers, arblehead, .  Total, .			1,239 971 768 2,635 5,613
Third Essex District.	George v. L. Meyer of Hamilton.		Third Essex	District — Co	n.	George v. I. Meyer of Hamilton.
Essex, Glougester, Hamilton, Ipswich, Manchester, Newbury, Newbury, Rockport,	53 1,067 155 448 228 166 1,228 238	Sa T W	owley, alisbury, opsfield, enham, est Newbury, Total,			131 93 99 101 145 4,152

## Members of State Committee — Continued.

Fourth Esse	x Dist	rict.	Samuel L. Porter of Amesbury.	All Others.	Fourth Es	sex	Dist	trict	— Ce	on.	Samuel L. Porter of Amesbury.	All Others.
Amesbury, . Boxford, . Georgetown, Groveland, . HAYERHILL.			546 69 163 182 3,459	- - - 1	Merrimac, Middleton, PEABODY, Total.	:					310 97 770 5,596	- - - 1

Fift	h E	ssex	Dist	rict.			Charles F. Sargent of Lawrenee.	Fifth Essex District—Con.	Charles F. Sargent of Lawrence.
Andover, LAWRENCE, METHUEN,	:	:		:	:	:	$\begin{array}{c} 749 \\ 2,458 \\ 1,043 \end{array}$	North Andover,	549 4,799

First Mid	dles	ex Di	stri	ct.		Edward E. Clark of Framingham.	First M	iddle	sex I	Distr	ict –	- Con		Edward E. Clark of Framingham.
Ashland, Framingham, Holliston,	:	:	:	:		138 1,053 149	Newton, Sherborn, Weston, .	:	:	:	:	:		3,457 $117$ $284$
Hopkinton, . Natick,	:	:	:		:	173 707	Total,						.	6,078

Secon	d Mic	ddle	sex l	Distr	ict.			George E. Sherman of Cambridge.	All Others.
Belmont,								434	_
Cambridge: — Wards 4, 5, 6, 7, 8, 9, 10,	11,						.	3,962	1
Total,								4,396	1

# Members of State Committeee — Continued.

	$M\epsilon$	embers	of Sta	te Com	mitteee — Continued.
Third Middlesex	Distr	rict.	William Francis Riley of Somer- ville.	All Others.	Fourth Middlesex District.  Howard Fall of
Cambridge:— Ward 3,			42 6,342	1	EVERETT, 3,384 MALDEN, 3,049 MELROSE, 2,520  Total. 8,953
Total,			6,384	1	Total, 8,953
Fifth Middlesex	Distr	ict.	Raoul H. Beaudreau of Marl-borough.	All Others.	Raoul H. Beaudreau of Marl-borough.
Concord, Hudson, Lexington, Lincoln, Marlborough, . Maynard,	:		352 358 383 111 697 154	1 -	Stow,
Sixth Middlesex	Distr	rict.	Bert S. Currier of Arlington.	All Others.	Bert S. Currier of Arlington. All Others.
Arlington, MEDFORD, Stoneham, Wakefield,	:	: :	1,258 2,806 376 909	- 1 -	Winchester,
Seventh Middles District.	ех	Chester W. Clark of Wilmington.	Louis Ellenwood of Reading.	All Others.	Clester W. Clark of Wilmington.  Louis Ellenwood of Reading. All Others.
Acton,		157 103 60 421 23 98 30 106	29 16 48 59 1 17 33 28	2	Lynn: —     341     129       Lynnfield,     63     66       North Reading,     68     47       Reading,     230     636       Saugus,     312     133       Tewksbury,     88     7       Wilmington,     77     19       Total,     2,714     1,457

## Members of State Committee — Continued.

Eighth Middlesex Dist	trict.	Robert J. Holden of Shirley.	All Others.	Eighth Mide	llese Con	strict	;	Robert J. Holden of Shirley.	All Others.
Ashby,	:	- - - -	$\frac{1}{4}$	Pepperell, . Shirley, Townsend, . Tyngsborough, Westford, .	:			5 - - -	$\frac{1}{3}$
Wards 1, 2, 3, 4, 6, 7, 8,		-	-	Total, .				5	21

First Worcester District.	Frank B. Hall of Worcester.	All Others.	Second Worcester District.	John E. White of Worcester.
Worcester: — Wards 5, 6, 7, 8, 9,	2,651	1	Worcester: — Wards 1, 2, 3, 4, 10,	2,720
Total,	2,651	1	Total,	2,720

Third Wor	ceste	er Dis	strict	t <b>.</b>	Frank H. Foss of Fitchburg.	All Others.	Third Word	este Con		strict	5	Frank H. Foss of Fitchburg.	All Others.
Ashburnham, Athol, . Fitchburg, Gardner, . Leominster, Lunenburg, . Phillipston, .	:				202 596 2,443 655 1,028 129 32	- - 1 - -	Royalston, Templeton, Westminster, Winchendon, Total,		:	:		40 155 102 282 5,664	- - - 1

Members of State Committee — Continued

State Co	mmittee — Continued.	
Francis Prescott of Grafton.	Fourth Worcester District — Con.	Francis Prescott of Grafton.
367 48 25 102 582 355 209 51 359 300 63 121	Northbridge, Oxford, Shrewsbury, Southborough, Sutton, Upton, cxbridge, Webster, Westborough, Total,	240 446 235 72 68 136 283 524 453 5,039
Freelon Q. Ball of Monson.	Worcester and Hampden District — Con.	Freelon Q. Ball of Monson.
295 112 82 40 37 201 51 461 50 65 33 82 89 369 20 90 194 116 85 318	New Braintree, North Brookfield, Oakham, Palmer. Paxton, Petersham, Princeton, Rutland, Southbridge, Spencer, Sterling, Sturbridge, Wales, Warren, West Poylston, West Brookfield, Wilbraham, Total,	18 181 70 383 48 60 68 8119 493 159 164 65 53 39 66 131 75 70 4,999
В		
William S. Morto of Adams.	Berkshire District — Con.	William S. Morton of Adams.
222 45 30 110 12 12 31 9	NORTH ADAMS, PITTSFIELD, Savoy, Williamstown, Windsor, Total,	392 1,108 11 112 10 2,104
	William S. Morton William S. Morton William S. Morton Q. Ball of Prescott Monson. Ball of Prescott Monson. Ball of Grafton. Prescott Monson. Ball of Grafton. Of Grafton. Adams. Of Grafton. Prescott Monson. Ball of Grafton.	Northbridge,   Oxford,   Shrewsbury,   Southborough,   Sutton,   Oxford,   Shrewsbury,   Southborough,   Sutton,   Oxford,   Shrewsbury,   Southborough,   Sutton,   Oxfordge,   Oxfordg

#### REPUBLICAN.

# $Members\ of\ State\ Committee -- {\bf Continued}.$

Berkshire, Hampshire and Hampden District.				C. Edgar Searing of Stockbridge.	All Others.	Berkshire, Hamp Hampden Distr			C. Edgar Searing of Stockbridge.	All Others.
Agawam, Alford, Becket, Blandford, Chester, Easthampton, Egremont, Granville, Granville, Grat Barrington, Huntington, Lee, Monterey, Montgomery, Moutt Washington, New Marlborough, Norhampron,				- - - - - 1 38 18	99-	Otis, Peru, Richmond, Russell, Sandisfield, Southampton, Southwick, Stockbridge, Tolland, Tyringham, Washington, West Springfield, West Stockbridge, Westfield, West Stockbridge, Westfield, Total,	:			3 -4 15 1 6 7 7 7 7 - - - 9 - 10 1

Franklin a Di	nd l	Hamp ct.	shir	в	John H. Schoon- maker of Ware.	All Others.	Franklin and Hampshire District—Con.  H. Schoon-	All Others.
Amherst, Ashfield, Belchertown, Bernardston, Buckland, Charlemont, Colrain, Colrain, Conway, Cummington, Deerfield, Enrying, Gill, Goshen, Granby, Greenfield, Greenwich,					66 -26 	8 - 7 1 1 1 - 1 1 1 1 1 1 1 1 1 1 1 1 1 1	Leyden, Middlefield, Middlefield, Monroe, Montague, New Salem, Northfield, Pelham, 1 Plainfield, - Prescott, Rowe, Shelburne, Shelburne, Shutesbury, South Hadley, Sunderland, Ware, 23 Warwick, Wendell,	2 
Hadley, Hatfield, Hawley, Heath, Leverett,	:	:	:		-	3 1 - -	Whately, - Williamsburg, Worthington, Total, 197	98

#### REPUBLICAN.

# Members of State Committee — Concluded.

First Hampden District.	Gurdon W. Gordon of Springfield.	All Others.	Second Hampden District.	Arthur E. French of Holyoke.	B. Edwin Hutchin- son of Holyoke.	All Others.
East Longmeadow, Longmeadow,	81 143	-	CHICOPEE,	154 974	116 437	-
Wards 2, 3, 4, 5, 6, 7, 8,	5,234	1	Ward 1,	189	97	2
Total,	5,458	1	Total,	1,317	650	2

# NUMBER OF VOTES

RECEIVED BY EACH

# DEMOCRATIC CANDIDATE FOR NOMINATION FOR A STATE OFFICE AND FOR ELECTION FOR THE STATE COMMITTEE

AT THE

# ANNUAL STATE PRIMARY SEPTEMBER 7, 1920

ARRANGED BY CITIES, TOWNS AND DISTRICTS



Number of Votes received by Each Democratic Candidate for Nomination for a State Office and for Election for the State Committee at the Annual State Primary, Sept. 7, 1920.

#### Governor.

#### County of Barnstable.

Cities an	d T	owns	•	Richard H. Long of Framingham.	John J. Walsh of Boston.	All Others.	Cities and Towns.	Richard H. Long of Framingham.	John J. Walsh of Boston.	All Others.
Barnstable, Bourne, Brewster, Chatham, Dennis, Eastham, Falmouth, Harwich, Mashpee,	:	:		23 4 1 5 3 - 11 -	21 6 3 2 5 1 6 -	1 1 2 1 1 2 1 1 2	Orleans,	2 1 6 1 1 4 62	1 1 6 - 4 57	-

#### County of Berkshire.

Adams, Alford, Becket, Cheshire, Clarksburg, Dalton, Egremont, Florida, Great Barrington, Hancock,		16 4 3 15 - 4 1 1 - 8	17 2 4 8 - 16 1 - 28 2		New Marlborough, NORTH ADAMS, Otis, Peru, PITTSFIELD, Richmond, Sandisfield, Savoy, Sheffield, Stockbridge,		29 1 1 85 1 2 1 - 8	2 36 2 1 152 3 1 	
Hinsdale, Lanesborough, .	:	1	1	-	Tyringham,	:	-	10	-
Lee, Lenox,	:	11	16 33	-	West Stockbridge, . Williamstown, .	:	5	20	-
Monterey, Mount Washington,	:	1	1	-	Windsor,	٠	2		
New Ashford, .	•	_	2	-	Total,	•	213	383	

#### County of Bristol.

# Governor — Continued.

#### County of Dukes County.

_				Cour	nty of I	Oukes County.			
Cities an	d Tov	vns.	Richard H. Long of Framingham.	John J. Walsh of Boston.	All Others.	Cities and Towns.	Richard H. Long of Framingham.	John J. Walsh of Boston.	All Others.
Chilmark, Edgartown, Gay Head,			2 -	3	-	Tisbury,	2 1	4 -	-
Gosnold, Oak Bluffs,	:	: :	1	3	-	Total,	6	10	_
					County	of Essex.			
Amesbury, Andover, Beverly, Andover, Beverly, Boxford, Danvers, Essex, Georgetown, GLOCCESTER Groveland, Hamilton, HAVERHILL, Dswich, LAWRENCE, LYNN, Lynnfield, Manchester, Marblehead, Merrimac,	,		18 24 42 1 1 25 31 8 3 132 11 1,457 945 23 5	21 31 34 - 24 1 5 28 18 18 132 6 1,506 453 1 1 1 1 8		METHUEN, Middleton, Nahant, Newbury, Newbury, Newburyport, North Andover, PEABODY, Rockport, Rowley, Salem, Salisbury, Salem, Saugus, Swampscott, Topsfield, Wenham, West Newbury, Total,	28 2 9 9 31 11 410 9 4 141 13 18 19 2 2 2 3 3	29 3 4 1 1 43 21 509 3 4 141 12 26 8 8 2 - - - - - - - - - - - - -	1
				Co	unty of	Franklin.			
Ashfield, Bernardston, Buckland, Charlemont, Colrain, Conway, Deerfield, Erving, Gill, Greenfield, Hawley, Heath, Leverett, Leyden,			1 2 1 1 1 1 1 2 2 18	2 1 - 1 - 7 2 - 22 - 1 1		Monroe, Montague, New Salem, Northfield, Orange, Rowe, Shelburne, Shutosbury, Sunderland, Warwick, Wendell, Whately, Total,	30 - 1 8 2 3 1 1 1 84	56 1 7 1 1 1 1 3 2 6	
				Co	unty of	Hampden.			
Agawam, Blandford, Brimfield, Chester, . CHICOPEE, East Longme Granville, Hampden, Holland,	eadow,		6 2 2 1 42 3 3 1 1	11 1 -7 90 13 2 4	-	HOLYOKE, Longmeadow, Ludlow, Monson, Monsomery, Palmer, Russell, Sonthwick, Springfield,	908 4 2 2 1 18 - 4 193	792 6 9 15 1 65 1 5 590	- - 1 - - 1

# Governor — Continued.

### County of Hampden — Concluded.

Cities and Towns.	Richard H. Long of Framingham,	John J. Walsh of Boston.	All Others.	Cities and Tow	ns.	Richard H. Long of Framingham.	John J. Walsh of Boston.	All Others.
Folland, Wales, West Springfield,	1 27	- 5 65	-	Wilbraham, Total,		1,256	1,810	2
Westfield,	34	126						
		Cou	nty of	Hampshire.		1 1		
Amherst, Selchertown, Desterfield, Cunmington, Sasthampton, Goshen, Goshen, Granby, Greenwich, Hadley, Hatfield, Huntington, Middlefield,	- 1	22 5 3 - 19 1 1 2 - 6 15 8 2		NORTHAMPTON, Pelham, Pelham, Plainfield, Prescott, South Hadley, Southampton, Ware, Westhampton, Williamsburg, Worthington,		53 1 - 1 23 4 22 - 11 - 155	133 1 - 19 3 36 1 18 - 295	-
		Cot	inty of	Middlesex.				
Acton, Arlington, Ishby, Ishland, Iyer, Ishland, Iyer, Ishland, Iyer, Ishland, Iyer, Ishland,	11 11 3 12 19 2 3 3 1,230 1 11 10 7 7 1 1 1 1 92 316 4 12 50 17 4 12 50 17 4 17 17 17 17 17 17 17 17 17 17 17 17 17	7 55 2 2 2 3 3 3 25 4 4 1,628 2 31 17 6 - 101 33 3 6 16 12 9 12 9 12 9 14 16 16 16 17 16 16 16 16 16 16 16 17 16 16 16 16 16 16 16 16 16 16 16 16 16	1	Maynard, Medford, Melrose, Natick, Newton, North Reading, Pepperell, Reading, Sherborn, Shirley, Somerville, Stoneham, Stow, Sudbury, Tewksbury, Townsend, Tyngsborough, Wakefield, Waltham, Watertown, Wayland, Westford, Weston, Wilmington, Winchester, Woburn,		8 110 43 410 61 4 3 23 2 - 221 7 - 1 1 1 4 4 2 2 31 56 45 5 - 1 3 20 109 - 5,510	7 134 34 239 105 2 2 29 3 3 7 253 16 6 9 - 45 60 58 8 12 3 3 3 2 0 6 6 6 6 6 6 6 6 6 6 6 6 6 6 6 6 6 6	
		Cou	nty of	Nantucket.				
Nantucket,						3	10	
Total,						3	10	-

# Governor — Continued.

# County of Norfolk.

Cities and Towns.	Richard H. Long of Framingham.	John J. Walsh of Boston.	All Others.	Cities and Towns.	Richard H. Long of Framingham.	John J. Walsh of Boston.	All Others.
Avon, Bellingham, Braintree, Brookline, Canton, Cohnsset, Dedham, Dover, Foxborough, Franklin Holbrook, Medfield, Medway, Millis, Milton,	22 7 25 62 11 71 71 2 2 14 14 4 3 5 7	28 4 13 67 16 4 133 - 5 18 13 4 8 6 8		Needham, Norfolk, Norwood, Plainville, QUINEY, Randolph, Sharon, Stoughton, Walpole, Wellesley, Westwood, Weymouth, Werntham, Total,	2 3 14 2 132 51 8 55 7 2 3 3 3 5 5 7	154 36 18 87 14 10 22 29 3	
		Co	unty of	Plymouth.			
Abington, Bridgewater, Brockron, Carver, Duxbury, East Bridgewater, Halifax, Hanover, Hanson, Ilingham, Hull, Kingston, Lakeville, Marion, Marshfield,	28 6 296 1 14 - 6 - 3 4 3 1 1 1	$\begin{array}{c} 54 \\ 7 \\ 656 \\ 2 \\ 4 \\ 22 \\ -7 \\ 7 \\ 11 \\ 6 \\ 7 \\ 1 \\ 2 \\ 3 \end{array}$		Mattapoisett,	1 12 7 1 14 2 66 2 4 4 4 22 499	11 2 16 1 130 3 10 1 40	
		c	ounty	of Suffolk.			
Boston,	20,536 236 48	21,260 307 57	5 -	Winthrop,	20,865	33 21,657	5
		Co	unty of	Worcester.			
Ashburnham, Athol, Auburn, Barre, Berlin, Blackstone, Bolton, Boylston, Brookfield, Charlton, Clinton, Dana,	5 21 14 10 1 22 1 2 8 1 21 2	8 18 6 8 - 5 - 1 12 3 69		Douglas, Dudley, Fitchburg, Gardner, Grafton, Hardwick, Harvard, Holden, Hopedale, Hubbardston, Lancaster, Leicester,	12 165 18 15 3 1 10 2 1 1 16	3 11 160 22 23 19 2 3 4 2 24	-

# 

#### County of Worcester — Concluded.

Cities and Towns.	Richard H. Long of Framingham.	John J. Walsh of Boston.	All Others.	Cities and Towns.	Richard H. Long of Framingham.	John J. Walsh of Boston.	All Others.
Leominster,	37 4 - 109 16 13 1 1 6 6 3 3 10 - - - - - - - - - - - - - - - - - -	40 1 -42 26 21 29 66 9 -13 -1 		Southborough, Southbridge, Spencer, Sterling, Sturbridge, Sutron, Templeton, Uybron, Uxbridge, Warren, Webster, West Brookfield, Westborough, Westminster, Winchendon, Worespeter,	4 107 18 4 2 6 6 9 9 6 10 2 39 5 5 1,857	6 59 15 4 5 9 9 8 10 9 53 - - - - - - - - - - - - - - - - - -	

#### Aggregate of Votes.

Counties.	Richard H. Long of Framingham.	John J. Walsh of Boston.	All Others.	Counties.	Richard H. Long of Framingham.	John J. Walsh of Boston.	All Others.
BARNSTABLE, BERKSHIRE, BRISTOL, DUKES COUNTY, ESSEX, FRANKLIN, HAMPDEN, HAMPSHIRE,	62 213 994 6 3,461 84 1,256 155	57 383 1,654 10 3,086 114 1,810 295	1 2	MIDDLESEX, NANTUCKET, NORFOLK, PLYMOUTH, SUFFOLK, WORCESTER, TOTAL,	5,510 3 576 499 20,865 2,670 36,354	6,025 10 712 1,001 21,657 2,948 39,762	1 5 -

#### Lieutenant Governor.

#### County of Barnstable.

Cities and Towns.	Michael A. O'Lea of Cambridge.	All Others.	Cities and Towns.	Michael A. O'Lea of Cambridge.	All Others.
Barnstable, Bourne, Brewster, Chatham, Dennis, Eastham, Falmouth, Harwich, Mashnee.	. 35 . 7 . 4 . 1 . 5 . 13	1	Provincetown, Sandwich, Truro, Wellfleet, Yarmouth,	3 3 9 7 1 5 88	- - - - - 1
Mashpee,	Co	ounty of	Berkshire.		
Adams, Alford, Becket, Cheshire, Clarksburg, Dalton, Egremont, Florida, Great Barrington, Hancock, Hinsdale, Lanesborough, Lee, Lenox, Monterey, Mount Washington, New Ashford,	29 4 7 7 21 19 2 35 6 6 2 19 42 2 1 19 42 2		NORTH ADAMS, Otis, Peru, Peru, Prespield, Richmond, Sandisfield, Savoy, Sheffield, Stockbridge, Tyringham, Washington, West Stockbridge, Williamstown, Windsor,	3 62 23 4 4 1 6 6 14 4 4 1 21 1 552	-
	(	County	of Bristol.		
Acushnet, ATTLEBORO, Berkley, Dartmouth, Dighton, Easton, Fairhaven, FALL River, Freetown, Mansfield, New Bedford,	. 14 . 38 . 5 . 1 . 67 . 18 . 1,323 . 14 . 419	-	North Attleborough, Norton, Raynham, Rehoboth, Seekonk, Somerset, Swansea, TAUNTON, Westport, Total,	19 5 4 1 1 5 6 3 140 3 2,087	

#### Lieutenant Governor — Continued.

#### County of Dukes County.

Cities a	Town	ıs.		Michael A. O'Leary of Cambridge.	All Others.	Cities and	Towns	3.		Michael A. O'Leary of Cambridge.	All Others.	
Chilmark, . Edgartown, .	:	:	:		1 3	-	Tisbury, West Tisbury, .	:	:	:	6	-
Gay Head, . Gosnold, . Oak Bluffs, .	:	:	:		2	-	Total,	٠			13	-
						County	of Essex.					
Amesbury, .					39		METHUEN,				47	_
Andover, .	•	•			45 67	-	Middleton,				11	_
Beverly, . Boxford, .	•	•			01	_	Nahant, Newbury,				3	_
Danvers, .	•	:			42	_	NEWBURYPORT, .		:	:	54	-
Essex,				:		_	North Andover, .		Ċ		32	1
Georgetown,					2 7	-	Peabody,				759	_
GLOUCESTER,		·	i.		51	-	Rockport,				9	-
Groveland, .					23	-	Rowley,			.	4	1
Hamilton, .					11	-	Salem,			.	248	_
HAVERHILL,					232	-	Salisbury,			.	4	-
Ipswich, .					12	-	Saugus,			.	36	_
LAWRENCE, .					2,589	-	Swampscott, .			.	$\frac{25}{3}$	_
LYNN,					1,244	_	Topsfield,			·	2	_
Lynnfield, .					1		Wenham, West Newbury, .				11	_
Manchester, Marblehead,	•	•			5 26		west Newbury, .	•	•	.  _	11	
Marbienead, Merrimac, .	•				10	_	Total,			.	5,657	2
					Co	unty of	Franklin.					
Ashfield, .					2	-	Monroe,			.	_	-
Bernardston,	:	:		:	$\frac{2}{2}$	-	Montague,		:	:	- 84	_
Bernardston, Buckland,	:	:		:	2 2 2	-	Montague, New Salem,	:	:		-	-
Bernardston, Buckland, Charlemont,	:	:	:	:	2 2 2 3	-	Montague,				2	-
Bernardston, Buckland, Charlemont, Colrain,	:	:	:		1	-	Montague,		:		- 2 11	_
Bernardston, Buckland, Charlemont, Colrain, Conway,		:	:		1 1	- - -	Montague,		:		11 -	_
Bernardston, Buckland, Charlemont, Colrain, Conway, Deerfield,	:	:	:		1 1 17	- - -	Montague,				- 2 11	_
Bernardston, Buckland, Charlemont, Colrain, Conway, Deerfield, Erving,		:		:	1 1 17 4	- - - -	Montague, New Salem, Northfield, Orange, Rowe, Shelburne, Shutesbury,				11 - 1	_
Bernardston, Buckland, Charlemont, Colrain, Conway, Deerfield, Erving,					1 17 4 2	-	Montague, New Salem, Northfield, Orange, Rowe, Shelburne, Shutesbury, Sunderland,				11 - 1 - 3 4	- - - - -
Bernardston, Buckland, Charlemont, Colrain, Conway, Deerfield, Erving, Gill, Greenfield,				:	1 1 17 4	-	Montague, New Salem, Northfield, Orange, Rowe, Shelburne, Shutesbury, Sunderland, Warwick,				11 - 1 - 3 4	- - - - - -
Bernardston, Buckland, Charlemont, Colrain, Conway, Deerfield, Erving, Gill, Greenfield, Hawley,				:	1 17 4 2 37	-	Montague, New Salem, Northfield, Orange, Rowe, Shelburne, Shutesbury, Sunderland,				11 - 1 - 3	- - - - -
Bernardston, Buckland, Charlemont, Colrain, Conway, Deerfield, Erving, Gill, Greenfield, Hawley, Heath, Leverett,					1 17 4 2 37 - 1	111111111	Montague, New Salem, Northfield, Orange, Rowe, Shelburne, Shutesbury, Sunderland, Warwick, Wendell, Whately,				11 - 1 - 3 4 2 7	- - - - - -
Bernardston, Buckland, Charlemont, Colrain, Conway, Deerfield, Erving, Gill, Greenfield, Hawley, Heath,					1 17 4 2 37	-	Montague, New Salem, Northfield, Orange, Rowe, Shelburne, Shutesbury, Sunderland, Warwick, Wendell,				11 - 1 - 3 4	- - - - - -
Bernardston, Buckland, Charlemont, Colrain, Conway, Deerfield, Erving, Gill, Greenfield, Hawley, Heath, Leverett,					1 17 4 2 37 - 1		Montague, New Salem, Northfield, Orange, Rowe, Shelburne, Shutesbury, Sunderland, Warwick, Wendell, Whately,				11 - 1 - 3 4 2 7	- - - - - -
Bernardston, Buekland, Charlemont, Colrain, Conway, Deerfield, Erving, Gill, Greenfield, Hawley, Heath, Leverett, Leyden,					1 1 17 4 2 37 - 1 1 1	unty of	Montague, New Salem, Northfield, Orange, Rowe, Shelburne, Shutesbury, Sunderland, Warwick, Wendell, Whately, Total,  Hampden.				11 - 1 - 3 4 2 7 7 187 1.454	- - - - - -
Bernardston, Buckland, Charlemont, Colrain, Conway, Deerfield, Erving, Gill, Greenfield, Hawley, Heath, Leverett, Leyden,					1 17 17 4 2 37 1 1 1 Co	unty of	Montague, New Salem, Northfield, Orange, Rowe, Shelburne, Shutesbury, Sunderland, Warwick, Wendell, Whately, Total,  Hampden.				11 1 - 3 4 4 2 7 187 187	- - - - - -
Bernardston, Buckland, Charlemont, Colrain, Conway, Deerfield, Erving, Gill, Greenfield, Hawley, Heath, Leverett, Leyden, Agawam, Blandford, Primfield,					1 17 17 4 2 37 - - 1 1 1	unty of	Montague, New Salem, Northfield, Orange, Rowe, Shelburne, Shelburne, Shutesbury, Sunderland, Warwick, Wendell, Whately, Total,  Hampden.  Holyoke, Longmeadow, Ludlow,				11 1 - 3 4 2 7 187 187 1,454 9 9	- - - - - -
Bernardston, Buckland, Charlemont, Colrain, Conway, Deerfield, Erving, Gill, Greenfield, Hawley, Heath, Leverett, Leyden,  Agawam, Blandford, Primfield, Chester,					1 1 17 4 2 37 7 - 1 1 1 1 1 1 1 1 1 1 1 1 1 1 1 1 1	unty of	Montague, New Salem, Northfield, Orange, Rowe, Shelburne, Shutesbury, Sunderland, Warwick, Wendell, Whately, Total,  Hampden.  Holyoke, Longmeadow, Ludlow, Monson,				1,454 9 9 16	
Bernardston, Buckland, Charlemont, Colrain, Conway, Deerfield, Erving, Gill, Greenfield, Hawley, Heath, Leverett, Leyden,  Agawam, Blandford, Brimfield, Chester, CHICOPEE,					1 1 17 4 2 2 37 1 1 1 1 Cool   166 2 2 - 7 22 2 2 2	unty of	Montague, New Salem, Northfield, Orange, Rowe, Shelburne, Shelburne, Shutesbury, Sunderland, Warwick, Wendell, Whately, Total,  Hampden.  Holyoke, Longmeadow, Ludlow, Monson, Montgomery,				1,454 9 9 16 16	
Bernardston, Buekland, Charlemont, Colrain, Conway, Deerfield, Erving, Gill, Greenfield, Hawley, Heath, Leverett, Leyden, Agawam, Blandford, Primfield, Chester, CHICOPEE, East Longmeac					1 1 17 4 2 2 37 - 1 1 1 Cool 16 2 2 2 2 17 7 2 2 2 17	unty of	Montague, New Salem, Northfield, Orange, Rowe, Shelburne, Shelburne, Shutesbury, Sunderland, Warwick, Wendell, Whately,  Total,  Hampden.  Holyoke, Longmeadow, Ludlow, Monson, Montgomery, Palmer,				1,454 9 9 166 1,78	
Bernardston, Buckland, Charlemont, Colrain, Conway, Deerfield, Erving, Gill, Greenfield, Hawley, Heath, Leverett, Leyden,  Agawam, Blandford, Brimfield, Chester, CHICOPEE, East Longmea Granville,					1 1 17 4 2 2 37 - 1 1 1 Cool 16 2 2 2 2 17 7 2 2 2 17	unty of	Montague, New Salem, Northfield, Orange, Rowe, Shelburne, Shelburne, Shutesbury, Sunderland, Warwick, Wendell, Whately, Total,  Hampden.  Holyoke, Ludlow, Monson, Montgomery, Palmer, Russell,				1,454 9 9 16 1 7 8	
Bernardston, Buekland, Charlemont, Colrain, Conway, Deerfield, Erving, Gill, Greenfield, Hawley, Heath, Leverett, Leyden, Agawam, Blandford, Primfield, Chester, CHICOPEE, East Longmeac					1 1 17 4 2 2 37 1 1 1 1 Cool   166 2 2 - 7 22 2 2 2	unty of	Montague, New Salem, Northfield, Orange, Rowe, Shelburne, Shelburne, Shutesbury, Sunderland, Warwick, Wendell, Whately,  Total,  Hampden.  Holyoke, Longmeadow, Ludlow, Monson, Montgomery, Palmer,				1,454 9 9 166 1,78	

# Lieutenant Governor — Continued.

County of Hampden - Concluded.

Cities and	l Tov	wns.		Michael A. O'Leary of Cambridge.	All Others.	Cities and	Tow	ns.		Michael A. O'Leary of Cambridge.	All Others.
Folland, . Vales,				- 6	-	Wilbraham, .				3	
Vest Springfield, Vestfield,				96 146	-	Total, .		•		2,614	-
				Cou	inty of	Hampshire.					
Amherst, 3elchertown, Chesterfield, Cummington, Easthampton, Enfield, Goshen, Granby, Freenwich, Hadley, Hatfield, Huntington, Middlefield,				31 6 4 - 29 1 1 1 - 6 21 8 3	1111111111	Northampton, Pelham, Plainfield, Prescott, South Hadley, Southampton, Ware, Westhampton, Williamsburg, Worthington,		:		164 2 - 1 34 7 55 - 29 - 403	7
				Co	unty of	Middlesex.					
Acton, Arlington, Arlington, Ashby, Ashby, Ashland, Ayer, Bedford, Belmont, Billerica, Boxborough, Burlington, Camberno Ge, Carlisle, Chelmsford, Concord, Dracut, Dracut, Dracut, Framingham, Groton, Holliston, Holkinton, Hudson, Lexington, Lincoln, Littleton, Lowell, Malden, Marlborough,				8 70 2 2 2 2 10 16 5 32 32 32 33 3 3 7 25 5 9 9 1 1771 237 5 3 24 10 3 3 3 4,221 2011 144		Maynard, Medrose, Melrose, Natick, Newyon, North Reading, Pepperell, Reading, Sherborn, Shirley, Stomeham, Stow, Sudbury, Tewksbury, Townsend, Tyngsborough, Wakefield, Wattham, Watertown, Wayland, Westford, Westford, Westford, Westford, Westford, Winchester, Woburn, Total,				14 225 59 468 145 6 4 42 52 3 3 7 7 439 22 2 7 12 17 106 198 18 18 19 19 19 19 19 19 19 19 19 19 19 19 19	
Nantucket,					unity of	Nantucket.				13	
rantucket,		•	•		•	· · · ·		•	•		

# Lieutenant Governor — Continued.

#### County of Norfolk.

Cities	s and	1 T	own	s.		Michael A. O'Leary of Cambridge.	All Others.	Michael A. O'Leary of Cambridge. All Others.
Avon, Bellingham, Bruintree, Brookline, Canton, Cohasset, Dedham, Dover, Foxborough, Franklin, Holbrook, Medfield, Medway, Millis, Milton,						41 12 27 109 22 167 2 8 8 31 222 4 11 11		Needham,         4         -           Norfolk,         5         -           Norwood,         38         -           Plainville,         1         -           Quixey,         238         -           Randolph,         36         -           Sharon,         23         -           Stoughton,         123         -           Walpole,         14         -           Wellesley,         17         -           Westwood,         4         -           Weymouth,         57         -           Wrentham,         8         -           Total,         1,059         -
						Co	unty of	Plymouth.
Abington, Bridgewater Brockton, Carver, Duxbury, East Bridge Halifax, Hanover, Hanson, Hull, Kingston, Lakeville, Marion, Marshfield,	water	· · · · · · · · · · · · · · · · · · ·				555 100 8066 2 3 3 322 - 12 - 18 7 8 8 2 2 5 1		Mattapoisett,       4         Middleborough,       19         Norwell,       5         Pembroke,       1         Plymouth,       25         Plympton,       3         Rochester,       -         Rockland,       153         Scituate,       4         Wareham,       13         West Bridgewater,       6         Whitman,       52         Total,       1,246
							County	of Suffolk.
Boston, Chelsea, Revere,	:	:	:	:	:	33,791 458 89	11	Winthrop,       .       .       .       .       64       -         Total,       .
						C	ounty o	f Worcester.
Ashburnhan Athol, . Auburn, Barre, . Berlin, . Blackstone Bolton, Boylston, Brookfield, Charlton, Clinton, Dana, .	, .					15 32 14 13 - 21 1 3 15 2 84 5		Douglas,       6       -         Dudley,       20       -         Firchburg,       288       -         Gardner,       39       -         Grafton,       32       -         Hardwick,       21       -         Harvard,       3       -         Holden,       11       -         Hopedale,       6       -         Hubbardston,       1       -         Lancaster,       3       -         Leicester,       32       -

#### Lieutenant Governor — Concluded.

#### County of Worcester - Concluded.

Cities and Towns.	Michael A. O'Leary of Cambridge.	All Others.	Cities and Towns.	Michael A. O'Leary of Cambridge.	All Others.
LEOMINSTER, Lunenburg, Mendon, Milford, Millbury, Millville, New Braintree, North Brookfield, Northborough, Northbridge, Oakham, Oxford, Paxton, Petersham, Phillipston, Phillipston, Ryalston, Ryalston, Rutland, Shrewsbury,	64 3 - 136 37 28 2 2 12 7 18 - 24 - 3 1 1 -		Southborough, Southbridge, Spencer, Sterling, Sturbridge, Sutton, Templeton, Upton, Uxbridge, Warren, Webster, West Brookfield, Westborough, Westminster, Winchendon, Wordsster,	11 152 25 8 8 13 16 6 6 15 18 9 79 79 5 4 4 24 3 3,425	11

#### Aggregate of Votes.

Counties.	Michael A. O'Lear, of Cambridge.	All Others.	Countie	Michael A. O'Leary of Cambridge.	All Others.			
Barnstable, Bersshire, Bristol, Dukes County, Essex, Franklin, Hampden, Hampshire,	88 552 2,087 13 5,657 187 2,614 403	1 - - 2 - -	MIDDLESEX, NANTUCKET, NORFOLK, PLYMOUTH, SUFFOLK, WORCESTER,		:		9,770 13 1,059 1,246 34,402 4,849 62,945	- - - 11 1

#### Secretary.

#### County of Barnstable.

Cities and T	Cities and Towns.		All Others.	Cities and Towns.	Charles II. Mc-Glue of Lynn.	All Others.
Barnstable, Bourne,		. 35 . 6 . 3 . 1 . 5 . 1 . 12 . 1	-	Orleans, Provincetown, Sandwich, Truro, Wellfleet, Yarmouth, Total,	3 8 8 1 6	- - -
		C	ounty o	f Berkshire.		
Adams, Alford, Becket, Cheshire, Clarksburg, Dalton, Egremont, Florida, Great Barrington, Hancock, Hinsdale, Lanesborough, Lee, Monterey, Mount Washington, New Ashford,		. 29 . 4 . 6 . 21 . 18 . 2 . 30 . 30	1	New Marlborough, NORTH ADAMS, Otis, Peru, Peru, Pittsfield, Richmond, Sandisfield, Savoy, Sheffield, Stockbridge, Tyringham, Washington, West Stockbridge, Williamstown, Windsor, Total,	3 51 2 2 2 207 3 2 1 5 13 4 4 15 2 2 15 5 2 3 2 15 5 15 15 15 15 15 15 15 15 15 15 15 1	1
			County	of Bristol.		
Acushnet, Attleboro, Berkley, Dartmouth, Dighton, Easton, Fairhaven, Fatl River, Freetown, Mansfield, New Bedford,		. 17 . 37 . 4 . 1 . 56 . 14 . 1,216 . 2 . 13	1 1 1 1 1 1 1 1 1 1 1 1 1 1 1 1 1 1 1 1	North Attleborough, Norton, Raynham, Rehoboth, Seekonk, Somerset, Swansea, TAUNFON, Westport, Total,	19 5 4 1 5 6 3 129 3	-

Secretary — Continued.

#### County of Dukes County.

					Count	y of Du	ikes County.		
Cities ar	Cities and Towns.					All Others.	Cities and Towns.	Charles H. Mc- Glue of Lynn.	All Others.
Chilmark, . Edgartown, .	:	:	:	:	1 2	-	Tisbury,	6	
Gay Head, . Gosnold, . Oak Bluffs, .	:	:	:		- 2	-	Total,	12	
					(	County	of Essex.	!	
Amesbury, .				.	38	-	METHUEN,	48	
Andover, .				.	42	-	Middleton,	5	
BEVERLY, .				.	64	-	Nahant,	11	
Boxford, .					_	=	Newbury,	3	
Danvers, .				.	35		Newburyport,	52 30	
Essex,	•				6	-	North Andover,	676	
Georgetown,	•	•			49	_	Peabody,	10	
Froveland, .	•	•	•	•	22	_	Rowley,	6	
Hamilton, .	•	•	•		11	_	SALEM,	231	
HAVERHILL,	•	•			214	-	Salisbury,	4	
pswich, .	•				ii	-	Saugus,	35	
AWRENCE,	·				2,341	-	Swampscott,	23	
YNN, .					1,214	-	Topsfield,	3	1
JYNN,					1	-	Wenham,	2	
Manchester,					5	-	West Newbury,	12	
Marblehead,					28		Total,	5,243	
Merrimac, .	٠	•		•	9		Total,	0,210	
					Co	unty of	Franklin.		
Ashfield, .					2	_	Monroe,	_	
Bernardston,	÷				2	-	Montague,	74	
Buckland, .					2 2 2	-	New Salem,	-	
Charlemont,					2	-	Northfield,	2	
Colrain					2	-	Orange	11	
Conway, .					1	-	Rowe,	1	
Deerfield, .					15	_	Shelburne,	1 -	
Erving, .	•				4 2	_	Shutesbury,	2	
Gill,	•		٠	•	33		Warwick,	4	
Greenfield, . Hawley, .	٠	•		:	33		Wendell,		
Heath,	•		•		_	_	Whately,	2 7	1
Leverett, .	•			:	1	-			
Leyden, .	•				1	-	Total,	170	
					Co	unty of	Hampden.	I	
Agawam, .					17	_	Holyoke,	1,322	
Blandford, .	Ċ	:	·	:	2	-	Longmeadow,	10	1
Brimfield, .					-	_	Ludlow,	10	
Chester, .					8	-	Monson,	16	
Chicopee, .					105	-	Montgomery,	64	
East Longmead	low,				17	-	Palmer,		
Granville, .	•	•	•		8	_	Russell,	1 7	
Hampden, Holland,	•	•	•	•	8	-	Southwick,	664	
monand, .	•	•		•	1 1	_	CI MINGELLINO,	1	1

# Secretary — Continued.

# County of Hampden - Concluded.

Cities and	Tow	ns.		Charles H. Mc-Glue of Lynn.	All Others.	Cities and To	wns.		Charles H. Mc-Glue of Lynn.	All Others.
Tolland, Wales,	:	:		6 90	-	Wilbraham,			3	_
Westfield,	:	:	:	129	-	Total,			2,484	1
				Cou	inty of	Hampshire.				
Amherst,				30	_	Northampton, .			149	_
Belchertown, .				6	_	Pelham,			2	_
Chesterfield, .				4	-	Plainfield,			-	_
Cummington, .				i	- 1	Prescott,			1	-
Easthampton, .				30	-	South Hadley, .			33	=
Enfield,				2	-	Southampton, .			6	-
Goshen,				1	-	Ware,			50	-
Granby,				1	-	Westhampton, .				-
Greenwich,				_	- -	Williamsburg, .			26	-
Hadley,				7	-	Worthington, .			-	-
Hatfield,				20		m . 1				
Huntington, .	•			7		Total,			378	_
Middlefield,	•	•	•	3	-					
	:			9 67	-	Maynard,	: :	:	10 215	_
Arlington, Ashby,	:	:		67 2	-	Maynard, Medford,	: :		$\begin{array}{c c} 215 \\ 54 \end{array}$	-
Arlington, Ashby, Ashland,	:	:		67 2 10	-	Medford,	: :		215 54 427	=
Arlington, Ashby, Ashland, Ayer,	:		:	67 2 10 13	-	Medford,	· · · · · · · · · · · · · · · · · · ·		215 54 427 136	-
Arlington, Ashby, Ashland, Ayer, Bedford,			•	67 2 10 13 4	-	Medford, Melrose, Natick, Newton, North Reading,			215 54 427 136 6	-
Arlington, Ashby, Ashland, Ayer, Bedford, Belmont,			:	67 2 10 13 4 31	-	Medford, Melrose, Natick, Newton, North Reading, Pepperell,			215 54 427 136 6 2	-
Arlington, Ashby, Ashland, Ayer, Bedford, Belmont, Billerica,			:	67 2 10 13 4 31 33	-	Medford, Medrose, Natick, Newron, North Reading, Pepperell, Reading,	· · · · · · · · · · · · · · · · · · ·		215 54 427 136 6 2 48	-
Arlington,				67 2 10 13 4 31 33 6	-	Medford, Melrose, Natick, Newton, North Reading, Pepperell, Reading, Sherborn,	· · · · · · · · · · · · · · · · · · ·		215 54 427 136 6 2 48 3	-
Arlington, Ashby, Ashland, Ayer, Bedford, Belmont, Billerica, Boxborough, Burlington,			:	67 2 10 13 4 31 33 6 3	-	MEDFORD, MELROSE, Natick, Newton, North Reading, Pepperell, Reading, Sherborn, Shirley,			215 54 427 136 6 2 48 3 7	
Arlington, Ashby, Ashland, Ayer, Bedford, Belmont, Billerica, Boxborough, Burlington, Cambridge,				67 2 10 13 4 31 33 6 3 2,185	-	MEDFORD, MELROSE, Natick, NEWTON, North Reading, Pepperell, Reading, Sherborn, Shirley, SOMERVILLE,			215 54 427 136 6 2 48 3 7 401	1
Arlington, Ashby, Ashland, Ayer, Bedford, Belmont, Billerica, Boxborough, Burlington, Cambribee, Carlisle,				67 2 10 13 4 31 33 6 3 2,185	-	MEDFORD, MELROSE, Natick, NEWTON, North Reading, Pepperell, Reading, Sherborn, Shirley, SOMERVILLE, Stoneham,			215 54 427 136 6 2 48 3 7	1
Arlington, Ashby, Ashland, Ayer, Bedford, Belmont, Billerica, Boxborough, Burlington, Cambrible, Carlisle, Chelmsford,				67 2 10 13 4 31 33 6 3 2,185 3	-	Medford, Melrose, Natick, Newton, North Reading, Pepperell, Reading, Sherborn, Shirley, Somerville, Stoneham, Stow,			215 54 427 136 6 2 48 3 7 401 22	1
Arlington, Ashby, Ashland, Ayer, Bedford, Belmont, Billerica, Boxborough, Burlington, Cambridge, Carlisle, Chelmsford, Concord,				67 2 10 13 4 31 33 6 3 2,185	-	Medeose, Melrose, Natick, Newton, North Reading, Pepperell, Reading, Sherborn, Shirley, Somerville, Stoneham, Stow, Sudbury, Tewksbury.			215 54 427 136 6 2 48 3 7 401 22	1
Arlington, Ashby, Ashby, Ashland, Ayer, Bedford, Belmont, Billerica, Boxborough, Burlington, CAMBRIDGE, Carlisle, Chelmsford, Concord, Dracut, Dunstable,				67 2 10 13 4 31 33 6 3 2,185 3 34 26	-	Medford, Melrose, Natick, Newtox, North Reading, Pepperell, Reading, Sherborn, Shirley, Somerville, Stoneham, Stow, Sudbury, Tewksbury, Townsend,			215 54 427 136 6 2 48 3 7 401 22 - 2 6 12	1
Arlington, Ashby, Ashland, Ayer, Bedford, Belmont, Billerica, Burlington, Cambrington, Carlisle, Chelmsford, Concord, Dracut, Dunstable, EVERETT.				67 2 10 13 4 31 33 3 2,185 34 26 8 1	-	Medford, Melrose, Natick, Newton, North Reading, Pepperell, Reading, Sherborn, Shirley, Somerville, Stoneham, Stow, Sudbury, Tewksbury, Tyngsborough,			215 54 427 136 6 2 48 3 7 401 22 - 2 6 12	1
Arlington, Ashby, Ashland, Ayer, Bedford, Belmont, Billerica, Boxborough, Cambrington, Cambrington, Cander, Concord, Dracut, Dunstable, Everett, Framingham,				67 2 10 13 4 31 33 6 3 2,185 3 2,185 8 1 154 215	-	Medford, Melrose, Natick, Newton, North Reading, Pepperell, Reading, Sherborn, Shirley, Somerville, Stoneham, Stow, Sudbury, Tewksbury, Townsend, Tyngsborough, Wakefield,			215 54 427 136 6 2 48 3 7 401 22 - 2 6 12 2 6	1
Arlington, Ashby, Ashby, Ashland, Ayer, Bedford, Belmont, Billerica, Boxborough, Burlington, CAMBRIDGE, Carlisle, Carlisle, Concord, Dracut, Dunstable, EVERETT, Framingham, Groton,				67 20 10 13 4 31 33 6 3 2,185 3 34 26 8 8 1 154 215 8	-	Medderord Melrose, Natick, Newton, North Reading, Pepperell, Reading, Sherborn, Shirley, Somerville, Stoneham, Stow, Sudbury, Tewksbury, Townsend, Tyngsborough, Waleham,			215 54 427 136 6 2 2 48 3 7 401 22 - 2 6 12 2 6 10 0	1
Arlington, Ashby, Ashby, Ashland, Ayer, Bedford, Belmont, Billerica, Boxborough, Burlington, Cambridge, Carlisle, Chelmsford, Concord, Dracut, Dunstable, Everett, Framingham, Groton, Holliston,				67 20 10 13 4 31 33 6 3 2,185 26 8 1 154 215 8	-	Medford, Melrose, Natick, Newton, North Reading, Pepperell, Reading, Sherborn, Shirley, Somerville, Stoneham, Stow, Sudbury, Tewksbury, Townsend, Tyngsborough, Wakefield, Waltham, Watertown,			215 54 427 136 6 2 48 3 7 401 22 - 2 6 12 2 60 100 92	1 
Arlington, Ashby, Ashby, Ashland, Ayer, Bedford, Belmont, Billerica, Boxborough, Burlington, CAMBRIDGE, Carlisle, Chelmsford, Concord, Dracut, Dunstable, EVERETT, Framingham, Groton, Holliston,				67 20 10 13 4 4 31 33 6 3 2,185 3 34 26 8 8 11 154 215 8 154 26 8		Medrord, Melrose, Natick, Newtox, North Reading, Pepperell, Reading, Sherborn, Shirley, Somerville, Stoneham, Stow, Sudbury, Tewksbury, Townsend, Tyngsborough, Wakfield, Waltham, Watertown, Wayland,			215 54 427 136 6 2 488 3 7 401 22 - 2 6 6 12 2 6 0 100 92	1      1
Arlington, Arlington, Ashby, Ashland, Ayer, Bedford, Belmont, Billerica, Boxborough, Burlington, CAMBRIDGE, Carlisle, Carlisle, Concord, Dracut, Dunstable, EVERETT, Framingham, Groton, Holliston, Hudson,				67 20 10 13 4 31 33 6 3 2,185 34 26 8 8 1 154 215 8		Medeose, Melrose, Natick, Newton, North Reading, Pepperell, Reading, Sherborn, Shirley, Somerville, Stoneham, Stow, Sudbury, Tewksbury, Townsend, Wakefield, Waltham, Watertown, Wayland, Westford,			215 54 427 136 6 2 48 3 7 401 22 - 2 6 10 100 100	1      1
Arlington, Arlington, Ashby, Ashland, Ayer, Bedmont, Belmont, Billerica, Boxborough, Burlington, Cambridge, Carlisle, Chelmsford, Concord, Dracut, Dunstable, Everett, Framingham, Groton, Holliston, Holkinton, Hudson, Lexington,				67 20 13 4 31 33 36 3 2,185 3 34 26 8 1 154 49 211		Medford, Melrose, Natick, Newton, North Reading, Pepperell, Reading, Sherborn, Shirley, Somerville, Stoneham, Stow, Sudbury, Tewksbury, Townsend, Tyngsborough, Wakefield, Waltham, Watertown, Wayland, Westford, Westford,			215 54 427 136 6 6 2 2 48 3 3 7 401 22 6 6 12 2 6 6 12 2 11 3 3 3 7	1      1
Arlington, Arlington, Ashby, Ashland, Ayer, Bedford, Belmont, Billerica, Boxborough, Burlington, CAMBRIDGE, Carlisle, Chelmsford, Concord, Dracut, Dunstable, EVERETT, Framingham, Groton, Holkiston, Hudson, Lexington, Lexington, Lincoln,				67 2 10 13 4 31 33 6 3 2,185 8 3 2,185 154 215 49 21 11		Medford, Melrose, Natick, Newton, North Reading, Pepperell, Reading, Sherborn, Shirley, Somerville, Stoneham, Stow, Sudbury, Tewksbury, Townsend, Tyngsborough, Walfham, Watertown, Wayland, Westford, Westord, Wilmington,			215 54 427 136 6 2 48 3 7 401 22 - 2 60 100 100 92 11	1 
Arlington, Arlington, Ashby, Ashby, Ashland, Ayer, Bedford, Belmont, Billerica, Boxborough, Burlington, Cambridge, Carlisle, Chelmsford, Concord, Draeut, Dunstable, Everett, Framingham, Groton, Holliston, Hudson, Levington, Lincola, Littleton,				67 210 13 4 31 33 34 2,185 3 34 26 8 8 154 215 8 8 15 49 21		Medford, Melrose, Natick, Newton, North Reading, Pepperell, Reading, Sherborn, Shirley, Somerville, Stoneham, Stow, Sudbury, Townsend, Tyngsborough, Wakefield, Waltham, Wayland, Westford, Weston, Will mington, Winchester,			215 54 427 136 6 2 48 3 7 401 22 - - 2 6 6 12 2 6 6 12 2 1 1 1 1 1 1 1 1 1 1 1 1 1	1 
Arlington, Arlington, Ashby, Ashland, Ayer, Bedford, Belmont, Billerica, Boxborough, Burlington, Cambridge, Carlisle, Chelmsford, Concord, Dracut, Dunstable, EVERETT, Framingham, Groton, Holliston, Hudson, Lexington, Lincoln, Littleton, Lowell,				67 210 13 4 31 33 33 2,185 3 3 2,185 8 1 154 215 8 15 49 21 111 13 3 3,845		Medford, Melrose, Natick, Newton, North Reading, Pepperell, Reading, Sherborn, Shirley, Somerville, Stoneham, Stow, Sudbury, Tewksbury, Townsend, Tyngsborough, Walfham, Watertown, Wayland, Westford, Westord, Wilmington,			215 54 427 136 6 2 48 3 7 401 22 - 2 60 100 100 92 11	1      1
Acton, Arlington, Arlington, Ashby, Ashby, Ashland, Ayer, Bedford, Belmont, Billerica, Boxborough, Burlington, Cambridge, Carlisle, Chelmsford, Concord, Dracut, Dunstable, Everett, Framingham, Groton, Holliston, Hogkintton, Lucoln, Littleton, Lowell, Marlborough, Marlborough, Marlborough, Ashby,				67 210 13 4 31 33 34 2,185 3 34 26 8 8 154 215 8 8 15 49 21		Medford, Melrose, Natick, Newton, North Reading, Pepperell, Reading, Sherborn, Shirley, Somerville, Stoneham, Stow, Sudbury, Townsend, Tyngsborough, Wakefield, Waltham, Wayland, Westford, Weston, Will mington, Winchester,			215 54 427 136 6 2 48 3 7 401 22 - - 2 6 6 12 2 6 6 12 2 1 1 1 1 1 1 1 1 1 1 1 1 1	1 - - -
Arlington, Arlington, Ashby, Ashland, Ayer, Bedford, Belmont, Billerica, Boxborough, Burlington, Cambridge, Carlisle, Chelmsford, Concord, Dracut, Dunstable, Everett, Framingham, Groton, Holkinton, Hopkinton, Lexington, Lincoln, Lincoln, Lincoln, Lowell, Malden,				67 2 10 13 4 31 36 3 2,185 3 2,185 8 1 1 154 215 8 15 49 21 11 13 3 3,845 191 132		Medford, Melrose, Natick, Newton, North Reading, Pepperell, Reading, Sherborn, Shirley, Somerville, Stoneham, Stow, Sudbury, Tewksbury, Townsend, Tyngsborough, Wakefield, Waltham, Wayland, Westford, Weston, Wilmington, Winchester, Woburn,			215 54 427 136 6 2 48 3 7 401 22 6 6 12 2 6 10 10 10 10 11 3 2 15 16 16 16 16 16 16 16 16 16 16	1 
Arlington, Ashby, Ashby, Ashland, Ayer, Bedford, Belmont, Billerica, Boxborough, Burlington, Cambridge, Carlisle, Chelmsford, Concord, Dracut, Dunstable, Everett, Framingham, Groton, Holkinton, Hudson, Lexington, Lincoln, Lincoln, Littleton, Lowell, Maldern,				67 2 10 13 4 31 36 3 2,185 3 2,185 8 1 1 154 215 8 15 49 21 11 13 3 3,845 191 132		Medford, Melrose, Natick, Newton, North Reading, Pepperell, Reading, Sherborn, Shirley, Somerville, Stoneham, Stow, Sudbury, Tewksbury, Townsend, Tyngsborough, Wakefield, Waltham, Wayland, Westford Weston, Willmington, Winchester, Woburn,			215 54 427 136 6 2 48 3 7 401 22 6 6 12 2 6 10 10 10 10 11 3 2 15 16 16 16 16 16 16 16 16 16 16	1 
Arlington, Arlington, Ashby, Ashby, Ashland, Ayer, Bedmont, Belmont, Belmont, Billerica, Boxborough, Burlington, Cantenance, Carlisle, Chelmsford, Concord, Dracut, Dunstable, Everett, Framingham, Groton, Holliston, Hopkinton, Hudson, Lexington, Lincoln, Littleton, Lowell, Malden, Marlborough,				67 2 10 13 4 31 36 3 2,185 3 2,185 8 1 1 154 215 8 15 49 21 11 13 3 3,845 191 132		Medford, Melrose, Natick, Newton, North Reading, Pepperell, Reading, Sherborn, Shirley, Somerville, Stoneham, Stow, Sudbury, Tewksbury, Townsend, Tyngsborough, Wakefield, Waltham, Wayland, Westford Weston, Willmington, Winchester, Woburn,			215 54 427 136 6 2 48 3 3 7 7 401 22 - - 2 6 6 12 2 2 6 6 12 2 11 3 2 12 12 13 16 16 16 16 16 16 16 16 16 16 16 16 16	1 

Secretary — Continued.

# County of Norfolk.

							NOTIOIR.
Cities as	Cities and Towns.					All Others.	Charles II. Mc-Glue of Lynn.
Avon, Bellingham, Braintree, Brookline, Canton, Cohasset, Dover, Foxborough, Franklin, Holbrook, Medfield, Medway, Millis, Milton,					42 12 26 108 21 11 147 27 7 29 20 6 10 11 11 12		Needham,         5         -           Norfolk,         5         -           Norwood,         35         -           Plainville,         1         -           Quincy,         196         -           Randolph,         62         -           Sharon,         22         -           Stoughton,         101         -           Walpole,         14         -           Wellesley,         17         -           Weymouth,         52         -           Werntham,         7         -           Total,         985         -
					Co	unt <b>y</b> of	Plymouth.
Abington, Bridgewater, Brockton, Carver, Duxbury, East Bridgewate Halifax, Hanover, Hanson, Hingham, Hull, Kingston, Lakeville, Marion, Marshfield,	er,				50 10 759 2 4 24 - 11 15 8 9 2 5 1		Mattapoisett,       5         Middleborough,       16         Norwell,       8         Pembroke,       1         Plymouth,       23         Plympton,       3         Rochester,       -         Rockland,       139         Scituate,       3         Wareham,       11         West Bridgewater,       6         Whitman,       45         Total,       1,161
					C	ounty o	f Suffolk.
Boston, Chelsea, Revere,	:	:	:	:	31,624 416 77	4 -	Winthrop, 65 - Total,
					Co	ounty of	Worcester.
Ashburnham, Athol, . Auburn, Barre, . Berlin, . Blackstone, . Bolton, Eoylston, Brookfield, . Charlton, Clinton, . Dana, .					11 26 15 12 - 21 1 3 14 2 78 4		Douglas,     6       Dudley,     20       FITCHBURG,     270       Gardner,     38       Grafton,     29       Hardwick,     21       Harvard,     3       Holden,     6       Hopedale,     5       Hubbardston,     1       Lancaster,     3       Leicester,     32

# Secretary — Concluded.

#### County of Worcester - Concluded.

Cities and Towns.	Charles H. Mc-Glue of Lynn.	All Others.	Cities and Town	ıs.	Charles H. Mc-Glue of Lynn.	All Others.
Leominster, Lunenburg, Mendon, Milford, Millbury, Millville, New Braintree, North Brookfield, Northborough, Northbridge, Oakham, Oxford, Paxton, Peterslam, Phillipston, Princeton, Royalston, Rutland, Shrewsbury,	. 66 4 . 121 . 34 . 23 . 10 . 66 . 20 . 66 . 20 . 22 . 3 . 11 9 . 4		Southborough, Southbridge, Spencer, Sterling, Sturbridge, Sutton, Templeton, Upton, Uxbridge, Warren, West Brookfield, West Brookfield, Westborough, Westminster, Winchendon, Worcester,		11 145 26 7 7 7 7 7 12 14 13 18 9 7 3 5 4 2 4 2 4 3 14 3,092	1

#### Aggregate of Votes.

Counties.		Charles H. Mc-Glue of Lynn.	All Others.	Cou	Charles H. Mc- Glue of Lynn.	All Others.				
BARNSTABLE, BERSSTUL, DUKES COUNTY, ESSEX, FRANKLIN, HAMPDEN, HAMPSHIKE,		85 503 1,936 12 5,243 170 2,484 378	1 1 1 1	Middlesex, Nantucket, Norfolk, . Plymouth, . Suffolk, . Worcester,		:	:		8,906 13 985 1,161 32,182 4,423 58,481	2  - 4 1

#### Treasurer.

#### County of Barnstable.

Cities and Towns.					Patrick O'Hearn of Boston.	All Others.	Cities an	Patrick O'Hearn of Boston.	All Others.				
Barnstable, Bourne, Brewster, Chatham, Dennis, Eastham, Falmouth, Harwich, Mashpee,			:		32 6 3 2 4 1 11 -	1	Orleans, Provincetown, Sandwich, Truro, Wellfleet, Yarmouth, Total,	:	:			3 3 8 - 1 5	1

#### County of Berkshire.

				ì							
Adams				28	- 1	New Marlborough,				3	-
Alford.	•	•		4	-	NORTH ADAMS, .				50	_
			٠,	7	_ !	Otis,				3	_
Becket,				2.					•	3	_
Cheshire,			- 1	21	- 1	Peru,				016	
Clarksburg,				- 1	-	Pittsfield,				216	-
Dalton,				19	-	Richmond,				4	-
Egremont				2	-	Sandisfield,				2	-
Florida,				_	_	Savoy,				1	-
				31	1 1	Sheffield.				6	_
Great Barrington,				91	1					13	. 9
Hancock,				2	-					19	_
Hinsdale				6		Tyringham, .				4	-
Lanesborough, .				2	-	Washington, .				- 1	-
		•	•	18	_	West Stockbridge,				10	1
Lee,		•			_	Williamstown, .				22	_
Lenox,			. 1	41	-						
Monterey,				2	-	Windsor,	•	•			_
Mount Washington				2	- 1						
New Ashford.		•		2	_	Total,				526	4
New Asmord,						2000.					

#### County of Bristol.

Acushnet,					18 37	_	North Attlebo Norton,	rough,				19 5	-
Attleboro, Berkley, .	:	:	:	:	-	-	Raynham, .	:	:	:	÷	4	
Dartmouth, Dighton,	:	:	:	:	5 1	-	Rehoboth, . Seekonk, .	:	:	:	:	5	_
Easton, . Fairhaven, .				•	60 15	_	Somerset, . Swansea, .	:	:	:	:	3	_
FALL RIVER,			÷	·	1,244	_	TAUNTON, . Westport, .	:	:	:	:	132	_
Freetown, . Mansfield, .	:	:	:		13 405	- f	Total.					1.977	
New Bedford,	•			•	403	1	Total, .	•	•	•	•	2,011	

# Treasurer — Continued.

#### County of Dukes County.

			 Coun	ty UL D	ikes County.			 	
Cities and	l Tow	ıs.	Patrick O'Hearn of Boston.	All Others.	Cities and	Town	ıs.	Patrick O'Hearn of Boston.	All Others.
Chilmark, . Edgartown, . Gay Head, .		:	1 3 -	-	Tisbury, West Tisbury, .		:	7 1	
Gosnold, Oak Bluffs,		:	2	-	Total,			14	
			•	County	of Essex.				
Amesbury, Andover, Beyerly, Boxford, Danvers, Essex, Georgetown, Gloucester, Groveland, Hamilton, Haverhill, Ipswich, Lawrence, Lynn, Lynnfield, Manchester, Marblehead, Merrimac,			 35 44 63 	2	METHUEN, Middleton, Nahant, Newbury, Newbury, Newburyport, North Andover, Peabody, Rockport, Rowley, Salem, Salisbury, Saugus, Swampscott, Topsfield, Wenham, West Newbury, Total,			45 5 9 3 3 54 30 731 10 5 227 4 32 22 22 11 5,395	2
			Co	unty of	Franklin.			 	
Ashfield, Bernardston, Buckland, Charlemont, Colrain, Conway, Deerfield, Erving, Gill, Greenfield, Hawley, Heath, Leverett, Leyden,			2 2 2 2 1 16 4 4 2 35 -	1	Monroe, Montague, New Salem, Northfield, Orange, Rowe, Shelburne, Shutesbury, Sunderland, Warwick, Wendell, Whately,			 82 -2 11 -1 -3 3 3 7	
			Co	unty of	Hampden.				
Agawam, Blandford, Brimfield, Chester, CHICOPEE, East Longmeadov Granville, Hampden, Holland,			17 2 1 7 113 17 2 8	-	Holyoke, Longmeadow, Ludlow, Monson, Mongomery, Palmer, Russell, Southwick, Springfield,			 1,388 8 11 18 1 76 1 7 692	1 1 2

# Treasurer — Continued.

#### County of Hampden - Concluded.

Cities and	d <b>T</b>	'own	ıs.	Patrick O'Hearn of Boston.	All Others.	Cities and	1 T	'owns	3.	Patrick O'Hearn of Boston.	All Others.
Tolland, Wales, . West Springfield,	:	:	:	- 6 93	-	Wilbraham, . Total, .				2,606	<u>-</u> 4
Westfield, .		•	٠	135	-						
				Cou	inty of	Hampshire.					
Amherst, Pelchertown, Chesterfield, Cummington, Easthampton, Enfield, Goshen, Granby, Greenwich, Hadley, Hatfield, Huntington, Middlefield,				28 5 4 27 27 2 1 1 7 21 8 3		Northampton, Pelham, Plainfield, Prescott, South Hadley, Southampton, Ware, Westhampton, Williamsburg, Worthington, Total,				163 3 -1 33 6 52 1 28 -	-
				Co	unty o	f Middlesex.					
Acton, Arlington, Arlington, Ashby, Ashlaud, Ayer, Bedford, Belmont, Billerica, Boxhorough, Burlington, CAMBRIDGE, Carlisle, Chelmsford, Concord, Dracut, Dunstable, EVERETT, Framingham, Groton, Holkiston, Hopkinton, Hudson, Lexington, Littleton, Lowell, Malden, Malden				9 69 1 10 15 5 31 35 5 5 2,263 3 3 35 2,263 2 8 8 1 164 227 9 15 10 10 10 10 10 10 10 10 10 10 10 10 10	1	Maynard, Medford, Medford, Medford, Metrose, Natick, Newton, North Reading, Pepperell, Reading, Sherborn, Shirley, Somerville, Stoneham, Stow, Sudbury, Tewksbury, Townsend, Tyngsborough, Wakefield, Waltham, Watertown, Wayland, Westford, Westford, Westford, Wimington, Winchester, Woburn, Total,				13 214 566 434 140 4 4 5 5 5 52 2 3 3 6 4 222 - 2 6 6 102 9 3 13 3 4 6 6 32 173 9,319	1
Nantucket,										12	
Total, .										12	

# Treasurer — Continued.

#### County of Norfolk.

Cities	and	Towr	ıs.	Patrick O'Hearn of Boston,	All Others.	Patrick O'Hearn of Boston.
Avon, Bellingham, Braintree, Brookline, Canton, Cohasset, Dedham, Dover, Foxborough, Franklin, Holbrook, Medfield, Medway, Millis, Millon,				40 12 27 111 23 13 150 27 27 22 5 10 11 12	1 3 - 1	Needham,         5         -           Norfolk,         5         -           Norwood,         34         -           Plainville,         1         -           QUINCY,         218         -           Randolph,         64         -           Sharon,         24         -           Stoughton,         108         1           Walpole,         13         -           Welcsley,         16         -           Westwood,         3         1           Weymouth,         51         -           Wrentham,         7         -           Total,         1,021         7
				Co	unty of	Plymouth.
Abington, Bridgewater, BROCKTON, Carver, Duxbury, East Bridgewath Hallifax, Hanover, Hanson, Hingham, Kingston, Lakeville, Marion, Marshfield,	ater,			54 9 775 2 3 30  12  16 8 8 7 2 3 3 1	1	Mattapoisett,       4       -         Middleborough,       17       -         Norwell,       6       -         Pembroke,       1       -         Plymouth,       23       -         Plympton,       3       -         Rochester,       -       -         Rockland,       144       -         Scituate,       2       -         Wareham,       11       1         West Bridgewater,       6       -         Whitman,       47       -         Total,       1,186       2
				 C	ounty o	of Suffolk.
Boston, . Chelsea, . Revere, .	:	:	•	32,928 426 73	15 _ _	Winthrop,
				Co	ounty of	Worcester.
Ashburnham, Athol, Auburn, Barre, Berlin, Blackstone, . Bolton, . Boylston, . Brookfield, . Charlton, . Clinton, .				 10 27 15 11 22 1 3 15 1 182 4	3	Douglas,       6       -         Dudley,       21       -         Firchburg,       271       -         Gardner,       37       1         Grafton,       29       -         Hardwick,       21       -         Harvard,       3       -         Holden,       9       -         Hopedale,       6       -         Hubbardston,       1       -         Lancaster,       3       -         Leicester,       32       -

# Treasurer — Concluded.

#### County of Worcester - Concluded.

Cities and Tow	Patrick O'Hearn of Boston.	All Others.	Cities and	Town	8.	Patrick O'Hearn of Boston.	All Others.	
LEOMINSTER, Lunenburg, Mendon, Milford, Millbury, Millville, North Brookfield, Northborough, Northbridge, Oakham, Oxford, Paxton, Petersham, Phillipston, Princeton, Royalston,		66 3 124 34 26 2 11 8 20 - 3 1 -	2 1	West Boylston, West Brookfield, Westborough,			10 144 26 7 7 11 16 14 17 9 77 5 5 3 24 4 4 15 3,212	
Rutland,	:	9 4	_	Total, .			4,565	10

#### Aggregate of Votes.

Counties.	Patrick O'Hearn of Boston.	All Others.	Patrick O'Hearn of Boston.	All Others.
Barnstable, Berkshire, Bristol, Durbs County, Essex, Franklin, Hampden, Hampshire,	80 526 1,977 14 5,395 180 2,606 394	1 4 1 5 1 4	MIDDLESEX, 9,319   NANTUCKET, 12   NORFOLK, 1,021   PLYMOUTH, 1,186   SUFFOLK, 33,491   WORCESTER, 4,565   TOTAL, 60,766	15 7 2 16 10 66

#### Auditor.

#### County of Barnstable.

Cities and Towns.	Alice E. Cram of Boston.	All Others.	Cities and Towns.	All Others.
Barnstable, Bourne, Brewster, Chatham, Dennis, Eastham, Falmouth, Harwich, Mashpee,	 36 5 3 2 6 1 12 -	-	Orleans, Provincetown, Sandwich, Truro, Wellfleet, Yarmouth, Total,	3 - 3 8 - 1 1 - 1 3 - 85 -

#### County of Berkshire.

						, ,				1		
Adams, .					26	-	New Marlborough,				. 3	_
Alford, .					6	- 1	North Adams, .			. !	51	
Becket, .					7	_	Otis,				3	_
Cheshire, .					19	_	Peru,				9	_
Clarksburg, .		Ţ.	•	- 1		-		:		•	$20\bar{3}$	_
Dalton, .	•	•	•	.	19	_				•	200	_
			•		2		C		•	•	4	_
		•	•	• 1	_	- 1	Sandisfield,				2	
Florida, .					-	- 1	Savoy,				1	_
Great Barringto	n,				29	-	Sheffield,				4	_
Hancock, .				1	2	-					15	
Hinsdale,					7						4	_
Lanesborough,	•		•	٠,	9	- 1	Washington, .			•		
		•	•		20		Washington, .				_	_
Lee,		•	•	.		-					9	-
Lenox,					35	-	Williamstown, .			-	20	_
Monterey,					2	-	Windsor,				2	_
Mount Washing	ton.				2	_	,			-		
New Ashford.	,	•	•		5	_	Total				503	
Tien Hismord,	•	•		.		_	Julian,	•	•		909	_
				)		t i	1					

#### County of Bristol.

Mansfield,	Acushnet, ATTLEBORO, Berkley, Dartmouth, Dighton, Easton, Fairhaven, Falt River, Freetown, Mansfield, New Bedford,			16 38 -5 1 55 13 1,106 2 13 388	1	North Attleborough, Norton, Raynham, Rehoboth, Seekonk, Somerset, Swansea, TAUNTON, Westport, Total,			15 5 3 1 5 6 2 115 2	-
------------	--	--	--	--	---	--	--	--	--	---

# Auditor — Continued.

# County of Dukes County.

Cities a	nd !	<b>F</b> ow 1	ıs.	Alice E. Cram of Boston.	All Others.	Alice E. Cram of Boston. All Others.
Chilmark, . Edgartown, . Gay Head, . Gosnold, . Oak Bluffs, .	:	:	:	1 2 - 4	- - - -	Tisbury,
					County	of Essex.
Amesbury, Andover, Beverly, Boxford, Danvers, Essex, Georgetown, Groveland, Hamilton, Haverhull, Ipswich, Lawrence, Lynn, Lynnfield, Manchester, Marblebead, Merrimae,				33 41 60 - - 38 2 7 48 18 11 195 2,266 1,102 27 10		METHUEN,         46         —           Middleton,         4         —           Nahant,         11         —           Newbury,         3         —           Newburyrort,         44         —           North Andover,         27         —           Peardory,         615         —           Rockport,         7         —           Rowley,         7         —           Salem,         204         —           Salisbury,         4         —           Saugus,         36         —           Swampscott,         22         —           Topsfield,         3         —           Wenham,         1         —           West Newbury,         10         —
				Co	ounty of	Franklin.
Ashfield, Bernardston, Buckland, Charlemont, Colrain, Conway, Deerfield, Erving, Gill, Greenfield, Hawley, Heath, Leverett, Leyden,				2 2 2 2 1 15 4 2 37 -		Monroe,
				Co	unty of	Hampden.
Agawam, Blandford, Brimfield, Chester, CHICOPEE, East Longmead Granville, Hampden, Holland,	ow,	:		 18 3 2 7 100 16 3 8		Holyoke,

# Auditor — Continued.

#### County of Hampden - Concluded.

Cities and	d To	wn	ıs.		Alice E. Cram of Boston.	All Others.	Cities and Towns.	Boston. All Others.
Folland, .					- 6	-	Wilbraham,	3
Wales, West Springfield, Westfield,		:	:		91 125	-	Total,	336
					Cou	inty of	Hampshire.	
Amherst, .					30	_	Northampton,	149
Belchertown,				.	4	-	Pelham,	3
Chesterfield,		٠		- 1	3	-	Plainfield,	7
Cummington,		٠	•	•	29	-	South Hadley,	1 32
Easthampton, Enfield, .	•	•	•		29	-	South Hadley,	7
Goshen, .				:	1	-	Ware,	51
Granby, .			:	:	î	-	Westhampton,	-
Greenwich, .	:		·			-	Williamsburg,	26
Hadley, .					5	-	Worthington,	-
Hatfield, .					20	-		
Huntington,					8	-	Total,	375
Middlefield, .	•		•		3	-		
Acton, Arlington, .					3 67	-	Maynard,	11 201
Arington, . Ashby, .		:	•	•	2	_	Melrose,	58
Ashland, .	:	:	Ċ		11	_	Natick,	376
Ayer,					14	- '	NEWTON,	
Bedford, .				•	3	-	North Reading,	123 6 3 46 3
Belmont, .	•	•	•	•	30	-	Pepperell,	3
Billerica, . Boxborough,	•	٠	•	:	32 6	_	Reading,	46
Burlington, .	•	•	•	•	2	_	Shirley,	6
Cambridge,	:	:	:	Ċ	2,044	-	Somerville,	379
Carlisle, .					3	-	Stoneham,	20
Chelmsford,					33	-	Stow,	-
Concord, .			•	•	24	-	Sudbury,	2
Dracut, . Dunstable, .		•	•	•	9	_	Tewksbury,	5
Everett, .	•	•	•	:	149	_	Tyngsborough,	$\frac{11}{2}$
Framingham,	:	:	:	:	192		Wakefield,	61
Groton, .	:		:	:	8	_	WALTHAM,	99
Holliston, .					14		Watertown,	89
Hopkinton, .					50	,	Wayland,	8
Hudson, .					21	-	Westford,	3
Lexington, .	•	٠	•		11 3	_	Weston,	3
Lincoln	•	٠	•	:	3	_	Wilmington,	6 29
Lincoln, .	:	:		:	3,727	_	WOBURN,	149
Lincoln, . Littleton, .		:	:	·	182	-		
Lincoln, . Littleton, . Lowell, .					135	-	Total, 8	,478
Lincoln, . Littleton, . Lowell, . Malden, . Marlborough,	:							
Lincoln, . Littleton, . Lowell, . Malden, .	:	•			Co	unty of	Nantucket.	
Lincoln, Littleton, Lowell, Malden, Marlborough,	:				Co	unty of	Nantucket.	12
Lincoln, . Littleton, . Lowell, . Malden, .					Co	unty of	Nantucket.	12

# Auditor — Continued.

#### County of Norfolk.

Cities	and '	Town	ıs.		Alice E. Cram of Boston.	All Others.	Alice E. Cram of Boston.
Avon, Bellingham, Braintree, Brookline, Canton, Cohasset, Dedham, Dover, Foxborough, Franklin, Holbrook, Medfield, Medway, Millis, Milton,					39 11 29 104 16 11 140 2 7 7 19 5 9 10 13		Needham,         5         -           Norfolk,         4         -           Norwood,         32         -           Plainville,         1         -           QUINCY,         191         -           Randolph,         61         -           Sharon,         19         -           Stoughton,         104         -           Walpole,         5         -           Wellesley,         15         -           Weymouth,         47         -           Wrentham,         5         -           Total,         935         -
					Co	unty of	Plymouth.
Abington, Bridgewater, BROCKTON, Carver, Duxbury, East Bridgew Halifax, Hanover, Hanson, Hingham, Hull, Kingston, Lakeville, Marion, Marshfield,	ater,				53 10 738 2 2 23 - 15 8 8 8 2 5 3		Mattapoisett,       5       -         Middleborough,       13       -         Norwell,       6       -         Pembroke,       1       -         Plymouth,       25       -         Plympton,       3       -         Rochester,       -       -         Rockland,       138       -         Scituate,       4       -         Wareham,       10       -         West Bridgewater,       7       -         Whitman,       47       -         Total,       1,140       -
						County	of Suffolk.
BOSTON, CHELSEA, REVERE,	:	:	:	:	30,454 369 78	3 -	Winthrop,     .     .     61     -       Total,     .     .     .     30,962     3
					C	ounty o	f Worcester.
Ashburnham Athol, Auburn, Barre, Berlin, Blackstone, Bolton, Brookfield, Charlton, Clinton,					8 29 15 13 1 21 1 3 12 1 78 5		Douglas,       7       -         Dudley,       17       -         Fitchburg,       229       -         Gardner,       35       -         Grafton,       27       -         Hardwick,       18       -         Ifarvard,       2       -         Holden,       8       -         Hopedale,       5       -         Hubbardston,       2       -         Lancaster,       3       -         Leicester,       28       -

#### Auditor — Concluded.

#### County of Worcester - Concluded.

Cities and Towns.	Alice E. Cram of Boston.	All Others.	Alice E. Cram of Boston.
LEOMINSTER, Lunenburg, Mendon, Milford, Millbury, Millville, New Braintree, North Brookfield, Northborough, Northbridge, Oakham, Oxford, Paxton, Petersham, Phillipston, Princeton. Royalston, Rutland, Shrewsbury,	60 3 		Southborough,         10           Southbridge,         146           Spencer,         25           Sterling,         6           Sturbridge,         7           Stutton,         11           Templeton,         17           Upton,         14           Uxbridge,         16           Warren,         9           Wester,         69           West Brookfield,         4           Westbroough,         21           Westminster,         4           Winchendon,         14           Workesterer,         3,907           Total,         5,158

#### Aggregate of Votes.

Counties.	Alice E. Cram of Boston.	All Others.	Counties.					Alice E. Cram of Boston.	All Others.
BARNSTABLE, BERKSHIRE, BRISTOL, DUKES COUNTY, ESSEX, FRANKLIN, HAMPDEN, HAMPSHIRE,	 85 503 1,791 14 4,918 173 2,336 375	1	MIDDLESEX, NANTUCKET, NORFOLK, PLYMOUTH, SUFFOLK, WORCESTER,		:			8,478 12 935 1,140 30,962 5,158 56,882	3

# Attorney-General.

# County of Barnstable.

Cities and Towns.	Michael L. Sulli van of Salem.	All Others.	Cities and Towns.	Michael L. Sulli van of Salem.
Barnstable,	. 34 7 4	-	Orleans,	3 3 8
Chatham,	. 2	-	Truro,	-
Dennis,	. 4	_	Wellfleet,	1 5
Falmouth,	. 10	- 1		
Harwieh,	. 1	-	Total,	83
	Co	unty of	Berkshire.	
Adams,	. 28	_	New Marlborough,	3
Alford,	. 5	-	North Adams,	57
Becket,	. 7	-	Otis,	2
Cheshire,	. 21	-	Peru,	$\frac{3}{212}$
Dalton,	. 19		Richmond,	4
Egremont	.   13		Sandisfield,	3
Florida,	.   -	- i	Savoy,	ĭ
Great Parrington,	. 29	-	Sheffield,	5
Hancock,	. 2	-	Stockbridge,	15
Hinsdale,	7 2	-	Tyringham,	4
Lanesborough, Lee,	19	_	Washington, West Stockbridge,	- 9
Lenox,	.   40		Williamstown,	20
Monterey,	. 2	_	Windsor,	1
Mount Washington	. 2	-	, , , , , , , , , , , , , , , , , , ,	
New Ashford,	2	-	Total,	526
	C	ounty o	of Bristol.	
Acushnet,	16	_	North Attleborough,	17
ATTLEBORO,	38	-	Norton,	5
Berkley,	- 1	-	Raynham,	3
Dartmouth,	4	-	Rehoboth,	1 5
		- 1	Seekonk,	6
Easton,	1 1	-	Swansea,	3
FALL RIVER.	1,275	_ [ ]	Taunton,	130
Freetown,	1,2,3	-	Westport,	2
Mansfield,	13	- 1		
		1.	m . 1	0.000
New Bedford,	403	- 1	Total,	2,000

# Attorney-General — Continued.

#### County of Dukes County.

					Cour	ty of D	ukes County.
Cities a	nd '	Tow	ns.		Michael L. Sullivan of Salem.	All Others.	Michael T., Sullivan of Salem. All Others.
Chilmark, . Edgartown, . Gay Head, . Gosnold, . Oak Bluffs, .				•	1 2 - - 2	1	Tisbury,
					_	County	of Essex.
Amesbury, Andover, Beverry, Beverry, Boxford, Danvers, Essex, Georgetown, Grouckster, Groveland, Hamilton, Haverhill, Ipswich, Lawrence, Lynn, Lynnfield, Manchester, Marblehead, Merrimac,					39 47 67 -42 2 8 8 52 19 11 223 14 2,578 1,224 1 4 24	1	METHUEN, 49 — Middleton, 4 — Anhant, 14 — Nahant, 14 — Nahant, 4 — Newbury, 4 — Newbury, 54 — NewBuryport, 54 — North Andover, 31 1 Pearbody, 7779 — Rockport, 9 — Rockport, 9 — Rowley, 6 — Salem, 256 — Salem, 256 — Salem, 256 — Salem, 256 — Salem, 38 — Swampscott, 23 — Topsfield, 3 — West Newbury, 11 — Total, 5,652 — 1
					Co	unty of	Franklin.
Ashfield, Bernardston, Buckland, Charlemont, Colrain, Conway, Deerfield, Erving, Gill, Greenfield, Hawley, Heath, Leverett, Leyden,					2 2 2 2 2 1 1 17 5 2 34 -	111111111111	Monroe,
					Co	unty of	Hampden.
Agawam, Blandford, Brimfield, Chester, CHICOPEE, East Longmead Granville, Hampden, Holland,	ow,	:	:		15 1 - 7 113 17 3 8 -		Holyoke, 1,378 - Longmeadow, 10 - Ludlow, 10 - Monson, 15 - Montgomery, 1 - Palmer, 69 - Russell, 1 - Southwick, 7 - Springfield, 702 -

# $Attorney\hbox{-}General - \hbox{Continued}.$

County of Hampden - Concluded.

Cities and	l Tov	vns.		Michael L. Sullivan of Salem.	All Others.	Cities and	Town	3.		Michael L. Sullivan of Salem.	All Others.
Tolland, . Wales,				- 6	-	Wilbraham,				3	-
West Springfield, Westfield,	. :	:	:	96 142	=	Total,	٠			2,604	-
				Cou	inty of	Hampshire.					
Amherst, .				31	_	NORTHAMPTON, .				154	
Belchertown,				5	-	Pelham,				3	-
Chesterfield,				3	-	Plainfield,		٠	•	-	-
Cummington, Easthampton,				28	_	Prescott, South Hadley, .	•	٠	٠	$\begin{vmatrix} 1\\35 \end{vmatrix}$	-
Enfield,			:	28	_	South Hadley, Southampton, .	•	:	:	6	
Goshen, .			:	ī	-	Ware,		:	:	52	
Granby, .				1	-	Westhampton, .				-	
Greenwich, .					-	Williamsburg, .				29	
Hadley,				7	-	Worthington, .		٠	•	-	
Hatfield, . Huntington,				19 8	_	Total,				388	
Middlefield, .				3	_ [	Total,	•	•		300	
										1	
				Co	unty of	Middlesex.					
Acton,				2	-	Maynard,				13	-
Arlington, .				70	-	MEDFORD,				218	
Ashby,		•	•	2 10	_	MELROSE,	•		•	57   429	
Ashland, . Ayer,		•	٠	15		Natick, Newton,	•	•	•	138	
Bedford, .		•	:	5	_ [	North Reading, .	:	:	:	5	
Belmont, .		÷	÷	33	-	Pepperell,	:		÷	5	
Billerica, .				37	-	Reading,				49	
Boxborough,				6	-	Sherborn,				3	
Burlington, .				$\frac{3}{2,248}$	-	Shirley, Somerville,		•	•	6 423	
AMBRIDGE,		:	•	3	_	Stoneham,	:	:	•	23	
arlisle, helmsford,		:	:	33	_	Stow,	:	÷	:	-	
Concord,				27	-	Sudbury,				2	
Dracut,				8		Tewksbury, .	•			6	
Dunstable, . Everett, .			•	1 162	-	Townsend, Tyngsborough, .	•	•	•	13	
Framingham,		:	:	230	-	Wakefield,	:	:	•	65	
Froton,		:	:	9	-	WALTHAM,	:	·		102	
Holliston, .				15	-	Watertown,				96	
Hopkinton,				50	-	Wayland,				12	
Hudson, . Lexington, .			•	20 10	_	Westford, Weston,	•	•	•	3 2	
Lincoln,		:	:	3	-	Wilmington,	:	:	:	6	
Littleton, .	. :		:	3	-	Winchester,				30	
LOWELL, .				4,031	-	Woburn,			.	169	
MALDEN, .				192		Total				9,250	
Marlborough,		•	•	145		Total,	•	•	•	9,200	
				Cou	inty of	Nantucket.					
Nantucket										12	
tanedeket, .	•	•	•								

# Attorney-General — Continued.

# County of Norfolk.

						ourrey o	1 110110111.
Cities a	nd !	Town	ıs.		Michael L. Sullivan of Salem.	All Others.	Michael L. Sallivan of Salen.
Avon, Bellingham, Braintree, Brookline, Canton, Cohasset, Dedham, Dover, Foxborough, Franklin, Holbrook, Medfield, Medway, Millis, Milton,					39 12 27 113 21 13 150 2 8 8 33 21 5 -	1	Needham,         5         -           Norfolk,         5         -           Norwood,         36         -           Plainville,         1         -           QUINCY,         228         -           Randolph,         68         -           Sharon,         23         -           Stoughton,         108         -           Walpole,         13         -           Wellesley,         16         -           Westwood,         4         -           Weymouth,         54         -           Wrentham,         5         -           Total,         1,033         1
					Co	unty of	Plymouth.
Abington, Bridgewater, Brockton, Carver, Duxbury, East Bridgewat Halifax, Hanover, Hanson, Hingham, Hull, Kingston, Lakeville, Marion, Marshfield,	er,				53 10 790 2 4 27 - 11 18 8 8 8 2 4 2	-	Mattapoisett, 5 — Middleborough, 18 — Norwell, 7 — Pembroke, 1 — Plymouth, 24 — Plympton, 3 — Rochester, — Rockland, 147 — Scituate, 4 — Wareham, 14 — West Bridgewater, 6 — Whitman; 51 — Total, 1,220 —
					c	County o	of Suffolk.
Boston, . Chelsea, . Revere, .	:	:	:	:	32,812 409 83	-	Winthrop,
					Co	ounty of	Worcester.
Ashburnham, Athol,					12 29 17 14 - 22 1 3 15 1 83 4		Douglas,       6       -         Dudley,       19       -         Firchburg,       273       -         Gardner,       37       -         Grafton,       31       -         Hardwick,       18       -         Harvard,       3       -         Holden,       9       -         Hopedale,       5       -         Hubbardston,       2       -         Lancaster,       3       -         Leicester,       31       -

# 

#### County of Worcester - Concluded.

Cities and Towns.	Michael L. Sullivan of Salem.	All Others.	Michael L. Sullivan of Salem.	All Others.
Leominster, Lunenburg,	. 64	-	Southborough,	_
Mendon,		-	Spencer,	_
Milford,	. 119	- 1	Sterling, 6	-
Millbury,	. 35	-	Sturbridge, 7	-
Millville,	. 26	-	Sutton,	-
New Braintree,	. 2	-	Templeton, 16	
North Brookfield,	. 9	-	Upton,	-
Northborough,	20	_	Uxbridge,	_
Oakham,	0		Webster, 81	_
Oxford,	. 21	_	West Boylston,	_
Paxton,	î	_	West Brookfield, 4	_
Petersham,	. 3	_	Westborough, 23	_
Phillipston,	. 1	-	Westminster, 4	-
Princeton,	.   -	-	Winchendon, 17	-
Royalston,	.   -	-	WORCESTER, 3,260	-
Rutland,	. 11	-		
Shrewsbury,	. 4	-	Total, 4,629	-

#### Aggregate of Votes.

Counties.	Cou	Counties.					All Others.		
BARNSTABLE, BERKSHIRE, BRISTOL, DUKES COUNTY, ESSEX, FRANKLIN, HAMPDEN, HAMPSHIRE,	83 526 2,000 12 5,652 179 2,604 388	- - 1 1 -	MIDDLESEX, NANTUCKET, NORFOLK, PLYMOUTH, SUFFOLK, WORCESTER, TOTAL,	:		:		9,250 12 1,033 1,220 33,371 4,629 60,959	1 - 3

 $\label{eq:democratic} \textbf{DEMOCRATIC}.$  Representatives in the 67th Congress.

District 1.	•	Thomas F. Cassidy of Cheshire.	All Others.	District 1 — Con.	Thomas F. Cassidy of Cheshire.	All Others.
Adams, Alford Ashfield, Becket, Blandford, Buckland, Charlemont, Cheshire, Chester; Chester, Chesterfield, Colarksburg, Colrain, Conway, Cummington, Dalton, Egremont, Florida, Goshen, Granville, Great Barrington, Greenfield, Hancook, Hawley, Heath, Hinsdale, Houvoke, Huntington, Lanesborough, Lee, Leyden, Middlefield,		27 4 4 2 2 2 2 3 3 3 3 3 3 3 3 3 3 3 3 3 3	1	Monroe, Monterey, Montgomery, Mouni Washington, New Ashford, New Ashford, North Adams, Otis, Peru, Pittsfield, Richmond, Rowe, Russell, Sandisfield, Savoy, Sheffield, Salvoy, Sheffield, Stelburne, Southampton, Southwick, Stockbridge, Tolland, Tyringham, Washington, West Stockbridge, Westfield; Westhampton, Williamstown, Williamstown, Williamstown, Worthington, Worthington, Total.	2 2 2 3 56 3 3 205 4 4 1 1 1 1 1 1 1 1 1 1 1 1 1 1 1 1 1	1 1

District :	James D. Lynch of Springfield.	All Others.	Dis	tric	t 2 –	- Con	•	James D. Lynch of Springfield.	All Others.		
Agawam, Amherst, Belchertown, Bernardston, CHICOPEE, Deerfield, East Longmeadow, Easthampton,		:	16 30 4 2 108 15 17 24	1	Enfield, Erving, Gill, Granby, Hadley, Hampden, Hatfield, Leverett,		:	:		2 1 1 6 7 19 1	-

Representatives in the 67th Congress — Continued.

District 2 -	District 2 — Con.					District 2—Con.	James D. Lynch of Springfield.	All Others.
Longmeadow, Ludlow, Montague, Northampton, Northfield, Pelham, Shutesbury, South Hadley, Springfield, Sunderland,	:			10 10 70 142 - 2 2 - 32 637 2	1	Ware, Warwick, Wendell, West Springfield, Whately, Wilbraham, Williamsburg,  Total,	48 2 3 96 7 3 22 1,339	2

District 3.							Nixon Campbell, Sr., of Fitchburg.	District 3 — Con.	Nixon Campbell, Sr., of Fitchburg.
Ashburnham, Ashby, Athol, Barre, Boylston, Brimfield, Brookfield, Charlton, Clinton, Dana, Dudley, Firchburg, Gardner, Gardner, Holden, Holdand, Hubbardston Lancaster, Leicester, Leicester, Leicester, Leominster, Lunenburg, Monson, New Braintre New Salem,							11 2 2 23 11 3 -13 2 74 4 4 17 289 39 -17 7 7 1 2 2 -2 3 3 3 3 13 13 14 15 17 17 17 17 17 17 17 17 17 17 17 17 17	Oakham, Orange, Oxford, Palmer, Paxton, Petersham, Phillip ston, Prescott, Princeton, Royalston, Rutland, Southbridge, Spencer, Sterling, Sturbridge, Templeton, Townsend, Wales, Warren, Webster, West Boylston, West Brookfield, Westminster, Winchendon,	10 18 65 - 3 1 1 1 - - - 10 135 22 26 6 7 7 14 12 6 6 5 7 14 15 16 16 16 16 16 16 16 16 16 16 16 16 16
North Brooks	ield,	:	:		:		10	Total,	1,047

$\mathbf{District}_{_{\!$						Thomas J. Gan- non of Worcester. John F. McGrath of Worcester.		District 4 — Con.	Thomas J. Gan- non of Worcester	John F. McGrath of Worcester.
Auburn, Blackstone, Douglas,		:	:	:	:	6 1 4	$\frac{11}{25}$	Grafton,	11 23	20 5 37

# Representatives in the 67th Congress — Continued.

District 4 — Con.	Thomas J. Gan- non of Worcester.	John F. McGrath of Worcester.	District 4	Thomas J. Gan- non of Worcester.	John F. McGrath of Worcester.			
Mendon, Milford, Millbury, Millville, Northbridge, Shrewsbury, Sutton,	32 13 6 3 1 4	77 27 16 16 3 9	Upton, Uxbridge, Westborough, Worcester,		:		1,269 1,378	$ \begin{array}{r} 10 \\ 15 \\ 21 \\ 2,781 \\ \hline 3,075 \end{array} $

District 5.	Bernard J. Golden of Woburn.	Jackson Palmer of Lowell.	All Others.	District 5 — Con.	Bernard J. Golden of Woburn.	Jackson Palmer of Lowell.	All Others.
Acton, Andover, Ayer, Bedford, Berlin, Billerica, Bolton, Burlington, Carlisle, Chelmsford, Concord, Dracut, Dunstable, Groton, Harvard, Hudson,	2 35 14 5 31 1 6 4 4 3 34 23 8 1 9		4	Lincoln, Littleton, Lowell, Maynard, Methuen, Northborough, Pepperell, Reading, Shirley, Stow, Towksbury, Tyngsborough, Westford, Wilmington, Woburn, Total,	3,325 10 48 6 1 30 6 - 5 2 2 3 6 126	274	18

Dist	trict	6.		Edward H. Savary of Groveland.	All Others.	District 6 — Con.	Edward H. Savary of Groveland.	All Others.
T).		:	:	32 54 33 1 9 41	- - - 2	Groveland, Hamilton, HAVERHILL, Ipswich, Manchester, Marblehead,	16 11 193 14 6 25	

Representatives in the 67th Congress — Continued.

Repr	esentat	wes in	the 67t	h Congress — Continued.		
District 6 — Con.		Edward H. Savary of Groveland.	All Others.	District 6—Con.	Edward H. Savary of Groveland.	All Others.
Merrimac, Newbury, Newburyort, Rockport, Rowley, Salem, Salisbury,		8 2 43 7 6 188 4	-	Swampscott, Topsfield, Wenham, West Newbury, Total,	21 4 2 11 731	2
District 7.			Michael F. Phelan of Lynn.	District 7 — Con.		Michael F. Phelan of Lynn.
Boxford, LAWRENCE, LYNN, LYNN, Middleton, Nahant,		•	2,461 1,261 1 3 15	North Andover,		34 7 786 38 4,606
District 8.	Charles A. Dean of Wakefield.	Whitfield L. Tuck of Winchester.	All Others.	Charles A. Dean of Wakefield.	Whitfield L. Tuck of Winchester.	All Others.
Arlington,	33 21 1,644 6 129 49	36 11 570 4 90 13	1	Stoneham,       16         Wakefield,       75         Watertown,       70         Winchester,       11         Total,       2,054	6 2 25 28 785	1
						==
District 9.		Maurice F. Ahearn of Somerville.	All Others.	District 9 — Con.	Maurice F. Ahearn of Somerville.	All Others.
CHELSEA,		367 149 185 74	-	Somerville,	393 64 1,232	1

# Representatives in the 67th Congress — Continued.

District 10.	James H. Brennan of Boston.	Thomas F. Coffey of Boston.	Michael DeCicco of Boston.	John A. Donoghue of Boston.	John J. Kearney of Boston.	James E. Maguire of Boston.	Joseph J. Murley of Boston.	Peter F. Tague of Boston.
Boston: — Wards 1, 2, 3, 4, 5, 6,	. 1,410	86	126	721	945	227	5,925	6,402
Total,	. 1,410	86	126	721	945	227	5,925	6,402

District 11.	Albert J. Connell of Boston.	Alfred J. Moore of Boston.	District 12.	James A. Gallivan of Boston,
Boston: — Wards 7, 8, 13, 14, 15, 16, 22, 23, Total,	2,402 2,402	5,942 5,942	Boston: — Wards 9, 10, 11, 12, 17, 18, 19, 20, 21, . Total,	12,650

District 13.	Edward L. Cauley of Boston.	Charles F. McCarthy of Marlborough.	All Others.	District :	13 — (	Con.	Edward L. Cauley of Boston.	Charles F. McCarthy of Marlborough.	All Others.
Ashland, Bellingham, Boston: — Wards 25, 26, Brookline, Dover, Framingham, Franklin, Holliston, Marlborough, Medfield, Medway, Millis, Natick, Needham,	1,438 34 2	7 402 80 - 269 22 14 167 4 6 8 8 484 4	1	Newton, Norfolk, Plainville, Sherborn, Southborough Sudbury, Walpole, WALTHAM, Wayland, Wellesley, Weston, Wrentham, Total,			 26 3 -2 -3 9 -2 -1 1,632	113 1 1 3 10 2 12 84 14 13 3 4	

# Representatives in the 67th Congress — Concluded.

District 14.	George E. Mansfield of Rockland.	Richard Olney of Dedham.		District 14—Con.	George E. Mansfield of Rock-land.	Richard Olney of Dedham.	John J. Whalen of Brockton.	All Others.
Abington, Avon, Boston: Ward 24, Braintree, BROCKTON, Canton, Dedham, East Bridgewater, Easton, Foxborough, Holbrook, Milton,	21 . 84 . 3 . 45 . 97 . 3 . 5 . 1	63 44 224 17 382 9 119 20 59 6 28 11	17	Norwood, QUINCY, Randolph, Rockland, Sharon, Stoughton, West Bridgewater, Westwood, Weymouth, Whitman, Total,	3 44 9 174 11 3 - 1 16 5	27 185 57 56 10 91 8 2 42 28	7 70 33 15 4 62 1 1 5 36	1

Distric	t 15.		Arthur J. B. Cartier of Fall River.	Di	istric	et 15	— Со	on,		,	Arthur J. B. Cartier of Fall River.
ATTLEBORO,	:	 :	 33 - 1,272 1,3 13 18 5	Raynham, Rehoboth, Seekonk, Somerset, Swansea, TAUNTON, Westport, Total,				:	:		3 1 5 4 2 113 3

# District 16.

No nomination. Scattering votes, 38.

Councillor.

#### First District.

No nomination. Scattering votes, 8.

Second District.	Augustus W. Perry of Boston.	Second	l <b>D</b> istrict	— C	on.	Augustus W. Perry of Boston.	All Others.
ATTLEBORO, Avon, Berkley, Boston: — Wards 16, 19, 21, 22, 23, 24, 25, 26, Braintree, Brookline, Canton, Dedham, Dighton, Dover, Easton, Foxborough, Holbrook, Mansfield, Medfield, Medway, Millis, Millon,	34 37 3,764 22 97 15 126 1 2 42 - 15 13 5 10 10 11	- Norfolk, - North Attl - Norton, Norton, Norwood, 1 Plainville, - Randolph, - Rehoboth, - Seekonk, - Sharon, - Stoughton - TAUNTON, - Walpole, - Waterrown - Wellesley, - Westwood, - Wrentham - Total,				 5 15 3 3 4 1 53 3 1 55 20 86 97 11 79 15 4 4 5 4	

Third District.	Andrew M. Buckley of Boston.	George E. Fer- reira of Boston.	William J. Folcy of Boston.	John J. Lydon of Boston.
Boston: — Wards 2, 3, 4, 5, 6, 9, 10, 11, 12, 13, 14, 15, 17, 18, 20, CAMBRIDGE: — Wards 1, 2,	4,977 67	7,999 192	13,732 306	7,437 199
Total,	5,044	8,191	14,038	7,636

## Fourth District.

No nomination. Scattering votes, 19.

## Fifth District.

No nomination. Scattering votes, 9.

Councillor — Concluded.

## Sixth District.

No nomination. Scattering votes, 15.

# Seventh District.

No nomination. Scattering votes, 25.

Eighth District.	John J. Murphy of Holyoke.	All Others.	Eighth District — Con.	John J. Murphy of Holyoke.	All Others.
Adams, Agawam, Alford, Amherst, Ashfield, Becket, Belchertown, Bernardston, Blandford, Buckland, Charlemont, Cheshire, Charlemont, Chesterfield, CHICOPEE, Clarksburg, Colrain, Conway, Cummington, Dalton, Dalton, Deerfield, East Longmeadow, Easthampton, Egremont, Enfield, Erving, Florida, Gill, Goshen, Granby, Granville, Great Barrington, Greenfield, Greenwich, Hadley, Hancock, Hatfield, Hawley, Hancock, Hatfield, Holvoke, Huntington, Lanesborough, Lee, Lenox, Leverett, Levden,	26 16 4 28 22 77 4 4 22 2 1 19 1 1 1 1 1 1 1 1 1 1 1 2 2 2 2	2	Monroe, Montague, Montague, Montercy, Mountercy, Mount Washington, New Ashford, New Marlborough, New Marlborough, Northfield, Orange, Otis, Pelham, Peru, Pittsfield, Prescott, Richmond, Rowe, Russell, Sandisfield, Savoy, Sheffield, Shelburne, Shutesbury, South Hadley, South Hadley, South Hadley, Southwick, Springfield, Stockbridge, Sunderland, Tyringham, Ware, Warwick, Washington, Ware, Warwick, Washington, Wendell, West Springfield, Westfield, West Springfield, Westfield,	73 2 2 2 2 2 3 3 - 577 147 2 2 2 11 3 3 208 4 4 - 7 7 658 13 3 - 4 4 50 13 14 14 15 16 16 17 17 18 18 18 18 18 18 18 18 18 18 18 18 18	
Longmeadow,	9	-	Total,	3,580	2

Senators.

## Cape and Plymouth District.

No nomination. Scattering votes, 5.

# First Bristol District.

No nomination. Scattering votes, 6.

## Second Bristol District.

No nomination.

#### . Third Bristol District.

No nomination. Scattering votes, 5.

Plymouth District.	Christopher M. Clifford of Brock- ton.	All Others.	Norfolk a	nd :	Plym	outh	n Dis	strict	<b>b.</b>	Edward P. Boyn- ton of Abington.
Bridgewater, BROCKTON, East Bridgewater, Lakeville, Marion, Mattapoisett, Middleborough, Rochester, Wareham, West Bridgewater, Total,	8 760 23 1 1 2 2 1 15	1 - 1	Abington, Cohasset, Hanover, Hingham, Hull, Marshfield, Norwell, QUINCY, Rockland, Scituate; Weymouth, Whitman,	:						68 12 12 14 5 3 3 178 132 46 40

## Norfolk District.

No nomination. Scattering votes, 21.

Norfolk and Suffolk District.	William R. Kennealy of Brookline,	Norfolk and Suffolk District — Con.	William R. Ken- nealy of Brook- line.
Boston: — Wards 25, 26,	1,388 112	Watertown	87 1,587

## First Suffolk District.

No nomination. Scattering votes, 12.

# Senators — Continued.

Second Suffolk District.	Thomas H. Green of Boston.	Michael J. Mc- Namec of Bos- ton.	Maurice J. Power of Boston.	Third Suffolk District.	Robert E. Bigney of Boston.	Owen Gallagher of Boston,	William J. Manning of Boston.	William H. Mc- Donnell of Bos- ton.
Boston: → Wards 3, 4, 5, .	. 4,188	3,456	529	Boston: — Wards 9, 10, 11,	3,034	609	2,286	3,151
Cambridge: — Wards 1, 2,	. 600	216	12	Total,	3,034	609	2,286	3,151
Total,	. 4,788	3,672	541					

Fourth Suffolk District.	Thomas F. Don- ovan of Boston.	All Others.	Fifth Suffolk District.	George T. Daly of Boston.	All Others.
Boston: — Wards 2, 6, 12,	4,931	8	Boston: → Wards 7, 8,	429	1

Sixth Suffolk District.	Jeremiah A. Crowley of Boston.	George E. Curran of Boston.	John P. Englert of Boston.	Seventh Suffolk District.	John J. Carey of Boston.	Joseph McGrath of Boston.	James W. McLaugh- lin of Boston.
Boston: — Wards 13, 14, 15, Total,	1,846	2,433	2,891	Boston: — Wards 17, 18, 20, Total,	3,558	2,158	150 150

Eighth Suffolk District.	Francis J. Horgan of Boston.	James E. Murray, Jr., of Boston.	Ninth Suffolk District.		All Others.
Boston: — Wards 16, 22, 23,	920	1,224	Boston: — Wards 19, 21, 24,	1,093	1

Senators — Continued.

## First Essex District.

No nomination. Scattering votes, 55.

Second Essex District.	John D. Creeden of Danvers.	Second Essex District — Con.	John D. Creeden of Danvers.
Beverly,	. 55	SALEM,	205
Danvers,	. 44 17	Total,	321

## Third Essex District.

No nomination. Scattering votes, 4.

Fourth Esse	x <b>D</b> is	strict	·		John H. O'Neil of Amesbury.	Fourth Essex District — Con.			John H. O'Neil of Amesbury.			
Amesbury, Boxford,	:	:	:		39	Merrimac, Middleton,	:	:	:	:	:	10 3
Georgetown, Groveland,	:	:	:	:	7 19 187	PEABODY, Total,						598 863

Fifth Essex District.	Daniel W. Mahony of Lawrence.	All Others.	Fifth Essex District — Con.	Daniel W. Mahony of Lawrence.	All Others.
Andover,	2,509 48		North Andover,	2,631	1

# Senators — Continued.

First Midd	lese	x Dis	trict	•	Edward L. Mo- Manus of Fram- ingham.	All Others.	First Midd	lese	x Dis	strict	t—(	Con.	Edward L. Mc- Manus of Fram- ingham.	All Others.
Ashland, . Framingham, Holliston, .	:	:	:	:	53	-	Newton, Sherborn, Weston,	:	:	:	:	:	-	- - -
Hopkinton, Natick,	:	:	:	:	124	-	Total,						1771	1

# <sup>1</sup> No acceptance.

	s	eco	nd M	Iiddl	esex	Dist	trict.				Herbert M. Bridey of Cambridge.
Belmont,											25
Cambridge: — Wards 4, 5, 6, 7, 8, 9,	10, 11,										1,457
Total,											1,482

## Third Middlesex District.

No nomination. Scattering votes, 68.

## Fourth Middlesex District.

No nomination. Scattering vote, 1.

# Fifth Middlesex District.

No nomination. Scattering vote, 1.

# Sixth Middlesex District.

No nomination. Scattering votes, 5.

Seventh Middlesex	District.	Charles H. Burns of Lynn.	All Others.	Seventh Middlesex Distr — Con.	rict	Charles H. Burns of Lynn.	All Others.
Acton,		2 11 4 35 6 1 2 3 1,377	6	Lynn: — Ward 6, Lynnfield, North Reading, Reading, Saugus, Tewksbury, Wilmington, Total,		316 1 - 38 31 4 1 1,832	

# Senators — Continued.

Eighth	cut,							Eighth M	n.	John T. Sparks of Dracut.					
Chelmsford, Dracut, .	:						$\begin{array}{c}2\\37\\12\end{array}$	Pepperell, Shirley, . Townsend,			:				$\begin{array}{c} 4 \\ 6 \\ 11 \\ 2 \end{array}$
Dunstable, Groton, .					:		1 9	Tyngsborou Westford,	gh,	:	:	:	:		3
Wards 1, 2,	3,	4, 6,	7, 8,			٠	2,521	Total,	•				•	٠	2,608

First Worcester District.	Joseph S. McDon- ough of Worces- ter.	Second Worcester District.	George A. Tyler of Worcester.
Worcester: — Wards 5, 6, 7, 8, 9,	1,506	Worcester: — Wards 1, 2, 3, 4, 10,	1,534
Total,	1,506	Total,	1,534

## Third Worcester District.

No nomination. Scattering votes, 5.

Fourth Word	este	r Di	stric	t.	Herbert L. Ray of Sutton.	All Others.	Fourth Worce		r Dis	trict	;	Herbert L. Ray of Sutton.	All Others.
Auburn, .					_	_	Northbridge,					1	_
Bellingham,						-	Oxford, .					-	1
Blackstone, .		•	•	•	21	-	Shrewsbury,					-	1
Douglas, .	•		•	•	-	-	Southborough,		•		•	- 1	-
Franklin, .	•	•	•	•	-	-	Sutton, .		•	•	•	-	~
Grafton, .	•	•	•	•	-	21	Upton,	•	•	•	•	-	2
Hopedale, .	•	•	•	•	-	- !	Uxbridge, .	•	٠	•	•	-	6
Mendon, .	•		•	•	73		Webster, .	•	•	•	•	5	10
Milford, .	٠	•	•	•	13	11	Westborough,	•	•	•	•	5	1
Millbury, Millville.	•	•	•	•	20	- 1	Tatel					120	54
Northborough,	:	•	:	:	20	1	Total, .	•	•	•		120	94

Senators — Concluded.

Worcester a	and l strict	Ham t.	pden	ı	William W. Buck- ley of South- bridge.	All Others.	William W. Back- ley of South- District — Con.
Barre, Berlin, Belton, Boylston, Brimfield, Brookfield, Charlton, Clinton, Dana, Dudley, Hampden, Hardwick, Harvard, Holden, Holland, Hubbardston, Lancaster, Leicester, Ludlow, Monson,					11 1 1 3 3 14 14 17 71 71 3 23 8 8 8 19 9 9 9 1 2 28 10 10 10 10 10 10 10 10 10 10 10 10 10		New Braintree,         2           North Brookfield,         12           Oakham,         -           Palmer,         73           Paxton,         -           Petersham,         3           Princeton,         -           Rufland,         10           Southbridge,         159           Spencer,         30           Sterling,         7           Sterling,         7           Sturbridge,         8           Wales,         6           Warren,         10           West Boylston,         4           West Brookfield,         4           Wilbraham,         3           Total,         555

## Berkshire District.

No nomination. Scattering votes, 12.

# Berkshire, Hampshire and Hampden District.

No nomination. Scattering votes, 18.

# Franklin and Hampshire District.

No nomination. Scattering votes, 12.

#### First Hampden District.

No nomination. Scattering votes, 70.

	Seco	ond	Ham	npde	n Di	stric	t.		Daniel A. Martin of Holyoke.	John D. Ryan of Holyoke.	All Others.
Chicopee, Holyoke, Springfiel		:	:	:	:	:	:	:	128 1,430	18 411	- 1
Ward 1,	ъ: —								68	42	1
Total,									1,626	471	2

Representatives in the General Court.

## County of Barnstable.

#### First District.

No nomination.

#### Second District.

No nomination. Scattering vote, 1.

#### Third District.

No nomination. Scattering vote, 1.

## County of Berkshire.

## First District.

No nomination. Scattering votes, 5.

## Second District.

No nomination. Scattering vote, 1.

#### Third District.

No nomination. Scattering votes, 3.

Fourth District.	Lincoln Brecken- ridge of Pitts- field.	Richard B. Mc-Carty of Pitts-field.	James J. Hamilton of Pitts-field.	All Others.
Lanesborough,	. 2 178	201	2 92	17
Total,	. 180	203	94	17

	Fift	h <b>D</b> i	stric	t.			John H. McAllister of Lee.	Fifth	ı Di	stric	t — (	Con,			John H. McAllis- ter of Lee.
Becket, . Dalton, .							7 17	Richmond,							4
Lee, .	:	:	:	÷	:	:	21	Tyringham, Washington,	•	:	:	:	•	.	4
enox, .						- :	34		•	•	•	•	•		
Ionterey,							3	Total,						.	94
Otis, .						.	4	i							

Representatives in the General Court — Continued.

County of Berkshire - Concluded.

#### Sixth District.

No nomination. Scattering votes, 18.

## County of Bristol.

F	irst	Dist	trict.					William Plattner of North Attle- borough.	George M. Worrall of Attleboro.	All Others.
Attleboro, North Attleborough,	:	:	:	:	:	:		28 9	27 6	<u>-</u> 1
Total,							.	37	33	1

Sec	ond	l Dis	trict	·•	,	Robert Turner of Mansfield.	All Others.	Third	Dist	rict.		Matthew A. Higgins of Taunton.	All Others.
Easton, Mansfield, Norton,	:	:	:	:		39 6	3	Taunton: — Wards 5, 7, 8,				55	3
Total,						45	3	Total, .		•	٠	55	3

## Fourth District.

No nomination. Scattering votes, 13.

#### Fifth District.

No nomination. Scattering vote, 1.

## Sixth District.

No nomination.

#### Seventh District.

No nomination.

# Representatives in the General Court — Continued.

## County of Bristol - Concluded.

	E	light	h Di	istric	et.			James S. Whelan of New Bedford.	All Others.
New Bedford: — Wards 4, 5, 6,							٠.	138	3
Total, .								138	3

#### Ninth District.

No nomination.

	Te	enth	Dist	triet.			William S. Conroy of Fall River.	Edward F. Harrington of Fall River.	James F. Sullivan of Fall River.
FALL RIVER: — Wards 3, 4, 5,							1,320	1,194	897
Total, .							1,320	1,194	. 897

#### Eleventh District.

No nomination. Scattering votes, 2.

## County of Dukes County.

First District.

No nomination.

## County of Essex.

First District.

No nomination. Scattering votes, 7.

## Second District.

No nomination. Scattering votes, 9.

# Third District.

No nomination.

## Fourth District.

No nomination.

Representatives in the General Court — Continued.

County of Essex - Continued.

## Fifth District.

No nomination. Scattering votes, 27.

Sixth	, Dist	rict.		John Joseph Ford of Lawrence.	Michael H. Jor- dan of Lawrence	Se	James E. Warren of Lawrence.			
LAWRENCE: Wards 3, 4,				529	730	LAWRENCE: Ward 5,				174
Total, .				529	730	TOTAL,				174

		F	light	h D	istric	et.						David D. Daley of Lawrence.	James P. Don- nelly of Law- rence.		
Lawrence: - Ward 6,	<del>-</del> .											758	749		
Total,					Total,										

## Ninth District.

No nomination. Scattering votes, 3.

## Tenth District.

No nomination. Scattering votes, 4.

Eleventh District.	Henry F. Duggan of Peabody.	Elmer J. Foley of Peabody.	Twelfth District.	John Hayes of Lynn.	Charles A. Wilson of Lynn.
Peabody,	743 743	397	Lynn: — Wards 2, 5,	265 265	205

# Representatives in the General Court — Continued.

## County of Essex - Concluded.

Thirteenth District.	John P. Carroll of Lynn.	Tony A. Garofano of Lynn.	Daniel J. Hayden of Lynn.	All Others.	Fourteenth District.	Elmer F. Forrest of Lynn.	Frank S. O'Reilly of Lynn.	Thomas M. Ray of Lynn.	All Others.
Lynn: — Wards 1, 6, 7, Lynnfield, Saugus,	471 1 30 502	436 2 38 476	455 2 34 491	- 1	Lynn: — Wards 3, 4, Nahant,  Total,	29 - 291	34	71 71	2

<sup>1</sup> No acceptance.

## Fifteenth District.

No nomination.

Sixteenth District.	Simeon E. Coffin of Marblehead.	All Others.	Seventeenth District.	John F. Sweeney of Salem.
Marblehead,	7	6	SALEM: — Wards 1, 5,	65

## Eighteenth District.

No nomination.

#### Nineteenth District.

No nomination. Scattering vote, 1.

#### Twentieth District.

No nomination.

## Twenty-first District.

No nomination. Scattering votes, 3.

#### Twenty-second District.

No nomination.

## Twenty-third District.

No nomination. Scattering votes, 9.

## Twenty-fourth District.

No nomination.

Representatives in the General Court — Continued.

## County of Franklin.

## First District.

No nomination. Scattering vote, 1.

#### Second District.

No nomination.

Tì	nird	Dist	rict.		Fred C. Haigis of Montague.	All Others.		All Others.
		:	:		=	- 6	Montague, 61 Sunderland,	2
Gill, . Leverett, Leyden,		:		:	=	- - 1	Total, 62	9

#### Fourth District.

No nomination. Scattering votes, 3.

# County of Hampden.

	First District.					Daniel W. O'Connor of Palmer.	First District — Con.	Daniel W. O'Connor of Palmer.
Brimfield, Holland, Monson, . Palmer, .		:		:	:	$\frac{1}{16}$ $\frac{1}{76}$	Wales,	. 6

#### Second District.

No nomination. Scattering votes, 4.

Third District.	William H. Grady of Springfield.	John Mitchell of Springfield.	Fourth District.	James L. Provost of Springfield.	Edward J. Ryan of Springfield.	All Others.
Springfield: — Wards 1, 2,	290	289	Springfield: — Wards 3, 6, 7,	131	146	3
Total,	290	289	Total,	131	146	3

# Representatives in the General Court — Continued.

County of Hampden - Concluded.

Fifth District.	Joseph E. King of Springfield,	Sixth District.	Conrad Faber o Springfield.	
Springfield: — Ward 4,	. 96	Springfield: — Ward 5,	50	
Total,	. 96	Total,	50	

Seventh District.	Jarvis M. Edwards of Springfield.	Eighth District.	John D. O'Connor of Chicopee.
Springfield: — Ward 8,	63	Снісорее,	134
Total,	63	Total,	134

Ninth District.	Hugh J. Lacey of Holyoke.	Alexander Marengo of Holyoke.	William F. Shea of Holyoke.	Tenth District.	Lawrence F. Dowd of Holyoke,
HOLYOKE: — Wards 1, 2, 4, Total,	523 523	295 295	28	HOLYOKE: — Wards 3, 6,	291

Eleventh District.	James F. Sweeney of Holyoke.	All Others.	Twel	fth D	istric	t.	Louis L. Keefe of Westfield.	Dexter A. Snow of Westfield.
Holyoke: — Wards 5, 7,	583	1	Westfield,				151	20
Total,	583	1	Total, .				151	20

# Representatives in the General Court — Continued.

## County of Hampshire.

		Firs	t Dis	strict	·•				Charles T. Bunker of Northampton.	All Others.
NORTHAMPTON,								.	143	1
Total, .									143	1

## Second District.

No nomination. Scattering votes, 2.

## Third District.

No nomination.

Fourth District.						Roland D. Sawyer of Ware.	Fou	rth 1	Distr	ict –	- Cor	n,	Roland D. Sawyer of Ware.	
Belchertown, Enfield, .				:			6 3	Prescott, Ware,		:	:	:		1 54
Granby, Greenwich, Pelham,	:	:	:				- 3	Total,						67

## County of Middlesex.

		Fi	rst I	Distri	ict.				James H. Kelleher of Cambridge.
Cambridge: — Wards 1, 2, 3, .									865
Total, .									865

# $Representatives\ in\ the\ General\ Court -- \ Continued.$

# County of Middlesex - Continued.

Second District.	James E. Curry of Cambridge.	John F. Daly of Cambridge.	Thomas A. Glen- non of Cam- bridge.	James A. Mont-gomery of Cambridge,	Stephen F. Sughrue of Cambridge.
Cambridge: — Wards 4, 5, 6, 7,	1,310	669	687	1,012	391
Total,	1,310	669	687	1,012	391

		Alg
 		12

Fifth District.	John J. Burns of Waltham. Edward J. Tenan- ty of Waltham.	Sixth District.	Jeremiah J. Healy of Natick.  Patrick Whalen of
Waltham,	98	95 Natick,	587 2
Total,	98	Total,	587 2

16		Se	event	th D	istri	ct.				Maxham E. Nash of Framingham.	Ail Others,
Framingham,										172	1
Total,									.	172	1

Representatives in the General Court — Continued.

County of Middlesex - Continued.

## Eighth District.

No nomination. Scattering votes, 2.

	Nint	h D	istric	ct.			William H. Hannagan of Marlborough.	7	'ent	th Di	istric	et.			William A. Pier son of Hudson.
MARLBORG		•					170	Boxborough, Hudson, Maynard,		:			:	:	5 25 11
Iotai,	•	٠	•	•	•	•	110	Stow, .	:	:	:	:	:		41
								Total,	•				•		

## Eleventh District.

No nomination.

## Twelfth District.

No nomination. Scattering votes, 2.

## Thirteenth District.

No nomination. Scattering votes, 3.

Fourteenth District.	Owen E. Brennen of Lowell.	Cornelius Desmond of Lowell.	Patrick A. Hayes of Lowell.	Frank McMahon of Lowell.	Charles H. Slowey of Lowell.
Lowell: — Wards 1, 2, 9,	1,003	223	851	923	1,232
Total,	1,003	223	851	923	1,232

#### Fifteenth District.

No nomination.

# Representatives in the General Court — Continued.

# County of Middlesex $\rightarrow$ Continued.

	Sixt	teent	h D	istric	et.			Thomas J. Corbett of Lowell.	Dennis J. Dono- hue of Lowell.	Paul J. McCaffrey of Lowell.
Lowell: — Wards 4, 5,								1,252	1,014	59
Total, .							.	1,252	1,014	59

#### Seventeenth District.

No nomination. Scattering votes, 15.

Eighteent	h E	Distri	ct.	George L. Flint of Reading.	William J. Farrell of Woburn.	All Others.	Nii	nete	enth	Dist	rict.		Edward T. Clothey of Wakefield.
Reading, Stoneham,				43 18	-	- 6	Wakefield,						67
WOBURN,	:	÷	:	124	70	3	Total,						67
Total,				185	70	9							

		7	ſwen	tiet	h <b>D</b> is	stric	t.				William W. Cahill of Everett.
Everett, .											156
Total, .					`					1-	156

## Twenty-first District.

No nomination.

#### Twenty-second District.

No nomination.

#### Twenty-third District.

No nomination. Scattering votes, 3.

# Representatives in the General Court — Continued.

# $\textbf{County of Middlesex} \rightarrow \textbf{Concluded}.$

Twenty-fourth District.	E. Agnes Blood of Somerville.	Peter F. Donnelly of Somerville.	All Others.	Twenty-fifth District.	James H. Jones of Medford.
Somerville: — Wards 2, 6, 7, Total,	25	25	13	Mepford: — Ward 3, Winchester, Total,	18 18

Twenty-sixth District.	John T. Carroll of Medford.	William N. Hayes of Medford.	John J. Dale of Arlington.
Medford: — Wards 1, 2, 4, 5, 6, 7,  Total,	176	149	Arlington,

<sup>&</sup>lt;sup>1</sup> No acceptance.

## Twenty-eighth District.

No nomination.

		Twei	nty-1	ninth	n Di	strict	t.			P. Sarsfield Cun- niff of Water- town.	All Others.
Watertown,										48	1
Total,									·	48	1

## County of Nantucket.

#### First District.

No nomination. Scattering votes, 2.

251

#### DEMOCRATIC.

Representatives in the General Court — Continued.

# County of Norfolk.

## First District.

No nomination. Scattering vote, 1.

#### Second District.

No nomination.

		•	<b>Thir</b>	1 Di	stric	t.			John J. Cusick of Quincy.	All Others.
QUINCY, .									173	28
Total,									173	28

#### Fourth District.

No nomination. Scattering votes, 2.

			Fif	th D	istri	ct.				John H. Moran of Weymouth.
Weymouth,										53
Total, .										53

#### Sixth District.

No nomination. Scattering votes, 2.

					Seve	nth	Dist	rict.								Matthew Meade of Stoughton.
Randolph,																59 21 137
Sharon, Stoughton,			٠						•	•			٠	:	:	137
Diougnion,		•	•		•	•					•	•	•			
Total, .	•		•	٠	٠	•						٠				217

Representatives in the General Court — Continued.

County of Norfolk - Concluded.

## Eighth District.

No nomination. Scattering vote, 1.

#### Ninth District.

No nomination.

#### Tenth District.

No nomination. Scattering votes, 4.

#### County of Plymouth.

			Firs	st Di	istric	t.				Daniel J. Marshall of Plymouth.
Plymouth,										26
Total, .										26

## Second District.

No nomination.

## Third District.

No nomination. Scattering vote, 1.

For	arth	n Dis	trict	·.		Alonzo P. Henderson of Hanover.	William H. Me- Carthy of Rock- land.		Fift	n Dis	stric	t.			Maurice F. Greaney of Whitman.
Hanover, Hanson,	nson								:	:	:	:	:	:	74 60
Rockland, Total,						37	211	Total,							134

#### Sixth District.

No nomination. Scattering votes, 4.

## Seventh District.

No nomination. Scattering votes, 4.

# Representatives in the General Court — Continued.

# County of Plymouth - Concluded.

	Co	unty	of Plyn	outh — Co	ncluded.				
Eighth District.		John H. Ball of Bridgewater.	All Others.		Ninth	District			Maurice W. Na- than of Brock- ton.
Bridgewater,	:	12 23 6 41	2 - 2	BROCKTO: Wards :	3, 4,				178
Total,	.			<u> </u>		====			
Tenth District.		E. Gerry Brown of Broekton.	James T. Early of Brockton.		Eleventh	Distric	t.		Walter J. Burke of Brockton.
Brockton: — Wards 1, 2, 5,		411	457 457	BROCKTO: Wards (	3, 7,				188
		c	ounty	of Suffolk.					
First District.	Edward Joseph	Caton of Boston.	John P. Holland of Boston.	George F. Murphy of Boston.	Thomas A. Niland of Boston.	John H. L. Noyes of Boston.	Harry D. O'Toole of Boston.		Christopher A. Sheehan of Bos- ton.
Boston: — Ward 1,	2	08	864	780	858	508	19		542
Total,	2	08	864	780	858	508	19		542
			``			<u>'                                    </u>			
Second District.		Tolan D. Codimon	of Boston.	J. Frederick Curtin of Boston.	William H. Hearn of Boston.		Patrick F. Moran of Boston.	nich and T mitter	Kichard J. White of Boston.
Boston: — Ward 2,			910	869	1,075		764		339
Total,			910	869	1,075		764		339

# Representatives in the General Court — Continued.

County of Suffolk - Continued.

Th	ird	Dist	rict.		James J. Brennan of Boston.	John F. Harvey of Boston.	John P. Shepard of Boston.	Charles F. Sullivan of Boston.	Henry J. Tayne of Boston.	William H. Win- nett of Boston.
Boston: — Ward 3,					868	797	570	1,182	131	1,024
Total,				. 1	868	797	570	1,182	131	1,024

Fourth District.	William J. Francis of Boston.	John J. Gillis of Boston.	Michael Joseph Keenan of Bos- ton.	Hugh J. Maraghy of Boston.	James J. Mellen of Boston.	Michael J. O'Con- nell of Boston.	James Arthur O'Shea of Boston.
Poston: — Ward 4,	1,041	603	117	320	1,657	308	647
Total,	1,041	603	117	320	1,657	308	647

Fiftl	n <b>D</b> i	stric	t.	George Costanza of Boston.	James F. Farley of Boston.	Bernard Finkel- stein of Boston.	John I. Fitzgerald of Boston.	Joseph A. Langone of Boston.	Hyman Manevitch of Boston.	Moses L. McLean of Boston.
Boston: — Ward 5,				1,941	590	2,090	2,198	455	544	223
Total,				1,941	590	2,090	2,198	455	544	223

Sixth District.		J. Arthur Barthe of Boston.	Cornelius J. Driscoll of Boston.	James W. Hayes of Boston.	John F. Heffernan of Boston.	John J. McAuliffe of Boston.	Patrick J. Melody of Boston.
Boston: — Ward 6,		466	1,311	1,178	1,481	340	1,356
Total,	.	466	1,311	1,178	1,481	340	1,356

# $Representatives\ in\ the\ General\ Court -- \ Continued.$

# County of Suffolk - Continued.

James D. McQuaid of Boston.	Clifford II. Plun mer of Boston.	John F. Riords of Boston.	Fighth District.  Roston.	William N. Mc- Kenna of Bos- ton.
198	177	193	Boston: —	209
	James D. McQu of Boston.	James D. McQu of Boston. Clifford H. Plu mer of Boston	James D. McQu of Boston. Clifford H. Plu mer of Boston of Boston.	198   177   193   Boston:

Ninth District.	Daniel Carroll of Boston.	Frederic F. Carroll of Boston.	Thomas E. Goggin of Boston.	John F. Hardy of Boston.	William P. Hickey of Boston.	William Leo Kendrick of Boston.	John P. Kenneally of Boston.	William Joseph McCluskey of Boston.	Jerome E. McMullin of Boston.	Frederick J. Smith of Boston.	Joseph D. Toomey of Boston.	James J. Twohig of Boston.
Boston: — Ward 9,	86	186	837	553	1,210	208	313	152	88	19	1,064	886
Total,	86	186	837	553	1,210	208	313	152	88	19	1,064	886

Tenth District.	Daniel W. Casey of Boston.	Thomas F. Cook of Boston.	Maurice E. Foley of Boston.	Paul H. Hines of Boston.	Joseph A. O'Bryan of Boston.	Patrick H. Shana- han of Boston.	Michael J. Walsh of Boston.	Robert J. Ware of Boston.
Boston: — Ward 10,	1,325	409	714	1,274	507	807	92	805
Total,	1,325	409	714	1,274	507	807	92	805

	Eleventh District.						Edward J. Casey of Boston.	John W. McCor- mack of Boston.	Edward M. Sullivan of Boston.	James B. Troy of Boston.
Boston: — Ward 11,							264	1,571	1,204	1,501
Total,							264	1,571	1,204	1,501

# Representatives in the General Court — Continued.

# County of Suffolk - Continued.

Twelfth District.	Timothy L. Connolly of Boston.	John H. Drew of Boston.	Daniel J. Gillen of Boston.	Thomas M. Joyce of Boston.	George II. Lawson of Boston.	Thomas J. Murphy of Boston.
Boston: — Ward 12,	240	1,381	1,007	1,076	81	427
Total,	240	1,381	1,007	1,076	81	427

	Thirt	teent	h Di	stric	t.		Frank J. Burke of Boston.	Timothy J. Driscell of Boston.	Patrick Edward Murray of Boston.	John Francis Norton of Boston.
Boston: — Ward 13,							981	821	115	651
Total,						. [	981	821	115	651

Fourteenth District.	Hugh J. Campbell of Boston.	James A. Goode of Boston.	James J. Kelley of Boston.	Joseph G. Kelly of Boston.	William J. Kilduff of Boston.	Samuel J. Madden of Boston.	Joseph E. Mooney of Boston.	Jeremiah J. O'Meara of Boston.	Dennis F. Reardon of Boston.
Boston: — Ward 14,	1,284	974	754	482	465	274	465	274	920
Total,	1,284	974	754	482	465	274	465	274	920

Fifteenth District.	William A. Canty of Boston.	Bernard L. Donovan of Boston.	Patrick McManus of Boston.	Stephen R. Mealey of Boston.	James J. Mulvey of Boston.	John J. Young of Boston,
Boston: — Ward 15,	896	544	161	1,011	1,570	38
Total,	896	544	161	1,011	1,570	38

# $Representatives\ in\ the\ General\ Court -- {\bf Continued}.$

County of Suffolk - Continued.

	Sixteenth District.						Jacob Cohen of Boston.	James T. Kenney of Boston.	Walter H. Wilkims of Boston.	
Boston: — Ward 16,								125	424	275
Total,								125	424	275

Seventeenth I	) isti	rict	Frank H. Cowin of Boston.	James H. Dwyer of Boston.	John Francis Gor- man of Boston,	Coleman E. Kelly of Boston.	John J. Lally of Boston.	Daniel C. Murphy of Boston.	Peter E. Paulson of Boston.
Boston: — Ward 17,			787	378	83	784	361	939	328
Total, .			787	378	83	784	361	939	328

Eighteenth District.	Francis X. Coyne of Boston.	Harold R. Dona-ghue of Boston.	Richard J. Garvey of Boston.	William I. Hennessey of Boston.	James J. Moyni- han of Boston.	Michael J. Winn of Boston.
Boston: — Ward 18,	1,227	656	836	898	892	157
Total,	1,227	656	836	898	892	157

Nineteenth District.	Alexander Bann- wart of Boston.	John F. Barry of Boston,	H. Murray Pakul- ski of Boston.	Samuel Stone of Boston.	All Others.
Boston: — Wards 19, 20,	528	1,249	535	749	2
Total,	528	1,249	535	749	2

Representatives in the General Court — Continued.

County of Suffolk - Concluded.

## Twentieth District.

No nomination. Scattering votes, 5.

## Twenty-first District.

No nomination. Scattering votes, 2.

Twenty-second District.	George Cherry of Boston.	John J. Healy of Boston.	John E. Howard of Boston.	Richard H. Rob- inson of Boston.	George F. Waters of Boston.
Boston: — Wards 22, 23,	868	1,105	468	409	669
Total,	868	1,105	468	409	669

Twenty-third District.	Thomas I. Carleton of Chelsea.	Albert J. Murphy of Chelsea.	Twenty-fourth District.	John F. Buckley of Boston.	Cornelius J. Desmond of Boston.	Alexander F. Galarneaux of Boston.	Cornelius P. O'Shea of Bos- ton.
CHELSEA: — Wards 1, 2, 3,	121	362	Boston: — Wards 21, 24,	635	513	207	561
Total,	121	362	Total,	635	513	207	561

## Twenty-fifth District.

No nomination.

Twenty-sixth District.	John J. Heffernan of Boston.	Francis B. McKin- ney of Boston.	Twenty-seventh District.	Michael F. Shaw of Revere.
Boston: — Ward 26,	1,082	941	Revere: — Wards 1, 2, 3, 5,	69
Total,	1,082	941	Total,	69

Representatives in the General Court — Continued.

# County of Worcester.

## First District.

No nomination.

Second	l Dis	trict			Charles M. Day of Winchendon.	J. Frank Flagg of Hubbardston.	Second D	istri	ct —	Con.		Charles M. Day of Winchendon.	J. Frank Flagg of Hubbardston.
Gardner, Hubbardston,	:	:	:	:	40	34 4	Templeton, . Winchendon,	:	:	:	:	14 10	13 10
Royalston, . Rutland, .	:	:_	:	:	9	9	Total, .				٠	77	70

#### Third District.

No nomination.

#### Fourth District.

No nomination. Scattering votes, 26.

Fifth District.						Valmore P. Tetreault of Southbridge.	Si	xth	Dist	rict.		James A. Love of Webster.	All Others.
Dudley, Southbridge, .	:	:	:	:	:	20 156	Auburn, Oxford, Webster,	:		:		5 - 41	2 9 -
Total, .	•	٠	٠	٠		176	Total,					46	11

Seve	enth	n Dis	trict	·•	Michael F. Fitz-Gerald of Mill-ville.	All Others.	Eighth District.	James F. McGuin- ness of North- bridge.
Douglas, Millbury, Millville, Sutton, Uxbridge, Total,		:	:	:	 29 - 4 - 33	- 6 - 1 - 7	Blackstone,	22 5 20 47

# Representatives in the General Court — Continued.

# County of Worcester - Continued.

Ninth	Dis	trict.			John T. McLough- lin of Milford.	All Others.	Ninth Dis	tric	t — C	on.		John T. McLough- lin of Milford.	All Others.
Grafton, Milford, Shrewsbury, Southborough,	:	:	:	:	92 - -	14 6 1 7	Upton, . Westborough,	:	:	:	•	103	30

#### Tenth District.

No nomination. Scattering vote, 1.

## Eleventh District.

No nomination. Scattering vote, 1.

Twelfth District.	Frank P. Allen of Fitchburg.	Ferdinand Richard of Fitch-burg.	Thirteenth District.	Nicholas L. Beringer of Worcester.
FITCHBURRG: — Wards 2, 3, 4, 5, 6, Lunenburg, Total,	240 2 242	179 2 181	Word 1,	64

## Fourteenth District.

No nomination. Scattering vote, 1.

Fifteenth District.	Cornelius W. Corbett of Worcester.	Edward J. Kelley of Worcester.	Michael F. Malone of Worcester.	Charles E. Scott of Worcester.	Sixteenth District.	James J. Early of Worcester.	Charles A. Kelley of Worcester.
Worcester: — Ward 3,	285	251	276	159	Worcester: — Ward 4,	482	659

# $Representatives\ in\ the\ General\ Court -- \ Concluded.$

# County of Worcester - Concluded.

		Seve	entee	enth	Dist	trict.			Michael J. Fitz- gerald of Worces- ter.	George F. Foley of Worcester.
Worcester: - Ward 5,									894	730
Total,									894	730

## Eighteenth District.

No nomination. Scattering votes, 11.

		Niz	ietee	nth	Dist	rict.		 		Michael J. Mul- cahy of Worees- ter.	All Others.
Worcester: Ward 7,	-									5	16
Total,									•	5	16

## Twentieth District.

No nomination. Scattering vote, 1.

Twenty-first District.	Maurice Richard O'Connell of Worcester.	Twenty-second District.	Harry A. Walsh of Worcester.
Wordester: — Ward 9,	101	Worcester: — Ward 10,	71
Total,	101	Total,	71

County Commissioners.

## County of Barnstable.

No nomination. Scattering votes, 2.

County of Berkshire.	Thomas E. Foley of Pittsfield.	William H. Sherrill of Richmond.	All Others.	County of Berkshire — Con.	Thomas E. Foley of Pittsfield.	William H. Sherrill of Richmond.	All Others.
Adams, Alford, Becket, Cheshire, Clarksburg, Dulton, Egremont, Florida, Great Barrington, Hancock, Hinsdale, Lanesborough, Lee, Leox, Monterey, Mount Washington,	24 -5 19 -17 -25 24 4 2 17 28 22	25 -4 14 -18 -25 2 8 2 17 32 3	3	New Marlborough, NORTH ADAMS, Otis, Peru, Peru, Pritsfield, Richmond, Sandisfield, Savoy, Sheffield, Stockbridge, Tyringham, Washington, West Stockbridge, Williamstown, Windsor,	3 50 3 2 199 3 3 3 1 4 15 3 6 16	3 40 2 3 181 3 2 1 6 14 4 4 12 14 2	

# County of Bristol.

No nomination. Scattering votes, 2.

#### County of Dukes County.

No nomination. Scattering vote, 1.

## County of Essex.

No nomination. Scattering votes, 95.

#### County of Franklin.

No nomination. Scattering votes, 4.

# County Commissioners — Continued.

County of Hampden.	William H. Ensign of Westfield.	Charles C. Spell- man of Spring- field.	Edward J. Stapleton of Holyoke.	All Others.	County of Hampden Con.	William H. Ensign of Westfield.	Charles C. Spell- man of Spring- field.	Edward J. Stapleton of Holyoke.	All Others.
Agawam, Blandford, Brimfield, Chester, CHCOPEE, East Longmeadow, Granville, Hampden, Holland, HOLYOKE, Longmeadow, Ludlow, Monson,	14 4 -5 53 10 4 5 1 337 5 8 8	16 4 2 3 53 12 2 5 1 258 8 5 7	6 - 1 84 10 3 2 - 1,591 5 8		Montgomery, Palmer, Russell, Southwick, Springfield, Wales, West Springfield, Westfield Wilbraham, Total,	2 44 2 9 368 - 3 68 151 1	48 1 3 411 - 3 48 53 3	$ \begin{array}{r}  - \\  - \\  34 \\  - \\  2 \\  484 \\  - \\  4 \\  56 \\  68 \\  2 \end{array} $ 2,369	2 3 ,

### County of Hampshire.

No nomination. Scattering votes, 12.

### County of Middlesex.

No nomination. Scattering votes, 8.

### County of Norfolk.

No nomination. Scattering votes, 184.

### County of Plymouth.

No nomination. Scattering votes, 4.

County of Worcester.	Thomas E. Dowd of Worcester.	All Othérs.	Thomas E. Dowd of Worcester.  All Others,
Ashburnham, Athol, Auburn, Barre, Berlin, Blackstone, Bolton, Boylston, Brookfield, Charlton,	7 21 12 11 - 18 1 2 14 1	18	Clinton,       69       -         Dana,       2       -         Douglas,       4       -         Dudley,       17       -         FTCHBURG,       223       -         Gardner,       35       -         Grafton,       24       -         Hardwick,       15       -         Ilarvard,       2       -         Holden,       9       -

# $County\ Commissioners -- {\bf Concluded}.$

County of Worcester Con.	Thomas E. Dowd of Worcester.	All Others.	County of Worcester — Con.	Thomas E. Dowd of Worcester.	All Others.
Hopedale, Hubbardston, Lancaster, Leicester, LEOMINSTER, LUNENDURG, Millord, Millbury, Millville, North Brookfield, Northbrough, Northbridge, Oakham, Oxford, Paxton, Petersham, Phillipston, Princeton, Royalston,	6   2   -	1	Rutland, Shrewsbury, Southborough, Southborough, Soencer, Sterling, Sturbridge, Sutton, Templeton, Upton, Uxbridge, Warren, Webster, West Boylston, West Boylston, West Brookfield, Westborough, Westminster, Winchendon, Worcester,	10 4 8 8 137 26 5 5 7 13 13 10 13 9 60 4 4 4 2 18 4 4 4,264	11

Sheriff.

### County of Barnstable.

No nomination. Scattering votes, 4.

### County of Berkshire.

No nomination. Scattering votes, 16.

### County of Bristol.

No nomination. Scattering votes, 8.

### County of Dukes County.

No nomination. Scattering votes, 8.

### County of Essex.

No nomination. Scattering votes, 40.

### County of Franklin.

No nomination. Scattering votes, 5.

### County of Hampden.

No nomination. Scattering votes, 28.

County of	Ha	mpsl	nire.	Albert G. Beck- mann of North- ampton.	All Others.		All Others.
Amherst, Belchertown, Chesterfield, Cummington, Easthampton, Enfield, Goshen, Granby, Greenwich, Hadley, Hatfield, Huntington, Middlefield,				 30 7 3 26 2 1 2 7 20 7 3	3	NORTHAMPTON,         176           Pelham,         1           Plainfield,         -           Prescott.         1           South Hadley,         30           Southampton,         7           Ware,         54           Westhampton,         1           Williamsburg,         28           Worthington,         -           Total,         406	2 6

### County of Middlesex.

No nomination. Scattering votes, 15.

### County of Nantucket.

No nomination. Scattering votes, 5.

# Sheriff — Concluded.

Cou	County of Norfolk.						Samuel H. Capen of Dedham.	Count	уо	f No	rfolk	: — C	on.		Samuel H. Capen of Dedham.
Avon, .							31	Needham,						.	5
Bellingham,							8	Norfolk,						.	5 5
Braintree,							5	Norwood,							26
Brookline,							91	Plainville,						. 1	1
Canton, .							15	Quincy,						.	165
Cohasset,						.	13	Randolph,						.	58
Dedham,	Ċ						129	Sharon, .							20
Dover, .							2	Stoughton,						. 1	81
Foxborough,		·					8	Walpole.							9
Franklin,	:						24	Wellesley,							11 4
Holbrook,	:				·		15	Westwood,						. [	4
Medfield,							2	Weymouth,						. 1	38
Medway,	•	•					8	Wrentham,							5
Millis, .	•	•	•	•	•		10	,		•		-	-	.	
Milton, .	:	:	:		:		9	Total,						.	798

### County of Plymouth.

No nomination. Scattering votes, 14.

Count	уо	f Su	ffolk	•	John A. Keliher of Boston,	Lewis R. Sullivan of Boston.	County	of	Suff	olk	- Cor	ı.	John A. Keliher of Boston.	Lewis R. Sullivan of Boston.
Boston,					27,744	16,150	Winthrop,						62	16
Chelsea, Revere,	•		•	:	442 73	98 32	Total,						28,321	16,296

### County of Worcester.

No nomination. Scattering votes, 26.

 $County\ Treasurer.$ 

(To fill vacancy.)

### County of Barnstable.

No nomination. Scattering votes, 3.

County of	На	mpsl	nire.	Harry E. Bicknell of Northampton.	All Others.	County of Ha	mp	shire	C	on.	Harry E. Bicknell of Northampton.	All Others.
Amherst, Belchertown, Chesterfield, Cummington, Easthampton, Enfield, Goshen, Granby, Greenwich, Hadley, Hatfield, Huntington, Middlefield,				25 3 5 - 26 3 - 2 5 18 7 7	1	NORTHAMPTON, Pelham, Plainfield, Prescott, South Hadley, Southampton, Ware. Westhampton, Williamsburg, Worthington,					134 ' - 1 28 7 48 1 28 - 343	4 3

Register of Deeds.

(To fill vacancy.)

### Southern District (Essex).

No nomination. Scattering votes, 19.

Clerk of Courts.

(To fill vacancy.)

### Franklin County.

No nomination. Scattering votes, 18.

# Register of Probate and Insolvency.

(To fill vacancy.)

County of Hampden.	John A. Denison of Longmeadow.	All Others.	County of Hampden—Con.	John A. Denison of Longmeadow.	All Others.
Agawam, Blandford, Brimfield, Chester, CHICOPEE, East Longmeadow, Granville, Hampden, Holland, HOLYOKE, Longmeadow, Ludlow, Monson,	13 4 1 4 67 11 5 1 886 9 9	-	Montgomery, Palmer, Russell, Southwick, SPRINGFIELD, Tolland, Wales, West Springfield, Westfield, Wilbraham, Total,	1 65 1 7 491 6 6 64 96 3	1

Associate County Commissioner.

(To fill vacancy.)

### County of Berkshire.

No nomination. Scattering votes, 4.

### County of Hampden.

No nomination. Scattering votes, 41.

Member of State Committee.

### Cape and Plymouth District.

No election. Scattering votes, 3.

First Bristol Distric	et.	Joseph H. Martin of Taunton.	All Others.	Joseph H. Martin of Taunton.  All Others,
ATTLEBORO, Berkley, Dighton, Easton, Mansfield, North Attleborough, Norton,		-	- - 1 -	Raynham,

				s	econ	d Br	istol	. Dis	trict						Patrick J. Cody of Fall River.
FALL RIVER,															824
Somerset, .		•		•			•	•		•	•	•	•		1
Swansea, .	•	•	•	•		•		•	•	•	•	•	•	•	1
Total, .															829

### Third Bristol District.

No election. Scattering votes, 4.

Plymouth District.						William H. Powers of Brockton.	Plymouth District Con.	William H. Powers of Brockton.
Bridgewater, . BROCKTON, . East Bridgewater, Lakeville, .	:	:		:		6 634 23 2	Middleborough,	17 11 7
Marion, . Mattapoisett, .	:		:	:	:	4 3	Total,	707

# Member of State Committee — Continued.

Norfoll	Norfolk and Plymouth District.							Thomas H. Buck-ley of Abington.	All Others.
Abington, Cohasset, Hanover, Hingham, Hull, Marshfield, Norwell,	:		:	:		60 12 10 14 6 2 4	2	Quincy,       195         Rockland,       116         Scituate,       3         Weymouth,       45         Whitman,       41         Total,       508	-

Norfolk District.	William P. Nickerson of Norwood.	All Others.	Norfolk	Dis	stric	t — (	Con.		William P. Nicker- son of Norwood.	All Others.
Avon,	_ [	_	Norfolk,						_	_
Braintree,	_	_	Norwood,	:	Ċ				3	3
Canton,	_	- 1	Plainville,					.	- 1	-
Dedham,	_	1	Randolph,					.		
Dover,	- 1	=	Sharon,					.	-	4
Foxborough,	_	-	Stoughton,							2
Holbroook,	_	-	Walpole,						-	$^{2}$
Medfield,	-	-	Wellesley,						-	-
Medway,	-	-	Westwood,						- !	1
Millis,	_	- 1	Wrentham,						-	1
Milton,	-	- 1	1							
Needham,	-	1	Total,						3	15

Norfolk and Suffolk District.	Stanley Bishop of Brookline.	Norfolk and Suffolk District — Con.	Stanley Bishop of Brookline.
Boston: -	1.000	Watertown,	64
Wards 25, 26,	1,290 114	Total,	1,468

Member of State Committee — Continued.

First Suffolk District.	George H. Harris of Winthrop.	All Others.	Second Suffolk District.		John H. Farley of Boston.
Вовтом: —	1	3 3	Boston: — Wards 3, 4, 5, CAMBRIDGE: — Wards 1, 2, Total,		4,464 299 4,763
Third Suffolk District.		Edward D. Collins of Boston.	Fourth Suffolk District.		Herbert A. Kenny of Boston.
Boston: — Wards 9, 10, 11,		5,958 5,958	Boston: — Wards 2, 6, 12,		4,124
Fifth Suffolk District.	William N. Mc- Kenna of Bos- ton.	All Others.	Sixth Suffolk District.		John S. Kneeland of Boston.
Boston: — Wards 7, 8,	414	1	Boston: — Wards 13, 14, 15,		4,357
Seventh Suffolk District.	Joseph J. Benson of Boston.	James F. Eagan of Boston.	Eighth Suffolk District.	Francis J. Fin- neran of Boston.	All Others.
Boston: — Wards 17, 18, 20,	1,856	2,705	Boston: — Wards 16, 22, 23, — Total,	1,568	1

# Member of State Committee — Continued.

Nin	th St	uffoll	k Dis	strict		William J. Davis of Boston.	Thomas W. Kennedy of Boston.	John A. Kiggen of Boston.
Boston: — Wards 19, 21, 24,						224	524	370
Total,						224	524	370

### First Essex District.

No election.

Second	Esse	x Dis	strict		James F. Donovan of Salem.	Second	l Ess	ex D	istri	ct —	Con.	James F. Donovan of Salem.
				.	59	SALEM, .						179
Danvers, . Marblehead, .	•	:	•	:	38 19	Total,						295

Third Ess	ex 1	Distr	ict.	George von L. Meyer of Ham- ilton.	All Others.	Third Essex	Dis	trict ·	— Cc	on.	George von L. Meyer of Ham- ilton.	All Others.
Essex,	:	:		 -	-	Rowley, Salisbury, Topsfield, Wenham, West Newbury	:			•	1 1	1

# Member of State Committee — Continued.

Four	th	Esse	k <b>D</b> is	strict	<b>;.</b>	William F. Carlan of Peabody.	Fifth Essex District.	John O'Brien of Lawrence,
Amesbury, Boxford, Georgetown, Groveland, HAVERHILL, Merrimac, Middleton, PEABODY, Total,	:	:	:	:		- - - - - 4	Andover,	2,244 48 29 2,358

First Middlesex District.							John P. Tierney of Newton.	First Mi	ddles	sex I	Distri	ict —	· Con		John P. Tierney of Newton.
Ashland, Framingham,			:		·		8 156	Newton, Sherborn,		:	:			:	122 1
Holliston,							12	Weston, .							2_
Hopkinton, Natick,		:	:	:	:		38 273	Total,							612

Second Middlesex District.	John L. McDonald of Cambridge.	Third Middlesex District.	John J. Murphy of Somerville,
Belmont,	33 1,300 1,333	Cambridge: — Ward 3, Somerville,	161 365 526

# Member of State Committee — Continued.

		F	ourt	h Mi	ddle	sex I	Distr	ict.					Thomas L. Keefe of Everett.	All Others.
EVERETT, MALDEN, .													1	-
MELROSE,	:	:	:	:	:	:	:	:	:	:	:	:		9
TOTAL,													1	9

### Fifth Middlesex District.

No election. Scattering vote, 1.

Sixtl	h Mi	ddle	sex l	Distr	ict.		Whitfield L. Tuck of Winchester.	Sixth Mi	ddle	esex :	Disti	ict –	– Coi	n.	Whitfield L. Tuck of Winchester.
Arlington, Medford,	:	:	:	:	:	:	50 166	Winchester, Woburn,	:		:				29 136
Stoneham, Wakefield,	:	:	:	:	:	:	$\frac{16}{32}$	Total,							429

Seventh Mid	dles	ex D	istric	ct.	William L. With- ington of Box- borough.	All Others.	William L. Withington of Box-borough.	Au Cincis.
Acton, Ayer, Bedford, Billerica, . Boxborough, Burlington, . Carlisle, . Littleton, .	:	:	:		2	1 - 1	LYNN: —	- 1 1 - 1
Wards 5, 9,					-	-	Total, 2	5

### Eighth Middlesex District.

No election. Scattering vote, 1.

# Member of State Committee — Continued.

First Worcester District.	John F. Delaney of Worcester.	All Others.	Second Worcester District.	James H. Mulcahy of Worcester.	All Others.
Words 5, 6, 7, 8, 9,	1	19	Worcester: — Wards 1, 2, 3, 4, 10,	1,445	1

Third Worcester District.						Joseph H. Delaney of Fitchburg.	Third Worce	ster	Distr	rict –	-Con		Joseph H. Delaney of Fitchburg.
Ashburnham,					.	12	Royalston, . Templeton, . Westminster, .					.	-
Athol,		•	٠	•		21	Templeton,		•	•	•	. }	14 4
FITCHBURG, .	•	•	•	•		285	Winchender,	•	•	•	•	.	12
Gardner, .					-	37	Winchendon, .		•	•	•		14
LEOMINSTER, .		•		•	-	50 3	Total					- 1	439
Lunenburg, . Phillipston, .	:	:	:	:		1	Total, .	•	•		•		409

Fourth Worceste	r D	istric	t.	John E. Swift of Milford.	All Others.	Fourth Worces	ster	· Dis	trict		John E. Swift of of Milford.	All Others.
Auburn,				_	_	Northbridge,					_	2
Bellingham, .				-	-	Oxford,				.	-	2
Blackstone,			. '	26	-	Shrewsbury,				.	- 1	_
Douglas,				-	-	Southborough,				.	-	_
Franklin,				_	- 1	Sutton, .				.	- 1	_
Grafton,				_	-	Upton, .				.	-	_
Hopedale,				-	-	Uxbridge, .				.	- }	_
Mendon,				- 1		Webster, .					-	3
Milford,				59	_	Westborough,				.	- !	-
Millbury,				-	-					- 1		
Millville,				12	- 1	Total, .				.	97 j	7
Northborough, .				1	_							

# $Member\ of\ State\ Committee -- {\bf Continued.}$

Worcester and Hampden District.	Daniel T. Morrill of Southbridge.	Worcester and Hampden District — Con.	Daniel T. Morrill of Southbridge.
Barre, Berlin, Bolton, Boylston, Brimfield, Brookfield, Charlton, Clinton, Dana, Dudley, Hampden, Hardwick, Harvard, Holland, Hubbardston, Lancaster, Leicester, Ludlow, Monson,	13 - 1 2 2 1 1 1 2 3 6 4 2 2 1 9 7 1 1 8 2 6 6 6 6 7 2 3 3 2 8 1 1 0 1 7 1 7	North Brookfield, Oakham, Palmer, Paxton, Petersham, Princeton, Rutland, Southbridge, Spencer, Sterling, Sturbridge, Wales, Warren, West Boylston, West Brookfield, Wilbraham, Total,	2 9 - 59 - 1 9 151 25 6 8 6 10 5 2 3 506

Berkshir	e <b>D</b> i	istric	et.		Joseph W. Farrell of Pittsfield.	All Others.	Berkshire District — Con.  Berkshire District — Con.	All Others.
Adams, .					-	3	NORTH ADAMS,	2
Cheshire, .					! -	-	PITTSFIELD,	15
Clarksburg, .					1 - I	-	Savoy,	-
Dalton, .					- 1	-	Williamstown,	-
Florida, .					-	_	Windsor,	-
Hancock,					-	-		
Lanesborough,					- 1	-	Total, 11	20
New Ashford,	٠			٠	-	-		

Berkshir Har	re, E	Iamp en D	shire	e and	i	James O'Brien of Lee.	All Others.	Berkshire, F Hampden I	Iamp Distri	shir ct—	e an Con	ıd.	James O'Brien of Lee.	All Others.
Agawam, Alford, Becket,	:	:		:		-	-	Blandford, . Chester, . Easthampton,		:	:	:	-	- 2

# Member of State Committee — Continued.

Berkshire, Hamj	Berkshire, Hampshire and					Berkshire, Hampsh	re and	James O'Brien of	All Others.
Hampden Distr	Hampden District—Con.					Hampden District	— Con,	Lee.	
Egremont, Granville, Granville, Great Barrington, Hinsdale, Huntington, Lee, Monterey, Montgomery, Mount Washington, New Marlborough, Northampton, Otis, Peru, Richmond,				1 2 2 1	6	Russell, Sandisfield, Sheffield, Southampton, Southwick, Stockbridge, Tolland, Tyringham, Washington, West Stockbridge, West Stockbridge, Westfield, Westhampton,		2	- - - 1 - - 2 1 1

Franklin a	ınd	Ham	ıpsh	ire I	)istri	ict.	Frank J. Lawler of Greenfield,	Franklin and Hampshire District — Con.	Frank J. Lawler of Greenfield.
Amherst, Ashfield, Belchertown Bernardston Buckland, Charlemont, Chesterfield, Colrain, Conway, Cummington Deerfield, Erving, Gill, Goshen, Granby, Greenfield, Greenwich, Hadley, Hatfield, Hawley, Heath,	1,						28 2 5 - 3 3 3 3 1 1 - 16 2 2 2 2 2 7 7 2 2 2 2 1	Leyden, Middlefield, Monroe, Montague, Now Salem, Northfield, Orange, Pelham, Plainfield, Prescott, Rowe, Shelburne, Shutesburne, Shutesbury, South Hadley, Sunderland, Ware, Warwick, Wendell, Whately, Williamsburg, Worthington,	79 -2 10 3 -1 -1 -27 3 46 3 3 6 28 -
Leverett,	:		:	:		:	-	Total,	344

# Member of State Committee — Concluded.

		Se	econ	d <b>H</b> a	upd	len I	Distri	ict.				Eugene A. Lynch of Holyoke.	All Others.
C												82	6
Снісорев,				•			•	•	-	•	. 1	82	12
HOLYOKE,		•											
	: <del>·</del>											-	24

# NUMBER OF VOTES


RECEIVED BY EACH

# CANDIDATE FOR A STATE OFFICE

AT THE

# ANNUAL STATE ELECTION NOVEMBER 2, 1920

ARRANGED BY CITIES, TOWNS AND DISTRICTS



# Number of Votes received by Each Candidate for a State Office at the Annual State Election, Nov. 2, 1920.

# Presidential Electors at Large.

### County of Barnstable.

Cities and	l To	wns	•	Marcus A. Coolidge of Fitchburg, Democratic.	Rose D. Forbes of Milton, Demo- cratic.	Peter O'Rourke of Medford, Social- ist Labor.	Paul Schepis of Boston, Social- ist Labor.	John J. McEttrick of Boston, Social- ist.	Thomas H. Fair of Brockton, So- cialist.	Charles Sumner Bird of Walpole, Republican.	Elizabeth Putnam of Manchester, Republican.	All Others.
Parnstable,				306	306	1	1	8	8	1,114	1,114	2
Bourne, .				100	100	-	~	3	3	719	719	_
Brewster, .				32	32	- ·	-	2	2	219	219	-
Chatham, .				43	43	4	4	_	-	441	441	
Dennis, . Eastham, .		•		44	44	-	-	1	1	545	545	-
Falmouth,	•	•		22	22	_	-	_	_	118	118	-
Harmich	٠	•	•	150 51	150	-	_	3	3	873	873	-
Harwich, . Mashpee, .			*		51	3	3	3	3	442	442	4
Orleans, .	•	•		40 40	$\frac{4}{40}$	-	-	_		43	43	-
Provincetown,	•			74	74	~	-	1	1	363	363	-
Sandwich, .	•	:		143	143	1	1	7	-	521 293	521	_
Truro, .	٠	•	:	13	13	1	, ,	'	,	293 95	293 95	8
Wellfleet	•	•		37	37	_	_	_	_	236	236	-
Yarmouth,			:	66	66	2	2	1	1	361	361	_
Total, .				1,125	1,125	11	11	29	29	6,383	6,383	14

### County of Berkshire.

				1		ł	1			1
Adams,		. 889	889	17	17	120	120	1.785	1,785	
Alford,		. 32	32	1	-		120	36	36	_
Becket		. 65	65	_	_	1	1	189	189	_
Cheshire,		. 133	133	1	1	4	4	231	231	_
Clarksburg, .	•	35	35	1		-	1 -	234	234	_
Dalton,	•	505	505	1	1	20	20			_
Egremont,	•	46	46	1 1	1			877	877	-
Florida.	•				-	_	_	130	130	-
		. 4	4	-	-	2	2	50	50	_
Great Barrington,		. 604	604	_	-	34	34	1,127	1,127	-
Hancock,		20	20	-	-		-	95	95	_
Hinsdale,		. 129	129	-	_	1	1	167	167	-
Lanesborough,		63	63	-		4	4	205	205	-
Lee,		.   562	562	8	8	12	12	683	683	_
Lenox,		498	498	4	4	14	14	547	547	_
Monterey,		. 22	22	_	-	1	1	65	65	_
Mount Washington,		. 6	6	-	_		_	23	23	_
New Ashford, .		6	6	`	_		l _	28	28	_
New Marlborough.		76	76	2	2		_	150	150	_
NORTH ADAMS,		1.847	1.847	$2\tilde{8}$	28	141	141	3,489	3,489	_
Otis,	: :	0.0	22	1	1	1	171	89	89	_
Peru,	: :	4.0	16	-	_	1	1	27	27	_
PITTSFIELD.	: :	4 200	4,583	49	49	307	307	7,707		_
Richmond, .	: :		37	49	49				7,707	-
Sandisfield.		1 76	19	_		4 3	4 3	140	140	_
Savoy,		19	19		-			60	60	_
Sheffield,				-	~	-	-	70	70	_
Shellield,			83	- 1	-	4	4	276	276	-
Stockbridge, .			194	-	-	18	18	421	421	-
Tyringham, .		22	22	- 1	-	_	-	79	79	-
Washington, .		7	7	-		1	1	58	58	-
West Stockbridge,		106	106	1	1	6	6	187	187	-
Williamstown, .		293	293	1	1	4	4	843	843	_
Windsor,		13	13		_	1	1	70	70	_
Total,		10,956	10,956	113	113	703	703	20,138	20,138	_
							100	,100		

### County of Bristol.

Cities and Towns.	Marcus A. Coolidge of Fitchburg, Democratic.	Rose D. Forbes of Milton, Demo- cratic.	Peter O'Rourke of Medford, Social- ist Labor.	Paul Schepis of Boston, Social- ist Labor.	John J. McEttrick of Boston, Social- ist.	Thomas H. Fair of Brockton, So- cialist.	Charles Sumner Bird of Walpole, Republican.	Elizabeth Putnam of Manchester, Republican.	All Others.
New Bedford, North Attleborough, Norton, Raynham, Rehoboth, Seekonk, Somerset, Swansea, Taunton,	417 206 8,166 32 285 3,949 690 67 18 28	79 858 21 72 72 42 417 206 8,166 32 285 3,949 690 67 18 28 53 145 47 7 2,511	4 18 2 3 2 5 5 8 147 - 4 152 14 - 2 2 2 1 3 2 2 1 2 1 2 2 2 2 2 2 2 2 2 2	4 18 2 3 2 5 8 147 - 4 152 14 - 2 2 2 1 32 2 2 3 3 2 5 8 8 147 2 2 2 2 14 2 2 2 2 2 2 2 2 2 2 2 2 2 2	14 162 5 43 3 1 555 36 508 3 32 947 139 6 6 6 6 6 8 8 5 8 8 5 1 1 1 1 1 1 1 1 1 1 1 1 1 1	14 162 5 43 3 1 555 366 508 3 32 947 139 6 6 6 6 8 8 6 15 8 8 5 15 8	374 4,191 189 786 513 1,297 1,595 15,943 275 1,440 18,039 2,142 667 320 391 556 6,118 616	374 4,191 189 786 513 1,297 1,595 15,943 275 1,440 18,039 2,142 667 320 391 581 701 556 6,118 616	
Total,	. 17,719	17,719	400	400	2,179	2,179	56,734	56,734	-
Chilmark, Edgartown,	21 24 10 32 42 21	21 24 - 10 32 42 21	1 - - 1 - - 1	- - - 1	1 - - - 2 -	1 - - - 2 -	61 246 40 35 242 298 91	61 246 40 35 242 298 91	-
Total,	. 150	150	2	1	3	3	1,013	1,013	-
			ounty of	1					1
Danvers, Essex, Georgetown, GLOUCESTER, Groveland, Hamilton, HAVERHILL, Ipswich, LAWRENCE, LYNN, LYNN, Lynnfield,	. 829 . 345 . 1,333 . 20 . 672 . 95 . 117 . 945 . 164 . 105 . 2,486 . 2,486 . 2,486 . 372 . 152 . 152 . 107 . 107 . 1373 . 143 . 47 . 4	829 345 1,333 1,334 20 672 95 117 945 5 164 105 2,486 214 4,354 704 107 373 47 143 1,039	8 8 8 8 18 2 10 0	8 8 8 8 8 8 8 8 8 8 8 9 2 100 10 10 10 10 10 10 10 10 10 10 10 10	155 211 238 9 103 7 22 112 56 4 984 7 1,004 1,781 11 6 68 37 191 17 7 25 8	155 21 238 9 103 7 222 112 56 4 984 7 1,004 1,781 11 6 68 37 191 17 25 8	2,400 2,708 5,649 1,727 2,526 425 515 4,771 1,129 17,520 431 797 2,291 733 3,848 322 457 505 3,384	2,400 2,708 5,649 177 2,526 425 515 4,771 633 486 10,427 1,129 12,459 17,520 431 796 2,291 3,733 3,848 3,22 457 503 3,384	2

County of Essex - Concluded.

			County	of Essex	Cone	luded.				
Cities and Town	ıs.	Marcus A. Coolidge of Fitchburg, Democratic.	Rose D. Forbes of Milton, Demo- cratic.	Peter O'Rourke of Medford, Social- ist Labor.	Paul Schepis of Boston, Social- ist Labor.	John J. McEttrick of Boston, Social- ist.	Thomas H. Fair of Brockton, So- cialist.	Charles Sumner Bird of Walpole, Republican,	Elizabeth Putnam of Manchester, Republican.	All Others.
North Andover, PEABODY, Rockport, Rowley, Salem, Salisbury, Saugus, Swampscott, Topsfield, Wenham, West Newbury, Total,		378 1,975 113 81 3,140 78 515 399 24 46 74	378 1,975 113 81 3,140 78 515 399 24 46 74	36 3 110 11 25 9 1 1 1 1 1	36 3 - 110 1 25 9 1 1 1 1	47 205 36 2 489 14 170 47 1 4 21	47 205 36 2 489 14 170 47 1 4 21	1,820 2,851 1,014 323 7,718 438 2,591 2,650 291 377 391	1,820 2,851 1,014 323 7,718 438 2,591 2,650 291 377 391	2
						<u> </u>				
			Cor	unty of	Frankli	n.				
Ashfield, Bernardston, Buckland, Charlemont, Colrain, Conway, Deerfield, Erving, Gill, Greenfield, Hawley, Heath, Leverett, Leyden, Monroe, Montague, New Salem, Northfield, Orange, Rowe, Shel burne, Shutesbury, Sunderland, Warwick, Wendell, Whately,		50 26 90 30 45 58 101 66 57 88 9 111 8 4 4 566 62 26 62 261 8 65 7 31 28 18 44	50 26 90 30 45 58 101 66 57 867 8 8 4 4 566 62 261 62 261 8 65 31 28 8	1	1 	2 - 6 1 1 9 9 2 8 2 2 - 132 1 42 2 31 1 - 3 3 1 1 1 1 1 1 1 1 1 1	2 - 6 1 1 9 2 2 8 2 2 1 1 2	172 207 372 209 409 165 395 176 3,110 69 70 109 84 4 29 1,013 114 487 1,513 71 490 42 200 599 53	172 207 372 209 409 165 395 176 174 3,110 69 70 109 84 4 29 1,013 114 487 1,513 71 492 200 599 53	
Total,	·	2,542	2,542	42	42	242	242	9,931	9,931	_
			Cou	nty of H	[ampde	n.				
Agawam, Blandford, Brimfield, Chester, CHICOPEE, East Longmeadow, Granville, Hampden, Holland, HOLYOKE, Longmeadow, Ludlow,		249 27 40 50 1,685 77 34 36 4 5,032 159 296	249 27 40 50 1,685 77 34 36 4 5,032 159 296	2 - - 16 4 - - 62 3 3	2 - - 16 4 - - 62 3 3	19 -6 11 199 -6  -444 9	19 -6 11 199 -6 -7 -444 9 14	758 133 172 236 4,048 491 148 98 39 9,130 836 693	758 133 172 236 4,048 491 148 98 39 9,129 836 693	

			Co	unty of	Hampd	en — Co	ncluded				
Cities and	Towns	<b>s.</b>	Marcus A. Coolidge of Fitchburg, Democratic.	Rose D. Forbes of Milton, Demo- cratic.	Peter O'Rourke of Medford, Social- ist Labor.	Paul Schepis of Boston, Social- ist Labor.	John J. McEttrick of Boston, Social- ist.	Thomas H. Fair of Brockton, So- cialist.	Charles Sumner Bird of Walpole, Republican.	Elizabeth Putnam of Manchester, Republican.	All Others.
Monson, Montgomery, Palmer, Russell, Southwick, Seningfield, Tolland, Wates, West Springfield Westfield, Wilbraham,	i, .		407 7 816 47 45 7,542 11 21 978 1,487 106	407 7 816 47 45 7,542 11 21 978 1,487 106	2 3 8 - 84 - 7 10	2 3 8 - 84 - 7 10	14 14 4 1 869 - 63 45 1	14 14 4 1 869 - 63 45	861 44 1,358 282 268 21,328 32 132 2,407 2,967 280	861 44 1,358 282 268 21,328 32 132 2,407 2,967 280	
Total, .	• •		19,156	19,156	204	204	1,719	1,719	46,741	46,740	
				Cour	ity of H	ampshi	re.				
Amherst, Belchertown, Chesterfield, Cummington, Easthampton, Eafheld, Goshen, Granby, Greenwich, Hadley, Hatfield, Huntington, Middlefield, Northampton, Pellam, Plainfield, Prescott, South Hadley, Southampton, Ware, Westhampton, Williamsburg, Worthington, Total,			479 153 26 16 501 22 6 23 31 18 92 226 138 14 2,091 16 31 37 864 37 864 17 5,305	479 153 26 16 501 22 22 6 6 23 18 92 226 138 12 10 11 2,091 2,091 12 16 37 864 5 5 224 17	1 3 3 5 5 5 1 1 1 1 1 1 1 1 1 1 1 1 1 1	1 3 3	3 3 3 1 2 2 64 4 5 5 5 5 5 5 5 5 5 5 5 5 5 5 5 5 5	3 3 3 1 1 2 64 4 5 5 5 5 5 5 5 5 5 5 5 5 5 5 5 5 5	1,446 388 127 158 1,785 256 66 160 111 299 280 59 3,973 119 111 80 1,539 1,061 115 409 132	1,446 388 127 158 1,785 256 66 160 111 299 289 289 3,973 119 111 80 1,539 281 1,061 115 409 132	
Acton, Arlington, Ashby, Ashby, Ashland, Ayer, Bedford, Belmont, Billerica, Boxborough, Burlington, Cambridge, Carlisle, Chelmsford,			88 1,390 42 124 306 78 718 344 23 35 10,808 27 317	88 1,389 42 124 306 718 344 23 35 10,808 27 317	- 15 - 3 4 2 3 1 - - 90 - 7	15 - 3 4 2 3 1 - - 90 - 7	2 116 9 9 28 5 58 53 - 7 825	2 116 9 28 5 58 53 -7 825 -49	704 5,303 168 572 587 408 3,077 990 81 229 16,289 1,452	704 5,302 168 572 587 408 3,077 990 81 229 16,289 138 1,452	- - - - - - 1 - - - - - - - - - - - - -
Concord, . Dracut, .	: :		570 214	570 . 214	1 5	1 5	16 5	16 5	1,518 736	1,518 736	-

County of Middlesex — Concluded.

Cities and	Towns.	Marcus A. Coolidge of Fitchburg, Democratic.	Rose D. Forbes of Milton, Demo- cratic.	Peter O'Rourke of Medford, Social- ist Labor.	Paul Schepis of Boston, Social- ist Labor.	John J. McEttrick of Boston, Social- ist.	Thomas H. Fair of Brockton, So- cialist.	Charles Sumner Bird of Walpole, Republican.	Elizabeth Putnam of Manchester, Republican.	All Others.
Dunstable, EVERETT, Framingham, Groton, Holliston, Holliston, Hopkinton, Hudson, Lexington, Littleton, Littleton, Littleton, Littleton, Malden, Malden, Malden, Malden, Malden, Medford, Maynard, Medford, Medford, Malden, Medford, North Reading, Pepperell, Reading, Sherborn, Somerville, Somerville, Somerville, Somerville, Stoneham, Stow, Sudbury, Tewksbury, Townsend, Tyngsborough, Wakefield, Waltham, Watertown, Wayland, Westford, Weston, Wilmington, Wilmington, Winchester, Woburn,		18 1,958 1,481 179 208 3366 702 403 3104 62 9,028 3,343 2,0366 1,864 3,689 423 2424 59 76,113 741 741 74 94 95 858 2,374 94 130 96 61,661	18 1,958 1,481 179 208 3866 698 403 300 402 9,028 3,343 2,036 423 2,850 956 1,864 597 6,112 741 48 54 74 94 30 858 2,374 2,323 184 130 96 92 2,066 61,654	36 17 1 1 3 3 6 - 114 33 17 2 2 27 8 24 4 - 1 68 16 68 16 35 11 4 9 9 9 9 9 9 9 9 9 9 9 9 9 9 9 9 9	36 17 1 1 1 3 3 6 - 114 33 17 2 2 2 2 18 2 18 2 14 4 1 6 6 6 6 6 6 6 6 6 6 6 6 6 6 6 6	1 397 84 5 10 166 6 6 11 19 9 2 2 472 6 15 100 7 120 439 81 44 231 1 4 4 231 1 1 1 1 1 1 1 1 1 1 1 1 1 1 1 1 1 1	1 397 84 85 100 166 615 107 129 81 444 231 12 5 7 497 800 10 11 122 162 181 122 40 88 8 8 5,135	103 7,458 3,472 593 726 484 1,768 299 3,78 15,456 9,572 3,069 1,013 9,018 5,811 2,495 12,497 3359 17,246 2,082 3,133 6,421 4,931 565 532 863 3,133 6,421 4,931 565 532 863 3,133 6,421 4,931 565 532 863 3,133 6,421 4,931 565 532 863 6,421 4,931 565 532 863 6,421 6,536	103 7,458 3,472 593 726 484 1,553 1,768 299 3,069 1,013 9,018 9,512 2,497 3359 2,497 3359 2,497 3359 2,497 3317 3465 4236 3,133 366,421 4,931 565 552 803 612 3,139 3,189 3,189	1
			Cour	ty of N	antuck	et.		1		
Nantucket,		205	205	-	-	3	3	608	608	_
Total, .		205	205	-	-	3	3	608	608	-
			Cot	inty of	Norfolk					
Avon, Bellingham, Braintree, Brookline, Canton, Cohasset, Dedham, Dover, Foxborough, Franklin, Holbrook, Medfield,		 197 154 513 3,052 840 211 999 65 166 473 196 108	197 154 513 3,052 840 209 999 65 166 473 196 108	1 - 9 14 15 1 6 2 - 5 1 -	1 9 14 15 16 2 2 5 1 -	29 5 119 129 24 12 143 4 17 23 69	29 5 119 129 26 12 143 4 17 23 69	375 269 2,578 11,234 1,055 847 2,330 258 1,013 1,322 815 544	375 269 2,578 11,234 1,053 846 2,330 2,58 1,013 1,322 815 544	

# $Presidential\ Electors\ at\ Large\ -- {\bf Continued}.$

### County of Norfolk — Concluded.

Cities and T	'owns	Mareus A. Coolidge of Fitchburg, Democratic.	Rose D. Forbes of Milton, Demo- cratic.	Peter O'Reurke of Medford, Social- ist Labor.	Paul Schepis of Boston, Social- ist Labor.	John J. McEttrick of Boston, Social- ist.	Thomas H. Fair of Brockton, So- cialist.	Charles Sumner Bird of Walpole, Republican.	Elizabeth Putnam of Manchester, Republican.	All Others.
Medway, Millis, Millis, Milton, Noedham, Norfolk, Norwood, Plainville, QUINCY, Randolph, Sharon, Stoughton, Walpole, Wellesley, Westwood, Weymouth, Wrentham,		238 134 648 329 52 1,042 44 2,431 605 182 818 443 489 95 1,073 73	238 134 698 329 52 1,042 1,042 181 2,431 605 182 818 443 489 95 1,073 73	1 1 5 1 2 5 5 3 3 4 3 3 5 5 3 7	1 1 5 1 2 5 5 5 3 3 4 3 3 5 5 3 6 7	14 7 52 38 10 133 10 386 66 14 10 52 51 23 153 153	14 7 52 38 10 133 10 386 66 14 101 52 51 23 153 153	580 352 3,079 2,025 232 2,036 448 10,048 1,066 754 1,458 1,072 1,909 403 3,256 468	580 332 3,079 2,025 232 2,036 448 1,066 754 1,458 1,072 1,909 468 51,823	

### County of Plymouth.

Abington,			389	389	10	10	107	107	1,283	1,283	_
Bridgewater	•	Ċ	360	360	3	3	35	35	1.192	1,192	_
Brockton, .	•	:	4,293	4,293	88	88	1,638	1,638	13,178	13,178	_
Carver,	•		49	49	-	_	1	1	169	169	_
Duxbury,	•	:	103	103		-	2	2	451	451	_
East Bridgewater,	:	:	220	220	6	6	51	51	879	879	-
Halifax,	•		6	6	_	_	ĭi	ī	136	136	_
Hanover,	•	•	70	70	1	1	18	18	598	598	_
Hanson,	•	•	61	61	4	4	19	19	457	457	_
Hingham,		•	471	471	$\hat{2}$	$\hat{2}$	15	15	1,398	1,398	-
Hull,	•	Ċ	95	95		_	18	18	421	421	_
Kingston,	•	:	110	110	1	1	8	8	572	572	-
Lakeville,		•	31	31		_	5	5	250	250	-
Marion	•	•	40	40	_	_	_		306	306	_
Marshfield.	•	•	50	50	_ 1	_	3	3	489	489	_
Mattapoisett, .	•	•	50	50	1	1	ĭ	ĩ	446	446	-
Middleborough,	•	•	290	290	1 1	4	50	50	1,993	1,993	_
Norwell	•	•	48	48	l 1	_	_	_	409	409	-
Pembroke.	•		39	39	1 1	1	4	4	273	273	-
Plymouth, .	•	:	516	516	9	9	76	76	2,436	2,436	-
Plympton, .			17	17		_	3	3	133	133	-
Rochester.			29	29	_	_	2	2	159	159	, -
Rockland,	•	•	886	886	3	3	237	237	1.728	1,728	1 -
Scituate,			200	200	2	2	207	2	756	756	-
Wareham,		•	194	194			23	23	790	790	_
West Bridgewater,		•	77	77	1	1	20	20	667	667	_
Whitman,			679	679	7	7	222	222	2,013	2,013	4
** **********		•	079	079	l	·			2,010		
Total,			9.373	9,373	143	143	2,561	2,561	33,582	33,582	4
iotal,		•	0,010	0,010	110	***	-,001	_,,,,,		1	

### County of Suffolk.

BOSTON, CHELSEA, REVERE, Winthrop,	:	:	62,513 2,008 2,020 1,011	62,513 2,008 2,020 1,011	854 41 17 3	854 41 17 3	8,179 676 555 132	8,179 676 555 132	95,034 4,539 3,991 4,525	95,033 4,539 3,991 4,525	- - -
Total,			67,552	67,552	915	915	9,542	9,542	108,089	108,088	-

### County of Worcester.

Cities and To	owns.	Coolidge itchburg,	rbes of Demo-	ke of ocial-	pis of Social-	riek ial-	r of	ner de,	am er,	
Athol, Auburn, Barre, Berlin, Blackstone, Bolton, Boylston, Brookfield, Charlton, Clinton, Dana, Douglas, Dudley, FITCHBURG, Gardner, Grafton, Hardwick,		Marcus A. Coolid of Fitchbur Democratic.	Rose D. Forbes Milton, Dem cratic.	Peter O'Rourke or Medford, Social ist Labor.	Paul Schepis Boston, Socist Labor.	John J. McEttriel of Boston, Social ist,	Thomas H. Fair of Brockton, So- cialist.	Charles Sumner Bird of Walpole, Republican,	Elizabeth Putnam of Manchester, Republican.	All Others.
Harvard, Holden, Holden, Hopedale, Hubbardston, Laneaster, Leicester, Leicester, Leicester, Luenaburg, Mendon, Millord, Millord, Millord, Millord, Millord, Millord, North Brookfield, Northborough, Northborough, Northborough, Northborough, Northborough, Northborough, Northborough, Southborough, Sousham, Paxton, Petersham, Prillipston, Princeton, Royalston, Rutland, Shrewsbury, Southborough, Southborough, Southbridge, Serling, Sturbridge, Sturbridge, Sturbridge, Sturbridge, Sturbridge, Stutton, Uxbridge, Warren, Webster, West Boylston, West Boylston, West Boylston, West Boylston, West Brookfield, Westborough, Westminster, Winchendon, Worcester,		211 521 527 177 172 70 1,479 42 118 3,648 8255 363 197 72 1611 333 72 419 1,248 44 722 1,735 2,98 236 363 197 312 17 352 2419 1,248 44 72 1,735 1,248 1,735 1,248 1,735 1,248 1,735 1,248 1,735 1,248 1,735 1,248 1,735 1,248 1,348	101   459   221   108   221   118   172   176   180   277   179   180   2825   363   363   197   282   182   286   177   1732   182   182   182   182   182   183   184   185   186	7 2 4 2 2 4 4 1 1 1 5 4 28 13 1 1 2 2 2 2 2 2 2 2 2 2 2 2 2 2 2 2	7 2 4 4 2 4 4	55 14 11 11 13 14 15 16 127 190 104 104 104 104 104 104 104 10	55 14 11 33 4 11 5 2 15 2 15 427 190 8 8 3 104 4 6 122 15 104 104 104 104 105 106 107 107 108 108 108 108 108 108 108 108	465 2,120 372 552 330 437 214 507 2,315 155 388 484 6,858 2,633 1,232 409 337 680 839 254 493 3,806 426 255 1,682 1,073 3,896 1,682 1,677 767 119 181 181 181 181 181 245 939 441 2,157 1,171 1,157 1,171 1,157 1,172 2,023 428 2,98 1,257 30,822	465 2,120 330 437 214 507 3383 2,315 155 388 488 6,858 2,633 1,232 409 337 360 426 426 427 3,806 426 427 3,806 428 1,682 1,673 379 83 3,806 426 1,682 1,673 1,187 167 767 767 767 119 181 881 883 894 411 2,187 1,171 1,187 1,	
Total,		34,667	34,663	364	364	2,097	2,097	81,241	81,238	3

### Aggregate of Votes.

Counties.		Marcus A. Coolidge of Fitchburg, Democratic.	Rose D. Forbes of Milton, Demo- cratic.	Peter O'Rourke of Medford, Social- ist Labor.	Paul Schepis of Foston, Social- ist Labor.	John J. McEttrick of Boston, Social- ist.	Thomas H. Fair of Brockton, So- cialist.	Charles Sumner Bird of Walpole, Republican.	Elizabeth Putnam of Manchester, Republican.	All Others.
BARNSTABLE,		1,125	1,125	11	11	29	29	6,383	6,383	14
Berkshire,		10,956	10,956	113	113	703	703	20,138	20,138	-
Bristol,	.	17,719	17,719	400	400	2,179	2,179	56,734	56,734	-
Dukes County, .	. 1	150	150	2	1	3	3	1,013	1,013	-
Essex,		30,560	30,562	569	569	6,076	6,076	95,057	95,056	2
Franklin,	- 1	2,542	2,542	42	42	242	242	9,931	9,931	-
Hampden,	. (	19,156	19,156	204	204	1,719	1,719	46,741	46,740	-
Hampshire,	.	5,305	5,305	28	28	286	286	13,174	13,174	_
Middlesex,	.	61,661	61,654	645	645	5,135	5,135	156,636	156,634	1
NANTUCKET,	.	205	205			3	3	608	608	-
Norfolk,	.	15,720	15,718	147	147	1,690	1,692	51,826	51,823	
PLYMOUTH,		9,373	9,373	143	143	2,561	2,561	33,582	33,582	4
Suffolk,	.	67,552	67,552	915	915	9,542	9,542	108,089	108,088	-
Worcester,		34,667	34,663	364	364	2,097	2,097	81,241	81,238	3
TOTAL,	. :	276,691	276,680	3,583	3,582	32,265	32,267	681,153	681,142	24

# Presidential Electors, District 1.

### County of Barnstable.

Cities	s and	ı T	owns		Ellen M. Boland of Holyoke, Demo- cratic.	Henry Noffke of Holyoke, Social- ist Labor.	Dan McGahan of Greenfield, So- cialist.	Frank H. Metcalf of Holyoke, Re- publican.	All Others.
Barnstable, Bourne, Brewster, Chatham, Dennis, Eastham, Falmouth, Harwich, Mashpee, Orleans, Provincetown Sandwich, Truro, Wellfleet, Yarmouth,					306 100 32 43 44 42 150 51 4 40 74 143 13 37 66	1 	8 3 2 1 - - - 3 3 3 - - - - - - - - - - - - -	1,114 719 219 441 545 118 873 442 43 363 521 293 95 236 361	1 
Total,					1,125	11	29	6,383	7

### County of Berkshire.

Adams,					889	17	120	1,785	_
Alford,					32	-	-	36	-
Becket,				.	65		1	189	_
					133	1	4	231	_
Clarksburg, .			-		35	_	_	234	-
Dalton,					505	1	20 -	877	-
Egremont, .			Ċ		46	_	_	130	
Florida,		Ĭ.			4	-	2	50	-
Great Barrington,	•	•	•	•	604	_	34	1,127	_
Hancock,	:	•	•	:	20	-	. 12	95	_
Hinsdale, .		•	•	•	129	_	. 1	167	_
Lanesborough,		•	•	•	63	_	4	205	_
Lee,	:	•	•	•	562	8	1.2	683	-
Lenox,		:	•	•	498	4	14	547	_
Monterey, .			•	•	22		2	65	_
Mount Washington			:		-6	_	_	23	_
New Ashford, .			•	•	ĕ	_	_	28	
New Marlborough,	•	•	•	•	76	2		150	_
North Adams,	•	•	•	:	1,847	28	141	3,489	_
Otio	٠	•	•		22	1 1	ı î	89	_
Otis,	•	•	•	•	16	_		27	_
Peru,	•	•	•	٠	4,583	49	307	7,707	_
Pittsfield, . Richmond, .	•	•	•	•	37	-	4	140	_
	•	•	•	•	19	_	3	60	_
Sandisfield,	٠	•	•	•	19	_	3	70	
Savoy,	•	•	•		83	_	4	276	_
Sheffield,	•	•	٠		194	_	18	421	
Stockbridge, .	•		•			-	10	79	_
					22 7	_	Ī	58	_
Washington, .	٠	•	•				6	187	_
West Stockbridge,	٠				106	1 1	0	843	_
Williamstown, .	٠				293	1	4	70	_
Windsor,	٠	•	•	•	13		<u> </u>	70	
Total, .					16,956	113	704	20,138	-
					<u>'</u>			·	

### County of Bristol.

Cities	and	Town	s.		Ellen M. Boland of Holyoke, Demo- cratic.	Henry Noffke of Holyoke, Social- ist Labor.	Dan McGahan of Greenfield, So- cialist.	Frank H. Metcalf of Holyoke, Re- publican.	All Others.
Acushnet, ATTLEBORO, Berkley, Dartmouth, Dighton, Easton, Fairhaven, FALL RIVER, Freetown, Mansfield, New Beffor North Attlebo Norton, Raynham, Rehoboth, Seekonk, Somerset, Swansea, TAUNTON, Westport,					79 858 21 72 42 417 206 8,166 32 285 3,949 690 67 18 28 53 145 47 2,511	4 18 2 3 2 5 8 147 4 152 14 2 2 2 1 32 2 2	14 162 5 43 1 55 36 508 32 947 139 6 6 8 6 15 8 5 184 2	374 4,191 189 786 513 1,297 1,595 15,943 275 1,440 18,039 2,142 667 320 391 581 701 556 6,118 616	
Total,	•		•		17,719	400	2,179	56,734	<b>-</b>
Chilmark, Edgartown, Gay Head, Gosnold, . Oak Bluffs, Tisbury, . West Tisbury,	:			:	21 24 	Dukes Count 1 - 1 - 1	1	61 246 40 35 242 298 91	- - - - - -
Total,					150	2	3	1,013	
						of Essex.	l		1
Amesbury, Andover, Beverly, Boxford, Danvers, Essex, Georgetown, GLOUCESTER, Groveland, Hawilton, HAVERHILL, Ipswich, LAWRENCE, LYNN, Lynnfield, Manchester, Marblehead, Merrimae, Merrimae, Middleton, Nahant, Newbury, Newburyfor	· · · · · · · · · · · · · · · · · · ·				829 345 1,333 20 672 95 117 945 164 105 2,486 214 4,354 9,372 67 154 107 373 47 143 47 143 1,039	8 8 18 2 10 15 5 5 3 42 80 143 1 6 6 2 11 1 1 19	155 21 238 9 103 7 22 112 56 4 984 7 1,004 1,781 11 6 68 37 191 7 25 8	2,400 2,708 5,649 1,777 2,526 4,25 5,15 4,771 633 486 10,427 1,129 12,459 17,520 431 797 2,291 733 3,848 322 457 505 3,384	

### County of Essex — Concluded.

Cities	an	d To	owns		Ellen M. Boland of Holyoke, Demo- cratic.	Henry Noffke of Holyoke, Social- ist Labor.	Dan McGahan of Greenfield, So- cialist.	Frank II. Metcalf of Holyoke, Re- publican.	All Others.
North Andove PEABODY, Rockport, Rowley, . SALEM, . Salisbury, Saugus, . Swampscott, Topsfield, Wenham, . West Newbury					378 1,975 113 81 3,140 78 515 399 34 46 74	4 36 3 	47 205 36 2 489 14 170 47 1 4 21	1,820 2,851 1,014 323 7,718 438 2,591 2,650 291 377 391	-
Total,					30,562	569	6,076	95,057	-

### County of Franklin.

						ľ	l	1		
Ashfield, .						50		2	172	
		•	•	•				2		_
Bernardston,						27	1	_	209	_
Buckland,						. 90	-	6	372	-
Charlemont,				•		30	_	1	209	_
Colrain, .						45	- '	9	409	-
Conway, .						58	-	2	165	-
Deerfield,					.	101	1 1	8	395	-
Erving, .						66	-	2	176	-
Gill, .						57	2	-	. 174	-
Greenfield,						867	14	132	3,110	_
Hawley, .						8	2	1	69	
Heath, .						9	_	_	70	-
Leverett, .						11	_	_	109	_
Leyden, .						8	_	_	84	_
Monroe						4	_	_	29	_
Montague,				· ·		566	18	42	1,013	_
New Salem,		•	•	•	•	26			115	_
Northfield,	•	•	•	•	•	62	_	_	487	_
Orange, .	•	•	•	•	•	261	_	31	1,513	
Rowe,		•	:	•	•	8		01	71	_
Shelburne.	•	•	•	•	•	65		3	490	_
Shutesbury.	•	•	•			7	2	٥	42	_
Sunderland.	•			•	•	31	4	_	200	_
Warwick, .		•	•	•	•	28	_			-
Warwick, .	•		•		•	18	_	1	59	_
Wendell, .				•			_	1	53	-
Whately, .	•		•	•	•	40	2	1	139	-
TD-4-1						0.510		212	0.004	
Total,	•	•	•	•	•	2,543	42	242	9,934	-
							I	i		

### County of Hampden.

Agawam,					249	9	19	758	_
Blandford.	•	•	•	•	27	4	13	133	_
Brimfield	•	•	•	•	40		6	172	_
Chester,	•	•	•	•	50	_	11	236	_
		•					11		_
CHICOPEE, .					1,682	16	199	4,042	-
East Longmeadow	, .				77	4	6	491	-
Granville, .					34	-	_	148	_
Hampden, .					36	_	_ i	98	-
Holland, .					4	-		39	_
HOLYOKE, .				· ·	5,032	60	443	9,132	
Longmeadow, .				·	159	3	9	836	_
Ludlow,			•	•	296	3	14	693	_
	•	•	•	•	200		**	000	
								l	

# County of Hampden — Concluded.

Cities and Towns.							
Montgomery   816	Cities and To	ns.	Fllen M. Boland of Holyoke, Demo- cratic.		Dan McGahan of Greenfield, So- cialist.	Frank H. Metcalf of Holyoke, Re- publican.	All Others,
County of Hampshire.   Amherst,	tgomery, er, er, sell, hwick, NGFIELD, ind, s, s, field,		7 816 47 45 7,542 11 21 978 1,487	3 8 - 84 - 7	- 14 4 1 869 63 45	44 1,358 282 268 21,328 32 132 2,407 2,967	- - - - - - - - - -
Amherst,	Total,		19,153	202	1,718	46,737	-
Chesterfield,   26			County of H	ampshire.	<del></del> ,	7	
Total,	hertown, sterficld, omington, thampton, eld, hen, nby, enwich, ley, field, tington, dlefield, tington, dlefield, trhampton, seott, th Hadley, thampton, e, thampton, iamsburg, tthington,	· · · · · · · · · · · · · · · · · · ·	153 26 16 501 22 6 23 18 92 226 138 14 2,091 12 16 1 324 37 864 5 224 17	5 - 1 - - - 4 - 10 - - - 2 2 - 2	1 2 64 - 1 1 1 - 5 - 150 - 2 19 - 26 - 7 2	388 127 153 1,785 256 66 160 111 299 280 280 280 3,973 119 111 80 1,539 231 1,061 115 409 132	
County of Middlesex.	Total,		5,305	28	286	13,174	
			County of	Middlesex.			ı
Acton,         88         -         2         704           Arlington,         1,390         15         116         5303           Ashby,         42         -         9         168           Ashbud,         124         3         9         572           Ayer,         306         4         28         587           Ayer,         306         4         28         587           Bedford,         73         2         5         408           Belmont,         718         3         58         3,077           Billerica,         23         -         -         7         229           Burlington,         35         -         7         229           Burlington,         35         -         7         229           Cambridge,         10,808         90         825         16,289           Carlisle,         27         -         -         137           Colembridge,         317         7         49         1,452           Colored,         570         1         16         1,518           Concord,         57         5         5         736  <	ington, by, land, er, er, mont, erica, cborough, rlington, unbridge, lisle, elmsford,		1,390 42 124 306 78 718 344 23 35 10,808 27 317	3 4 2 3 1 - 90 - 7	116 9 9 28 5 58 53 - 7 825 - 49	5,303 168 572 587 408 3,077 990 81 229 16,289 138 1,452 1,518	1

# County of Middlesex — Concluded.

Cities and Towns.	Ellen M. Boland of Holyoke, Demo- cratic.	Henry Noffke of Holyoke, Social- ist Labor.	Dan McGahan of Greenfield, So- cialist.	Frank H. Metcalf of Holyoke, Ro- publican.	All Others.
Dunstable, Everett, Framingham, Groton, Holliston, Holliston, Hudson, Lexington, Lincoln, Littleton, Lowell, Madden, Marberd, Marberd, Maynard, Maedrord, Melrose, Newton, North Reading, Pepperell, Reading, Sherborn, Shirley, Somerville, Stoneham, Stow, Sudbury, Tewksbury, Townsend, Tyngsborough, Waltham, Westford, Westford, Westford, Weston, Wilnington, Winchester, Woburn, Total,	18 1,958 1,481 179 208 386 699 403 104 62 9,028 3,343 2,030 423 2,880 956 1,864 3,689 47 2322 424 59 97 6,112 741 48 54 74 94 30 858 2,374 2,323 4130 96 92 7,066 61,656	36 177 - 1 1 1 3 6 114 33 177 2 2 27 8 24 18 2 2 1 4 - 1 18 68 16 2 16 35 14 9 2 6 6 29 - 645	1 397 84 5 10 16 31 19 2 2 472 615 107 120 439 81 44 231 1 1 2 2 1 1 1 1 2 2 1 1 1 2 2 1 1 1 2 2 1 1 2 2 1 2 2 1 2 4 4 4 4	103 7,458 3,472 593 726 484 1,583 1,768 299 378 15,456 9,572 3,669 1,013 9,018 5,811 2,495 12,407 351 2,495 12,407 351 2,495 339 17,246 2,082 317 336 405 423 286 3,133 6,421 4,931 565 532 803 612 3,133 3,186	
	County	of Nantucke	t.		
Nantucket,	205	-	3	608	-
	County	of Norfolk	,		
Avon, Bellingham, Braintree, Brookline, Canton, Cohasset, Dedham, Dover, Foxborough, Franklin, Holbrook, Medfield,	154 513 3,052 840 209 999 65 166 473	1 -9 14 15 1 6 2 -5 1	29 5 119 129 26 12 143 4 17 23 69	375 269 2,578 11,234 1,055 846 2,330 258 1,013 1,322 815 544	

# County of Norfolk — Concluded.

Citie	es ar	nd To	wns		Ellen M. Boland of Holyoke, Demo- cratic.	Henry Noffke of Holyoke, Social- ist Labor.	Dan McGahan of Greenfield, So- cialist.	Frank H. Metcalf of Holyoke, Re- publican.	All Others.
Medway, . Millis, . Millton, . Needham, . Norfolk, . Norwood, . Plainville, QUINCY, . Randolph, . Staughton, . Walpole, . Wellesley, .					238 134 698 329 52 1,042 44 2,431 605 182 818 443 489 95	1 1 5 1 2 5 5 5 3 3 4 3 3 3 5 3 3	14 7 52 38 10 133 10 386 66 14 101 52 51 23	580 352 3,079 2,025 232 2,036 448 10,048 1,066 754 1,458 1,072 1,909 400	-
Weymouth, Wrentham,	:	:	:	:	1,073 73 15,718	5 - 147	153 5 1,692	3,256 468 51,822	

### County of Plymouth.

				į.			1	
Abington, .				389	10	107	1,283	-
Bridgewater, .	i.	·	·	360	3	35	1.192	_
BROCKTON, .				4,293	88	1,638	13,678	-
Carver,				49	-	1	169	-
Duxbury, .				103	-	2	451	-
East Bridgewater	г			220	6	51	879	
Halifax,				6	_	1	136	-
Hanover,				70	1	18	598	-
Hanson,				61	4	19	457	_
Hingham, .				471	2	15	1,398	
Hull,				95	_	18	421	-
Kingston, .				110	1	8	572	-
Lakeville				31	-	5	250	_
Marion,				40	-	_	306	-
Marshfield				50	-	3	489	_
Mattapoisett, .				50	1	1	446	_
Middleborough,				290	4	50	1,993	-
Norwell,				48	_	-	409	-
Pembroke, .				39	1	4	273	-
Plymouth, .				516	9	76	2,436	_
Plympton, .				17	-	3	133	-
Rochester, .				29	-	2	159	-
Rockland, .				886	3	237	1,728	-
Scituate,				200	2	2	756	_
Wareham, .				194	_	23	790	-
West Bridgewate:	г, .			77	1	20	667	_
Whitman, .				679	7	222	2,013	2
,								
Total, .				9,373	143	2,561	33,582	2

### County of Suffolk.

Boston, . CHELSEA, REVERE, . Winthrop,	:	:	:	:	:	62,513 2,008 2,020 1,011	853 41 17 3	8,179 676 555 132	95,033 4,539 3,991 4,525	- - -
Total,						67,552	914	9,542	108,088	-

County of Worcester.

Cities and Towns.    Cities   Cities	County of worcester.												
Atholo,	Cities an	ad Town	ıs.		Ellen M. Boland of Holyoke, Demo- cratic.	Henry Noffke of Holyoke, Social- ist Labor.	Dan McGahan of Greenfield, So- cialist.	Frank II. Metcalf of Holyoke, Re- publican.	All Others.				
	Athol, Athol, Auburn, Barre, Berlin, Berre, Berlin, Berre, Berlin, Berre, Berlin, Bolton, Boylston, Brookfield, Charlton, Clinton, Dana, Douglas, Dudley, Frrehburg, Gardner, Friebbrother, Millbury, Mill				459 221 108 211 108 211 17 172 27 172 42 18 180 3,648 825 363 363 72 161 33 72 419 1,732 398 236 17 329 161 1,248 44 1,732 19 18 18 165 1661 535 161 535 161 535 161 535 161 535 164 535 535 536 17 539 538 538 538 538 538 538 538 538 538 538	2 4 4 1 15 4 28 13 1 2 - 2 1 1 20 5 5 2 - 2 2 6 6 5 1 1 - 1 1 3 3 4 1 1 4 1 - 6 6 1 3 3 174	35 14 11 3 4 1 5 2 6 127 - 2 15 427 190 8 3 1 9 9 6 3 1 2 104 2 8 5 10 4 6 - 1 2 1 2 - 6 7 16 7 16 7 16 7 7 2 9 765	2,120 872 552 330 437 214 241 507 383 2,315 155 388 484 6,858 2,633 1,232 409 337 680 839 254 492 679 3,506 426 235 1,073 3,79 83 565 1,682 1,073 3,79 83 1,527 1,171 181 83 194 208 245 939 441 2,157 1,171 385 280 329 720 5,933 441 2,157 1,171 385 280 329 720 5,933 441 2,157 1,171 385 280 329 720 5,933 441 2,157 1,171 3,855 280 329 720 5,933 441 2,157 1,171 3,855 280 329 720 5,934 428 2,982 1,257 3442 1,129 30,822					

# Aggregate of Votes.

Counties.	Ellen M. Boland of Holyoke, Demo- cratic.	Henry Noffke of Holyoke, Social- ist Labor.	Dan McGahan of Greenfield, So- cialist.	Frank H. Metcalf of Holyoke, Re- publican.	All Others.
BARNSTABLE,	1,125	11	29	6,383	7
Berkshire,	10,956	113	704	20,138	-
Bristol,	17,719	400	2,179	56,734	-
DUKES COUNTY,	150	2	3	1,013	-
Essex,	30,562	, 569	6,076	95,057	-
Franklin,	2,543	42	242	9,934	-
HAMPDEN,	19,153	202	1,718	46,737	-
Hampshire,	5,305	28	286	13,174	_
MIDDLESEX,	61,656	645	5,135	156,635	-
Nantucket,	205	-	3	608	_
Norfolk,	15,718	147	1,692	51,822	_
Plymouth,	9,373	143	2,561 9,542	33,582	2
Suffolk,	67,552	914	9,542	108,088	-
Worcester,	34,663	364	2,097	81,239	
Тотаг,	276,680	3,580	32,267	681,144	9

# Presidential Electors, District 2.

### County of Barnstable.

Cities	and	l To	wns		Mary E. Woolley of South Had- ley, Democratic.	Oscar Kinsalas of Springfield, So- cialist Labor.	Walter P. J. Ska- han of Spring- field, Socialist.	Henry P. Field of Northampton, Republican.	All Others.
Barnstable, Bourne, Brewster, Chatham, Dennis, Eastham, Falmouth, Harwich, Mashpee, Orleans, Provincetown Sandwich, Truro, Wellfleet, Yarmouth,					306 100 32 43 44 22 150 51 4 40 74 143 13 37	1 	8 3 2 - 1 1 - 3 3 3 - 1 - 7 1 1	1,114 719 219 441 545 118 873 442 43 363 521 293 95 236 361	1
Total,					1,125	11	29	6,383	7

### County of Berkshire.

			000		100	1 705	
Adams,			889	17	120	1,785	_
Alford,			32		-	36	-
Becket,			65	T .	1	189	_
Cheshire,			133	1	4	231	_
Clarksburg, .			35	-	~	234	-
Dalton,			505	1	20	877	-
Egremont, .			46	-	i –	130	-
Florida,			4	-	2	50	_
Great Barrington,			604	l	34	1,127	-
Hancock,			20	-		95	_
Hinsdale, .			129	-	1	167	-
Lanesborough,			63	-	4	205	-
Lee			562	8	12	683	-
Lee, Lenox,			498	4	14	547	_
Monterey, .			22		2	65	-
Mount Washington,	•		6		_	23	_
New Ashford,		 •	6	_	_	28	
New Marlborough,			76	2	_	150	! _
NORTH ADAMS,	•	 •	1.847	28	141	3,489	_
Otis,	•	 •	22	i	l ii	89	_
Peru,			16		l <u>^</u>	27	_
PITTSFIELD.	•	 •	4,583	49	307	7,707	_
Richmond, .	•		37	40	4	140	_
			19		3	60	_
Sandisfield,			19	_	3	70	
Savoy,	•		83	_	4	276	_
Sheffield,				_	18	421	-
Stockbridge, .			194	_	18		_
Tyringham, .	,		22	_	-	79	_
Washington,			7	1	1	58	
West Stockbridge,			106	1	6	187	-
Williamstown,			293	1	4	843	_
Windsor,			13	-	1	70	_
Total, .			10,956	113	704	20,138	_
201421	•	 •	1 20,000		.01	,1,50	

### County of Bristol.

Cities an	d Tow	ns.		Mary E. Woolley of South Had- ley, Democratic.	Oscar Kinsalas of Springfield, So- cialist Labor.	Walter P. J. Ska- han of Spring- field, Socialist.	Henry P. Field of Northampton, Republican.	All Others.				
Acushnet, ATTLEBORO, Berkley, Dartmouth, Dighton, Easton, Fairhaven, Falt River, Freetown, Mansfield, North Attleborou Norton, Raynham, Rehoboth, Seekonk, Somerset, Swansea, TAUNTON, Westport, Total,				79 858 21 42 417 206 8,166 32 285 3,949 690 67 18 28 53 145 47 2,511 33 17,719	4 18 2 3 2 5 8 147 - 4 152 14 - 2 2 2 1 32 2 2 4 400	14 162 5 43 1 55 36 508 3 3 2 947 139 6 8 6 15 8 5 184 2 2,179	374 4,191 189 786 513 1,297 1,595 15,943 275 1,440 18,039 2,142 667 320 391 581 701 556 6,118 616 56,734					
County of Dukes County.												
Chilmark, Edgartown, Gay Head, Gosnold, Oak Bluffs, Tisbury, West Tisbury, Total,				21 24 - 10 32 42 21 - 150	1 - 1 - 2	1 - - - 2 - 3	61 246 40 35 242 298 91	- - - - -				
				County	y of Essex.							
Amesbury, Andover, Beverly, Boxford, Danvers, Essex, Georgetown, GLOUCESTER, Groveland, Ifamilton, HAVERHILL, Ipswich, LAWRENCE, LYNN, Lynnfield, Manchester, Marblehead, Merrimac, Mettheen, Niddleton, Nahant, Newbury, Newbury, Newburyport,				829 345 1,333 20 672 95 117 945 164 105 2,486 214 4,354 9,372 67 153 704 107 373 47 143 4,039	8 8 18 18 2 10 15 5 3 42 80 143 3 1 6 6 2 11 1 1 19	155 21 238 9 103 7 7 22 112 56 4 984 7 1,004 1,781 11 6 68 37 191 7 25 8	2,400 2,708 5,649 177 2,526 425 515 4,771 633 486 10,427 1,129 12,459 17,520 431 797 2,291 733 3,848 322 457 505 3,384					

#### County of Essex - Concluded.

					 ounty of Es	sex — Conclu	ided,		
Citie	s an	d T	'owns	3,	Mary E. Woolley of South Had- ley, Democratic.	Oscar Kinsalas of Springfield, So- cialist Labor,	Walter P. J. Ska- han of Spring- field, Socialist.	Henry P. Field of Northampton, Republican.	All Others.
North Andov PEABODY, Rockport, Rowley, SALEM, Salisbury, Saugus, Swampscott, Topsfield, Wenham, West Newbur					 378 1,975 113 81 3,140 78 515 399 24 46 74 30,561	4 36 3	47 205 36 22 489 14 170 47 1 4 21	1,820 2,851 1,014 323 7,718 488 2,591 2,650 291 377 391	
					 County	or Franklin.			
Ashfield, Bernardston, Buckland, Charlemont, Colrain, Conway, Deerfield, Erving, Gill, Greenfield, Hawley, Heath, Leverett, Leyden, Monroe, Montague, New Salem, Northfield, Orange, Rowe, Shelburne, Shelburne, Shutesbury, Sunderland, Warwick, Wendell, Whately, Total,					50 27 90 30 45 58 101 66 57 867 8 9 111 8 4 566 62 261 8 65 7 31 28 18 40 2.543	1	2 - 6 1 9 2 8 2 - 132 1 42 42 31 - 3 1 1 1 1 1 242	172 207 372 209 409 165 395 176 174 3,110 69 70 109 84 29 1,013 115 487 1,513 71 490 42 200 59 59 53	
Total,	·		•	•	2,345	42	242	9,932	_
					 County o	f Hampden.			
Agawam, Blandford, Brimfield, Chester, Chropee, East Longmer Granville, Hampden, Holland, Hotvoke, Longmeadow, Ludlow,	idow,				249 27 40 50 1,682 77 34 36 4 5,032 159 296	2 - - 16 4 - - - 60 3 3	19 -6 11 199 6 - - 443 9 14	758 133 172 236 4,042 491 148 98 39 9,129 836 693	-

#### County of Hampden - Concluded.

				Cou	nty of Hami	oden — Conc.	rided,		
Cities :	and	Town	ns.		Mary E. Woolley of South Had- ley, Democratic.	Oscar Kinsalas of Springfield, So- cialist Labor.	Walter P. J. Skahan of Spring-field, Socialist.	Henry P. Field of Northampton, Republican.	All Others.
Monson, Montgomery, Palmer, Russell, Southwick, Springfield, Wales, West Springfield Westfield, Wilbraham, Total,	1,		-		407 7 816 47 45 7,542 11 21 978 1,487 106 19,153	2 3 8 - - 84 - - 7 10 - - 202	14 - 14 4 1 869 - 63 45 1	861 44 1,358 282 268 21,328 32 132 2,407 2,967 280 46,734	
					County of	Hampshire			
Amherst, Belchertown, Chesterfield, Cummington, Easthampton, Easthampton, Goshen, Granby, Grenwich, Hadley, Hatfield, Huntington, Middlefield, Northampton, Pelham, Plainfield, Pressott, South Hadley, Westhampton, Ware, Westhampton, Ware, Westhampton, Williamsburg, Worthington,					479 153 26 16 501 22 2 3 18 92 226 138 14 2,091 12 16 324 37 864 5 224 17	1 3 - 5 - 1 1 - - 4 - 10 - - 2 2 - 2	3 3 1 2 2 64 1 1 1 5 1 50 2 2 19 26 7 2 2 286	1,446 388 127 158 1,785 256 66 160 111 299 269 280 59 3,973 119 111 80 1,539 231 1,061 115 409 132	
						l	1		1
					County o	f Middlesex.			
Acton, Arlington, Ashland, Ashland, Ayer, Bedford, Pelmont, Billerica, Poxborough, Burlington, CAMBERIDGE, Carlisle, Chelmsford, Concord, Dracut,					88 1,389 42 124 306 78 718 344 23 35 10,888 27 317 570 214	15 -3 4 4 2 3 1  90 -7 7 1 5	2 116 9 9 28 5 5 5 5 8 5 7 825 49 16	704 5,303 168 572 587 408 3,077 990 81 229 16,289 1,38 1,452 1,518 736	

### County of Middlesex — Concluded.

Cities ar	ad Tov	vns.			Mary E. Woolley of South Had- ley, Democratic.	Oscar Kinsalas of Springfield, So- cialist Labor.	Walter P. J. Ska- han of Spring- field, Socialist.	Henry P. Field of Northampton, Republican.	All Others.
Dunstable, Everett, Everett, Framingham, Groton, Holliston, Hopkinton, Lexington, Lincoln, Littleton, Lewell, Malbern, Marlborn, Marlborn, Mederorn, Mederorn, Mederorn, Mederorn, Mederorn, Mederorn, Mederorn, Mederorn, Stown, Stown, Stown, Townsend, Tyngsborough, Wakefield, Waltham, Watertown, Watertown, Watertown, Watertown, Watertown, Watertown, Watertown, Westford, Westford, Westford, Westford, Westford, Wilmington, Winchester, Woburn,					18 1,958 1,481 179 208 386 699 403 104 62 9,028 3,343 2,036 423 2,880 956 1,864 3,689 47 232 424 244 74 48 54 741 48 54 74 74 74 74 74 74 74 74 74 74 74 74 74	36 17 -1 1 1 3 6 - - 114 33 17 2 27 8 24 18 2 1 4 - 1 68 16 - 2 - 1 1 2 2 7 8 2 4 - - 1 1 6 8 1 6 8 1 6 8 1 6 1 6 8 1 6 8 1 6 1 6 1 6 8 1 6 1 6 1 6 1 6 1 6 1 6 1 6 1 6 1 6 1 6 1 6 1 6 1 6 1 6 1 6 1 6 1 6 6 6 6 6 6 6 6 6 7 8 8 8 1 6 8 1 6 8 1 6 8 1 6 8 1 6 8 1 6 8 1 6 8 1 6 8 1 6 8 1 6 8 1 6 8 1 8 8 1 8 1 8 1 8 1 8 1 8 1 8 1 8 1 8 1 8 1 8 1 8 8 8 8 8 8 8 8 8 8 8 8 8	1 397 84 5 10 16 31 19 2 2 472 615 107 120 439 81 44 231 1 4 122 5 7 497 80 - 4 24 10 1 122 162 181 12 13 2 2 12 40 88 5,135	103 7,458 3,472 593 726 484 1,583 1,768 299 378 15,456 9,572 3,069 1,013 9,018 5,811 2,495 12,407 335 659 2,497 335 359 17,246 2,082 317 336 463 463 3,133 6,421 4,931 5,52 803 612 3,139 3,186	
					County o	f Nantucket	j.		
Nantucket, .			٠		205		3	608	
Total, .	•	•	•	•	205	-	3	608	
					County	of Norfolk.			
Avon, Bellingham, Braintree, Brookline, Canton, Cohasset, Dodham, Dover, Foxborough, Franklin, Holbrook, Medfield,					197 154 513 3,052 840 209 999 65 166 473 196	1 -9 14 15 1 -6 2 -5 1	29 5 119 129 26 12 143 4 17 23 69	375 269 2.578 11,234 11,055 846 2,330 258 1,013 1,322 815 544	

#### County of Norfolk -- Concluded.

					00	unty of Nor	olk — Concl	uaea.		
Cities	and	То	wns.			Mary E. Woolley of South Had- ley, Democratic.	Oscar Kinsalas of Springfield, So- eialist Labor.	Walter P. J. Ska- han of Spring- field, Socialist.	Henry P. Field of Northampton, Republican.	All Others.
Medway, Millis, Milton, Needham, Norfolk, Norwood, Plainville, QUINCY, Randolph, Sharon, Stoughton, Walpole, Westwood, Weymouth, Wrentham,						238 134 698 329 52 1,042 44 2,431 605 182 818 443 489 95 1,073 73	1 1 5 1 2 5 - 52 3 3 4 4 3 3 5 5 1 1 1 1 1 1 1 1 1 1 1 1 1 1 1 1	14 7 52 38 10 133 10 386 66 14 101 52 51 23 153 5	580 352 3,079 2,025 232 2,036 448 10,048 1,066 754 1,458 1,072 1,909 401 3,256 468	
	<u> </u>					10,710		1,002	01,020	
						County o	f Plymouth.			
Abington, Bridgewater, Brockton, Carver, Cuxbury, East Bridgew Halifax, Hanover, Hanson, Hingham, Hull, Kingston, Lakeville, Marion, Marshfield, Mattapoisett, Middleboroug Norwell, Pembroke, Plymouth, Plympton, Rochester, Rockland, Scituate, Wareham, West Bridgew Whitman,	ch.					389 360 4,293 49 103 220 6 70 61 471 95 110 31 40 50 290 48 39 516 17 29 886 200 194 77 679	10 3 88 	107 35 1,638 1 1 2 51 1 18 19 15 18 8 5 - 3 1 50 - 4 76 3 2 237 2 23 20 222	1,283 1,192 13,178 169 451 879 136 598 457 1,398 421 572 250 306 489 446 1,993 409 273 2,436 133 159 1,728 756 790 667 2,013	
Total,				٠		9,373	143	2,561	33,582	1
						County	of Suffolk.			
Boston, . Chelsea, Revere, . Winthrop,		:		:		62,513 2,008 2,020 1,011	853 41 17 3	8,179 676 555 132	95,033 4,539 3,991 4,525	
Total,						67,552	914	9,542	108,088	-

# $Presidential\ Electors,\ District\ 2-- {\bf Continued}.$

#### County of Worcester.

					or worcester	•		
Cities	and	Towns	•	Mary E. Woolley of South Had- ley, Democratic.	Oscar Kinsalas of Springfield, So- cialist Labor.	Walter P. J. Ska- han of Spring- field, Socialist.	Henry P. Field of Northampton, Republican.	All Others.
Ashburnhani, Athol, Auburn, Barre, Barre, Berlin, Blaekstone, Bolton, Boylston, Brookfield, Charlton, Clinton, Dana, Douglas, Dudley, Fitchburg, Gardner, Grafton, Hardwick, Harvard, Holden, Hopedale, Hubbardston, Lancaster, Leicester, Leicester, Leicester, Leichminster, Millbury, Millville, Now Braintree North Brookfie Northborough, Northbridge, Oakham, Oxford, Paxton, Petersham, Phillipston, Princeton, Royalston, Rutland, Shrewsbury, Southbridge, Sturbridge, Sturbridge, Sturbridge, Sturbridge, Sturbridge, West Boylston, West Brookfield Westborough, West Brookfield	idd, .			101 459 221 108 221 529 17 172 172 172 174 118 180 3,648 825 363 197 72 161 33 72 419 1,248 42 1,732 398 236 147 7552 132 788 14 165 12 32 10 6 23 74 134 165 1,661 535 51 120 113 138 138 428 259 749 39 86 437 33 89 86 437 33 89 86 437 33 89 86 437 33 89 86 437 33 89 86 437 33 89 86 437 33 89 86 437 33 89 86 437 33 89 86 437 33 89 86 437 33 89 86 437 33 89 86 437 33 89 86 437 33 883 14,365	7 2 4 2 2 4 2 - 4 1 15 - 4 28 13 1 2 2 4 2 12 1 1 20 5 2 2 - 2 2 - 2 2 - 2 2 6 6 5 1 1 1 - 2 2 2 6 6 5 1 1 1 1 4 4 1 1 6 6 1 3 3 174 364	5 35 14 11 3 4 1 1 5 2 6 127 190 8 3 1 1 82 4 1 1 1 2 8 3 7 8 5 5 10 4 4 6 6 7 1 2 1 2 7 16 6 7 7 1 6 6 7 7 1 7 1 7 1 6 6 7 7 1 7 1	465 2,120 872 552 330 437 214 241 507 383 2,315 155 388 484 6,858 2,633 1,232 409 337 680 839 254 492 235 1,082 1,082 1,083 1,527 167 767 169 181 83 1,527 167 767 119 181 83 1,94 208 245 245 298 298 1,171 385 329 583 1,132 594 2,023 583 1,132 594 2,023 1,129 30,822 81,239	
				,		2,001	01,200	

#### Aggregate of Votes.

Counties.	Mary E. Woolley of South Had- ley, Democratic.	Oscar Kinsalas of Springfield, So- cialist Labor.	Walter P. J. Ska- han of Spring- field, Socialist.	Henry P. Field of Northampton, Republican.	All Others.
Barnstable,	1,125	11	29	6,383	. 7
Berkshire,	10,956	113	704	20,138	_
Bristol,	17,719	400	2,179	56,734	_
DUKES COUNTY,	150	2	3	1,013	~
Essex,	30,561	569	6,076	95,057	-
Franklin,	2,543	42	242	9,932	-
Hampden,	19,153	202	1,718	46,734	-
Hampshire,	5,305	28	286	13,174	-
MIDDLESEX,	61,655	645	5,135	156,635	-
Nantucket,	205		3	608	-
Norfolk,	15,718	147	1,692	51,823	-
PLYMOUTH,	9,373	143	2,561	33,582	1
SUFFOLK,	67,552	914	9,542	108,088	-
WORCESTER,	34,663	364	2,097	81,239	
Total,	276,678	3,580	32,267	681,140	8

### Presidential Electors, District 3.

#### County of Barnstable.

Cities	an	ıd To	wns		Joseph E. Venne of Leominster, Democratic.	Herman Koepke of Pittsfield, So- cialist Labor.	Charles E. Fenner of Worcester, So- cialist.	Arthur H. Lowe of Fitchburg, Re- publican.	All Others.
Barnstable, Bourne, Brewster, Chatham, Dennis, Eastham, Falmouth, Harwich, Mashpee, Orleans, Provincetown, Sandwich, Truro, Wellfleet, Yarmouth,					306 100 32 43 44 22 150 51 4 74 143 13 37 66	1 - 4 3 1 - 2 2	8 3 2 - 1 - 3 3 3 - 1 - 7 - - 1	1,114 719 219 441 545 118 873 442 43 363 521 293 95 236 361	2 4
Total,					1,125	11	29	6,383	7

#### County of Berkshire.

4 3								
Adams,				889	17	120	1,785	-
Alford,				32	-		36	-
Becket,				65	-	1	189	-
Cheshire,				133	1	4	231	_
Clarksburg, .				35	-	-	234	-
Dalton,				505	1	20	877	_
Egremont, .				46	_		130	-
Florida				4	_	2	50	-
Great Barrington	n			604		34	1,127	-
Hancock,				20	~	_	95	_
Hinsdale,				129	_		167	_
Lanesborough,				63	_	4	205	_
Lee,				562	8	12	683	_
Lenox,				498	4	14	547	_
Monterey, .				22	-	12	65	_
Mount Washingt				6	-		23	_
New Ashford, .				6	_	_	- 28	_
New Marlboroug				76	2	_	150	_
NORTH ADAMS,	,,, .	•		1,847	28	141	3.489	_
Otis				22	1	i	89	_
Otis, Peru,				16			27	
PITTSFIELD, .	•			4,583	49	307	7.707	_
Richmond.	•			37	-	4	140	_
Sandisfield,				19	_	3	60	_
Savoy,				19	_	-	70	
Sheffield,				83	_	4	276	
Stockbridge, .				194	_	18	421	_
Tyringham, .				22		10	79	
Washington,				7		1	58	_
West Stockbridg				106	1	6	187	
Williamstown,	е, .			293	1	4	843	
				13	1	1	70	_
windsor,				1.5		1		
Total, .				10,956	113	704	20,138	_

#### County of Bristol.

		-			
Cities and Towns.	Joseph E. Venne of Leominster, Democratic.	Herman Koepke of Pittsfield, So- cialist Labor.	Charles E. Fenner of Worcester, So- cialist.	Arthur H. Lowe of Fitchburg, Re- publican.	All Others.
Acushnet,	79 858 21 72 42 417 206 8,166	4 18 2 3 2 5 8	14 162 5 43 1 55 36 508	374 4,191 189 786 513 1,297 1,595 15,943	-
Freetown, Mansfield, New Bedford, North Attleborough, Norton, Raynham,	32 285 3,949 690 67 18	152 14 	3 32 947 139 6 8	275 1,440 18,039 2,142 667 320	
Rehoboth,	28 53 145 47 2,511 33	2 - 2 1 32 2	6 15 8 5 184 2	391 581 701 556 6,118 616	-
Total,	17,719	400	2,179	56,734	
Chilmark,	21 24 - 10	Dukes Count  1	1 - - -	61 246 40 35	- - - -
Oak Bluffs,	32 42 21	1	2 -	242 298 91	
Total,	150	2	3	1,013	-
	Count	y of Essex.			
Amesbury, Andover, Andover, Beverly, Boxford, Danvers, Essex, Georgetown, Gloucester, Groveland, Hamilton, HAVERHILL, Ipswich, Lawrence, Lynn, Lynnfield, Manchester, Marblehead, Merricaac, Methtern,	829 345 1,333 20 672 95 117 945 164 105 2,486 214 4,354 9,372 67 154 107 373	8 8 8 8 18 2 10 - 15 5 5 3 42 - 80 143 3 1 6 6 2 11	155 21 238 9 103 7 22 112 56 4 984 7 1,004 1,781 111 6 68 37	2,400 2,708 5,649 177 2,5526 425 515 4,771 633 486 10,427 1,129 12,459 17,520 431 797 2,291 733 3,848	

					С	ounty of Ess	sex — Conclu	ded.		
Cities	and	Tow	ns			Joseph E. Venne of Leominster, Democratic.	Herman Koepke of Pittsfield, So- cialist Labor.	Charles E. Fenner of Worcester, So- cialist.	Arthur H. Lowe of Fitchburg, Re- publican.	All Others.
North Andover Peabody, Rockport, Rowley, Salebury, Salisbury, Saugus, Swampsoott, Topsfield, Wenham, West Newbury,						378 1,975 113 81 3,140 78 515 399 24 46 74 30,562	4 36 3 - 110 1 25 9 1 1 1 1 569	47 205 36 2 489 14 170 47 1 4 21	1,820 2,851 1,014 323 7,718 438 2,591 2,650 291 377 391 95,057	
						County o	f Franklin.			
Ashfield, Bernardston, Buckland, Charlennont, Colrain, Conway, Deerfield, Erving, Gill, Greenfield, Hawley, Heath, Leverett, Leyden, Monroe, Montague, New Salem, Northfield, Orange, Rowe, Shelburne, Shutesbury, Sunderland, Warwick, Wendell, Whately,						50 27 90 30 45 58 101 66 57 867 8 9 111 8 4 4 566 26 26 62 261 8 57 7 31 28 18 40	1 1 2 14 2 2 1 18 2 2 2 2 42	2 - 6 1 1 9 2 8 2 - 132 1 1 - 42 - 31 - 3 - 1 1 1 1 1 242	172 207 372 209 409 165 395 176 174 3,110 69 70 109 84 29 1,013 114 487 1,513 71 490 42 200 59 53 139	
Total,				•		2,543	42	242	9,931	_
						County o	f Hampden.			
Agawam, Blandford, Brimfield, Chester, Chicopee, East Longmeac Granville, Hampden, Holland, Holvoke, Longmeadow, Ludlow,	•					249 27 40 50 1,682 77 34 36 4 5,032 159 296	2 - - 16 4 - - 60 3 3	19 -6 11 199 6 - - - 443 9 14	758 133 172 236 4,042 491 148 98 39 9,129 836 693	-

### County of Hampden - Concluded.

						puen - Cond	Tudou.		
Cities	and	То	wns		Joseph E. Venne of Leominster, Democratic.	Herman Koepke of Pittsfield, So- cialist Labor.	Charles E. Fenner of Worcester, So- cialist.	Arthur H. Lowe of Fitchburg, Re- publican.	All Others.
Monson, Montgomery, Palmer, Russell, Southwick, SPRINGFIELD, Tolland, Wales, West Springfiel Westfield, Wilbraham, Total,	id,				407 7 816 47 45 7,542 11 21 978 1,487 106	2 3 8 8 - 84 - 7 10 - 202	14 14 4 1 869 - 63 45 1	. 861 44 1,358 282 268 21,328 32 132 2,407 2,967 280 46,734	- - - - - - - - - - -
					County of	Hampshire			
Amherst, Belehcrtown, Chesterfield, Cummington, Easthampton, Enfield, Goshen, Granby, Greenwich, Hadley, Hatfield, Huntington, Middlefield, Northampton, Pelham, Plainfield, Prescott, South Hadley, South Hadley, South Hampton, Ware, Ware, Ware, Ware, Williamsburg, Worthington, Total,					479 153 26 16 501 22 6 23 18 92 226 138 14 2,091 12 16 1 324 37 864 5 224 17	1 3 	3 3 1 2 64 4	1,446 388 127 158 1,785 256 66 160 111 299 289 280 280 1,539 231 1,661 115 409 132	
					County o	f Middlesex.			
Acton, Arlington, Ashby, Ashland, Ayer, Bedford, Belmont, Billerica, Boxborough, Burlington, Cambridge, Carlisle, Chelmsford, Concord, Dracut,				 	88 1,390 42 124 306 78 718 344 23 35 10,808 27 317 570 214	15 - 3 4 3 3 1 - - 90 - 7 1 5	2 116 9 9 28 5 58 53 - 7 825 - 49 16	704 5,302 168 572 587 408 3,077 990 81 229 16,289 138 1,452 1,518 736	

County of Middlesex — Concluded.

Cities	and To	owns			Joseph E. Venne of Leominster, Democratic.	Herman Koepke of Pittsfield, So- cialist Labor.	Charles E. Fenner of Worcester, So- cialist.	Arthur H. Lowe of Fitchburg, Re- publican.	All Others.
Dunstable, EVERETT, Framingham, Groton, Holliston, Hopkinton, Hudson, Lexington, Lincoln, Littleton, Littleton, Littleton, MALDEN, MARLBOROUGH Maynard, MEDFORD, MEROSE, Natick, North Reading Pepperell, Reading, Sherborn, Somerville, Stoneham, Stow, Sudbury, Townsend, Tyngsborough, Waltham, Wayland, Wattham, Wayland, Westford, Westford, Weston, Wilmington, Winchester, Woburn, Total,	· · · · · · · · · · · · · · · · · · ·				18 1,958 1,481 179 208 386 699 403 104 62 9,028 3,343 2,036 423 2,880 423 2,880 47 232 424 59 97 6,112 741 48 54 74 94 30 858 2,374 2,323 184 130 96 92 720 2,066	36 17 1 1 3 6 	1 397 84 5 10 16 31 19 2 2 472 615 107 120 439 81 44 231 1 4 4231 1 1 2 497 80 - 497 80 1 1 1 1 1 1 1 1 1 1 1 1 1	103 7,458 3,472 593 726 484 1,583 1,768 1,583 1,768 15,466 9,572 3,069 1,013 9,018 5,811 2,495 12,407 351 659 2,497 335 21,497 335 17,246 2,082 3,17 336 465 423 286 455 532 803 612 3,139 3,186 -156,634	
	•					Nantucket.			
						Nantucket,		<u> </u>	
Nantucket,		•	•	•	205		3	608	
Total,		•	•		205	-	3	608	-
					County	of Norfolk.			
Avon, Bellingham, Braintree, Brookline, Canton, Cohasset, Dedham, Dover, Foxborough, Franklin, Holbrook, Medfield,					197 154 513 3,052 840 209 999 65 166 473 196 108	1 	29 5 119 129 26 12 143 4 17 23 69	375 269 2,578 11,234 1,055 846 2,330 258 1,013 1,322 815 544	-

### County of Norfolk - Concluded.

					001		OIK — Coner			
Cities	and	Tov	wns.			Joseph E. Venuc of Leominster, Democratic.	Herman Koepke of Pittsfield, So- cialist Labor.	Charles E. Fenner of Worcester, So- cialist.	Arthur H. Lowe of Fitchburg, Re- publican.	All Others.
Medway, Millis, Millton, Needham, Norfolk, Norwood, Plainville, QUINCY, Randolph, Sharon, Stoughton, Walpole, Wellesley, Westwood, Weymouth, Wrentham, Total,						238 134 638 329 52 1,042 44 2,431 605 182 818 443 489 95 1,073 15,718	1 1 5 1 2 5 - 52 3 3 4 4 3 3 5 5 - 1 1 2 1 2 3 1 3 1 3 1 3 1 3 1 3 1 3 1 3	14 7 52 38 10 133 10 386 66 14 101 52 51 23 153 5 1,692	580 352 3,079 2,025 232 2,036 448 10,048 1,066 754 1,458 1,072 1,909 401 3,256 468 51,823	
						County	of Plymouth	•		
Abington, Bridgewater, BROCKTON, Carver, Duxbury, East Bridgewater, Halifax, Hanson, Hingham, Hull, Kingston, Lakeville, Marion, Marshfield, Mattapoisett, Middleboroug Norwell, Pembroke, Plymouth, Plympton, Rochester, Rockland, Scituate, Wareham, West Bridgew Whitman, Total,	h,					389 360 4,293 49 103 220 61 471 95 110 31 40 50 290 48 39 516 17 29 886 200 194 77 679 9,373	10 3 88 - - - - - 1 4 2 - - - 1 4 - - - - - - - - - - - - -	107 35 1,638 1 2 51 18 19 15 18 8 5 - 3 1 50 - 4 76 3 2 237 23 20 222 - 2,561	1,283 1,192 13,178 1451 879 136 598 4457 1,398 4457 1,398 441 572 250 306 489 446 1,993 409 273 2,436 133 159 1,728 756 790 667 2,013	
	-					County	of Suffolk.			
Boston, . CHELSEA, REVERE, . Winthrop,			:	:		62,513 2,008 2,020 1,011	853 41 17 3	8,179 676 555 132 9,542	95,033 4,539 3,991 4,525 108,088	-
Total,	٠	•		•		67,552	914	9,042	100,000	

#### County of Worcester.

Cities and Towns.    Cities and Towns.   Citie	County of Worcester.							
Atholo,	Cities and Towns.	Joseph E. Venne of Leominster, Democratic.	Herman Koepke of Pittsfield, So- cialist Labor.	Charles E. Fenner of Worcester, So- cialist.	Arthur II. Lowe of Fitchburg, Re- publican.	All Others.		
	Athol, Auburn, Barre, Berlin, Blackstone, Bolton, Boylston, Brookfield, Charlton, Clinton, Dana, Douglas, Dudley, FTITHBURG, Gardner, Grafton, Hardwick, Harvard, Holden, Hopedale, Hubbardston, Lancaster, Leicester, Leicester, Leicester, Lunenburg, Mendon, Millbury, Millbury, Millville, North Brookfield, Northbridge, Oakham, Oxford, Paxton, Petersham, Phillipston, Princeton, Royalston, Rutland, Shrewsbury, Southborough, Southbridge, Spencer, Sterling, Sturbridge, Spencer, Sterling, Sturbridge, Warren, West Brookfield, Warren, West Brookfield, Warren, West Brookfield, Southborough, Southbridge, Spencer, Sterling, Sturbridge, Spencer, Sterling, Sturbridge, Warren, West Brookfield, Westborough, Westminster, West Brookfield,	459 221 108 21 108 21 108 21 172 27 18 172 42 18 180 3,648 825 363 197 89 72 161 33 72 419 1,248 44 72 1,732 398 216 17 352 788 14 165 165 1661 535 1661 535 113 189 138 1438 428 259 749 39 86 437 39 86	2 4 4 - 1 1 1 1 1 5 - 4 2 8 8 1 3 1 2 - 4 4 2 1 2 1 2 1 1 2 0 5 2 - 2 2 1 1 - 2 2 6 6 5 1 1 1 1 1 3 3 4 4 1 1 4 1 1 - 6 6 1 3 3 1 7 4	35 14 11 3 4 1 5 2 15 427 190 8 3 1 1 1 2 15 427 190 8 3 1 1 2 1 1 1 2 1 3 4 1 1 1 1 2 1 3 1 1 1 1 1 1 1 1 1 1 1 1 1	2,120 872 330 437 214 241 507 883 2,315 155 388 484 6,858 2,633 1,232 679 679 3,506 426 426 427 428 1,677 767 119 181 83 1,527 1,677 1,711 1,711 1,835 2,830 2,939 1,171 1,711 1,711 1,711 1,711 1,711 1,711 1,711 1,711 1,711 1,712 1,723 1,729 1,720 1			
		1 32,002		=,000	02,500	!		

#### Aggregate of Votes.

Counties.	Joseph E. Venne of Leominster, Democratic.	Herman Koopke of Pittsfield, So- cialist Labor.	Charles E. Fenner of Worcester, So- cialist.	Arthur H. Lowe of Fitchburg, Re- publican.	All Others.
BARNSTABLE,	1,125	11	29	6,383	7
Berkshire,	10,956	113	704	20,138	
Bristol,	17,719	400	2,179	56,734	-
Dukes County,	150	2	3	1,013	
Essex,	30,562	569	6,076	95,057	_
Franklin,	2,543	42	242	9,931	-
HAMPDEN,	19,153	202	1,718	46,734	-
Hampshire,	5,305	28	286	13,174	-
Middlesex,	61,656	645	5,135	156,634	~
NANTUCKET,	205	-	3	608	-
Norfolk,	15,718	147	1,692	51,823	-
PLYMOUTH,	9,373	143	2,561	33,582	2
Suffolk,	67,552	914	9,542	108,088	-
WORCESTER,	34,664	365	2,097	81,239	_
TOTAL,	276,681	3,581	32,267	681,138	9

### Presidential Electors, District 4.

#### County of Barnstable.

Citie	s an	d To	wns		Arthur Gordon Webster of Worester, Dem- ocratic.	Joseph Jiskra of Milford, Social- ist Labor.	Adolph Wirkkula of Maynard, So- cialist.	Chandler Bullock of Worcester, Re- publican.	All Others.
Barnstable, Bourne, Brewster, Chatham, Dennis, Eastham, Falmouth, Harwich, Mashpee, Orleans, Provincetown Sandwich, Truro, Wellfleet, Yarmouth,					306 100 32 43 44 22 150 51 4 40 74 143 13 37 66	1 - 4 3 1 2	8 3 2 - 1 - 3 3 3 - 1 - 7 - 7 - 1	1,114 719 219 441 545 118 873 442 43 363 521 293 95 236 361	1
Total,					1,125	11	29	6,383	7

#### County of Berkshire.

				1	1	1	I	I .
Adams,				889	17	120	1.785	_
Alford,				32	12 -		36	-
Becket,				65	_	1	189	-
Cheshire,				133	1	4	231	-
Clarksburg,		٠		35		_	234	i –
Dalton, .	Ċ			505	1	20	877	_
Egremont				46			130	i -
Florida				4	_	2	50	i –
Great Barrington,	Ċ	· ·		$60\tilde{4}$	_	34	1,127	_
Hancock,	Ċ			20	-	-	95	-
Hinsdale	-			129	_	1	167	-
Lanesborough.				63	-	4	205	-
Lee				562	8	12	683	-
Lee, Lenox,				498	4	14	547	-
Monterey, .				22	_	2	65	-
Mount Washington			- 1	6	-	_	23	-
New Ashford, .	٠.			6	-	-	28	-
New Marlborough,				76	2	-	150	-
NORTH ADAMS.				1.847	28	141	3,489	-
Otis,			. 1	22	1	1	89	_
Peru,				16	-	-	27	-
Pittsfield, .				4,583	49	307	7,707	-
Richmond, .				37	-	4	140	-
Sandisfield.				19	- 1	3	60	-
Savov,				19	-	-	70	-
Sheffield, .				83	-	4	276	-
Stockbridge, .				194	-	18	421	-
Tyringham,				22	-	-	79	-
Washington.				7	-	1	58	-
West Stockbridge,				106	1	6	187	-
Williamstown, .				293	1	4	843	-
Windsor,				13	-	1	70	_
Total, .				10,956	113	704	20,138	_
		 			<u></u>	·	<u>'                                      </u>	<del>'</del>

#### County of Bristol.

					Odding	OI BIISCOI.			
Cities	and T	owns	١.		Arthur Gordon Webster of Worcester, Dem- ocratic.	Joseph Jiskra of Milford, Social- ist Labor.	Adolph Wirkkula of Maynard, So- cialist.	Chandler Bullock of Worcester, Re- publican.	All Others.
Acushnet, ATTLEBORO, Berkley, Dartmouth, Dighton, Easton, Fairhaven, Fairhaven, Freetown, Mansfield, North Attlebo Norton, Raynham, Rehoboth, Seekonk, Somerset, Swansea, TAUNTON, Westport,					79 858 21 72 42 417 206 8.166 8.32 285 3.949 690 67 18 28 53 145 47 2.511	4 18 2 3 2 5 8 147 4 152 14 - 2 2 2 1 3 3 3 4 152 14 - 2 2 2 2 2 3 4 152 152 164 175 175 175 175 175 175 175 175	14 162 5 43 1 55 36 508 32 947 139 6 8 6 15 8 6 15 8	374 4,191 189 786 513 1,297 1,595 15,943 275 1,440 18,039 2,142 667 320 391 581 701 556 6,118 616	
Total,					17,719	400	2,179	56,734	-
Chilmark, Edgartown, Gay Head, Gosnold, Oak Bluffs, Tisbury, West Tisbury,					21 24 10 32 42 21	- 1 - 1 -	1 - - - 2	61 246 40 35 242 298 91	- - - - -
Total,					150	2	3	1,013	-
A h						of Essex.		2.122	
Amesbury, Andover, Beverly, Boxford, Danvers, Essex, Georgetown, GLOUCESTER, Groveland, Hamilton, HAVERHILL, Ipswich, LAWRENCE, LYNN, Lynnfield, Manchester, Marblehead, Merrimac, Merthuen, Middleton, Nahant, Newbury, Newburyport					829 345 1,333 20 672 95 117 945 164 105 2,486 214 4,354 9,372 67 154 704 107 373 47 143 54 1,039	8 18 2 10  15 5 3 42 - 80 143 3 1 6 2 11 - 1 1	155 21 238 9 103 7 22 112 56 4 984 7 1,004 1,781 11 6 68 37 191 7 25 8	2,400 2,708 5,649 177 2,526 425 515 4,771 633 486 10,427 1,129 12,459 17,520 431 797 2,291 733 333 3,848 322 457 505 3,384	

#### County of Essex — Concluded.

				Co	ounty of Ess	ex — Conclud			
Cities	and	Towns	3.		Arthur Gordon Webster of Worcester, Dem- ocratic.	Joseph Jiskra of Milford, Social- ist Labor.	Adolph Wirkkula of Maynard, So- cialist.	Chandler Bullock of Worcester, Re- publican.	All Others.
North Andover Peabody, Rockport, Rowley, Salesbury, Salisbury, Saugus, Swampscott, Topsfield, Wenham, West Newbury,					378 1,975 113 81 3,140 78 515 399 24 46 74 30,562	4 36 3 	47 205 36 2 489 14 170 47 1 4 21	1,820 2,851 1,014 323 7,718 438 2,591 2,650 291 377 391	-
					County o	f Franklin.			r
Ashfield, . Bernardston, Buckland, Charlemont, Colrain, . Conway, . Deerfield, Erving, . Gill, . Greenfield, . Hawley, . Heath, . Leveent, . Leyden, . Monroe, . Monrague, . New Salern, . Northfield, . Orange, . Rowe, . Shelburne, Shutesbury, Sunderland, Warwick, . Wendell, . Whately .					50 27 90 30 45 58 101 66 57 867 8 9 11 1 8 4 4 566 26 26 261 8 65 7 7 31 28 18 40	- 1 	2 - 6 1 9 2 8 2 - 132 1 31 3 3 1 1 1 1 1 1	172 207 372 209 409 165 395 176 174 3,110 69 70 109 84 29 1,013 114 487 1,513 71 490 42 200 59 53 139	
Total,				.	2,343	42	242	8,931	
					County o	f Hampden.			
Agawam, . Blandford, Brimfield, Chester, . CHICOPEE, East Longmea Granville, Hampden, Holland, HOLYOKE, Longmeadow, Ludlow, .	:				249 27 40 50 1,682 77 34 36 4 5,032 159 296	2 - - 16 4 - - 60 3 3	19 - 6 11 199 6 - - 443 9 14	758 133 172 236 4,042 491 148 98 39 9,129 836 693	

County of Hampden - Concluded

				Cou	inty of Ham		cluded.		
Cities	and	i To	owns		Arthur Gordon Webster of Worcester, Dem- ocratic.	Joseph Jiskra of Milford, Social- ist Labor.	Adolph Wirkkula of Maynard, So- cialist.	Chandler Bullock of Worcester, Re- publican.	All Others.
Monson, Montgomery, Palmer, Russell, Southwick, Springfield, Tolland, Wales, West Springfie Westfield, Wilbraham, Total,	Id,				407 7 7 816 47 45 7,542 11 21 978 1,487 106	2 3 8 - 84 - 7 10 -	14 	861 44 1,358 282 268 21,328 32 132 2,407 2,967 280 46,734	
					County o	f Hampshir	e.		
Amberst, Belchertown, Chesterfield, Cummington, Easthampton, Enfield, Goshen, Granby, Greenwich, Haddley, Huntington, Middlefield, Northampton, Plainfield, Plainfield, Prescott, South Hadley, Southampton, Ware, Westhampton, Williamsburg, Worthington,					479 153 26 16 501 22 6 23 18 92 226 138 14 2,091 12 16 1 324 37 864 5 224 17 5,305	1 3  5  1 1  4  10  2 2  2 2 8	3 3 1 2 64  1 1 1 1 1  5  150  2 19  26  7 2 2 286	1,446 388 127 158 1,785 266 66 160 111 299 269 280 280 3,973 119 111 80 1,539 231 1,061 115 409 132	
					County of	Middlesex.			
Acton, Arlington, Arlington, Ashby, Ashland, Ayer, Bedford, Bellerica, Boxborough, Burlington, Cambridge, Carlisle, Chelmsford, Concord, Dracut,					88 1,390 42 124 306 78 718 344 23 35 10,808 27 317 570 214	- 15 - 3 4 2 3 1 - - 90 - 7 1 5	2 116 9 28 5 5 5 5 7 825 - 49 16 5	704 5,303 168 572 587 408 3,077 990 81 229 16,289 138 1,452 1,518 736	-

#### County of Middlesex - Concluded.

						1 4:		
Cities	and Tow	ns.		Arthur Gordon Webster of Worcester, Dem- ocratic.	Joseph Jiskra of Milford, Social- ist Labor.	Adolph Wirkkula of Maynard, So- cialist.	Chandler Bullock of Worcester, Re- publican.	All Others.
Dunstable, Everett, Everett, Framingham, Groton, Holliston, Holliston, Holliston, Lexington, Lincoln, Littleton, Lowell, Malden, Malden, Marlborode, Maynard, Medford, North Reading, Pepperell, Reading, Sherborn, Shirley, Somerville, Stoneham, Stow, Sudbury, Tewksbury, Townsend, Tyngsborough Wakefield, Waltham, Watertown, Wayland, Westford, Weston, Wilmington, Wilmington, Winchester, Woburn,	S,			18 1,958 1,481 179 208 386 699 403 104 62 9,028 3,343 2,936 423 2,880 956 1,864 3,689 47 232 424 59 97 6,112 741 48 58 48 58 858 2,374 2,323 184 130 96 96 61,656	36 17 1 1 1 1 3 6 - - 114 33 13 17 2 27 8 24 18 2 2 1 4 - - 18 6 6 - - 18 18 2 2 18 18 18 18 18 18 18 18 18 18	1 397 84 5 10 16 31 19 2 472 615 107 120 439 81 44 231 1 1 2 5 7 497 80 - 4 24 10 11 122 162 181 12 13 2 12 40 88 5,135	103 7,458 3,472 503 726 484 1,583 1,768 299 3,78 15,456 9,572 3,569 1,013 9,018 5,811 2,497 351 659 2,497 335 359 17,246 2,082 317 3465 423 4286 3,133 6,421 4,931 565 532 803 612 3,139 3,186 156,635	
				County of	Nantucket			
Nantucket,			.	205	-	3	608	_
Total,				205	-	3	608	
				County	of Norfolk.			
Avon, Bellingham, Braintree, Brookline, Canton, Cohasset, Dedham, Dover, Foxborough, Franklin, Holbrook, Medfield,				197 154 513 3,052 840 209 999 65 166 473 196 108	1 -9 14 15 1 6 2 -5 1	29 5 119 129 26 12 143 4 17 23 69 1	375 269 2,578 11,234 1,055 846 2,330 258 1,013 1,322 815 544	-

#### County of Norfolk — Concluded.

Cities and Towns							
Medway,	Cities and	Towns.	Arthur Gordon Webster of Worcester, Democratic.	Joseph Jiskra of Milford, Social- ist Labor.	Adolph Wirkkula of Maynard, So- cialist.	Chandler Bullock of Worcester, Re- publican.	All Others.
Abington, 389 10 107 1,283 — Bridgewater, 360 3 35 1,192 — Bridgewater, 4,293 88 1,638 13,178 — Carver, 49 — 1 169 — Duxbury, 103 — 2 451 — Duxbury, 103 — 2 451 — East Bridgewater, 220 6 51 879 — Halifax, 6 — 1 136 — Halifax, 70 1 18 598 — Hanover, 61 4 19 457 — Hanover, 61 4 19 457 — Hanson, 471 2 15 1,398 — Hull, 955 — 18 421 — 18 572 — 18 421 — 18 572 — 18 421 — 18 572 — 18 421 — 300 — 18 572 — 18 421 — 300	Millis, Milton, Needham, Norfolk, Norwood, Plainville, QUINCY, Randolph, Sharon, Stoughton, Walpole, Wellesley, Westwood, Weymouth, Wrentham,		134 698 329 52 1,042 44 2,431 605 182 818 443 489 95 1,073 73	1 5 1 2 5 5 5 2 3 4 3 3 5 5 7 3 5 5 7 7 7 7 7 7 7 7 7 7 7 7	7 52 38 10 133 10 386 66 14 101 52 51 23 153	352 3,079 2,025 232 2,036 448 10,048 1,066 754 1,458 1,072 1,909 401 3,256 468	
Abington, 389 10 107 1,283 — Bridgewater, 360 3 35 1,192 — Bridgewater, 4,293 88 1,638 13,178 — Carver, 49 — 1 169 — Duxbury, 103 — 2 451 — Duxbury, 103 — 2 451 — East Bridgewater, 220 6 51 879 — Halifax, 6 — 1 136 — Halifax, 70 1 18 598 — Hanover, 61 4 19 457 — Hanover, 61 4 19 457 — Hanson, 471 2 15 1,398 — Hull, 955 — 18 421 — 18 572 — 18 421 — 18 572 — 18 421 — 18 572 — 18 421 — 300 — 18 572 — 18 421 — 300							
Bridgewater, 360 3 35 1,192 BROCKTON, 4,293 88 1,638 13,178 Carver, 1 49 1 169 Duxbury, 103 2 451 BROCKTON, 103 2 451 BROCKTON, 103 2 451 BROCKTON, 103 2 159 1,598 Halfax, 6 1 188 598 Halifax, 70 1 188 598 Hanson, 61 4 19 457 Hanson, 61 4 19 457 Hingham, 471 2 15 1,398 Hingham, 471 2 15 1,398 Hull, 95 18 421 Kingston, 1110 1 8 572 Lakeville, 31 5 250 Lakeville, 31 5 250 Lakeville, 31 5 250 Marion, 40 3 366 Marshfield, 50 3 489 Marshfield, 50 3 489 Marshfield, 50 1 1 1 446 Middleborough, 290 4 50 1,993 Middleborough, 290 4 50 1,993 Pembroke, 39 1 4 273 Pembroke, 39 1 4 3 3 3 3 3 3 3 3 3 3 3 3 3 3 3 3 3 3	•		County o	f Plymouth.		•	
BOSTON,	Bridgewater, Brockton, Carver, Duxbury, East Bridgewater, Halifax, Hanover, Hanson, Hingham, Hull, Kingston, Lakeville, Marion, Marshfield, Mattapoisett, Middleborough, Norwell, Pembroke, Plymouth, Plympton, Rockester, Rockland, Scituate, Wareham, West Bridgewater, Whitman,		389 360 4,293 49 103 220 6 70 61 471 95 110 31 40 50 50 290 48 39 516 17 29 886 200 194 77 679	10 3 88 - - - - - - 1 4 2 - - 1 - - - 1 4 - - - - - - - - - - - - -	107 35 1,638 1 2 51 1 18 19 15 18 5 - 3 1 50 - 4 76 3 2 23 23 20 222	1,192 13,178 169 451 879 136 598 457 1,398 421 572 250 306 489 446 1,993 2,436 133 159 1,728 756 760 667 2,013	1
			 County	of Suffolk.	1	1	1
	Chelsea, .	: :	 62,513 2,008 2,020 1,011	41 17	676 555	4,539 3,991	-
Total,	Total, .		 67,552	914	9,542	108,088	1 -

#### County of Worcester.

Cities and Towns.	Arthur Gordon Webster of Worcester, Dem- ocratic.	Joseph Jiskra of Milford, Social- ist Labor.	Adolph Wirkkula of Maynard, So- cialist.	Chandler Bullock of Worcester, Re- publican.	All Others.
Ashburnham, Athol, Athol, Auburn, Barre, Berlin, Blackstone, Bolton, Blockstone, Bolton, Brookfield, Charlton, Clinton, Dana, Douglas, Dudley, Fircheure, Gardner, Grafton, Hardwick, Harvard, Holden, Hopedale, Hubbardston, Lancaster, Leicester, Leominster, Leominster, Milloury, Millville, Northbridge, Oakham, Oxford, Paxton, Petersham, Phillipston, Princeton, Rutland, Suthbridge, Suthon, Rutland, Shrewsbury, Southbridge, Suthon, Templeton, Upton, Uxbridge, Warren, West Brookfield, Warren, West Brookfield, Westbroough, West Brookfield, Westbroough, West Brookfield, Warren, West Brookfield, Westbroough, Westbrinster, Winchendon, Werden, Werde	101 459 221 108 21 529 27 17 172 70 1,479 42 118 180 3,648 825 363 197 89 161 33 72 161 134 44 44 72 1,733 398 236 167 17 352 132 788 14 165 165 1661 535 51 1661 535 51 1661 535 51 1661 535 51 1661 535 51 1661 535 51 17 388 288 428 299 749 86 437 33 888 428 259 749 86 437 33 883 14,365	7 2 4 4 2 - 4 1 1 15 - 4 28 13 1 2 2 - 4 4 2 12 11 20 5 5 2 - 2 2 - 2 2 - 2 2 6 5 5 1 1 1 - 1 1 3 3 4 4 1 1 1 4 4 1 1 1 6 6 1 3 3 174 364	55 35 114 111 3 4 115 2 6 127 190 427 190 8 3 1 1 9 9 6 6 3 1 1 82 4 4 1 04 2 8 3 37 8 5 5 10 4 6 6 7 11 2 2 1 1 6 7 7 1 1 6 7 7 1 1 6 7 7 1 1 7 1 7	465 2,120 872 552 330 437 214 241 507 383 2,315 1,55 388 484 6,558 2,633 1,232 409 337 680 839 254 492 235 1,682 1,682 1,682 1,682 1,682 1,682 1,682 1,682 1,682 1,682 1,682 1,682 1,682 1,683 1,527 1,67 119 181 83 194 208 245 1,171 385 299 441 2,157 1,171 385 329 441 2,157 1,171 385 329 441 2,157 1,171 385 329 441 2,157 1,171 385 329 441 2,157 1,171 385 329 441 2,157 1,171 385 329 481 2,157 3,132 3,29 30,322 81,239	
	52,002	1 352			

# $Presidential\ Electors,\ District\ 4--- Concluded.$

## Aggregate of Votes.

Counties.	Arthur Gordon Webster of Worcester, Dem- ocratic.	Joseph Jiskra of Milford, Social- ist Labor.	Adolph Wirkkula of Maynard, So- cialist.	Chandler Bullock of Worcester, Re- publican.	All Others.
BARNSTABLE, BERKSHIRE, BRISTOL. DUKES COUNTY, ESSEX, FRANKLIN, HAMPDEN, HAMPSHIRE, MIDDLESEX, NANTUCKET,	1,125 10,956 17,719 150 30,562 2,543 19,153 5,305 61,656 1,656 205 15,718	11 113 400 2 569 42 202 28 645 -	29 704 2,179 3 6,076 242 1,718 286 5,135 3 1,692	6,383 20,138 56,734 1,013 95,057 9,931 46,734 13,174 156,635 608 51,523	7
NORFOLK, PLYMOUTH, SUFFOLK, WORCESTER, TOTAL,	9,373 67,552 34,664 276,681	143 914 364 3,580	2,561 9,542 2,097 32,267	33,582 108,088 81,239 681,139	1 - 8

## Presidential Electors, District 5.

### County of Barnstable.

Cities and Towns.						Charles Francis Adams of Con- cord, Demo- cratic.	John MacKinnon of Lowell, So- cialist Labor.	Sylvester J. Mc- Bride of Water- town, Socialist.	Alfred C. Gaunt of Methuen, ke- publican.	All Others.
Barnstable, Bourne, Brewster, Chatham, Dennis, Eastham, Falmouth, Harwich, Mashpee, Orleans, Provincetown Sandwich, Truro, Wellfleet, Yarmouth,						306 100 32 43 44 22 150 51 4 40 74 143 13 37 66	1 	8 3 2 1 - 1 - 3 3 3 - 1 - 7 - 7	1,114 719 219 441 545 118 873 442 43 363 521 293 95 236 361	1
Total,						1,125	11	29	6,383	7

#### County of Berkshire.

Adams, Alford, Becket, Cheshire, Clarksburg, Dalton, Egremont, Florida, Great Barrington, Hancock, Hinsdale, Lanesborough, Lee, Lenox, Monterey, Mount Washington, New Ashford, New Marlborough,			889 32 65 133 35 505 46 604 20 129 63 562 498 22 6 6 76 1,847	17	120 - 1 4 - 20 - 2 34 - 1 4 12 14 2	1,785 36 189 231 234 877 130 50 1,127 95 167 205 683 547 65 23 28	
Sheffield,	: :		16 4,583 37 19 19 83 194 22 7 106 293 13	113	307 4 3 - 4 18 - 1 6 4 1	27 7,707 140 60 70 276 421 79 58 187 843 70	
iotai, .		· ·	10,956	113	704	20,138	-

## $Presidential\ Electors,\ District\ 5-- {\bf Continued}.$

#### County of Bristol.

					County	or Bristol.			
Cities	and :	<b>Fowns</b>	3.		Charles Francis Adams of Con- cord, Demo- cratic.	John MacKinnon of Lowell, So- cialist Labor.	Sylvester J. Mc- Bride of Water- town, Socialist.	Alfred C. Gaunt of Methuen, Re- publican.	All Others.
Acushnet, ATTLEBORO, Berkley, Dartmouth, Dighton, Easton, Fairhaven, Falt River, Freetown, Mansfield, New Bedford, North Attlebornorth Norton, Raynham, Rehoboth, Seekonk, Somerset, Swansea, TAUNTON, Westport,					79 858 21 72 42 417 206 8,166 32 285 3,949 690 67 18 28 53 145 47 2,511 33	4 18 2 2 3 2 5 8 147 4 152 14 2 2 2 2 1 32 2 2	14 162 5 43 1 55 36 508 32 947 139 6 8 6 15 8 15 18 10 10 10 10 10 10 10 10 10 10	374 4,191 189 786 513 1,297 1,595 15,943 275 1,440 18,039 2,142 667 320 391 581 701 556 6,118 6,118	
Total,		•	•	٠	17,719	400	2,179	56,734	-
Chilmark, Edgartown, Gay Head, Gosnold, . Oak Bluffs, Tisbury, . West Tisbury,			:		21 24 - 10 32 42 21	1 - 1 - 1 - 1 - 1 - 1 - 1 - 1 - 1 -	1 - - - 2 2	61 246 40 35 242 298 91	· -
Total,					150	2	3	1,013	-
						of Essex.			
Amesbury, Andover, Beverly, Boxford, Danvers, Essex, Georgetown, GLOUCESTER, Groveland, HAVERHILL, Ipswich, LAWRENCE, LYNN, LYNN, Marblehead, Merrimac, Merhuen, Middleton, Nahant, Newbury, Newburyyor					829 345 1,333 20 672 95 117 945 164 105 2,486 214 4,354 9,372 67 154 107 373 47 143 54 1,039	8 8 18 2 110 15 5 3 42 - 80 143 3 1 6 2 111 - 1 1 1 1 9	155 21 238 9 103 7 22 112 56 4 984 7 1,004 1,781 11 6 68 37 191 7 25 8	2,400 2,708 5,649 177 2,526 425 515 4,771 633 486 10,427 1,129 12,459 17,520 431 797 2,291 733 3,848 322 457 505 3,384	

#### County of Essex — Concluded.

County of Essex — Concluded.												
Cities	and	То	wns			Charles Francis Adams of Con- cord, Demo- cratic.	John MacKinnon of Lowell, So- cialist Labor.	Sylvester J. Mc-Bride of Water-town, Socialist.	Alfred C. Gaunt of Methuen, Re- publican.	All Others.		
North Andove PEABODY, Rockport, Rowley, Salem, Salisbury, Saugus, Swampscott, Topsfield, Wenham, West Newbury Total,						378 1,975 113 81 3,140 78 515 399 24 46 74	4 36 3 - 110 1 25 9 1 1 1 1	47 205 36 2 489 14 170 47 1 4 21	1,820 2,851 1,014 323 7,718 438 2,591 2,650 291 377 391 95,057			
						County o	of Franklin.					
Ashfield, . Bernardston, Buckland, . Charlemont, Colrain, . Conway, . Deerfield, Erving, . Greenfield, . Heath, . Leverett, . Leyden, . Monroe, . Montague, . New Salem, . Northfield, . Orange, . Rowe, . Shelburne, Shutesbury, Sunderland, . Warwick, . Wendell, . Warwick, .						50 27 90 30 45 58 101 66 57 867 8 4 566 26 62 261 8 65 7 31 28 18 40	1	2	172 207 372 209 409 165 395 176 174 3,110 69 70 109 84 29 1,013 114 487 1,513 71 490 42 200 59 53 139			
Total,	•	•	٠	•	•	2,543	42	242	9,931	-		
County of Hampden.												
Agawam, . Blandford, Brimfield, Chester, . CHCOPEE, East Longmea Granville, Hampden, Holland, Hollyoke, . Longmeadow, Ludlow, .				:		249 27 40 50 1,682 77 34 36 4 5,032 159 296	2 - - 16 4 - - - 60 3 3	19 -6 11 199 6 - - 443 9 14	758 133 172 236 4,042 491 148 98 39 9,129 836 693			

#### County of Hampden — Concluded.

Cities and Towns.	Charles Francis Adams of Con- cord, Demo- cratic.	John MacKinnon of Lowell, So- cialist Labor.	Sylvester J. Mc-Bride of Water-town, Socialist.	Alfred C. Gaunt of Methuen, Re- publican.	All Others.
Monson,	407	2	14	861	_
Montgomery,	7	2 3 8	1.7	44	-
Palmer,	816	8	14	1,358 282	-
Russell,	47	-	4	282	-
Southwick,	45		1	268	_
SPRINGFIELD,	7,542 11	84	869	21,328	-
Folland,	11	-	_	32	-
Vales,	21	7		132	_
Vest Springfield,	978		63	2,407	-
Vestfield,	1,487	10	45	2,967 280	-
Vilbraham,	106		<u>_</u>	280	
Total,	19,153	202	1,718	46,734	-

#### County of Hampshire.

	 			1	1	ī	1	1
Amherst				479	1	3	1,446	-
Belchertown, .				153	3	3	388	-
Chesterfield, .				26		1	127	-
Cummington, .				16	_	2	158	_
Easthampton, .			,	501	5	64	1,785	-
Enfield,		•		22		-	256	_
Goshen,				- 6	i _	_	66	_
Granby,		•		23	1	1	160	_
Greenwich,				18		ĺ	iii	
	:		•	92	_	_	299	
Hadley, Hatfield,				226	_		269	! _
				138		5	280	! _
Huntington, .				14	4		59	
Middlefield, .				2,091	10	150	3,973	
NORTHAMPTON,				12	10	100	119	
Pelham,				16	_	_	iii	
Plainfield, .				10	_	2	80	_
Prescott,				1	_			_
South Hadley,				324	2	19	1,539	_
Southampton, .				37	-	-	231	_
Ware,				864	2	26	1,061	_
Westhampton, .				5	_	_	115	-
Williamsburg, .				224	-	7	409	-
Worthington, .				17	-	2	132	-
, ,								
Total, .				5,305	28	286	13,174	-
=,							l	

#### County of Middlesex.

					1		ı	1		
Acton, .						88	_	2	704	-
Arlington,						1,390	15	116	5,302	_
Ashby, .						42	-	9	168	-
Ashland, .					.	124	3	9	572	_
Ayer, .						306	4	28	587	-
Bedford,	•				.	78	2	5	408	-
Belmont.	•					718	3	58	3,077	-
Billerica, .	•		•			344	i	53	990	-
Boxborough,	•	•		•	- 1	23		_	81	_
Burlington,	:	•	:	•	- :	35	_	7	229	-
		•				10,808	90	825	16,289	_
Cambridge, Carlisle, .		•			.	27	1 -	-	138	_
					.	317	7	49	1,452	_
Chelmsford,						570	l ;	16	1,518	_
Concord, .					•	214	1 2	5	736	
Dracut, .		•				214	"	,	100	_
							I	I	ı	

## $Presidential\ Electors,\ District\ 5-- {\bf Continued}.$

County of Middlesex — Concluded.

Cities and Towns	Charles Francis Adams of Con- cord, Demo- cratic.	John MacKinnon of Lowell, So- cialist Labor.	Sylvester J. Mc-Bride of Water-town, Socialist.	Alfred C. Gaunt of Methuen, Re- publican.	All Others.
Dunstable, Everett, Framingham, Groton, Holliston, Holliston, Hopkinton, Lexington, Littleton, Lowell, Malden, Malden, Maynard, Medford, M	18 1,958 1,481 179 208 386 699 403 104 62 9,028 3,343 2,036 423 2,956 1,864 3,689 47 232 424 59 97 6,112 741 48 54 74 94 30 858 2,374 2,323 184 130 96 92 720 2,066 61,656	36 17 1 1 3 6 	1 397 84 50 16 31 19 2 2 472 615 107 120 439 81 44 231 1 4 122 5 7 497 80 - 4 24 101 1122 1122 113 124 125 137 147 147 157 167 177 187 187 187 187 187 187 18	103 7,458 3,472 593 726 484 1,585 1,768 299 378 15,456 9,572 3,069 1,013 9,018 5,811 2,495 12,497 3351 6,59 2,497 3353 336 465 423 286 3,133 6,421 4,931 565 532 803 6,12 3,139 3,186 156,636	
	 County o	f Nantucket			
Nantucket,	 205	_	3	608	-
Total,	 205	_	3	608	-
	County	of Norfolk.			
Avon, Bellingham, Braintree, Brookline, Canton, Cohasset, Dedham, Dover, Foxborough, Franklin, Holbrook, Medfield,	197 154 513 3,052 840 209 999 65 166 473 196 108	1 -9 14 15 1 6 2 -5 1 -	29 5 119 129 26 12 143 4 17 23 69 1	375 269 2,578 11,234 1,055 - 846 2,330 258 1,013 1,322 815 544	

#### County of Norfolk - Concluded.

County of Noriolk — Concluded.												
Cities	and	l To	wns.			Charles Francis Adams of Con- cord, Demo- cratic.	John MacKinnon of Lowell, So- cialist Labor.	Sylvester J. Mc- Bride of Water- town, Socialist.	Alfred C. Gaunt of Methuen, Re- publican.	All Others.		
Medway, Milton, Milton, Miton, Moedham, Norfolk, Norwood, Plainville, Quincy, Randolph, Sharon, Stoughton, Walpole, Wellesley, Westwood, Weymouth, Wrentham, Total,						238 134 698 329 52 1,042 44 2,431 605 182 818 443 489 95 1,073 73	1 1 5 1 2 5 - 5 2 3 4 3 3 5 5 7 7 1 7 1 7 1 7 1 7 1 7 1 7 1 7 1 7	14 7 52 38 10 133 10 386 66 14 101 52 51 23 153 5	580 352 3,079 2,025 2,036 448 10,048 1,066 754 1,458 1,072 1,909 402 3,256 468			
						Causes a	f Diamenth					
						County o	f Plymouth					
Abington, Bridgewater, Brockron, Carver, Duxbury, East Bridgew: Halifax, Hanover, Hanover, Hanson, Hingham, Hull, Kingston, Lakeville, Marion, Marshfield, Mattapoisett, Middleboroug Norwell, Pembroke, Plympton, Rochester, Rockland, Scituate, Wareham, West Bridgew Whitman,	: : : : : : : : : : : : : : : : : : :					389 360 4,293 49 103 220 6 70 61 471 95 110 31 40 50 290 48 39 516 17 29 886 200 194 77 679 9,373	10 3 88  6  1 4 2 2  1 1 4  1 9  3 2  3 2 1 7	107 35 1,638 1 2 51 1 18 19 15 18 8 5 - - 3 1 50 - - 4 76 3 2 23 20 222	1,283 1,192 13,178 169 451 879 136 598 457 1,398 421 572 250 306 489 446 1,993 409 273 2,436 133 159 1,728 756 790 667 2,013	1		
						0	a & Gu et a 11-					
						County	of Suffolk.					
BOSTON, . CHELSEA, REVERE, . Winthrop,	:				:	62,513 2,008 2,020 1,011	853 41 17 3	8,179 676 555 132	95,033 4,539 3,991 4,525			
Total,					-	67,552	914	9,542	108,088			
						1	<u> </u>	<del> </del>				

#### County of Worcester.

		oddity of wordstor.											
Cities an	d Towns.		Charles Francis Adams of Con- cord, Demo- cratic.	John MacKinnon of Lowell, So- cialist Labor.	Sylvester J. Mc- Bride of Water- town, Socialist.	Alfred C. Gaunt of Methuen, Re- publican.	All Others.						
Ashburnham, Ashburnham, Athol, Auburn, Barre, Berlin, Blackstone, Bolton, Boylston, Boylston, Brookfield, Charlton, Clinton, Dana, Douglas, Douglas, Dudley, Fitchburg, Gardner, Grafton, Hardwick, Hardwick, Holden, Hopedale, Hubbardston, Lancaster, Leicester, Leominster, Lunenburg, Mendon, Milford, Millbury, Millville, North Brookfield, Northborough, Northborough, Northborough, Northbridge, Oakham, Oxford, Paxton, Petersham, Phillipston, Princeton, Royalston, Rutland, Shrewsbury, Southbridge, Spencer, Sterling, Sturbridge, Syencer, Sterling, Sturbridge, Warren, West Brookfield, Wester, West Brookfield, Western, Westerre, Winchendon, Worcester, Total,			101 459 221 108 221 108 227 17 172 70 1,479 42 118 180 3,648 825 197 72 161 33 72 161 33 72 11,248 44 72 1,248 44 72 1,32 398 236 197 398 236 107 398 236 107 398 236 108 109 109 109 109 109 109 109 109	7 2 4 2 2 4 2 4 4 1 1 1 5 - 4 4 2 8 3 1 3 1 2 2 4 4 2 2 2 6 5 5 1 1 1 2 0 6 5 5 1 1 1 1 3 3 4 4 1 1 4 1 1 6 6 1 3 3 1 7 4 4 3 6 4 4 1 7 4 4 1 7 6 6 1 7 7 7 7 7 7 7 7 7 7 7 7 7 7 7	5 35 14 11 3 4 11 5 2 6 127 190 8 3 1 1 9 9 6 6 3 1 1 82 4 4 1 1 1 2 1 2 1 1 1 1 1 1 1 1 1 1 1 1 1 1 1 1 1 1 1 1	465 2,120 872 552 330 437 214 241 507 383 2,315 388 46,538 2,335 1,332 409 254 492 409 3,806 235 1,682 1,673 379 3,806 235 1,677 767 119 181 83 1,420 241 208 245 245 285 280 329 441 2,157 1,771 385 329 441 2,157 1,771 385 329 441 2,157 1,771 385 329 441 2,157 1,771 385 329 441 2,157 1,771 385 329 441 2,157 1,771 385 329 441 2,157 1,771 385 329 441 2,157 1,771 385 329 441 2,157 1,771 385 329 441 2,157 1,771 385 329 441 2,157 1,771 385 329 441 2,157 1,771 385 329 329 329 30,822 31,229							
			,										

# $Presidential\ Electors,\ District\ 5-- {\bf Concluded}.$

#### Aggregate of Votes.

Counties.	Charles Francis Adams of Con- cord, Demo- cratic.	John MacKinnon of Lowell, So- cialist Labor.	Sylvester J. Mc- Bride of Water- town, Socialist.	Alfred C. Gaunt of Methuen, Re- publican.	All Others.
Barnstable, Berkshire,	 1,125 10,956	11 113	29 704	6,383 20,138	7
Bristol,	 . 17,719 . 150	400	2,179	56,734 1,013	_
Dukes County, Essex,	 30,562	569		95,057	_
ESSEX,	 2,543	42	6,076 242	9,931	-
HAMPDEN,	 19,153	202	1.718	46,734	-
Hampshire,	 5.305	28	286	13,174	-
Middlesex,	 . 61,656 . 205	645	5,135	156,636	-
NANTUCKET,	 . 205	_	3	608	-
Norfolk,	. 15,718	147	1,692	51,824	
PLYMOUTH,	9,373	143	1,692 2,561	33,582	1
Suffolk,	 67,552	914	9,542	108,088	-
WORCESTER,	 34,663	364	2,097	81,239	
TOTAL,	 . 276,680	3,580	32,267	681,141	8

### Presidential Electors, District 6.

#### County of Barnstable.

Citie	es ar	nd To	owns		Annie T. Dodge of Newburyport, Democratic.	Jeremiah P. Mc- Nally of Salem, Socialist Labor.	Parkman B. Flanders of Haverhill, Socialist.	Elihu Thomson of Swampscott, Re- publican.	All Others.
Barnstable, Bourne, Brewster, . Chatham, Dennis, Eastham, Falmouth, Harwich, Mashpee, Orleans, Provincetown Sandwich, Truro, Wellfleet, Yarmouth,	· · · · · · · · · · · · · · · · · · ·				306 100 32 43 44 22 150 51 4 40 74 143 13 37 66	1 - 4 - 3 3 1 1 - 2	8 3 2 2 1 1 3 3 3 3 1 7 7 7 1 1 1 1 1 1 1 1 1 1	1,114 719 219 441 545 118 873 442 43 363 521 293 95 236 361	1
Total,					1,125	11	29	6,383	7

#### County of Berkshire.

Adams, . Alford, .										
Alford, .					. 1	889	17	120	1,785	_
					. 1	32		-	36	_
Becket, .						65	_ '	1	189	_
Cheshire, .				Ċ	- 1	133	1	4	231	
Clarksburg,	·			Ţ.	٠,۱	35		-	234	
Dalton, .	•	•	•	•	٠ ا	505	1	20	877	_
Egremont,	·	•	•	•	.	46		20	130	_
Florida	•	•	•	•		4		2	50	_
Great Barring	rton	•	•	:	.	604	-	$3\overset{2}{4}$		-
Hancock, .	,0011,	•	•	•	.	20	- 1	94	1,127 95	_
Hinsdale,		•	•	•	. 1	129	- 1			_
Lanesborough		•	•	•	. 1	63	- 1	1	167	_
Lanesborougi	1,	•	•	•	•		-	4	205	-
Lee, Lenox, .	•	•	•	•	.	562	8	12	683	-
Mentana.		•	•			498	4	14	547	-
Monterey,	٠.	•			- 1	22	-	2	65	-
Mount Washi	ngton,				.	6	-	-	23	-
New Ashford	٠.	•			.	6	-	-	28	_
New Marlbor	ough,				.	76	2	-	150	-
NORTH ADAM					.	1,847	28	141	3,489	-
Otis, .					.	22	1	1	89	-
Perú, .					. 1	16	- 1	_	27	_
PITTSFIELD,						4,583	49	307	7,707	_
Richmond,						37			140	_
Sandisfield,						19	_	4 3	60	_
Savoy, .					: I	19	_	_	70	i _
Sheffield			Ĭ	Ĭ.		83	_	4	276	_
Stockbridge,				•		194	_	18	421	_
Tyringham,			Ĭ.			22	_	10	79	_
Washington,	i.	•	•	•	:	7		1	58	_
West Stockbr	døe	Ĭ.	•	•	:	106	1	6	187	_
Williamstown	gc,	•	•	:		293	1		843	_
Windsor, .		•	•	:		13	1	4	70	_
	•	•	•	•	• 1	19		1	70	
Total,						10,956	113	704	20,138	_

#### County of Bristol.

Cities and Towns.	Annie T. Dodge of Newburyport, Democratic.	Jeremiah P. Mc- Nally of Salem, Socialist Labor.	Parkman B. Flanders of Haverhill, Socialist.	Elihu Thomson of Swampscott, Re- publican.	All Others.
Acushnet, Artleboro, Berkley, Dartmouth, Dighton, Easton, Fairhaven, Fairhaven, Fatl River, Freetown, Mansfield, New Bedford, North Attleborough, Norton, Raynham, Rehoboth, Seekonk, Somerset, Swansea, TAUNTON, Westport, Total,	. 79 . 858 . 21 . 72 . 42 . 417 . 206 . 8,166 . 32 . 285 . 3,949 . 690 . 67 . 18 . 28 . 53 . 145 . 47 . 2,511 . 33	4 18 2 3 2 5 5 8 147 4 152 14 4 2 2 1 32 2 2 400	14 162 5 43 1 55 36 508 32 947 139 6 8 6 15 8 15 10 10 10 10 10 10 10 10 10 10	374 4,191 189 786 513 1,297 1,595 15,943 275 1,440 18,039 2,142 667 320 391 581 701 616	
Total,	. 17,719	400	2,179	56,734	-
Chilmark, Edgartown, Gay Head, Gosnold, Oak Bluffs,	21 . 24 	Dukes Coun	1	$\begin{array}{c} 61 \\ 246 \\ 40 \\ 35 \\ 242 \end{array}$	- - - - -
Tisbury,	32 42 21	1 -	2	298 91	
Total,	. 150	2	3	1,013	-
	Count	y of Essex.			
Amesbury, Andover, Andover, Beverly, Boxford, Danvers, Essex, Georgetown, Gloucesrer, Groveland, Hamilton, HAVERRILL, Ipswich, LAWRENCE, LYNN, Lynnfield, Manchester, Marblehead, Merrimac, Merthuen, Middleton, Nahant, Newbury, Newburyport,	\$29 345 1,333 20 672 95 117 945 164 105 2,486 214 4,354 9,372 67 154 704 107 373 47 143 54 1,039	8 8 8 18 2 10 15 5 5 3 42 80 143 3 1 6 2 11 - 1 1 1 1 1 1 1 1 1 1 1 1 1 1 1 1	155 21 238 9 103 7 22 112 56 4 984 7 1,004 1,781 11 6 6 8 37 191 7	2,400 2,708 5,649 177 2,526 4,25 515 4,771 633 486 10,427 1,129 12,459 17,520 431 797 2,291 797 2,293 3,848 322 457 505 3,384	

#### County of Essex — Concluded.

				С	ounty of Es	sex — Conclu	ded.		
Cities a	nd T	owns			Annie T. Dodge of Newburyport. Democratic.	Jeremiah P. Me- Nally of Salem, Socialist Labor.	Parkman B. Flanders of Haverhill, Socialist.	Elihu Thomson of Swampscott, Republican.	All Others.
North Andover, PEABODY, Rockport, Rowley, SALEM, Salisbury, Saugus, Swampscott, Topsfield, Wenham, West Newbury, Total,			:		378 1,975 113 81 3,140 78 515 399 24 46 74	4 36 3 - 110 1 25 9 1 1 1 1	47 205 36 2 489 14 170 47 1 4 21	1,820 2,851 1,014 323 7,718 438 2,591 2,650 291 377 391	
					County o	of Franklin.			
Ashfield, Bernardston, Buckland, Charlemont, Colrain, Colway, Deerfield, Erving, Gill, Greenfield, Hawley, Heath, Leverett, Leyden, Monroe, Montague, Northfield, Orange, Rowe, Shelburne, Shelburne, Shutesbury, Sunderland, Warwick, Warwick, Wendell, Whately,					50 27 90 30 45 58 101 66 57 867 8 9 11 8 4 4 566 26 62 261 8 65 7	1 - - 1 - 2 14 2 - - - - 18 - - - - 2 14 2 - - - - - - - - - - - - - - - - - -	2 -6 1 9 2 8 2 -132 1 	172 207 372 209 409 165 395 176 174 3,110 69 70 109 84 29 1,013 114 487 1,513 71 490 422 200 59 53 139	
Total, .	•	•		•	2,543	42	242	9,931	-
					County o	f Hampden.			
Agawam, Blandford, Brimfield, Chester, CHICOPEE, East Longmeado Granville, Hampden, Holland, Holtyoke, Longmeadow, Ludlow,					249 27 40 50 1,682 77 34 36 4 5,032 159 296	2 - - 16 4 - - 60 3 3	19 -6 11 199 6 - - 443 9 14	758 133 172 236 4,042 491 148 98 39 9,130 836 693	

### County of Hampden — Concluded.

					Jour	ty of Hamp	dell — Conen			
Cities	an	d To	owns	•		Annie T. Dodge of Newburyport, Democratic.	Jeremiah P. Mc- Nally of Salem, Socialist Labor.	Parkman B. Flanders of Haverhill, Socialist.	Elihu Thomson of Swampscott, Republican.	All Others.
Monson, Montgomery, Palmer, Russell, Southwick, Springfield, Tolland, Wates, West Springfie Westfield, Wilbraham, Total,	: : : : : : : : : : :					407 7 816 47 45 7,542 11 21 978 1,487 106	2 3 8 8 - - 84 - - 7 10 - - 202	14 - 14 4 1 869 63 45 1	861 44 1,358 282 268 21,328 32 132 2,407 2,967 280	
-						County of	Hampshire			
Amherst, Belchertown, Chesterfield, Cummington, Easthampton, Easthampton, Enfield, Goshen, Granby, Greenwich, Hadley, Hatfield, Huntington, Middlefield, NORTHAMPTON Pelham, Plainfield, Prescott, South Hadley, South Hadley, Ware, Westhampton, Williamsburg, Worthington,	· · · · · · · · · · · · · · · · · · ·					479 153 26 16 501 22 6 23 18 92 226 138 14 2,091 12 16 1324 37 864 5 224 17	1 3 	3 3 1 2 64 1 1 1 5 5 150 2 19 26 7 2 2 286	1,446 388 127 158 1,785 256 66 160 111 299 269 280 59 3,973 119 111 80 1,539 231 1,061 115 409 132	
						County o	f Middlesex.			
Acton, Arlington, Ashland, Ashland, Ayer, Bedford, Belmont, Billerica, Boxborough, Burlington, CAMBELIDGE, Carlisle, Chelmsford, Concord, Dracut,						88 1,389 42 124 306 78 718 344 23 35 10,808 27 317 570 214	- 15 - 3 4 2 3 1 - - 90 - 7 1 5	2 116 9 9 28 5 5 5 8 53 - 7 825 - 49 16 5	704 5,302 168 572 587 408 3,077 990 16,289 14,518 736	

 ${\bf County\ of\ Middlesex-Concluded.}$ 

Cities :	and To	wns.	Annie T. Dodge of Newburyport, Democratic.	Jeremiah P. Mc- Nally of Salem, Socialist Labor.	Parkman B. Flan- ders of Haver- hill, Socialist.	Elihu Thomson of Swampscott, Re- publican.	All Others.
Dunstable, EVERETT, Framingham, Groton, Holkinton, Holkinton, Hopkinton, Lexington, Littleton, Littleton, Lowell, MALDEN, MARLBOROUGH, MALDEN, MARLBOROUGH, MEDFORD, MELROSE, Natick, NewTon, North Reading Pepperell, Reading, Sherborn, Stoneham, Stow, Stoneham, Stow, Townsend, Tyngsborough, Wakefield, WALTHAM, WALTHAM, Waltham, Wayland, Westford, Westford, Westford, Westford, Wilmington, Wilmington, Winchester, WOBURN,			179 208 386 699 403 104 62 9.028 3.343 2.036 423 2.880	36 17 1 1 5 6 	1 397 84 5 10 16 29 19 19 2 2 472 615 107 120 439 81 44 231 1 4 12 5 7 7 497 80 - 4 24 10 122 162 181 12 13 2 2 12 40 88 5,133	103 7,458 3,472 593 726 484 1,583 1,768 299 3,782 3,069 1,013 9,018 5,811 2,495 12,407 335 6,59 2,497 335 17,246 2,082 3,133 6,421 4,931 565 532 803 6,421 4,931 565 532 803 3,138 6 156,634	
Total,			61,655	647	5,133	156,634	
			County o	f Nantucket			
Nantucket, .		•	 205	-	3	608	-
Total,			. 205	_	3	608	_
			 County	of Norfolk.			
Avon, Bellingham, Braintree, Brookline, Canton, Cohasset, Dedham, Dover, Foxborough, Franklin, Holbrook, Medfield,			197 154 513 3,052 840 209 999 65 166 473 196	1 - 9 14 15 1 6 2 - 5 1 -	29 5 119 129 26 12 143 4 17 23 69 1	375 269 2,578 11,234 1,055 846 2,330 258 1,013 1,322 815 544	

### County of Norfolk - Concluded.

Cities	and	Towns.		Annie T. Dodge of Newburyport Democratic.	Jeremiah P. Mc- Nally of Salem, Socialist Labor.	Parkman B. Flunders of Haverhill, Socialist.	Elihu Thomson of Swampscott, Re- publican.	All Others.
Medway, . Millis, . Miltion, . Niedham, Norfolk, . Norwood, Plainville, QUINCY, . Randolph, Sharon, . Stoughton, Walpole, . Wellesley, Westwood, Weymouth, Wrouth, Total,				238 134 698 329 52 1,042 44 2,431 605 182 818 443 489 95 1,073 73	1 1 5 1 2 5 5 5 5 2 3 3 4 4 3 3 5 5 3 5 5 7 7 7 8 7 8 7 8 7 8 7 8 7 8 7 8 7 8	14 7 52 38 10 133 10 386 66 14 101 52 51 23 153 5	580 352 3,079 2,025 232 2,036 448 10,048 1,066 754 1,458 1,072 1,909 402 3,256 468 	-
				County of	of Plymouth	•		
				1	1	1	1	1
Abington, Bridgewater, Brockton, Carver, Duxbury, East Bridgewa Halifax, Hanover, Hanover, Hanover, Hanson, Hull, Kingston, Lakeville, Marion, Marshfield, Mattapoisett, Middleborougi Norwell, Pembroke, Plymouth, Plympton, Rochester, Rockland, Scituate, Wareham, West Bridgewa Whitman Total,	h,			389 49 103 220 61 4711 95 110 31 40 50 50 290 48 39 516 17 29 886 200 194 77 679	10 3 888 	107 35 1,638 1 2 51 1 18 19 15 18 8 5 - - 3 1 50 - 4 76 3 2 237 22 237 22 22 22 22 22 22,561	1,283 1,192 13,178 169 451 879 136 598 457 1,398 421 572 250 306 489 446 1,993 409 2,436 133 159 1,728 756 790 667 2,013 33,582	
				County	of Suffolk.			
Boston, . CHELSEA, REVERE, . Winthrop,	:	: :	: :	62,513 2,008 2,020 1,011	853 41 17 3	8,179 676 555 132	95,033 4,539 3,991 4,525	- - - -

## County of Worcester.

Cities	and T	owns	•		Annie T. Dodge of Newburyport, Democratic.	Jeremiah P. Me- Nally of Salem, Socialist Labor.	Parkman B. Flanders of Haverhill, Socialist.	Elihu Thomson of Swampscott, Re- publican.	All Others.
Ashburnham, Athol, Athol, Auburn, Barre, Berlin, Blackstone, Bolton, Boylston, Brookfield, Charlton, Clinton, Dana, Douglas, Dudley, FirchBurg, Gardner, Grafton, Hardwick, Harvard, Holden, Hopedale, Hubbardston, Lancaster, Leicester, Leicester, Leicester, Leicester, Leicester, Leicester, Auncaster, Leicester, Linenburg, Mendon, Millbury, Millville, Northbridge, Northbridge, Oakham, Oxford, Paxton, Petersham, Petersham, Petersham, Petersham, Southborough, Southbridge, Spencer, Sterling, Sturbridge, Syencer, Sterling, Sturbridge, Warren, West Boylston, Templeton, Upton, Upton, Upton, Usbridge, Warren, West Brookfield Westborough, West Brookfield	idd, .				101 459 221 108 21 529 27 17 172 70 1,479 42 118 180 3,648 825 363 197 89 72 419 1,248 44 42 1,732 398 236 17 89 161 33 33 72 419 1,248 44 42 1,732 398 236 165 165 165 165 165 165 165 16	7 2 4 2 - 4 - 1 1 1 1 1 5 4 2 8 1 3 1 1 2 - 4 4 2 2 1 2 1 1 1 2 0 5 5 2 2 2 1 1 1 1 3 4 4 1 1 - 6 6 5 1 1 1 1 3 3 4 4 1 1 1 4 1 - 6 6 1 1 3 3 1 7 4 4 1 1 1 1 3 3 1 7 4 4 1 1 1 1 3 3 1 7 4 4 1 1 1 1 1 1 1 1 1 1 1 1 1 1 1 1	5 35 14 11 3 4 11 5 2 6 127 - 2 15 427 190 8 3 1 1 9 9 9 6 3 3 1 1 2 2 1 5 1 2 1 1 2 1 1 1 1 1 1 1 1 1	465 2,120 872 872 872 872 872 872 872 872 872 872	
Total,		٠	•	٠	34,663	365	2,097	81,239	-

## Aggregate of Votes.

Counties.		Annie T. Dodge of Newburyport, Democratic.	Jeremiah P. Mc- Nally of Salem, Socialist Labor.	Parkman B. Flanders of Haverhill, Socialist.	Elihu Thomson of Swampscott, Re- publican.	All Others.
BARNSTABLE,		1,125	11	29	6,383	7
Berkshire,		10,956	113	704	20,138	-
Bristol,		17,719	400	2,179	56,734	-
Dukes County, .		150	2	3	1,013	- I
Essex,		30,562	569	6,076	95,057	1
Franklin,		2,543	42	242	9,931	_
Hampden,		19,153	202	1,718	46,735	-
Hampshire,		5,305	28	286	13,174	-
MIDDLESEX,		61,655	647	5,133	156,634	-
NANTUCKET,		205		3	608	_
Norfolk,		15,718	147	1,692	51,824	-
Plymouth,		9,373	143	2,561	33,582	-
Suffolk,		67,552	914	9,542	108,088	-
Worcester,		34,663	365	2,097	81,239	
TOTAL,		276,679	3,583	32,265	681,140	8

## Presidential Electors, District 7.

## County of Barnstable.

Citie	Cities and Towns.				Abbie May Roland of Nahant. Democratic.	Fred E. Oelcher of Peabody, Socialist Labor.	Joseph Wallis of Beverly, Social- ist.	Marion Cowan Burrows of Lynn, Republi- can.	All Others.
Barnstable, Bourne, Brewster, Chatham, Dennis, Eastham, Falmouth, Harwich, Mashpee, Orleans, Provincetom Sandwich, Truro, Wellfleet, Yarmouth,	1,				306 100 32 43 44 22 150 51 4 40 74 143 13 37 66	1 	8 3 2 2 1 1 - 3 3 3 3 - 1 7 7 - 1 1	1,114 719 219 441 545 118 873 442 43 363 521 293 95 236 361	1 - - - - 2 2 - - - - - - - - - - - - -
Total,					1,125	11	29	6,383	7

## County of Berkshire.

Adams, .						889	17 .	120	1,785	-
Alford, .						32	-	-	36	-
Becket, .						65	-	1	189	-
Cheshire,						133	1	4	231	-
Clarksburg,						35	-	-	234	-
Dalton, .						505	1	20	877	-
						46	-	_	130	_
Florida.						4	_	2	50	_
Great Barringt	on.	,				604	_	34	1,127	-
						20	-	-	95	-
Hinsdale, .						129	-	1	167	_
Lanesborough,						63	_	4	205	-
Lee,			-			562	8	12	683	_
Lenox, .				Ċ		498	4	14	547	_
Monterey.				•		22		1 2	65	_
Mount Washin					•	6	_		23	_
New Ashford,				•	•	Ğ	_	_	28	_
New Marlboro				•	•	76	2	_	150	_
NORTH ADAMS			•	•	•	1,847	28	141	3,489	_
Otis, .		•		•		22	l i	1 1	89	_
Peru,				•		16			27	_
PITTSFIELD.		•	•	•		4,583	49	307	7,707	_
Richmond.			•	•	•	37	10	4	140	l _
Sandisfield,	•		•	•	•	19	_	3	60	
CI		•	•	•	•	19	_		70	_
	:		•	•	•	83	_	4	276	
Shellield, .		•	•			194	I	18	421	_
Stockbridge,	•	•		•		22	_	13	79	_
Tyringham,				•		22	_	-	58	-
Washington.						106	-	1		_
West Stockbrid		•					1 1	6	187	_
Williamstown,			•			293	1	4	843	-
Windsor, .	•	•	•	•		13		1	70	_
Total,						10,956	113	704	20,138	-
						<u> </u>	1	1		

## County of Bristol.

Cities and Towns.	Abbie May Roland of Nahant, Democratic.	Fred E. Oelcher of Peabody, Social- ist Labor.	Joseph Wallis of Beverly, Social- ist.	Marion Cowan Burrows of Lynn, Republi- can.	All Others.
Acushnet, ATTLEBORO, Berkley, Dartmouth, Dighton, Easton, Fairhaven, Fairhaven, FALL RIVER, Freetown, Mansfield, New Bedford, North Attleborough, Norton, Raynham, Rehoboth, Seekonk, Somerset, Swansea, TAUNTON, Westport, Total,	79 \$58 21 72 42 417 206 8,166 8,166 67 690 67 18 28 53 145 47 2,511 33 17,719	4 18 2 3 2 5 8 8 147 - 4 152 14 - 2 2 2 - 2 1 32 2 2 400	14 162 5 43 1 55 36 508 32 947 139 6 8 6 15 8 6 15 15 15 15 17 18 19 19 19 10 10 10 10 10 10 10 10 10 10	374 4,191 189 786 513 1,297 1,595 15,943 275 1,440 18,039 2,142 667 320 391 581 701 581 616 56,734	
	 1			1	
	 County of I	Oukes Coun	ty.		
Chilmark, Edgartown, Gay Head, Gosnold, Oak Bluffs, Tisbury, West Tisbury,	 21 24 - 10 32 42 21 	1 - 1 - 2	1 - - - 2 - 3	61 246 40 35 242 298 91	- - - - - -
Total, · · ·	 				
	Count	y of Essex.			
Amesbury, Andover, Beverly, Boxford, Danvers, Essex, Georgetown, Glovicester, Groveland, Hamilton, Haverhill, Ipswich, Lawrence, Lynn, Lynnfield, Manchester, Marblehead, Merrimae, Merrimae, Merhuen, Middleton, Nahant, Newbury, N	 \$29 345 1,333 672 95 117 945 164 105 2,486 2,144 4,354 9,372 67 154 704 107 373 47 143 54 1,039	8 8 8 18 2 10 15 5 3 42 80 143 3 1 6 2 11 1 1 1 19	155 221 238 9 103 7 7 222 112 56 4 984 7 1,781 11 6 68 37 191 7 25 8	2,400 2,708 5,649 177 2,526 425 515 4,771 633 486 10,427 1,129 12,459 17,520 431 796 2,291 733 3,848 322 457 505 3,384	

## County of Essex - Concluded.

Cities and	Towns		Abbie May Roland of Nahant,	Fred E. Oelcher of Peabody, Social- ist Labor.	Joseph Wallis of Beverly, Social- ist.	Marion Cowan Burrows of Lynn, Republi-	All Others.				
North Andover, PEABODY, Rockport, Rowley, SALEM, Salisbury, Saugus, Swampscott, Topsfield, Wenham, West Newbury,			113 81 3,140 78 515 399 24 46 74	110 1 25 9 1 1	47 205 36 2 489 14 170 47 1 4 21	1,820 2,851 1,014 323 7,718 438 2,591 2,650 291 377 391					
Total,			. 30,562	569	6,076	95,056	_				
County of Franklin.											
Ashfield, Bernardston, Buckland, Charlemont, Colrain, Conway, Deerfield, Erving, Gill, Greenfield, Hawley, Heath, Leverett, Leyden, Monroe, Montague, New Salem, Northfield, Orange, Shelburne, Shelburne, Shutesbury, Sunderland, Warwick, Wendell, Whately, Total,		:	50 27 90 30 45 58 101 66 57 867 8 9 11 8 4 566 26 26 261 8 65 7 31 28 18 40	1 	2 - 6 1 9 2 8 2 2 - 132 1 2 42 - 31 1 1 1 1 2 2 4 2	172 207 372 209 409 165 395 176 174 3,110 69 70 109 84 29 1,013 114 487 1,513 71 490 42 200 53 139					
			7			1	·				
			County	of <b>H</b> ampden	•	1	1				
Agawam,			. 249 . 27 . 40 . 50 . 1,682 . 77 . 34 . 36 . 4 . 5,032 . 159 . 296	2   16 4   60 3 3	19 6 11 199 6 - - - 443 9 14	758 133 172 236 4,042 491 148 98 39 9,128 836 693					

Total,

## Presidential Electors, District 7 — Continued.

#### County of Hampden - Concluded.

Cities	Cities and Towns.						Fred E. Oelcher of Peabody, Social- ist Labor.	Joseph Wallis of Beverly, Social- ist.	Marion Cowan Burrows of Lynn, Republi- can.	All Others.
Monson, Montgomery, Palmer, Russell, Southwick, SPRINGFIELD, Tolland, Wales, West Springfie Westfield, Wilbraham, Total,	:					407 7 816 47 45 7,542 11 21 978 1,487 106	2 3 8 8 - 84 - 7 10	14 -14 4 1 869  63 45 1	861 44 1,358 282 268 21,328 32 132 2,407 2,967 280 46,733	
						County of	Hampshire			
Amherst, Belchertown, Chesterfield, Cummington, Easthampton Enfield, Goshen, Granby, Greenwich, Hadley, Huntington, Middlefield, NORTHAMPTO Pelham, Plainfield, Prescott, South Hadley Southampton Ware, Westhampton Williamsburg, Worthington,	N,					479 153 26 16 16 501 22 6 23 18 92 226 135 14 2,091 12 16 1 324 37 864 5 224 17	1 3	3 3 1 2 64 - - 1 1 1 1 - 5 - 150 - 2 2 19 - 2 6 7 2 2 7	1,446 388 127 158 1,785 256 66 160 111 299 269 280 280 299 3,973 119 111 80 1,539 231 1,061 115 409	

#### County of Middlesex.

28

5,305

286

13,174

Acton, .				88	_	2	704	_
Arlington,				1,389	15	116	5,302	-
Ashby, .				42	_	9	168	-
Ashland, .				124	3	9	572	-
Ayer, .				306	4	28	587	-
Bedford, .			.	78	2	5	408	-
Belmont, .				718	3	58 53	3,077	-
Billerica, .				344	1	53	990	-
Boxborough,				23	-	-	81	-
Burlington,				35	-	7	229	_
CAMBRIDGE,				10,808	90	825	16,289	-
Carlisle, .				27	- 1	-	138	-
Chelmsford,				317	7	49	1,452	-
Concord, .				570	1	16 5	1,518	_
Dracut, .				214	5	5	736	-

County of Middlesex — Concluded.

Cities and Towns.	Abbie May Ro- land of Nahant, Democratic.	Fred E. Oelcher of Perbody, Social- ist Labor.	Joseph Wallis of Beverly, Social- ist.	Marion Cowan Burrows of Lynn, Republi- can.	All Others.
Dunstable, Everett, Framingham, Groton, Holliston, Hopkinton, Hudson, Lexington, Littleton, Lowell, Marlben, Marlben, Marlben, Marlben, Medprord, Medprord, Medprord, Medrord,	18 1,958 1,481 179 208 699 403 104 62 9,028 3,343 2,980 423 2,880 423 2,880 1,864 3,689 47 232 424 59 97 6,112 741 48 54 74 94 30 858 2,374 2,323 184 130 96 92 720 2,066 61,655	36 17 1 1 3 6 - 114 33 17 2 27 8 8 24 18 2 2 1 168 16 - 2 2 - 16 35 14 9 9 14 9 16 16 16 16 16 16 16 16 16 16 16 16 16	1 397 84 5 10 16 31 19 2 2 472 615 107 120 439 81 44 231 1 1 25 7 497 80 4 24 10 122 162 181 122 13 2 12 40 88 5 5,135	103 7,458 3,472 593 726 484 1,583 1,768 299 3,78 15,456 9,572 3,069 1,013 9,018 5,811 2,495 12,495 12,497 351 2,497 335 335 335 317 336 423 286 3,133 6,421 4,931 565 532 803 612 3,139 3,186	
	County o	f Nantucket	t.		
Nantucket,	205		3	608	
Total,	205	-	3	608	_
	County	of Norfolk.			
Avon, Bellingham, Braintree, Brookline, Canton, Cohasset, Dedham, Dover, Foxborough, Franklin, Holbrook, Medfield,	197 154 513 3,052 840 209 999 65 166 473 196 108	1 -9 14 15 1 6 2 -5 1	29 5 119 129 26 12 143 4 17 23 69 1	375 269 2,578 11,234 1,055 845 2,330 258 1,013 1,322 815 544	-

## County of Norfolk - Concluded.

					Co	anty of Nori	folk — Conel	uded.		
Cities	s and	l To	owns	•		Abbie May Roland of Nahant, Democratic.	Fred E. Oelcher of Peabody, Social- ist Labor.	Joseph Wallis of Beverly, Socialist.	Marion Cowan Burrows of Lynn, Republi- can.	Ail Others.
Medway, Millis, Millis, Millis, Millis, Millis, Millis, Mordham, Norfolk. Norwood, Plainville, QUINCY, Randolph, Sharon, Stoughton, Walpole, Welsely, Westwood, Weymouth, Wrentham, Total,						238 134 698 329 52 1,042 44 2,431 605 182 818 443 489 95 1,073 73	1 1 1 2 5 5 - 52 3 3 4 3 3 5 5 -	14 7 52 38 10 133 10 386 66 14 101 52 51 23 153 153 5 1,692	580 352 3,079 2,025 232 2,036 448 10,048 1,066 754 1,438 1,072 1,909 402 3,256 468 51,823	-
						County o	f Plymouth			
Abington, Bridgewater, Bridgewater, Brockton, Carver, Duxbury, East Bridgew Halifax, Hanson, Hanson, Hingham, Hull, Kingston, Lakeville, Marion, Marshfield, Mattapoisett, Middleboroup Norwell, Pembroke, Plympton, Rochester, Rockland, Scituate, Wareham, West Bridgew Whitman, Total,	; ; ; ; ; ;					389 360 4,293 49 103 220 6 70 61 471 95 110 50 290 48 39 516 17 29 886 2 0 194 77 679 9,373	10 3 88 - - 6 - 1 4 2 - 1 - - 1 4 4 - - - 1 - - - 1 4 4 - - - - - - - - - - - - -	107 35 1,638 1 2 51 1 18 19 15 18 8 5 - 4 76 6 3 2 237 23 20 222 2,561	1,283 1,192 13,178 169 451 - 879 136 598 457 1,398 421 572 250 306 489 446 1,993 273 2,436 133 159 1,728 756 756 756 790 667 2,013	
						County	of Suffolk.			
Boston, . Chelsea, Revere, . Winthrop,	:	:		:	:	62,513 2,008 2,020 1,011	853 41 17 3	8,179 676 555 132	95,033 4,539 3,991 4,525	- -
Total,						67,552	914	9,542	108,088	-

## County of Worcester.

		County of	Worcester.			
Cities and	Towns.	Abbie May Roland of Nahant, Democratic.	Fred E. Oelcher of Peabody, Social- ist Labor.	Joseph Wallis of Beverly, Socialist.	Marion Cowan Burrows of Lynn, Republi-	All Others.
Ashburnham, Athol, Athol, Auburn, Barre, Berlin, Biackstone, Bolton, Boylston. Brookfield, Charlton, Clinton, Donglas, Dougles, Firchburg, Gardner, Grafton, Hardwick, Harvard, Holden, Hopedale, Hubbardston, Lancaster, Leicester, Leicester, Leicester, Lensuinster, Lunenburg, Mendon, Millbury, Millville, New Braintree, North Brookfield, Northbridge, Oakham, Oxford, Paxton, Petersham, Phillipston, Princeton, Royalston, Rutland, Southbridge, Southbridge, Southbridge, Sutthoridge, Syen er, Sterling, Sturbridge, Sutton, Templeton, Upton, Uxbridge, Warren, West Brookfield, Westborough, Westminster, Winchendon, Westminster, Winchendon, Workester,		383 14,365	7 2 4 4 2 - 4 4 - 1 1 15 4 4 28 13 1 1 2 - 4 4 2 2 12 1 1 1 20 5 5 2 - 2 2 1 1 1 1 1 1 1 1 1 1 1 1 1 1	5 35 114 111 3 3 4 4 1 1 5 2 6 6 127 2 155 427 190 8 8 3 1 1 9 9 6 6 3 3 1 1 82 2 4 4 7 104 8 8 37 7 8 5 5 10 4 4 6 6 7 1 1 2 2 7 16 6 7 7 1 6 6 7 7 1 1 2 9 5 6 4 7 7 1 6 6 7 7 1 1 2 9 5 6 4 7 7 1 6 6 7 7 1 1 2 9 5 6 4 7 7 1 6 6 7 7 1 1 2 9 5 6 4 7 7 1 6 6 7 7 1 1 2 9 5 6 4 7 7 1 1 1 2 9 5 6 4 7 7 1 1 1 2 9 5 6 4 7 7 1 1 1 2 9 5 6 4 7 7 1 1 1 1 2 9 5 6 4 7 7 1 1 1 1 1 1 1 1 1 1 1 1 1 1 1 1 1	465 2,120 2,120 552 330 437 214 241 507 383 2,315 155 388 484 6,858 2,633 1,232 409 337 680 839 254 492 680 426 235 1,682 1,673 3,806 426 235 1,682 1,673 1,673 1,673 1,673 1,673 1,673 1,673 1,673 1,673 1,673 1,673 1,673 1,673 1,673 1,171 1,	
rotat, .		04,000	1 001	2,00	0.,200	<u> </u>

## Aggregate of Votes.

Counties.	Abbie May Roland of Nahant, Democratic.	Fred E. Oelcher of Peabody, Social- ist Labor.	Joseph Wallis of Beverly, Socialist.	Marion Cowan Burrows of Lynn, Republi- can.	All Others.
Barnstable,	1,125	11	29	6,383	7
Berkshire,	10,956 17,719	113	$\frac{704}{2,179}$	20,138 56,734	_
Bristol,	150	$\frac{400}{2}$	2,179	1,013	_
Essex,	30,562	569	6,076	95,056	_
Franklin,	2,543	42	242	9,931	_
HAMPDEN,	19,153	202	1,718	46,733	_
Hampshire,	5,305	28	286	13,174	_
Middlesex,	61,655	645	5,135	156,634	-
NANTUCKET,	205		3	608	-
Norfolk,	15,718	147	1,692	51,823	-
Plymouth,	9,373	143	2,561	33,582	2
Suffolk,	67,552	914	9,542	108,088	_
Worcester,	34,663	364	2,097	81,238	
Total,	276,679	3,580	32,267	681,135	9

## Presidential Electors, District 8.

## County of Barnstable.

Citie	s an	d To	owns		Charles W. Eliot of Cambridge, Democratic.	John W. Aiken of Wakefield, So- cialist Labor.	George E. Roewer, Jr., of Belmont, Socialist.	William H. Lewis of Cambridge, Republican.	All Others,
Barnstable, Bourne, Brewster, Chatham, Dennis, Eastham, Falmouth, Harwich, Mashpee, Orleans, Provincetown Sandwich, Truro, Wellfleet, Yarmouth,					306 100 32 43 44 22 150 51 4 40 74 143 13 37 66	1 - 4 3 1 2 2	8 3 2 - 1 3 3 3 - 1 7 7 1 1	1,114 719 219 441 545 118 873 442 43 363 521 293 95 236	1
Total,					1,125	11	29	6,383	7

#### County of Berkshire.

Adams, .						889	17	120	1,785	-
Alford, .						32	_	_	36	_
Becket, .						65	<b>~</b>	1	189	-
Cheshire, .						133	1	4	231	_
Clarksburg,						35	_	_	234	
Dalton, .						505	1	20	877	
Egremont,						46			130	-
Florida, .						4	_	2	50	-
Great Barring					·	604	_	34	1,127	_
Hancock, .		i				20	_	-	95	
Hinsdale,						129	_	1	167	_
Lanesborough						63	_	4	205	_
Lee	•,	Ĭ			· ·	562	8	$1\overline{2}$	683	_
Lee, Lenox, .					•	498	4	14	547	_
Monterey,			Ţ.	Ċ	·	22		2	65	_
Mount Washi	noton	•	•	•	•	- 6	_		23	_
New Ashford		,	•	•	•	6		_	28	_
New Marlbor	niieh	•	•	•	•	76	2	_	150	
NORTH ADAM	ie	•	•	•	:	1,847	$2\overline{8}$	141	3,489	_
Otis, .			•	•	•	22	ĩ	1 1	89	_
Peru, .	•	•	•	. *	•	16	_	_	27	_
PITTSFIELD.	•	•	•	•	•	4,583	49	307	7,707	_
Richmond,			:		•	37	10	4	140	_
Sandisfield,	•				•	19	_	3	60	
Savoy, .			:		•	19	_		70	
Sheffield, .					•	83		4	276	_
Stockbridge,	•	•	•	•	•	194		18	421	_
Tyringham,	•	•	•	•	•	22	1 -	10	79	
Washington,	•	•	•	•		7	_		58	_
West Stockbr	idao	•	•	•		106	1	6	187	_
Williamstown	iage,	•		:	•	293		1 4	843	_
Windsor, .	, .	•	•		•	13	] 1	4	70	_
windsor, .	•	•	•	٠		13	_	1	10	_
Total,						10,956	113	704	20,138	-
Total,	•	٠		٠		10,956	113	704	20,138	

# $Presidential\ Electors,\ District\ S-- {\bf Continued}.$

## County of Bristol.

Citie	s and	Tow	ns.			Charles W. Eliot of Cambridge, Democratic.	John W. Aiken of Wakefield, So- cialist Labor.	George E. Roewer, Jr., of Belmont, Socialist.	William H. Lewis of Cambridge, Republican.	All Others.
Acushnet, Attleboro, Berkley,	:	:	:	:		79 858 21	4 18 2	14 162 5	374 4,191 189	
Dartmouth, Dighton, . Easton, .	:	:	:	:		72 42 417	2 3 2 5	43 1 55	786 513 1,297	_
Fairhaven,	•		:	•	- 1	206	8	36	1,595	_
FALL RIVER,	•			:	:	8.166	147	508	15,943	_
Freetown,			:	Ċ	- :	32		3	275	-
Mansfield,			:	:		285	4	32	1,440	-
NEW BEDFOR	RD.		:			3,949	152	947	18,039	-
North Attleb	orougl	i.			. 1	690	14	139	2,142	-
Norton, .					.	67		6	667	-
Raynham,						18	2	8	320	_
Rehoboth,						28	$\frac{2}{2}$	. 6	391	_
Seekonk, .						53	- !	15	581	_
Somerset,					.	145	2	8 5	701	-
Swansea, .					.	47	1	5	556	_
TAUNTON,						2,511	32	184	6,118	
Westport,						33	2	2	616	-
Total,						17,719	400	2,179	56,734	_
01.2							Oukes Count		0.1	<u> </u>
						21	-	1	61	
Edgartown,		:	:	:	:		-		246	
Edgartown, Gay Head,	:	:	:	:		21 24	- - 1	1	246 40	
Edgartown, Gay Head, Gosnold, .	:	:	:	:	:	21 24 - 10	-	1	246 40 35	
Edgartown, Gay Head, Gosnold, . Oak Bluffs,	:	:		:		21 24 - 10 32	- 1 -	1 - - -	246 40 35 242	
Edgartown, Gay Head, Gosnold, . Oak Bluffs, Tisbury, .					:	21 24 - 10	- 1	1 - - -	246 40 35	-
Chilmark, Edgartown, Gay Head, Gosnold, . Oak Bluffs, Tisbury, . West Tisbury		· · · · · · · · · · · · · · · · · · ·		: : : : : : : : : : : : : : : : : : : :		21 24 - 10 32 42	- 1 - - 1	1 - - -	246 40 35 242 298	
Edgartown, Gay Head, Gosnold, . Oak Bluffs, Tisbury, . West Tisbury				•		21 24 - 10 32 42 21	1 - 1	1 - - - 2 2	246 40 35 242 298 91	
Edgartown, Gay Head, Gosnold, Oak Bluffs, Tisbury, West Tisbury  Total,  Amesbury,		: : : : : : : : : : : : : : : : : : : :				21 24 	- 1 - 1 - 1 - 2 y of Essex.	1	246 40 35 242 298 91 1,013	
Edgartown, Gay Head, Gosnold, . Oak Bluffs, Tisbury, . West Tisbury  Total,  Amesbury, Andover, .	· · · · · · · · · · · · · · · · · · ·	:				21 24 -10 32 42 21 150 County	1 - 1 - 2 y of Essex.	1 2 3 3	246 40 35 242 298 91 1,013	
Edgartown, Gay Head, Gosnold, . Oak Bluffs, Tisbury, . West Tisbury  Total,  Amesbury, Andover, .	; ; ; ;			:		21 24 10 32 42 21 150 County	1 - 1 - 2 y of Essex.	1 2 3 3 155 21 238	246 40 35 242 298 91 1,013	-
Edgartown, Gay Head, Gosnold, . Oak Bluffs, Tisbury, . West Tisbury  Total,  Amesbury, Andover, . BEVERLY, BEVERLY, BOXGORd, .	;;;;;;;;;;;;;;;;;;;;;;;;;;;;;;;;;;;;;;					21 24 -10 32 42 21 150 County 829 345 1,333	1 - 1 - 2 y of Essex.	1 2 3 3 155 21 238 9	246 40 35 242 298 91 1,013	-
Edgartown, Gay Head, Gosnold, Oak Bluffs, Tisbury, West Tisbury  Total,  Amesbury, Andover, BEVERLY, BOXford, Danvers,						21 24 -10 32 42 21 150 County 829 345 1,333 20 672	1 - 1 - 2 4 5 8 8 18 2 10	1 2 3 3 155 21 238 9 103	246 40 35 242 298 91 1,013	-
Edgartown, Gay Head, Gosnold, Oak Bluffs, Tisbury, West Tisbury  Total,  Amesbury, Andover, Beverly, Boxford, Danvers, Essex,						21 24 10 32 42 21 150 County 829 345 1,333 20 672 95	7 of Essex.	1 2 3 3 3 3 3 3 3 3 3 3 3 3 3	246 40 35 242 298 91 1,013 2,400 2,708 5,649 177 2,526 425	-
Edgartown, Gay Head, Gosnold, Oak Bluffs, Tisbury, West Tisbury  Total,  Amesbury, Andover, BEVERLY, Boxford, Danvers, Essex, Georgetown,						21 24 -10 32 42 21 150 County 829 345 1,333 20 672 95	7 of Essex.  8 8 8 18 2 10 -	1	246 40 35 242 298 91 1,013 2,400 2,708 5,649 177 2,526 425 515	-
Edgartown, Gay Head, Gosnold, Oak Bluffs, Tisbury, West Tisbury  Total,  Amesbury, Andover, Boxford, Danvers, Essex, Georgetown, Gloucester,						21 24 10 32 42 21 150 County 829 345 1,333 20 672 95 117 945	1 - 1 - 2 2 5 5 18 2 10 - 15	1 2 3 3 155 21 238 9 103 7 22 2112	246 40 35 242 298 91 1,013 2,400 2,708 5,649 177 2,526 425 5,157 4,771	-
Edgartown, Gay Head, Gosnold, . Oak Bluffs, Tisbury, . West Tisbury  Total,  Amesbury, Andover, . BEVERLY, BOXOFOR, . Georgetown, GLOUCESTER, GLOUCESTER, Groveland,						21 24 -10 32 42 21 150 County 829 345 1,333 20 672 95 117 945	7 of Essex.  8 8 18 2 10 15 5	1 2 3 3 155 21 238 9 103 7 7 22 112 56	246 40 35 242 298 91 1,013 2,400 2,708 5,649 177 2,526 4,771 633	-
Edgartown, Gay Head, Gosnold, . Oak Bluffs, Tisbury, . West Tisbury  Total,  Amesbury, Andover, . Beverly, Boxford, . Danvers, . Essex, Goorgetown, GLOUCESTER, Groveland, Hamilton,						21 24 -10 32 42 21 150 County 829 345 1,333 20 672 95 117 945 164 105	7 of Essex.  8 8 8 8 18 2 10 15 5 3	1 2 3 3 155 21 238 9 103 7 222 112 56 4	246 40 35 242 298 91 	-
Edgartown, Gay Head, Gosnold, Oak Bluffs, Tisbury, West Tisbury  Total,  Amesbury, Andover, Boxford, Danvers, Georgetown, Gloucester, Groveland, Hamilton, Hayerhill,						21 24 	7 of Essex.  8 8 18 2 10 15 5	1 2	246 40 35 242 298 91 	-
Edgartown, Gay Head, Gosnold, . Oak Bluffs, Tisbury, . West Tisbury  Total,  Amesbury, Andover, . BEVERLY, BOXford, . Danvers, . Essex, Georgetown, GLOUCESTER, GTOVELAND, HAVERHILL, HOSWICH, LISWICH, L						21 24 -10 32 42 21 150 County 829 345 1,333 20 672 915 1945 164 105 2,486 214	7 of Essex.  8 8 8 8 18 2 10 15 5 3	1	246 40 35 242 298 91 1,013 2,400 2,708 5,649 177 2,526 425 515 4,771 633 486 10,427 1,129	-
Edgartown, Gay Head, Gosnold, . Oak Bluffs, Tisbury, . West Tisbury  Total,  Amesbury, Andover, . Beverly, Boxford, . Danvers, . Georgetown, Gloucester, Groveland, Hamilton, Haverhill, pswich, Lawkennee,						21 24 -10 32 42 21 150 County 829 345 1,333 20 672 917 945 164 105 2,486 2,486 4,354 9,372	7 of Essex.  8 8 8 2 10 - 15 5 3 42	1 2	246 40 35 242 298 91 1,013 2,400 2,708 5,649 177 2,526 4,771 633 486 10,427 1,129 12,459 17,520	-
Edgartown, Gay Head, Gosnold, Oak Bluffs, Tisbury, West Tisbury  Total,  Amesbury, Andover, Beverly, Boxford, Danvers, Georgetown, GLOUCESTER, Groveland, Hamilton, HAVERHILL, Ipswich, LAWRENCE, LYNN,				:		21 24 -10 32 42 21 150 County 829 345 1,333 20 672 915 1945 164 105 2,486 214	7 1 1 - 1 2 2 5 10 10 1 15 5 5 3 42 - 80	1 2	2,400 2,400 2,400 2,708 5,649 1,77 2,526 425 5,15 5,15 4,771 633 486 10,427 1,129 12,459 17,520 431	-
Edgartown, Gay Head, Gosnold, Oak Bluffs, Tisbury, West Tisbury  Total,  Amesbury, Andover, Beverly, Boxford, Danvers, Georgetown, GLoucester, Groveland, Hamilton, Haverhill, Ipswich, Lawrence, Lynnfield, Manchester,				:		21 24 -10 32 42 21 150 County 829 345 1,333 20 672 917 945 164 105 2,486 2,486 4,354 9,372	7 of Essex.  8 8 8 18 2 10 15 5 3 42 80 143	1	246 40 35 242 298 91 	-
Edgartown, Gay Head, Gosnold, Oak Bluffs, Tisbury, West Tisbury  Total,  Amesbury, Andover, Beverly, Boxford, Danvers, Georgetown, GLoucester, Groveland, Hamilton, Haverhill, Ipswich, Lawrence, Lynnfield, Manchester,				:		21 24 10 32 42 21 150 County 829 345 1,333 20 672 95 117 945 164 165 2,486 4,354 9,372	7 of Essex.  8 8 8 8 8 18 2 10 15 5 3 42 - 80 143 3 1 6	1	2,400 2,400 2,708 5,649 1,77 2,526 425 5,649 1,77 2,526 425 5,15 4,771 633 486 10,427 1,129 12,459 17,520 431 797 2,291	-
Edgartown, Gay Head, Gosnold, . Oak Bluffs, Tisbury, . West Tisbury  Total,  Amesbury, Andover, . Beverly, Boxford, . Danvers, . Georgetown, Gloucester, Groveland, HAVERHILL, Ipswich, . LAWRENCE, LYNN, LLYNN, Manchester, Marblehead, Merrimae, Mer				:		21 24 10 32 42 21 150 County 829 345 1,333 20 672 95 117 945 164 164 214 4,354 9,372 67 154 704 705	7 of Essex.  8 8 18 2 10	1	246 40 35 242 298 91 1,013 2,400 2,708 5,649 177 2,526 425 515 4,771 633 425 1,129 12,459 17,520 431 797 2,291 733	-
Edgartown, Gay Head, Gosnold, . Oak Bluffs, Tisbury, . West Tisbury  Total,  Amesbury, Amesbury, Beverly, Boxford, . Danvers, . Essex, Georgetown, GLOUCESTER, Groveland, HAVERHILL, Ipswich, . LAWRENCE, LYNN, Lynnfield, Marblehead, Metrinae, Methern,				:		21 24 -10 32 42 21 150 County 829 345 1,333 20 672 915 117 945 164 105 2,486 4,354 9,372 67 154 704 107 373	7 of Essex.  8 8 8 8 8 18 2 10 15 5 3 42 - 80 143 3 1 6	1	246 40 35 242 298 91 1,013 2,400 2,708 5,649 177 2,526 4,25 515 4,771 633 4,771 638 10,427 1,129 12,459 17,520 431 797 2,291 733 3,848	-
Edgartown, Gay Head, Gosnold, . Oak Bluffs, Tisbury, . West Tisbury  Total,  Amesbury, Andover, . Beverly, Boxford, . Danvers, . Essex, . Georgetown, Haverhill, Ipswich, . Lawrence, Lynnfield, Manchester, Marblehead, Merrimae, Merrimae, Merrimae, Middleton,				:		21 24 10 32 42 21 150 County 829 345 1,333 20 672 95 117 945 164 164 105 2,486 214 4,354 9,372 67 154 704 107 373 47	5 5 3 42 - 80 143 3 1 6 6 2 11	1	2,400 2,400 2,708 5,649 1,77 2,526 425 5,649 1,771 6,33 486 10,427 1,129 12,459 17,520 4,31 797 2,291 733 3,848 322	
Edgartown, Gay Head, Gosnold, . Oak Bluffs, Tisbury, . West Tisbury, Total,  Amesbury, Andover, . Beverly, Boxford, . Danvers, . Georgetown, GLOUCESTER, Groveland, Hamilton, HAVERHILL, Ipswich, . LAWRENCE, Lynnfield, Manchester, Marblehead, Merimae, Merimae, Merimae, Merimae, Merimae, Merimae, Merimee, Merimee, Merimee, Merimee, Merimee, Merimee, Merimee, Merimee, Merimee, Merimae, Merimee, Merimae, Merim				:		21 24 10 32 42 21 150 County 829 345 1,333 20 672 945 117 945 164 105 2,486 214 4,354 9,372 67 107 373 47	7 of Essex.  8 8 8 18 2 10 15 5 3 42 2 80 143 3 1 1 6 2 11 1	1	246 40 35 242 298 91 	-
Edgartown, Gay Head, Gosnold, . Oak Bluffs, Tisbury, . West Tisbury  Total,  Amesbury, Andover, . Beverly, Boxford, . Danvers, . Georgetown, Gloucester, Groveland, Hawerhill, Ipswich, . Lawrence, Lynnfield, Manchester, Marblehead, Merrimae, Merrimae, Merrimae, Middleton,						21 24 10 32 42 21 150 County 829 345 1,333 20 672 95 117 945 164 164 105 2,486 214 4,354 9,372 67 154 704 107 373 47	5 5 3 42 - 80 143 3 1 6 6 2 11	1	2,400 2,400 2,708 5,649 1,77 2,526 425 5,649 1,771 6,33 486 10,427 1,129 12,459 17,520 4,31 797 2,291 733 3,848 322	

## County of Essex - Concluded.

				C	ounty of Ess	ex — Conclud	led.		
Cities	and	Town	ıs.		Charles W. Eliot of Cambridge, Democratic.	John W. Aiken of Wakefield, So- cialist Labor.	George E. Roewer, Jr., of Belmont, Socialist.	William H. Lewis of Cambridge, Republican.	All Others.
North Andover Peabody, Rockport, Rowley. Salem, Salisbury, Saugus, Swampscott, Topsfield, Wenham, West Newbury					378 1,975 113 81 3,140 78 515 399 24 46 74 30,562	4 36 3 - 110 1 25 9 1 1 1 1	47 205 36 2 489 14 170 47 1 4 21	1,820 2,851 1,014 323 7,718 438 2,591 2,650 291 377 391	
					County	of Franklin			
Ashfield, . Bernardston, Buckland, Charlemont, Colrain, . Conway, . Deerfield, Erving, . Gill, . Greenfield, Hawley, . Heath, . Leverett, . Leyden, . Monroe, . Montague, . Northfield, Orange, . Rowe, . Shelburne, . Shelburne, . Shelburne, . Shutssbury, Sunderland, Warwick, . Wendell, . Whately, .					50 27 90 30 45 58 101 66 57 867 8 9 11 8 4 566 62 261 62 261 8 65 7	1 	2 -6 1 9 2 8 2 -132 1 	172 207 372 209 409 165 395 176 174 3,110 69 70 109 84 29 1,013 114 487 1,513 71 490 59 59 59 50 139	
Total,				•	2,543	42	242	9,931	
					County	of Hampden		·	
Agawam, . Blandford, Brimfield, Chester, . CHICOPEE, East Longmea Granville, Hampden, Holland, . HOLYOKE, Longmeadow, Ludjow, .	idow,				249 27 40 50 1,682 77 34 36 4 5,032 159 296	2 - - 16 4 - - - 60 3 3	19 - 6 11 199 6 - - 443 9 14	758 133 172 236 4,042 491 148 98 39 9,128 836 693	

## County of Hampden - Concluded.

			Cour	nty of Hamp	oden — Conc	luded.		
Cities an	d To	wns		Charles W. Eliot of Cambridge, Democratic.	John W. Aiken of Wakefield, So- cialist Labor.	George E. Roewer, Jr., of Belmont, Socialist,	William H. Lewis of Cambridge, Republican.	All Others.
Monson, Montgomery, Palmer, Russell, Southwick, SPRINGFIELD, Tolland, Wales, West Springfield, Westfield, Wilbraham, Total,				407 7 816 47 45 7,542 11 21 978 1,487 106	2 3 8 - 84 - 7 10 - 202	14 14 4 1 869 - 63 45 1	861 44 1,358 282 268 21,328 32 132 2,407 2,967 280 46,733	
				County of	Hampshire	•		
Amherst, Belchertown, Chesterfield, Cummington, Easthampton, Enfield, Goshen, Granby, Greenwich, Hadley, Hatfield, Huntington, Middlefield, NORTHAMPTON, Pelham, Plainfield, Prescott, South Hadley, Southampton, Ware, Westhampton, Ware, Westhampton, Williamsburg, Worthington, Total,				479 153 26 16 501 22 6 23 18 92 226 138 14 2,091 12 16 324 37 864 5 224 17	1 3  5  1 1  4  10  2 2  2  2 2	3 3 1 2 64 - 1 1 1 - 5 - 150 - 2 2 6 7 2 2 6 7	1,446 388 127 158 1,785 256 66 160 111 299 269 280 59 3,973 119 111 80 1,539 231 1,061 115 409 132	
				County	of Middlesex	•		
Acton, Arlington, Ashby, Ashland, Ayer, Bedford, Belmont, Billerica, Buxborough, Burlington, Cambridge, Carlisle, Chelmsford, Concord, Draeut,				88 1,389 42 124 306 78 718 344 23 35 10,808 27 317 570 214	15 - 3 4 2 3 1 90 - 7 1 5	2 116 9 9 28 5 58 53 - 7 825 - 49 16	704 5,303 168 572 587 408 3,077 990 81 229 16,289 1,452 1,518 736	

County of Middlesex - Concluded

				Cou	nty of Midd	lesex — Conc	luded.		
Cities	and	Town	ts.		Charles W. Eliot of Cambridge, Democratic.	John W. Aiken of Wakefield, So- cialist Labor.	George E. Roewer, Jr., of Belmont, Socialist.	William H. Lewis of Cambridge, Republican.	All Others.
Dunstable, EVERETT, Framingham, Groton, Holliston, Hopkinton, Hudson, Lexington, Lincoln, Littleton, Lowell, Marlborough Marlboron, Marlborough Medrose, Natick, North Readin Repperell, Reading, Sherborn, Shirley, Somerville, Stoneham, Stow, Townsend, Tyngsborough Watrham, Watertown, Watrham, Wasterough Watrham, Weston, Wilmington, Wilmington, Winchester, Woburn, Total,					18 1,958 1,481 179 208 699 403 104 62 9,028 3,343 2,036 423 2,880 956 1,864 3,689 47 232 424 59 77 6,112 741 48 74 48 30 858 2,374 2,323 184 130 96 92 720 2,066 61,655	36 177 1 1 3 6 6 - 114 33 17 2 27 8 24 14 - 1 1 68 16 - 1 1 1 2 2 1 1 1 1 2 1 1 1 1 1 1 1 1 1	1 397 84 5 10 16 31 19 2 2 472 615 107 120 439 81 44 12 5 7 497 497 497 497 497 497 497	103 7,458 3,472 593 726 484 1,584 1,768 299 378 15,456 9,572 3,069 1,013 9,018 5,811 2,497 335 659 2,497 335 659 2,497 335 465 423 286 3,133 6,421 4,931 565 532 803 6,122 3,139 3,136 612 3,139 3,136	
					County of	Nantucket	•	<u>'</u>	1
Nantucket,					205		3	608	
Total,	•		•	•	205	-	3	608	-
					County	of Norfolk.			
Avon, . Bellingham, Braintree, Brookline, Canton, . Cohasset, . Dedham, . Dover, . Foxborough, Franklin, . Holbrook, Medfield, .					197 154 513 3,052 840 209 999 65 166 473 196 108	1 -9 14 15 1 6 2 -5 1	29 5 119 129 26 12 143 4 17 23 69	375 269 2,578 11,234 1,055 845 2,330 258 1,013 1,322 815 544	

## County of Norfolk -- Concluded.

						and of Nort	OIR Coner			
Cities	and	d To	wns.			Charles W. Eliot of Cambridge, Democratic.	John W. Aiken of Wakefield, So- cialist Labor.	George E. Roewer, Jr., of Belmont, Socialist.	William H. Lewis of Cambridge, Republican.	All Others.
Medway, .						238 134	1	14 7	580 352	-
Millis, . Milton, .		•			:	698	5	52	3,079	-
Needham,	:	:	:	:		329	1	38	2,025	_
Norfolk, .						52	5	10	232	-
Norwood,					.	1,042	5	133	2,036	-
Plainville,					.	44	-	10	448	-
Quincy, .		٠	•			2,431 605	52 3	386 66	10,048 1,066	
Randolph, Sharon,	•	•		•		182	4	14	754	_
Stoughton,	:	:	•	:		818	4 3 3	101	1,458	_
Walpole, .						443	3	52	1,072	-
Wellesley,						489	5 3	51	1,909	-
Westwood,		•		•	.	95	3	23	402 3,256	_
Weymouth, Wrentham,	•	•	•	•		1,073	5	153 5	468	-
wrentham,	•	•	•	•		1.0			100	
Total,		•	٠	•	•	15,718	147	1,692	51,823	-
						County of	f Plymouth.	107	1 902	
Abington, Bridgewater,	•	•	•		:	360	3	35	1,283 1,192	_
Brockton,	:	:	:	:		4,293	88	1,638	13,178	-
Carver, .					.	49	_	1	169	-
Duxbury,						103	_	2	451	-
East Bridgewa	ıter,	•		•		220	6	51	879 136	-
Halifax, . Hanover, .	•		•	•		6 70	1	18	598	_
Hanson, .		•	•	:		61	4	19	457	<b>-</b>
Hingham,						471	$\frac{4}{2}$	15	1,398	-
Hull, .						95	-	18	421 572	-
Kingston,				•	•	110	1	8 <b>5</b>	572	_
Lakeville,	•	•	•	•	•	31 41	_	3	250 305	_
Marion, . Marshfield,	•	•	•	:	:	50	_	3	489	
Mattapoisett,	:	÷	÷	:		50	1	1	446	-
Middleboroug	h,					290	4	50	1,993	-
Norwell, .	٠	٠	•		-	48 39	1	- 4	409 273	
Pembroke, Plymouth,	:	•	:	:	:	516	9	76	2,436	_
Plympton,	:	:	:	:	:	17	•	76 3 2 237	133	-
Rochester,						29	-	2	159	-
Rockland,				•	•	886 200	$\frac{3}{2}$	237	1,728 756	
Scituate, . Wareham,		•	•	•	•	200 194	- E	23	790	-
West Bridgew	iter.	. :	:	:	:	77	1	20	667	-
Whitman,						679	7	222	2,013	1
Total,						9,374	143	2,561	33,581	1
	•	•		•		,	of Suffolk.	2,001	00,001	
Boston, .						62,513	853	8,180	95,034	_
CHELSEA,		:	:	:	:	2.008	41	676	4,539	_
REVERE, .		:		:	:	2,020	17	555	3,991	-
Winthrop,						1,011	3	132	4,525	-
Total,						67,552	914	9,543	108,089	-
						1	1			<del></del>

## County of Worcester.

County of worcester.										
Cities and Towns.	Charles W. Eliot of Cambridge, Democratic.	John W. Aiken of Wakefield, So- ciulist Labor.	George E. Roewer, Jr., of Belmont, Socialist.	William H. Lewis of Cambridge, Republican.	All Others.					
Ashburnham, Arhol, Auburn, Barre, Berlin, Blackstone, Bolton, Boylston, Brookfield, Charlton, Clinton, Dana, Douglas, Dudley, FTCHBURG, Gardner, Grafton, Hardwick, Harvard, Holden, Hopedale, Hubbardston, Lancaster, Leomisster, Leomisster, Luenburg, Mendon, Millville, Northborough, Northborough, Northborough, Northbridge, Oakham, Oxford, Paxton, Petersham, Phillipston, Princeton, Royalston, Rutland, Shrewsbury, Southborough, Southborough, Southbridge, Spencer, Sterling, Sturbridge, Spencer, Sterling, Sturbridge, Warren, West Brookfield, Westborough, Westborough, Westborough, Westborough, Westborough, Westborough, West Brookfield, Westborough, West Brookfield, Westborough, W	. 101 459 221 108 221 108 221 529 17 17 172 70 1,479 18 180 3,648 825 363 197 72 161 33 72 419 1,248 72 1,733 398 236 1,72 352 1,733 238 236 117 352 118 118 165 120 113 165 151 120 113 189 1389 1389 14365 14365 14365	7 2 4 2 2 4 2 2 4 4 2 2 3 3 4 4 2 3 3 4 4 1 4 4 1 4 4 1 3 3 4 4 1 4 4 1 3 3 4 4 4 1 4 4 1 3 3 6 4 4 4 3 6 4 4 3 6 4 4 4 1 4 4 1 3 3 6 4 4 6 1 3 3 6 4 4 6 1 3 3 6 4 6 6 1 3 3 6 6 6 6 6 6 6 6 6 6 6 6 6 6 6	55 35 14 11 15 26 127 15 427 190 8 3 1 9 9 6 6 3 1 1 9 9 6 6 3 1 1 9 9 6 6 7 1 1 2 1 2 7 1 1 0 4 2 2 8 3 7 7 1 1 0 4 2 7 1 8 7 1 1 1 2 7 1 6 7 1 7 1 7 1 8 7 1 9 7 1 1 1 2 7 1 1 1 2 7 1 1 1 2 7 1 1 1 2 7 1 1 1 2 7 1 1	465 2,120 872 552 330 437 214 241 507 383 2,315 388 484 6,858 2,633 1,232 409 254 492 3,806 492 335 1,682 1,673 379 3,806 426 235 1,673 379 3,806 426 235 1,673 1,771 181 83 1,527 167 119 181 83 1,527 167 119 181 83 1,527 167 119 181 83 1,527 167 119 181 83 1,527 167 119 181 83 1,527 167 119 181 83 1,527 167 119 181 83 1,527 167 119 181 83 1,527 167 119 181 83 1,527 167 119 181 83 1,527 167 119 181 83 1,527 167 119 181 83 1,527 167 119 181 83 1,527 167 119 181 83 1,527 167 119 181 83 1,527 167 119 181 83 1,527 167 119 181 83 1,527 167 119 181 83 1,527 167 1757 181 83 1,527 167 1757 181 83 1,527 167 1757 181 83 1,527 167 1757 181 83 1,527 167 1757 181 83 1,527 167 1757 181 83 1,527 181 83 1,527 181 83 1,527 181 83 1,527 83 83 85 85 85 85 86 88 88 88 88 88 88 88 88 88 88 88 88						
		<u> </u>								

## Aggregate of Votes.

Cour ·	nties	•			Charles W. Eliot of Cambridge, Democratic.	John W. Aiken of Wakefield, So- cialist Labor.	George E. Roewer, Jr., of Belmont, Socialist.	William H. Lewis of Cambridge, Republican.	All Others.
BARNSTABLE, .					1,125	11	29	6,383	7
Berkshire, .					10,956 17,719	113	704	20,138	-
Bristol, .	•				17,719	400	2,179	56,734	_
DUKES COUNTY,	٠				150	2	3	1,013	-
Essex,	•	•	•		30,562	569	6,076	95,057	_
Franklin, .		•	•	٠	2,543	42	242 1,718	9,931 46,733	-
HAMPDEN,	*	•	•	•	19,153	202 28	286	13,174	_
HAMPSHIRE,	•	٠	•	•	5,305 61,655	645	5,135	156,636	_
Middlesex, . Nantucket, .	•	•	•	•	205	040	3,155	608	_
NANTUCKET, . Norfolk, .	•	•	•	•	15,718	147	1,692	51,823	_
PLYMOUTH, .	•	•	•	•	9,374	143	2,561	33,581	1
Suffolk, .	•	•	•	•	67,552	914	9,543	108,089	
Worcester, .	:	÷			34,664	364	2,097	81,239	-
TOTAL, .					276,681	3,580	32,268	681,139	8

## Presidential Electors, District 9.

## County of Barnstable.

Citie	s aı	nd T	owns	3.	Thomas J. Boyn- ton of Everett, Democratic.	Leon Greenman of Chelsea, Social- ist Labor.	Henry Erskine of Revere, Social- ist.	J. Edward L. Mc- Lean of Somer- ville, Republi- can.	All Others.
Barnstable, Bourne, Brewster, Chatham, Dennis, Eastham, Falmouth, Harwich, Mashpee, Orleans, Provincetowr Sandwich, Truro, Wellfleet, Yarmouth,					 306 100 32 43 44 22 150 51 4 40 74 143 13 37 66	1 	8 3 2 1 - - 3 3 3 - 1 - 7 - - 7	1,114 719 219 441 545 118 873 442 43 363 521 293 95 236 361	1
Total,					1,125	11	29	6,383	7

#### County of Berkshire.

					000	4.5			
Adams,	٠	•		•	889	17	120	1,785	-
Alford,					32	- 1	-	36	-
					65	1	1	189	_
Cheshire,					133	1	4	231	_
Clarksburg, .					35	_	-	234	_
Dalton,					505	1	20	877	_
Egremont, .	Ċ		· ·		46			130	_
Florida.	•	·	•	:	4	_	2	50	_
Great Barrington,	•	•	•	•	604	_	34	1,127	_
Hancock,	•	•	•	•	20	_	-	95	
Hinsdale,	•	•	•	•	129	_	1	167	_
Langaharanah	•	•	•	•	63		4	205	_
Lanesborough,	٠	•	•	•	562	8	10		-
Lee,	•		•	•			12 14	683	-
Lenox,	•	•	•	•	498	4	14	547	-
Monterey,	٠	•		٠	22	-	2	65	-
Mount Washington	,			•	6	-	-	23	-
New Ashford, .					6	-	-	28	_
New Marlborough,					76	2	-	150	_
NORTH ADAMS,					1,847	28	141	3,489	-
Otis,					22	1	1	89	-
Peru,					16	-	_	27	_
PITTSFIELD, .					4,583	49	307	7,707	_
Richmond, .					37	1 1	4	140	
Sandisfield, .	Ť				19	l _	3	60	_
Savoy,	•	•	•	•	19	· _		70	
Sheffield,	•	•	•	•	83	_	4	276	
Stockbridge, .	•	•	•	•	194	1 _	18	421	-
	:	:	•	•	22	_	10	79	_
Tyringham, . Washington, .	•	•	•	•	7	_	-	58	_
Washington, .	•	•	•	٠	106		1		-
West Stockbridge,	٠	•	•	•		1 1	6	187	-
Williamstown, .	•	•	•	٠	293	1	4	843	-
Windsor,	٠	•	•	٠	13		I	70	
Total, .					10,956	113	704	20,138	_
					1	1	<u> </u>		1

# $Presidential\ Electors,\ District\ 9-- {\bf Continued}.$

## County of Bristol.

Cities and Towns.	Thomas J. Boynton of Everett, Democratic.	Leon Greenman of Chelsea, Social- ist Labor.	Henry Erskine of Revere, Social- ist.	J. Edward L. Mo- Lean of Somer- ville, Republi- can.	All Others.
Acushnet, ATTLEBORO, Berkley, Dartmouth, Dighton, Easton, Fairhaven, Falt River, Freetown, Mansfield, North Attleborough, Norton, Raynham, Rehoboth, Seekonk, Somerset, Swansea, Taunton, Westport, Total,	79 858 21 72 42 417 206 8,166 32 285 3,949 690 67 67 145 28 53 145 47 2,511 33 17,719	4 18 2 3 2 5 8 147 - 4 152 14 - 2 2 2 1 1 32 2 2 400	14 162 5 43 1 55 36 508 3 32 947 139 6 8 6 15 8 5 184 2 2,179	374 4,191 189 786 513 1,297 1,595 15,943 275 1,440 18,039 2,142 667 320 391 581 701 556 6,118 616	
	-		I	.1	
	County of I	Oukes Coun	ty.		
Chilmark, Edgartown, Gay Head, Gosnold, Oak Bluffs, Tisbury, West Tisbury, Total,	21 24 - 10 32 42 21 - 150	1 - 1 - 2	1 2 - 3	61 246 40 35 242 298 91	
	Count	y of Essex.			
		OI DISCR.		1	1
Amesbury, Andover, Andover, Beverly, Boxford, Danvers, Essex, Georgetown, GLOUCESTER, Groveland, Hamilton, HAVERHILL, Ipswich, LAWRENCE, LYNN, LYNN, LYNN, Marbiehead, Marchester, Marbiehead, Merrimae, Merrhuen, Middleton, Nahant, Newbury, Newbury, Newburyport,	829 345 1,333 20 672 95 117 945 164 105 2,486 214 4,354 9,372 154 704 107 373 47 143 54 1,039	8 8 8 8 18 2 10 15 5 3 42 80 143 3 1 6 6 2 11 1 1 19	155 21 238 9 103 7 22 112 56 4 984 7 1,004 1,781 11 6 68 37 191 7 25 8	2,400 2,708 5,649 177 2,526 425 515 4,771 633 486 10,427 1,129 12,459 17,520 431 797 2,291 733 3,848 322 457 505 3,384	

## County of Essex - Concluded.

							ex - Conclud	iea.		
Cities	and	To	owns	•		Thomas J. Boynton of Everett, Democratic.	Leon Greenman of Chelsea, Social- ist Labor.	Henry Erskine of Revere, Social- ist.	J. Edward L. Me- Lean of Somer- ville, Republi- can.	All Others.
North Andove PEABODY, Rockport, Rovley, SALEM, Salisbury, Saugus, Swampscott, Topsfield, Wenham, West Newbury			:	:		378 1,975 113 81 3,140 78 515 399 24 46 74 30,562	4 36 3 - 110 1 25 9 1 1 1 1 569	47 205 36 2 489 14 170 47 1 4 21	1,820 2,851 1,014 323 7,718 438 2,591 2,650 2,91 377 391 95,057	- - - - - - - - - - - - - - - - - - -
						County o	f Franklin.			
Ashfield, . Bernardston, Buckland, . Charlemont, Colrain, . Conway, . Deerfield, Erving, . Gill, . Greenfield, . Heath, . Leverett, . Leyden, . Monroe, . Montague, . New Salem, . Northfield, . Orange, . Rowe, . Shelburne, Shutesbury, . Sunderland, . Warwick, . Wendell, . Whately, .						50 27 90 45 58 101 66 57 867 8 9 11 1 8 4 4 566 62 261 8 8 7 31 28 18 18 40 2.543	1	2 6 6 1 9 9 2 8 8 2 132 1 1 42 2 31 1 1 1 1 242	172 207 372 209 409 165 395 176 174 3,110 69 70 109 84 29 1,013 114 487 1,513 71 490 42 200 53 139 59 139 139 149 149 159 159 159 159 159 159 159 159 159 15	
					**********	`			·	
						County o	f Hampden.			
Agawam, . Blandford, Brimfield, Chester, Chester, CHICOPEE, East Longmee Granville, Hampden, Holland, Holvoke, Longmeadow, Ludlow,	:					249 27 40 50 1,682 77 34 36 4 5,032 159 296	2 - - 16 4 - - - 60 3 3	19 -6 11 199 6 - - 443 9 14	758 133 172 236 4,042 491 148 98 39 9,128 836 693	-

# $Presidential\ Electors,\ District\ 9-- {\bf Continued}.$

County of Hampden — Concluded.												
Cities	and	То	wns	•		Thomas J. Boynton of Everett, Democratic.	Leon Greenman of Chelsea, Social- ist Labor.	Henry Erskine of Revere, Social- ist,	J. Edward L. Mc- Lean of Somer- ville, Republi- can.	All Others.		
Monson, . Montgomery, Palmer, . Russell, . Southwick, Springfield, Tolland, . Wales, . West Springfiel Westfield, Wilbraham, Total,	d,					407 7 816 47 45 7,542 11 21 975 1,487 106	2 3 8 - - 84 - - 7 10 - - 202	14 	861 44 1,358 282 268 21,328 32 132 2,407 2,967 280 46,733			
						County of	f Hampshir	e.				
Amherst, . Belchertown, Chesterfield, Cummington, Easthampton, Enfield, . Goshen, . Granby, . Grenwich, Hadley, Hatfield, . Huntington, Middlefield, Nornhampton, Plainfield, Prescott, . South Hadley, South Hadley, Westhampton, Ware, Westhampton, Williamsburg, Worthington,						479 153 26 16 501 22 26 23 18 92 226 138 14 2,091 12 16 1 324 37 864 5 224 17 5,305	1 3 - 5 - 1 1 - - 4 - 10 - - 2 2 - 2 2 8	3 3 1 2 64 1 1 1 5 150 2 19 26 7 2 2 286	1,446 388 127 158 1,785 256 160 111 299 269 280 3,973 119 111 80 1,539 231 1,061 115 409 132			
						County o	f Middlesex	•				
Acton, . Arlington, Ashby, . Ashland, . Ayer, . Bedford, . Belmont, . Billerica, . Boxborough, Burlington, CAMBRIDGE, Carlisle, . Chelmsford, Concord, . Dracut, .						88 1,389 42 124 306 78 718 343 23 35 10,508 27 317 570 214	15 - 3 4 2 2 3 1 90 - 7 1 5	2 116 9 9 28 5 5 58 53 - 7 825 - 49 16 5	704 5,303 168 572 587 408 3,077 990 81 229 16,289 1,452 1,518 736	-		

County of Middlesex -- Concluded.

Cities :	and '	Town	s.		Thomas J. Boynton of Everett, Democratic.	Leon Greenman of Chelsea, Social- ist Labor.	Henry Erskine of Revere, Social- ist.	J. Edward L. Mc- Lean of Somer- ville, Republi- can.	All Others.
Dunstable, EVERETT, Framingham, Groton, Holliston, Hopkinton, Hudson, Lexington, Littleton, Littleton, Lowell, Malden, Malden, Malden, Malden, Marlborord, Maynard, Medford, Wakefield, Waltham, Watertown, Wayland, Westford, Westford, Westford, Wilmington, Winchester, Woburn, Total,	•				18 1,958 1,481 179 208 386 699 403 104 62 9,028 3,343 2,036 423 2,036 47 232 424 59 6,112 741 741 94 94 30 858 2,374 2,232 184 130 96 92 720 2,066 61,654	36 17 1 1 3 6 6 - 114 33 17 2 27 8 24 18 2 2 1 1 4 - 1 6 6 6 - 1 14 33 17 2 2 7 18 18 18 18 18 18 18 18 18 18 18 18 18	1 397 84 5 10 16 31 19 2 2 472 615 107 120 439 81 4 4231 1 4 4231 1 1 2 5 7 497 80 - 4 24 10 10 10 10 10 10 10 10 10 10 10 10 10	103 7,458 3,472 593 726 484 1,583 1,768 299 378 15,456 9,572 3,669 1,013 9,018 5,811 2,497 3351 659 2,497 335 17,246 2,082 317 346 423 423 423 423 44,931 565 3,139 6,421 4,931 565 532 803 612 3,139 3,186 156,635	
					County	Nantucket	1	1	1
					1		1	608	
Nantucket, Total,	•		•	•	205		3 3	608	
						of Monfalls			
			-		County	of Norfolk.	1	1	I
Avon, Bellingham, Braintree, Brookline, Canton, Cohasset, Dedham, Dover, Foxborough, Franklin, Holbrook, Medfield,					197 154 513 3,052 840 209 999 65 166 473 196 108	1 -9 14 15 1 6 2 -5 1	29 5 119 129 26 13 143 4 17 23 69	375 269 2,578 11,234 1,055 845 2,330 258 1,013 1,322 815 544	

## County of Norfolk — Concluded.

Medway, Millis, Milton, Needham, Norfolk, Norwood, Plainville, QUINCY, Randolph, Sharon, Stoughton, Walpole, Wellesley, Westwood, Weymouth, Wrentham, Total,  Abington, Bridgewater, Brockton, Carver, Duxbury, East Bridgewater, Halifax, Halifax,	Thomas J. Boyn- 25,568 E. ton of Everett, Democratic.	Leon Greenman of Chelsea, Social- ist Labor,	Henry Erskine of Revere, Socialist,	J. Edward L. Mc- Lean of Somer- ville, Republi- can.	All Others.
Millis, Milton, Needham, Norfolk, Norfolk, Norwood, Plainville, Quincy, Randolph, Sharon, Stoughton, Walpole, Wellesley, Westwood, Weymouth, Wrentham, Total,  Abington, Bridgewater, Brockton, Carver, Duxbury, East Bridgewater,	134 698 329 52 1,042	1	14	F00	
Bridgewater, Brockton, Carver, Duxbury, East Bridgewater,	44 2,431 605 182 818 443 489 95 1,073 73	5 1 2 5 5 - 52 3 4 3 3 5 5 3 5 5 - 7	7 52 38 10 133 10 386 66 14 101 52 51 23 153 5 - 1,693	580 352 3,079 2,025 232 2,036 448 10,048 1,066 754 1,458 1,072 1,909 402 3,256 468 51,823	
Bridgewater, Brockton, Carver, Duxbury, East Bridgewater,		1			
Bridgewater, Brockton, Carver, Duxbury, East Bridgewater,	County o	f Plymouth.			
Hanover, Hanson, Hingham, Hull, Kingston, Lakeville, Marion, Marshfield, Mattapoisett, Middleborough, Norwell, Pembroke, Plymouth, Plympton, Rochester, Rockland, Scituate, Wareham, West Bridgewater, Whitman,  Total,	389 360 4,293 49 103 220 6 70 61 471 95 110 31 40 50 290 48 39 516 17 29 886 200 194 77 679	10 3 88 	107 35 1,638 1 2 51 1 18 19 15 18 8 5 - - 3 1 1 50 - 4 76 3 2 237 23 20 222 23 20 222	1,283 1,192 13,178 451 879 136 598 457 1,398 457 1,398 457 2,50 305 489 446 1,993 409 273 2,436 756 790 667 2,013	2
	_	of Suffolk.			
BOSTON, CHELSEA, REVERE, Winthrop, Total,	County				

## County of Worcester.

## Aggregate of Votes.

Counties.						Thomas J. Boyn- ton of Everett, Democratic.	Leon Greenman of Chelsea, Social- ist Labor.	Henry Erskine of Revere, Social- ist.	J. Edward L. Mc- Lean of Somer- ville, Republi- can.	All Others.
BARNSTABLE, BERSHIRE, BRISTOL. DUKES COUNT ESSEX, FRANKLIN, HAMPDEN, HAMPSHIRE, MIDDLSSEX, NANTUCKET, NORFOLK, PLYMOUTH, SUFFOLK, WORCESTER,	:					1,125 10,956 17,719 150 30,562 2,543 19,153 5,305 61,654 205 15,718 9,373 67,552 34,663	11 113 400 569 42 202 28 645 - 147 143 914 364	29 704 2,179 3 6,076 242 1,718 286 5,135 3 1,693 2,561 9,542 2,097	6,383 20,138 56,734 1,013 95,057 9,931 46,733 13,174 156,635 608 51,823 33,581 108,088 81,239	7
TOTAL,						276,678	3,580	32,268	681,137	9

## Presidential Electors, District 10.

## County of Barnstable.

Citie	s ar	nd To	owns		Mary F. Sullivan of Boston, Dem- ocratic.	Felix Manevitz of Boston, Socialist Labor.	Joseph M. Meiro- vitz of Boston, Socialist.	Emma Romano of Boston, Repub- lican.	All Others.
Barnstable, Bourne, Brewster, Chatham, Dennis, Eastham, Falmouth, Harwich, Varanee, Orleans, Provincetowr Sandwich, Truro, Wellfleet, Yarmouth,		:			306 100 32 43 44 42 150 51 4 40 74 143 13 37 66	1 	8 3 2 - 1 - 3 3 3 - 1 - 7 - 7 - 1	1,114 719 219 441 545 118 873 442 43 363 521 293 95 236	1 - - - - 2 2 - - - 4
Total,					1,125	11	29	6,383	7

## County of Berkshire.

Cheshire, . Clarksburg, Dalton, . Egremont, Florida, . Great Barringte Hancock, . Hinsdale, Lancsborough, Lee, . Monterey, Mount Washing New Ashford, New Marlborou NORTH ADAMS, Otis, Peru, Property, Property, Richmond, Sandisfield, Savoy, Sheffield,	igh,				\$89 32 65 133 35 505 46 604 20 129 63 562 498 22 66 76 1,847 22 16 4,583 7 19 83	17	120 - 1 4 - 20 - 2 34 - 1 4 12 14 2 1 14 1 2 14 1 3 1 307 4 3 1 4 4 1 2 1 1 4 2 1 1 4 2 1 3 4 4 7 1 4 8 1 	1,785 36 189 231 234 877 130 50 1,127 95 167 205 3,489 89 27 7,707 140 60 70 276	
Savoy, Sheffield, Stockbridge, Tyringham, Washington, West Stockbrid Williamstown, Windsor,	ge,	· ·			19	- - - - 1 1	18 - 1 6 4 1	276 421 79 58 187 843 70	- - - - - - - -
Total,	•		•	•	10,956	113	704	20,138	-

## County of Bristol.

Cities and Towns.	Mary F. Sullivan of Boston, Dem- ocratic.	Felix Manevitz of Boston, Socialist Labor.	Joseph M. Meirovitz of Boston, Socialist.	Emma Romano of Boston, Repub- lican.	All Others.					
Acushnet, Attleboro, Berkley, Dartmouth, Dighton, Easton, Fairhaven, Fairhaven, Fall River, Freetown, Mansfield, North Attleborough, North Attleborough, North, Raynham, Rehoboth, Seekonk, Somerset, Swansea, TAUNTON, Westport, Total,	79 \$58 21 72 42 417 206 \$,166 \$,166 32 285 3,949 690 67 18 28 53 145 47 2,511 33 17,719	4 18 2 3 2 5 8 147 4 152 14 - - 2 2 2 2 2 2 2 2 3 3 4 7 4 1 2 2 2 1 4 1 2 2 2 2 2 2 2 2 2 2 2 2	14 162 5 43 1 55 36 508 32 947 139 6 8 6 15 8 6 15 8 2 2, 17	374 4,191 189 786 513 1,297 1,595 15,943 275 1,440 18,039 2,142 667 320 391 551 701 616 56,734						
County of Dukes County.										
Chilmark, Edgartown, Gay Head, Gosnold, Oak Bluffs, Tisbury, West Tisbury, Total,	21 24 - 10 32 42 21	1 2	1 2 - 3	61 246 40 35 242 298 91 1,013						
	County	of Essex.								
Amesbury, Andover, Beverry, Boxford, Danvers, Essex, Georgetown, GLOUCESTER, Groveland, Hamilton, HAVERHILL, Ipswich, LAWRENCE, LYNN, Lynnfield, Manchester, Marblelead, Merrimae, Merhuen, Middleton, Nahant, Newbury, Newbury, Newbury,	\$29 345 1,333 20 67,2 95 117 945 105 2,486 214 4,354 9,372 67 154 704 107 373 47 143 54 1,039	8 8 18 2 10 - 15 15 3 42 - 80 143 3 1 6 2 11 - 1 19	155 21 238 9 103 7 22 112 56 4 984 7 1,004 1,781 11 6 68 37 191 7 25 8	2,400 2,708 5,649 177 2,526 425 515 4,771 633 486 10,427 1,129 12,459 17,520 431 733 3,848 322 457 505 3,384						

363

## Presidential Electors, District 10 — Continued.

#### County of Essex - Concluded.

	_					ounty of Es.					
Cities	and	To	wns			Mary F. Sullivan of Boston, Dem- ocratic.	Felix Manevitz of Boston, Socialist Labor,	Joseph M. Meirovitz of Boston, Socialist.	Emma Romano of Boston, Repub- lican.	All Others,	
North Andove PEABODY, Rockport, Rowley, Saleshury, Salisbury, Saugus, Swampscott, Topsfield, Wenham, West Newbury						378 1,975 113 81 3,140 78 515 399 24 46 74 30,562	4 36 3 - 110 1 25 9 1 1 1 1	47 205 36 2 489 14 170 47 1 4 21	1,820 2,851 1,014 323 7,718 438 2,591 2,650 291 377 391		
						County o	f Franklin.				
Ashfield, . Bernardston, Buckland, Charlemont, Colrain, . Conway, . Deerfield, Erving, . Greenfield, Hawley, . Heath, . Levent, . Monroe, . Montague, . Montague, . Northfield, . Orange, . Rowe, . Shelburne, Shutesbury, Sunderland, . Warwick, . Wendell, . Warwick, .						50 27 90 30 45 58 101 66 57 867 8 9 11 8 4 566 261 8 62 261 8 65 7 31 28 18	11	2 - 6 1 9 2 8 2 2 1 32 1 1 - 42 2 - 31 1 3 3 1 1 1 1 1 1 1 1 1 1 1 1 1 1	172 207 372 209 409 165 395 176 174 3,110 69 70 109 1,013 115 487 1,513 71 490 42 200 53 33 139		
Total,	•	•	٠	•		2,543	42	242	9,932	-	
County of Hampden.											
Agawam, . Blandford, Brimfield, Chester, . CHICOPEE, East Longmea Granville, Hampden, Holland, . HOLVOKE, Longmeadow, Ludlow, .	dow,					249 27 40 50 1,682 77 34 36 4 5,032 159 296	2 - - 16 4 - - 60 3 3	19 -6 11 199 -6 -7 -7 -7 443 9 14	758 133 172 236 4,042 491 148 98 39 9,129 836 693	-	

County of Hampden - Concluded.

County of Hampden — Concluded.												
Cities	an	d To	owns			Mary F. Sullivan of Boston, Dem- ocratic.	Felix Manevitz of Boston, Socialist Labor.	Joseph M. Meirovitz of Boston, Socialist.	Emma Romano of Boston, Repub- lican.	All Others.		
Monson, Montgomery, Palmer, Russell, Southwick, Springfield, Tolland, Wales, West Springfiel Westfield, Wilbraham, Total,	: : : : : : : : :	:				407 7 816 47 45 7,542 11 21 978 1,487 106	2 3 8 - - - 7 10 - - 202	14 14 1 1 869 - 63 45 1	861 44 1,358 282 268 21,328 32 132 2,407 2,967 280 46,734			
						County of	Hampshire	,				
Amherst, . Belchertown, Chesterfield, Cummington, Easthampton, Enfield, Goshen, . Granby, Greenwich, Hadley, Huntington, Middlefield, NorrHampton, Pelham, Plainfield, Prescott, South Hadley, Southampton, Ware, Westhampton, Williamsburg, Worthington,						479 153 26 16 501 22 6 6 23 18 92 226 138 14 2,091 16 1 324 37 864 57 224 17 5,305	1 3 	3 3 1 2 64  1 1 1  5  150  2 19  26 -7 2 2	1,446 388 127 158 1,785 256 66 160 111 299 269 280 280 3,973 119 111 80 1,539 231 1,061 115 409 132			
						County o	f Middlesex.					
Acton, Arlington, Ashly, Ashly, Ashland, Ayer, Bedford, Belmont, Billerica, Boxborough, Burlington, Cambeilde, Carlisle, Chelmsford, Concord, Draeut,						\$8 1,389 42 124 306 78 718 344 23 35 10,808 27 317 570 214	- 15 - 3 4 2 2 3 - 1 90 - 7 1 5	2 116 9 9 28 5 5 5 5 7 825 - 49 16 5	704 5,302 168 572 587 408 3,077 990 81 229 16,289 1,452 1,518	-		

# $Presidential\ Electors,\ District\ 10 -- {\bf Continued}.$

County of Middlesex — Concluded.

Cities and Towns.	Mary F. Sullivan of Boston, Dem- ocratic.	Felix Manevitz of Boston, Socialist Labor.	Joseph M. Meirovitz of Boston, Socialist.	Emma Romano of Boston, Repub- lican.	All Others.
Framingham, Groton, Groton, Holliston, Holliston, Hopkinton, Hudson, Lexington, Lincoln, Littleton, Lowell, Malben, Malben, Malben, Malben, Malben, Melrose, Malben, Melrose, Newyon, North Reading, Pepperell, Reading, Sherborn, Shirley, Somerville, Stomeham, Stow, Sudbury, Townsend, Tyngsborough, Wakefield, Waltham, Watertown, Wayland,	18 1,958 1,481 1,179 208 386 699 403 104 62 9,028 3,343 2,036 423 2,880 956 1,864 3,689 47 232 424 59 97 6,112 741 48 54 74 94 30 858 2,374 2,323 184 130 96 92 720 2,066 61,655	36 177 	1 397 84 5 5 100 16 32 19 2 472 615 107 120 439 81 44 231 1 4 12 5 7 497 80 - 4 24 10 1 122 162 181 1 122 162 181 1 12 13 2 1 14 18 18 18 18 18 18 18 18 18 18 18 18 18	103 7,458 3,472 593 726 484 1,582 1,768 299 378 15,456 9,572 3,069 1,013 9,018 5,811 2,497 335 659 2,497 335 659 2,497 335 423 359 17,246 2,082 3,133 6,421 4,931 565 532 803 612 3,139 3,186	
	County o	f Nantucket		<u> </u>	<u> </u>
Nantucket,	. 205	_	3	608	-
Total,	. 205	-	3	608	
	County	of Norfolk.			
Avon, Bellingham, Braintree, Brookline, Canton, Cohasset, Dedham, Dover, Foxborough, Franklin, Holbrook, Medfield,	. 197 . 154 . 513 . 3,052 . 840 . 209 . 65 . 166 . 473 . 196 . 108	1 -9 14 15 2 6 2 - 5 1	29 5 119 129 26 12 143 4 17 23 69 1	375 269 2,578 11,234 1,055 846 2,330 258 1,013 1,322 815 544	

# $Presidential\ Electors,\ District\ 10 -- {\bf Continued}.$

## County of Norfolk - Concluded.

Millis,   134   1   2   3   3   3   4   6   6   6   6   6   6   6   6   6	Cities and Towns.	Mary F. Sullivan of Boston, Dem- ocratic.	Felix Manevitz of Boston, Socialist Labor,	Joseph M. Meiro- vitz of Boston, Socialist,	Emma Romano of Boston, Repub- lican.	All Others.
Abington.  389 10 107 1,283	Medway, Millis, Millis, Milton, Needham, Norfolk, Norwoed, Plainville, QUINCY, Randolph, Sharon, Stoughton, Walpole, Wellesley, Westwood, Weymouth, Wrentham, Total,	134 698 329 52 1,042 44 2,431 605 182 818 443 489 95 1,073 73	1 5 1 2 5 5 2 3 4 3 3 5 5 7 3 7 5 7 7 7 7 7 7 7 7 7 7 7 7	7 52 38 10 133 10 386 66 14 101 52 51 23 153	3.52 3.079 2.025 2.32 2.036 448 10,048 1,066 754 1,458 1,072 1,902 3,256 468	-
Abington.  389 10 107 1,283		Countro	f Plymouth			
360   3   35   1,192		 - County of	T Tymouth.			
BOSTON,	Middleborough, Norwell, Pembroke, Plymouth, Plympton, Rochester, Rockland, Scituate, Wareham, West Bridgewater, Whitman,	360 4,293 49 103 220 6 70 61 471 95 110 31 40 50 290 48 39 516 17 29 856 200 194 77 679	3 88 	35 1,638 1 2 51 1 1 18 19 15 18 8 5 - - 4 76 3 2 237 227 222	1,192 13,178 169 451 879 136 598 457 1,398 421 572 250 305 489 446 1,993 446 1,993 2,436 133 159 1,728 756 760 2,013	2
REVERE, 2,008 41 676 4,539 - REVERE, 2,020 17 555 3,991 - Winthrop, 1,011 3 132 4,525 -		County	of Suffolk.			
07.770 014 0.542 100.000	Revere,	 2,008 2,020	41 17	676 555	4,539 3,991	
		 67,552	914	9,543	108,088	_

## County of Worcester.

Cities an	d Towns	s.	Mary F. Sullivan of Boston, Den- ocratic.	Felix Manevitz of Boston, Socialist Labor.	Joseph M. Meiro- vitz of Boston, Socialist.	Emma Romano of Boston, Repub- lican.	All Others,
Ashburnham, Athol, Auburn, Barre, Berlin, Blackstone, Bolton, Boylston, Brookfield, Charlton, Clinton, Dounglas, Douldey, Firchburg, Bardon, Hardwick, Harvard, Holden, Hopedale, Horbardston, Ancaster, Leicester, Licominster, Licominster, Licominster, Licominster, Lindhorough, Hillbury, Hillbury, Hillbury, Hillbury, Hillbury, Hillbury, Hillbury, Hillbury, Hillipston, Princeton, Royalston, Royalston, Stouthborough, Stouthboroug			101 459 221 108 221 108 227 17 172 70 1,479 42 118 180 3,648 \$25 363 197 72 161 33 72 419 1,248 72 1,732 398 236 17 352 249 180 23 758 14 165 12 134 1661 1535 10 10 11 11 11 11 11 11 11 11 11 11 11	7 2 4 2 - 4 1 1 1 5 4 2 8 8 1 1 2 4 2 1 2 2 1 2 1 2 2 5 5 2 - 2 2 1 1 2 2 6 6 5 5 1 1	5 35 14 11 3 4 1 5 2 6 127 190 8 3 1 190 8 3 1 190 8 3 1 194 195 195 196 197 197 198 198 198 198 198 198 198 198 198 198	465 2,120 872 552 330 437 241 507 383 2,315 388 2,315 388 2,633 1,232 409 437 680 837 680 839 254 492 679 3,806 679 3,806 1,652 1,073 379 379 383 565 1,652 1,673 767 119 181 83 194 208 245 939 441 2,157 1,171 385	
turbridge, sutton, Templeton, Jpton, xbridge, Varren, Vebster, Vest Boylston, Vest Brookfield, Vestborough,			120 113 189 138 428 259 749 39 86 437	- 1 1 3 4 1 1 14 1 - 6	-3 11 2 9 5 64 -7 2 2 9	280 329 720 583 1,132 594 2,023 428 298 1,257 342 1,129	-

## Aggregate of Votes.

(	Cou	nties			Mary F. Sullivan of Boston, Dem- ocratic.	Felix Manevitz of Boston, Socialist Labor.	Joseph M. Meiro- vitz of Boston, Socialist.	Emma Romano of Boston, Repub- lican.	All Others.
BARNSTABLE,				.	1,125	11	29	6,383	7
BERKSHIRE,					10,956	113	704	20,138	-
Bristol, .				.	17,719	400	2,179	56,734	-
Dukes Coun	TY,				150	2	3	1,013	-
Essex, .					30,562	569	6,076	95,056	-
FRANKLIN,					2,543	42	242	9,932	-
HAMPDEN,				.	19,153	202	1,718	46,734	-
HAMPSHIRE,					5,305	28	286	13,174	₹
MIDDLESEX,					61,655	645	5,136	156,633	-
NANTUCKET,				.	205	→	3	608	-
Norfolk,				.	15,718	148	1,692	51,824	-
PLYMOUTH,					9,373	143	2,561	33,581	2
SUFFOLK, .				. 1	67,552	914	9,543	108,088	-
WORCESTER,					34,663	364	2,097	81,238	_
TOTAL,					276,679	3,581	32,269	681,136	9

## Presidential Electors, District 11.

## County of Barnstable.

Citie	s ai	nd To	owns	3.		William Gaston of Boston, Demo- cratic,	George Nelson of Boston, Socialist Labor.	Louis Marcus of Boston, Social- ist.	Charlotte H. J. Guild of Boston, Republican.	All Others.
Barnstable,						306	1	8	1,114	1
Bourne, .						100	-	3	719	-
Brewster, .						32	-	2	219	-
Chatham,						43	4		441	-
Dennis, .						44	_	1	545	-
Eastham,						22	-	_	118	-
Falmouth,						150	-	3	873	-
Harwich, .						51	3	3	442	2
Mashpee, .					-	4	-	. <del>.</del>	43	-
Orleans, .						40	-	1	363	-
Provincetown	1, .					74		_	521	
Sandwich,					-	143	1	7	293	4
Truro, .	•		•		•	13	-	-	95	~
Wellfleet, .			•	•		. 37		l <del>.</del>	236	-
Yarmouth,	•			•	•	66	2	1	361	-
Total,						1,125	11	29	6,383	7

## County of Berkshire.

Adams,					889	17	120	1,785	_
Alford,					32		_	36	-
Becket,					65	-	1	189	
Cheshire,					133	1	4	231	_
Clarksburg, .					35	_	_	234	_
Dalton,					505	1	20	877	_
Egremont, .					46	_	_	130	_
Florida,					4	_	2	50	_
Great Barrington,				i.	604	_	34	1,127	
Hancock,					20	_		95	_
Hinsdale, .					129	_	1	167	_
Lanesborough,					63	_	4	205	_
Lee			•		562	8	12	683	_
Lee, Lenox,					498	ŭ	14	547	_
Monterey, .			•		22		2	65	
Mount Washington,	•		Ċ		-6	_		23	_
New Ashford, .					6	_	_	28	_
New Marlborough,					76 `	2	_	150	_
NORTH ADAMS,					1,847	28	141	3,489	_
Otis,	:				22	ı	i	89	
Peru,			•	•	16	1 1	_	27	
PITTSFIELD, .			•	•	4,583	49	307	7,707	
		:		•	37	12		140	_
					19	_	4 3	60	
		Ċ			19		9	70	_
Sheffield,	•	•	•	•	83		4	276	_
	:	•	•	•	194	_	18	421	_
Tyringham, .			:	•	22		10	79	_
Washington, .	•	•	•	•	-7	_	1	58	_
West Stockbridge,	•	•	•	•	106	- ī	6	187	_
Williamstown,	•	•	•		293	1	0		_
Windsor,	•	•	:		13	1	4	843	-
minusor,	•	•	•	•	13		1	70	
Total, .					10,956	113	704	20,138	_
								,	

#### County of Bristol.

		_			_					
Cities	and	l To	wns	•		William Gaston of Boston, Deno- cratic.	George Nelson of Boston, Socialist Labor,	Louis Mareus of Boston, Social- ist.	Charlotte H. J. Guild of Boston, Republican.	All Others.
Acushnet, Attleboro, Berkley, Dartmouth, Dighton, Easton, Fairhaven, Fairhaven, FALL RIVER, Freetown, Mansfield, New Bedfor Norton, Raynham, Rehoboth, Seekonk, Somerset, Swansea, TAUNTON, Westport,		h,				79 858 21 72 42 417 206 8,166 8,166 8,166 67 18 285 53 145 47 2,511 33	4 18 2 3 2 5 5 8 147 - 4 152 114 - 2 2 2 1 3 2 2 5 8 7 147 - 2 2 2 2 147 2 2 2 2 2 2 2 2 2 2 2 2 2 2 2 2 2 2 2	14 162 5 43 1 555 36 508 3 32 947 139 6 8 6 15 15 15 184 2	374 4.191 189 786 513 1.297 1,595 1,494 275 1,440 18,039 2,142 667 320 391 581 701 -556 6,118 616	
Total.						17,719	400 .	2,179	56,734	-
Chilmark, Edgartown, Gay Head, Gosnold, . Oak Bluffs, Tisbury, . West Tisbury	:		:			21 24 - 10 32 42 21 - 150	1 - 1 - 2	1 - - - 2 2 -	246 40 35 242 298 91	- - - - - -
						County	of Essex.			
Amesbury, Andover, Beyerly, Boxford, Danvers, Essex, Georgetown, GLOUCESTER, Groveland, Hamilton, HAYERHILL, Ipswich, LAWRENCE, LYNN, LYNNfield, Manchester, Merthuen, Middleton, Nahant, Newbury, Newbury,						829 345 1,333 672 95 117 945 104 105 2,486 214 4,334 9,372 67 154 704 107 373 47 143 47 143 47 143 47	8 8 8 18 2 10 15 5 3 42 - 80 143 3 1 6 2 11 - 1 1 19	155 21 238 9 103 7 7 22 112 56 4 984 7 1,004 1,781 11 6 68 37 191 7 25 8	2,400 2,708 5,649 177 2,526 425 515 4,771 633 486 10,427 1,129 12,459 17,520 431 786 2,291 733 3,848 322 457 505 3,354	

#### County of Essex — Concluded.

Citie	s ar	ıd T	owns	3.		William Gaston of Boston, Demo- cratic.	George Nelson of Boston, Socialist Labor.	Louis Marcus of Boston, Social- ist.	Charlotte II. J. Guild of Boston, Republican.	All Others.
North Andov	er,				.	378	4	47	1,820	_
PEABODY,					· 1	1,975	36	205	2,851	-
Rockport,	•					113	3	36	1,014	-
Rowley, .						81	- 110	2	323	-
alisbury,	•		•	•		3,140 78	110	489	7,718	-
augus, .	•					515	25	14	438	-
wampscott,	•			•		399	9	$\frac{170}{47}$	$\frac{2,591}{2,650}$	-
opsfield,						24	i	1	291	_
venham, .					1	46	i	1	377	_
est Newbur	У,		-	÷		74	i	21	391	_
Total,					.	30,562	569	6,076	95,056	_

#### County of Franklin.

Ashfield, .					50	_	2	172	
Bernardston,					27	1		207	-
Buckland,					90		6	372	_
Charlemont,		•	•		30		1		_
Colrain, .			•		45		9	· 209 409	_
Conway	•			•	58	_	2	165	_
Deerfield,					101	1	ŝ		_
Erving, .		*	•		66	1	3	395	-
Gill	•				57	2	2	176	-
Greenfield.					867		100	174	-
		-				14	132	3,110	-
					8	2	1	69	
Heath, .						_	-	70	-
Leverett, .					11	_	_	109	-
Leyden, .			٠		8		-	84	_
Monroe, .					4		-	29	_
Montague,					566	18	42	1,013	_
New Salem,					26	-	-	114	_
Northfield,					62		-	487	~-
Orange, .					261		31	1,513	_
Rowe,					8	-	-	71	_
Shelburne,					65	-	3	490	_
Shutesbury,					7	2	_	42	_
Sunderland,					31	-	_	200	_
Warwick, .					28		1	59	_
					18	_	ĺ	53	_
					40	2	î	139	_
Total,					2,543	42	242	9,931	-

### · County of Hampden.

Agawam, .				249	2	19	758	_
Blandford,				27	-	_	133	_
Brimfield,				40	-	6	172	_
Chester, .				50	-	11	236	_
Снісорее,				1,682	16	199	4.042	_
East Longme	adov	ν, .		77	4	6	491	_
Granville,				34		-	148	
Hampden,				36	-	_	98	_
Holland, .				4	_	_	39	_
HOLYOKE,				5,032	60	443	9,128	_
Longmeadow,	, .			159	3	9	836	_
Ludlow, .				296	3	14	693	-

# $Presidential\ Electors,\ District\ 11-- {\bf Continued}.$

## County of Hampden - Concluded.

					ou	nty of Hamp	den — Conci			
Cities	and	To	wns	•		William Gaston of Boston, Demo- cratic.	George Nelson of Boston, Socialist Labor.	Louis Marcus of Boston, Social- ist.	Charlotte H. J. Guild of Boston, Republican.	All Others.
Monson, Montgomery, Palmer, Russell, Southwick, Springfield, Tolland, Wales, West Springfiel Westfield, Wilbraham, Total,						407 7 816 47 45 7,542 11 21 978 1,487 106	2 3 8 - - 84 - - 7 10 - - 202	14 14 4 1 869 - - 63 45 1	861 44 1,358 282 268 21,328 32 132 2,407 2,967 280	
						County of	Hampshire			
Amherst, . Belchertown, Chesterfield, Cummington, Easthampton, Easthampton, Enfield, Goshen, . Granby, . Greenwich, Hadley, . Hatfield, . Huntington, Middlefield, Northampton, Pelham, . Plainfield, Prescott, . South Hadley Southampton, Ware, . Westhampton, Williamsburg, Worthington,	· · · · · · · · · · · · · · · · · · ·					479 153 26 16 501 22 23 18 92 226 138 14 2,091 12 16 324 37 864 5 224 17	1 3 - 5 - 1 1 - - 4 - 10 - - 2 2 - 2	3 3 1 2 2 64 1 1 1 1 5 1 50 2 6 7 2 2 2 56	1,446 388 127 158 1,785 256 160 111 299 269 280 59 3,973 119 111 80 1,539 231 1,061 115 409 132	
						County o	f Middlesex			
Acton, Arlington, Ashloy, Ashland, Ayer, Bedford, Belmont, Billerica, Boxborough, Burlington, Cambride, Chelmsford, Concord, Draeut,						88 1,389 42 124 306 78 718 344 23 35 10,508 27 317 570 214	15 -3 3 4 2 2 3 1  90 -7 1 5	116 9 9 28 55 58 53 -7 825 -49 16 5	704 5,302 168 572 587 408 3,077 990 81 229 16,239 138 1,452 1,518 736	

County of Middlesex - Concluded.

				 70u1	ity of Frida.	lesex — Conc			
Cities a	nd '	<b>F</b> ow:	ns.		William Gaston of Boston, Demo- eratic.	George Nelson of Boston, Socialist Labor.	Louis Marcus of Boston, Social- ist,	Charlotte H. J. Guild of Boston, Republican.	All Others.
Ourstable, CVERETT, Framingham, Framingham, Framingham, Froton, Iolliston, Io					18 1,958 1,481 1,958 1,481 1,958 1,481 1,958 3,866 699 403 104 62 9,028 3,343 2,880 956 423 2,880 9564 4,868 47 232 424 59 97 6,112 741 48 54 74 94 94 95 3,880 858 2,374 2,323 184 130 96 96 61,655	- 36 17 - 1 1 3 6 114 33 17 2 27 8 8 24 1 1 4 - 1 6 1 6 - 1 1 1 6 6 - 1 1 1 1 1 1 1 1	1 397 84 4 10 16 31 19 2 2 472 615 120 439 81 4 4 231 1 1 122 5 7 7 497 80 - 4 24 110 1 1 122 162 181 1 2 12 40 88 5 5,135	103 7,458 3,472 593 726 484 1,583 1,768 299 15,456 9,572 3,069 1,013 9,018 5,811 2,497 351 6,59 2,497 351 2,497 351 2,497 351 2,497 351 2,497 351 4,93	
					County o	f Nantucket	5.		
Nantucket,					205	_	3	608	
Total,					205	_	3	608	
					County	of Norfolk.	à.		
Avon, . Bellingham, Braintree, Brookline, Canton, . Cohasset, . Dedham, . Dover, . Foxborough, Franklin, . Holbrook, . Medfield, .				 	197 154 513 3,052 840 209 999 65 166 473 196 108	1 -9 14 15 1 6 2 -5 1 -	29 5 119 129 26 12 143 4 17 23 69 1	375 209 2,578 11,234 1,055 845 2,330 258 1,013 1,322 815 544	-

### County of Norfolk - Concluded.

Cicie	es ar	nd To	owns	١.		William Gaston of Boston, Demo- cratic.	George Nelson of Boston, Socialist Labor.	Louis Marcus of Boston, Social- ist.	Charlotte H. J. Guild of Boston, Republican.	All Others.
Medway, Millis, Milton, Needham, Norfolk, Norwood, Plainville, QUINCY, Randolph, Sharon, Stoughton, Walpole, Wellesley, Westwood,						238 134 698 329 52 1,042 44 2,431 605 182 818 443 489	1 5 1 2 5 5 2 3 3 4 3 3 5 5 3 5 5 5 5 5 5 5 5 5 5 5 5	14 7 52 38 10 133 10 386 66 14 101 52	580 352 3,079 2,025 232 2,036 448 10,048 10,666 754 1,458 1,072 1,909 402	
Weymouth, Wrentham, Total,	rentham,					1,073 73 15,718	5 - 147	153 5 1,692	3,256 468 51,823	<u>-</u> -

#### County of Plymouth.

								1	1	1
Abington,						389	10	107	1,283	_
Bridgewater,		-				360	3	35	1,192	l –
BROCKTON,			· ·		÷	4,293	88	1,638	13,178	_
Carver, .	Ĭ.	- 7		•	Ċ	49	"-	1,000	169	_
Duxbury,	·	•	· ·	•	•	103	_	2	451	
East Bridgew	ater	•	•	•	•	220	6	51	879	
Halifax, .	acci,	•	•	•	•	6		1 1	136	_
Hanover, .	•	•	•	•		70	Ī .	18	598	_
Hanson, .	•	•	•		•	61	4	19	457	_
Hingham,	•	•				471	2	15		_
	٠	•	•				2		1,398	-
riuli,	•	•	•			95	1	18	421	-
Kingston,	•	•				110	1	8	572	-
Lakeville,				•		31	_	5	250	- 1
Marion,						40	_	-	305	-
Marshfield,						50	-	3	489	-
Mattapoisett,						50	1	1	446	~
Middleboroug	h,					290	4	50	1,993	-
Norwell, .						48	- 1	-	409	-
Pembroke,						39	1	4	273	-
Plymouth.						516	9	76	2,436	-
Plympton,						17		3	133	-
Rochester.						29	~	2	159	-
Rockland,						886	3	237	1,728	
Scituate, .			•	•		200	2	2	756	_
Wareham.	•	•	•	:	:	194		23	790	_
West Bridgew	otor	•	•	:		77	1	20	667	i
Whitman,		•	•		•	679	1 7	222	2,013	2
" " III CILI dili,	٠		•	•	•	079		233	2,015	
Total,						9,373	143	2,561	33,581	2

#### County of Suffolk.

BOSTON CHELSEA, REVERE, . Winthrop,	:	:		:	62,514 2,008 2,020 1,011	853 41 17 3	8,180 676 555 132	95,033 4,539 3,991 4,525	
Total,	٠				67,553	914	9,543	108,088	

### County of Worcester.

				County	f Worcester.			
Cities and	d Tow	ns.		William Gaston of Boston, Demo- cratic.	George Nelson of Boston, Socialist Labor.	Louis Marcus of Boston, Social- ist,	Charlotte H. J. Guild of Boston, Republican.	All Others.
Ashburnham, Athol, Athol, Auburn, Barre, Berlin, Blackstone, Bolton, Bloylston, Brookfield, Charlton, Clinton, Dana, Douglas, Dudley, Firchburg, Gardner, Gardner, Gardner, Grafton, Hardwick, Harvard, Holden, Hopedale, Hubbardston, Lancaster, Leicester, Leominster, Leicester, Leicester, Milloury, Millville, Northbrough, Northbridge, Oakham, Oxford, Paxton, Petersham, Phillipston, Princeton, Royalston, Rutland, Southbridge, Spencer, Sterling, Sturbridge, Sutton, Templeton, Upton, Uxbridge, Warren, West Brookfield, Westborough, West Brookfield, Westborough, West Brookfield, Westborough,				101 459 221 108 21 529 27 172 12 12 13 142 118 180 3,648 8,25 363 197 89 72 161 33 72 419 1,248 44 72 1,732 398 236 17 352 132 17 352 132 17 352 132 165 165 165 165 165 1661 165 165	7 2 4 4 2 - 4 4 1 1 15 4 28 13 1 2 - 4 4 2 2 12 1 1 20 5 5 2 - 2 2 - 2 2 6 6 5 5 1 1 1 - 1 1 1 4 1 1 1 4 1 1 6 6 1 1 3 3 4 4 1 1 1 4 1 1 6 6 1 3 3 174 - 364	5 35 14 11 3 4 11 5 2 6	465 2,120 872 552 8330 437 214 241 507 383 2,315 155 388 2,333 1,232 409 337 680 839 254 492 235 1,681 1,673 3,79 8,806 426 235 1,681 1,673 3,79 8,806 426 235 1,681 1,773 8,79 8,806 426 235 1,681 1,773 8,79 8,806 426 235 1,681 1,773 8,79 8,806 426 235 1,681 1,773 3,79 3,806 426 235 1,681 1,773 3,79 3,806 426 235 1,681 1,773 3,79 3,806 426 235 1,681 1,771 1,771 285 293 428 298 298 1,257 30,821 81,237	
		•	•	0.,000		-,		

# $Presidential\ Electors,\ District\ 11- {\bf Concluded}.$

## Aggregate of Votes.

Counties.	William Gaston of Boston, Demo- cratic.	George Nelson of Boston, Socialist Labor,	Louis Marcus of Boston, Social- ist.	Charlotte H. J. Guild of Boston, Republican.	All Others.
Barnstable,	1,125	11	29	6,383	7
Berkshire,	10,956	113 400	$\frac{704}{2,179}$	20,138 56,734	_
Bristol,	17,719 150	2	2,179	1,013	_
Essex,	30,562	569	6,076	95,056	_
RANKLIN,	2,543	42	242	9,931	_
HAMPDEN,	19,153	202	1,718	46,733	_
IAMPSHIRE,	5.305	28	286	13,174	_
liddlesex,	61,655 205	645	5,135	156,634	_
VANTUCKET,	205	-	3	608	-
ORFOLK,	15,718	147	1,692	51,823	-
LYMOUTH,		143	2,561	33,581	2
UFFOLK,	67,553	914	1,692 2,561 9,543	108,088	_
VORCESTER,	34,663	364	2,097	81,237	
Тотац,	276,680	3,580	32,268	681,133	9

## Presidential Electors, District 12.

### County of Barnstable.

Citie	es ar	nd To	owns		Mary M a d d e n Jackson of Bos- ton, Democratic.	Henry C. Hess of Boston, Socialist Labor.	Samuel P. Leven- berg of Boston, Socialist.	Albert H. Curtis of Boston, Re- publican.	All Others.
Barnstable, Bourne, Brewster, Chatham, Dennis, Eastham, Falmouth, Harwich, Mashpee, Orleans, Provincetow, Sandwich, Truro, Wellfleet, Yarmouth,	: : : : : :				306 100 32 43 44 22 150 51 40 74 143 13 37 66	1 	8 3 2 2 1 1 - 3 3 3 3 7 7 7 7 7 7 7 1 1 1 1 1 1 1 1 1	1,114 719 219 441 545 118 873 442 43 363 521 293 95 236 361	2 2 4
Total,					1,125	11	29	6,383	7

#### County of Berkshire.

Adams,				889	17	120	1,785	_
Alford,				32	** .	120	36	_
Becket,			•	65	_	1	189	_
Cheshire,			•	133	1	4	231	
				35	*	<b>T</b>	234	_
Dalton			•	505	1	20	877	_
Egremont, .	•		•	46		20	130	_
Florida,			•	4		2	50	_
Great Barrington,	•		•	604	_	34	1,127	
Hancock,			•	20		94	95	
Hinadala				129		1	167	
Hinsdale, Lanesborough,	•			63	_	4	205	
			•	562	8	12	683	_
Lee, Lenox				498	4	14	547	_
			•	22	4 1	14 2	65	_
Monterey,		: :	•	6	_	2	23	_
Mount Washington, New Ashford, .			•	6	_	_	28	_
New Ashiora, .	•			76	2	_	150	_
New Marlborough,	•				28	141		_
NORTH ADAMS,				1,847			3,489 89	_
Otis,				22	1	1	27	-
Peru.	•			16	-	307		-
Pittsfield,	•			4,583	49		7,707	_
Richmond, .	•			37	-	4	140	_
Sandisfield, .	•			19	_	3	60	-
Savoy,				19	-	-	70	_
Sheffield,				83	-	4	276	-
Stockbridge, .				194	-	18	421	-
				22	-	-	79	
Washington, .				7	-	1	58	_
West Stockbridge,				106	1	6	187	_
Williamstown, .				293	1	4	843	-
Windsor,				13	-	1	70	_
Total, .				10,956	113	704	20,138	-

## County of Bristol.

			_		_					
Citie	and	Tow	vas.			Mary Madden Jackson of Bos- ton, Democratic.	Henry C. Hess of Boston, Socialist Labor.	Samuel P. Leven- berg of Boston, Socialist.	Albert H. Curtis of Boston, Re- publican.	All Others.
Acushnet, Attleboro, Berkley, . Dartmouth,	:				:	$79 \\ 858 \\ 21 \\ 72$	18 18 2 3 2	14 162 5 43	374 4,191 189 786	- - -
Dighton, . Easton, .		:				$\frac{42}{417}$	2 5	1 55	513 1,297	-
Fairhaven, Fall River,	:	:		:	:	$\frac{206}{8,166}$	8 147	36 508	1,595 15,943	-
Freetown,					:	32	-	3	275	_
Mansfield, New Bedfoi		•	•			$\frac{285}{3,949}$	4 152	32 947	1,440 13,039	_
${ m North~Attlebe}$	rough	ì,	:			690	14	139	2,142	_
Norton, .						67	-	6	667	-
Raynham, Rehoboth,		•	•	•		18 28	2 2	8 6	320 391	_
Seekonk, .	:	:	:	:	:	53	_	15	581	_
Somerset,			•			145	2	8 5	701	-
Swansea, . Taunton,				•	•	$\frac{47}{2,511}$	1 32	184	556 6,118	_
Westport,			:		:	33	32 2	184 2	616	-
Total,						17,719	400	2,179	56,734	-
Chilmark, Edgartown, Gay Head,	:	:		:	:	21 24	- 1	1 -	61 246 40	- - -
Gosnold, . Oak Bluffs,			•	•	:	10 32	-		35 242	_
Tisbury, .						42	1	2	298	_
West Tisbury		•	•			21		-	91	-
Total,	•		•			150	2	3	1,013	-
						County	of Essex.			
Amesbury,					.	829	8	155	2,400	_
Andover, .					.	345	8	21	2,708	-
Beverly, Boxford, .					:	1,333 20	$\frac{18}{2}$	238 9	5,649 177	_
Danvers, .					:	672	10	103	2,526	_
Essex,			•		.	95	-	7	425	-
Georgetown, Gloucester,	:				:	$\frac{117}{945}$	15	$\frac{22}{112}$	515 4,771	_
Groveland,					.	164	5	56	633	-
Hamilton, Haverhill,		•				105	3	4	486	-
pswich, .	:	• :			:	2,486 214	42	984 7	10,427 $1,129$	_
LAWRENCE,					.	4,354	80	1,004	12,459	-
Lynn, Lynnfield,					:	9,372 67	143 3	1,781 11	$17,520 \\ 431$	-
Ianchester,						154	1	6	797	_
Marblehead,					.	704	6	68	2,291 733	-
Taribic ficaci,			•	•	:	107 373	11	$\frac{37}{191}$	733 3,848	-
Merrimae,							11 1	191	0,090	_
Merrimae, Methuen, Middleton,	:				.	47	-	7	322	_
Merrimae, Methuen, Middleton, Nahant,	:	· ·			:	47 143	- 1	25	457	_
Merrimae, Methuen, Middleton,	: :	· ·			.	47	-		322 457 505 3,384	

### County of Essex - Concluded.

Cities	s and	d Tov	wns	•		Mary Madden Jackson of Bos- ton, Democratic.	Henry C. Hess of Boston, Socialist Labor.	Samuel P. Leven- berg of Boston, Socialist.	Albert II. Curtis of Boston, Re- publican.	All Others.
North Andow Pearody, Rockport, Rowley, Salem, Salisbury, Saugus, Swampscott, Topsfield, Wenham, West Newbury						378 1,975 113 81 3,140 78 515 399 24 46 74 30,562	4 36 3 - 110 1 25 9 1 1 1	47 205 36 2 489 14 170 47 1 4 21	1,820 2,851 1,014 323 7,718 438 2,591 2,650 291 377 391	- - - - - - - - - - - - - - - - - - -
			·			00,002		0,010	1	1
						County	of Franklin.			
Ashfield, . Bernardston, Buckland, Charlemont, Colrain, . Conway, Deerfield, Erving, . Gill, . Greenfield, Hawley, Heath, . Leverett, . Leyden, . Monroe, Montague, New Salem, Northfield, Orange, . Rowe, Shelburne, Shutesbury, Sunderland, Warwick, . Wendell, Whately, .						50 27 90 30 45 58 101 66 67 87 8 9 111 8 4 6 62 62 62 63 7 31 28 18 40	1	2 - 6 1 9 2 8 8 2 2 - 132 1 42 2 31 1 1 1 1 1 1 1 1 1 1 1 1 1 1 1 1	172 207 372 209 409 165 395 176 174 3,110 69 70 109 84 29 1,013 114 487 1,513 71 490 42 200 59 53 139	
Total,	٠	•	•	٠	•	2,543	42	242	9,931	-
						County o	f Hampden.			
Agawam, Blandford, Brimfield, Chester, CHCOPEE, East Longmea Granville, Hampden, Holland, Houvoke, Longmeadow, Ludlow,	dow,					249 27 40 50 1,682 77 34 36 4 - 5,032 159 296	2 - - 16 4 - - - 60 3 3	19 -6 11 199 6 - - 443 9 14	758 133 172 236 4,042 491 148 98 39 9,129 836 693	-

## County of Hampden - Concluded.

				Cou		oden — Conc.			
. Cities	an	d To	wns		Mary M a d d e n Jackson of Bos- ton, Democratic.	Henry C. Hess of Boston, Socialist Labor.	Samuel P. Levenberg of Boston, Socialist.	Albert H. Curtis of Boston, Re- publican.	All Others.
Monson, . Montgomery, Palmer, . Russell, . Southwick, Springfield, Tolland, . Wales, . Wates Springfie West Springfie Westfield, Wilbraham, Total,	: : : : : : : :				407 7 816 47 45 7,542 11 21 978 1,487 106	2 3 8 - - 84 - - 7 10 - - 202	14	861 44 1,358 282 282 268 21,328 32 132 2,407 2,967 280 46,734	
					County o	f Hampshire	э.		
Amherst, . Belchertown, Chesterfield, Cummington, Easthampton, Easthampton, Granby, Granby, Greenwich, Hadley, Hatfield, Huntington, Middlefield, Norrhampton Pelham, Plainfield, Prescott, South Hadley Southampton Ware, Westhampton Ware, Westhampton, Total,					479 153 26 16 501 22 6 23 18 92 226 138 14 2,091 12 16 1 324 37 864 5 224 17 5,305	1 3 - 5 5 - 1 1 - 4 - 10 - 2 2 - 2 2 8	3 3 1 2 64 - - 1 1 1 - - 5 - - - - - - - - - - - -	1,446 388 127 158 1,785 256 66 160 111 299 269 280 3,973 119 111 80 1,539 231 1,061 115 409 132	
					County o	f Middlesex.			
Acton, Arlington, Ashby, Ashland, Ayer, Bedford, Belmont, Billerica, Boxborough, Burlington, Cambridge, Chelmsford, Concord, Dracut,				 	88 1,389 42 124 306 78 718 314 23 35 10,808 27 317 570 214	15 -3 3 4 4 2 3 1  90 -7 7 1 5	2 116 9 9 28 5 5 58 53 - 7 825 - 49 16 5	704 5,303 168 572 587 409 3,077 990 81 229 16,259 138 1,452 1,518 736	

## County of Middlesex — Concluded.

Cities and Towns.	 Mary Madden Jackson of Bos- ton, Democratic.	Henry C. Hess of Boston, Socialist Labor.	Samuel P. Leven- berg of Boston, Socialist.	Albert H. Curtis of Boston, Re- publican.	All Others.
Dunstable, EVERETT, EVERETT, FYRMINGHAM, Groton, Holkinton, Holliston, Holliston, Lexington, Lincoln, Littleton, Lowell, MALDEN, MALDEN, MALBOROUGH, MALBOROUGH, MELROSE, NAtick, NEWTON, North Reading, Pepperell, Reading, Sherborn, Shirley, SOMERVILLE, Stoneham, Stow, Sudbury, Tewksbury, Townsend, Tyngsborough, Wakefield, WALTHAM, Watertown, Wayland, Westord, Westord, Westord, Westord, Winchester, Woburn, Total,	18 1,958 1,481 1,79 208 386 699 403 104 62 9,028 3,343 2,036 423 2,880 956 1,864 3,689 47 232 424 424 74 48 74 74 30 858 2,374 2,323 184 130 96 92 720 2,066	36 17 - 1 1 1 3 3 6 - - 114 33 17 2 2 2 7 8 8 24 18 2 2 1 4 4 - 1 1 6 8 1 6 8 1 6 1 1 1 1 1 1 1 1 1 1 1	1 397 84 5 10 16 31 19 2 2 472 615 107 120 439 81 44 231 1 1 2 5 7 7 497 80 - 4 4 21 10 1 122 162 181 112 13 2 12 40 88 5 5,135	103 7,458 3,472 593 726 484 1,583 1,768 299 378 15,456 9,572 3,069 1,013 9,018 5,811 2,497 351 2,497 351 2,497 351 2,497 351 2,497 351 4,931 4,931 4,931 4,931 5,82 3,133 6,421 4,931 3,186 - 156,635	
	 County of	Nantucket		,	
Nantucket,	 205		3	608	
Total,	 205		3	608	
	County	of Norfolk.			
Avon, Bellingham, Braintree, Brookline, Canton, Cohasset, Dedham, Dover, Foxborough, Franklin, Holbrook, Medfield,	197 154 513 3,052 840 209 999 65 166 473 196 108	1 -9 14 15 1 6 2 5 1	29 119 129 26 12 143 4 17 23 69 1	375 269 2,578 11,234 1,055 846 2,330 258 1,013 1,322 815 544	

## County of Norfolk - Concluded.

						Mary Madden Jackson of Bos- ton, Democratic.				
Citie	Cities and Towns.						Henry C. Hess of Boston, Socialist Labor.	Samuel P. Levenberg of Boston, Socialist.	Albert H. Curtis of Boston, Re- publican.	All Others.
Medway, Millis, Milton, Needham, Norfolk, Norwood, Plainville, QUINCY, Randolph, Sharon, Stoughton, Walpole,						238 134 698 329 52 1,042 44 2,431 605 182 818 443	1 5 1 2 5 5 - 52 3 4 4 3	14 7 52 38 10 133 10 386 66 14 101	580 352 3,079 2,025 232 2,036 448 10,048 1,066 754 1,458 1,072	
Wellesley, Westwood, Weymouth, Wrentham,	:	:	:		:	489 95 1,073 73 15,718	5 3 5 -	51 23 153 5 1,692	1,909 402 3,256 468 51,824	-
						County o	f Plymouth			
Abington, Bridgewater, Brockton, Carver, Duxbury, East Bridgewat Halifax, Hanover, Hanson, Hingham, Hull, Kingston, Lakeville, Marion, Marshfield, Mattapoisett, Middleborougi Norwell, Pembroke, Plympouth, Plympton, Rockland, Scituate, Warehan, West Bridgewat Whitman, Total,	h,					389 360 4,293 49 103 220 6 70 61 471 95 110 31 40 50 290 48 39 516 17 29 886 200 194 77 679	10 3 88 	107 355 1,638 1 2 51 1 18 18 19 15 18 8 5 5 - 3 1 1 50 - 4 4 76 3 2 237 237 222 222 225	1,283 1,192 13,178 169 451 879 136 598 457 1,398 457 1,398 457 2,250 305 489 446 1,993 409 273 2,436 133 159 1,728 756 790 667 2,013	5
						County	of Suffolk.			
Boston, . Chelsea, Revere, . Winthrop,			:			62,513 2,008 2,020 1,011	853 41 17 3	8,179 676 555 132	95,034 4,539 3,991 4,525	- -
Total,						67,552	914	9,542	108,089	-

### County of Worcester.

Cities and Towns	•	Mary Madden Jackson of Bos- ton, Democratic	Henry C. Hess of Boston, Socialist Labor.	Samuel P. Levenberg of Boston, Socialist.	Albert H. Curtis of Boston, Re- publican.	All Others.
Ashburnham, Athol, Athol, Auburn, Barre, Berlin, Blackstone, Bolton, Blackstone, Bolton, Brookfield, Chariton, Clinton, Dana, Douglas, Dudley, Frrchburg, Gardner, Grafton, Hardwick, Harlward, Holden, Hopedale, Hubbardston, Lancaster, Leicester, Leominster, Lunenburg, Mendon, Milford, Millbury, Millville, Northbrough, Northbrough, Northbrough, Northbrough, Northbrough, Northbrough, Royalston, Rutland, Seressam, Phillipston, Princeton, Royalston, Rutland, Suthbridge, Southborough, Southbridge, Southbridge, Serencer, Sterling, Sturbridge, Sturbridge, Sutton, Templeton, Upton, Uyboridge, Warren, Webster, West Boylston, West Boylston, West Brookfield, Westborough, Westbrough, Westbrough, Westbrookfield, Westbrookf		101 459 221 108 21 529 27 172 70 1,479 42 118 180 3,648 825 363 197 89 161 33 72 419 1,248 44 47 72 1,732 398 236 17 72 1,732 398 236 16 16 16 16 16 16 16 16 16 1	7 2 4 4 2 4 - 1 1 15 - 4 28 13 1 1 20 5 5 2 - 2 2 1 1 20 5 5 1 1 1 20 5 5 1 1 1 1 1 3 4 4 1 1 4 1 1 - 6 6 5 1 1 1 1 1 3 4 4 1 1 4 1 1 - 6 6 1 1 1 1 3 3 4 4 1 1 4 1 1 3 3 6 4 1 1 4 4 1 1 3 3 6 4 1 1 4 4 1 1 3 3 6 4 1 1 1 4 1 1 1 1 1 1 1 1 1 1 1 1 1 1	5 35 14 11 3 4 1 1 5 2 6 6 127 2 15 1427 190 8 8 3 1 1 9 9 6 6 3 3 1 1 2 2 8 8 5 5 10 4 6 6 7 7 16 7 1 1 2 2 7 6 6 7 7 16 7 1 1 2 2 7 6 6 4 7 7 2 2 2 7 9 7 7 6 5 2 7 9 7 6 5 2 7 9 7 6 5 7 6 5 7 7 6 5 7 7 6 5 7 7 6 5 7 7 6 5 7 7 6 5 7 7 6 5 7 7 6 5 7 7 6 5 7 7 7 6 5 7 7 7 7	465 2,120 872 552 330 437 214 307 353 2,315 155 358 484 6,588 2,633 1,232 409 337 680 839 254 492 679 3,806 426 235 1,682 1,073 379 83 565 593 1,527 167 767 767 767 767 767 767 767 719 181 83 194 208 245 245 245 245 245 245 245 245 245 245	

### Aggregate of Votes.

(	Cou	nties				Mary Madden Jackson of Bos- ton, Democratic.	Henry C. Hess of Boston, Socialist Labor.	Samuel P. Levenberg of Boston, Socialist.	Albert H. Curtis of Boston, Re- publican.	All Others.
Barnstable,						1,125	11	29	6,383	7
Berkshire,						10,956	113	704	20,138	-
BRISTOL, .						17,719	400	2,179	56,734	
Dukes Coun	ΤY,		•			150	2	3	1,013	_
Essex, .				•		30,562	569	6,076	95,057	_
Franklin,	•					2,543	42	242	9,931	
HAMPDEN,						19,153	202	$\frac{1,718}{286}$	46,734	_
HAMPSHIRE,			•			5,305	28 645	5,135	13,174	-
Middlesex, Nantucket,	•	•	•		•	$61,655 \\ 205$	049	ə,13ə 3	156,635 608	
Norfolk,			•	•	•	15,718	147	$1.69\overset{3}{2}$	51,824	
Plymouth,	•		•			9,373	143	2,561	33,531	5
Suffolk,			•		•	67,552	914	9,542	108,089	-
Worcester,	:	:		:	:	34,663	364	2,097	81,239	_
TOTAL,						276,679	3,580	32,267	681,140	12

## Presidential Electors, District 13.

### County of Barnstable.

Citie	Cities and Towns.						Walter J. Hoar of Boston, Socialist Labor.	Samuel Zorn of Boston, Social- ist.	Ernest B. Dane of Brookline, Re- publican.	All Others.
Barnstable, Bourne, Brewster, Chatham, Dennis, Eastham, Falmouth, Harwich, Mashpee, Orleans, Provincetowr Sandwich, Truro, Wellfleet, Yarmouth,						306 100 32 43 44 22 150 51 4 40 74 143 13 37 66	1 - - 4 - - 3 - - 1 - 2	8 3 2 - 1 - 3 3 3 - 1 - 7 - 7	1,114 719 219 441 545 118 873 442 43 363 521 293 95 236 361	1
Total,						1,125	11	29	6,383	7

### County of Berkshire.

							l _			
Adams, .		•				889	17	. 120	1,785	-
Alford, .						32	-	-	36	-
Becket, .						65	-	1	189	-
Cheshire, .						133	1	4	231	-
Clarksburg,						35	-	_	234	-
Dalton, .						505	1	20	877	_
Egremont,						46	-	_	130	-
Florida, .						4	_	2	50	_
Great Barring	gton,					604	-	34	1,127	_
Hancock, .						20	-	-	95	_
Hinsdale,						129	-	1	167	_
Lanesborough	١.					63	_	4	205	_
Lee,	٠.					562	8	12	683	_
Lee, Lenox, .						498	4	14	547	_
Monterey,						22		2	65	_
Mount Washi	ngtor	١.				6	_	_	23	_
New Ashford		٠,		·	Ċ	6	-		28	_
New Marlbor	ough.		·			76	2	_	150	-
NORTH ADAM	ıs.			Ċ		1,847	28	141	3,489	
Otis, .				·		22	ĩ	l 111	89	_
Peru, .		·		•	•	16			27	_
PITTSFIELD,					•	4,583	49	307	7,707	_
Richmond.	·	·		·	•	37	-	4	140	_
Sandisfield,			•	•	•	19	_	3	60	_
Savoy, .	•	·	•	•	•	19		_	70	_
Sheffield.		•	•	•	•	83		4	276	
Stockbridge,		•	•	•	•	194		18	421	
Tyringham.	•	•	•	•	•	22		10	79	_
Washington.			•	•	•	7		1	58	
West Stockbr			•	:	•	106	1	6	187	_
Williamstown	me,	•	•	•	•	293	1	0	843	_
Windsor, .	, .	•	•	•	•	13	1	4	70	_
mindsol, .	•	•	•	•		19		1	10	-
Total,						10,956	113	704	20,138	_

### County of Bristol.

Cities	and To	owns	•		Dorothy Whipple Fry of Brook- line, Democratic.	Walter J. Hoar of Boston, Socialist Labor.	Samuel Zorn of Boston, Social- ist.	Ernest B. Dane of Brookline, Re- publican.	All Others.
Acushnet, ATTLEBORO, Berkley, Dartnouth, Dighton, Easton, Fairhaven, Frectown, Mansfield, New Bedford, North Attlebor North Attlebor Notton, Raynham, Rehoboth, Seekonk, Somerset, Swansea, TAUNTON, Westport, Total,	ough,				79 858 21 72 42 417 206 8.166 8.166 8.285 3.949 690 67 18 28 53 145 47 2,511 33 17,719	4 18 2 2 3 2 5 8 147 - 4 152 14 - 2 2 - 2 1 3 3 4 152 14 2 2 4 4 152 14 2 2 4 4 4 4 4 4 4 4 4 4 4 4 4 4 4 4	14 162 5 43 1 55 36 508 3 32 947 139 6 8 6 15 8 8 5 18 18 19 19 19 19 19 19 19 19 19 19	374 4,191 189 786 513 1,297 1,595 15,943 275 1,440 18,039 2,142 667 320 391 581 701 556 6,118 616	
<u> </u>			_		, , ,		-,		
					County of I	Oukes Count	<b>y</b> .		
Chilmark, Edgartown, Gay Head, Gosnold, Oak Bluffs, Tisbury, West Tisbury,					21 24 - 10 32 42 21	- 1 - 1 - 2	1 - - - 2 -	61 246 40 35 242 298 91	
Total,			•	•	150	2	3	1,013	
					County	of Essex.			
Amesbury, Andover, Beverkly, Boxford, Danvers, Essex, Georgetown, Gloucester, Groveland, Hamilton, Haverhill, Ipswich, Lawrence, Lynn, Lynnfield, Manchester, Marblehead, Merrimac, Merrimac, Middleton, Nahant, Newbury, Newburyport					829 345 1,333 20 672 95 117 945 164 105 2,486 4,354 9,372 67 154 704 107 373 47 143 1,039	8 8 18 2 10 - 15 5 5 3 42 - 80 143 3 1 6 2 11 - 1	155 21 238 9 103 7 22 112 56 4 984 7 7 1,004 1,781 11 6 68 37 191 7	2,400 2,708 5,649 177 2,526 425 515 4,771 633 486 10,427 1,129 12,459 17,520 431 797 2,91 733 3,848 457 505 3,384	

## County of Essex — Concluded.

Cities	and	l To	wns	١.		Dorothy Whipple Fry of Brook- line, Democratic.	Walter J. Hoar of Boston, Socialist Labor.	Samuel Zorn of Boston, Social- ist.	Ernest B. Dane of Brookline, Re- publican.	All Others.
North Andow Peabody, Rockport, Rowley, Salem, Salisbury, Saugus, Swampscott, Topsfield, Wenham, West Newbur,						378 1,975 1113 81 3,140 78 515 399 24 46 74	36 3 110 1 25 9 1 1 1 1	47 205 36 2 489 14 170 47 1 4 21	1,820 2,851 1,014 323 7,718 438 2,591 2,650 291 377 391	- - - - - - - - - - - - - - - - - - -
						County	of Franklin.			
Ashfield, . Bernardston, Buekland, Charlemont, Colrain, Conway, Deerfield, Erving, Gill, Greenfield, Hawley, Heath, Leverett, Leyden, Monroe, Monroe, Montague, New Salem, Northfield, Orange, Rowe, Shelburne, Shutesbury, Sunderland, Warwick, Wendell, Whately, Total,						50 27 90 30 45 58 101 66 57 867 8 9 11 1 8 4 566 62 26 62 261 8 8 7 31 28 18 40 26 26 26 26 27 31 31 31 31 31 31 31 31 31 31 31 31 31	1 	2 - 6 1 9 9 2 8 8 2 - 132 1 1 - 42 2 - 7 31 - 7 1 1 1 1 1 1 1 1 1 1 1 1 1 1 1 1 1	172 207 372 209 409 409 165 395 176 174 3,110 69 70 109 84 29 1,013 114 487 1,513 71 490 42 200 59 53 139	
Total,	•	•	•	٠	٠	2,543	42	242	9,931	-
						County o	f Hampden.			
Agawam, . Blandford, Brimfield, Chester, . CHICOPEE, East Longmer Granville, Hampden, Holland, HOLYOKE, Longmeadow, Ludlow, .						249 27 40 50 1,682 77 34 36 4 5,032 159 296	2 - - 16 4 - - - 60 3 3	19 -6 11 199 6 - - 443 9 14	758 133 172 236 4,042 491 148 98 39 9,129 836 693	- - - - - - - - - - - - - - - - - - -

#### County of Hampdon - Concluded.

			Cou	nty of Ham	pden — Conc	luded.		
Cities an	nd T	owns		Dorothy Whipple Fry of Brook- line, Democratic.	Walter J. Hoar of Boston, Socialist Labor.	Samuel Zorn of Boston, Social- ist.	Ernest B. Dane of Brookline, Re- publican.	All Others.
Monson, Montgomery, Palmer, Palmer, Southwick, Southwick, Springfield, Wales, West Springfield, Westfield, Wilbraham, Total,				407 7 816 47 45 7,542 11 21 978 1,487 106 ————————————————————————————————————	2 3 8 8 - 84 - 7 10 - 202	14 -14 4 1 1 869 - 63 45 1	861 44 1,358 282 268 21,328 32 132 2,407 2,967 280 46,734	- - - - - - - - - - - - - - - - - - -
			 	County of	Hampshire	•		
Amherst, Belchertown, Chesterfield, Cummington, Easthampton, Enfield, Goshen, Granby, Greenwich, Hadley, Hatfield, Huntington, Middlefield, NORTHAMPTON, Pelham, Plainfield, Prescott, South Hadley, Southampton, Ware, Westhampton, Williamsburg, Worthington,				479 153 26 16 501 22 6 23 18 92 226 138 42 2,091 12 16 1 324 37 864 37 864 5,305	1 3  5  1 1  4  10  2 2  2 2  2	3 3 1 2 64 - - 1 1 1 1 - - 5 - 150 - - 2 2 19 - - 2 26 - 7 - 2 2 2 2 3 2 3 2 3 2 3 2 3 2 3 2 3 2 3	1,446 388 127 158 1,785 256 66 160 111 299 280 280 280 3,973 119 111 80 1,539 231 1,051 115 409 132 13,174	
				County o	f Middlesex.			
Acton, Arlington, Ashby, Ashland, Ayer, Bedford, Belmont, Billerica, Boxborough, Burlington, Cambridge, Carlisle, Chelmsford, Concord, Dracut,				88 1,389 42 121 306 78 718 344 23 35 10,508 27 317 570 214		2 116 9 9 28 5 5 55 53 - 7 825 49 16	704 5,303 168 572 587 408 3,077 990 81 229 16,289 1,452 1,518 736	

County of Middlesex - Concluded.

				000	inty of Mide				
Cities	and T	'owns	3.		Dorothy Whipple Fry of Brook- line, Democratic	Walter J. Hoar of Boston, Socialist Labor.	Samuel Zorn of Boston, Social- ist,	Ernest B. Dane of Brookline, Re- publican.	All Others.
Dunstable, EVERETT, Framingham, Groton, Holliston, Hopkinton, Hudson, Lexington, Lincoln, Lincoln, Lincoln, Lincoln, MALDEN, MALBOROUGH MAYNARD, MEDFORD, MEDFORD, NOTH Reading Pepperell, Reading, Sherborn, Shirley, Somerville, Stomeham, Stow, Townsend, Tyngsborough, Wakefield, Waltham, Wattham, Wayland, Wastord,					18 1,958 1,481 179 208 386 699 403 104 62 9,028 3,343 2,036 423 2,880 956 1,864 3,689 47 232 424 59 97 6,112 741 94 30 858 2,374 2,323 1,84 130	36 17 1 1 3 6 6 7 114 33 17 27 8 24 18 16 16 16 16 16 16 16 17 18 18 19 10 10 10 10 10 10 10 10 10 10	1 397 884 5 10 16 31 19 2 2 472 615 107 120 439 81 44 231 1 4 12 5 7 497 80 - 4 24 10 11 22 162 181 12 13	103 7,458 3,472 593 726 484 1,583 1,768 299 378 15,456 9,572 3,069 1,013 9,018 5,811 2,495 12,407 335 659 2,497 335 17,246 2,082 317 336 465 423 286 3,133 6,421 4,931 5655 532	
Weston, Wilmington, Winchester, WOBURN,			:	:	96 92 720 2,066	- - 6 29	12 40 88	803 612 3,139 3,186	- - -
Total,					61,655	645	5,135	156,635	
				-	County of	Nantucket.		1	<u> </u>
Nantucket,			_		205	_	3	608	
Total,					205		3	608	
					County	of Norfolk.	<u> </u>	}	
Avon,					197	1	29	375	
Bellingham, Braintree, Brookline, Canton, Cohasset, Dedham, Dover, Foxborough, Franklin, Holbrook, Medfield,					154 513 3,052 840 209 999 65 166 473 196 108	14 14 15 1 6 2 - 5	119 129 26 12 143 4 17 23 69	269 269 1,234 11,055 846 2,330 258 1,013 1,322 815 544	-

## County of Norfolk - Concluded.

					000	inty of Nori				
Cities	and	i To	wns			Dorothy Whipple Fry of Brook- line, Democratic.	Walter J. Hoar of Boston, Socialist Labor.	Samuel Zorn of Boston, Secial- ist,	Ernest B. Dane of Brookline, Re- publican.	All Others.
Medway, Millon, Milton, Needham, Norfolk, Norwood, Plainville, QUINCY, Randolph, Sharon, Stoughton, Walpole, Wellesley, Westwood, Weymouth, Wrentham, Total,						238 134 698 329 52 1,042 44 2,431 605 182 818 443 489 95 1,073 73	1 1 5 1 2 5 5 - 52 3 3 4 3 3 5 5 - 7	14 7 52 38 10 133 10 386 66 14 101 52 51 23 153 5 1,692	580 352 3,079 2,025 232 2,036 448 10,048 1,066 754 1,458 1,072 1,909 402 3,256 468	
						G	s Diene essele			
						County of	f Plymouth.			
Abington, Bridgewater, Bridgewater, Carver, Duxbury, East Bridgewater, Hanover, Hanover, Hanover, Hanoson, Hingham, Hull, Kingston, Marshfield, Martion, Marshfield, Mattapoisett, Middleboroug Norwell, Pembroke, Plymouth, Plympton, Rochester, Rockland, Seituate, Wareham, West Bridgew	: : : : : : : : : : : : : : : : : : :					3S9 360 4,293 49 103 220 6 70 61 471 95 110 31 40 50 290 48 39 516 17 29 886 290 194 77 679	10 3 888 	107 35 1,638 1 2 51 1 18 19 15 18 8 5 - 3 1 50 - 4 76 3 2 2 2 2 2 2 2 2 2 2 2 2 2	1,283 1,192 13,178 13,178 1451 879 136 451 879 136 598 457 1,398 421 572 250 305 489 446 1,993 409 273 2,436 133 159 1,728 756 790 667 2,013	
Total,					٠	9,373	143	2,561	33,581	2
						County	of Suffolk.			
Boston, . CHELSEA, REVERE, . Winthrop,	:	:		:	:	62,513 2,008 2,020 1,011	853 41 17 3	8,179 676 555 132	95,033 4,539 3,991 4,525	
Total,						67,552	914	9,542	108,088	-

# $Presidential\ Electors,\ District\ 13-- {\bf Continued}.$

### County of Worcester.

					y of worcester.			
Cities :	and To	wns.		Dorothy Whipple Fry of Brook- line Democratic	Walter J. Hoar of Boston, Socialist Labor.	Samuel Zorn of Boston, Social- ist.	Ernest B. Dane of Brookline, Re- publican.	All Others.
Ashburnham, Ashol, Athol, Auburn, Barre, Berlin, Berlin, Blackstone, Bolton, Boylston, Brookfield, Charlton, Clinton, Donglas, Dudley, Firchburg, Gardner, Grafton, Hardwick, Harvard, Holden, Holden, Hobbardston, Lancaster, Leicester, Leicester, Leicester, Leicester, Leicester, Mendon, Milford, Millbury, Millville, North Brookfiel Northborough, Northbridge, Oakham, Oxford, Paxton, Phillipston, Princeton, Royalston, Rutland, Southbridge, Southbridge, Sutton, Templeton, Upton, Usbridge, Warren, West Brookfiel Westbrovugh, Westminster, Winchendon, Worcester,				459 221 108 21 108 21 529 27 17 172 70 1,479 412 118 180 3,648 825 363 197 89 72 419 1,248 44 1,732 398 236 17 352 182 788 132 788	4 114 114 1 - 6 1 3 174	5 35 14 11 3 4 1 1 5 2 6 127 -2 15 427 190 8 3 1 1 9 9 6 6 3 1 1 2 1 2 1 3 4 4 1 1 1 1 1 1 1 1 1 1 1 1 1	465 2,120 872 872 872 872 872 872 872 872 872 872	
		-	-	52,000	1	1	1	1

# $Presidential\ Electors,\ District\ 13-- {\bf Concluded}.$

### Aggregate of Votes.

Counties.	Dorothy Whipple Fry of Brook- line, Democratic.	Walter J. Hoar of Boston, Socialist Labor.	Samuel Zorn of Boston, Social- ist.	Ernest B. Dane of Brookline, Re- publican.	All Others.
Barnstable,	1,125	11	29	6,383	7
Berkshire,	10,956	113	704	20,138	-
Bristol,	17,719	400	2,179	56,734	-
Dukes County,	150	2	3	1,013	-
Essex,	30,562	569	6,076	95,057	_
Franklin,	2,543	42	242	9,931	-
HAMPDEN,	19,153	202	1,718	46,734	-
Hampshire,	5,305	28	286	13,174	_
MIDDLESEX,	61,655	645	5,135	156,635	-
NANTUCKET,	205	-	3	608	-
Norfolk,	15,718	147	1,692	51,824	_
Plymouth,	9,373	143	2,561	33,581	2
Suffolk,	67,552	914	9,542	108,088	-
Worcester,	34,663	364	2,097	81,239	<u> </u>
Тотац,	276,679	3,580	32,267	681,139	9

# Presidential Electors, District 14.

## County of Barnstable.

Citie	s a	nd T	owns	3.	Eugenia B. Froth- ingham of Bos- ton, Democratic.	Patrick II. Loftus of Abington, So- cialist Labor.	N. Albion Jeppson of Brockton, So- cialist.	Harold C. Keith of Brockton, Re- publican.	All Others.
Barnstable, Bourne, Brewster, Chatham, Dennis, Eastham, Falmouth, Harwich, Mashpee, Orleans, Provincetown Sandwich, Truro, Wellfleet, Yarmouth,					306 100 32 43 44 42 22 150 51 4 40 74 143 13 37 66	1 	8 3 2 1 - - 3 3 3 - - 7 - 7	1,114 719 219 441 545 118 873 442 43 363 521 293 95 236 361	1 
Total,					1,125	11	29	6,383	7

### County of Berkshire.

							l .	1	
Adams,					889	17	120	1,785	_
Alford,					32	_	_	36	l –
Becket,					65		1	189	
Cheshire					133	1	4	231	l –
Clarksburg, .					35	_		234	_
Dalton,					505	1	20	877	i _
Egremont, .				- 1	46			130	_
Florida,	•		•		4		2	50	_
Great Barringto	n ·	•	•	•	604		$3\overline{4}$	1,127	
Hancock,		•	•		20		04	95	_
Hinsdale.		•	•	•	129		1.	167	_
Lanesborough,		•	•	•	63			205	_
Tanesborough,		•	•	•	562	8	$\frac{4}{12}$	683	_
Lee, Lenox,	•		•	•	1 498				_
Mental	•	•	•	•		4	14	547	_
Monterey, .			•	•	22	_	2	65	-
Mount Washingt	on,		•		6	-	-	23	-
New Ashford, .		•		•	_6	_	-	28	
New Marlboroug	gh, .				76	2	l	150	-
NORTH ADAMS,					1,847	28	141	3,489	-
Otis,					22	1	1	89	-
Peru,					16	-	-	27	-
Pittsfield, .					4,583	49	307	7,707	
Richmond, .					37	-	4	140	-
Sandisfield, .					19	-	3	60	-
Savoy,					19	-	-	70	
Sheffield,					83	l ' –	4	276	_
Stockbridge, .					194	-	18	421	_
					22	_	_	79	_
Washington, .					7	_	1	58	_
West Stockbridg	е				106	1	6	187	
Williamstown, .		·	•	· ·	293	l î	l 4	843	_
Windsor,			·	÷	13		i	70	_
Total, .					10,956	113	704	20,138	

## County of Bristol.

Cities and Towns.	Eugenia B. Froth- ingham of Bos- ton, Democratic.	Patrick H. Loftus of Abington, So- cialist Labor.	N. Albion Jeppson of Brockton, So- cialist.	Harold C. Keith of Brockton, Re- publican.	All Others.							
Acushnet, ATTLEBORO, Berkley, Dartmouth, Dighton, Easton, Fairhaven, Fattl River, Freetown, Mansfield, New Bedford, North Attleborough, Norton, Raynham, Rehoboth, Seekonk, Somerset, Swansea, TAUNTON, Westport, Total,	79 858 21 72 42 417 206 8,166 8,166 67 18 28 53 145 47 2,511 33	4 18 2 3 2 5 8 147 - 4 152 114 - 2 2 2 1 32 2 1 33 2 5 8 8 147 - 4 152 152 152 152 152 152 152 152 152 152	14 162 5 43 1 55 36 508 3 32 947 139 6 8 6 15 5 184 2 2,179	374 4,191 189 786 513 1,297 1,595 15,943 275 1,440 18,039 2,142 667 320 391 556 6,118 616								
County of Dukes County.												
Chilmark, Edgartown, Gay Head, Gosnold, Oak Bluffs, Tisbury, West Tisbury,	21 24 - 10 32 42 21	1 - 1 - 2	1 - - - 2 - 3	61 246 40 35 242 298 91	- - - - - -							
	County	of Essex.										
Amesbury, Andover, Beverly, Boxford, Danvers, Essex, Georgetown, GLOUCESTER, Groveland, Hamilton, HAVERHILL, Ipswich, LAWRENCE, LYNN, Dynnfield, Manchester, Marblehead, Merrimac, Merrimac, Middleton, Nahant, Newbury, Ne	829 345 1,333 20 672 95 117 945 164 105 2,486 214 4,354 9,372 67 154 704 707 373 47 143 54 1,039	8 8 8 8 18 2 10	155 21 238 9 103 7 22 112 56 4 984 7 1,004 1,781 11 6 68 37 191 7 25 8	2,400 2,708 5,649 1,77 2,526 425 515 4,771 633 486 10,427 1,129 12,459 17,520 431 797 2,291 733 3,848 322 457 505 3,384								

					c	ounty of Es	sex — Conclu	ded.		
Citie	s an	d T	owns	3.		Eugenia B. Froth- inglam of Bos- ton, Democratic.	Patrick H. Loftus of Abington, So- cialist Labor.	N. Albion Jeppson of Brockton, So- cialist.	Harold C. Keith of Brockton, Re- publican.	All Others.
North Andov PEABODY, Rockport, Rowley, SALEM, Salisbury, Saugus, Swampscott, Topsfield, Wenham, West Newbur		:				378 1,975 113 81 3,140 78 515 399 24 46 74 30,562	4 36 3 -110 1 25 9 1 1 1 1	47 205 36 2 489 14 170 47 1 4 21	1,820 2,851 1,014 323 7,718 438 2,591 2,650 291 377 391	
						County	of Franklin.			
Ashfield, Bernardston, Buckland, Charlemont, Colrain, Conway, Deerfield, Erving, Gill, Greenfield, Hawley, Heath, Leverett, Leyden, Monroe, Montague, Norwhfield, Orange, Shelburne, Shelburne, Shelburne, Shutesbury, Sunderland, Warwick, Wendell, Whately,						50 26 90 30 45 58 101 66 57 867 8 9 11 8 4 566 26 261 8 8 7 7 31 28 18 40 20 21 21 21 21 21 21 21 21 21 21	1	2 - 6 1 1 9 2 2 8 8 2 - 132 1 42 31 - 3 1 1 1 1 242	172 209 372 209 409 165 395 176 174 3,110 69 70 109 84 29 1,013 114 487 1,513 71 490 422 200 59 53 139	
		_	· 	<u>.</u>	•	2,012	***	242	9,900	_
						County o	f Hampden.			
Agawam, . Blandford, Brimfield, Chester, Checopee, East Longmee Granville, Hampden, Holland, Holvore, Longmeadow, Ludlow,	:					249 27 40 50 1,682 77 34 36 4 5,032 159 296	2 - - 16 4 - - - 60 3 3	19 - 6 11 199 - 6  443 9 14	758 133 172 236 4,042 491 148 98 39 9,130 836 693	

## County of Hampden — Concluded.

Cities ar	ıd T	owns	3.		Eugenia B. Froth- ingham of Bos- ton, Democratic.	Patrick H. Loftus of Abington, So- cialist Labor.	N. Albion Jeppson of Brockton, So- cialist.	Harold C. Keith of Brockton, Re- publican.	All Others.
Monson, Montgomery, Palmer, Russell, Southwick, SPRINGFIELD, TOlland, Wales, West Springfield, Westfield,					407 7 816 47 45 7,542 11 21 978 1,487 106	2 3 8 - 84 - 7 10	14 14 4 1 1 869 - 63 45	\$61 44 1,358 282 268 21,328 32 132 2,407 2,967 280	
Wilbraham, .				1-	19,153	202	1,718	46,735	

### County of Hampshire.

Amherst,					479	1	3	1,446	_
Belchertown, .					153	3	3	388	i -
Chesterfield, .					26		í	127	_
Cummington, .					16	-	$\tilde{2}$	158	_
Easthampton, .					501	5	$6\overline{4}$	1,785	_
Enfield,	•	•	•	- 1	22	_	-	256	_
Goshen,	•	•	•		6	_	_	66	_
Granby,		·	•	•	23	1	1	160	_
Greenwich, .	•	•	•	•	18		î	111	
Hadley,	•	•	•	•	92			299	
Hatfield,	•	•	•	٠,	226	_	_	269	_
Huntington, .			•	٠,	138	4	5	280	
Middlefield, .				٠.	14	4	3	59	_
NORTHAMPTON,				٠.	2.091	10	150	3,973	_
Pelham,				٠ ا	12	10	150	119	_
Plainfield, .					16	- 1			_
Prescott,	•		•	-	10	- 1	2	111	_
					204	-		80	
South Hadley,				.	324	2	19	1,539	_
Southampton, .					37	-	-	231	_
Ware,					864	2	26	1,061	_
Westhampton,.					5	-	= =	115	_
Williamsburg, .		•			224	-	7	409	-
Worthington, .	•	•	٠		17	-	2	132	_
Total, .					5,305	28	286	13,174	

### County of Middlesex.

					i .	r .		ı
Acton, .				88	_	2	704	_
Arlington,				1,389	15	116	5,303	i –
Ashby, .				42	-	9	168	_
Ashland, .				124	3	9	572	-
Ayer, .				306	4	28	587	-
Bedford, .				78	2	5	408	-
Belmont, .				718	3	58	3,077	-
Billerica, .				344	1	53	990	-
Boxborough,				23	_	→	81	-
Burlington,				35		7	229	-
CAMBRIDGE,				10,808	90	825	16,289	-
Carlisle,				27	-	_	138	-
Chelmsford,				317	7	49	1,452	-
Concord, .				570	1	16	1,518	_
Dracut, .			٠.	214	5	5	736	-

#### County of Middlesex - Concluded.

				_	 				
Citie	s an	d To	owns		Eugenia B. Froth- ingham of Bos- ton, Democratic.	Patrick H. Loftus of Abington, So- cialist Labor.	N. Albion Jeppson of Brockton, So- cialist.	Harold C. Keith of Brockton, Re- publican.	All Others.
Dunstable, EVERETT, Framingham, Groton, Holliston, Hopkinton, Hudson, Lexington, Lincoln, Littleton, Lowell, Malden, Malden, Medford, North Readin Fepperell, Reading, Storeham, Stow, Somenville, Stomeham, Stow, Tewksbury, Tewksbury, Townsend, Tyngsborougi Wakefield, Waltham, Watertown, Wayland, Westford, Westford, Westford, Wilmington, Wilmington, Wilmington, Woburn, Total,					18 1,958 1,481 1779 208 386 699 403 104 62 9,028 3,343 2,956 1,364 3,689 47 232 424 59 77 6,112 741 48 54 74 94 30 858 82,374 2,323 184 130 96 61,655	36 17 - 1 1 1 3 6 - - 114 33 17 2 27 8 24 18 2 2 1 4 - - 1 6 6 - - - 1 1 6 6 - - - 1 1 4 - - - - - - - - - - - - -	1 397 84 5 10 16 31 19 2 2 472 615 107 120 439 81 44 231 1 1 22 5 7 7 497 80 - 4 24 10 1 122 162 181 12 12 13 2 2 12 40 88 8 5,135	103 7,458 3,472 593 726 484 1,583 1,768 299 378 15,456 9,572 3,969 1,013 9,018 5,811 2,495 12,497 351 659 2,497 359 17,246 2,082 3,133 6,421 4,931 565 532 803 6,421 4,931 565 532 803 6,421 4,931 565 532 803 6,421 4,931 565 532 803 6,421 4,931 565 532 803 6,421 4,931 565 532 803 6,421 4,931 565 532 803 6,421 4,931 565 532 803 6,421 4,931 565 532 803 6,421 4,931 565 532 803 6,421 4,931 565 532 803 6,421 4,931 565 532 803 6,421 4,931 565 565 532 803 6,421 4,931 565 565 565 565 565 565 565 565 565 56	
					County o	f Nantucket			
Nantucket,					205	-	3	608	_
Total,					205	-	3	608	-
					County	of Norfolk.			
Avon, Bellingham, Braintree, Brookline, Canton, Cohasset, Dedham, Dover, Foxborough, Franklin, Holbrook, Medfield,					197 154 513 3,052 840 209 999 65 166 473 196 108	1 -9 14 15 1 6 2 -5 1	29 5 119 129 26 12 143 4 17 23 69	375 269 2,578 11,234 1,055 846 2,330 258 1,013 1,322 815 544	

			~		Co	unty of Nor		luded.		
Citie	es an	d T	owns	3.		Eugenia B. Froth- ingham of Bos- ton, Democratic.	Patrick H. Loftus of Abington, So- cialist Labor.	N. Albion Jeppson of Brockton, So- cialist.	Harold C. Keith of Brockton, Re- publican.	All Others.
Medway, Millis, Milton, Needham, Norwood, Plainville, Quincr, Randolph, Stoughton, Walpole, Wellesley, Westwood, Weymouth, Wrentham, Total,						238 134 698 329 52 1,042 44 2,431 605 182 818 443 489 95 1,073 73	1 1 1 5 5 5 5 5 2 3 4 4 3 3 5 3 3 5 5 7 7 1 4 7 1 7 1 7 1 7 1 7 1 7 1 7 1 7 1	14 7 52 38 10 133 10 386 66 14 101 52 51 23 153 5 1,692	550 352 3,079 2,025 232 2,036 448 10,048 1,066 754 1,458 1,072 1,909 401 3,256 468 51,823	
						County o	f Plymouth.			
Abington, Bridgewater, Brockton, Carver, Duxbury, East Bridgew Halifax. Hanover, Hanover, Hanson, Hingham, Hull, Kingston, Lakeville, Marion, Marshfield, Mattapoisett, Middleboroug Norwell, Pembroke, Plymouth, Plympton, Rockland, Scituate, Wareham, West Bridgew Whitman, Total,	yh,					389 360 4,293 49 103 220 6 70 61 471 95 110 31 40 50 50 290 48 39 516 17 29 886 200 194 77 679	10 3 88 - 6 - 1 4 2 - 1 - 1 4 - 1 9 - 3 2 - 1 7	107 35 1,638 1 2 51 18 19 15 18 8 5 - 3 1 50 - 4 76 3 2 237 2 237 20 222 2,561	1,283 1,192 13,178 169 451 879 136 598 457 1,398 421 572 250 305 439 446 1,993 409 273 2,436 133 159 1,728 756 790 667 7,013 33,581	
						County	of Suffolk.		·	
Boston, . Chelsea, Revere, . Vinthrop,	:	:	:	:		62,513 2,008 2,020 1,011	853 41 17 3	8,180 676 555 132	95,033 4,539 3,991 4,525	
Total,					.	67,552	914	9,543	108,088	-

### County of Worcester.

Cities and Towns.				 	worcester.			
Atholn, 4499 2 355 2,120 — Auburn, 2211 4 14 872 — Barre, 108 2 111 852 — Barre, 108 2 111 852 — Barre, 108 2 111 552 — Barre, 108 2 111 552 — Barre, 108 2 11 — 3 3300 — Blackstone, 529 4 4 4 437 — Belton, 277 — 1 214 — Boylston, 177 — 5 5 241 — Brookfield, 172 1 2 307 — Charlton, 7 1 5 24 307 — Charlton, 7 1 5 1 27 2,315 — Charlton, 1,479 15 127 2,315 — Charlton, 1,479 14 12 12 12 12 12 12 12 12 12 12 12 12 12	Cities a	nd Tow	ns.	Eugenia B. Froth- ingham of Bos- ton, Democratic.	Patrick H. Loftus of Abington, So- cialist Labor.	N. Albion Jeppson of Brockton, So- cialist.	C. cktc	All Others.
	Athol, Athol, Auburn, Barre, Berlin, Berlin, Belackstone, Belton, Boylston, Brookfield, Charlton, Clinton, Dana, Douglas, Dudley, FITCHBURG, Gardner, Grafton, Hardwick, Harvard, Holden, Hopedale, Hubbardston, Lancaster, Leicester, Leicester, Leominster, Lunenburg, Mendon, Millbury, Millville, New Braintree, North Brookfield Northborough, Northbridge, Oakham, Oxford, Paxton, Petersham, Phillipston, Princeton, Royalston, Rutland, Shrewsbury, Southborough, Southborough, Southborough, Southborough, Southborough, Southborough, Southbridge, Speneer, Sterling, Stutton, Templeton, Upton, Uxbridge, Warren, West Brookfield, West Brookfield, West Brookfield, West Brookfield, West Brookfield, Westborough, West			459 221 108 21 108 21 529 27 17 172 70 1,479 42 118 180 3,648 825 363 197 89 72 419 1,248 44 44 1,732 1,732 398 236 17 352 1132 788 1165 12 132 134 165 121 134 165 1551 120 113 189 138 428 259 749 39 86 437 333 383	2 4 4 - 1 15 - 4 28 13 1 2 - 4 - 2 2 11 1 20 5 2 - 2 - 2 - 2 6 5 1 1 - 1 1 3 4 1 4 1 1 - 6 1 3	35 14 11 3 4 1 5 2 6 127 128 127 190 8 3 1 1 1 2 1 2 1 2 1 2 1 2 1 2 1 2 1 2 1	2,120 872 552 330 437 214 241 507 383 2,315 155 388 484 6,858 2,633 1,232 409 337 680 839 254 426 235 1,681 1,073 3,79 83 565 1,073 3,79 83 565 1,073 1,121 1,171	- - -

### Aggregate of Votes.

Counties.	Eugenia B. Froth- ingham of Bos- ton, Democratic.  Patrick H. Loftus of Abington, So- cialist Labor.	N. Albion Jeppson of Brockton, So- cialist.	Harold C. Keith of Brockton, Re- publican.	All Others.	
BARNSTABLE,	1,125	11	29	6,383	7
Berkshire,	10,956	113	704	20,138	-
Bristol,	17,719	400	2,179	56,734	-
Dukes County,	150	2	3	1,013	
Essex,	30,562	569	6,076	95,057	-
Franklin,	2,542	42	242	9,933	-
HAMPDEN,	19,153	202	1,718	46,735	-
Hampshire,	5,305	28	286	13,174	-
MIDDLESEX,	61,655	645	5,135	156,635	-
NANTUCKET,	205	-	3	608	-
Norfolk,	15,718	147	1,692	51,823	-
Plymouth,	9,373	143	2,561	33,581	2
Suffolk	67,552	914	9,543	108,088	-
Worcester,	34,663	364	2,097	81,238	_
TOTAL,	276,678	3,580	32,268	681,140	9

# Presidential Electors, District 15.

## County of Barnstable.

Citie	Cities and Towns.						Albert Barnes of Fall River, So- cialist Labor.	Morris Rosen of Brockton, So- cialist.	Joseph W. Martin, Jr., of North Attleborough, Republican.	All Others.
Barnstable, Bourne, Brewster, Chatham, Dennis, Eastham, Falmouth, Harwich, Mashpce, Orleans, Provincetown Sandwich, Truro, Wellfleet, Yarmouth, Total,						306 100 32 43 44 22 150 51 4 40 74 143 13 37 66	1 - 4 3 1 2	8 3 2 - 1 - 3 3 3 - 7 - 7 - 1	1,114 719 219 441 545 118 873 442 43 363 521 293 95 236 361	1 

### County of Berkshire.

							1	
Adams,				889	17	120	1,785	-
Alford,				32	-	· -	36	-
Becket,				65	-	1	189	-
Cheshire,				133	1	4	231	_
Clarksburg, .				35	_	_	234	_
				505	1	20	877	_
Egremont, .				46	_		130	_
Florida				4	_	2	50	_
Great Barrington,				604	_	34	1,127	_
Hancock,			•	20	_	-	95	_
Hinsdale, .		:	•	129	_	1	167	_
Lanesborough,		•	•	63	_	â	205	
Lee		•	•	562	8	12	683	
Lee, Lenox,		•	•	498	4	14	547	_
Monterey,		•	•	22	<u> </u>	2	65	
Mount Washington,		•	•	-6	_		23	_
New Ashford, .		•	•	6	_		28	
New Marlborough,		•	•	76	2	_	150	_
North Adams,		•	•	1,847	28	141	3,489	_
Otis,		•	•	22	1	141	3,459 89	-
Peru,		•	•	16	1	1	27	_
PITTSFIELD,		•	•	4,583	49	307		-
Richmond,			•	37	49		7,707	_
Sandisfield, .		•	•	19	_	4 3	140	-
	: :	•	•		_	3	60	-
Savoy, Sheffield		•	•	19	_		70	-
		•	•	83	_	4	276	-
		•	•	194	! -	18	421	-
Tyringham, .			•	22	-		79	-
Washington,				7	I -	1	58	-
West Stockbridge,				106	1	6	187	-
Williamstown, .				293	1	4	843	-
Windsor,				13	-	1	70	-
Total, .				10,956	113	704	20,138	
Total,		•		10,930	113	104	20,135	_

## County of Bristol.

							of Bristol.			
Cities	s an	d <b>T</b> o	wns	•		Harold E. Sweet of Attleboro, Dem- ocratic.	Albert Barnes of Fall River, So- cialist Labor.	Morris Rosen of Brockton, So- cialist.	Joseph W. Martin, Jr., of North- Attle borough, Republican.	All Others.
Acushnet, ATTLEBORO, Berkley, Dartmouth, Dighton, Easton, Fairhaven, Fairhaven, Fatl RIVER, Freetown, Mansfield, North Attleb Norton, Raynham, Rehoboth, Seekonk, Somerset, Swansea, TAUNTON, Westport, Total,		;;;;;;;;;;;;;;;;;;;;;;;;;;;;;;;;;;;;;;				79 858 21 72 42 417 206 8,166 32 285 3,949 690 67 18 28 47 2,511 33 	4 18 2 3 2 5 8 147 4 152 114 - 2 2 1 1 32 2 2 400	14 162 5 43 1 55 36 508 3 32 947 139 6 8 6 155 184 2 2,179	374 4,191 189 786 513 1,297 1,595 15,943 275 1,440 18,039 2,142 667 320 391 581 701 556 6,118 616	
						1	1		1	1
						County of I	Oukes Coun	ty.	1	1
Chilmark, Edgartown, Gay Head, Gosnold, . Oak Bluffs, Tisbury, . West Tisbury Total,		:	:	:	:	21 24 - 10 32 42 21	1 - 1 - 2	1 2 3	61 246 40 35 242 298 91	-
							·		1	1
						County	of Essex.	1	1	1
Amesbury, Andover, Andover, Beverly, Boxford, Danvers, Georgetown, GLOUCESTER, Groveland, Hamilton, HAVERHILL, Ipswich, LAWRENCE, LYNN, Lynnfield, Manchester, Marblehead, Merrimae, Methuen, Middleton, Nahant, Newbury, Newbury,						829 345 1,333 20 672 95 117 945 164 105 2,486 214 4,354 9,372 154 707 373 47 143 47 143 1,039	8 8 8 8 18 2 10 15 5 3 42 - 80 143 3 1 6 2 2 11 1 19	155 21 238 9 103 7 22 112 56 4 984 7 7 1,004 1,781 11 6 68 37 191 7 25 8	2,400 2,708 5,649 177 2,556 425 515 4,771 633 486 10,427 1,129 12,459 17,520 431 797 2,291 733 3,848 322 457 5005 3,384	

### County of Essex - Concluded

					C	ounty of Ess	sex — Conclu	ded.		
Cities	s an	d To	owns	•		Harold E. Sweet of Attleboro, Dem- ocratic.	Albert Barnes of Fall River, So- cialist Labor.	Morris Rosen of Brockton, So- cialist.	Joseph W. Martin, Jr., of North Attleborough, Republican	All Others.
North Andow PEABODY, Rockport, Rowley, SALEM, Salisbury, Saugus, Swampscott, Topsfield, Wenham, West Newbur						378 1,975 113 51 3,140 78 515 399 24 46 74	4 36 3 - 110 1 25 9 1 1 1 569	47 205 36 2 489 14 170 47 1 4 21	1,820 2,851 1,014 323 7,718 438 2,591 2,650 291 377 391	
						County o	f Franklin.			
Ashfield, Bernardston, Buckland, Charlemont, Colrain, Conway, Deerfield, Erving, Greenfield, Greenfield, Hawley, Heath, Leyden, Monroe, Monroe, Montague, New Salem, Northfield, Orange, Rowe, Shelburne, Shutesbury, Sunderland, Warwick, Wendell, Whately, Total						50 26 90 30 45 58 101 66 57 867 8 4 4 566 26 62 261 8 8 65 7	11	2 6 6 1 9 9 2 8 2 2 1 32 1 1 42 2 31 1 1 1 1 1 1 1 1 1 1 1 1 1 1 1 1 1	172 207 372 209 409 165 395 176 174 3,110 69 70 109 84 29 1,013 114 487 1,513 71 490 42 200 59 53 139	
Total,	•	•	•	•	٠	2,542	42	242	9,931	<u>-</u>
						County o	f Hampden.			
Agawam, . Blandford, Brimfield, Chester, . CHICOPEE, East Longme Granville, Hampden, Holland, HoLYOKE, Longmeadow Ludlow, .	:	v, .				249 27 40 50 1,682 77 34 36 4 5,032 159 296	2 - - 16 4 - - - 60 3 3	19 -6 11 199 6 - - 443 9 14	758 133 172 236 4,042 491 148 98 39 9,128 836 693	-

## County of Hampden - Concluded.

					Cou	inty of Ham	puen - Cone	rudea.		
Cities	s an	d To	owns	•		Harold E. Sweet of Attleloro, Dem- ocratic.	Albert Barnes of Fall River, So- cialist Labor.	Morris Rosen of Brockton, So- cialist,	Joseph W. Martin, Jr., of North Attleborough, Republican.	All Others.
Monson, Montgomery, Palmer, Russell, Southwick, SPRINGFIELD, Tolland, Wales, West Springfie Westfield, Wilbraham, Total,	: : : : : : : :					407 7 816 47 45 7,542 11 21 978 1,487 106	2 3 8 8 - - - 7 10 - - 202	14 	861 44 1,358 282 268 21,328 32 132 2,407 2,967 280	
	_					County of	Hampshire	•		
Amherst, . Belchertown, Chesterfield, Cummington, Easthampton, Enfield, Goshen, Granby, Grenwich, Hadley, Huntington, Middlefield, Northampton Pelham, Plainfield, Prescott, South Hadley Southampton Ware, Westhampton Williamsburg, Worthington,	N,					479 153 26 16 501 22 6 23 18 92 226 133 14 2,091 12 16 1 324 37 864 4 5 5 224 17 5,305	1 3 3	3 3 1 2 64 64 - - 1 1 1 1 - - 5 - 150 - - 2 19 - 26 - 7 2 26 - 7 2 2 2 2 2 2 2 2 2 2 2 2 2 2 2 2 2 2	1,446 388 127 158 1,785 256 66 160 111 299 269 280 280 3,973 111 80 1,539 231 1,061 115 409 132 13,174	
						- County 0	i middlesex.	1	1	1
Acton, Arlington, Ashloy, Ashland, Asyer, Bedford, Belmont, Billerica, Boxborough, Burlington, Cambrande, Carlisle, Chelmsford, Concord, Dracut,						88 1,389 42 124 306 78 718 344 23 35 10,508 27 317 570 214	15 -3 4 4 2 3 1 1 - 90 - 7 1 5	2 116 9 9 9 28 5 5 58 53 - 7 825 - 49 16	704 5,303 168 572 587 408 3,077 990 81 229 16,289 138 1,452 1,518 736	

County of Middlesex - Concluded.

						lesex — Cone			
Cities a	and T	'owns.			Harold E. Sweet of Attleboro, Dem- ocratic.	Albert Barnes of Fall River, So- cialist Labor.	Morris Rosen of Brockton, So- cialist.	Joseph W. Martin, Jr., of North Attleborough, Republican.	All Others.
Dunstable, EVERETT, Framingham, Groton, Holliston, Holliston, Hudson, Lexington, Lincoln, Littleton, Lowell, MALDER, MALBOROUGH Maynard, MELROSE, NEWTON, North Reading Pepperell, Reading, Sherborn, Shirley, Somerville, Stomeham, Stow, Sudbury, Townsend, Tyngsborough, Waltham, Watertown, Wakefield, Waltham, Wayland, Westford, Westford, Westford, Wilmington, Wilmington, Wilmington,					18 1,958 1,481 179 208 386 699 403 104 62 9,028 3,343 2,036 423 2,880 956 43,689 47 232 424 424 59 97 6,112 741 48 54 74 94 30 858 2,323 130 130 130 130 130 130 130 130 130 13	36 17 -1 1 1 3 6 	1 397 84 5 5 100 16 31 19 2 2 472 615 107 120 439 81 44 231 1 4 12 5 7 7 497 80	103 7,458 3,472 593 726 484 1,583 1,768 299 378 15,456 9,572 3,069 1,013 9,018 5,811 2,497 335 359 17,246 2,082 317 335 465 423 286 3,133 6,421 4,931 4,931 565 552 803 612 3,139 812	
Total,			•		61,655	645	5,135	156,635	
						}	<u> </u>	100,000	
				-	County	f Nantucker	t.	`	ī
Nantucket,					205	-	3	608	-
Total,			•	•	205	-	3	608	-
					County	of Norfolk.			
Avon, Bellingham, Braintree, Brookline, Canton, Cohasset, Dedham, Dover, Foxborough, Franklin, Holbrook, Medfield,					197 154 513 3,052 840 210 999 65 166 473 196 108	1 -9 14 15 1 6 2 -5 1	29 5 119 129 26 12 143 4 17 23 69	375 269 2,578 11,234 1,055 845 2,330 258 1,013 1,322 815 544	1

# $Presidential\ Electors,\ District\ 15-- {\bf Continued}.$

## County of Norfolk - Concluded.

Harold E. Sweet of Attleboro, Democratic  Albert Barnes of Fall River, Socialist Labor.  Morris Rosen of Brockton, Socialist.  Joseph W. Martin,	Jr., of North Attle borough, Republican.
H	Jr., of Attleb Republic
Needham,         329         1         38         2           Norfolk,         52         2         10         33         2           Norwood,         1,042         5         133         2           Plainville,         44         -         10         2           QUINCY,         2,431         52         386         16           Randolph,         605         3         66         1           Sharon,         182         4         14           Stoughton,         818         3         101         1           Walpole,         443         3         52         1           Wellesley,         489         5         51         1           Westwood,         95         3         23         3           Weymouth,         1,073         5         153         3           Wrentham,         73         -         5	580 - 352
Total,	1,823
Bridgewater,         360         3         35           BROCKTON,         4,293         88         1,638         1:           Carver,         49         -         1         1           Duxbury,         103         -         2         2           East Bridgewater,         220         6         51         4           Halifax,         6         -         1         18           Hansow,         61         4         19	1,283 - 1,192 - 3,178 - 169 - 451 - 879 - 136 - 598 - 457 - 1,398
Hull,     95     -     18       Kingston,     110     1     8       Lakeville,     31     -     5       Marion,     40     -     -       Marshfield,     50     -     3       Mattapoisett,     50     1     1       Middleborough,     290     4     50       Norwell,     48     -     -       Assistant of the control of	421
Plymouth,     516     9     76       Plympton,     17     -     3       Rochester,     29     -     2       Rockland,     886     3     237       Scituate,     200     2     2       Wareham,     194     -     23       West Bridgewater,     77     1     20       Whitman,     679     7     222	790 667 2,013 1
Total, 9,373 143 2,561 3	3,581 1
County of Suffolk.	
	05,034 - 4,539 - 3,991 -
REVERE. 2,020 17 555	4,525

## County of Worcester.

#### Aggregate of Votes.

Counties.	Harold E. Sweet of Attleboro, Dem- ocratic,	Albert Barnes of Fall River, So- cialist Labor.	Morris Rosen of Brockton, So- cialist.	Joseph W. Martin, Jr., of North Attleborough, Republican.	All Others.
BARNSTABLE, BERKSHIRE, BRISTOL, DUKES COUNTY, ESSEX, FRANKLIN, HAMPDEN, HAMPBHIRE, MIDDLESEX, NANTUCKET, NORFOLK, PLYMOUTH, SUFFOLK, WORCESTER, TOTAL,	1,125 10,956 17,719 150 30,562 2,542 19,153 5,305 61,655 205 15,719 9,373 67,552 34,663	11 113 400 2 569 42 202 28 645 - 147 143 914 364	29 704 2,179 3 6,076 242 1,718 286 5,135 3 1,692 2,561 9,542 2,097	6,383 20,138 56,734 1,013 95,057 9,931 46,733 13,174 156,635 608 51,823 33,581 108,089 81,239	7

# Presidential Electors, District 16.

#### County of Barnstable.

Citie	Cities and Towns.						James W. Holden of New Bedford, Socialist Labor,	Wilbur M. Austin of North Attle- borough, Social- ist.	Albert H. Wash- burn of Middle- borough, Re- publican.	All Others.
Barnstable, Bourne, Brewster, Chatham, Dennis, Eastham, Falmouth, Harwich, Mashpee, Orleans, Provincetown Sandwich, Truro, Wellfleet, Yarmouth,						306 100 32 43 44 42 150 51 4 40 74 143 13 37 66	1 - 4 3 3 1 1 - 2	8 3 2 1 1 - 3 3 3 - 1 - 7 - 7	1,114 719 219 441 545 118 873 442 43 363 521 293 95 236 361	1
Total,						1,125	11	29	6,383	7

## County of Berkshire.

Adams, .										
						889	17	120	1,785	-
Alford,						32		-	36	_
Becket, .						65		1	189	_
Cheshire, .						133	1	4	231	_
Clarksburg,						35	_	_	234	_
Dalton, .	_					505	1	20	877	_
Egremont,	· ·		•	•	•	46	_		130	_
Florida, .	•	•	•	•	•	4	_	2	50	
Great Barring	zton.	•	•	•	•	604	_	34	1,127	
		•	•	•	•	20 *		9.4	95	_
Hinsdale,	•	•	•	•	•	129			167	_
Lanesborough		•	•	•	•	63	_	4		-
Lanesborougi	1,	•	•	•		562	8	12	205	_
Lee,	•	•		•			8		683	-
Lenox, .	•		•	•		498	4	14	547	-
Monterey,		•		•	•	22	-	2	65	-
Mount Washi	ngton	1,				6	-	~	23	-
New Ashford	, . ,	•				_6	-	-	28	-
New Marlbore	ough,	, .				76	2	-	150	-
NORTH ADAM	ıs,					1,847	28	141	3,489	-
Otis, .						22	1	1	89	-
Peru, .						16	-	-	27	-
PITTSFIELD,						4,583	49	307	7,707	-
Richmond,						37	-	4	140	-
Sandisfield,						19	-	3	60	-
Savoy, .						19	-	_	70	-
Sheffield, .						83	-	4	276	_
Stockbridge,						194	_	18	421	_
Tyringham,				Ţ.		22	_	10	79	_
	÷	· ·	•	•		7	_	1	58	
West Stockbri		•	•	•	٠.	106	1	6	187	_
Williamstown	uge,	•	•	•	:	293	1	4	843	_
	, .	•	•	•		13	1	1 1	70	_
William, .	•	•	•	•	•	10		· 1	10	_
Total,						10,956	113	704	20,138	_

#### County of Bristol.

Cities and Towns.										
ATTLEBORO,	Citie	s and	Tow	vns.		Hannah Ashley of N e w Bedford, Democratic.	James W. Holden of New Bedford, Socialist Labor.	Wilbur M. Austin of North Attle- borough, Social- ist,	Albert H. Washburn of Middleborough, Republican.	All Others.
County of Dukes County.   Chilmark,   21   -   1   61   -   Edgartown,   24   -   -   246   -   Gay Head,   -   1   -   40   -   Gosnold,   10   -   -   35   -   Oak Bluffs,   32   -   -   242   -   Tisbury,   42   1   2   298   -   West Tisbury,   21   -   -   91   -   Total,   150   2   3   1,013   -      County of Essex.   County	ATILEBORO, Berkley, Dartmouth, Dighton, Easton, Fairhaven, Freetown, Mansfield, New Bedfor North Attleboroth, Raynham, Rehoboth, Seekonk, Somerset, Swansea, TAUNTON, Westport,	orough				\$58 21 72 417 206 \$,166 32 285 3,949 690 67 18 28 53 145 47 2,511	18 2 2 5 8 147 4 152 14 - 2 2 2 2 1 32 2	162 55 43 1 55 36 508 32 947 139 6 8 6 15 8 5	4,191 189 786 513 1,297 1,595 15,943 275 1,440 18,039 2,142 667 320 391 581 701 556 6,118 616	
Chilmark, 21 - 1 61 - 246 - 634 - 246 - 634 - 246 - 246 - 246 - 636 - 24					· ·	11,110		3,110	00,101	
Edgartown, 24	Chilmonk					1	Oukes Coun	<u> </u>	61	
Gay Head,			•			21		1 1	246	_
Total,	Gay Head.							_	40	_
Total,	Gosnold, .					10		_		_
Total,	Oak Bluffs,					32		_		_
Total,	Tisbury, .					42	1	2		_
County of Essex.  Amesbury, 829 8 155 2,400 - Andover, 345 8 21 2,708 - Beverly, 1,333 18 238 5,649 - Boxford, 20 2 9 177 - Danvers, 672 10 103 2,526 - Essex, 95 - 7 425 - Georgetown, 1117 - 22 515 - GLOUCESTER, 945 15 112 4,771 - GLOUCESTER, 945 15 15 112 4,771 - Groveland, 164 5 56 633 - Hamilton, 105 3 4 486 - HAVERHILL, 2,486 42 984 10,427 - Ipswich, 214 - 7 1,129 - LAWRENCE, 4,354 80 1,004 12,459 - LYNN, 9,372 143 1,781 17,520 - Lynnfield, 67 3 11 431 - Manchester, 154 1 6 796 - Marblehead, 704 6 68 2,291 - Merrimac, 107 2 37 733 - Mertmen, 107 2 37 733 - Mertmen, 373 11 191 3,848 - Middleton, 47 - 7 322 - Nahant, 143 1 25 457 - Newbury, 54 1 8 505 -	West Tisbury	, .				21				-
Amesbury, 829 8 155 2,400 — Andover, 345 8 21 2,708 — Beverly, 1,333 18 238 5,649 — Boxford, 20 2 9 177 — Danvers, 672 10 103 2,526 — Essex, 95 — 7 425 — Georgetown, 117 — 22 515 — Georgetown, 117 5 15 112 4,771 — Groveland, 164 5 56 633 — Haverhill, 2486 42 984 10,427 — Hamilton, 105 3 4 486 — HAVERHILL, 2,486 42 984 10,427 — Lawrence, 4,354 80 1,004 12,459 — Lynn, 9,372 143 1,781 17,520 — Lynn, 9,373 11 431 — Manchester, 154 1 6 796 — Marblehead, 704 6 68 2,291 — Merrimac, 107 2 37 733 — Merrimac, 107 2 37 733 — Merrimac, 373 11 191 3,848 — Middleton, 47 — 7 322 — Nahant, 143 1 25 457 — Newbury, 54 1 8 505 —	Total,					150	2	3	1,013	-
Andover, 345 8 21 2,708 — BEYERLY, 1,333 18 238 5,649 — Boxford, 20 2 9 1,77 — Danvers, 672 10 103 2,526 — Essex, 95 — 7 425 — Georgetown, 1117 — 22 515 — Georgetown, 117 — 22 515 — Groveland, 164 5 15 112 4,771 — Groveland, 164 5 566 633 — HAWERHILL, 2,486 42 984 10,427 — Hamilton, 105 3 4 486 — HAVERHILL, 2,486 42 984 10,427 — Ipswieh, 214 — 7 1,129 — LYNN, 9,372 143 1,781 17,520 — LYNN, 164 1 6 796 — Manchester, 154 1 6 796 — Marblehead, 704 6 68 2,291 — Merrimac, 107 2 37 733 — Merrimec, 373 11 191 3,848 — Middleton, 47 — 7 322 — Nahant, 143 1 25 457 — Newbury, 54 1 8 505 —						County	of Essex.			
Andover, 345 8 21 2,708 — BEYERLY, 1,333 18 238 5,649 — Boxford, 20 2 9 1,77 — Danvers, 672 10 103 2,526 — Essex, 95 — 7 425 — Georgetown, 1117 — 22 515 — Georgetown, 117 — 22 515 — Groveland, 164 5 15 112 4,771 — Groveland, 164 5 566 633 — HAWERHILL, 2,486 42 984 10,427 — Hamilton, 105 3 4 486 — HAVERHILL, 2,486 42 984 10,427 — Ipswieh, 214 — 7 1,129 — LYNN, 9,372 143 1,781 17,520 — LYNN, 164 1 6 796 — Manchester, 154 1 6 796 — Marblehead, 704 6 68 2,291 — Merrimac, 107 2 37 733 — Merrimec, 373 11 191 3,848 — Middleton, 47 — 7 322 — Nahant, 143 1 25 457 — Newbury, 54 1 8 505 —	Amachury					820	9	155	2.400	
			•				8		2,708	_
	BEVERLY,	:						238		_
	Boxford, .					20	2	9	177	_
							10			-
	Essex,						-	7		_
							-		515	_
							15			_
						104	3			_
		:					42			_
		:					-	7		-
	LAWRENCE,					4,354		1,004	12,459	-
	LYNN, .					9,372	143	1,781	17,520	_
							3			-
									796	_
	Marbiehead,						6	68	2,291	-
									100	_
							11			_
							- i	25		_
	Newbury.									~
	NEWBURYPOR	RT,	. :	. :						-

## County of Essex — Concluded.

Cities	and	To	wns	•		Hannah Ashley of N e w Berlford, Democratic.	James W. Holden of New Bedford, Socialist Labor.	Wilbur M. Austin of North Attle- borough, Social- ist.	Albert H. Wash- burn of Middle- borough, Re- publican.	All Others.
North Andove PEAFODY, Rockport, Rockport, Rowley, Salzem, Salisbury, Saugus, Swampscott, Topsfield, Wenham, West Newbury						378 1,975 113 81 3,140 78 515 399 24 46 74 30,562	4 36 3 - 110 1 25 9 1 1 1 1 569	47 205 36 2 489 14 170 47 1 4 21	1,820 2,851 1,014 323 7,718 438 2,591 2,650 291 377 391 95,056	-
						County o	f Franklin.			
Ashfield, Bernardston, Buckland, Charlemont, Colrain, Conway, Deerfield, Erving, Gill, Greenfield, Hawley, Heath, Leverett, Leyden, Monroe, Montague, New Salem, Northfield, Orange, Rowe, Shelburne, Shelburne, Shuderland, Warwick, Wendell, Whately, Total,						50 28 90 30 45 58 101 66 57 867 8 9 11 4 566 26 62 261 8 65 7 31 28 40	1	2 - 6 1 9 2 8 2 - 132 1 1 - 42 - 31 - 3 3 - 1 1 1 1 1 1 242	172 208 372 209 409 165 395 176 174 3,110 69 70 109 84 29 1,013 114 487 1,513 71 490 42 200 59 53 139	
Total,	٠	•	٠	•	•	2,544	42	242	9,932	-
						County o	f Hampden.			
Agawam, Blandford, Brimfield, Chester, Checopee, East Longmea Granville, Hampden, Holland, Holyoke, Longmeadow, Ludlow,	:					249 27 40 50 1,682 77 34 36 4 5,032 159 296	2 - - 16 4 - - - 60 3 3	19 -6 11 199 6 - - 443 9 14	758 133 172 236 4,042 491 148 98 39 9,128 836 693	

## County of Hampden - Concluded.

		Oou	nty of Ham	puen — Conc	radea.		
Cities and	l Towns.		Hannah Ashley of New Bedford, Democratic.	James W. Holden of New Bedford, Socialist Labor.	Wilbur M. Austin of North Attle- borough, Social- ist.	Albert H. Wash- burn of Middle- borough, Re- publican.	All Others.
Monson, Montgomery, Palmer, Russell, Southwick,			407 7 816 47 45 7,542 11 978 1,487 106 19,153	2 3 8 - - 84 - - 7 10 - - 202	14 14 4 1 869 - 63 45 1	861 44 1,358 282 268 21,328 32 132 2,407 2,967 280 46,733	
			County of	Hampshire			
Amherst, Belchertown, Chesterfield, Cummington, Easthampton, Easthampton, Granby, Greenwich, Hadley, Hatfield, Huntington, Middlefield, Northampton, Pelham, Plainfield, Prescott, South Hadley, South Hadley, South Hadley, Ware, Westhampton, Williamsburg, Worthington,			479 153 26 16 501 22 6 23 18 92 226 138 14 2,091 12 16 1 324 37 864 5 224 17	1 3 	3 3 1 2 64 	1,446 388 127 158 1,785 66 66 160 111 299 280 280 280 3,973 119 111 80 1,539 231 1,061 115 409 132 13,174	
			County	f Middlesex.		1	
Acton, Arlington, Ashby, Ashland, Asyer, Bedford, Belmont, Billerica, Boxford, Burlington, CAMBRIDGE, Carlisle, Chelmsford, Dracut,			88 1,390 42 124 306 78 718 344 23 35 10,808 27 317 570 214	15 - 3 4 2 3 1 - - 90 - 7 1 5	2 116 9 9 28 5 5 5 5 5 7 825 - 49 16 5	704 5,303 168 572 587 408 3,077 990 81 229 16,289 1,38 1,482 1,518 736	1

# County of Middlesex — Concluded.

outley of Maddisson — Concluded,												
Cities :	and To	wns	•		Hannah Ashley of N e w Bedford, Demoeratic.	James W. Holden of New Bedford. Socialist Labor.	Wilbur M. Austin of North Attle- borough, Social- ist,	Albert H. Wash- burn of Middle- borough, Re- publican.	All Others.			
Dunstable, Everrett, Framingham, Groton, Holliston, Hopkinton, Hudson, Lexington, Littleton, Lowell, Malden, Malden, Malden, Malden, Marborough, Maynard, Medford, Waltham, Stow, Sudbury, Townsend, Townsend, Waltham, Wayland, Watertown, Wayland, Westford, Woburn,					18 1.958 1.481 179 208 386 699 403 104 62 9.028 3.343 2.980 423 2.880 956 1.864 3.689 47 232 424 59 76.1112 741 48 54 74 94 30 858 2.374 2.323 1.84 1.30 96 92 7.20 2.066	36 177 1 1 3 6 6 - 114 333 177 2 2 27 8 4 18 2 2 4 1 18 2 1 1 68 16 6 6 6 6 6 6 6 6 6 6 6 6 6 6 6	1 397 84 5 10 16 31 19 2 472 615 107 120 439 881 44 231 1 4 12 5 7 497 80 - 4 24 10 11 122 162 161 13 2 12 162 181 12 40 88	103 7,458 3,472 593 726 484 1,583 1,768 299 3,78 15,456 9,572 3,069 1,013 9,018 5,811 2,495 12,407 335 359 17,246 2,082 317 336 423 286 3,133 6,421 4,931 5632 803 612 3,139 3,186	1			
	•	•						100,000				
					County of	Nantucket.	1		1			
Nantucket, .					205	-	3	608				
Total,			•	٠	205	-	3	608				
					County	of Norfolk.						
Avon, Bellingham, Braintree, Brookline, Canton, Cohasset, Dedham, Dover, Foxborough, Franklin, Holbrook, Medfield,					197 154 513 3,052 840 209 999 65 166 473 196	1 -9 14 15 1 6 2 - 5 1	29 5 119 129 26 12 143 4 17 23 69	375 269 2,578 11,234 1,055 845 2,330 258 1,013 1,322 815 544				

# $Presidential\ Electors,\ District\ 16-- {\bf Continued.}$

# County of Norfolk - Concluded.

					Cou	nty of Nori	ork — Conen			
Cities	and	To	wns.			Hannah Ashley of N e w Bedford, Democratic.	James W. Holden of New Bedford, Socialist Labor.	Wilbur M. Austin of North Attle- borough, Social- ist.	Albert H. Wash- burn of Middle- borough, Re- publican.	All Others.
Medway, Millis, Milton, Medlam, Morfolk, Moreod, Plainville, Quincy, Randolph, Sharon, stoughton, Walpole, Westwood, Weymouth, Wrentham, Total,						238 134 698 329 52 1,042 44 2,431 605 182 818 443 489 95 1,073 73	1 1 5 1 2 5 5 3 3 3 3 5 3 5 7	14 7 52 38 10 133 10 386 66 14 101 52 51 23 153 5	580 352 3,079 2,025 232 2,036 448 10,048 1,066 754 1,458 1,072 1,909 402 3,256 468 51,823	
						County of	Plymouth.			
Abington, Bridgewater, Brockton, Carver, Duxbury, East Bridgew: Hanover, Hanifax, Hanson, Hingham, Hull, Kingston, Lakeville, Marshfield, Mattapoisett, Middleboroug Norwell, Pembroke, Plymouth, Plympton, Rochester, Rockland, Scituate, Wareham, West Bridgew Whitman, Total,	h,					389 360 4,293 49 103 220 61 471 95 110 31 40 50 50 290 48 39 516 17 29 886 200 194 77 679 9,373	10 3 88 	107 35 1,638 1 2 51 18 19 15 18 8 5 - 3 1 50 - 4 76 3 2 237 23 20 222 2,561	1,283 1,192 13,178 169 451 879 136 598 457 1,398 421 572 250 305 489 446 1,993 409 273 2,436 133 159 1,728 756 790 667 2,013	
Boston, .				•		62,513 2,008	853	8,179 676	95,033 4,539	=
CHELSEA, REVERE, Winthrop,	:	:	:	:	:	2,020 1,011	17	555 132	3,991 4,525	

#### County of Worcester.

County of worcester.											
Cities	and ?	Towns			Hannah Ashley of N e w Bedford, Democratie,	James W. Holden of New Bedford, Socialist Labor.	Wilbur M. Austin of North Attle- borough, Social- ist.	Albert H. Wash- burn of Middle- borough, Re- publican.	All Others.		
Ashburnham, Athol, Auburn, Auburn, Bure, Berlin, Berlin, Belackstone, Boylston, Boylston, Brookfield, Charlton, Clinton, Dana, Douglas, Dudley, Firchburg, Grafton, Hardwick, Hardwick, Harvard, Holden, Hopedale, Hubbardston, Lancaster, Leicester, Leicester, Leominster, Millville, Millville, Millville, New Braintree North Brookfi Northbridge, Oakham, Oxford, Paxton, Petersham, Phillipston, Princeton, Royalston, Southborough, Southborough, Southborough, Southborough, Southborough, Southborough, Southborough, Southborough, Sturbridge, Sturbridge, Sturbridge, Sturbridge, Werst Boylston West Brookfiel Westborough, Warren, West Brookfiel Westborough, Westminster, Winchendon,	eld,				101 459 221 108 221 108 21 529 27 17 172 70 1,479 42 118 825 363 197 89 72 419 1,248 44 72 1,732 398 236 17 332 18 18 165 120 134 165 1,661 535 551 120 134 165 1,661 535 551 120 134 134 165 1,661 535 551 120 134 134 134 134 134 134 134 134 134 134	7 2 4 4 2 - 4 4 1 1 15 5 - 4 4 2 12 2 13 1 1 2 - 2 2 12 1 1 1 2 0 5 5 2 - 2 2 2 6 6 5 1 1 1 1 4 1 1 6 6 1 1 3 4 1 1 1 4 1 1 6 6 1 1 3 3 174 4 1 1 1 4 1 1 1 1 1 1 1 1 1 1 1 1 1	5 35 14 11 3 4 11 5 2 6 6 127 2 15 427 190 8 3 1 1 28 37 - 8 5 10 4 6 - 7 16 7 16 7 16 7 16 7 16 7 16 7 16 7 16	465 2,120 872 552 330 437 214 241 507 383 2,315 155 388 2,633 1,322 409 337 689 426 6,582 1,073 389 254 426 235 1,073 379 83 565 593 1,527 167 767 119 181 83 1,527 167 767 119 181 83 1,527 1,171 385 280 329 720 583 1,132 245 939 1,257 1,171 385 280 282 298 1,257 1,171 385 280 298 1,257 1,172 30,822			
Total,					34,663	364	2,097	81,239	-		

#### Aggregate of Votes.

	ties	•		Hannah Ashley of N e w Bedford, Democratic.	James W. Holden of New Bedford, Socialist Labor.	Wilbur M. Austin of North Attle- borough, Social- ist.	Albert H. Washburn of Middle borough, Republican.	All Others.
BARNSTABLE, BERKSHIRE, BRISTOL, DUKES COUNTY, ESSEX, FRANKLIN, HAMPDEN, HAMPSHIRE, MIDDLESEX,				1,125 10,956 17,719 150 30,562 2,544 19,153 5,305 61,656	11 113 400 2 569 42 202 28 645	29 704 2,179 3 6,076 242 1,718 286 5,135	6,383 20,138 56,734 1,013 95,056 9,932 46,733 13,174 156,635	7 - - - - - 1
NANTUCKET, . NORFOLK, . PLYMOUTH, . SUFFOLK, . WORCESTER, .	:	:	:	205 15,718 9,373 67,552 34,663	147 143 914 364	3 1,692 2,561 9,542 2,097	608 51,823 33,581 108,088 81,239	8

Governor.

#### County of Barnstable.

Citie	s ar	nd To	owns	3.	Channing H. Cox of Boston, Re- publican.	Walter S. Hutch- ins of Greenfield, Socialist.	Patrick Mulligan of Boston, So- cialist Labor.	John J. Walsh of Boston, Demo- cratic.	All Others.
Barnstable, Bourne, Brewster, Chatham, Dennis, Eastham, Falmouth, Harwich, Mashpee, Orleans, Provincetowr Sandwich, Truro, Wellfleet, Yarmouth					1,132 706 214 424 517 115 875 394 44 366 485 319 100 258	30 4 10 - 1 2 4 3 - 1 2 5 - - 1	4 7 - 1 - 5 - - - 3 1	210 75 19 35 28 14 111 44 2 17 56 115 117 62	1
Total,					6,290	63	21	806	8

#### County of Berkshire.

						1			1	
Adams, .						1,571	126	69	799	_
Alford, .						30			28	<b>-</b> ,
Becket, .						177	4	_	59	_
Cheshire, .						236	$\hat{4}$	1	122	_
Clarksburg,				-		227	3	î	33	_
Dalton.	Ċ	Ċ				839	19	2	488	_
Egremont.	•			•		129	-		40	_
Florida.	•	•		•		45	3	1	3	_
Great Barrin	gton.		•	•		1.117	26	9	556	_
Hancock,	gcon,	•	•	•	•	93	20	J -	11	_
			•	•		148	_	1	140	_
Lanesboroug		•				203		1	60	_
Lee,	11,	•				622	4 11	2	571	_
	•	•		•		521	8	9	508	_
	•	•					8	9		-
Monterey,			•			65	-	_	21	_
Mount Wash		1,				23	-	_	6	-
New Ashford		•	•			22		-	_5	_
New Marlbon		, -				140	1		59	_
NORTH ADA		•				3,275	88	41	1,907	-
Otis, .		•				85	3	-	17	-
Peru, .						26	1		14	_
PITTSFIELD,						7,400	234	68	4,629	-
Richmond,						148	1	-	26	-
Sandisfield,						59	2	-	18	_
Savoy,						66	1	-	14	-
Sheffield, .						268	5	_	75	-
Stockbridge,						416	18	3	164	-
Tyringham,						83	_	1	18	-
Washington,						53	1	_	10	_
West Stockbr	idge,					190	6	1	* 90	_
Williamstown	1, .					824	5	_	238	-
Windsor, .						69	1	-	11	-
Total,						19,170	575	209	10,740	_

# County of Bristol.

Cities and Towns.	Channing H. Cox of Boston, Re- publican.	Walter S. Hutch- ins of Greenfield, Socialist.	Patrick Mulligan of Boston, So- cialist Labor.	John J. Walsh of Boston, Demo- cratic,	All Others,
Acushnet, ATTLEBORO, Berkley, Dartmouth, Dighton, Eastham, Fairhaven, Fall River, Freetown, Mansfield, North Attleborough, Norton, Raynham, Rehoboth, Seekonk, Somerset, Swansea, TAUNTON, Westport,	342 3,925 179 741 475 1,247 1,494 14,209 265 1,381 16,664 1,957 625 303 349 531 659 503 5,383 5,383	16 155 2 36 1 29 39 309 4 32 819 96 7 10 6 11 9 5	9 24 	67 918 9 73 50 428 188 9,097 24 240 4,530 753 62 20 39 139 53 2,908	
Total,	51,818	1,701	765	19,648	, -
Chilmark, Edgartown, Gay Head, Gosnold, Oak Bluffs, Tisbury, West Tisbury,	65 243 37 35 236 279 94	2 1	5 - - - 1 1	11 13 - 8 28 37 17	
Total,	989	3	6	114	-
	Coun	ty of Essex.		1	
Amesbury, Andover, Beverly, Boxford, Danvers, Essex, Georgetown, GLOUCESTER, Groveland, Hamilton, HAVERHILL, Ipswich, LAWRENCE, LYNN, LYNN, LYNN, Marblehead, Merrimae, Merrhuen, Middleton,	2,202 2,465 5,317 184 2,411 416 506 4,395 572 461 9,660 1,107 10,288 17,008 781 2,232 716 3,700	107 20 171 6 65 10 10 12 102 40 5 725 6 624 1,030 11 11 27 195	12 6 43 - 17 - 4 19 6 1 165 2 2 171 300 8 8 - 12 3 3 26 1	985 501 1,306 14 720 58 94 958 220 94 3,064 165 6,655 9,556 6,655 9,556 88 451	

County of Essex — Concluded.												
Cities and Towns.	Channing H. Cox of Boston, Re- publican.	Walter S. Hutchins of Greenfield, Socialist.	Patrick Mulligan of Boston, So- cialist Labor.	John J. Walsh of Boston, Demo- cratic.	All Others,							
North Andover, PEABODY, Rockport, Rowley, SALEM, Salisbury, Saugus, Swampscott, Topsfield, Wenham, West Newbury, Total,	1,673 2,674 985 327 7,099 423 2,569 2,628 286 376 387	32 107 27 4 244 133 40 2 3 19	16 70 4 - 167 2 44 15 1 1 1	493 2,179 113 61 3,479 70 455 382 21 32 61								
1000,	1											
	County	of Franklin										
Ashfield, Bernardston, Buckland, Charlemont, Colrain, Conway, Deerfield, Erving, Gill, Greenfield, Hawley, Heath, Leverett, Leyden, Monroe, Montague, New Salem, Northfield, Orange, Rowe, Shelburne, Shutesbury, Sunderland, Warwick, Wendell, Whately,	168 198 323 207 391 162 391 171 199 2,914 67 66 100 79 32 946 115 449 1,508 449 1,508 449 444 204 68 53 133	3 1 17 - 4 4 12 3 3 1 248 2 - 1 - 47 1 3 43 - 47 1 3 43 - 1 - - - - - - - - - - - - - - - - -	18	26 18 71 14 38 46 80 53 23 751 5 6 9 8 1 1 550 15 61 180 2 36 1 180 2 18 2 18 3 4 18 4 18 18 18 18 18 18 18 18 18 18 18 18 18								
Total,	9,558	402	28	2,071	-							
	County	of Hampde	n.									
Agawam, Blandford, Brimfield, Chester, CHICOPEE, East Longmeadow, Granville, Hampden, Holland, Holyoke, Longmeadow, Ludlow,	454 141 94 35 8,028 867	21 -4 10 117 9 1 1 -326 9 15	1 1 1 82 3 - - 170 3 9	235 19 32 47 2,031 73 26 6 6 5,744 91 296								

County of Hampden — Concluded.												
Cities						Channing H. Cox of Boston, Re- publican.	Walter S. Hutch- ins of Greenfield, Socialist.	Patrick Mulligan of Boston, So- cialist Labor.	John J. Walsh of Boston, Demo- cratic.	All Others.		
Monson, Montgomery, Palmer, Russell, Southwick, Springfield, Tolland, Wales, West Springfie Westfield, Wilbraham, Total,	: : : : : : : : :					818 41 1,217 253 247 19,955 29 123 2,272 2,862 294 43,108	12 3 12 3 3 682 - - 64 42 1	4 -7 1 195 1 -10 15 1 15 1	397 8 907 50 40 7,917 10 23 980 1,415 56			
						County	of Hampshi	re.	1	I		
Amherst, Belchertown, Chesterfield, Cummington, Easthampton, Enfield, Goshen, Granby, Greenwich, Hadley, Hatfield, Northampton, Middlefield, Northampton, Plainfield, Prescott, South Hadley South Hadley Westhampton, Ware, Westhampton, Williamsburg, Worthington,						1,559 343 117 154 1,640 235 66 158 107 283 244 259 59 3,698 118 112 74 1,482 225 959 110 427 133	66 77 1 2 71 2	2 1 11 - 11 - 1 1 1 7 - 17 - - 8 - - 2 2 - 2 2	297 1666 222 13 568 222 4 4 222 10 94 230 146 6 13 2,116 8 4 338 36 919 99 200 10			
								<u> </u>	1			
						County	of Middlese	x.				
Aeton, Arlington, Ashloy, Ashland, Ayer, Bedford, Belmont, Billerica, Boxborough, Burlington, CAMBRIDGE, Carlisle, Chelmsford, Concord, Dracut,						693 5,139 176 547 578 377 3,028 915 79 220 16,037 145 1,366 1,500 680	4 777 9 5 22 3 36 32 1 8 347 40 8 8	17 4 2 1 6 6 6 6 187 4 2 2 5	69 1,460 26 6 114 291 84 699 364 19 31 10,613 18 355 484 245			

### County of Middlesex - Concluded.

Cities a					Channing H. Cox of Boston, Re- publican.	Walter S. Hutchins of Greenfield, Socialist.	Patrick Mulligan of Boston, So- civlist Labor.	John J. Walsh of Boston, Demo- cratic.	All Others.
Dunstable, Everett, Framingham, Groton, Groton, Holkiston, Holkiston, Holkiston, Hopkinton, Lexingten, Littleton, Lowell, Malden, Malden, Malden, Malden, Medford, Maltham, Stow, Sudbury, Townsend, Tyngsborough, Wakefield, Waltham, Watertown, Wayland, Westford, Westford, Westford, Westford, Weston, Wilmington, Winchester, Woburn,					$\begin{array}{c} 96 \\ 7,071 \\ 3,374 \\ 585 \\ 585 \\ 706 \\ 471 \\ 1,482 \\ 1,768 \\ 309 \\ 379 \\ 13,362 \\ 9,523 \\ 2,947 \\ 2,947 \\ 8,708 \\ 620 \\ 2,434 \\ 12,526 \\ 620 \\ 2,434 \\ 12,526 \\ 620 \\ 2,434 \\ 12,526 \\ 620 \\ 2,434 \\ 12,526 \\ 620 \\ 2,434 \\ 620 \\ 2,434 \\ 12,526 \\ 620 \\ 2,434 \\ 620 \\ 2,434 \\ 620 \\ 2,434 \\ 620 \\ 2,434 \\ 620 \\ 2,459 \\ 3312 \\ 346 \\ 448 \\ 398 \\ 280 \\ 3,039 \\ 6,062 \\ 4,696 \\ 559 \\ 496 \\ 798 \\ 590 \\ 2,872 \\ \hline 151,099 \\ \hline \end{array}$	2 238 38 6 12 9 9 19 17 2 3 3 258 371 70 98 244 4 4 269 39 16 16 17 17 18 18 18 19 17 17 13 14 14 14 14 16 17 17 18 18 18 18 18 18 18 18 18 18 18 18 18		17 1,966 1,456 1,456 1,456 1,456 1,456 1,456 1,456 1,456 1,456 1,470 1,687 2,958 2,988 2,988 499 2,880 2,880 2,880 2,880 2,880 2,880 2,880 2,880 2,880 2,880 2,880 2,880 2,880 2,880 2,880 2,880 2,496 2,472 1,61 1,43 7,9 7,14 2,315	1
					County	of Nantuck	et.	I	<u>.</u>
Nantucket,					560	2	10	158	_
Total,					<b>5</b> 60	2	10	158	-
					Count	y of Norfoll	ς.		
Avon, Bellingham, Braintree, Brookline, Canton, Cohasset, Dedham, Dover, Foxborough, Franklin, Holbrook,					363 243 2,484 11,321 987 814 2,177 254 972 1,220 760	15 5 84 85 12 5 94 3 10 20 48	3 1 18 53 11 2 21 - 2 5	212 134 503 2,706 870 184 1,075 44 161 487 222	-

#### County of Norfolk - Concluded.

Cities	and	Towns.	Channing H. Cox of Poston, Re- publican.	Walter S. Hutch- ins of Greenfield, Socialist.	Patrick Mulligan of Poston, So- cialist Labor.	John J. Walsh of Boston, Demo- cratic.	All Others.
Medfield, Medway, Millis, Millis, Millis, Milton. Needham, Norfolk, Norwood, Plainville, QUINCY, Randolph, Sharon, Stoughton, Walpole, Westwood, Weymouth, Wrentham,			530 556 333 2,954 2,057 229 2,000 414 9,452 935 758 1,373 1,034 1,941 400 3,076 459 50,096	1 8 9 32 29 6 6 96 10 251 35 15 53 40 37 18 109 3	1 5 1 9 7 1 17 1 80 12 2 - 13 4 4 13 1 21 304	95 238 136 683 224 39 1,049 40 2,708 714 173 873 433 355 75 1,065 64	
			 00,000	1,100	901		
			 County	of Plymouth	ı.		
Abington, Bridgewater, BrockTon, Carver, Duxbury, East Bridgewa Halifax, Hanover, Hanson, Hingham, Hill, Kingston, Lakeville, Marion, Marshfield, Mattapoisett, Middleborough Norwell, Pembroke, Plymouth, Plympton, Rockland, Scituate, Warcham, West Bridgewa Whitman, Total,			1,239 1,115 12,339 1,162 448 825 129 602 442 1,402 400 546 235 292 490 441 1,858 405 273 2,319 124 1,583 751 760 644 1,905 31,883	60 28 848 1 3 43 2 17 17 17 19 5 5 2 2 2 2 2 35 11 7 7 53 2 2 2 2 2 2 2 2 12 3 13 13 14 9 9 5 15 16 17 17 17 17 17 17 17 17 17 17 17 17 17	12 3 147 	444 340 5,366 288 75 211 51 46 440 101 98 17 32 29 315 30 29 500 14 26 69 749 10,360	1
			 90,234 4,285	3,591 437	1,272 65	66,235 2,106	3 -
Boston, . Chelsea,						2,098	_

## County of Worcester.

	_					Oddiney o	T WOICESTEE	·		
Cities a	Cities and Towns.			Channing H. Cox of Boston, Re- publican.	Walter S. Hutchins of Greenfield, Socialist.	Patrick Mulligan of Boston, So- cialist Labor.	John J. Walsh of Boston, Demo- cratic.	All Others.		
Ashburnham, Athol, Auburn, Barre, Berlin, Blackstone, Bolton, Brookfield, Charlton, Clinton, Dana, Douglas, Dudley, FrrhBurg, Gardner, Grafton, Hardwick, Harvard, Holden, Hopedale, Hubbardston, Lancaster, Leicester, Leicester, Lunenburg, Millord, Millbury, Millville, New Braintree, North Brookfiel Northbridge, Oakham, Oxford, Paxton, Petersham, Petersham, Princeton, Royalston, Rutland, Shrewsbury, Southborough, Southbridge, Sutton, Princeton, Frinceton, Princeton, Prin						464 1,990 825 531 833 344 223 240 489 365 1,979 152 391 437 6,461 2,456 1,124 379 339 631 842 253 479 631 1,583 958 274 82 192 193 115 176 176 177 1770 1896 1,099 1,220 1,290 1,290 1,290 1,290 1,290 1,290 1,290 1,290 1,290 1,290 1,290 1,290 1,290 1,290 1,290 1,290 1,290 1,290 1,290 1,200 339 1,066 28,085	7 44 14 14 6 4 3 2 2 3 4 6 6 115 4 2 10 402 1777 8 2 1 5 5 5 4 4 5 5 10 6 5 4 4 10 2 8 8 6 6 73 3 2 1 1 1 4 5 6 0 1 7 2 0 1 1 1 1 1 1 1 1 1 1 1 1 1 1 1 1 1 1	2 32 32 33 3 3 - 3 3 - 3 3 - 3 3 - 3 3 - 3 3 3 3 - 3	78 418 240 94 8 570 15 14 162 63 1,786 222 3,770 813 416 214 77 133 34 62 416 1,218 19 55 1,840 443 347 14 325 107 826 8 167 9 25 44 109 148 1,917 556 42 134 1,917 556 1,840 1,917 566 1,917 57 57 57 57 57 57 57 57 57 57 57 57 57	2
Total,	•	•	•	٠	•	75,265	1,782	580	36,916	2

# Governor — Concluded.

## Aggregate of Votes.

Counties.	Channing H. Cox of Boston, Re- publican.	Walter S. Hutch- ins of Greenfield, Socialist.	Patrick Mulligan of Boston, So- cialist Labor.	John J. Walsh of Boston, Demo- cratic.	All Others.
Barnstable,	 6,290	63	21	806	8
Berkshire,	 19,170	575	209	10,740	_
Bristol,	 51,818	1,701	765	19,648	_
Dukes County,	 989	3	6	114	_
Essex,	 88,723	3,974	1,143	34,519	_
Franklin,	 9,558	402	28	2,071	_
Hampden,	 43,108	1,335	507	20,429	_
Hampshire,	 12,562	288	46	5,259	_
MIDDLESEX,	 151,099	2,946	1,119	62,408	2
NANTUCKET,	 560	2	10	158	_
Norfolk,	 50,096	1,133	304	15,562	_
PLYMOUTH,	 31,883	1,449	244	10.360	1
Suffolk,	 102,748	4,426	1,401	71,360	3
Worcester,	 75,265	1,782	580	36,916	2
TOTAL,	 643,869	20,079	6,383	290,350	16

# Lieutenant Governor.

#### County of Barnstable.

Cities and Towns.						Marcus A. Coolidge of Fitch-burg, Demo-	David Craig of Milford, Social- ist Labor.	Alvan T. Fuller of Malden, Repub- lican.	Thomas Nicholson of Methuen, So- cialist.	Robert M. Wash- burn of Boston, Independent.	All Others.
Barnstable, Bourne, Brewster, Chatham, Dennis, Eastham, Falmouth, Harwich, Mashpee, Orleans, Provincetown, Sandwich, Truro, Wellfleet, Yarmouth,						257 888 31 48 30 16 120 42 4 4 32 48 174 18 16 63	5 1 2 - 1 1 3 3 1 2 2 2 1	807 550 154 304 410 82 674 331 37 392 213 235 77 192 238	10 3 2 2 2 2 - 6 3 - 1 5 4 4 1 - 4	251 113 44 98 80 27 197 59 5 45 322 58 12 45 91	1
Total, .						987	19	4,696	41	1,447	8

## County of Berkshire.

Adams,	 856	28	1,392	114	107	-
Alford,	 31	_	22	_	2	_
Becket,	 62	-	168	1	8	-
Cheshire,	 126	-	220	4	11	-
Clarksburg,	 38	-	213	3	4	-
Dalton,	 491	3	688	18	110	_
Egremont,	 43	_	122		-	_
Florida	 3	_	40	2	3	_
Great Barrington,	583	13	936	28	87	_
Hancock,	15		82	1 1	ľi	l _
Hinsdale,	142	1	130		9	l _
Lanesborough,	60	î	187	4	13	l _
Lee,	566	1 7	542	14	44	_
Lenox,	508	10	439	9	48	_
Monterey,	19	-	61	_	1 2	_
Mount Washington, .	6	_	23	_	_	_
New Ashford,	5	_	22	_	_	_
New Marlborough,	60		124	2	5	_
NORTH ADAMS,	1,852	53	2,761	74	402	_
Otis,	14	1 -	82	i	102	_
Peru	18	_	23	î		_
Pittsfifld,	4,745	79	6,439	223	619	_
Richmond,	28	. š	112	1 220	26	
Sandisfield,	19		51	2		_
Savoy,	14	1	53	ĩ	10	_
Sheffeid,	79	_	227	1 4	23	_
Stockbridge,	171	3	246	13	155	_
fyringham,	19	_	79	1 -	2	_
Washington,	8	1	43	1	7	_
West Stockbridge,	103	3	159	3	17	_
Williamstown,	256	_	747	2	38	_
Windsor,	14	_	61		5	_
	 		01			
Total,	 10,954	206	16,494	525	1,765	_
	1 25,001	200	25,101	020	2,100	

# County of Bristol.

Cities and Town	ns.	Marcus A. Coolidge of Fitch-burg, Democratic.	David Craig of Milford, Social- ist Labor.	Alvan T. Fuller of Malden, Repub- lican.	Thomas Nicholson of Methuen, So- cialist.	Robert M. Wash- burn of Boston, Independent.	All Others.
Acushnet, Attleboro, Berkley, Dartmouth, Dighton, Easton, Fairhaven, Falt River, Freetown, Mansfield, North Attleborough, Norton, Raynham, Rehoboth, Seekonk, Somerset, Swansea, Taunton, Westport,		79 889 13 113 76 413 222 9,045 27 235 4.812 696 57 24 30 56 163 79 2,115	9 26 	155 2,910 72 306 217 1,128 635 1,605 154 991 1,773 395 109 271 451 451 429 2,278 374	12 146 	175 943 114 385 225 108 807 1,596 368 6,865 176 216 146 70 59 80 43 3,929 175	1 1 - - 1 1 1 - - - - - - - - - - - - -
Total,		19,192	853	34,077	1,461	16,578	3
Chilmark, Edgartown, Gay Head, Gosnold, Oak Bluffs, Tisbury, West Tisbury,		24 21 8 38 44 67	7 of Dukes	33 171 36 29 173 182 23	- - - - 1	17 64 1 6 50 79 19	- - - - -
Total,		202	3	647	1	236	-
Amesbury,		920 502 1,189 18 678	16 11 51 -	1,958 2,157 4,368 143 1,903	97 11 190 6 59	191 243 863 33 461	
Essex, Georgetown, GLOUCESTER, GROVELSTER, GROVELSTER, GROVELSTER, GROVELSTER, HAMILTON, HAVERHILL, Ipswich, LAWRENCE, LYNN, LYNN, LYNN, LYNN, Marblehead, Merrimae, METHUEN, Middleton, Nahant, Newbury, NEWBURYPORT,		58 104 862 184 107 2,665 200 6,247 8,402 61 147 595 94 445 43 125 42 1,087	33 13 2 208 6 212 418 4 4 15 3 32 2 4 4 15	363 419 3,882 525 343 8,584 918 9,038 15,956 356 360 1,767 670 3,401 265 358 456 2,787	7 13 100 38 1 696 7 714 995 15 5 49 24 222 5 13 7	49 61 443 30 91 965 134 806 1,297 71 199 498 38 187 38 92 40 330	

#### County of Essex — Concluded.

Cities an	own	s.	Marcus A. Coolidge of Fitch-burg, Democratic.	David Craig of Milford, Social- ist Labor.	Alvan T. Fuller of Malden, Repub- lican.	Thomas Nicholson of Methuen, So- cialist.	Robert M. Wash- burn of Boston, Independent.	All Others.	
North Andover, PEABODY, Rockport, Rowley, Salefm, Salisbury, Saugus, Swampscott, Topsfield, Wenham, West Newbury, Total,				 494 1,870 101 56 2,819 79 429 372 24 39 56	19 69 7 1 172 4 37 17 4 1 2	1,473 2,526 769 316 6,043 327 2,354 2,168 202 245 345	37 103 27 3 242 13 109 33 1 1 2 12	121 265 186 17 1,382 82 200 424 73 108 24	

#### County of Franklin.

Ashfield.						42	-	127	3	27	-
Bernardston.						25	2	165	1	22	-
T 11 1						79	-	237	9	64	-
Charlemont,						18	-	160	- 1	42	-
Colrain, .						36	1	235	4	156	-
Conway,	i					52	1	129	1	24	-
Deerfield,						91	-	257	. 8	117	-
Erving, .						59	1	140	1	11	_
Gill,				· ·		34	_	146	-	39	-
Greenfield,			Ĭ.			896	26	2,108	144	676	-
Hawley,						9	1	41	1	17 .	_
Heath.						4	_	57		8	_
Leverett.	:					9	_	90		9	-
Leyden, .						8	l –	. 67	_	10	-
Monroe,			-	-	-	2	_	30	-	_	_
Montague,		Ţ.				491	5	475	30	564	_
New Salem.						20	_	85	1	21	_
Northfield,		•	-			60	_	377	1	54	-
Orange, .	:	•	•	•	•	213	2	1,296	38	161	_
Rowe,		•				4	_	47	_	22	_
Shelburne,	:		•			50	_	367	7	101	_
Shutesbury,		•				5	3	32		3	-
Sunderland.		•				22	_	115	_	85	_
Warwick.	:	•	•			15	1	58	1	8	_
Wendell.	:	•				15	1 _	43	1	2	i -
Whately,						38	_	103	1	14	-
" nacciy,	•	•	•								
Total,						2,297	43	6,987	252	2,257	-
_ 0 (44)	-					,					

#### County of Hampden.

Hampden, . Holland, . Holyoke, .			237 20 39 61 2,025 89 33 28 5 5,929	5 1 1 2 39 5 5 - - 137	642 124 135 171 3,089 349 92 78 20 6,936	18 1 5 11 117 5 - 1 - 342 10	37 5 18 17 212 98 40 11 14 513	
HOLYOKE, Longmeadow, Ludlow,	: :	:	5,929 120 307	5 12	719 603	10 12	101 36	=
			1			i .		l .

#### County of Hampdon - Concluded.

Cities and Towns.	Marcus A. Coolidge of Fitchburg, Democratic.	David Craig of Milford, Social- ist Labor.	Alvan T. Fuller of Malden, Repub- lican.	Thomas Nicholson of Methuen, So- cialist.	Robert M. Wash- burn of Boston, Independent.	All Others.
Monson, Montgomery, Palmer, Russell, Southwick, Springfeld, Tolland, Wales, West Springfield, Westfield, Westfield, Wilbraham,	391 11 932 58 47 7,814 11 25 985 1,403 88	2 12 2 1 205 - 20 19	695 36 954 228 174 17,096 28 113 2,025 2,557 256	11 3 11 4 3 729 - - 55 37	72 1157 10 57 2,007 9 124 217 32	- - - - - - - 1
Total,	20,658	468	37,120	1,375	3,788	2

#### County of Hampshire.

Amherst, .					334	2	1,279	7	179	-
Belchertown, .					159	3	299	2	27	-
Chesterfield,					20	-	107	1	7	_
Cummington,					17	1	105	3	32	-
Easthampton,					594	15	1,365	62	184	_
Enfield.					30	_	211	1	17	_
Goshen.					5	_	58	_	2	_
Granby,			•		21	2	126	1	24	_
C 1		•			ĩi	_	93		7	_
					96	_	241	_	29	_
					238	1	226	1	7	_
Hatfield,					125	1	240	3	15	_
Huntington, .					14	1	56	9	10	
Middlefield, .	-					17		136	306	
NORTHAMPTON,				-	2,165		3,183	150		_
Pelham, .					13	-	102	1	10	_
Plainfield, .					10	-	91		9	-
Prescott, .					3	-	52	1	22	_
South Hadley,					343	5	1,343	17	91	-
Southampton,					38	-	198	-	18	-
Ware,					883	10	735	22	159	_
Westhampton,					9	_	78	-	33	
Williamsburg,					201	1	375	5	34	-
Worthington,					14		113	8	8	-
wor thington,	•									
Total, .					5,343	58	10,676	271	1,220	-
					, 1			l	1	

## County of Middlesex.

A -4			85	_	534	3	130	_
Acton,				54		60	1,563	
Arlington,			1,322	34	3,545			_
Ashby, .			 37	1	128	6	32	-
Ashland.			 111	4	379	5	152	_
Ayer,			302	2	483	20	67	-
Bedford,			79	1	291	2	88	-
Belmont,			 672	4	2,212	29	784	-
Billerica,			325	8	794	29	127	-
Boxborough,			20	-	53	1	15	-
Burlington,			40		165	6	42	-
CAMBRIDGE,			9,710	161	11,581	364	4,661	-
Carlisle.			 27	1	120	-	14	-
Chelmsford,			 354	6	1,271	42	51	-
Concord.			512	4	1,013	6	410	-
Draeut.			254	5	614	6	36	-

## County of Middlesex - Concluded.

	ounty of m	Iddiosex	Concluded			
Cities and Towns.	Marcus A. Coolidge of Fitch-burg, Democratic.	David Craig of Milford, Social- ist Labor.	Alvan T. Fuller of Malden, Repub- lican.	Thomas Nicholson of Methuen, So- cialist.	Robert M. Washburn of Boston, Independent.	All Others.
Watertown,	1.162 1,409 1,409 181 189 384 739 385 51 10,666 1,411 2,094 444 2,015 633 1,773 3,233 3,233 1,22 4,679 4,679 608 46 44 85 90 90 288	82 34 11 5 4 11 172 733 23 1 67 322 255 48 1 17 17 17 17 17 17 17 17 17	85 6,903 2,637 456 586 406 1,155 1,211 201 302 12,186 9,494 2,439 816 7,685 4,467 2,122 8,102 303 431 1,938 296 286 14,984 1,7710 254 283 407 285 253 2,178 3,808 4,984 1,979 2,528 1,979	1 204 54 54 54 55 11 19 9 14 14 3 3 2 236 461 102 237 39 22 2114 3 3 5 8 2 6 6 224 39 - 2 111 89 9 1 66 111 89 7 7 13 - 14 18 18 37 2,676	9 1,027 608 93 99 63 272 507 98 61 921 1,717 387 1,758 1,388 325 4,143 29 147 487 111 40 3,071 3	1
	Count	y of Nant	ucket.			
Nantucket,	. 174	4	383		135	_
Total,	. 174	4	383	-	135	_
	Cour	aty of Nor	folk.	·		
Canton,	. 194 . 131 . 473 . 2,797 . 784 . 173 . 945 . 44 . 153 . 441 . 189	1 3 14 25 12 3 23 - 5 7 5	314 217 1,924 6,499 810 589 1,610 157 729 954 655	17 5 75 116 12 4 81 - 15 17 42	57 12 530 4,467 216 195 589 89 215 259 120	- - - - - - 1

## County of Norfolk - Concluded.

	U	Juney of 1	Noriolk				
Cities and Towns.		Marcus A. Coolidge of Fitchburg, Democratic.	David Craig of Milford, Social- ist Labor.	Alvan T. Fuller of Malden, Repub- lican.	Thomas Nicholson of Methuen, So- cialist.	Robert M. Wash- burn of Boston, Independent.	All Others.
Medfield, Medway, Millis, Millton, Needham, Norfolk, Norwood, Plainville, QUINCY, Randolph, Sharon, Stoughton, Walpole, Wellesley, Westwood, Weymouth, Wrentham, Total,		102 229 131 704 242 37 924 47 2,260 588 189 758 362 370 79 982 67	5 1 6 7 3 21 1 99 10 1 9 5 12 1 17 2	420 443 261 2,012 1,586 173 1,638 7,727 900 554 1,236 520 1,321 2,452 314	1 8 8 8 299 226 111 86 9 256 334 110 488 330 222 17 1011 2	88 97 63 874 410 41 415 33 1,778 123 167 178 556 579 93 585 72	
	·	Count	y of Plym	outh.	-	'	
Abington, Bridgewater, Brockton, Carver, Duxbury, East Bridgewater, Halifax, Hanover, Hanson, Hingham, Hull, Kingston, Lakeville, Marion, Marshfield, Mattapoisett, Middleborough, Norwell, Pembroke, Plympton, Rockland, Scituate, Wareham, West Bridgewater, Whitman, Total,		390 353 4,711 40 77 207 8 55 61 416 66 94 41 37 41 307 41 307 41 33 42 25 479 15 33 843 156 180 76 673	10 3 156 1 2 2 2 3 4 4 -1 1 1 -1 3 5 -1 2 2 3 4 4 -1 1 2 -2 3 4 4 -1 1 2 2 3 4 4 -1 1 2 2 3 4 4 -1 2 1 2 3 3 4 4 4 -1 2 -1 2 -1 2 -1 -1 -1 -1 -1 -1 -1 -1 -1 -1	1,096 950 11,634 107 372 656 507 371 913 141 424 161 176 382 199 1,458 227 1,842 107 81 1,373 497 564 1,702	59 27 867 1 3 43 43 11 17 13 7 6 6 4 4 - 2 2 3 3 3 5 - 4 4 4 4 4 2 1 1 1 1 1 1 1 1 1 1 1 1 1 1	120 150 932 39 71 147 7 81 51 482 309 100 66 105 87 214 357 74 47 346 13 58 225 218 122 52 150	
		Cour	nty of Suf	folk.			
Boston,	•	59,212 1,508 1,373 775	1,430 78 64 17	67,317 4,222 3,944 3,433	3,430 414 285 64	24,402 542 533 1,040	1
Total,		62,868	1,589	78,916	4,193	26,517	1

County of Worcester.

		y or worce				
Cities and Towns.	Marcus A. Coolidge of Fitchburg, Democratic.	David Craig of Milford, Social- ist Labor.	Alvan T. Fuller of Malden, Repub- lican.	Thomas Nicholson of Methuen, So- cialist.	Robert M. Wash- burn of Boston, Independent.	All Others.
Ashburnham, Athol, Auburn, Barre, Berlin, Blackstone, Bolton, Boylston, Brookfield, Charlton, Clinton, Dana, Douglas, Dudley, Firchburg, Gardner, Grafton, Hardwick, Harvard, Holden, Hopedale, Hubbardston, Lancaster, Leominster, Luenburg, Mendon, Millville, New Braintree, North Brookfield, Northborough, Northbridge, Oakham, Oxford, Paxton, Petersham, Phillipston, Prineeton, Royalston, Rutland, Shrewsbury, Southboi ough, Southbidge, Spencer, Sterling, Sturbridge, Warren, West Brookfield, Westborough, Templeton, Upton, Uxbridge, Warren, West Brookfield, Westborough, West Brookfield, Westborough, West Brookfield, Westborough, West Brookfield, West	159 528 225 100 462 23 17 159 69 1,715 33 118 222 5,235 1,094 211 367 211 1,571 401 1,571 1,571 401 1,571 108 108 176 16 16 16 11 1,580 15 16 16 16 11 1,980 15 16 16 16 16 17 18 8 8 8 8 8 8 8 8 8 8 8 8 8 8 8 8 8	16 9 2 9 5 1 1 1 1 1 1 1 1 1 1 1 1 1	339 1,465 348 358 265 374 177 123 366 254 1,758 2,933 317 4,389 1,824 2,933 319 2,933 322 208 318 2,933 322 208 1,366 644 252 1,139 92 250 1,139 1,131 62 1,139 92 1,131 62 1,139 92 1,131 62 1,139 92 1,131 62 1,139 92 1,131 62 1,139 92 1,131 62 1,139 92 1,131 62 1,139 92 1,131 62 1,139 92 1,131 62 1,139 92 1,131 63 1,131 64 1,139 92 1,131 1,	4 4 4 4 4 4 4 8 8 5 2 2 2 1 1 2 3 4 4 9 2 2 2 8 371 1 154 9 2 1 4 4 5 5 5 5 0 2 - 5 4 4 5 5 1 1 1 - 3 3 - 4 4 4 18 8 5 1 1 1 1 9 1 6 6 4 6 5 - 5 5 1 0 0 5 3 2 5 3 2	49 363 259 143 66 41 103 101 104 618 308 418 418 418 42 145 145 151 151 148 48 48 48 48 48 48 48 48 48	1
Total,	37,582	610	51,631	1,609	20,781	4

#### Aggregate of Votes.

Counties,	Marcus A. Coolidge of Fitchburg, Democratic.	David Craig of Milford, Social- ist Labor.	Alvan T. Fuller of Malden, Repub- lican.	Thomas Nicholson of Methuen, So- cialist.	Robert M. Washburn of Boston, Independent.	All Others.
BARNSTABLE,	987	19	4,696	41	1,447	8
Berkshire,	10,954	206	16,494	525	1,765	_
BRISTOL,	19,192	853	34,077	1,461	16,578	3
Dukes County,	202	3	647	0.050	236	_
Essex,	31,114	1,435	77,931	3,956	10,012	_
Franklin,	2,297	43	6,987	252	2,257	_
HAMPDEN,	20,658	468 58	37,120	1,375	3,788	2
HAMPSHIRE,	5,343 55,108	1,119	10,676	271	1,220	2
NANTUCKET,	35,108	1,119	123,090 383	2,676	31,190 135	2
Norfolk,	14.405	298	36,690	1,082		_
D	9,440	267	26,975	1,428	12,901 4,623	1
Suffolk,	62,868	1,589	78,916	4,193		-
WORCESTER,	37,582	610	51,631	1,609	26,517 $20,781$	4
HORCESTER,	01,002	010	91,031	1,009	20,781	- 4
TOTAL,	270,324	6,972	506,313	18,870	133,480	21

# Secretary.

## County of Barnstable.

. Cities	and	Towns	•	Frederic W. Cook of Somerville, Republican.	Edward E. Ginsburg of Brookline, Democratic.	Anthony Houtenbrink of Boston, Socialist Labor,	Edith M. Williams of Brookline, So- cialist.	All Others.
Barnstable, Bourne, Brewster, Chatham, Dennis, Eastham, Falmouth, Harwich, Mashpee, Orleans, Provincetown, Sandwich, Truro, Wellfleet, Yarmouth,				1,105 674 202 405 492 106 852 397 44 342 460 295 100 229 342	183 61 26 29 15 11 80 26 1 17 37 105 9	4 3 - 3 - 2 - 1 - 3 - 1 - 3 - 1 - 1 - 1 - 1 - 1 - 1	18 6 1 1 1 1 7 9 9 - 2 6 6 8 8 - 1	I - - - - 4 - - - 3
Total,				6,045	- 651	17	64	8

#### County of Berkshire.

A also some or		1,537	682	31	130	_
Adams,		1,337	25	-	-	_
Alford,		179	61		2	_
Becket,		238	114		4	_
Cheshire,		238	30	2	3	_
Clarksburg,				4	20	_
Dalton,		. 825	436	4	20	_
Egremont,		. 127	40	_	3	_
Florida,		. 46	2	_	33	_
Great Barrington, .		. 1,077	494	9		_
Hancock,		. 89	9			-
Hinsdale,		. 148	125	1	1	-
Lanesborough,		.   200	59	2	4	-
Lee,		. 611	509	3	12	-
Lenox,		. 509	469	9	10	-
Monterey, .		. 65	17	-	_	-
Mount Washington,		. 23	6	-	-	-
New Ashford, .		. 21	4	-	-	-
New Marlborough,		. 136	52	1	1	-
NORTH ADAMS,		3,258	1,505	51	124	_
Otis		. 85	16	-	1	-
Peru,		27	15	-	1	-
PITTSFIELD, .		7,392	4.208	74	279	-
Richmond.		139	26	3	3	-
Sandisfield, .		. 54	17	-	2	_
Savoy,		62	12		_	_
Sheffield,		263	76	_	3	_
Stockbridge,	 •	395	147	1	20	_
Tyringham, .		83	18	î		_
Washington,		51	17	î	1	_
West Stockbridge,		181	94	3	5	_
Williamstown,		814	196	ĭ	6	_
		66	10	1 1		_
Windsor,		. 00	10			
Total, .		18,950	9,481	197	668	_

# County of Bristol.

Cities and Towns.	Frederic W. Cook of Somerville, Republican.	Edward E. Ginsburg of Brookline, Democratic.	Anthony Houten- brink of Boston, Socialist Labor.	Edith M. Williams of Brookline, So- cialist.	All Others.
Acushnet,	331	63	9	17	-
Attleboro,	3,811	732	37	155	-
Berkley, .	191	5	-	2	
Dartmouth,	712	50	22	31	-
Dighton,	455	38	2	-	-
Easton,	1,218	371	6	34	-
Fairhaven,	1.458	146	20	26	-
FALL RIVER,	13,884 254	7,453	190	381	-
Freetown,	254	25	3	5	-
Mansfield,	1,344	194	9	30	-
NEW BEDFORD,	16,802	3,529	483	839	
North Attleborough,	1,913	562	13	107	
Norton,	594	48		9	-
Raynham,	281	16	2	9	-
Rehoboth,	329	17	2	6	-
Seekonk,	534	35	1	11	-
Somerset,	635	138	4	9	-
Swansea,	498	39	4	6	_
TAUNTON,	5,402	2,072	67	189	
Westport,	572	21	-	3	_
(restport)					
Total,	51,218	15,554	874	1,869	-
Edgartown,	230 39 37	15	1 -	1	-
Gosnold,	223 270	6 22 28	2 1	- 5	- - -
Oak Bluffs,	223	22	2		-
Oak Bluffs,	223 270	22 28	2 1	- 5	_
Oak Bluffs, Tisbury, West Tisbury,	223 270 96 955	22 28 11 93 tty of Essex.	4	6	_
Oak Bluffs,	223 270 96 955 Coun	22 28 11 93 ty of Essex.	2 1 - 4	6	-
Oak Bluffs, Tisbury, West Tisbury, Total,  Amesbury, Andover,	223 270 96 955 Coun	22 28 11 93 ty of Essex.	2 1 - 4	6	-
Oak Bluffs,	223 270 96 955 Coun 2,169 2,418 5,160	22 28 11 93 ty of Essex.	2 1 - 4	5 - 6	-
Oak Bluffs, Tisbury, West Tisbury, Total,  Amesbury, Andover,	223 270 96 955 Coun 2,169 2,418 5,160 181	22 28 11 93 <b>tty of Essex.</b> 710 407 941 8	2 1 - 4	5 - 6 	-
Oak Bluffs, Tisbury, West Tisbury,  Total,  Amesbury, Andover, Beverly,	223 270 96 955 Coun 2,169 2,418 5,160 181 2,380	22 28 11 93 <b>ty of Essex.</b> 710 407 941 8 535	2 1 - 4 	5 - 6 	-
Oak Bluffs, Tisbury, West Tisbury, Total,  Amesbury, Andover, BEVERLY, BOXOrd,	223 270 96 955 Coun 2,169 2,418 5,160 181 2,380 401	22 28 11 93 tty of Essex. 710 407 941 8 535 36		5 - 6 	-
Oak Bluffs, Tisbury, West Tisbury, Total,  Amesbury, Andover, Beyerly, Boxford, Danvers,	223 270 96 955 Coun 2,169 2,418 5,160 401 481 2,380 461	22 28 11 93 <b>ty of Essex.</b> 710 407 941 8 535 36 71	2 1 - 4	5 - 6 	-
Oak Bluffs, Tisbury, West Tisbury,  Total,  Amesbury, Andover, Beverly, Boxford, Danvers, Essex, Georgetown, Gloucester,	223 270 96 955 Coun 2,169 2,418 5,160 181 2,380 401 461 4,212	22 28 11 93 ty of Essex. 710 407 941 8 535 36 71 626	2 1 - 4	5 - 6 - 133 35 217 7 102 11 23 128	-
Oak Bluffs, Tisbury, West Tisbury, Total,  Amesbury, Andover, BEVERLY, BEVERLY, BOXford, Danvers, Essex, Georgetown, GLOUCESTER, GTOVELAND, GTOVELAND,	223 270 96 955 Coun 2,169 2,418 5,160 181 2,380 401 461 4,212 554	22 28 11 93 tty of Essex. 710 407 941 8 535 36 71 626 136	2 1 - 4	5 - 6 	-
Oak Bluffs, Tisbury, West Tisbury,  Total,  Amesbury, Andover, Beverly, Boxford, Danvers, Essex, Georgetown, Gloucester,	223 270 96 955 Coun 2,169 2,418 5,160 181 2,380 401 461 4,212 554 450	22 28 11 93 <b>ty of Essex.</b> 710 407 941 8 535 36 71 626 136 72	2 1 - 4 - 4 - 14 9 57 - 21 - 2 34 16	5 - 6 	-
Oak Bluffs, Tisbury, West Tisbury, Total,  Amesbury, Andover, Beverly, Boxford, Danvers, Essex, Georgetown, Gloucester, Groveland, Hamilton, HAverrill,	223 270 96 955 Coun 2.169 2.418 5.160 181 2.380 461 4.212 554 450 9.634	22 28 11 93 tty of Essex. 710 407 941 8 535 36 71 626 136 172 2,056	2 1 - 4 - 4 - 14 9 57 - 21 - 2 34 16 - 192	5 - 6 	-
Oak Bluffs, Tisbury, West Tisbury, Total,  Amesbury, Andover, BEVERLY, BOXford, Danvers, Essex, Georgetown, GLOUCESTER, Groveland, Hamilton, HAVERHILL, Ipswich,	223 270 96 955 Coun 2,169 2,418 5,160 401 4,212 554 461 4,212 554 9,634 1,060	22 28 11 93 <b>tty of Essex.</b> 710 407 941 8 8 535 36 71 626 136 72 2,056 142	2 1 - 4 - 4 - 14 9 57 - 21 - 2 34 16 - 19 - 19 - 19 - 19 - 19 - 19 - 19 -	5 - 6 	-
Oak Bluffs, Tisbury, West Tisbury, Total,  Amesbury, Andover, Beverly, Boxford, Danvers, Essex, Georgetown, Gloucester, Groveland, Hawerrill, Ipswich, Lawrence,	223 270 96 955 Coun 2,169 2,418 5,160 181 2,380 401 461 4,212 554 450 9,034 1,060 10,093	22 28 11 93 tty of Essex. 710 407 941 8 535 36 71 626 136 72 2,036 142 5,185	2 1 - 4 4 14 9 57 - 21 1 - 2 34 16 - 192 5 5 208	5 - 6 133 35 217 7 102 11 23 128 46 46 889 10 851	-
Oak Bluffs, Tisbury, West Tisbury, Total,  Amesbury, Andover, Beverely, Beverely, Boxford, Danvers, Essex, Georgetown, Glotcester, Groveland, Hamilton, Haverhill, Ipswich, Lawrene, Lawrene, Lynn,	223 270 96 955 Coun 2,169 2,418 5,160 181 2,380 401 461 4,212 554 450 9,634 1,060 10,093 16,590	22 28 11 93 tty of Essex. 710 407 941 8 535 36 71 626 136 72 2,056 2,185 7,1580	2 1 - 4 2 34 16 - 192 208 417	5 - 6 	-
Oak Bluffs, Tisbury, West Tisbury, Total,  Amesbury, Andover, Bevpelly, Boxford, Danvers, Essex, Georgetown, Gloucester, Groveland, Hawerhill, Ipswich, Lawrekce, Lynn, Lynnfield,	223 270 96 955 2,169 2,418 5,160 181 2,380 401 461 4,212 554 450 9,634 1,060 10,093 16,590 436	22 28 11 93 ty of Essex. 710 407 941 8 535 36 71 626 136 72 2,056 142 2,158 7,580 7,580	2 1 - 4 14 9 57 - 21 - 2 34 16 - 192 5 5 208 417 6	5 - 6 	-
Oak Bluffs, Tisbury, West Tisbury, Total,  Amesbury, Andover, Beverny, Beverny, Boxford, Danvers, Essex, Georgetown, Glotcester, Groveland, Hamilton, HAVERHILL, Ipswich, LAWRENCE, LYNN, Lynnfield, Manchester,	223 270 96 955 Coun 2,169 2,418 5,160 181 2,380 401 4,212 554 450 9,634 1,060 10,093 16,590 436 753	22 28 11 93 tty of Essex. 710 407 941 8 535 36 71 626 136 72 2,056 142 5,185 5,7,580 48 106	2 1 - 4 14 9 57 21 1 - 2 34 16 - 192 208 417 6 1	5 - 6 	-
Oak Bluffs, Tisbury, West Tisbury, Total,  Amesbury, Andover, Beverly, Boxford, Danvers, Essex, Georgetown, Gloucester, Groveland, Haverrill, Ipswich, Lawrence, Lynnfield, Manchester, Marblehead,	223 270 96 955 Coun 2,169 2,418 5,160 401 4,212 554 461 4,212 554 1,060 10,093 10,693 16,590 436 753 2,220	22 28 11 93 tty of Essex. 710 407 941 8 8 535 36 71 626 136 72 2,036 2,036 142 5,185 7,580 48 106 503	2 1 1- 4 14 9 57 - 21 - 2 34 16 - 192 5208 417 6 1 9	5 - 6 	-
Oak Bluffs, Tisbury, West Tisbury, Total,  Amesbury, Andover, Beverly, Boxford, Danvers, Essex, Georgetown, Gloucesper, Groveland, Hamilton, Hawerhill, Ipswich, Lawrence, Lynnfield, Manchester, Marblehead, Merrimac,	223 270 96 955 Coun 2,169 2,418 5,160 181 2,380 401 461 4,212 554 450 9,634 1,060 10,093 16,590 436 753 2,220 688	22 28 11 93 tty of Essex. 710 407 941 8 535 36 71 626 136 22,056 142 5,185 7,580 48 106 503 73	2 1 - 4 14 9 57 21 1 - 2 34 16 - 192 52 58 417 6 1 9 9 9 9 9 9 9 9 9 9 9 9 9 9 9 9 9 9	5 - - - - - - - - - - - - - - - - - - -	
Oak Bluffs, Tisbury, West Tisbury, Total,  Amesbury, Andover, Beverely, Boxford, Danvers, Essex, Georgetown, GLOUCESTER, Groveland, Hamilton, HAVERHILL, Ipswich, LAWRENCE, LYNN, Lynnfield, Manchester, Marblehead, Merrimac, METHUEN,	223 270 96 955 Coun 2,169 2,418 5,160 401 461 4,212 554 450 9,634 1,060 10,093 16,590 436 688 2,220 688 3,643	22 28 11 93 tty of Essex. 710 407 941 8 535 36 71 626 136 72 2,056 2,056 142 5,185 7,580 48 166 503 73 307	2 1 - 4 14 9 57 - 21 - 2 34 16 - 192 208 417 6 1 9 447 41	5 - - - - - - - - - - - - - - - - - - -	-
Oak Bluffs, Tisbury, West Tisbury, Total,  Amesbury, Andover, Beverly, Boxford, Danvers, Essex, Georgetown, Gloucester, Groveland, Hawerrill, Ipswich, Lawrexee, Lynnfield, Manchester, Marblehead, Merrimac, Methuen, Middleton,	223 270 96 955 Coun 2,169 2,418 5,160 181 2,380 401 461 4,212 554 450 9,634 1,060 10,093 16,590 753 2,220 688 3,643 3,043 3,	22 28 11 93 ty of Essex. 710 407 941 8 535 36 71 626 136 127 2,0366 142 2,0366 142 2,0366 145 185 7,580 186 196 196 196 197 198 198 198 198 198 198 198 198 198 198	2 1 - 4 9 57 21 2 34 16 - 192 508 417 6 19 4 41	55 	
Oak Bluffs, Tisbury, West Tisbury, Total,  Amesbury, Andover, Beveraly, Boxford, Danvers, Essex, Georgetown, Glotcester, Groveland, Hamilton, Haverrill, Ipswich, Lawrence, Lynn, Lynnfield, Manchester, Marblehead, Merrimac, Methuen, Methuen, Methuen, Middleton, Nahant,	223 270 96 955 Coun 2,169 2,418 5,160 181 2,380 401 461 4,212 554 450 9,634 1,060 10,093 16,590 436 753 2,220 688 3,643 309 441	22 28 111 93 tty of Essex. 710 407 941 8 535 36 71 626 2,062 2,062 2,142 5,185 7,580 48 166 503 73 307 31 89	2 1 - 4 14 9 57 - 21 - 2 34 16 - 192 208 417 6 1 9 447 41	5 - - - - - - - - - - - - - - - - - - -	
Oak Bluffs, Tisbury, West Tisbury, Total,  Amesbury, Andover, Beverly, Boxford, Danvers, Essex, Georgetown, Gloucester, Groveland, Hawerrill, Ipswich, Lawrexee, Lynnfield, Manchester, Marblehead, Merrimac, Methuen, Middleton,	223 270 96 955 Coun 2,169 2,418 5,160 181 2,380 401 461 4,212 554 450 9,634 1,060 10,093 16,590 753 2,220 688 3,643 3,043 3,	22 28 11 93 ty of Essex. 710 407 941 8 535 36 71 626 136 127 2,0366 142 2,0366 142 2,0366 145 185 7,580 186 196 196 196 197 198 198 198 198 198 198 198 198 198 198	2 1 - 4 9 57 21 2 34 16 - 192 508 417 6 19 4 41	55 	

# County of Essex - Concluded

Cities	and To	owns			Frederic W. Cook of Somerville, Republican.	Edward E. Ginsburg of Brookline, Democratic.	Anthony Houten- brink of Boston, Socialist Labor.	Edith M. Williams of Brookline, So- cialist.	All Others.
North Andove	r				1,624	370	25	60	
EABODY,		•		:	2,662	1,784	25 72	135	_
Rockport,		•	•	. [	945	81	11	31	
Rowley,		•	•	.	324	49	12	3	~
ALEM, .		•	•		7.190	2,490	184	350	_
alisbury,		•		: 1	414	54	2	22	_
augus,		•	•		2,494	357	46	138	_
wampscott,					2,601	277	22	44	_
'opsfield,			•	.	271	17	1	1	_
enham,		•	•		360	28	i	5	_
ennam, . Test Newbury			•		372	46	6	14	_
iese meningij		•	•	.		***		1.1	
Total,			•		87,130	26,182	1,439	4,994	-
					1	of Franklin			
Ashfield, .				.	156	21	-	3	-
Bernardston,				. 1	188	20 51		2 6	_
Buckland.					305		1		_
harlemont.				.	210	10	3	1	_
olrain, .				-	392	26 35		2	_
Conway, .				.	147		_	1	-
Deerfield,				.	381	65		10	
Crving, .				.	162	41	-	3 3	_
fill, .				. 1	191	17			_
Freenfield,				.	2,941	629	24	164	
ławley, .				.	59 63	9	1	1	-
Ieath, .				.	97	9	_	_	_
everett, . Leyden, .				.	78			_	
eyuen, .			•	.	31	5 3 7 7 2	_		
1oproo			•	.	917	448	6	46	_
lonroe, .			•	:	111	9.		2	_
lonroe, . lontague,			•	.	428	41	-		1
lonroe, lontague, Vew Salem,				٠, ١				33	
lonroe, lontague, Vew Salem, Vorthfield,		•		. 1	1,468	144	2 1		-
lonroe, lontague, Vew Salem, Vorthfield, Orange,	: :	:			1,468 67	144	2	55	
lonroe, . lontague, New Salem, Northfield, Orange, . Rowe, .		:	:		1,468 67 475	3 38	-	-	1
lonroe, lontague, Vew Salem, Vorthfield, Orange, Rowe, Shelburne,		:	:		67 475 37	3 38 2	2 - - 2		1
lonroe, lontague, Vew Salem, Vorthfield, Orange,			:		67 475 37 203	3 38 2 17	- 2 -	6	1 - -
lonroe, lontague, Vew Salem, Northfield, Prange, Rowe, shelburne, shutesbury, underland, Varwick,				:	67 475 37 203 72	3 28 17 9	$-\frac{1}{2}$	6 - 1	1
lonroe, lontague, New Salem, Northfield, Drange, Rowe, Shelburne, Shutesbury, underland, Varwick,				:	67 475 37 203 72 49	3 38 2 17 9 5	- 2 - 1	6 - 1 1 2	1 - -
lonroe, lontague, Vew Salem, Vorthfield, Irange, Rowe, helburne, hutesbury, underland, Varwick,				:	67 475 37 203 72	3 28 17 9	- 2 - 1	6 - 1	1 - - -

Agawam, .				719	177	6	24	2
Blandford,				135	15	1		_
Brimfield,				163	31	1	7	_
Chester, .				209	43	1	8	1
CHICOPEE,				3,530	1,590	50	166	_
East Longmea	dow.			454	69	3	9	1
Granville,				130	29	-	_	_
Hampden,				97	23	-	_	_
Holland, .				35	3	- 1	_	_
HOLYOKE,				7,926	4.877	130	465	-
Longmeadow,				848	77	3	12	1
Ludlow, .				666	269	6	15	_

## County of Hampdon — Concluded.

Cities and Towns.						Frederic W. Cook of Somerville, Republican.	Edward E. Ginsburg of Brookline, Democratic.	Anthony Houten- brink of Boston, Socialist Labor,	Edith M. Williams of Brookline, So- cialist.	All Others.
Monson,					.	790	324	3	16	-
Montgomery,						44	3	_	4	-
Palmei, .						1,223	758	7	16	-
Russell,						248	43	1	3	-
Southwick,						246	36		1	1
SPRINGFIELD,					- 1	20,036	6,192	197	786	5
Tolland,						27	11	-	-	-
Wales,	, ,		*			125	18	-		-
West Springfie Westfield,	Id,			+	- 1	2,265	786	20	67	-
westneid,			*			2,790	1,219	19	45	-
Wilbraham,	•		-		- [	293	70			
Total,						42,999	16,663	448	1,644	11

## County of Hampshire.

Amherst, .					1.529	240	2	9	
Belchertown,					343	131	l ī	6	_
Chesterfield.					116	18	_	i	_
Cummington,		Ċ			146	16	_	2	_
Easthampton,			•		1.645	446	19	69	
Enfield,					234	15	2	09	_
Goshen,			•	*	61	10		2	_
				*	153	10		2	-
Granby,						16	2	2	_
Greenwich,				-	102	_8	_	_	-
Hadley,					284	74	-	1	-
Hatfield,					236	225	-	3	-
Huntington,					251	103	-	7	-
Middlefield,					59	13	_	-	~
NORTHAMPTON.					3,639	1,873	15	157	_
					111	8		1	_
Plainfield.					100	6	1	_	_
Prescott, .					76	_	_	1	_
South Hadley,					1,489	274	6	25	_
Southampton,					221	24	_		_
Ware,					941	$75\frac{1}{2}$	4	29	_
Westhampton,					108	6	'ж	20	_
Williamsburg,					416	186	1	6	-
Winnamsburg,							1	3	_
Worthington,	•				131	9	_	- 3	_
Total,					12,391	4,444	53	324	

#### County of Middlesex.

						1	
Acton, .			673	64	-	5	_
Arlington,			5,111	1,167	32	102	-
Ashby,			162	23	1	11	-
Ashland,			523	101	3	10	-
Ayer,			560	257	1	21	-
Bedford, .			372	68	1	4	-
Belmont,			2,995	582	6	47	-
Billerica,			917	290	5	38	
Boxborough,			80	12	-	1	
Burlington,			209	28	-	8	-
CAMBRIDGE,			15,495	9,316	135	580	_
Carlisle,			139	19	-	3	-
Chelmsford,			1,369	282	7	36	-
Concord,			 1,439	437	3	14	-
Dracut,			662	222	4	10	-

## $\textbf{County of Middlesex} \leftarrow \textbf{Concluded}.$

Cities :	and	Town	s.	Frederic W. Cook of Somerville, Republican.	Edward E. Ginsburg of Brookline, Democratic.	Anthony Houten- brink of Boston, Socialist Labor.	Edith M. Williams of Brookline, So- cialist.	All Others.
Dunstable, Everett, Framingham, Groton, Holliston, Hopkinton, Hudson, Lexington, Lincoln, Littleton, Lowell, Malden, Malden, Malden, Malden, Medford, North Reading, Pepperell, Reading, Sherborn, Shirley, Somerville, Somerville, Stoneham, Stow, Sudbury, Tewksbury, Townsend, Tyngsborough, Wakefield, Waltham, Watertown, Wayland, Westford, Westford, Westford, Wilmington, Wilmington, Winchester, Woburn,				92 7,090 3,241 566 680 474 1,451 1,760 297 368 13,231 9,155 2,848 910 8,773 5,806 2,355 12,217 347 613 2,405 2,355 12,217 347 294 4,05 2,958 2,9	18 1,308 1,210 1,216 165 363 606 317 65 46 8,990 2,318 1,814 372 2,042 522 1,670 2,714 28 207 330 40 82 3,911 3,911 3,913 3,913 3,913 65 65 65 65 65 65 65 65 65 65 65 65 65	86 22 2 4 9 3 1 171 105 30 5 6 19 16 45 - 2 5 2 3 31 11 - 19 33 48 8 6 - 5 6 23 1,040	1 270 77 8 9 20 9 24 29 3 4 348 414 92 106 268 76 45 227 4 11 20 3 11 314 62 - 4 14 11 120 11 9 8 13 42 14 15 11 19 8 11 11 11 12 11 11 11 12 11 11 11 11 11	1
				County	of Nantuc	set.		
Nantucket,				518	139	7	2	-
Total,				518	139	7	2	-
				 Count	ty of Norfol	k.		
Avon, Bellingham, Braintree, Brookline, Canton, Cohasset, Dedham, Dover, Foxborough, Franklin, Holbrook,				 363 535 2,422 10,797 956 791 2,178 246 947 1,229 786	174 123 385 2,566 808 141 788 32 129 367 157	3 -9 33 9 3 27 - 4 5 3	20 7 96 212 16 10 122 2 12 28 51	-

# County of Norfolk — Concluded.

Edith M. Williams  Edith M. Williams  of Brookline, So- of Brookline, So- talist,  1 11 11 11 11 11 11 11 11 11 11 11 11	All Others.
11 11 47 35 9 105 8 334 45 15 62 59 45 21 128 4 1,516	
47 35 9 105 8 334 45 15 62 59 45 21 128 4 1,516	
35 9 105 8 8 334 45 15 62 59 45 21 128 4 1,516	
9 105 8 334 45 15 62 59 45 21 128 4 1,516	
105 8 334 45 115 62 59 45 21 128 4 1,516	
8 334 45 15 62 59 45 21 128 4 1,516	
334 45 15 62 59 45 21 128 4 1,516	
45 15 62 59 45 21 128 4 1,516	
15 62 59 45 21 128 4 1,516	
62 59 45 21 128 4 1,516	
76 1,516	
1,516 76 3,5 1,109	
11 128 24 1,516	
128 4 1,516 76 35 1,109	
76 35 1,109	
76 35 1,109	
76 35 1,109	<del> ·</del>
35 1,109	
35 1,109	
1,109	
4 1	
. 4	
59	
52	
16	
9	
15	
3	
2	
5	
1	
50	
9	
2	
146	
3 29	
3 29	
3	
	16 16 20 9 15 3 2 5 6 50 1 7

#### County of Worcester.

Cities and Towns.	Frederic W. Cook of Somerville, Republican.	Edward E. Ginsburg of Brookline, Democratic.	Anthony Houten- brink of Boston, Socialist Labor.	Edith M. Williams of Brookline, So- cialist.	All Others.
Gratton, Hardwick, Harvard, Holden, Hopedale, Hubbardston, Lancaster, Leicester, LEOMINSTER, Lunenburg, Mendon, Milford, Millbury, Millville, New Braintree, North Brookfield, Northborough, Northbridge, Oakham, Oxford,	813 516 331 343 217 217 474 369 1,997 147 396 441	68 361 180 69 4 4 505 16 13 132 41 1,654 28 92 176 656 64 72 110 25 56 64 72 113 28 64 72 13 28 81 722 81 132 81 722 81 132 81 722 81 132 81 722 82 83 176 64 176 176 176 176 176 176 176 176	3 2 2 2 5 - 18 - 1 5 47 22 1 1 1 2 3 1 3 1 1 2 3 1 1 1 2 3 1 1 5 5 4 7 9 1 9 1 1 1 1 1 1 1 1 1 1 1 1 1 1 1 1	11 43 4 9 4 9 2 4 3 8 120 2 4 13 421 173 12 4 6 6 5 7 6 6 17 - 5 81 12 12 13 14 15 16 17 18 18 19 19 10 10 10 10 10 10 10 10 10 10	
Total,	. 74,232	31,220	547	2,041	-

# Secretary — Concluded.

## Aggregate of Votes.

Cot	ınties	3.		Frederic W. Cook of Somerville, Republican.	Edward E. Ginsburg of Brookline, Democratic.	Anthony Houten- brink of Boston, Socialist Labor.	Edith M. Williams of Brookline, So- cialist.	All Others.
BARNSTABLE, .				6,045	651	17	64	8
Berkshire, .				18,950	9,481	197	668	
Bristol,				51,218	15,554	874	1.869	_
DUKES COUNTY,				955	93	4	6	_
Essex,				87,130	26,182	1,439	4,994	_
Franklin,				9,357	1,684	40	288	2
Hampden,				42,999	16,663	448	1,644	11
Hampshire,				12,391	4,444	53	324	-
Middlesex, .				150,273	50,817	1,040	3,857	3
Nantucket, .			-	518	139	7	2	_
Norfolk .				49,172	12,694	289	1,516	_
Plymouth, .				31,125	7,988	258	1,851	1
Suffolk,				95,420	62,453	1,535	5,580	
WORCESTER, .				74.232	31,220	547	2,041	-
Тотаг,				629,785	240,063	6,748	24,704	25

Treasurer.

### County of Barnstable.

Cities	an	nd T	owns	3.		George H. Jackson of Lynn, Citi- zen.	James Jackson of Westwood, Republican.	Louis Marcus of Boston, Social- ist.	Patrick O'Hearn of Boston, Dem- ocratic.	Albert L. Water- man of Boston, Socialist Labor.	All Others.
Barnstable,						31 20	1,089 675	11 15	169 53	6	1
Bourne, . Brewster,			•	•		1	202	10	23		_
Chatham,	•		•		•	10	408		26	_	_
Dennis, .			•	•		10	482	2	14	2	-
Eastham.			•			4	104	_	9	1	-
Falmouth,			•		•	18	860	5	80	1	_
Harwich,		•	•			6	395	3	28	1	4
Mashpee.						i	44	_	1	- 1	_
Orleans, .						4	346	1	18	-	-
Provincetown						13	441	4	36	7	-
Sandwich,						8	302	4	104	1	2
Truro, .						4	93	-	8	-	-
Wellfleet,						12	217	-	13	-	-
Yarmouth,						6	345	2	38	-	-
Total,						148	6,003	48	620	20	7

#### County of Berkshire.

					1				3	
Adams,					56	1,494	122	737	30	-
Alford,					-	30	-	23	-	_
Becket,					4	176	. 2	60	-	-
Cheshire					4	236	5	119	_	-
Clarksburg, .					6	221	-	31	1	-
Dalton,					10	821	18	448	6	-
Egremont, .					3	126	-	37	-	-
Florida.					2	44	3	1	_	-
Great Barringt	on.				34	1,066	25	501	9	-
Hancock, .					4	82	2	7	-	_
Hinsdale.					2	139	1	129	1	-
Lanesborough,					4	198	6	56	1	-
Lee,					11	591	16	522	7	-
Lenox.					21	496	15	476	7	-
Monterey					-	66	-	16	-	-
Mount Washin	gton.				- 1	23	-	6	-	-
New Ashford,						23	-	4	-	-
New Marlboro	ugh.				2	129	3	50	1	-
NORTH ADAMS					100 \	3,159	88	1,692	52	-
Otis					2	90	1	12	-	-
Peru.					-	27	1	15	-	-
PITTSFIELD, .					222	7,197	263	4,351	93	j –
Richmond					1	146	1	21	2	-
Sandisfield.					_	55	2	18	-	_
Savoy,					1	63	1	14	-	-
Sheffield.					4	265	4	66	_	-
Stockbridge, .					13	405	13	143	5	-
Tyringham, .					_	81	_	14	-	-
Washington, .		· ·			1	49	2	7	1	-
West Stockbrie	doe.				4	175	6	88	2	-
Williamstown,					14	809	3	211	3	_
Windsor.		:	:		i	66		8	_	-
	•	•	•	-						·
Total, .					526	18,548	603	9,883	221	-
					1					
						·	<del></del>		<del></del>	

# Treasurer — Continued.

## County of Bristol.

Cities and Towns.	George H. Jackson of Lynn, Citi- zen.	James Jackson of Westwood, Republican.	Louis Marcus of Boston, Social- ist.	Patrick O'Hearn of Boston, Dem- ocratic.	Albert L. Waterman of Boston, Socialist Labor.	All Others.
Acushnet, Attleboro, Berkley, Dartmouth, Dighton, Easton, Fall River, Freetown, Mansfield, North Attleborough, Norton, Raynham, Rehoboth, Seekonk, Somerset, Swansea, TAUNTON, Westport, Total,	10 158 4 26 9 30 29 584 5 28 489 39 13 8 6 9 9 14 234 13	337 3,733 178 696 448 1,187 1,485 13,241 253 1,336 16,274 1,866 607 288 330 531 645 488 5,252 562	17 130 2 30 2 28 25 365 365 6 28 751 92 7 6 6 6 9 4 3 109 3	55 761 14 47 37 391 135 8,041 24 198 3,991 625 49 13 5 31 135 5 49 13 5 14 19 19 19 19 19 19 19 19 19 19	12 58 25 3 6 18 357 2 6 478 21 3 2 4 1 6 6 2 6 6 478 21 3 3 7	
	County	of Dukes	County.			
Chilmark, Edgartown, Gay Head, Gosnold, Oak Bluffs, Tisbury, West Tisbury, Total,	5 - - 5 6 - - 16	62 235 37 37 226 272 98	, 1 - - 1 5 1	9 12 -6 21 28 10	1 1 - 2	- - - -
	Cou	nty of Ess	sex.			
Amesbury, Andover, Beverly, Boxford, Danvers, Essex, Georgetown, GLOUCESTER, Groveland, Hamilton, HAVERHILL, Ipswich, Lawrence, LYNN, Lynnfield, Manchester, Marblehead, Merrimac, Mernimac, Mernimac, Middleton, Nahant, Newbury, Newbury, Newburyport,	44 37 242 4 71 18 160 14 18 308 33 352 3,808 16 14 118 10 66 11 15 7 66 14 14 18	2,146 2,407 5,028 181 2,354 396 472 4,220 547 454 9,365 1,065 9,171 14,845 426 690 3,495 3,099 428 511 3,023	109 14 209 64 7 13 94 41 1 1 744 6 689 992 982 4 43 22 182 182 164 7 108	835 454 971 8 583 31 72 692 172 75 2,418 128 6,621 7,165 7,165 99 473 80 375 26 94 30 1,090	11 11 18 18 18 10 - 174 11 170 313 3 2 13 4 42 1 2 2 3	

### County of Essex - Concluded.

Cities and Towns.	George H. Jackson of Lynn, Citi- zen.	James Jackson of Westwood, Republican.	Louis Marcus of Boston, Social- ist.	Patrick O'Hearn of Boston, Deni- ocratic.	Albert L. Waterman of Boston, Socialist Labor.	All Others.
North Andover,	45	1,591	31	455	16	
Peabody,	132	2,595	109	1,974	52	-
Rockport,	30	932	27	81	11	-
Rowley,	16	319	8	44		_
SALEM,	289 16	7,021 404	259 11	2,841	152	_
Salisbury,	242	2,362	132	53 326	3 32	-
Saugus,	157	$\frac{2,502}{2,540}$	33	268	21	_
Topofold	3	278	1	12	21 1	_
Topsfield,	10	367	$\frac{1}{2}$	22	1 1	_
West Newbury,	ii	361	18	48	3	_
Total,	6,525	83,236	4,017	28,667	1,182	

#### County of Franklin.

Ashfield.						14	154	3	18	_	
Bernardston.	•	•			•	5	194	1 1	16	_	_
		•		•	•	9	301	8	47	1 1	_
Charlement	٠	•			•	9	209	•	8	1	_
Charlemont,						5	381	3	30	2	_
Colrain, .								3		2	-
Conway,	٠	•	٠	•		8	151	1 1	30		_
Deerfield,						9	385	8	67	5	-
Erving, .						3	162	2	41	-	-
Gill, .	٠					12	187	1	15	-	-
Greenfield,						98	2,912	138	644	24	-
Hawley,						1	61	2	3		_
Heath, .						_	65	- 1	3	-	_
Leverett,						4	90	_ :	6		_
Leyden, .						1	78	1	7	-	_
Monroe, .						_	31		1	_	_
Montague,						39	908	41	469	10	_
New Salem.		•	•	•	•	5	109	1 1	10	10	i _
Northfield,	:	•	•	•	:	16	425	,	39	_	
Orange, .		•	•	•	•	22	1,470	28	139	2	
Rowe, .	•		•	•	•		69	20	100	-	_
Shelburne,	•	•	•		•	2 7	478	5	30	5	_
Shutesbury,			•	•			39	3		2	_
								-		2	_
Sunderland,	٠	•				10	195	_	15		-
Warwick,	٠	•				2	66	2	7	1	-
Wendell,	٠					3	47	1	4	-	-
Whately,	•	•	•	٠	•	2	133	-	28	_	-
Total,						277	9,300	245	1,678	52	_
						1	1	1		i	Į.

### County of Hampden.

						Ì		1	1	
Agawam,					28	702	17	188	5	-
Blandford,					- 1	134		13		
Brimfield.					3	166	6	20	_	
Chester,					5	212	8	40	2	_
CHICOPEE,			·		172	3,340	127	1,760	63	_
East Longme	ado		i.		8	448	1-4	65	3	_
Granville,				•	<u>م</u>	129	Î	28	_	_
Hampden,	:		•	•	5	91	_	15	_	_
Holland.	•	•	•	•		34		10		
HOLYOKE,	•	•		•	497	7.515	372	2 940	_	_
								5,349	118	_
Longmeadow	٠,				25	834	11	77	4	_
Ludiow,					27	651	10	271	9	_

### County of Hampdon — Concluded.

Cities and Towns.	George H. Jackson of Lynn, Citi- zen.	James Jackson of Westwood, Re- publican,	Louis Marcus of Boston, Social- ist,	Patrick O'Hearn of Boston, Den- ocratic.	Albert L. Waterman of Boston. Socialist Labor.	All Others.
Monson,	23	789	14 3	318	3	_
Montgomery,	2	45		3		-
Palmer,	51	1,195	14	767	19	-
Russell,		244 253	6	39 33	-	_
	758		606	6,730	010	_
Springfield,	100	$19,499 \\ 28$	696	10	218	_
Wales,	1	122	_	22	-	~
West Springfield,	59	2,227	58	835	19	_
West field,	58	2,806	36	1,249	17	-
Wilbraham,	12	296	-	60	'-	_
Total,	1,747	41,760	1,383	17,896	480	7

#### County of Hampshire.

Amherst, .					61	1,497	3	245	3	
Belchertown,					11	347	3	132	3	_
Chesterfield, .	•		•		3	118	0		3	_
							1	14	_	-
Cummington,					4	143	2	_6	1	-
Easthampton,					39	1,625	65	476	15	-
Enfield,					3	235	1	12	-	-
Goshen,					2	64		1	-	-
Granby, .					5	153	1	14	2	_
Greenwich .					1 1	99	_	8	1	_
Hadley,					7	274	1	80	_	_
Hatfield.					11	236	1	220	1	-
Huntington, .	Ċ			-	5	252	5	104	i	_
Middlefield,		- :	•	•	i	58	_	13	1 1	_
NORTHAMPTON,			•		81	3,639	140	1.944	10	1
Pelham,	•		•		4	110	2	7,011	10	
Plainfield, .					3	99		i i	_	
Prescott,		•			1 1	75	1	4	_	_
South Hadley,			•		33	1,464	14	290	5	_
South Hadley,					4		14	290 24		_
Southampton,						223	-			-
Ware,					19	928	23	773	10	-
Westhampton,					2	106		6	-	
Williamsburg,					9	422	6	184	1	-
Worthington,					3	126	1	11	2	-
Total					312	12,293	270	4,568	55	1

#### County of Middlesex.

					,		l	1
Acton, .			9	675	3	63	_	_
Arlington,			93	4,971	75	1,401	18	-
Ashby, .			5	165	9	17	1	-
Ashland,			13	516	6	103	4	_
Ayer, .			24	545	16	262	2	_
Bedford,			12	368	4	78	2	_
Belmont,			70	2,942	34	661	5	-
Billerica,			28	897	33	314	7	
Boxborough,			2	77	1	15	_	_
Burlington,			7	206	7	29	-	-
CAMBRIDGE,			805	14,779	381	10,195	124	_
Carlisle, .			5	140	-	15	-	-
Chelmsford,			22	1,339	42	307	3	
Concord,			23	1,457	5	477	3	-
Dracut, .			15	657	7	230	3	-

# County of Middlesex — Concluded.

Cities an	d <b>T</b> ov	wns	•		George II. Jackson of Lynn, Citi- zen.	James Jackson of Westwood, Republican.	Louis Marcus of Boston, Social- ist.	Patrick O'Hearn of Boston, Democratic.	Albert L. Waterman of Boston, Socialist Labor.	All Others.
Ounstable, Ounstable, Everett, Framingham, Froton, Holliston, Holliston, Holliston, Hopkinton, Hudson, Evington, Lincoln, Littleton, Lowell, Malliston, Howell, Malliston, Milliston, Milli					3 295 109 12 15 20 43 29 2 2 489 524 77 75 396 130 80 213 14 12 59 6 6 471 55 4 4 15 6 6 182 102 11 20 43 29 20 489 524 12 52 489 6 43 12 12 12 12 12 12 12 12 12 12 12 12 12	98 6,747 3,203 571 671 438 1,416 1,760 312 375 12,731 8,760 2,808 8,362 5,734 2,351 12,351 12,351 602 2,382 326 343 16,318 1,968 1,968 4,528 4,528 5,832 4,528 5,832 4,528 5,832 4,528 5,734 1,968 1,9	1 225 47 47 5 12 8 8 20 15 15 1 1 271 403 403 65 97 224 444 62 2126 8 8 1 1 6 9 40 9 9 107 92 9 15 5 1 3 17 27 2 ,974	14 1,693 1,302 1,332 178 484 643 384 643 325 69 47 9,832 2,590 1,876 388 2,549 607 1,718 28 2,915 201 340 37 85 5,835 5,835 650 34 30 72 63 22 2,267 2,389 141 113 53 64 645 52,149 57,450	73 28 1 1 29 4 1 1- 168 89 18 4 10 10 35 - 4 9 - 3 111 23 - 6 3 2 2 17 32 24 8 8 2 - 3 7 39 1,005	
					County	of Nanti	ıcket.			
Nantucket, .					16	523	1	131	2	
Total, .					16	523	1	131	2	
					Coun	ty of Nor	1	194	3	
A				:	12	362 229 2,376	18 5 88	130 455	13	
Bellingham, . Braintree, .	:	:			55		110	0.597	50 1	
Bellingham, . Braintree, . Brookline, .		:		:	190	11,096	113	2,537	59	
Bellingham, . Braintree, . Brookline, . Canton,		:					113 12 2	2,537 839 165	3 1	
Bellingham, . Braintree, . Brookline, . Canton, . Cohasset, .				:	190 23 22 50	11,096 956 785 2,285	113 12	839 165 777	3 1 52	
Avon, Bellingham, Braintree, Brookline, Canton, Cohasset, Dedham, Dover,				:	190 23 22 50 4	11,096 956 785 2,285 259	113 12 2 91	839 165 777 29	3 1 52	
Bellingham, . Braintree, . Brookline, . Canton, Cohasset, . Dedham, .				:	190 23 22 50	11,096 956 785 2,285	113 12 2	839 165 777	3 1 52	

#### County of Norfolk - Concluded.

					Co	unty of N	orfolk —	Concluded.			
Cities	and	То	wns	•		George H. Jackson of Lynn, Citi- zen.	James Jackson of Westwood, Republican.	Louis Marcus of Boston, Social- ist.	Patrick O'Hearn of Boston, Dem- ocratic.	Albert L. Waterman of Boston, Socialist Labor.	All Others.
Medfield, Medway, Millis, . Millis, . Needham, Norfolk, Norwood, Plainville, QUINCY, Randolph, Sharon, . Stoughton, Wellesley, Westwood, Weymouth, Wrentham,						9 5 4 35 24 8 49 15 289 27 27 25 7 25 7 7 6	529 543 329 2,911 2,020 1,956 407 9,086 894 704 1,335 1,010 1,938 433 2,937 446	3 8 7 30 24 6 90 7 250 34 11 62 40 31 14 104	65 227 125 659 194 36 957 27 2,377 659 163 750 371 307 36 916 54	- 3 1 7 9 3 5 4 80 6 1 9 4 7 3 3 1 8 1 1 1 1 1 1 1 1 1 1 1 1 1 1 1 1	
Total,						1,124	48,922	1,133	13,782	317	1
Abington, Bridgewater, Brockton, Carver, .	:	:	:	:		41 18 377 6	1,172 1,117 11,831 153	64 27 914	355 312 4,835 21	7 5 118	- - - -
Duxbury, East Bridgev Halifax, . Hanover, Hanson,	i vater					10 19 2 11 10	441 790 127 583 428	3 47 2 16 13	56 170 7 35 37	5 - 5 1 4	
Hingham, Hull, . Kingston, Lakeville, Marion, . Marshfield,						29 12 5 5 5 9	1,357 383 538 224 301 468	14 7 8 3 1 4	400 96 80 12 18 27	- - - 2 3	- - - -
Mattapoisett Middleborou Norwell, Pembroke, Plymouth, Plympton,	gh,	:	:	:	:	7 53 11 12 71 4	420 1,776 389 269 2,232 118	37 - 4 53	23 230 21 16 359 10	1 1 1 18	· -
Rochester, Rockland, Scituate, Wareham, West Bridge	water			:		38 18 13 15	150 1,488 714 705 626	120 2 25 121 124	15 848 129 142 56	1 26 1 1 1	- - - -
Whitman, Total,						52 855	30,606	1,505	8,936	225	
						1	unty of S	uffolk.	l	1	<u> </u>
						4,638	78,787	4,495	65,886	1,221	1
Boston, Chelsea, Revere, Winthrop,	:	:	:	:		322 272 96	3,877 3,551 4,252	463 341 90	1,868 1,742 809	1,221 57 59 64	-

## County of Worcester.

		y or worce	5001.			
Cities and Towns.	George H. Jackson of Lynn, Citi- zen.	James Jackson of Westwood, Republican.	Louis Marcus of Boston, Social- ist.	Patriek O'Hearn of Boston, Dem- ocratic.	Albert L. Waterman of Boston, Socialist Labor.	All Others,
Ashburnham, Athol, Athol, Auburn, Barre, Berlin, Blackstone, Bolton, Boylston, Brookfield, Charlton, Clinton, Dana, Douglas, Dudley, Firchburg, Gardner, Grafton, Hardwick, Harvard, Holden, Hopedale, Hubbardston, Lancaster, Leicester, Leicester, Leicester, Luenburg, Mendon, Millbury, Millbury, Millbury, Millbury, Millige, New Braintree, North Brookfield, Northbridge, Oakham, Oxford, Paxton, Petersham, Phillipston, Princeton, Royalston, Rutland, Shrewsbury, Southborough, Southbridge, Spencer, Sterling, Sturbridge, Sutton, Templeton, Uybon, Uybon, Uybon, Uybon, Uybon, Uybon, Uybon, West Boylston, West Bo	10 58 32 18 3 17 8 8 7 16 183 79 15 9 13 64 31 7 15 18 13 64 21 4 21 4 21 4 21 4 21 4 21 4 21 4 2	466 1,887 772 512 331 316 222 216 465 358 1,919 142 389 416 6,325 2,326 6,325 240 468 619 3,534 414 78 3575 1,437 1,481 915 264 78 513 575 1,437 1,481 173 70 185 189 237 887 409 1,849 1,063 356 565 904 404 1,688 404 1,688 404 275 1,202 1,007 26,718	4 43 9 5 5 3 1 1 1 4 3 4 4 121 1 1 1 1 1 1 1 1 1 1 1 1 1 1 1 1	66 341 197 71 6 540 12 139 53 1,724 24 24 26 139 678 348 348 185 56 79 111 21 57 375 1,073 15 1,073 15 1,073 15 1,073 15 1,073 15 1,073	2 5 6 2 7 5 7 7 7 7 5 1 7 7 7 7 7 2 1 7 7 7 7 1 7 7 7 1 7 7 7 1 7 7 7 7	
Total,	2,028	72,239	1,824	20,612	511	-

# ${\it Treasurer} - {\rm Concluded}.$

### Aggregate of Votes.

Counties.	George H. Jackson of Lynn, Citi- zen.	James Jackson of Westwood, Re- publican.	Louis Marcus of Boston, Social- ist.	Patrick O'Hearn of Boston, Dem- ocratic.	Albert L. Waterman of Boston, Socialist Labor.	All Others.
Barnstable,	148	6,003	48	620	20	7
Berkshire,	526	18,548	603	9,883	221	-
Bristol,	1,717	49,737	1,621	17,032	1,067	-
Dukes County,	16	967	8	86	2	-
Essex,	6,525	83,236	4,017	28,667	1,182	+
Franklin,	277	9,300	245	1,678	52	-
Hampden,	1,747	41,760	1,383	17,896	480	7
Hampshire,	312	12,293	270	4,568	55	1
MIDDLESEX,	4,865	144,851	2,974	57,450	1,005	-
Nantucket,	16	523	1	131	2	-
Norfolk,	1,124	48,922	1,133	13,782	317	1
Plymouth,	855	30,606	1,505	8,936	225	-
Suffolk,	5,328	90,467	5,389	70,305	1,401	1
Worcester,	2,028	72,239	1,824	20,612	511	
TOTAL,	25,484	609,452	21,021	251,646	6,540	17

Auditor.

## County of Barnstable.

Cities	an	d To	wns.		Alonzo B. Cook of Boston, Repub- lican.	Alice E. Cram of Boston, Demo- cratic.	Stephen J. Sur- ridge of Lynn, Socialist Labor.	Herbert H. Thompson of Haverhill, So- cialist.	All Others.
Barnstable, Bourne, Brewster, Chatham, Dennis, Eastham, Falmouth, Harwich, Mashpee, Orleans, Provincetowr					1,060 658 202 420 477 104 825 390 44 336 450	221 81 25 30 25 11 101 31 1 22 40	3 1 - 1 - 1 - - 4	8 3 - 1 2 - 6 3 - 1 2	1
Sandwich, Truro, Wellfleet, Yarmouth,	•		•	:	291 92 224 339 5,912	109 12 11 43 763		5 - 1 3	5 - - - 10

### County of Berkshire.

				1,525 28 177 241 224 829	705 24 65 115 37 433	31 - 1 1	128 - 1 6	- - -
				177 241 224 829	65 115 37	i		-
			:	241 224 829	115 37	i		
		:	:	224 829	37	i	6	-
				224 829	37		_	
				829				
						1	18	
	:	:		127	39		10	_
· ·				45	2		3	_
				1.052	515	6	23	-
:				87	8	0		_
		•		135	128		-	_
	•			200	55	1	2	_
						1	4	-
				606	503	5	13	-
•				504	467	12	12	~
				64	19	- !	-	-
m,				24	5	- 1	-	-
				23	4	1	-	-
h, .				129	56	- 1	1	-
				3,185 `	1,629	54	102	-
						- 1	1	-
			. !			-	1	-
				7,286	4,342	85	213	-
				138	28	1	1	_
				55	15		2	_
				62	14	-	4	-
				261	71	_	4	_
				396	156	3	15	_
						_	_	_
						1	1	_
, :							1 1	_
, .		•				- 1		_
	Ċ					_	1	_
	•	,		01	9	-	-	_
:								
					84 27 7,286 138 55 62 261 396 82 51 474 785	$ \begin{array}{c ccccccccccccccccccccccccccccccccccc$	$ \begin{array}{c ccccccccccccccccccccccccccccccccccc$	$ \begin{array}{c ccccccccccccccccccccccccccccccccccc$

## County of Bristol.

Cities and Tov	wns.	Alonzo B. Cook of Boston, Repub- lican.	Alice E. Cram of Boston, Demo- cratic.	Stephen J. Surridge of Lynn, Socialist Labor.	Herbert H. Thompson of Haverhill, So- cialist.	All Others.
Acushnet, ATTLEBORO, Berkley, Dartmouth, Dighton, Easton, Fairhaven, Fairhaven, Freetown, Mansfield, New Bedford, North Attleborough, Norton, Raynham, Rehoboth, Seekonk, Somerset, Swansea, TAUNTON, Westport, Total,		328 3,790 711 448 1,171 1,451 13,547 256 1.318 16,501 1,901 595 298 321 534 633 490 5,271 553	64 775 9 53 43 407 160 7,626 29 207 3,895 563 16 19 38 144 44 2,255 29	7 40 - 17 3 9 222 216 2 6 493 12 2 3 3 2 - 4 4 1 6 2 2 9 9 9 9	18 139 1 1 1 1 29 28 309 5 32 792 102 8 4 5 9 3 7 7 131 131 14 15 15 15 15 15 15 15 15 15 15 15 15 15	
Chilmark,		County of 59 236 38 36 229	10 13 - 6 19	2	- - - -	- - - -
Tisbury,		99 968	30 10 88	3	1	
		Coun	ty of Essex.			
Amesbury, Andover. Beverly, Boxford. Danvers, Essex, Georgetown, GLOUGESTER, Groveland, Hamilton, HAVERHILL, Ipswich, LAWRENNE, LYNN, LYNN, LYNN, LYNN, Merthedd, Manchester, Marblehead, Mertimac, Metther, Middleton, Nahant, Newbury, Newbury,		5.021 172 2.290 397 458 4.239 540 452 9.203 1.048 9.366 9.366 16,100 409 746 2.162 2.662 676 3.554 301	766 458 1,094 14 648 49 82 709 148 75 2,266 149 6,158 8,274 112 599 82 409 47 105 39 1,021	10 8 59 - 26 2 2 38 12 1 1500 695 4 4 - 20 5 41 - 5 6 9 5 5	122 26 178 111 68 6 6 22 103 54 4 2 1,092 6 6 739 1,022 4 4 55 28 203 6 13 8	

## County of Essex — Concluded.

Cities and Towns.						Alonzo B. Cook of Boston, Repub- lican.	Alice E. Cram of Boston, Demo- cratic.	Stephen J. Surridge of Lynn, Socialist Labor,	Herbert H. Thompson of Haverhill, So-	All Others.
North Andover	٠.				.	1,583	423	25	47	
PEABODY,						2,533	2,060	76	95	-
Rockport,						934	101	8	29	-
Rowley, .					- 1	319	59	2	4	-
ALEM,			•		.	6,789	3,083	199	274	-
alisbury,	•	•	•	•	1	402	58	2	17	-
augus, .	•				.	$2,410 \\ 2,547$	451 338	54 30	113 40	-
wampscott,		•	•	•	.	2,347	338 22	30	40	_
Copsfield, Venham, .		•	•		. 1	351	42	1	4	_
Vest Newbury.	,	÷	:	:		362	52	4	15	_
Total,						84,103	30,055	1,699	4,534	

### County of Franklin.

Ashfield, ,						152	25	_	2	_
Bernardston,						184	25	-	1	_
Buckland,						283	56	2	6	_
Charlemont,	•	•	•	•		201	14			_
Colrain, .	•	•	•	•	•	382	31	2	3	
Conway, .	•	•	•	•	•	146	36	ĩ	. 1	_
Deerfield,	•	•				375	78	1	10	-
Ein-		•	•	•	•			-	10 3	_
Erving, .	•	•				161	44		ن ن	_
Gill, .						189	22	1		_
Greenfield,						2,860	729	20	140	_
Hawley, .						60	5	1	2	-
Heath, .						64	2	-	-	
Leverett, .						94	10	- 1	-	-
Leyden, .						80	7	-	_	_
Monroe, .						29	3.	-	-	
Montague,						884	477	6	34	
New Salem,	Ċ					112	10			_
Northfield.						413	45	_	1	_
Orange, .	•		•	•	•	1,417	179	1	27	_
Rowe, .	•	٠.	•	•	٠.	68	1.4	1 1		
Shelburne,	•	•	•	•	•	456	51		5	_
Shutesbury,	•	•	•	•	•	40	1	1	9	_
Sunderland.	•				•		10	1	_	_
	•	•				199	16	_	-	_
Warwick, .	•	•			•	67	11	1	1	_
Wendell, .						44	9	-	1	-
Whately, .						132	29	_	1	-
Total,						9,092	1,919	36	238	-
									I	i

### County of Hampden.

					- 1					
Agawam, .						699	195	4	21	3
Blandford,						132	18		- 1	_
Brimfield,					.	158	28	- 1	4	-
Chester, .				٠		207	47	.1	. 8	-
Chicopee East Longmead	J	•				3,453	1,677	49	140	_
Granville.	iow,	:	•	•	.	447 129	67 31	4	4	2
Hampden,	:	:		:		89	30	_		
Holland, .						36	2		- '	
HOLYOKE,						7,665	5,269	145	412	1
Longmeadow,	•				•	824	96	4	10	1
Ludlow, .	•	•	•		•	645	276	11	16	_

# County of Hampden - Concluded.

				Cou	nty of Har	mpden — Co	ncluded.		
Cities	an	d To	owns		Alonzo B. Cook of Boston, Repub- lican,	Alice E, Cram of Boston, Demo- cratic.	Stephen J. Surridge of Lynn, Socialist Labor.	Herbert H. Thompson of Haverhill, So- cialist.	All Others.
Monson, Montgomery, Palmer, Russell, Southwick, Springfield, Tolland, Wales, West Springfie Westfield, Wilbraham, Total,					751 42 1,170 238 242 19,547 28 120 2,134 2,742 288	361 8 803 44 43 38 6.827 10 222 848 1.280 71	4 -0 10 1 1 160  -5 24  436	14 3 21 3 1 670 - 52 36 - 1,415	1
					County	of Hampshi	гө.		
Amherst, . Belchertown, Chesterfield, Cummington, Easthampton, Enfield, Goshen, . Granby, . Hatfield, . Hatfield, . Huntington, Middlefield, Norrhampton Pelham, . Plainfield, Prescott, South Hadley Southampton, Ware, Westhampton, Williamsburg, Worthington,					1,466 338 114 145 1,580 231 62 149 96 281 235 250 58 3,531 107 74 1,452 219 868 106 396 127	292 133 16 11 525 22 3 20 10 82 224 107 13 2,018 14 9 2 27 26 912 27 204 4,969	3 4 - 17 - 2 - 1 1 - - 7 - - 7 - 9 - 2 2 1 1 7 - 7 - 7 - 7 - 9 - 1 1 1 1 1 1 1 1 1 1 1 1 1 1 1 1 1	3 4 1 1 63 1 1 - 1 1 - 1 1 139 2 - 1 17 - 17 - 5 2 268	
				 	County	of Middlese	x.		
Acton, Arlington, Ashland, Ashland, Ayer, Bedford, Belmont, Billerica, Boxborough, Burlington, Cambridge, Carlisle, Chelmsford, Concord, Dracut,					657 4,919 161 509 535 362 2,927 908 74 206 14,940 1,333 1,379	71 1,424 23 112 265 78 686 312 19 30 10,322 28 318 492 233	1 26 1 4 2 2 5 5 5 157 - 5 6 6 5	4 73 8 4 19 2 36 44 1 1 6 393 1 7 8 8	-

### County of Middlesex - Concluded.

						Cook of Repub-	Cram of Demo-	Sur- ynn, bor.	So to	
						Cook	m en	J. Sur- Lynn, Labor.		
						§&	ğΩ	<sup>1</sup> .	ferbert Thompson Haverhill, cialist.	
Cities	and	Tov	vns			ő. <sup>E</sup> .	, C	Stop	e r psc	ž.
						lonzo B. Boston, lican.	E 5 E		b ( er er	he
						osi cal	a t a	4g 8g 50	무염함	õ
						Alonzo B. Boston, lican.	Alice E. C Boston, cratic.	Stephen ridge Sociali	H e T T	All Others.
						⋖	٠,	32		
Donata kila						95	10	7	1	
Dunstable, Everett,						6,991	1,611	97	227	_
Framingham,			:			3,104	1,407	23	31	_
Groton, .						548	149	2 3	7	~
Holliston,						671	173	3 1	10	-
Hopkinton, Hudson,						454 1,393	384 628	11	8 22	- - - -
Lexington,	•					1,731	347	4	18	_
incoln.			:	·		263	104	1	2	
Littleton.					.	360	54	·	3	-
LOWELL, .					.	13,025	9,554	165	311	-
MALDEN, .			•	•	. }	$9.015 \\ 2.771$	$\frac{2,529}{1,987}$	$\frac{106}{13}$	368 79	1_
Marlborough Maynard,			:	:	:	869	383	2	114	-
dedford,	:		:	÷		8,545	2,498	$7\overline{4}$	233	-
lelrose,				·	.	5,542	851	21	46	
Natick, .					. }	2,325	1,786	18	30	-
Newton, North Reading		•	٠	•		11,598 333	$\frac{3,406}{38}$	43	$\frac{126}{2}$	_
North Reading Pepperell,	,			•	:	591	213	5	4	_
Reading, .			:	:	:	2,341	407	6	19	_
Sherborn,					.	301	55	1	_	-
Shirley, .					.	345	78	5	4	-
SOMERVILLE,		•				16,624	5,641	104	278 44	-
Stoneham, Stow,			•	•	:	$\frac{1,944}{292}$	$\frac{657}{38}$	20	44	_
Sudbury.	:		:	:	:	330	37	1	3	_
Sudbury, Fewksbury,				:		435	80	2	16	_
Fown end,					.	386	73	. 2	10	-
Tyngsborough,						283	22 821	22	73	-
Wakefield, Waltham,	•	•		•		$\frac{2,875}{5,762}$	2,321	36	119	_
Watertown,			:	:		4,525	2,403	29	80	-
Wayland, .						551	138	* 8 5	11	j -
Westford, .					-	486	127		12	-
Weston,					. [	740	107	1	4 13	
Wilmington, Winchester,	•					$\frac{571}{2,880}$	$\frac{81}{750}$	5 5	16	
WOBURN, .					:	2,773	2.182	33	28	_
			•	·	·					1
Total.	•				.	144,361	58,543	1,100	3,016	1
						County	of Nantuck	et.		
Nantucket,						534	145	_	_	_
						534	· 145	-	-	-
Total,			•							1
Total,						Count	y of Norfoll	k.	<u> </u>	
									17	
Avon, .	· · · · · · · · · · · · · · · · · · ·	·  :	·	:	:	347 231	y of Norfoli	2 -	17 5	
Avon, . Bellingham, Braintree,		· · · · · · · · · · · · · · · · · · ·	· · ·			347 231 2,366	197 132 454	2 - 21	5 87	
Avon, . Bellingham, Braintree, Brookline,			:			347 231 2,366 10,566	197 132 454 2,897	2 - 21 35	5 87 86	
Avon, Bellingham, Braintree, Brookline, Canton,		:	:	·	:	347 231 2,366 10,566 858	197 132 454 2,897 906	2 - 21 35 6	87 86 17	
Avon, Bellingham, Braintree, Brookline, Canton, Cohasset,						347 231 2,366 10,566 858 757	197 132 454 2,897 906 180	2 21 35 6 1	5 87 86 17 5	- - - - 1
Avon, . Bellingham, Braintree, Brookline, Canton, . Cohasset, . Dodham, .					:	347 231 2,366 10,566 858	197 132 454 2,897 906	2 - 21 35 6 1 22	5 87 86 17 5 90	
Avon, Bellingham, Braintree, Canton, Cohasset, Dedham, Dover, Foxborough,					:	347 231 2,366 10,566 858 757 2,052 227 934	197 132 454 2,897 906 180 977 51	2 - 21 35 6 1 22	5 87 86 17 5 90 -	
Avon, Bellingham, Braintree, Brookline, Canton, Cohasset,						347 231 2,366 10,566 858 757 2,052 227	197 132 454 2,897 906 180 977 51	2 21 35 6 1	5 87 86 17 5 90	

## County of Norfolk - Concluded.

Millis					Cot	inty of No	orfolk — Con	icluded.		
Medway	Cities a	nd '	<b>F</b> owns			Cook		of L	crbert Fhompson Haverhill, cialist.	All Others.
Abington,	Medway, Millis, Millton, Needham, Norfolk, Norwood, Plainville, QUINCY, Randolph, Sharon, Stoughton, Walpole, Wellesley, Westwood, Weymouth, Wrentham,					529 318 2,751 1,932 217 1,830 416 9,056 881 495 1,296 1,010 1,809 350 2,901 428	216 120 733 270 39 1,039 33 2,330 658 371 797 340 419 73 921 61	1 13 5 6 18 3 71 11 2 22 7 7 7 1 11	8 10 22 30 9 94 10 255 38 13 55 46 27 15 108 3	1
Bridgewater,   1,087   319   5   33   33   33   34   34   34   34		,				County	of Plymout	h.		
BOSTON,	Bridgewater, Brockton, Carver, Carver, Duxbury, East Bridgewate Halifax, Hanover, Hanson, Hingham, Hull, Kingston, Lakeville, Marion, Marshfield, Mattapoisett, Middleborough, Norwell, Pembroke, Plympton, Rochester, Rockland, Scituate, Wareham, West Bridgewat Whitman,					1,087 11,958 145 421 789 127 584 415 1,338 391 526 217 292 470 411 1,736 389 271 2,171 147 1,508 709 693 613 1,838	319 4,711 31 69 188 8 53 430 80 80 80 23 225 33 32 279 23 23 24 12 18 18 18 12 16 16 18 18 18 18 18 18 18 18 18 18 18 18 18	5 165  8  1 1 2 5 1 1 1  2 10  1 1 20  1 20  1 20  1 20  1 20  1 20  1 20 -	33 936 4 47 1 15 13 10 9 2 2 2 1 3 4 34 4 34 1 5 5 5 4 3 4 1 1 5 5 5 5 5 5 5 5 5 5 5 5 5	
CHELSEA,						Count	y of Suffolk			
Total, 93,700   67,811   1,447   4,688   2	CHELSEA, . REVERE, Winthrop, .			:		4,104 3,770	1,760 1,611	79 81	422 324	2 - - - 2

## County of Worcester.

Cities and Towns.	Alonzo B. Cook of Boston, Repub- lican.	Alice E. Cram of Boston, Demo- cratic.	Stephen J. Surridge of Lynn, Socialist Labor.	Herbert H. Thompson of Haverhill, So- cialist.	All Others.
Ashburnham, Athol, Auburn, Barre, Barre, Berlin, Blackstone, Bolton, Bolton, Boylston, Brookfield, Charlton, Clinton, Dana, Douglas, Dudley, Fitchburg, Gardner, Grafton, Hardwick, Harvard, Holden, Hopedale, Hubbardston, Lancaster, Leicester, Leominster, Lunenburg, Mendon, Milford, Millbury, Millville, Northbridge, Oakham, Oxford, Paxton, Petersham, Phillipston, Princeton, Rutland, Shrewsbury, Southbriough, Southbridge, Southbrough, Southbridge, Southbrough, Southbridge, Southbrough, Southbridge, Southbrough, Southbridge, Southbridge, Southbridge, Southbridge, Southbrough, Southbridge, Spencer, Sterling, Sterling, Sterling, Sterling, West Brookfield, Wonce Ester, Total,	1,443 1,847 7,99 502 321 321 211 214 463 367 1,965 1,965 1,965 1,101 357 306 618 812 145 462 1,514 242 1,514 242 1,514 242 1,514 160 70 1,458 157 111 160 70 188 180 235 895 392 1,879 1,049 364 248 296 1,049 364 563 946 563 1,739 364 272 1,183 326 1,000 27,044 72,557	86 370 185 88 12 522 15 137 45 1,679 27 100 191 3,589 679 318 123 20 69 361 1,100 27 47 1,678 383 265 741 81 10 31 11 10 11 11 10 11 11 10 11 11 10 11 11	3 9 9 6 2 1 1 1 1 1 1 1 1 1 1 1 1 1 1 1 1 1 1	4 34 34 36 10 7 4 7 1 3 3 3 5 110 1 3 14 380 165 10 2 2 5 5 4 5 6 1 - 61 17 13 - 7 5 10 3 6 - 2 2 9 4 2 6 11 8 7 7 8 6 1 1 8 7 7 8 1 1 1 1 1 1 1 1 1 1 1 1 1 1	
10tm,	12,001	02,040		1,.07	

# Auditor — Concluded.

# Aggregate of Votes.

Counties.	Alonzo B. Cook of Boston, Repub- lican,	Alice E. Cram of Boston, Demo- cratic.	Stephen J. Şurridge of Lynn, Socialist Labor.	Herbert H. Thompson of Haverhill, So-	All Others.
Barnstable,	5,912	763	10	35	10
Berkshire,	18,670	9,799	205	560	_
Bristol,	50,297	16,434	903	1,660	_
DUKES COUNTY,	968	88	3	1	-
Essex,	84,103	30,055	1,699	4,534	_
Franklin,	9,092	1,919	36	238	~
Hampden,	41,786	18,048	436	1,415	10
Hampshire,	11,981	4,969	57	268	_
MIDDLESEX,	144,361	58,543	1,100	3,016	_
NANTUCKET,	534	145	-	-	-
Norfolk,	47,014	15,011	282	1,133	2
Рьтмостн,	39,515	8,952	277	1,545	-
Suffolk,	93,700	67,811	1,447	4,688	2
WORCESTER,	72,557	32,643	577	1,704	-
Total,	611,490	265,180	7,032	20,797	24

# Attorney-General.

# County of Barnstable.

Citie	s aı	nd To	owns	ı.	J. Weston Allen of Newton, Repub- lican.	Morris I. Becker of Boston, Socialist Labor.	John Weaver Sher- man of Boston, Socialist.	Michael L. Sullivan of Salem, Democratic.	All Others.
Barnstable, Bourne, . Brewster, . Chatham, Dennis, Eastham, Falmouth, Harwich, Mashpee, Orleans, . Provincetow, Sandwich, Truro, . Wellfleet, . Varmouth,					1,105 685 202 415 480 103 749 391 43 341 445 295 94 219	3 1 1 1 1 2 1 1 - 5 - 5	10 4 2 1 1 1 4 2 2 1 1 1 4 6	173 63 22 24 16 12 78 26 1 20 40 105 9 13	
Total,					5,815	17	54	622	1

### County of Berkshire.

				1				
Adams,				1,536	35	116	718	_
Alford,				29	1	1	20	_
Becket,				178		2	60	-
Cheshire,				235	i -	5	115	_
Clarksburg, .				226	1 2	2	28	_
Dalton,				815	4	19	446	-
Egremont, .			,	128	_	_	35	_
Florida				46	-	2	2	_
Great Barrington	n, .			1,080	9	30	493	_
Hancock,				88	-	_	6	_
Hinsdale, .				132	1	2 5	130	_
Lanesborough,				202	1	5	54	_
Lee,				603	5	14	509	_
Lenox,				500	13	14	472	_
Monterey, .				66		-	16	_
Mount Washingt	on,			24	-	i –	4	i -
New Ashford, .				22	-	-	4	_
New Marlboroug	th, .			131	2	1	54	_
NORTH ADAMS,		,		3,172	68	91	1.696	_
Otis,				83	i -	4	10	-
Peru,				26	-	1	14	-
PITTSFIELD, .				7,309	84	270	4,348	_
Richmond, .				142	2	-	23	_
Sandisfield, .				51	-	2	17	_
Savoy,				64	1	-	12	-
Sheffield,				265	1	4	65	
Stockbridge, .				402	1	15	152	_
Tyringham, .				80	~ .	-	16	-
Washington, .				49	2	1	6	_
West Stockbridge	е, .			179	3	3	81	_
Williamstown, .				803	4	5	202	-
Windsor,				65	-	3	5	_
·							<del></del>	
Total, .				18,731	239	612	9,813	_
		 		1				

[Jan.

# 

# County of Bristol.

Cities and Towns.	J. Weston Allen of Newton, Repub- lican.	Morris I. Becker of Boston, Socialist Labor.	John Weaver Sher- man of Boston, Socialist.	Michael L. Sullivan of Salem, Democratic.	All Others.
Acushnet,	330 3,807 182 705	81 29 - 19	14 159 1 32	62 764 5 53	- - -
Dartmouth,	458 1,189	10	3 40	34 379	- - - -
Fairhaven,	1,464 13,331 256	$\begin{bmatrix} 18 \\ 194 \\ 2 \end{bmatrix}$	32 286 6	$\substack{\substack{148\\8,221\\26}}$	
Mansfield,	1,321 16,243 1,886	5 499 14	30 854 100	$\begin{array}{c} 200 \\ 4,162 \\ 625 \end{array}$	
North Attleborough,	601 289	1 2 3	6 8	50 13	-
Rehoboth,	323 533 641	$\frac{3}{4}$	6 10 4	15 34 145	
Swansea,	489 5,191- 563	64	7 145 4	$\begin{array}{c} 47 \\ 2,503 \\ 21 \end{array}$	- - -
Westport,	49,802	949	1,747	17,507	
Chilmark,	61	Dukes Cou	-	10	
Edgartown,	227 38 34	-	-	12 - 6	1 - -
Gosnold,	225 264 95	1 2	$\frac{1}{2}$	26 26 12	-
Total,	914	3	2	92	1
				·	
	Coun	ty of Essex.			
Amesbury,	2,101	12	109	928	-
Andover,	2,101 2,368 4,950	12 9 43	$\frac{22}{182}$	499 1,241	-
Andover,	2,101 2,368 4,950 171 2,265	12 9 43 1 19	22 182 8 69	1,241 $16$ $720$	
Andover, Beverly, Boxford, Danvers, Essex, Georgetown,	2,101 2,368 4,950 171 2,265 381 462	12 9 43 1 19 4	22 182 8 69 7 18	499 1,241 16 720 51 88	
Andover, Beverly, Boxford, Danvers, Essex, Georgetown, GLOUCESTER, Groveland,	2,101 2,368 4,950 171 2,265 381 462 4,196 544	12 9 43 1 19 4 3 36 20	22 182 8 69 7 18 104 44	499 1,241 16 720 51 88 803 163	-
Andover, Beverly, Boxford, Danvers, Essex, Georgetown, Gloucester,	2,101 2,368 4,950 171 2,265 381 462 4,196 544 446 9,325	12 9 43 1 19 4 3 36 20 2	22 182 8 69 7 18 104 44 3 785	499 1,241 16 720 51 88 803 163 81 2,777	
Andover, Beverly, Boxford, Danvers, Essex, Georgetown, GLOUCESTER, Groveland, Hamilton, HAVERHILL, Ipswich,	2.101 2,368 4,950 171 2,265 381 462 4,196 544 446 9,325 1,027 8,938	12 9 43 1 19 4 3 36 20 2 171 3 175	22 182 8 69 7 18 104 44 3 785 9	499 1,241 16 720 51 88 803 163 81 2,777 170 7,109	
Andover, Beverly, Boxford, Danvers, Essex, Georgetown, GLOUCESTER, Groveland, Hamilton, HAVERHILL, Ipswich, LAWRENCE, LYNN,	2,101 2,368 4,950 171 2,265 381 462 4,196 544 446 9,325 1,027 8,938 15,845	12 9 43 1 19 4 3 36 20 2 171 3 175 388	22 182 8 69 7 18 104 44 3 785 9 693 1,115	499 1,241 16 720 51 88 803 163 81 2,777 170 7,109 9,081	
Andover, Beverly, Boxford, Danvers, Essex, Georgetown, GLOUCESTER, Groveland, Hamilton, HAVERHILL, Ipswich, LAWRENCE, LYNN, Lynnfield, Manchester,	2,101 2,368 4,950 171 2,265 381 462 4,196 544 446 9,325 1,027 8,938 15,845 408 753	12 9 43 1 19 4 3 3 36 20 2 171 3 175 388 3	22 182 8 69 7 18 104 44 3 785 9 693 1,115	499 1,241 16 720 51 88 803 163 81 2,777 170 7,109 9,081	
Andover, Beverly, Boxford, Danvers, Essex, Georgetown, GLOUCESTER, Groveland, Hamilton, HAYERHILL, Ipswich, LAWRENCE, LYNN, LYNN, LYNN, Manchester, Marblehead, Merrimae,	2,101 2,368 4,950 171 2,265 381 462 4,196 544 446 9,325 1,027 8,938 15,845 408 408 408 408 408 408 408 408 408 408	12 9 43 1 19 4 4 3 36 20 2 171 3 3175 388 3 18	22 182 8 69 7 18 104 44 3 785 9 693 1,115 11 4 63 23	1,241 16 720 51 88 803 163 8,2,777 170 7,109 9,081 72 123 572 83	
Andover, Beverly, Boxford, Danvers, Essex, Georgetown, GLOUCESTER, Groveland, Hamilton, Haverhill, Ipswich, Lawrenee, Lynnfield, Manchester, Marblehead, Merrimac, Metriuen, Middleton,	2,101 2,368 4,950 171 2,265 381 462 4,196 544 446 9,325 1,027 8,938 15,845 408 753 2,181 681 3,526 2,990	12 9 43 1 19 4 3 36 20 2 171 3 175 388 3 2 18 3 3 9	22 182 8 69 7 18 104 44 3 3 785 9 9 693 1,115 11 63 23 206 7	1,241 16 720 51 88 803 163 81 2,777 170 9,081 123 572 123 83 466 52	
Andover, Beverly, Boxford, Danvers, Essex, Georgetown, GLoucester, Groveland, Hamilton, HAVERHILL, Ipswich, LAWRENCE, LYNN, Lynnfield, Manchester, Marblehead, Mertimac, Methuen, Middleton, Nahant,	2,101 2,368 4,950 171 2,265 381 462 4,196 544 444 446 9,325 1,027 8,938 15,845 408 753 2,181 3,526 681 3,526	12 9 43 1 19 4 3 36 20 2 171 3 175 388 3 2 2 18	22 182 8 69 7 18 104 44 3 785 9 693 1,115 11 4 63 23 206	1,241 16 720 51 88 803 163 81 2,777 170 7,109 9,081 7,2 123 572 83 466	

Total,

## Attorney-General — Continued.

#### County of Essex - Concluded.

Cities	an	d To	wns			J. Weston Allen of Newton, Repub- lican.	Morris I. Becker of Boston, Socialist Labor,	John Weaver Sherman of Boston, Socialist.	Michael L. Sullivan of Salem, Democratic.	All Others.
North Andove PEABODY, Rockport, Rowley, Salesbury, Salisbury, Saugus, Swampscott, Topsfield, Wenham, West Newbury						1,524 2,472 924 316 6,284 407 2,461 2,543 260 357 365	17 50 4 - 157 4 41 23 1 1 6	43 109 26 4 249 13 138 36 - 2	$\begin{array}{c} 512 \\ 2,300 \\ 112 \\ 60 \\ 4,003 \\ 55 \\ 421 \\ 367 \\ 22 \\ 27 \\ 51 \end{array}$	- - - - - - - - - - - - - - - - - - -
Total,						82,652	1,287	4,251	34,395	
Ashfield, . Bernardston, Buckland,	:	:	:	:	:	155 190 301 206	3	2 1 6	17 13 47 7	- - -
Charlemont, Colrain, . Conway, . Deerfield, Erving, . Gill, .	:	:	:	:	:	375 150 375 161 192	2 - - 1 3	3 1 10 2	25 28 71 39 15	-
Greenfield, Hawley, Heath, Leverett, Leyden,	:	:	:			2,925 61 62 94 78	26 1 - -	142 2 -	684 4 3 9 6	
Monroe, Montague, New Salem, Northfield, Orange,	:	:		:		28 881 107 431 1,439	10 - 1 1	38 30	476 9 39 146	 - - -
Rowe, Shelburne, Shutesbury, Sunderland, Warwick,					:	66 470 37 200 68	1 2 -	8 -	3 29 - 14 8	- - - -
Wendell, . Whately, .			:			50 129	1	1 1	4 34	

## County of Hampden.

53

9,231

1,732

248

Agawam, .					699	5	21	205	-
Blandford,					182	1	2	12	_
Brimfield,					157		6	26	_
Chester, .				. !	206	2	6	44	-
CHICOPEE,					3,342	102	126	1,795	-
East Longmes	adow	۲, .			456	6	5	54	_
Granville,					132		-	29	-
Hampden,					94	1 -	-	22	_
Holland, .					35	-	- 1	2	-
HOLYOKE,					7,398	173	402	5,657	
Longmeadow,					844	6	8	83	-
Ludlow, .					644	13	13	281	-
						1			

# Attorney-General — Continued.

## County of Hampden — Concluded.

Cities and Towns.	J. Weston Allen of Newton, Repub- lican.	Morris I. Becker of Boston, Socialist Labor.	John Weaver Sherman of Boston, Socialist.	Michael L. Sullivan of Salem, Democratic.	All Others.
Monson,	. 783	3	15	337	_
Montgomery,	. 45		.4	3	-
Palmer,	. 1,169	14	14 3	805 40	_
Russell	. 246 244	1	3	34	_
Southwick,	19,529	201	713	7,114	_
Springfield,	19,529	201	710	8	_
Folland,	118	_	_	20	_
Vales, Vest Springfield,	2,236	14	62	874	_
Vestfield,	2.761	20	36	1,307	_
Wilbraham,	2,761 304	-		62	
Total,	41,653	562	1,439	18,814	-

### County of Hampshire.

							_	5	251	
Amherst, .						1,512	5			_
Belchertown,						338	2	6	139	-
Chesterfield,						113	-	1	17	-
Cummington,						141	-	1	7	_
East hampton,						1,598	17	69	491	_
Enfield, .						234	2	2	14	
Goshen, .						62	- 1	1	2	-
Granby,	Ť					149	2	1	14	_
Greenwich.	•	•	•	•		101	- 1	-	10	-
Hadley, .	•	•	•			281	-	1	82	_
Hatfield, .	•	•	•			235	1	- 1	230	-
Huntington,	:	•				250	4	4	108	_
Middlefield,					•	61		-	11	_
NORTHAMPTO:				•		3,549	15	152	1.964	-
	Ν,				•	112	-	2	8	
Pelham, .	•					102	_		5	_
Plainfield,	•			•	•	72	_	1	ĭ	_
		•				1,452	12	18	295	_
South Hadley						217	12	10	27	_
Southampton,							9	24	777	
Ware, .						912	9	24	6	
Westhampton.	, .					103	_	-	185	_
Williamsburg,						412	-	6		_
Worthington,						128	-	2	11	
_								202	4.055	
Total,						12,134	70	296	4,655	_
						1			1	

#### County of Middlesex.

						1				
Acton, .					.	665	-	4	65	-
Arlington,						5,015	24	88	1,362	_
			•		i.	163	1	9	17	-
Ashland, .	•		•			521	2	10	104	_
			•			535		17	272	_
Ayer, .						368	3	3	78	_
Bedford, .								55	626	
Belmont, .						2,975	8			
Billerica, .						904	8	33	323	_
Boxborough,						78	-	1	16	-
Burlington,						200	1	7	30	-
CAMBRIDGE,	•					15,229	142	475	10,112	
Carlisle, .	•	•	•	•		140	_	1	13	-
	,		•	•		1,328	3	40	312	_
Chelmsford,		•				1,418	4	12	468	
Concord, .							6	1 7	227	_
Dracut, .						662	0	1 '	221	
									1	

# Attorney-General — Continued.

## County of Middlesex — Concluded.

Cities and Towns.	J. Weston Allen of Newton, Repub- lican.	Morris I. Becker of Boston, Socialist Labor.	John Weaver Sher- man of Boston, Socialist.	Michael L. Sullivan of Salem, Democratic.	All Others.
Dunstable, EVERETT, Franingham, Groton, Holliston, Hopkinton, Hudson, Lexington, Littleton, Littleton, Littleton, Lowell, Maller, Maller, Maller, Maller, Marleorough, Maynard, Mederor, Mederor	94 6,974 3,170 568 670 462 1,413 1,742 298 8,951 2,798 8,951 2,347 12,385 340 5,40 2,347 12,385 345 16,628 1,983 2,903 345 16,628 1,983 2,903 345 14,586 447 7,789 14,586 5,740 146,077	101 25 1 4 1 1 4 5 1 178 110 18 5 67 19 15 37 1 5 9 1 2 86 25 - - 3 3 1 3 1 3 1 3 1 3 1 1 3 1 1 1 1 1 1 1 1 1 1 1 1 1	1 233 57 114 19 9 23 23 23 23 23 23 23 24 276 430 272 98 262 73 36 147 2 2 9 9 340 2 6 2 17 12 - 68 127 142 12 12 12 12 12 12 12 12 12 33 33 3,429	16 1,721 1,307 135 174 371 675 346 73 46 9,874 2,668 1,930 446 2,592 638 1,743 2,880 299 348 10 77 5,715 658 38 32 23 846 2,330 42 2330 42 2330 42 2330 42 2330 42 57,687	
Total,	146,077	1,075	3,429	57,687	1
	County	of Nantuck	et.		
Nantucket,	534	3	1	134	
Total,	534	3	1	134	-
	Count	y of Norfoll	ζ,	1	1
Avon, Bellingham, Braintree, Brookline, Canton, Cohasset, Dedham, Dover, Foxborough, Franklin, Holbrook,	357 228 2,403 10,939 960 765 2,166 245 936 1,180 757	2 	19 6 102 182 14 3 103 - 16 19 49	185 132 435 2,556 825 166 857 33 132 431 189	

# Attorney-General — Continued.

### County of Norfolk - Concluded

							orfolk — Con			
Cities	and	To	wns			J. Weston Allen of Newton, Repub- lican.	Morris I. Becker of Boston, Socialist Labor.	John Weaver Sherman of Boston, Socialist.	Michael L. Sullivan of Salen, Democratic.	All Others.
ledfield, . ledway, .						511 539	19	3 7	74 197	-
lillis, .		:	•		:	322	ĭ	9	123	_
lilton,						2.860	5	34	665	-
leedham,						1,997	6	29	190	_
Norfolk, .					.	215	1	9	38	_
Norwood,					.	1,898	12	99	997	_
Plainville,					.	417	2	7	33	_
QUINCY, .					.	9,000	109	279	2,422	_
Randolph,					.	899	11	39	666	-
sharon, .					.	709	1	12	174	-
toughton,					.	1,350	14	65	756	-
Valpole, .	•				.	1,009	4	38	370	
Vellesley,						1,923	9 2	38	311	
Vestwood,			•		.	391		18	48	-
Veymouth,	•	•	•	•	.	2,909 434	13	131	928 51	_
Wrentham, Total.	•	•	٠	٠		48,319	303	1,332	13,984	
Total,	·	•	·		.	40,010		1,002	10,504	
						County	of Plymout	h.		
Abington,						1,158	12	58	355	_
Bridgewater,					.	1,101	6	26	309	_
BROCKTON,					i.	11,878	137	1,119	4,728	-
Carver, .						152		20	3	_
Duxbury,						437	1	4	52	-
East Bridgewat	er,					796	4	49	180	-
Ialifax, .						129	-	1 1	5	-
Hanover, .				•		591	4	16	32 38	_
Hanson, .		•		•		426 1,373	$\frac{1}{3}$	13 35	374	_
lingham,	•	•	•	•			-	10	79	_
Hull, .	•	•	•		•	395 527	_	9	75	- - - - -
Kingston, Lakeville,	•	•	•	•		216	_	4	16	
larion, .	•		•	•	: :	293	4	2	$\tilde{20}$	_
larshfield,		•	•	•	:	472	-	2 3	25	-
lattapoisett,		:	:	:	:	419	3	4	25	-
liddleborough	,					1,752	3 7	44	239	-
Norwell, .						394	_	4	19	-
Pembroke,						264	2	6	15	-
Mymouth,						2,185	22	59	386	_
lympton,						123	- 2	2 2	10 15	-
Rochester,		٠		•		150 1,516	10	139	838	-
Rockland, Scituate	•	•	•	•	: '	692	2	4	134	_
Vareham,		•				699	$\tilde{2}$	22	142	-
Vest Bridgewa	ter.	:				609	$\frac{1}{2}$	21	57	-
Vhitman,			÷	:		1,821	14	142	617	
Total,						30,568	238	1,818	8,788	-
						County	of Suffolk			
						01.001	1.440	4.102	64 929	
Boston, .						81,961	$\frac{1,442}{95}$	4,196 451	64,232 $1,824$	_
CHELSEA,				•		4,066 3,692	95 84	354	1,747	_
Revere, . Winthrop,					:	4,255	18	86	802	_
	•	•	•	•	•					
Total,						93,974	1,639	5,087	68,605	-

# Attorney-General — Continued.

### County of Worcester.

Cities and Towns.							01 11 01 0030			
Athol.	Cities	and	l Tow	7ns.		J. Weston Allen of Newton, Repub- lican.	Morris I. Becker of Boston, Socialist Labor.	John Weaver Sher- man of Boston, Socialist.	L. J.	All Others.
WORCESTER,	Athol. Athol. Auburn, Barre, Berlin, Berlin, Blackstone, Bolton, Boylston, Brookfield, Charlton, Clinton, Dana, Douglas, Douglas, Dudley, FITCHBURG, Gardner, Grafton, Hardwick, Harvard, Hopedale, Hubbardston, Lancaster, Leicester, Leicester, Leicester, Leominster, Millbury, M	eld,				1,856 768 496 328 315 220 313 470 363 470 363 1,932 141 388 410 6,277 2,313 1,082 616 817 243 475 620 3,535 412 244 616 507 1,434 1151 699 110 171 72 1,434 179 236 900 171 72 1,434 179 236 690 110 171 72 1,434 179 236 690 110 171 72 1,434 179 236 690 110 171 72 1,434 179 236 690 110 171 72 1,434 179 236 179 236 179 249 249 249 249 249 249 249 249 249 24	1152 - 4 2320 1 7 7 266 1 3 3 4 1 3 2 1 1 1 2 2 3 3 5 9 6 1 3 2 3 1 3 2 1 5 1 8 5 - 2 1 3 - 4 5 2 4 8 3 4	411 14 14 17 43 11 60 34 114 1157 157 157 159 68 20 122 56 133 9 - 1 3 17 3 24 10 3 24 11 3 8 6 6 7 6 1 2 12 12	358 209 81 541 144 13 138 59 1,714 255 63 707 347 1,703 4415 324 433 287 1,703 4415 324 13 287 77 21 55 129 13 287 79 111 143 287 79 115 126 127 138 149 149 159 169 170 180 180 180 180 180 180 180 18	
Total,	Total,				.	71,920	579	1,929	33,773	_

# Attorney-General — Concluded.

### Aggregate of Votes.

Counties.	J. Weston Allen of Newton, Repub- lican.	Morris I. Becker of Boston, Socialist Labor,	John Weaver Sher- man of Boston, Socialist.	Michael L. Sullivan of Salen, Democratic.	All Others.
Barnstable,	5,815	17	54	622	1
Berkshire,	18,731	239	612	9,813	-
Bristol,	49,802	949	1,747	17,507	-
Dukes County,	944	3	2	92	1
Essex,	82,652	1,287	4,251	34,395	_
Franklin,	9,231	<b>5</b> 3	248	1,732	
HAMPDEN,	41,653	562	1,439	18,814	-
Hampshire,	12,134	70	296	4,655	-
MIDDLESEX,	146,077	1,075	3,429	57,687	-
NANTUCKET,	534	3	1	134	-
Norfolk,	48,319	303	1,332	13,984	-
Plymouth,	30,568	238	1,818	8,788	-
Suffolk,	93,974	1,639	5,087	68,605	_
Worcester,	71,920	579	1,929	33,773	-
TOTAL,	612,354	7,017	22,245	270,601	2

# Representatives in the 67th Congress.

	1			the orthocongress.			
District 1.	Thomas F. Cassidy of Cheshire, Democratic.	Allen T. Tread- way of Stock- bridge, Repub- lican.	All Others.	District 1 — Con.	Thomas F. Cassidy of Cheshire, Democratic.	Allen T. Tread- way of Stock- bridge, Repub- lican.	All Others,
Adams, Alford. Ashfield, Becket. Blandford, Buckland, Charlemont, Cheshire, Chester, Chester, Chesterfield, Clarksburg, Colrain. Conway, Commington, Dalton, Egremont, Florida. Goshen, Granville, Great Barrington, Greenfield, Hancock, Hawley, Heath. Hinsdale, Holvokf, Huntington, Lanesborough, Lee, Lenox, Leyden,	1,502 19 25 66 64 14 62 14 168 53 3 19 62 33 33 12 585 33 30 663 887 9 9 9 5 154 5,525 80 584	1,231 45 163 175 137 329 208 211 228 211 228 117 209 381 156 778 139 1,075 2,924 91 57 66 139 8,432 271 193 47 66 139 8,432 8,532 8,643 4,745 8,		Monroe, Monterey, Monterey, Montgomery, Mount Washington, New Ashford, New Marlborough, North Adams, Otis, Peru, Pittsfield, Plainfield, Richmond, Rowe, Russell, Sandisfield, Savoy, Sheffield, Shelburne, Southwick, Stockbridge, Tolland, Tyringham, Washington, West Stockbridge, Westfield, Westhampton, Williamstown, Williamstown, Williamstown, Williamstown, Worthington,	1 21 7 7 7 10 58 2,464 17 18 5,845 6 33 3 39 20 166 70 51 32 45 218 9 23 5 111 1,406 6 314 12 15	32 61 41 15 19 140 2,990 91 24 6,621 109 266 63 70 278 465 214 250 379 25 80 176 29 108 70 108 70 80 80 80 80 80 80 80 80 80 80 80 80 80	1
Middlefield,	15	57	-	Total,	22,577	36,105	3

District 2.	Frederick H. Gillett of Spring- field, Republi- can.	All Others.		Frederick H. Gillett of Springfield, Republican.	All Others.
Agawam,	899	2	Montague,	1,085	2
Amherst,	1,622		NORTHAMPTON,	4,141	1
Belchertown,	402	-	Northfield,	464	-
Bernardston,	198	-	Pelham,	115	-
CHICOPEE,	4,046	- 1	Shutesbury,	43	-
	421	-	South Hadley,	1,575	
East Longmeadow,	482	- 1	SPRINGFIELD,	22,109	29
Enfield,	1,886 246	-	Sunderland,	209	-
Erving,	173		Ware,	1,211	_
Gill,	204		T3' 1 - 13	52	_
Granby,	162	_	West Springfield.	2,557	_
Hadley,	304		Whataly	138	_
Hampden,	99	1	Wilbraham,	335	_
Hatfield,	307	_	Williamsburg,	442	_
Leverett,	96	-	williamsone,	212	
Longmeadow,	886	1	Total,	47.658	36
Ludlow,	770			11,300	00

District 3.	Nixon Campbell, Sr., of Fitchburg, Democratic.	Calvin D. Paige of Southbridge, Republican.	All Others.	District 3 — Con.	Nixon Campbell, Sr., of Fitchburg, Democratic.	Calvin D. Paige of Southbridge, Republican.	All Others.
Ashburnham, Ashby, Athol, Barre, Boylston, Brimfield, Brookfield, Charlton, Clinton, Dana, Dudley, Fitchburg, Gardner, Gardner, Greenwich, Hardwick, Holden, Holland, Hubbardston, Lancaster, Leicester, Leicester, Lunenburg, Monson, New Braintree,	91 25 424 85 15 15 16 4,716 27 194 3,860 791 8 181 72 72 72 72 72 73 349 1,137 42 349	460 166 1,912 531 125 1857 470 374 405 6,445 103 388 640 35 2,436 640 35 2,436 640 37 474 679 3,649 397 798 83	1	Oakham, Orange, Oxford, Palmer, Paston, Petersham, Phillipston, Prescott, Princeton, Royalston, Rutland, Southbridge, Spencer, Sterling, Sturbridge, Templeton, Townsend, Wales, Warren, West Boylston, West Brookfield, Westminster, Winchendon,	9 163 154 787 12 20 9 2 5 17 54 1,544 503 40 118 181 181 181 177 234 810 31 73 28 389	163 1,472 716 1,228 1,211 175 71 141 175 71 190 188 240 2,313 1,107 267 370 267 398 121 553 1,884 418 283 382 1,020	
New Salem, North Brookfield,	13 298	110 520	-	Total,	15,311	38,313	ı
District 4.	John F. McGrath of Worcester, Democratic.	Samuel E. Winslow of Worcester, Republican.	hers.	District 4 — Con.	John F. McGrath of Worcester, Democratic.	Samuel E. Winslow of Worcester, Republican.	hers.
	John of De	Samu low Rej	All Others.		John of Den	Samue low o Repu	All Others.
Auburn. Blackstone, Douglas, Grafton Hopedale, Hopkinton, Mendon, Milford, Millbury, Millville,	384 632 144 544 182 482 82 2,008	708 311 379 1,057 784 411 220 1,503 881 216	O IIV	Northbridge,	1,018 209 150 153 798 720,086 28,438	1,331 865 283 551 1,158 25,862 37,323	90 IIV
Blackstone, Douglas, Grafton, Hopedale, Hopkinton, Mendon, Millford, Millbury,	384 632 144 544 182 482 482 2,008 598	708 311 379 1,057 784 411 220 1,503 881 216		Shrewsbury, Sutton, Upton, Uxbridge, Westborough,	1,018 209 150 153 798 527 20,086	1,331 865 283 551 803 1,158 25,862	- - - - 6 - 1
Blackstone, Douglas, Grafton, Hopedale, Hopkinton, Mendon, Millford, Millbury,	384 632 144 544 182 482 482 2,008 598	708 311 379 1,057 784 411 220 1,503 881		Shrewsbury, Sutton, Upton, Uxbridge, Westborough,	1,018 209 150 153 798 527 20,086	1,331 865 283 551 803 1,158 25,862	- - - - 6 - 1

District 5 — Con.	Jackson Palmer of Lowell, Demo- cratic.	John Jacob Rogers of Lowell, Re- publican.	All Others.	District 5 —	Con.	Jackson Palmer of Lowell, Demo- cratic.	John Jacob Rogers of Lowell, Republican.	All Others.
Bolton, Boxborough, Burlington, Carlisle. Chelmsford, Concord, Dracut, Dracut, Groton, Harvard, Hudson, Lincoln, Littleton, Lowell,	20 18 52 24 332 463 229 19 148 72 740 113 54 9,897	218 78 197 138 1,433 1,496 719 97 599 326 1,526 268 368 15,027	1 1 1 1 1 1 1 1 1 1 1 1 1 1 1 1 1 1 1 1	Maynard, METHUEN, Northborough, Pepperell, Reading, Shirley, Stow, Tewksbury, Tyngsborough, Westford, Wilmington, WOBURN, Total,		540 558 92 234 398 109 42 70 30 156 81 1,934	894 3,660 582 622 2,415 352 296 477 294 500 586 3,411	- - - - - - - 1 - 1

	Joh	All		Willfred W. kin of Es Republican.	John P. O of Sale eral-I Democr	All Others
Amesbury, 2,22 Beverly, 5,16 Banvers, 2,38 Essex, 44 Georgetown, 4 GLOUCESTER, 4,47 Groveland, 55 Hamilton, 44 HAVERHILL, 9,55 Ipswich, 1,16 Manchester, 7 Marblehead, 2,23	5   1,616 9   782 4   55 4   102 4   1,077 4   230 1   95 0   3,730 3   202 5   118	1 1 - 1 -	Newbury, Newburyport, Rockport, Rowley, Salem, Salisbury, Swampscott, Topsfield, Wenham, West Newbury, Total,	505 3,036 975 335 7,558 435 2,612 279 371 385	41 1,529 121 58 3,488 63 355 21 30 64	

Distr	ict	7.		George F. Hogan of Lynn, Prohi- bition.	Robert S. Maloney of Lawrence, Re- publican.	Michael F. Phelan of Lynn, Demo- cratic.	District 7— Con.	George F. Hogan of Lynn, Prohi- bition.	Robert S. Maloney of Lawrence, Re- publican.	Michael F. Phelan of Lynn, Demo- cratic.
Boxford, Lawrence, Lynn, Lynnfield, Middleton, Nahant,	:	:	:	37 1,181 2,630 43 45 53	$\begin{array}{c} 137 \\ 9,101 \\ 12,313 \\ 351 \\ 220 \\ 342 \end{array}$	23 7,990 13,071 106 92 222	North Andover, North Reading, PEABODY, Saugus, Total,	204 43 214 671 5,121	1,242 267 2,406 1,630 28,009	767 71 2,506 843 25,691

		Disti	rict 8	ı.				Frederick W. Dallinger of Cambridge, Republican.	John D. Lynch of Cambridge, In- dependent.	Whitfield L. Tuck of Winehester, Democratic.	All Others.
Arlington,								5,091	647 173	810 485	_
Belmont, Cambridge,	٠	•	•	•	•	•	-	$\frac{3,030}{17,317}$	3,974	5,435	1
Lexington,	•		•	•	•	•	.	1,726	167	236	
Medford,	•	•		•		:		8,555	894	1,800	_
MELROSE,				· ·				5,781	204	560	_
Stoneham,								1,992	285	477	-
Wakefield,								3,018	228	686	-
Watertown,							.	4.782	614	1,682	_
Winchester,								2,954	221	583	
Total,							.	54,246	7,407	12,754	1

Dist	rict	9.	Maurice F. Ahearn of Somerville, Democratic.	Charles L. Underhill of Somerville, Republican.	All Others.	District 9 — Con.	Maurice F. Ahearn of Somerville, Democratic.	Charles L. Underhill of Somerville, Republican.	All Others.
CHELSEA, EVERETT, MALDEN, REVERE,	:	:	2,380 1,998 3,210 1,972	4,003 6,698 8,810 3,640	- - -	SOMERVILLE,	7,039 943 17,542	15,819 4,141 43,111	1 1

District 10.	James E. Maguire of Boston, Re- publican.	Peter F. Tague of Boston, Demo- cratic.	District 11.	Alfred J. Moore of Boston, Demo- cratic.	George Holden Tinkham of Boston, Republican.	All Others.
Boston: — Wards 1, 2, 3, 4, 5, 6, Total,	13,995 13,995	14,535 14,535	Boston: — Wards 7, 8, 13, 14, 15, 16, 22, 23,	18,553	40,278	1

District 12.	Harrison H. At- wood of Boston Republican.	James A. Gallivan of Boston.	William H. O'Brie of Boston, "The People's Candi date."	All Others.
Boston: — Wards 9, 10, 11, 12, 17, 18, 19, 20, 21,	18,259	32,622	4,813	2
Total,	18,259	32,622	4,813	2

District 13.	Robert Luce of Waltham, Republican.	Charles F. McCarthy of Marlborough, Democratic.	District 13 — Con.	Robert Luce of Waltham, Re- publican.	Charles F. McCarthy of Marlborough, Democratic.
Ashland, Bellingham, Boston: — Wards 25, 26, Brookline, Pover, Framingham, Franklin, Holliston, Marlborough, Medfield, Medway, Millis, Natick, Needham,	514 229 7,399 10,819 253 3,180 1,196 684 2,452 490 549 319 2,357 1,993	141 143 4,352 2,950 31 1,573 446 199 2,822 105 220 146 1,940 248	Newton, Norfolk Plainville, Sherborn, Southborough, Sudbury, Walpole, Waltham, Wayland, Wellesley, Weston, Wrentham, Total,	12,037 218 414 320 387 337 1,004 5,644 536 1,886 792 442	3,429 46 35 55 167 37 413 2,920 181 390 78 55

District 14.	Louis A. Frothing- ham of Easton, Republican.	Richard Olney of Dedham, Dem- ocratic.	Zoel Thibadeau of Brockton, So- cialist.	District 14 — Con.	Louis A. Frothingham of Easton, Republican.	Richard Olney of Dedham, Dem- ocratic.	Zoel Thibadeau of Brockton, So- cialist.
Abington,	1,008	737 352	41 12	Norwood,	1,818 8,430	1,281	99
Avon,	252	502	12	Randolph,	792	4,089 917	205 37
Boston: — Ward 24,	3,620	2,490	145	Rockland,	1,487	1,225	123
Braintree,	2,243	857	58	Sharon,	656	284	5
Brockton,	11,195	7.058	916	Stoughton,	1,252	1,093	43
Canton,	921	977	16	West Bridgewater, .	550	194	16
Dedham,	1,842	1,568	92	Westwood,	345	144	13
East Bridgewater,	711	356	40	Weymouth,	2,556	1,712	95
Easton,	1,255	519	19	Whitman,	1,719	1,072	126
Foxborough,	942	219	9	m			
Holbrook,	670	371	32	Total,	46,894	28,596	2,169
Milton,	2,630	1,081	24				

District 15.	Arthur J. B. Cartier of Fall River, Democratic.	William S. Greene of Fall River, Republican.	All Others.	District	15	- Con	١.	Arthur J. B. Cartier of Fall River, Democratic.	William S. Greene of Fall River, Republican.	All Others.
ATTLEBORO, Berkeley, Dighton, FALL RIVER, Freetown, Lakeville, Mansfield, North Attleborough,	1,164 9 74 11,920 36 23 250 1,044 75	3,649 161 449 12,101 254 224 1,311 1,673 593	1	Raynham, Rehoboth, Seekonk, Somerset, Swansea, TAUNTON, Westport, Total,	:		•	30 27 48 182 69 3,617 47 18,615	282 331 514 647 492 4,836 578	- - - - - - 1

# $Representatives\ in\ the\ 67th\ Congress -- {\bf Concluded.}$

District 16.	George Richards of Dartmouth, Labor Party.	Joseph Walsh of New Bedford, Republican.	All Others.	District 16 — Con.	George Richards of Dartmouth, Labor Party.	Joseph Walsh of New Bedford, Republican.	All Others.
Acushnet, Barnstable, Bourne, Brewster, Bridgewater, Carver, Chatham, Chilmark, Cohasset, Dartmouth, Dennis, Duxbury, Eastham, Edgartown, Fairhaven, Falmouth, Gosnold, Halifax, Hanover, Hanson, Harwich, Hingham, Hull,	92 93 43 8 104 13 19 8 63 187 144 38 75 238 75 6 5 37 32 14 146 44	326 1,149 687 211 1,230 157 402 52 831 656 507 431 100 240 1,411 866 39 37 124 588 427 414 414 415 416 417 417 417 418 552 418 418 418 418 418 418 418 418 418 418	2 2	Marion,	14 15 34 192 33 5,074 15 23 12 22 217 10 22 212 12 12 22 4 4 4 4 17	296 464 41 403 1,783 629 16,207 391 233 334 266 2,367 113 468 158 325 725 247 97 732 2237 99 355	11

# Councillors.

First District.	Normau D. Gillespie of Whitman, Socialist.	Harry H. Williams of Brockton, Re- publican.	All Others.	First District — Con.	Norman D. Gilles- pie of Whitman, Socialist.	Harry H. Williams of Brockton Re- publican.	All Others.
Abington, Acushnet, Barnstable, Bourne, Brewster, Bridgewater, Bridgewater, Brockton, Carver, Chatham, Chilmark, Cohasset, Dartmouth, Dennis, Duxbury, East Bridgewater, Eastham, Edgartown, Fairhaven, Fall River, Falmouth, Farhaven, Gay Head, Gosnold, Hanover, Hanson, Harwich, Hanson, Harwich, Hingham, Hull, Kingston, Lakeville,	174 444 33 9 33 1,999 4 1,999 15 5 4 - 27 71 15 85 85 2 1 1,568 18 4 - 1 206 27 3 45 17 17 16	1,145 336 1,111 683 212 13,316 152 405 58 791 726 473 429 801 102 237 1,475 13,543 366 411 129 572 421 421 421 423 572 421 423 423 572 421 423 423 423 423 423 423 423 424 423 423		Marshfield, Mashpee, Mattapoisett, Middleborough, Nantucket, New Bebrord, Norwell, Oak Bluffs, Orleans, Pembroke, Plymouth, Plympton, Provincetown, Quincy, Rockhand, Sandwich, Scituate, Somerset, Swansea, Trisbury, Truro, Wareham, Wellfleet, West Bridgewater, West Tisbury, Westport, Weymouth, Whitman, Yarmouth,	8 8 1 1 1 2 1 2 1 2 6 6 6 1 0 8 8 1 1 2 2 3 0 0 1 5 5 6 6 1 0 8 8 1 5 6 1 1 2 2 3 0 0 1 2 5 6 1 1 2 2 3 1 2 5 6 6 1 1 8 8 1 5 6 1 1 5 6 1 1 5 6 1 1 5 6 1 1 5 6 1 1 5 6 1 1 5 6 1 1 5 6 1 1 5 6 1 1 1 5 6 1 1 1 1	459 42 426 1.808 534 17.368 379 230 336 271 2.177 120 453 9,448 1.557 294 687 504 259 96 703 218 633 99 540 245 540 259 218 336 336 336 336 336 336 336 336 336 33	1

Second	D	stri	ct.		Horace A. Carter of Needham, Republican.	Augustus W. Perry of Boston, Dem- ocratic.	Second Dis	trict -	Co	n.	Horace A. Carter of Needham, Republican.	Augustus W. Perry of Boston, Dem- ocratic.
ATTLEBORO, Avon,			:		3,791 353	769 182	Needham, . Norfolk, .		:	:	2,105 222	189 38
Berkley, Boston: — Wards 16, 1	9. 2	1. 22	. 23.	24.	179		North Attlebor Norton, Norwood, .	ougn,		:	1,934 597 1,939	557 50 879
25, 26,			,,		35,004	16,680	Plainville, .		Ċ	:	413	35
Braintree,				.	2,412	425	Randolph, .			. 1	888	564
Brookline,			,		10,843	2,541	Raynham, .			.	277	25
Canton,					949	805	Rehoboth, .			.	322	20
Dedham,					2,198	791	Seekonk, .			- 1	518	40
Dighton,					449	38	Sharon,			.	687	176
Dover, .				.	247	33	Stoughton, .			.	1,352	707
Easton, .				. 1	1,179	357	TAUNTON, .			.	5,221	2,121
Foxborough,					946	128	Walpole, .		-		1,011	347
Holbrook,					745	170	Watertown, .			-	4.561	2,177
Mansfield,				.	1,312	221	Wellesley, .			.	1,935	296
Medfield,					502	72	Westwood, .			.	386	52
Medway,					537	203	Wrentham, .				425	59
Millis, .					318	112				1		
Milton, .					2,818	617	Total, .			.	89,575	32,482

# Councillors — Continued.

Third District.	E. Coleman Brown of Boston, Re- publican.	William J. Foley of Boston, Dem- ocratic.
Boston: — Wards 2, 3, 4, 5, 6, 9, 10, 11, 12, 13, 14, 15, 17, 18, 20,	27,381 208	48,519 954
Total,	27,589	49,473

Fourth District.	John C. F. Slayton of Melrose, Re- publican.	All Others.	John C.F. Slavton of Melrose, Republican.
Belmont,	3,081	-	Malden, 9,949 2 Melrose, 5,975 -
Wards 1, 7, 8,	17,122	1	REVERE, 4,757
Wards 3, 4, 5, 6, 7, 8, 9, 10,			Winthrop, 4,411 -
II,	16,507 4,527	5	Total, 91,602 9
EVERETT,	7,214		1 2000

Fifth District.	James F. Ingra- ham of Peabody, Republican.	George M. Webster of Groveland, Socialist.	All Others.	Fifth District — Con.	James F. Ingra- ham of Peabody, Republican.	George M. Webster of Groveland, Socialist.	All Others.
Amesbury, Andover, Beverly, Boxford, Danvers, Essex, Georgetown, Glootester, Groveland, Hamilton, HAVERHILL, Ipswich, LAWRENCL, LYNN; Wards 1, 2, 3, 4, 5, 7, Manchester, Marblehead, Merrimae,	2,263 2,532 5,367 179 2,625 415 445 4478 508 478 9,713 1,087 11,305	213 64 360 9 162 10 46 232 170 7 1,958 31 1,775	1	METHUEN, Middleton, Nahant, Newbury, Newbury, Newburyport, North Andover, PEABODY, Rockport, Rowley. SALEM, Salisbury, Swampscott, Topsfield, Wenham, West Newbury,	3,679 317 461 508 3,276 1,688 3,604 951 323 8,183 407 2,678 277 360 360	304 7 37 18 314 127 397 50 0 14 853 29 92 3 6 42	1

# Councillors — Continued.

Sixth District.	Charles Sunner Smith of Lin- coln, Republi- can.	All Others.	Sixth District Con.	Charles Sumner Smith of Lin- coln, Republi- can.	All Others.
Acton, Arlington, Arlington, Ashland, Ashland, Ayer, Bedford, Billerica. Boxborough, Burlington, Carlisle. Chelmsford, Concord, Dracut. Dunstable, Framingham, Groton, Holkiston, Hopkinton. Hudson, Lexington, Littleton, Littleton, Lowell, Lynn: Ward 6, Lynnfield, Marlebrough,	165 514 551 388 950 80 214 140 1,379 1,499 679 94 3,379 576 707 490 1,505 1,813 370	11	Maynard, Medford, Natick, Natick, Newton, North Reading, Pepperell, Reading, Saugus, Sherborn, Shirley, Stoneham, Stow, Sudbury, Tewksbury, Townsend, Tyngsborough, Wakefield, Waltham, Wayland, Westford, Weston, Wilmington, Winchester, Woburn, Total,	920 8,992 2,447 12,556 623 2,418 2,470 317 359 2 062 302 2 332 459 288 3,008 6,251 556 504 807 573 3,062 3,250 96,309	3

Seventh District.	John A. White of North Brook- field, Republi- can.	All Others.	Seventh District — Con.	John A. White of North Brook- field, Republi- can.	All Others.
Ashburnham, Athol, Auburn, Barre, Bellingham, Berlin. Blackstone, Bolton, Boylston, Brimfield, Brookfield, Charlton, Clinton, Dana, Douglas, Dudley, Fitchburg, Fitchburg, Grafton, Gardner, Grafton, Hampden, Hardwick, Harvard, Holden,	475 1,849 807 515 254 322 398 216 214 157 513 375 2,173 138 402 489 7,608 1,288 2,417 1,094 95 422 323		Hubbardston,	1,720 996 314 850 87 658 580 1,593 159 732 1,385	1

# Councillors — Continued.

Seventh Distri	i <b>ct</b> — C	on.	John A. White of North Brook- field, Republi- can.	All Others.	Seventh District -	- Con.	John A. White of North Brook- field, Republi- can.	All Others.
Royalston, Rutland, Shrewsbury, Southborough, Southbridge, Spencer, Sterling, Sturbridge, Sturbridge, Sutton, Templeton, Upton, Uxbridge,			182 232 903 417 2,611 1,067 370 265 323 647 559 1,044	1	Wales. Warren. Webster, West Boylston, West Brookfield, Westborough, Westminster, Wilbraham, Winchendon, WORCESTER, Total,		126 555 2,055 419 275 1,228 322 320 1,057 29,670 84,751	- - - - - 1 4

Eighth District.	Francis W. Aldrich of West Spring- field, Republi- can.	John J. Murphy of Holyoke, Democratic.	All Others.	Eighth District — Con.	Francis W. Aldrich of West Spring- field, Republi- can.	John J. Murphy of Holyoke, Democratic.	All Others.
Adams, Agawam, Alford, Amherst, Ashfield, Becket, Bechertown, Bernardston, Buckland, Charlemont, Cheshire, Chester, Chester, Chester, Chesterfield, Curcopee, Clarksburg, Colrain, Comway, Cummington, Dalton, Deerfield, East Longmeadow, East Longmeadow, Eyendon, Egremont, Erving, Florida, Gill, Goshen, Granby, Granville, Great Barrington, Greenfield, Greenwich, Hadley,	. 1,552 7099 . 299 . 1,477 . 152 . 152 . 177 . 286 . 202 . 214 . 113 . 3.257 . 222 . 370 . 145 . 146 . 819 . 377 . 460 . 1,596 . 129 . 230 . 161 . 46 . 189 . 63 . 148 . 127 . 1,077 . 2,860 . 1,97 . 2,860 . 1,97 . 2,860 . 1,97 . 2,860 . 1,97 . 2,860 . 1,97 . 2,860 . 1,97 . 2,860 . 1,97 . 2,860 . 1,97 . 2,860 . 1,97 . 2,860 . 281	753 211 22 257 19 57 140 16 17 58 7 121 47 15 1,984 31 32 25 7 7 467 686 686 570 366 36 36 36 36 36 36 36 36 36 36 36 36		Heath, Hinsdale, HOLYOKE, Huntington, Lanesborough, Lee, Lenox, Leverett, Leyden. Longmeadow, Middlefield, Monroe, Montague, Montague, Montgomery, Mount Washington, New Ashford, New Marlborough, New Marlborough, North Adams, North Adams, North Addel, Orange, Otis, Pelham, Peru, Pittspield, Prescott, Richmond, Rowe, Russell, Sandisfield, Savoy, Sheffield, Savoy, Sheffield, Savoy, Sheffield, Shelburne,	142 5,992 238 206 6009 510 87 74 833 358 31 855 63 44 23 23 23 128 80 413 414 413 414 417 107 27 7,317 106 66	5 131 7,788 106 53 53 53 53 490 6 87 13 2 463 16 6 3 3 57 9 1,754 1,930 16 10 14 4,543 2 2 6 2 6 7 17 18 19 19 19 19 19 19 19 19 19 19 19 19 19	11

# Councillors — Concluded.

Eighth District — Con	Francis W. Aldrich of West Spring- field, Republi- ean.	John J. Murphy of Holyokc, Pemocratic.	All Others.	Eighth District — Con.	Francis W. Aldrich of West Spring field, Republi- can.	John J. Murphy of Holyoke, Democratic.	All Others.
Southampton, Southwick, SPRINGFIELD, Stockbridge, Sunderland, Tolland, Tyringham, Ware, Warwick, Washington, Wendell,	212 248 18,727 413 193 28 79 906 63 52 47	30 23 7,219 148 15 10 15 781 10 7	2	West Springfield, West Stockbridge, Westfield, Westhampton, Whately, Williamsburg, Williamstown, Windsor, Worthington, Total,	2,297 177 2,797 101 125 409 772 68 128	863 90 1,328 8 31 187 220 8 12	. 1

# Senators.

Cape an	nd ist	Plym rict.	outl	'n	John W. Churchill of Plymouth, Republican.	All Others.	Cape and Ply District —	mouth Con.	John W. Churchill of Plymouth, Republican.	All Others.
Barnstable, Bourne, Brewster, Carver, . Chatham, Chilmark, Dennis, . Duxbury, Eastham, Edgartown, Falmouth, Gay Head, Gosnold, Halifax, Hanson, Kingston,					1,155 693 217 161 431 60 487 446 105 237 859 39 40 127 426 405 529	8 	Mashpee, Nantucket, Oak Bluffs, Orleans, Pembroke Plymouth, Plympton, Provincetown, Sandwich, Tisbury, Truro, Wellfleet, West Tisbury, Yarmouth,		145 562 230 341 286 2,295 123 457 321 263 95 228 104 349	- - - - 4 - - - - 1 1

First Bristol District.	Silas D. Reed of Taunton, Re-	All Others.	First Br	risto — C		stric	t	Silas D. Reed of Taunton, Re- publican.	All Others.
ATTLEBORO,	4,051 174 472 1,257 1,389 2,048 634	-	Raynham, Rehoboth, Seekonk, TAUNTON, Total,	:	:	:	•	303 349 544 5,900 17,121	3

Second Br	isto	ol D	istrio	ct.	Walter E. McLane of Fall River, Republican.	All Others.	John Halliwell of Republican.  All Others.	
Fall River, Somerset, Swansea, Total,	:				17,648 709 499 18,856	1	Acushnet, 380 Dartmouth, 782 Fairhaven, 1,558 Freetown, 270 NEW BEDFORD, 19,403 Westport, 578  Total, 22,971	- - - 5 - 5

# Senators — Continued.

Plymo	out	h Di	stric	t.			Christopher M. Chifford of Brock- ton, Democratic.	Edward N. Dahlborg of Brockton, Republican.	Thomas H. Fair of Brockton, Socialist.	Joseph D. Poitras of Brockton, Citizen's Inde- pendent.
Bridgewater, .							288	1,298	41	56
BROCKTON, .							6,245	10,257	862	1,193
East Bridgewater,							240	737	47	26
Lakeville, .							23	216	5	1 1
Jarion,						.	28	277	3	1
lattapoisett, .						.	44	399	4	1 10
Iiddleborough,					-		318	1,560	43	137
Rochester, .						.	25	138		-
Vareham, .							195	613	24	38
Vest Bridgewater,	•		-	٠	•		94	567	18	36
Total, .							7,500	16,062	1,049	1,495

Norfo Plymoutl		t.	Edward P. Boynton of Abington, Democratic.	Elwin Temple Wright of Rock- land, Republi- can.	Ozroe A. Wyman of Rockland, So- cialist.	Norfol Plymoutl — (	istric	:t	Edward P. Boynton of Abington, Democratic.	Elwin Temple Wright of Rock- land, Republi- can.	Ozroe A. Wyman of Rockland, So- cialist.
Abington,			510	1,109	53	Quincy, .			2,156	8,828	326
Cohasset,			166	753	5	Rockland,			615	1,900	152
Hanover,			65	575	18	Scituate, .			116	682	6
Hingham,			405	1,343	16	Weymouth,			870	2,942	124
Hull, .			80	396	8	Whitman,			618	1,832	154
Marshfield,			43	457	3						
Norwell,			39	388	2	Total,			5,683	21,205	867

Norfolk and Suffolk District.												William R. Kennealy of Brook- line, Democratic.	Wesley E. Monk of Watertown, Republican,	
Boston: — Wards 25, 26, Brookline, Watertown,	:	:	:	:	:		:	:		:		4,421 3,576 2,437	7,197 10,058 4,576	
Total, .											.	10,434	21,831	

# Senators — Continued.

Norfolk District.	Frank G. Allen of Norwood, Republican.	All Others.	Norfolk E	Frank G. Allen of Norwood, Republican.	All Others.				
Avon, Braintree, Canton, Dedham, Dover, Foxborough, Holbrook, Medfield, Medway, Millis, Milton, Needham,	389 2,611 1,221 2,551 259 987 783 526 605 3,102 2,055	1	Norfolk, Norwood, Plainville, Randolph, Sharon . Stoughton, Walpole, Wellesley, Westwood, Wrentham,					240 2,728 418 1,116 777 1,529 1,244 2,021 449 467	33

First Suffolk District.				t.	Andrew A. Casassa of Revere, Re- publican.	All Others.	Second Suffolk District.	Thomas H. Green of Boston, Dem- ocratic.	Benjamin F. Thompson of Boston, Repub- lican.	
	:	:			3,251 4,684 5,045 4,519 17,499	1 - - -	Boston: — Wards 3, 4 5, CAMBRIDGE: — Wards 1, 2,	10,218 978 11,196	2,718 197 2,915	

Third Suffolk District.	Albert R. Bencks of Boston, Re- publican.	Robert E. Bigney of Boston, Citizens.	William H. Mc- Donnell of Bos- ton, Democratic.	All Others.	
Boston: — Wards 9, 10, 11,	2,514	5,596	7,770	1	
Total,	2,514	5,596	7,770	1	

Fourth Suffolk District.	Thomas F. Donovan of Boston, Democratic.	Lamy Rivoire of Boston, Repub- lican.	Fifth Suffolk District.	George T. Daly of Boston, Demo- cratic.	Wellington Wells of Boston, Re- publican.
Boston: — Wards 2, 6, 12,	8,361	4,210	Boston: — Wards 7, 8,	2,997	13,289
Total,	8,361	4,210	Total,	2,997	13,289

Sixth Suffolk District.	John P. Englert of Boston, Demo- cratic.	George Philip Taylor of Boston, Republican.	Seventh Suffolk District.	John J. Carey of Boston, Demo- cratic.	Raymond P. Delano of Boston, Republican.
Boston: — Wards 13, 14, 15	11,418	6,796	Boston: — Wards 17, 18, 20,	11,043	9,116
Total,	11,418	6,796	Total,	11,043	9,116

Eighth Suffolk District.	George A. Ainsworth of Boston, Repudiate Bossism.	George W. P. Babb of Boston, Re- publican.	James E. Murray, Jr., of Boston, Democratic.	Ninth Suffolk District.	Henry S. Clark of Boston, Repub- lican.	David W. Murray of Boston, Dem- ocratic.
Boston: — Wards 16, 22, 23, .	. 1,037	13,377	8,122	Boston: — Wards 19, 21, 24,	12,391	7,524
Total,	1,037	13,377	8,122	Total,	12,391	7,524

First Essex District.	Edward I. Jewett of Lynn, Inde- pendent Labor Party.	Martin Lewis Quinn of Swamp- scott, Republi- can.	Second Essex District.	John D. Creeden of Danvers, Democratic.	Raymond H. Tre- fry of Marble- head, Republi- can.
Lynn: — Wards 1, 2, 3, 4, 5, 7, Nahant,	4,255 87 245 4,587	14,150 424 2,630 17,204	Beverly, Danvers, Marblehead, Salem, Total,	1,204 850 475 3,103 5,632	4,989 2,220 2,497 7 101 16,807

Third Essex	Dis	trict.		Carl C. Emery of Newburyport, Republican.	All Others.	Carl C. Emery of Newburyport, Republican.	
Essex,			:	406 4,438 477 1,055 771 520 3,834 967	5 - - - - -	Rowley,     336       Salisbury,     411       Topsfield,     277       Wenham,     355       West Newbury,     354       Total,     14,201	4 - - - 2 11

Fo	urt]	h Ess	sex I	Distri	ict.			Arthur L. Nason of Haverhill, Independent.	John H. O'Neil of Amesbury, Democratic.	Albert P. Wadleigh of Merrimac, Republican.	All Others.
Amesbury,								161	1,528	1,751	_
Boxford, .							. ]	30	79	154 430	_
deorgetown,								101 219	179	458	1
froveland,	٠	•		•		•	.	4,824	2,040	7,007	_
IAVERHILL, Ierrimac,	•		•	•	•	•	:	41	90	760	_
Iiddleton,	•	•			:	:	: 1	38	34	261	_
EABODY,	:	:						984	1,733	2,194	-
Total,							.	6,398	5,692	13,015	1

Fifth Essex District.	Frederick Butler of Lawrence, Re- publican.	Daniel W. Mahoney of Lawrence, Democratic.	Fifth Essex District — Con.	Frederick Butler of Lawrence, Re- publican.	Daniel W. Mahoney of Lawrence, Domocratic.
Andover,	2,338 8,725 3,525	614 9,131 682	North Andover, Total,	1,503	11,103

First Middlesex District.						William J. Naphen of Natick, Re- publican.	First M	iddle	es ex	Distr	rict –	- Con	١.	William J. Naphen of Natick, Re- publican.	
Ashland, Framingham, Holliston,			:				$\begin{array}{c} 523 \\ 3,588 \\ 706 \end{array}$	Newton, Sherborn, Weston,						i	12,546 323 790
Hopkinton, Natick, .					:		$\frac{508}{3,234}$	Total,							22,218

Second Middlesex District.	Herbert M. Bridey of Cambridge, Democratic.	George H. Carrick of Cambridge, Republican.	Third Middlesex District.	Charles M. Austin of Somerville, Republican.	All Others.
Belmont,	695 8,582	2,874 14,566	Cambridge: — Ward 3, Somerville,	457 18,400	15
Total,	9,277	17,440	Total,	18,857	15

		F	ourt	h Mi	ddles	sex l	Distr	ict.			Alvin E. Bliss of Malden, Repub- lican.	All Others.
Everett,											7,209	
MALDEN, .	:	:				•		-			10,307	-
MELROSE,	•	•			•						5,934	3
na-bioch,				•	•		•				0,954	

Fifth Mid	dles	ex D	istri	ct.	John M. Gibbs of Waltham, Re- publican.	All Others.	Fifth Mic	ldle: – Co		istri	ct	John M. Gibbs of Waltham, Republican.	All Others.
Concord, Hudson, Lexington, Lincoln, MARLBOROU Maynard,		•	:		1,500 1,510 1,808 326 3,068 913	- - - - 1	Stow, . Sudbury, Waltham, Wayland, Total,		:			303 340 6,463 567 16,798	- - - 1

Seventh Middlesex   Seve				1015	Continuca.			
Seventh Middlesex District.   S. 967   Seventh Middlesex District   Seve	Sixth Middlesex Distri	ret.	of Winchester, Republican.	All Others.	Sixth Middlesex Distriction.	1	==	All Others.
Acton,	Arlington,	:	$\begin{array}{c c} 8,967 \\ 2.056 \end{array}$	1	WOBURN,		3,285	_
Acton,								
Ayer. 280 543 - Ward 6, 2,631 1,989 Bedford, 85 357 - Wnnfeld, 70 392 Billeriea, 341 912 3 North Reading, 42 331 Boxford, 12 79 - Reading, 381 2,2330 Burlington, 33 200 - Reading, 381 2,2330 Burlington, 33 200 - Reading, 381 2,2330 Burlington, 33 200 - Reading, 381 2,2330 Burlington, 341 2,330 Tewksburry, 82 442 Littleton, 54 358 - Wilmington, 81 577 Lowell, - Wards 5, 9, 2,584 2,353 - Total, 7,289 13,983   Eighth Middlesex District. Hand I was a sugar of the state of	Seventh Middlesex District.	Charles H. Burns of Lynn, Dem- ocratie.	Gardner W. Pearson of Lowell, Republican.	All Others.		Charles H. Burns of Lynn, Dem- ocratic.	Gardner W. Pearson of Lowell, Republican.	All Others.
Eighth Middlesex District	Bedford, Billerica, Boxford, Burlington, Carlisle, Littleton,	280 85 341 12 33 20	543 357 912 79 200 127	3	Ward 6, Lynnfield, North Reading, Reading, Saugus, Tewksbury,	70 42 381 514 82	392 331 2,330 2,330 442	
Ashby. 165 24 Pepperell, 611 207 Chelmsford, 1,331 391 Shirley, 351 88 Dracut, 506 480 Townsend, 407 65 Dunstable, 93 18 Groton, 584 147 Westford, 278 42 Groton, Lowell:— Wards 1, 2, 3, 4, 6, 7, 8, 9,978 9,505 Total, 14,794 11,114  First Worcester District. Script of the policy of	LOWELL: — Wards 5, 9,	2,584	2,353	-	Total,	7,289	13,983	3
Ashby. 165 24 Pepperell, 611 207 Chelmsford, 1,331 391 Shirley, 351 88 Dracut, 506 480 Townsend, 407 65 Dunstable, 93 18 Groton, 584 147 Westford, 278 42 Groton, Lowell:— Wards 1, 2, 3, 4, 6, 7, 8, 9,978 9,505 Total, 14,794 11,114  First Worcester District. Script of the policy of								
Chelmsford.   1,331   391   391   Townsend.   351   86   Dracut.   506   480   Townsend.   407   65   Dunstable.   93   18   Townsend.   490   149   145   147	Eighth Middlesex Distr	rict.	of Lowell, Republican.	John T. Sparks of Dracut, Demo- cratic.	Eighth Middlesex Distr — Con.	rict	Frank H. Putnam of Lowell, Re- publican.	John T. Sparks of Dracut, Demo- eratic.
Workester: —   Wards 1, 2, 3, 4, 6, 7, 8, 9, 9, 9, 286   12,764   Workester: —   Wards 1, 2, 3, 4, 10, 13,746   7,227   13,746   7,227   14,794   11,114	Chelmsford, Dracut,		1,331 506 93	391 480	Shirley,		351 407 278	207 86 65 42 149
Workester: — Wards 5, 6, 7, 8, 9, 9,286 12,764 Workester: — Wards 1, 2, 3, 4, 10, 13,746 7,227	Lowell: — Wards 1, 2, 3, 4, 6, 7, 8,		9,978	9,505	Total,		14,794	11,114
Workester: — Wards 5, 6, 7, 8, 9, 9,286 12,764 Workester: — Wards 1, 2, 3, 4, 10, 13,746 7,227								
Wards 5, 6, 7, 8, 9, 9,286 12,764 Wards 1, 2, 3, 4, 10, . 13,746 7,227	First Worcester Distr	ict.	Joseph S. McLon- ough of Worces- ter, Democratic.	Christian Nelson of Worcester, Republican.		Harry A. Cooke of Worcester, Republican.	George A. Tyler of Worcester, Democratic.	All Others.
10 710 7 007	Worcester: — Wards 5, 6, 7, 8, 9.		9,286	12,764	WORCESTER: — Wards 1, 2, 3, 4, 10, .	13,746	7,227	1
						13,746	7,227	1

Third Worcester District.	Walter A. Hardy of Fitchburg, Republican.	All Others.	Third Worcester District — Con.	Walter A. Hardy of Fitchburg, Republican.	All Others.
Ashburnham, Athol, Futchburg, Gardner, Leominster, Lunenburg, Phillipston,	490 1,895 8,038 2,457 3,766 419 77	- 1 - - -	Royalston, Templeton, Westminster, Winchendon, Total,	188 661 334 1,033	- 3 - - 4

Fourth Worcester District.	Charles W. Gould of Milford, Re- publican.	Herbert L. Ray of Sutton, Dem- ocratic.	All Others.	Fourth Worcester District — Con.	Charles W. Gould of Milford, Re- publican.	Herbert L. Ray of Sutton, Dem- ocratic.	All Others.
Auburn. Bellingham, Blackstone, Douglas, Franklin, Grafton, Hopedale, Mendon, Milford, Millbury, Millville, Northborough,	791 232 339 393 1,240 1,093 835 242 1,658 905 299 567	220 126 506 108 355 363 119 55 1,664 489 278 93	- - - - - - 2	Northbridge,	1,428 682 880 385 273 560 914 1,802 1,218	792 165 118 143 165 116 571 780 379	- - - - 1 - - 3

Worcester Hampden I	t.	William W. Buck- ley of South- bridge, Demo- cratic.	Warren E. Tarbell of Brookfield, Republican.	All Others.	Worcester and Hampden District — Con.	William W. Buck- ley of South- bridge, Demo- cratic.	Warren E. Tarbell of Brockfield, Republican.	All Others.
Barre, Brimfield, Berlin, Bolton, Boylston, Brookfield, Charlton, Clinton, Dana, Dudley, Hampden, Hardwick, Harvard, Holden, Hubbardston, Lancaster, Leicester, Ludlow,		121 52 14 19 13 192 97 1,845 29 298 297 221 72 97 96 36 72 422	497 135 321 213 468 342 1,915 140 374 85 361 301 30 226 451 600 611	111111111111111111111111111111111111111	New Braintree, North Brookfield, Oakham, Palmer, Paxton, Petersham, Princeton, Rutland, Southbridge, Spencer, Sterling, Sturbridge, Wales, Warren, West Boylston, West Brookfield, Wilbraham, Total,	12 315 12 1,003 9 9 9 6 6 7 8 2,646 6 27 48 156 35 270 29 9 9	81 512 159 1,026 112 160 180 215 1,317 1,043 351 233 112 2529 405 257 287	22

Berkshire	Dist	rict.	William C. Moulton of Pittsfield, Republican.	All Others.	William C. Woul-Republican.  Republican.	All Others.
Adams,			1,796 269 233 923 48 89 215 26	1	North Adams,	1 - 6 - 8

Berkshire, Hampshire and Hampden District.		Leonard F. Hardy of Huntington, Republican.	All Others.	Berkshire, Hamp and Hampden Di — Con.	Leonard F. Hardy of Huntington, Republican.	All Others.		
Agawam,			787	1	Otis		94	_
Alford,			36	_	Peru,		27	-
Becket,			190	_	Richmond,		145	
Blandford,			139	_	Russell,		275	_
Chester,			222	_	Sandisfield,		68	_
Easthampton, .			1,796	-	Sheffield		294	_
Egremont,			134	_ :	Southampton, .		236	-
Granville,			159	_	Southwick,		267	-
Great Barrington,			1.216	-	Stockbridge,		466	_
Hinsdale,			186	-	Tolland,		31	-
Huntington,			344	_ '	Tyringham		83	-
Lee,			792	_	Washington,		54	-
Lenox,			667		West Springfield, .		2,528	-
Monterey,			73	_ '	West Stockbridge,		206	_
Montgomery,			41	-	Westfield,		3,289	2
Mount Washington,			24	- 1	Westhampton, .		105	_
New Marlborough,			147					
NORTHAMPTON, .			3,993	3	Total,		19,114	6

Franklin and H District	lamp t.	shi	re	Lynnan W. Griswold of Greenfield, Republican.	All Others.	Franklin a Distr		ire	Lyman W. Griswold of Greenfield, Republican.	All Others.
Amherst, Ashfield, Belehertown, Bernardston, Buckland, Charlemont, Chesterfield, Colrain, Conway, Cummington, Deerfield, Enfield,				1,584 166 375 192 287 205 121 360 170 153 416 235	60 9	Erving, Gill. Goshen, Granby, Greenfield, Greenwich, Hadley, Hatfield, Hawley, Heath, Leverett, Leyden,		 	175 191 64 155 3,379 105 313 301 68 60 101 82	5 - 4

### Senators — Concluded.

Franklin and Hampshire District — Con.	Lyman W. Griswold of Greenfield, Republican.	All Others.	Franklin and Hampshire District — Con.	Lyman W. Gris- wold of Green- field, Republi- can.	All Others.
Middlefield,	60		Shutesbury,	37	_
Monroe,	33	_	South Hadley,	1,545	-
Montague,	1,059	_	Sunderland,	203 1,147	-
Northfield,	435	6	Wominle	70	_
Orange,	1,491	-	Wendell,	53	
Pelham.	1112	_	Whately,	139	_
Plainfield,	102	_	Williamsburg,	429	1
Prescott,	69	_	Worthington,	135	_
Rowe,	67	_			
Shelburne	433	14	Total,	16,993	101

First Hampden District.	George D. Chamberlain of Spring- field, Republican.	All Others.	Second Hampden District.	Daniel A. Martin of Holyoke, Democratic.	John F. Shea of Holyoke, Re- publican.	All Others.
East Longmeadow, Longmeadow,	470 881	<u></u>	CHICOPEE,	2,274 7,313	3,103 6,920	1_
Springfield: — Wards 2, 3, 4, 5, 6, 7, 8,	17,855	72	Springfield: — Ward 1,	1,020	1,879	1
Total,	19,206	73	Total,	10,607	11,902	2

## Representatives in the General Court.

### County of Barnstable.

First District.	Edward C. Hinck- ley of Barnstable, Republican.	All Others.	Edward C. Hinek-ley of Barnstable, Republican.
Barnstable: —  Precinct 1,	172 83 511 104 141 65 139	- - - 2 1 -	Bourne — Con. Precinct B, 245 — Falmouth: — Precinct 1, 151 — Precinct 2, 701 — Mashpee, 45 — Sandwich, 313 —  Total, 3,119 3

Second District.	Richard H. Heffer of Dennis, Re- publican.	All Others.	Richard H. Hefter of Demnis, Republican.  All Others.
Chatham, Dennis:— Precinct 1, 2, 3, 4, 5, Harwich,	88 74 127 116 73 401	- - - 3	Yarmouth:— Precinct 1,

Thir	d Di	stric	Jerome S. Smith of Provincetown. Republican.				Third	Third District—Con.						
Orleans,						217 114 317	Truro — Con. Precinct 15, Wellfleet,	:		:	:		$\frac{54}{241}$	
Provincetown, Truro: — Precinct A,						528 48	Total, .						1,519	

### County of Berkshire.

First District.	James Tracy Pot- ter of North Adams, Repub- lican.	Second District.	John B. Locke of Williamstown.	George B. Waternau of Williamstown, Nomination Papers. William H. Woodliam H. Worlthand of North Adams, Republican.
Clarksburg,	220 49	Hancock, New Ashford,	$\frac{22}{20}$	15 61 5 9
North Adams: — Ward 3,	505 416 836 396	NORTH ADAMS:	280 $286$ $248$ $529$	42   415 45   276 36   212 375   215
Total,	2,464	Total,	1.385	518 1,188

Thir	rd D	istri	ct.		Elmer L. McCulloch of Adams, Republican.	All Others.	Elmer I. McCulletor Adams, Republican.	All Others.
Adams, . Cheshire,	:		:	:	1,974 254	2	Windsor,	1
Hinsdale, Peru,		:	:	:	172 27		Total, 2,499	3

Fourth District.					Lincoln Brecken- ridge of Pitts- field, Demo- cratic.	Charles R. Foote of Pittsfield, Re- publican.	James J. Hamilton of Pittsfield, Democratic.	John C. Marshall of Pittsfield, Re- publican.	Richard B. Mc-Carty of Pitts-field, Demo-cratic.	John Glenn Orr of Pittsfield, Re- publican.	
Lanesborough,					68	191	63	172	62	180	
Ward 1, Precinct	Α.				310	269	324	306	338	241	
1,	B.				403	359	396	356	413	321	
" 2, "	Ã.	Ċ			419	465	378	461	400	431	
11 5, 11	B.				455	641	381	595	409	588	
., 3, .,	A.				522	369	484	354	510	588 332 474	
" 3, "	B.				t 249	502	225	475	234	474	
" 4, "	Ă.				304	354	206	727	226	836	
4,	В.	Ċ			319	914	236	797	242	86	
5,	A,	Ċ	-		276	568	266	505	283	563	
5	B.	i.	-		281	567	260	537	301	537	
6,	A.				405	399	436	439	474	383	
" 6, "	В.				243	247	268	255	287	213	
7,	A,			Ċ	288	374	274	348	297	32	
7,	B,		:	÷	382	369	356	383	402	349	
Total, .					4,924	6,588	4,553	6,710	4,878	6,63	

#### County of Berkshire - Concluded.

Fift	John H. McAllister of Lee, Democratic.		Charles H. Shaylor of Lee, Republi- can.	John H. McAllister O Courtie.	Charles H. Shaylor of Lee, Republi- can.			
Becket, . Dalton, . Lee, . Lenox, . Monterey, Otis, .					69 508 753 505 31 20	170 778 495 516 56 87	Riehmond,       34         Tyringham,       34         Washington,       9         Total,       1,963	137 73 51 2,363

Sixth District.	Orlando C. Bid- well of Great Barrington, Re- publican.	All Others.	Sixth District — Con.	Orlando C. Bidwell of Great Barrington, Republican.	All Others.
Alford,	. 42 144 . 941	-	Sandisfield,	66 292 422 207	1 -
Mount Washington, New Marlborough,	. 316 . 25 . 151	-	Total,	2,606	1

#### County of Bristol.

First	ict.			Frederick A. Bartlett of North Attleborough, Independent.	William Plattner of North Attle- borough, Demo- cratic. Repub- lican.	George M. Worrall of Attleboro, Democratic. Re- publican.	All Others.	
ATTLEBORO: —  Ward I, Precinct A,  " I, " B, " 2, " 3, " 4, " 5, .  N orth Attleborough,			:	:	116 103 386 400 451 544 1,355	331 194 741 737 392 587 1,678	341 196 771 774 429 599 1,507	- - - 3 - -
Total,					3,355	4,660	4,617	3

### County of Bristol - Continued.

Second District.	Austin M. Sweet of Norton, Re- publican.	Robert Turner of Mansfield, Democratic.	All Others.	Third District.	Matthew A. Higgins of Taunton, Republican.	James E. Walsh of Taunton, Inde- pendent.
Easton: — Precinct 1,	172 726 305 1,350 607	15 347 18 234 75	1	TAUNTON: —  Ward 5, Precinct A,  " 5, " B,  " 7, " A,  " 8, " A,  " 8, " B,  Total,	486 383 351 115 472 356	219 238 276 93 196 124

Fourth District.	Thomas J. Morton of Taunton, Re- publican.	All Others.	Fourth District — Con.	Thomas J. Morton of Taunton, Re- publican.	All Others.
Raynham,	305 305 450 449	- - 1	TAUNTON — Con. Ward 4, Precinct A, 4, B, Total,	905 180 2,594	- 1

Fifth District.	Albert C. Goff of Rehoboth, Re- publican.	Fifth District — Con.	Albert C. Goff of Rehoboth, Re- publican.
Berkley, Dighton: — Precinct A,  " B, " C, Rehoboth, Seekonk: — Precinct 1, " 2,	177 192 132 147 347 204 336	TAUNTON: —  Ward I, Precinct A,  " 1, " B,  " 1, " C,  Total,	798 111 129 462 3,035

### County of Bristol - Continued.

Sixth Di	stric	t.		Walter F. Douglas of Acushnet, Re- publican.	All Others.	Walter F. Douglas of Acushnet, Republican.	All Others.
Acushnet, . Dartmouth, . Fairhaven: — Precinct 1, 2, .		:	:	383 767 1,290 257	2	Freetown: — 179 Precinct 1	

Seventh District.	Albert M. Bessette of New Bedford, Republican.	Louis Napoleon Blanchette of New Bedford, Labor Party.	D. Herbert Cook of New Bedford, Republican.	Joseph Harrison of New Bedford, Labor Party.	All Others.
New Bedford: —  Ward 1, Precinct 1, 2, 1, 3, 1, 4, 2, 5, 6, 2, 7, 2, 8, 2, 8, 2, 8, 3, 10, 3, 10, 3, 11, 3, 12,	1,057 824 614 614 409 508 731 676 598 799 613 628	337 408 387 267 193 169 238 141 100 67 91 52	677 527 331 368 242 295 564 627 484 750 620 610	299 389 298 152 163 211 321 190 131 98 118	1
Total,	8,071	2,450	6,095	2,483	1

Eighth District.	Laurence Cocking of New Bedford, Independent Labor Party.	Andrew P. Doyle of New Bedford, Republican.	John Joseph Foley, of New Bedford, Labor Party.	Armand A. Fortier of New Bedford, Labor Party.	Edgar Frank How- land of New Bed- ford, Republi- can.	Frederick D. Sowle of New Bedford, Republican.	James S. Whelan of New Bedford, Democratic.	All Others.
New Bedford: —  Ward 4, Precinct 13,  4, 14, 15,  4, 16,  5, 17,  5, 18,  5, 19,  6, 22,  6, 22,  6, 24,  6, 24,	56 19 48 69 52 80 62 62 60 113 246 85	665 550 686 760 540 710 554 803 468 631 567 678	93 48 65 61 79 91 83 76 123 313 118 377	70 23 40 39 45 59 63 47 125 293 89 364	648 545 672 774 512 711 599 796 330 432 387 615	639 540 687 789 461 639 580 805 282 437 356 683	130 78 123 105 142 206 127 147 240 298 209 155	- - - - - - - - - - - - - - - - - - -
Total,	. 1,381	7,612	1,527	1,257	7,021	6,898	1,960	1

### County of Bristol — Concluded.

Ninth District.	Robert Howard of Fall River, In- dependent.	Robert Howard o Fall River, In- dependent.  Robert L. Manley of Fall River Republican.		Ninth District — Con.	Robert Howard of Fall River, In- dependent.	Robert L. Manley of Fall River, Republican.	Isaac U. Wood of Fall River, Republican.
Fall River: — Ward 1, Precinct A, " 1, " B, " 1, " C, " 1, " D, " 2, " A, " 2, " B,	319 452 436 366 118 151	687 706 643 617 604 680	629 586 649 582 523 480	Fall River — Con. Ward 2, Precinct C, Westport: — Precinct A, B, Total,	288 24 17 2,171	707 201 246 5,091	726 208 298 4,681

Tenth District.	William S. Conroy of Fall River, Democratic. Edward F. Har- rington of Fall River, Demo- ratic	James Howarth of Fall River, Republican.	Tenth District — Con.	William S. Conroy of Fall River, Democratic.	Edward F. Harrington of Fall River, Democratic.	James Howarth, of Fall River, Republican.
Fall River: — Ward 3, Precinct A, 3, B, 4, B, 4, B, 4, C,	572 568 261 236 383 377 719 714 608 604	338 99 218 214 381	Fall River — Con. Ward 5, Precinct A, 5, B, Total,	385 568 3,496	353 547 3,399	319 157 1,726

Eleventh District.	James T. Bagshaw of Fall River, Republican. William C y r i I Crossley of Fall River. Republic	Ernest A. Laroeque of Fall River, Republican.	Eleventh District — Con.	James T. Bagshaw of Fall River, Republican.	William Cyril Crossley of Fall River, Republi- can.	Ernest A. Larocque of Fall River, Republican.
Fall River: —  Ward 6, Precinct A,  6, C,  7, A,  8, A,  8, B,  8, C,  9, A,	892 99 291 28 832 8	52 781 13 923 86 275 13 781 35 805 21 1,166 97 558	Fall River — Con.  Ward 9, Precinct B, 9, C, Somerset: —  Precinct 1, Swansea,  Total,	518 422 230 401 468 9,618	534 419 223 384 456 9,707	491 413 222 369 441 9,461

#### County of Dukes County.

First District.				William J. Look of Tisbury, Republican.	First I	Distr	ict —	· Con.		William J. Look of Tisbury, Republican.		
Edgartown,	:	:				71 248 38	Tisbury, West Tisbury,	:	:	:	:	310 106
Gosnold, Oak Bluffs,	:	:	:	:	:	43 245	Total, .					1,061

#### County of Essex.

	First District.  nesbury,								George L. Briggs of Amesbury, Republican.	James H. Ryan of Amesbury, In- dependent.	All Others.	
Amesbury, Merrimac,										2,304 697	845 52	-
Salisbury,					:	÷				425	40	
Total,									.  -	3,426	937	1

Second District.	Emma J. Foster of Haverhill, Liberal Labor.	Brad D. Harvey of Haverhill, Re- publican.	Third District.	Essex S. Abbott of Haverhill, Republican.	Richard F. Jordan of Haverhill, In- dependent.
HAVERHILL: —  Ward 1, Precinct 1,  " 2, " 1,  " 3, " 1  Total,	186 117 190 493	647 883 332 1,862	Haverhill: — Ward 4, Precinct 1,	703 446 1,051 315 1,125	193 219 346 296 241 1,295

### County of Essex — Continued.

Fourth District.	J. Bradford Davis of Haverhill, Re- publican.	Charles H. Morrill of Haverhill, Socialist.	George P. Webster of Boxford, Re- publican.	J. Bradford Davis of Haverhill, Republican.  Charles H. Morrill of Haverhill, Socialist.	of Boxfor publican.
Boxford: — Precinct 1,	78 82 392 377 91	9 4 144 153 127 332	88 77 397 351 170	HAVERHILL: — S40 502 757 757 1, 10,002 395 757 2, 1, 162 390 Total, 4420 2,813	449 390 945 1,033 4,091

Fifth District.	James C. Crombie of Lawrence, In- dependent.	Robert W. Dow of Methuen, Re- publican.	Richard A. Mc- Neice of Law- rence, Independ- ent.	William L. Sted- man of Methuen, Republican.	John Witzgall, Jr., of Lawrence, In- dependent.
Lawrence: — Ward, 1, Precinct 1,, 1,, 2,, 1,, 3,, 2,, 4,, 2,, 5,, 2,, 6,	287	560	426	482	446
	65	190	84	142	86
	229	531	287	491	361
	82	246	103	219	109
	178	371	256	297	272
	254	635	412	518	403
METHUEN: — Ward 1, 2, 3, 4, 5,	86	723	92	629	83
	72	866	60	730	85
	71	627	147	621	208
	34	401	38	343	32
	57	881	98	746	96
Total,	1,415	6,031	2,003	5,218	2,181

Sixth District.	Michael H. Jordan of La wrence, Democratic. William J. Walshe of Lawrence, Re- publican,	Seventh District.	Albert L. Kerr of Lawrence, Republican.	James E. Warren of Lawrence, Democratic.
Lawrence: —  Ward 3, Precinct 7, 3, 8, 3, 9, 4, 10, 4, 11, 4, 12,  Total,	265 264 198 143 834 246 180 186 528 322 751 278 2,756 1,439	Lawrence: — Ward 5, Precinct 13, 5, 14, 5, 15, Total,	697 781 597 2,075	517 704 600 1,821

#### County of Essex - Continued.

Eighth District.	David D. Daley of Lawrence, Dem- ocratic.	James Radcliffe of Lawrence, Re- publican.	Ninth District.	Charles E. Abbott of Andover, Re- publican.
Lawrence: — Ward 6, Precinct 16, 6, 18, 6, 19, Total,	598 756 498 461 2,313	605 307 286 680 1,878	Andover: — Precinct 1,	2,447 288 310 949 391 378 4,763

	Tent	h D	istri	ct.		Walter T. Creese of Danvers, Re- publican.	Eləvər	nth :	Distr	rict.	Henry F. Duggan of Peabody, Democratic.	James E. McVann of Peabody, Republican.
Danvers, Hamilton, Topsfield, Wenham, Total,						2,844 470 274 350 3,938	PEABODY: - Ward 1, 2, 3, 4, 5, 6, Total,				 276 513 417 508 336 350 2,400	550 343 485 175 521 738

Twelfth District.	Edward M. Ago of	Mial W. Chase of	Albert W. Clark of	Charles B. Froth-	John Hayes of	Charles A. Wilson
	Lynn, Independ-	Lynn, Republi-	Lynn, Independ-	ingham of Lynn,	Lynn, Demo-	of Lynn, Demo-
	ent Labor Party.	can.	ent Labor Party.	Republican.	cratic.	cratic.
Lynn: —  Ward 2, Precinct 1,	62 50 70 123 75 123 80	879 624 155 404 732 888 409	93 64 67 141 93 155 81	799 588 106 373 656 821 373 3,716	179 162 150 293 448 529 284 2,045	165 118 155 275 272 323 183

County of Essex - Continued.

Thirteenth District.	John P. Carroll of Lynn, Independ- ent Labor Party. Democratic.	Michael H. Cotter of Lynn, Inde- pendent.	Vernon W. Evans of Saugus, Re- publican.	Tony A. Garofano of Lynn, Demo- cratic.	Charles F. Haw- thorne of Lynn, Republican.	Daniel J. Hayden of Lynn, Demo- cratic.	Fred A. Hutchinson of Lynn, Republican.
Nard 1,	172	67	842	232	780	197	872
	438	131	353	469	334	386	360
	837	243	384	751	367	669	367
	497	151	554	540	514	486	603
	590	182	288	623	277	574	295
	758	235	95	690	90	654	89
	383	86	474	453	386	507	451
	241	100	316	293	254	354	278
Lynnfield: — Precinct 1,	17	6	221	25	195	29	201
	40	14	159	57	149	66	138
Saugus: — Precinct 1,	85	39	590	143	463	121	491
	96	39	854	241	667	160	686
	83	34	606	183	383	119	377
	57	24	361	114	281	78	285
	67	37	221	78	151	73	146
Total,	4,361	1,388	6,318	4,892	5,291	4,473	5,639

Fourteenth District.	Peter L. Agnew of Lynn, Independ- ent Labor Party.	Charles H. Annis of Lynn, Repub- lican.	William A. Bullock of Lynn, Inde- pendent Labor Party.	Joseph S. Daven- port of Lynn, Progressive In- dependent.	Michael H. Leonard of Lynn, Independent Labor Party.	George H. Newhall of Lynn, Repub- lican.	Frank L. O'Reilly of Lynn, Demo- cratic.	Harry E. Pinkham of Lynn, Republican.	Thomas M. Ray of Lynn, Demo- cratic.	William R. Salter of Lynn, Inde- pendent.
Lynn:—  Ward 3, Precinct 1,  " 3, " 2,  " 3, " 3,  " 3, " 4,  " 3, " 5,  " 3, " 6,  " 4, " 1,  " 4, " 2,  " 4, " 3,  " 4, " 4,  " 4, " 4,  " 4, " 4,  " 4, " 5,  Nahant,	219 154	956 787 504 771 590 499 998 490 278 507 354 391	68 77 88 65 87 50 91 101 79 119 79 25	25 43 49 76 65 261 52 22 15 41 16	38 53 92 80 90 56 104 113 116 80 21	1,014 839 454 754 701 616 1,138 524 307 564 400 404	146 156 334 206 137 122 214 210 137 262 217 89	939 743 372 688 577 553 907 489 261 470 325 351	308 292 535 362 79 226 343 368 284 394 391 141	91 87 145 136 103 113 166 136 136 136 119 56
Total,	1,808	7,125	929	683	1,006	7,715	2,230	6,675	3,723	1,392

### County of Essex — Continued.

Fifteenth District.	James D. Bentley of Swampscott, Republican.	Sixteenth District.	Simeon E. Coffin of Marblehead, Independent. Democratic.	Fred R. Cooksey of Marblehead, Republican.
Salem: — Ward 3, Precinct 5,	$ \begin{array}{r} 401 \\ 419 \\ 2,773 \\ \hline 3,593 \end{array} $	Marblehead,	1,087	2,004

Seventeenth District.	Chauncey Pepin of Salem, Re- publican.	John F. Sweeney of Salem, Demo- cratic.	Eighteenth District.	George J. Bates of Salem, Republi- can.
Salem: — Ward 1, Precinct 1,	319 287 936 1,732 3,274	188 216 84 278 766	SALEM: — Ward 2, Precinct 3,	897 754 683 573 1,006 877 4,790

Nineteenth District.	James A. Torrey of Beverly, Re- publican.	All Others.	Twentieth District.	Joseph E. Herrick of Beverly, Re- publican.	All Others.
Beverly:— Ward I, Precinct 1,	533 677 834 759 1,026	- - 4 10 8	Beverly: — Ward 4, Precinct 1, 4, 2, 6,	752 684 438 405 773	5 11 1 - 1 18

### County of Essex — Concluded.

Twenty-first District.	James R. Pringle of Gloucester, Independent Progressive.	John Thomas of Gloucester, Republican.	All Others.	Twenty-second District.	Walter S. Hale of Rockport, Re- publican.
GLOUCESTER: —  Ward 3, Precinct 1,  '' 4, '' 1,  '' 6, '' 1,  '' 6, '' 2,  '' 8, '' 2,  '' 8, '' 3,  Total,	161 99 182 123 40 6 46 28	511 342 784 467 290 77 197 139	1	GLOUCESTER: —  Ward 1, Precinet 1,	678 642 303 255 792 2,670

Twenty-third District.	Charles G. Hull of Ipswich, Republican.	All Others.	Twenty-fourth District.	Frank M. Kelley of Newburyport, Republican.
Ipswich, Newbury: — Precinct 1, 2, Newburyport: — Ward 6, Precinct 1, Rowley, West Newbury, Total,	1,023 268 238 669 340 373 2,911	27 - - - 3 - 30	Newburyport: — Ward 1, Precinct 1,	628 723 520 522 645 3,038

#### County of Franklin.

First District.	Walter H. Kemp of Colrain, Re- publican.	All Others.	First District — Con.	Walter H. Kemp of Colrain, Re- publican.	All Others.
Ashfield, Buckland, Charlemont, Colrain, Conway, Hawley, Heath,	174 332 205 405 160 67 65	-	Monroe, Rowe, Shelburne, Whately, Total,	33 69 495 137 2,142	1

## $Representatives\ in\ the\ General\ Court -- {\bf Continued}.$

#### County of Franklin - Concluded.

	Se	cond	l Dis	trict	•			Herman E. Keller of Greenfield Socialist.	George K. Pond of Greenfield Republican.	All Others.
Greenfield,								354	3,180	1
Total,							. [	354	3,180	1

Third District.	Fred C. Haigis of Montague, Dem- ocratic. Repub- lican.	All Others.	Third District — Con.	Fred C. Haigis of Montague, Democratic. Repub-	All Others.
Bernardston, Deerfield: —	141	-	Leyden,	72	-
Precinct A.	197	-	Precinct 1,	1,042	1
" B,	181	- 1	. 2,	163	-
Gill: —			0,	162	-
Precinct 1, .	116 70	1 -	Sunderland,	189	1
	85		Total,	2,418	2

Fourth District.	George L. Thompson of Northfield, Independent.	Charles S. Warner of Northfield, Republican.	All Others.	Fourth District Con.	George L. Thompson of North-field, Independent.	Charles S. Warner of Northfield, Republican.	All Others.
Erving: — Precinet 1, 2, New Salem, Northfield, Orange,	. 16 . 33 . 13 . 299 . 224	89 52 117 221 1,408	- - - 11	Shutesbury,	13 22 16 636	27 56 42 2,012	- - - 11

#### County of Hampden.

First District.	Omer E. Bradway of Monson, Re- publican.	Daniel W. O'Con- nor of Palmer, Democratic.	First District — Con.	Omer E. Bradway of Monson, Re- publican.	Daniel W. O'Connor of Palmer, Democratic.
Brimfield, Holland, Monson, Palmer:— Precinct A, B,	154 35 756 521 99	38 5 467 577 283	Palmer — Con. Precinct C, D, Wales, Total,	156 102 129 1,952	295 166 24 1,855

Second District.	Herbert L. Miller of Southwick, Republican. Frederick A. War-	ren of Wilbraham, Republican.  All Others.	Second District — Con.	Herbert L. Miller of Southwick, Republican.	Frederick A. Warren of Wilbraham, Republican.	All Others.
Agawam: —			Montgomery,	42	32	2
Precinct A,	204	154 -	Russell,	251	189	_
" B,	219	158 -	Doutilivier,	281	211	-
Blandford,	325	273		31	23	-
Ol	141	114 -	ii west opinghera.			
East Longmeadon	209	168	Precinct A,	503	453	_
Granville,	446 157	406	" B,	1,090	944	_
Hampden,	83	121   -		734	620	
Longmeadow.	825	705	Wilbraham,	278	302	1
Ludlow,	604	656	Total,	6,423	5,606	4

Third District.	William H. Grady of Springfield, Republican. Democratic.	John Mitchell of Springfield, Republican, Democratic.	Third District — Con.	William H. Grady of Springfield, Republican. Democratic.	John Mitchell of Springfield, Re- publican. Dem- ocratic.
Springfield: — Ward 1, Precinct A,	546 615 524 465 380 368	524 596 528 474 411 363	Springfield Con. Ward 2, Precinct C, 2, D, 2, E, Total,	342 483 556 4,279	331 478 551 4,256

### County of Hampden — Continued.

Fourth District.	Julius F. Carman of Springfield, Republican.	Merle D. Graves of Springfield, Republican.	James L. Provost of Springfield, Democratic.	Edward J. Ryan of Springfield, Democratic.	All Others.
Springfield: —  Ward 3, Precinct A, B, .	229 448 451 436 345 393 972 769 724 556 779 1,111	201 407 417 342 262 341 961 738 648 523 736 1,026	58 116 114 108 125 142 113 92 161 127 139 145	70 160 110 134 117 182 146 117 182 165 202 179	1
Total,	7,213	6,602	1,440	1,764	1

Fifth District.	d S on	Arthur E. Little- field of Spring- field, Republi- can.	Sixth District.	Conrad Faber of Springfield, Democratic.	C. Wesley Hale of Springfield, Republican.	All Others.
SPRINGFIELD: —  Ward 4, Precinct A,	322 454 423 304 1,503	697 508 426 677 2,308	Springfield: —  Ward 5, Precinct A, 5, B, 5, C, 5, D, Total,	285 87 75 204 651	633 820 786 852 3,091	1

Seventh District.	Samuel F. Brown of Springfield, Republican.	Jarvis M. Edwards of Springfield, Democratic.	All Others.	Eighth District.	John D. O'Connor of Chicopee, Democratic.	Leo P. Senecal of Chicopee, Republican.	All Others.
Springfield: —  Ward 8, Precinct A,  " 8, " B,  " 8, " C,  " 8, " E,  " 8, " F,  Total,	365 633 676 958 528 368 3,528	149 162 243 216 199 130	1 1 - 2	CHICOPEE: —  Ward I,	208 375 96 204 208 558 463 143 51 2,306	147 475 290 553 208 660 147 768 208	1

### County of Hampdon - Concluded.

Ninth District.	Hugh J. Lacey of Holyoke, Dem- ocratic.	Tenth District.	Lawrence F. Dowd of Holyoke, Re- publican. Dem- ocratic
IOLYOKE: — Ward 1, Precinct A,	463 633 483 394 208 400	HOLYOKE: —  Ward 3, Precinct A,	669 553 579 668 742 929
Total,	2,581	Total,	4,140

Eleventh District.	John A. Callahan of Holyoke, Re- publican.	James F. Sweeney of Holyoke, Democratic.	Twelfth District.	Louis L. Keefe of Westfield, Dem- ocratic.	Dexter A. Snow of Westfield, Re- publican.
HOLYOKE: —  Ward 5, Precinct A,	211 293 793 387 477 531 2,692	662 709 402 338 465 515	Westfield,	1,698	2,760

#### County of Hampshire.

First District.	Charles 1. Dunker Of Northampton, Democratic. William Grant of Northampton, Republican.	First District — Con.	Charles T. Bunker of Northampton, Democratic. William Grant of Northampton, Republican.
Northampton: — Ward 1,	283 514 292 757 301 743 216 617 306 422	Northampton—Con. Ward 6,	362 389 146 323 1,906 3,765

#### County of Hampshire - Concluded.

Second D	istrict	t.	Frank E. Lynnan of Easthampton, Republican.	All Others.	Second District Con.	Frank E. Lyman of Easthampton, Republican.	All Others.
Easthampton, Goshen, Huntington, Middlefield,			 125 144 1,917 61 271 62 99 244	- 1 - - - - -	Westhampton, Williamsburg: — Precinct A,	108 255 162 137 3,585	1 2

Third District.	Henry E. Paige of Amherst, Re- publican.	All Others.	Fourth District.	Roland D. Sawyer of Ware, Demo- cratic.	Fred D. Walker of Belchertown, Republican.
Amherst, Hadley, Hatfield, South Hadley:—	1,675 314 299		Belchertown, Enfield, Granby, Green wich,	272 91 42 49	246 174 127 72
Precinct A, B, Total,	1,121 419 3,828	- 1	Pelham: — Precinct 1, 2, 2, 2, 2, 2, 2, 2, 2, 2, 2, 2, 2, 2,	49 13 13 1,591	53 15 71 473
			Total,	2,120	1,231

#### County of Middlesex.

First District.	James H. Kelleher of Cambridge, Democratic.	First District — Con.	James H. Kelleher of Cambridge, Democratie.
CAMBRIDGE: — Ward 1, Precinct 1,	192 279 329 237 164	CAMBRIDGE — Con.  Ward 3, Precinct 2,	164 246 246 246

Second District.	James E. Curry of Cambridge, Democratic.	Thomas A. Glen- non of Cam- bridge, Demo- cratic.	Clarence P. Kidder of Cambridge, Republican.	Julius Meyers of Cambridge, Republican.	James A. Mont-gomery of Cambridge, Demo- cratic.	Ralph R. Stratton of Cambridge, Republican.
CAMBRIDGE:— Ward 4, Precinct 1, 4, 2, 4, 3, 4, 4, 5, 1, 5, 2, 5, 4, 6, 1, 6, 2, 6, 4, 6, 4, 6, 4, 6, 4, 7, 1, 7, 2, 7, 3, 7, 4, 7, 1, 7, 3, 7, 4, 7, 1, 7, 4, 7, 3, 7, 4, 7, 4,	136	131	54	52	139	48
	393	347	169	166	380	166
	262	233	184	184	240	192
	337	301	322	300	318	316
	452	372	130	124	402	151
	432	363	220	190	405	239
	601	470	655	620	571	689
	240	203	746	668	270	729
	163	146	209	200	155	195
	212	221	432	434	243	437
	354	352	348	330	329	327
	280	292	654	612	231	606
	300	275	423	430	290	414
	310	283	321	325	279	296
	179	153	738	664	163	670
	287	262	347	351	253	378

CAMBRIDGE: — Ward 8, Precinct 1, 89	Thir	d Di	strict	<b>t.</b>	George W. Angus of Cambridge, In dependent Candidate.	Arthur E. Beane of Cambridge, Republican.	Francis J. Facey of Cambridge, Democratic.	Louis L. Green of Cambridge, Republican.	John A. Kelleher of Cambridge, Democratic.	James J. McDon- ald, Jr., of Cam- bridge, Demo- cratic.	Arthur K. Reading of Cambridge, Republican.
11, 2, 60 315 571 309 679 489 11, 3, 42 222 443 237 529 399	Ward 8, P " 8, " 8, " 9, " 9, " 10, " 10, " 11, " 11,	recin	2, 3, 1, 2, 3, 4, 1, 2, 3, 1, 2,		79 42 80 66 86 52 72 50 38 85 60	965 166 1,161 706 681 162 946 802 265 607 315	227 365 220 311 352 262 189 165 369 431 571	921 181 1,059 701 616 150 896 761 249 566 309	250 380 220 290 377 270 243 170 409 439 679	226 367 207 277 308 238 161 145 355 364 489	704 929 141 1,065 677 651 154 896 767 245 583 308 246

# $Representatives\ in\ the\ General\ Court -- {\bf Continued.}$

Fourth District.	John C. Brimble- com of Newton, Republican.	Bernard Early of Newton, Repub- lican.	Algernon W. Mc-Carthy of New-ton, Democratic	Abbott B. Rice of Newton, Repub- lican.	All Others.
Newton: —  Ward 1, Precinct 1,	143 624 855 1,076 86 763 788 1,136 100 394 1,173 555 1,033 645 385	181 674 864 1,064 1,21 835 794 1,177 119 418 1,219 575 1,007 703 411 1,347	285 342 242 242 2172 272 619 153 420 65 188 263 78 264 165 78	168 625 864 1,046 100 790 793 1,121 97 390 1,184 555 1,138 719 375 1,304	
Total,	11,069	11,599	3,940	11,269	9
Fifth District.		Albert W. Bullock of Waltham, Re- publican.	John J. Burns of Waltham, Dem- ocratic.	George G. Moyse of Waltham, Re- publican.	Edward J. Ten- anty of Waltham, Democratic.

Fifth	Distrie	ct.		Albert W. Bulloch of Waltham, Re publican.	John J. Burns o Waltham, Dem- ocratic.	George G. Moys of Waltham, Re publican.	Edward J. Ten anty of Walthan Democratic.
Waltham: — Ward 1, Precinct 1, " 1, " 2, " 2, " 3, Precinct 1, " 3, " 2, " 5, " 6, Precinct 1, " 6, " 2, " 7,  Total,				692 524 695 89 219 851 803 1,050 706 184	367 103 333 303 190 329 241 159 48 368	700 508 668 101 218 791 788 1,036 691 192	289 74 231 232 153 237 168 131 351

Sixth L	Sixth District.				Jeremiah J. Healy of Natick, Dem- ocratic.	Seventh District.	Edgar A. Bowers of Framingham, Republican.	Maxham E. Nasl of Framingham Independen Democratic	
Natick: — Precinct 1, 2, . Total, .	:			2,068 178 2,246	1,970 324 2,294	Framingham: — Precinct 1,	640 326 1,522 578 437 3,503	163 189 552 227 172 1,303	

E	ligh	th D	istri	ct.		William P. Kings- bury of Hollis- ton, Republican.	Ninth District.	William H. Han- nagan of Marl- borough, Demo- cratic.	William Thomas Pine of Marl- borough, Republican.
Ashland, Holliston, Hopkinton, Sherborn, Total,	:					522 755 521 327 2,125	Marlborough: —  Ward 1,	429 587 446 378 340 413 394 2,987	377 172 281 394 408 323 418

Tenth District.	Frederick P. Glazier of Hudson, Republican.	William A. Pierson of Hudson, Dem- ocratic.	Tenth District - Con.	Frederick P. Glazier of Hudson, Republican.	William A. Piersor of Hudson, Dem ocratic.	
Boxborough,	. 50 1,390	42 890	Stow,	285	64	
Maynard,	. 802	574	Total,	2,527	1,570	

Eleventh District.	Alfred W. Hartford of Westford, Re- publican.	All Others.	All Others.
Acton: — Precinct 1,	177 231 264 382 143 774 455 89 81	-	Littleton, 373 - Tyngsborough, 293 - Westford: - Precinct 1, 255 2 2, 112 3, 72 4, 96 - Total, 3,797 2

# $Representatives\ in\ the\ General\ Court -- {\bf Continued.}$

Twelfth I	Distr	ict.	Howard B. White of Ayer, Republican.	All Others.	Twelfth Distric	ct — Con.	Howard B. White of Ayer, Repub- lican.	All Others.
		:	183 615 94 612 328 303	- 5 - -	Shirley: — Precinct A, " B, Townsend, . Total, .		85 284 401 2,905	- 1 6

Thirteenth District.	George Albree of Concord, Citi- zens.	Benjamin Loring Young of West- ton, Republican.	Thirteenth District — Con.	George Albree of Concord, Citi- zens.	Benjamin Loring Young of Wes- ton, Republican.
Concord: — Precinct 1,	354 84 42 39	947 567 331 329	Wayland: — Precinct 1,	38 49 10 616	280 315 872 3,641

	Four	rteen	th I	Distri	ict.		Owen E. Brennen of Lowell, Dem- ocratic.	John H. Eacrett of Lowell, Re- publican.	Harry W. Leavitt of Lowell, Re- publican.	Charles H. Slowey of Lowell, Dem- ocratic.
Lowell: — Ward I, P: " 1, " 2, " 2, " 2, " 9, " 9, " 9, " 9,	recino	et 1, 2, 3, 1, 2, 3, 1, 2, 3, 4,					243 426 319 173 252 423 494 422 884 115	225 515 377 158 92 95 399 506 353 209 2,929	192 481 350 158 88 115 412 500 358 284 2,938	253 509 570 178 264 456 507 414 750 94

	Fift	eenth	ı Dis	strict	;.		Henry Achin, Jr., of Lowell, Re- publican.	Adelard Berard of Lowell, Republican.	Victor Francis Jewett of Lowell, Republican.	Clinton P. Tuttle of Lowell, Inde- pendent.
OWELL: — Ward 3, I 3, 3, 6, 6, 7, 7, 7, 7, 8, 8, 8, 8,	Precin	ct 1, 2, 3, 1, 2, 3, 1, 2, 3, 1, 2, 3, 1, 2, 3, 1, 2, 3,					630 691 1,000 1,057 364 842 707 418 976 1,183 885 406	640 663 910 983 322 780 656 392 922 1,021 843 352	609 674 1,010 904 331 692 666 376 875 1,161 938 379	217 289 321 162 248 196 286 330 248 498 416 283
Total,						.  -	9,159	8,484	8,615	3,494

Sixteenth District.	Thomas J. Corbett of Lowell, Dem- ocratic.	Seventeenth District.	f Burli cepublic M. M. I II of B n, In
Lowell: — Ward 4, Precinct 1,	343 500 590 278 357 654 2,722	Billerica: — Precinct 1	471 87 418 120 178 89 667 114 339 15 439 60 539 101 3,051 586

E	ight	teent	h Di	istric	t.			William J. Farrell of Woburn, Dem- ocratic.	George L. Flint of Reading, Demo- cratic.	Samuel W. Men- dum of Woburn, Republican.	Walter S. Parker of Reading, Re- publican.
Reading, Stoneham, WOBURN: —	:	:	:		:	:	:	286 620	428 529	1,969 1,737	2,335 1,734
Ward 1, " 2, " 3, " 4,	:	:				:	:	582 455 454 366	430 362 317 264	408 507 474 558	313 418 391 471
5, 6, 7,	:	:	:	:	:	:	:	226 158 112	161 109 93	190 553 188	146 464 160
Total,		٠						3,259	2,693	6,584	6,432

		Ni	netee	enth	Dist	rict.						Edward T. Clothey of Wakefield, Democratic.	Loring P. Jordan of Wakefield, Re- publican.
Wakefield: – Precinct 1,										:		628 66	1,530 641
" 3,	:	:	:	:	:	:	:	:	:	÷	:	406	687
Total,											.	1,100	2,858

Twentieth District.	James B. Brown of Everett, Re- publican.	William W. Cahill of Everett, Democratic.	Joseph L. Larson of Everett, Re- publican.	Twentieth District — Con.	James B. Brown of Everett, Re- publican.	William W. Cahill of Everett, Democratic.	Joseph L. Larson of Everett, Re- publican.
EVERETT: —  Ward 1,	409 688 529 1,043 934 1,064	229 189 157 293 224 340	390 550 445 918 829 942	EVERETT — Con.  Ward 5,	692 824 512 6,695	220 167 252 2,071	598 725 450 5,847

Twenty-first District.	Elbridge G. Davis of Malden, Re- publican.	Lloyd Makepeace of Malden, Re- publican.	George Louis Rich- ards of Malden, Republican.	Susan E. Stevens of Malden, Citi- zen's Independ- ent Candidate.	Frederick Lyons of Malden.	All Others.
MALDEN: —  Ward 1, Precinct 1,  " 1, " 2,  " 2, " 1,  " 2, " 1,  " 3, " 1,  " 3, " 2,  " 4, " 1,  " 4, " 1,  " 5, " 1,  " 6, " 1,  " 6, " 1,  " 7, " 2,  " Total,	1,226 532 536 321 1,162 757 631 622 1,108 647 1,006 498 582 282	1,191 540 657 411 1,131 773 614 602 1,076 621 896 488 536 270	1,216 534 527 341 1,150 761 644 628 1,094 654 948 497 554 259	204 78 53 36 201 135 175 111 191 151 254 121 138 95	8 2 13 13 8 - 1 1 5 5 5 5 19 24 4 30 10 6	1

# $Representatives\ in\ the\ General\ Court -- {\bf Continued}.$

Twenty-second District.	Harry C. Woodill of Melrose, Republican.	Twenty-second District — Con.	Harry C. Woodill of Melrose, Republican.
Melrose: —  Ward 1, 3, Precinct 1,	997 1,076 466 357 832 701	Melrose — Con. Ward 6,	863 533 108 5,933

Twent	y-thir	rd I	Distr	ict.		William J. Bell of Somerville, Re- publican.	Harvey E. Frost of Somerville, Republican.	Patrick Henry Ryan of Somer- ville, Independ- ent.	Walter H. Snow of Somerville, Re- publican.
SOMERVILLE: — Ward 1, Precine 1, 1, 3, 4, 5, 5, 5,	t 1, 2, 3, 4, 1, 2, 1, 2, 1, 2, 3,					740 568 202 38 1,025 830 986 953 1,392 899 574	719 568 215 39 995 843 938 882 1,282 858 491	249 146 81 99 242 249 210 177 227 223 386	678 521 193 37 966 782 888 864 1,273 817 448
Total, .						8,207	7,830	2,289	7,467

Twenty-fourth District.	E. Agnes Blood of Somerville, Dem- ocratic.	Warren C. Daggett of Somerville, Republican.	Peter F. Donnelly of Somerville, Democratic.	Wilbur F. Lewis of Somerville, Republican.	John M. Woods of Somerville, Republican.
OMERVILLE: — Ward 2, Precinct 1,	315 637 279 367 285 226 254 177 281 322 227 121	108 409 152 603 654 765 1,046 1,054 1,053 1,103 983 749	283 588 217 305 238 149 202 128 179 204 180 80	265 84 543 579 711 967 1,022 1,080 1,093 880 730	93 359 130 623 635 742 1,004 1,038 1,070 1,066 852 739
Total,	3,491	8,679	2,753	8,014	8,351

## $Representatives\ in\ the\ General\ Court -- {\bf Continued}.$

Twenty-fifth District.	Richard B. Coolidge of Medford, Republican.	James H. Jones of Medford, Demo- cratic.	Twenty-fifth District —	Richard B. Coolidge of Medford, Republican.	James H. Jones of Medford, Demo- cratic.
Medford: — Ward 3, Precinct 1,	966 152	175 46	Winchester,	2,964 4,082	618 839

Twenty-sixth District.	John T. Carroll of Medford, Demo- cratic.	Thomas D. Collins of Medford, Republican.	Richard D. Crock- well of Medford, Republican.	John T. Carroll of Medford, Demoratic.  Thomas D. Collins of Medford, Republican.  Richard D. Crock-Well of Medford, Republican.
Medford: —  Ward 1,	570 420 342 295 274 261	832 905 482 541 678 918	739 906 587 534 576 722	$ \begin{array}{c ccccccccccccccccccccccccccccccccccc$

Twenty-seventh District.	Charles C. Warren of Arlington, Re- publican.	All Others.	Twenty-eighth District.	Guy L. Wey- mouth of Bel- mont, Repub- lican.	All Others.
Arlington: — Precinct 1,	3,929 1,578 5,507	3	Belmont: — Precinct 1,	750 1,164 1,307 1,789 5,010	1 - -

#### County of Middlesex — Concluded.

Twenty-ninth District.									P. Sarsfield Cumniff of Water-town, Citizens', Democratic.	George H. Dale of Watertown, Ro publican,		
atertown: - Precinct 1,	-										370	779
Precinct 1,	٠			٠					:		523	576
3.	•		•								442	928
" 4,											818	491
14 5,											649	600
" 6,											695	580
Total,										.	3,497	3,954

#### County of Nantucket.

			F	irst :	Dist	rict.				Arthur W. Jones of Nantucket, Republican.
Nantucket,										706
Total,										706

#### County of Norfolk.

First District.	Samuel H. Wragg of Needham, Republican.	Second District.	Erland F. Fish of Brookline, Re- publican.	Renton Whidden of Brookline, Re- publican.
Dedham: — Precinct 1,	1,091 184 575 690 2,145 4,685	Brookline: — Precinct 1,	1,608 1,662 1,354 695 732 965 1,696 1,676 920	1,517 1,558 1,257 607 652 904 1,621 1,545 870

### County of Norfolk — Continued.

Third District.	Russell T. Bates of Quincy, Re- publican.	John J. Cusick of Quincy, Demo- cratic.	Allan R. McDon- ald of Quincy, Republican.	John R. Nelson of Quincy, Repub- lican.	Temple A. Winsloe of Quincy, Inde- pendent.	
Quincy: —  Ward 1, Precinct 1, 2, 2, 2, 2, 3, 1, 2, 4, 1, 4, 2, 5, 1, 5, 1, 5, 2, 6, 1, 6, 2, Total,	892	183	680	635	256	
	1,181	306	1,016	908	402	
	379	167	294	233	191	
	576	217	404	338	321	
	735	204	556	437	435	
	423	64	327	220	270	
	346	263	203	97	479	
	317	157	192	151	328	
	1,289	113	1,248	1,143	227	
	1,456	224	1,440	1,216	337	
	699	224	555	655	393	
	643	221	549	482	286	

Fourth District.						Talbot Aldrich of Canton, Republican.	Fifth District.  Prince H. Tirrell of Weymouth,	Republican. All Others.
Canton, . Milton, . Westwood: — Precinct 1, 2, Total,	:	:	:	:	:	 1,235 3,047 200 201 4,683		26

Sixth District.	Allen Lawson of Braintree, Republican.	Sixth District — Con.	Allen Lawson of Braintree, Re publican.
Avon,	386 921	Holbrook: — Precinct 1,	580 199
" 2,	1,032 848	Total;	3,966

### County of Norfolk — Concluded.

Seventh District.	Matthew Meade of Stoughton, Democratic. Walter F. Stephens of Randolph, Republican.	Eighth District.	Frederic W. King- man of Walpole. Republican.	All Others.
Randolph,	677 1,077 272 640 1,176 1,203 2,125 2,920	Norwood, Walpole: Precinct 1,	2,404 950 321 3,675	3 3

1	Nint	h D	istrio	et.		John H. Faulk of Dover, Repub- lican.	Tenth District.	Jacob F. Geb of Franklin, Re- publican.	All Others.
Dover, Medfield, Medway, Millis, Norfolk, Wellesley:—Precinct 1 2 3		:			 	274 513 586 334 221 873 795 313	Bellingham, Foxborough, Franklin, Plainville, Wrentham, Total,	274 916 1,456 412 436 3,494	17 - 17

#### County of Plymouth.

First District.											Daniel J. Marshall of Plymouth, Democratic.	Alfred P. Richards of Plymouth, Republican.	
Plymouth,								,				525	2,237
Total,											.	525	2,237

### County of Plymouth — Continued.

Secon	Ernest H. Sparrell of Norwell, Republican.				est H. Spar Norwell, Iblican.	All Others.	Third District.	Walter Shuebruk of Cohasset, Re- publican.	All Others.	
Duxbury, Marshfield, Norwell, Pembroke, Scituate,					441 479 423 278 834	1 2 1 -	Cohasset (Norfolk Co.), Hingham, Hull, Total,	870 1,482 459 2,811	7	
Total,					2,455	4				

Fourth District.											William H. Mc-Carthy of Rock-land, Demo-cratic.	Arthur C. Samp son of Hanson Republican.		
Hanover, Hanson,			:	:						:		76 68	571 424	
Rockland: — Precinct 1,								:	:				768 716	580 743
Total,													1,628	2,318

Fifth District.								Alfred W. Chapman of Whitman, Socialist.	Frank N. Coulson of Whitman, Re- publican.	C. Waldo Dyer of Whitman, For Jitney Competi- tion.	Maurice F. Greaney of Whitman, Democratic.
Abington: — Precinct 1, 2, Whitman,								20 23 79	513 496 1,417	22 23 175	313 317 1,278
Total,								122	2,426	220	1,908

#### County of Plymouth — Continued.

Sixth Dis	stric	t.	Frank E. Barrows of Carver, Re- publican.	All Others.	Seventh District.	
Carver, Lakeville, . Marion, Mattapoisett,			184 234 314 431	1 - -	Halifax,	126 510 105 1,870
Rochester, Wareham, Total,			$\frac{163}{781}$ 2,107	1 2	Plympton, 2,	2,734

Eighth District.	John H. Ball of Bridgewater, Democratic.	George M. Webber of East Bridge- water, Republi- can.	Ninth District.	Charles R. Hill-berg of Brockton, Republican.	Maurice W. Nathan of Brockton, Democratic.
Bridgewater, East Bridgewater, West Bridgewater, Total,	984	855 860 599 2,314	Brockton: —  Ward 3, Precinct A,  " 3, " B,  " 4, " C,  " 4, " A,  Total,	743 966 950 269 812 3,740	290 147 93 537 257

Tenth District.	Herbert A. Bart- lett of Brockton, Republican.	E. Gerry Brown of Brockton, Dem- ocratie.	Ezra W. Clark of Brockton, Republican.	James T. Early of Brockton, Dem- ocratic.	Ivar Hollertz of Brockton, So- cialist.	Max E. Kruger of Brockton, So- cialist.
BROCKTON: —  Ward 1, Precinct A,	532 746 745 444 482 444 274 440	334 296 284 257 429 437 385 328	525 768 747 454 465 433 271 413	301 248 255 271 522 534 447 316	27 27 19 28 20 15 90 52	22 11 15 22 4 15 87 44
Total,	4,107	2,750	4,076	2,894	278	220

# $Representatives\ in\ the\ General\ Court -- {\bf Continued.}$

#### County of Plymouth — Concluded.

Eleventh District.	Walter J. Burke of Brockton, Democratic.	Frank W. Eaton of Brockton, Republican.	Dennis F. Reagan of Brockton, So- cialist.	Eleventh District — Con.	Walter J. Burke of Brockton, Dem- ocratic.	Frank W. Eaton of Brockton, Republican.	Dennis F. Reagan of Brockton, So- cialist.
Brockton: — Ward 6, Precinct A, " 6, " B, 6, " C, 7, " A,	490 482 294 334	276 262 562 733	37 90 40 34	Brockton — Con. Ward 7, Precinct B, 7, C, Total,	261 451 2,312	592 634 3,059	45 51 297

#### County of Suffolk.

First I	istric	t.	Edward J. Caton . of Boston, Independent.	Edward J. Cox of Boston, Repub- lican.	Thomas J. Giblin of Boston, Inde- pendent.	John P. Holland of Boston, Dem- ocratic.	George F. Murphy of Boston, Inde- pendent.	Thomas A. Niland of Boston, Dem- ocratic.	Stephen C. Sullivan of Boston, Republican.
Ward 1, Prec " 1, " 1, " 1, " 1, " 1, " 1, " 1, " 1,	2, 3, 4, 5, 6,		 5 7 3 11 25 6 6 6 13	392 434 383 235 291 230 354 346	238 125 28 54 62 85 143 87	239 245 222 148 138 111 109 154	189 142 88 85 120 243 371 259	204 276 386 190 163 107 118 87	463 263 112 163 183 183 287 267

	Sec	ond	Dist	rict.		Joseph Bower of Boston, Republican.	John B. Cashman of Boston, Dem- ocratic.	Crescenzo DeSimone of Boston, Republican.	William H. Hearn of Boston, Dem- ocratic.
OSTON: — Ward 2, P  " 2, " 2, " 2, " 2, " 2, " 2, " 2, " 2	recine	et 1, 2, 3, 4, 5, 6, 7, 8,			 	114 167 185 157 85 207 78 87	386 293 253 256 254 162 200 254	93 116 196 164 142 287 138 95	296 232 201 222 202 185 250 381
Total,						1,080	2,058	1,231	1,969

Third District.	James H. Brennan of Boston, Dem- ocratic.	John F. Harvey of Boston, Inde- pendent.	Frank L. Omond of Boston, Re- publican.	William A. Palmer of Boston, Re- publican.	William H. Win- nett of Boston, Democratic.	All Others.
Bosron: —  Ward 3, Precinct 1,	267 271 214 258 256 214 200	261 291 216 174 240 303 343	57 44 62 48 102 21 88	60 50 61 42 115 24 92	328 453 336 304 391 521 410	1

		Fot	ırth	Dis	trict	<b>.</b> .			William J. Francis of Boston, Den- ocratic.	Cornelius F. Galvin of Boston, Republican.	James J. Mellen of Boston, Demo- cratic.
STON: — Vard 4, F	recinc	t 1.							382	148	401
4.	11	2.	:		,				354	84	385
" 4,	6.4	3.							424	149 73	447
" 4,	4.4	4,							547 385	73	635
" 4,		5,							385	51 30 39	428
" 4,	**	6,							411 490	30	437
" 4,	**	7,			٠				490	39	505
								_	2,993	574	3,238

Fifth Distric	et.	George Costanza of Boston, Dem- ocratic.	Bernard Finkelstein of Boston, Democratic,	Joseph A. Langone of Boston, Republican.	Guiseppe Lariccia of Boston, Re- publican.	Martin M. Lomas- ney of Boston, Democratic.	John J. McCor- mack of Boston, Republican.
Boston: —  Ward 5, Precinct 1,  5, 2,  5, 3,  5, 4,  5, 4,  5, 6,  7,  Total,		415 394 498 632 540 266 413	244 290 511 752 628 263 389	406 343 161 209 187 313 254	189 138 101 133 121 258 179	271 298 567 706 616 335 464	135 121 124 164 161 308 249

Sixth District.	Cornelius J. Driscoll of Boston, Democratic.	Sarah Goddard of Boston, Repub- lican.	Mary A. Harris of Boston, Repub- lican.	John F. Heffernan of Boston, Dem- ocratic.	Patrick J. Melody of Boston, Den- ocratic.	Alice E. Moran of Boston, Repub- lican.
Boston: — Ward 6, Precinct 1, 2, 2, 3, 6, 4, 6, 6, 6, 6, 6, 6, 6, 6, 6, 6, 6, 6, 6, 6, 6, 6, 6, 6, 6, 9, Total,	366	131	126	235	237	141
	232	122	119	193	161	110
	242	90	82	302	222	92
	231	171	150	210	205	141
	305	202	189	321	284	214
	321	31	40	393	309	50
	394	244	243	406	419	235
	272	247	225	250	264	231
	305	322	326	276	316	323

Seventh District.	George Y. Banchor of Boston, Inde- pendent.	William J. Conlon of Boston, Re- publican.	Davis B. Keniston of Boston, Republican.	James D. McQuaid of Boston, Dem- ocratic.	Clifford H. Plum- mer of Boston, Democratic.	John F. Riordan of Boston, Dem- ocratie.	Albert A. Sutherland of Boston, Republican.	All Others.
Boston: —  Ward 7, Precinct 1,  " 7, " 2,  " 7, " 3,  " 7, " 4,  " 7, " 6,  " 7, " 6,  " 7, " 8,  " 7, " 9,  Total,	64 85 223 86 106 63 68 63 94	599 435 428 840 576 606 749 910 869	588 437 437 837 557 598 752 908 894 6,008	99 173 149 99 153 86 224 123 159	95 143 134 119 134 71 161 123 143	90 159 136 97 130 83 174 108 157	590 453 435 846 573 607 743 916 901	4

Eighth District.	James M. Hunne- well of Boston, Republican.	Charles Mahan of Boston, Demo- cratic.	William N. Mc- Kenna of Bos- ton, Democratic.	Marian Clarke Nichols of Bos- ton, Independ- ent.	Henry L. Shat- tuck of Boston, Republican.	All Others.
Boston: —  Ward 8, Precinct 1,	316 362 508 871 230 993 950 1,109 1,032	107 154 147 76 214 51 66 89 129	101 153 162 76 184 52 50 86 110	69 67 98 173 44 94 68 96 66	292 355 492 807 198 993 922 961 978	- - - - 7 -
Total,	6,371	1,033	974	775	5,998	7

# 

Ninth District.	William P. Hickey of Boston, Dem- ocratic. Joseph D. Toomey of Boston, Dem- ocratic.	All Others.	Ninth District — Con.	William P. Hickey of Boston, Dem- ocratic.	Joseph D. Toomey of Boston, Dem- ocratic.	
Boston: — Ward 9, Precinct 1, 9, 3, 9, 4, 9, 5, 9, 6,	323 347 301 313 314 328 387 398 334 354 417 382	- - 1	Boston — Con. Ward 9, Precinct 7, 9, 8, 9, 9,	501 425 555 3,557	466 395 516 3,499	1

Tenth District.	Daniel W. Casey of Boston, Dem- ocratic.	Paul II. Hines of Boston, Demo- cratic.	Henry J. Kogel of Boston, Ro- publican.	Miles V. Murphy of Boston, Re- publican.
oston:	359	371	75	91
Ward 10, Precinct 1,	384	445	92	89
10, 4,	412	436	88	86
	506	510	89	103
" 10, " 4,	426	451	123	135
11 10 11 6	485	488	140	140
" 10, " 7,	459	464	155	168
" 10, " 8,	390	374	140	131
" 10, " 9,	496	427	125	156
Total,	3,917	3,966	1,027	1,099

Eleventh District.	John W. McCor- mack of Boston, Democratic.	Alfred Ray Mitchell of Boston, Republican.	James B. Troy of Boston, Demo- cratic.	Eleventh District. — Con.	John W. McCor- mack of Boston, Democratic.	Alfred Ray Mitch- ell of Boston, Republican.	James B. Troy of Boston, Demo- cratic.
Boston: — Ward 11, Precinct 1, . " 11, " 2, . " 11, " 3, . " 11, " 4, . " 11, " 5, . " 11, " 6, .	310 364 246 397 514 403	34 40 44 82 102 307	313 323 251 388 514 383	Boston — Con. Ward 11, Precinct 7, 11, 8, 11, 9, Total,	588 551 407 3,780	177 311 161 1,258	613 518 453 3,756

# $Representatives\ in\ the\ General\ Court\ -\!\!-\!\!-\ Continued.$

Twelfth District.	John H. Drew of Boston, Demo- cratic.	William M. Jordan of Boston, Re- publican.	Thomas M. Joyce of Boston, Dem- ocratic.	George H. Lawson of Boston, In- dependent.	George W. Milli- ken of Boston, Republican.
Ward 12, Precinct 1,	207 252 360 398 330 386 425 410 445	175 53 152 77 416 146 62 158 181	161 224 248 270 211 317 382 360 382	21 13 22 28 42 30 16 24	140 32 111 45 293 98 37 117
Total,	3,213	1,420	2,555	212	1,004

Thirteenth District.	Matthew Washing- ton Bullock of Boston, Repub- lican.	Frank J. Burke of Boston, Demo- cratic.	Timothy J. Driscoll of Boston, Democratic.	Andrew Berkeley Lattimore of Boston, Repub- lican.
Boston: —		10.5	100	704
Ward 13, Precinct 1,	550	165	166	534
13, " 2,	546	108	103	538
" 13, " 3,	792	153	150	793
" 13, " 4,	378	249	239	367
" 13, " 5,	128	566	543	126
" 13, " 6,	40	633	645	39
" 13, " 7,	104	507	510	96
	273	342	343	244
13, 0,	127	351	331	122
" 13, " 9,	121	001		122
Total,	2,938	3,074	3,030	2,859

Fourteenth District.	Hugh J. Campbell of Boston, Dem- ocratic.	James A. Goode of Boston, Dem- ocratic.	Henry C. Rochefort of Boston, Republican.	Fourteenth District —Con.	Hugh J. Campbell of Boston, Democratic.	James A. Goode of Boston, Dem- ocratic.	Henry C. Rochefort of Boston,
Ward 14, Precinct 1,	773 382 397 529 587 544	762 372 375 504 577 467	579 51 64 97 143 95	Boston — Con. Ward 14, Precinct 7, 14, 8, 14, 9, Total,	395 372 552 4,531	400 281 391 4,129	183 105 226 1,543

Fifteenth District.	Stephen R. Mealey of Boston, Dem- ocratic.	Herbert E. Meyer of Boston, Re- publican.	James J. Mulvey of Boston, Dem- ocratic.	Domenico Scordino of Boston, Republican.
oston: —		204	001	
Ward 15, Precinct 1,	304	261	321	169
" 15, " 2,	373	220	439	152
" 15, " 3,	525	143	581	102 77
" 15, " 4,	445	112	417	
" 15, " 5,	396	223	383	130
" 15, " 6,	371	252	422 218	176
" 15, " 7,	205	351	218	249
" 15, " 8,	279	286	292	209
" 15, " 9,	386	330	399	206
Total,	3,284	2,178	3,472	1,470

	Sixte	enth	Dis	stric	<b>t</b> .		Elijah Adlow of Boston, Repub- lican.	James T. Kenney of Boston, Dem- ocratic.	Coleman Silbert of Boston, Re- publican.	Walter H. Wilkins of Boston, Dem- ocratic
GOSTON: — Ward 16, F 16, 16, 16, 16, 16, 16, 16, 16, 16, 16,	Precin	ct 1, 2, 3, 4, 5, 6, 7, 8, 9,					550 381 350 316 441 511 695 622 722	247 243 289 307 195 150 133 108 182	523 363 351 300 408 464 651 537 621	181 235 233 175 168 123 94 65 138
Total,						.	4,588	1,854	4,218	1,412

Seventeenth District.	Frank S. Atwood of Boston, Re- publican.	Albert H. Casey of Boston, Re- publican.	Frank H. Cowin of Boston, Dem- ocratic.	Coleman E. Kelly of Boston, Inde- pendent.	Daniel C. Murphy of Boston, Dem- ocratic.
Boston: —  Ward 17, Precinct 1,	. 195 . 161 . 100 . 393 . 615 . 447 . 219 . 214	139 132 67 250 453 341 155 145 255	151 164 87 87 118 267 458 83 82	208 193 145 234 397 258 541 484 426	277 413 380 206 195 172 316 148 139
Total,	. 2,690	1,937	1,497	2,886	2,246

Eighteenth District.	Louis S. Black- stone of Boston, Republican.	Joseph H. Brody of Boston, Re- publican.	Francis X. Coyne of Boston, Dem- ocratic.	William I. Hennessey of Boston, Democratic.	James J. Moynihan of Boston, Peo- ple's Candidate.
Boston: —  Ward 18, Precinct 1,  " 18, " 2,  " 18, " 3,  " 18, " 4,  " 18, " 5,  " 18, " 6,  " 18, " 7,  " 18, " 8,  " 18, " 9,	326 464 176 151 139 99 92 209 284	289 469 166 120 129 74 89 181 331	161 74 409 541 520 439 247 347 305	170 59 397 536 469 355 215 392 413	89 93 168 171 223 414 276 256 112
Total,	1,940	1,848	3,043	3,006	1,802

Nineteenth District.	John F. Barry of Boston, Demo- cratic.	Frank L. Brier of Boston, Repub- lican.	Herbert W. Burr of Boston, Re- publican.	H. Murray Pakulski of Boston, Democratic.	Charles Shulman of Boston, Re- publican.	Samuel Stone of Boston, Demo- cratic.
Boston: —  Ward 19, Precinct 1.  ' 19, ' 2,  ' 19, ' 3,  ' 19, ' 4,  ' 19, ' 5,  ' 19, ' 6,  ' 19, ' 7,  ' 19, ' 8,  ' 19, ' 8,  ' 19, ' 8,  ' 20, ' 1,  ' 20, ' 2,  ' 20, ' 4,  ' 20, ' 5,  ' 20, ' 5,  ' 20, ' 6,  ' 20, ' 7,  ' 20, ' 8,  ' 20, ' 8,  ' 20, ' 9,  Total,	279 382 117 255 186 353 280 208 259 315 297 414 347 518 249 338 343 271	345 503 187 445 339 501 459 648 252 348 354 494 487 473 248 333 507 488	322 498 168 421 329 490 435 636 529 360 363 522 501 486 267 321 498 483	332 323 355 283 251 199 173 197 220 198 300 251 370 153 244 240 192	473 442 446 468 367 450 380 600 492 302 318 439 438 410 267 327 439 418	275 291 168 205 177 224 185 154 215 300 283 350 257 388 156 263 191

Twentieth District.	Edward E. Willard of Chelsea, Re- publican.	Twenty-first District.	Elmer E. Dawson of Winthrop, Re- publican.	C. Joseph Harvey of Winthrop, In- dependent.	Albert Herschel DePropper of Winthrop, Inde-
CHELSEA: —  Ward 4, Precinct 1,, 4,, 2,, 2,, 5,, 1,, 2	 184 649 1,044 843 1,052 3,772	Winthrop: — Precinct 1,	925 1,238 714 504 3,381	524 592 513 415 2,044	32 26 58 38 —————————————————————————————————

Twenty-second District.	Osgood C. Blaney	Seymour C. Butler	George Cherry of	George A. Gilman	John J. Healy of	Benjamin C. Lane	George F. Waters
	of Boston, Re-	of Boston, Inde-	Boston, Demo-	of Boston, Re-	Boston, Demo-	of Boston, Re-	of Boston, Dem-
	publican.	pendent.	cratic.	publican.	eratie.	publican.	ocratic.
Boston: —  Ward 22, Precinct 1, 2, 2, 2, 2, 3, 22, 4, 22, 6, 22, 6, 22, 8, 22, 9, 22, 9, 23, 2, 23, 2, 23, 2, 23, 2, 23, 4, 23, 24, 23, 4, 23, 24, 23, 4, 23, 24, 23, 4, 23, 23, 4, 23, 23, 4, 23, 23, 24,	617 488 254 226 471 174 661 253 510 478 472 561 720 698 993 790 444	39 45 53 49 48 96 41 47 83 48 46 -74 107 53 54 53 28 70	247 168 320 279 351 512 200 302 442 528 447 258 277 401 361 261 136 249	573 438 240 201 461 154 624 252 478 570 507 476 455 699 713 873 707 384	222 142 344 309 304 542 172 372 433 239 196 120 178 190 139 175 81 203	604 433 246 206 433 147 644 255 468 527 455 481 543 689 705 893 742 404	205 142 346 307 307 481 1 163 256 344 190 176 113 163 159 131 168 64 471

Twenty-third District.	Thomas I. Carleton of Chelsea, Republican.	Albert J. Murphy of Chelsea, Democratic.	Twenty-third District — Con.	Thomas I. Carleton of Chelsea, Republican.	Albert J. Murphy of Chelsea, Dem- ocratic.	
Chelsea: — Ward 1, Precinct 1, " 1, " 2, " 2, " 1, " 2, " 2,	200 334 255 311	175 280 200 95	CHELSEA — Con. Ward 3, Precinct 1,	522 218 1,840	506 553 1,809	

#### County of Suffolk -- Concluded.

Twenty-fourth District.	John F. Buckley of Boston, Dem- ocratic.	Cornelius J. Desmond of Boston, Democratic.	Leo S. Hamburger of Boston, Re- publican.	William D. Lan- caster of Boston, Republican.	Cornelius P. O'Shea of Bos- ton, Democratic.	Frank B. Phinney of Boston, Re- publican.	Sam Rosenbaum of Boston, Citi- zen's Candidate.	All Others.
Boston: —  Ward 21, Precinct 1, 21, 2, 21, 3, 21, 4, 21, 6, 21, 6, 21, 8, 21, 8, 21, 8, 21, 8, 21, 8, 21, 8, 21, 8, 21, 8, 21, 8, 21, 8, 21, 8, 21, 8, 21, 8, 21, 8, 21, 8, 24, 1, 24, 24, 2, 24, 4, 24, 4, 24, 4, 24, 5, 24, 6, 24, 6, 24, 6, 24, 8,  Total,	238 431 244 239 261 242 331 262 277 343 259 197 368 225 272 308	124 160 223 215 216 185 250 171 178 243 214 162 23 300 185 223 3498	438 558 358 341 538 611 383 459 350 197 403 522 561 396 705 203 389	329 390 339 334 543 562 394 547 327 195 560 384 677 198 379	108 142 151 176 192 182 229 166 161 295 14 239 190 403 279 257 325	278 350 311 306 521 365 451 302 228 380 557 594 424 705 223 450	394 211 147 79 32 27 25 18 27 46 29 39 17 32 20 20	1

Twenty-fifth District.	Martin Hays of Boston, Repub- lican.	All Others.	Twenty-sixth District.	John J. Heffernan of Boston, Dem- ocratic.	Francis B. McKin- ney of Boston, Republican.	
Boston: —  Ward 25, Precinct 1,	855 709 876 767 729 857 541 605	1 - 1 - 1 - 2	Boston: —  Ward 26, Precinct 1,	449 396 625 446 478 446 2,840	439 302 89 530 569 520 2,449	

Twenty-seventh District.	Herbert S. Grutch- field of Revere, Republican.	Michael F. Shaw of Revere, Dem- ocratic.	Twenty-seventh District Con.	Herbert S. Grutch- field of Revere, Republican.	Michael F. Shaw of Revere, Dem- ocratic.
Revere: —  Ward 1,	818 694 738	663 787 794	REVERE — Con. Ward 5, Total,	269 2,519	339 2,583

# $Representatives\ in\ the\ General\ Court -- {\bf Continued.}$

#### County of Worcester.

First District.	Almond Smith of Athol, Repub- lican.	All Others.	First District — Con.	Almond Smith of Athol, Repub- lican.	All Others.	
Athol:— Precinct 1	787 1,224 364 146	- - 1 1	Dana,	144 160 73 2,898	- 3 - 5	

	Sec	ond	Dist	rict.				Charles M. Day of Winchendon, Democratic.	J. Frank Flagg of Hubbardston, Democratic.	Charles H. Harts- horn of Gardner, Republican.	James Edward Young of Win- chendon, Re- publican.
Gardner:								***	140	004	777
Precinct 1,								234	149	894 510	398
2,					-			187	128	474	350
" <u>3</u> ,								254	167	402	342
4,								142	97 86	202	172
Hubbardston			•		•	•		34	80	202	112
Royalston: -								5	4	94	.90
Precinct 1,	•							21	9	69	62
D. 41 1	•	•			•		•	56	50	212	183
Rutland, . Templeton: -	•		•	•		•	•	30		212	100
Precinct 1,								16	18	108	110
rrecinct 1,	•						•	41	26	137	116
" 3,					•		•	48	40	45	43
" 4.					•		•	84	46	296	284
Winchendon,					•			451	220	804	979
"Inchendon,							•	101			
Total,								1,573	1,040	4,247	3,906

Third District.	Joseph C. Paige of Hardwick, Republican.	Third District — Con.	Joseph C. Paige of Hardwick, Re- publican.
Hardwick: — Precinct 1,	. 144 . 254 . 52 . 85 . 547	Oakham, Spencer, West Brookfield, Total,	154 1,087 279 2,602

#### County of Worcester - Continued.

Fourth L	Distri	ct.	Alonzo B. Davidson of Leicester, Republican.	All Others.	All Others.	
Brookfield:  Precinct 1. 2. Charlton, Leicester: Precinct 1, 2. 3, 4.			337 155 387 403 168 172	- - - -	Paxton,	- 1 - 2

Fifth District.	Felix Gatineau of Southbridge, Republican.	Valmore P. Tetreault of Southbridge, Democratic.	Sixth District.	George J. Brunell of Webster, Re- publican.	James A. Love of Webster, Demo- cratic.	Charles N. Turner of Oxford, Inde- pendent.	
Dudley,	451 1,924 2,375	221 2,006 2,227	Auburn: — Precinct 1, Oxford, Webster, Total,	279 238 273 1,717 2,507	54 130 53 578	116 273 631 614 1,634	

Seventh District.	Michael FitzGerald of Millville, Democratic.	Charles F. Holman of Millbury, Re- publican.	Eben S. Draper of Hopedale, Republican.	James F. McGuin- ness of North- bridge, Demo- cratic.
Douglas, Millbury, Millville, Sutton:— Precinct 1, 2, 3, Uxbridge, Total, Total,	108 408 484 25 57 32 640 1,754	380 1,025 172 157 70 78 872 2,754	Blackstone,	640 69 55 1,130 1,894

# $Representatives\ in\ the\ General\ Court -- {\bf Continued}.$

#### County of Worcester - Continued.

	Ni	nth i	Distr	rict.		Elbert M. Crockett of Milford, Re- publican.	John T. McLough- lin of Millord, Democratic.	Howard S. Shepard of Shrewsbury, Republican.	Dudley Tyng of Milford, Inde- pendent.
Grafton: — Precinct 1,		:	:			412 400 247 1,988 796 373 559	96 125 160 2,078 112 144 128 419	336 317 186 1,084 820 310 472 1,060	58 25 48 694 60 59 48 188
Total,						5,946	3,262	4,585	1,180

Tenth District.		Frank H. Baldwin of West Boyls- ton, Republican.	George C. F. Hudson of Clinton, Republican.	Frank H. Baldwin of West Boyls-ton, Republican	George C. F. Hudson of Clinton, Republican.			
Berlin, . Bolton, . Boylston, Clinton, Harvard.	:	:			288 198 185 1,942 293	299 206 179 2,250 305	Northborough,         565           Princeton,         160           Sterling,         341           West Boylston,         363	462 150 318 325
Holden, Lancaster,	:		:	:	578 411	500 440	Total, 5,324	5,434

Eleventh District.	Thomas J. Ames of Leominster, Independent.	John C. Hull of Leominster, Republican.	Alfred H. Whitney of Ashburnham, Republican.	Eleventh District — Con.	Thomas J. Ames of Leominster, Independent.	John C. Hull of Leominster, Republican.	Alfred H. Whitney of Ashburnham, Republican.
Ashburnham: — Precinct 1,	19 14 640 276 560	295 139 1,067 572 403	345 168 1,081 463 461	LEOMINSTER—Con. Ward 3,	442 336 477 25 2,789	551 601 1,067 286 4,981	462 479 916 283 4,658

### County of Worcester - Continued.

	Tw	elfth	Dis	trict			Frank P. Allen of Fitchburg, Dem- ocratic.	Louis N. M. Des Chenes of Fitch- burg, Republi- can.	Ferdinand Rich- ard of Fitchburg, Democratic.	Henry H. Whee- lock of Fitch- burg, Republi- can.
Fitchburg:  Ward 2, Pr  2, 3, 4, 5, 6, Lunenburg,	ecine	et A, B,	:		 		451 724 528 314 514 951 54	490 441 817 1,046 804 914 347	254 376 292 206 346 646 28	675 424 983 1,213 1,022 1,130 383
Total,						.	3,536	4,859	2,148	5,830

Thirteenth District.	Nicholas L. Beringer of Worcester, Democratic.	Edwin G. Norman of Woreester, Re- publican.	Fourteenth District.							
Worcester: — Ward 1, Precinct 1,, 1,, 2,,,,, 1,, 3,,,,, 1,, 4,,	460 312 197 151 1,120	646 582 1,364 1,166 3,758	Word 2, Precinct 1,	481 703 768 934 617						

Fifte	entl	h Dis	strict	t.			Cornelius W. Corbett of Worcester, Democratic.	Augustus L. La- cava of Worces- ter, Republican.	Michael F. Malone of Worcestor, In- dependent.	All Others.
VORCESTER: — Ward 3, Precine 3, " 3, " 3, "	t 1, 2, 3, 4,				:		528 461 211 246	141 244 225 213	98 85 326 283	- - - 1
Total, .						.	1,446	823	792	1

#### County of Worcester — Continued.

Sixteenth District.	Oliver Blair of Woreester, Re- publican.	Charles A. Kelley of Worcester, Democratic.	Seventeenth District.	Michael J. Fitzger- ald of Worcester, Democratic.
Workester: —  Ward 4, Precinct 1,	228 290 518 592 1,628	403 545 441 806	Worcester: — Ward 5, Precinct 1,	680 762 603 614

Eighteenth District.	Carl J. Rolander of Woreester, Republican.	All Others.	Nineteenth District.	Michael J. Mulcahy of Woreester, Democratic.	Herbert F. Winn of Worcester, Republican.	
Workester: —  Ward 6, Precinct 1,	332 572 590 994 753 3,241	- - - 1	Word 7, Precinct 1,	595 320 432 316 1,663	657 863 1,013 753 3,286	

Twentieth District.	James B. Coulson of Woreester, In- dependent.	Walter L. Mellen of Woreester, Republican.	George F. Brooks of Worcester, Republican.  Maurice Richard O'Connell of Worcester, Worden November Proposed to Worden Person Pressure Pre
Worcester: — Ward 8, Precinct 1,	246 301 292 295	715 818 866 696	Worcester: — Ward 9, Precinct 1,
Total,	1,134	3,095	Total, 3,024 1,2

### County of Worcester - Concluded.

Twenty-second District.	Charles S. Holden of Worcester, Re- publican.	Harry A. Walsh of Worcester, Dem- ocratic.	Twenty-second District — Con.	Charles S. Holden of Worcester, Re- publican.	Harry A. Walsh of Worcester, Dem- ocratic.
Worcester; — Ward 10, Precinct 1,	854 849 893	186 348 295	Worderster - Con. Ward 10, Precinct 4, Total,	1,502	241

### County Commissioners.

County	Gonnth of Barnstaple.  Benjamin F. Bourne of Bourne Republican.		enjamin Bourne, Repulican.	Frank G. Thacher of Barnstable, Republican.	County of Ba	Benjamin F. Bourne of Bourne, Repub- lican.	Frank G. Thacher of Barnstable, Republican.				
Barnstable, Bourne, . Brewster, Chatham, Dennis, . Eastham, Falmouth, Harwich, Mashpee,					935 690 180 327 402 87 746 340 33	1,068 549 177 331 414 87 676 324 29	Orleans, Provincetown, Sandwich, Truro, Wellfleet, Yarmouth, Total,			283 333 281 81 179 299 5,196	294 361 242 77 202 329 5,160

Count	y of B	erkshi	re.		Thomas E. Foley of Pittsfield, Democratic.	Frank Howard of Pittsfield, Re- publican.	William H. Sherrill of Richmond, Democratic.	Robert S. Tillotson of Lenox, Re- publican.
Adams, Alford, Becket, Cheshire, Clarksburg, Dalton, Egremont, Florida, Great Barrington, Hancock, Hinsdale, Lanesborough, Lee, Lenox, Monterey, Mount Washingtor New Ashford, New Marlborough North ADAMS, Otis, Peru, Pirtsfield, Savoy, Sheffield, Savoy, Stockbridge, Tyringham, Washington, West Stockbridge, Williamstown, Windsor,					705 111 47 96 39 434 32 3 469 8 107 51 461 385 16 4 1 1 43 1,640 11 13 4,309 22 18 11 59 123 9 4 65 196	1,370 39 171 208 189 794 1122 444 981 73 147 191 5663 472 62 23 24 114 2,707 76 25 7,333 128 551 552 253 376 71 555 138 710 60	621 28 58 234 28 414 36 3 579 25 145 108 476 408 14 6 16 109 1,230 17 16 4,966 111 15 28 89 204 28 16 170 194 32	1,187 18 136 105 168 709 857 59 95 152 568 49 15 8 70 2,399 55 20 6,136 72 27 178 323 63 40 108 49 49 108 108 108 108 108 108 108 108
Total, .					9,384	17,622	10,424	14,970

County of B	risto	1.	John I. Bryant of Fairhaven, Republican.	Richard E. Warner of Taunton, Re- publican.	All Others.	County	of E		1	John I. Bryant of Fairhaven, Republican.	Richard E. Warner of Taunton, Re- publican.	All Others.
Acushnet, .			342	265		North Attle	boro	ugh,		1.960	1,831	_
Attlenoro, .			3,705	3,631	_ i	Norton, .				521	495	_
Berkley, .			145	138	-	Raynham,				247	252	_
Dartmouth, .			666	560	-	Rehoboth,				273	263	_
Dighton, .			392	428	-	Seekonk,				495	428	-
Easton,			1,184	831	-	Somerset,				654	635	1
Fairhaven, .			1,502	1,150	-	Swansea,				470	469	-
Fall River,			15,955	15,646	-	Taunton,				5,012	6,123	2
Freetown, .			247	212	- 1	Westport,				531	508	-
Mansfield, .			1,162	973								
New Bedford,			18,219	14,852	3	Total,				53,682	49,690	6

County of Dukes County.	George L. Donaldson of West Tisbury, Republican.	Frederick W. Smith of Oak Bluffs, Republican.	County of Dukes County — Con.	George L. Donaldson of West Tisbury, Republican.	Frederick W. Smith of Oak Bluffs, Republi- can.
Chilmark, Edgartown,	69 234 36 39 194	53 185 26 34 194	Tisbury, West Tisbury, Total,	277 106 955	204 75 771

	Co	unty	of E	ssex	,		Parkman B. Flanders of Haver- hill, Socialist.	Benjamin B. Gil- man of Haver- hill, Republican.	James C. Poor of North Andover, Republican.	All Others.
Amesbury,							238	2,142	1,560	_
Andover,							98	2,107	2,120	-
BEVERLY,							490	4,448	3,680	-
Boxford, .							14	164	166	2
Danvers, .							230	2,205	1,988	-
Essex, .							16	366	272	-
Georgetown,							66	450	380	-
GLOUCESTER,							261	3,865	3,077	-
Groveland,							134	623	425	-
Hamilton,							9	413	338	-
HAVERHILL,							2,726	10,109	6,161	-
Ipswich, .							33	918	706	-
LAWRENCE,							1,911	9,252	10,547	-
LYNN, .							3,135	16,656	14,389	-
Lynnfield,							26	387	385	_
Manchester,						.	26	688	535	-
Marblehead,							201	1,972	1,717	-
Merrimac,						. 1	50	670	481	-
METHUEN.						.	319	3,352	3,202	-
Middleton,						.	19	284	230	
Nahant, .							38	424	371	-

Cou	inty	7 of	Esse	x — (	Con.			Parkman B. Flanders of Haver-hill, Socialist.	Benjamin B. Gil- man of Haver- hill, Republican.	James C. Poor of North Andover, Republican.	All Others.
Newbury,								16	463	331	_
Newbury.	· ·							326	3,048	2,187	_
North Andov		•	•					127	1,361	1,683	_
PEABODY,	C1,				-		- : 1	492	2,547	2,605	_
Rockport,	•	•	•				.	53	845	640	_
Rowley,	•					•	.	20	304	239	_
SALEM,			•	*			:	989	6,829	5,930	_
Salisbury,	•		•		•	•	.	38	359	248	-
					•	•		245	2,397	2.014	-
Saugus, . Swampscott,		•		•	•	•	•	126	2,333	2,162	_
				-				6	226	230	_
Topsfield, Wenham,				•				8	309	271	_
West Newbur	17		•	•			:	62	354	268	-
mest Newbur	у,			•	•	•	·  .			200	
Total,								12,548	82,870	71,538	2

County of Franklin.	William B. Avery of Charlemont, Republican.	Allen C. Burnham of Montague, Re- publican.	All Others.	County of Franklin — Con.	William B. Avery of Charlemont, Republican.	Allen C. Burnham of Montague, Re- publican.	All Others.
Ashfield,	190	105	_	Monroe,	31	23	_
Bernardston.	184	139	_	Montague,	789	960	1
Buckland,	340	218	_	New Salem,	. 102	95	_
Charlemont,	206	138	-	Northfield,	. 389	314	-
Colrain,	407	283	_	Orange,	1,277	1,096	-
Conway,	161	108	-	Rowe,	. 67	41	-
Deerfield.	387	319	i – I	Shelburne,	. 500	354	-
Erving,	146	136		Shutesbury,	. 37	31	-
Gill	157	157	-	Sunderland,	. 193	151	-
Greenfield,	2,760	2,593	3	Warwick,	. 60	54	-
Hawley,	71	56	-		. 40	40	-
Heath	67	47	-	Whately,	. 133	83	-
Leverett,	84	63	-				
Leyden,	71	61	-	Total,	. 8,849	7,665	4

Count	y of	Наг	mpde	n.		George S. Cook of Springfield, Republican.	William H. Ensign of Westfield, Democratic. Repbulican.	Willis A. Ford of Springfield.	Edward J. Stapleton of Holyoke, Democratic.	All Others.
Agawam, .						395	433	420	226	_
Blandford.						89	98	36	16	-
Brimfield.						115	84	22	40	-
Chester, .						170	160	47	48	_
CHICOPEE,						2,522	1,841	671	2,285	1
East Longme	adow	, .				271	226	179	94	-
Granville,					. 1	56	85	90	26	-

County of Hamp	den -	Cor	n.	George S. Cook of Springfield, Republican.	William H. Ensign of Westfield, Democratic. Republican.	Willis A. Ford of Springfield.	Edward J. Staple- ton of Holyoke, Democratic.	All Others.
Hampden,				62	59	46	24	_
Holland,				18	14	21	1	-
HOLYOKE,				3,394	3,169	3,433	10,001	-
Longmeadow,				442	519	451	103	-
Ludlow,				564	518	74	319	-
Monson,				657	531	85	345	-
Montgomery,				36	32	4	3	-
Palmer,			-	1,012	787	125	917	1
Russell,				204	192	24	50	-
Southwick,				212	201	12	40	_
SPRINGFIELD,				12,720	11,759	9,283	7,300	3
Tolland,				24	33 59	25	8	3
Wales,				103			25	-
West Springfield,				1,755	1,685	625	941	-
Westfield,		•		1,738	3,191	563 75	1,421	-
Wilbraham,	٠	•		224	187	10	75	-
Total,				26,833	25,863	16,311	24,308	8

Count	y of	Han	npsh	ire.		N. Seelye Hitch- cock of East- hampton, Re- publican.	Sidney F. Pack- ard of Goshen, Independent.	Frank M. Sibley of Ware, Repub- lican.	All Others.
Amherst, .						1,453	231	907	_
Belchertown, .					. 1	317	55	303	-
Chesterfield, .						103	41	69	-
Cummington, .					.	114	54	66	-
Easthampton,					.	1,691	416	1,109	_
Enfield,					.	209	13	188	-
Goshen,						26	53	32	-
Granby,					.	132	36	83	-
Greenwich, .						81	11	74	-
Hadley,					- }	264	75	183	_
Hatfield,					,	256	117	170	-
Huntington, .					.	288	66	164	-
Middlefield, .					.	60	6	41	_
NORTHAMPTON,					.	3,693	1,489	2,234	1
Pelham,					.	92	20	72	_
Plainfield, .					.	70	43	44	-
Prescott,						48	11	56	_
South Hadley,					- 1	1,459	157	870	-
Southampton,						190	46	156	-
Ware,						960	332	1,235	-
Westhampton,					.	77	44	73	-
Williamsburg, .					- 1	330	269	229	-
Worthington, .	٠	•		٠	.	112	37	66	
Total, .						12,025	3,622	8,424	1

Carlisle,         132         104         -         Stoncham,         1,936         1,860         -           Chelmsford,         1,268         1,008         -         Stow,         .         294         199         -           Concord,         1,388         1,147         -         Sudbury,         315         228         -           Dracut,         656         561         -         Tewksbury,         428         286         -           Dunstable         90         68         -         Townsend,         378         264         -           EVERETT,         6,384         5,836         -         Tyngsborough,         280         222         -           Framingham,         3,270         2,274         -         Wakefield,         2,625         2,418         -           Groton,         572         446         1         Waltham,         6,387         5,395         -           Holliston,         681         530         -         Watertown,         4,524         4,517         -           Hopkinton,         462         393         -         Wayland,         566         491         -           Hudson, <td< th=""><th>County of Mid</th><th>ldlese</th><th>ex.</th><th>Alfred L. Cutting of Weston, Re- publican.</th><th>Walter C. Wardwell of Cambridge, Republican.</th><th>All Others.</th><th>County of Middlesex — Con.</th><th>Alfred L. Cutting of Weston, Re- publican.</th><th>Walter C. Ward- well of Cam- bridge, Repub- lican.</th><th>All Others.</th></td<>	County of Mid	ldlese	ex.	Alfred L. Cutting of Weston, Re- publican.	Walter C. Wardwell of Cambridge, Republican.	All Others.	County of Middlesex — Con.	Alfred L. Cutting of Weston, Re- publican.	Walter C. Ward- well of Cam- bridge, Repub- lican.	All Others.
	Arlington, Arlington, Ashby, Ashband, Ayer, Bediford, Belmont, Billerica, Boxborough, Burlington, Carlisle, Chelmsford, Concord, Dracut, Dunstable, Everett, Framingham, Groton, Holliston, Hudson, Lexington, Lincoln, Littleton,			4,851 161 489 503 358 2,782 883 74 183 16,385 132 1,268 1,388 656 90 6,384 462 1,396 1,690 301 332	4,595 113 380 401 324 2,648 706 56 18,373 104 1,008 1,147 561 5,830 2,274 446 530 303 303 1,002 2,274 241 241 225	2 2	Melrose, Natick, Natick, Newton, North Reading, Pepperell, Reading, Revere (Suffolk Co.), Sherborn, Shirley, Somerville, Stoneham, Stow, Sudbury, Townsend, Tyngsborough, Wakefield, Walthiam, Wayland, Westford, Weston, Willmington, Winchester,	5,457 2,536 12,378 328 591 2,246 4,625 303 337 17,096 1,936 428 378 280 2,625 6,387 4,524 566 494 484 840 2,936	4,960 1,862 259 458 2,222 4,523 232 24,523 17,336 1,860 199 228 286 264 222 2,418 5,395 4,517 491 362 615 438 2,179	1

	Cou	nty (	of No	orfol	k.			Frederick L.Fisher of Norwood, In- dependent.	John F. Merrill of Quincy, Repub- lican.	Evan F. Richardson of Millis, Republican.	All Others.
Avon, . Bellingham,								81 57	365 225	267 209	-
Braintree,	•	•	•	•	•	•	•	618	2,082	1,370	-
Brookline,	٠	•	•			•	•	1,597	10,664	9,602	~
Canton, .			•		·		:	557	957	674	_
Cohasset,		i.		·				169	656	447	_
Dedham,								907	1,983	1,668	
Dover, .								41	172	200	
Foxborough,								113	800	697	_
Franklin.								241	1,054	1,040	_
Holbrook,								119	742	526	_
Medfield.								145	353	389	-
Medway, .								80	456	510	-
Millis, .								57	174	398	_
Milton, .								510	2,675	1,879	_
Needham,								247	1,631	1,504	_
Norfolk, .								58	154	200	-
Norwood,								2,284	979	768	-
Plainville,								41	351	277	-
Quincy, .								1,589	9,508	6,525	-

Cou	nty	of N	Vorfo	lk —	Con			Fre lerick L. Fisher of Norwood, In- dependent.	John F. Merrill of Quincy, Repub- lican.	Evan F. Richard- son of Millis, Re- publican.	All Others.
Randolph,								228	1,143	891	1
haron.								221	603	510	-
toughton,								396	1,309	1,001	-
Walpole, .							.	596	695	636	-
Wellesley,								254	1,716	1,494	-
West wood,							.	260 507	201	200	-
Weymouth,				•		•	.	84	2,748 364	1,727	-
Wrent ham,			•	•	•				904	315	
Total,								12,057	44,760	35,924	1

Co	ount	y of	Ply	mou	th.		Frederic T. Bailey of Scituate, Re- publican.	Jere B. Howard of Brockton, Republican.	Mathew Teehan of Whitman, Socialist.	All Others.
Abington,							1,012	897	170	_
Bridgewater,							945	934	87	_
Brockton,						.	10,861	12,161	2,663	-
Carver, .							146	114	6	
Duxbury,						. !	431	319	11	_
East Bridgewa	ater,						625	640	78	_
Halifax, .						.	111	102	-	_
Hanover,							522	421	24	_
Hanson, .							395	347	28	_
Hingham,						.	1,410	1,021	41	2
Hull, .							397	286	13	_
Kingston,							505	367	12	_
Lakeville,							195	177	7	_
Marion, .							248	190	4	_
Marshfield.							455	311	4	_
Mattapoisett,							399	298	5	-
Middleboroug	h,					.	1,536	1,403	109	_
Norwell, .						. !	383	267	4	-
Pembroke,						.	251	210	11	-
Plymouth.						.	2,005	1,650	130	1
Plympton,							111	85	3	_
Rochester,						. !	129	107	4	-
Rockland,							1,418	1,306	324	_
Scituate, .						. !	739	482	25	-
Wareham,							620	520	41	_
West Bridgew	ater.						460	534	32	-
Whitman,							1,545	1,472	537	_
Total,							27,854	26,621	4,373	3

Cou	nty	of	Wor	ceste	r.			Thomas E. Dowd of Worcester, Democratic.	Warren Goodale of Clinton, Repub- lican.	Arthur C. Moore of Southbridge, Republican.	All Others.
Ashburnham, .								85 392	438 1,653	396 1.198	_
Athol, Auburn,			•					255	655	542	_
Barre,		:					.	98	459	350	
Berlin,							.	11	314	275	_
Blackstone, .							.	544	314 220	284	-
Bolton,		•			•	•	.	16 17	206	186 169	_
Boylston, . Brookfield, .					•		:	164	397	389	_
Charlton,					· ·	·		63	302	322	_
Clinton,								1,766	2.231	1,686	-
Dana,								20 106	126 364	98 331	_
Douglas, .     . Dudley, .     .		•		•				235	257	384	
Fitchburg, .			•		:		:	_	6,574	5,886	_
Gardner, .								717	2,193	1,854	_
Grafton,								402	994	857	-
Hardwick,				•			.	188 58	343 316	318 274	_
Harvard, Holden,			•	•	•	•	:	91	594	483	_
Hopedale,			:			÷	:	121	794	656	-
Hubbardston,								28	230	201	-
Lancaster,								65	470	390	-
Leicester,	•		•			•		$\frac{401}{1.102}$	3.577	483 2.938	_
Leominster, . Lunenburg,		•	•			•	•	33	387	344	
Mendon, .		:	:	:				52	230	186	-
Milford							.	1,728	1,532	1,334	1
Millbury,								507	829 244	740	-
Millville, . New Braintree			•	•	•		:	323 13	67	213 65	_
North Brookfie								295	432	386	_
Northborough,			·		· ·		i.	93	557	479	-
Northbridge,							.	825	1,391	1,189	
Oakham, .	•		٠	•	-		- 1	12 161	152 586	110 523	
Oxford, . Paxton, .	•	•					:	15	90	76	_
Petersham,		:		:	:	:		24	158	119	_
Phillipston,								9	67	42	-
Princeton.			,					6	165	146	_
Royalston,			•				•	18 58	172 225	146 187	_
Rutland, . Shrewsbury,	•		•	•			:	146	854	711	
Southborough,	•	:		:	:			143	386	301	-
Southbridge,								1,694	1,399	2,445	-
Spencer, .								516 51	928 355	804 301	-
Sterling, . Sturbridge,				•	•			111	198	255	
Sutton, .				•		:		128	260	248	_
Templeton,								158	595	541	-
Upton, .								112	<b>5</b> 39	490	-
Uxbridge,								581	845	775	_
Warren, . Webster, .	•	٠	•	٠				248 893	450 1,470	406 1,389	
West Boylston		:					:	43	392	329	
West Brookfiel					:		:	73	239	219	_
Westborough,								448	1,155	1,005	-
Westminster,								26	311	266	-
Winchendon,	•							349 17,343	904 24,298	821 19,483	3
WORCESTER,	•		•	٠			•	11,040		10,450	
Total,								34,180	67,450	58,024	4

# Sheriff.

		,5700	α ( <sub>1</sub> ) .		
County of Barnstable.	Henry M. Percival of Orleans, Re- publican.	All Others.	County of Barnstable Con.	Henry M. Percival of Orleans, Re- publican.	All Others.
Barnstable, Bourne, Brewster, Chatham, Dennis, Eastham, Falmouth, Harwich, Mashpee,	1,076 591 205 380 450 95 754 358 37	2 1 - - - 7 1	Orleans, Provincetown, Sandwich, Truro, Wellfleet, Yarmouth, Total,	301 415 248 90 209 334 5,543	- - - - - 11
County of Berkshire.	John Nicholson of Pittsfield, Republican.	All Others.	County of Berkshire — Con.	John Nicholson of Pittsfield, Re- publican.	All Others.
Adams, Alford, Becket, Cheshire, Clarksburg, Dalton, Egremont, Florida, Great Barrington, Hancock, Hinsdale, Lanesborough, Lee, Lenox, Monterey, Mount Washington, New Ashford,	1,636 35 172 262 216 858 128 46 1,197 77 183 208 821 626 73 21 22	1	New Marlborough, North Adams, Otis, Peru, Peru, Pritsfield, Richmond, Sandisfield, Savoy, Sheffield, Stockbridge, Tyringham, Washington, West Stockbridge, Williamstown, Windsor, Total,	144 3,409 79 30 9,150 151 68 56 287 428 82 53 207 788 63	
County of Bristol.	Isaac E. Willetts of Taunton, Re- publican.	All Others.	County of Bristol — Con.	Isaac E. Willetts of Taunton, Re- publican.	All Others.
Acushnet, ATTLEBORO, Berkley, Dartmouth, Dighton, Easton, Fairhaven, FALL RIVER, Freetown, Mansfield, New Bedford,	317 3,398 164 693 402 1,045 1,321 16,851 232 1,218 16,321	2 3	North Attleborough, Norton, Raynham, Rehoboth, Seekonk, Somerset, Swansea, TAUNTON, Westport, Total,	1,879 530 262 279 479 637 443 5,806 499	- - - - - - 2 - 7

County of	Dul	ces C	loun	ty.	Walter H. Renear of Tisbury, Re- publican.	All Others.	Walter H. Renear of Tishury, Republican.
Chilmark, Edgartown, Gay Head,		:			60 214 37	-	Tisbury,
Gosnold, Oak Bluffs,		:	:		38 217	-	Total, 920

County (	of Es	sex.		John F. Putnam of Danvers, So- cialist.	Arthur G. Wells of Lynn, Republi- can.	All Others.	County of Essex — Con.		John F. Putnam of Danvers, So- cialist.	Arthur G. Wells of Lynn, Republi- can.	All Others.
Amesbury,				217	2,234	-	METHUEN,		283	3,547	_
Andover,				64	2,353	-	Middleton, .		15	291	-
BEVERLY,		٠		406	5,250	-	Nahant,		35	464	-
Boxford,	•			379	173 2,359	-	Newbury,		17	471	_
Danvers, Essex				14	389	-	Newburyport, North Andover,		260	3,283	-
r.ssex, . Georgetown,				50	453	- 1	Peabody, .		96 553	1,662	-
Georgetown, Gloucester,	•		:	217	4,273	1	Rockport,		46	3,056 917	_
Groveland.		,	•	81	578		Rowley,		15	317	_
Hamilton.				14	488	_ :	SALEM,	•	1,075	7,939	_
HAVERHILL.	•			1,525	10,251	_	Salisbury,		28	403	1
Ipswich,	•	•		35	1.041	1	Saugus,		214	2,474	1
LAWRENCE,	•			1,652	11,415	20	Swampscott,		98	2,656	_
LYNN, .				2,299	19,558	-	Topsfield,		10	253	
Lynnfield,				25	410	_	Wenham.		6	329	_
Manchester,				20	728	_	West Newbury, .		36	353	-
Marblehead.				193	2,260	- 1		•		300	
Merrimac,				41	675	-	Total,	.	10.028	93,303	23

County	James B. Bridges of Oberfield, Remillen					All Others.	County	Fran	klin		James B. Bridges of Deerfield, Re- publican.	All Others.
Ashfield,					154	_	Monroe,				32	_
Bernardston.					181	-	Montague,				1,034	_
Buckland,					314	-	New Salem,				103	-
Charlemont,					192	-	Northfield,				411	-
Colrain,					377	-	Orange, .				1,387	
Conway,					148	-	Rowe, .				68	-
Deerfield,					394	-	Shelburne,				444	_
Erving, .					182	_	Shutesbury,			.	35	_
Gill,					185	-	Sunderland,				198	_
Greenfield,		•			227		Warwick,	٠.			69	_
Hawley,					60	-	Wendell,				51	
Heath, .					61	-	Whately,			.	130	-
Leverett,					91	1						
Leyden,					75	-	Total,				6,603	1

County of Hampde	n.	Embury P. Clark of Springfield, Republican.	All Others.	County of Hampden — Con.	Embury P. Clark of Springfield, Republican.	All Others.
Agawam,		747	_	Montgomery,	42	
Blandford,		136	_	Palmer	1,352	
Brimfield,		143	-	Russell,	251	
Chester,		211	-	Southwick,	257	-
CHICOPEE,		3,852	-	Springfield,	21,415	2
East Longmeadow		436	-	Tolland,	31	~
Granville,		126	-	Wales,	122	-
Hampden,		93	-	West Springfield,	2,479	-
Holland,		33	-	Westfield,	3,199	-
Holyoke,		9,545	-	Wilbraham,	316	-
Longmeadow,		814	-			
Ludlow,		731	~	Total,	47,157	2
Monson,		826	-			

County of Hampshire.	Albert G. Beck-mann of North-ampton, Demo-cratic. Republican.	All Others.	County of Hampshire — Con.	Albert G. Beck- mann of North- ampton, Demo- cratic. Repub- lican.	All Others.
Amherst,	. 1,520		NORTHAMPTON,	5,050	1
Belchertown,	. 382	-	Pelham,	99	
Chesterfield,	. 115	-	Plainfield,	88	-
Cummington,	. 136	-	Preseott,	54	-
Easthampton,	. 1.792	- m	South Hadley,	1,394	1
Enfield,	. 201	_	Southampton,	204	-
Goshen,	. 51	1	Ware,	1,221	_
Granby,	. 147	-	Westhampton,	100	_
Greenwich,	. 91	-	Williamsburg,	470	1
Hadley,	. 318	-	Worthington,	110	_
Hatfield,	. 375	-			
Huntington,	. 268	-	Total,	14,239	4
Middlefield,	. 53	-		1	

County o	of	Midd	llese	x.	John R. Fairbairn of Cambridge, Republican.	All Others.	John R. Fairbairn of Cambridge.  Republican.	All Others.
Acton, .					580	_	CAMBRIDGE, 18,407	2
4 12 1					5,044	-	Carlisle,	_
Ashby, .					144	_	Chelmsford, 1,260	_
					443	_	Concord 1,374	_
Aver.	Ċ				517	2	Dracut, 642	_
Bedford.					349	-	Dunstable, 88	_
Belmont,	Ċ				2,931	_	EVERETT, 6,664	_
Billerica,					893	1	Framingham, 3,166	_
Boxborough,					79	- 1	Groton, 516	-
Burlington,					200	-	Holliston,	-

County of Middlesex — Con.	John R. Fairbairn of Cambridge, Republican	All Others.	County of Middless — Con.	ЭX	John R. Fairbairn of Cambridge, Republican.	All Others.
Hopkinton,	445	_	Somerville,		17,425	1
Hudson,	1,340	-	Stoneham,		1,992	-
Lexington,	1,652	-	Stow,		275	-
Lincoln,	298	-	Sudbury,		304	-
Littleton,	316	-	Tewksbury,		426	-
Lowell,	15,464	-	Townsend,		339	-
Malden,	8,455	_	Tyngsborough,		259	-
Marlborough,	2,737	-	Wakefield,		2,653	-
Maynard,	818	2	WALTHAM,		5,683	-
Medford,	8,700	-	Watertown,		4,866	-
Melrose,	5,426	_	Wayland,		511	-
Natick,	2,405	-	Westford,		451	-
Newton,	11,737		Weston,		742	-
North Reading,	302	-	Wilmington,		535	-
Pepperell,	550	-	Winchester,		2,803	3
Reading,	2,272	-	Woburn,		2,975	-
Sherborn,	292	-				
Shirley,	319	-	Total,		149,944	11

		Cou	nty (	of Na	antu	cket	,				Warren B. Chase of Nantucket, Citizen's.	Joseph A. Johnson, Jr., of Nantucket, Republican.
Nantucket,											241	552
Total,									٠.	.	241	552

County	enty of Norfolk.					All Others.	County of	Samuel H. Cappel H. Cappel G. De dhame					All Others.
Avon, .					362	_ `	Needham.					1,679	
Bellingham,				•	234	_	Norfolk,	•	•	•		197	_
Braintree,				Ċ	2,274	_	Norwood.					2,130	_
Brookline,					10,425	-	Plainville,	Ċ				302	_
Canton,					1,325	_	Quincy,					8,474	_
Cohasset,					623	_	Randolph,					1,073	1
Dedham,					2,492	-	Sharon, .					708	_
Dover, .					213	- 1	Stoughton,					1,593	1
Foxborough,					774	-	Walpole,					990	_
Franklin,					1,073	-	Wellesley,					1,684	~
Holbrook,					620	-	Westwood.					377	-
Medfield,					442	-	Weymouth,					2,644	-
ledway,					482	-	Wrentham,					350	-
Hillis					325	-							
dilton, .					2,690	-	Total,					46,555	2

County of Plymouth.	Earl P. Blake of Plymouth, Re- publican.	Forest O. Nichols of Whitman, So- cialist.	County of Plymouth — Con.	Earl P. Blake of Plymouth, Re- publican.	Forest O. Nichols of Whitman, So- cialist.
Abington, Bridgewater,	1,235	140 69	Mattapoisett, Middleborough,	389 1,745	6 76 2 8
Brockton,	13,829	1,695 4	Norwell,	371 278	2
Duxbury,	406	10	Plymouth,	2,366	101
East Bridgewater, .	. 803	67	Plympton,	116	4
Halifax,	. 124	_	Rochester,	136	4 2 257
Hanover,	. 547	21	Rockland,	1,684	257
Hanson,	. 410	16	Scituate,	691	13
Hingham,	. 1,389	45	Wareham,	659	38
Hull,	. 421	13	West Bridgewater,	636	21
Kingston,	. 494	10	Whitman,	1,856	334
Lakeville,	. 219	9	(D-4-1	20.704	0.070
Marion,	. 279	5	Total,	32,764	2,972
Marshneid,	. 412	1 0			

Count	y of	Suff	olk.		John A. Keliher of Boston, Repub- lican. Demo- cratic.	All Others.	County of Suffolk — Con.	John A. Keliher of Boston, Repub- lican. Demo- cratic.	All Others.
Boston, Chelsea, Revere,	:	:	:	:	116,174 4,464 4,846	16 - -	Winthrop,	3,379	16

County of Worcester.					Albert F. Richardson of Worcester, Republican.	All Others.	County of Worcester — Con.	Albert F. Richardson of Worcester, Republican.	All Others.		
Ashburnham					345	_	Holden,	611	1		
Athol, .	٠.				1,652	_	Hopedale,	782	_		
Auburn,	:			•	818	1	Hubbardston	229	_		
Barre, .				Ċ	473		Lancaster,	450	_		
Berlin		Ċ			254		Leicester,	650	_		
Blackstone.					381	-	LEOMINSTER,	3,329	-		
Bolton, .					203	-	Lunenburg,	374	_		
Boylston,					210	-	Mendon,	218	_		
Brookfield.					444	2	Milford,	1,704	-		
Charlton,					355	-	Millbury,	956	-		
Clinton,					1,989	-	Millville,	278	_		
Dana, .					124	-	New Braintree,	79			
Douglas,					381	-	North Brookfield,	477	_		
Dudley,					471	-	Northborough,	511	-		
FITCHBURG,					6,995	-	Northbridge,	1,469	-		
Gardner,					2,075	-	Oakham,	145	-		
Grafton,					1,095	1	Oxford,	681	1		
Hardwick,					401	-	Paxton,	110	_		
Harvard,					299	-	Petersham,	162	-		

### Sheriff — Concluded.

County of Worcester — Con.	Albert F. Richardson of Worcester, Republican,	All Others.	County of Worcester — Con.	Albert F. Richardson of Worcester, Republican,	All Others.
Phillipston, Princeton. Royalston, Rutland, Shrewsbury. Southborough, Southbridge, Spencer, Sterling, Sturbridge, Sturbridge, Sutton, Templeton,	61 167 171 238 928 403 2,443 957 337 243 319 599		Upton. Uxbridge, Warren. Webster. West Boylston, West Brookfield, Westborough, Westminster, Winchendon, Worcester,	508 936 506 1,844 390 259 1,178 303 887 31,130	2 - 2 - 2 - - 2 - 2 4

### $County\ Treasurer.$

County of Barnstable.				John C. Bearse of Barnstable, Re- publican.	County of	John C. Bearse of Barnstable, Re- publican.				
Barnstable,						1,181	Orleans,			319
Bourne, .						619	Provincetown,			400
Brewster,						124	Sandwich, .			274
Chatham,						386	Truro,			91
Dennis, .						441	Wellfleet, .			199
Eastham,						90	Yarmouth, .			 341
Falmouth,						775				
Harwich,						360	Total, .			5,636
Mashpee,						36				

County of Hampshire.	Harry E. Bicknell of Northampton, Democratic.	Kirk H. Stone of Northampton, Republican.	County of Hampshire — Con.	Harry E. Bicknell of Northampton, Democratic.	Kirk II. Stone of Northampton, Republican.
Amherst, Belchertown. Chesterfield, Cummington, Easthampton, Enfeld, Goshen, Granby, Greenwich, Hudley, Hatfield, Huntington, Middlefield,	487 152 20 32 588 23 4 22 10 72 215 122 15	1,188 299 114 121 1,449 201 58 138 91 276 223 216 50	NORTHAMPTON, Pelham. Plainfield. Prescott, South Hadley, Southampton, Ware. Westhampton, Williamsburg, Worthington,	1,669 24 18 5 317 31 782 7 293 21	3,997 66 89 62 1,262 201 775 102 413 113 11,504

Register of Deeds.

(To fill vacar
----------------

Southern Essex Distri	ct.	Moody Kimball of Newburyport, Republican.	All Others.	Southern Essex I — Con.	district	Moody Kimball of Newburyport, Republican.	All Others.
		4.055		Middleton,		288	
Amesbury,		4,255 5,189	1	Nahant,		440	_
BEVERLY,		168	1	Newbury,		429	_
Boxford	-	2,435	_	NEWBURYPORT,		3,318	_
Danvers,		378	_	PEABODY,		3.013	_
Essex.				43 4		912	_
Georgetown,		425	_			312	1
GLOUCESTER,		3,995	-	Rowley,		7.857	,
Groveland,		553	_	SALFM,		361	9
Hamilton,		461	_	Salisbury,		2.438	-
HAVERHILL,		10,049	-	Saugus,			_
Ipswich,		997	-	Swampscott,		2,588	_
LYNN,		17.105	-	Topsfield, .		251	-
Lynnfield,		399	~	Wenham,		322	1
Manchester,	. 1	710	1	West Newbury, .		326	2
Marblehead,	.	2,165	-				
Merrimae,	. !	647	_	Total,		72,786	8

### Clerk of Courts.

County	of I	Fran	klin	Hugh E. Adams of Greenfield, Republican.	Ail Others.	County of	i <b>Fra</b> n Con.	klin	Hugh E. Adams of Greenfield, Republican.	All Others.
Ashfield, Bernardston Buckland, Charlemont, Colrain, Conway, Deerfield, Erving, Gill, Greenfield, Hawley, Heath, Leverett, Levden,				 149 192 286 181 366 144 375 170 182 3,177 58 57 91	1 -8 2 1  1  9  	Monroe, Montague, New Salem, Northfield, Orange, Rowe, Shelburne, Shutesbury, Sunderland, Warwick, Wentell, Whately, Total,			31 1.008 105 406 1.375 64 436 35 188 188 131	1 - - 2 - 3 2 - - - - - - - - - - - - - -

# Register of Probate and Insolvency.

### (To fill vacancy.)

County of Hampden.						John A. Denison of Longmeadow, Democratic. Republican.	County of Hampden - Con.							John A. Denison of Longmeadow, Democratic. Republican.	
Agawam,							693	Montgomery,							35
Blandford,							114	Palmer, .							1.277
Brimfield.							139	Russell.							211
Chester, .							183	Southwick,							231
Ситсорье,							3,582	SPRINGFIELD,							20,261
East Longme	ado	W <sub>1</sub>					419								31
Granville,							119			,					102
Hampden,							95	West Springfie	eld,						2,392
Holland.							31								3,023
Holyoke,							9,029	Wilbraham,							284
Longmeadow	,						773								
Ludlow, .							682	Total.							44,477
Monson,							771								

### Associate County Commissioner.

Coun	ty c	of H	3erks	hìre.		James H. Punder- son of Stock- bridge, Repub- lican.	County	of I	3erk	shire	e — (	on.	James H. Punder- son of Stock- bridge, Repub- lican.
Adams,						1,525	New Marlbo	rougl	n,				134
Alford						35	NORTH ADA						3,181
Becket						164	Otis, .						80
Cheshire						238	Peru, .						24
Clarksburg						211	PITTSFIELD,						7,861
Dalton						795	Richmond,						143
Egremont,						127	Sandisfield,						63
Florida, .						46	Savoy, .						50
Great Barring	ton.					1,130	Sheffield,						279
Hancock,						73	Stockbridge,						394
Hinsdale.						166	Tyringham,						80
Lanesborough	,					198	Washington,						51
Lee,						732	West Stockb	ridge	, .				189
						579	Williamstow	n,					734
Monterey,						67	Windsor,						59
Mount Washir	gto	n.				24							
New Ashford.		Ĺ				20	Total,						19,452

# $Associate\ County\ Commissioner -- Concluded.$

County of Hampden.	Henry B. Spencer of Holyoke, Re- publican.	Al! Others.	County of Hampden — Con.	Henry B Spencer of Holyoke, Re- publican.	All Others.
Agawam, Blandford, Brimfield, Chester, CHCOPEE, East Longmeadow, Granville, Hampden, Holland, HOLYOKE, Longmeadow, Ludlow, Monson,	695 130 145 202 3,644 440 121 87 33 8,259 776 686 788	1	Montgomery, Palmer. Russell. Southwick. Springfield, Tolland, Wales. West Springfield, Westfield. Wilbraham, Total,	39 1,270 235 244 19,860 30 115 2,328 2,914 298	1 - 4 - 1 2 - 9

Returns of Votes upon Question submitted to Voters at the Annual State Election, November 2, 1920.

Vote on Question of the Approval of An Act to regulate the Manufacture and Sale of Beer, Cider and Light Wines, "Shall an Act entitled 'An Act to regulate the Manufacture and Sale of Beer, Cider and Light Wines,' be approved?"

#### County of Barnstable.

Cities and Towns.				Yes.	No.	Cities		Yes.	No.				
Barnstable,						€00	610	Orleans, .				130	19
D .						289	357	Provincetown			. !	259	223
Brewster,					1	112	90	Sandwich, .				146	216
hatham,					. 1	169	226	Trure,			. }	36	5
Dennis.						178	255	Wellfleet, .				66	12
Castham,		:		·		46	52	Yarmouth, .				207	15
almouth,	Ţ.				. 1	418	499						
larwich,						161	199	Total, .			. i	2.846	3,25
lashpee,						29	11						

#### County of Berkshire.

							_		
Adams, .			1,463	810	New Marlborough,			89	88
Alford, .		. !	19	36	NORTH ADAMS, .		.	2,334	2,470
Beeket,			96	118	Otis,		. 1	44	45
Cheshire, .			132	189	Peru,			26	12
Clarksburg, .			86	144	Pittsfilld,			5,772	5,402
Dalton, .			424	791	Richmond,		. 1	44	108
Egremont			60	84	Sandisfield,			38	30
Florida.			14	33	Savoy,			30	38
Great Barrington.			729	762	Sheffield,			132	175
Hancock,			31	63	Stockbridge, .		.	227	255
Hinsdale, .			93	175	Tyringham,			42	39
Lanesborough,			114	132	Washington, .		.	44	15
Lee,			518	557	West Stockbridge,			104	142
Lenox,			458	380	Williamstown, .			386	542
Monterey, .			35	34	Windsor,			33	34
Mount Washingto			10	13	1				
New Ashford,			10	13	Total			13,637	13,729

#### County of Bristol.

Acushnet, ATTLEBORO, Berkley, Dartmouth, Dighton, Easton, Fairhaven, FALL RIVER, Freetown,				232 2,061 68 382 189 722 665 12,485	172 2,465 120 426 269 745 884 8,823 137	North Attle Norton, Raynham, Rehoboth, Seekonk, Somerset, Swansea, TAUNTON, Westport,	 ough,		 1,339 240 123 127 174 254 173 4,110 215	1,018 345 156 216 338 460 310 3,652 327
Mansfield, . New Bedford,	:	:	:	12,170	824 8,076	Total,			36,520	29,763

#### County of Dukes County.

Chilmark, Edgartown,				12 95	56 138	Tisbury, West Tisbury,	:	:	100 21	198 78
Gay Head, Gosnold,	:			15 22	11	Total, .			380	624
Oak Flaffs,				115	126	,				

#### County of Essex.

Cities an	d Towns	١.	Yes.	No.	Cities and	Towns.		Yes.	No.
mashum			1,382	1,745	METHUEN,			1,939	2,210
imesbury, . Indover, .			1,123	1,620	Middleton,			136	168
EVERLY, .		: :	3,018	3,399	Nahant,			315	25
oxford, .				101	Newbury,			157	32
Danvers, .			1,291	1,641	Newbury, Newburyport,			1,781	2,34
ssex,			176	238	North Andover, .		. !	1,092	88
eorgetown,			234	310	Pearody,			2,422	1,81
LOUCESTER,			2,095	2,977	Rockport,			388	63
roveland, .			368	407	Rowley,			104	24
lamilton, .			256	281	SALEM,			5,626	4,49
AVERHILL,			6,045	7,051	Salisbury,			204	-26
oswich, .			422	709	Saugus,			1,089	1,73
AWRENCE, .			11,222	5,559	Swampscott, .		. )	908	1,96
YNN,			12,467	12,645	Topsfield,		-	114	16
ynnfield, .			188	267	Wenham,		- 1	124	24
lanchester,			402	404	West Newbury, .			139	30
farblehead,			1,097	1,552	m . 1			50.015	70.40
Ierrimac, .			239	537	Total, .			58,617	59,49
			Co	unty of	Franklin.				
shfield			C6	107	Monroe,			20	1
ernardston,			67	134	Montague,			763	58
uckland, .			156	246	New Salem			30	
harlament			75	120	Northfield,			117	3:
harlemont, olrain,		: :	122	286	Orange,			595	90
onway,		•	77	98	Rowe,			16	4
eerfield,			208	208	Shelburne, .			137	33
rving, .			80	118	Shutesbury, .			10	3
ill			54	135	Sunderland, .		. 1	40	15
reenfield, .			1,579	2,073	Warwick, .			30	4
								9.0	
lawiev			33	32	Wendell,			26	
lawley, . Heath, .	: :	: :	18	32 60	Wendell,			58	
leath, . everett, .			18 30	32 60 66	Wendell, . Whately, .		•	58	6
Heath, . Leverett, .	: :		18	32 60	Wendell,				6,31
lawley, . Heath, . .everett, . .eyden, .		: :	18 30 30	32 60 66 41	Wendell, . Whately, .		-	58	6
Heath,everett,eyden,		: :	18 30 30 30 Co	32 60 66 41 unty of	Wendell, Whately, Total,  Hempden.			4,437	6,3
gawam,		: :	18 30 30 Co	32 60 66 41 unty of	Wendell, Whately, Total,  Hampden.  Montgomery, Palmer,			4,437 20 874	6,3
gawam,		: :	18 30 30 30 Co	32 60 66 41 unty of	Wendell, Whately, Total,  Hampden.  Montgomery, Palmer, Russell,			20 874 141	6,3
gawam, slandford, rimfield, hester.		: :	18 30 30 30 Co	32 60 66 41 unty of 399 83 110 138	Wendell, Whately, Total,  Hampden.  Montgomery, Palmer, Russell, Southwick,			20 874 141 97	6,3 96 11
gawam, landford, rimfield, hester, HICOPEE,		: :	18 30 30 30 Co 477 42 44 108 3,152	32 60 66 41 unty of 399 83 110 138 1,967	Wendell, Whately, Total,  Hampden.  Montgomery, Palmer, Russell, Southwick, Springfield,			20 874 141 197 13,817	90 11 11,12
gawam, landford, rimfield, hester, last Longmeade			18 30 30 30 Co 477 42 44 108 3,152 173	32 60 66 41 unty of 399 83 110 138 1,967 323	Wendell, Whately, Total,  Hampden.  Montgomery, Palmer, Russell, Southwick, Springfield, Tolland,			20 874 141 97 13,817	90 11 11,23
gawam, landford, rimfield, hester, HICOPEE, ast Longmeade ranville,			18 30 30 30 Co 477 42 44 108 3,152 173 70	32 66 41 unty of 399 83 110 138 1,967 323 63	Wendell, Whately, Total.  Hampden.  Montgomery, Palmer, Russell, Southwick, Springfield, Tollind, Wales,			20 874 141 97 13,817 11	90 11 11,2
gawam, landford, rimfield, hester, HICOPEE, ast Longmeade ranville, lampden,			18 30 30 30 Co 477 42 44 108 3,152 173 70 58	32 60 66 41 unty of 399 83 110 138 1,967 323 63 44	Wendell, Whately, Total,  Hampden.  Montgomery, Palmer, Russell, Southwick, Springerial, Tolland, Wales, West Springfield.			20 874 141 97 13,817 11 49 1,680	96,3 96,11 11,23
gawam, landford, rimfield, hester, st Longmeade ranville, ampden, colland,			18 30 30 30 Co 477 42 44 108 3,152 173 70 58 12	32 60 66 41 unty of 399 83 110 138 1,967 323 63 44	Wendell, Whately, Total,  Hampden.  Montgomery, Palmer, Russell, Southwick, Springfield, Wales, West Springfield,			20 874 141 197 13,817 11 40 1,680 1,943	96,3 96,11 11,22 1,2-2,0
gawam, landford, rimfield, hester, HICOPEE, ast Longmeade ranville, ampden, olland, ollyoke,			Co  477 42 41 108 3,152 173 70 58 12 7,375	32 60 66 41 unty of 399 83 110 138 1,967 323 63 44 22 5,168	Wendell, Whately, Total,  Hampden.  Montgomery, Palmer, Russell, Southwick, Springerial, Tolland, Wales, West Springfield.			20 874 141 97 13,817 11 49 1,680	96,3 96,11 11,22 1,2-2,0
gawam, landford, rimfield, hester, ast Longmeade ranville, iampden, olland, ongmeadow,			Co  477 42 44 108 3,152 173 70 58 12 7,375 323	32 60 66 41 399 83 110 138 1,967 323 63 44 22 5,168 471	Montgomery, Palmer, Russell, Sentingerial, Wales, Wales, West Springfield, Wilbraham,			20 874 141 97 13,817 11 49 1,680 1,943 99	90 11 11,22 2,00 2
gawam, landford, rimfield, hester, HICOPEE, ast Longmeadoranville, lampden, olland, oltyoke, ongmeadow, udlow,			Co  477 42 44 44 108 3,152 173 70 58 12 7,375 323 474	32 66 66 41 unty of 399 83 110 138 1,967 323 63 44 22 5,168 47 1359	Wendell, Whately, Total,  Hampden.  Montgomery, Palmer, Russell, Southwick, Springfield, Wales, West Springfield,			20 874 141 197 13,817 11 40 1,680 1,943	96 11 11,22 2,00 2
gawam, landford, rimfield, hester, HICOPEE, ast Longmender ranville, lampden, olland, oltyoke, ougmeadow, udlow,			Co  477 42 44 108 3,152 173 70 58 12 7,375 323	32 60 66 41 399 83 110 138 1,967 323 63 44 22 5,168 471	Montgomery, Palmer, Russell, Sentingerial, Wales, Wales, West Springfield, Wilbraham,			20 874 141 97 13,817 11 49 1,680 1,943 99	6,3 9 1 11,2 1,2 2,0 2
gawam, landford, rimfield, hester, HICOPEE, ast Longmeade ranville, lampden, olland, oltyoke, outyoke, udlow, udlow,			Co  477 42 41 408 3,152 7,375 323 474 466	399 666 41 unty of 399 83 110 138 1,967 323 63 44 42 25,168 471 359 583	Montgomery, Palmer, Russell, Sentingerial, Wales, Wales, West Springfield, Wilbraham,			20 874 141 97 13,817 11 49 1,680 1,943 99	90 11 11,22 2,00 2
gawam, landford, rimfield, hester, HICOPEE, asst Longmeador ranville, lampden, tolland, congmeadow, udlow, fonson,			Co  477 42 41 408 3,152 7,375 323 474 466	32 60 66 41 399 83 110 138 1,967 323 44 22 5,168 471 359 583	Wentell, Whately, Total,  Hampden.  Montgomery, Palmer, Russell, Southwick, Springfield, Wales, West Springfield, Wilbraham, Total,			20 874 141 97 13,817 11 49 1,693 99 31,505	6,3 96 11 11 11,22 2,00 2 2 25,83
gawam, landford, rimfield, hester, HICOPEE, ast Longmeade ranville, lampden, tolland, toLYOKE, ongmeadow, udlow, fonson,			Co  477 42 44 108 3,152 173 70 58 12 7,375 323 474 466  Co	32 60 66 41 399 83 110 138 1,967 323 44 471 358 471 358 471 358	Wendell, Whately, Total,  Hampden.  Montgomery, Palmer, Russell, Southwick, Springfield, Wales, Wales, Wilbraham, Total,  Total,  Northampton,			30 874 141 97 13,817 11 49 1,680 1,943 99 31,505	996 111 11,22 2,000 2 2 25,83
gawam, landford, rimfield, hester, ast Longmeador (ampden, lollyoke, ongmeadow, udlow, fonson,			Co  477 42 44 408 3,152 173 70 58 12 7,375 323 474 466  Co	32 60 66 41 399 83 110 138 1,967 323 44 22 5,168 471 359 583	Wendell, Whately, Total,  Hampden.  Montgomery, Palmer, Russell, Southwick, Springfield, Wales, West Springfield, Wilbraham, Total,  Hampshire.			20 874 141 97 13,817 11 49 1,693 99 31,505	906 911 11 11,22 2,00 2 25,83
gawam, landford, rimfield, hester, HICOPEE, ast Longmeade ranville, louroke, ougmeadow, udlow, fonson,			Co  477 42 41 408 3,152 173 70 58 58 12 7,375 323 474 466  Co  568 204	32 60 66 41 unty of 399 83 110 138 138 1,967 323 44 42 5,168 471 359 583 unty of 1,142 267	Wendell, Whately, Total,  Hampden.  Montgomery, Palmer, Russell, Southwick, Serningfield, Wales, West Springfield, Wilbraham, Total,  Hampshire.  Northampton, Pelham, Plainfield,			20 874 141 197 13,817 1,680 1,680 1,943 99 31,505	906 111 114 11,22 2,00 2 25,83
gawam, landford, rimfield, hester, HICOPEE, last Longmeado ranville, lampden, tolland, touroke, ongmeadow, udlow, fonson,			Co  477 42 44 108 3,152 173 70 323 474 466  Co  568 204 551	32 60 66 41 unty of 399 83 110 138 44 42 25 5,168 471 359 3583 unty of 1,142 267 89	Wendell, Whately, Total,  Hampden.  Montgomery, Palmer, Russell, Southwick, Springfield, Wales, West Springfield, Wilbraham, Total,  Hampshire.  Northampton, Pelham, Plainfield, Prescott,			58 4,437 20 874 141 97 13,817 10 40 1,943 93 31,505	96 11: 11,2: 2,0: 25,8:
gawam, everett, eyden,  gawam, landford, rimfield, hester, HICOPEE, ast Longmeado ranville, lampden, folland, follow, fonson, fonson, hesterfield, ummington, ast hampton,			Co  477 42 44 108 3,152 588 12 7,375 323 474 466  Co  568 204 51 42	32 60 66 41 with the second se	Wendell, Whately, Total,  Hampden.  Montgomery, Palmer, Russell, Southwick, Springfield, Wales, West Springfield, Wilbraham, Total,  Total,  Northampton, Pelham, Plainfield, Prescott, South Hadley, South Hadley,			20 874 141 197 13,817 1,680 1,680 1,943 99 31,505	96,3 91,11 11,22 2,00 25,83
gawam, landford, rimfield, hester, landen, sast Longmeade ranville, tampden, tolland, totrokE, ongmeadow, udlow, fonson,			Co  477 42 44 108 3,152 78 78 78 474 466  Co  568 2041 51,100	32 60 66 41 unty of 399 83 110 138 138 1,967 323 63 441 22 5,168 471 471 471 471 471 471 471 471 471 471	Wendell, Whately, Total,  Hampden.  Montgomery, Palmer, Russell, Southwick, Springfield, Wales, West Springfield, Wilbraham, Total,  Total,  Northampton, Pelham, Plainfield, Prescott, South Hadley, South Hadley,			20 874 141 97 13,817 149 1,943 99 31,505	96,3 96,3 11: 11: 11: 2: 2: 2: 2: 2: 3: 3: 4: 4: 4: 4: 4: 4: 4: 4: 4: 4: 4: 4: 4:
gawam, landiord, rimfield, hester, HICOPEE, ast Longmeador ranville, Louroke, ongmeadow, udlow, fonson, hesterfield, ummington, hesterfield, ummington, infield, ioshen,			Co  477 42 41 408 3,152 173 70 58 12 7,375 323 474 466  Co  508 204 51 42 1,100 95 26	32 60 66 41 with the second se	Wendell, Whately, Total.  Hampden.  Montgomery, Palmer, Russell, Southwick, Springfield, Wales, West Springfield, Wilbraham, Total,  Hampshire.  Northampton, Pelham, Plainfield, Prescott, South Hadley, Southampton, Ware,			20 874 141 97 13,817 11,943 99 31,505	96 6,3 96 11: 11: 11: 11: 2: 2: 2: 2: 2: 2: 3: 3: 4: 4: 4: 4: 4: 4: 4: 4: 4: 4: 4: 4: 4:
gawam, landford, rimfield, hester, HICOPEE, ast Longmeade ranville, tampden, tolland, touroke, ongmeadow, udlow, fonson,			Co  477 42 444 108 3,152 173 70 58 12 7,375 323 474 466  Co  508 204 42 1,100 95 26 44	32 60 66 41 with the second se	Westlampton, Wontell, Whately, Total,  Montgomery, Palmer, Russell, Southwick, Springfield, Wales, West Springfield, Wilbraham, Total,  Northampton, Pelham, Plainfield, Prescott, South Hadley, Southampton, Ware, Westlampton,			20 874 141 97 13,817 11,943 99 31,505	96,3 96,3 11,2 11,2 2,0 2,7 25,8 8 1,8
gawam, landford, rimfield, hester, HICOPEE, ast Longmeade ranville, Ismpden, Iolland, Ioliyoke, ongmeadow, udlow, fonson,  amherst, lelchertown, hesterfield, 'unmington, ast hampton, onfield, ioshen, 'reenwich,			Co  477 42 41 408 3,152 173 70 58 12 7,375 323 474 466  Co  508 204 51 42 1,100 95 26	32 60 66 41 with the second se	Wendell, Whately, Total,  Hampden.  Montgomery, Palmer, Russell, Southwick, Springfield, Wales, West Springfield, Wilbraham, Total,  Total,  Northampton, Plainfield, Prescott, South Hadley, Southampton, Ware, Westlampton, Ware, Westlampton, Ware, Westlampton, Ware, Westlampton, Ware,			20 874 141 197 13,817 1,680 1,943 99 31,505	6,3  99 91 11 11 11,22 2 2 25,83
gawam, everett, eyden, landford, trimfield, chester, HICOPEE, ast Longmeade tranville, tsmbeen, lolland, lotyoke, ongmeadow, adlow, fonson, landford, landfo	)		Co  477 42 44 108 3,152 70 58 12 7,375 323 474 466  Co  568 204 51 42 1,100 95 526 44 54 151 202	32 de 66 de	Wendell, Whately, Total,  Hampden.  Montgomery, Palmer, Russell, Southwick, Springfield, Wales, West Springfield, Wilbraham, Total,  Total,  Northampton, Pelham, Plainfield, Prescott, South Hadley, South ampton, Ware, Westlampton, Ware, Westlampton, Ware, Worthington,			20 874 141 197 13,817 1,680 1,680 1,943 99 31,505	6,3 99 11 11 11,2 2,0 2 2 25,8 8 8 11 11 11 11 2 2 2 2 2 2 2 3 2 3 4 4 4 4 4 4 4 4 4 4 4 4 4
gawam, landford, rimfield, hester, landford, rimfield, hester, landlord, landlord, rimfield, hester, landlow, lolland, loLYOKE, longmeadow, lolland, loLYOKE, lolland, loLYOKE, longmeadow, lolland, lolland			Co  477 42 44 108 3,152 173 70 568 12 7,375 323 474 466  Co  568 204 51 42 1,100 95 266 44 54 151	32 60 66 41 with the second se	Wendell, Whately, Total,  Hampden.  Montgomery, Palmer, Russell, Southwick, Springfield, Wales, West Springfield, Wilbraham, Total,  Hampshire.  Northampton, Pelham, Plainfield, Prescott, South Hadley, South Hampton, Ware, Westhampton, Ware, Westhampton, Ware, Worthampton, Ware, Worthampton, Ware, Worthampton, Ware, Worthampton, Ware, Worthampton, Worthampton, Ware, Worthampton,			20 874 141 197 13,817 1,680 1,680 1,943 99 31,505	6,3

### County of Middlesex.

Cities and Towns.	Yes.	No.	Cities and To	owns.	Yes.	No.
Olitos and Towns.	10.				205.	
Acton,	245	425	Maynard,		. 622	711
Arlington,	2,493	3,636	Medforn,		. 5,172	5,871
Ashby,	$\frac{61}{234}$	129	MELROSE,		. 1,958	4,535
Ashland,	357	325 392	Natick,		. 1,960 . 5,947	$\frac{1,981}{9,375}$
Ayer,	173	250	Newton, North Reading,		112	222
Belmont,	1,314	2,174	Pepperell		386	368
Billerica,	523	652	Reading,	: :	. 896	1,659
Boxborough,	41	49	Sherborn,		. 147	211
Burlington,	106	106	Shirley,		. 192	215
AMBRIDGE	12,221	11,480	Somerville, .		. 8,938	12,400
Carlisle,	44	92	Stoneham,		. 1,034	1,583
neimsiord,	511	1,004	Stow,		. 113	202
oncord,	716	929	Sudbury,		. 105	237
Dracut,	405	427	Tewksbury .		. 184	282
Dunstable,	35	68	Townsend,		. 161	270
EVERETT,	3,990 2,159	$\frac{4,517}{2,296}$	Tyngsborough, . Wakefield,			$\frac{167}{2,192}$
Framingham,	304	356	Wakeneid, Waltham,		0.000	4,414
Groton,	326	433	Watertown,		3,672	3,462
Holliston,	370	379	Wayland,		278	373
Hudson,	871	1,138	Westford,		238	323
Lexington,	871 712	1,331	Weston,		235	570
Lineoln,	149	185	Wilmington, .		. 269	320
Littleton,	109	275	Winchester,		. 1,263	2,177
Lowell,	12,629	8,921	WOBURN,		. 2,420	2,356
MALDEN,	5,728	6,749				
MARLBOROUGH,	2,354	2,256	Total,		. 90,276	107,450
	Co	unty of	Nantucket.			
Nantucket,					. 309	397
Total,					. 309	307
2011.						
			f Norfolk.		1	1
Avon,	. 272	264	Needham,		. 764	1,35
	. 187	151			. 107	153
Reginter		101	Norfolk,			
praintiee,	. 1,172	1,663	Norwood,		1,415	1,444
Brookline,	. 5,930	1,66 <b>3</b> 7,230	Norwood, Plainville,		1,415	1,444 223
Brookline,	5,930 1,009	1,663 7,230 657	Norwood, Plainville,		1,415 180 5,230	6,40
Brookline,	5,930 1,009 407	1,663 7,230 657 496	Norwood, Plainville, QUINCY, Randolph,		1,415 180 5,230 831	6,40 6,74
Brookline,	5,930 1,009 407 1,570	1,663 7,230 657 496 1,453	Norwood, Plainville, QUINCY, Randolph, Sharon,		1,415 180 5,230 831 308	6,40 674 55
Brookline,	5,930 1,009 407 1,570	1,663 7,230 657 496 1,453 147	Norwood, Plainville, QUINCY, Randolph, Sharon, Stoughton,		1,415 180 5,230 831 308 1,191	223 6,40 674 55 893
Canton, Cohasset, Dedham, Over, Foxborough,	5,930 1,009 407 1,570 118 424	1,663 7,230 657 496 1,453 147 628	Norwood, Plainville, Quincy, Randolph, Sharon, Stoughton, Walpole,		1,415 180 5,230 831 308 1,191	223 6,40 674 55 892 664
Brookline, Canton, Cobasset, Dedham, Dover, Froxborough, Franklin,	5,930 1,009 407 1,570 118 424 796	1,663 7,230 657 496 1,453 147 628 754	Norwood, Plainville, Quincy, Randolph, Sharon, Stoughton, Walpole, Wellesley,		1,415 180 5,230 831 308 1,191 650 775 188	223 6,40 674 55 893 664 1,403
Brookline, Canton, Cohasset, Dedham, Dover, Foxborough, Franklin, Holbrook,	5,930 1,009 407 1,570 118 424 796 411 227	1,663 7,230 657 496 1,453 147 628 754 506 333	Norwood, Plainville, QUINCY, Randolph, Sharon, Stoughton, Walpole, Wellesley, Westwood, Weymouth		1,415 180 5,230 831 308 1,191 650 775 188 1,859	223 6,40 674 55 892 664 1,403 246 2,06
Brookline, Canton, Cohasset, Dedham, Dover, Foxborough, Franklin, Holbrook, Medfield,	5,930 1,009 407 1,570 118 424 796 411 227	1,663 7,230 657 496 1,453 147 628 754 506 333	Norwood, Plainville, QUINCY, Randolph, Sharon, Stoughton, Walpole, Wellesley, Westwood, Weymouth		1,415 180 5,230 831 308 1,191 650 775	223 6,40 674 55 892 664 1,403 246 2,06
Brookline, Canton, Cohasset, Dedham, Dover, Foxborough, Franklin, Holbrook, Medfield, Medway,	5,930 1,009 407 1,570 118 424 796	1,663 7,230 657 496 1,453 147 628 754 506 333 389 215	Norwood, Plainville, QUINCY, Randolph, Sharon, Stoughton, Walpole, Wellesley, West wood, Weymouth, Wrentham,		1,415 180 5,230 831 308 1,191 650 775 188 1,859 189	223 6,40 674 553 893 664 1,403 246 2,06 250
Brookline, Canton, Cohasset, Dedham, Dover, Foxborough, Franklin, Holbrook, Medfield,	5,930 1,009 407 1,570 118 424 796 411 227 302	1,663 7,230 657 496 1,453 147 628 754 506 333 389	Norwood, Plainville, QUINCY, Randolph, Sharon, Stoughton, Walpole, Wellesley, Westwood, Weymouth		1,415 180 5,230 831 308 1,191 650 775 188 1,859	223 6,40 674 55 892 664 1,403 246 2,06
Brookline,  Canton,  Cohasset,  Dedham,  Dover,  Foxborough,  Franklin,  Holbrook,  Medfield,  Millis,	5,930 1,009 407 1,570 118 424 796 411 227 302 212 1,361	1,663 7,230 657 496 1,453 147 628 754 506 333 389 215 2,093	Norwood, Plainville, QUINCY, Randolph, Sharon, Stoughton, Walpole, Wellesley, West wood, Weymouth, Wrentham,		1,415 180 5,230 831 308 1,191 650 775 188 1,859 189	22: 6,40 67- 55: 89: 66- 1,40: 24: 2,06 25:
Brookline,  2 anton,  Cohasset,  Dedham,  Dover,  Foxborough,  Franklin,  Holbrook,  Medfield,  Medway,  Millis,  Milton,	5,930 1,009 407 1,570 118 424 4796 4411 227 302 212 1,361	1,663 7,627 657 496 1,453 147 628 754 506 333 389 215 2,093	Norwood, Plainville, Quixcy, Randolph, Sharon, Stoughton, Walpole, Wellesley, West wood, Weymouth, Wrentham, Total,		1,415 180 5,230 831 308 1,191 650 775 188 1,859 28,085	223 6,40 677 555 899 666 1,403 244 2,06 255 33.303
Brookline, Canton, Cohasset, Dedham, Dover, Foxborough, Franklin, Holbrook, Medfield, Medway, Millis, Milton,	5,930 1,009 407 1,570 1158 424 796 411 2227 302 212 1,361	1,663 7,230 657 496 1,453 147 628 754 506 333 389 215 2,093	Norwood, Plainville, Quixcy, Randolph, Sharon, Stoughton, Walpole, Wellesley, Westwood, Weymouth, Total,  Plymouth.		1,415 180 5,230 831 308 1,191 650 775 188 1,859 189	223 6,40 677 555 899 666 1,403 244 2,06 255 33.303
Brookline, Canton, Cohasset, Dedham, Dover, Foxborough, Franklin, Holbrook, Medfield, Medway, Millis, Milton, Abington, Bridgewater,	5,930 1,009 407 1,570 1,570 118 424 796 1411 227 302 212 1,361	1,663 7,230 657 496 1,453 147 628 754 506 333 389 215 2,093	Norwood, Norwood, Plainville, Quixcy, Randolph, Sharon, Stoughton, Walpole, Wellesley, Westwood, Weymouth, Wrentham, Total,  Mattapoisett, Middleborough, Norwell, Norwell		1,415 180 5,230 831 308 1,191 650 775 188 1,859 28,085	223 6,40 6,77 555 89 664 1,400 244 2,06 250 33.308
Brookline,  Canton,  Cohasset,  Dedham,  Dover,  Foxborough,  Franklin,  Holbrook,  Medfield,  Medway,  Millis,  Milton,  Abington,  Bridgewater,  Brockton,	. 5,930 1,009 1,009 1,070 1,570 1118 424 424 411 222 212 1,361 Cc	1,663 7,230 657 496 1,453 147 628 754 506 333 389 215 2,093  Dunty of 852 743 8,082 133	Norwood, Plainville, QUINCY, Randolph, Sharon, Stoughton, Walpole, Wellesley, Westwood, Weymouth, Wrentham, Total,  Plymouth.  Mattapoisett, Middleborough, Norwell, Pembroke,		1,415 180 180 5,230 831 308 1,191 650 775 188 1,859 28,085	226,400 677,555 899,666 1,403 244 2,066 255 33.308
Brookline,  Zanton,  Cohasset,  Dedham,  Dover,  Foxborough,  Foxborough,  Franklin,  Holbrook,  Medfield,  Medway,  Millis,  Millton,  Abington,  Bridgewater,  Brockton,  Carver,  Duxbury,	. 5,930 1,009 407 1,570 1,570 118 424 796 411 227 302 212 1,361 Cc	1,663 7,230 657 496 1,453 1,453 1,475 628 754 506 333 389 215 2,093  Dunty of  852 743 8,082 133 227	Norwood, Plainville, Quixcy, Randolph, Sharon, Stoughton, Walpole, Wellesley, Westwood, Weymouth, Wrentham,  Total,  Plymouth.  Mattapoisett, Middleborough, Norwell, Pembroke, Plymouth,		1,415 180 5,230 831 308 1,191 650 775 188 1,859 28,085	226 6,40 677 555 899 666 1,400 244 2,06 255 33.300 271 1,360 211 133 1,222
Brookline, Fanton, Fanton, Fohasset, Dedham, Dover, Foxborough, Franklin, Holbrook, Medfield, Medway, Millis, Milton,  Abington, Bridgewater, Brockron, Farver, Duxbury,	. 5,930 1,009 1,009 1,009 1,070 1,570 118 424 796 1,411 227 212 212 1,361 Cc	1,663 7,230 657 496 1,453 147 628 754 506 333 389 215 2,093  bunty of  852 743 8,082 133 227 505	Norwood, Plainville, QUINCY, Randolph, Sharon, Stoughton, Walpole, Wellesley, Westwood, Weymouth, Wrentham, Total,  Plymouth.  Mattapoisett, Middleborough, Norwell, Pembroke, Plymouth, Plympton,		1,415 180 180 5,230 831 308 1,191 650 775 188 1,859 189 28,085	221 6,40 677 555 899 666 1,400 244 2,006 255 33.300 211 131 1,22 8
Brookline, Panton, Pohasset, Dedham, Dover, Poxborough, Pranklin, Holbrook, Medfield, Medway, Millis, Milton,  Abington, Bridgewater, Brockton, Parver, Duxbury, Palifax, Halifax, Halifax, Halifax, Halifax, Panton, Panton Property Panton P	. 5,930 1,009 407 1,570 1,570 118 424 796 411 227 302 212 1,361 Cc	1,663 7,230 657 496 1,453 147 628 754 506 333 389 215 2,093  Dunty of  852 743 8,082 133 227 505 75	Norwood, Plainville, Quincy, Randolph, Sharon, Stoughton, Walpole, Wellesley, West wood, Weymouth, Wrentham, Total,  Plymouth.  Mattapoisett, Middleborough, Norwell, Pembroke, Plymouth, Plympton, Rochester,		1,415 180 5,230 831 308 1,191 650 775 188 28,085	221 6,40 6,75 89 666 1,400 24 2,066 25 33.30 27 1,36 21 113 1,22 8
Brookline, Canton, Cohasset, Dedham, Dover, Foxborough, Franklin, Holbrook, Medfield, Medway, Millis, Milton,  Abington, Bridgewater, Barockton, Carver, Duxbury, Cast Bridgewater, Halifax, Hanover,	. 5,930 1,009 1,009 1,079 1,570 118 424 796 411 227 212 1,361 Cc . 714 606 8,946 238 33 248 447 227	1,663 7,230 657 496 1,453 147 628 754 506 333 389 2,15 2,093  bunty of  852 743 8,082 133 227 505 75 353	Norwood, Plainville, Quixcy, Randolph, Sharon, Stoughton, Walpole, Wellesley, Westwood, Weymouth, Wrentham,  Total,  Plymouth.  Mattapoisett, Middleborough, Norwell, Pembroke, Plymouth, Plympton, Rochester, Rockland,		1,415 180 5,230 831 308 1,191 650 775 188 1,859 28,085 28,085	22 6,40 67 55 89 66 1,40 24 2,06 25 33.30 21 1,36 21 1,37 21 13 1,22 8
Brookline, Canton, Canton, Cohasset, Dedham, Dover, Foxborough, Franklin, Holbrook, Medfield, Medway, Millis, Milton,  Abington, Bridgewater, Brockton, Carver, Duxbury, East Bridgewater, Halifax, Hanson,	. 5,930 . 1,009 . 1,009 . 1,070 . 1,57	1,663 7,230 657 496 1,453 628 628 754 506 333 389 215 2,093   Dunty of  852 743 8,082 133 227 505 75 353 261	Norwood, Plainville, QUINCY, Randolph, Sharon, Stoughton, Walpole, Wellesley, Westwood, Weymouth, Wrentham, Total,  Plymouth.  Mattapoisett, Middleborough, Norwell, Pembroke, Plymouth, Plymoth, Rochester, Rockland, Scituate,		1,415 180 180 5,230 831 308 1,191 650 775 188 28,085  28,085	221 6,407 655 89 89 666 1,400 244 2,066 25 33.300 27 1,36 21 11 13 1,22 8 9 1,13 47
Brookline,  Canton,  Cohasset,  Dedham,  Dover,  Foxborough,  Foxborough,  Franklin,  Holbrook,  Medfield,  Medfield,  Millis,  Millis,  Millis,  Abington,  Bridgewater,  Brockton,  Carver,  Duxbury,  East Bridgewater,  Halifax,  Hannover,  Hanson,  Hingham,	. 5,930 1,009 1,009 1,079 1,570 1,18 424 796 411 227 302 212 1,361 . 714 606 8,946 . 33 208 434 447 227 1,181	1,663 7,230 657 496 1,453 1,453 1,457 628 754 506 333 389 215 2,093  Dunty of  852 743 8,082 133 227 505 353 361 835	Norwood, Plainville, Quixcy, Randolph, Sharon, Stoughton, Walpole, Wellesley, Westwood, Weymouth, Wrentham,  Total,  Plymouth.  Mattapoisett, Middleborough, Norwell, Pembroke, Plymouth, Plympton, Rochester, Rockland, Scituate, Wareham,		1,415 180 5,230 831 1,191 650 775 188 1,859 28,085 28,085	221 6,407 6,407 6,55 8,99 6,66 1,400 25,06 2,06 21; 13,36 21; 13,22 8,99 1,133 4,77 4,55
Brookline, Canton, Cohasset, Dedham, Dover, Foxborough, Franklin, Holbrook, Medfield, Medway, Millis, Milton,  Abington, Bridgewater, Brockton, Carver, Duxbury, East Bridgewater, Halifax, Hanson, Hingham, Hull,	Cc  . 714 . 606 . 8,946 . 333 . 208 . 447 . 181 . 842 . 118 . 212 . 1,361	1,663 7,230 657 496 1,453 147 628 754 506 333 389 215 2,093  bunty of  852 743 8,082 133 227 5005 75 353 3261 835	Norwood, Plainville, QUINCY, Randolph, Sharon, Stoughton, Walpole, Wellesley, Westwood, Weymouth, Wrentham, Total,  Plymouth.  Mattapoisett, Middleborough, Norwell, Pembroke, Plymouth, Plympton, Rochester, Rockland, Scituate, Wareham, West Bridgewater,		1,415 180 180 5,230 831 308 1,191 650 775 188 28,085 28,085	221 6,407 55 89 666 1,400 24 2,066 25 33.30 1,36 21 1,36 21 1,36 47 45 40
Brookline,  Zanton,  Cohasset,  Dedham,  Dover,  Foxborough,  Foxborough,  Franklin,  Holbrook,  Medfield,  Medway,  Millis,  Millis,  Milton,  Abington,  Bridgewater,  BROCKTON,  Zarver,  Duxbury,  East Bridgewater,  Halifax,  Hanson,  Hingham,  Hull,  Kingston,  Constants	. 5,930 1,009 407 1,1570 1,158 424 7966 2417 212 1,361 Cc	1,663 7,230 657 496 1,453 147 628 754 506 333 389 215 2,093  0unty of  852 743 8,082 133 8,082 133 227 505 755 353 161 835	Norwood, Plainville, Quixcy, Randolph, Sharon, Stoughton, Walpole, Wellesley, Westwood, Weymouth, Wrentham,  Total,  Plymouth.  Mattapoisett, Middleborough, Norwell, Pembroke, Plymouth, Plympton, Rochester, Rockland, Scituate, Wareham,		1,415 180 5,230 831 1,191 650 775 188 1,859 28,085 28,085	222 6,407 655 89 666 1,400 244 2,066 255 33.300 1,36 211 133 1,22 8 9 1,133 477 455
Brookline, Canton, Cohasset, Dedham, Dover, Foxborough, Franklin, Holbrook, Medfield, Milton, Miltis, Milton,  Abington, Bridgewater, Brockton, Carver, Duxbury, East Bridgewater, Halliax, Hanover, Hanson, Hull, Kingston, Kingston, Kingston, Kingston, Kingston, Lakeville,	Cc  1,009 1,009 1,009 1,009 1,070 1,570 1,	1,663 7,230 657 496 1,453 1,456 1,456 506 506 333 389 215 2,093  bunty of  852 743 8,082 133 227 505 555 353 261 835 161 835	Norwood, Plainville, QUINCY, Randolph, Sharon, Stoughton, Walpole, Wellesley, Westwood, Weymouth, Wrentham, Total,  Plymouth.  Mattapoisett, Middleborough, Norwell, Pembroke, Plymouth, Plymouth, Rochester, Rockland, Scituate, Wareham, West Bridgewater, Wlitman,		1,415 180 180 5,230 831 308 1,191 650 775 188 1,859 28,085  28,085	222 6,400 677 555 89 666 1,400 24 2,06 25 33.300 27 1,36 211 13 1,22 8 9 1,133 477 455 450 1.34
Brookline,  Zanton,  Cohasset,  Dedham,  Dover,  Foxborough,  Foxborough,  Franklin,  Holbrook,  Medfield,  Medway,  Millis,  Millis,  Milton,  Abington,  Bridgewater,  BROCKTON,  Zarver,  Duxbury,  East Bridgewater,  Halifax,  Hanson,  Hingham,  Hull,  Kingston,  Constants	. 5,930 1,009 407 1,1570 1,158 424 7966 2417 212 1,361 Cc	1,663 7,230 657 496 1,453 147 628 754 506 333 389 215 2,093  0unty of  852 743 8,082 133 8,082 133 227 505 755 353 161 835	Norwood, Plainville, QUINCY, Randolph, Sharon, Stoughton, Walpole, Wellesley, Westwood, Weymouth, Wrentham, Total,  Plymouth.  Mattapoisett, Middleborough, Norwell, Pembroke, Plymouth, Plympton, Rochester, Rockland, Scituate, Wareham, West Bridgewater,		1,415 180 180 5,230 831 308 1,191 650 775 188 28,085 28,085	222 6,407 655 89 666 1,400 244 2,066 255 33.300 1,36 211 133 1,22 8 9 1,133 477 455

#### County of Suffolk.

Citi	es a	nd T	ľowr	18.	Yes.	No.	Citie	s a 1	nd T	own	S.	Yes.	No.
Boston,				٠.	87,300	63,651	Winthrop,					2,346	2,775
Chelsea, Revere,		:	:	:	3,703 3,696	$\frac{2,375}{2,055}$	Total,					97,045	70,856

#### County of Worcester.

Ashburnham,					194	305	North Brookfield,		,		308	493
Athol,					951	1,243	Northborough, .				205	425
Auburn, .				. !	442	526	Northbridge, .				1,127	917
Barre,					220	319	Oakham,				49	119
Berlin,				.	68	252	Oxford,				418	409
Blackstone, .				.	493	251	Paxton,				28	98
Bolton, .				.	54	160	Petersham,				77	119
Boylston, .				. ]	71	161					24	50
				. [	253	342					47	119
Charlton, .				. 1	153	254	Royalston,				72	117
Clinton, .					1,913	1,676	Rutland,				115	161
Dana				. 1	61	98	Shrewsbury, .				375	615
Douglas, .					182	280	Southborough, .				205	303
Dudley, .					376	257					2,162	1.426
FITCHBURG				: l	5.481	4.640	Spencer,				727	824
Gardner, .				.	1.517	1,591	Sterling,				148	222
Grafton, .					615	745	Sturbridge,				132	206
Hardwick, .					254	269	Sutton				157	247
Harvard, .					127	229	Templeton,				339	447
Holden, .					219	468	Upton,				205	392
Hopedale, .					242	635	Uxbridge,				693	608
					77	181	Warren,				369	394
Lancaster, .					189	300	Webster				1,632	898
Leicester, .				٠, ا	495	477	West Boylston.				84	331
LEOMINSTER,					2,286	2.438	West Brookfield, .				122	222
Lunenburg, .					148	259	Westborough				586	868
Mendon, .	•	•	•		75	171					105	223
Milford, .	Ċ		•		1.693	1.325	Winchendon, .				612	696
Millbury, .					679	661	WORCESTER, .	•	•		21.029	20,331
Millville, .					322	190	WORCESTER, .			. ]	21,020	20,001
New Braintree,					26	55	Total,				52,028	53,029

#### Aggregate of Votes.

Count	tie	s.			Yes.	No.	Cou	ntie	8.		Yes.	No.
BARNSTABLE, BERKSHIRE, BRISTOL, DUKES COUNTY, ESSEX, FRANKLIN, HAMPDEN,			:		2,846 13,637 36,520 380 58,617 4,437 31,505	3,259 13,729 29,763 624 59,490 6,314 25,825	Middlesex, Nantucket, Norfolk, Plymouth, Suffolk, Worcester,	:		 	90,276 309 28,085 19,082 97,045 52,028	$ \begin{array}{r} 107,450\\ 307\\ 33,305\\ 20,303\\ 70,856\\ 53,029 \end{array} $
Hampshire, .		:	:	Ċ	7,448	8,697	TOTAL, .				442,215	432,95

# Number of Persons checked as having voted at the State Election. County of Barnstable.

Ci	ties	and	To	wns.		Number.	Cit	ies	and	Tov	vns.		Number
Barnstable, Bourne, Brewster, Chatham, Dennis, Eastham, Falmouth, Harwich,	:				 	1,487 851 259 510 603 143 1,067 514 49	Orleans, Provincetowr Sandwieh, Truro, Wellfleet, Yarmouth, Total,	1,	:		:		413 637 468 125 278 438

#### County of Berkshire.

	 		 		 -	 		
Adams,			2,931	New Marlborough				235
Alford,			68	NORTH ADAMS,			.	5,770
Becket,			261	Otis,				110
Cheshire,			393	Peru,				48
Clarksburg,			 280	PITTSFIELD, .			.	12,979
Dalton,			1.439	Richmond, .				190
Egremont,			184	Sandisfield, .				8
Florida,			58	Savoy,				9
Great Barrington,			1.833	Sheffield, .			. 1	37
Haneock,			117	Stockbridge,				64
Hinsdale,			304	Tyringham, .				10
			279	Washington,			. [	6
Lee,			1,312	West Stockbridge,				30
Lenox,			 1.119	Williamstown,			. 1	1,16
Monterey,			89	Windsor, .			.	8
Mount Washington,		Ţ.	 29				-	
New Ashford.			34	Total				33,00
							1	

#### County of Bristol.

	 		1							
Acushnet, .			.	502	North Attle	ebore	ough,			3,056
				5,358	Norton,					762
Berkley, .				221	Raynham,					357
Dartmouth, .			. 1	940	Rehoboth,				.	434
Dighton, .				573	Seekonk,					653
Easton, .			. 1	1,849	Somerset,				.	878
			. 1	1.894	Swansea,					630
				26.281						9,225
Freetown, .				319						680
Mansfield				1.801					-	
NEW BEDFORD,				23,828	Total.				.	80,241

#### County of Dukes County.

-						 		 			 
Chilmark, Edgartown,						88 289	Tisbury, West Tisbury,	:	:	:	3 <b>5</b> 3 116
Gay Head, Gosnold, Oak Bluffs,	:	:	:	:	:	$\frac{41}{46}$ $288$	Total, .				1,221

#### County of Essex

						County						
Cities	and '	Tow	ns.			Number.	Cities a	nd Tow	ns.			Number.
Amesbury, .						3,584	METHUEN, .					4,608
Andover,					: l	3,163	Middleton, .					384
BEVERLY,						7,415	Nahant,					652
Soxford,						212	Newbury,				.	577
Danvers, .						3,409	NEWBURYPORT,				-	4,844
ssex,						533	North Andover,				-	2,332
eorgetown,						672	PEABODY, .		٠		-	5,397 1,199
LOUCESTER,				•		6,005 902	Rockport, . Rowley, .			•		422
roveland, . Iamilton, .			•	•	.	610	SALEM,					11,877
IAVERHILL,		•		•		14,574	Salisbury, .		·			548
pswich, .						1,399	Saugus, .					3,402
AWRENCE, .						19,327	Swampscott,					3,192
YNN,						29,664	Topsfield, .				.	326
ynnfield,					-	536	Wenham,				.	432
lanchester, .					. !	980 3,188	West Newbury,				.	508
Iarblehead, Ierrimac, .			:			914	Total, .					137,787
						County of	Franklin.					
							1				-1	
shfield, .						232	Monroe,			-	.	33
Bernardston,						243	Montague, .					1,715 $144$
Buckland,						486	New Salem, .				-	563
harlemont,					- 1	244 470	Northfield, . Orange, .		•			1,830
'olrain, 'onway,					.	235	Rowe,				.	79
Deerfield,						517	Shelburne, .					570
rving,						249	Shutesbury,				1	52
fill,			Ċ			239	Sunderland, .				.	234
reenfield, .						• 4,242	Warwick, .				. ]	94
Iawley, .						81	Wendell, .					73
Ieath,						88	Whately, .				-	181
.everett, . .eyden, .	:		:		:	124 94	Total, .				.	13,112
						County of	Hampden.					
						1.001	Vontagement				]	56
Agawam, . Blandford, .	•	٠				1,081 164	Montgomery, Palmer,					2,305
Brimfield, .						221	Russell,					342
hester.		:	:			310	Southwick, .					322
HICOPEE, .			4			6,219	SPRINGFIELD,					30,499
last Longmead	ow,					593	Tolland,				.	44
dranville, .						190	Wales,					160
Iampden, .						134	West Springfield,					3,540
folland, .						15,298	Westfield, .		٠		.	4,659
HOLYOKE,						15,298	Wilbraham, .				.	399
Longmeadow, Ludlow,						1,020	Total, .					69,983
Ionson,	:	:			÷	1,322	10tar, .					0.7,30.9
						County of	Hampshire.					
Amherst, .						1.966	NORTHAMPTON,					6,361
						570	Pelham,					146
						155	Plainfield, .				.	130
Belchertown, Chesterfield,						182	Prescott, .					87
Belchertown, Chesterfield, Cummington,						2,444	South Hadley,				.	1,928
Belchertown, Chesterfield, Cummington, Easthampton,						286	Southampton, Ware,					279
Belchertown, Chesterfield, Cummington, Easthampton, Enfield,												
Belchertown, Chesterfield, Cummington, Easthampton, Enfield, Goshen,		:				77	Westbounten					2,126
Belchertown, Chesterfield, Cummington, Easthampton, Enfield, Goshen, Granby,		:	:			190	West hampton,	: :			:	125
Belchertown, Chesterfield, Cummington, Easthampton, Enfield, Boshen, Branby, Greenwich,		:		:		190 134	Westhampton, Williamsburg,				:	125 662
Belchertown, Chesterfield, Cummington, Easthampton, Enfield, Joshen, Granby, Greenwich, Hadley,				•		190 134 403	West hampton,					2,126 125 662 156
Belchertown, Chesterfield, Cummington, Easthampton, Enfield, Boshen, Branby, Greenwich,						190 134	Westhampton, Williamsburg,					125 662

#### County of Middlesex.

Cities and Towns.	Number.	Cities and	d Towns.		Number
cton	. 809	Maynard,			. 1,628
rlington,	. 7,014	MEDFORD,			. 12,626
shby,	. 225	Melrose,			6,930
shland,	. 721	Natick,			. 4,669
yer,	. 958	NEWTON,			
Sedford,	. 504	North Reading, .			. 414
Selmont,	. 3,923	Pepperell,			. 910
Sillerica,	. 1,432	Reading,			. 2,981
Soxford,	. 106	Sherborn,			. 410
Burlington,	. 282	Shirley,			. 495
AMBRIDGE,	. 29,099	Somerville, .			.   24,379
'arlisle,	. 173	Stoneham,			. 2,988
helmsford,	. 1,863	Stow,			. 374
oncord,	. 2,157	Sudbury,			. 403
Oracut,	. 1,016	Tewksbury,			. 582
Ounstable,	. 125	Townsend,			.   540
VERETT,	. 10,081	Tyngsborough, .			. 327
ramingham,	5,235	Wakefield,			. 4,271
roton,	. 810	WALTHAM,			. 9,240
Iolliston,	. 962	Watertown,			. 7,744
lopkinton,	. 925	Wayland,			. 890
udson,	2,429	Westford,			. 693
exington,	2,252	Weston,			. 909
incoln,	419	Wilmington, .			. 738
ittleton,	. 248	Winchester,			4,018
OWELL,	26,343	WOBURN,			5,61
ALDEN,	13,900				
ARLBOROUGH,	. 5,583	Total,		•	. 231,068
	County of				863
antucket,					
Total,				•	863
	County	of Norfolk.			
Total,	. 639	of Norfolk.			. 863
Total,	. 639 442	Needham, Norfolk,	: :	:	. 2,444
Total,	. 639 . 442 . 3,290	Needham, Norfolk, Norwood,			. 2,444 . 30 . 3,39
Total,	. 639 . 442 . 3,290 . 14,648	of Norfolk.  Needham, Norfolk,		:	. 2,44 . 30 . 3,39 . 50
Total,	. 639 . 442 . 3,290 . 14,648 . 1,985	Needham, Norfolk, Norwood, Plainville, Quincy,		: .	. 2,44 . 30 . 3,39 . 50 . 13,36
Total,	. 639 . 442 . 3,290 . 14,648 . 1,985 . 1,102	Needham, Norfolk, Norwood, Plainville, Quincy Randolph,	: :		. 2,444 . 30 . 3,39 . 500 . 13,36 . 1,830
Total,	639 442 3,290 14,648 1,985 1,102 3,615	Needham, Norfolk, Norwood, Plainville, QUINCY, Randolph, Sharon,			. 2,444 . 30 . 3,39 . 13,36 . 1,83
Total,	. 639 . 442 . 3,290 . 14,648 . 1,985 . 1,102 . 3,615	Needham, Norfolk, Norfolk, Norwood, Plainville, Quincy, Iandolph, Sharon, Stoughton, .			. 2,44 . 30 . 3,39 . 50 . 13,36 . 1,83 . 97
Total,	. 639 . 442 . 3,290 . 14,648 . 1,985 . 1,102 . 3,615 . 332 . 1,220	Needham, Norfolk, Norwood, Plainville, Quincy, Randolph, Sharon, Stoughton, Walpole, Walpole,			. 2,44 . 30 . 3,39 . 50 . 13,36 . 1,83 . 97 . 2,48:
Total,	. 639 442 3,290 14,648 1,985 1,102 3,615 332 1,220	Needham, Norfolk, Norwood, Plainville, Quincy, Randolph, Sharon, Stoughton, Walpole, Wellesley,			863 . 2,44 . 30 . 3,39 . 50 . 13,36 . 1,83 . 97 . 2,48 . 1,63 . 2,50
Total,	. 639 442 3,290 14,648 . 1,985 . 1,102 . 3,615 . 332 . 1,220 . 1,877 . 1,103	Needham, Norfolk, Norwood, Plainville, QUINCY, Randolph, Sharon, Stoughton, Walpole, Wellesley, Westwood,			863  2,44 30 3,39 50 13,36 1,83 97 2,48 1,63 2,50 54
Total,	. 639 442 3,290 14,648 1,985 1,102 3,615 332 1,220 1,877 1,103	Needham, Norfolk, Norwood, Plainville, QUINCY, Randolph, Sharon, Stoughton, Walpole, Wellesley, Westwood, Weymouth,			863  2,44 30 3,39 50 13,36 1,83 97 2,48 1,63 2,50 54 4,60
Von, ellingham, ellingham, raintree, rookline, anton, ohasset, edham, over, oxborough, ranklin, olbrook, edfield, eddway,	. 639 . 442 . 3,290 . 14,648 . 1,985 . 1,102 . 3,615 . 332 . 1,220 . 1,877 . 1,103 . 670	Needham, Norfolk, Norwood, Plainville, QUINCY, Randolph, Sharon, Stoughton, Walpole, Wellesley, Westwood,			863  2,44 30 3,39 50 13,36 1,83 97 2,48 1,63 2,50 54 4,60
Von, ellingham, raintree, rookline, anton, ohasset, edham, over, anklin, olbrook, edfield, edway, illis,	. 639 442 3,290 14,648 1,985 1,102 3,615 332 1,220 1,877 1,103	Needham, Norfolk, Norwood, Plainville, QUINCY, Randolph, Sharon, Stoughton, Walpole, Wellesley, Westwood, Weymouth,			863  2,444 30 3,39 50 13,36 1,833 2,77 2,488 1,63: 2,504 5,504 4,60 55
Von, ellingham, raintree, rookline, anton, ohasset, edham, over, anklin, olbrook, edfield, edway, illis,	. 639 . 442 . 3,290 . 14,648 . 1,985 . 1,102 . 3,615 . 332 . 1,220 . 1,877 . 1,103 . 670 . 510 . 511 . 3,897	Needham, Norfolk.  Needham, Norfolk, Norwood, Plainville, Quncy, Randolph, Sharon, Stoughton, Walpole, Wellesley, Westwood, Weymouth, Wrentham, Total, .			863  2,444 30 3,39 50 13,36 1,833 2,77 2,488 1,63: 2,504 5,504 4,60 55
Total,	. 639 . 442 . 3,290 . 14,648 . 1,985 . 1,102 . 3,615 . 332 . 1,220 . 1,877 . 1,103 . 670 . 510 . 511 . 3,897	Needham, Norfolk.  Needham, Norfolk, Norwood, Plainville, Quincy, Randolph, Sharon, Stoughton, Walpole, Wellesley, Westwood, Weymouth, Wrentham, Total,  F Plymouth.			. 2,444 300 3,399 500 13,366 1,830 1,630 2,500 4,600 550 70,970
Total,	. 639 . 442 . 3,290 . 14,648 . 1,985 . 1,102 . 3,615 . 332 . 1,220 . 1,877 . 1,103 . 670 . 510 . 511 . 3,897	Needham, Norfolk.  Needham, Norfolk, Norwood, Plainville, Quincy, Randolph, Sharon, Stoughton, Walpole, Wellesley, Westwood, Weymouth, Total, Total, Mattapoisett, Mattapoisett, .			. 2,444 30 3,39 13,36 1,336 1,63 1,63 2,500 4,60 55 70,97
Total,  von, ellingham, raintree, rookline, anton, ohasset, edham, over, oxborough, ranklin, oibrook, edfield, edway, illis, ilton,	639 442 3,290 14,648 1,985 1,102 3,615 332 1,220 1,877 1,103 670 510 511 3,897  County of	Needham, Norfolk.  Needham, Norfolk, Norwood, Plainville, Quncy, Randolph, Sharon, Stoughton, Walpole, Wellesley, Westwood, Weymouth, Wrentham, Total,  Total,  Mattapoisett, Middleborough,			863  2,444 303 3,399 500 13,361 1,833 1,633 2,500 546 4,600 555 70,973
Von, ellingham, ellingham, raintree, rookline, anton, obasset, edham, over, oxborough, ranklin, olbrook, edfield, edded, eddway, illis, ilton,	. 639 . 442 . 3,290 . 14,648 . 1,985 . 1,102 . 3,615 . 332 . 1,220 . 1,877 . 1,103 . 670 . 510 . 511 . 3,897 . County of	Needham, Norfolk.  Needham, Norfolk, Norwood, Plainville, Quincy, Itandolph, Sharon, Stoughton, Walpole, Wellesley, Westwood, Weymouth, Wrentham, Total,  Total,  Mattapoisett, Middleborough, Norwell,			. 2,444 30 3,39 50 113,36 11,83 97 2,48 11,63 2,50 10 4,60 70,97
Von, ellingham, ellingham, raintree, rookline, anton, ohasset, edham, lover, oxborough, ranklin, olbrook, eddield, eddway, illis, ilton, bington, ridgewater, ROCKTON, arver, arver,	639 442 3,290 14,648 1,985 1,102 3,615 332 1,220 1,877 1,103 670 510 511 3,897  County of	Needham, Norfolk.  Needham, Norfolk, Norwell, Norwell, Norwell, Mattapoisett, Middleborough, Norwell, Pembroke, Pariofolk, Norwell, Norwell, Pembroke, Norfolk, Norfolk, Norwell, Norwell, Pembroke, Norfolk, Norwell, Pembroke, Norfolk, Norwell, Pembroke, Norfolk, Norwell, Pembroke, Norfolk, Norfolk, Norwell, Pembroke, Norfolk, Norwell, Pembroke, Norfolk, Norwell, Pembroke, Norfolk, Norfolk, Norwell, Pembroke, Norfolk, Norwell, Pembroke, Norfolk, Norfolk, Norwell, Pembroke, Norfolk, Norfolk, Norwell, Norwell, Pembroke, Norfolk, Norfolk, Norfolk, Norwell, Norwell, Norwell, Pembroke, Norfolk, No			. 2,444 . 30 . 13,36 . 13,36 . 1,83 . 2,50 . 1,63 . 2,50 . 4,60 . 55 . 70,97
Von, ellingham, ellingham, ellingham, raintree, rookline, anton. obasset, edham, over, oxborough, ranklin, olbrook, edfield, eddway, illis, ilton, bington, ridgewater, rockton, arver, puxbury,	. 639 442 3,290 14,648 1,985 1,102 3,615 332 1,220 1,877 1,103 670 510 511 3,897 County of	Needham, Norfolk.  Needham, Norfolk, Norwood, Plainville, Quincy, Randolph, Sharon, Stoughton, Walpole, Wellesley, Westwood, Weymouth, Wrentham, Total,  Total,  Mattapoisett, Middleborough, Norwell, Pembroke, Plymouth,			. 2,444 30 33,99 500 13,36 1,830 97 2,481 1,63: 2,500 4,60 55 70,97
Von, ellingham, ellingham, raintree, rookline, anton, ohasset, eedham, lover, oxborough, ranklin, olbrook, edfield, eddedd, eidway, illis, ilton, bington, ridgewater, Rockton, arver, vuxbury, ast Bridgewater, suxbury, sat Bridgewater, suxbury, sat Bridgewater, suxbury, sat Bridgewater,	. 639 . 442 . 3,290 . 14,648 . 1,985 . 1,102 . 3,615 . 332 . 1,220 . 1,877 . 1,103 . 670 . 511 . 3,897  County of  . 1,885 . 1,633 . 19,823 . 19,823 . 1,226 . 577 . 1,174	Needham, Norfolk.  Needham, Norfolk, Norwood, Plainville, Quincy, Randolph, Sharon, Stoughton, Walpole, Wellesley, Westwood, Weymouth, Total, Total, Total, Total, Piymouth, Norwell, Plympton, Plympton, Plympton, Plympton,			. 2,444 . 30 . 3,39 . 500 . 13,36 . 1,83 . 2,500 . 2,48 . 1,63 . 2,50 . 54 . 4,60 . 55 . 70,97
Total,  Von, ellingham, raintree, rookline, anton, ohasset, eedham, olover, oxborough, ranklin, iolbrook, tedfield, tedway, illis, illton, bington, ridgewater, ROCKTON, arver, vast Bridgewater, lalifax, lalifax, lalifax,	. 639 . 449 . 3,290 . 14,648 . 1,985 . 1,102 . 3,615 . 332 . 1,220 . 1,877 . 1,103 . 670 . 510 . 511 . 3,897  County of . 1,885 . 1,633 . 19,823 . 19,823 . 226 . 577 . 1,174 . 1,134	Needham, Norfolk.  Needham, Norfolk, Norwood, Plainville, Quincy, Randolph, Sharon, Stoughton, Walpole, Wellesley, Westwood, Weymouth, Wrentham, Total,  f Plymouth.  Mattapoisett, Middleborough, Norwell, Pembroke, Plymouth, Plympton, Rochester,			. 2,444 30 3,39 50 13,36 1,83 1,63 2,50 4,60 55 70,97
Von, ellingham, ellingham, raintree, rookline, anton, ohasset, edham, over, oxborough, ranklin, olbrook, eddield, eddield, edield, edway, illis, ilton, bington, ridgewater, Rockton, arver, buxbury, ast Bridgewater, lalifax, lalnover,	. 639 . 442 . 3,290 . 14,648 . 1,985 . 1,102 . 3,615 . 332 . 1,220 . 1,877 . 1,103 . 670 . 510 . 511 . 3,897   County of . 1,885 . 1,633 . 19,823 . 226 . 577 . 1,174 . 143 . 703	Needham, Norfolk.  Needham, Norfolk, Norwood, Plainville, Quincy, Randolph, Sharon, Stoughton, Walpole, Wellesley, Westwood, Weymouth, Wrentham, Total,  Total,  F Plymouth.  Mattapoisett, Middleborough, Norwell, Pembroke, Plymouth, Plympton, Rochester, Rockland,			. 2,444 . 30 . 1,336 . 1,535 . 97 . 2,484 . 1,63 . 2,550 . 555 . 70,97
Total,  Von, ellingham, raintree, rookline, anton, ohasset, edham, oover, ooxborough, ranklin, olibrook, edfield, tedway, tillis, tilton, bington, ridgewater, rackeron, arver, ouxbury, ast Bridgewater, lalifax, lanson,	County of  1,885 1,827 1,839 1,102 1,877 1,103 670 510 511 3,897  County of  1,885 1,633 19,823 19,823 26 577 1,174 143 703	Needham, Norfolk.  Needham, Norfolk, Norwood, Plainville, QUNCY, Randolph, Sharon, Stoughton, Walpole, Wellesley, Westwood, Weymouth, Wrentham, Total,  F Plymouth.  Mattapoisett, Middleborough, Norwell, Pembroke, Plymouth, Plympton, Rochester, Rockland, Scituate,			. 2,444 . 309 . 13,36 . 1,836 . 1,836 . 2,484 . 1,633 . 2,50 . 55 . 70,97
Total,  Von, ellingham, raintree, rookline, anton. obasset, edham, lover, oxborough, ranklin, folbrook, edfield, eddway, illis, illton, bington, ridgewater, RookTon, arver, buxbury, ast Bridgewater, lalifax, lanover, lanson, lingham,	. 639 . 442 . 3,290 . 14,648 . 1,985 . 1,102 . 3,615 . 332 . 1,220 . 1,877 . 1,103 . 670 . 510 . 511 . 3,897  County o:  . 1,885 . 1,633 . 19,823 . 226 . 577 . 1,174 . 143 . 703 . 552 . 1,949	Needham, Norfolk.  Needham, Norfolk, Norwood, Plainville, Quincy, Randolph, Sharon, Stoughton, Walpole, Wellesley, Westwood, Weymouth, Wrentham, Total,  Total,  Mattapoisett, Middleborough, Norwell, Pembroke, Plymouth, Plympton, Rochester, Rockland, Scituate, Wareham,			. 2,444 . 300 . 13,369 . 13,36 . 13,36 . 15,33 . 97 . 2,48 . 1,63 . 2,50 . 55 . 70,97
Total,  Von, ellingham, ellingham, raintree, rookline, anton, ohasset, edham, lover, oxborough, ranklin, olobrook, eddield, eddedd, tedway, tillis, tilton, bington, ridgewater, ROCKTON, arver, vuxbury, ast Bridgewater, lalifax, lanover, lanson, lingham, lull,	Gounty o:  1,885 1,102 1,877 1,103 1,877 1,103 1,877 1,103 1,877 1,103 1,877 1,103 1,877 1,103 1,877 1,103 1,877 1,103 1,103 1,877 1,103 1	Needham, Norfolk.  Needham, Norfolk, Norwood, Plainville, Quincy, Randolph, Sharon, Stoughton, Walpole, Wellesley, Westwood, Weymouth, Wrentham, Total,  F Plymouth.  Mattapoisett, Middleborough, Norwell, Pembroke, Plymouth, Pembroke, Plymouth, Rochester, Rockland, Scituate, Wareham, West Bridgewater,			. 2,44 . 30 . 1,83 . 1,83 . 1,83 . 1,83 . 1,63 . 2,50 . 2,50 . 55 . 70,97
Total,  von, ellingham, raintree, rookline, anton, ohasset, eedham, lover, oxborough, ranklin, tolbrook, ledfield, leddway, illis, illton,  bington, ridgewater, ROCKTON, arver, Puxbury, ast Bridgewater, talifax, tanoover, tanson, ting ham, ting h	. 639 442 3,290 14,648 1,985 1,102 3,615 332 1,220 1,877 1,103 670 510 511 3,897 County of 1,885 1,633 19,823 226 1,877 1,174 1,163 1,633 19,823 2,163 1,174	Needham, Norfolk.  Needham, Norfolk, Norwood, Plainville, Quincy, Randolph, Sharon, Stoughton, Walpole, Wellesley, Westwood, Weymouth, Wrentham, Total,  Total,  Mattapoisett, Middleborough, Norwell, Pembroke, Plymouth, Plympton, Rochester, Rockland, Scituate, Wareham,			. 2,444 . 30 . 3,39 . 500 . 13,36 . 1,83 . 2,500 . 2,48 . 1,63 . 2,50 . 54 . 4,60 . 55 . 70,97
Total,  Von, ellingham, ellingham, raintree, rookline, anton, ohasset, eedham, bover, oxborough, ranklin, olobrook, eedfield, teedway, tillis, tilton,  bington, ridgewater, Rockton, arver, vuxbury, ast Bridgewater, lalifax, lainover, lanson, lingham, lull, ingston, akeville,	. 639 . 442 . 3,290 . 14,648 . 1,985 . 1,102 . 3,615 . 332 . 1,220 . 1,877 . 1,103 . 670 . 510 . 511 . 3,897   County o:  . 1,885 . 1,633 . 19,823 . 226 . 577 . 1,174 . 143 . 703 . 552 . 1,949 . 559 . 701 . 294	Needham, Norfolk.  Needham, Norfolk, Norwood, Plainville, Quincy, Randolph, Sharon, Stoughton, Walpole, Wellesley, Westwood, Weymouth, Wrentham, Total,  FPlymouth.  Mattapoisett, Middleborough, Norwell, Pembroke, Plymouth, Plympton, Rockland, Scituate, Wareham, West Bridgewater, Whitman,			. 2,44 . 30 . 3,39 . 50 . 1,83 . 1,83 . 1,63 . 2,50 . 1,63 . 2,50 . 55 . 70,97
Von, ellingham, ellingham, raintree, rookline, anton. obasset, edham, over, oxborough, ranklin, oibrook, edfield, edway, illis, ilton,  bington, ridgewater, ROCKTON, arver, Vuxbury, sat Bridgewater, lailíax, lanson, lingham, lingham, lingham, lingham, lingham, lingston,	. 639 442 3,290 14,648 1,985 1,102 3,615 332 1,220 1,877 1,103 670 510 511 3,897 County of 1,885 1,633 19,823 226 1,877 1,174 1,163 1,633 19,823 2,163 1,174	Needham, Norfolk.  Needham, Norfolk, Norwood, Plainville, Quincy, Randolph, Sharon, Stoughton, Walpole, Wellesley, Westwood, Weymouth, Wrentham, Total,  F Plymouth.  Mattapoisett, Middleborough, Norwell, Pembroke, Plymouth, Pembroke, Plymouth, Rochester, Rockland, Scituate, Wareham, West Bridgewater,			. 2,44 . 30 . 1,83 . 1,83 . 1,83 . 1,83 . 1,63 . 2,50 . 2,50 . 55 . 70,97

#### County of Suffolk.


(	Cities and Towns.							Cities and Towns.							Number.
Boston,							172,868 7,663	Winthrop,							5,765
Chelsea, Revere,	:	:	:	:	:		6,811	Total,							193,107

#### County of Worcester

Ashburnham,						593	North Brookfield,				.	957
Athol					.	2,672	Northborough, .					737
Auburn, .					.	1,161	Northbridge, .				.	2,453
Barre,						694	Oakham,				.	187
Berlin,					.	356	Oxford,					987
Blackstone, .						1,009	Paxton,					136
Bolton						246	Petersham,					219
Boylston, .					.	267	Phillipston,					96
Brookfield, .						713	Princeton,					203
Charlton, .						469	Royalston,					24:
Clinton, .						4.174	Rutland,					327
Dana,						206	Shrewsbury, .					1.11
Douglas, .						532	Southborough, .					63
Dudley, .						731	Southbridge, .					4,06
FITCHBURG						11,156	Spencer,					1,81
Gardner, .						3.840	Sterling					. 44
Grafton, .					. 1	1,655	Sturbridge,					41
Hardwick						639	Sutton					46
Harvard						439	Templeton,					94
Holden	·					774	Upton,				: l	74
Hopedale, .						1.028	Uxbridge,					1,66
Hubbardston,			· ·			308	Warren,					90
Lancaster, .						578	Webster,					3.02
Leicester	·					1.143	West Boylston, .					47
LEOMINSTER,						5,298	West Brookfield					40
Lunenburg, .						482	Westborough, .					1,75
Mendon	Ċ				- 11	317	Westminster			· ·		38
Milford, .	:	:	:	:		3,800	Winchendon.					1,62
Millbury, .		:		:		1.556	WORCESTER, .					47,79
Millville, .	:	•		:		702		•	•	•	•	
New Braintree.	:	:	:	Ċ		102	Total,					122.85

#### Aggregate of Votes.

Co	un	ties.				Number. Counties.							Number.	
BARNSTABLE, BERKSHIRE, BRISTOL, DUKES COUNTY, ESSEX, FRANKLIN,		:	:		:	7,842 33,002 80,241 1,221 137,787 13,112	MIDDLESEX, . NANTUCKET, NORFOLK, . PLYMOUTH, . SUFFOLK, . WORCESTER,	:		:	:	:	231,063 863 70,977 47,184 193,107 122,853	
Hampden, . Hampshire,	:	:	:	:	:	69,983 19,441	Total, .						1,028,676	





FRAGILE
DO NOT
PHOTOCOPY