
### Chree Good Cires—also Sundries



"Some Mighty Good Things"

### Cerms

We give no reductions, everybody pays the same price.

Our terms are net on 30 days credit.

On ten days the discount is 2 per cent.

Accounts not remitted for, and under \$10, are drawn with exchange added.

Cheques must be payable in Toronto at par.

It is illegal to send postage stamps in payment of small amounts. Send postal notes. 1899



### Shipments

If you want a shipment C. O. D., enclose enough money with your order to pay express charges both ways, otherwise we cannot send same. Amount remitted will be credited on invoice.

Sometimes we may make an error. If there is an error in the shipment or invoice, report it when you get the goods. We will correct it instantly.

When shipments are injured in transit, we are not responsible. The express or railway company is. Look to them. When our goods are sent out they are in perfect condition.

It may be necessary to change our wholesale prices—given in Booklet 6 for dealers—and though we try to avoid this, we reserve the right to do so.

American Cire Company, Limited 164-166 King St. W., Toronto

# TRADE MARK

#### Goodrich=Resflex Single Cube Cires

This is the Goodrich-Resflex Single Tube. It is practically air-tight. You "pump it once a month." Heat doesn't make it leak.


The Goodrich-Resslex Single Tube is made from Goodrich Rubber. Only pure rubber is used. A secret solution is added. This secret solution has made the Goodrich rubber business famous. It gives all Goodrich productions quality. Goodrich-Resslex Single Tubes have this quality.

Of course you know the Goodrich-Resslex catch phrases? They are the rallying cry of many thousands of riders. Over ten million of our advertisements had them. Those two sentences, "pump'em once a month," and "mend'em in a minute" are becoming known all over Canada. But, they are not merely sentences. They are facts.

There are a great many little points connected with this tire. For instance the corrugations in the tread prevent side slip. At the same time they don't throw mud. The mud can cling to a smooth tire—but not to a tire which has the corrugations shaped like those on the Goodrich-Resslex Single Tube.

#### PRICES, SIZES AND KINDS

\$10.00 pair - 28x13/4, 15/8, 11/2, 13/8, Road \$11.00 pair - 30x15/8, 11/2, 13/8, - Road \$11.00 pair - 28x13/8, 11/4, - - - Racing \$13.00 pair - 28x13/4, 15/8, - Tandem or Sulky



Now, the catch phrase as to "mend 'em in a minute" qualities of Goodrich-Resilex Single Tubes may have excited curiosity. You do "mend 'em in a minute," With every pair of Goodrich-Resflex Single Tubes you get a free vest-pocket kit-beautifully nickeled. This tool contains "Jiffy" which fills punctures perfectly, and with the nickeled pump-which is also furnished-you can pump up your tire and have it quickly re-ridable. There is no puncture of a single tube that the "Jiffy"



kit will not cure.

You may get Goodrich-Restlex Single Tubes, the tires of "quality" and "air-tightness," if you are buying a new bicycle, by merely specifying them. Or riders may buy them from local dealers, who will order them, as we don't like to retail directly to riders. You may buy a single Goodrich-Resflex tire, if you like. You may buy the "Jiffy" separately, also.

Between the guarantee and the quality of this

rubber, you will find Goodrich-Resflex Single Tubes most satisfying tires.

We agree till December 31st, 1899, to make good by repair or replacement, any defect in the material or workmanship of 1899 Goodrich-Resflex Single Tubes, provided American Cire Co. Cimited same are sent express prepaid, to us. 164-166 King St. West, Toronto



Goodrich-Resflex -goodness rules.

"Second groove, strong grip."

### "6. & J. Detachables" —the second groove

If there is one tire that would seem to be ideal, it's the Detachable. But ordinary Detachables are not "ideal." Far from it.

Ordinary detachable tires have stiff wire edges. Wire edges make them almost unmanagable. "G. & J. Detachables avoid this. No wire. The grip is at the second groove. Not at the edge. The tighter a "G. & J." is pumped the harder the edges are pushed into the second groove—and the tighter they hold the tire to the rim. Once the tire is pumped up, these edges can't possibly get out. They have a pressure of 60 lbs. per square inch, holding them into the "second groove." Besides, the support of the grooves at the

the support of the grooves at the edge of the rim absolutely protects the second groove from any accidental strain which would be liable



The Tire

dental strain which would be liable to dislodge the edges. Further, there is the frictional support between the canvas protection strip and the opposite edge. Thus everything is bound together.

Cas y	1
"BOSTON LAMINATED"- PAT. 1894.	

The Rim

			PR	CICE	S,	SIZE	S	AND	KINDS			
\$10.00	-	-	-	-	-	-	-	-	26x13/4,	11/2,		Road
\$10.00	~	-	-	-	-	-		-	28x15/8,	11/2,	114,	Road
\$11.00	~	-	-	-	-	-	-	-	30x134,	15/8,	11/2,	Road

The "G. & J." Tires are made of famous Goodrich Rubber, and have all those good qualities which have made the Goodrich-Resslex Single Tubes so famous. The inner tube furnished is the famous Goodrich Inner Tube which you "pump once a month."

The Valve is the Standard Schrader, 1899 pattern, which gives riders repairs for their valves in every little village—and not merely in the large cities.



A pump and kit go with every pair of tires.

The repair kit of the "G. & J." Tire is in a small box enameled in dark blue, occupying almost no space. A supply of cement, emery paper, and rubber completes the outfit. Punctures may be mended very quickly.

The "G. & J." Tires are much easier to manipulate than the detachables usually found. By far the strongest claim in their favor is their "soft edge."

The tubes furnished with "G. & J." Detachables have a plated ferrule at the valve stems. The ferrule protects the rubber from chafing against the side of the wood in the rim. Each of these tubes are stamped. Always look for it. Genuine tubes have the stamp.

Guarantee. Until December 31st, 1899, we will repair or replace any "G. & J." Tires of our make found defective in either workmanship or material, provided same are sent

American Circ Co. Limited to us prepaid.



Trade Prices, Book 6, Page 2



### Morgan & Wright Double Tubes

Morgan & Wright Double Tubes are the best known tires in the world. They are sold

under a liberal guarantee. They are the best double tubes that we have been able to find.

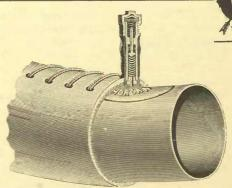
They are fitted with Morgan & Wright valves, and have a Morgan & Wright Inner Tube. These are not the "quick repair"—but ordinary tubes.

With each pair of tires, there is given a free pump and kit. With one tire only, either is given.

You will find that "Morgan & Wright tires are good tires.

Guarantee. Until December 31st, 1899, we will make good by repair or replacement any defects in material or workmanship of Morgan & Wright Double Tube Tires.

Morgan & Wright's Repair Depots, Coronto, Montreal, Winnipeg.




The American Tire Co. do not guarantee Morgan & Wright tires. Send tires to Morgan & Wright.

#### PRICES, SIZES AND KINDS

-	\$8.50	pair	-	-	-	-	-	26x11/2,	13/8,	Road
	\$8.50	pair	-	-	-	-	-	28x1½,	15/8,	Road
	\$9.00	pair	-	-	-	-	-	$30x1\frac{1}{2}$ ,	15/8,	Road

#### XXX Double Cubes

Every repairman needs a cheap tire. We have a cheap double tube. We do not recommend a cheap single tube. Only 2,000 of these "XXX" Double Tubes are made. They have Morgan & Wright



Inner Tubes and good rubber cover. Of course, being sold at a close price, there is no guarantee given on the tire by us. With fair usage however, the tires will give good satisfaction to riders and repairmen.

You make a bigger profit than we do on this tire. You can afford to guarantee it. You needn't guarantee it unless you like. But you can guarantee it this way.

In case a repairman wishes to give a guarantee on the "XXX" Double Tube, he may do it in this manner. Each letter "X" on the tire has four arms. On the three letters there are twelve arms. And there are twelve months in the year. Each arm can represent a month.

Let the six top arms represent January, February, March, April, May and June, and the bottom arms July, August, September, October, November and December.

When you make your own guarantee to the buyer, cut out the arm that represents the month your guarantee expires.

For instance a tire marked "XXX" means that the guarantee expires June 30. A tire marked "XXX," July 31. A tire marked "XXX" expires September 30, but marked "XXX" on October 31. The plan is easily understood. But make your guarantee short.

A personally given guarantee means more sales.

quarantee plan.



Good Trade Prices, Book 8. Or write.



### Inner Cubes for everyone

We have five lines of inner tubes. The first is the Goodrich Inner Tube. The Goodrich Inner Tubes, you "pump once a month." The rubber is perfectly air-tight.

The next tubes are the "Nunsuch" and the "Morgan & Wright." Both

Trut. Ct 1

these are good tubes.

Butt E

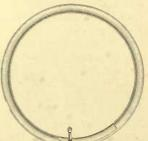
Then comes the "Nextbest," complete with 1899 Schrader Valve, and finally the "Aboutright,"

made by Morgan & Wright. If carefully used, the two last tubes will be found pleasingly perfect. Either style is furnished.

no	ded Style.							Either	Style
	Goodrich In	ner	Tub	es	_	-	-	\$1.75	each.
	Nunsuch	_	-	-	-	~	-	\$1.55	44
	M. & W.	-	-	-	-	-	-	\$1.55	44
	Nextbest	-	-	-	_	-	- ,	\$1.35	66
	Aboutright	-	-	-	~	-	-	\$1.25	44
	-								

In showing customers the Goodrich Inner Tubes, you can easily stretch it to 35 feet. That is a proof that the gum is strong and pure.

Be careful not to "balloon" tubes. It strains the tube. It does no good.



Continuous Style.

### Acetylene Gas Camps

They call this lamp the "B. & R." It burns about five hours at a time.

To light it, calcium carbide is put into the lower part of the lamp, and water into the upper.

As the water drips on the calcium carbide it makes the wonderful Acetylene gas. You can't put the light out by shaking the lamp, for that only shakes down more water and makes more gas. The harder you ride the brighter this light burns.

Acetylene is the gas that The reflector doesn't is as bright as electric light. spread the light, but it sends it straight ahead on the path. It has a bull's eye lens. That keeps the light where it should be shed. It is a light, not a bicycle signal. At a distance this lamp looks like an elec Price - \$3.75 tric arc lamp. "It's hot."

A day break in your front forks.

rade Prices, Book 8. Or write.



#### small Balls and swell Bells

These balls are carefully hammered out of steel. 19-10000 of

an inch of correctness. They are so hard you can hardly

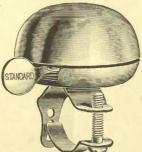
Made by "Fitchburg Steel Ball Co."

#### Bells

break them with a hammer.



120. 134 in., double stroke. 25c. each.



600. Rotary stroke, 134. 35c. each. 610. Same, 2 in., 45c.

They are within You can never break them while in the bearing.

> We needn't say anything about these balls.

> They're too we'l known.



640. 134 in., rotary stroke. lock clamp, 45c. each.



No. "8D," 1¾ in., adjustable lever. 75c.



No. "5P," 2¼ in., push button adjustable, \$1.50.



"3P," 2¼ in., adjustable button, \$1.35.

Numbers 600 and 610 have ordinary levers. We have two numbers "77" and "67" which are the same, but with adjustable lever. No. 67, 2 inch, sells for 60c., and 77, 14 inch, for 50c. Nos. "5P" and "3P" are wound up like a clock. When you press the button the bell rings. The harder you press the louder the sound. "8D" is bell "77" with a chased top.

By an adjustable lever or button we mean a lever or button that can be turned around to any position. Standard levers cannot be moved.



Fix to any bar.

Can't beat these.

### Bells—the "Peerless"

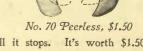
These Peerless bells are absolutely "up-to-date." They are highly nickeled and attractive. To put one on the handle bar, you turn the top and base to the right. To adjust

the lever, you turn the base only to the proper position. To lock



No. 80 Peerless, \$1.50





into that position, you turn the top till it stops. It's worth \$1.50, because it's good. Can't be beaten.

These "Peerless" bells are very novel, and although they look heavy they are very light. They are the best bells we have ever seen in Canada.

### Good Chains and Carriers—Brushes

Brushes. These brushes are manufactured especially for enamelling. An enameller need have no fear of leaving hair on the enamelled surface—the brushes are perfectly safe. "Sable hair" is used which is by far the best for bicycle enamelling. Flat brushes of course.

Carriers. The "Victor" bundle carrier is a strong elastic band which hooks around both handlebar and parcel. It may also be used as a trousers' guard.

Red Rubber - - - per pair, 20c.



"8 P."

Chains. This shows the "Indianapolis" chain. The sides are polished and bright, but the blocks are straw tempered, 3/16 inches wide. Very popular in the United States. Standard length for wheels, each chain - - - - \$1.25





### the "Baldwin" a detachable chain

#### Prices

(With repairs) of each standard bicycle "Baldwin" chain.

No.  $\frac{3}{16}$  or  $\frac{1}{4}$  wide. Each AB Baldwin, any width - \$1.50 B Baldwin, any width - 1.75 D Baldwin, any width - 1.90 C Baldwin, any width - 2.60

Racer Baldwin, & in. only, nickel steel, plated - - 3.00

The differing prices of the Baldwin are due to the quality and finish of the steel—the design is unvaried.

If your chain breaks when you're on the road you'll want a new link in "bad." That is the idea on which the makers have acted when they made the "Baldwin."

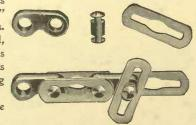
As you may see, the chain consists of three parts. When the chain is under strain it is like an ordinary chain—when an accident happens it can be mended in a few moments. And they are very light. When a rider is compelled to use the repair feature of the "Baldwin" he will be more than pleased with the results.

All the "Baldwin" chains have "B" blocks, and the rivets, blocks, and sides are hardened.

The "AB" chain has white links, chains "B" and "D" have blued sides.
"C" chain is nickeled, but the sides are blued, as

but the sides are blued, as is also the racer, which is a particularly fine looking chain.

This cut shows the three parts.



# Clips and Coasters

Clips for trousers are the safest of appliances—when you think of the accidents that happen from sprocket and chain. We think the vest pocket style we show is very neat. But we take pride in our horseshoe-shaped clip, too. The idea of the cloth-covered horseshoe clip is to prevent the bare clip from injuring the rider's trousers with rust. The enameled horseshoe clip does the same thing. The "corrugated" clip has additional strength from the corrugations, and it is made narrower and lighter than an ordinary clip.

" Can't scratch the enamel."

Corrugated Enamelled Horseshoe Clip - 10c. pair Perfection Enamelled Horseshoe Clip - 10c. pair Vest Pocket Blued Sleel Clip, like cut - 10c. pair Cloth-covered Horseshoe Clip, to prevent rust, 15c. pair



Coasters are one of those popular bicycle 10c. pair. attachments that nearly every rider wants to have. These are attached by a single bolt, don't scratch the enamel, and are folded up against the fork when not in use. Of course, it is highly nickeled.

25c. pair.

Price, per pair - - - 25c.

Wish you had a pair of Coasters?

"Long Distance" Page.

### Covers and C.vclometers

Covers are often sold for tires that have been worn to the canvas. They make a tire good as new. We have these covers for both Morgan & Wright Double Tubes and G. & J. Detachables. When received they are all ready to put on. Lace up the Morgan & Wright cover with a shoe lace, after inserting the inner tube. Cement on rim, partially blow up, and allow to stand. When cement is set, blow

up as hard as you like. M. & W. Covers, 26x28 in. - - - Each, \$3.50 M. & W. Covers. 30 in. - - Each. 3.75

G. & J. Detachable Covers, 26x28 in., Each, 450 G. & J. Detachable Covers. 30 in.. Each. 4.75

Eyclometers. A good Cyclometer is almost a necessity for riders now-a-days there's so much long distance riding done. We guarantee this Cyclometer-it is the "20th Century," and if it goes wrong the rider 'll lose nothing.

You will notice that the last figure in this cyclometer is red. That signifies tenths of miles. Every 176 yards a rider travels, the cyclometer moves forward the red figure to the next higher number. It is attached to the right fork of the wheel, and may be easily read from the saddle.

Price - - - Each. \$1.00



#### Goodflex Enamel

This shows a case of good "Goodflex" enamel. These enamels are made in France, and the coloring material is added here. They are free from asphaltum, which injures the quality of so much enamel.

They are made in fourteen colors, and we can supply you with the color you wish on writing. Color card mailed free.

These enamels may be flowed on the frames with a brush, the same way varnish is applied. No after coat of varnish is needed because Goodflex Enamels dry with a high finish. Stir the enamel up well. Be very careful about adding turpentine to them to thin them.

They are sold in

Baking Enamels. A totally different kind of enamel is the Goodslex Baking Enamel. These are baked on. They have to be baked. They give a glossier.

harder surface than the air-drying enamel. Two coats are used, the "Goodflex First Coat Baking Enamel" and "Goodflex Finishing Enamel."

Our Goodflex Black Baking Enamels give a hard high finish to the frames. For colors, there is an increase in cost. Of course these baking enamels are only useful to those having an oven like the one on the next page.





Good- C flex



#### Goodflex Enamelling Oven

Baking Enamel should be baked, not dried by hot air. This oven bakes by direct heat. All open-hearth ovens dry the

enamel, by a current of hot air, rather than bake it hard, The frame and walls are made of steel, and the base is a steel casting. The ordinary baking for a bicycle frame has been four to six hours. By means of this oven, and our Goodflex Enamel, you can conduct a successful baking in one hour. We fit a burner for gas, gasoline, or kerosene as desired. The required temperature for enamelling, which amounts to 420 degrees Fahrenheit can be obtained in five minutes with one of these ovens. The cost of a Goodflex oven is only a few dollars, and a great deal of money can be made by re-enamelling frames.

It is not hard to enamel frames. We send full directions with every oven sold. The sizes of Goodflex Enamelling Ovens begin with an oven for two single frames, and run up till large enough for six tandem frames at once. We make special sizes to order.

Write us for special information.



### Frame Protectors — Two Styles


A new bicycle with drop or ram's horn bars is certain to have the enamel broken off where it strikes the top tube. have two very nice rubber frame

The Morgan

and Wright style at the top of this page is very pleasing to some riders.


That isn't necessary. We have two very nice rubber frame protectors for the purpose of shielding the top tube from the handlebar.

Goodrich Style.



Price, 25c.

Morgan & Wright Style.



Price, 20c.

Others like the Goodrich style below. Each of these "Buffers" has a steel spring concealed in the rubber. The Goodrich Protector contains a wide spring—the Morgan & Wright a narrow one. This spring is pulled open, and closes tightly on the top tube.

M. & W. Frame Protector, red, each - 20c. Goodrich Frame Protector, black or red, each, 25c.


"Spare the protectors and spoil the enamel."



#### Some Novel Good Grips

The old cork grips were so unsatisfactory that we have searched the country for something "new"—and good. We have discovered a grip made of leather that can't break. We have discovered another grip made of "corkine." Still another has a paper reinforcement inside which keeps it from breaking.

Relief Grips are grips for another purpose. They are made of soft sponge rubber or corrugated hard rubber. They take up handlebar vibration and prevent sore wrists.



Leather, per pair, 35c.

	Pair
Leather Grips	35c.
Paper Lined Grips	20c.
"Inlaid" Grips, Colored Enamel,	35c.

The hard rubber grips are furnished with a spring inside, and they slip over the handlebar and clasp it tightly. The sponge rubber relief grips are in one piece, and are slipped over the regular cork grips on the end of the handlebar.

The "Inlaid" Grips, of which we show a cut, have a nickeled pattern inlaid in enamel of various colors. Not only does this make the end of the grip stronger, but it makes it very ornamental.

The leather grip, however, we consider a very worthy innovation. As soon as riders become acquainted with it, it will become popular.



#### Handsome Handlebars

The fault with a good many handlebars is their sameness of design. It is a fact also that very few handlebars are curved gracefully.

s1.50 owing to the fact that hand work is used in making curves.

We are very glad to show you a passable novelty or two. One we know

will be the Octagon bar at the top of the page. The sunlight glances off the flat surface of this bar and produces a very pretty effect. We also have this wide Schinneer bar, as it is called, in a corres-

Price, \$2.00

ponding upturn, in octagon shape, or in ordinary tubing. The adjustable bar is very satisfactory. The

ordinary bar shown at left has a very graceful curve.

#### The Prices are

Schinneer Octagon - Down, \$2.00
Schinneer Octagon - Up, 2.00
Schinneer Round - Down, 1.50
Schinneer Round - Up, 1.50
Ordinary, - \$1.50
Adjustable - 1.75

These prices do not include grips.

The Adjustable bar may be made either a ramshorn or a bar of pronounced upturn as desired.








#### Good Strong Hubs

The Hub we show in this page is called the "Beats All," because it beats all. You know the maker well. It is the best hub made in Canada. It's 32 spoke front and 36 spoke rear. You have sprockets of 7, 8, 9, or 10 tooth. It runs easy. It's finely nickled. It's dust-proof.

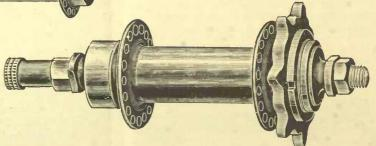
You oil it once a season.

We think it will be hard for you to find a better hub than the "Beats All."
We have never know of one to break down.
It is strong as well as handsome.



"Beats All" hub Per Set, \$3.75


Guaranteed—replaced free in case of defects.




# the "Excelsior" Hub

This is another good Canadian hub. It is especially nice looking—finely finished—and is dust-proof and smooth running.

They are guaranteed by the makers. When anything is defective in their material or workmanship they are repaired free.



Price, per set - - - - - - - - - \$3.00



As in the "Beats All," the sprockets are 7, 8, 9, or 10 tooth, as desired. The hub is oiled at the beginning of the season and needs no further care. They are nicely nickeled.

And guaranteed.

A wheel is no stronger than its hub.


Trade Prices, Book 6, Page 7



# "Plew" hub **Eubricants**

This is a good Hub for such as are desirous of getting are liable article at a price which is not exorbitant. We thoroughly recommend the Hub in question. It will be found to be most satisfactory to the rider or repairman. The price is \$2.75 per set.

In the "Plew" you will find a most satisfactory hub for use in repair shops. To oil it the cone is taken out by unscrewing the binding nuts, and a single application of oil does for a long time. The standard sprocket furnished for the rear hub is nine-tooth, and it is kept in nine-tooth only. It is a guaranteed hub, and has a high, accurate, nickeled finish.



**Lubricants Almonoil** is made expressly for the use of bicycle riders on the road. It is a jelly like lubricant, which comes in tubes, and which is very handy to carry in the tool bag. It makes chains run very easily, but it is especially good for hub and crank hanger ball races because it does not gather dust to any entent.

Unlike most chain lubricants carried in tubes, Almonoil will not soil the hands, and it has the additional quality of giving a very fine polish with which to finish off the enameled parts of a wheel.

Almonoil is also a nice temporary finish for all nickeled parts of the bicycle, which it keeps from tarnishing. A little Almonoil on a rag will clean a chain off as well as oil it. 10c. a tube.

Even in the hotest weather, Almonoil does not melt.

# **Eubricants** --- Chain

The trouble with a chain lubricant is that it has to be as dry as possible in order to avoid the gathering of dust on the chain. The best known dry lubricant is graphite. Graphite, however, is very dirty and dusty. Often it contains grit, which is as bad as dust from the road. Some makers have tried to avoid the dusty quality

of loose graphite by incorporating it with a heavy oil, such as grease, making a solid stick. The trouble with this kind of a chain lubricant is that it remains for the most part on the outside of the chain, discoloring everything, and what works into the chain is too heavy for fast moving parts. Our chain lubricant—Goodflex Chain Lubricant—contains fine graphite in suspension in a jelly-like oil which flows the graphite to all parts of the chain, and evaporates where it is exposed to the air, thus leaving the chain no surface to catch dirt.



The portion which is applied to the sprocket dries, leaving a fine layer of the purest graphite to take up the friction between block and tooth. It is especially useful when chain and sprockets are new, preventing the wear which brings about this frictional contact, and preventing chain stretch.

The tubes are very cleanly, and may be carried in tool bag or pocket without the least danger of leakage.





### Metal Preservatives Mushrooms

Our Metal Preservative is a preparation for preventing the tarnishing of bright metal surfaces on wheels or machinery. It is absolutely colorless and is flowed on with a brush. It comes in ½ pint cans, and costs 25c. a can.

In applying it, be careful to do so in a warm room where the Preservative will flow perfectly.

Copal Varnish. As a preservative for enamel and metal, we use Copal Varnish put up specially for us. This varnish is clean and colorless and gives a very bright finish. These cans of Copal Varnish in  $\frac{1}{2}$  pint sizes cost 50c. each. Not only are they good for putting over baking and air drying enamels, but they are very valuable for attaching grips to handlebars.

Mushrooms are finished in two styles of the nicest rubber. We can guarantee that ours will not loosen from the inner tube or tire, and that they will be most satisfactory. No retail price.

The proper way to attach a mushroom to an inner tube is to first clean both surfaces with either emery paper or benzine. When perfectly dry, apply Goodflex Rubber Cement to both the tube and the mushroom and press together. If there is no hole in the Inner Tube, make one by means of a hot iron, and place the centre of the mushroom exactly over the hole in the tube.

To attach a mushroom to a Single Tube Tire, the first step is to cut out the old valve stem, then clean the inside of the tire thoroughly with benzine. When this is done, insert the mushroom, having applied Goodrich 434 Vulcanising Solution (and allowed same to dry) to its upper surface only, being very careful not to allow any of the solution to get on the lower side of mushroom. If there is a cavity around stem, pack same with raw gum, then vulcanise the whole in a Goodrich Junior Vulcaniser for twenty minutes.

A page on Oilers

Here we have a lot of oilers. The "Perfect," which is shown along, side this is an oiler to go into the vest pocket if necessary. To the right of this page



25c.

SELF-CLOSING VALVE (OPENED)

This "Handy" oiler

is an oiler that is supposed to stay in the shop or the home. throws a generous stream of oil.

The "Leader," the "Gem," and "Canteen" oiler are very desirable for tool bag purposes, and are illustrated herewith.

These little oilers will be found very handy and cleanly for

riders-and it is needless to say how important oil is to a wheelman.

The "Leader" is a particularly small nice oiler to use in reaching awkward places in the machine. The cap screws tightly on the nozzel and doesn't allow a drop of oil to escape.

The "Canteen" oiler is very thin and flat, while the corrugated barrel makes the "Gem" oiler strong.

All are the don't-leak kind.



Leader. 15c.



Gem. 10c. Canteen, 15c.



"Spare the oil and spoil the fun."



#### Good Goodflex Oil

The best oil is free from chemicals. Chemicals corrode bearings. They make them rough. Some oils are impure. They contain acids. Goodflex Oil is absolutely pure.

If an oil is too light, it will "cut" the bearing the same way sand in the bearing would do. A poor oil will run as thin as alcohol or benzine when it gets hot. For an example, put a little leaf lard in a journal box of some machine, and watch the journal heat up within five minutes. Goodflex Cycle Oil never thins out under use.

For slow machinery, a heavy oil like tallow is the best. For fast machinery, like a bicycle hub, a light oil of good quality is necessary. Goodflex Cycle Oil is an ideal good light oil.

Goodflex Oil never stiffens in hot weather. It contains no dregs. It is made for bicycles. It is too pure to "gum." "Gum" indicates the weighting of a poor light oil with resins. Goodflex Oil is good.

The more careful a rider is to get a good oil, the better will he be able to ride long distances. A poorly oiled bicycle means not only a great deal of extra work on the part of the rider, but an unnecessary strain on the bicycle itself. A bicycle which has been habitually poorly oiled, or left unoiled, will often break down when least expected. Threads will strip, cones will break, balls will have to be continually replaced.



10c.

## "Professional" Pedal

This is an upside-up pedal. Nothing ever gets below the crank pin. Besides, see how light it is.

The idea in this pedal is to omit the useless bottom of a pedal, to expend that weight in a toe clip that doesn't come off, to put all the pedal above the

line of the crank pin, to avoid accidents from wheels with low crank hangers, to make a strong pedal with the least weight.


It is a good racing pedal. But it is strong enough for road work. It is for "professionals" or "scorchers."

It is finely nickeled. It is guaranteed. It represents goodness in every point known of pedal construction. It comes "high." It's "on top."

The pedal pins are standard thread. Fit any crank. The only bolts in the pedal are the bolts which attach the toe clips to the pedal body. Everything else is accurately riveted.

There is a clearance of one inch given by the use of this pedal, which could not be given by an ordinary pedal.

It is most satisfactory to riders because of its simplicity and its good looks. It is well worth \$3.00.



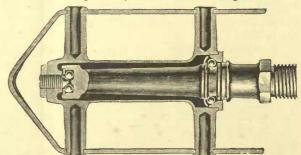





### Explaining the "Uelox" Pedal

This pedal runs very easily and is adjusted by a single nut on the end of the pedal, The pin may be removed from the pedal body and replaced without disturbing the adjustment of the bearings. The

ture in Velox pedal construction is that to adjust the pedal, a turn of the cone is given with a screw driver, which can be done in a moment. Then, with a wrench, the adjustment is locked by turning the nut. It is the easiest possible matter to adjust the pedal accurately. Once adjusted it remains adjusted. The oiling of the pedal is effected by unscrewing the cone at inner end of pedal.





notable fea-

Price of this style, per pair, \$2.75.

As will be seen from the cut, this adjustment can be made in a moment. And wear can be taken up by this Velox ball retaining adjustment. Guaranteed.


#### More Pedals

We also show three great pedals. The one in the left column is the famous "King." The next one on top of right column is the "Banner,"

and the bottom one to the right is the "Snapper," which is a bargain.

In all three pedals a choice is given as to whether rat trap or rubber styles will be used.

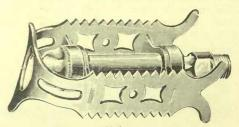
We have these pedals in stock in both Rat Trap and Combination styles.



"Banner," \$1.50 per pair.
"Banner Combination," \$1.75 per pair.



"Combination King," \$2.25 per pair. "King Rat Traps," \$2.00 per pair.



"Snapper," \$1.25 per pair.
"Combination Snapper," \$1.50 per pair.



"Three good things."

Bikes given new feet.

#### Protection Strips

Often good tires like the Goodrich-Restlex Single Tubes are worn down to the canvas through long running. If run longer, the tire will be ruined.

But, by attaching the Tread Band, which can be done at home, by any rider, this worn tire can be made quite as good as when it was new. Without

doubt they are a very good thing. Many are being sold. They give satisfaction. Sold by the pair, or separately, at 90c. each, unfitted—for 28 in. wheels only.

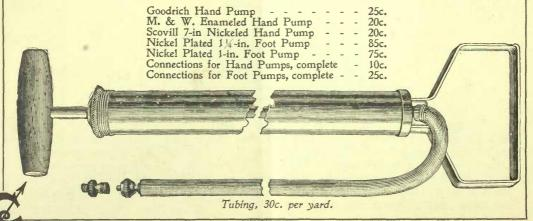


To attach these Protection Strips we advise the services of a repair man if possible. A repair man, however is not necessary. To attach, first clean your tire with benzine, and also the inner side of your Protection Strip. Then blow your tire up on your rim and apply Goodflex Rubber Cement to the whole tread all around. Let it dry for 90 seconds. Then slip on your Protection Strip. Once your Protection Strip is on, proceed to "true" it by pulling it off six inches at a time, and replacing it exactly on the centre of your tire. When you have it trued all around, press firmly into position, and leave over night to set.

A page on Pumps

We have a number of good quality Pumps that we are showing. We do not wish you to think that these are the cheaply gotten up pumps which are unfortunitely common among riders. The Goodrich hand pump is especially well put together, and is very superior. The Scovill pumps are well known and worthy.

The Scovill pump has a strong metal stirrup. Morgan & Wright pumps are enameled in black.



"Easy pumping here."



#### Puncture Band, Cape

When a Goodrich-Resflex Single Tube is punctured while on the road, you apply the Jiffy tool and "mend it in a minute." When you cut a Goodrich-Resflex Single Tube, apply Jiffy liberally, bind the parts together with tire tape, and surround the whole with the puncture band. The button at

one end slips into the loop at the other. Once on it can't come loose. It serves its purpose until you reach home again after the day is done, where you can have the cut vulcanized. You can prevent any break down while on the road by the use of the band and the liberal appli-



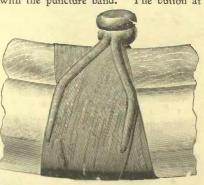
cation of "Jiffy."

If you are riding a double tube,

the operation is the same—except that you use a Morgan & Wright kit, or the kit furnished with your tire, and proceed as before. The puncture bands sell at 25c. each.

A pair of the Puncture Bands are often used as a parcel carrier. Some riders use the Puncture Bands as trousers guards. They are very handy.

Cape. We sell a good tire tape that does not drop apart once it is pressed together. It comes in 1 oz. rolls carefully protected from the air by tinfoil. Sell at 5c. a roll.







Racer, 13/8 in.



13/8 Road

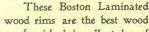


Racer, 11/4 in.

"BOSTON LAMINATED"
PAT. 894.

11/2 Road Crescent





rims to be found in the market. They are furnished in all styles of which only a few are shown. We recommend them highly because we know them to be good.

You cannot split them, as the laminations prevent weaknesses developing in the rims. We carry these rims in all sizes and styles, besides those pictured on this page. The prices for those we show here are \$1.50 per pair.

Saw-Tooth Washers. We have a very good lot of Saw-Tooth Rim Washers that we sell in 1000 lots. They are good.

They are of pressed steel, and we doubt if a spoke nipple could be pulled through them under any strain. They are absolutely safe.

G. & J. Detachable

"BOSTON FAMINATED"

TRADE MARY

Look at their ..... shape.

Trade Prices, Book 6, Page 10. Also write.



#### Resflexine, Circine, Restorative, Jiffy

Restlexine is a liquid preparation for injection into tires in summer. In cheap tires, the reduction in price is made by reducing the amount of gum used. To make up for the small amount of rubber gum, the gum is heavily loaded with certain insoluble, powered chemicals. In

hot weather, as the tire is ridden, these little particles of powder drop out from the substance of the rubber and leave minute air holes through which the air begins to leak, giving the tire "heat leak." The reason Goodrich-Resflex Single Tubes, or Goodrich Inner Tubes need pumping "once a month" is because the rubber in them is pure and has no such adulterating chemicals. The function of Resflexine is to stop this heat-leak. It permeates all these minute pores. Air can't get out. It is not acid, and it does not prevent the tire from being repaired later. At any time desired the Resflexine may be washed out of the tire with water. It does not hurt the tire in any way, and does not invalidate the guarantee.

Circine does for the outside of a tire what Resslexine does for the inside.

Restorative makes old tires look like new. It freshens them up.

Jiffy cures punctures in tires. This is a secret preparation of rubber made by the Goodrich Company. For repairmen it comes in pints, quarts, and gallons. For riders it comes in tubes. It is applied by means of the Jiffy tool, to be found on page 2.

"Jiffy" has another use. When you get a tire to repair, put it liberally inside the tire, having diluted it with benzine, and it will stop cheap porous tires from leaking. In that it is very valuable.

Resslexine, 75c. a can. Tireine, 25c. a tube. Restorative, no retail price.


Jiffy in tubes, 10c. each. Jiffy in cans, no retail price.

### Wheeler Saddles

The Wheeler Saddles are the best standard saddle in the United States. They have the reputation that comes from being given on all "big" wheels,

and they have the quality that puts them there.

The Wheeler Saddles are noted for their anatomical



correctness
of design
and the
high quality of the material
that goes into them. The
Wheeler Saddles we list
here are made in Canada.
At the lower left hand

corner of this page we show the "Wheeler Extra," As you can see it is thickly pad-



The Coiled Spring.

ded with felt, on a stamped steel base. The base is shaped anatomically, and the resulting non-liability to chafe makes it very comfortable. You can ride the "Wheeler" Saddle a long distance without the discomfort usually felt. This "Extra" is made specially in a novel style, called the "Plaid," in which a Tartan effect is given by a design on the leather,





"In the seats—

## G

### —also the "Siteasy"

Which gives a natty appearance to a bicycle. Both plaid and ordinary styles are fitted with the coil springs, which remove all jolting. The special

road saddle, and the cork-top racer shown here are very comfortable. They should be tilted up at the front much more than the "Extra," when ridden far. All Wheeler Saddles are guaranteed. We also have the "Siteasy" a saddle not so

"Siteasy" a saddle not so costly as the Wheeler lines, although also guaranteed. It is a good saddle.



#### Cork-top Racer.

With Coils	Plain Springs		
Wheeler Extra-for Men \$3.00 each	\$2.75 each		
Wheeler Extra-for Ladies 3.00 each	each		
Wheeler Special-Felt Padded - 3.00 each	275 each		
Wheeler Cork-top-Racer each	2.75 each		
Siteasy (F. or G.) each	2.25 each		
Siteasy (D. or E.) each	1.75 each		
Siteasy (B. or C.) each	1 25 each		

Special Road.

#### Spokes, Nipples and Cool Bags

Spokes and Nipples are carried in stock by us for repairmen, and we are able to fill orders for either instantly from our stock. These spokes are made from the best steel wire, and are highly nickeled. The nipples are standard

threaded from bronze, and are nickeled to prevent corrosion. No polishing is done on the nipples, as in nickeling them a very smooth finish is imparted.

Price 65c. Both grades are sewn strongly and well.

Cool Bags are some of the bicycle fittings that are occasionally sold retail. We show here a pair suitable for sales. We have

them in two grades, the lowest grade, of imitation leather, the second grade of a very fine, strong, orange leather.



The prices are:

Ladies' Imitation	"21"	-	-	-	50c.	each.
Ladies' Leather	"25"	-	-	-	75c.	each.
Men's Imitation	"21"	-	-	-	40c.	each.
Men's Leather	"25"	~	-	-	65c.	each.



Nothing wrong about these.

# TRADE MARK

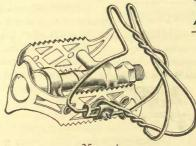
### Toeses Clips

We have a good line of Toe Clips. This is the Thines Basket Clip. Once on the pedal and adjusted it stays on. Once your toes are in they stay in. But when you want to take them out it's

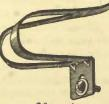
easy. They are safe, light clips. On the left hand we show the "Easyfit" clip. This clip does not touch the toes. It grips the sole. It is easy to ride with, and is quite safe, for the foot can be extracted instantly. It is much lighter than it

looks. It is made of steel. At the lower hand we show our C. P. C. Clip, which sells at 20 cents per pair. The feature of this clip is the brace where the toe clip proper leaves the pedave. Th. That makes it a strong clip where ordinary steel clips are weak.

We have also the well known "Star Clips." Then we have a flat wire clip which does not hurt the foot the way a round clip does.



25c. pair.



20c. pair.



40c. pair.

### Soapstone —Valves

**Soapstone** is used by both riders and repairmen. When an inner tube is being placed in a tire cover it is first shaken around inside to enable the inner tube to slip easily.

When a tire is being vulcanised, the surface of the vulcaniser is covered with soapstone to prevent the tire from adhering to the hot bed which effects the necessary chemical union between the sulphur and rubber.

To apply it pour the soapstone into a small cheesecloth bag and sift it out as required.

In cementing, soapstone should be applied liberally to the hands of the repairman to remove the adherent properties of the cement.

These cans contain a pound, and when they are retailed to riders they cost 10c.

s—the **Neverleak** is a very simple valve with a metal stem and attached mushroom. It can be placed on any inner tube by simply perforating the tube, and cementing the tube over the perforation. The walls of the tube



10c.

form their own valve against the well. As an additional precaution, the plunger locks tightly against the mushroom above it. Any repairman can put them on. Over in the United States these valves have sold at \$1.00 a pair. Their cost in Canada is 50c. per pair, with the repairman's charge for attaching added.

It will be impossible to cut off the stem with this Neverleak Valve, the stem being wholly of metal.





#### Uulcanising Supplies

These are the supplies that are used in vulcanising. The space is somewhat crowded, and only the essential features of each line are given.

The first is "Goodrich 434 Solution" which vulcanises plugs in tires, and mushrooms to single tubes. Apply the 434 Solution to the top and stem of

the mushroom, or the top and stem of the plug. Let dry. Be very careful to leave bottom of plug or mushroom clean. Clean the surface of tire where operation is to be done very carefully. When solution is dry, place plug or mushroom in position, and vulcanise for 12 minutes.

"434 Gum" is used to fill in all cavities not filled by the plug or mushroom. This prepared gum comes in sheets.

Plug Pliers are used to draw the plug base firmly against the inner surface of the tire.

**Uulcanising Patches** are ready-prepared patches of 434 gum and friction cloth, to vulcanise into cuts on single tubes and covers. Make them yourself out of the friction cloth and the gum bought separately, if you like them.

Unicaniser Compound Number 10, and Unicaniser Compound Number 11 are an entirely different set of solutions. They come in tubes. First clean the work. Apply Number 10 and dry. Then apply Number 11 and dry. Then use 434 Gum as above. Then, vulcanise.

Friction Duck is heavy cloth, saturated with a secret cement, and used as a reinforcement when vulcanising either cuts or tears in covers. It is heavy.

Friction Muslin is a thinner cloth used for the same purposes, when the strain will not be so great. It is lighter, and does not cost so much. The cost of making a patch with the muslin is less than with the duck. Sold by the square yard.

### "Goodrich" Uulcanizer

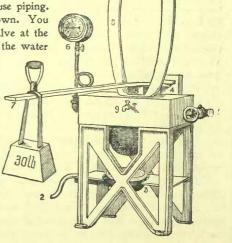
This Goodrich Vulcanizer is the best vulcanizer shown on the market. It is to be used with gas, and in the cut, 3 shows the burner and 2 the rubber tube connecting with the main or house piping.

It vulcanizes by means of steam and has a gauge as shown. You let the water into the steam chamber through the valve at the right, opening the valve 9 at the same time. When the water

flows from 9 the chamber is full for proper vulcanizing. The tire to be vulcanized is suspended over the bed of the vulcanizer in the manner shown, with a thick piece of rubber between it and the weighted rod 7. Keep the steam at 80 lbs. pressure, neither more nor less, and cure for not less than 15 minutes nor more than 20.

We have a little book for dealers which tells all about using the vulcanizer. There is a good deal of money in vulcanizing tires, and this vulcanizer will do the very best of work. Ask us for our price, and send for the little book we have about using them.

For a smaller vulcanizer after this style, we strongly recommend the "Goodrich Jr." which is better suited to small traders.






# TRADE MARK

### Morgan & Wright Uulcaniser

This cut shows the Morgan & Wright Vulcaniser which can vulcanise as many as a dozen tires at one time. Like the "Goodrich" on the opposite page, this is a steam vulcaniser, and, in the cut shown with fittings for gasoline heat. The water is contained in a

boiler, A, and s'eam is admitted by the valve V in the dome N, to the hollow bar G, to which the tires are hung, as shown. There is a thermometer and gauge, and a weighted safety valve to prevent accidents. No particular trouble will be found in operating it. There is no list price, but dealers may obtain quotations upon request.

In using this vulcaniser, the dealer should open the valve "C" each morning, and pour water into the boiler through the funnel B until the height is shown as almost at the top of the guage H. To prevent possible choking of the gauge tubes, the lower and upper stopcocks at U and V should be frequently blown out for an instant. The stopcock Q at the



end of the arm G should be opened for a time to blow the air out of the boiler and arm, when about to commence vulcanising. The steam from this vulcaniser is absolutely dry, being taken from a dome after the manner of a horizontal boiler. By a sheet iron jacket, the heat from the burner is concentrated into heating the boiler, without unduly heating the surrounding room, the hot air, finally passing out through the holes at Y.

### Small Uulcanisers---Valves

SCHRADER UNIVERSAL VALVE
PAT., JULY, 19, 1898.

oh my.

We have also the smaller vulcanisers for use by the dealer and repairmen in small towns where the business is not very large. The larger one, which is called the Redcross Vulcaniser, is heated by means of a spirit lamp placed under the dome shaped boiler, while the smaller one receives its

heat direct from a spirit lamp placed underneath the bed. In the cut of the smaller one, the funnel is placed in position for the purpose of showing how easy it is to supply the lamp with alcohol.

Valves. In addition to the Neverleak Valve shown on a preceding page, we show the Wood, which is a Canadian valve, and the 1899 Schrader in both shoe and mushroom patterns. The cut shows the extreme simplicity of the 1899 Schrader, which we recommend highly.

The cap of each Schrader Valve forms a tool for the taking out of the parts. Only three parts are used in this







Small. but—



#### Rubber Cements, Sheet Rubber

Goodflex Rubber Cement is very easy to manipulate. In comes in tubes for the rider. Very small tubes for pocket repair outlits are sold at 5 cents a tube. The tubes we show in this cut of box sell at 15 cents each, and are supposed to be used in tool bags. For the especial use of repair-

men, however, Goodflex Rubber Cement is furnished in ¼ pint, pint, quart, and gallon tins. To apply, first clean the surface with emery paper or benzine, and when perfectly dry again, apply the cement. In a few seconds it will glaze over. Then, apply a second coating in like manner. If an especially strong joining is required, apply three coats altogether. When both surfaces have received their coatings, and are glazed over for the last time, press firmly together, and allow to set. According to the state of the atmosphere, it takes from 30 to 90 seconds for a coating of cement to dry sufficiently to recoat or cement. Goodflex Rubber Cement should never be used under the direct rays of the sun.



Sheet Rubber is supplied in rolls about 4 inches wide and a yard long for use with Goodflex Rubber Cement. It is sold separately to dealers who retail it as needed to riders. It is of the best Goodrich quality, and no difficulty will be found with it, either as a repair shop supply or as a retail article.

The Sheet Rubber stretches five times its normal length. That proves it's good.

### Wood Rim Cement Wrenches

Our Goodflex Wood Rim Cement is for use by riders, in tubes like this. It dries up in a

very short time. It is sold in tubes, and produces a very safe, permanent attachment between tire and rim in four hours.

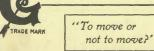
Urenches. We have two nice wrenches, both nicely nickeled. The Billings & Spencer have a very attractive appearance, and the handle is large. The Enterprise Wrench is cheaper, but is a very good wrench for the money.







Price 50c.



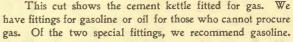
Cement. Kettles

ORGAN & WAIGH

The old way to put hard tire cement on rims was very troublesome. This is the new way. When the rim is on the wheel and trued up, it is run around on the wheel of the kettle. The little wheel takes up the hot cement as it passes around and transfers it to the rim. The more times the bicycle wheel is turned, the

thicker is the cement deposited on the rim. Thus hard cement can be put on very thinly or very thickly





Fard Cements are carried in a number of kinds. We recommend our hard Cire Cement which comes in one 1b. cakes as the best possible cement for use. It is made specially for us. We recommend also our "Stickphast" Cement, which comes in a cylindrical wooden box. As the cement is needed, box and cement are broken off with a blow from a hammer.

A hard cement should be soft enough to hold very strongly to the rim. It should not be so hard as to be brittle. If it is too hard it will not adhere to the tire. If it is too soft it will stick to everything, and work out from between tire and rim in hot weather.

### "Uery Catest" Kandlebars

We are pleased to show the five latest handlebars. At the left will be found the Resslex Ramshorn Bar which costs \$1.50, retail. It is novel looking and is especially nice

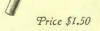
to carry parcels either on the top or suspended with parcel carriers. No doubt this bar will prove a capital

Price \$1.50

seller. Alongside of it we show our new Drop Racer. The drop gives the desired maximum of leverage. The

fourthbar is our Ramshorn, which has a contour seldom seen in hand-made bars. The grace is the result of





placing a workman at bending thousands of bars to one particular curve. Soon he gets exceptional

Price \$1.50

skill in turning an unmatchably fine bar from the same material that an ordinary

workman could manipulate indifferently. At the extreme right and in the centre are our Ordinary Bars, with the same strong and graceful construction as our other bars. All the bars we carry are highly finished, and nickeled on copper, which

renders the nickeling practically impervious to rust from the steel tubing beneath. All our bars are good bars. Everything we sell is good.



\_\_\_\_

Can't get anything newer.



