Maryland Basketball 1982-83

1982-83 Maryland Basketball Schedule

Day	Date		Opponent	Site	Time
Sat.	Nov.	27	Penn State	Balt. Civic Center	8:00
Wed.	Dec.	1	U.M.E.S.	College Park, MD	8:00
Sat.		4	Canisius	Buffalo, NY	8:00
Wed.		8	St. Joseph's	College Park, MD	8:00
Sat.		н	Duquesne	College Park, MD	8:00
Tues.		14	Towson	College Park, MD	8:00
Thurs.		23	U.C.L.A.	College Park, MD	8:00
Mon.	Jan.	3	American	College Park, MD	8:00
Wed.		5	Wm. and Mary	College Park, MD	8:00
Sat.		8	Virginia	College Park, MD	9:00
Wed.		12	North Carolina	Chapel Hill, NC	7:00
Sat.		15	Duke	College Park, MD	8:00
Wed.		19	Clemson	Clemson, SC	7:30
Sat.		22	Notre Dame	College Park, MD	2:30
Wed.		26	Holy Cross	Worcester Centrum Worcester, MA	7:30
Sat.		29	N.C. State	College Park, MD	8:00
Mon.		31	Navy	College Park, MD	8:00
Wed.	Feb.	2	Old Dominion	College Park, MD	8:00
Sat.		5	Georgia Tech	College Park, MD	3:00
Wed.		9	Wake Forest	Greensboro, NC	8:00
Sat.		12	Duke	Durham, NC	1:00
Wed.		16	North Carolina	College Park, MD	8:00
Sun.		20	Clemson	College Park, MD	2:00
Wed.		23	Georgia Tech	Atlanta, GA	8:00
Sat.		26	Wake Forest	College Park, MD	3:00
Thurs.	Mar.	3	N.C. State	Raleigh, NC	8:00
Sun.		6	Virginia	Charlottesville, VA	2:00
Fri./Sa Sun.	nt./ 11	-13	ACC Tournament	Atlanta, GA	

Maryland At A Glance

Location College Park, MD 20740

> Athletic Dept. Cole Field House

President Dr. John S. Toll

Chancellor Dr. John Slaughter

Enrollment 22,535 Full Time Undergraduates

Athletic Director Richard M. "Dick" Dull

Faculty Chairman — Athletics Dr. Charles Taff

> **Conference** Atlantic Coast

Basketball Arena Cole Field House—14,500

> Nickname Terrapins, Terps

Colors Red, White, Black & Gold

Team Physician Dr. Stanford A. Lavine

Head Basketball Coach Charles "Lefty" Driesell

> Trainer Tommy Lyles

Sports Information Director Jack Zane

Sports Promotion Director Randy Hoffman

> Office Telephones Director of Athletics (301) 454-4705

Basketball Office (301) 454-2126

Athletic Ticket Office (301) 454-2121

Sports Information Office (301) 454-2123

Sports Promotion Office (301) 454-4687

1982-83 Basketball Media Guide





Patti Flynn

Editor

Lisa Papa Jack Zane

Associate Editors

Craig Bengtson Steve Rear Gabe Romano Jon Stratton

Larry Crouse

Contributors



Rich Horchler Brian Lewis Tom Nunemaker Ron Ross Phil Straw Dan Webster Campus Photo Services

University Printing Dept. **Printers** (Henry Kuhn Manager)

Sun Crown

Color Separations

The Athletic Department wishes to express their sincere and grateful thanks to the University Printing Department employees for their untiring work and efforts in publishing the Basketball Book.

Photo—Page 35—"Pas De Two" by Richard Darcey, Washington Post 1st Prize, White House News Photographers Association-Sports --- 1981.

1st Prize, Best Sports Picture of the Year—The Sporting News— 1981.

The University of Maryland is an Affirmative Action/Equal Opportunity Institution.







Contents

Media Information	2
Athletic Director	
Dick Dull	3
The Staff Head Coach	
Lefty Driesell Assistant Coaches	4-6
	-
John Kochan	7
Sherman Dillard	7
Mel Cartwright	7
Basketball Staff	8
Academic Advisement	9
Cole Field House	10
The Players	11-31
Jeff Adkins	12-13
Chuck Driesell	4- 5
Steve Rivers	16-17
Mark Fothergill	18-19
Adrian Branch	20–21
Pete Holbert	22-23
Herman Veal	24–25
Jeff Baxter	26
Ed Farmer	27
Bryan Palmer	28
Len Bias	29
	30
Greg Stevens	31
Ben Coleman	21
The Shot Heard 'Round	· · · · ·
the Nation	32-33
the Nation Terrapin Personnel Breakdown	34
the Nation Terrapin Personnel Breakdown 1981-82 Statistics	
the Nation Terrapin Personnel Breakdown 1981-82 Statistics Award Winning Shot,	34 35-36
the Nation Terrapin Personnel Breakdown 1981-82 Statistics Award Winning Shot, "Pas De Two"	34 35–36 37
the Nation Terrapin Personnel Breakdown 1981-82 Statistics Award Winning Shot, "Pas De Two" Records	34 35–36 37 38–45
the Nation Terrapin Personnel Breakdown 1981-82 Statistics Award Winning Shot, "Pas De Two"	34 35–36 37 38–45 46–50
the Nation Terrapin Personnel Breakdown 1981-82 Statistics Award Winning Shot, "Pas De Two" Records	34 35–36 37 38–45
the Nation Terrapin Personnel Breakdown 1981-82 Statistics Award Winning Shot, "Pas De Two" Records All-Time Scores	34 35–36 37 38–45 46–50
the Nation Terrapin Personnel Breakdown 1981-82 Statistics Award Winning Shot, "Pas De Two" Records All-Time Scores Awards Maryland in the Pros	34 35–36 37 38–45 46–50 51–58
the Nation Terrapin Personnel Breakdown 1981-82 Statistics Award Winning Shot, "Pas De Two" Records All-Time Scores Awards Maryland in the Pros Former Greats on MD	34 35–36 37 38–45 46–50 51–58 52–53 54–55
the Nation Terrapin Personnel Breakdown 1981-82 Statistics Award Winning Shot, "Pas De Two" Records All-Time Scores Awards Maryland in the Pros Former Greats on MD Over the Years	34 35–36 37 38–45 46–50 51–58 52–53 54–55 56–58
the Nation Terrapin Personnel Breakdown 1981-82 Statistics Award Winning Shot, "Pas De Two" Records All-Time Scores Awards Maryland in the Pros Former Greats on MD Over the Years Opponents Information	34 35–36 37 38–45 46–50 51–58 52–53 54–55 56–58 59–66
the Nation Terrapin Personnel Breakdown 1981-82 Statistics Award Winning Shot, "Pas De Two" Records All-Time Scores Awards Maryland in the Pros Former Greats on MD Over the Years Opponents Information Administration	34 35–36 37 38–45 46–50 51–58 52–53 54–55 56–58 59–66 67
the Nation Terrapin Personnel Breakdown 1981-82 Statistics Award Winning Shot, "Pas De Two" Records All-Time Scores Awards Maryland in the Pros Former Greats on MD Over the Years Opponents Information Administration President Toll	34 35-36 37 38-45 46-50 51-58 52-53 54-55 56-58 59-66 67 68
the Nation Terrapin Personnel Breakdown 1981-82 Statistics Award Winning Shot, "Pas De Two" Records All-Time Scores Awards Awards Maryland in the Pros Former Greats on MD Over the Years Opponents Information Administration President Toll Chancellor Slaughter	34 35-36 37 38-45 46-50 51-58 52-53 54-55 56-58 59-66 67 68 68
the Nation Terrapin Personnel Breakdown 1981-82 Statistics Award Winning Shot, "Pas De Two" Records All-Time Scores All-Time Scores Awards Maryland in the Pros Former Greats on MD Over the Years Opponents Information Administration President Toll Chancellor Slaughter Athletic Dept. Staff	34 35-36 37 38-45 46-50 51-58 52-53 54-55 56-58 59-66 67 68
the Nation Terrapin Personnel Breakdown 1981-82 Statistics Award Winning Shot, "Pas De Two" Records All-Time Scores All-Time Scores Awards Maryland in the Pros Former Greats on MD Over the Years Opponents Information Administration President Toll Chancellor Slaughter Athletic Dept. Staff Voice of the Terps,	34 35-36 37 38-45 46-50 51-58 52-53 54-55 56-58 59-66 67 68 68 68 69-72
the Nation Terrapin Personnel Breakdown 1981-82 Statistics Award Winning Shot, "Pas De Two" Records All-Time Scores All-Time Scores Awards Maryland in the Pros Former Greats on MD Over the Years Opponents Information President Toll Chancellor Slaughter Athletic Dept. Staff Voice of the Terps, Johnny Holliday	34 35-36 37 38-45 46-50 51-58 52-53 54-55 56-58 59-66 67 68 68 69-72 73
the Nation Terrapin Personnel Breakdown 1981-82 Statistics Award Winning Shot, "Pas De Two" Records All-Time Scores Auryland in the Pros Awards Maryland in the Pros Former Greats on MD Over the Years Opponents Information President Toll Chancellor Slaughter Athletic Dept. Staff Voice of the Terps, Johnny Holliday Radio Network	34 35-36 37 38-45 46-50 51-58 52-53 54-55 56-58 59-66 67 68 68 69-72 73 73
the Nation Terrapin Personnel Breakdown 1981-82 Statistics Award Winning Shot, "Pas De Two" Records Records All-Time Scores All-Time Scores Awards Maryland in the Pros Former Greats on MD Over the Years Opponents Information Administration President Toll Chancellor Slaughter Athletic Dept. Staff Voice of the Terps, Johnny Holliday Radio Network Hotel Directory	34 35–36 37 38–45 46–50 51–58 52–53 54–55 56–58 59–66 67 68 68 69–72 73 73 73 73
the Nation Terrapin Personnel Breakdown 1981-82 Statistics Award Winning Shot, "Pas De Two" Records Records All-Time Scores Awards Awards Maryland in the Pros Former Greats on MD. Over the Years Opponents Information Administration President Toll Chancellor Slaughter Athletic Dept. Staff Voice of the Terps, Johnny Holliday Radio Network University of Maryland	34 35–36 37 38–45 46–50 51–58 52–53 54–55 56–58 59–66 67 68 68 69–72 73 73 73 73 73
the Nation Terrapin Personnel Breakdown 1981-82 Statistics Award Winning Shot, "Pas De Two" Records Records All-Time Scores All-Time Scores Awards Maryland in the Pros Former Greats on MD Over the Years Opponents Information Administration President Toll Chancellor Slaughter Athletic Dept. Staff Voice of the Terps, Johnny Holliday Radio Network Hotel Directory	34 35-36 37 38-45 46-50 51-58 52-53 54-55 56-58 59-66 67 68 68 69-72 73 73 73 73 73 73 73
the Nation Terrapin Personnel Breakdown 1981-82 Statistics Award Winning Shot, "Pas De Two" Records All-Time Scores All-Time Scores Awards Awards Awards Awards Awards Awards Awards Awards Awards Awards Avards	34 35–36 37 38–45 46–50 51–58 52–53 54–55 56–58 59–66 67 68 68 69–72 73 73 73 73 73
the Nation Terrapin Personnel Breakdown 1981-82 Statistics Award Winning Shot, "Pas De Two" Records All-Time Scores All-Time Scores Awards Awards Awards Awards Awards Awards Awards Awards Awards Awards Avards	34 35-36 37 38-45 46-50 51-58 52-53 54-55 56-58 59-66 67 68 68 69-72 73 73 73 73 73 73 73
the Nation Terrapin Personnel Breakdown 1981-82 Statistics Award Winning Shot, "Pas De Two" Records Records All-Time Scores Awards Awards Awards Awards Awards Awards Awards Awards Avards	34 35-36 37 38-45 46-50 51-58 52-53 54-55 56-58 59-66 67 68 68 69-72 73 73 73 73 73 73 74-77 78-79 81-83

_____ To The News Media =

We hope the 1982-83 edition of Maryland Basketball will be helpful as you cover the Terrapins this winter. With this book goes an invitation to visit us as often as possible. Our offices are located in Cole Field House, room 1145.

Should you desire additional information, feature materials or photographs please address your requests to the Sports Information Office.

PLAYER INTERVIEWS: Contact the Sports Information Office for player interviews at least a day in advance and we will make every attempt to accomodate your request. All interview requests will be passed along to the Basketball office to assure the player keeping the appointment once it is scheduled.

Interview requests for Coach Driesell and his staff should be handled the same way.

HOME GAMES: A working press room is located one flight up from the rear entrance of Cole Field House. Electrical outlets are available there along with telephones. The sports information office will have two telecopiers but if you have a deadline to meet we would suggest you bring a telecopier along. We will send your copy at no charge on our machines based on deadline requirements. There may be a problem on a late TV game though.

GAME SERVICES: Pre-game notes and updated statistics will be available prior to the games. A running play-by-play and full statistical summary sheets are distributed at halftime and after the game. Coaches' quotes are made available following all conference games.

PRESS ROW: Working press will be seated on the floor level of Cole Field House on the West side of the baskets.

UPPER PRESS: The Radio announcers and TV along with film cameras are located in the West press box, one flight up from the promenade level.

PHOTOGRAPHERS: All photographers on assignment working on the floor will pick up an arm band prior to the game and must display it at all times. Photographers are not allowed in the bench area.

POST GAME INTERVIEWS: Maryland will follow the ACC interview policy with the winning locker room open 10 minutes after the game to all press for 20 minutes. The locker room will then be cleared and the losing team locker room will open. The winning coach will meet the press outside the locker room 10 minutes after the game with the losing coach following same procedure when his locker room opens.

PRESS PARKING: Press parking is available on the North Side of Cole Field House on the promenade of Byrd Stadium.

WEEKLY PRESS LUNCHEONS: Every attempt will be made to hold a weekly luncheon in Cole Field House with Coach Driesell. Due to the schedule and travel plans the day of the week will vary and a schedule will be sent out in advance. They will be scheduled to provide you the most assistance in your coverage of the Maryland Basketball program.



SPORTS INFORMATION OFFICES: The Sports Information Offices are located in Cole Field House in the far right hand corner of the building, room 1145.

MAILING ADDRESS: The mailing address for the Maryland Office of Sports Information is:

Sports Information Office University of Maryland P.O. Box 295 College Park, Maryland 20740 **STAFF TELEPHONE NUMBERS:** JACK ZANE (Maryland '60) Assistant Athletic Director **Sports Information Director** Office: (301) 454-2123 (301) 864-4076 Home: (301) 322-3265 PATTI FLYNN (Maryland '77) Assistant Sports Information Director Office: (301) 454-2123 Home: (301) 384-9868 GABE ROMANO (Maryland '82) Assistant Sports Information Office: (301) 454-2123 Home: (301) 441-8308 THERESE RYAN (Maryland, University College '78) Secretary Office: (301) 454-2123 (301) 864-4076 BASKETBALL OFFICE TELEPHONE:

(301) 454-2126

Richard M. Dull



Dick Dull assumed the duties of Director of Athletics on August I, 1981. He was appointed by the Board of Regents on June 19, 1981.

He was well qualified for the position taking over a department that he had worked his way through, beginning as a student athlete in 1964.

Everyone felt his biggest challenge would be maintaining financial solvency at a time of rising prices, especially in the areas of equipment, medical care, insurance, travel and scholarships. Competition for the entertainment dollar was also at its peak.

He immediately formed an advisory group within the department that could provide departmental input and at the same time serve as a liaison with the other members of the department. This group for instance was called together and informed of the final decision on the hiring of Football Coach Bobby Ross prior to any public announcement.

['] Morale within the department is at its best, the department has maintained its solvency and there is a bright outlook for 1982-83 in all sports.

Some of the highlights and challenges of Dull's first complete year as Director of Athletics include the selection of football Coach Bobby Ross; an upset victory of then top ranked Virginia in the last game of the basketball season and the subsequent selection to the National Invitational Tournament; Chris Weller's team advancement

Director of Athletics

to the final four in the first NCAA Championship Tournament for women; and the women's lacrosse team's appearance in the AIAW championship game.

Even the ACC meeting became more of a challenge with negotiations for a new basketball television contract, the installation of a 30 second clock and three point field goal in basketball, and discussions aimed at improving recruiting guides and academic standards.

Certainly his Doctor of Laws, from the University of Maryland School of Law in 1971 and the experience gained as an Attorney at Law for four years contributed to his success and perseverance throughout the past year.

Since joining the Maryland Athletic Department his duties have encompassed everything from coaching on the field to scheduling, supervision and administration of all non-revenue sports, serving as liaison with the Office of Financial Aid, supervision and administration of the Business Office of Intercollegiate Athletics and the reorganization of the former Department of Women's Intercollegiate Athletics into Office of Non-Revenue Sports.

Since taking over as Athletic Director he has reorganized the promotions department with staff members serving as Director of Marketing and Director of Sales and initiated new Athletic Department publications designed to whet the appetite of sports fans interested in Maryland athletics.

He initially came to Maryland as a student-athlete from Biglerville High in Pennsylvania. He received his Bachelor of Arts as a Political Science major in 1967 and then moved on to the Maryland School of Law.

As an undergraduate he was a champion javelin thrower for the Maryland Track and Field team. His best competitive throw was 251 feet.

Among his many titles won while at Maryland are Atlantic Coast Conference Champion, Penn Relay Champion, and ACC-SEC Champion. While an undergraduate he placed eighth in the National AAU Championships.

His bar memberships include the Court of Appeals of Maryland and the Federal Court for District of Maryland.

He served from June 1971 to June 1973 as Attorney at Law, Legal Aid Bureau in Baltimore, Maryland and from June 1973 to January 1975 as Attorney at Law with the University of Southern California, National Senior Citizens Law Center. While with USC he served for a period as the Acting Director of the Washington office.

His hobbies include photography, fishing and motor sports. He was born on July 1, 1945.



Maryland's Winningest Basketball Coach



After 13 years in College Park, Terrapin Basketball Coach Charles G. Driesell has established one of the finest basketball programs in the nation at the University of Maryland. In doing so, he also helped increase interest in the sport throughout the area while building Maryland into a traditional power.

When Dreisell accepted the challenge at College Park to turn around a team that had not finished over .500 in three years, he immediately began to build a solid, winning program that packed Terp fans into Cole Field House to witness his exciting brand of basketball.

Driesell showed his fans the shape of things to come when his first Maryland team reached the .500 mark. From there, he has gone on to win 260 games in 13 seasons at Maryland, surpassing his four predecessors and becoming Maryland's winningest coach. In 24 years Coach H. Burton Shipley won 243 games, while Bud Millikan amassed 242 in 17 years. It took Coach Driesell just 12 seasons to accumulate 244 wins, averaging 20 per year.

Driesell brought a winning image to the University and wasted little time instilling it into the Terrapins. Only one other active coach has a better winning percentage than Driesell's .708 in 22 years as a major college head coach, including nine years at Davidson. In his 22 year career, Driesell's teams have averaged 20 wins a year, with a record of 436 wins against only 180 losses.

While building Maryland into a powerhouse, Driesell has also found time to develop many professional basketball players, a Rhodes Scholar, and three Phi Beta Kappas. Ten of his former assistant coaches have moved on to head coaching positions at such schools as Cincinnati, Davidson, George Mason, Point Park, South Carolina State, University of the District of Columbia, Virginia, Washington State, West Virginia and William and Mary.

Competing in one of the toughest basketball conferences in the nation, Driesell's Maryland program has also gained national prominence. No other ACC or NCAA team has ever been more proficient at shooting—his teams always rank among the nation's leaders in scoring, rebounding, free throw shooting and winning. He has never had a team out-rebounded while 12 of his teams have topped the 50 percent mark in field goal shooting. Thirteen of his teams have won over 20 games in a season as 11 of them have averaged over 80 points per game, including the Maryland team record of 89.9 set in 1974-75.

Driesell has had 13 teams ranked in the Top 20. Of his seven Top 20 teams at Maryland, five came in consecutive years. Seven of his Top 20 squads have been ranked in the Top 10, with four of them at Maryland. He has coached four conference champion teams and his 1972 Maryland squad won the National Invitational Tournament.

DRIESELL'S NATIONALLY RANKED TEAMS

1963	A.P. Poll	18th	Davidson
1964	A.P. Poll	1 Oth	Davidson
1965	A.P. Poll	6th	Davidson
1966	A.P. Poll	16th	Davidson
1968	A.P. Poll	8th	Davidson
1969	A.P. Poll	3rd	Davidson
1972	A.P. Poll	l I th	Maryland
1973	A.P. Poll	8th	Maryland
1974	A.P. Poll	4th	Maryland
1975	A.P. Poll	5th	Maryland
1976	A.P. Poll	th	Maryland
1980	A.P. Poll	8th	Maryland
1981	A.P. Poll	18th	Maryland

His Terps have also excelled in International competition, sporting a 16-1 record against some of the best teams in the world, including games against the USSR and Yugoslavian National teams. Maryland has beaten all six of the international squads that have visited Cole Field House while the Terps have also won the Eighth Intercontinental Cup Games in Mexico City in 1974 and the 1980 Kirin World Cup Games, held in Japan.

In his 13 years at College Park, over two million fans have visited Cole Field House to watch the Maryland Basketball Terrapins. The Terps have averaged 11,923 fans a date and 179,770 a season just to watch regular season games.

Driesell graduated from Duke in 1954 and began his coaching career as the Junior Varsity Coach at Granby High School in his hometown of Norfolk, Va. He became Granby's Varsity Coach one year later but quickly advanced to Newport News High School where his teams compiled a 57 game winning streak while winning 64 of 70 games in two years. His overall high school record was solid with 97 wins and only 15 losses. He also coached the J.V. football squad to two undefeated seasons.

Driesell took over the program at Davidson College in 1960 and immediately began to demonstrate his coaching ability. His first team had the best record at Davidson in five years. His second team had the first winning season at Davidson in 13 years. By Driesell's third season, Davidson recorded its first 20 win season in 54 years of competition and gained national prominence.

Driesell led Davidson to six 20-victory seasons with six Top 20 teams of which three were Top 10. After leading Davidson to a 27-3 finish and Third place National ranking in 1969, he accepted the challenge of building a winning program at the University of Maryland in College Park.

At Maryland, Driesell wasted no time in transforming a loser into a winner. The Terps finished 13-13 that first year and 14-12 the next. By his third season at Maryland, Driesell led the Terps to a 27-5 record and the National Invitational Tournament Championship and an 11th place national ranking.

Maryland was ranked in the Top 10 for the next three years, finishing 23-7 in 1973 (Eighth in the nation), 23-5 in 1974 (Fourth on A.P., third on U.P.I.), and 24-5 in 1975 (Fifth in the nation). The Terps gained a berth in the Eastern Regional Finals in 1973 and the Midwest Regional Finals in 1975. Driesell's 1975 Terp squad also set an NCAA record for field goal accuracy, hitting 54.7 percent from the floor. For Driesell, it was the second time a team of his set the record, the first coming at Davidson.

In 1979-80, Driesell's Terrapins were picked to finish sixth in the ACC, but ran up an 11-3 conference record to finish first. With an overall record of 24-7, Maryland was ranked eighth in both wire service polls and finished second in the nation in field goal percentage, shooting 55.1 percent from the floor. It was the best percentage ever for a Driesell coached team.

The Terps lost in the finals of the ACC Tournament but advanced to the semi-finals of the NCAA Eastern Regionals. Post-season recognition came in droves for Driesell and the Terrapins. Driesell was named ACC Coach of the Year and District Coach of the Year. He produced a First-Team All-American forward in Albert King and an Olympic Team member in Buck Williams.

King was also named ACC Player of the Year and the ACC Tournament MVP while setting a Maryland single season scoring record with 674 points. Guard Greg Manning made ACC All-Academic honors for the third year in a row while leading the conference in both field goal and free throw shooting percentage, the first time any ACC player has won both titles outright.

In 1980-81 Coach Driesell once again guided his team to the Top Twenty finish. The 1980-81 Terps



finished the season with a record of 21-10 and made their second consecutive appearance in the NCAA Tournament. It marked the seventh time that Driesell guided the Terps to 20 or more victories.

Albert King became the Terp's all-time leading scorer, finishing his career at the University with 2,058 points. Ernest Graham and Greg Manning also ended their careers among the top five in scoring. Graham finished fourth with 1,607 points, followed by Manning in the fifth spot with 1,561 points. Manning also established new marks for career field goal and free throw accuracy, hitting 58% of his shots from the floor and 86% of his foul shots.

In the ACC Tournament, the Terps once again missed by just a single point of bringing home the gold. After defeating Duke 56-52 in the opening round, the Terps came through with their most satisfying win of the year, defeating the Cavaliers of Virginia 85-62 in the semi-final game. Maryland lost in the finals to North Carolina, 61-60 but advanced to the second round of the NCAA tournament with an 81-69 victory over Tennessee-Chattanooga.

Last year, a season filled with slow-downs and stalls, was an adjustment period for the Terps. Gone were the dynamic senior trio of Albert King, Ernest Graham and Greg Manning. Also departed was Buck Williams, power forward, who opted for the NBA. Coach Driesell, a man whose preference is the fastbreaking, high-scoring game, knew his young squad would have to adjust—and that they did. Utilizing a number of spread-type offenses, the Terps provided basketball fans some outstanding contests. Among these was perhaps the game of the year, which nationally was deemed "the upset of the year." In front of a packed Cole Field House crowd, in the last game of the regular season, number one ranked Virginia was defeated in overtime by the Terrapins 47-46. Freshman sensation Adrian Branch, the Terps leading scorer, tallied a career high 29 points including the winning jumper over Cavalier Jeff Jones with three seconds left in the overtime period. Following the regular season the Terps were selected to play in the National Invitational Tournament, where they defeated the Spiders of Richmond 66-50, but were then eliminated by the Georgia Bulldogs in the second round.

Among the many recognitions Coach Driesell has received, one of the most precious has to be the NCAA "Award of Valor". Driesell became the first coach to receive the award when he helped save the lives of at least ten children and several adults from a townhouse fire near Bethany Beach, Delaware, in 1973.

Driesell, who was born on Christmas Day in 1931, has also been honored as a basketball player. A three sport player at Granby High School, Driesell was named All-State in 1950 when his team won the Virginia State Championship. He was also named the outstanding player in the state tournament and received a scholarship to attend Duke. The 1954 team he played on was ranked tenth in the nation and won the Dixie Classic.

Driesell and his wife, Joyce, are the parents of three daughters, Patty, Pam and Carolyn, and a son, Charles, who is a sophomore guard on the Maryland team. All are members of the Colesville United Methodist Church.

	Won 436	Lost 180	Pct708	
1965-66 Sout	hern Conference Champions			
1967-68 Sout	hern Conference Champions			
1968-69 Sout	hern Conference Champions			
1971-72 NIT	Champions			
1955-56	Granby High J.V.		Won 18	Lost 4
1956-57	Granby High Varsi	ty	Won 15	Lost 5
1957-59	Newport News Va	arsity	Won 64	Lost 6
	School Record: 157-game winning streak Championship)		Won 97	Lost 15
1960-61	Davidson		Won 9	Lost 14
1961-62	Davidson		Won 14	Lost 11
1962-63	Davidson		Won 20	Lost 7
963-64	Davidson		Won 22	Lost 4
1964-65	Davidson		Won 24	Lost 2
965-66	Davidson		Won 21	Lost 7
1966-67	Davidson		Won 15	Lost 12
1967-68	Davidson		Won 24	Lost 5
1968-69	Davidson		Won 27	Lost 3
1969-70	Maryland		Won 13	Lost 13
1970-71	Maryland		Won 14	Lost 12
1971-72	Maryland		Won 27	Lost 5
1972-73	Maryland		Won 23	Lost 7
1973-74	Maryland		Won 23	Lost 5
1974-75	Maryland		Won 24	Lost 5
1975-76	Maryland		Won 22	Lost 6
1976-77	Maryland		Won 19	Lost 8
1977-78	Maryland		Won 15	Lost 13
1978-79	Maryland		Won 19	Lost II
1979-80	Maryland		Won 24	Lost 7
1980-81	Maryland		Won 21	Lost 10
1981-82	Maryland		Won 16	Lost 13
	TWENTY-SIX YE	AR COACHING	S RECORD	

Basketball Staff =



JOHN KOCHAN Lehman College '72

John Kochan begins his fourth season as coach Driesell's top assistant, coming to Maryland on a full-time basis in 1979.

Kochan is a graduate of City University of New York (Lehman College), where he received his B.A. and the University of Maryland where he received his Masters, emphasizing Sports Psychology.

He captained both the basketball and baseball teams at Lehman College and was the MVP in both sports. He served as a graduate assistant with Coach Driesell while at Maryland (1972-75) and moved to Davidson College with Maryland Assistant Dave Pritchett. When Pritchett became ill he served as an interim head coach at Davidson and remained there with Eddie Biedenbach.

John is a native New Yorker. His wife, Jane, worked as an art teacher in the Prince Georges County School System while he was at Maryland graduate school.

The Kochans are proud parents of one daughter, Carolyn, and a son, Brian.

SHERMAN DILLARD James Madison '78

Sherman Dillard returns for his fourth year on Coach Driesell's coaching staff. A graduate of James Madison University, Dillard was a recipient of one of fifteen NCAA post graduate scholarships and a Dean's list student. He graduated Magna Cum Laude, receiving his BS degree in Health and Physical Education. He also minored in Business Administration while at Madison. Dillard massed a 3.7 grade point average on a 4.0 scale.

Among his many academic honors he was also named to the National Honorary Fraternity Omicron Delta Kappa, symbolic of leadership.

An outstanding player for the Dukes of James Madison, Dillard tallied over 2,000 points in his four year career. He was chosen by the National Association of Basketball Coaches as an All-American while being named an Academic All-American three years in a row. Dillard was a sixth round draft choice of the Indiana Pacers in the 1978 NBA Draft.

A native of Basset, Virginia, Dillard graduated from John D. Basset High School. A bachelor, he resides in New Carrollton, Maryland.



MEL CARTWRIGHT Western Illinois '49



The newest addition to the Terp basketball staff, Mel Cartwright begins his second season. Mel comes from Martinsville, Virginia where he enjoyed an outstanding career as a high school coach for 25 years.

As head coach of Martinsville High School from 1957-64, Cartwright teams compiled an impressive 143-22 record, winning three state and four regional titles. He resigned from the H.S. Coaching ranks to become principal of a local elementary school until 1977 when he resumed coaching at Martinsville, this time as an assistant. In five years, Martinsville amassed 89 victories against 29 defeats, enroute to three district, three regional and two state titles.

Cartwright is a 1949 graduate of Western Illinois University. He received his Master's degree from the University of North Carolina in Administration, Social Studies and Physical Education in 1952.

He is the father of six children, three boys and three girls, ranging in age from 30 to 20. His sons Mel, Mark and Michael all played basketball for Martinsville High, with Mel going on to play at Washington and Lee and Mark at Virginia Tech.

Basketball Staff =



Dr. Stan Lavine has served as the Terrapin Team physician for all sports and has enabled many Maryland athletes to overcome injuries and not only perform at Maryland but go on to the professional ranks and excel.

As a quarterback on the 1949 Maryland team he established a Terrapin record. Against South Carolina Lavine passed 15 yards to El Bolton who ran 77 yards to score. The 92 yard touch-down play remains the longest scoring pass and run in the Maryland record book.

Dr. Lavine is an orthopedic surgeon and has also served as the Team Physician for the Bullets and Washington Redskins.

Dr. Stanfard A. "Stan" Lavine Team Physician

Tommy Lyles, a retired teacher and administrator in the Fairfax County School System, joined the University of Maryland Athletic Department Staff as an Assistant Trainer in 1980.

A 57 year old native of Wilson, North Carolina, Lyles served as an Elementary School Principal for 17 years while working as the head athletic trainer for Lake Braddock and Woodson High Schools during the last ten of those years.

Lyles received his B.S. degree in Physical Education from the University of Virginia in 1952 and his Masters in Public School Administration in 1953.

He and his wife Jean reside in Annandale, Virginia and have three sons: Brooks (25), Scott (23) and Chris (22).



Ran Bradley Valunteer Coach

Coach Bradley begins his sceond season with the University of Maryland Terrapins. He came to College Park from Eastern Nazarene College in Quincy, Massachusetts where he was head coach of the Crusaders for five years, posting a 96-51 overall record. Ron was also a four year letterman at Eastern Nazarene (1968-1972), amassing 2,649 points in 107 games. He was named to the N.A.I.A. and N.C.A.A. All-American teams and in 1972 was drafted by the New York Nets. He received his B.A. in psychology and history from Eastern Nazarene and his M.S. in physical education at Bridgewater (MA) State College. Presently he is working on his doctoral degree in sport psychology. Ron is married to the former Denise Smith of Salisbury, Maryland. They have a four-year old son, Brad.

Reverend Charles Chilton, Director of Missions for Baptists in Prince George's County, acts as the team chaplin for the men's basketball squad.

A 1957 graduate of the University of Richmond, he received his Masters Degree from Southern Baptist Theological Seminary in Louisville, Kentucky. Reverend Chilton has lived in the Washington area for the past five years. Prior to that he served seven years in the Phillipines as a Missionary Church Planter and lived and worked in Virginia for ten years.

This past September the basketball team accompanied him on a two day retreat, "to help the young men clarify their spiritual and moral values." Throughout the year Reverend Chilton will be available to the team as a spiritual advisor. He also conducts Bible Study classes for those team members interested.

Reverend Charles Chilton Team Chaplain

Managers



Neal Eskin



Tony Cole





Danny Kehoe




Basketball Secretaries: Sheila Morgan (L) and Sue Rambo (R)



Tammy Lyles Team Trainer

= Academic Advisement =



Intercollegiate athletics is an integral part of the total educational experience available to studentathletes here at the University of Maryland, but as the term student-athlete implies, their priorities lie first with the academics.

In the Spring of 1981, Jim Dietsch was named Academic Advisor for the athletic department and no one understands and appreciates that term more than he. Responsible for all academic matters concerning the men and women athletes participating in the 22 intercollegiate sports program, his specific duties include: planning, organizing and directing tutorial services; administering and organizing freshman orientation; and monitoring the academic performance of student-athletes throughout the semester.

With the academic advisor being so vital to the Maryland Athletic program, this past July the University hired Jim Wright to assist Dietsch in his duty toward the academic guidance of student-athletes. For the incoming freshman athlete, the academic advising process begins long before the start of classes. Dietsch explains that, "we evaluate each individual and assist them in their transition from high school to college." The process includes such facets as: class selection; explanation of academic rules; and proper instruction in the development of study skills and time management techniques. It is an attempt to avoid problems before they occur.

Records are kept on each athlete, charting his or her progress as well as grades. Assistance in the form of tutors and organized study sessions are taken full advantage of by the athletes. For first-year athletes there is a mandatory study period to be attended nightly.

Having been a former Terrapin head coach in soccer and an assistant lacrosse coach has enabled Dietsch to provide a mutual understanding between himself and the players. ''I spend a great deal of time just talking with the kids, they understand me and I understand them. My door is always open,'' says Dietsch.

The advantage of a large university is that it affords the student with potentially unlimited oppor-

tunities, but with the athletes enormous commitment of time toward the honing of their skills, it is often difficult for them to utilize those resources available. Therefore the academic advising program is making an effort to keep the athlete involved in "the mainstream" of the university and get as many people involved in their education process as is possible.

Jim Dietsch and Jim Wright both come to their present positions with outstanding credentials.

Certainly no stranger to Maryland, Dietsch played on the Terps 1966 National Championship lacrosse team, before graduating in 1969 with a Bachelor's degree in Industrial Education. He later went on to obtain a Masters of Education degree from the University.

Jim Wright also received a Masters of Education from Maryland, but his undergraduate studies earned him a B.A. in Mathematics at Gettysburg College in Pennsylvania.

Over the years in which Dietsch has been involved in intercollegiate athletics he has witnessed an overall change in the players attitudes toward academics. "They just don't want to play four years of ball, they want to graduate and it's my job to see that everyone of them does just that," says Dietsch.

Since Jim Dietsch began his crusade three years ago, the academic advisory program has made tremendous progress toward that ever important objective. This past spring semester's academic results were the best ever. They indicated that the graduation rate for Terrapin athletes was higher than the average for the entire University student-body.

As is the case in the athletic arenas of competition, success also breeds success in the classrooms of the University of Maryland.



—Cole Field House =

Home of the Maryland Terrapins Host of National and International Sporting Competition

Location, facilities, and a large sports oriented population makes Cole Field House and the University of Maryland a prime site for national and international sporting competition. Each year the fans of the Washington-Baltimore area are treated to sporting events ranging from the CYO-M Club Track Meet featuring many world class stars, to gymnastics, from basketball and to ping pong.


In addition to being the home of Maryland Terrapin Basketball, Cole Field House has been the site of many other basketball games featuring teams from around the United States and from around the world. Twice, Cole Field House has been the site of the NCAA Basketball Finals. In 1966, Texas Western upset heavily favored Kentucky 72-65 in one of the most exciting games ever played in the NCAA finals. Four years later, in 1970, Cole Field House was again the site of the championship game. UCLA, trying to win its sixth national title in seven years, and its fourth in a row, defeated Jacksonville, 80-69.

The 1977 Eastern Regionals marked the sixth time that that event had been hosted by he University of Maryland. The field included Kentucky, North Carolina, Notre Dame and Virginia Military (VMI). Prior to that year, in an earlier Regional Contest held in Cole, North Carolina, using a 20-foot jump shot by Charlie Scott with two seconds on the clock defeated Davidson College, 87-85. Other victorious teams were Wake Forest in 1962 when the Deacons topped Villanova 76-69, Duke the following year, led by Tournament MVP Jeff Mullen, defeated St. Joseph's 73-59, Princeton in 1965 topped Providence 109-69 behind a 41 point effort by Bill Bradley, and in 1967 North Carolina defeated Boston College 96-80.


International basketball squads also have visited Cole Field House. Teams from the Soviet Union, Iceland, Israel, Chile, Italy, Yugoslavia and Poland have all played here. Women's basketball has also seen international competition in Cole. In 1976 teams representing Taiwan and the People's Republic of China played on the Maryland campus. Other Competition Held in Cole:


- **Gymnastics**—Olga Korbut, Nellie Kim, Ludmilla Tourischeva and other members of the Soviet National Team have performed in Cole before packed houses.
- Wrestling—Maryland has three times been the host for the NCAA Wrestling Championships, in 1960, 1972 and 1978.
- Track—For many years Cole was the site of the CYO-M Club Invitational, one of the top indoor meets of the season featuring national and international stars.
- **Ping Pong**—In April of 1972 the floor of Cole Field House was used for a ping pong match between a team from the United States and a team from the Peoples Republic of China. The match was the first sporting event held in the United States between the two nations.
- Volleyball—In September of 1975 the National Volleyball team from the Soviet Union visited Cole Field House and met the United States National Team.





Jeff Adkins





Exhibited tremendous poise as a freshman playing in all 29 Terp contests and getting the starting nod in 17 . . . his 205 points was fourth best on the team and third best among the returners . . . got off to a quick start scoring in double figures in four of the first five ball games . . . in those four games, averaging 271/2 minutes, he totaled 52 points, hitting 19-36 field goals (.528) and 14 of 22 free throws . . . career high of 16 points came at William & Mary in the Terps 50-43 win . . . there he hit 8 of 13 field goals . . . six rebounds vs Long Island University stands as his career high . . . played predominantly the swing guard position, but occassionally was moved out front to the point . . . his accurate shooting touch makes him a constant threat from the wing . . . a scrappy ball player with tremendous desire and hustle characteristics indicative of his 52 assists and 29 steals, both second best on the squad . . . handles the ball well . . . last year's turnover total of 38 averaged out to be one T.O. per 20.2 minutes of playing time . . . rated fifth best on the team in efficiency with 1301/2 points . . . dished out 5 assists on two occasions last season . . . eight times scored in double figures . . . recipient of two awards at the annual basketball banquet: the outstanding defensive player award and the outstanding academic award . . . HIGH SCHOOL: tallied over 1,000 points at Martinsville, averaging 17.7 points as a senior and 5.3 assists . . . named to the All-American teams of Parade, Mc-Donald's and Adidas . . . the recipient of Hertz Number One Award given to the outstanding High School Athlete in each state, presented him by O. J. Simpson in New York City . . . the youngest of three children he has one brother and one sister.

HIGH SCHOOL COACH: Robert Hall

DATE OF BIRTH: May 20, 1963 in Martinsville, Va.

	GP	GS	FGM	FGA	Pct.	FTM	FTA	.Pct	Reb	Asst	Pf-Dsq	Pts	Avg
FRESHMAN	29	17	80	198	.404	45	64	.703	66	52	67-1	205	7.1


Sophomore 6-5 Guard Martinsville, Va.

10



Charles Driesell





"Chuck" is one of three returning sophomores . . . saw limited action his freshman year playing in 12 contests and averaging three minutes . . . had a career high 8 points in just nine minutes vs Hofstra. shooting 75% from the field (3-4) and 100% from the charity stripe (2-2) . . . a spirited team player who showed tremendous improvement over the course of the year . . . worked on his quickness and overall speed during the off season . . . possesses good shooting skills and is fundamentally sound all around . . . a heady floor leader who knows the game and can direct a team . . . a favorite of the Maryland fans . . . HIGH SCHOOL: Came from nearby Springbrook High School in Silver Spring, where he led the team in scoring his senior year, tallying 458 points for a 17.6 scoring average ... Blue Devil team captured the Montgomery County AA Championship with a 20-6 record . . . an all-county selection scoring in double figures in 24 of 26 contests . . . high game of 29 points vs Northwood on 11-19 field goal shooting and 7-10 free throw shooting . . . only son of Coach and Joyce Driesell.


HIGH SCHOOL COACH: John Barrett

DATE OF BIRTH: November 3, 1962 in Charlotte, North Carolina.

	GP	GS	FGM	FGA	Pct.	FTM	FTA	.Pct	Reb	Asst	Pf-Dsq	Pts	Avg
FRESHMAN	12		4	12	.333	6	П	.546	3	0	7	14	1.2
												-	

Sophomore 6-2 Guard Silver Spring, Md.

11



Steve Rivers





An exceptionally quick player who has the ability to either drive past an opponent or pull up and hit the jump shot . . . given this, is expected to split playing time between lead and shooting guard positions . . . started first and only time as a Terrapin in the U.M.E.S. contest during the 1981-82 campaign . . . played in 24 games as a freshman and in all but two of 29 last season . . . career total of 53 games played in is high among current players . . . the only upperclassman amongst the guards, will be expected to lend experience to a youthful backcourt ... has good speed up and down the court --- such speed and the addition of the 30 second clock will find him returning the Terps to a running transitional game . . . scored in double figures three times as a sophomore — all coming against schools from his native state of New York . . . hit for a career high 12 points in Canisius and L.I.U. games . . . shot 4 of 5 from the floor and made 4 of 6 foul shots versus Canisius . . . connected on five field goals and two free throws against Long Island . . . also netted 11 in Hofstra contest . . . coming off fine season in the Washington Urban Coalition League this past summer . . . came to Maryland from Lutheran High on Long Island where he was selected to the all-State and all-Long Island teams . . . enjoys time off the basketball court playing tennis and listening to music . . . the eldest of two boys.


HIGH SCHOOL COACH: Bobby McKillop

DATE OF BIRTH: February 21, 1962 in Atlanta, Georgia.

	GP	GS	FGM	FGA	Pct.	FTM	FTA	.Pct	Reb	Asst	Pf-Dsq	Pts	Avg
FRESHMAN	24	—	21	52	.404	11	12	.917	10	19	20-0	53	2.2
SOPHOMORE	27	1	30	63	.474	16	28	.571	10	12	25-0	76	2.8
TOTALS	51	I	51	115	.443	27	40	.675	20	31	45-0	129	2.5


Junior 6-3 Guard Uniondale, New York

14



Mark Fothergill





Quieted the critics last year by showing some much improved aggression inside . . . possesses a nice shooting touch for a big man, capable of hitting away from the basket as well as from inside the key . . . actually a fourth year junior having sat out the 1980-81 year due to a broken left hand suffered in the Red-White pre-season scrimmage . . . saw action in 23 contests last year, starting 13 . . . increased his playing time toward the end of the year, subbing for the injured Charles Pittman . . . of the first 21 games, he saw action in 15 and totaled 114 minutes . . . in the final eight contests he logged 226 minutes, doubling his playing time ... his first 20+ minute game came against North Carolina in Chapel Hill — playing 26 minutes he shot 3 of 6 from the field and pulled down a career high 6 rebounds before fouling out . . . in the regular season final game vs Virginia, only his fifth game replacing Pittman, he turned in an outstanding defensive performance helping to hold Ralph Sampson to 1-5 shooting (8 points) and five rebounds in 43 minutes, as the Terps upset the then No. I ranked Cavaliers 47-46 in overtime . . . as his playing time increased his statistics started to improve as well-seeing limited action in his first 11 contests he shot a bleak 4-15 (.267) but closed out the last nine regular season games hitting 19 of 29 field goals for a .655 mark . . . career high nine points came against Georgia Tech on a perfect shooting night, hitting 4 of 4 field goals and sinking his only free throw attempt in 16 minutes . . . a good free throw shooter connecting on 25-31 (.807) . . . proved to be a top sub in the frontcourt and will again lend depth at the forward slot . . . HIGH SCHOOL: from Somerset High School where he was a three year starter and captain his senior year . . . played on two District Championship teams and a Regional Champion while leading Somerset to a three year record of 58-26 . . . also played two years as a first baseman on the Somerset baseball squad . . . enjoys Country Music.


HIGH SCHOOL COACH: Chuck Eckler

DATE OF BIRTH: December 26, 1960 in Shreaveport, Louisiana.


	CP	65	EGM	ECA	Det	ETM	ETA	.Pct	Deb	Acch	Pf-Dsq	Pts	Ava
EDECLINANT											•		-
						7				1		35	2.3
SOPHOMORE	23	13	26	56	.464	25	31	.807	50	9	57-4	77	3.3
TOTALS	38	13	40	83	.482	32	44	.727	70	10	70-4	112	2.9


Junior 6-9 Forward Somerset, Kentucky

22



Adrian Branch






Prolific scorer returning for his sophomore season as the Terps leading point getter in 1981-82 . . . broke the single season freshman scoring mark with 442 points (old record held by John Lucas — 424) . . 15.2 points per game average was 5th best in the Atlantic Coast Conference and is second best among those players returning . . . only Ralph Sampson's 15.8 average is better . . . ranked 6th in free throw accuracy in the conference hitting 114 of 149 for a .765 mark . . . the only player to start all 29 contests . . . averaged a team high 33.7 minutes . . . scored in double figures 24 times, scoring 15 points or better on 19 occasions . . . was the team's high scorer 17 times . . . most outstanding performance came against the top ranked Cavaliers in the Terps final regular season contest . . connected on 12 of 17 field goals and 5 of 6 free throws to score 62% of the Maryland points - 29 of 47 . . . his last second 15 foot jumper in overtime clinched the win that was called the 'upset of the year', a 47-46 victory . . . his 8 rebounds against the Irish of Notre Dame ranks as his career best in that category . . . finished third on the team, behind front court mates Pittman and Veal, in efficiency rating, tallying 275½ points . . . a player who is capable of producing in virtually every phase of the game . . . finesse type forward who controls the ball well enough to play further away from the bucket if need be . . . uncanny knack for getting the toughest of shots off . . . recipient of the Owen Brown Most Valuable Player Award at last year's basketball banquet . . . HIGH SCHOOL: another all-American from DeMatha High School ... 16.6 scoring average and 8.2 rebounding average as a senior . . . named to the all-American teams of Adidas, Parade, McDonalds and Converse . . . also selected to play in tournaments that have taken him across the country and to Europe . . . in Mannheim, West Germany, in the Albert Schweitzer International Youth Tournament, he led the tournament in scoring including a 31 point performance against the Russians in the championship game . . . one of four boys . . . older brothers Tom and Phil played basketball at DeMatha as well. HIGH SCHOOL COACH: Morgan Wootten

DATE OF BIRTH: November 17, 1963 in Washington, D.C.

	GP	GS	FGM	FGA	Pct.	FTM	FTA	.Pct	Reb	Asst	Pf-Dsq	Pts	Avg
FRESHMAN	29	29	164	346	.474	114	149	.765	125	41	79-4	442	15.2


Sophomore 6-8 Forward Largo, Maryland

24



Pete Holbert





One of the purest shooters in the Atlantic Coast Conference . . . showed great improvement last season following a personally disappointing freshman year . . . offensive side of game should really prosper with conference implementation of three point field goal . . . can always be found on the court in last seconds of a game when final shot could win it . . . fifth leading scorer on team as a reserve during '81-82 season . . . fourth on team in both field goal and free throw percentages . . . scoring mostly came from 15 feet and out . . . will probably swing between small forward and shooting guard, having the talent to handle himself well at either spot . . . played in all 29 games as a sophomore . . . averaged 5.3 points in 12.2 minutes per contest . . . scored career high 18 points versus Clemson in 75-66 loss in tough Littlejohn Coliseum . . . connected on 9 of 17 shots in 27 minutes of play . . . had 16 points in Hofstra game — hit on 5 of 9 from the floor and shot a perfect 6 for 6 at the foul line . . . pulled down a season high five rebounds while scoring 13 against Canisius . . . canned five field goals for 10 points in 13 minutes against Richmond in opening round victory of N.I.T. . . . committed only 17 turnovers all season . . . HIGH SCHOOL: became a Terp after receiving all-American honors at W. T. Woodson High School in Fairfax, Virginia . . . captained the basketball team to the district title while playing both guard and forward . . . has one older brother and a younger sister . . . father Jim Holbert is an airplane pilot for United Airlines.


HIGH SCHOOL COACH: Red Jenkins

BIRTH DATE: September 12, 1962 in Jacksonville, Florida.

	GP	GS	FGM	FGA	Pct.	FTM	FTA	.Pct	Reb	Asst	Pf-Dsq	Pts	Avg
FRESHMAN	I 2		6	25	.240	10	15	.667	15	I	9-0	22	1.8
SOPHOMORE	29	—	63	132	.477	28	36	.778	37	13	28-0	54	5 .3
TOTALS	41	_	69	157	.439	38	51	.745	52	14	37-0	176	4.3


Junior 6-6 Forward/Guard Annandale, Virginia

33



Herman Veal





An unselfish competitor who improved every phase of his game between his freshman and sophomore seasons . . . a regular this past year seeing action in all 29 contests, starting 17 and accumulating 937 minutes (second only to Branch) . . . in spot duty as a freshman he shot only 17 times compared to this past year's 182 field goal attempts . . . third leading scorer on the '81-82 squad with 271 points for a 9.3 average . . . teams leading rebounder pulling down 213; 71 offensive and 142 defensive rebounds . . . his .780 free throw mark (99-127) was tops among the regulars who attempted more than 100 . . . reached double figures on 13 occasions and lead the team in scoring six times . . . top rebounder in 16 of 29 games . . . had a tremendous start last season scoring in double figures the first five contests . . . shot 18 for 34 (.529) from the field, 36 of 44 (.818) from the charity stripe, pulled in 57 rebounds (11.4) and collected 72 points (14.4) in the opening five games . . . career high point total of 20 came against Ohio University last year when he hit six of nine field goals and sank all eight free throws — also had 11 rebounds that game ... grabbed a career high 15 rebounds on two separate nights, once against Long Island University and the other vs Maryland-Eastern Shore . . . ranks highest among the returners in efficiency rating with a 296 mark . . . a very spirited team player who expects a lot of himself as well as his teammates . . . rugged inside, able to rebound with the best of them . . . received two awards at last year's basketball banquet: the Chris Patton Rebounding Award and the Competitive Spirit and Most Unselfish Contribution Award . . . actually a four year player, having sat out the 1979-80 campaign with a broken foot . . . HIGH SCHOOL: captained Robert M. Callaway High to a sub-district title and named the team's Most Valuable Player . . . majoring in criminology . . . has two brothers and seven sisters.


HIGH SCHOOL COACH: Bobby Ray

DATE OF BIRTH: March 16, 1961.

	GP	GS	FGM	FGA	Pct.	FTM	FTA	.Pct	Reb	Asst	Pf-Dsq	Pts	Avg
FRESHMAN	15		6	17	.353	13	22	.619	31	4	16	25	1.6
SOPHOMORE	29	17	86	182	.473	99	127	.780	213	10	84-1	271	9.3
TOTALS	44	17	92	199	.462	112	149	.752	244	14	100-1	296	6.7

Junior 6-6 Forward Jackson, Mississippi

42



Jeff Baxter

Freshman 6-1 Guard Washington, D. C.

12





Mrs. Daisy A. Baxter

Local boy, starring for D.C.'s John Carroll High School . . . a true point guard in every sense, building a stellar reputation as a passer by handing out an average 6.2 assists per game in high school , . . directed John Carroll to a three year 62-29 record ... boasts excellent outside shooting touch averaging 19 points his senior year while hitting 56% of his field goals . . . an all-Met selection . . . good free throw shooter connecting on 79% . . . participated in two post season all-star games: the Capital Classic (Capital Centre, Largo, Maryland) and the Derby Classic (Louisville, Kentucky) . . . all-tourna-ment selection at the Capital City Classic in Richmond, Virginia, the Seagull Classic in Atlantic City, N.J. and the MVP of the Curley Classic in Baltimore, Maryland . . . effective penetrator to basket . . . should provide depth in backcourt and may well be vying for a starting slot as the season progresses . . . one of six children, three brothers and two sisters . . . hobbies other than sports include music and camping.

HIGH SCHOOL COACH: Jack Bruen DATE OF BIRTH: September 9, 1964 in Washington, D.C.

Coach Jack Bruen John Carroll High School



Ed Freshman 6-8 Forward Farmer Wilson, North Carolina





Mr. and Mrs. Lonnie Farmer

Aggressive forward hailing from Wilson, N.C. and Beddingfield High School . . . spent last year at the Glenn Mills Academy in Philadelphia where he averaged 20.5 points per contest and a team high 10.4 rebounds enroute to the Co-MVP award . . . should prove a factor on the boards as well as in the scoring column to help Terps game plan . . . boasts impressive agility and good shooting touch for his size . . . should contend for plenty of playing time . . . enjoyed a tremendous summer in the Urban Coalition basketball league averaging better than 30 points for the Diplomat Travel team . . . hit a season high 45 points in their last regular league game . . . enjoys soft music, playing cards and riding bikes when not on the basketball court . . . the youngest of 10 children, Ed has six brothers and three sisters.

PREP COACH: Rip Shivone

DATE OF BIRTH: November 2, 1962 in Wilson, N.C.

Caach Rip Shivone Glen Mills Academy



SCHOOLS

BryanFreshmanBryan6-10 ForwardDalmerGlen Rock, Pennsylvania





31

Mr. and Mrs. Glenn Palmer

Lanky freshman who will lend depth to the front court . . . comes to College Park from Susquehannock High School, where he played the center spot for the Warriors . . . averaged 20.6 points in high school, hitting 68% of his field goals . . . collected MVP honors at Susquehannock Christmas Tournament . . . Voted Player of the Year by the Daily Record newspaper . . . an accurate free throw shooter as well, canning 70.6% of his foul shots . . . tallied a season high point total of 40 points in one contest . . . cites his most memorable moment in sports as winning the District III High School Championship his senior year - the first championship for Susquehannock . . . a member of the Pennsylvania All-Star team that played in the Dapper Dan Classic . . . also a member of the United States team that played and defeated Israel in the U.S.A. vs. Israel Classic . . . a member of the National Honor Society, graduating 4th in his class . . . Varsity Club Vice President and Senior class Treasurer . . . enrolled in college of Engineering . . . lists model rocketry as a hobby enjoyed outside of sports. HIGH SCHOOL COACH: Terry Rynearson DATE OF BIRTH: September 13, 1964 in York, Pennsylvania.

Coach Terry Rynearson Susquehannock High School



Len Bias

Freshman 6-8 Forward Landover, Maryland





34

Mr. and Mrs. James Bias

Another local product hailing from nearby (2 miles) Northwestern High School in Hyattsville, MD . . . will lend additional height, along with fellow freshman Ed Farmer, to the forward slots . . . averaged 19.6 points per contest for the Wildcats, directing them to a 20-5 record his senior year and runner-up in the State Tournament . . . shot 56% from the floor and 76% from the charity stripe . . . possesses a quick shot release as well as a smooth touch . . . described by an opposing ACC Coach as having "out of the gym jumping ability" . . . pulled in an average 12.5 rebounds for Northwestern . . . credited with 3.1 assists per game . . . post season honors included participation in the McDonalds Capital Classic (Capital Centre, Landover, MD) and the Derby Classic (Louisville, KY) . . . was named co-MVP of the Capital Classic . . . oldest child of Mr. and Mrs. James Bias — two brothers and one sister.

HIGH SCHOOL COACH: Bob Wagner

DATE OF BIRTH: November 18, 1963 in Washington, D.C.

Coach Bob Wagner Northwestern High School



Greg Stevens

Freshman 7-2½ Center Stow, Ohio







52

Mr. and Mrs. Peter Stevens

Final addition to the 1982-83 roster . . . tallest player ever to be signed by Coach Driesell . . . his 7-21/2, 260 lb. frame gives him the potential of becoming a dominant factor on the court — a hard worker looking forward to that challenge . . . will add support to the pivot position . . . eager to work and make a contribution to the team . . . played for Coach Hal Adkins at Stow High School . . . scored 5.3 points per contest and averaged 6.1 rebounds a game . . . totalled 51 blocked shots — a team high . . . oldest of three children, one brother and one sister.

HIGH SCHOOL COACH: Hal Adkins DATE OF BIRTH: February 8, 1964 in Stow, Ohio.

Coach Hal Adkins Stow High School



Ben Junior 6-9 Center/Forward Coleman Minneapolis, Minnesota





Mrs. Louise Coleman

Transfer from the University of Minnesota with two years eligibility remaining . . . sat out last season ... although similar in physical stature to the famous bear, this 'Ben' is anything but 'Gentle' . . . his aggressive style of play and muscle should help the Terp rebounding game . . . reminds fans of the former Maryland great Buck Williams, standing the same height and weighing in at 220 . . . averaged 13 minutes per contest in 23 games played in at Minnesota . . . scored 8.4 points per outing and averaged 5.1 rebounds . . . had a season high scoring mark of 27 points . . . attended North Community High School in Minneapolis . . . received MVP honors his senior year . . . was all-state and all-city . . . led team to city championship in both 78 and 79 . . . has three brothers and one sister . . . enjoys swimming, playing pool and football when not on the courts.

54

DATE OF BIRTH: November 14, 1961 in Minneapolis, Minnesota.





— Terrapin Personnel Breakdown —

			L	etterme	en Lost		
No	Name	Pos	Class	Hgt.	Wgt.	81-82 PPG	81-82 RPG
54 15 21 32	Taylor Baldwin Reggie Jackson Dutch Morley Charles Pittman	0 0 0 0 0	Sr. Sr. Sr. Sr.	6-11 6-4 6-2 6-8	220 200 170 215	1.9 2.8 4.5 12.0	2.0 1.4 1.6 7.3
			Lett	ermen	Returnir	Ig	
No	Name	Pos	Class	Hgt.	Wgt.	81-82 PPG	81-82 RPG
10 24 11 22 33 14 42	Jeff Adkins Adrian Branch Chuck Driesell Mark Fothergill Pete Holbert Steve Rivers Herman Veal	GFGF GF F/GF	So. So. Jr. Jr. Jr. Jr.	6-5 6-8 6-2 6-9 6-6 6-3 6-6	85 85 70 220 90 75 220	7.1 15.2 1.2 3.3 5.3 2.8 9.3	$ \begin{array}{c} 2.3 \\ 4.3 \\ \hline \hline 1.3 \\ \overline{7.3} \end{array} $

Newcomers

No	Name	Pos	Class	Hgt.	Wgt.	Hometown/High School(College)
12	Jeff Baxter	G	Fr.	6-1		Washington, D.C./John Carroll H.S.
34	Len Bias	F	Fr.	6-8	195	Landover, MD/Northwestern
54	Ben Coleman	C/F	Jr.	6-9	220	Minneapolis, MN/transfer from Minnesota
20	Ed Farmer	F	Fr.	6-8	210	Wilson, N.C./Glenn Mills Academy
31	Bryan Palmer	F	Fr.	6-10	205	Glen Rock, PA/Susquehannock
52	Greg Stevens	С		7 -2 ½	260	Stow, OH/Stow

Numerical Roster

No.	Name	Class	Pos	Hgt.	No	Name	Class	Pos	Hgt.
10	Jeff Adkins	So.	G	6-5	31	Bryan Palmer	Fr.	F	6-10
11	Chuck Driesell	So.	G	6-2	33	Pete Holbert	Jr.	F/G	6-6
12	Jeff Baxter	Fr.	G	6-1	34	Len Bias	Fr.	F	6-8
14	Steve Rivers	Jr.	G	6-3	42	Herman Veal	Jr.	F	6-6
20	Ed Farmer	Fr.	F	6-8	52	Greg Stevens	Jr.	C/F	6-9
22	Mark Fothergill	Jr.	F	6-9	54	Ben Coleman	Fr.	С	7-21/2
24	Adrian Branch	So.	F	6-8					

SQUAD BREAKDOWN BY CLASS:

SQUAD BREAKDOWN BY STATE: (9 States and Washington, D.C.) 4th Year (0); 3rd Year (5) Coleman, Fothergill, Holbert, Rivers, Veal; 2nd Year (3) Adkins, Branch, Driesell; 1st Year (5) Baxter, Bias, Farmer, Palmer, Stevens.

MARYLAND (3): Bias, Branch, Driesell; VIRGINIA (2): Adkins, Holbert; WASHINGTON, D.C. (1): Baxter; KEN-TUCKY (1): Fothergill; MINNESOTA (1); Coleman; MIS-SISSIPPI (1): Veal; OHIO (1): Stevens; PENNSYLVANIA (1): Palmer; NORTH CAROLINA (1): Farmer; NEW YORK (1): Rivers.

<u>– Maryland's 1981-82 Basketball Results</u>

Opponent	MD	OPP	SITE	ATT	Opponent	MD	OPI	P SITE	ATT
Saint Peters Lafayette Long Island George Mason MD - Eastern Shore Towson State N.C. State Ohio University Georgia Tech U.C.L.A. North Carolina Duke Virginia	49 82 87 76 76 53 90 43 57 50 40 40	42 58 79 62 64 59 74 45 90 66 36 45	Home Home Home Home Away Home Away Home Away Away	9,950 7,750 7,650 9,925 7,325 9,875 10,700 6,350 8,450 12,314 14,500 8,300 10,500	Notre Dame Wiliam & Mary Georgia Tech Wake Forest Duke Hofstra North Carolina Clemson Wake Forest N.C. State Virginia (OT) N.C. State* Richmondt	51 50 63 61 77 94 56 66 42 38 47 28 66	55 43 64 56 59 75 40 50	Away Away Away Home Home Away Away Away Home Home Neu. Away	11,345 6,600 4,123 10,050 13,100 6,800 10,000 8,500 14,151 13,200 14,500 16,034 9,373
Clemson Canisius	62 91		Home Home	10,550 7,300	Georgia† * ACC Tournamen† † NIT Tournament	69 in		Away ensboro	7,049

Overall Record: 16-13 ACC Record: 5-9 (Fifth Place) Home Record: 13-3 Road Record: 3-9 Neutral Record: 0-1 Total Attendance: 286,264 Home Att.: 157,275

<u> Season Highs For Terrapins </u>

Individual	Team
 by Adrain Branch vs Virginia by Adrain Branch vs Virginia by Adrain Branch vs Georgia by Adrain Branch vs UMES & St. Peters by Charles Pittman vs UCLA & Canicus 	94 vs Hofstra 36 vs Hofstra 72 vs Georgia 34 vs Lafayette
 II by Herman Veal vs UMES, UCLA & Long Island II by Charles Pittman vs UCLA & UMES 	45 vs Lafayette
16 by Charles Pittman vs UMES 15 by Herman Veal vs UMES & LIU	51 vs Hofstra
12 by Dutch Morley vs Clemson	18 vs Clemson
	12 vs Lafayette
7/7 by Charles Pittman vs Lafayette	14/23 vs Virginia (.609) 20/33 vs William & Mary (.606) 18/30 vs Wake Forest (.600)
8/8 by Herman Veal vs Ohio Univ. 7/7 by Dutch Morley vs Wake Forest 7/7 by Adrain Branch vs Wake Forest	12/13 vs Wake Forest (.923) 20/22 vs Duke (.909) 10/11 vs William & Mary (.909)
 .714 vs UNC (15/21 in 2nd half in Chapel Hill) .704 vs Canisius (19/27 in 2nd half) .700 vs William & Mary (14/20 in 1st half in Williamsburg) .700 vs Virginia (7/10 in 2nd half in Charlottesville) .688 vs Virginia (11/16 in 1st half) 	
	 29 by Adrain Branch vs Virginia 12 by Adrain Branch vs Virginia 25 by Adrain Branch vs Georgia 9 by Herman Veal vs UMES & St. Peters 9 by Charles Pittman vs UCLA & Canisus 11 by Herman Veal vs UMES, UCLA & Long Island 11 by Charles Pittman vs UCLA & UMES 16 by Charles Pittman vs UMES LIU 12 by Dutch Morley vs Clemson (tied Maryland Record) 4 by Dutch Morley vs Towson 7/7 by Charles Pittman vs UAES 8/8 by Herman Veal vs Ohio Univ. 7/7 by Charles Pittman vs UAES 8/8 by Herman Veal vs Ohio Univ. 7/7 by Charles Pittman vs UAES 14 vs UNC (15/21 in 2nd half in Chapel Hill) 700 vs William & Mary (14/20 in Ist half in Williamsburg) 700 vs Virginia (7/10 in 2nd half in Charlottesville)

Final 1981-82 29 Game Individual Statistics

	<u></u>	~~	MIN.	FCM	FGA	DOT	FIM	FTA	.PCT			ACCT	то	BLK	STLS	PTS.	AVERAGE
	GP	GS	PLAYD.	FGM		.PCT	FIN	FIA		REBS(AVG)		<u>A221</u>	TO	BLK			
Adrian BRANCH	29	29	976	164	346	.474	114	149	.765	125 (4.3)	79-4	41	86	11	15	442	15.2
Charles PITTMAN	24	23	828	102	167	.611	83	117	.709	174 (7.25)	67-1	13	52	31	12	287	12.0
Herman VEAL	29	17	937	86	182	.473	99	127	.780	213 (7.34)	84-1	10	60	6	13	271	9.3
Jeff ADKINS	29	17	767	80	198	.404	45	64	.703	66	67-1	52	38	9	29	205	7.1
Pete HOLBERT	29		355	63	132	.477	28	36	.778	37	28	13	17	1	3	154	5.3
Dutch MORLEY	29	25	786	48	87	.552	35	36	.972	47	47-1	124	49	2	33	131	4.5
Mark FOTHERGILL	23	13	340	26	56	.464	25	31	.807	50	57-4	9	26	5	3	77	3.3
Steve RIVERS	27	1	229	30	63	.474	16	28	.571	10	25	12	15	2	2	76	2.8
Reggie JACKSON	26	14	385	29	85	.341	13	17	.765	37	34	28	31	1	12	71	2.8
Taylor BALDWIN	26	6	209	19	31	.613	12	18	.667	53	35-1	5	10	10	1	50	1.9
Chuck DRIESELL	12		36	4	12	.333	6	11	.546	3	7	0	2	0	2	14	1.2
Jon ROBINSON	1	(IN	JURED)	0	0	.000	0	0	.000	0	0	0	0	0	0	0	0.0
									TEAN	/ 61		теам	2				
MARYLAND TOTALS	29			651	1359	.479	476	634	.751	876 (30.2)	530-15	5 307	388	78	126	1778	61.3
OPPONENT TOTALS	29			666	1424	.468	372	548	.679 TEAN	802 (27.7) A 61	581-30	326	355	80	150	1704	58.8

DEAD BALL REBOUNDS: Maryland 64 - Opponents 58

.

MISSED SHOTS: Maryland 866 - Opponents 934

Maryland Individual Points and Rebounds

High Scorer & High Rebounder in each game underlined - Career High indicated by *

High Scorer & High Rebounder	r in each game	underlined	 Career 	High indica	ated by *					_	
	Branch	Veal	Pittman	Adkins	Holbert	Jackson	Morley	Rivers	Baldwin	Fothergill	Driesell
Saint Peters (49-42)	*10(2)	* <u>13</u> (8) *	4(6)	*11(2)	4(1)	5(3)	2(1)	0(0)	0(1)	0(0)	0(0)
Lafayette (82-58)	*10(3)	* <u>16(9</u>)*	14(7)	6(2)	*12(3)	7(1)	2(1)	2(1)	7(4)	*6(3)	0(0)
Long Island (87-79)	*16(7)*	* <u>18(15</u>) *	10(6)	*13(6)*	8(2)	6(3)	0(0)	*12(2)*	2(2)	2(1)	DNP
George Mason (74-62)	* <u>19</u> (7)*	14(<u>10</u>)	7(2)	*14(2)	2(3)	10(3)	4(1)	4(0)	0(4)	0(0)	0(0)
U.M.E.S. (76-64)	* <u>21</u> (7)*	11(15)*	16(<u>16</u>)*	14(4)	6(1)	3(2)	0(2)	4(0)	1(0)	0(0)	DNP
Towson (76-59)	<u>17</u> (0)	8(9)	16(<u>14</u>)	7(1)	5(2)	0(1)	8(2)	2(0)	6(2)	*7(6)*	0(0)
N.C. State (53-74)	14(4)	8(5)	<u>15(9</u>)	6(0)	6(1)	0(1)	0(0)	2(1)	2(3)	0(1)	DNP
Ohio Univ. (90-64)	16(5)	* <u>20(11</u>)	14(9)	8(1)	10(3)	7(3)	4(2)	4(1)	4(2)	1(1)	*2(0)
Georgia Tech (43-45)	<u>15</u> (6)	13(<u>8</u>)	5(4)	2(2)	2(1)	4(0)	2(1)	DNP	DNP	DNP	DNP
U.C.L.A. (57-90)	6(2)	12(<u>7</u>)	<u>13</u> (4)	6(3)	2(0)	4(2)	6(0)	8(0)	0(1)	0(0)	DNP
North Carolina (50-66)	<u>17</u> (3)	3(1)	7(<u>5</u>)	8(3)	2(1)	4(1)	7(0)	0(0)	2(4)	DNP	DNP
Duke (40-36)	<u>12</u> (3)	<u>12</u> (4)	5(<u>6</u>)	7(2)	0(1)	DNP	2(2)	DNP	2(2)	0(0)	DNP
Virginia (40-45) Overtime	<u>15</u> (1)	6(<u>7</u>)	4(5)	3(3)	6(1)	0(0)	6(2)	0(0)	DNP	DNP	DNP
Clemson (62-57)	<u>16</u> (4)	8(<u>10</u>)	15(5)	9(6)*	2(0)	DNP	12(5)	0(1)	0(0)	DNP	DNP
Canisius (91-73)	15(7)*	6(4)	* <u>23(10)</u>	14(4)	*13(5)	0(0)	2(4)	* 12(0)	6(8)	0(1)	1(0)
Notre Dame (51-55)	<u>16</u> (8) *	2(3)	15(<u>11</u>)	12(1)	0(1)	0(1)	6(2)	0(0)	0(0)	DNP	DNP
William & Mary (50-43)	9(2)	7(2)	6(4)	* <u>16</u> (1)	0(0)	DNP	10(3)	2(1)	0(0)	DNP	DNP
Georgía Tech (63-64)	8(2)	6(6)	20(7)	2(3)	2(0)	5(3)	7(0)	4(1)	0(1)	*9(4)	DNP
Wake Forest (61-56)	<u>20</u> (4)	6 <u>(7</u>)	12(6)	4(0)	6(0)	0(0)	13(4)	0(0)	DNP	0(1)	DNP
Duke (77-60)	18(5)	10(10)	<u>22(14)</u>	10(2)	2(0)	0(0)	9(4)	1(0)	2(1)	2(0)	1(1)
Hofstra (94-59)	6(5)	11(<u>11</u>)	<u>17</u> (10)	6(2)	*16(3)	2(3)	2(0)	11(0)	8(8)	7(3)	*8(1)
North Carolina (56-59)	<u>20</u> (4)	12(4)	INJ	4(2)	8(1)	4(3)	0(0)	DNP	2(1)	6 <u>(6)</u>	DNP
Clemson (66-75)	* <u>21</u> (6)	9(<u>12)</u>	INJ	0(0)	*18(1)	0(0)	6(2)	0(0)	2(3)	8(4)	2(0)
Wake Forest (42-48)	<u>17(7)</u>	4(3)	INJ	9(3)	2(2)	0(0)	2(1)	0(0)	2(0)	6(5)	DNP
N.C. State (38-52)	<u>12</u> (4)	8 <u>(5)</u>	INJ	2(4)	8(0)	0(0)	0(0)	4(0)	0(1)	4(1)	0(0)
Virginia (47-46) OT	*29(4)	6(<u>5</u>)	INJ	1(3)	0(2)	0(1)	7(2)	0(0)	0(2)	4(2)	DNP
N.C. State (28-40)	4(5)	10(10)	0(1)	4(3)	2(0)	0(0)	6(0)	0(1)	0(0)	2(5)	DNP
Richmond (66-50)	<u>21</u> (5)	6(<u>6)</u>	6(5)	4(0)	10(1)	8(1)	0(3)	0(1)	2(2)	9(2)	0(1)
Georgia (69-83)	<u>22</u> (3)	6(5)	21(<u>10</u>)	4(1)	0(1)	2(5)	6(3)	4(0)	0(1)	4(4)	0(0)

60 Years of Maryland Basketball

and the second a start de se

5

P

Ru

ET S


Parci Vitila

— Maryland Basketball —

TEAMS COACH		H. BURTO	ON SHIPLE CONF. (
	Won	Lost	Won	Lost
1923-24	4	6	1	2
1924-25	11	4	3	1
1925-26	14	2	7	1
1926-27	10	9	6	4
1927-28、	14	4	8	1
1928-29	7	8	2	5
1929-30	16	5	9	5
1930-31	14	4	8	1
1931-32	16	3	8	2
1932-33	11	8	7	3
1933-34	11	7	6	1
		-		
1934-35	8	10	4	3
1935-36	13	5	4	3
1936-37	9	10	4	8
1937-38	14	8	6	4
1938-39	13	8	8	3
1939-40	13	8	7	4
1940-41	1	21	0	13
1941-42	7	15	3	8
1942-43	8	8	5	5
1943-44	4	13	2	1
1944-45		13	2	
	2			5
1945-46	9	11	5	4
1946-47	14	9	9	4
	243	199	124	91
TEAMO OD AOU				
I LAWS CUACH	ED BY	"FLUCIE	" STEWAR	T:
TEAMS COACH			" STEWAR	
1947-48	11	13	9	7
1947-48 1948-49	11 9	13 17	9 8	7 7
1947-48	11 9 7	13 17 18	9 8 5	7 7 13
1947-48 1948-49	11 9	13 17	9 8	7 7
1947-48 1948-49	11 9 <u>7</u> 27	13 17 <u>18</u> 48	9 8 5	7 7 13
1947-48 1948-49 1949-50	11 9 <u>7</u> 27	13 17 <u>18</u> 48	9 8 <u>5</u> 22	7 7 13
1947-48 1948-49 1949-50 TEAMS COA	11 9 <u>7</u> 27 CHED E	13 17 <u>18</u> 48 BY BUD N	9 8 <u>-5</u> 22 /ILLIKAN: 11	7 7 <u>13</u> 27 8
1947-48 1948-49 1949-50 TEAMS COA 1950-51 1951-52	11 9 <u>7</u> 27 CHED E 16 13	13 17 <u>18</u> 48 BY BUD N 11 9	9 8 <u>5</u> 22 MLLIKAN: 11 9	7 7 <u>13</u> 27 8 5
1947-48 1948-49 1949-50 TEAMS COA 1950-51 1951-52 1952-53	11 9 -7 27 CHED E 16 13 15	13 17 <u>18</u> 48 3Y BUD N 11 9 8	9 8 <u>5</u> 22 MILLIKAN: 11 9 12	7 7 <u>13</u> 27 8 5 3
1947-48 1948-49 1949-50 TEAMS COA 1950-51 1951-52 1952-53 1953-54	11 9 -7 27 CHED E 16 13 15 23	13 17 <u>18</u> 48 3Y BUD N 11 9 8 7	9 8 <u>5</u> 22 /ILLIKAN: 11 9 12 7	7 7 <u>13</u> 27 8 5 3 2
1947-48 1948-49 1949-50 TEAMS COA 1950-51 1951-52 1952-53 1953-54 1954-55	11 9 - <u>7</u> 27 CHED E 16 13 15 23 17	13 17 <u>18</u> 48 3Y BUD N 11 9 8 7 7	9 8 <u>5</u> 22 MILLIKAN: 11 9 12 7 10	7 7 <u>13</u> 27 8 5 3 2 4
1947-48 1948-49 1949-50 TEAMS COA 1950-51 1951-52 1952-53 1953-54 1954-55 1955-56	11 9 7 27 CHED F 16 13 15 23 17 14	13 17 <u>18</u> 48 3Y BUD N 11 9 8 7 7 10	9 8 - <u>5</u> 22 /ILLIKAN: 11 9 12 7 10 7	7 7 <u>13</u> 27 8 5 3 2 4 7
1947-48 1948-49 1949-50 TEAMS COA 1950-51 1951-52 1952-53 1953-54 1954-55 1955-56 1956-57	11 9 7 27 CHED F 16 13 15 23 17 14 16	13 17 <u>18</u> 48 37 BUD N 11 9 8 7 7 10 10	9 8 <u>5</u> 22 MLLIKAN: 11 9 12 7 10 7 9	7 7 13 27 8 5 3 2 4 7 5
1947-48 1948-49 1949-50 TEAMS COA 1950-51 1951-52 1952-53 1953-54 1954-55 1955-56 1956-57 1957-58	11 9 7 27 CHED F 16 13 15 23 17 14 16 22	13 17 <u>18</u> 48 37 BUD N 11 9 8 7 7 10 10 10 7	9 8 <u>5</u> 22 4ILLIKAN: 11 9 12 7 10 7 9 9 9	7 7 13 27 8 5 3 2 4 7 5 5
1947-48 1948-49 1949-50 TEAMS COA 1950-51 1951-52 1952-53 1953-54 1954-55 1955-56 1956-57 1957-58 1958-59	11 9 7 27 CHED E 16 13 15 23 17 14 16 22 10	13 17 <u>18</u> 48 3Y BUD N 11 9 8 7 7 10 10 10 7 13	9 8 <u>5</u> 22 7 11 9 12 7 10 7 9 9 9 7	7 7 13 27 8 5 3 2 4 7 5 5 7
1947-48 1948-49 1949-50 TEAMS COA 1950-51 1951-52 1952-53 1953-54 1955-56 1955-56 1955-56 1956-57 1957-58 1958-59 1959-60	11 9 7 27 CHED E 16 13 15 23 17 14 16 22 10 15	13 17 <u>18</u> 48 3Y BUD N 11 9 8 7 7 10 10 10 7 13 8	9 8 <u>5</u> 22 7 11 9 12 7 10 7 9 9 7 9 9	7 7 13 27 8 5 3 2 4 7 5 5 7 5
1947-48 1948-49 1949-50 TEAMS COA 1950-51 1951-52 1952-53 1953-54 1954-55 1955-56 1955-56 1956-57 1957-58 1958-59 1959-60 1960-61	11 9 7 27 CHED E 16 13 15 23 17 14 16 22 10	13 17 <u>18</u> 48 3Y BUD N 11 9 8 7 7 10 10 10 7 13	9 8 <u>5</u> 22 7 11 9 12 7 10 7 9 9 9 7	7 7 13 27 8 5 3 2 4 7 5 5 7
1947-48 1948-49 1949-50 TEAMS COA 1950-51 1951-52 1952-53 1953-54 1955-56 1955-56 1955-56 1956-57 1957-58 1958-59 1959-60	11 9 7 27 CHED E 16 13 15 23 17 14 16 22 10 15	13 17 <u>18</u> 48 3Y BUD N 11 9 8 7 7 10 10 10 7 13 8	9 8 <u>5</u> 22 7 11 9 12 7 10 7 9 9 7 9 9	7 7 13 27 8 5 3 2 4 7 5 5 7 5
1947-48 1948-49 1949-50 TEAMS COA 1950-51 1951-52 1952-53 1953-54 1954-55 1955-56 1955-56 1956-57 1957-58 1958-59 1959-60 1960-61	11 9 7 27 CHED E 16 13 15 23 17 14 16 22 10 15 14	13 17 <u>18</u> 48 3Y BUD N 11 9 8 7 7 10 10 10 7 13 8 12	9 8 <u>5</u> 22 7 11 9 12 7 10 7 9 9 7 9 6	7 7 13 27 8 5 3 2 4 7 5 5 7 5 8 11
1947-48 1948-49 1949-50 TEAMS COA 1950-51 1951-52 1952-53 1953-54 1953-54 1955-56 1956-57 1957-58 1958-59 1959-60 1960-61 1961-62 1962-63	11 9 7 27 CHED F 16 13 15 23 17 14 16 22 10 15 14 8 8	13 17 <u>18</u> 48 BY BUD N 11 9 8 7 7 10 10 10 7 13 8 12 17 13	9 8 <u>5</u> 22 AILLIKAN: 11 9 12 7 10 7 9 9 7 9 6 3 4	7 7 13 27 8 5 3 2 4 7 5 5 7 5 8 11 10
1947-48 1948-49 1949-50 TEAMS COA 1950-51 1951-52 1952-53 1953-54 1953-54 1955-56 1956-57 1957-58 1958-59 1959-60 1960-61 1961-62 1962-63 1963-64	11 9 7 27 CHED F 16 13 15 23 17 14 16 22 10 15 14 8 8 9	13 17 <u>18</u> 48 BY BUD N 11 9 8 7 7 10 10 10 7 13 8 12 17 13 17	9 8 <u>5</u> 22 7 11 9 12 7 10 7 9 9 7 9 7 9 6 3 4 5	7 7 13 27 8 5 3 2 4 7 5 5 7 5 8 11 10 9
1947-48 1948-49 1949-50 TEAMS COA 1950-51 1951-52 1952-53 1953-54 1954-55 1955-56 1956-57 1957-58 1958-59 1959-60 1960-61 1961-62 1962-63 1963-64 1964-65	11 9 7 27 CHED F 16 13 15 23 17 14 16 22 10 15 14 8 8 9 18	13 17 <u>18</u> 48 BY BUD N 11 9 8 7 7 10 10 10 7 13 8 12 17 13 17 8	9 8 <u>5</u> 22 11 11 9 12 7 10 7 9 9 7 9 7 9 6 3 4 5 10	7 7 13 27 8 5 3 2 4 7 5 5 7 5 8 11 10 9 4
1947-48 1948-49 1949-50 TEAMS COA 1950-51 1951-52 1952-53 1953-54 1954-55 1955-56 1956-57 1957-58 1958-59 1959-60 1960-61 1961-62 1962-63 1963-64 1964-65 1965-66	11 9 7 27 CHED F 16 13 15 23 17 14 16 22 10 15 14 8 8 9 18 14	13 17 <u>18</u> 48 37 BUD N 11 9 8 7 7 10 10 10 7 13 8 12 17 13 17 8 11	9 8 <u>5</u> 22 11 11 9 12 7 10 7 9 9 7 9 6 3 4 5 10 7	7 7 13 27 8 5 3 2 4 7 5 5 7 5 8 11 10 9 4 7
1947-48 1948-49 1949-50 TEAMS COA 1950-51 1951-52 1952-53 1953-54 1954-55 1955-56 1956-57 1957-58 1958-59 1959-60 1960-61 1961-62 1962-63 1963-64 1964-65	11 9 7 27 CHED F 16 13 15 23 17 14 16 22 10 15 14 8 8 9 18	13 17 <u>18</u> 48 BY BUD N 11 9 8 7 7 10 10 10 7 13 8 12 17 13 17 8	9 8 <u>5</u> 22 11 11 9 12 7 10 7 9 9 7 9 7 9 6 3 4 5 10	7 7 13 27 8 5 3 2 4 7 5 5 7 5 8 11 10 9 4

TEAMS COA	CHED B	Y FRANK	C FELLOWS	5:
1967- 6 8	8	16	4	10
1968- 6 9	8	18	_2	12
	16	34	6	22
TEAMS COA	CHED BY	"LEFT		
	ALL C	SAMES	CONF. 0	GAMES
	Won	Lost	Won	Lost
1969-70	13	13	5	9
1970-71	14	12	5	9
1971-72	27	5	8	4
1972-73	23	7	7	5
1973-74	23	5	9	3
1974-75	24	5	10	2
1975-76	22	6	7	5
1976-77	19	8	7	5
1977-78	15	13	3	9
1978-79	19	11	7	7
1979-80	24	7	11	3
1980-81	21	10	8	6
1981-82	16	13	5	9
	260	115	92	76

AND ODACHED DV EDANK FELLOWS.



= Records Against All Opponents =

w	L
Alabama	0
American University	1
Appalachian State	Ō
University of Arizona	0
Arizona State University	0
Air Force 2 Army 3	8
Bainbridge Naval Station	2
Baltimore University	0
Biscayne	0
Boston College	ő
Brown	ŏ
Bucknell	0
Buffalo	0
Canisius	0 6
Cincinnati	1
Citadel	0
City College of New York	1 26
Columbia	20
Connecticut 0	1
Creighton	0
Davidson	3 0
Dayton	ő
DePaul	ō
DePauw 2	0
Dickinson	0 59
Duke	0
East Carolina	ō
Eastern Kentucky	0
East Tennessee	0
Evansville 1 Farleigh Dickinson 1	ŏ
Florida	1
Fordham 6	2
Fort Belvoir 0 Gallaudet	1 1
Gallaudet	ō
Georgetown	23
George Washington	22
Georgia	4
Hampden-Sydney	2
Hofstra 1	0
Holy Cross	0
Houston	0 1
Jacksonville	ò
Johns Hopkins	5
Kansas	2
Kansas State 1 Kent State 1	0
Kentucky	4
Kentucky Wesleyan	0
Kings Point	1
Lafayette	0
LIU	ŏ
LSU 2	0
	4
Loyola (Md.)	4
Maine	ŏ
Marine Corps Institute	1
Marshall	2
Maryland Eastern Shore	0 2
Miami (Fla.)	3
Miami (Ohio)	1

														w	L
Michigan														1	2
Michigan State	• •	•	• •		1	• •	1	•	• •	•	•	• •	• •	1	1
Minnesota				÷	÷			Ĩ						2	ō
Mississippi		1		÷	÷			:			:			ō	ĩ
Mississippi Aggies														0	1
Mississippi State														0	2
Montana State														1	0
Navy														28	26
	• •	-		-	÷			÷		•	·		• •	1	1
New Mexico A & M	• •	•		·	-	• •	•	•	• •	•	٠			0	1
New York University	• •	•		•	·	• •	-	•	• •	•	-			1	0
Niagara North Carolina - Charlo	 ++0	•	• •	•	·	• •		•	• •	•	-	• •		1	0
North Carolina				2	÷	• •	•	•	• •	•	:	: :		32	74
North Carolina State				÷				÷						31	54
Northwestern								÷			÷			Ō	1
Notre Dame														4	5
Ohio State														1	1
														1	0
Ohio Wesleyan	• •	•		·		• •		·						0	1
Oklahoma State	• •	•	• •	·	÷	• •		÷		•	÷	• •	• •	1	0
Pennsylvania		•	• •	·	·	• •	•	·	• •	·	·	• •	• •	17	11
Penn State	• •	-	• •	·	•	• •	•	•		·	·	• •	• •	3	5 1
Pittsburgh		-		·	-	• •	-	-	• •	•	•	• •	• •	3	3
Princeton	• •	•	•••	•	•	• •	•	•	• •	-	•	• •	• •	0	1
Quantico Marines	• •	•	• •	·	-		·		• •	-	•	•		2	2
Randolph Macon		:		÷	÷			÷			:			2	1
Rhode Island								÷						2	0
Rhode Island State											-			0	1
Richmond														23	14
Rutgers														2	2
St. Francis (Pa.)		•		•	•		-	-	• •	-	•	• •	• •	1	0
	• •	•	• •	·	•	• •		·	• •	·	·	• •	• •	9	3
St. John's (N.Y.)	• •	•	• •	·	-	• •	•	-	• •	•	•	• •	• •	1	1
St.Joseph's St.Peters	•••	•	• •	·	-		-	•	• •	·	•		• •	3	0
San Francisco	• •	•	• •	•	·		-	-	• •	-	•	• •	• •	1	ő
Country Other		-	• •	•	•	• •	•	•	• •	•	•	• •		i	ŏ
Seton Hall	•••		•••		•	•		:			•			2	ĩ
South Carolina														29	23
Southern California														1	0
Southern Illinois														0	1
Stevens Institute				•	-		•	-		•		•	• •	4	1
		·		•	·				• •	•		•	• •	5	0
Tampa	• •	•	• •	٠	-	• •	•	-	• •	•	-	-	• •	2	0
Temple	• •		• •	٠	•	• •	• •	·	• •	•	·	•	• •	1	1
Tennessee	• •		• •	•	•	• •	•	·		•	•	• •	• •	1	2 0
Taura El Dese	·			•	·	• •	•	·	• •	•	-	•	• •	1	1
Texas El Paso Texas Tech			•••	:	:	• •	•	•	• •	-	•	•	•••	i	ô
Towson				:	÷	• •		•			•			î	ŏ
Tulsa					:			:			:			1	õ
UCLA				÷										ō	3
U.S. Merchant Marine														1	2
Vanderbilt				•						-		•		1	0
Virginia										•		•		74	41
Virginia Military Institu	ıte						•		• •	•	•	-		40	10
Virginia Tech	• •	-	• •	•	·			-	• •	-	÷	• •		22	4
Wake Forest			• •	•	•	•		•	• •	-	·	•		31	32
Wagner	•••		• •	-	·			·	• •	•	·	• •		1 26	0 24
			• •	·	•			·	• •	-	•	•		26 13	24
Address Address and a				-	:	: :	•	-		-	•	• •		9	18
salastas a la anti- sa si	•••		· ·	·	:	: :		1			:	2		2	10
Markey Mary Head				2				2						12	ŏ
Maria Inc. A. a		:												1	0
Milling on A Martin														18	8
Wisconsin				•	•		•					•		0	2
Wyoming		•		-		• •	•	•	• •	-	÷	• •		1	0
Xavier		-		•	·	• •		·	• •	•	·			1	0
Yale	•••	•		·	•	• •	-	-		•	•	•	• •	1	0

All-Time High Scoring Games ==

130	East Carolina	106	1977-78
129	Canisius	103	1978-79
127	East Carolina	84	1975-76
127	Brown	82	1972-73
124	N.C. State	110	1978-79
122	Boston University	82	1975-76
117	George Washington	96	1971-72
115	Miami (Ohio)	76	1979-80
114	Marshall	89	1980-81
113	Catholic	79	1979-80
112	Fordham	73	1973-74

111	Miami (Fla.)	77	1970-71
111	Long Island Univ.	88	1975-76
110	Virginia	75	1973-74
109	N.C. State	108	1977-78
109	Buffalo	70	1970-71
109	Farleigh Dickinson	83	1980-81
107	George Washington	81	1965-66
107	West Virginia	92	1965-66
107	Canisius	80	1972-73
107	Bucknell	97	1978-79
106	Bucknell	72	1976-77

—Maryland Basketball Records—

Single Game – Team

- MOST POINTS: 130 ag East Carolina, Dec. 1977
- FEWEST POINTS: 15 ag Seton Hall, Dec. 1941 (15-59)
- MOST POINTS BY OPPONENTS: 110 by N.C. State, Dec. 1978 (110-124)
- FEWEST POINTS BY OPPONENT: 12 by Navy, 1926 (12-21)
- MOST POINTS BY BOTH TEAMS: 234 by Maryland and N.C. State, Dec. 20, 1978 (Md. 124 N.C. State 110)
- FEWEST POINTS BY BOTH TEAMS: 33 by Maryland and Navy, 1926 (Md. 21-Navy 12)
- MOST FIELD GOALS: 55 ag Brown, Nov. 1972, Canisius, Dec. 1978
- FEWEST FIELD GOALS: 6 ag Seton Hall, Dec. 1941
- FEWEST FIELD GOALS BY OPPONENTS: 6 by Navy, 1926
- MOST FREE THROWS: 40 ap North Carolina in ACC Tournament final, 1958 (52 attempts)
- FEWEST FREE THROWS: 0 ag Wake Forest, Feb. 1973, in Winston-Salem
- MOST FREE THROWS BY OPPONENT: 40 by Clemson, Jan. 1968 (53 attempts)
- MOST FREE THROW ATTEMPTS: 57 ag North Carolina, Jan. 1953, (made 36)
- FEWEST FREE THROWS ATTEMPTS: 1 ag North Carolina, Feb. 1979 in Chapel Hill, N.C., 1 ag Wake Forest, Feb. 1973 (a technical) in Winston Salem, N.C.
- MOST FREE THROW ATTEMPTS BY OPPONENT: 51 by North Carolina, Jan. 1964
- MOST FIELD GOAL ATTEMPTS. 99 ag Canisius, Dec. 1978 (55-99)
- FEWEST FIELD GOAL ATTEMPTS: 18 ag South Carolina, Jan. 1971 (made 15)
- MOST REBOUNDS: 74 ag Penn State, Dec. 1964
- MOST FOULS: 44 ag William & Mary, Feb. 1952
- MOST FOULS BY OPPONENT: 37 by North Carolina, Jan. 1953
- FEWEST FOULS: 7 ag Buffalo, Jan. 1972 BEST FREE THROW PERCENTAGE: (at least 10 attempts); .966 ag Duke, Feb. 1976 (28 of 29), Note, 1.000 ag Duke, Feb. 1979 (6 of 6)
- 1971 (15-18)
- LARGEST MARGIN OF VICTORY: 64 ag DePauw, Dec. 1974 (113-49)
- LARGEST DEFEAT MARGIN: 63 points by Army, 1944 (85-22) MOST POINTS IN ONE HALF: 77 ag N.C. State in second half Dec. 1978
- MOST CONSECUTIVE FREE THROWS IN GAME: 28 ag Duke, Feb. 7, 1976

Single Game - Individual

- MOST POINTS: 44 by Ernest Graham ag N.C. State, Dec. 1978 (18 FG-8FT)
- MOST FIELD GOALS: 18 by Ernest Graham ag N.C. State, Dec. 1978 (26 att.)
- MOST FREE THROWS. 17 by Tom McMillen ag Canisius, Dec. 1971 (att. 20)
- MOST REBOUNDS: 26 by Len Elmore ag Wake Forest, Feb. 1974 MOST FREE THROW ATTEMPTS: 20 by Tom McMillen ag Canisius, Dec. 1971 (made 17)
- MOST FIELD GOAL ATTEMPTS: 34 by Gene Shue ag Washington & Lee, Feb. 1953 (made 16)
- MOST CONSECUTIVE FREE THROWS: 15 by Albert King ag
- Boston, Feb. 1979 MOST CONSECUTIVE FIELD GOALS: 10 by Barry Yates ag Miami (Fla.), Dec. 1970
- BEST FREE THROW PCT.: 1.000 (ONLY 10 or more listed)

 Bill Stasiulatis ag Wake Forest 1961
 12-12

 Lee Brawley ag North Carolina 1951
 12-12

 Tom Milroy ag Penn State 1968 10-10 BEST FIELD GOAL PCT: 1.000 (ONLY more than 5 listed): Charles Pittman ag Lafayette, Nov. 1981 7-7 Jack Clark ag South Carolina, Jan. 1964 MOST FREE THROW ATTEMPTS BY OPPONENT: 21 by Bernie
- Janiciki of Wake Forest, 1953 (15); 21 by Pete Brennan of North Carolina, 1958 (15)
- MOST POINTS AWAY FROM HOME: 40 by Gene Shue ag Wake Forest, 1953

Season Records - Team

MOST POINTS: 2613 in 1972-73

HIGHEST SCORING AVERAGE: 89.9 in 1974-75

- HIGHEST OPPONENT SCORING AVERAGE: 84.1 in 1968-69 (2188 points in 26 games) MOST POINTS BY OPPONENTS: 2,226 in 1972-73; 2,226 In
- 1979-80
- MOST FIELD GOALS: 1089 in 1972-73
- MOST FIELD GOAL ATTEMPTS: 2094 in 1972-73
- MOST FREE THROWS MADE: 590 in 1957-58 (29 games 858 attempts)
- MOST FREE THROWS ATTEMPTED 858 in 1957-58 (Made 590 in 29 games)
- BEST FIELD GOAL PERCENTAGE: .551 in 1979-80
- LOWEST FIELD GOAL PERCENTAGE: .346 in 1951-52
- BEST FREE THROW PERCENTAGE: .758 (477 of 629) 1975-76
- LOWEST FREE THROW PERCENTAGE: .617 in 1952-53
- HIGHEST AVERAGE MARGIN OVER OPPONENTS: 16.7 in
- 1973-74 (28 games-85.7 to 69.0)
- BEST REBOUND PERCENTAGE: .585 in 1954-55 BEST REBOUND AVERAGE: 49.1 in 1954-55
- MOST REBOUNDS: 1388 in 1971-72
- MOST PERSONAL FOULS: 596 in 31 Games, 1980-1981
- FEWEST PERSONAL FOULS 378 in 1966-67
- LARGEST ATTENDANCE: 398,036 in 31 Games, 1980-1981
- LARGEST HOME ATTENDANCE: 240,254 (19 games) 1976-77 LARGEST AVERAGE HOME ATTENDANCE: 13,427 for 14 games in 1974-75
- BEST START IN A SEASON. 11 consecutive wins (1975-76)

Season – Records Individual

- MOST POINTS: 674 by Albert King, 1979-80 (31 games)
- MOST FIELD GOALS: 275 by Albert King, 1979-80 (31 games) MOST FREE THROWS: 197 by Tom McMillen, 1971-72 (32 games)
- MOST REBOUNDS: 412 by Len Elmore, 1973-74 (28 games)
- BEST FIELD GOAL PCT .: .647 by Buck Williams (183-283),
- 1980-1981 BEST FREE THROW PCT .: .908 by Greg Manning, 1979-80
- (31 games, 79 of 87) BEST SCORING AVERAGE: 23.3 by Will Hetzel, 1968-69 (26
- games 605 points)
- BEST REBOUNDING AVERAGE: 14.7 by Len Elmore, 1973-74 (28 games)
- MOST CONSECUTIVE FREE THROWS MADE: 30 by Albert King, 1979-80
- MOST CONSECUTIVE FIELD GOALS MADE: 15 by Greg Manning (over 2 games) Maryland and ACC record, 1980-81

Career Records

- MOST POINTS SCORED: 2058 by Albert King (1977-81)
- BEST SCORING AVERAGE: 20.5 by Tom McMillen in 1971-74 (88 games 1,807 points)
- MOST FIELD GOALS: 862 by Albert King (1977-81)
- MOST FREE THROWS: 409 by Tom McMillen in 1971-74 (88 games, 512 attempts)
- BEST FIELD GOAL PERCENTAGE: .615 by Buck Williams (446-725) (3 seasons, 1978-1981); .583 by Greg Manning (623-1028) (4 seasons, 1977-81)
- BEST FREE THROW PERCENTAGE: .858 by Greg Manning (315-367) (1977-81)
- MOST REBOUNDS: 1,053 by Len Elmore, 1971-74 (86 games)

MOST CONSECUTIVE FREE THROWS MADE: 32 by Bob O'Brien in 1955-56 (last 5 in opening game of 1956 season)

- MOST VARSITY GAMES PLAYED IN: 120 by Dutch Morley (1978-1982)
- MOST CONSECUTIVE GAMES PLAYED IN (VARSITY): 109 by Ernest Graham (1977-81)
- MOST CONSECUTIVE FIELD GOALS: 15 by Greg Manning (over 2 Games) Maryland and ACC Record
- CAREER GAMES STARTED: 112 by Albert King (1977-81) (John Lucas had 107)

All-Time Team Records

- MOST CONSECUTIVE WINS AGAINST NON-ACC OPPONENTS: 31 (1970-73)
- MOST CONSECUTIVE WINS: 14 over 1971-72 and 1972-73 seasons
- MOST CONSECUTIVE 20 VICTORY SEASONS: 5 (1971-72 to 1975-76)

— Regular Season Tournament Records —

SOUTHERN CONFERENCE

1923-24 Md,	34	VMI	19
wiu,	25	Georgia	29
1924-25			
Md.	27	Alabama	21
1005.00	16	N.C. State	30
1925-26 Md.	19	Miss. Aggies	22
1926-27			
Md.	22	Georgia	27
1927-28		_	
1928-29	ot ente	r	
Md.	35	Mississippi	37
1929-30			
Md. 1930-31	21	Kentucky	26
1930-31 Md.	37	LSU	33
	19	North Carolina	17
	26	Georgia	25
	29	Kentucky	27
1931-32			
Md.	24	Florida	39
1932-33	20	South Carolina	65
Md. 1933-34	28	South Carolina	65
Md.	37	Washington & Lee	45
1934-35			
	ot ente	r	
1935-36 Md.	47	Duke	35
wu.	32	Washington & Lee	38
1936-37	-		
Md.	35	N.C. State	42
1937-38	45	Citadal	43
Md.	45 32	Citade! Duke	43 35
1938-39	52	Duke	00
Md.	47	Richmond	32
	53	N.C. State	29
	27	Clemson	39
1939-40			
Md	43 32	Washington & Lee Duke	30 44
1940 41	32	Duke	
	ot ente	er	
1941-42			
	otente	r	
1942 43	ot ente		
1943-44	orente	,	
Md.	23	N.C. State	42
1944-45			
Md. 1945-46	49	Duke	76
Md.	27	N.C. State	54
1946 47	- /		•
Md.	43	N.C. State	55
1947-48			
Md. 1948-49	51	Davidson	58
	61	North Carolina	79
1949-50			
Did n	otente	er	
1950 51			
Md.	50 45	Clemson	48 54
1951-52	45	N.C. State	54
Md.	48	Duke	51
1952-53			
Md.	74	Duke Make Ferret	65
	59	Wake Forest	61

		ATLAN	TIC COAS	T CONFE	RENC	E	
1953-54				I 1968-69			
Md.	75	Clemson	59	Md.	71	South Carolina	92
	56	Wake Forest	64	1969-70			
1954-55	•••			Md.	57	N.C. State	67
Md.	67	Virginia	68	1970-71	-		
1955-56				Md.	63	South Carolina	71
Md.	69	Duke	94	1971-72			
1956-57				Md.	54	Clemson	52
Md.	71	Virginia	68		62	Virginia	57
	64	South Carolina	74		64	North Carolina	73
1957-58				1972-73			
Md.	70	Virginia	66	Md.	77	Clemson	61
	71	Duke	65		73	Wake Forest	65
	86	North Carolina	74		74	N.C. State	76
1958-59				1973-74			
Md.	65	Virginia	66	Md.	85	Duke	66
1959-60					105	North Carolina	85
Md.	58	N.C. State	74		100	N.C. State	103
1960-61				1974-75			
Md.	91	Clemson	75	Md.	85	N.C. State	87
	76	Wake Forest	98	1975-76			
1961-62			-	Md.	80	Duke	78
Md.	58	Duke	71		65	Virginia	73
1962-63			20	1976-77			
Md.	41	Wake Forest	80	Md.	72	N.C. State	82
1963-64	67	Classica	81	1977-78			
Md. 1964-65	67	Clemson	81	Md.	109	N.C. State	108
1964-65 Md.	61	Clemson	50	4070 70	69	Duke	81
wu.	67	N.C. State	76	1978-79			67
1965-66	07	N.C. State	70	Md.	75	Clemson	67
1965-66 Md.	70	North Carolina	77	4070.00	79	North Carolina	102
1966-67	/0		,,	1979-80		. .	40
Md.	54	South Carolina	57	Md,	51	Georgia Tech	49
1967-68	0.4		0,		91	Clemson	85
Md.	54	N.C. State	63	1020.01	72	Duke	73
	0.4		0.0	1980-81			
				Md.	56	Duke	53
					85	Virginia	62
				1001.00	60	North Carolina	61
				1981-82			



Coach Driesell's Post Season Tournament Records

Year		Scores	
1969-70	Lost First Round ACC	Md. 57	N.C. State 67
1970-71	Lost First Round ACC	Md. 63	South Carolina 71
1971-72	Won First Round ACC	Md. 54	Clemson 52
	Won Semi-Finals ACC	Md. 62	Virginia 57
	Lost ACC Finals	Md. 64	UNC 73
	Won First Round NIT	Md. 67	St. Joseph's 55
	Won 2nd Round NIT	Md. 71	Syracuse 65
	Won Semi-Finals NIT	Md. 91	Jacksonville 77
	Won NIT Finals	Md. 100	Niagara 69
1972-73	Won First Round ACC	Md. 77	Clemson 61
	Won Semi-Finals Acc	Md. 73	Wake Forest 65
	Lost ACC Finals	Md. 74	N.C. State 76
	Won First Round Eastern Regionals	Md. 91	Syracuse 75
	of NCAA Playoffs	Md. 89	Providence 103
1973-74	Lost Eastern Regional Finals Won First Round ACC Won Semi-Finals ACC Lost ACC Finals	Md. 85 Md. 85 Md. 105 Md. 100	Duke 66 UNC 85 N.C. State 103
1974-75	Bye in ACC First Round Lost ACC Semi-Finals	Md. 85	N.C. State 87
	Won First Round NCAA Playoffs Won First Round Mid-West Regionals of NCAA Playoffs	Md. 83 Md. 83	Creighton 79 Notre Dame 71
	Lost Mid-West Regionals Final	Md. 82	Louisville 96
1975-76	Won First Round ACC	Md. 80	Duke 78
	Lost Semi-Finals ACC	Md. 65	Virginia 73
1976-77	Lost First Round ACC	Md. 72	N.C. State 82
1977-78	Won First Round ACC	Md. 109	N.C. State 108
	Lost Semi-Finals ACC	Md. 69	Duke 81
1978-79	Won First Round ACC	Md. 75	Clemson 67
	Lost Semi-Finals ACC	Md. 79	North Carolina 102
	Won First Round NIT	Md. 67	Rhode Island 65
	Lost 2nd Round NIT	Md. 72	Ohio State 79
1979-80	Won First Round ACC Won Semi-Finals ACC Lost ACC Finals Won First Round NCAA Playoffs Lost First Round East Regionals of NCAA Playoffs	Md. 51 Md. 91 Md. 72 Md. 86 Md. 68	Georgia Tech 49 Clemson 85 Duke 73 Tennessee 75 Georgetown 74
1980-81	Won First Round ACC	Md. 56	Duke 53
	Won Semi-Finals ACC	Md. 85	Virginia 62
	Lost ACC Finals	Md. 60	North Carolina 61
	Won First Round NCAA Playoffs	Md. 81	Tennessee-Chattanooga 69
	Lost Second Round NCAA Playoffs	Md. 64	Indiana 99
1981-82	Lost First Round ACC	Md. 28	N.C. State 40
	Won First Round NIT	Md. 66	Richmond 50
	Lost 2nd Round NIT	Md. 69	Georgia 83

Maryland Invitational Tournament

Maryland	103	Western Kentucky	67	19 75 -		104	Seton Hall	69	1979 -	,	115	Miami of Ohio	76 73
St John s			00		Princeton			39		femple			73
								. 1					79
Harvard		· · ·	89		Alabama			64					79
	CHAME	NONSHIP											
Maryland	90	5t John's	69		Maryland	66	Princeton	59		Maryland	85	Temple	63
Maryland	90	Georgia Tech	55	197 6 –	Maryland	84	Xavier	74	1000				
5yracuse	74	Bowling Green	73		Syracuse	116	Duquesne	86	1980 -				89
	THIR	DPLACE				THIRD) PLACE			St. Joseph's	87	Bowling Green	76
Bowling Green	102	Georgia Tech	87		Ouquesne	86	Xavier	80			THIR	PLACE	
~	CHAMP	NONSHIP				СНАМР	IONSHIP			Marshall	87	Bowling Green	85
Maryland	90	Syracuse	76		Maryland	96	Syracuse	85			СНАМР	IONSHIP	
	103									Maryland	74	St. Joseph's	57
		- ,		1977 -	Maryland	91	Western Kentucky	78					
Doston Conege		5	01		Georgia Tech	73	St John's	67					
						THIRC) PLACE						
3			85		St. John's	80	Western Kentucky	63		MOST MANU			
	CHAMP	NONSHIP					,	Ű					
Maryland	58	8oston College	37		Manuland			6.2					
					waryiand	05	Georgia Tech	03					
				1978 -									
UCLA			62		Southern Calif			60				- /	
			- 1			THIRD	PLACE						
Georgia Tech	70	St 8onaventure	61		St Joseph's	62	Haly Cross	58					
	CHAMP	ION5HIP				CHAMP	IONSHIP						
UCLA	B1	Maryland	75		Maryland	83	Southern Calif	79			2	,	
	St John's Harvard Maryland Maryland Syracuse Bowling Green Maryland Boston College Michigan State Maryland Maryland UCLA Georgia Tech	St John's 94 THIRI Harvard 107 Maryland 90 Maryland 90 Syracuse 74 Maryland 90 Maryland 90 Maryland 90 Maryland 102 Boston College 94 Michigan State 97 CHAMP Maryland 58 Maryland 58 Maryland 58	St John's 94 Harvard THIRD PLACE Harvard 107 Western Kentucky CHAMPIONSHIP Maryland 90 5t John's Maryland 90 Georgia Tech CHAMPIONSHIP Maryland 90 Syracuse Maryland 102 Holy Cross P4 Michigan State 97 Holy Cross CHAMPIONSHIP Michigan State 97 Holy Cross CHAMPIONSHIP Maryland 58 Boston College Maryland 58 St Bonaventure THIRD PLACE Maryland 105 Georgia Tech CHAMPIONSHIP Maryland 78 St Bonaventure CHAMPIONSHIP	St John's 94 Harvard 88 THIRD PLACE Harvard 107 Western Kentucky 89 CHAMPIONSHIP Maryland 90 5t John's 69 Maryland 90 Georgia Tech 55 Syracuse 74 Bowling Green 73 THIRD PLACE 87 Bowling Green 102 Georgia Tech 87 CHAMPIONSHIP 74 80 76 Maryland 90 Syracuse 76 Maryland 90 Syracuse 76 Maryland 102 Holy Cross 75 Boston College 94 Michigan State 81 THIRD PLACE 74 80 75 Maryland 102 Holy Cross 85 CHAMPIONSHIP 74 80 75 Maryland 58 80ston College 37 Maryland 58 80ston College 37 Maryland 105 Georgia Tech 67 UCLA 78 St 8onaventure 62 CHAMPIONSHIP THIRD PLACE 62 Georgia Tech 70 St 8onaventure 61 CHAMPIONSHIP<	St John's 94 Harvard 88 THIRD PLACE THIRD PLACE Harvard 107 Western Kentucky 89 CHAMPIONSHIP Maryland 90 5t John's 69 Maryland 90 5t John's 69 Maryland 90 Georgia Tech 55 Syracuse 74 Bowling Green 73 THIRD PLACE 87 Bowling Green 102 Georgia Tech 87 CHAMPIONSHIP 76 Maryland 90 Syracuse 76 Maryland 102 Holy Cross 75 Boston College 94 Michigan State 81 THIRD PLACE 74 80 cross 85 Michigan State 97 Holy Cross 85 CHAMPIONSHIP 8 80 ston College 37 Maryland 58 80 ston College 37 Maryland 105 Georgia Tech 67 Maryland 105 Georgia Tech 67 Maryland 105 Georgia Tech 67 Queck THIRD PLACE 62 1978 – Georgia Tech 70 St 8onaventure	St John's94Harvard88PrincetonTHIRD PLACETHIRD PLACEAlabamaHarvard107Western Kentucky89AlabamaMaryland905t John's69Maryland905t John's69Maryland90906eorgia Tech555yracuse74Bowling Green73THIRD PLACE87OuquesneMaryland90Syracuse76Maryland90Syracuse76Maryland90Syracuse75Boston College94Michigan State81THIRD PLACETHIRD PLACE85St John'sMichigan State97Holy Cross85CHAMPIONSHIPSt Boston College37MarylandMaryland58Boston College37MarylandMaryland105Georgia Tech671978 - MarylandMaryland78St Bonaventure67St John'sMaryland78St Bonaventure61St Joseph'sGeorgia Tech70St Bonaventure61St Joseph's	StJohn's94Harvard88Princeton61THIRD PLACETHIRD PLACETHIRD PLACETHIRD PLACEAlabama100Harvard107Western Kentucky89Alabama100Maryland905tJohn's69Maryland66Maryland90Georgia Tech5573THIRD PLACETHIRDBowling Green102Georgia Tech87CHAMPIONSHIPTHIRDMaryland90Syracuse76Maryland96CHAMPIONSHIPMaryland90Syracuse76Maryland96CHAMPIONSHIPMaryland102Holy Cross75811977 –Maryland91Michigan State97Holy Cross85THIRDTHIRDMichigan State97Holy Cross85StJohn's80CHAMPIONSHIPMaryland58Boston College37Maryland65Maryland105Georgia Tech62Southern Calif78THIRDMaryland105Georgia Tech62Southern Calif7878THIRDMaryland105Georgia Tech62Southern Calif78THIRDFIGeorgia Tech70St Bonaventure61St Joseph's62CHAMPIONSHIPChamPIONSHIPChamPIONSHIPChamPIONSHIPChamPIONSHIPChamPIONSHIPChamPIONSHIPMaryland105Georgia Tech62Sout	St John's94Harvard88Princeton61Alabama THIRD PLACEHarvard107Western Kentucky89Alabama100Seton Hall CHAMPIONSHIPMaryland905t John's69Maryland66PrincetonMaryland906eorgia Tech5555FMaryland84XavierSyracuse74Bowling Green731976 - Maryland84XavierBowling Green102Georgia Tech87Ouquesne86XavierCHAMPIONSHIP74Bowling Green73THIRD PLACETHIRD PLACEBowling Green102Georgia Tech87Ouquesne86XavierCHAMPIONSHIP7594Michigan State81THIRD PLACEMaryland96SyracuseMichigan State97Holy Cross85THIRD PLACETHIRD PLACETHIRD PLACEMichigan State97Holy Cross85St John's80Western KentuckyMaryland58Boston College37Maryland65Georgia TechMaryland105Georgia Tech67St John's80Western KentuckyMaryland105Georgia Tech6778St Bonaventure62St Joseph'sMaryland105Georgia Tech6778St Bonaventure6178Holy CrossMaryland105Georgia Tech6778St Bonaventure6178	St John's94Harvard88Princeton61Alabama\$9THIRD PLACEHarvard107Western Kentucky89Alabama100Seton Hall64CHAMPIONSHIP05t John's69Maryland66Princeton59Maryland90Georgia Tech5555Syracuse74Bowling Green73116Duquesne86Xavier74Bowling Green102Georgia Tech87Ouquesne86Xavier8080CHAMPIONSHIPMaryland90Syracuse76Ouquesne86Xavier8080CHAMPIONSHIPMaryland90Syracuse76Maryland96Syracuse8585Maryland102Holy Cross75811977Maryland91Western Kentucky78Michigan State94Michigan State85St John's80Western Kentucky67Maryland58Boston College37Maryland65Georgia Tech63Maryland58Boston College37Maryland65Georgia Tech63Maryland105Georgia Tech671978Maryland62St Joseph's57Maryland105Georgia Tech62THIRD PLACE78Holy Cross60THIRD PLACEMaryland105Georgia Tech62ThIRD PLACE78Holy Cross62<	St John's94Harvard88 THIRD PLACEPrinceton61Alabama59 THIRD PLACEHarvard107Western Kentucky89 CHAMPIONSHIPAlabama100Seton Hall64 CHAMPIONSHIPMaryland905t John's69Maryland66Princeton59Maryland90Georgia Tech CHAMPIONSHIP55 Syracuse116Duquesne7484 Syracuse116Duquesne76Bowling Green102Georgia Tech CHAMPIONSHIP75 Maryland90Syracuse76Maryland96Syracuse80 CHAMPIONSHIPMaryland90Syracuse76Maryland96Syracuse85Maryland102Holy Cross CHAMPIONSHIP75 Michigan State75 941977 -Maryland Georgia Tech CHAMPIONSHIP91Western Kentucky 78 73 73 7491Western Kentucky 78 73 73 7463 67 73 74Michigan State UCLA97 78Holy Cross 78 7885 76 78 	St John's 94 Harvard 88 Princeton 61 Alabama 59 Temple Harvard 107 Western Kentucky 89 Alabama 100 Seton Hall 64 Miami of Ohio Maryland 90 5t John's 69 Maryland 66 Princeton 59 Maryland Maryland 90 Georgia Tech 55 55 57 Syracuse 116 Duquesne 86 Syracuse 74 Bowling Green 73 Syracuse 86 Xavier 74 Maryland 90 Syracuse 76 Maryland 84 Xavier 74 Maryland 90 Syracuse 76 Maryland 96 Syracuse 85 Maryland 102 Holy Cross 75 1977 Maryland 91 Western Kentucky 78 Maryland 102 Holy Cross 75 1977 Maryland 91 Western Kentucky 78 Maryland 102 Holy Cross 85 St John's 67 Maryland 58 Boston College 37 Maryland 65 Georgia Tech 73 St John's 63	St John's 94 Harvard 88 Princeton 61 Alabama 59 Temple 85 Harvard 107 Western Kentucky 89 Alabama 100 Seton Hall 64 Miami of Ohio 86 Maryland 90 5t John's 69 Maryland 66 Princeton 59 Maryland 85 Maryland 90 Georgia Tech 55 1976 - Maryland 84 Xavier 74 Syracuse 74 Bowling Green 73 THIRD PLACE Maryland 86 Xavier 74 Bowling Green 102 Georgia Tech 87 Ouquesne 86 Xavier 80 Maryland 90 Syracuse 76 Maryland 96 Syracuse 85 Maryland 102 Holy Cross 75 1977 - Maryland 91 Western Kentucky 78 Maryland 102 Holy Cross 75 1977 - Maryland 91 Western Kentucky 78 Maryland 102 Holy Cross 75 1977 - Maryland 91 Western Kentucky 78 Maryland 102 Holy Cross 85	St John's 94 Harvard 88 THRD PLACE THRD PLACE Harvard 107 Western Kentucky 89 CHAMPIONSHIP CHAMPIONSHIP Maryland 90 5t John's 69 Maryland 90 Georgia Tech 55 Syracuse 74 Bowling Green 73 THIRD PLACE Maryland 66 Princeton 69 Maryland 90 Georgia Tech 55 Syracuse 74 Bowling Green 73 THIRD PLACE Maryland 84 Xavier 74 Bowling Green 102 Georgia Tech 87 Bowling Green Maryland 90 Syracuse 76 Maryland 90 Syracuse 76 Maryland 91 Western Kentucky 78 Boon College 97 Holy Cross 75 Boton College 97 Holy Cross 75 Boton College 97 Holy Cross 75 Boton College 97 Holy Cross 80 Western Kentucky 78 Georgia Tech 75 97 Maryland 65 Georgia Tech 73 73 74 </td

Invitational Tournament Records-

1953 54		merican City Tournar Isboro: Kentucky	nent	1959 60		Grass Tournament sville, Kentucky		1966 67		phis State Invitational phis, Tennessee	I
Mid	65	Arizona State	50	Md	63	Indiana	72	Md	50	Oklahoma State	49
Md	66	Evansville	58	Md	76	Fordham	54	Md	53	Memphis State	55
Md	54	Kentucky Wesleyan	37	1960.61	Dixie	Classic	÷.	DIVID		lotte Invitational	55
	0.1	itenticky freshcydri	37		Bale	gh, North Carolina				lotte, North Carolina	
954 55	AII A	merican City Tournan	nent	Md	57	North Carolina	81	Md	66	Davidson	65
	Ower	isboro, Kentucky		Md	67	N.C. State	75	Md	57	Army	54
Md	58	Texas Tech	54	Md	84	Wyoming	77	1967.68		Carnival Tournament	
Md	83	Rhode Island	66	1961.62		Bowl Tournament		1907 08		iso, Texas	
Md	78	Cincinnati	61	1001 02		Orleans, Louisiana		Md	53	Texas El Paso	70
				Md	62	Miss State	64	Md	72	Southern Illinois	73
1955-56		Winter Festival	0.5	Md	64	Louisville	83	1968 69		hall Invitational	73
Md	75	Michigan State	95	1962 63	None		00	1900 09		tington, West Virginia	
Mo	75	St Francis	66					Md	- 89	Marshall	80
1956 57		anerican City Tournar	uent	1963 64		nvitational Tournan	nent	Md	85	Miami (Eta.)	92
1550 57		nsboro, Kentucky				sburg, Virginia	1	NIG.		lotte Invitational	92
Mo	89	Montana State	72	Md	59	Tennessee	70				
Me	43	New Mexico A&M	45	Md	75	LSU	65	Md	69	lotte, North Carolina Davidson	83
Md	43	Virginia	39			sville Invitational		Md	95	Wichita	83
IALC:	40	virginia	35	Md	54	Arizona	57				83
1957 58	Suga	r Bowl Tournament		Md	82	Columbia	76	1973 74	· ·	e Car Classic	
		Orleans, Louisiana		1964 65	Hurri	cane Classic				Francisco, Calt	
Md	71	Vanderbilt	56		Miam	ii, Florida		Md	78	San Francisco	60
Md	46	Memphis State	47	Md	66	Tulsa	59	Md	53	Santa Clara	32
				Md	73	Miami (Eta.)	80	1980-81	Carr	ier Classic	
1958 59	Sug.	ir Bowl Tournament		1965.66	Sugar	Bowl Tournament			Syra	cuse, N.Y.	
	New	Orleans Louisiana		1		Orleans, Louisiana		Md.	96	Wagner	73
Md	45	Miss State	56	Ma	69	Houston	68	Md.	83	Syracuse	73
Md	54	Loyola	50	Md	77	Dayton	75				



ALL-TIME SCORES

		0.40		1			
Won 1	Lost 5 191	18-19		14-4	8-1 1927-28		
Maryland				Maryland	01 1027 20		
27	Gallaudet	26		38	Washington & Lee	24	
7	Catholic University	25		29	VPI	20	
11	George Washington	25		31	Washington & Lee	28	
9	Gallaudet	33		23	VMI	9	1
12	Catholic University	14		45	Gallaudet	20	. N
20	George Washington	53		37	Kentucky	7	
20	George washington	55		20	Johns Hopkins	22	
No Teams	for 1919-20 through	1922-23		25	St Johns College	22	
				26	Virginia	20	
Record	Com.			31	Stevens Institute	24	
E 7	1-2 1923	2 24		26	Navy	35 30	
5-7	1-2 1920	2-24		26 36	Pennsylvania N. C. State	24	
Maryland 41	George Washington	22		12	Virginia	34	
42	Gailaudet	28		22	Washington College	20	
13	Catholic	30		23	Johns Hopkins	19	
20	North Carolina	26		30	VPI	10	
13	Virginia	26		30	Western Maryland	29	
24	Richmond	22		50	Prestern mary land	2.5	
14	Catholic	20		7.0	0 5 1000 00		
19	George Washington	20		7-9 Maryland	2-5 1928-29		
22	Washington & Lee	21		30	William & Mary	20	н
12	VMI	21		18	Pennsylvania	30	A
				20	Randolph Macon	33	Ĥ
34	•VMI	19		30	Virginia	22	A
25	 Georgia 	29		20	Johns Hopkins	30	н
•s	C. Tournament			20	St Johns	18	<u>н</u> 1
				22	Virginia	25	
12-5	3-1 1924	1.25		22	Washington & Lee	47	H 1
Maryland				29	VPI	39	A 1
24	Virginia	18	н	18	Washington & Lee	42	A
24	Columbia	23	А	30	VMI	27	Â
21	Stevens Institute	17	A	22	North Carolina	28	Ĥ
16	Navy	23	A	30	Navy	27	A
30	Lafayette	15	н	32	Western Maryland	17	н 1
18	Catholic	14	Α	19	Johns Hopkins	18	A
21	Stevens Institute	17	н		•		
16	North Carolina	21	н	35	*Mississippi	37	
25	Gallaudet	14	н	*5.	C Tournament		
16 24	Washington College	27	н				
24	Princeton	38	A				
38	South Carolina	16	н	16-6	9-5 1929-30		
36	Virginia	22 25	A	Marytand 27	William & Mary	23	н
27	Catholic	17	Ĥ	27	Duke	28	H I
21	cathone		п	37	Catholic	30	H L
27	* Alabama	21		54	Virginia	20	н
16	*N C State	30		41	Johns Hopkins	24	н
	C Tournament	30		43	Navy	39	A
5	a rounament			41	VPI	29	н
14.0	7.1 1005			26	N.C. State	28	н
14-3	7-1 1925	0-20		25	Washington & Lee	29	н
Maryland 40	Washington & Lee	27	н	38	Western Maryland	17	н
21	Navy	12	A	36	North Carolina	24	н 8
30	Richmond	14	н	34	VPI	23	A M
30	VMI	21	А	44	VMI	25	A
33	Washington & Lee	20	A	21	Washington & Lee	36	A
19	VPI	17	A	51	Virginia	29	н
40	Gallaudet	13	н	21	N. C. State	19	A
30	Washington College	26	н	22	North Carolina	19	A
24	Stevens Institute	27	н	24	Duke	39	A
30	VPI	14	н	39	Johns Hopkins	24	A
28	Virginia	34	A	39	VMI	21	н
23	North Carolina	22	н	41	St. Johns	25	н
25	West Virginia	15	н		AV	26	
41	Duke	20	н	21	*Kentucky	26	
30	Virginia	21	н	- 5	C. Tournament		
32	Princeton	26	м				
40		22		18-4	8-1 1930-31		
19	Mississippi Aggres	22		Maryland 38	Gallaudet	27	н
				38	VMI	18	
				36	Washington & Lee	21	Â
10.10	6/ 1000	207				A 1	
10-10	6-4 1926	5-27				24	
10-10 Maryland 16	6-4 1928 American	5-27 21	А	32	Duke	24 33	н 1
10-10 Maryland 16 44			A H	32 30	Duke Loyola	33	н 1
Maryland 16	American	21		32 30 33	Duke Loyola Johns Hopkins	33 20	H A
Maryland 16 44	American Washington & Lee Michigan Virginia	21 32	н	32 30 33 44	Duke Loyola Johns Hopkins VM1	33 20 20	H Í A N H
Maryland 16 44 25 17 30	American Washington & Lee Michigan Virginia Navy	21 32 39 22 32	H A A	32 30 33 44 33	Duke Loyola Johns Hopkins VMT VPT	33 20 20 16	H M A M H
Maryland 16 44 25 17 30 18	American Washington & Lee Michigan Virginia	21 32 39 22 32 22	H A A A H	32 30 33 44	Duke Loyola Johns Hopkins VM1	33 20 20 16 34	H 1 A N H A
Maryland 16 44 25 17 30 18 34	American Washington & Lee Michigan Virginia Navy Washington College Georgia	21 32 39 22 32 22 33	HAAAHH	32 30 33 44 33 31	Duke Loyola Johns Hopkins VMI VPI Virginia	33 20 20 16 34 17	н 1 А М Н А Н А
Maryland 16 44 25 17 30 18 34 39	American Washington & Lee Michigan Virginia Navy Washington College Georgia Gallaudet	21 32 39 22 32 22 32 22 33 26	H A A A H H	32 30 33 44 33 31 28	Duke Loyola Johns Hopkins VMI VPI Virginia Washington & Lee Catholic	33 20 20 16 34	H 1 N H H A H A H A H
Maryland 16 44 25 17 30 18 34 39 27	American Washington & Lee Michigan Virginia Navy Washington College Georgia Gallaudet Stevens Institute	21 32 39 22 32 22 33 26 18	H A A A H H H H	32 30 33 44 33 31 28 24	Duke Loyola Johns Hopkins VMI VPI Virginia Washington & Lee	33 20 20 16 34 17 21	н 1 м м н м н м н м н м н м н м н м
Maryland 16 44 25 17 30 18 34 39 27 28	American Washington & Lee Michigan Virginia Navy Washington College Georgia Gallaudet Stevens Institute North Carolina	21 32 39 22 32 22 33 26 . 18 23	. H A A A H H H H H	32 30 33 44 33 31 28 24 33	Duke Loyola Johns Hopkins VMI Vriginia Washington & Lee Catholic North Carolina	33 20 20 16 34 17 21 31	н 1 мн м мн м мн м мн м мн м мн м мн м
Maryland 16 44 25 17 30 18 34 39 27 28 23	American Washington & Lee Michigan Virginia Navy Washington College Georgia Gallaudet Stevens Institute North Carolina North Carolina	21 32 39 22 32 22 33 26 18 23 32		32 30 33 44 33 31 28 24 33 32	Duke Loyola Johns Hopkins VMi VPI Virginia Washington & Lee Catholic North Carolina Washington College	33 20 20 16 34 17 21 31 33	н 1 мн м мн м мн м мн м мн м мн м мн м
Maryland 16 44 25 17 30 18 34 39 27 28 28 23 26	American Washington & Lee Michigan Virginia Navy Washington College Georgia Gallaudet Stevens Institute North Carolina North Carolina Pennsylvania	21 32 39 22 32 22 33 26 - 18 23 32 21		32 30 33 44 33 31 28 24 33 32 34	Duke " Loyola Johns Hopkins VMI Virginia Washington & Lee Catholic North Carolina Washington College Virginia	33 20 20 16 34 17 21 31 33 21	н 1 м н ал
Maryland 16 44 25 17 30 18 34 39 27 28 23 26 32	American Washington & Lee Michigan Navy Washington College Georgia Gallaudet Stevens Institute North Carolina North Carolina Pennsylvania Washington & Lee	21 32 39 22 32 22 33 26 - 18 23 32 21 34		32 30 33 44 33 31 28 24 33 32 34 34	Duke - Lovola Johns Hopkins VMI Virginia Washington & Lee Catholic North Carolina Washington College Virginia Western Maryland St. Johns Navy	33 20 20 16 34 17 21 31 33 21 35	нан нанан н н н а
Maryland 16 44 25 17 30 18 34 39 27 28 23 26 32 32 32	American Washington & Lee Michigan Virginia Navy Washington College Georgia Gallaudet Stevens Institute North Carolina Pennsylvania Washington & Lee VMI	21 32 39 22 32 22 33 26 - 18 23 32 21 34 15		32 30 33 44 33 31 28 24 33 32 34 45 32	Duke " Loyola Johns Hopkins VMI Virginia Washington & Lee Catholic Catholic Catholic Washington College Virginia Western Maryland S1, Johns	33 20 20 16 34 17 21 31 33 21 35 27	H
Maryland 16 14 25 17 30 18 34 39 27 28 23 26 32 32 29	American Washington & Lee Michigan Virginia Navy Washington College Georgia Gallaudet Stevens Institute North Carolina North Carolina Pennsylvania Washington & Lee VMI Virginia	21 32 39 22 32 22 23 26 18 23 32 21 34 15 28		32 30 33 44 33 31 28 24 33 32 34 45 32 33	Duke - Lovola Johns Hopkins VMI Virginia Washington & Lee Catholic North Carolina Washington College Virginia Western Maryland St. Johns Navy	33 20 20 16 34 17 21 31 33 21 35 27 36	нан нанан н н н а
Mar vland 44 25 17 30 18 34 33 27 28 23 27 28 23 26 32 32 32 32 32 32 32 32 32 32 32 32 32	American Washington & Lee Michigan Virginia Navy Washington College Georgia Gallaudet Stevens Institute North Carolina Pennsylvania Washington & Lee VMI Virginia N. C. State	21 32 39 22 32 22 33 26 18 23 32 21 34 15 28 38		32 30 33 44 33 31 28 24 33 32 34 45 32 33 31	Duke Loyola Johns Hopkins VMI Virginia Washington & Lee Catholic Catholic Catholic Catholic Vashington College Virginia Western Maryland St. Johns Navy Johns Hopkins	33 20 20 16 34 17 21 31 33 21 35 27 36 22	нан нанан н н н а
Mar yland 16 44 25 17 30 18 34 39 27 28 23 26 32 27 28 23 26 32 29 22 32 29 23 26 32 29 23 26 32 29 23 26 32 29 23 20 21 20 20 20 20 20 20 20 20 20 20 20 20 20	American Washington & Lee Michigan Virginia Navy Washington College Georgia Gallaudet Stevens Institute North Carolina North Carolina Pennsylvania Washington & Lee VMI Virginia N C, State Washington College	21 32 39 22 32 22 33 26 18 32 21 32 21 34 15 28 38 21		32 30 33 44 33 31 28 28 28 33 32 34 45 32 33 31 31 37	Duke - Lovola Johns Hopkins VMI Virginia Washington & Lee Catholic North Carolina Washington College Virginia Western Maryland St. Johns Navy Johns Hopkins	33 20 20 16 34 17 21 31 33 21 35 27 36 22 33	нан нанан н н н а
Mar yland 44 25 17 30 18 34 39 27 28 23 26 32 23 26 32 23 26 32 23 26 32 23 26 32 23 26 32 23 26 32 29 23 16 12 29 21 21 21 22 21 22 21 22 21 22 22 22 22	American Washington & Lee Michigan Virginia Navy Washington College Georgia Gallaudet Stevens Institute North Carolina North Carolina North Carolina North Carolina Mashington & Lee VMI Washington & Lee VMI N C, State Washington College Western Maryland	21 32 39 22 32 22 33 26 23 32 21 34 15 28 38 21 25		32 30 33 44 33 31 28 24 32 32 34 45 32 33 31 31 31 37 19	Duke " Loyola Johns Hopkins VMI Vrginia Washington & Lee Catholic Catholic Catholic Catholic Oatholic Washington & Lee Washington College Virginia Western Maryland St. Johns Navy Johns Hopkins *LSU North Carolina	33 20 20 16 34 17 21 31 33 21 35 27 36 22 33 17	нан нанан н н н а
Mar yland 16 44 25 17 30 18 34 39 27 28 23 26 32 27 28 23 26 32 29 22 32 29 23 26 32 29 23 26 32 29 23 26 32 29 23 20 21 20 20 20 20 20 20 20 20 20 20 20 20 20	American Washington & Lee Michigan Virginia Navy Washington College Georgia Gallaudet Stevens Institute North Carolina North Carolina Pennsylvania Washington & Lee VMI Virginia N C, State Washington College	21 32 39 22 32 22 33 26 18 32 21 32 21 34 15 28 38 21		32 30 33 44 33 31 28 24 33 32 34 45 32 33 34 45 32 33 31 37 19 26	Duke - Lovola Johns Hopkins VMI Virginia Washington & Lee Catholic North Carolina Washington College Virginia Western Maryland St. Johns Navy Johns Hopkins *LSU North Carolina *Ceorgia	33 20 20 16 34 17 21 31 33 21 35 27 36 22 33 31 7 25	нан нанан н н н а
Mar Vland 44 45 17 30 18 34 39 27 28 23 26 32 23 26 32 23 26 32 23 26 32 23 26 32 23 26 32 23 26 32 23 26 32 23 26 32 23 26 32 23 26 32 23 26 32 23 26 32 27 27 28 23 26 23 27 27 28 27 27 27 28 27 27 27 28 27 27 27 28 27 27 27 27 28 27 27 27 27 28 27 27 27 27 27 28 27 27 27 27 27 27 27 27 27 27 27 27 27	American Washington & Lee Michigan Navy Washington College Georgia Gallaudet Stevens Institute North Carolina North Carolina North Carolina Washington & Lee VMI Virginia N C. State Washington College Western Maryland North Carolina	21 32 39 22 33 26 18 32 23 32 24 34 15 28 38 21 25 19		32 30 33 44 33 31 28 24 32 32 34 45 32 33 31 31 37 19 26 29	Duke " Loyola Johns Hopkins VMI VPI Virginia Washington & Lee Catholic North Carolina Washington College Washington College Virginia Western Maryland St. Johns Navy Johns Hopkins " LSU "North Carolina "Ceorgia " "Kentucky	33 20 20 16 34 17 21 31 33 21 35 27 36 22 33 17	нан нанан н н н а
Mar Vland 44 25 17 30 18 33 34 39 27 28 23 27 28 23 29 23 29 23 26 32 29 23 26 32 27 27 28 27 27 28 27 27 27 27 27 27 27 27 27 27 27 27 27	American Washington & Lee Michigan Virginia Navy Washington College Georgia Gallaudet Stevens Institute North Carolina North Carolina North Carolina North Carolina Mashington & Lee VMI Washington & Lee VMI N C, State Washington College Western Maryland	21 32 39 22 32 22 33 26 23 32 21 34 15 28 38 21 25		32 30 33 44 33 31 28 24 33 32 34 45 32 33 31 37 19 26 29 26 29 5.	Duke - Lovola Johns Hopkins VMI Virginia Washington & Lee Catholic North Carolina Washington College Virginia Western Maryland St. Johns Navy Johns Hopkins *LSU North Carolina *Ceorgia	33 20 20 16 34 17 21 31 33 21 35 27 36 22 33 31 7 25	нан нанан н н н а

16-4	8-2 1931-3	2	
10-4 Maryland 30			
27	Wisconsin Łoyola	32 28	A H
42 43	Washington & Lee VMI	38 28	A
26 36	Navy Virginia	15 31	H A
33 38	Johns Hopkins VMI	26 20	A
51	VPI	16	н
39 26	Catholic North Carolina	34 25	н Н
36 35	Washington College Western Maryland	16 15	н н
46 49	Virginia Washington & Lee	18 19	н н
24 26	St. Johns	20	н
20	North Carolina Duke	32 18	A
38 24	Johns Hopkins "Florida	24 39	н
	C. Tournament	•	
11-9 Maryland 13	7-3 1932-3		
40	Wisconsin VPI	22 20	H A H
30 29	Duke VMI	28 30	H
40 27	Washington & Lee Johns Hopkins	43 37	A A A A A A A A
37	VPI	21	Ĥ
27 21	Catholic Navy	29 59	A
19 42	Virginia North Carolina	26 29	A H
36	Georgia	40	H H
35 37	Washington College Virginia	27 28	н
46 45	Washington & Lee VMI	28 29	н н
34 37	St. Johns Western Maryland	22 32	H H
35	Johns Hopkins	31	н
28	*South Carolina	65	
•s. 11-8	C. Tournament 6-1 1933-3	л	
Marytand 29	Michigan	25	н
17	Indiana	30	н
24 37	West Virginia Duke	26 33	A H
29 34	VPI VPI	24 32	АН
32 43	Johns Hopkins Virginia	37 20	A A
24	North Carolina	28	н
33 27	Catholic Navy	28 25 46	H A
33 27 28 33	Catholic Navy Virginia Richmond	28 25 46 25 44	H A H H
33 27 28	Catholic Navy Virginia	28 25 46 25	H A H
33 27 28 33 49 36 32	Catholic Navy Virginia Richmond Western Maryland VMI St. Johns	28 25 46 2S 44 33 27 37	нанннн
33 27 28 33 49 36	Catholic Navy Virginia Richmond Western Maryland VMI	28 25 46 25 44 33 27	нанны
33 27 28 33 49 36 32 44 32 32	Catholic Navy Virginia Richmond Western Maryland VMI St. Johns Washington College Johns Hopkins	28 25 46 2S 44 33 27 37 33	тантнтт
33 27 28 33 49 36 32 44 32 32	Catholic Navy Virginia Richmond Western Maryland VMI St. Johns St. Johns Washington College Johns Hopkins	28 25 46 2S 44 33 27 37 37 33 19	тантнтт
33 27 28 33 49 36 32 44 32 37 *5 8-10	Catholic Navy Virginia Richmond Western Maryland VMI St. Johns Washington College Johns Hopkins	28 25 46 25 44 33 27 37 33 19 45	тантнтт
33 27 28 33 49 36 32 44 32 37 *5 8-10 Maryland 25	Catholic Navy Virginia Richmond Western Maryland VMI St. Johns Washington College Johns Hopkins *Washington & Lee C. Tournament 4-5 1934-3 Indiana	28 25 46 25 44 33 37 37 37 37 37 37 45 5 5 30	1411111
33 27 28 33 49 36 32 44 32 37 •5 8-10 Maryland 25 50 29	Catholic Navy Virginia Richmond Western Maryland VMI St. Johns Washington College Johns Hopkins *Washington & Lee C. Tournament 4-5 1934-3 Indiana Ohio State West Virginia	28 25 46 25 43 37 37 33 19 45 5 5 30 41 39	1411111 11
33 27 28 33 49 36 32 44 32 37 •5 8-10 Maryland 25 50 29 35	Catholic Navy Virginia Richmond Western Maryland VMI St. Johns Washington College Johns Hopkins *Washington & Lee C. Tournament 4-5 1934-3 Indiana Ohio State	28 25 46 25 33 27 37 37 37 31 9 45 5 5 30 41	1411111 1111
33 27 28 33 36 32 36 32 37 50 8-10 8-10 25 50 29 35 39 39	Catholic Navy Virginia Richmond Western Maryland VMI St. Johns Washington College Johns Hopkins *Washington & Lee C. Tournament 4-5 1934-3 Indiana Ohio State West Virginia South Carolina VMI	28 25 46 25 33 27 37 33 19 45 5 5 30 41 39 21 24 48	1411111
33 27 28 33 36 32 32 44 32 37 5 8-10 25 50 29 35 29 35 39 39 31	Catholic Navy Virginia Richmond Western Maryland VMI St. Johns Washington College Johns Hopkins *Washington & Lee C. Tournament 4-5 1934-3 Indiana Ohio State West Virginia South Carolina VMI Duke Washington College North Carolina	28 25 46 25 44 33 37 37 37 37 37 37 37 37 37 37 37 37	14111111 111111111
33 27 28 33 49 36 32 44 32 37 •5 8-10 29 35 50 29 39 39 39 39 31 31 36 44	Catholic Navy Virginia Richmond Western Maryland VMI St. Johns Washington College Johns Hopkins *Washington & Lee C. Tournament 4-5 1934-3 Indiana Ohio State West Virginia South Carolina VMI Duke	28 25 46 25 44 33 27 37 37 37 37 37 37 37 37 45 45 45 45 45 41 39 21 48 27 39 21 48 27 39 21 24 48 27 39 24	
33 27 28 33 44 32 37 •5 8-10 Maryland 25 50 29 35 39 39 43 31 36 44 26	Catholic Navy Virginia Richmond Western Maryland VMI St. Johns Washington College Johns Hopkins *Washington & Lee C. Tournament 4-5 1934-3 Indiana Ohio State West Virginia South Carolina VMI Duke Washington College North Carolina Navy Virginia Richmond	28 25 46 25 43 33 27 33 37 37 37 37 37 37 37 45 45 5 5 5 5 5 5 5 5 5 5 5 5 5 5 5 5	14111111
33 27 28 33 49 36 32 44 32 37 *5 8-10 Maryland 25 50 29 35 39 43 31 36 44 22 929	Catholic Nawy Virginia Richmond Western Maryland VMI St. Johns Washington College Johns Hopkins *Washington College C. Tournament 4-5 1934-3 Indiana Ohio State West Virginia South Carolina VMI Duke Washington College North Carolina Navy Virginia Richmond Catholic	28 26 24 33 37 37 37 37 37 37 37 37 37 37 37 37	
33 27 28 349 36 32 44 32 37 •5 8-10 Martyland 29 35 39 39 43 31 36 44 26 29 29 33 43 31 36 44 44 29 29 33 41	Catholic Navy Virginia Richmond Western Maryland VMI St. Johns Washington College Johns Hopkins *Washington & Lee C. Tournament 4-5 1934-3 Indiana Ohio State West Virginia South Carolina VMI Duke Washington College North Carolina Navy VVirginia Richmond Catholic Catholic Catholic Vashington & Lee Virginia Johns Hopkins	28 26 24 33 37 37 37 37 37 37 37 37 37 37 37 37	
33 27 28 33 49 36 32 44 32 37 •5 8 8-10 Maryland 25 50 39 39 39 39 39 39 39 39 39 30 43 31 36 44 229 29 33 41 22 5 5 5 5 5 5 5 5 5 5 5 5 5 5 5 5 5 5	Catholic Nawy Virginia Richmond Western Maryland VMI St. Johns Washington College Johns Hopkins *Washington & Lee C. Tournament 4-5 1934-3 Indiana Ohio State West Virginia South Carolina VMI Duke Washington College North Carolina Navy VVirginia Richmond Catholic Washington & Lee Virginia St. Johns Johns Hopkins St. Johns	28 26 246 243 37 37 37 37 37 37 37 37 37 37 37 37 37	
33 27 28 33 49 36 49 32 44 32 37 •5 8-10 8- 10 29 39 39 39 39 39 39 39 39 39 39 39 39 30 31 31 31 25 29 39 39 31 31 31 31 31 31 31 32 49 32 44 32 37 55 50 39 39 39 39 39 39 39 39 39 39 39 39 39	Catholic Navy Virginia Richmond Western Maryland VMI St. Johns Washington College Johns Hopkins *Washington & Lee C. Tournament 4-5 1934-3 Indiana Ohio State West Virginia South Carolina VMI Duke Navy Virginia Richmond Catholic Washington & Lee Virginia Johns Hopkins St. Johns	28 25 46 25 33 37 37 37 37 37 37 37 37 37 37 37 37	
33 27 28 33 49 36 32 44 32 37 •5 50 37 39 39 39 39 39 39 39 39 39 39 39 39 39	Catholic Nawy Virginia Richmond Western Maryland VMI St. Johns Washington College Johns Hopkins *Washington & Lee C. Tournament 4-5 1934-3 Indiana Ohio State West Virginia South Carolina VMI Duke Washington College North Carolina Navy VVirginia Richmond Catholic Washington & Lee Virginia St. Johns Johns Hopkins St. Johns	28 26 25 37 37 37 37 37 37 37 37 37 37 37 37 37	
33 27 28 33 34 49 36 44 32 44 32 37 •5 50 37 50 29 35 39 39 39 39 39 39 39 39 39 39 39 39 39	Catholic Nawy Virginia Richmond Western Maryland VMI St. Johns Washington College Johns Hopkins *Washington & Lee C. Tournament 4-5 1934-3 Indiana Ohio State West Virginia South Carolina VMI Duke Washington College North Carolina Navy VVI Washington & Lee Virginia Richmond Catholic Washington & Lee Virginia St. Johns Hopkins Georgetown 3-3 1935-3	28 26 24 31 37 37 37 37 37 37 37 37 37 37 37 37 37	141111111
33 27 28 33 49 36 32 44 32 37 55 8 -10 Maryland 25 50 29 35 39 43 31 36 44 42 29 33 31 36 44 42 29 33 31 44 42 29 43 31 44 22 43 22 44 49 32 44 49 32 44 22 44 22 44 22 44 22 44 22 44 22 44 22 44 22 44 22 50 23 34 24 24 32 34 24 24 24 25 39 43 31 31 32 44 22 32 44 22 33 34 42 22 44 22 33 34 32 34 32 32 44 22 55 39 43 31 32 44 22 32 32 44 22 33 34 32 34 32 32 33 34 32 34 42 22 33 34 32 32 32 33 32 34 32 32 32 32 33 32 32 44 22 32 32 32 32 32 32 32 33 32 32 32 32	Catholic Nawy Virginia Richmond Western Maryland VMI St. Johns Washington College Johns Hopkins "Washington & Lee C. Tournament 4-5 1934-3 Indiana Ohio State West Virginia South Carolina VMI Washington College North Carolina VMI Virginia Richmond Catholic Washington & Lee Virginia Johns Hopkins St. Johns Johns Hopkins St. Johns Johns Hopkins Catholic Washington & Lee Virginia	28 26 25 337 37 37 37 31 9 45 5 5 5 5 5 5 5 5 5 5 5 5 5 5 5 5 5	
33 27 28 33 49 36 32 44 32 37 55 50 29 35 39 43 31 36 44 26 29 33 31 36 44 26 29 33 31 36 44 27 52 24 14-6 Marviand 47 52 24	Catholic Nawy Virginia Richmond Western Maryland VMI St. Johns Washington College Johns Hopkins *Washington & Lee C. Tournament 4-5 1934-3 Indiana Ohio State West Virginia South Carolina VMI Catholic Washington & Lee Virginia Johns Hopkins St. Johns Johns Hopkins St. Johns	28 25 46 25 37 37 37 37 37 37 37 37 37 37 37 37 37	танныны натанынанааны нааа
33 27 28 33 49 36 32 44 32 37 •5 50 37 39 39 39 39 39 39 39 39 39 39 39 39 39	Catholic Nawy Virginia Richmond Western Maryland VMI St. Johns Washington College Johns Hopkins *Washington & Lee C. Tournament 4-5 1934-3 Indiana Ohio State West Virginia South Carolina VMI Duke Washington College North Carolina Navy VVI Washington & Lee Virginia Johns Hopkins St. Johns Johns Hopkins St. Johns Johns Hopkins Georgetown 3-3 1935-3 VMI Washington & Lee VMI Washington & Lee VMI	28 26 25 37 37 37 37 37 37 37 37 37 37 37 37 37	141111111
33 27 28 33 34 49 36 44 32 44 32 37 55 50 29 35 39 39 39 39 39 39 39 39 39 39 39 39 39	Catholic Navy Virginia Richmond Western Maryland VMI St. Johns Washington College Johns Hopkins *Washington & Lee C. Tournament 4-5 1934-3 Indiana Ohio State West Virginia South Carolina VMI Duke Washington College North Carolina St. Johns St. Jo	28 26 246 244 337 37 37 37 37 37 37 37 37 3	татттттт тттттттаттатааттт таааттт
33 27 28 33 49 36 49 32 44 32 37 •5 8-10 8 8-10 29 39 39 39 39 39 39 39 39 39 39 39 39 39	Catholic Navy Virginia Richmond Western Maryland VMI St. Johns Washington College Johns Hopkins *Washington & Lee C. Tournament 4-5 1934-3 Indiana Ohio State West Virginia South Carolina VMI Washington College North Carolina Navy Virginia Richmond Catholic Washington & Lee Virginia Johns Hopkins St. Johns Johns Hopkins St. Johns Georgetown 3-3 1935-3 VMI Washington & Lee Virginia Richmond Baltimore Washington College	28 26 25 37 37 37 37 37 37 37 37 37 37 37 37 37	141111111 HIHHHHHAHAAAHHH HAAAAHH
33 27 28 33 49 36 32 44 32 37 55 8-10 29 33 37 50 29 35 39 43 31 36 44 42 29 33 31 36 44 42 29 33 31 42 29 33 41 17 52 24 41 27 41 37 55 55 46 32 41 32 41 32 41 37 55 50 29 33 34 41 20 30 30 41 20 41 20 30 30 41 20 41 20 30 31 31 31 31 31 32 41 20 41 20 32 41 20 20 41 20 20 33 31 32 41 20 33 31 32 44 20 33 31 32 44 20 33 31 33 34 42 20 44 20 33 34 42 20 33 34 41 27 55 29 33 33 31 32 44 41 27 55 29 33 34 41 17 52 24 41 17 52 24 41 17 52 24 41 17 52 24 41 17 52 24 41 17 52 24 41 17 52 24 41 17 52 24 41 17 52 24 41 27 53 20 24 41 32 22 44 41 32 24 44 44 27 55 55 29 32 20 33 44 44 42 29 33 34 44 42 7 20 32 22 32 44 44 32 22 32 44 44 32 22 28 32 44 44 32 22 44 33 32 22 44 33 32 22 44 44 44 32 22 28 32 24 44 44 32 22 44 44 32 22 44 32 22 24 44 32 22 32 3	Catholic Nawy Virginia Richmond Western Maryland VMI St. Johns Mashington College Johns Hopkins *Washington & Lee C. Tournament 4-5 1934-3 Indiana Ohio State West Virginia South Carolina VMI Obuke Washington College North Carolina Navy Virginia Richmond Catholic Washington & Lee Virginia Johns Hopkins St. Johns Johns Hopkins St. Johns Johns Hopkins Catholic Washington & Lee Virginia Asa St. Johns Johns Hopkins St. Johns Johns Hopkins Chington & Lee Virginia Baltimore Washington College North Carolina VMI Washington & Lee VMI Washington College North Carolina William & Mary Duke Virginia	28 25 46 25 37 37 37 37 37 37 37 37 37 37 37 37 37	ТАНТНИТИ НИТИНИИ АТКАТИИ НАААТИИИИ Т
33 27 28 33 49 36 32 44 32 37 55 8-10 29 33 37 50 29 35 39 43 31 36 44 26 29 33 36 44 26 29 33 31 36 44 27 55 24 41 17 52 24 14 -6 Marvland 41 27 41 32 43 36 43 36 43 36 43 26 29 37 36 43 37 43 36 43 27 44 49 36 49 49 37 49 49 49 36 49 49 49 37 50 29 49 37 49 49 36 49 49 37 49 49 37 50 29 49 37 49 49 37 50 29 49 37 49 37 49 37 49 37 49 37 49 37 49 37 49 39 49 30 49 39 40 29 30 40 29 40 30 29 40 30 29 40 30 39 40 30 40 29 30 30 40 29 30 30 40 29 30 30 40 29 30 30 40 29 30 30 30 40 40 29 30 32 44 29 33 36 44 42 50 29 33 36 44 42 50 29 33 36 44 42 50 29 33 36 44 42 50 29 33 36 44 42 50 29 33 36 44 42 50 29 33 36 44 42 50 29 33 36 44 27 55 39 43 31 32 44 42 55 55 55 44 41 17 52 24 41 17 52 24 41 27 55 55 55 55 55 55 55 55 55 55 55 55 55	Catholic Nawy Virginia Richmond Western Maryland VMI St. Johns Washington College Johns Hopkins *Washington College C. Tournament 4-5 1934-3 Indiana Ohio State West Virginia South Carolina VMI Duke Washington College North Carolina Navy Virginia Richmond Catholic Washington & Lee Virginia Johns Hopkins St. Johns Johns Hopkins Johns Ho	28 26 26 24 25 37 37 37 37 37 37 37 37 37 37	ТАННТТТТ НІПІНІКІАІ КАІІІ ІАААЛІІІ ІАА
33 27 28 33 34 39 36 44 32 44 32 37 55 50 39 39 39 39 39 39 39 39 39 39 39 39 39	Catholic Navy Virginia Richmond Western Maryland VMI St. Johns Washington College Johns Hopkins *Washington & Lee C. Tournament 4-5 1934-3 Indiana Ohio State West Virginia South Carolina VMI Duke Washington College North Carolina Navy Virginia Richmond Catholic Washington & Lee Virginia St. Johns Georgetown 3-3 1935-3 VMI Washington & Lee VMI Navy Richmond Baltimore Washington & Lee VMI Navy Richmond Baltimore Washington & Lee VMI Navy Richmond Baltimore Washington & Lee VMI Navy Richmond Baltimore Washington & Lee VMI Navy Richmond Baltimore Washington & Lee VI Washington & Lee VMI Navy Richmond Baltimore Washington & Lee VI Virginia Washington & Lee VI Washington & Lee VI Washington & Lee VI Vistoria Washington & Lee St Johns	28 26 246 244 337 37 37 37 37 37 37 37 37 3	нантнан налагнанаанта нааанттаттатта
33 27 28 33 34 49 36 44 32 44 32 37 50 29 30 39 39 39 39 39 39 39 39 39 39 39 39 39	Catholic Navy Virginia Richmond Western Maryland VMI St. Johns Washington College Johns Hopkins *Washington College C. Tournament 4-5 1934-3 Indiana Ohio State West Virginia South Carolina VMI Duke Washington College North Carolina Navy Virginia Richmond Catholic Washington & Lee Virginia Johns Hopkins St. Johns Johns Hopkins St. Johns Johns Hopkins Georgetown 3-3 1935-3 VMI Washington & Lee VMI Washington College North Carolina VMI Washington & Lee VMI Washington & Lee VMI Washington College North Carolina VMI Washington & Lee VMI Washington College North Carolina William & Mary Duke Virginia Washington College North Carolina William & Mary Duke Virginia Washington & Lee Virginia Washington College North Carolina William & Mary Duke Virginia Washington & Lee St. Johns	28 26 25 37 37 37 37 37 37 37 37 37 37	тантныг негининагаагын нааагыныгыгагыган
33 27 28 33 49 36 32 44 32 37 50 29 37 50 29 39 39 39 39 39 39 39 39 39 39 39 39 39	Catholic Navy Virginia Richmond Western Maryland VMI St. Johns Washington College Johns Hopkins *Washington & Lee C. Tournament 4-5 1934-3 Indiana Ohio State West Virginia South Carolina VMI Duke Washington College North Carolina VMI Washington College North Carolina Navy Virginia Richmond Catholic Washington & Lee Virginia Johns Hopkins St. Johns Johns Hopkins St. Johns Johns Hopkins St. Johns Johns Hopkins Georgetown 3-3 1935-3 VMI Washington & Lee Virginia Washington & Lee Virginia William & Mary Duke Virginia Washington College North Carolina VMI Washington College North Carolina VMI Washington College North Carolina William & Mary Duke Virginia Washington & Lee Si Johns Catholic Washington & Lee Si Johns Catholic College North Carolina William & Mary Duke Si Johns Catholic College	28 26 25 37 37 37 37 37 37 37 37 37 37	
33 27 28 33 34 39 36 44 32 44 32 37 50 29 35 39 39 39 39 39 39 39 39 39 39 39 39 39	Catholic Nawy Virginia Richmond Western Maryland VMI St. Johns Washington College Johns Hopkins *Washington & Lee C. Tournament 4-5 1934-3 Indiana Ohio State West Virginia South Carolina VMI Duke Washington College North Carolina Nath Catholic Ca	28 246 244 337 373 373 319 45 55 30 41 321 24 48 27 37 37 319 45 55 24 48 27 37 37 37 37 37 37 37 37 37 3	тантныг негининагаагын нааагыныгыгагыган

32	*Washington & Lee *S. C. Tournament	38	
9-11 Maryl		7	
40	Richmond	51	А
54	Johns Hopkins	31	Ĥ
27	Washington & Lee	51	A
48	VMI	28	А
48	Western Maryland	36	н
31	Duke	34	Α
41	Washington College	20	н
37	Virginia	23	н
33	N. C. State	35	А
24	North Carolina	41	A
30	Duke	34	A
37	Navy	53	Â
		44	Ĥ
35	North Carolina		
41	William & Mary	29	н
45	VMI	28	н
35	Washington & Lee	41	н
27	Georgetown	39	н
37	St. Johns	39	Α
41	N. C. State	35	н
35	*N C, State	42	
	*S_C, Tournament		
15-	9 7-4 1937-3	38	
Mary 26	land Duck man d	31	н
26	Michigan	33	н
50	Baltimore	32	Α
43	Randolph Macon	27	н
29	Washington & Lee	31	A
42	VMI	27	Α
39	Georgetown	57	Α
40	Duke	35	н
24	North Carolina	43	Α
34	Duke	44	A
42	VPI	35	Ĥ
34	Navy	37	A
27	NYU	42	Ĥ
36		32	н
45	Washington & Lee		
	William & Mary	38	н
43	VMI	33	н
49	Catholic	33	н
43	Washington College	42	Α
39	Virginia	23	Α
57	Dickinson	27	н
56	Johns Hopkins	، 30	н
38	St. Johns	29	н
45	* Citadel	43	
32	*Duke	35	
	*S. C. Tournament		
1	Set Se	r.	



LOUIS "Bozie" BERGER kryland's First All-America Backstball Flays 1931 and 1932 Played Pro Baseball with Cleveland

15-9	8-3 1938-3	39	
vlarylan 34 45	d Richmond Clemson	41 35	A H
44	Davidson	27	н
24 25	Pennsylvania Army	36 45	A A
37 37	Navy Duke	47 34	A H
34	North Carolina	32	н
34 31	Hampden-Sydney Virginia	25 21	н н
60 66	Duke North Carolina	44 41	A A
40	N C. State	46	A
25 39	Georgetown Washington & Lee	39 37	н н
49 48	William & Mary St. Johns	57 20	H A
53 40	VMI Catholic	35 38	H A
40 24 47	George Washington Washington College	37 37	Â
47	Richmond	32 29	
53 27	*N. C. State *Clemson 5. C. Tournament	39	
14-9		40	
Varylan 48	Western Maryland	32	н
47 53	Randolph Macon Clemson	16 26	н
34	Pennsylvania	41	A
51 53	Rutgers Rhode Island State	39 59	A A
32 35	Duke Richmond	30 19	н Н
28	Georgetown	27	Α
49 25	VPI Washington & Lee	41 44	н н
43 30	N, C, State Clemson	36 48	A
30	South Carolina	33	A
37 49	Duke Johns Hapkins	48 36	A H
60 19	VMI Washington & Lee	33 39	A
46	Catholic	31	н
27 26	VMI George Washington	25 44	н H
43 32	*Washington & Lee *Duke	30 44	
	5, C. Tournament		
1-21	0-13 1940-4	41	
Marylaı 36	nd Richmond	48	н
24 34	Johns Hopkins Clemson	38 48	A
32	Pennsylvania	43	A
26 41	Duke Washington & Lee	40 59	H A
30 34	VMI Georgetown	64 51	A
36 17	North Carolina	55	H
17	Richmond Duke	38 43	A
29 27	North Carolina Navy	44 52	A
18 15	Virginia Washington & Lee	47 42	A H
28	George Washington	61	A
40 43	William & Mary Connecticut	58 52	н
45 27	Rutgers	50	н
39		41 48	н
26	Washington College	18	н
7-15 Marylan 41	3-8 1941- 4		
41 34	Richmond William & Mary	23 39	A
36	West Virginia	63	А
15 40	Seton Hall CCNY	59 57	A
48 35	5t, Johns (NY) Virginia	64 34	A A
33	Duke	37	A
	Washington Callege Georgetawn	25 42	H A
28 51	-	47 26	н
28 51 29	George Washington Virginia	46	Α
28 51 29 36 41	Virginia VMI		A
28 51 29 36 41 44 28	Virginia VMI Washington & Lee Washington & Lee	52 30	н
28 51 29 36 41 44	Virginia VMI Washington & Lee Washington & Lee Navy	52 30 61	
28 51 29 36 41 44 28 47 42 27	Virginia VMI Washington & Lee Washington & Lee Navy William & Mary West Virginia	52 30 61 32 41	HAHH
28 51 29 36 41 44 28 47 42 27 32 30	Virginia VMI Washington & Lee Washington & Lee Navy William & Mary William & Mary William & Mary William & Mary North Carolina	52 30 61 32 41 44 34	ΗΑΗΤΑΗ
28 51 29 36 41 44 28 47 42 27 32	Virginia VMI Washington & Lee Washington & Lee Navy William & Mary West Virginia Army	52 30 61 32 41 44	HAHHA
28 51 29 36 41 44 28 47 42 27 32 30 46 39 8-8	Vrginna VMI Washington & Lee Washington & Lee Navy William & Mary William & Mary West Vurginia Army North Carolina Duke VMI 5-5 1942-4	52 30 61 32 41 44 34 64 36	ΙΑΙΙΑΙΙ
28 51 29 36 41 44 28 47 42 27 32 30 46 39 8-8 Marytar 32	Virginia VMI Washington & Lee Washington & Lee Navy William & Mary William & Mary West Virginia Army North Carolina Duke VMI 5-5 1942-4 Richmond	52 30 61 32 41 44 34 64 36 43 28	Ι 4 Ι Ι 4 Ι Ι Ι
28 51 29 36 41 44 28 47 42 27 32 30 46 39 8-8 Marylar	Virginia VMI Washington & Lee Washington & Lee Navy William & Mary West Virginia Army North Carolina Duke VMI 5-5 1942-4 Richmond North Carolina	52 30 61 32 41 44 34 64 36 36	ΙΑΙΙΑΙΙ
28 51 29 36 41 44 28 47 42 27 32 30 46 39 8-8 Marytar 32 47 53 49	Virginia VMI Washington & Lee Washington & Lee Navy William & Mary William & Mary West Virginia Army North Carolina Ouke VMI 5-5 1942-4 Richmond North Carolina Virginia Pennsylvania	52 30 61 32 41 44 34 64 36 43 28 40 49 51	
28 51 29 36 41 42 47 42 27 30 46 39 8-8 Marytar 53 49 40 34	Virginia VMI Washington & Lee Washington & Lee Navy William & Mary West Virginia Army North Carolina Duke VMI 5-5 1942-4 Richmond North Carolina Virginia Pennsylvania Washington & Lee VMI	52 30 61 32 41 34 64 36 43 28 40 49 51 51 50 35	
28 51 29 36 41 44 27 32 46 39 8-8 Marytar 52 47 53 49 40	Virginia VMI Washington & Lee Washington & Lee Navy William & Mary West Virginia Army North Carolina Duke VMI 5-5 1942 -4 North Carolina Virginia Pensylvania Washington & Lee VMI George Washington	52 30 61 32 41 44 36 43 36 43 40 49 51 50	
28 51 29 36 41 42 47 42 27 30 46 39 8-8 Marylar 32 47 53 49 40 34 43	Virginia VMI Washington & Lee Washington & Lee Navy William & Mary West Virginia Army North Carolina Duke VMI 5-5 1942-4 Richmond North Carolina Virginia Pennsylvania Washington & Lee VMI	52 30 61 32 41 44 64 36 43 28 40 51 51 50 35 348	

5		Virginia	42	A
4	6	North Carolina Georgetown	31 46	A H
5 3		William & Mary VMI	36 36	н Н
	-13	2-1 1943-44		
3		Quantico Marines	59	н
3 2	0	Marshall Bainbridge Navy	46 52	н н
2	3	Virginia VMI	52 36	A H
4		Hampden-Sydney Bainbridge Navy	51 78	H A
2 3	3	Fort Belvoir Catholic	60 31	H H
2 3	6	Virginia Catholic	49 53	H A
3 4	В	Richmand Waadrow Gen-Hosp.	65 26	A H
2 3	5	Woodrow Gen, Hosp. VMI	35 29	A A
3	5	Navy Army	69 85	A A
2		N. C. State	42	
	•5. C	. Tournament		
	-14 laryland	2-5 1944-45		
2	6	Gallaudet North Carolina	27 53	H A
2 3		Duke N. C. State	51 46	A
3 4	3	Navy VMI	70 28	A H
3	4	Marine Corps Inst. N. C. State	50 57	н н
4	2	Hampden-Sydney Virginia	43 57	H A
2	7	VMI Virginia	35 61	A H
5	3	William & Mary	46	А
4 3		Merchant Marine Army	54 54	A A
4		Duke	76	
٥	-12	5-5 1945-46		
	rviand	D-D 1340-40 Marine Corps Inst.	46	н
4	3	Marshall Quantico Marines	50 50	н
2	5	Duke N. C. State	59 39	A A
23	8	North Carolina Navy	64 44	A A
3	7	N. C. State Virginia	33 48	H A
4	3	Duke Hampden-Sydney	38 32	Ĥ
4	8	George Washington North Carolina	35 33	н н
3	7	Virginia	36 39	н
4	7	Merchant Marine Richmond	39 31 42	H A
3	3	William & Mary West Virginia	35	н
2		Army Merchant Marine	52 48	A
2		N. C. State C. Tournament	54	
1	4-10	9-4 1946-47		
	aryland 3	West Virginia	81	A
	9 1	Western Maryland Johns Hopkins	39 36	н
	2	Quantico Marines North Carolina	48 58	A A
	9	Richmond George Washington	41 43	H H
e	i5 i7	Washington & Lee VPI	60 49	A A
	1 1	VMI North Carolina	50 57	A H
2	7 9	Navy Washington & Lee	55 50	A
	5	Georgetown George Washington	49 63	н Н
4	9	Richmond VP1	68 42	A
3	8	Duke Kings Point	40 73	H
5	7	Army Citadel	54 40	A
5	3	VMI Pennsylvania	45 80	H
		N, C, State	55	
		C. Tournament	35	
	1-14	9-7 1947-48		
	laryland 3 2	Western Maryland Loyola	58 63	A H
5	9 4	Davidson Washington & Lee	58 70	н
Ę	i3 i4	VMI Johns Hopkins	46 53	Â
4	4 16 12	Johns Hopkins North Carolina Duke	70	A
2	12 10 19	Georgerown	53 52	A
4	4	Clemson Virginia	42 64	4 4 4 4 4 H 4 4 H
e	58 59	Navy South Carolina	51 54	
	53 14	VMI Army	48 48	H A

64 49 47	Washington & Lee George Washington	38 65	H A H H A A A H
47 56	North Carolina Virginia	51 68	н
60	Richmond	53 53	н
54 63	South Carolina Clemson	53 61	A 4
62	Richmond	64	Â
35 51	George Washington •Davidson	59 58	н
51	S C, Tournament	30	
	Gene Shue All American 1953, 54	のシイ	

0.10	07 104	0.40	
9-18	8-7 194	8-49	
Maryland 49	Temple	67	А
60	VPI	51	Ĥ
75	Lovola (Baltimore)		A
45	Bichmond	54	Ĥ
45	Virginia	53	Ĥ
74	Clemson	50	н
47	North Carolina	55	A
49	Davidson	52	Ā
43	Virginia	79	Ä
43	Georgetown	53	Â
67	Pennsylvania	81	Â
46	Navy	52	Ä
54	George Washington		Ĥ
43	Miami (Dhio)	42	Å
43	Miami (Dhio)	58	Â
33	Cincinnati	70	Ä
53	VMI	45	Â
53 66	Washington & Lee	45	Å
79	South Carolina	49	Ĥ
42	North Carolina	49	н
52	Georgetown	56	H
52	South Carolina	56	A
57 49	Ciemson	56 68	A
49	Bichmond	51	Ä
42	George Washington		A
70	VMI	55	Ĥ
/0	VIVI	55	н
61 *5.	*North Carolina C Tournament	79	

7.18	5-13 1949	-50	
Maryland 57 40	VP1 Tennessee	63 61	А А
56 65	Virginia Washington & Lee	66 46	A H
52 55	Pennsylvania Clemson	54 60	A H
62 71	Navy	75	A
53	Dhio Wesleyan North Carolina	55	Α
46 71	Duke Georgetown	58 65	A
52 49	William & Mary Richmond	56 59	H A
51 56	George Washington William & Mary	72 64	H A
65 56	VMI North Carolina	53 69	н Н
61 67	VMI Duke	62 57	A H
56 70	South Carolina Virginia	61 52	н н
64 67	Davidson Richmond	61 48	н
44 68	South Carolina Clemson	59 70	A A
16-1			
Marylan 59		57	н
65 48	Pennsylvania William & Mary	74	A
46 52	Virginia Washington & Lee	43 43	A
51 67	Rutgers	45 59	H A
48	North Carolina Richmond	42	Â
47 58	Navy Georgetown	51 47	н
57 56	VPI North Carolina	66 55	н н
57 43	Davidson South Carolina	55 70	A A
44 65	Clemson Washington & Lee	50 83	A A
46 47	VMI South Carolina	41 37	A H
64 40	West Virginia Duke	70 49	н Н
50 54	William & Mary Clemson	55 50	A
42	Richmond George Washington	33 67	н
65	VMI	46	Ĥ
50 45	*Clemson *N C. State	48 54	
	. C. Tournament		
•s 13-9 Marylan	C. Tournament 9-5 1951-5	52	
•S 13-9 ^{Marylan} 59 71	d C. Tournament 9-5 1951-5 d Virginia Washington & Lee	52 42 51	A
•S 13-9 ^{Marylan} 59 71 52 54	, C. Tournament 9-5 1951-5 Virginia Washington & Lee Pennsylvania William & Mary	52 42 51 53 53	H A H
•S 13-9 ^{Marylan} 59 71 52 54 36 57	, C. Tournament 9-5 1951-5 ^d Virgima Washington & Lee Pennsylvania William & Mary West Virginia VM	42 51 53 53 39 39	H A H A
•S 13-9 Maryian 59 71 52 54 36 57 51 47	. C. Tournament 9-5 1951-5 Virgima Washington & Lee Pennsylvania William & Mary West Virginia VMI Washington & Lee North Carolina	52 51 53 53 39 39 39 43 51	H A H A A A A
•S 13-9 71 59 71 52 54 36 57 51	, C. Tournament 9-5 1951-5 Virginia Washington & Lee Pennsylvania William & Mary West Virginia VMI Washington & Lee	52 42 51 53 53 39 39 43	H A H A A A A A H
•S 13-9 Marvian 59 71 52 54 36 57 51 47 48	, C. Tournament 9-5 1951-5 Virginia Washington & Lee Pennsylvania William & Mary West Virginia VMI Washington & Lee North Carolinia Navy Virginia Georgetown	52 42 51 53 53 39 39 43 51 45	H A H A A A A A
•S 13-9 Marylan 59 71 52 54 36 57 51 47 48 63 55 55 55 71	c. C. Tournament 9-5 1951-5 Virgima Washington & Lee Pennsylvania William & Mary West Virginia VMI Washington & Lee North Carolina Navy Virginia Georgetown Rutgers North Carolina	52 42 51 53 39 39 43 51 43 51 45 53 40	
*S 13-9 Marylan 59 71 52 54 36 57 51 47 48 63 55 55 71 64 55	, C. Tournament 9-5 1951-5 Virginia Washington & Lee Pennsylvania William & Mary West Virginia VMI Washington & Lee North Carolina Navy Virginia Georgetown Rutgers North Carolina VMI Rutgmond	52 42 51 53 39 39 39 43 51 45 53 61 51 45 45	
*S 13-9 Marylan 52 54 36 57 51 47 48 63 55 55 71 48 63 55 71 64 55 64 55 64 55 51	c. C. Tournament 9-5 1951-5 Virginia Washington & Lee Pennsylvania William & Mary West Virginia VMI Washington & Lee North Carolina Navy Virginia Georgetown Rutgers North Carolina VMI Richmond William & Mary Duke	52 42 51 53 39 39 43 51 45 53 40 61 51 46 45 71 56	
*S 13.9 59 71 52 54 36 55 57 51 47 48 63 55 55 55 71 64 55 55 51 64 55 55 51 64 55 55 51 64 55 55 51 64 55 55 55 55 55 55 57 59 71 59 59 59 59 59 59 59 59 59 59 59 59 59	. C. Tournament 9-5 1951-5 Washington & Lee Pennsylvania William & Mary West Virginia VMI Washington & Lee North Carolina Navy Virginia Georgetown Rutgers North Carolina VMI Richmond William & Mary Duke Georgetown Richmond	52 42 53 53 39 43 51 45 53 39 43 61 51 46 45 71 56 75	
*S 13-9 Marylan 52 54 36 57 51 47 48 63 55 55 71 64 55 66 51 61	c. C. Tournament 9-5 1951-5 Virgima Washington & Lee Pennsylvania William & Mary West Virginia VMI Washington & Lee North Carolina Navy Virgima Georgetown Rutgers North Carolina VMI Richmond William & Mary Duke Georgetown	52 42 51 53 39 43 51 45 53 40 61 51 46 45 71 56 71	
*S 13-9 Marylan 59 51 52 54 36 57 51 47 48 63 55 71 64 55 64 55 64 55 71 64 55 71 48 56 71 48	, C. Tournament 9-5 1951-5 Virginia Washington & Lee Pennsylvania William & Mary West Virginia VMI Washington & Lee North Carolina Navy Virginia Georgetown Rutgers North Carolina VMI Richmond William & Mary Duke Georgetown Ruchmond George Washington	52 42 51 53 53 39 43 51 45 53 40 61 51 45 71 45 71 50 71 50 57	
• S 13-9 Marylan 59 71 52 54 36 57 51 47 48 63 55 71 64 55 64 55 61 61 54 56 71 48 56 71 63 55 71 64 56 71 63 55 71 64 56 56 71 64 56 71 64 56 71 64 56 71 64 56 71 64 56 71 64 56 71 64 56 71 64 56 71 64 56 71 64 56 71 64 56 71 64 56 71 64 56 71 64 56 71 64 56 71 64 56 71 85 71 71 71 71 71 71 71 71 71 71	c. C. Tournament 9-5 1951-5 Virgima Washington & Lee Pennsylvania William & Mary West Virginia VMI Washington & Lee North Carolina Navy Virginia Georgetown Rutgers North Carolina VMI Richmond William & Mary Duke Georgetown Richmond Seorgetown Richmond William & Mary Duke Georget Washington Davidson	52 42 51 53 39 39 39 39 39 39 39 43 51 43 51 43 40 45 71 56 71 56 71 57 48 51	
*S 13-9 Marylan 59 51 52 54 36 57 51 47 48 63 55 55 51 47 48 63 55 55 71 64 56 51 47 48 63 55 51 47 48 63 55 51 47 48 63 55 51 47 48 63 55 55 147 48 63 55 55 147 48 63 55 55 147 48 63 55 55 147 48 63 55 55 147 48 63 55 55 147 48 63 55 55 147 48 63 55 55 147 48 63 55 55 147 48 63 55 55 147 48 63 55 55 147 48 63 55 55 147 48 56 55 55 55 55 55 55 55 55 55	C. Tournament 9-5 1951-5 Virgima Washington & Lee Pennsylvania William & Mary West Virginia VMI Washington & Lee North Carolina VMI Washington & Lee North Carolina VMI Richmond George Washington Davke George Washington Davidson *Duke 5 C. Tournament 12-3 1952-1	52 42 53 53 39 39 39 39 39 39 39 39 39 39 39 39 39	H A H A A A A A H H A A H H H A A A A H H
*S 13-9 Marylan 59 152 54 36 57 51 47 48 63 55 51 47 48 63 55 51 47 48 63 55 51 47 48 63 55 71 48 63 55 71 48 63 55 71 48 64 55 51 48 64 55 51 48 56 51 48 64 55 51 64 55 55 71 64 55 71 64 55 71 64 55 71 64 55 71 64 55 71 64 55 71 64 55 75 85 75 85 75 75 75 75 75 75 75 75 75 7	C. Tournament 9-5 1951-5 Virgima Washington & Lee Pennsylvania William & Mary West Virginia Vingima Georgetown Rutgers North Carolina VMI Richmond Georgetown Richmond Richmond Georgetown Richmond	52 42 51 53 39 39 39 39 39 39 39 39 39 39 39 39 39	
*S 13-9 Marylan 57 52 54 36 57 51 47 48 63 55 55 51 47 48 63 55 55 71 64 55 66 51 64 55 55 71 48 63 55 51 47 48 63 55 55 47 48 63 55 55 47 48 63 55 55 47 48 63 55 55 55 47 48 63 55 55 55 47 48 63 55 55 55 55 47 48 63 55 55 55 55 55 55 55 55 55 5	C. Tournament 9-5 1951-5 Virgima Washington & Lee Pennsylvania William & Mary West Virginia Vmiliam & Mary Virginia Secreptown Rutgers North Carolina VMI Richmond Georgetown Richmond Virginia William & Mary Pennsylvania West Virginia	52 42 51 53 53 53 43 51 45 53 43 51 46 45 57 48 51 57 57 48 51 57 57 48 51	* ~ * ~ ~ ~ ~ ~ * * * * * * * * * * * *
*S 13-9 Marylan 59 51 52 54 36 57 51 47 48 63 55 55 51 47 48 63 55 55 71 64 56 51 47 48 63 55 55 71 64 56 51 47 48 63 55 55 55 47 48 63 55 55 55 47 48 63 55 55 55 47 48 63 55 55 55 47 48 63 55 55 55 55 55 47 48 63 55 55 55 55 55 55 55 55 55 5	C. Tournament 9-5 1951-5 Virgima Washington & Lee Pennsylvania William & Mary West Virginia Virgima Savy Virgima Georgetown Rutgers North Carolina VMI Richmond Georgetown Richmond Georgetown Richmond Sc. Tournament 12-3 1952-5 Virginia William & Mary Pensylvania William & Mary Pensylvania William & Mary Pensylvania Virginia William & Mary Pensylvania William & Mary Pensylvania Virginia William & Mary Pensylvania William Kary Pensylvania William W	52 42 51 53 53 53 53 43 51 45 53 45 45 45 71 50 57 48 51 57 48 51 57 48 51 57 48 51 40 40	*****
*S 13-9 59 59 50 50 50 50 50 50 50 50 50 50	 c. Tournament 9-5 1951-5 Virgima Washington & Lee Pennsylvania William & Mary West Virginia VMI Washington & Lee North Carolina Navy Virgima Georgetown Rutgers North Carolina VMI Richmond William & Mary Duke George Washington Davidson *Duke 5 C. Tournament *Uzeinia William & Mary Pennsylvania West Virginia Virginia Washington & Lee North Carolina VMI 	52 42 51 53 39 39 39 43 51 45 53 45 53 61 61 61 61 61 61 61 61 61 61 61 61 61	
13-9 Marylan 59 59 54 36 57 54 36 55 55 55 55 55 55 55 55 55 5	C. Tournament 9-5 1951-5 Virgima Washington & Lee Pennsylvania William & Mary West Virginia Vini Washington & Lee North Carolina Navy Virgima Georgetown Richmond William & Mary Duke Georgetown Richmond ·Duke S. Tournament 12-3 1952-5 Virginia William & Mary Pennsylvania West Virginia Vinginia William & Mary Virginia William & Mary Duke S. Tournament Virginia William & Mary Virginia William & Mary Pennsylvania West Virginia William & Mary Virginia William & Mary Virginia William & Mary Virginia Richmond Virginia Richmond Virginia Richmond Virginia North Carolina Virginia Nichmond North Carolina Virginia Nichmond North Carolina Virginia North Carolina Virginia Nichmond North Carolina Virginia North Carolina	52 42 51 53 39 39 39 39 39 43 51 45 53 45 53 61 61 61 61 61 61 61 61 70 45 57 48 51 57 48 51 57 48 51 57 48 51 57 48 51 57 57 57 57 57 57 57 57 57 57 57 57 57	
*S 13-9 Marylan 59 152 54 36 57 147 48 63 55 71 47 48 63 55 71 64 55 66 51 64 55 71 48 55 71 64 55 66 57 15 54 55 64 55 55 71 64 55 55 55 55 71 64 55 56 57 15 55 55 71 64 55 56 57 15 55 55 71 64 55 56 57 15 55 55 71 64 55 56 56 57 15 55 55 71 64 55 56 56 57 15 55 55 71 64 55 56 56 57 15 55 55 55 55 55 55 55 55 55	C. Tournament 9-5 1951-5 Virgima Washington & Lee Pennsylvania William & Mary West Virginia VMI Washington & Lee North Carolina Navy Virgima Georgetown Richmond William & Mary Duke S. Tournament 12-3 1952-5 Virginia William & Mary Pennsylvania West Virginia William & Mary Pennsylvania West Virginia William & Mary Virginia William & Mary Pennsylvania West Virginia William & Mary Pennsylvania William North Carolina Virginia North Carolina	52 42 51 53 39 39 39 39 39 43 51 55 71 50 71 50 71 50 71 50 71 57 48 51 51 57 48 51 51 57 48 51 57 48 51 51 57 48 51 57 57 57 57 57 57 57 57 57 57 57 57 57	
*S 13-9 Marylan 59 152 54 36 55 71 47 48 63 55 71 47 48 63 55 71 64 55 61 54 56 64 55 71 48 55 71 64 55 71 64 55 71 64 55 64 55 71 64 55 65 71 64 55 71 64 55 66 61 55 71 64 55 71 64 55 66 61 55 71 64 55 71 64 55 66 61 55 71 64 55 71 64 55 66 61 55 71 64 55 71 64 55 66 61 55 71 64 55 66 61 55 66 61 55 55 71 64 55 66 61 55 55 71 64 55 56 61 55 55 55 71 64 55 66 61 55 55 55 61 55 55 55 66 57 16 66 57 16 66 57 16 66 57 16 66 57 16 66 57 16 66 57 16 66 57 16 66 57 16 66 57 16 66 57 16 66 57 16 56 56 57 16 57 56 56 57 16 57 56 57 56 57 56 57 56 57 56 57 57 56 57 56 57 56 57 57 56 57 56 57 57 57 56 57 57 57 57 57 57 57 57 57 57	c. C. Tournament 9-5 1951-5 Virgima Washington & Lee Pennsylvania William & Mary West Virginia VMI Washington & Lee North Carolina Navy Virginia Georgetown Rutgers North Carolina North Carolina VMI Richmond William & Mary Duke George Washington Davidson *Duke C. Tournament 12-3 1952-5 Virginia William & Mary Pennsylvania West Virginia William & Mary Pennsylvania West Virginia Virginia William & Mary Pennsylvania West Virginia William & Mary Pennsylvania West Virginia Virginia Richmond Georgetown Virginia William & Mary Pennsylvania West Virginia Virginia William & Mary Pennsylvania West Virginia Virginia William & Colina Georgetown Virginia Richmond Georgetown Virginia	52 42 53 53 53 59 39 39 39 39 39 39 39 39 39 39 39 39 39	
*S 13-9 Marylan 59 51 52 54 36 57 51 47 48 63 55 55 71 48 65 55 71 48 66 51 54 55 55 71 48 63 55 55 71 48 63 55 55 71 48 63 55 55 71 48 63 55 55 71 48 63 55 55 71 48 63 55 55 71 48 63 55 55 71 48 63 55 55 71 48 63 55 55 71 48 63 55 55 71 48 63 55 55 71 48 63 55 55 71 48 55 55 71 48 56 55 55 71 48 56 55 55 71 48 56 55 55 71 48 56 55 55 55 71 48 56 55 55 56 71 48 56 56 56 56 56 56 56 56 56 56	 c. Tournament 9-5 1951-5 Virgima Washington & Lee Pennsylvania William & Mary West Virgima VMI Washington & Lee North Carolina Navy Virgima Georgetown Rutgers North Carolina VMI Richmond William & Mary Duke Georgetown Richmond George Washington Davidson *Duke *C. Tournament *Duke *C. Tournament *Urgina William & Mary Pennsylvania West Virginia Virgina Richmond Georgetown Richmond Georgetown Richmond Georgetown Richmond William & Mary Pennsylvania West Virginia Richmond Georgetown VFI North Carolina Corge Washington VFI North Carolina George Washington VFI North Carolina George Washington VFI North Carolina George Washington VFI Richmond George Washington VFI 	52 42 53 53 53 39 39 39 39 39 39 39 39 39 39 39 39 39	
*S 13-9 59 59 59 50 50 50 50 50 50 50 50 50 50	c. C. Tournament 9-5 1951-5 Virginia Washington & Lee Pennsylvania William & Mary West Virginia VMI Washington & Lee North Carolina Navy Virginia Georgetown Rutgers North Carolina VMI Richmond William & Mary Duke Georgetown Ruchmond Secorgetown Ruchmond Secorgetown Ruchmond Virginia Virginia Virginia Virginia William & Mary Pensylvania West Virginia Virginia Virginia Richmond Secorgetown Pensylvania West Virginia Virginia Richmond Karolina Ceorgetown Pensylvania West Virginia Virginia Richmond Secorge Washington Virginia Richmond Secorgetown Virginia Richmond Secorgetown Virginia Richmond Secorgetown Virginia Richmond Secorgetown Virginia Richmond Secorgetown Virginia Richmond Secorgetown Virginia Richmond Secorgetown Virginia Richmond Secorgetown Virginia Richmond Secorgetown Virginia Richmond Secorgetown Virginia Richmond Secorgetown Virginia Richmond Secorgetown Virginia Richmond Secorgetown Virginia Richmond Secorgetown Virginia Richmond Secorgetown Virginia Secorgetown Virginia Richmond Secorgetown Virginia Secorgetown Virginia Secorgetown Virginia Secorgetown Virginia Secorgetown Virginia Secorgetown Virginia Secorgetown Secorgetown Virginia Secorgetown Virginia Secorgetown Secor	52 42 53 53 53 43 51 51 50 50 50 50 50 50 50 50 50 50	
*S 13-9 59 59 59 54 36 57 54 36 55 55 55 55 55 55 55 55 55 5	 c. Tournament 9-5 1951-5 Virgima Washington & Lee Pennsylvania William & Mary West Virginia VMI Washington & Lee North Carolina Navy Virgima Georgetown Rutgers North Carolina VMI Richmond William & Mary Duke C. Tournament 12-3 1952-5 Virginia William & Mary Pennsylvania West Virginia VMI Virginia William & Mary Pennsylvania West Virginia Virginia Richmond George Washington & Lee North Carolina Corge Washington Virginia Richmond Georgetown VPI , North Carolina George Washington VPI , North Carolina George Washington VPI , North Carolina Georgetown VPI , North Carolina Georgetown VPI , North Carolina Georgetown 	52 42 51 53 39 39 39 39 39 43 51 45 53 61 61 57 57 48 51 57 48 51 57 61 61 70 57 48 51 57 61 61 71 50 57 48 51 57 57 48 51 57 57 57 57 57 57 57 57 57 57 57 57 57	
*S 13-9 Marylan 59 152 54 36 57 147 48 63 55 51 47 48 63 55 51 47 48 63 55 51 47 48 63 55 51 47 48 63 55 51 47 48 63 55 55 48 66 55 51 47 48 63 55 55 48 64 55 55 55 64 55 57 64 55 55 64 55 57 64 55 57 64 55 57 74 53 55 64 57 74 57 74 57 74 57 77 76 65 68 77 79 57 79	c. C. Tournament 9-5 1951-5 Virgima Washington & Lee Pennsylvania William & Mary West Virgima YMI Washington & Lee North Carolina Navy Virgima Georgetown Rutgers North Carolina VMI Richmond Georgetown Ruthmond Georgetown Richmond Georgetown Richmond Georgetown Richmond Georgetown Richmond 12-3 1952-5 Virginia William & Mary Pennsylvania William & Mary Pennsylvania Virginia Virginia Virginia Georgetown Virginia William & Mary Pennsylvania Virginia Conth Carolina Virginia Richmond Georgetown Virginia Kichmond Georgetown Virginia Virginia Kichmond Georgetown Virginia North Carolina Carolina Virginia Richmond Georgetown VPI Richmond VMI Washington & Lee North Carolina George Washington VPI Richmond VMI Washington & Lee William & Mary	52 42 51 53 39 39 39 39 39 39 39 43 51 45 53 61 61 61 61 61 61 61 70 48 51 57 48 51 57 48 51 57 48 51 57 48 51 57 48 51 57 57 48 51 57 57 57 57 57 57 57 57 57 57 57 57 57	
*S 13-9 Marylan 59 152 54 365 551 47 48 63 555 71 64 556 511 61 54 556 511 64 556 51 64 556 51 64 556 51 64 556 666 571 64 556 51 61 54 52 54 63 557 71 64 556 66 61 54 566 61 571 63 557 71 64 566 571 64 566 571 64 566 571 64 566 571 64 566 671 67 68 68 67 79 48 66 67 79 48 79 48 70 66 67 77 79 79 74 66 77 79 79 74 66 77 79 74 77 79 79 74 77 77 77 77 77 77 77 77 77	c. C. Tournament 9-5 1951-5 Virgima Washington & Lee Pennsylvania William & Mary West Virginia VMI Washington & Lee North Carolina Navy Virginia Georgetown Ruchmond William & Mary Duke George Washington Duke 5 C. Tournament 12-3 1952-5 Virginia William & Mary Pennsylvania West Virginia William & Mary Pennsylvania West Virginia William & Mary Pennsylvania William & Mary George Washington Virginia William & Mary Pennsylvania Virginia William & Mary George Washington Virginia Richmond George Washington Virginia Richmond George Washington Virginia Virginia William & Mary George Washington Virginia Ceorge Washington Virginia	52 42 51 53 53 53 53 43 51 53 45 53 45 53 45 53 45 57 48 51 57 48 51 57 48 51 57 48 51 57 48 51 57 48 51 57 48 51 57 48 51 57 48 51 57 57 57 57 57 57 57 57 57 57 57 57 57	
*S 13-9 Marylan 59 51 52 54 36 57 51 47 48 63 55 51 47 48 63 55 51 47 48 63 55 51 47 48 63 55 51 47 48 63 55 55 47 48 63 55 55 47 48 63 55 55 47 48 63 55 55 47 48 63 55 55 55 47 48 63 55 55 55 71 64 55 55 55 71 64 56 55 55 71 64 56 55 55 71 64 56 55 55 71 64 56 55 55 71 64 56 56 57 71 64 56 56 57 71 64 56 66 57 71 64 56 66 57 71 64 56 66 57 71 64 56 66 57 71 64 56 66 57 71 64 56 66 57 71 64 56 66 57 71 64 56 66 61 55 55 54 48 66 55 55 56 71 64 56 66 57 71 64 56 66 67 71 71 64 56 66 66 71 71 71 64 56 66 66 70 70 70 70 70 70 70 70 70 70	 c. Tournament 9-5 1951-5 Virgima Washington & Lee Pennsylvania William & Mary West Virginia VMI Washington & Lee North Carolina Navy Virgimä Georgetown Rutgers North Carolina VMI Richmond George Washington Davidson *Duke Sc. Tournament *Duke *Duke *Cournament *Duke *Cournament *Urginia William & Mary Duke *Cournament *Urginia William & Mary Pennsylvania West Virginia Virginia Richmond George Washington Virginia Richmond George Washington Virginia Richmond George Washington Virginia Richmond Georgetown Viri North Carolina Georgetown Viri North Carolina Georgetown Viri North Carolina George Washington William & Mary Georgetown Viri North Carolina George Washington *Wake Forest 	52 42 53 53 53 39 39 39 39 39 39 39 39 39 3	

23-7	7-2 1953-	54	
Maryland 53	South Carolina	49	А
81	Clemson	41	A
54	Wake Forest	71	A
69	William & Marv	54	A
71	West Virginia	87	A
60	VPI	52	н
79	South Carolina	48	н
65	Arizona State	50	А
66	Evansville	58	А
54	Ky Wesleyan	37	А
72	Richmond	64	А
70	Virginia	64	н
75	Clemson	54	н
56	Georgetown	58	А
71	Richmond	73	н
68	George Washington	61	н
70	Virginia	56	A
61	Tampa	51	А
63	Miami (F1a)	57	A
51	Washington & Lee	25	А
54	VPI	41	А
76	Washington & Lee	43	н
61	Navy	60	А
74	Wake Forest	53	н
61	Duke	68	н
53	Georgetown	50	н
57	George Washington	70	А
74	William & Mary	55	н
75	Clemson	59	ACC
56	Wake Forest	64	ACC
67	William & Mary	62	Α
67	George Washington	73	н
63	North Carolina	61	н
68	Clemson	66	н
58	N C State	78	Α
71	Wake Forest	75	А
57	Georgetown	48	A
67	Virginia	68	ACC



Tom McMillan All American 1972,73,74


17-7	10-4 1954	-55	
Maryland 60	Georgetown	43	н
49	Duke	47	н
58	Wake Forest	62	н
72	Virginia	69	A A A A A A
61	Duke	68	А
70	North Carolina	60	Α
58	Texas Tech	54	A
83 78	Rhode Island	66 61	A
78	Cincinnati	61	A
14-10 Maryland 67			
	Virginia	55	н
52	William & Mary	51	н
61 61	Wake Forest Kentucky	51 62	н н
62	North Carolina	68	н
75	Michigan State	95	н
75	St. Francis	66	н
76	South Carolina	57	н
62	George Washington	48	н
71	Clemson	63	Α
59	South Carolina	53	A
64	N C State	73	н
62	Duke	76	A
55 62	North Carolina	64 57	A
80	Georgetown Navy	61	Ĥ
70	Duke	82	н
67	George Washington	46	A
81	Clemson	69	н
71	N C State	62	Α
60	Wake Forest	76	Α
60	Virginia	73	A H
72	Georgetown	61	н
69	Duke	94	ACC
68	South Carolina	51	н
78	Virginia	65	н
71	Clemson	63 52	A A
68 68	South Carolina N C State	52 64	Ĥ
53	George Washington	75	Ä
60	Navy	54	A
00			
16-10	9-5 1956	-57	
Marylano 67	Virginia	63	А
62	Fordham	68	н
59	Wake Forest	53	н
55	Kentucky	76	A A A A A A H
61	North Carolina	70	A
89 43	Montana State	72 45	A
43	New Mexico A & M Virginia	45 39	A
43 59	Clemson	39 52	Â
60	South Carolina	68	2
62	Duke	51	Ĥ
68	George Washington	48	A
66	South Carolina	59	н
82	Georgetown	69	н
79	N C State	66	н
60	Duke	72	Α
84	George Washington	67	н
61 85	North Carolina	65 64	н н
85 56	Virginia N. C. State	64 49	A
56	N. C. State Wake Forest	49 62	~
55	Navy	62 56	Â
74	Clemson	65	А А Н
62	Georgetown	59	A
71	Virginia	68	ACC
64	South Carolina	74	ACC

 r				-		
				1		
22-7	9-5 1957	52		64	Wake Forest	65
	5-0 1507	-00		44	Virginia	43
Maryland 64	George Washington	55	н	46	N C State	48
61	Fordham	58	A	70 71	Clemson	55 61
71	Kentucky	62	н	86	George Washington	84
72	Wake Forest	58	н	64	North Carolina	81
88	Navy	58	н	67	Clemson	59
71	Vanderbilt	56	A	72	South Carolina	55
46	Memphis State	47	A	12	300th Caronna	20
72	South Carolina	59	A	58	N C State	74
66	Clemson	73	A	50		
74	Duke	49	н			
74	North Carolina	61	н	14-12		-61
55	Georgetown	45	A	Maryland 64	0. 0.	47
48	N C. State	57	н			47 52
64	Navy	51	A	57	Virginia	
87	Virginia	66	A	80 64	George Washington	68
74	Wake Forest	67	A	78	Minnesota Georgetown	53 67
72	Clemson	54	н	60	Wake Forest	72
69	N C State	69	A	57	North Carolina	81
	Virginia	56	н	67	N C State	75
59 59	Duke	68 66	A	84	Wyoming	77
59	North Carolina		A	72	South Carolina	58
99	Georgetown South Carolina	46 59	н	55	Georgetown	47
33	South Carolina	59	н	62	Duke	70
70	Virginia	66	ACC	52	North Carolina	58
71	Duke	65	ACC	63	Navy	62
86	North Carolina	74	ACC	75	N C State	57
86	Boston College	63	NCAA	56	North Carolina	63
67	Temple	71	NCAA	69	Wake Forest	78
59	Manhattan	55	NCAA	59	Clemson	76
55	in a contraction	55	11000	61	South Carolina	64
40.40				66	N C. State	83
10-13	7.7 1958	-59		76	Duke	71
Maryland				44	George Washington	63
53	N C State	55 66	н	77	Virginia	62
62	Northwestern	56	A H	82	Clemson	80
63 56	Virginia	58	A			
50	Kentucky Navy	53	Ĥ	91	Clemson	75
68	Wake Forest	65	н	76	Wake Forest	98
45	Mississippi State	56	A			
54	Lovola	50	Ä	0.47		
64	Duke	31	н	8-17	3-11 1961	-62
59	South Carolina	41	A	Maryland 65		
46	Clemson	55	A		Penn State	71
61	Georgetown	53	н	78	Georgetown	79
69	Duke	78	A	68	N C State	73
57	North Carolina	64	А	75 79	Minnesota Wake Forest	69 62
53	Wake Forest	56	A	91	Virginia	70
65	George Washington	66	н	62	Mississippi State	64
37	N C State	53	А	64	Louisville	83
77	Clemson	58	н	67	George Washington	` 56
50	Virginia	62	А	77	South Carolina	86
69	North Carolina	51	н	83	Georgetown	70
67	Georgetown	56	A	68	Duke	84
75	South Carolina	45	н	81	George Washington	67
				61	N C State	68
				71	Miami (Fia)	68
65	Virginia	66	ACC	58	Navy	67
				79	North Carolina	62
15-8	9.5 1959	-60		68	South Caroina	85
Maryland				61	Clemson	73
64	George Washington	57	А	53	Duke	79
70	Virginia	62	н	78	Wake Forest	81
59	Georgetown	48	н	67	North Carolina	70
47	Wake Forest	54	н	68	Virginia	72
63	Indiana	72	A	68	Clemson	75
76	Fordham	54	A			
103	Yale	80	н	58	Duke	71
85	South Carolina	52	н	1		
51	Georgetown	66	A	1		
56	Duke	48	A			
63	N C State	53	н			
51	Navy	50	АН			
66	North Carolina	75	н			
				1		

А А Н Н А А С С

на нанарараннан нанарараран ад

анныянаянаянаянаянаяна сс



8-13	4-10 1962	2-63			11-14	5-9
Maryland 61	Penn State		62	н	Maryland 76	Penn State
70	Georgetown		79	A	54	N C State
56	Duke		92	A	63	South Car
74 67	N C State Virginia		76 61	H A	85 50	Virginia Oklahoma
74	Wake Forest		85	н	53	Memphis 8
68 74	South Carolina George Washington		63 72	н	59	Wake Fore
67	Navy		61	н	66 57	Davidson Army
56	North Carolina		78	н	60	N C State
59 68	N C State George Washington,		79 67	A	82 69	West Virgi Duke
73	Georgetown		72	н	68	Clemson
68 60	North Carolina Clemson		82 62	A	58 53	West Virgi South Car
51	South Carolina		44	А	77	North Car
54 69	Wake Forest		75 71	А Н	78	George W
70	Virginia Duke		76	н	49 87	Georgetov Virginia
69	Clemson		67	н	65	Navy
41	Wake Forest		80	ACC	58 78	Duke North Car
9-17	5-9 1963	2.6/			61	Clemson
Maryland	0-9 100	3-04			64	Wake Fore
68 72	Virginia		58 83	H	54	South Car
62	Georgetown Penn State		91	A		
72	N C State		62	н	8-16	4-10
74 56	West Virginia Clemson		72 48	н	Maryland 71	Penn Stat
59	Tennessee		70	A	84	George W.
75	LSU		65	A	62 66	N C Stat South Car
54 82	Arizona Columbia		57 76	A	60	Wake For
69	South Carolina		73	н	53	Texas El F
55 88	Navy North Carolina		68 97	A	72 59	Southern South Car
88 65	N C State		66	A	52	N C Stat
91	Wake Forest		82	А	79 52	West Virgi Duke
80 67	George Washington West Virginia		76 91	A	93	Clemson
72	Duke		104	Ĥ	76	Navy
77	Wake Forest		79	н	73	Miami (FI North Car
74 73	North Carolina Virginta		64 79	H A	64	Duke
63	Duke		84	A	66	West Virg
78 68	Georgetown Clemson		81 83	H	85 87	Virginia Wake For
64	South Carolina		63 74	A	60	North Car
					81 68	Clemson Virginia
67	Clemson		81	ACC	68	Georgetov
18-8	10-4 1964	-65			54	N C Stat
Maryland						
72 82	Penn State George Washington		71 80	н н	8-18	2.12
59	Virginia		61	А	Maryland 66	
62 73	N C. State		63 80	н	65 67	West Virg South Car
82	West Virginia Wake Forest		64	н	63	Princeton
61	Kansas		63	н	87	Wake For
66 73	Tulsa Miami (Fla)		59 80	A A	99 89	George W Marshall
76	North Carolina		68	н	35	Miami (FI
67	Clemson		65 70	A	69 95	Davidson Wichita
75 77	South Carolina Navy		58	Ĥ	71	Wake For
93	Wake Forest		85	А	69	N C Stat
67 91	N C State North Carolina		73 80	A A	67 85	South Car Duke
64	Duke		82	Ā	83	Clemson
86	West Virginia		78	A	77	Virginia
85 52	Georgetown Virginia		67 47	A H	87 81	North Car N C Stat
70	Navy		57	A	91	West Virg
85 88	Duke Clemson		82 71	н н	83 68	Duke Navy
73	South Carolina		59	н	78	Virginia
					86	North Car
61 67	Clemson N. C. State		50 76	ACC ACC	84 83	Clemson Georgetor
14-11	7-7 1965	5-66			71	South Ca
Maryland			CE.		13-13 Maryland	5-9
61 87	Penn State Wake Forest		65 66	А Н	Maryland 97	
59	N. C. State		48	н	92 67	George W Princeton
62 63	Kansas Kansas State		71 57	A	87	Wake For
77	Georgetown		57 59	Ĥ	68	South Ca
74	West Virginia		76	А	54 94	Army Fordham
69 77	Houston Dayton		68 75	A	94	Delaware
52	North Carolina		67	A	57 96	N C Stat Wake For
62	Virginia		65	н	83	West Virg
61 58	Duke N.C. State		76 60	A	44	South Ca
107	George Washington		81	A	75 73	Clemson Navy
66 78	Clemson South Carolina		71 63	A	97	Maine
76	North Carolina		66	н	52	Duke Novih Ca
86	Wake Forest		78	А	69 54	North Ca N. C. Sta
74 107	Navy West Virgina		69 92	н	81	Georgeto
71	Virginia		64	A	69 83	Virginia North Ca
69 56	Duke South Carolina		74 42	н	76	Duke
69	Clemson		81	н	103	Clemson
70				0.00	78 79	West Virg Virginia
10	North Carolina		77	ACC		
					57	N C Sta

11-14	5-9 1966	-67	
Maryland 76	Penn State	53	н
54	N C State	38	A
63 85	South Carolina Virginia	65 65	H A
50	Oklahoma State	49	A
53 59	Memphis State Wake Forest	55 68	A H
66	Davidson	65	A
57 60	Army N C State	54 55	A H
82	West Virginia	81	А
69 68	Duke Clemson	72 48	н н
58	West Virginia	61	н
53	South Carolina	80 85	A A
77 78	North Carolina George Washington	52	Ĥ
49	Georgetown	80	A
87 65	Virginia Navy	76 66	H A
58	Duke	81	A
78 61	North Carolina Clemson	79 65	H A
64	Wake Forest	78	A
54	South Carolina	57	ACC
	4-10 1967	1 60	
O-IO Maryland 71	Penn State	76	А
84	George Washington	53	Ā
62	N C State	75	н
66 60	South Carolina Wake Forest	65 73	H A
53	Texas El Paso	70	А
72 59	Southern Illinois South Carolina	73 68	A A
52	N C State	68	А
79	West Virginia	75 84	н
52 93	Duke Clemson	84 94	H A
76	Navy	72	н
73 67	Miami (Ela) North Carolina	93 73	A H
64	Duke	85	А
66 85	West Virginia Virginia	83 76	A H
87	Wake Forest	74	н
60 81	North Carolina Clemson	83 68	A H
68	Virginia	70	А
68	Georgetown	60	н
54	N C State	63	ACC
8-18	2.12 1968	2.69	
Maryland 66			
66 65	Penn State West Virginia	56 86	H A
67	South Carolina	79	А
63 87	Princeton Wake Forest	72 95	H A
99	George Washington	96	н
89 35	Marshall Miami (Fla)	80 92	A
69	Davidson	83	Ā
95 71	Wichita Wake Forest	83	A A A A A A H
69	N C State	93 85	Ä
67	South Carolina	69	H A
85 83	Duke Clemson	96 78	н
77	Virginia	78	н
87 81	North Carolina N.C. State	107 86	A H
91	West Virginia	84	н
83 68	Duke Navy	93 72	H A
78	Virginia	84	A
86 84	North Carolina Clemson	88 83	H A
83	Georgetown	78	A
71	South Carolina	92	ACC
13-13 Maryland	5-9 1969	-70	
Maryland 97	Buffalo	77 71	н
92 67	George Washington Princeton	75	A A
87	Wake Forest	104	н
68 54	South Carolina Army	10 1 69	н
94	Fordham	71	н
94 57	Delaware N C State	58 91	H A
96	Wake Forest	88	А
83 44	West Virginia South Carolina	76	H A
44 75	Clemson	55 63	A
73	Navy	57	н
97 52	Maine Duke	68 50	н
69	North Carolina	77	н
54 81	N C. State Georgetown	64 71	A H
69	Virginia	71	A
83 76	North Carolina	90 87	A
76 103	Duke Clemson	87 85	A H
78	West Virginia	83	A H
79	Virginia	71	
57	N C State	67	ACC



Len Elmore
All American
1973, 74

14-1	2 5-9 1970-7	71		
Maryla	nd			
86	Delaware	73	н	
109	Buffalo	70	н	
85	Lehigh	66	н	
72	Wake Forest	71	н	
70	South Carolina	96	A	
79	Georgetown	96	A	
80	Tampa	72	н	
11)	Miami (Fla.)	77	H	
99	Richmond	67	н	
81	N C State	83	н	
31	South Carolina	30	н	
56	Clemson	52	н	
69	George Washington	67	н	
88	Loyola (Md.)	69	А	
70	North Carolina	105	A	
61	N C State	71	A	
88	Duke	79	A	
63	Virginia	78	A	

67	Duke	70	н
76	North Carolina	100	н
56	Seton Hall	55	А
45	Clemson	51	А
81	West Virginia	83	Ĥ
66	Wake Forest	72	A
89	Virginia	84	H
00	Vigna	64	н
63	South Carolina	71	ACC
27-5	8-4 1971-	72	
Maryland	0.4 12/1-	/ 2	
100	Brown	83	н
118	George Washington	96	A
57	Virginia	78	Ä
79	Georgetown	46	н
86	Canisius	17	н
73	Loyola	60	A
102	Holy Cross	79	A
102	Western Kinitucky	67	Ĥ
90	St John's	69	н
83	N.C. State	70	н
61			
61 49	Clemson Wake Forest	63 46	A
85	Navy	60	A
82	Bullalo	58	н
72	North Carulina	92	A
66	N.C. state	65	А
77	Duke	58	н
85	Duquesne,	71	н
78	Long Island Univ	60	A
79	North Carolina	77	н
67	Clemson	57	н
76	Richmond	61	н
59	Du⊧e	68	A
64	Wake Forest	56	н
45	Virginia	42	н
54	Clemson	52	ACC
62	Virginia	57	ACC
64	North Carolina	73	ACC
		55	
67 71	St Joseph's		NIT
91	Syracuse	65	
	Jacksonville	77	NIT
100	Niagara	69	NIT
23-7	7-5 1972-	73	
Maryland			
127	Brown	82	н
82	Richmond	50	A
107	Carrisius	80	A
99	Georgetown	73	A
88	George Washington	79	Ĥ
90	Georgia Tech	55	н
90	Syracuse	76	н
76	Kent State	58	н
79	Clemson	75	A
93		75	Ĥ
	Virginia	74 87	
85	N C State		н
76	Novy	67	A
105	Wake Forest	76	н
100	Long Island	73	н
94	North Carolina	88	н
78	N C State	89	A
81	Duke	85	А
83	Fordham	72	A
93	Bultato	64	н
85	North Carolina	95	A
69	Clemson	66	н
81	Duquesne	71	A
96	Duke	68	н
60	Wake Forest	62	A
92	Virginia	81	Ā
77			ACC
	Clamaroo		
	Clemson Wales Eastern	61	
73	Wake Forest	65	ACC
73 74	Wake Forest N. C. State	65 76	ACC ACC
73	Wake Forest	65	ACC





225	0.2 1072.74			66	Princeton	59	н
23-5 Maryla	9-3 1973-74			111	Long Island	88	н
64	UCLA	65	A	82	George Washington	72	А
106	Eastern Kentucky	57	н	93	Wake Forest	96	А
115	Georgetown	83	н	87	N C. State	69	A
78 53	San Francisco	60	A	87	Navy	69	A
102	Santa Clara Holy Cross	32 75	Ĥ	77	Clemson	82	Ĥ
58	Boston College	37	Ĥ	93	North Carolina (ot)	95	A
96	Richmond	60	A	102		84	Ĥ
89	Clemson	60	н		N C State		
72	Wake Forest	59	A	69	Notre Dame	63	A
74	N.C. State	80	A	69	Virginia	66	Α
112 72	Fordham Navy	73 50	H A	102	Duke	91	н
86	Canisius	73	Ĥ	69	North Carolina	81	н
73	North Carolina	82	A	98	Clemson	89	Α
80	N C. State	86	H	72	Georgetown	63	А
104	Duke	83	н	67	Duke	69	А
88	Virginia	81	A	105	Wake Forest	91	н
92 91	George Washington North Carolina	71 80	A H	81	Virginia	73	н
56	Clemson	54	Ä	80	Duke (ot)	78	ACC
98	Duquesne	72	Ĥ	65	Virginia	73	ACC
64	Duke	61	A	0.5	ALIRINIA	73	ACC
77	Wake Forest	68	н	19-8	7-5 1976-77		
110	Virginia	75	н	Marylan			
85	Duke	66	ACC	79	Notre Dame (ot)	80	н
105 100	North Carolina N C. State	85 103	ACC ACC	86	Ball State	70	н
100	N C. State	103	ALL	49	Long Island	45	н
24.5	10-2 1974-75			58	Princeton	45	н
106	Richmond	81	н	80	East Carolina	69	н
99	Wake Forest	78	A	92	DePaul	74	н
99 104	Long Island	84	н	76	Appalachian St	74	н
113	Georgetown DePauw	71 49	A H	106	Bucknell	72	н
81	George Washington	67	A	84	Xavier	74	н
105	Georgia Tech	67	Ĥ	96	Syracuse	85	н
75	UCLA	81	H	90	Richmond	87	н
96	Appalachian State	50	н	85	Wake Forest (ot)	86	н
90 83	Notre Dame Duke	82	н	87	N.C. State	80	н
89	Wake Forest	77 73	н	62	Navy	54	NEU
103	N C. State	85	R	71	Clemson	93	A
87	Navy	73	A	68	North Carolina	71	Ĥ
82	Clemson	83	A	75	N C State	73	A
66	North Carolina	69	н	76		86	Ĥ
98 86	N C. State	97	A		George Washington		
65	Virginia Fordham	79 46	H	82	Virginia	67	н
104	Duke	80	Â	65	Duke (ot)	64	Α
96	North Carolina	74	Â	70	North Carolina	97	Α
7D	Virginia	51	A	84	Clemson	78	н
103	Duquesne	R2	Α	88	Pittsburgh	75	н
70 104	Clemson .	64	н	85	Duke	72	н
85	East Tennessee N.C. State	87 87	H ACC	61	Wake Forest	80	А
83	Creighton	79	NCAA	68	Virginia	77	А
83	Notre Dame	71	NCAA	72	N.C. State	82	ACC
82	Louisville	96	NCAA				
				15-13	3-9 1977-78		
22.0	7.6 1075 70			Marylan			
22-6	7-5 1975-76			95	Bucknell	62	н
Maryland				78	American	65	N
127	East Carolina	84	н	91	Georgetown	87	N
99	OePauw	42	н	89	Penn State	80	N
98	Richmond	71	A	130	East Carolina George Washington	106 101	H
122	Boston University	82	н	90	Long Island	64	Ĥ
93	Georgia Tech	65	н	99	Army	77	H
81	Fordham	56	н	91	Western Kentucky	78	н
70	UNC—Charlotte	60	н	65	Georgia Tech	63	н
104	Seton Hall	69	н	78	Duke	88	н
		00		75 82	Wake Forest N.C. State	84 88	A

74 90 71 73 64 81 64 86 70 91 70 109 69	Air Force Clemson North Carolina N C. State Notre Dame Virginia Nevada/Las Vegas North Carolina Clemson Pittsburgh (ot) Duke Wake Forest Virginia N C. State (3 ot) Duke	73 H 75 H 85 A 80 H 69 A 66 H 66 H 75 A 89 A 89 H 108 ACC 81 ACC	16 - 13 5 Maryland 49 St. Per 82 Lafayi 87 Long 74 Georg 76 Md. (f 75 Towsc 53 N.C. S 90 Chio (43 GEOP
19.1 Marylat 107 65 81 88 69 86 82 83 86 82 83 84 60 83 84 60 83 84 60 83 84 60 83 84 60 83 84 60 83 84 60 83 84 60 83 84 60 87 77 75 76 77 72	6-6 1978-79 ducknell Georgetown Air Force Nevada/Las Vegas Penn State Biscayne East Carolina N.C. State Canisus St. Joseph's (ot) Southern California George Washington Wake Forest N.C. State (2ot) Louisville Clemson North Carolina Navy Noth Carolina Ouke North Carolina Clemson Ouke Wake Forest Virginia Clemson North Carolina Clemson North Carolina Clemson North Carolina Clemson North Carolina Rhode (sland (dot) Ohio State	97 H 688 A 94 A 610 H 1103 H 1	57 UCLA 50 NOR1 40 DUKE 40 VIRG 62 CLEM 91 Canisi 51 Notre 50 William 63 GEOF 61 WAKI 77 DUKE 94 Hofsti 56 NOR1 66 CLEM 42 WAKI 38 N.C. 5 66 Richn 69 Georg
24-7 Maryia 82 71 113 72 113 115 185 185 195 83 842 95 83 101 70 81 95 61 81 95 61 82 63 101 72 85 63 82 82 63 82 63 82 82 63 82 82 63 82 82 63 82 82 63 82 82 63 82 82 63 82 82 82 83 82 84 82 84 85 84 85 85 85 85 85 85 85 85 85 85	d U.M.E.S. Penn State Georgetown Brown Catholic Georgia Tech Bucknell Miami (Dhio) Temple Georgia Tech Wake Forest N.C. State Pittsburgh Clemson North Carolina N.C. State Notre Dame Virginia Ouke North Carolina Clemson East Carolina Duke Boston East Carolina Duke Wake Forest Virginia Georgia Tech (ot) Clemson Duke Tennessee Georgetown	555 557 557 577 577 577 577 577	
21-1 Mary 86 95 83 109 67 82 66 114 74 69 66 14 74 69 66 81 70 69 72 60 54 72 63 94 76 56 85 60 81 64		64 H 65 H 73 A 75 H 55 A 89 H 57 H 66 H 65 H 65 H 66 H 67 A 55 A 70 H 66 H 67 A 55 A 70 H 80 H 72 A 53 ACCC 61 ACCC 62 ACCC 63 NCCAA 99 NCAA	31 31 An

6 - 1	3 5-9 1981-	82	
Mary	and		
49	St. Peter's	42	н
32	Lafayette	58	н
B7	Long Island	79	н
74	George Mason	62	н
76	Md. (Eastern Shore)	64	н
75	Towson State	59	н
53	N.C. STATE	74	А
90	Ohio University	64	н
43	GEORGIA TECH	45	н
57	UCLA	90	А
50	NORTH CAROLINA	66	н
40	DUKE	36	А
40	VIRGINIA (OT)	45	А
62	CLEM5ON	57	н
91	Canisius	73	н
51	Notre Dame	55	А
50	William & Mary	43	А
63	GEORGIA TECH	64	А
61	WAKE FOREST	56	н
77	DUKE	60	н
94	Hofstra	59	н
56	NORTH CAROLINA	59	А
66	CLEMSON	75	Α
42	WAKE FOREST	48	А
38	N.C. STATE	52	н
47	VIRGINIA (OT)	46	н
28	N.C. State	40	ACC
66	Richmond (NIT)	50	А
69	Georgia (NIT)	83	Α



Albert King All American 1979-80

— Statistical Leaders =

CAREER SCORING

2,058	Albert King	1977-81
2,015	John Lucas	1972-76
1,807	Tom McMillen	97 -74
1,607	Ernest Graham	1977-81
1,561	Greg Manning	1977-81
1,397	Gene Shue	1951-54
1,370	Will Hetzel	1967-70
1,300	Jay McMillen	1964-67
1.266	Bob Kessler	1953-56
1,235	Jim O'Brien	1970-73
1,219	Steve Sheppard	1974-76
1,198	Larry Gibson	1975-79
1,161	Mo Howard	1972-76
1,153	Buck Williams	1978-81
1,094	Gary Ward	1963-66
1,026	Brad Davis	1974-76
1,017	Len Elmore	1971-74
1,016	Lee Brawley	1949-52
1,007	Lawrence Boston	1975-78
987	Pete Johnson	1966-69
972	Bob O'Brien	1954-57
935	Al Bunge	1957-60
875	Jerry Greenspan	1960-63
861	Nick Davis	1954-57
868	Rod Horst	1967-70
854	Bruce Kelleher	1958-61

SINGLE SEASON REBOUNDING

412	Len Elmore	1973-74
363	Buck Williams	1980-81
351	Len Elmore	1971-72
336	Bob Kessler	1955-56
323	Buck Williams	1978-79
321	Tom Roy	1974-75
318	Will Hetzel	1968-69
306	Tom McMillen	1971-72
290	Len Elmore	1972-73
289	Al Bunge	1959-60
284	Tom McMillen	1972-73
279	Bob McDonald	1960-61
271	Gary Ward	1964-65
269	Tom McMillen	1973-74
265	Al Bunge	1957-58
263	Bob Kessler	1954-55
258	Rod Horst	1969-70
257	Larry Gibson	1978-79
253	Larry Gibson	1977-78
250	Bob Everett	1954-55
249	Lawrence Boston	1975-76
246	Steve Sheppard	1975-76
242	Buck Williams	1979-80
241	Al Bunge	1958-59
241	Gary Ward	1965-66
	,	

SINGLE SEASON SCORING

674	Albert King	1979-80
667	Tom McMillen	1971-72
654	Gene Shue	1953-54
616	Tom McMillen	1972-73
605	Will Hetzel	1968-69
564	John Lucas	1973-74
559	Albert King	1980-81
557	John Lucas	1975-76
524	Tom McMillen	1973-74
512	Jay McMillen	1964-65
508	Géne Shue	1952-53
499	Ernest Graham	1978-79
498	Jim O'Brien	1972-73
494	Steve Sheppard	1975-76
490	Bob Kessler	1955-56
487	Bob Kessler	1954-55
483	Ernest Graham	1979-80
482	Buck Williams	1980-81
471	Greg Manning	1979-80
469	John Lucas	1974-75
469	Gary Ward	1964-65
448	Ernest Graham	1980-81
444	Albert King	1978-79
442	Adrian Branch	1981-82
431	Owen Brown	1974-75
430	Larry Gibson	1978-79
430	Gary Ward	1965-66
428	Rod [´] Horst	1969-70
424	John Lucas	1972-73
423	Lawrence Boston	1977-78
422	Greg Manning	1980-81
416	Steve Sheppard	1974-75
4 4	Will Hetzel	1969-70
401	Charles McNeil	1958-59

COLE FIELD HOUSE RECORDS

Team Scoring:	4	by Maryland Freshmen vs Kings College Dec. 13, 1969
Field Goals:	62	
Individual Scoring:	48	by Tom Baxley vs Virginia Freshmen, 1961
	48	by Tom Baxley vs Bainbridge Prep, 1961
	48	by Tom McMillen vs Georgetown Freshmen, 1971
Field Goals:	21	by Tom McMillen vs Georgetown Freshmen, 1971
Rebounds:	31	by Tom McMillen vs West Virginia Freshmen, 1971

— Statistical Leaders Coached by Driesell _

Career Scoring 2058 King – Maryland 2032 F. Hetzel - Davidson 2015 Lucas - Maryland 1807 McMillen - Maryland 1693 Snyder - Davidson 1607 Graham - Maryland 1561 Manning - Maryland Knowles - Davidson 1344 Jarman - Davidson 1338 1235 O'Brien - Maryland Sheppard - Maryland 1219 Gibson - Maryland 1198 1191 Maloy - Davidson Howard - Maryland 1161 1153 B. Williams - Maryland 1067 Holland - Davidson 1026 B. Davis – Maryland 1017 Holland - Davidson 1017 Elmore - Maryland 1013 Huckel - Davidson 1007 Boston - Maryland Season Scoring 753 Snyder - Davidson 739 Maloy - Davidson 709 F. Hetzel – Davidson F. Hetzel - Davidson 6B9 674 King – Maryland 667 McMillen - Maryland 634 W. Hetzel - Maryland 616 McMillen - Maryland 564 Lucas - Maryland King - Maryland 559 Lucas - Maryland 557 Knowles - Davidson 542 536 Jarman - Davidson 525 Snyder - Davidson McMillen - Maryland 524 499 Graham - Maryland O'Brien - Maryland 49B 496 Knowles - Davidson 494 Sheppard - Maryland Graham – Maryland 4**R**3 4B2 B. Williams - Maryland 471 Manning - Maryland 469 Lucas - Maryland 469 Kroll - Davidson 454 Huckel - Davidson 452 Maloy - Davidson Single Game Scoring 53 F. Hetzel - Davidson F. Hetzel - Davidson 46

46 Snyder - Davidson Graham - Maryland 44 41 F. Hetzel - Davidson 40 Snyder - Davidson 39 Holland - Davidson Jarman - Davidson 39 39 Snyder - Davidson 39 Knowles - Davidson 3B King – Maryland Snyder (2) - Davidson 38 38 White - Maryland 38 O'Brien - Maryland 35 F. Hetzel - Davidson 35 Maloy - Davidson 35 McMillen - Maryland Lucas (2) - Maryland 34 33 Knowles - Davidson 33 Maloy - Davidson 33 W. Hetzel - Maryland 33 White - Maryland 33 McMillen (2) - Maryland 32 King – Maryland 32 Maloy - Davidson

32 McMillen (3) - Maryland 31 Graham – Maryland 31 E Hetzel - Davidson 31 Maloy (2) - Davidson 31 Lucas (2) - Maryland 30 King - Maryland 30 Jarman - Davidson Huckel - Davidson 30 30 Maloy (2) - Davidson 30 Yates - Maryland 30 Lucas - Maryland Career Rebounding 1094 F. Hetzel - Davidson Elmore - Maryland 1053 928 B. Williams - Maryland B95 Gibson - Marvland 859 McMillen - Maryland 804 Knowles - Davidson 768 Maloy - Davidson 758 Jarman - Davidson 715 King - Maryland 648 Snyder - Davidson Holland - Davidson 630 Boston - Maryland 629 586 Roy - Maryland Sheppard - Maryland 582 Season Rebounding 429 Maloy - Davidson 412 Elmore - Maryland 384 F. Hetzel - Davidson B. Williams - Maryland 363 359 F. Hetzel - Davidson 351 F. Hetzel - Davidson 351 Elmore - Maryland 339 Maloy - Davidson 323 Knowles ~ Davidson 323 B. Williams - Maryland Roy - Maryland 321 306 McMillen - Maryland 290 Elmore - Maryland 287 Cook - Davidson McMillen - Maryland 284 281 Jarman - Davidson 276 Knowles - Davidson Single Game Rebounding 27 F. Hetzel - Davidson 26 Elmore – Maryland 25 F. Hetzel - Davidson 24 Elmore (2) - Maryland 23 Knowles – Davidson 23 Maloy – Davidson B. Williams (2) - Maryland 22 Markee – Davidson 22 Snyder - Davidson 22 21 F. Hetzel - Davidson 21 Elmore (2) Maryland 21 Maloy - Davidson 21 M. Davis - Maryland 20 Knowles - Davidson Elmore (2) - Maryland 20 20 Roy – Maryland **Career** Assists 514 Lucas – Maryland Morley - Maryland 460 B. Davis - Maryland 431 Graham - Maryland 346 King – Maryland 304 271 Manning - Maryland Mosei – Davidson 244 241 Bodell – Maryland Howard - Maryland 219 215 O'Brien - Maryland

Career Scoring Average 25.7 F. Hetzel - Davidson 21.2 Snyder - Davidson McMillen - Maryland 20.5 Maloy - Davidson 20.2 Season Assists 178 Lucas - Marvland 165 B. Davis - Maryland 159 Lucas - Maryland 136 Graham - Maryland 135 Wiles - Maryland B. Davis - Maryland 134 132 B. Davis - Maryland Single Game Assists 12 Morley (2) - Maryland Lucas (2) - Maryland 12 12 Porac - Maryland Morley (3) - Maryland 11 11 B. Davis - Maryland Morley (3) - Maryland 10 Wiles - Maryland 10 Lucas - Maryland 10 B. Davis (2) - Maryland 10 Career Field Goal .Pct .615 B. Williams - Maryland .583 Manning – Maryland Boston - Maryland .576 .556 Snyder - Davidson McMillen - Maryland .555 F. Hetzel - Davidson .554 .551 Gibson - Maryland Howard - Maryland .547 Roy - Maryland .541 Youngdale - Davidson .531 Trimble - Maryland .531 Bodell - Maryland .527 Lucas - Maryland .525 .519 Holland - Davidson Knowles - Davidson .515 Maloy - Davidson .515 King - Maryland 515 Team Free Throw .Pct .762 Davidson 1965-66 .75B Maryland 1975-76 .757 Maryland 1974-75 .757 Davidson 1966-67 .751 Maryland 1981-82 Maryland 1973-74 .746 .746 Maryland 1971-72 Season Field Goal .Pct 647 B. Williams - Maryland Manning – Maryland Holland – Davidson .643 .631 Pittman - Maryland .611 .606 B. Williams - Maryland Roy – Maryland .606 .598 Bodell - Maryland Gibson - Maryland .598 Boston - Maryland .597 Gibson - Maryland .587 .5B5 McMillen – Marvland .583 B. Williams – Maryland B. Davis – Maryland Boston – Maryland 580 .580 F. Hetzel - Davidson .579 Howard – Maryland .572 Sheppard - Maryland .567 .566 Maloy – Davidson Snyder – Davidson .563 .558 Manning – Maryland

.552 Morley - Maryland Gibson - Maryland .551 .550 Manning - Maryland Season Free Throw .Pct .908 Manning - Maryland .871 Youngdale - Davidson Hunter - Maryland .863 .857 Manning - Maryland Manning - Maryland .852 844 O'Brien - Maryland .843 Moser - Davidson .839 Tillman - Maryland .837 Kroll - Davidson .836 Lucas - Maryland .833 Snyder - Davidson Moser - Davidson .833 .830 Evans - Davidson .829 O. Brown - Maryland .828 Howard - Maryland .821 Manning - Maryland .821 King – Maryland .820 B. Davis - Maryland .817 McMillen - Maryland .812 King - Maryland .806 Snyder - Davidson .803 F. Hetzel - Davidson .800 McMillen - Maryland Career Free Throw .Pct .858 Manning - Maryland .849 Kroll - Davidson .B25 Moser -- Davidson .816 Beerman - Davidson .814 Evans – Davidson Snyder - Davidson .807 O'Brien - Maryland .803 .799 McMillen - Maryland Morley - Maryland .791 .789 F. Hetzel - Davidson .778 Lucas - Maryland .777 Youngdale - Davidson .775 King - Maryland .764 Howard - Maryland Team Field Goal .Pct .551 Maryland 1979-80 2nd in Nation .547 Maryland 1974-75 NCAA Record .543 Davidson 1963-64 NCAA Record .537 Maryland 1975-76 Led Nation 532 Maryland 1980-B1 Maryland 1972-73 2nd .520 in Nation Maryland 1976-77 .516 .512 Davidson 1965-66 2nd in Nation

.553

.553

.553

King – Maryland

Howard - Maryland

Youngdale - Maryland

- .510 Maryland 1973-74 7th in Nation .509 Davidson 1964-65 2nd inNation
- .509 Maryland 1977-78

.556

.555

.555

.554

Knowles – Davidson

Snyder – Davidson

O'Brien - Maryland

Gibson - Maryland





.

ALBERT KING (81) 1st Round 10th Pick New Jersey Nets



LEN ELMORE (74) 1st Round 13th Pick Washington Bullets Present - Milwaukee Bucks



BRAD DAVIS (77) 1st Round 15th Pick Los Angeles Lakers Present - Dallas Mavericks



BARRY YATES (71) 8th Round Pick Philadelphia 76'ers



STEVE SHEPPARD (77) 2nd Round Pick Chicago Bulls



ERNEST GRAHAM (81) 3rd Round Pick Philadelphia 76'ers



JIM O'BRIEN (73) 3rd Round Pick Portland Trailblazers



OWEN BROWN (75) 9th Round Pick Phoenix Suns



BOB BODELL (73) 10th Round Pick Seattle Supersonics



HOWARD WHITE (73) 14th Round Pick Capital Bullets

To The Pro Ranks —



JOHN LUCAS (76) 1st Round 1st Pick Houston Rockets



BUCK WILLIAMS (81) 1st Round 3rd Pick New Jersey Nets



TOM McMILLEN (74) 1st Round 9th Pick Buffalo Braves Present - Atlanta Hawks



TOM ROY (75) 3rd Round Pick Portland Trailblazers



MO HOWARD (75) 2nd Round Pick Cleveland Cavaliers



LARRY GIBSON (79) 3rd Round Pick Milwaukee Bucks Present - Italy



LAWRENCE BOSTON (78) 4th Round Pick Washington Bullets




GREG MANNING (81) 7th Round Pick Denver Nuggets



Charles Pittman Third Round Pick Phoenix Suns

Former Terrapin Greats



LEN ELMORE

On Coach Driesell:

"Overall I think in the three years we played basketball we were never underprepared for any particular game. We were never lacking for direction and knew what was expected of us as a team and as indivuals."

"In my game, Coach taught me to recognize my strengths and accentuate them and helped me to realize my weaknesses and work to develop them into strengths. He was and is a prime motivator."

On the ACC:

"One thing that sticks out in my mind is the degree of competitiveness within the league. Not that other leagues aren't competitive, but in the ACC basketball is almost a religion. People seemed a bit more fervent in the belief of their team. The intensity was unreal."

On Maryland

"I couldn't have been happier with my choice. Maryland is very much a cosmopolitan school. It is in close proximity to our seat of government and the entertainment and cultural offerings of the city are unsurpassed."

GREG MANNING

On Maryland's Location:

"I think that there is something very special that College Park offers to its students, that being the certain special people that have dual careers such as teaching here at the University and working at the same time in a variety of fields in government and corporate enterprises. So what you get is an education that goes beyond the textbooks.


On Coach Driesell:

"He was not only a coach on the floor but a man who cared about what you did when you left Maryland. He was not only concerned with your basketball career but with your career after the playing days ended.—As far as on the court goes, I can't remember any point in any game that we weren't prepared for ... never did I feel a situation presented itself that we, as a team, couldn't handle."

On the ACC:

"The best league in the country, by far.!"





BUCK WILLIAMS

On Playing in Cole Field House:

"You've got 14,500 people screaming down your throat . . . and here you are, a country boy or a city boy . . . it's unreal and you've never been in a situation of that sort. It's very tough to get used to being there but I wouldn't trade it for the world."

On Playing in the ACC:

"Playing in the ACC really brings the best out in all players, because each night you know you will be playing against some of the toughest players in the country. So it really makes you dig deep within yourself. You go out and you jump higher than you've ever jumped before . . . you run faster than you've ever run before. I think the ACC is the greatest league in the whole world."

On Maryland:

"I think the University of Maryland made the difference (in me) in expanding and developing my game as well as my overall education. I came to a great University which exposed me to different areas of education as well as basketball. I felt we had the best basketball program in the country as well as one of the finest coaches in Lefty Driesell."

Talk About Maryland

TOM McMILLEN

On Coach Driesell:

"Coach Driesell is a very tough thorough coach who tries to cover every phase of the game of basketball from the fundamentals to the motivation. Everything that revolves around you as a student athlete, he tries to cover and that's very important."

"The greatest thing that Coach has going for him is his enthusiasm and great feeling toward victory. I think very few people have his dedication and willingness to sacrifice . . . and that's what makes him a great coach."

On Maryland — its Campus, its People, its Opportunities:

"In coming to Maryland from a small town, I was thrust into a vibrant, active place — a place where thousands of students and faculty and people intermingle everyday. Size, people can sometimes criticize, but size also means diversity and diversity means that you have a chance to get what you want and that's an important factor in a University."





ALBERT KING

On Coach Driesell:

"Playing for Coach Driesell was a great experience. He's a fun-loving man, but then again, he could be a discipline man. And that's what everyone needs — discipline . . . not only for basketball but for life itself. He really gets you up for every game."

Preparation for the Pros:

"The offense was set as a pro-set. We passed the ball, ran the fast break, played man to man defense. This is something you have to do to prepare yourself to play in the pro ranks and something to be very conscious of when you're selecting a school."

Upon Leaving MD:

"Something I'll really miss is just the closeness. I'm sure it sounds a little corny, but it's something that I found personally to be true — that Maryland was just a great experience for the whole team."

DUTCH MORLEY

On Coach Driesell:


"Playing basketball at the University of Maryland under Coach Driesell is something that I will never forget. He is an intense individual who is involved in each person as an individual as well as a basketball player."

On Maryland:

"Knowing that I planned to stay in the Washington area following graduation, Maryland became the logical choice of school — a choice I'm glad I made and wouldn't change if I had to do it again. Attending the University gave me the opportunity to meet many prominent people while also taking part in a basketball program that ranks among the best in the nation."

Playing in Cole:

"The emotions surrounding the basketball program and every basketball game is incredible. The 14,500 fans that packed Cole Field House for nearly every home game was an experience I'll never forget."



= Terrapin Award Winners =

1969-70

- Alvin Aubinoe Greatest Career Contribution Will Hetzel
- Best Free Throw Shooter Will Hetzel Best Defensive Player Sparky Still
- Best Rebounder Rod Horst
- Most Valuable Player Rod Horst

1970-71

- Alvin Aubinoe Greatest Career Contribution Jay Flowers
- Best Defensive Player Sparky Still
- Best Free Throw Shooter Jim O'Brien
- Best Rebounder Barry Yates
- Most Valuable Player Barry Yates





McMillen

Hohn

1971-72

- Avis Special Service Award Charlie Blank
- Most Valuable Player Len Elmore & Tom McMillen Seidenspinner Award for Outstanding Senior —
- Charlie Blank
- Most Team Spirit Howard White
- Most Improved Player Darrell Brown
- Academic All-American Tom McMillen Alvin Aubinoe Greatest Career Contribution . Charlie Blank
- Best Free Throw Shooter Tom McMillen
- All ACC Len Elmore & Tom McMillen

All NIT - Tom McMillen, Len Elmore and Bob Bodell

- Best Defensive Player Bob Bodell All ACC Tournament Tom McMillen, Len Elmore and Jim O'Brien
- Best Rebounder Len Elmore
- Most Valuable Player in NIT Tom McMillen





Hetzel

1972-73

- Best Team Spirit Bill Hahn
- Leo G. Hershberger Rookie All-American John Lucas
- Best Free Throw Shooter Jim O'Brien
- Best Defensive Player Len Elmore
- Best Rebounder Len Elmore
- All ACC Tournament Tom McMillen, John Lucas, Jim O'Brien
- Most Improved Player John Lucas
- All ACC Tom McMillen, Len Elmore
- Alvin Aubinoe Greatest Contribution Jim O'Brien
- Coaches Award for Greatest Team Contribution -Tom McMillen
- Most Valuable Player Len Elmore
- Special Award (for 88 consecutive varsity games) -Bob Bodell
- Avis Special Service to Team Award Bill Hahn





O'Brien

1973-74

- All-American Len Elmore, Tom McMillen, John Lucas
- Best Free Throw Shooter Maurice "Mo" Howard Best Rebounder — Len Elmore
- Best Defensive Player --- Tom Roy
- Coaches Award Improvement From One Season To Next — Owen Brown
- Alvin Aubinoe Greatest Career Contribution Tom McMillen
- Outstanding Senior Award Len Elmore
- All ACC Len Elmore, John Lucas (First Team) Tom McMillen (Second Team)
- All ACC Tournament Maurice "Mo" Howard, John Lucas, Tom McMillen, (First Team); Owen Brown, Len Elmore (Second Team)
- AP All-American Tom McMillen, John Lucas
- Fastbreakers Special Award Charles Driesell

1974-75

Most Valuable Senior — Owen Brown and Tom Roy Alvin Aubinoe Greatest Career Contribution Award

- Bill Hahn ACC Coach of the Year - Coach Driesell
- All-American UPI First Team John Lucas
- Best Free Throw Shooter John Lucas
- Best Rebounder Tom Roy
- Outstanding Defensive Player Maurice "Mo" Howard
- All ACC Tournament Maurice "Mo" Howard
- All ACC Maurice "Mo" Howard

Yates

= Terrapin Award Winners

1975-76

Best Free Throw Shooter — James Tillman Best Defensive Player — Maurice "Mo" Howard Chris Patton Outstanding Rebounder Award — Lawrence Boston Alvin Aubinoe Greatest Career Contribution Award — John Lucas First Team UPI and AP All-American — John Lucas Owen Brown Most Valuable Player Award — Maurice "Mo" Howard First Team All-ACC — John Lucas Total Performance for Overall Excellence and Consistency — Steve Sheppard Most Assists — Brad Davis All ACC Tournament — Brad Davis

1976-77

All ACC — Brad Davis (2nd team) Best Free Throw Shooter — Mark Crawford Outstanding Defensive Player — Lawrence Boston Chris Patton Best Rebounder — Larry Gibson Alvin Aubinoe Greatest Career Contribution Award — John Pavlos (Manager) Outstanding Academic Award — Eric Shrader

Most Assists — Brad Davis Owen Brown Most Outstanding Senior Award —

Steve Sheppard

Overall Performance Award — Larry Gibson





Roy

1977-78

All-ACC Tournament — Lawrence Boston, Larry Gibson (2nd Team)

- Best Free Throw Shooter Jo Jo Hunter
- Outstanding Academic Award Eric Shrader

Overall Performance Award — Larry Gibson

Most Assists — Greg Manning

Alvin Aubinoe Greatest Career Contribution Award — Lawrence Boston

Outstanding Defensive Player — Lawrence Boston Chris Patton Best Rebounder Award — Larry Gibson Owen Brown Most Outstanding Senior Award — Lawrence Boston

Lawrence Boston

1978-79

All-ACC — Larry Gibson (2nd team) All-ACC Tournament — Larry Gibson (2nd team)





Lucas

Howard

ACC Rookie-of-the-Year — Buck Williams

- Honorable Mention All-American Larry Gibson, Albert King
- ACC Leading Rebounder Buck Williams

Best Free Throw Shooter — Greg Manning

- Phi Beta Kappa Eric Shrader
- Most Assists Dutch Morley
- Alvin Aubinoe Greatest Career Contribution Larry Gibson
- Outstanding Defensive Player Buck Williams
- Owen Brown Most Outstanding Senior Award Larry Gibson
- Scoring Record for One Game Ernest Graham
- East-West All-Star Game Larry Gibson
- Aloha Classic Larry Gibson

1979-80

- ACC Player of the Year Albert King
- Associated Press First Team All-American Albert King
- United Press International Second Team All-American — Albert King
- Honorable Mention All-American Buck Williams All-ACC Second Team — Buck Williams and Greg Manning
- Everett N. Case ACC Tournament M.V.P. Albert King
- ACC All-Tournament First Team Albert King and Greg Manning
- ACC Áll-Tournament Second Team Buck Williams and Ernest Graham

Academic All-ACC First Team - Greg Manning

ACC Coach of the Year - Charles G. Driesell

District III Coach of the Year - Charles G. Driesell

1979 Maryland Invitational Tournament M.V.P. — Albert King







Boston

Sheppord

Dovis

= Terrapin Award Winners =

1979-80 (contd.)

- U.S. Basketball Writers Association All-Districts First Team — Albert King
- Best Free Throw Shooter Greg Manning
- Outstanding Academic Award David Henderson
- Outstanding Defensive Player Reggie Jackson
- Chris Patton Best Rebounder Buck Williams
- Competitive Spirit and Most Unselfish Contribution to Team — Dutch Morley
- Owen Brown Most Valuable Player Award Albert King
- Alvin Aubinoe Greatest Career Contribution John Bilney
- Most Improved Player Taylor Baldwin
- Most Assists Ernest Graham
- Kirin World Cup M.V.P. Ernest Graham

1980-81

- The Sporting News First Team All-American Albert King
- United Press International All-American (Second Team) Albert King
- Associated Press All-American (Honorable Mention) — Albert King, Buck Williams and Greg Manning
- Basketball Weekly Second Team All-American Buck Williams
- Basketball Writers All-District Team Albert King and Buck Williams
- All-ACC Second Team Albert King and Buck Williams
- All-ACC Tournament Team Albert King and Buck

Williams (First Team) Ernest Graham (Second Team)

- CoSIDA District III All-Academic Team Greg Manning
- Most Valuable Player, Carrier Classic Greg Manning
- All-Tournament Team, Carrier Classic Greg Manning, Albert King and Buck Williams
- Most Valuable Player, Maryland Invitational Albert King
- All-Tournament Team, Maryland Invitational Albert King, Dutch Morley, Ernest Graham and Buck Williams
- Voted to Pizza Hut All-Star Game (eight man east squad) Albert King
- Selected for Aloha Člassic Albert King, Ernest Graham
- Most Assists Award Ernest Graham
- Outstanding Free Throw Shooting Award Greg Manning
- Most Improved Player Award Steve Rivers
- Chris Patton Rebounding Award Buck Williams
- Outstanding Defensive Player Award Buck Williams
- Competitive Spirit and Most Unselfish Contribution Award — Charles Pittman
- Outstanding Academic Award Greg Manning .
- Owen Brown MVP Award Albert King and Buck Williams
- Alvin Aubinoe Greatest Career Contribution Award — Albert King

١



King



Graham



Manning



Williams

Most Assists Award — Dutch Morley Outstanding Free Throw Shooting Award — Dutch Morley
Most Improved Player Award — Charles Pittman
Chris Patton Rebounding Award — Herman Veal
Competitive Spirit and Most Unselfish Contribution Award — Herman Veal
Outstanding Academic Award — Jeff Adkins
Owen Brown MVP Award — Adrian Branch
Outstanding Defensive Player Award — Jeff Adkins
Alvin C. Aubinoe Greatest Career Contribution Award — Dutch Morley
Basketball Weekly 1982 Frechman All-American - 2nd Team — Adrian Branch
Basketball Weekly 1982 Freshman All-American - Honorable Mention — Jeff
Adkins



Morley

М

1981 - 82

'82-83 Opponents

10

ĩ



Location: University Park, Pennsylvania Nickname: Nittany Lions Home Court: Rec. Hall (7,200) Head Coach: Dick Harter (Pennsylvania '53)

Record at School: 62-50, 4 years Overall Record: 279-184, 17 years 1981-82 Record: 15-12

- Returning Lettermen: Dwight Gibson, 6'0'', 5.6; Wally Choice, 6'5'', 1.9; Brian Dean, 6'0'', Jim Forjan, 6'0'', 2.3; Craig Collins, 6'3'', 3.6; Tom McCluskey, 6'7''; Dick Mumma, 6'11'', 3.6; Rich Fetter, 6'7'', 8.6; David Griffin, 6'6'', 5.8; Mike Lang, 6'9'', 10.1.
- Top Newcomers: Alex Agudio, 6'3''; Vince Garlick, 6'1''; Terry Graves, 6'7''; Matt Moser, 6'8''.
- Lettermen Lost: Mike Edelman, 6'2'', 9.0; Craig Buffie, 6'3'', 3.6. Conference: Atlantic 10

Colors: Blue and White



Dick Harter Head Coach Mike Long

Sports Information Director: Dave Baker Office Phone: (814) 865-1757 Home Phone: (814) 237-8619 Series Record: 7-5 Maryland

Maryland

Eastern Shore

December 1 8:00 P.M. College Park, Maryland Cole Field House



Location: Princess Anne, Maryland Nickname: Hawks Home Court: Tawes Gymnasium (3,000) Head Coach: Kirkland Hall Record at School: 51-71 Overoll Record: 51-71 1981-82 Record: 6-20

- Returning Lettermen: Al Faulks, 6'1", 17.1; Allen Dovenport, 6'4", 11.5; Larry Farrare, 6'4", 9.7; Robert Boney, 6'5", 6.8; Glenn Winbush, 6'5", 5.5; Gerald Best, 6'1", 7.3; Mike Morrison, 6'6", 2.1.
- Top Newcomers: Michael Ewing, 6'4''; Donald Laird, 6'7'', Ricky Alston, 6'3''; Benji Lewis, 6'0''; John Moorman, 6'7''.

Lettermen Lost: Marlowe Barkley, 6'6'', 16.8.

Conference: MEAC (Mid-Eastern Athletic Conference)

Colors: Maroon and Gray





Kirkland Hill Head Coach Alon Faulks Guard

Sports Informat Cotton	ion Director: Craig
Office Phone: (Ext. 591)	(301) 651-2200
Home Phone: Series Record:	(301) 549-1860 3-0 Maryland



December 4 8:00 P.M. Buffalo, New York



Location: Buffalo, New York Nickname: Golden Griffins Home Court: Buffalo Memorial Auditorium (17,900)

Head Cooch: Nicholas Macarchuk (Fairfield University '62)

Record at School: 62-70, 6 years Overall Record: 62-70, 6 years 1981-82 Record: 19-8

- Returning Lettermen: Ray Hall, 6'3'', 16.8; Lee Stringfellow, 6'9'', 10.6; Mike Smrek, 7'0'', 2.5; Ed Becton, 6'8'', 1.2; Mark Rzemek, 6'7'', 6.2; Bryan Carver, 6'6'', 4.6; Mike Trivisono, 5'10'', 5.6; Gregg Martinsen, 6'5'', 3.2; Robert Turner, 6'3'', 9.4.
- Top Newcomers: Derek Sharp, 6'1''; Derrick Russel, 6'7''.

Lettermen Lost: Phil Seymore, 6'4'', 17.5.

Conference: ECAC-North **Colors:** Blue and Gold





Ray Hall

Sports Informat	tion Director:	John		
Maddock				
Office Phone:	(716) 883-7	000		
Home Phone:	(716) 886-7	475		
Series Record:	5-0 Marylar	nd		

Saint Joseph's December 8 8:00 P.M. College Park, Maryland Cole Field House



Location: Philadelphia, PA Nickname: Hawks Home Court: Alumni Memorial Fieldhouse (2,500), Univ. of Pennsylvania Palestra (9,000) Head Coach: Jim Boyle (St. Joseph's '64)

Record at School: 25-5, 1 year Overall Record: 25-5, 1 year 1981-82 Record: 25-5

- Returning Lettermen: Tony Costner, 6'10'', 14.5; Lonnie McFarlan, 6'5'', 14.3; Bob Lojewski, 6'7'', 9.4; Bill Mitchell, 6'0'', 1.4; Kevin Springman, 6'9'', 2.0; Tony DiCaro, 6'5'', 1.2; Joe Barton, 6'4'', 0.8.
- Top Newcomers: Maurice Martin, 6'5''; Geoff Arnold, 6'1''; Wayne Williams, 6'3''; Dave Slattery, 6'7''; Steve Lojewski, 6'5''; Glenn Welton, 6'2''.
- Lettermen Lost: Bryan Warrick, 6'5'', 14.9; Jeffery Clark, 6'2'', 8.3; Mark Dearborn, 6'6'', 6.2; Bill Healy, 6'3'', 0.7; Kevin Van Osten, 6'0'', 0.5.
- Conference: Atlantic 10 Conference

Colors: Crimson and Gray





Jim Boyle Head Coach **Tony Costner**

Sports Information Director:Andy
DaughertyOffice Phone:(215)879-7447Home Phone:(215)352-1184Series Record:3-0Maryland

Duquesne

December 11 8:00 P.M. College Park, Maryland Cole Field House



Location: Pittsburgh, PA Nickname: Dukes Home Court: Civic Arena (16,-000) Head Coach: Jim Satalin (St. Bonaventure '69)

Bonaventure '69) Record at School: 0-0, 1st year Overall Record: 156-93, 9 years

- 1981-82 Record: 11-16
- Returning Lettermen: Joey Myers, 6'8'', 8.4; Terry Teachout, 6'1'', 7.0; Andy Sisinni, 6'2'', 2.2; Bill Searles, 6'6'', 7.7; Pat Farrell, 6'3'', 2.6; Tony Long, 6'2'', 1.7; Dave Udanis, 6'11'', (redshirt); John Farrell, 6'2'', 0.2; Derrick Eaglin, 6'5'', 0.8.
- Top Newcomers: Fitzgerald Bobo, 6'5''; Rick Suder, 6'4''; Dwayne Rawls, 6'6''; Emmett Sellers, 6'3''.
- Lettermen Lost: Bruce Atkins, 6'7'', 16.1; Tom Cvitkovic, 6'3'', 3.6; Barnett Harris, 6'7'', 7.6; Rod Scott, 6'4'', 7.3; Darryl Shepherd, 6'5'', 7.0.

Conference: Eastern Athletic Association

Colors: Red and Blue





Joey Myers

Jim Satalin Head Cooch

Sports Information Director: Nellie King
Office Phone: (412) 434-6564
Home Phone: (412) 341-9062
Series Record: 4-0 Maryland



December 14 8:00 P.M. College Park, Maryland Cole Field House



Locotion: Towson, Maryland Nickname: Tigers

- Home Court: Towson Center (5,200)
- Head Coach: Vince Angotti (Lock Haven '61)
- Record ot School: 224-157, 15 years

Overall Record: 224-157, 15 years 1981-82: 10-17

- Returning Lettermen: Mark Cooley, 6'5'', 9.6; Donald Leslie, 6'2'', 8.5; Donald Jones, 6'9'', 7.6; Rica Page, 6'0'', 4.3; Greg Mc-Clinton, 6'7'', 1.6; Tom Speicher, 6'5'', 2.7; Dereck Hendricks, 6'9'', 1.9; Glenn Dieter, 6'7'', 2.5.
- Top Newcomers: Steffan Bunsavage, 6'8''; Kenny Gorham, 6'3''; Tom Kay, 6'2''; James Bruce, 5'10''; Ricky Jackson, 5'10''.
- Lettermen Lost: Tony Odrick, 6'5'', 17.9; Wendell Henry, 6'4'', 9.9; Jeff Brown, 6'5'', 1.4.
- Conference: East Coast Conference (East)

Colors: Gold, Black, and White





Vince Angotti Ma Head Cooch F

Mark Cooley Forward

Sports Informat Schlehr	ion Director:	Peter
Office Phone:	(301) 321-2	232
Home Phone:	(301) 838-9	221
Series Record:	I-0 Marylan	d



December 23 8:00 P.M. College Park, Maryland Cole Field House



- Location: Los Angeles, California Nicknome: Bruins Home Court: Pauley Pavillion (12,800)
- Head Coach: Larry Farmer (UCLA '73)
- Record at School: 21-6, 1 year Overall Record: 21-6, 1 year
- 1981-82 Record 21-6
- Returning Lettermen: Kenny Fields, 6'7'', 13.9; Rod Foster, 6'1'', 10.3; Darren Daye, 6'7'/2'', 8.0; Ralph Jackson, 6'2'', 7.3; Michael Holton, 6'4'', 7.3; Stuart Gray, 7'0'', 4.9; Nigel Miguel, 6'5'', 1.5; Brad Wright, 6'10'', 1.9; Gary Maloncon, 4'8'', 1.3; Randy Arrillaga, 6'1'', 0.0.
- Top Newcomers: Montel Hatcher, 6'1".
- Lettermen Lost: Mike Sanders, 6'6'', 14.4; Tony Anderson, 6'6'', 2.7; Dean Sears, 6'7 ¹/₂'', 2.0; Mark Eaton, 7'3'', 1.3. Conference: Pacific 10
- Colors: Navy Blue and Gold





Rod Foster

Larry Farmer Head Coach

Sports Information Director:Gary
RauschOffice Phone:(213)206-6831Home Phone:(213)425-6586Series Record:3-0UCLA

American

January 3 8:00 P.M. College Park, Maryland Cole Field House



Location: Washington, D.C. Nickname: Eagles Home Court: Fort Myer (2,700) Head Coach: Ed Tapscott (Tufts '75) Record at School: 0-0, 1st year Overall Record: 0-0, 1st year 1981-82 Record: 21-9 Returning Lettermen: Mark Nickens, 6'5", 19.2; Ed Sloane, 6'3", 16.8; Gordon Austin, S'11", 13.2; Juan Jones, 6'6", 8.8; Fernando Aunon, 6'7", 6.7; Andre Adams, 6'8", 4.4; Jim Lutz, 6'6", 2.1; David Ridley, 6'5", 2.4; Jay Samonsky, 5'11", 1.9; Joe Daniels, 6' 3", 1.5; Steve Nesmith, 6'5", 2.3.

Top Newcomers: Darnell Swinton, 5'10''; Michael Wade, 6'3"'; Phil Williams, 6'7''.

Lettermen Lost: None

Conference: East Coast Conference

Colors: Red, White and Blue





Mark Nickens

Ed Tapscott Head Coach

Sports Information Director: Terry Carnwell Office Phane: (202) 686-2562 Home Phane: (703) 255-2046 Series Record: 2-1 Maryland



January 5 8:00 P.M.

College Park, Maryland Cole Field House



Location: Williamsburg, Virginia Nickname: Indians, Tribe

Home Court: William & Mary Hall (10,000)

Head Coach: Bruce Parkhill (Lock Haven State '71)

Record at School: 69-66, 6 years Overall Record: 69-66, 6 years

1981-82 Record: 16-12

Returning Lettermen: Keith Cieplicki, 6'4'', 12.6; Michael Strayhorn, 6'5'', 11.7; Tony Traver, 6'2'', 7.0; Matt Brooks, 6'8'', 1.1; Rich Cooper, 6'1'', 1.1; Brant Weidner, 6'9'', 8.0; Kevin Richardson, 6'6'', 6.0; Gary Bland, 6'6'', 3.2; Herb Harris, 6'7'', 3.5; Tom Lamb, 6'2'', 2.2.

Top Newcomers: Mike Bracken, 6'7''; Scott Coval, 6'1''.

Lettermen Lost: Dale Moats, 6'6", 2.8; Billy Barnes, 6'4", 8.7; Ken Bowen, 6'9", 6.0. Conference: ECAC

Colors: Green, Gald, Silver



Bruce Parkhill Head Coach

Sports Information Director:Bob
SheeranOffice Phone:(804)229-3111Home Phone:(804)565-0550Series Record:18-8Maryland

Virginia

January 8 9:00 P.M. College Park, Maryland **Cole Field House** March 6 2:00 P.M. Charlottesville, Virginia



Locotion: Charlottesville, Va. Nickname: Cavaliers, Wahoos Home Court: University Hall (9.000)Heod Coach: Terry Holland (Davidson '64)

- Record at School: 164-78, 8 years Overall Record: 256-121, 13 years
- 1981-82 Record: 30-4
- Returning Lettermen: Ralph Sampson, 7'4", 15.8; Othell Wilson, 6'0", 11.4; Craig Robinson, 6'8", 9.7; Jim Miller, 6'8", 8.0; Tim Mullen, 6'5", 7.3; Ricky Stokes, S'10", 4.0; Kenton Edelin, 6'7", 3.6; Kenny Johnson, 6'0", 2.5; Dan Merrifield, 6'2", 1.6; Doug Newburg, 6'2", 0.6.
- Top Newcomers: Rick Carlisle, 6'5''; Kenny Lambiotte, 6'4''; Wingo Smith, 6'9''.
- Lettermen Lost: Jeff Jones, 6'4", 8.2; Dean Carpenter, 6'9", 1.8. Conference: Atlantic Coast Con-
- ference Colors: Orange and Blue





Ralph Sampson

Sports Elgi	Informot	ion Dire	ector:	Doug
Office	Phone:	(804)	924-3	011
Home	Phone:	(804)	973-6	969
Series	Record:	74-41	Mary	a nd

North

Carolina

January 12 7:00 P.M. Chapel Hill, North Carolina February 16 8:00 P.M. College Park, Maryland Cole Field House



Location: Chapel Hill, North Carolina Nicknome: Tar Heels

Home Court: Carmichael Auditorium (10,000)

Head Coach: Dean Smith (Kansas '53)

Record at School: 468-145, 21 years

Overall Record: 468-145, 21 years 1981-82 Record: 32-2

- Returning Lettermen: Jim Brad-dock, 6'2'', 1.9; John Brownlee, 6'10'', 0.7; Matt Doherty, 6'8'', 9.3; Cecil Exum, 6'6'', 1.1; Michael Jordan, 6'5'', 13.5; Timo Makkonen, 6'11'', 0.7; Sam Perkins, 6'0'' 14 23. Parkanene 6'7' 6'9'', 14.3; Buzz Peterson, 6'3'', 1.2; Lynwood Robinson, 6'1'', 1.1.
- Top Newcomers: Brod Daugherty, 6'11''; Steve Hale, 6'3''; Curtis Hunter, 6'4''.
- Lettermen Lost: Jimmy Black, 6' 3", 7.6; Jeb Barlow, 6'8", 1.0; Chris Brust, 6'9", 1.7; James Worthy, 6'9", 15.6.

Conference: Atlantic Coast Colors: Carolina Blue and White





Som Perkins Head Coach

Sports Informe	stion Di	ector:	Rick
Office Phone:	(919)	962-2	123
Home Phone:	(919)	929-2	721
Series Record: lina	74-32	North	Caro-

Duke

January 15 8:00 P.M. College Park, Maryland **Cole Field House** February 12 1:00 P.M. Durham, North Carolina



Locotion: Durham, North Carolina Nickname: Blue Devils

- Home Court: Cameron Indoor Stadium (8,564)
- Head Coach: Mike Krzyzewski (Army '69)

Record at School: 27-30, 2 years Overoll Record: 100-89, 7 years 1981-82 Record: 10-17

- Returning Lettermen: Todd Anderson, 6'9'', 3.2; Jay Bryan, 6'8'', 1.6; Tom Emma, 6'2'', 8.3; Chip Engelland, 6'4'', 15.2; Doug Mc-Neely, 6'5'', 4.6; Danny Meagher, 6'7'', 4.2; Mike Tissaw, 6'8'', 2.8; Greg Wendt, 6'6'', 3.6.
- Top Newcomers: Johnny Dawkins, 6'2''; Mark Alarie, 6'8''; David Henderson, 6'5''; Jay Bilas, 6'8''; Bill Jackman, 6'8'/2''; Weldon Williams, 6'6''.
- Lettermen Lost: Vince Taylor, 6'5", 20.3; Allen Williams, 6'8", 4.1. Conference: Atlantic Coast Conference

Colors: Blue and White



Mike Krzyzewski Head Coach

Chip Engelland

Sports Information Director: Tom Mickle			
Office Phone:	(919) 684-2633		
Home Phone:	(919) 489-5275		
Series Record:	59-43 Duke		

Clemson

January 19 7:30 P.M. Clemson, South Carolina February 20 2:00 P.M. College Park, Maryland Cole Field House



Location: Clemson, South Carolina

Nickname: Tigers

Home Court: Littlejohn Coliseum (10 790)

Head Coach: Bill Foster (Carson Newman '58)

Record at School: 131-72, 7 years Overall Record: 328-142, 17 years 1981-82 Record: 14-14

- 1y01-32 Kecora: 14-14 Returning Lettermen: Vincent Ham-ilten, 6'4", 15.0; Fred Gilliam, 6'8", 10.7; David Shaffer, 6'7", 5.4; Marc Campbell, 6'2", 4.4; Mike Eppley, 6'2", 4.3; Milan Belich, 6'1'', 2.5.
- Top Newcomers: Ed Bleynat, 6' 10"; Anthony Jenkins, 6'7"; Glen McCants, 6'8''; Chris Michaels, 6'5''; Kenny Richardson, 6'4''; Pat Suttle, 6'7''; Warren Wallace, 6'2'
- Lettermen Lost: Horace Wyatt, 6'10", 11.0; Joe Ward, 6'5", 6.0; Bill Ross, 6'10", 5.6; Chris Dodds, 6'1", 3.9; Marvin Key, 6'2", 1.7. Conference: Atlantic Coast Con-

ference Colors: Orange & Purple

Notre

Dame

January 22 2:30 P.M. College Park, Maryland **Cole Field House**



Location: South Bend, Indiana Nickname: Fighting Irish

Home Court: Athletic and Convocation Center (11,345)

Head Coach: Digger Phelps (Rider '631

Record at School: 216-101, 11 years

Overall Record: 242-104, 12 years 1981-82: 10-17

Returning Lettermen: Dan Duff, erurning Lerrermen: Dan Durr, 6'0'', I.3; John Paxson, 6'2'', 16.4; Cecil Rucker, 6'8'', 5.9; Barry Spencer, 6'7'' 5.8; Bill Varner, 6'6", 10.0; Ron Rowan, 6'5", 5.9; Tom Sluby, 6'4", 7.8; Tim Andree, 6'10'', 7.3.

Top Newcomers: Ken Barlow, 6' 10"; Tim Kempton, 6'9"; Jim Dolan, 6'8"; Joe Price, 6'5"; Joe Buchanan, 6'2"

Lettermen Lost: Mike Mitchell, 6" 2", 6.4.

Conference: Independent Colors: Gold and Blue



Cross

January 26 7:30 P.M. Worcester, Massachusetts



Location: Warcester, MA Nickname: Crusaders Home Court: Hart Recreation Center (4.000)

Worcester Centrum (12,000)

Head Coach: George Blaney (Holy Cross '61)

Record at School: 174-109, 10 years

Overall Record: 238-168, 15 years 1981-87 Record: 16-11

- Returning Lettermen: James Carlton, 6'5'', 8.2; Pat Elzie, 6'7'' 7.0; Larry Westbrook, 6'1'', 3.2 3.2: 7.0; Larry Westbrook, 61", 3.2; Ernie Floyd, 69", 9.3; Richie Guerin, 6'2", 1.2; Dave Hohman, 6'6", 0.4; Chris Logan, 6'8", 10.1; Chris Zikas, 5'9", 0.7; Myles Maguire, 6'10", 0.7; Dar-ren Maloney, 6'7", 7.8; George Parsells, 6'3", 1.6.
- Top Newcomers: Champ Godbolt, 6'4"; Jim Runcie, 6'1"; Brian Reale, 6'3".
- Lettermen Lost: Ward Fitzpatrick, 6'6", 1.8; Kevin Greaney, 6'5", 14.4; Eddie Thurman, 6'2", 14.0. Conference: ECAC North

Colors: Royal Purple and White





Bill Foster Head Coach

Sports Brad	Informa ley	tion Di	rector:	ВоЬ
Office	Phone:	(803)	656-21	01
Home	Phone:	(803)	654-54	19
Series	Record:	54-26	Maryla	nd





Digger Phelps Head Coach

John Paxson

Sports Information Director: Roger Valdiserri				
Office	Phone:	(219) 239	-7516	
Home	Phone:	1219) 277-	0695	
Series	Record:	5-4 Notre	Dame	





George Blaney Head Coach

Burke

Sports Information Director: Gregg

Office Phone: (617) 793-2583 Home Phone: (617) B32-6616 Series Record: 2-0 Maryland

N.C.

State

January 29 8:00 P.M. College Park, Maryland **Cole Field House** March 3 8:00 P.M. Raleigh, North Caroling



Location: Raleigh, North Carolina Nickname: Wolfpack

- Home Court: Reynolds Coliseum (12,400)
- Head Coach: Jim Valvano (Rutaers '67)

Record at School: 36-23, 2 years Overall Record: 172-120, 7 years

- 1981-82 Record: 22-10
- Returning Starters: Thurl Bailey, 6 11", 13.7; Lorenzo Charles, 6'7" 2.2: Terry Ganon, 6'0'', 2.0; Quiton Leonard, 6'8'', 0.6; Sidney Lowe, 6'0'', 8.5; Cozell McQueen, 6'11", 2.3; Dinky Proctor, 6'8"; Harold Thompson, 6'5', 0.8: Mike Warren, 6'7'', 0.1; Dereck Whit-tenburg, 6'1'', 13.4.
- Top Newcomers: Alvin Battle, 6' 7"; Walt Densmore, 6'6"; George McClain, 6'0": Ernie Myers, 6'4'
- Lettermen Lost: Chuck Nevitt, 7' 5", 5.5; Scott Parzych, 6'7", 8.8; Max Perry, 6'1'', 0.6; Emmett Lay, 6'4'', 0.2.
- Conference: Atlantic Coast Conforence

Colors: Red and White

Navy

January 31 8:00 P.M. College Park, Maryland Cole Field House



Location: Annapolis, Maryland Nickname: Midshipmen

Home Court: Halsey Field House (5.000)

Head Coach: Paul Evans (Ithaca College, '67)

Record at School: 21-30 2 years Overall Record: 147-80, 9 years 1981-82 Record: 12-14

- Returning Lettermen: Todd Alexander, 6'8'', 1.5; Dave Brooks, 6'1" 12.5: Rich Davidson, 6'6' 7.2; Bill Freitag, 6'3'', 2.3; Mike Jones, 6'3'', 4.0; Jim Kuzma, 6'3'', 5.9; Sly Mata, 6'1'', 4.8; Gary
- Price, 6'7'', 7.9; Rob Romaine, 6'2'', 14.9.
- Top Newcomers: Vernon Butler, 6'7''; Glen Miles, 6'3''; Peter Ryan, 6'0''; Kylor Whitaker, 6'4'/2''; Dan Williams, 6'6''.

Lettermen Lost: Tim McDonnell, 6'6", 1.8; Myron Simons, 6'6", 3.3.

Conference: ECAC-South Colors: Navy Blue and Gold

DI Dominion

February 2 8:00 P.M. College Park, Maryland Cole Field House



Location: Norfolk, Virginia Nickname: Monarchs

Home Court: Norfolk Scope (10. 2581

Head Coach: Paul Webb (William & Mary '51)

Record at School: 139-65, 7 years Overall Record: 454-223, 26 years 1981-82 Record: 18-12

- Returning Lettermen: Mark West. 6'10", 15.7; Charlie Smith, 6'3", 9.7; Grant Robinson, 6'1", 6.6; Tim Southerland, 6'7", 4.2; Hor-ace Lambert, 6'8", 3.8; Mark Davis, 6'4", 2.6.
- Top Newcomers: Tom Calloway, 6'0''; Kenny Gattison, 6'8''; Clarence Hanley, 6'10''; Keith Thomas, 6'3''; Ronnie Wade, 6'6".
- Lettermen Lost: Ronnie McAdoo, 6'6'', 14.7; Billy Mann, 6'4'', 11.2; Erik Griekspoor, 6'10'', 0.9. Conference: ECAC South Colors: Blue and White



Jim Valvano Head Coach Sidney Lowe

	Informo	otion ()irecto	r: Ed
Sear	man			
Office	Phone:	(919)	737-2	102
Home	Phone:	(919)	829-9	86
Series	Record:	54-31	N.C.	State



Paul Evan Head Coach David Brooks Guard

Sports Information Director: Tom Bates Office Phone: (301 268-6226 Home Phone: (301) 647-5977 Series Record: 28-26 Maryland





Paul Webb Head Coach Mark West Center

Sports Information Director: Bill Schnier Office Phone: (804) 440-3372 Home Phone: (804) 467-2100 Series Record: First meeting



- Head Coach: Bobby Cremins (South Carolina '70)
- Record at School: 10-16, 1 year Overall Record: 110-86, 8 years 1981-82: 10-16
- Returning Lettermen: Anthony Byrd, 6'2'', 9.8; Scott Gardner, 6'4'', 0.4; Maurice Bradford, 6'5'', 8.8; Greg Wilson 6'8'', 1.5; George Thomas, 6'3'', 5.8.
- Top Newcomers: Tim Harvey, 6' 10'': Yvon Joseph, 6'10'': Mark Price, 6'0'': Jack Mansell, 6'7'': Joan Salley, 6'9''.
- Lettermen Lost: Brook Steppe, 6'5'', 17.8; Lee Goza, 6'9'', 6.9; Steve Neal, 7'0'', 0.5; David Cole, 6'10'', 1.7; Stu Lyon, 6'4'', 2.5; Brian Howard, 5'10'', 7.0. Conference: Atlantic Coast Con-
- ference

Colors: Gold, White and Black





Bobby Cremins Head Coach

Sports Information Director: Brooks Tinsley Office Phone: (404) 894-5445 Home Phone: (404) 953-0882 Series Record: 9-2 Maryland

Wake

Forest

February 9 7:00 P.M. Greensboro, North Carolina February 26 3:00 P.M. College Park, Maryland Cole Field House



Location: Winston - Salem, North Carolina

- Nickname: Demon Deacons Home Court: Memorial Coliseum
- (B,200) & Greensboro Coliseum (15 865)
- Head Coach: Carl Tacy (Davis & Elkins '56)
- Record at School: 164-114, 10 years

Overall Record: 187-118, 11 years 1981-82 Record: 21-9

- Returning Lettermen: Danny Young, 6'3'', 10.6; John Toms, 6'6'', 7.0; Alvis Rogers, 6'7'', (Redshirt 81-82 season); Anthony Teachey, 6'9'', 6.5; Sylvester Charles, 6'8'', 4.3; Lee Garber, 6'5'', 2.9; Chuck Kepley, 6'4'', 2.1; Scott Davis, 6'2'', 1.9; Delaney Rudd, 6'2'', 1.1.
- Top Newcomers: Steve Warden, 6'5''; Kenny Green, 6'6''; Tony Karasek, 6'9''.
- Lettermen Lost: Guy Morgan, 6'8'', 10.2; Mike Helms, 6'4'', 11.4; Jim Johnstone, 6'11'', 10.5.

Conference: Atlantic Coast Conference


Colors: Old Gold and Black





Carl Tacy Head Coach Alvis Rogers

tion Director:	Phil
(919) 761-56	40
(919) 724-657	79
32-31 Wake F	orest
	(919) 761-56 (919) 724-657









Campus Leaders

Dr. John Sampson Toll

PRESIDENT

UNIVERSITY OF MARYLAND

John S. Toll, the 22nd president of the University of Maryland, has become a vital force for higher education in the State of Maryland.

The drive behind the Toll presidency is a pledge that "with a determined effort from everyone concerned, the University of Maryland can, in about a decade, become one of the best state university systems in the nation."

'Since he became president on July 1, 1978, the University has developed planning documents for the Eastern Shore and Baltimore County Campuses: has initiated multi-campus programs which utilize the resources of the College Park Campus and the University of Maryland at Baltimore; is helping to develop plans through University College for a national television education system: and has raised undergraduate admission standards.

More than \$465,000 in grants, including a \$190,000 Carnegie Foundation award, were obtained in the first eight months of the Toll presidency to assist Dr. Toll in developing his "Agenda for the 80s," a plan to assure that the University will meet future societal needs. The Carnegie grant will fund an

Dr. John B. Slaughter

CHANCELLOR

COLLEGE PARK CAMPUS

A fateful phone call from the White House two years ago had John B. Slaughter packing his bags in Washington — the state — for Washington, the nation's capital. Destination: The National Science Foundation. Position: Director.

Handpicked by then-President Jimmy Carter, the appointment of the Kansas-born scientist-educator won quick and sweeping approval from top leaders both inside and outside NSF. But the strong backing and subsequent U.S. Senate confirmation was small wonder. The first black to head a major federal science agency, Slaughter took the position with a portfolio already stamped with success.

On January 15, 1983, Slaughter will step down as head of the government's \$1 billion-a-year science foundation to become the third Chancellor of the University of Maryland College Park campus. Praising the key University appointment, the **Baltimore Sun**, in its editorial of June 12, 1982, trumpeted: "In academic and scientific circles, John B. Slaughter is a heavyweight..."

A Ph.D. recipient in engineering physics from the University of California at San Diego, Slaughter's credentials are impeccable. From 1960 to 1975, he worked at the Naval Electronics Laboratory Center in San Diego, where he became head of information Systems Technology Department and was named Scientist of the Year. In 1975, the University of Washington successfully recruited him as director of their renowned Applied Physics Laboratory. Under



intensive study of the University's roles and missions by a team of educational experts. The results of the study may make the University of Maryland a model for other universities.

Dr. Toll first came to the University in 1953 as professor and chairman of what was then a six-man physics department.

Dr. Toll received his undergraduate degree in physics from Yale where he graduated with highest honors. His advanced physics degrees were earned at Princeton. An avid jogger, camper and tennis player, Dr. Toll and his wife Deborah have two daughters.



his leadership, the staff grew from 180 to 240 strong and maintained its competitive edge in the fields of underwater acoustics, underwater vehicles and physical oceanography.

While at the University of Washington, his work captured the attention of NSF which in 1977 appointed him assistant director for astronomical, atmospheric, earth, and ocean sciences.

After finishing his first tour of duty at NSF, Slaughter returned to the world of academe as the newly appointed academic vice president and provost at the smaller Washington State University.

Looking ahead to serving as Chancellor of the University's main campus, Slaughter sees among the new challenges facing him: continued strengthening of academic programs across the entire campus, improving the quality of life of students, faculty and staff, and attracting more academically talented Maryland students and particularly minorities to enroll at UMCP.

Athletic Staff =

COL. TOM FIELDS Maryland Education Foundation

Tom Fields has reached a goal that many said could not be achieved when he took over as Executive Director of the Maryland Educational Foundation in 1970.

For the past fiscal year the funds generated by the Educational Foundation totaled \$1,250,000. When Fields returned to the University of Maryland the contributions to the Educational Foundation were minimal. For the fiscal

year ending June 30, 1970 the contributions were approximately \$30,000.

The membership of the Terrapin Club has expanded accordingly from the 132 original members to 1,900. The club in addition to the contributions to the Educational Foundation supports the athletic program in many other ways, especially with their attendance at the events. Over one half of the contributors did not attend the University of Maryland but all are strong supporters of Intercollegiate Athletics and its principals of competition.

The funds provided by the foundation have enabled the Terrapins to develop a Women's program that has also gained national recognition. The scholarship program for the women athletes is on a par with the program for the men's non-revenue sports.

The Terrapin Club membership currently includes 40 life members (\$10,000 contribution), 49 Super Terrapins (\$2,500 annual contributions), 543 Diamondback members (\$600 annual contribution).

Fields, a retired Colonel from the Marine Corps returned to Maryland in 1970, where as a track star he helped lead the Terps to one of their finest days ever at the Penn Relays winning three Championship of American relay races. During World War II he served in combat in Guadalcanal, Vella Lavella, Bouganville and Iwo Jima. He also served in Korea and Vietnam and at the time of his retirement from the Corps he was the Deputy Director of Information, Headquarters Marine Corps.

Mailing Address:

MARYLAND EDUCATIONAL FOUNDATION P.O. Box 295 College Park, MD 20740

Telephone: (301) 454-4562 or 454-5141

Location: Room 1145D Cole Field House DR. CHARLES A. TAFF Chm., Athletic Council

Dr. Charles A. Taff, Professor of Transportation, College of Business and Management, is Chairman of the Athletic Council. Dr. Taff served as Chairman of the Department of Business Administration from 1962 to 1973. He is the author of nu-

merous articles and of four books, two of which are in sixth editions.

For fifteen years Dr. Taff was Editor of the **Transportation Journal**, a professional publication that is published quarterly, and is currently a member of its Editorial Review Board.

He served as a member of the Joint U.S. Canadian St. Lawrence Seaways Tolls Committee which recommended the fee structure for the Seaway. He has served as a transportation consultant to the President's Council of Economic Advisors under four Presidents.

He has served as President of the Atlantic Coast Conference.



JIM DIETSCH Academic Advisor for

Intercollegiate Student-Athletes

Jim Dietsch was named Academic Advisor for the Athletic Department in the spring of '81. Dietsch is responsible for all academic matters concerning the men and women student-athletes that participate in the 22 intercollegiate sports program. His duties include: plan-

ning, organizing and directing tutorial services; administering and organizing freshman orientation; and monitoring academic performance of student athletes throughout the semester.

He serves as a liaison between the athletic department and the admissions and registrars offices. A great deal of Dietsch's time is spent with individual counseling of student athletes concerning scheduling of classes and curriculum choices.

In 1974 he started working with the Maryland Athletic Department as an Assistant Soccer and Lacrosse coach. In 1975 he was elevated to Head Soccer Coach, a position he held until 1980. He still serves as assistant lacrosse coach.

Dietsch is married to the former Barbara Yates, a Maryland graduate, and they are proud parents of Erika Lee who was born January 12, 1981.



Assistant Athletic Directors =



WILLIAM "SPIDER" FRY

"Spider" Fry moved into an administrative position in the athletic department in 1978 after having devoted 15 years to the athletes as a Head Trainer.

He served five years as the Head Trainer at Dartmouth College before returning to Maryland in March of 1967.

As a Maryland undergraduate he earned his letter in varsity soccer and a B.S. Degree in Physical Education. He was an assistant trainer at Maryland before taking over the Head Trainer duties at Dartmouth.

During his years as a trainer he has worked with all 13 mens sports, understands the scheduling problems in each sport, the feeding and housing problems and transportation difficulties.

FRANCIS A. GRAY, JR.

Frank Gray joined the Athletic Department as Administrative Director in 1972. He is primarily responsible for the fiscal program of the department with an operating budget of approximately \$4,000,000.

A native of Maryland and 1943 graduate of the University with a degree in Agricultural Engineering and Farm Management he began his professional career with the University as an Assistant County Agricultural Agent.

He entered private industry in 1955 but returned to the University in 1960 as Associate Dean of Student Life. During his 12 years prior to joining the Athletic Department he served two years as Acting Dean for Student Life and has served as Administrative Director for the Executive Dean for Student Life, the Vice President for Student Affairs and the Vice Chancellor for Student Affairs.





RANDY HOFFMAN

Randy Hoffman, Director of Golf at the University of Maryland, assumed the position of Director of Sports Marketing in March of this year. A 1974 graduate of Maryland, with a Liberal Arts degree, he has worked with the Golf program since graduation, assuming the head coaching duties in 1976 and assuming management of the Golf Course in 1981.

He received a Bachelor's Degree in Business Management - Marketing in 1980 and is currently finishing his Master's Program in Administration at Maryland.

Randy came to Maryland from Lewisburg, Pennsylvania where he captained the football, basketball and golf teams and was an All-Conference quarterback. He is a member of the Terrapin Club and Alumni "M" Club.

GOTHARD LANE

Gothard Lane assumed the position of Assistant Director for Non-Revenue Sports in March of 1982. He is a 1971 graduate of Randolph Macon College where he received his B.A. in English.

Gothard joined the Maryland football staff in the fall of 1973 and was a defensive backfield coach for four years. From 1977 until his appointment this March, he held the position of Administrative Assistant to the Director of Athletics and Director of Recruiting.

As Assistant AD he will have the administrative responsibility for all non-revenue sports, men and women. His duties include supervising the scheduling and contracts, monitoring budgets, directing championship tournaments hosted by Maryland and working with the financial aid office.





ROBERT T. "BOB" STUMPFF

Bob Stumpff returned to the Athletic Department in July 1980 as Assistant Athletic Director for Business Affairs. He is responsible for the daily business operations of the Department of Intercollegiate Athletics to include the Athletic Ticket Office, all physical facilities including planning, scheduling and operations, and all cash handling operations.

Bob initially came to the University as manager of the wrestling team. He received a B.S. in Transportation Administration in June 1968. Upon graduation he was named Administrative Assistant to the Director of Athletics. From September 1969, through July 1980, he was the Associate Director of the Maryland Student Union, responsible for administrative affairs and the financial and business operation.

= Sports Information Staff ==

John W. "Jack" Zane Assistant Athletic Director



Jack Zane returned to Maryland in August of 1969 after serving as the Sports Information Director for The George Washington University for six years.

He received his degree in Journalism from Maryland in February of 1960 after serving as a student assistant to Joe Blair for three years. He served as a full time assistant to Blair

for two years after graduation.

While at Maryland he was the first Executive Sports Editor of the Diamondback, SMC of Pi Kappa Alpha fraternity and a member of Sigma Delta Chi Journalism fraternity.

While at GW he served as President of the Southern Conference SID's and on the Executive Committee of the Southern Conference Sports Writers Association. He has served three terms as a Vice-President of the Atlantic Coast Sports Writers.

He is on the Public Relations Committe of the NCAA, has been a member of CoSIDA for 19 years, the Football and Basketball Writers of America, the Sports Reporters Association of Baltimore and the Maryland Chapter of Sigma Delta Chi. He is also a member of the Washington, D.C. Touchdown Club. He currently serves as a vice president of CoSIDA.

A graduate of Southern High at Lothian, Zane is a native of Maryland and served four and a half years in the Navy before enrolling at Maryland. He is married to the former Judy Allen of Fayetteville, West Virginia, a graduate of The George Washington University.



Gabriel V. Romano Assistant Sports Information

Gabe Romano joined the Sports Information Department in 1978 as a parttime student assistant and stayed on to become a full-time member of the staff last summer.

Gabe came to Maryland from nearby Annandale, Virginia where he attended

Thomas Jefferson High School. He enrolled at Maryland as a Physical Éducation major and received his Bachelor's Degree this past May.

Patti Flynn Assistant Sports Information Director



Patti Flynn is a 1977 graduate of Maryland and joined the Sports Information staff in 1978.

She is primarily responsible for the 10 sport women's program but works with all 22 varsity sports.

Following graduation she worked with the Maryland Educational Foundation in the areas of fund raising and promoting the Women's Program.

She has hosted several AIAW regional tournaments and traveled with the basketball teams throughout the nation including several trips to California. She has worked the women's AIAW and NCAA finals as well as the men's and women's ACC Tournaments.

As an undergraduate she played for the Maryland basketball team and graduated cum laude with a B.S. in Marketing.

Patti came to Maryland from nearby Regina High School. She is married to Tim Flynn, also a Maryland graduate.



Therese Ryan Secretary Sports Information

Sports Information Office Area Code 301

	OFFICE	HOME
Director - Jack Zane	864-4076	322-3265
Assistant SID - Patti Flynn	454-2123	384-9868
Assistant - Gabe Romano	454-2123	441-8308
Secretary – Therese Ryan	454-2123	

=Support Staff=



Frank Costello Strength and Conditioning Coach



Debbie Russell

Ticket Manager



Lisa Papa Assistant to A.D.

Jack Jackson Director of Sales



Jo Bagelmann Assistant Sports Marketing

Staff Directory

Mailing Address:

Box 295 College Park, Maryland 20740

Telephone:

AREA CODE (301)

010-

...

Administration

	Office	Home
Athletic Director - Richard "Dick" Dull	454-4705	Unlisted
Assistant AD - William "Spider" Fry	454-2131	434-3784
Assistant AD - Frank Gray	454-2641	262-4590
Assistant AD - Jack Zane	864-4076	322-3265
Assistant AD - Bob Stumpff	454-2121	345-5391
Assistant AD - Randy Hoffman	454-4687	599-0370
Assistant AD - Gothard Lane	454-5854	535-0852
Assistant to AD - Lisa Papa	454-7420	
Director of Sales - Jack Jackson	454-3332	345-1237
Faculty Chairman - Dr. Charles A. Taff	454-5710	277-3460
Ticket Manager - Deborah Russell	454-2121	262-3310
Academic Advisor - Jim Dietsch	454-7421	795-7407
Ed. Foundation - Col. Tom Fields	454-4562	277-5594
M Club - Al Heagy	454-5158	345-3957
Band Director - Dieter Zimmer	454-6803	277-3754
Strength/Conditioning - Frank Costello	454-6685	474-4345

Coaches — Men

Baseball - Jack Jackson	454-4041	345-1237
Basketball - Charles G. Driesell		Unlisted
Cross Country - Charles Torpey	454-4816	
Football - Bobby Ross		422-4785
Golf - Fred Funk		935-6494
Lacrosse - Dino Mattessich		247-0890
Soccer - Joe Grimaldi	454-6907	946-8867
Swimming - Charles Hoffman		431-1170
Tennis - Robert Goeltz		977-7813
		(717)
Track - Stan Pitts	454-4816	794-2918
Wrestling - John McHugh		530-1553

Coaches — Women

Un	list	ed

		Unlisted
Cross Country - Charles Torpey	454-4816	
Field Hockey - Sue Tyler	454-5970	459-8831
Gymnastics - Bob Nelligan	454-7422	933-7172
Lacrosse - Sue Tyler	454-5970	459-8831
Swimmin - Charles Hoffman	454-2756	431-1170
Tennis - Robert Goeltz	454-4136	977-7813
		(717)
Track - Stan Pitts	454-4816	794-2918
Volleyball - Barbara Drum	454-7419	345-8710

Staff

Trainer - John J. Bush	454-4819	345-3636
Assistant Trainers - Jim Weir	454-2758	431-6991
- Sandy Worth	454-7418	345-4821
- Tommy Lyles	454-6251	978-6372
Equipment Managers - Ron Fulton	454-4817	
- Lee Kloskey	454-2127	
- Todd Goodman	454-2127	
Stadium and Grounds - Lindy Kehoe	454-2822	
- "Bunk" Carter	454-2825	



Radio Network



JOHNNY HOLLIDAY

WMAL Sportscaster The versatile talents of Johnny Holliday allow him to double as both sportscaster and on-air personality for WMAL AM 63. Mornings on Harden & Weaver, he reports on sports developments locally and nationally. Johnny also covers sporting events as WMAL's on-site reporter, hosts the "Stadium Show" prior to all

dium Show" prior to all Washington Redskins broadcasts and is the "Voice of the Maryland Terrapins" on WMAL. When his schedule allows, Johnny appears on the WMAL airwaves on the weekend, with his upbeat conversational style and many character voices.

style and many character voices. Holliday's 19 years of sportscasting experience includes both NFL and NBA play-by-play and color announcing, as well as college basketball and football and major league baseball coverage. He also coaches and plays for the "Radio Oneders", a celebrity basketball team that plays for different charities, now in its 21st year.

Holliday manages to find time to act in local dinner theatre productions, emcee various events in the Washington area, and make numerous television and radio commercials. He was named "Washingtonian of the Year" in 1973.

He and his wife Mary Clare have three daughters and reside in Kensington, Md.

Origination Station WMAL-AM 630

FLORIDA

Miami	WIOD-AM	610
МА	RYLAND	
Annapolis Baltimore Cambridge Cambridge Cumberland Frederick Hagerstown Havre de Grace Lexington Park Oakland Ocean City Salisbury Thurmont Westminster Westminster	WNAV-AM WFBR-AM WESP-FM WTBO-AM WFMD-AM WARK-AM WASA-AM WHDG-FM WPTX-AM WMSG-AM WETT-AM WSBY-AM WTHU-AM WTR-FM WTTR-AM	1430 1300 1240 106.3 1450 930 1490 1330 103.7 920 1050 1590 960 1450 100.7 1470
vy estminster		1470
PENN	ISYLVANIA	
Chambersburg York	WCBG-AM WOYK-AM	1590 1350
WEST	VIRGINIA	
Berkeley Springs Berkeley Springs	WCST-AM WCST-FM	1010 93.5

Accomodations for Media

CENTER OF ADULT EDUCATION University of Maryland (301) 779-5100 HOLIDAY INN 10000 Baltimore Blvd. (301) 345-6700 HOLIDAY INN 9137 Baltimore Blvd. (301) 345-5000 MARYLAND INN Best Western 8601 Baltimore Blvd. (301) 474-2800 QUALITY INN 7200 Baltimore Blvd. (301) 864-5820 ROYAL PINES Best Western 9133 Baltimore Blvd. (301) 345-4900 HAMPSHIRE MOTOR INN 7411 New Hampshire Ave. (301) 439-3000

RAMADA INN 195 North 4050 Powder Mill Rd. (301) 572-7100 RAMADA INN 5910 Princess Garden Pkwy. (800) 238-5800 SHERATON-NORTHEAST 8500 Annapolis Rd. (301) 459-6700 HOWARD JOHNSON'S Balt. - Wash. Pkwy. (301) 779-7700 SHERATON-NORTHWEST 8727 Colesville Rd. (301) 589-5200 MARRIOTT HOTEL 1-495 & 1-270 (301) 897-9400

LOCAL TRANSPORTATION

TAXI-Blue Bird-Yellow 864-7700

AIRPORTS

BALTIMORE-WASHINGTON INTERNATIONAL NATIONAL — DULLES Taxi Fares Approximate to College Park NATIONAL AIRPORT — \$14.00 \$1.00 each additional person (BWI) — \$21.00 - \$22.00 \$1.00 each additional person DULLES AIRPORT—\$28.00-\$30.00 \$1.00 each additional person


The University of Maryland

In 1807 the University of Maryland was founded in Baltimore as the College of Medicine. An entirely facultyowned institution granting the M.D. degree, it was the Nation's fifth medical school. Five years later its name was changed to the University of Maryland and was given the power to confer additional degrees.

In 1856, a group of Maryland people prevailed upon the General Assembly "to establish and endow an agricultural college in the state of Maryland." Thus, the second institution, first called the Maryland Agricultural College, came into being at College Park.

After a disastrous fire in 1912, the state acquired control of the College and bore the cost of rebuilding. In 1920, the state took over the faculty-owned University of Baltimore, merging it with the State-owned institution in College Park to form the present - day University of Maryland.


Today, the University of Maryland can best be described as a spectrum of opportunity. It is a university which provides unequalled opportunities, but which also presents a very real challenge. The University offers a wealth of options for today's student.



McKeldin Library, University of Maryland



White House, Washington, D.C.



Inner Harbor, Baltimore, Md.



Washington Monument, Washington, D.C.



Eostern Shore, Md.

Location

The University is settled in what has to be considered one of the finest locations of any college in the nation.

The Baltimore-Washington, D.C. corridor has one of the richest concentrations of resources and intellectual talent in the world today. The area is also perhaps the world's leading location for scientific research and development.

Nine miles from College Park rests the nation's capital, containing many of the country's finest research facilities: the Library of Congress, the Shakespeare Library, the National Library of Medicine and Agriculture.

In this area of exceptional opportunities, Washington provides cultural and entertainment facilities that only a major city can contain. The famous Kennedy Center for the Performing Arts is home of the National Symphony Orchestra and headquarters of the American Film Institute.

For the sports-minded individual, the area supports professional teams in football, hockey and baseball. The Capital Centre in nearby Landover, Md., also hosts numerous other entertaining extravaganzas.

A 35 minute drive north of College Park will take you to one of the great port cities of the world, Baltimore. Known for its strong sense of neighborhood identity, the city's varied ethnic populations, industrial complexes and lively cultural life make it an ideal neighbor to Washington.

College Park Physically

Today, the University of Maryland at College Park is described as a Georgian Colonial campus, with more than 200 buildings spread across a 1300 acre park-like setting. The College Park campus is a city of young people with all the advantages, excitement and problems of a community.

The campus has its own daily newspaper, police department, an 18 hole golf course, hotel, stores, restaurants, theatre, movie house, art gallery, pub, bowling alley, tennis courts and swimming pool.

More unusual yet for a city of any size are the University's own nuclear reactor, wind tunnel, comprehensive Computer Science Center and one of the largest academic library systems in the country.





Academically Enriched

Noted for the academic strength of its programs, UMCP is one of 51 members of the prestigious Association of American Universities. It is currently the seventh largest University in the nation and with such size comes quality. This means not only better facilities in the day-to-day classroom, but also in the research and faculty staff. The staff consists of over 6000 personnel, which brings the student/professor ratio down to 17-1. This allows Maryland to offer a degree in a variety of fields. More than seventy percent of all undergraduate classes hold fewer than 30 students, and large lecture courses include small-group discussions or laboratory sessions. Case-in-point of a large university with a personal small college flavor.

Student Unity


The University hosts more than 300 clubs and organizations; service, social, and special interests of all kinds. They are as diverse as the interests of the large student body, from the academically prestigious Phi Beta Kappa to the flying and skydiving club and religious organizations. But nothing on the College Park campus draws as large and diverse a crowd as do Terrapin athletic events — all there with one common bond, for one reason, to witness Maryland athletics at their finest and root for teams that traditionally provide plenty of excitement.

There's no doubt that the area encircling College Park and the University itself attract a variety of some of the most influencial and important people in the world.

In the 1982-83 season, the Terrapin basketball team finds itself to be just as varied in personality and character. One unequalled facet of any athletic team is its ability to bring forth a "closeness" between the players, no matter what their background. This is certainly true for the Maryland basketball team.

Hailing from nine states and the District of Columbia, each individual student-athlete brings to campus with him a vast resource of unique experiences and'ideas fostered by their differing backgrounds and environments.

In 1982-83 athletes on the College Park campus no longer reside together in a single dormitory, apart from the remainder of the student body. All living together now, the Terrapin athletes and the student body can share their unique characteristics, and experience excitement of the University of Maryland athletic program.



=Lefty's Concensus

LEN ELMORE

Maryland— 1973, 1974 1,017 Career Points 1,053 Career Rebounds





TOM MCMILLEN

Maryland—1972, 1973, 1974 1,807 Career Points 859 Career Rebounds 20.5 Career Scoring Average

MIKE MALOY

Davidson—1969 1,191 Career Points 768 Career Rebounds 20.2 Career Scoring Average



ALBERT KING

Maryland 1980, 1981 2,058 Career Points 715 Career Rebounds

All Americans

JOHN LUCAS

Maryland— 1975, 1976 2,015 Career Points 514 Career Assists





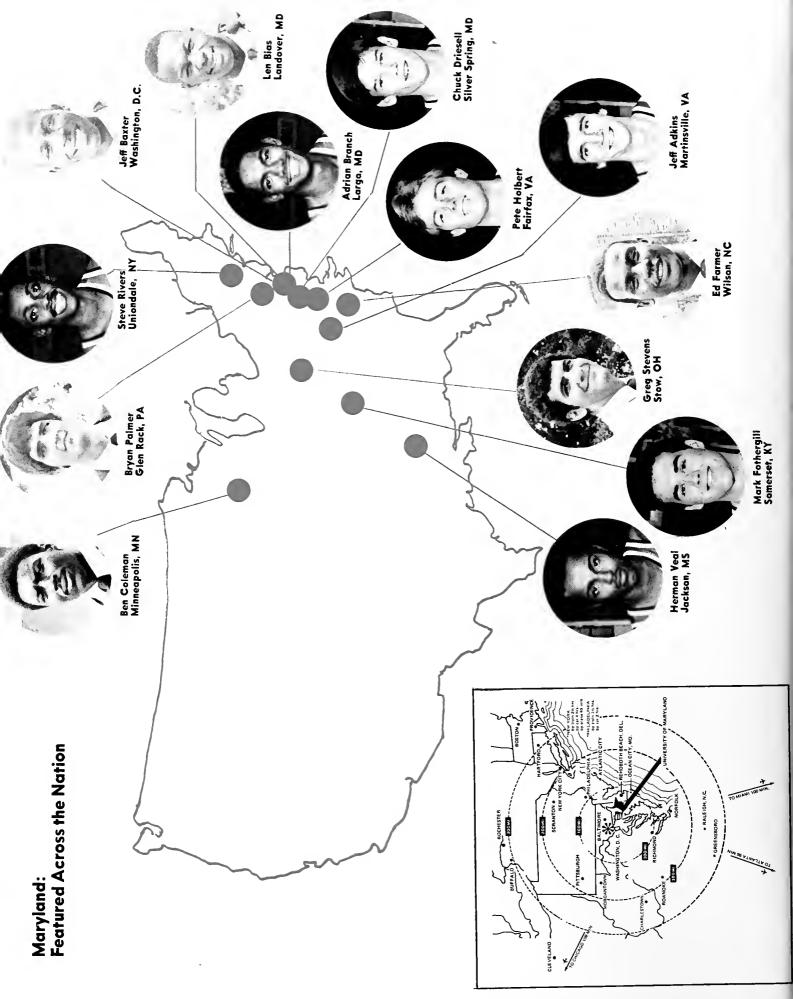
DICK SNYDER

Davidson—1966 1,693 Career Points 21.2 Career Scoring Average



FRED HETZEL

Davidson---1964, 1965 2,032 Career Points 1,094 Career Rebounds 25.7 Career Scoring Average





Terrapin Notes

TERPS TOP TWO-HUNDRED

During the period from 1973-1982 Maryland has won 206 games overall. Of all ACC teams that have continuously been in the conference, North Carolina and North Carolina State are the only other two teams to win more than 200 games during the same period. These three teams are also the only teams to have winning records in ACC regular season play during those 10 years.

DRIESELL SUPERIOR VS. NON-CONFERENCE FOES

Against non-conference opponents coach Driesell sports an amazing 156-27 record since taking over the helm of the Terrapins. That translates into a winning percentage of 85%.

ACC RANKS AMONG NATION'S BEST

Six current ACC teams have been ranked in the Top 10 polls since 1973. Maryland has been ranked four times in the Top 10 on both the AP and UPI polls. The AP has ranked North Carolina six times in the top ten, N.C. State three times, Virginia twice and Duke and Wake Forest once each. UPI has ranked North Carolina seven times, N.C. State three times and Duke and Virginia twice.

MARYLAND PLAYERS PLAY FOR THE BEST

Coach Driesell is most proud of the fact that every high school player he has recruited for the Terps since his arrival in 1969, has played on at least one nationally ranked team during their four year career. Also, in his nine years at Davidson, each player he recruited there, played on a Top 10 team.

TERPS DRAW A CROWD

Over 2.3 million fans have come to Cole Field House to watch the Terps since Driesell took over the team 13 years ago. For the past 11 years Maryland has led the ACC in total attendance averaging 202,793 fans per season and 13,358 per date. The year before Driesell came to College Park the Terps drew 66,500 for 10 games—an average of 6,650 per game.

LEFTY'S TERPS ADVANCE

Lefty Driesell's Terrapins have advanced to the semi-finals of the ACC Tournament 8 times in the past ten years, a feat equalled only by North Carolina. The Terps have gone on to five championship games under Coach Driesell.

TERPS IN THE ACC TOURNAMENT

The Terps are only one of three teams in the ACC that have won over ten ACC tournament games during the past ten years. Maryland has won 11 ACC Tournament games since 1973 while North Carolina has won 16 games and Virginia 10.

NATIONAL RANKINGS

In Coach Driesell's 22 years of tenure as a head coach on the collegiate level, he has guided 13 teams to top 20 national rankings. On 8 of those occasions, they have been in the top 10.

FORMER TERPS EXCEL IN THE NBA

Three former greats of the University of Maryland enjoyed outstanding years this past season in the National Basketball Association. Gene Shue, former Maryland All-American, was selected Coach of the Year as head coach of the Washington Bullets. Power Forward Buck Williams was the recipient of Rookie of the Year honors as he starred for the New Jersey Nets. It wasn't the first time Buck received such an award, as he was named Rookie of the Year in the Atlantic Coast Conference as a freshman in 1979. And another All-American, Len Elmore, had a strong finish this past season and was third runner-up for "Comeback Player of the Year."


BRANCH TALLIES MOST MINUTES

Adrian Branch was the only Terp to start all 29 games last year, averaging 15.2 points per game while playing nearly 34 minutes per contest.



DRIESELL'S TEAMS SET NEW RECORDS

One major characteristic of all Coach Driesell's teams has been their ability to shoot well. When Driesell was at Davidson his team was 2nd in the nation in Team Field Goal Percentage in 1965 (.509) and 1966 (.512). His 1964 team set a new NCAA record with a .543 percentage. After coming to College Park his teams continued this excellence, for the Terrapins were 2nd in the nation in 1974 (.510) and 1980 (.551). They also led the nation in 1976 with a .537 pct., and a new NCAA record in 1975 with a shooting percentage of .547.



DRIESELL TWICE COACH OF THE YEAR

Terrapin Coach Charles G. Driesell has twice been named this honor in his thirteen years at Maryland. The first time came in 1975 when he led Maryland to a 24-5 record and fifth place in the National rankings, along with a first place ACC finish. The second time came in 1980 when the Terrapins were ranked eighth nationally in both wire service polls with a 24-7 record.

ALL-TIME TERP CAREER SCORERS

In 1981 Albert King became Maryland's all-time leading career scorer with 2,058 points, surpassing John Lucas's 2,015 points. All of the top ten career scorers at Maryland are products of Coach Driesell except Bob Kessler (1953-56), who is seventh and Washington Bullet Coach Gene Shue (1951-54), who is fourth on the all-time list.



The Driesell Era

1969-70 13-13

Won 5 ACC games in his first year, 5-9, although Terps were only 2-12 and 4-10 the two previous years and won a total of only eight games both years. Set Maryland attendance record of 138,000. (14 Home Games 138,000—average 9,900) 26 games 221,153 average 8,506).

1970-71 14-12

Won 5 ACC games and upset 2nd ranked South Carolina in Cole Field House. Set attendance record of 180,842 an average of 12,056. (15 Hame Games 180,842 —average 12,056) (26 games 273,553—average 10,521).

1971-72 27-5

Won National Invitational Tournament title. Advanced to finals of ACC Tournament. Started string of consecutive NON-ACC wins with 17 against NON-LEAGUE opponents and started string of 14 consecutive wins with four in NIT. Ranked 11th in AP Poll. 114 Home Games 184,323—average 13,166) (32 games 352,436 — average 11,014).

1972-73 23-7

Gained FINAL EIGHT in NCAA Tournament. Ran streak to 31 consecutive wins against NON-ACC opponents before losing to Providence in the finals of the NCAA Eastern Regionals. Increased attendance record for fourth consecutive year. Won first 10 games of season to set consecutive win record of 14. 8th in AP Poll. (13 Home Games 172,828—average 13,294) (30 games 340,964 average 11,365).



1973-74 23-5

Ranked 4th in AP Poll. Lost to North Carolina State 103-100 in ACC finals in what was considered the best ever in the leage tournament. (13 Home Games 157,357 —average 12,104) (28 games 288,764—average 10,313).

1974-75 24-5

Ranked 5th in AP Poll. Set NCAA field goal percentage record hitting .547 for season. ACC Coach of Year. Gained FINAL EIGHT in NCAA Tournament. Beat Notre Dame to reach Championship game of Midwest Regionals. Won ACC regular season title with 10-2 record. Won all 4 games on home courts in North Carolina. Set new attendance records for Cole Field House. (14 Home Games 187,971 — average 13,427) (29 games 314,341—average 10,839).

1975-76 22-6

Ranked 11th in AP Poll. 5th consecutive 22 plus victory season. Won first 11 games of season. Set Maryland free throw shooting record with .758. (15 Home Games 186,656 — average 13,110) (28 games 343,785—average 12,278).

1976-77 19-8

Second year with 10 wins in a row. Had 11 in 1975-76. Brad Davis was 1st round pick by Los Angeles as a Junior. Steve Sheppard 2nd round pick by Chicago. (19 Home Games 240,254—average 12,645) (27 games 325,547—average 12,057).



1977-78 15-13

Beat North Carolina State 109-108, in opening round of ACC Tournament after losing twice during regular season. Set school record with 130 points against East Carolina. (14 Home Games 172,-173—average 12,298) (28 games 304,501—average 10,875).

1978-79 19-11

Gained 2nd round of NIT. Led ACC in attendance for eighth consecutive year. Upset top ranked teams in nation. No. 1 Notre Dame, No. 3 Duke, No. 4 North Carolina State, No. 8 North Carolina State. Win over Notre Dame on National TV. Buck Williams named Rookie of Year in ACC. (18 Home Games 201,536 —average 11,196) (30 games 316,449—average 10,548).

1979-80 24-7

Picked to finish 6th in the conference, the Terps led the way with an 11-3 record and were regular season champions. Advanced to the semifinals of the NCAA Eastern Regionals and a No. 8 ranking in both wire service polls. In the final NCAA Division I Statistics they finished second in the nation in field goal percentage (55.1). Coach Driesell named ACC and District III "Coach of the Year". Albert King named Player of the Year (ACC), M.V.P. of the ACC Tournament, and 1st Team All-American by the Associated Press. Greg Manning became the first player ever in the ACC to capture both the field goal and free throw percentage titles in the same season. (16 Home Games 160,815 average 10,051) (31 games 317,-501—average 10,241).

1980-81 21-10

Seventh time recording 20 or more victories. Advanced to the finals of the ACC Tournament for the sixth time, and to the second round of the NCAA Tournament. Albert King became the Terp's all-time leading scorer, finishing his career with 2,058 points. Seniors Ernest Graham and Greg Manning also ended careers among top five in scoring: Graham 4th-1,607 and Manning 5th-1,561. Manning established new marks for career field goal and free throw accuracy, hitting 58% of his shots from the floor and 86% of his foul shots. Four players drafted by NBA, with Buck Williams (Jr.) and Albert King going in the first round. Set new attendance records, both overall and average: (15 Home Games 196,978-average [3,132] (31 Games 398,036 -average [2,840].

1981-82 16-13

Fourth consecutive post-season tournament appearance, advancing to 2nd round of NIT. Upset No. I Virginia in overtime at home, 47-46, on final day of regular season. Center Charles Pittman selected in 3rd round of NBA draft by the Phoenix Suns. (16 Home Games 157,275—average 9,830) (29 games 286,264—average 9,871).




COACH DRIESELL'S ALL-TIME COLLEGE COACHING STATISTICS

		Sho	oting				Reb	ounds	Sco	ring		
							MD	OPP.	MD	Ŏ₽₽		
YEAR	FGA	FGM	PCT	FTA	FTM	PCT	AVG	AVG	AVG	AVG	w	L
1960-61	1,321	571	.432	596	407	.683	41.6	38.9	67.4	69.8	9	14
1961-62	1,413	617	.437	679	493	.726	42.7	39.4	69.1	69.8	14	13
1962-63	1,632	792	.485	64 I	477	.744	42.8	33.9	76.3	65.8	20	7
1963-64	1,644	894	.543	722	534	.739	45.2	34.3	89.3	70.5	22	4
1964-65		908	.509	672	484	.720	47.3	38.4	88.5	70.9	24	2
1965-66	1,713	877	.512	739	563	.762	43.2	37.4	82.8	70.8	21	7
1966-67	1,645	760	.466	709	537	.757	43.0	40.1	76.6	71.1	15	12
1967-68	1,791	885	.494	795	562	.708	46.6	37.6	80.5	68.9	24	5
1968-69		984	.467	886	645	.728	51.0	39.2	87.1	73.6	27	3
1969-70		781	.457	586	417	.712	42.5	41.6	76.1	74.7	13	13
1970-71		735	.445	715	480	.715	44.4	40.3	75.0	73.4	14	12
1971-72		929	.495	786	586	.746	43.4	32.5	76.4	65.8	27	5
1972-73		1,089	.520	606	435	.718	45.4	34.8	87.1	74.2	23	7
1973-74		1,012	.510	504	376	.746	48.9	38.1	85.7	69.0	23	5
1974-75	1,918	1,049	.547	672	509	.757	43.5	34.5	89.9	74.6	24	5
1975-76	1,854	996	.537	629	477	.758	40.2	36.6	88.2	74.3	22	6
1976-77	1,645	850	.516	566	415	.733	38.8	36.2	78.3	74.1	19	8
1977-78	1,829	935	.509	599	433	.722	42.4	37.7	82.1	79.5	15	13
	1,897	954	.503	600	430	.717	38.5	34.5	77.9	74.7	19	11
1979-80		985	.551	706	511	.724	35.1	32.3	80.0	71.8	24	7
	1,774	943	.532	649	467	.720	35.3	30.8	75.9	69.8	21	10
1981-82		651	.479	634	476	.751	30.2	27.7	61.3	58.8	16	13

DRIESELL AND THE TERPS IN INTERNATIONAL COMPETITION

The Maryland Terrapins under Coach Driesell have a 16-1 record in International Competition. Driesell and the Terps have hosted six National Teams in Cole Field House and have won all six games, including an overtime decision against the Russian National Team. In addition, Maryland represented the United States in both the Eighth Intercontinental Cup Games in Mexico in 1974 and the Kirin World Cup Games in Japan in 1980, winning both team championships.

1971-72	Maryland	60	Italian National Team	49
1972-73	Maryland	104	Chilean National Team	37
1973-74	Maryland	166	Iceland National Team	45
1974-75	§Eighth In Mexico Ci	tercoi ity, M	ntinental Cup Games Iexico	
			Real Madrid (Spain)	87
	§Maryland	89	Chihuahua (Mexico)	79
	§Maryland	120	Aquascalientes *2ot (Mexico)	107
	§Maryland	84	Vila Nova (Brazil)	76
	§Maryland	81	Ignis Varese (Italy)	80
1975-76	Maryland	100	Russian *0 National Team	t 96
1979-80	Maryland †Kirin Wor (Won 5, I	ld Cu	Yugoslavia 1p Games in Japan 1	78
	†Marvland	139	Japan All-Stars	77
	†Maryland †Maryland	$\frac{139}{92}$	Japan All-Stars Japan National Team	77 64
	†Maryland †Maryland †Maryland	92	Japan All-Stars Japan National Team China National Team	
	†Maryland	92 103	Japan National Team	64
	†Maryland †Maryland	92 103 106	Japan National Team China National Team	64 71
	†Maryland †Maryland †Maryland	92 103 106 77	Japan National Team China National Team Japan All-Stars	64 71 58





NATIONAL RECOGNITION

Terp forward, **Adrian Branch** was one of only two sophomores named to the 1982-83, Sporting News, Pre-Season All-American Checklist. The list consists of the Top 50 possible All-American candidates in the nation.

Freshman forward, **Len Bias** was also recognized and honored by the Sporting News. He was named to their High School All-American team, consisting of the Top 60 high school seniors in 1981-82.

- Terrapin Olympians



The ultimate individual reward in the world of intercollegiate athletics is to be named an All-American and to hopefully go on to represent the United States in international competition.

Three Terrapin basketball players have earned such berths on the prestigious United States Olympic Team, with all three being selected in the past three Olympic years.

Tom McMillen, who ranks as the number three career scorer in Maryland history, became the first Terp to represent his country. The three time All-American center for Coach Driesell, helped the 1972 U.S. Team, coached by Henry Iba, earn a Silver Medal.

A Rhodes Scholar and eight year veteran of the N.B.A., he is currently playing for the Atlanta Hawks.

Steve Sheppard, known to Maryland fans as "Bear," was selected to the 1976 Olympic team. An integral force in leading the Terps to three national rankings, he also provided that same force in helping the U.S. team, coached by Dean Smith, in its triumph of the Gold Medal in the '76 Games in Montreal.

Buck Williams, Maryland's tenacious power forward for three seasons was the last Terp honored, when he was chosen for the 1980 Olympic team. The team went on to a 4-2 record against various NBA All-Star teams and also defeated the Gold Medal winning 1976 team.

This first-round draft pick of the New Jersey Nets, third over-all, is Maryland's second all-time leading rebounder and is certain to be a player to be reckoned with in the N.B.A., after being named Rookie of the Year in 1981-82.

