
MARYLAND FOOTBALL 1974



THE "OFFENSIVE" DEFENSE



KEN SCHROY-DB



RANDY WHITE-T



JIM BRECHBIEL-DB



KEVIN BENSON-LB



LEROY HUGHES-E



HARRY WALTERS-LB



GUY DEITZ-G



BOB SMITH-SF



DAVE VISAGGIO-G

FACTS ABOUT MARYLAND FOOTBALL

LOCATIO	N College Park, Maryland 20742
PRESIDEN	VT Dr. Wilson H. Elkins
CHANCEL	LOR To be named
FOUNDEL	
1807 as	College of Medicine of Maryland
	anged name to University of Maryland
	erged with Maryland Agricultural College
ENROLLM	IENT 13,145 undergraduate men
	11,306 undergraduate women
	6,794 graduate students
	31,245 total students
ATHLETIC	C DIRECTOR Jim Kehoe
	T AD Alfred J. Hanlon
	CHAIRMAN ATHLETIC COUNCIL:
	Dr. John E. Faber
EXECUTIV	/E DIRECTOR MARYLAND EDUCATIONAL
FOUNDAT	
	Col. Thomas M. Fields
CONFERE	NCE Atlantic Coast
FOOTBAL	L STADIUM Byrd (35,000)

COLORS Red and White, Black and Gold TEAM PHYSICIAN . . . Dr. Stanford A. Lavine TRAINER William "Spider" Fry ASSISTANT TRAINERS Jim Weir John J. Bush

NICKNAME Terrapins (Terps)

MASCOT Testudo (a motorized Terrapin)

HEAD FOOTBALL COACH

Jerry D. Claiborne (Kentucky '50) OFFICE (301) 454-2125 or 2128 HOME (301) 779-4659

ASSISTANT FOOTBALL COACHES

John Devlin (West Chester '59)
Defensive Ends & Linebackers
Jerry Eisaman (Kentucky '60)
Quarterbacks
George Foussekis (Virginia Tech '

George Foussekis (Virginia Tech '68)

Defensive Guards

Joseph Krivak (Syracuse '56)

Receivers

Thomas Groom (Virginia Tech '67)

Offensive Setbacks

John "Jake" Hallum (Newberry '61)

Offensive Line

Thomas Park (West Chester '69)

Recruiting

Dick Redding (Springfield '40)

Junior Varsity

Gib Romaine (East Stroudsburg '66)

Defensive Line

Terry Strock (Virginia Tech '62)

Defensive Secondary

MARYLAND FOOTBALL 1974: Printed by University of Maryland Press, Henry Kuhn Manager

"The University of Maryland in all its branches and divisions subscribes to a policy of equal education opportunity for peoples of all races, creeds and ethnic origins."







TO THE PRESS, RADIO & TELEVISION

We hope the 1974 edition of the Maryland Football Guide will be helpful as you cover the Terrapins this fall.

With this guide goes an invitation to visit us as often as possible. Our offices are located in Cole Field House room 1143.

For additional information do not hesitate to call, day or night, and I will make every attempt to be of assistance to you.

Western Union service (telex) and telephone requests should be made through your local office. We still have excellent service from Western Union but let me know of your requests so I can check on this end to make sure they are filled. Four telephones are available for telecopiers but if you desire exclusive use I suggest you have a phone installed. The sports information office will have a telecopier available also.

Runners will be available to handle and send your copy. Sports Comm will not be available.

Radio space has been reserved for the visiting team network. Additional space requests must be approved by the Director of Athletics.

Requests for Press Box and Photographers passes should be made the first of the week. Only working press will be admitted to the press section and only accredited photographers and game personnel permitted on the sideline.

For those traveling by air and desiring Limousine service, it is more convenient and less expensive to use Baltimore-Washington International, although Washington National is only 45 minutes from campus.

Weekly luncheons will be held with Coach Claiborne each Tuesday during the season.

A play-by-play, halftime and final statistics, scoring summaries and brief post-game comments from the coaches will be provided the working press.

For photographs and additional information address all requests to:

Jack Zane Sports Information Director PO Box 295 College Park, Maryland 20740

SPORTS INFORMATION DIRECTOR

Jack Zane (Maryland '60) OFFICE (301) 8644076 HOME (301) 322-3265

PROMOTIONS DIRECTOR

Russ Potts (Maryland '64) OFFICE: (301) 454-4687 HOME: (301) 422-3204

ASSISTANT

Steve Sigafoose (Maryland '72) OFFICE: (301) 454-2123 HOME: (301) 439-0319

(Cover photo by Richard Farkas)

Table of Contents

All-Americans
All-Conference
Assistant Coaches
Athletic Department Directory
Athletic Director – Jim Kehoe
Awards - National
Awards – Maryland
Coaches 1892-1973
Faculty Committee
Head Coach: Jerry Claiborne
Opponents 1974
Opponents Schedules 1974
Opponents Series Records: All-Time
Opponents Series Records: 1974
Outland Trophy Candidate
Outlook – 1974
Player Profiles
President – Dr. Wilson Elkins
Records
Results Year By Year
Review of 1973
Roster Alphabetical-Numerical
Roster Signees
Schedule-JV
Single Season Leaders
Statistics – 1973
Training Staff

MARYLAND'S BOWL RECORD

Jan. 1, 1948 Gator Bowl – Maryland 20 Georgia 20
Jan. 1, 1950 Gator Bowl – Maryland 20 Missouri 7
Jan. 1, 1952 Sugar Bowl - Maryland 28 Tennessee 13
Jan. 1, 1954 Orange Bowl – Maryland 0 Oklahoma 7
Jan 1, 1956 Orange Bowl - Maryland 6 Oklahoma 20
Dec 28 1973 Peach Rowl Maryland 16 Georgia 17

Lettermen Returning From 1973-74

(Starters of 2 or more games in CAPS)

Offense: 23

WR-FRANK RUSSELL (Sr.)
QT-FRANK ROMANO (Sr.)
QG-JOHN VESCE (Sr.)
C-BOB LANGE (Sr.) Marion Koprowski (Jr.)
SG-Tom Schick (Jr.) John Nash (Jr.) Ed Fulton (So.)
ST-STAN REOGERS (Sr.)
TE-WALTER WHITE (Sr.) Don Weiss (Jr.) Bob Raba (So.)
John Alkire (Sr.)
WB-JOHN SCHULTZ (Jr.) Kim Hoover (Jr.) Ken Roy (So.)
TB-LOUIS CARTER (Sr.) Rick Jennings (Jr.)
FB-ALAN BLOOMINGDALE (Sr.) GEORGE SHIHDA
(Jr.) Joe Brancato (Sr.)

OB-BEN KINARD (Sr.) BOB A VELLINI (Sr.)

Defense: 20

DE-LEROY HUGHES (Jr.) Rod Sharpless (Jr.) Ralph Fisher (So.)

DT-RANDY WHITE (Sr.) Joe Campbell (So.) Rick DiCaprio (Sr.) DG-GUY DEITZ (Sr.) DAVE VISAGGIO (Sr.) Paul Divito (Sr.)

LB-HARRY WALTERS (Sr.) KEVIN BENSON (Jr.) Jim Santa (Sr.) Steve Zannoni (Sr.)

DB-KEN SCHROY (Sr.) PAT ULAM (Sr.) JIM BRECHBIEL (Jr.) Mike Cielensky (Jr.) Joe Younge (Jr.) SF-BOB SMITH (Sr.) Pete Zachary (Jr.)

Kicking Specialists: 2

Placement-STEVE MIKE-MAYER (Sr.) Punter-PHIL WAGANHEIM (Sr.)



Special Note

Dr. John W. Dorsey was appointed August 1, 1974, as Acting Chancellor of the University of Maryland at College Park. A 1958 Phi Beta Kappa graduate of the University, Dr. Dorsey has served since 1970 as Vice Chancellor for Administrative Affairs for the College Park Campus. As Acting Chancellor, he will be the chief executive officer of the nation's 10th largest campus.

A native of Hagerstown, Md., Dr. Dorsey earned the Master's and Ph.D. Degrees in economics from Harvard University. He also received a certificate from the London School of Economics. He follows Dr. Charles E. Bishop, first Chancellor of the College Park Campus, who resigned in June after four years to become President of the University of Arkansas.

1974 SCHEDULE

LOCATION	TIME
College Park, Md.	1:30
	7:30
na College Park, Md.	1:50
Syracuse, N.Y.	1:30
	1:30
<u> </u>	1:30
na State College Park, Md.	1:30
University Park, Pa.	1:30
	1:30
Norfolk, Va.	2:00
Charlottesville, Va.	1:30
	College Park, Md. Tampa, Fla. College Park, Md. Syracuse, N.Y. College Park, Md. College Park, Md. College Park, Md. University Park, Pa. College Park, Md. Norfolk, Va.



1973 RESULTS

	70 1120021	•		
DAT	E OPPONENT	LOCATION	SCORE	ATTENDANCE
Sept	ember			
15	West Virginia	College Park, Md.	Lost 13-20	35,112
22		Chapel Hill, N.C.	Won 23— 3	37,500
29	Villanova	College Park, Md.	Won 31— 3	31,260
Octo	ber			
6	Syracuse	College Park, Md.	Won 38- 0	32,800
13		Raleigh, N.C.	Lost 22-24	39,200
20		Winston-Salem, N.C.		19,500
27	Duke	Norfolk, Virginia	Won 30–10	20,500
Nove	ember			
3	Penn State	College Park, Md.	Lost 22-42	44,135
10		College Park, Md.	Won 33- 0	22,300
17		Clemson, S.C.	Won 28–13	31,500
24	Tulane	College Park, Md.	Won 42— 9	19,416
		WON 8 LOST 3		
		PEACH BOWL		
Dece	mber			
28	Georgia	Atlanta Georgia	Lost 16-17	38.107

SPECIAL DAYS AT BYRD STADIUM BAND DAY Oct. 12 — Clemson HOMECOMING Oct. 19 — Wake Forest KID'S DAY

Nov. 9 - Villanova

TERRAPIN HEADQUARTERS On the Road

vs Florida Sept. 21 Tampa, Florida Hawaiian Village 2522 No. Dale Mabry (813) 877-6181

vs Syracuse
Oct. 5
Syracuse, New York
Syracuse Motor Inn
7th North and Electronics Pkwy
(315) 457-1122

vs Penn State Nov. 2 University Park, Pa.

Holiday Inn 1450 South Atherton St. US Route 322 South

(814) 238-3001

vs Duke Nov. 16 Norfolk, Virginia

Holiday Inn Midtown 930 Virginia Beach Blvd & Tidewater Drive

(804) 622-2361

vs Virginía Nov. 23 Charlottesvílle, Va. Mt. Vernon Motel U.S. 29 & 250

(804) 296-5501

MARYLAND'S OUTLAND TROPHY CANDIDATE

Randy White — Defensive Tackle



photo by Randy Routt Washington Star-News

At home in Maryland weight room

Maryland Tackle Dick Modzelewski was awarded the Outland Trophy in 1952, and Duke's Mike McGee captured the treasured trophy in 1959. Now Maryland's Randy White is considered a top candidate to return the trophy to Maryland for the second time and the Atlantic Coast Conference for the third time.

White is not only a top candidate for the Outland Trophy (honoring the outstanding interior lineman and selected by the Football Writers Association of America) but many consider him the "Outstanding College Football Player of the United States". Another award is given for that.

White is a Sports Information Director's dream. Just sit back and listen to what the writers and his coach have to say about the talented youngster.

Larry Felser in the Sporting News reports "For the fourth consecutive year the No. 1 pick on the NFL board may be a defensive lineman. The string started with Walt Patulski, now a Buffalo starter, went to John Matuszak, a Houston starter and continued last winter with Ed Jones, the Tennessee State giant drafted by Dallas."

"The man most likely to extend the string is Randy White, the swift and tough Maryland Terrapin. Some say he is the best defensive lineman to come out of Maryland since Stan Jones, now Buffalo's defensive line coach."

Jerry Claiborne, Maryland's veteran coach says of White, "He will be one of the nation's best football players this season. If there is a better defensive tackle around I'd hate to meet him, because, well, he'd have to be some kind of player."

"Randy is a good football player because he'll do anything you ask of him. He's almost too cooperative at times.

He's so coachable, he serves as an example for everyone else."

Jerry McCoin, Publisher of Southern and Southeastern Football publications says; "Outstanding player in the league? Randy White. Hands up. I know the old saying is "Hands down" but Randy is 6-4, about 250, lifts almost twice his weight and catches and captures running backs from behind. When Randy is around the better stance is hands up."

Paul Attner, of the Washington Post, has watched Randy White perform longer than any other reporter covering the Terrapins and reports; "Envision for a moment the perfect All-American defensive lineman. He would stand, oh, about 6-4 or 6-5, would weigh maybe 250 pounds, have muscles like Charles Atlas, the quickness of a Bob Lilly, the meanness of a Joe Greene, the durability of a marathon runner. An Impossible mixture? Meet Randy White."

"White is 6-4. He weighs 248 pounds. He bench-presses 430 pounds. He runs the 40 in 4.6. He catches enemy runners from behind with regularity, frightens opponents so much they frequently run away from him, never tires and just loves to hit anything that moves. In short, he performs like an All-American should."

In explaining White's dedication to improvement Attner reports "Thanks to almost daily workouts in the weight room — either at Maryland or in a YMCA in his home town of Wilmington, Del., White has increased his weight by 36 pounds, his strength by 220 pounds and lowered his speed by three-tenths of a second."

What has emerged Attner says "is an awesome-looking man with an enormous neck, wide shoulders, large chest and a model-slim waist. It is enough to send fear through any opponent who must face White across no-man's land in

those fall weekend wars."

Attner continues "A Tulane halfback won't forget him, not for a while. The Green Wave runner thought he was going to daylight last season. Instead, he ran into what must have seemed like a brick wall named White. The player came to a jarring stop, flipped in the air and crashed to Mother Earth. The collision even stunned the home crowd at Byrd Stadium."

"White might be even more sensational on a team with a more free-lance defense" says Attner "But under Claiborne's regimented scheme he ad-libs infrequently, even if the natural urge is to roam. But once in a while he has a chance to unleash an out-and-out quarterback chase, running down his victim from behind much as a cheetah captures its prev."

Kent Baker of the Baltimore Sun reported "During the mid-week lull between the University of Maryland's third and fourth football games this season, a daring thief carted

off Randy White's home jersey."

'At the time a Terrapin jersey carried about as much prestige as a deflated football, but the burglar obviously

was someone with acute foresight."

"The person who filched No. 74 now possess the battle shirt of a full-fledged All-American, Maryland's first on the Associated Press first team since center Bob Pellegrini in 1955."

"It does not take long to realize Randy White, wearing

any number, is a gem of a football player" says Baker.
"White, the sixth collegiate All-America from Delaware high schools, is quiet, almost shy" reports Baker, "and even Bob Hope (on his national TV show) could not evoke much emotion from him when he said White was "quick enough to correct a mistake before the instant replay."

Bill Schellhammer of the Wilmington Evening Journal reports; "It is also very much part of the White psychological makeup not to spend time looking backward - or too far forward either."

photo by Ron Dubick, Wilmington Evening Journal At home in Wilmington, Delaware

Randy White says "Its great that I made All-American but I realize that I'm just one guy here and the others are just as important. Coach Claiborne has always stressed the team philosophy and we really practice it here. No one's more important than any other. I wouldn't be where I am if it wasn't for my teammates. You can't single out just one guy. It feels good but it took a lot more than me to get me where I am.'

"Now they'll be guys trying to knock me off because of the recognition. I'll just have to be tougher or else it'll

happen.'

Guy White Randy's father, says "Randy making All-American didn't come as a surprise to me. I knew it was just a matter of time. He works at it. He worked construction all last summer and I know he'd come home dead tired. Then he'd go lift weights all night. He's determined."

Sports Information Director notes: Football came naturally to Randy since his father Guy White had played three years of offensive end at West Chester State where he majored in physical education. He also played in a Bowl game, the Tobacco Bowl in Johnson City, Tennessee against Appalachian State, winning a 7-3 decision.

Randy White knows what it takes to become an Outland candidate and is quite familiar with the qualities of a Heisman Trophy winner. He personally clashed with John Cappelletti 10 times in Byrd Stadium last fall and twice left the Nittany Lion lying in his own backfield.

Randy's 1973 Awards:

Associated Press First Team All-American Co-Winner Delaware "Athlete of the Year" All Atlantic Coast Conference Associated Press National Lineman of the Week Co-Winner Brookland Club "Defensive Player of the Year" James M. Tatum Memorial Award



photo by Richard Farkas, University of Maryland At home in Maryland's Byrd Stadium

THE 1974 OUTLOOK

In his third year at College Park Jerry Claiborne is facing perhaps the toughest schedule the University of Maryland football team has ever tackled. The Terrapins open the season with Alabama in Byrd Stadium and then visit Tampa to meet the University of Florida the following Saturday.

The Terps also meet another contender for the National Championship in Penn State and another top 20 team in

North Carolina State.

The Coaching Staff, team and fans are greeting the 1974 season with enthusiasm and accept it as a challenge. The enthusiasm began to build last November in Clemson, South Carolina with the bid to the Peach Bowl and resulted in a 42-9 whipping of a good Tulane team the following Saturday and a berth in the top 20 for the first time since 1955.

The enthusiasm was nurtured during the summer as the pre-season publications unanimously ranked the Terps in the top 15. Two publications Game Plan and Sports Quarterly's Football Roundup ranked the Terrapins ninth

in the nation.

Fortunately Claiborne has his program well established and the Terrapins are returning 45 lettermen from the first Bowl team in 19 years, the first winning team in 11 years and the second highest scoring team in Maryland football history.

Also there is the presence of Claiborne. "He has always tried to be the best in everything he does and it has rubbed off on us," says Randy White. "He has an effect on everybody. He's given us organization, confidence, continuity and winning. Everyone believes in him, that's the important thing. He says 'Do this and you'll win' and we have."

Eleven starters return from the exciting offense of last year and eight regulars return from the nationally ranked

detense.

For the first time since 1951 (Bob Ward) the Terrapins begin the season with a First Team Associated Press All-American on the squad in Defensive Tackle Randy White. Also for the first time ever the Terrapins open the season with three All-ACC selections in the lineup in White, Bob Smith and Louis Carter. Smith is bidding to become Maryland's first three time first team selection.

Randy White may well be the best football player to ever play at Maryland. He leads a defensive unit that believes its wide tackle six alignment is the ultimate, has a secondary that has played together for two years and a outstanding linebacker in Harry Walters. Smith anchors the secondary at safety and is one of the best punt return men in the nation.

The high scoring offense has Carter at tailback and two exceptional pass receivers in Frank Russell, split end and Walter White at tight end. Bob Avellini and Ben Kinard return at quarterback and Leon Harris had a fine spring practice there.

The running game should again be exceptionally strong with Carter, 801 yards plus 126 in the Peach Bowl, Rick Jennings and Alan Bloomingdale. Carter scored 14 touch-





downs last fall and on the halfback option threw a total of 11 passes, completed 8 for 231 yards and six touchdowns. His total included a record 68 yard toss against Georgia in the Peach Bowl.

Russell grabbed 41 passes for 503 yards and is considered a outstanding blocker as well from his split end position. Walter White pulled in 29 passes for 528 yards and six touchdowns from his tight end position.

The offensive line is anchored by Stan Rogers a 6-4, 255 pound senior who bench presses over 400 pounds and is the

strongside tackle.

Steve Mike-Mayer returns as one of the best place kickers around. In two years he has set career records for Most Points by a placekicker, 134, and field goals 25. He has converted 25 of 50 field goal attempts and hit 23 of 31 attempts from within 45 yards. His longest attempt was 64 yards and he was successful on a record 54 yarder. Mike-Mayer also kicks off into or beyond the end zone with consistency.

Major losses from 1973 were All-American Paul Vellano, defensive guard, Ken Scott, defensive tackle and Bart Purvis offensive guard. Others were Al Neville, quarterback, Kevin Ward and Mickey Riggleman defensive ends and Bill

Murphy offensive guard.

Despite the loss of Vellano the Terps should be strong at guard with Guy Deitz and Dave Visaggio. Both have seen duty as starters in the past. Visaggio suffered a knee injury last fall and missed spring practice but returns at full strength. Deitz was one of the hardest workers on the squad during the spring and should become a star this fall.

Ken Schroy, Jim Brechbiel, Pat Ulam and Joe Younge along with Smith give the Terps experience and depth in

the defensive secondary.

John Schultz, Kim Hoover and Ken Roy are three outstanding wingbacks. Roy has seen action at tailback also. As a freshman Roy gained 126 yards rushing for a 4.1 average per carry and completed his only pass for a 34 yard touchdown against Penn State. He also caught a touchdown pass and scored one td running.

LeRoy Hughes, Rod Sharpless and Junior College transfer Bill Evans give the Terps strength at defensive end. Kevin Benson, although only a junior returns as a starter for the third year. With Walters on the other side and Jim Santa and Steve Zannoni returning as lettermen the linebacking

corp also has depth.

Guard John Vesce, Center Bob Lange and Tackle Frank Romano all return as offensive starters with only Guard Bart Purvis, now with Green Bay, missing. Competition is strong for the spot Purvis vacated as it is also with the spot left open by Ken Scott at defensive tackle. Ralph Fisher, Joe Campbell and Russ LaHayne all had a fine spring at defensive tackle and either one could gain the starting role.

STRENGTH AND QUICKNESS

COLLEGE PARK—Maryland Football Coach Jerry Claiborne rates strength and quickness high on his list of tangibles contributing to a winning football team. He was appalled at the lack of both attributes when he assumed the duties as the Maryland Coach in December of 1971.

In his initial testing of the Terrapins only seven were able to bench press over 250 pounds and only 14 ran the 40 yards in 4.9 or less. Claiborne immediately established a weight training program that has had phenomenal success with his ability to motivate others a major contributor to the results.

On August 20 of 1973 39 players pressed over 250 pounds and 23 of them were among the initial group. Also 44 men ran the 40 in 4.9 or less. In March of 1974 69 players pressed over 250 pounds and 49 ran the 40 in 4.9 or better. Of this group 36 pressed better than 300 pounds with Randy White topping the list at 430.

The weight training program received a big boost last fall with the addition of the new football facilities that include one of the finest weight rooms in any collegiate facility.

All-American Defensive Tackle Randy White has proven just what dedication and adherence to the program can accomplish. He enrolled at Maryland as a 212 pounder who ran a 4.9 forty and could bench press 260 pounds. Now he

bench presses 430 pounds, runs the 40 in 4.6 and weighs in at 248 pounds.

Demonstrating that the program is just as beneficial to the backs Louis Carter, a 190 pounder, bench pressed 230 pounds and ran the forty in 4.8. He now presses 315 pounds, weighs 201 pounds and ran three consecutive 4.5 40 yard sprints recently. Pat Ulam a defensive back improved from a 5.0 forty and 230 pound bench press to 4.8 and 300 pounds on the bench press.

While Randy White leads the strength tests with his 430 pound bench press three others have topped 400 pounds. Linebacker Kevin Benson, Offensive Tackle Stan Rogers and Defensive Guard John Zernhelt, are just ahead of Tom Sullivan, 390, and Linebacker Harry Walters, 380.

Tailback Carter and Defensive Back Mike Cielensky lead the backs in pressing 315 pounds with Fullback Ralph Fisher at 305 pounds.

Offensive Backs Carter, Rick Jennings, Defensive Backs Dan DeCarlo, Ken Schroy all have been timed in 4.5 for the 40 yard sprint with Defensive Back Jim Brechbiel, Receiver Frank Russell, Defensive Tackle Randy White and Tight End Walter White all 4.6 sprinters.

Linebackers Kevin Benson 4.7 and Harry Walters 4.75 along with Jim Santa 4.75 have the quickness to go along with their strength. Halfback Kenny Roy also runs a 4.75.

	IMPROVEMENT CHART								
		250	275	300	3 50	37 5	400	430	
December	1971	5	2	0	0	0	0	0	
March	1972	17	11	8	0	0	0	0	(same group)
August	1972	16	6	39	3	0	0	0	(same group)
March	1973	11	13	20	3	0	0	0	(less seniors)
August	1973	10	19	17	4	2	1	0	(same group)
March	1974	22	11	23	7	2	3	1	(less seniors)

	THE STRONGE	ST	325	Russ LaHayne	(DT)	280	Guy Deitz	(DG)	4.7	Kevin Benson	(LB)
			325	Paul Divito	(DG)	280	Tim Wilson	(TB)	4.7	William Brown	(WR)
430	Randy White	(DT)	315	Louis Carter	(TB)	280	Joe Brancato	(FB)	4.7	William Evans	(DE)
400	Stan Rogers	(OT)	315	Mike Cielensky	(DB)	280	Joe Campbell	(DT)	4.7	John Schultz	(WB)
400	Kevin Benson	(LB)	315	Rod Sharpless	(DE)	280	Jabe Brazzle	(OG)	4.7	Bob Smith	(DB)
400	John Zernhelt	(DG)	315	Larry Seder	(DT)	280	John Schultz	(WB)	4.7	George Shihda	(DE)
390	Tom Sullivan	(OG)	315	Jim Richey	(TO)			()	4.7	Pete Zachary	(DB)
380	Harry Walters	(LB)	315	Dan Foster	(DE)		THE QUICK	FST	4.7	Ken Roy	(WB)
365	George Shihda	(DE)	315	Bob Lange	(C)		THE QUICK	DD I	4.8	Ralph Fisher	(DT)
360	Dave Visaggio	(DG)	310	Dan DeCarlo	(FB)	4.5	Louis Carter	(TB)	4.8	Dan Foster	(DE)
350	Bob Raba	(TE)	305	Ralph Fisher	(DT)	4.5	Ken Schroy	(DB)	4.8	Milt Gardner	(TB)
350	Richard DiCaprio	` (300	Pat Ulam	(DB)	4.5	Rick Jennings	(TB)	4.8	James Hagan	(WR)
350	Tom Schick	(OG)	300	Steve Zannoni	(LB)	4.5	Dan DeCarlo	(FB)	4.8	Doug Harbert	(DB)
350	David Conrad	(OG)	300	William Fotta	(LB)	4.6	Jim Brechbiel	(DB)	4.8	LeRoy Hughes	(DE)
350	Tim Barge	(LB)	300	Ed Fulton	(OG)	4.6	Randy White	(DT)	4.8	Jim Santa	(LB)
345	John Vesce	(OG)	300	Ted Klaube	(DG)	4.6	Walter White	(TE)	4.8	Tom Scarbath	(QB)
340	Larry Peterson	(DG)	300	Jeff Kelley	(LB)	4.6	Charles White	(WR)	4.8	Rick Schmaltz	(WR)
325	Jim Santa	(LB)	290	Marion Koprows		4.6	Ben Kinard	(QB)	4.8	Rod Sharpless	(DE)
325	Frank Romano	(OT)	280	Jim Brechbiel	(DB)	4.6	Frank Russell	(WR)	4.8	Pat Ulam	(DB)
325	Gene Ochap	(C)	280	Ken Roy	(WB)	4.6	Mike Cielensky	(DB)	4.8	Harry Walters	(LB)
325	John Nash	(OG)	280	Walter White	(TE)	4.6	Phil Waganheim	(KS)	4.8	Tim Wilson	(TB)
323	30111114311	(00)	200	White William	(12)			(220)		1 2.1 1.0011	()

TV COVERAGE



Georgia Bulldogs gang up on Alan Bloomingdale in Peach Bowl.



Byrd Stadium with 44,135 fans on hand. Cole Field House and Tennis Courts to upper right. Shipley Field and Football practice Field to upper left of stadium.

Local TV Schedule for the Terrapins:

WMAL-TV	(Channel 7)	Washington, D.C.
WDCA-TV	(Channel 20)	Washington, D.C.
WBFF-TV	(Channel 45)	Baltimore, Md.
WIZ-TV	(Channel 13)	Baltimore, Md.

WJZ-TV	(Channel 13) Balt	imore, Md.	
Alabama	September 14	11:03 p.m.	WMAL-TV
		10:30 p.m.	(delayed telecast) WBFF-TV
		10.50 p.m.	(delayed telecast)
Florida	September 21	7:30 p.m.	WDCA-TV, WBFF-TV (live)
North Carolina	September 28	1:40 p.m.	WMAL-TV, WJZ-TV (live) ABC Regional game of the wee
Clemson	October 12	10:30 p.m.	WBFF-TV (delayed telecast)
North Carolina	October 26	11:03 p.m.	WMAL-TV
State		•	(delayed telecast)
		10:30 p.m.	WBFF-TV
			(delayed telecast)
Penn State	November 2	11:03 p.m.	WMAL-TV
			(delayed telecast)
		10:30 p.m.	WBFF-TV
			(delayed telecast)

The Jerry Claiborne Show will be seen Sundays at 12:30 on WMAL-TV beginning September 8, 1974.



Linebacker Harry Walters returns Interception against Georgia in Peach Bowl.



Dr. Wilson Elkins, President University of Maryland, All-American Randy White, ABC's Howard K. Smith and Coach Jerry Claiborne at the "M" Club Banquet.

DIRECTOR OF ATHLETICS

JIM KEHOE



James H. Kehoe assumed the duties of Director of Athletics at the University of Maryland on July 1, 1969 after

serving as Maryland Track Coach for 23 years.

His five years as Terrapin AD have been exciting to say the least. The Terps have become National Powers in basketball, football and lacrosse and host the Carmichael Cup, symbolic of athletic supremacy in the Atlantic Coast Conference.

It was Kehoe who lured Coach Lefty Driesell to Maryland to become the Terp basketball coach and then obtained the services of Jerry Claiborne to guide the Terrapin football fortunes. He also brought Bud Beardmore back to

Maryland to take charge of the lacrosse program.

The combined record of basketball, football and lacrosse in 1968-69, the year prior to Kehoe's taking over, was 17-30. This past year with Driesell, Claiborne and Beardmore having established their programs the same three sports recorded a 39-11 record and national ranking in all three.

Kehoe is directing one of the few athletic programs in the nation that is not operating at a deficit yet continuous

improvement in the physical facilities is evident.

He lured his former track teammate Col. Tom Fields into retirement from the Marine Corp to direct the Maryland Educational Foundation and instituted a drive to revamp the image of Maryland athletics. This past year the Maryland Educational Foundation exceeded its 350,000 dollar goal and the Terrapin Club increased its membership to over a thousand.

The athletic image has benefited not only from winning but from one of the finest radio and television networks in the nation. Over three-quarters of a million fans watched the Terps in person last year and many more benefited from national telecasts in both football and basketball. In addition from 20 to 30 stations carry the football and basketball games on radio as compared to only one station

During his tenure as AD the Terps have won a NCAA Championship in Lacrosse and twice finished as runner-up for the National title, won the National Invitational Tournament Basketball Championship and gained the finals of the NCAA Eastern Regional Tournament for the first time, and the football team played in the Peach Bowl. It was the first Bowl appearance for the Terps since the 1955 team visited the Orange Bowl and the best record in 18 years.

Within the ACC the Terps won 22 of 64 Championships under Kehoe direction as compared to 13 for runner-up North Carolina. Maryland has now captured 117 titles since the ACC was formed in 1953. North Carolina has won 54

to rank second.

He has the Terps competing against the best in the Nation as the basketball team opened the 1973 season at UCLA and in 1974-75 will host UCLA and Notre Dame in Cole Field House. Claiborne's football team closed out the 1973 season with a 42-9 defeat of Tulane in Byrd Stadium, after hosting Penn State there earlier, opens the 1974 season with Alabama and follows that with a trip to Tampa to meet Florida.



As Maryland Track Coach Kehoe saw his teams capture the ACC Indoor and Outdoor Championships in all but one year of the ACC's existence. He won the first and last 14 in both and in addition captured eight cross Country titles including his last six as a coach.

After taking over as Track and Cross Country Coach in 1946 his teams won a total of 48 Southern and ACC team titles. In dual meet competition his teams were undefeated for his last nine years and the track team had a winning streak of 27 straight victories and the cross country team 29 at his retirement.

Maryland won the IC4A track titles in 1965-1966 and

1969 to claim Eastern track supremacy.

Perhaps his greater moment as a coach was reserved for his final season as track coach. In his final meet, by the margin of a single point, Maryland defeated heavily favored Villanova for the IC4A outdoor championship. Kehoe declared this his "greatest track victory" during his career as a coach.

A native of Bel Air, Maryland, where he starred in several sports, Kehoe entered Maryland in 1936 and concentrated on track and cross country. He lettered in all three of his varsity seasons, was undefeated in dual meet competition and won several Southern Conference titles in indoor and outdoor competition. He also established indoor and outdoor records in the 880 yard and two mile runs.

While a student at Maryland he was president of the Men's League, and a member of Omicron Delta Kappa Na-

tional Honorary Fraternity.

In addition to coaching at Maryland he served as a Associate Professor of Physical Education and Director of Intramural Athletics. He holds an Honorary Doctors Degree

from Steed College in Tennessee.

During World War II he served as an officer with the 81st Infantry Division in the Pacific, rising from the rank of private to Lieutenant Colonel upon retirement. He participated in the Philippine Islands and Central Pacific Campaigns and was awarded the Bronze Star, American Service Medal, Asiatic Pacific Medal, Victory Medal and Philippine Liberation Medal.

Kehoe is married to the former Barbara Riggs England, a 1943 Maryland graduate. The Kehoe's have four children; daughters Courtney Ann, Barbara Sue and Mary Lou and a son Jim. Courtney Ann and Jim are graduates of the University.

JERRY CLAIBORNE Head Football Coach

Success and Jerry Claiborne are synonymous in academics and athletics, first as an outstanding student athlete at Kentucky, as the head football coach at Virginia Polytechnical Institute, as the defensive coordinator for Colorado's third ranked Bluebonnet Bowl Champions and as the head football coach at Maryland.

Claiborne was named the Coach of the Year by the Atlantic Coast Conference Sportswriters Association last year, the first Maryland Coach to receive this honor since the late Jim Tatum was honored in 1955. He was named the District III Coach of the Year by the American Football Coaches Association and was one of the top four in their balloting for National Honors. He was runner-up for National Coach of the Year honors in the United Press International poll.

All of the above was achieved in only his second year at the University of Maryland where the Terrapins had won only nine games in five years prior to his arrival and 13 games in the previous six years. In two years in College Park Claiborne has won 13 games, including eight last year and led Maryland to a bowl for the first time since the 1955 team visited the Orange Bowl.

His 1973 Terrapins dropped a tough 17-16 decision to Georgia in the Peach Bowl, were ranked among the top 20 teams in the nation in all of the polls, were the second highest scoring team in Maryland football history, were only the seventh Maryland team to win eight games in a single season and the sixth bowl team in 81 years of competition at College Park.

He developed the first winning team in College Park since 1962 and only the undefeated, 10-0 team of 1955 surpassed the 1973 record in the past 19 years.

Pre-season publications have listed his 1974 Terrapins as high as ninth and all rank the Terps among the top 15 teams in the nation.

The press and players alike credit Claiborne for the meteoric rise in Maryland's football fortunes. Paul Attner reported in the Washington Post "a nucleus of fine athletes, a experienced staff, but most importantly the man himself projected something to the Maryland team and the entire football program that had been lacking. He came in talking about winning. He talked about it so much he soon had everyone believing it".

Richard Kucner, in the Baltimore News-American, says; "Claiborne's young followers thrive on high-intensity emotion, and the Pied Piper of College Park has them whistling a merry tune. He does it quietly, with sincerity his chief selling point".

The players add; "He has so much confidence in himself that he makes a believer out of you" said End Frank Rus-



sell. "He's built that winning confidence in us. We've always had the physical ability. He's changed our mental outlook".

Paul Vellano, a 1973 All-American now with the World Football League, says "A team of Coach Claiborne's just can't be a loser. He's just got a air about him. He's confident and very obviously a leader, and we believe in him 100 percent. He always seems to keep his emotions under control. He's always got control of the situation".

Vellano adds; "Our scouting reports are like term papers, 14-15 pages thick. By Saturday we were ready. Coach Claiborne never quits working. He's always in his office and his assistants are too. The guy is a winner, he works awfully hard, he treats you right and you don't want to let him down."

Terp Tackle Ken Scott, also now in the WFL, paid Claiborne the supreme compliment last winter. "I've never seen anyone who can go like he can" said Scott. "He always knows what he wants to do, minute by minute. He's never sloppy. He never yells at practice, never raises his voice. And he never cusses. I admire him as much as any man I've ever known."

Claiborne lured more fans to Byrd Stadium last fall then ever visited there in a single season in the past. Only Clark Shaughnessy in 1942, Paul "Bear" Bryant in 1945 and Jim Tatum in 1947 have moved onto the football scene in College Park with the success of Jerry Claiborne in Maryland's 81 year history.

In Vellano, runner-up for ACC "Player of the Year" honors and Randy White, Delaware's "Athlete of the Year" Claiborne has developed Maryland's first All-Americans since Gary Collins in 1961. Claiborne greeted Vellano as a 285 pound sophomore in December of 1971. In August of 1972 Vellano reported as a trim 232 pounder, worked on a weight training program, played at 240 pounds as a junior and 252 pounds last year. Randy White developed from a 212 pounder, who could bench press 260 pounds, to a 248 pounder who can now bench press 340 pounds and runs a 4.65 forty.

When Claiborne reported to College Park he freeted seven men on the football team with the strength to bench press 250 pounds or better. Last fall the roster listed 39 men pressing over 250 pounds with 17 topping the 300 pound mark four topping 400 pounds, and 23 were among the initial group tested.

During spring practice 69 players pressed over 250 pounds, and 49 ran the 40 in 4.9 or better. Of this group 36 pressed better than 300 pounds.

Claiborne is no newcomer to building winning football programs. In 1963, his third year at Virginia Tech, he was named Southern Conference Coach of the Year after leading the Gobblers to a 8-2 record. In 1966 he led Virginia Tech to the Liberty Bowl and was named the District III Coach of the Year and in 1968 he again returned to the Liberty Bowl with the Gobblers.

In 12 years as a Head Coach he has won 61 percent of his games, ranking among the top 25 active coaches in the

nation. He has been honored with coaching duties in the Blue-Gray and Coaches All-American game. His program at Virginia Tech produced four All-American players while in two years at Maryland he has produced two first team All-Americans and a pair of backs with Honorable Mention honors on the Associated Press team. Three of the four are back for the 1974 season.

In 1949 Claiborne was named the Outstanding Senior on the University of Kentucky's Orange Bowl team. He was a outstanding defensive back while playing for Paul Bryant at Kentucky and a superior assistant coach while serving with Coach Bryant at Kentucky, Texas A & M and Alabama. He has also served with Frank Broyles at Missouri and Eddie Crowder at Colorado.

Coach Claiborne was born in Hopkinsville, Kentucky where he had outstanding athletic and academic careers in high school and continued the same at the University of Kentucky. During his senior year at Kentucky, the defensive secondary, of which he was a member, established and still holds the NCAA record for pass interception returns.

In addition to his outstanding athletic endeavors, he was held in high esteem academically, elected into several honorary leadership-scholarship organizations including Lamp and Cross and Omicron Delta Kappa. He was also selected as the Outstanding Senior in the College of Education and graduated from the University of Kentucky with high distinction, accumulating a 2.7 out of a possible 3.0 grade point average.

In 1968 he was elected to the University of Kentucky Hall of Fame.

Claiborne began his coaching career at Augusta Military Academy as head football coach and basketball mentor. The first year his basketball team won the state prep



Jonathan

Katie

Eileen

David



championship and the second year his football team won the state championship.

After two years at the Academy, Coach Claiborne returned to his Alma Mater as assistant coach with Paul Bryant. After two seasons Coach Bryant moved to Texas A&M and with him went Coach Claiborne as defensive coordinator. In two short years Texas A&M was the Southwestern Conference champions and Coach Claiborne's defense led the league.

When Claiborne arrived at Maryland the Terps were ranked last in the ACC in defense. The Terps have led the league in defense the past two years and are nationally ranked in total defense, rushing defense and defense against scoring.

The Terps held opponents to 112 yards per game this past season for an average of 2.6 yards per play and 11.3 points a game.

While excelling on defense the Terrapins were also ranked second in the ACC in pass offense with 140 yards per game and had the best completion percentage .593 of any team in the league. Maryland completed more passes than any team in the league, 118, and averaged eight yards per attempt and 13 yards per completion.

The 29 point per game production trailed only the 33 points recorded by North Carolina State.

Coach Claiborne is a active member of the Fellowship of Christian Athletics and has served as a Deacon in the Baptist Church. While in Virginia he served as State Chairman of the Cancer Crusade and currently is serving as the Prince Georges County Chairman for the Cancer Crusade. The Virginia campaign raised over \$1,000,000 for the first time in the history of the State with Claiborne as Chairman. On a national basis Coach Claiborne was again honored by his fellow countrymen when he was selected as one of the "Outstanding Young Men in America."

Mrs. Claiborne, the former Faye Hooks, of Hopkinsville, is also a University of Kentucky graduate. The Claiborne's have two sons and two daughters, David, 21, Johnathan 17, Katie 15 and Eileen 11. Coach Claiborne is 44. Johnathan

was a defensive star for the Maryland Junior Varsity this past season as a freshman. He excelled as a defensive safety.

THE COACHING RECORD

Equaled longest coaching tenure, 10 years, in history of Virginia Tech football. Most wins, 61, by a Virginia Tech coach. Won over 60 percent of his games, ranking among top 20 active coaches.

VIRGINIA TECH

1961	4-5-0
1962	5-5-0
1963	8-2-0 (SC Coach of the Year)
1964	6-4-0
1965	7-3-0
1966	8-2-1 (NCAA Dist. III Coach of the Year)
1967	7-3-0
1968	7-4-0
1969	4-5-1
1970	5-6-0
Total	61-39-2

	MARYLA	AND	
1972	5-5-1		
1973	8-3-0 (ACC & NCA	A Dist. III Coacl	hes of the Year)
Total	74-48-3		
	BOWL REG	CORD	
1966	Liberty Bowl 7	Miami	14
1968	Liberty Rowl 17	Micciccinni	3/1



THE ASSISTANT COACHES

John Devlin (West Chester '59) Defensive Ends & Linebackers

Coach Devlin works with the group that Coach Claiborne has often mentioned as the key to the success of the wide tackle six defense. The linebackers are especially important to this defensive alignment. In Harry Walters he has one of the finest linebackers in the nation and Kevin Benson, a junior, has started for two years on the other side.

Devlin joined the Terps in 1973 replacing Bobby Ross who assumed the head coaching duties at The Citadel.

He is quite familiar with the Terrapins defensive alignment having served with Coach Claiborne at Virginia Tech from 1966 thru 1970 in the same capacity.

He served as the defensive line coach at Florida State for two years before rejoining Coach Claiborne at Maryland.

The native of Norristown, Pennsylvania began his football career at St. Matthews High in nearby Conshohocken. Pa. and went on to West Chester State College.

While at West Chester he achieved all-conference honors as a tackle and was also the weight man on the track team. His 1958 team at West Chester was called the best ever coached by Glenn Killinger, the Rams coach for 25 years.

Devlin began his coaching career at Waynesboro high and then coached the Fourth Army team while serving in Germany. He joined Paul Dietzel at West Point for three years before moving to Virginia Tech with Coach Claiborne.

He was born in Norristown on April 12, 1937. While in Germany he married the former Irma Kleemann of Regensburg. Germany. They have four children, John III 12, Elizabeth 11, William 8 and Michael 5.

Jerry Eisaman (Kentucky '60) **Ouarterbacks**

Coach Eisaman's quarterbacks directed the 1973 Maryland offense to the second most productive season in 81 years of competition by the Terps and were the most effective passers in the Atlantic Coast Conference completing over 58 percent of their tosses.

In addition to passing for six touchdowns the quarterbacks ran for five scores including a 52 yard run by Ben Kinard.

While at Kentucky Eisaman was recognized as the All-SEC Sophomore quarterback and was elected Co-Captain his senior year. He also played in the Blue-Gray game.

Academically, he received the Sam Huey Award for the highest scholastic standing among the members of the football team for four years, and was a member of the Scabbard and Blade Honorary Society.

While an officer in the Army he coached the First Calvary Division to the Far East Championship and also coached the Fort Knox Tankers. From there he spent three years at Seneca high in Louisville, Kentucky before joining Coach Claiborne at Virginia Tech in 1966 where he coached the offensive backs for three years.

He served as the offensive coordinator at the University of Cincinnati for three years before rejoining Claiborne at

Coach Eisaman is a 37 year old bachelor.

George Foussekis (Virginia Tech '68) **Defensive Guards**

Coach Foussekis achieved All-American recognition for three years while playing for Coach Claiborne at Virginia Tech and has developed a All-American at Maryland in Paul Vellano a first team selection by the American Football Coaches Association in 1973.

He has two of the hardest workers on the squad return-

ing in Guy Deitz and Dave Visaggio.

Foussekis was a member of the Gobblers 1966 Liberty Bowl team and signed with the Denver Broncos in 1968. He returned to Virginia Tech with Coach Claiborne in 1969 and worked with the defensive line there for two years.

In 1971 he served as the defensive coordinator at William & Mary and rejoined Coach Claiborne when he as-

sumed the head coaching duties at Maryland.

Foussekis is a graduate of Lane High in Charlottesville, Virginia where he Captained the football, basketball and baseball teams. He was named the Most Valuable Player in all three sports. His 1963 football team at Lane High won the state championship and he was named first team All-

He has helped recruit several Virginia stars for the Terrapins including Walter White of Albermarle High in Charlottesville and Ralph Fisher of Radford High in Radford.

The 28 year old bachelor was born on April 28, 1946.

Joseph Krivak (Syracuse '57) Receivers

Coach Krivak joined the Maryland staff this past spring when Joe Gardi left to join the staff of the Philadelphia team in the World Football League.

In his first season at Maryland he will have the pleasure of coaching several of the top receivers in the ACC, and two of the top receivers in the nation in Frank Russell and Walter White. The two caught 70 passes for 1,031 yards and nine touchdowns in 1973.

Coach Krivak had the same duties at Syracuse for the past five years with Ben Schwartzwalder.

While at Virginia Tech Coach Claiborne recruited several of Coach Krivak's players from Madonna High in Weirton,



John Deviln (West Chester '59) Def. Ends & LB



Jerry Eisaman (Kentucky '60) Quarterbacks



George Foussekis (Virginia Tech '68) Def. Guards



Joe Krivak (Syracuse '57) Receivers



Thomas Groom (Virginia Tech '67) Off. Setbacks

West Virginia and said "We are very happy and quite fortunate that we were able to get a coach of his caliber to replace Coach Gardi.'

Krivak is a native of Central City, Pennsylvania where he attended Shade Township High. He was a member of Syracuse's 1956 Cotton Bowl team and lettered in 1954-55-56 as a guard-center-linebacker. He also lettered in baseball for Syracuse.

He received his Master's from Syracuse in 1962. He served as the Head Football Coach at Madonna High for eight years, winning a State Catholic Championship and two Ohio Valley Conference Championships. His teams recorded a 48-25-3 record.

Coach Krivak married the former Jean Irvin of Weirton and they have three sons, Edward 11, John 9, and Jeff 6.

Thomas Groom (Virginia Tech '67) Offensive Setbacks

Coach Groom's offensive setbacks gained 1,742 net yards rushing last fall and passed for an additional 182 yards on the halfback option. The setbacks scored 19 touchdowns rushing caught two td passes and passed for six touchdowns as they accounted for a total of 27 td's, 13 more than the 11 Terp opponents scored as a team.

In Louis Carter he has developed a pre-season All-America selection and he has eight veteran backs returning.

Groom played his collegiate football for Jerry Claiborne at Virginia Tech where he was a three year letterman and as fullback captained the 1966 Liberty Bowl team. He also captained the undefeated 1963 State Championship team at Charleston Catholic in Charleston, West Virginia.

Following graduation from Tech he remained as a graduate assistant until entering the Army as a Commissioned 2nd Lt. He served as an assistant coach at the USMA Prep School, Fort Belvoir, Virginia in 1968 and in 1969 transferred to West Point as an assistant coach under Tom Cahill.

In 1971 he served as a graduate assistant under Head Coach Eddie Crowder at Colorado. He moved with Coach Claiborne to Maryland.

Coach Groom is married to the former Sharon Daltom and they have two children, Thomas 8 and Gina 5.

John "Jake" Hallum (Newberry '61) Offensive Line

Coach Hallum lost only Bart Purvis from the offensive line that helped the 1973 Terps become the second highest scoring team in 81 years of football at College Park.

In Stan Rogers he has one of the strongest offensive

linemen to ever play at Maryland.

Hallum played four years of collegiate football at Newberry, receiving his B.S. degree in 1960. He received his Master's from Murray State in 1965.

He began his coaching career at Pickins High in South Carolina as assistant coach in football and basketball and head baseball coach. In 1962 he moved to Hopkinsville High in Kentucky again as an assistant in football and basketball and head baseball coach.

He then moved to Paul G. Blazer high in 1966 as head football and track coach, recording a three year record of 20-6-0 in football. His 1966 football team captured the District Championship and in 1967 won the State Championship. His track team placed third in the state in 1967.

Coach Hallum was named the "Outstanding Young Man" for the Ashland and Boyd County area in 1967. The Lexington-Herald "Coach of the Year" in 1967 and the Kentucky High School Athletic Association "Coach of the Year"

In February of 1968 he moved to Morehead State University as assistant football coach and in April was named the head football coach and assistant professor. He served in his capacity until moving to Maryland to join Coach Claiborne. He left Morehead with a winning program and a 7-3 record in 1971.

He was born in Liberty, South Carolina on Nov. 2, 1938. His wife Mable is a native of Greenwood, South Carolina. They have two sons, Tod Jacob 10 and Bart Jeffrey 7.

Thomas R. Park (West Chester '69) Recruiting

Coach Park, serving as Coordinator of the Recruiting program, saw the Terps complete one of the most successful recruiting years ever this past spring.

Only a reported six figure baseball contract, luring Willie Wilson from College Park to Kansas City, prevented the

Terps from having a super recruiting year.

Coach Claiborne is impressed with Park's "great organizational ability" and also cited him as a dedicated, hard working and loyal individual, all the qualities that it takes for his position.

Park worked with the Maryland junior varsity in 1972 and the West Chester State team during the 1973 spring practice. He is a Captain in the Marine Corps Reserve, coached two years as the defensive coordinator of Marine teams and in 1971 was the offensive coordinator of the Quantico team.

Park, known since his school days as "Thom" and spelling it that way, was a defensive guard on West Chester's 1967 Tangerine Bowl team and Lambert Cup winners with a 10-1 record. He also wrestled for West Chester where he received his BA as a Psychology Major in 1969. He has worked towards his Master's Degree at West Chester.

The 28 year old bachelor was born in Columbus Ohio on March 3, 1946, graduated from Hershey High while making his home in Hummeltown, Pa. and has served six years in the Marine Corps Reserve with duty in the Far East.



John Hallum (Newberry '61) Off. Line



Thomas Park (West Chester '69) Recruiting



Dick Redding (Springfield '40) Junior Varsity



Gib Romaine (E. Stroudsburg '66) Def. Line



Terry Strock (Virginia Tech '62) Def. Secondary

Dick Redding (Springfield '40) Junior Varsity

Coach Redding coached the Junior Varsity team to seven wins in 10 games the past two years while developing players that have or will become stars for the varsity. Several of his JV players have moved up to the varsity during the season and went on to earn their varsity letters.

Prior to joining Coach Claiborne at Maryland he had coached at Virginia Tech for 18 years, two years with the

varsity line and 16 years as Freshman coach.

Redding began his coaching career at Vermont College where he served as Athletic Director, football, basketball, baseball and track coach. He entered the Navy in 1941 as a aviator and in 1947 resumed his coaching career at Davidson College as assistant football and Head swimming coach.

He has served as a member of the National Rules Committee in both track and swimming and is a member of Sigma Delta Psi Honorary Athletic Fraternity along with

the National Football Coaches Association.

Coach Redding captained the football, basketball and track teams at Springfield College. He played in the 1940 NCAA basketball tournament as Springfield won the New England Championship.

He was born in Auburn, Maine, on July 23, 1918 and is a graduate of Langley High in Pittsburgh, Pa. He married the former Elva Hedly and they have a son Dick 21.

Gib Romaine (East Stroudsburg '66) Defensive Tackles

Coach Romaine has the pleasure of coaching a athlete that many of the professional scouts rate the best college football player in the nation, in defensive tackle Randy White a 1973 Associated Press All-American.

He must find a replacement for the graduated Ken Scott, now in the World Football League, but has several top ath-

letes competing for the position.

Coach Romaine was a defensive line coach at Kansas State for three years before joining Coach Claiborne's staff.

Co-Captain of the 1965 undefeated and third ranked NAIA team at East Stroudsburg, he began his coaching career at Mansfield State in 1967. He served two years as assistant football coach and assistant Dean of Men at Mans-

He then moved to Kansas State in 1969 as a graduate assistant working with the freshman team. He received his Masters in Physical Education from Kansas State in 1970 and served as varsity line coach for three years.

The 30-year old was born in Franklin, New Jersey on May 16, 1944 and attended high school in Port Jervis, New York, where he earned 10 varsity letters before concentrating on football in college.

He is a member of the masonic Lodge and Phi Sigma

Kappa Social Fraternity.

Romaine married the former Marcia Seymour, a cheerleader at East Stroudsburg and native of Mansfield, Pa. She taught school in Mansfield and also in Kansas.

Terry Strock (Virginia Tech '62) **Defensive Secondary**

Coach Strock coached the finest defensive back in the ACC the past two years in Bob Smith, twice All-ACC safety. He has an experienced secondary with seven lettermen returning and four have seen action as starters.

Strock was Co-Captain of Coach Claiborne's first team at Virginia Tech, where he received his B.S. degree in Business Administration in 1962. He also played baseball for the

Gobblers.

He began his coaching career as an assistant at Colonial Heights High in Virginia and a year later was named Head Coach at Culpepper, Virginia High.

In 1966 he returned to Virginia Tech where he coached the offensive receivers for two years and the defensive backs for three years under Coach Claiborne.

He is a native of Hagerstown, Maryland and a 1957 graduate of South Hagerstown High. He was born in Hagerstown on March 12, 1939.

Coach Strock married the former Cynthia Fralin and they have two daughters Cheryl Lee 6 and Christi Lynn 4.

OUTSTANDING AWARDS

HEISMAN AWARD (Outstanding College Football Player) 1952 Jack Scarbath - Runner-UP

OUTLAND TROPHY ("Lineman of the Year")

1952 Dick Modzelewski

WALTER CAMP MEMORIAL TROPHY ("Player of the Year")

1955 Bob Pellegrini

OUTSTANDING PLAYER COLLEGE ALL-STAR GAME 1956 Bob Pellegrini

MOST VALUABLE PLAYER – BLUE-GRAY GAME

1971 Guy Roberts

OUTSTANDING OFFENSIVE PLAYER-PEACH BOWL

1973 Louis Carter

LINEMAN OF THE YEAR-UNITED PRESS

1955 Bob Pellegrini

JACOB'S BLOCKING THOPHY

1969 Ralph Sonntag 1955 Bob Pellegrini

ATLANTIC COAST CONFERENCE

PLAYER OF YEAR

1953 Bernie Faloney 1955 Bob Pellegrini

COACH OF YEAR

1973 Jerry Claiborne 1953 Jim Tatum

1955 Jim Tatum



THE EXCITING OFFENSE



BOB AVELLINI-QB



LOUIS CARTER—TB



BEN KINARD-QB

FRANK ROMANO-T



STAN ROGERS—T



RICK JENNINGS-TB



JOHN SCHULTS-WB






ALAN BLOOMINGDALE—FB



FRANK RUSSELL-E



JOHN ALKIRE (80) Tight End - Senior, 6-4, 211, Cumberland. Maryland

Only caught two passes last year but both came against Tulane and one was a 12 yard touchdown grab from Al Neville...caught five passes as a freshman and three as a sophomore...played for former Terrapin Charlie Lattimer at Fort Hill in Cumberland...co-captain of the football and track teams in high as two way end in football and running the 440, 880 and mile on the track team...runs a 4.9 40 and bench presses 260 pounds...lettered as a junior.

BOB AVELLINI (17) Quarterback—Senior, 6-2, 205, New Hyde Park, New York

Started at quarterback as a sophomore when Al Neville was injured and started the opening game as a junior but suffered a hip pointer in the game . . . came back as a starter but suffered a knee injury in the North Carolina State game . . . completed 60 percent of his 35 passes last year including a 60 yard td pass against Syracuse . . . In his first start as a sophomore against Duke set records for total offense with 312 yards and passing with 314 yards while completing 21 of 31 passes . . . set record for completion percentage with 9 of 11 against Clemson . . . led ACC in completions as a sophomore with 98 for 1,251 yards and seven touchdown passes . . . second in ACC in total offense as a sophomore with 1,257 yards . . . captained the football, basketball and baseball teams at New Hyde Park Memorial High . . . four year letterman in baseball in high and will play for Terps in spring . . . member of Fellowship of Christian Athletes ... runs a five flat 40 and bench presses 265 pounds . . . ACC honor roll student honored as Terps Outstanding Offensive Back as a sophomore . . . two year letterman

KEVIN BENSON (68) Linebacker – Junior, 6-0, 210, Valley Stream, New York

Started as a freshman and again as a sophomore ... one of the strongest men on the squad as he bench presses over 400 pounds ... runs a 4.7 40 ... All-New York and named to the Gridiron 44 (Long Island) while at Valley Stream Central High ... also outstanding wrestler in high ... two year letterman ...

ALAN BLOOMINGDALE (30) Fullback-Senior, 6-2, 196, Barstow, California

Played at both tailback and fullback last fall as a junior college transfer from Barstow JC in California where he was an All-American rushing for over 1,000 yards in six games... he attended Rice as a freshman... carried the ball 69 times last fall for 295 yards and a 4.3 average per carry with his longest run a 50 yarder... scored a pair of touchdowns... improved blocker with tailback speed... runs 40 in 4.7 and bench presses 265...lettered as junior.

JOE BRANCATO (34) Fullback-Senior, 5-11, 207, Wantagh, New York

Had a fine spring practice after lettering as a junior . . . carried the ball only twice last fall . . . runs a 4.9 40 and bench presses 280 pounds . . . all Long Island as a running back at Wantagh High as teammate of Frank Russell . . . captained the Wantagh football and wrestling teams . . . brother Lou was a fullback for Brown . . . ACC honor roll student

JABE BRAZZLE (70) Offensive Guard-Senior, 6-2, 260, Vernon, Texas

Another player who matured in the spring . . . a transfer from Navy via Columbian Prep . . . played behind John Vesce a letterman at quick guard during spring.

JIM BRECHBIEL (31) Defensive Back—Junior, 5-9, 182, Havistraw, New 101K

One of the outstanding juniors on the squad . . . runs a 4.6 40 and bench presses 280 pounds . . . moved up to the varsity as a freshman but suffered a knee injury and missed the season . . . Scholastic Coach first team All-American in high . . . played offense in high gaining 2,374 yards on 300 carries for 7.9 average per carry . . . on undefeated team at North Rockland High . . . second in ACC with five interceptions last year . . . took over at the left halfback spot when Pat Ulam was injured and then held on to the job . . . blocked punt against Virginia for safety and intercepted pass . . . named ACC defensive back of week following Virginia game . . . followed with a pair of interceptions the following week against Clemson . . . scored 314 points in high . . . ACC honor roll student.





Bob Avellini

Kevin Benson

BILL BROWN (89) Wide Receiver—Sophomore, 5-9, 160, Radford, Virginia

Injured as a freshman and during spring . . . football and track star at Radford High with Ralph Fisher . . . runs a 4.7 40 and bench presses 205 pounds . . . played on two state championship teams in high and scored in both championship games.

STEVE BROWNLEY-Offensive Tackle-Sophomore, 6-4, 254, Hanover, Maryland

Star tackle for Howard high where he captained the football team... on championship football and track teams in high where he was an All-American shot putter... worked at the strongside tackle spot in the spring.

ERIC BRUBAKER (58) Defensive Guard - Sophomore, 6-1, 240, Powhatan Point, Ohio

Football, wrestling and track star at River High where he captained the wrestling and track teams...runs a 4.9 40 and bench presses 260...

JOE CAMPBELL (79) Defensive Tackle—Sophomore, 6-5, 237, Wilmington, Delaware

Lettered as a freshman and a candidate for the spot vacated by Ken Scott... All-Star on State championship team at Salesianum high... runs a 4.8 40 and bench presses 280 pounds...

LOUIS CARTER (32) Tailback—Senior, 5-11, 201, Laurel, Maryland

Listed on most of the pre-season All-American check lists . . . honorable mention All-American as a junior . . . all-ACC as junior . . . voted best offensive player in Peach Bowl game as he gained 126 yards on 29 carries, completed two of three passes for 83 yards including a Peach Bowl record 68 yard toss... gained 801 yards rushing during regular season as he led the ACC in scoring . . . totals for 12 games 927 yards rushing . . . 14 touchdowns scored . . . six tailback option touchdown passes thrown... completed 8 of 11 attempts for 231 yards . . . caught 12 passes for 99 yards . . . returned 14 kickoffs for 312 yards . . . carried the ball 247 times . . . responsible for 20 touchdowns . . . ACC back of the week following Syracuse game . . . threw two touchdown passes against Tulane and scored twice as he was named to the UPI National Backfield of the Week . . . voted MVP in Syracuse game by Press ... outstanding



Alan Bloomingdale

Jim Brechbiel





Joe Campbell

Dan DeCarlo

offensive back award by coaching staff...also led team in rushing as a sophomore with 474 yards on 119 carries and five touchdowns despite being hampered by injuries... captained football and track teams at Arundel High... quarterback in high... in two years has scored 120 points one touchdown shy of career record 126 by Ed Modzelewski... exciting runner-passer-receiver-return specialist and fine blocker... runs 4.5 40 and bench presses 315 pounds...

MIKE CIELENSKY (35) Defensive Back-Junior, 5-9, 182, Clinton, Ohio

Intercepted one pass as a sophomore returning it 30 yards for a touchdown against Villanova . . . backed up Ken Schroy in spring . . . had outstanding year with jv in 1972 . . . scored jv touchdown on a 85 yard punt return and in same game returned interception 30 yards . . . averaged 33.7 yards on punt returns for jv's . . . runs a 4.6 40 and bench presses 315 pounds . . . ACC Honor Roll Student,

JONATHAN CLAIBORNE Defensive Back—Sophomore, 5-10, 160, College Park, Maryland

Son of Terrapin Head Coach . . . had excellent year with JV team last fall . . . in first start at safety led Terps to 14-9 win over Virginia with two interceptions, a key fumble recovery and blocked a extra point . . . played football for Blacksburg High, Fairview High and Northwestern High . . . also lettered in basketball and baseball at Northwestern High . . . runs a 4.9 40 . . . ACC Honor Roll Student.

DAVID CONRAD (57) Offensive Guard—Sophomore, 6-3, 252, Cherry Hill, New Jersey

Injured during part of spring working at the quickside guard spot... came to Maryland from Milford Academy and Camden Catholic High... bench presses 350 pounds...

RICHARD COZZI — Tight End – Junior, 6-1, 210, Harrison, New York

Worked at tight end and strongside guard during spring . . . all state defensive tackle and running back for Harrison High . . . named MVP in his league in high . . . runs a 4.9 40 and bench presses 270 pounds.





Guy Deitz

Rick DiCaprio

DAN DECARLO (33) Fullback-Junior, 6-0, 202, Garden City, New York

Came to Maryland from Nassau Junior College ... runs a 4.5 40 and bench presses 310 pounds ... worked at defensive end and fullback during spring but finished up at fullback where he ran well ... did not play last year ...

GUY DEITZ (67) Defensive Guard-Senior, 6-0, 217, Pasadena, Maryland

One of the hardest workers during spring... should come into his own this fall... runs a 5 flat 40 and bench presses 280 pounds... starter most of last year and several games as a sophomore... captained the football team at Greenbrier Prep... all-county at Severna Park High and all-league at Greenbrier... also played baseball and was the weight man on track team in high... strong and aggressive on pass rush... three year letterman in football, track and baseball in high... two year letterman at Maryland in football.

RICK DICAPRIO (66) Defensive Tackle-Senior, 6-0, 225, Schenectady. New York

Playing behind the best football player in the nation in Randy White but will see action somewhere...lettered as a junior... strong... bench presses 355 pounds... captained football team and was weight man on track team at Mt. Pleasant High and also wrestled, with Larry Mulvaney coaching all three teams... all-American in high... on championship team in high... hampered as sophomore by eye injury suffered during off season.

LARRY DICK – Quarterback–Sophomore, 6-2, 187, New Carrollton, Maryland

Never played in a losing game in high and extended that streak through first three games with junior varsity as a freshman... pulled two games out in closing seconds... at Parkdale High he was named the Washington Area Player of the Year... three year record in high was 29-0-1... in two years as starter in high passed for 2,186 yards, 23 touchdowns and ran for three touchdowns while gaining 316 yards rushing... honor student in high and also fine basketball and baseball player... played for former Maryland star Tom Rae at Parkdale.

PAUL DIVITO (97) — Defensive Guard—Senior, 5-11, 220, Euclid, Ohio

Lettered as a junior and started at Paul Vellano's spot in spring game . . . bench presses 325 pounds . . . voted best

defensive lineman and all-league while at St. Joseph High... also wrestler in high, and all-conference as heavy-weight champion...

WILLIAM EVANS (54) — Defensive End-Junior, 6-0, 193, Madison Heights. Virginia

Junior College Transfer from Ferrum... attended Amherst County High and Augusta Military... football fullback and middle guard for three years and wrestler for three years in high... state wrestling champion and wrestled for Maryland at 190 pounds last winter... enrolled for spring semester and participated in spring practice... finished spring backing up Rod Sharpless... also middle distance runner in track in high and played baseball... runs 4.7 40 and bench presses 235 pounds...

RALPH FISHER (71) Defensive Tackle-Sophomore, 6-1, 233, Radford, Virginia

Lettered as a freshman defensive end but moved to tackle in spring and is a candidate for the starting role vacated by Ken Scott... had a fine spring practice... captained the football and track teams in high and also played baseball earning total of eight letters in high... runs 40 in 4.8 and bench presses 305 pounds... on two state championship teams in high as a fullback and linebacker.

DAN FOSTER (23) Defensive End-Junior, 5-9, 188, Hobbs, New Mexico

Was a fullback for Junior varsity two years ago and then moved to linebacker... worked at defensive end during spring practice behind Sharpless and Evans... as a jv fullback carried ball 15 times and caught one pass...runs 4.8 40 and bench presses 315 pounds.

WILLIAM FOTTA-Linebacker-Sophomore, 6-0, 213, Masontown, Pennsylvania

Worked as right linebacker in spring game...strong ... bench presses 300 pounds and runs a 5.0 40. earned six letters in football and basketball at Albert Gallatin High where he captained both teams... All-WPIAL in High as a back.

EDWARD FULTON (63) Offensive Guard—Sophomore, 6-4, 233, Sparta, New Jersey

Lettered as a freshman and started as a strongside guard in spring game...strong...bench presses 300 pounds





William Evans

Edward Fulton





Leon Harris

LeRoy Hughes

... four year letterman in football and two year letterman in basketball at Sparta High . . . captained the football team in high winning conference championship junior and senior years . . .

JAMES HAGAN-Wide Receiver - Sophomore, 5-10, 163, Carteret, New Jersey

Worked as split end in spring...caught 12 passes for 210 yards for Junior varsity last fall... three td catches for jv's... wide receiver and 440 track man at Carteret High and also attended Milford Academy...all-state selection in high... runs 40 in 4.7

DOUG HARBERT-Defensive Back-Sophomore, 5-11, 189, Lumberport, West Virginia

Has two lettermen, Jim Brechbiel and Pat Ulam ahead of him, but has a bright future...runs 40 in 4.8 and bench presses 240 pounds...earned 10 letters at Lumberport High in football, basketball and baseball and captained the football team in both his junior and senior years.

DERICK HARRIS (99) Defensive Tackle—Sophomore, 6-3, 216, Martinsburg, West Virginia

Joined the varsity as a freshman in 1972 after outstanding season with the junior varsity...had his finest game against the West Virginia jv's, on the first return to his native state, with 10 tackles and six assists...also a baseball and basketball standout at Martinsburg High...All-Cumberland Valley and All-Tri State Conference selection in High...has worked at both defensive end and tackle... bench presses 250 pounds and is a ACC honor roll student.

LEON HARRIS (4) Quarterback—Sophomore, 5-11, 184, Gloucester, New Jersey

Started four of five games for junior varsity two years ago but did not play at all last year . . . had excellent spring practice getting a lot of work with Avellini and Kinard both hampered by injuries . . . demonstrated ability to move the team on sustained drives . . . smart quarterback with leadership abilities . . . on ACC honor roll with a 3.3 average . . . left handed passer . . . completed 26 for 452 yards and three td's with 1972 jv's . . . all-state quarterback at Gloucester High . . . high school team averaged 40.6 points a game as he passed for 3,348 yards on 233 completions, ran for 1,877 yards and scored 27 touchdowns.

KIM HOOVER (29) Wingback—Junior, 6-1, 179, Cuyahoga Falls, Ohio

Caught nine passes for 109 yards and one touchdown last fall alternating with John Schultz at wingback... as a freshman caught two passes for 54 yards for the varsity and three for 64 yards for the junior varsity... scored 11 touchdowns and kicked four field goals for the Woodbridge High team with nine of the td's coming on pass receptions... caught 50 passes for 914 yards and intercepted seven passes, returning them 169 yards during his senior year in High... ACC honor roll student with 3.6 average in Pre-Law and History...

LEROY HUGHES (21) Defensive End—Junior, 5-8, 191, Harrisburg, Pennsylvania

Lettered as a freshman and again as a sophomore . . . a tailback as a freshman but wanted to play more and moved to defensive end where he has excelled as he would at any position he played . . . 4.1 rushing average for varsity as freshman with 47 carries . . . nicknamed mini-tank by his teammates . . . caught five passes as a freshman, scored one touchdown and caught a two point conversion against Miami . . . 1971 graduate of Central Dauphin High where he was a star back and punter . . . all-big 33 selection in 1971 but did not enroll at College Park until 1972 . . . did not play any football in 1971 . . . recovered three opponents fumbles last fall . . . makes the big play . . . runs the 40 in 4.8 and bench presses 250 pounds.

HARRY ILARDO (74) Offensive Tackle-Sophomore, 6-3, 251, Baltimore, Maryland

Strongside tackle playing behind Stan Rogers in spring . . . Catholic Prep All-American at Mt. St. Joseph High in Baltimore . . . all-state, twice all-metropolitan and all MSA and captain of the St. Joe team for two years . . . also on conference championship team in basketball.

GERALD INMAN (69) Offensive Tackle—Junior, 6-4, 236, New York, New York

Started at the quick tackle spot in spring for Red team...runs a five flat 40... attended Fort Scott Junior College in Kansas last fall and enrolled at Maryland in time to participate in spring practice... three sport, football, basketball and track star for Brandeis high in New York City... all-american in football and Manhattan Champion in shot put in high... captained the football team in high





Derick Harris

Kim Hoover

and all-conference in junior college . . . played on a Fort Scott team that has not lost a conference football game in four years . . . credits his father with making him a football player.

RICHARD JENNINGS (25) Tailback-Junior, 5-9, 178, Washington, D.C.

A real determined athlete with a lot of pride and the speed to excell... runs the 40 in 4.5... has been excused from both spring games to compete in ACC track championships . . . did not participate at all last spring following shoulder operation... on ACC championship relay team ... carried 16 times for 43 yards in West Virginia opener last fall and followed with nine carries for 46 yards in the first half of the North Carolina game before suffering the shoulder injury that hampered him the remainder of the season . . . he picked up 41 yards on eight carries against Georgia in the Peach Bowl and caught three passes for 75 yards . . . joined the varsity in mid year of his freshman season after starring for jv's ... had a nine yard average per carry for jy team on 36 carries... had a 82 yard td run against Virginia jv's and in 14-12 win over Virginia Tech scored on runs of 70 and 60 yards . . . ACC honor roll student . . . football and track star for Coolidge High in Washington, D.C.

JEFF KELLY-Linebacker-Sophomore, 6-0, 205, Rutherford, New Jersey

Played behind Walters and Zannoni in spring . . . runs a 5 flat 40 and bench presses 305 pounds . . . youngest of four brothers all going on to college, Joe to Brown, Jim to Notre Dame and John to Boston College . . . Jeff was a star fullback and defensive end at St. Marys High and went on to Tildon school before enrolling at Maryland . . . also basketball and track star in high . . . a political science major.

BEN KINARD (10) Quarterback—Senior, 6-0, 188, Baltimore, Maryland

Completed 62 percent of his 63 passes last fall as part time starter, taking over when Avellini was injured in North Carolina State game . . . third leading rusher on team with 366 yards on 88 carries and 4.2 average per carry . . . scored five touchdowns including a 52 yard run against Virginia for first score in game . . . ACC offensive back of the week in his first start, a 37-0 win over Wake Forest . . . in WF game he ran for 81 yards and passed for 120 on 10 comple-



Richard Jennings

Ben Kinard





Marion Koprowski

Russ LaHavne

tions in 17 attempts... had 849 yards total offense for season despite sharing duties with Neville and Avelini and averaged 5.6 yards per offensive play... also played baseball and basketball at City College in Baltimore where he captained the football team... runs a 4.6 40... as a sophomore he gained 82 yards on 16 carries for a 5.1 average per carry and scored one td... a resolution was introduced in the state legislature while he was in high school urging him to remain in Maryland and attend the state university... ACC honor student with 3.6 average in Pre-Law and History...

TED KLAUBE (61) Defensive Guard -Sophomore, 6-0, 235, Guttenberg, New Jersey

Started for Red team in spring game... played with varsity as a freshman... football, wrestling and track star at North Bergen High... named the lineman of the year in high and all-state for three years as he lettered four years in football and three each in wrestling and track... twice district champion in wrestling and captained both the football and wrestling team in high... has three sisters... bench presses 300 pounds.

MARION KOPROWSKI (50) Center-Junior, 5-11, 220, Hempstead, New York

Started for the Red team in spring game as a sophomore and last spring played as a wild card with both teams... handles the snap on kicking situations... lettered as a sophomore... named to the Long Island all-star team while at Hempstead High... a native of Poland, he came to the United States nine years ago.

RUSS LAHAYNE (72) Defensive Tackle-Junior, 5-11, 234, Wheaton, Maryland

Started for the White team in spring game at the right tackle spot... top candidate along with Joe Campbell and Ralph Fisher to fill the spot vacated by Ken Scott...had outstanding spring practice... came to Maryland from Montgomery Junior College and Wheaton High... tight end and linebacker in high and middle linebacker for MJC... all-state and all-regional honors in JC... averaged 15 unassisted tackles a game in junior college and participated in a average of 30 tackles a game while captain of the MJC team... runs the 40 in five flat and bench presses 325 pounds... a hard worker... did not play last fall... also a catcher and first baseman in baseball.





Robert Lange

Steve Mike-Mayer

ROBERT LANGE (51) Center - Senior, 6-2, 214, Lyndhurst, Ohio

Letterman and starter last year... teammate of Paul Divito at St. Joseph High where he was voted "most valuable lineman... captained championship team in high... member of fellowship of christian atheltes... runs the 40 in 4.9 and bench presses 315 pounds... has three brothers and two sisters.

STEVE MIKE-MAYER (1) Placekicker—Senior, 6-0, 180, Glen Rock, New Jersey

All-Time scorer at Maryland with 134 points in two years on varsity . . . set records for most field goals in a game, 3, most points in a season, 55, and equaled the record for most field goals in a season 10 and longest 48 vards, all as a sophomore... he then proceeded to establish new records as a junior with 3 in a game again, 15 in a season (includes 3 in peach bowl), and 79 points in a season... for good measure he added a 54 yard kick against Villanova for a new distance record as well . . . in two years he has converted 25 of 50 attempts including 23 of 31 from within 45 yards . . . had a kickoff against North Carolina as a sophomore travel 87 yards in the air hitting 17 yards beyond the end zone ... he is a native of Budapest and attended high school in Italy . . . brother Nick was a kicker at Temple, now with Atlanta ... father was a pro soccer player at age of 17... has five brothers and a sister . . . kicked seven field goals as a freshman while scoring 37 points for freshman team . . . his first name is actually Istav'n but prefers Steve . . . one of the top placekickers in the nation as a junior . . . has attempted kicks from 64 yards . . . kicks ball exceptionally fast . . . excellent student.

MIKE MILLER (53) Linebacker—Sophomore, 6-0, 215, Baltimore, Maryland

Started as right linebacker in spring game for Red team with Benson missing game due to injury... outstanding fullback and linebacker at Archbishop Curley High in Baltimore... all-MSA, all-metropolitan and most valuable defensive player at Curley... on Catholic All-American team in high... captained the football team in high... runs a 4.9 40 and bench presses 250 pounds.

WILLIAM MORROW-Defensive Tackle-Sophomore, 6-3, 210, Harrisburg, Pennsylvania

Injured during spring and missed spring game . . . three sport star at Bishop McDevitt High as four year letterman

on track team, and earned three letters each in football and basketball... has two brothers and two sisters all younger...runs a five flat 40.

JOHN NASH (56) Offensive Guard – Junior, 6-0, 240, Pottstown, Pennsylvania

Worked as the strongside guard during the spring at the spot vacated by Bart Purvis... candidate along with Ed Fulton and Tom Schick for the starting role... bench presses 325 pounds... all big 33 and all-state for Pottstown High... also scholastic Coach all-american in high... named to all-Delaware Valley team and Pennsylvania's Golden Eleven... lettered as a sophomore on the Peach Bowl team.

JOSEPH NORTH-Offensive Tackle-Sophomore, 6-3, 221, Lexington, Park, Maryland

Worked at the quickside tackle and tight end spot in the spring . . . played tight end in the spring game . . . a defensive end and quarterback at Great Mills High . . . runs the 40 in five flat and bench presses 250 pounds . . . three year letterman in both football and baseball in high and captained the football team . . . has two brothers and two sisters all younger.

GENE OCHAP (59) Center—Sophomore, 6-0, 227, McKeesport, Pennsylvania

Played on the Peach Bowl team as a freshman...started for the Red team in the spring game...a tackle at McKeesport High where he also was the runner-up for the state heavyweight wrestling championship... captained the football and wrestling teams in high...brother John is also a wrestler, and football player... also has a older brother and three older sisters...bench presses 325 pounds.

MIKE PELANDA-Defensive End-Sophomore, 6-2, 198, Canfield, Ohio

All-State defensive safety at Austintown Fitch High... also outstanding option quarterback in high... 12 interceptions and knocked down 20 passes in high while causing six fumbles... all-steel valley safety man and played 20 consecutive games going both ways... played behind Hughes on the Red team in spring game... runs a 4.9 40 and bench presses 250 pounds.





John Nash

Gene Ochap

JOE PERILLO (96) Defensive Guard_Sophomore, 6-1. 240. Central Islip, New York

Started at defensive right guard for Red team in spring game ... all-league as offensive guard and defensive end at St. John the Baptist High where he captained the football team ... also a pitcher in baseball ... has four sisters and two brothers . . . Bench presses 240 pounds.

LARRY PETERSON (95) Defensive Guard-Sophomore. 6-2, 230, Pennsauken, New Jersey

Played behind Perillo on the Red team at right guard in the spring game . . . a three year letterman tackle at Pennsauken High where he also lettered in track as the weight man for three years ... captained both teams in high school . . . bench presses 340 pounds . . .

ROBERT RABA (86) Tight End_Sophomore, 6-1, 210, Bethesda, Maryland

Lettered as a freshman on the Peach Bowl team ... caught three passes for 50 yards and blocked well as a freshman playing with the varsity . . . runner-up for area player of the year honors in high, behind Larry Dick, while playing for Walt Whitman High . . . also played baseball and wrestled in high . . . runs a five flat 40 and bench presses 350 pounds . . .

TOM RANDAZZO-Defensive Guard-Senior, 6-1, 227, Verona, New Jersey

Played behind Klaube in the spring game for the Red team at defensive left guard . . . was a fullback and defensive end at Verona High . . . also played baseball and was the weight man on the track team in high . . . captained the championship Verona football team... president of student body in high . . . received scholar-athlete award at Verona . . . ACC honor roll student.

DONALD RHODES-Offensive Guard-Sophomore, 6-1, 230, Herminie, Pennsylvania

Played behind Vesce on the Red team in the spring game at the quickside guard spot ... bench presses 260 pounds . . . was a tackle at Yough high where he also played baseball as a first baseman and outfielder ... majoring in business administration.







Robert Raba Jim Richey



Stan Rogers Frank Russell





Frank Romano

Kenny Roy

JIM RICHEY (76) Offensive Tackle_Junior. 6-3, 236, Leechburg, Pennsylvania

Worked at the quickside tackle spot in the spring ... bench presses 315 pounds... on championship team at Kiski area high where he was a tackle and all-conference . . . also weight man on track team in high . . . member of Delta Tau Delta fraternity . . . law enforcement major.

STAN ROGERS (73) Offensive Tackle_Senior, 6-4, 255, Pottstown, Pennsylvania

Two year letterman and starting strongside tackle . . . very strong... bench presses over 400 pounds and runs a 5.2 40... Coach Claiborne calls him "a full grown man"... captained the football team at St. Pius X High ... on championship team three years in high . . . also weight man on track team . . . rated one of the most improved men on the squad last year and continued to improve during the spring . . . a pro candidate.

FRANK ROMANO (64) Offensive Tackle_Senior, 6-0. 226, Derby, Connecticut

The starting quick tackle and two year letterman . . . has also played center and guard... bench presses 325 and runs a 5.2 40 ... very strong straight ahead blocker ... lettered as a guard in sophomore year . . . was a linebacker and guard at Derby high where he also played basketball . . . on state championship football team in high . . .

KENNY ROY (40) Wingback_Sophomore, 5-10, 188, Washington, D.C.

Lettered on the Peach Bowl team as a freshman playing both wingback and tailback . . . exceptionally talented athlete . . . carried 31 times for 126 yards and one touchdown last year and completed his only pass for a 34 yard touchdown against Penn State . . . also caught four passes for 70 yards . . . four year letterman in football and basketball at DeMatha High and also lettered in baseball two years . . . high school all-american and all-state in football in high . . . captained the DeMatha football team and on city championship basketball team three years . . . MVP in DC all-star game rushing for 130 yards in first half . . . runs 40 in 4.7 and bench presses 280 pounds . . . ACC honor roll student with 3.3 average.

FRANK RUSSELL (22) Split End_Senior, 5-11, 177, Wantagh, New York

Outstanding pass receiver . . . exceptional down field blocker . . . rated by Coach Claiborne as one of the best

wide receivers in the nation . . . one that puts people on the ground in addition to catching the ball . . . caught 41 passes for 503 yards last year, including two in the Peach Bowl . . . ACC offensive lineman of the week following the 42-9 win over Tulane in which he caught six passes for 88 yards and one td . . . good speed runs the 40 in 4.6 and bench presses over 200 pounds . . . started at split end as sophomore catching 30 passes for 472 yards despite being injured part of the season . . . was a split end at Wantagh High where he was all-state in football and all-county in baseball . . . on championship football team in high . . . caught 29 passes for 400 yards and four td's as a freshman . . .

JIM SANTA (55) Linebacker - Senior, 6-0, 219, Rye, New York

Two year letterman . . . started for White squad at right linebacker in spring game . . . lettered as sophomore despite being injured part of season . . . was second leading tackler on team as sophomore when injured . . . all-New York and Sunday News most valuable back in county while at Rye High . . . also played basketball, ran the 100 and put the shot on the track team at Rye High . . . member of Delta Tau Delta Fraternity . . . captained high school team to conference championship. Excels on pass defense. Runs the 40 in 4.7 and bench presses 325 . . . ACC Honor roll student.





Jim Santa

Ken Schroy

TOM SCARBATH (5) Quarterback—Sophomore, 6-0, 193, Rising Sun, Maryland

Did not play last year after fine freshman year . . . had good spring practice . . . completed 50 percent of his passes with freshman team including four touchdown passes . . . started Bainbridge Prep game as a freshman and led frosh to a 41-7 win . . . father was one of the all-time football players at Maryland quarterbacking the Terps to the Sugar Bowl title . . . outstanding athlete at John Carroll High in Bel Air, Maryland . . . runs the 40 in 4.8 and bench presses 230 pounds . . .

THOMAS SCHICK (77) Offensive Guard—Junior, 6-3, 245, Philadelphia, Pennsylvania

Lettered on Peach Bowl team as a sophomore... started for the White team in the spring game as the strong-side guard... had a outstanding junior year at Bartram high in Philadelphia but was hampered by injuries during his senior year... bench presses 350 pounds and runs a 5.2 40... ACC honor roll student with 3.2 average in engineering.

RICK SCHMALTZ (88) Wide Receiver -Sophomore, 6-0, 186, Colechester, Connecticut

Started for Red team in spring game as Split End...did not play last year after fine year with junior varsity as a freshman in 1972... caught four passes for 86 yards in spring game of 1973 including a 52 yarder... all-New England Prep while playing for St. Thomas Moore Prep and while at Bristol Connecticut High was named all-state... runs the 40 in 4.8 and bench presses 270 pounds.

KEN SCHROY (46) Defensive Back-Senior, 6-2, 193, Ouakertown, Pennsylvania

Two year letterman and starter as outstanding right halfback . . . intercepted three passes for Peach Bowl team last year and four as a sophomore . . . quick and strong he runs the 40 in 4.5 and bench presses 255... returned 10 punts for 108 yards and a 10.8 average per return ... ACC defensive back of the week as a junior for his performance in the Virginia game as he tipped one pass that was intercepted, picked off a pass himself returning it 22 vards to the 13 and both resulted in td's . . . intercepted another pass with score 24-23 and returned it 27 yards enabling Maryland to control the ball for the next 11 plays and the win... he punted as a sophomore with his longest a 71 yarder against North Carolina State in the closing minutes and clinching the 24-24 tie . . . captained both the football and basketball teams at Ouakertown Community high where he also lettered in track . . .

JOHN SCHULTZ (37) Wingback –Junior, 5-10, 192, Vestal, New York

Starting Wingback and letterman as a sophomore ... one of the most complete athletes on the team ... runs well ... catches the ball well ... blocks well and has the desire and pride needed to excel ... runs the 40 in 4.7 and bench presses 280 pounds ... caught seven passes for 66 yards as he alternated with Kim Hoover ... came to Maryland from Manlius Prep after an outstanding career at Vestal High.

BOB SCHWARTZ—Defensive Guard—Sophomore, 6-0, 200, Devon, Pennsylvania

Backed up Paul Divito at left guard for the White team in the spring game . . . came to Maryland from Manlius Prep and Conestoga High . . . a middle guard at Conestoga for three years he was all-league and all suburban and served as captain of the football team . . . He has six brothers and three sisters, and older brother George played football for University of Dayton.





Thomas Schick

John Schultz

LARRY SEDER (93) Defensive Tackle-Sophomore, 6-2, 231, Pottstown, Pennsylvania

Played behind LeHayne in spring game at right tackle... three year letterman as a tackle at St. Pius X High... also won three letters each in Wrestling and track... captained the football team his senior year in high and was the sophomore class president... runs the 40 in 5.1 and bench presses 315 pounds.

ED SEREMBUS (82) Defensive End-Senior, 5-11, 211, Philadelphia, Pennsylvania

Started at right end for the White team in the spring game... was a linebacker for four years at Cardinal Dougherty high in Philadelphia... played on the Peach Bowl team but did not letter... has worked at both linebacker and defensive end... on city championship team in high... all-state and winner of Maxwell Award in high... runs the 40 in 4.9 and bench presses 260 pounds.

ROD SHARPLESS (24) Defensive End-Junior, 5-9, 180, Jacksonville, North Carolina.

Lettered with a fine sophomore year filling in when injuries hampered Kevin Ward and Mickey Riggleman... held on to the job with a fine spring practice as the starting left end... a defensive halfback for junior varsity...hard sure tackler and excellent on pass coverage...runs a 4.8 40 and bench presses 315 pounds.

GEORGE SHIHDA (38) Defensive End-Junior, 6-1, 226, Vienna, Virginia

Lettered as a fullback last year on the Peach Bowl team carrying the ball once for a nine yard gain and catching three passes for 22 yards... moved to defense in spring and had fine spring practice... while playing defense with junior varsity in 1972 he intercepted three passes and returned them 95 yards... was a three sport star at James Madison High where he played defensive end and linebacker and on offense was a fullback and flanker... also played baseball and basketball in high... runs the 40 in 4.7 and bench presses 365 pounds... ACC honor roll student with a 3.2 average in Microbiology.

BOB SMITH (26) Defensive Safety - Senior, 6-1, 193, Catasauqua, Pennsylvania

All-ACC as sophomore and junior... honorable mention all-american as a junior on the associated press






Rod Sharpless

George Shihda

list . . . outstanding defensive back and punt return man . . . ACC defensive back of the week three times for his performances in the Villanova, Syracuse, and Tulane games . . . runs a 4.7 40 and bench presses 265 . . . led the league as a sophomore in punt returns and nationally ranked both years in punt returns . . . as sophomore averaged 13.4 yards on 23 returns and last fall averaged 10.5 on a record 40 punt returns... has returned three punts for touchdowns including one against Penn State for 83 yards giving the Terps a 22-22 halftime tie ... seven interceptions as a sophomore and added two more last year . . . named to the Football News Sophomore All-American team and on most of the check lists for All-American honors for 1974... captained the football team at Catasaugua High and received the scholar-athlete award as well . . . voted the best defenseman in high ... named the OS defensive back for the Terps as a sophomore . . . also captained the baseball team in high and played on the championship basketball team ... a microbiology major with a near "B" average ... His 40 punt returns and 420 yards as a junior are both records for the Terps and the 40 is a ACC record.





Bob Smith

Pat Ulam

MIKE SOCHKO (84) Defensive End-Sophomore, 5-10, 193, Pottstown, Pennsylvania

Backed up Bill Evans at left end for the White squad in the spring game . . . three year letterman at St. Pius X High as tight end and received all-suburban and all-WFIL honors . . . also four year letterman as a baseball catcher and two years in basketball . . . captained all three sports in high . . . runs a 4.8 40 and bench presses 255 pounds.

LARRY STOCKS—Defensive End—Sophomore, 6-0, 191, Odenton, Maryland

Had a fine year with the junior varsity as a defensive end intercepting a pass in his first jv game... good speed running the 40 in 4.8 and bench presses 260 pounds.

BARRY THOMASSON—Center –Sophomore, 6-0, 236, Manassas, Virginia

Three year letterman and Captain of the Osbourn High team as a fullback... carried the ball five times for the junior varsity last fall but moved to center... had fine spring practice there... before missing spring game with an injury... also weight man on track team in high... bench presses 265 pounds.

PAT ULAM (41) Defensive Back—Senior, 6-0, 183, Pittsburgh, Pennsylvania

Lettered two years as a starting halfback... lost his starting job to Jim Brechbiel when injured last fall... has



John Vesce

Dave Visaggio

the experience and runs the 40 in 4.7... bench presses 300 pounds... intercepted a pass and returned three punts for 44 yards as sophomore... on championship teams in both football and track at South Hills Catholic and captained the track team at Massanutten Academy... all-league honors in prep school and most valuable track performer as long jumper and triple jumper... excellent student with near "B" average...

JOHN VESCE (60) Offensive Guard -Senior, 5-10, 214, Syosset, New York

Returns as letterman and starting guard from Peach Bowl team... hard worker and aggressive... starting quick guard... runs the 40 in 5.1 and bench presses 345 pounds... all state in football at Cold Springs Harbor High... all-league as a wrestler and also played lacrosse... captained the football and wrestling teams in high...

DAVE VISAGGIO (75) Defensive Guard—Senior, 6-0, 245, Rosedale, New York

Starter as a sophomore and started several games as a junior... suffered a knee injury and missed end of season as well as Peach Bowl game... also missed spring practice but is expected to win starting job in fall. Expected to team up with Guy Deitz to take up the slack in the middle with the loss of Paul Vellano... a very hard worker with a lot of pride in his performance... bench presses 360 pounds... played for the Rosedale Jets Club and Pop Warner Conference while attending Springfield Gardens High... did not play high school football... captain of the Rosedale team for two years...

PHIL WAGANHEIM (12) Punter—Senior, 5-11, 180, Silver Spring, Maryland

Came to Maryland from Montgomery Junior College although he did not play football there and had not punted since the eighth grade... he came out for the team and won the punting job... runs the 40 in 4.6 and will run the ball... carried it three times last fall for 36 yards including a 22 yard rur. for a first down... punted 54 times for a 39.4 average with the longest kick a 55 yarder a distance he equaled several times... the fourth leading punter in the ACC and only four averaged more than 38.1 a kick... ACC honor roll student with a 3.1 average in recreation.

HARRY WALTERS (52) Linebacker - Senior, 5-11, 215, Ortley Beach, New Jersey

Aggressive, hardhitting and sure tackler ... outstanding linebacker ... the type player needed to make the wide tackle defense the success it is ... runs the 40 in 4.7 and bench presses 380... leading tackler ... scored a touchdown against Syracuse when he recovered Randy White's blocked punt in the end zone ... credited with a 25 yard return on the play ... came to Maryland as a transfer from William & Mary ... intercepted pass in Peach Bowl game against Georgia and returned it nine yards ... just missed ACC honor roll list with a 2.9 average.

DON WEISS (81) Tight End—Junior, 6-3, 203, Erie Pennsylvania

Lettered as a freshman and sophomore although missing much of last fall with mono...runs a 4.9 40 and bench presses 270 pounds...received all-american mention from Scholastic Coach while at McDowell High in Erie... excellent blocker.

CHARLES WHITE (83) Wide Receiver – Sophomore, 6-1, 177, Woodbridge, Virginia

Caught nine passes for 150 yards with junior varsity last fall . . . played wingback in spring game . . . excellent hands and 4.6 speed for the 40 . . . MVP in District and for Woodbridge High school where he played for four years . . . also played basketball and ran track for Woodbridge . . . senior class president in high . . . also MVP in basketball in high . . . a pre-medical major.

RANDY WHITE (94) Defensive Tackle-Senior, 6-4, 248, Wilmington, Delaware

SEE PAGE 4 . . . blocked two punts as a junior . . . all-American and all-state as a fullback at Thomas McKean high in Wilmington . . . captained the football team two years in high . . . captained the basketball and baseball teams his senior year in high . . . outstanding as a freshman playing on the defensive line and at fullback . . . carried the ball five times for 57 yards and on one touchdown run, a 17 yarder against Virginia, he ran over a half dozen players enroute to the goal line . . . was a tri-captain of the Blue-Gold all-star game in high . . .



Phil Waganheim Harry Walters

Don Weiss Walter White

WALTER WHITE (85) Tight End-Senior, 6-3, 206, Charlottesville, Virginia

Without a doubt the best pass receiving tight end in the ACC and one of the best in the nation . . . improved as blocker also, since moving from split end to tight end in the second game last fall... came to Maryland from Mesa Junior College in Grand Junction, Colorado . . . product of Albermarle High in Charlottesville where he was the MVP in both football and basketball . . . his senior year in high he was all-state, all-commonwealth district, all-northwestern regional and also all-commonwealth in basketball ... a letterman on the track team in high and voted the Billy Williams Trophy as the outstanding athlete at Albermarle ... runs the 40 in 4.6 and bench presses 280 pounds ... caught 29 passes for 528 yards including a record 68 yard touchdown in the Peach Bowl game against Georgia . . . ran once from scrimmage for 22 yards . . . caught six touchdown passes for Terps . . . All-American in junior college.

TIM WILSON (14) Tailback - Sophomore, 6-2, 216, New Castle, Delaware

Caught six passes for 207 yards and three touchdowns for junior varsity in 1972... did not play last fall...runs the 40 in 4.8 and bench presses 280 pounds... had a fine spring practice running the football... against Bainbridge Prep as a freshman scored twice with one a 61 yarder... on three receptions in the Bainbridge game he picked up 138 yards... scored 19 touchdowns for his De La Warr High team while averaging 7.3 yards per carry and gaining 1,134 yards... returned kickoffs also in high including two of 72 and 84 yards... also played linebacker in high.

JOE YOUNGE (42) Defensive Back-Junior, 6-2, 187, Philadelphia, Pennsylvania

Lettered as a sophomore and was having a fine spring practice in 1973 when he suffered a knee injury . . . did not play last fall but had a fine spring starting for the Red team in the spring game . . . has the experience and adds depth at defensive halfback while capable of starting . . . All-Ameri-





Chuck White Tim Wilson





Joe Younge Pete Zachary







Steve Zannoni

Walter White

John Zernhelt

can in high while playing for Central... voted best player and MVP of the public school league in Philadelphia... captained the basketball team in high... on city championship team in football and voted MVP in city championship game... runs the 40 in 4.9.

PETE ZACHARY (15) Defensive Back-Junior, 6-1, 187, White Plains. New York

Lettered on the Peach Bowl team last fall...started for the White team at safety in the spring game...started for the Red team in 1973 with Bob Smith the other starter both times...runs the 40 in 4.7 and bench presses 265 pounds...returned four punts for 32 yards for the jv's and one kickoff for 16 yards in 1972...played his high school football at White Plains High.

STEVE ZANNONI (65) Linebacker—Senior, 6-0, 227, Magnolia, New York

Lettered as a sophomore and junior at linebacker . . . intercepted one pass as a sophomore . . . suffered broken hand and missed several games as a sophomore . . . started for the White team in the spring game both years . . . played for Camden Catholic in high where he received all-South Jersey honors . . . also attended Fork Union Military . . . captained the team at Camden Catholic and received all-military league honors at Fork Union . . . on champion-ship team at both schools . . . also played baseball in high and game captain for high school all-star game . . . runs a 4.8 40 and bench presses 300 pounds.

JOHN ZERNHELT (78) Offensive Tackle-Sophomore, 6-2, 244, Tremont, Pennsylvania

Worked on both offense and defense in spring but played the strongside tackle spring game . . . strong bench pressing 400 pounds and runs the 40 in 5.1 . . . came to Maryland from Tremont via Greenbrier Military Academy . . . was a defensive star as an end at Greenbrier and also handled the punting chores there . . . had opportunity to gain extra experience as he did not play last fall.

1973 VARSITY STATISTICS

11 Games

Won 8

Lost 3

	OPPONENTS	MARYLAND
FIRST DOWNS	141	209
Rushing	65	125
Passing	64	70
Penalties	12	14
TOTAL PLAYS (less kicks)	701	800
Rushing	467	601
Passing	244	199
AVG PLAYS PER GAME	63.7	72.7
YARDS GAINED RUSHING	1701	2489
Lost Rushing	468	274
NET YARDS GAINED RUSHING	1233	2215
Avg yards Per Game Rushing	112.1	201.4
Avg Yards Per Play Rushing	2.6	3.7
PASSES/ATT/COMP/HAD INT	244/104/14	199/118/16
YARDS GAINED PASSING	1453	1542
Avg Yards Per Game Passing	132.1	140.2
Avg Yards Per Attempt	6.0	7.8
Avg Yards Per Completion	14.0	13.1
YARDS GAINED TOTAL OFFENSE	2696	3755
Avg Yards Gained Per Game	245.1	341.4
Avg Yards Gained Per Play	3.8	4.7
INTERCEPTIONS/YARDS RETURNED	16/107	14/288
PUNTS/YARDS/AVG	87/3437/39.5	57/2205/38.7
PUNT RETURNS/YARDS	25/163	56/608
KICKOFF RETURNS/YARDS	40/922	28/552
FUMBLESS/LOST	29/21	32/17
PENALTIES/YARDS	66/571	64/629
TOUCHDOWNS	14	41
FIELD GOAL/ATTEMPTS	10/15	12/24
PAT/KICK	10/12	33/38
PAT/PASS	0/1	1/3
PAT/RUN	0/1	0/0
SAFETY	0	1
TOTAL POINTS	124	319
AVG POINTS PER GAME	11.3	29.0

SCORING BY QUARTERS

	FIRST	SECOND	THIRD	FOURTH		TOTAL
OPPONENTS	35	36	27	26	-	124
MARYLAND	52	84	75	108	_	319



INDIVIDUAL VARSITY STATISTICS

RUSHING

	ATT	GAIN	LOST	NET	AVG	LG	TD
Carter	218	897	96	801	3.7	61	14
Jennings	109	414	17	397	3.6	30	2
Kinard	88	430	64	366	4.2	52	5
Bloomingdale	69	304	9	295	4.3	50	2
Roy	31	134	8	126	4.1	15	1
Hinkle	15	71	4	67	4.5	20	0
Neville	25	84	30	54	2.1	22	0
Schultz	21	47	0	47	2.2	7	0
Waganheim	3	36	11	25	12.0	22	0
White	1	22	0	22	22.0	22	0
Avellini	18	40	24	16	0.9	7	0
Shihda	1	2	0	9	9.0	9	0
Brancato	2	1	3	-2		1	0
TEAM	1		8 .	-8			

PASSING

	ATT	COMP	.PCT	INT	YARDS	LG	TD
Neville	92	51	.554	7	554	34	4
Kinard	63	39	.619	5	483	57	1
Avellini	35	21	.600	4	323	60	1
Carter	8	6	.750	0	148	44	5
Roy	1	1	1000	0	34	34	1

TOTAL OFFENSE

	PLAYS	YARDS	AVG	TDR
Carter	226	949	4.2	19
Kinard	151	849	5.6	6
Neville	117	608	5.2	4
Avellini	53	339	6.4	1
Roy	32	167	5.2	2
	(all others s	ame as above rus	shina)	

PASS RECEIVING

	NO	YARDS	AVG	LG	TD
Russell	39	468	12.0	34	3
W. White	27	422	15.6	60	5
Carter	12	99	8.3	24	0
Hoover	9	109	12.1	57	1
Schultz	7	66	9.4	17	0
Bungori	5	141	28.2	51	1
Roy	4	70	17.5	25	1
Jennings	4	49	12.3	19	0
Raba	3	50	16.7	27	0
Shihda	3	22	7.3	12	0
Alkire	2	23	11.5	12	1
Weiss	1	12	12.0	12	0
Brancato	1	5	5.0	5	0
Bloomingdale	1	2	2.0	2	0

TOTAL PDINTS

- 84 Carter . . 14 TD's Rushing
- 69 Mike-Mayer . . 33/38 PAT . . 12/24 FG
- 32 W. White . . 5 TD Receptions, 1 Conv. pass
- 30 Kinard . . 5 TD's Rushing
- 18 Russell.. 3 TD Receptions
- 12 Roy . . 1 TD Rushing 1 TD Reception
- 12 Smith . . 2 TD Punt Returns
- 12 Jennings.. 2 TD Rushing
- 12 Bloomingdale . . 2 TD Rushing
- 6 Cielensky . . 1 TD Interception Return
- 6 Scott . . 1 TD Interception Return
- 6 Walters . . 1 TD Rec. blocked punt

OPPONENTS FUMBLES RECOVERED (21)

Hughes 3, Roy 2, Sharpless 3, Deitz 2, Ward 1, Bloomingdale 1, Walters 1, Benson 1, R. White 1, DiCaprio 1, Smith 1, Schick 1, Zannoni 1, Scott 1, Schroy 1.

	PASS I	NTERCEPTION	VS	
	NO	YARDS	LP	TD
Brechbeil	5	51	19	0
Schroy	3	70	33	0
Smith	2	20	20	0
Benson	1	89	89	0
Cielensky	1	30	30	1
Scott	1	15	15	1
Riggleman	1	13	13	0

KICKOFF RETURNS

	NO	YARDS	AVG	LP
Carter	14	312	22.3	48
Jennings	8	129	16.1	38
Schultz	2	36	18.0	10
Roy	2	13	6.5	12
Kinard	1	5	5.0	5
W. White	1	-1		
Russell*	0	56		

^{*}Kinard 5 vds lateral to Russell

PUNT RETURNS								
	NO	YARDS	AVG	LG	TD			
Smith	40	420	10.5	83	2			
Schroy	10	108	10.8	49	0			
Walters*	1	25	25.0	25	1			
Ward**	1	24	24.0	24	0			
Jennings	1	23	23.0	23	0			
Brechbeil	1	6	6.0	6	0 -			

-3

Ulam

	P	UNTING		
	NO	YARDS	AVG	LP
Waganheim	54	2125	39.4	55
Schroy	2	80	40.0	49

MIKE-MAYER FG - 12/24

MADE: 21..21..27..31..32..35..40..40..42..43..

MISSED: 32..35..37..40..46..46..47..48..51..52..

HIT 10 of 14 inside 45 yards (10 of 13 as soph)

6 Hoover...1 TD Pass Reception 6 Bungori...1 TD Pass Reception

6 Alkire... 1 TD Pass Reception

2 TEAM . . Safety on Blocked Punt

^{*}Walters blkd punt and rec in end zone

^{**}Ward rec blkd fg attempt

1973 PEACH BOWL STATISTICS

MARYLAND)	0	10	0	_	- 16	IN	DIVIDUA	L RUSHII	VG MA	RYLAN)
GEORGIA		0	10	7	0 -	17		ATT	YDS		AVG	LG
SCORING:	Ga.	Poulos	62 pass f	rom Johnsi	on		Carter	29	126		4.3	48
		(Leav	itt Kick)				Jennings	5	41		8.2	18
	Md.	Walter	White 68	pass from	Carter		Kinard	14	40		2.9	12
		(Mike	-Mayer k	(ick)			W. White	1	8		8.0	8
	Md.	FG Mik	e-Mayer	36 yards			Schultz	1	3		3.0	3
	Ga.	FG Lea	vitt 26 y	ards			Bloomingdale	2	1		0.5	1
	Ga.	Johnso	n 1 run									
			itt Kick)					DACCIN	IG – MAR	VI AN	n	
	Md.			25 yards				rassin	IU – IVIAN	ITLAN	ט	
	Md.	FG Mik	e-Mayer	28 yards				ATT	COMP	YDS	TD	LG
			B.O.	ARYLAND	1	GEORGIA	Kinard	8	4	113	0	43
TOTAL CLD	CT DC	MANAGE	1417				Carter	3	2	83	1	68
TOTAL FIR				15		11	Avellini	6	2	46	0	26
TOTAL NET		_ •		461		284	Neville	1	0	0	0	0
OFFENSIVE				70		72						
Avg. Gain		-		6.7		3.9						
NET YARDS		HING		219		170		PASS REC	EIVING-	MARY	LAND	
Rushing PI	•			52		56		NO	YDS		LG	TD
Avg. Gain				4.2		3.0	Jennings	3	75		43	0
NET YARDS				242		114	W. White	2	106		68	1
ATTEMPTS/			S 1	18/8		16/5	Russell	2	35		20	n i
HAD INTE				1		1	Carter	1	26		26	n
Avg. Gain		-		14.2		7.1	- Curton					
PUNTS/AVE			6/3	31.8		8/41.3						
FUMBLES/L		D.C.		4/3		2/2		INT	ERCEPT	IONS		
PENALTIES				5/63		1/5	11 141.14	D 1 4 C	٠.			
TOTAL RET	UKN	TAKUS		78		135	Harry Walters, I	B I for 9 y	as			

NEW PEACH BOWL RECORDS

MOST FIELD GOALS SCORED: 3 by Steve Mike-Mayer (Maryland 1973)

LONGEST COMPLETED PASS: 68 yards (TD) Louis Carter to Walter White (Maryland 1973)

MOST FIRST DOWNS BY PENALTIES: 2 by Georgia (Tied Record)

FEWEST FIRST DOWNS BY TWO TEAMS: 26 11 by Georgia & 15 by Maryland

FEWEST YARDS PENALIZED: 5 by Georgia vs Maryland 1973

MOST FUMBLES LOST BY BOTH TEAMS: 3 by Maryland & 2 by Georgia



Louis Carter throws 68 yard TD pass to Walter White in 2nd quarter.

1974 SIGNEES

NAME	POS.	HGT.	WGT.	HOMETOWN	HIGH SCHOOL
Bobby Bell	OL-DT	6-2	235	The Plains, Va.	Fauguier
Butch Benson	OT-DE	6-2	210	Cumberland, Md.	Fort Hill
Anthony Black	TB	5-10	180	Central Islip, New York	Central Islip
Bradd Carr	LB	6-2	210	York, Pennsylvania	William Penn
Keith Calta	TE-DB	6-1	190	Williamsport, Pa.	Williamsport Area
Glenn Chamberlain	LB	6-0	205	Pompton Plains, N.J.	Pequannock Twnshp
Donnie Dotter	WR-DB	6-2	180	Halfway, Maryland	Williamsport
William Evans	DE	6-1	190	Madison Heights, Va.	Agusta Military-Ferrum JC
Joe Ganascioli	LB-HB	6-1	220	Wheaton, Maryland	Wheaton
Gerald Inman	OL	6-5	245	New York, New York	Brandeis-Fort Scott Kan. JC
John Kelly	TE	6-4	225	Wantagh, New York	Wantagh
Vince Kinney	WR-DB-RB	6-2	190	Baltimore, Maryland	Calvert Hall
Kevin Kissel	OL	6-2	238	Pittsburgh, Pa.	Brentwood
Steve Koziol	FB	6-2	210	North Bergen, N.J.	North Bergen
George Kent Knupp	TE	6-2	211	Timberville, Va.	Broadway
Mark Manges	QB	6-2	200	Cumberland, Maryland	Fort Hill
Pete Marchetto	KS	5-11	185	North Bergen, N.J.	North Bergen
Brent McDaniel	DE	6-2	210	Falls Church, Virginia	George Marshall
Glen Nick	OL-DE	6-3	218	Hillside, N.J.	Hillside
Tim O'Hare	QB	6-2	190	Montclair, New Jersey	Immaculate-Milford Academy
Ernie Salley	DG	6-2	240	Oxon Hill, Maryland	Oxon Hill
Mike Simon	C-LB	6-2	220	Emporium, Pennsylvania	Cameron County
Jack Sharkey	С	6-3	248	Framingham, Mass.	Framingham North-USMA-PREP
John Stanford	WR	6-1	195	Bloomfield, New Jersey	Bloomfield
Jim Ulam	DE-OE	6-4	185	Pittsburgh, Pennsylvania	South Hills Catholic
Kenneth Watson	DT-DE-TE-OT	6-3	215	Norfolk, Virginia	Lake Taylor
Willie Wilson	RB	6-3	190	Summit, New Jersey	Summit
Mike Yeates	OG-LB	6-2	230	Buffalo, New York	St Thomas Moore Prep(Conn.)



JUNIOR VARSITY SCHEDULE

Oct.	4	Bainbridge Prep	3:00
Nov.	1	Duke	2:00
Nov.	8	at Pittsburgh	12:00
Nov.	15	Temple	3:00

1973 JV RESULTS

Maryland	14	Virginia	9
	13	West Virginia	7
	14	Duke	12
	7	Pittsburgh	12
	13	Temple	46

1974 UNIVERSITY OF MARYLAND VARSITY ROSTER

HOMETOWN	Cumberland, Maryland	New Hyde Park, New York	Valley Stream, New York	Barstow, California	Wantagh, New York	Vernon, Texas	Havistraw, New York	Radford, Virginia	Hanover, Maryland	Powhatan Point, Ohio	Wilmington, Delaware	Laurel, Maryland	Clinton, Ohio	College Park, Maryland	Camden, New Jersey	Harrison, New York	Garden City, New York	Pasadena, Maryland	Schenectady, New York	New Carrollton, Maryland	Euclid, Ohio	Madison Heights, Virginia	Radford, Virginia	Hobbs, New Mexico	Masontown, Pennsylvania	Sparta, New Jersey	Carteret, New Jersey	Lumberport, West Virginia	Martinsburg, West Virginia	Gloucester, New Jersey	Cuyahoga Falls, Ohio	Harrisburg, Pennsylvania	Baltimore, Maryland	New York, New York	Washington, D.C.	Rutherford, New Jersey	Baltimore, Maryland	Guttenberg, New Jersey	Hempstead, New York	Wheaton Maryland
CLASS	Sr.	Sr.	Jr.	Sr.	Š.	Sr.		So.	So.	So.	So.	S.	Jr.	So.	So.	구.	Jr.	Sr.	Sr.	So.	Sr.	٦.	So.	Jr.	So.	So.	So.	So.	So.	So	구.	구.	So.	구.	구.	So.	Sr.	So.	Jr.	-1
BIRTH DATE	3/1/53	8/28/53	5/3/54	3/1/53	1/20/53	7/8/53	1/30/54	11/14/54	1/20/55	4/6/55	5/8/22	2/6/53	5/30/54	5/26/55	10/27/53	4/28/54	9/3/52	12/4/51	12/5/52	3/22/55	12/8/53	6/24/51	7/26/55	4/14/54	6/8/55	1/27/55	9/26/54	10/14/54	1/31/54	12/7/53	2/4/54	3/7/53	4/27/55	2/27/54	4/17/53	8/31/54	7/19/53	8/8/22	1/1/54	11/0/53
WGT.	211	205	210	196	207	260	182	160	254	240	237	201	182	160	252	210	202	217	225	187	220	193	233	188	213	233	163	189	216	184	179	191	251	236	178	205	188	235	220	DEC
HGT.	6-4	6-2	0-9	6-2	5-11	6-2	5-9	5-9	6-4	6-1	6-5	5-11	5-9	5-10	6-3	6-1	0-9	0-9	0-9	6-2	5-11	0-9	6-1	5-9	0-9	6-4	5-10	5-11	6-3	5-11	6-1	2-8	6-3	6-4	5-9	0-9	0-9	0-9	5-11	5.11
POS.	TE	OB	LB	FB	FB	90	DB	WR	TO	DG	DT	TB	DB	DB	90	TE	FB	DG	DT	OB	DG	DE	DT	DE	LB	90	WR	DB	DT	QB	WB	DE	10	OT	TB	LB	OB	DG	ပ	TC
NAME	*John Alkire	*Bob Avellini	*Kevin Benson	*Alan Bloomingdale	*Joe Brancato	Jabe Brazzle	*Jim Brechbiel	Bill Brown	Steve Brownley	Eric Brubaker	*Joe Campbell	*Louis Carter	*Mike Cielensky	Jonathan Claiborne	David Conrad	Richard Cozzi	Dan DeCarlo	*Guy Deitz	*Rick DiCaprio	Larry Dick	*Paul Divito	William Evans	*Ralph Fisher	Dan Foster	William Fotta	*Edward Fulton	James Hagan	Doug Harbert	Derick Harris	Leon Harris		*LeRoy Hughes	Harry Ilardo	Gerald Inman	*Richard Jennings	Jeff Kelly	*Ben Kinard	Ted Klaube	*Marion Koprowski	Rice LaHavina



MARYLAND NUMERICAL ROSTER

POS.	er KS	OB	OB	OB	KS	TB	DB	QB	DE	WR	DE	DE	Js TB	DB	WB	lale FB	DB	TB	FB	FB	DB	WB	DE	
NAME	Steve Mike-Mayer	Leon Harris	Tom Scarbath	Ben Kinard	Phil Waganheim	Tim Wilson	Pete Zachary	Bob Avellini	LeRoy Hughes	Frank Russell	Dan Foster	Rod Sharpless	Richard Jennings	Bob Smith	Kim Hoover	Alan Bloomingdale	Jim Brechbiel	Louis Carter	Dan DeCarlo	Joe Brancato	Mike Cielensky	John Schultz	George Shihda	
NO.	-	4	വ	10	12	14	15	17	21	22	23	24	25	56	59	30	31	32	33	34	35	37	38	

กก	08	b	O	LB	LB	DE	LB	90	90	DQ	ပ	50	DQ	90	TO	LB	DT	DG	LB	OT	90	DT	DT	OT	OT	DQ	TO :	50	DQ !	<u>-</u>	ш ;	— с	DE S	¥ (٦ ۲	— I	<u>п</u>	M S	M I	DT.	LQ	5	DT	DG 1	DT
- I'm Ulain	Ken Schroy	Marion Koprowski	Robert Lange	Harry Walters	Mike Miller	William Evans	Jim Santa	John Nash	David Conrad	Eric Brubaker	Gene Ochap	John Vesce	Ted Klaube	Edward Fulton	Frank Romano	Steve Zannoni	Rick DiCaprio	Guy Deitz	Kevin Benson	Gerald Inman	Jabe Brazzle	Ralph Fisher	Russ LaHayne	Stan Rogers	Harry Ilardo	Dave Visaggio	Jim Richey	Tom Schick	John Zernhelt	Joe Campbell	John Alkire	Don Weiss	Ed Serembus	Charles White	Wike Sochko	Walter White	Robert Raba	Rick Schmaltz	Bill Brown	Larry Seder	Randy White	Larry Peterson	Joe Perillo	Paul Divito	Derick Harris
7 j 4	46	20	21	25	53	54	22	26	22	28	20	90	61	63	64	92	99	29	89	69	20	71	72	73	74	75	9/	77	78	6 (80	~ c	200	, g	ж ф г	င္သ	တ္တ (æ 6	တ္တ ထ	93	94	92	96	97	66 6
Longitude on the Contract of t	Glen Rock, New Jersey Raltimore Maryland	Harrishurg Pennsylvania	Pottstown, Pennsylvania	Lexington, Maryland	McKeesport, Pennsylvania	Canfield, Ohio	Central Islip, New York	Pennsauken, New Jersey	Bethesda, Maryland	Verona, New Jersey	Herminie, Pennsylvania	Leechburg, Pennsylvania	Pottstown, Pennsylvania	Derby, Connecticut	Washington, D.C.	Wantagh, New York	Rye, New York	Rising Sun, Maryland	Philadelphia, Pennsylvania	Colechester, Connecticut	Quakertown, Pennsylvania	Vestal, New York	Devon, Pennsylvania	Pottstown, Pennsylvania	Philadelphia, Pennsylvania	Jacksonville, North Carolina	Vienna, Virginia	Catasauqua, Pennsylvania	Pottstown, Pennsylvania	Odenton, Maryland	Manassas, Virginia	Pittsburgh, Pennsylvania	Syosset, New York	Rosedale, New York	Silver Spring, Maryland	Ortley Beach, New Jersey	Erie, Pennsylvania	Woodbridge, Virginia	Wilmington, Delaware	Charlottesville, Virginia	New Castle, Delaware	Philadelphia, Pennsylvania	White Plains, New York	Magnolia, New York	Tremont, Pennsylvania
c (S	-	So.	So.	So.	So.	So.	So.	Sr.	So.	규.	Sr.	Sr.	So.	Sr.	Sr.	So.	٦.	So.	Sr.	Jr.	So.	So.	Sr.		Jr.	Sr.	So.	So.	So.	S.	Sr.	Sr.	Sr.	Jr.	ا .	So.	Sr.	Sr.	So.	구.	구.	Sr.	. So.
010000	12/19/53	4/12/55	3/25/54	4/5/55	11/2/55	3/14/55	9/6/22	9/1/55	4/23/55	8/28/53	12/4/55	6/12/52	3/10/52	3/25/52	1/10/54	9/3/53	10/14/53	3/1/54	8/4/54	6/25/53	9/22/52	6/10/53	8/26/53	9/17/55	2/11/52	11/6/49	8/19/54	5/25/53	8/15/55	3/23/54	11/4/54	7/21/52	6/5/53	8/27/53	6/4/52	7/21/52	5/8/54	10/5/55	1/15/53	7/19/51	1/14/54	10/28/53	4/23/54	8/22/51	1/4/54
400	215	210	240	211	227	198	240	230	210	227	230	236	255	226	188	177	219	193	245	186	193	192	200	231	211	180	226	193	193	191	236	183	214	245	180	215	203	177	248	206	216	187	187	227	244
	0-0	o e	0-9	6-3	0-9	6-2	6-1	6-2	6-1	6-1	6-1	6-3	6-4	0-9	5-10	5-11	0-9	0-9	6-3	0-9	6-2	5-10	0-9	6-2	5-11	5-9	6-1	6-1	5-10	0-9	0-9	0-9	5-10	0-9	5-11	5-11	6-3	6-1	6-4	6.3	6-2	6-2	6-1	0-9	6-2
3/1	2 =	DT	90	OT	ပ	DE	DT	DG	TE	DG	90	OT	ОТ	ОТ	WB	WR	LB	OB	90	WR	DB	WB	DG	DT	DE	DE	DE	DB	DE	DE	ပ	DB	90	DG	KS	LB	<u> </u>	WR	DT	<u> 1</u> E	TB	DB	DB	LB	DG
**	Mike Miller	William Morrow	*John Nash	Joseph North	Gene Ochap	Mike Pelanda	Joe Perillo	Larry Peterson	*Robert Raba	Tom Randazzo	Donald Rhodes	Jim Richey	*Stan Rogers	*Frank Romano	*Kenny Roy	*Frank Russell	*Jim Santa	Tom Scarbath	*Thomas Schick	Rick Schmaltz	*Ken Schroy	*John Schultz	Bob Schwartz	Larry Seder	Ed Serembus	*Rod Sharpless	*George Shihda	**Bob Smith	Mike Sochko	Larry Stocks	Barry Thomasson	**Pat Ulam	*John Vesce	**Dave Visaggio	*Phil Waganheim	*Harry Walters	**Don Weiss	Charles White	**Randy White	*Walter White	Tim Wilson	*Joe Younge	*Pete Zachary	*Steve Zannoni	John Zernhelt



TERP OPPONENTS

ALABAMA

FI ORIDA

NORTH CAROLINA

SYRACUSE

CLEMSON

WAKE FOREST

NORTH CAROLINA STATE

PENN STATE

VILLANOVA

DUKE

VIRGINIA



UNIVERSITY OF ALABAMA

Sept. 14, 1974 College Park, Maryland Byrd Stadium (35,000) 1:30 P.M. EST

COACH: Paul W.

Paul W. "Bear" Bryant

(Alabama '36)

RECORD: 231-70-16

ALABAMA RECORD: 140-31-7

LOCATION: Tuscaloosa, Ala. 35486

ENROLLMENT: 13,835
COLORS: Crimson and White
NICKNAME: Crimson Tide
CONFERENCE: Southeastern
PRESIDENT: Dr. David Mathews
ATHLETIC DIRECTOR: Paul W. Bryant

ASSISTANT COACHES: Sam Bailey, Clem Gryska, Ken Donahue, Bud Moore, Mal Moore, Ken Martin, Bobby Marks, Dee Powell, Jack Rutledge, John Mitchell, Dude Hennessey, Paul Crane, Bill Oliver, Curly Hallman.

CAPTAINS: Game Captains

TEAM STRENGTH: Offensive backfield, including quarter-back, and linebackers and secondary.

TEAM WEAKNESS: Offensive line and kicking game.

LETTERMEN RETURNING: 40

LETTERMEN LOST: 26

TOP RETURNING BACKS: Gary Rutledge, QB; Randy Billingsley, OHB; Mike Washington, DHB; Richard Todd, OB.

TOP RETURNING LINEMEN: Woodrow Lowe, LB; Mike Dubose, DE; Sylvester Croom, C; Greg Montgomery, LB; George Pugh, TE.

TOP NEWCOMERS: Calvin Culliver, FB; Charles Hannah, DT; Chip Tillman, OT.

ALL-AMERICAN CANDIDATES: Woodrow Lowe, LB; Gary Rutledge, OB.

ALL-CONFERENCE CANDIDATES: Woodrow Lowe, LB; Gary Rutledge, QB; Randy Billingsley, OHB; George Pugh, TE; Sylvester Croom, C; Calvin Culliver, FB; Mike Washington, DHB; Mike Dubose, DE.

1973 HIGHLIGHTS: Alabama has won three straight Southeastern Conference championships, was UPI National Champion last year and just missed consensus national championship with a one-point loss to Notre Dame in the Sugar Bowl.

SPORTS INFORMATION DIRECTOR

Charley Thornton

OFFICE: (205) 348-6084 HOME: (205) 553-1731

	1973 RESULTS	
	Won 11 Lost 1	
66	California	0
28	Kentucky	14
44	Vanderbilt	0
28	Georgia	14
35	Florida	14
42	Tennessee	21
77	Virginia Tech	6
35	Mississippi State	0
43	Miami	13
21	LSU	7
35	Auburn	0
	Sugar Bowl	

Notre Dame





23



UNIVERSITY OF FLORIDA

Sept. 21, 1974 Tampa, Florida Tampa Stadium (47,000) 7:30 P.M. EST

COACH: Doug Dickey (Fla. '54)

RECORD: 69-35-5

FLORIDA RECORD: 23-20-1

LOCATION: Gainesville, Fla. 32604

ENROLLMENT: 24,100 COLORS: Orange and Blue NICKNAME: Gators

CONFERENCE: Southeastern PRESIDENT: Dr. E. T. York

ATHLETIC DIRECTOR: Ray Graves

ASSISTANT COACHES: Jimmy Dunn, Doug Knotts, Don Breaux, Don Brown, Bill Carr, Dave Fuller, Charlie Fulton, Jack Hall, Ken Hatfield, Kim Helton, Jack Thompson, Allen Trammell, Jimmy Webster.

CAPTAINS: To be named.

TEAM STRENGTH: Linebackers, quarterbacks and the offensive line.

TEAM WEAKNESS: Lack of depth. LETTERMEN RETURNING: 40 LETTERMEN LOST: 22

TOP RETURNING BACKS: Don Gaffney, OB: James Richards, TB; Jimmy DuBose, FB; Tyson Sever, DB.

TOP RETURNING LINEMEN: Ralph Ortega, LB: Glenn Cameron, LB; Lee McGriff, SE; Paul Parker, OT; Burton Lawless, OG; Preston Kendrick, DE.

TOP NEWCOMERS: Darrell Carpenter, DT; Melvin Flournoy, LB; Jimmy Fisher, OB.

ALL-AMERICAN CANDIDATES: Ralph Ortega, LB.

ALL-CONFERENCE CANDIDATES: Ralph Ortega, LB; Preston Kendrick, DE; Lee McGriff, SE; Burton Lawless, OG; Don Gaffney, QB; Paul Parker, OT.

1973 HIGHLIGHTS: After losing four straight, the Gators put together five wins in a row including a 12-to-8 victory over Auburn, Florida's first over the Tigers at Auburn, and also edged Southeast Conference rival Georgia on Regional TV 11-to-10, with a 2-point conversion in the final three minutes of the game providing the margin of victory.

SPORTS INFORMATION DIRECTOR

Norm Carlson

OFFICE: (904) 392-0641 HOME: (904) 372-7822

1973 RESULTS Won 7 Lost 5

21	Kansas State	10
14	So. Mississippi	13
12	Mississippi St.	33
3	LSU	24
14	Alabama	36
10	Mississippi	13
12	Auburn	8
11	Georgia	10
20	Kentucky	18
14	Miami (Fla.)	7
49	Florida St.	0
	Tangerine Bowl	
7	Miami (Ohio)	17





UNIVERSITY OF NORTH CAROLINA

Sept. 28, 1974 College Park, Maryland Byrd Stadium (35 000) 1:30 P.M. EST

COACH: **Bill Dooley**

(Mississippi State '56)

RECORD: 42-35 UNC RECORD: 42-35

LOCATION: Chapel Hill, North Carolina 27514

ENROLLMENT: 19.400

COLORS: Carolina Blue and White

NICKNAME: Tar Heels

CONFERENCE: Atlantic Coast CHANCELLOR: Ferebee Taylor ATHLETIC DIRECTOR: Homer Rice

ASSISTANT COACHES: Bobby Collins, Vito Ragazzo, Charlie Carr, Al Groh, Pat Watson, Jack Stanton, Sandy Kinney, Tom Fletcher, John Guy, Jim Donnan, John Matlock.

CAPTAINS: Game Captains

TEAM STRENGTH: Offensive backfield and ends.

TEAM WEAKNESS: Defense in general is a question mark.

LETTERMEN RETURNING: 32

LETTERMEN LOST: 18

TOP RETURNING BACKS: James Betterson, TB: Mike Voight, TB; Jimmy Jerome, WB; Russ Conley, DB; Bill Paschall, QB; Chris Kupec, QB; Dick Oliver, FB.

TOP RETURNING LINEMEN: Ken Huff, OG: Charles Waddell, TE; Ronnie Robinson, DT; Rod Broadway, DT; John Frerotte, OG; Tom Embrey, DE; Jimmy DeRatt, LB; Mark Gaines, LB.

TOP NEWCOMERS: Johnny Stratton, QB; Tommy Burkette, OT; Tom Jennings, OT; Mark Cantrell, OC.

ALL-AMERICAN CANDIDATES: Ken Huff, OG: Charles Waddell, TE.

ALL-CONFERENCE CANDIDATES: Ken Huff, OG; Charles Waddell, TE; Ronnie Robinson, DT; Jimmy DeRatt, LB; Jimmy Jerome, WB; James Betterson, TB; Mike Voight, TB.

27

SPORTS INFORMATION DIRECTOR

Jack Williams

OFFICE: (919) 933-2123 HOME: (919) 967-1151

1973 RESULTS

Mon / Loct 7

	Won 4 Lost /	
34	William & Mary	27
3	Maryland	23
14	Missouri	27
26	N.C. State	28
16	Kentucky	10
0	Tulane	16
28	East Carolina	27
40	Virginia	44
29	Clemson	37
42	Wake Forest	0

Jimmy DeRatt



10

Duke



SYRACUSE UNIVERSITY

Oct. 5, 1974 Syracuse, New York Archbold Stadium (30.320) 1:30 P.M. EST

COACH: Frank Malonev

(Michigan '62)

RECORD: First Year

SYRACUSE RECORD: First Year

CLEMSON UNIVERSITY

Oct. 12, 1974 College Park, Maryland Byrd Stadium (35,000) 1:30 P.M. EST

COACH:

Jimmy "Red" Parker (Arkansas A&M '53)

RECORD: 68-45-1

CLEMSON RECORD: 5-6-0

LOCATION: Syracuse, New York 13210

ENROLLMENT: 9,988 COLORS: Orange NICKNAME: Orangemen CONFERENCE: Independent CHANCELLOR: Melvin Eggers

ATHLETIC DIRECTOR: Les Dve ASSISTANT COACHES: Tom Coughlin, Bill Spencer, Paul Schudel, Marty Aubry, Jim Goodfellow, Bob Sutton, Steve Szabo, Dave Zuccarelli.

CAPTAINS: To be named.

TEAM STRENGTH: The offensive line, quarterbacking,

receiving, defensive ends and linebacking.

TEAM WEAKNESS: Lack of speed, defense and depth.

LETTERMEN RETURNING: 31

LETTERMEN LOST: 24

TOP RETURNING BACKS: Jim Donoghue, OB: Steve Webster, FB.

TOP RETURNING LINEMEN: Bob Petchel, TE: Mike McNeely, C; Tom Morgan, OG.

TOP NEWCOMERS: Jose St. Victor, OT.

ALL-AMERICAN CANDIDATES: Mike McNeely, C: Ray Preston, LB.

ALL-EAST CANDIDATES: Mike McNeely, C; Ray Preston,

LB; Steve Dolce, LB; Ed Zamaitis, DT; Bob Petchel, TE.

24

LOCATION: Clemson, S.C. 29631

ENROLLMENT: 7.479 COLORS: Purple and Orange

NICKNAME: Tigers

CONFERENCE: Atlantic Coast PRESIDENT: Dr. Robert C. Edwards ATHLETIC DIRECTOR: Bill McLellan

ASSISTANT COACHES: Duke Owen, Don Murry, Larry Beckish, Tom Bass, Harold Steelman, Dwight Adams, Joe Burson, Ed Emory, Ronnie Carter, Tom Moore, Bill

Swinger, Bobby Carlton, Clyde Wrenn.

CAPTAINS: Game Captains

TEAM STRENGTH: Receivers, blessed with Bennie

Cunningham, bona fide A-A.

TEAM WEAKNESS: Lack of depth at running back.

LETTERMEN RETURNING: 39

LETTERMEN LOST: 18

TOP RETURNING BACKS: Ken Callicutt, RB; Toni

Mathews, RB: Peanut Martin, DB: Jim Ness, DB.

TOP RETURNING LINEMEN: Bennie Cunningham, TE;

Ken Peeples, OT; Jimmy Williamson, LB.

TOP NEWCOMERS: Rut Livingston, QB; Jerome Hill, DT. ALL-AMERICAN CANDIDATES: Bennie Cunningham,

ALL-CONFERENCE CANDIDATES: Bennie Cunningham, TE; Jimmy Williamson, LB; Jim Ness, DB; Ken Peeples, OT; Peanut Martin, DB.

1973 HIGHLIGHTS: Last year's 37-29 win over North Carolina in Chapel Hill.

28

32

SPORTS INFORMATION DIRECTOR

Larry Kimball

OFFICE: (315) 423-2608 (315) 682-6002 HOME:

SPORTS INFORMATION DIRECTOR

Bob Bradley

OFFICE: (803) 656-2101 HOME: (803) 654-5419

1973 RESULTS

Won 2 Lost 9 14 **Bowling Green** 41 8 Michigan State 14 7 Washington 21 0 Maryland 38 14 Navy 23 Penn State 49 6 23 Miami (Fla.) 34 28 14 Pittsburgh 5 Holy Cross 3 24 Boston College 13

West Virginia

14

Ray Preston



1973 RESULTS Won 5 Lost 6

14 The Citadel 12 14 Georgia 31 21 Georgia Tech 29 15 Texas A&M 30 32 Virginia 27 24 8 Duke 6 N.C. State 29 35 8 Wake Forest 37 North Carolina 29

Maryland

South Carolina

Bennie Cunningham



13

20



WAKE FOREST UNIVERSITY

Oct. 19, 1974
College Park, Maryland
HOMECOMING
Byrd Stadium (35,000)
1:30 P.M. EST

COACH: Chuck Mills

(Illinois State '50)

RECORD: 67-56-4 WF RECORD: 1-9-1

LOCATION: Winston-Salem, N.C. 27109

ENROLLMENT: 4,013 COLORS: Old Gold and Black NICKNAME: Demon Deacons CONFERENCE: Atlantic Coast PRESIDENT: Dr. James Ralph Scales ATHLETIC DIRECTOR: Dr. Gene Hooks

ASSISTANT COACHES: Steve Bernstein, Jim LaRue, Harry Elliot, Mike Ellison, Beattie Feathers, Garth Hall, Bill Hayes, Gene McKeehan, Paul Wargo, Cliff Yosida.

CAPTAINS: To be named.

TEAM STRENGTH: Depth and talent at running back.

TEAM WEAKNESS: Lack of speed and size.

LETTERMEN RETURNING: 35

LETTERMEN LOST: 25

TOP RETURNING BACKS: Frank Harsh, RB; Bill

Armstrong, QB; Tom Lockridge, DB.

TOP RETURNING LINEMEN: Mike Arthur, OG; Dave Bailey, DT; Dave Bartholomew, DT; Dave Mebs, LB.

TOP NEWCOMERS: Clark Gaines, RB; Tom Parker, OT; Bruce Lovato, WR; Solomon Everett, QB; Carmen Frangiosa, MG; Rich Geiger, OT.

ALL-AMERICAN CANDIDATES: Frank Harsh, RB.

ALL-CONFERENCE CANDIDATES: Frank Harsh, RB; Mike Arthur, OG; Dave Bailey, DT; Dave Bartholomew, DT; Dave Mebs, LB; Tom Lockridge, DB.

SPORTS INFORMATION DIRECTOR

Bill Grogan

OFFICE: (919) 725-9711, Ext. 328

HOME: (919) 924-9538

1973 RESULTS

Won 1 Lost 9 Tied 1

9	Florida St.	7
14	William & Mary	15
0	Richmond	41
0	Texas	41
12	South Carolina	28
0	Maryland	37
10	Virginia	21
8	Clemson	35
7	Duke	7
0	North Carolina	42
13	N.C. State	52

David Mebs



NORTH CAROLINA STATE UNIVERSITY

Oct. 26, 1974
College Park, Maryland
Byrd Stadium (35,000)
1:30 P.M. EST

OACH: Lou Holtz (Kent State '59)

RECORD: 30-26-1 NCS RECORD: 17-6-1

LOCATION: Raleigh, North Carolina 27607

ENROLLMENT: 13,809 COLORS: Red and White NICKNAME: Wolfpack

CONFERENCE: Atlantic Coast CHANCELLOR: Dr. John T. Caldwell ATHLETIC DIRECTOR: Willis R. Casey

ASSISTANT COACHES: Chuck Amato, Larry Beightol, Bob Boswell, Brian Burke, Dale Haupt, Jerry Kirk, John

Konstantinos, Al Michaels, Bo Rein.

CAPTAINS: Game Captains

TEAM STRENGTH: Defense, passing game.
TEAM WEAKNESS: Offensive line, inexperience.

LETTERMEN RETURNING: 17

LETTERMEN LOST: 28

TOP RETURNING BACKS: Stan Fritts, FB; Roland Hooks, RB; Mike Devine, DB; Bob Divens, DB; Dave

Buckey, QB.

TOP RETURNING LINEMEN: Mike Daley, LB; Justus Everett, C; Bob Blanchard, G; Frank Haywood, DT; John Goeller, DT; Sam Senneca, DT.

TOP NEWCOMERS: Tommy London, RB; Bill Druschel, T; Ralph Stringer, DB; Horace Whitaker, LB; Larry Shavis, T

ALL-AMERICAN CANDIDATES: Stan Fritts, FB.

ALL-CONFERENCE CANDIDATES: Stan Fritts, FB; Dave Buckey, QB; Justus Everett, C; Bob Blanchard, G; Pat Hovance, TE; Sam Senneca, DT; Mike Daley, LB; Mike Devine, DB; Bob Divens, DB.

1973 HIGHLIGHTS: Won the Atlantic Coast Conference championship with an undefeated conference record and topped Kansas for the Liberty Bowl crown, 31-18, to be the first ACC team to win two bowls in as many years.

SPORTS INFORMATION DIRECTOR

Ed Seaman

OFFICE: (919) 737-2102 HOME: (919) 829-9186

1973 RESULTS

Won 9 Lost 3

57	East Carolina	8
43	Virginia	23
14	Nebraska	31
12	Georgia	31
28	North Carolina	26
24	Maryland	22
29	Clemson	6
56	South Carolina	35
29	Penn State	35
21	Duke	3
52	Wake Forest	13
	Liberty Bowl	
31	Kansas	18

Stan Fritts





PENNSYL VANIA STATE UNIVERSITY

Nov. 2, 1974 University Park, Pennsylvania Beaver Stadium (58.534) 1:30 P.M. EST

COACH. Joe Paterno

(Brown '50)

RECORD: 75-13-1 PS RECORD: 75-13-1

LOCATION: University Park, Pennsylvania 16802

ENROLLMENT: 27.000 COLORS: Blue and White NICKNAME: Nittany Lions CONFERENCE: Independent PRESIDENT: Dr. John W. Oswald

ATHLETIC DIRECTOR: Edward M. Czekai

ASSISTANT COACHES: Dick Anderson, Booker Brooks, John Chuckran, Gregg Ducatte, Fran Ganter, Jim O'Hora, Bob Phillips, Jerry Sandusky, J. T. White

CAPTAINS: Jack Bajorunos, Jim Bradley

TEAM STRENGTH: Quarterback, tight end and defensive line.

TEAM WEAKNESS: Offensive line and defensive secondary.

LETTERMEN RETURNING: 31 LETTERMEN LOST: 21

TOP RETURNING BACKS: Tom Shuman, QB; Tom Donchez, FB; Jim Bradley, DHB; Walt Addie, TB

TOP RETURNING LINEMEN: Jack Baiorunos, C; Dan Natale, TE; Chris Devlin, LB; Mike Hartenstine, DT; Greg Murphy, DE; Dave Graf, DE.

TOP NEWCOMERS: Curt Allerman, LB; Brad Benson, OT; Ron Crosby, LB; Dave Shukri, OT.

ALL-AMERICAN CANDIDATES: Jim Bradley, DHB; Jack Baiorunos, C; Chris Devlin, LB; Dan Natale, TE; Tom Shuman, QB; Mike Hartenstine, DT.

ALL-EAST CANDIDATES: Jim Bradley, DHB; Jack Baiorunos, C; Chris Devlin, LB; Dan Natale, TE: Tom Shuman, QB; Mike Hartenstine, DT; John Nessel, DE; Greg Murphy, DE.

1973 HIGHLIGHTS: Coach Joe Paterno called the 1973 team his best ever at Penn State. The Nittany Lions finished 12-0, including a I6-9 win over LSU in the Orange Bowl.

SPORT INFORMATION DIRECTOR

John Morris

OFFICE: (814) 865-1757 HOME: (814) 237-632I

1973 RESULTS Won 12 Lost 0

20	S tanford	6
39	Navy	0
27	Iowa	8
19	Air Force	9
54	Army	3
49	S yracuse	6
62	West Virginia	14
42	Maryland	22
35	N.C. State	29
49	Ohio University	10
35	Pittsburgh	13
	Orange Bowl	
16	LSU	9





VILLANOVA UNIVERSITY

Nov. 9, 1974 College Park, Maryland Byrd Stadium (35,000) 1:30 P.M. EST

COACH. Jim Weaver

(Penn State '67)

RECORD: First Year VILLANOVA RECORD: First Year

LOCATION: Villanova, Pennsylvania 19085

ENROLLMENT: 10.305 COLORS: Blue and White NICKNAME: Wildcats CONFERENCE: Independent

PRESIDENT: Rev. Edward J. McCarthy O.S.A.

ATHLETIC DIRECTOR: To be named.

ASSISTANT COACHES: Joe Greco, Carol Schaukowitch. Lou Ferry, Jim Bates, George Landis, Paul Paolisso, Bretthart, Tom Lorenz.

CAPTAINS: Rick Aldrich, Chuck Driesbach

TEAM STRENGTH: Defensive team speed, experienced linebackers and wide receivers.

TEAM WEAKNESS: Overall depth, inexperience at quarterback, running back and offensive line.

LETTERMEN RETURNING: 24

LETTERMEN LOST: 20

TOP RETURNING BACKS: Steve Ebbecke, DB; Bill Margetich, RB.

TOP RETURNING LINEMEN: John Zimba, DT; Jim Magee, DE; Mike Mahoney, DE; Ed Szczerba, OT; Nick Tarabocchia, OG; Steve Ramsey, LB; Rick Aldrich, LB.

TOP NEWCOMERS: Ben Lazaro, DT; Brian Sikorski, QB; Mike Frazier, QB; Gene Faulo, DB; Joe Sopczynski, OG; Scott Kaufman, DB-P.

ALL-AMERICAN CANDIDATES; John Zimba, DT; Steve Ramsey, LB.

ALL-EAST CANDIDATES: John Zimba, DT; Steve Ramsey, LB; Chuck Driesbach, WR; Steve Ebbecke, DB; Jim Magee, DE; Ed Sczcerba, OT.

34

SPORTS INFORMATION DIRECTOR

Bob Ellis

OFFICE: (215) 527-2100, Ext. 200

(215) SU9-6123 HOME:

1973 RESULTS

	Won 3 Lost 8	
6	Mississippi	24
20	Massachusetts	21
14	Cincinnati	7
3	Maryland	31
21	William & Mary	33
10	Tampa	17
7	Boston College	11
24	Delaware	7
42	West Chester	14
6	Xavier	13





0

Temple



UNIVERSITY OF VIRGINIA

Nov. 23, 1974 Charlottesville, Virginia Scott Stadium (25,000) 1:30 P.M. EST

COACH: Sonny Randle

(Va. '59)

RECORD: 22-10

VA. RECORD: First Year

LOCATION: Charlottesville, Va. 22903

ENROLLMENT: 13,500 COLORS: Orange and Blue NICKNAME: Cavaliers

CONFERENCE: Atlantic Coast
PRESIDENT: Dr. Frank Hereford
ATHLETIC DIRECTOR: Gene Corrigan

ASSISTANT COACHES: Carl Reese, Turnley Todd, Warren Klawiter, Frank Novak, Mike Nelson, Larry Van Der Heyden, Joe Mark, Tedd Schoch, Jim West.

CAPTAINS: Dick Ambrose

TEAM STRENGTH: Offensive backfield and linebacker Dick Ambrose on defense.

TEAM WEAKNESS: Lack of established replacements and consistent secondary.

LETTERMEN RETURNING: 34

LETTERMEN LOST: 21

TOP RETURNING BACKS: Scott Gardner, QB; Billy

Copeland, RB; Mike Dowe, RB; Mike Bennett, FL.

TOP RETURNING LINEMEN: Dick Ambrose, LB; Tom Glassic, OG; Dennis Kuczynski, OG; Ken Shelton, OE; Jim Colleran, OE; Tom McGraw, DT.

TOP NEWCOMERS: Bill Copeland, RB; Dave Sloan, RB; Mike Ozdowski, LB; Jeff Cikra, DE; Butch Powers, LB; Joe Jenkins, K; Dennis Hackworth, DT.

ALL-AMERICAN CANDIDATES: Dick Ambrose, LB; Scott Gardner, QB.

ALL-CONFERENCE CANDIDATES: Dick Ambrose, LB; Scott Gardner, QB; Billy Copeland, RB; Tom McGraw, DT; Tom Glassic, OG; Jim Colleran, OE.

1973 HIGHLIGHTS: Beating North Carolina 44-40

SPORTS INFORMATION DIRECTOR

Barney Cooke

OFFICE: (808) 924-3011 HOME: (804) 293-6791

1973 RESULTS

	Won 4 Lost 7	
16	V.M.I.	0
23	N.C. State	43
7	Missouri	31
7	Duke	3
22	Vanderbilt	39
27	Clemson	32
15	Virginia Tech	27
21	Wake Forest	10
44	North Carolina	40
0	Maryland	33
17	West Virginia	42

Dick Ambrose



DUKE UNIVERSITY

Nov. 16, 1974 Norfolk, Virginia Oyster Bowl Foreman Field (26,000) 2:00 P.M. EST

COACH: Mike McGee

(Duke '60)

RECORD: 16-27-1 DUKE RECORD: 13-19-1

LOCATION: Durham, N.C. 27706

ENROLLMENT: 5,250 COLORS: Blue and White NICKNAME: Blue Devils CONFERENCE: Atlantic Coast PRESIDENT: Terry Sanford

ATHLETIC DIRECTOR: Carl James

ASSISTANT COACHES: Dick Towers, Jerry McGee, Bob Bossons, Dick Kupec, Eddie Wilson, John Gutekunst, Bishop Harris, Dennis Satyshur.

CAPTAINS: Keith Stoneback, Mike Bomgardner

TEAM STRENGTH: Ten of 11 offensive starters returning, a solid defense and more depth.

TEAM WEKNESS: Lack of depth at linebacker.

LETTERMEN RETURNING: 44

LETTERMEN LOST: 9

TOP RETURNING BACKS: Tony Benjamin, TB; Mike Bomgardner, FB; Troy Slade, FL; Randy Cobb, FL; Earl Cook, DB; Mark Johnson, DB; Ronnie Hoots, DB.

TOP RETURNING LINEMEN: Ben Fordham, SE; Keith Stoneback, LB; Bruce Snyder, OG; Ernie Clark, DE; Dennis Turner, DT.

TOP NEWCOMERS: Laniel Crawford, S; Kent Howard, CB; Myron Taschuk, DE; Mike Barney, TB; Dale Oostdyk, QB; Art Gore, TB.

ALL-AMERICAN CANDIDATES: Tony Benjamin, TB; Troy Slade, FL; Ernie Clark, DE; Dennis Turner, DT; Keith Stoneback, LB.

ALL-CONFERENCE CANDIDATES: Tony Benjamin, TB; Troy Slade, FL; Ernie Clark, DE; Dennis Turner, DT; Keith Stoneback, LB; Bruce Snyder, OG; Ronnie Hoots, DB; Earl Cook, DB; Ben Fordham, SE.

1973 HIGHLIGHTS: Ending the season on a winning note by beating North Carolina 27-10.

10

SPORTS INFORMATION DIRECTOR

Richard Giannini

OFFICE: (919) 684-2633 HOME: (919) 471-1473

1973 RESULTS

Won 2 Lost 8 Tied 1

	WOII 2 LUST O	i icu i
17	Tennessee	21
23	Washington	21
3	Virginia	7
7	Purdue	27
17	Tulane	24
8	Clemson	24
10	Maryland	30
10	Georgia Tech	12
7	Wake Forest	7
3	N.C. State	21

North Carolina

Keith Stoneback



27

Opponents Schedules

ALABAMA

Sept.	14	at Maryland
	21	Southern Miss
		(Birmingham)
	28	Vanderbilt
Oct.	5	Mississippi
		(Jackson)
	12	Florida State
	19	at Tennessee
	26	T.C.U.
		(Birmingham)
Nov.	2	Miss. State
	9	L.S.U.
		(Birmingham)
	16	at Miami

(Night)

Auburn (Birmingham)

PENN STATE

Sept.	14	Stanford
_	21	Navy
	28	at Iowa
Oct.	5	at Army
	12	Wake Forest
	19	Syracuse
	26	at West Virginia
Nov.	2	Maryland
	9	at N.C. State
	16	Ohio Univ.
	23	at Pittsburgh

VILLANOVA

Sept.	7	at Richmond
_	14	Massachusetts
	21	at Toledo
		(Night)
Oct.	5	Cincinnati
	12	at Tampa
		(Night)
	19	at Houston
		(Night)
	26	Boston College
Nov.	2	at Delaware
	9	at Maryland
	16	Holy Cross
	23	at Temple



29

Sept.	14	California
•	21	Maryland
		(Tampa-Night)
	28	Miss. State
Oct.	5	L.S.U.
	12	at Vanderbilt
	19	at Florida State
		(Night)
	'26	Duke
Nov.	2	Auburn
1101.	9	Georgia
	,	(Jacksonville)
	10	,
	16	at Kentucky

Miami

30



Paul "Bear" Bryant, Maryland Head Coach 1945 Won 6 Lost 2 Tied 1

SYRACUSE

Sept.	7	Oregon State
•	14	Kent State
	21	at Michigan State
	28	N.C. State
Oct.	5	Maryland
	12	Navy
	19	at Penn State
Nov.	2	Pittsburgh
	9	at West Virginia
	16	at Boston College
	22	at Miami
		(Night)

1974 ATLANTIC COAST CONFERENCE FOOTBALL SCHEDULE

N — NIGHT GAME SHADED AREAS INDICATE CONFERENCE GAMES

DATES:	CLEMSON	DUKE	MARYLAND	N. CAROLINA	N. C. STATE	VIRGINIA	WAKE FOREST
September 7					WAKE FOREST AWAY		N. C. STATE HOME
September 14	TEXAS A & M	N. C. STATE AWAY (N)	ALABAMA HOME	OHIO UNIV. HOME	DUKE HOME (N)	NAVY AWAY	WM. & MARY HOME
September 21	N. C. STATE AWAY (N)	S. CAROLINA AWAY (N)	FLORIDA TAMPA, FLA. (N)	WAKE FOREST AWAY	CLEMSON HOME (N)	WM. & MARY HOME	N. CAROLINA HOME
September 28	GA. TECH HOME	VIRGINIA HOME	N. CAROLINA HOME (TV)	MARYLAND AWAY (TV)	SYRACUSE AWAY	DUKE AWAY	
October 5	GEORGIA HOME	PURDUE HOME	SYRACUSE AWAY	PITTSBURGH HOME	E. CAROLINA HOME	GA. TECH AWAY	OKLAHOMA AWAY
October 12	MARYLAND AWAY	ARMY HOME	CLEMSON HOME	GA. TECH AWAY	VIRGINIA AWAY	N. C. STATE HOME	PENN STATE AWAY
October 19	DUKE HOME	CLEMSON AWAY	WAKE FOREST HOME	N. C. STATE HOME	N. CAROLINA AWAY	VA. TECH HOME	MARYLAND AWAY
October 26	TENNESSEE	FLORIDA AWAY	N. C. STATE HOME	S. CAROLINA AWAY (N)	MARYLAND AWAY	WAKE FOREST AWAY	VIRGINIA HOME
November 2	WAKE FOREST	GA. TECH HOME	PENN STATE	VIRGINIA HOME	S. CAROLINA HOME	N. CAROLINA AWAY	CLEMSON HOME
November 9	N. CAROLINA HOME	WAKE FOREST HOME	VILLANOVA HOME	CLEMSON AWAY	PENN STATE HOME	V.M.I. HOME	DUKE AWAY
November 16	VIRGINIA HOME	MARYLAND NORFOLK, VA.	DUKE NORFOLK, VA.	ARMY HOME	ARIZ. STATE AWAY (N)	CLEMSON AWAY	S. CAROLINA AWAY (N)
November 23	S. CAROLINA HOME	N. CAROLINA AWAY	VIRGINIA AWAY	DUKE HOME		MARYLAND HOME	FURMAN HOME

MARYLAND vs. 1974 OPPONENTS

								,
	ALABAMA		1953	Won	20-0	1943	Lost	0-45
1952	Lost	27-7	1954 1955	Won Won	16-0 25-12	1944 1960	Lost Lost	19-34 9-28
1953	Won	21-0	1956	Tie	6-6	1961	Won	21-17
	FLORIDA		1957 1958	Lost Lost	7-26	1962 1963	Lost Lost	7-23 15-17
1927	Lost	6-7	1959	Won	0-8 28-25	1964	Lost	9-17
1933 1934	Lost Won	0-19 21-0	1960	Won	19-17	1965	Lost	7-19
1935	Won	20-6	1961 1962	Won Lost	24-21 14-17	1966 1967	Lost Lost	7-15 3-38
1936	Lost	6-7	1963	Lost	6-21	1968	Lost	13-57
1937 1938	Won Lost	13-7 7-21	1964	Won	34-0	1969	Lost	0-48
1939	Lost	0-14	1965 1966	Won Lost	6-0 10-14	1970 1971	Lost Lost	0-34 27-63
1940	Lost	0-19	1967	Lost	7-28	1972	Lost	16-46
1941 1942	Won Won	13-12 13-0	1968	Lost	0-16	1973	Lost	22-42
1944	Lost	6-14	1969 1970	Lost Lost	0-40 11-24			
1971	Lost	23-27	1971	Lost	14-20		VILLANOVA	
	NORTH CAROLINA		1972	Won	31-6	1970	Lost	3-21
1899		0-6	1973	Won	28-13	1971 1972	Lost Won	13-28 37-7
1920	Lost Won	13-0		WAKE FOREST		1973	Won	31-3
1921	Lost	7-16	1017		20.12			
1922	Lost	3-27	1917 1943	Won Won	29-12 13-7		DUKE	
1923 1924	Won Won	14-0 6-0	1944	Lost	0-39	1932	Lost	0-34
1925	Lost	0-16	1954	Tie	13-13	1933	Lost	7-38
1926	Won	14-6	1955 1956	Won Won	28-7 6-0	1941	Lost	0-50 0-42
1927 1928	Lost Lost	6-7 19-26	1957	Won	27-0	1942 1947	Lost Lost	7-19
1929	Lost	0-43	1958	Lost	0-34	1948	Lost	12-13
1930	Lost	21-28	1959 1960	Lost Won	7-10 14-13	1950	Won	26-14
1935 1936	Lost Lost	0-33 0-14	1961	Won	10-7	1957 1960	Lost Lost	0-14 7-20
1946	Lost	0-33	1962	Won	13-2	1962	Lost	7-10
1947	Lost	0-19	1963 1964	Won Lost	32-0 17-21	1963	Lost	12-30
1948 1950	Lost Tie	20-49 7-7	1965	Won	10-7	1964 1966	Lost Won	17-24 21-19
1951	Won	14-7	1966	Won	34-7	1968	Lost	28-30
1953	Won	26-0	1967 1968	Lost Lost	17-35 14-38	1969	Won	20-7 12-13
1954 1955	Won Won	33-0 25-7	1969	Won	19-13	1970 1972	Lost Lost	12-13 14-20
1956	Lost	6-34	1971	Lost	14-18	1973	Won	30-10
1957	Won	21-7	1972 1973	Won Won	23-0 37-0			
1958 1959	Lost Won	0-27 14-7	1973	WOII	37-0		VIRGINIA	
1960	Won	22-19		N.C. STATE		1919	Won	13-0
1961	Lost	8-14	1909	Lost	0-31	1925	Lost	0-6
1962 1963	Won Lost	31-13 7-14	1917	Lost	6-10	1926 1927	Tie Lost	6-6 0-21
1964	Won	10-9	1921	Tie	6-6	1928	Won	18-2
1965	Lost	10-12	1922 1923	Won Won	7-6 26-12	1929	Tie	13-13
1967 1968	Lost Won	0-14 33-24	1924	Tie	0-0	1930 1931	Won Won	14-6 7-6
1970	Lost	20-53	1946	Lost	7-28	1932	Lost	6-7
1971	Lost	14-35	1947 1949	Tie Won	0-0 14-6	1933	Lost	0-6
1972 1973	Lost Won	26-31 23-3	1950	Lost	13-16	1934 1935	Won Won	20-0 14-7
1713		2,3-3	1951 1954	Won Won	53-0 42-14	1936	Won	21-0
	SYRACUSE		1954	Won	25-14	1937	Won	3-0 10-27
1920	Won	10-7	1957	Lost	13-48	1938 939	Lost Lost	19-27 7-12
1921 1935	Lost Tie	0-42 0-0	1958 1959	Won Won	21-6 33-28	1940	Lost	6-19
1935	Won	20-0	1960	Lost	10-13	1942	Won	27-12 0-39
1937	Won	13-0	1961	Won	10-7	1943 1944	Lost Lost	0-39 7-18
1938	Lost	0-53	1962	Won	14-6 14-36	1945	Won	19-13
1939 1955	Lost Won	7-10 34-13	1963 1964	Lost Lost	13-14	1957	Won Won	12-0
1956	Lost	12-26	1965	Lost	7-29	1958 1959	Won Won	44-6 55-12
1959 1961	Lost	0-29 22-21	1966 1967	Lost	21-24 9-31	1960	Won	44-12
1961	Won Lost	7-24	1967	Lost Lost	11-31	1961	Lost	16-28
1966	Lost	7-34	1969	Lost	7-24	1962 1963	Won Won	40-18 21-6
1967 1968	Lost	3-7	1970	Lost	0-6 35-7	1964	Won	10-0
1968	Lost Lost	14-32 9-20	1971 1972	Won Tie	35-7 24-24	1965	Lost	27-33
1970	Lost	7-23	1973	Lost	22-24	1966 1967	Lost Lost	17-41 7-12
1971 1972	Lost	13-21		PENN STATE		1968	Lost	23-28
1972	Lost Won	12-16 38-0	1015		0.57	1969	Won	17-14
			1917 1937	Lost Lost	0-57 14-21	1970 1971	Won Lost	17-14 27-29
	CLEMSON		1937	Lost	0-33	1972	Won	24-23
1952	Won	28-0	1939	Lost	0-12	1973	Won	33-0

TERPS ON ALL-ACC TEAMS "Atlantic Coast Sports—Writers Association"

1953 - FIRST TEAM

Stan Jones – Tackle Jack Bowersox – Guard Bernie Faloney – Back Chester Hanulak – Back

SECOND TEAM

Bill Walker – End Bob Morgan – Tackle Ralph Felton – Back

THIRD TEAM

John Irvine - Center Marty Crytzer - End

PLAYER OF YEAR

Bernie Faloney - Back

COACH OF YEAR

Jim Tatum

1954 - FIRST TEAM

Bill Walker – End Dick Bielski – Back Ronnie Waller – Back

SECOND TEAM

Bob Pellegrini — Guard John Irvine — Center

THIRD TEAM

Jack Bowersox - Guard

1955 - FIRST TEAM

Mike Sandusky – Tackle Jack Davis – Guard Bob Pellegrini – Center Ed Vereb – Back

SECOND TEAM

Bill Walker – End Russell Dennis – End Frank Tamburello – Back

PLAYER OF YEAR

Bob Pellegrini - Center

COACH OF YEAR

Jim Tatum

JACOBS BLOCKING TROPHY

Bob Pellegrini

1956 - FIRST TEAM

Mike Sandusky - Tackle Jack Davis - Guard

THIRD TEAM

Gene Alderton - Center

1957 - FIRST TEAM

Ed Cooke - End Rod Breedlove - Guard

SECOND TEAM

Gene Alderton - Center

1958 - SECOND TEAM

Fred Cole - Tackle Rod Breedlove - Guard

1959 - SECOND TEAM

Tom Gunderman – Guard Jim Joyce – Back

1960 - FIRST TEAM

Gary Collins - End

1961 - FIRST TEAM

Gary Collins – End Bob Hacker – Center

SECOND TEAM

Roger Shoals - Tackle Bill Kirchiro - Tackle

72 23 30 32

1962 - FIRST TEAM

Walter Rock - Guard Dick Shiner - Back Tom Brown - Back

1963 - SECOND TEAM

Dick Shiner - Back

1964 - FIRST TEAM

Jerry Fishman - Guard

SECOND TEAM

Olaf Drozdov - Tackle Tom Hickey - Back

1965 - DEFENSE TEAM

Bob Sullivan - Back

1966 - DEFENSE TEAM

Dick Absher - End

1969 - OFFENSIVE TEAM

Ralph Sonntag - Tackle

JACOBS BLOCKING TROPHY

Ralph Sonntag

1970 - DEFENSIVE TEAM

Guy Roberts - End

1971 - OFFENSIVE TEAM

Dan Bungori - End

1972 - DEFENSIVE TEAM

Paul Vellano – Guard Bob Smith – Safety

1973 - DEFENSIVE TEAM

Randy White — Tackle Paul Vellano — Guard Bob Smith — Safety

OFFENSIVE TEAM

Louis Carter - Tailback

COACH OF THE YEAR

Jerry Claiborne

1973 ACC Award Winners

Paul Vellano—Louis Carter Jerry Claiborne Bob Smith—Randy White

MARYLAND ALL-AMERICANS

ASSOCIATED PRESS

	First Team
1950	Bob Ward – G
1951	Bob Ward – G
1952	Jack Scarbath - QB
	Dick Modzelewski - T
1953	Stan Jones - T
1955	Bob Pellegrini – C
1973	Randy White - DT
	•
	Second Team
1923	Bill Supplee – E
1928	Gerald Snyder – FB
1949	Ray Krouse – T
1951	Dick Modzelewski – T
	Ed Modzelewski – FB
1953	Bernie Faloney – QB
1954	Bill Walker – E
1961	Gary Collins – E
	Third Team
1955	Ed Vereb – HB
1973	Paul Vellano – DG
EOOTD A	TI UDITEDE ACCOCIATION

FOOTBALL WRITERS ASSOCIATION

	First Team				
1961	Gary Collins - E				

AMERICAN FOOTBALL COACHES ASSOCIATION

First Team

1961 Gary Collins – E
1973 Paul Vellano – DG

UNITED PRESS


	First Team
1951	Bob Ward – G
1952	Jack Scarbath - QB
	Dick Modzelewski – T
1953	Stan Jones - T
1955	Bob Pellegrini – C
1961	Gary Collins – E
	Second Team
1950	Bob Ward – G
1951	Ed Modzelewski – FB
1953	Bernie Faloney - QB
1955	Mike Sandusky - T
	Bill Walker – E
1973	Paul Vellano – DG
	Third Team
1951	Dick Modzelewski - T
1955	Ed Vereb – HB

INTERNATIONAL NEWS SERVICE (now merged as UPI)

	First Team
1951	Bob Ward – G
1952	Jack Scarbath - QB
	Dick Modzelewski - T
1953	Stan Jones - T
	Bernie Faloney - QB
1955	Bob Pellegrini – C
	Second Team
1953	Chet Hanulak - HB
1955	Ed Vereb – HB

HONORABLE MENTION ALL-AMERICANS (AP & UP)

1931	Jess Krajcovic – G		George Palahunik – G
1934	Norwood Sothoron – FB	1955	Mike Sandusky – T
	Vic Willis – E		Jack Davis – G
	Bill Guckeyson – HB		Frank Tamburello – QB
	Ed Minion – T		Ed Heuring — T
1935	Bill Guckeyson — HB	1956	Mike Sandusky – T
	Vic Willis – E		Jack Davis — G
1936	Bill Guckeyson – HB		Gene Alderton – C
1937	Jim Meade – HB	1957	Rod Breedlove – G
1940	Bob Smith – C		Ed Cooke – E
	Ralph Albarano – T		Gene Alderton – C
1942	Tommy Mont – QB	1958	Rod Breedlove – G
	Paul Flick – C		Fred Cole – T
1947	Lou Gambino – HB	1959	Rod Breedlove – G
	Gene Kinney – C		Jim Joyce – FB
1948	Ray Krouse – T		Gary Collins – E
	Elmer Wingate — E		Tom Gunderman - G
1950	Ed Modzelewski – FB		Kurt Schwarz - T
1931	Jack Scarbath — QB	1960	Gary Collins – E
	Tom Cosgrove – C		Dale Betty - QB
	Dave Cianelli – FB	1961	Bob Hacker - C
	Joe Petruzzo – HB	1962	Dick Shiner - QB
1952	Stan Jones – T		Walter Rock - G
1953	Chet Hanulak – HB		Roger Shoals - T
	Ralph Felton – FB		Tom Brown – HB
	Bill Walker – E	1965	Bob Sullivan — DB
	John Irvine – C	1969	Ralph Sonntag - OT
	Bob Morgan - T	1970	Guy Roberts – DE
1954	Dick Bielski – FB	1972	Paul Vellano – DG
	Ronnie Waller - HB		Bob Smith – DB
	Jack Bowersox - G	1973	Randy White - DT
	John Irvine – C		Louis Carter - HB
	Bill Walker - E		Bob Smith - DB
	Bob Pellegrini – G		



All-Americans Randy White (94) and Paul Vellano (72) tackle Heisman Trophy Winner John Cappelletti of Penn State.

MARYLAND ATHLETIC AWARDS

The Silvester Watch to the man who typified the best in college athletics.

1921	Andrew Nelson Nisbet	1948	George Brenner Simler	1974	Tom McMillen
1922	Garry Edwin Semler	1949	Victor Turyn		
1923	George Findley Pollock	1950	Joseph Travis Tucker		
1924	Thomas Jackson McQuade	1951	Elmer Horsey Wingate, Jr.		
1925	Joseph Charles Burger	1952	James Francis Johnson		
1926	William Carleton Supplee	1953	Paul Nestor		
1927	M. B. Stevens	1954	Martin Richard Crytzer (silver medal)		
1928	Lewis Walter Thomas	1955	Burke L. Wilson (silver medal)		
1929	Gordon Albert Kessler	1956	Charles E. Wicker		
1930	William Wilder Evans	1957	Burr Grim		
	Albert Bogley Heagy	1958	Eddie Cooke		
1931	Louis William Berger	1959	Thomas Tait		
1932	George Victor Chalmers	1960	James Joyce		
1933	Albert Westle Woods	1961	Dale Betty		
1934	Norman Spencer Sothoron	1962	Clayton A. Beardmore		
1935	John William Guckeyson	1963	Raymond F. Altman		
1936	Louis Augustus Ennis, Jr.	1964	Richard Shiner		
1937	John Joseph Gormley	1965	Michael Cole		
1938	William Caroal White	1966	Neil Brayton		
1939	Edwin Roberts Johnson	1967	James J. McMillen		
1940	George Edward Lawrence	1968	Franklin T. Costello		
1941	Robert Herman Smith	1969	Giancarlo Brandoni		
1942	Ralph Mosher Burlin		Gobel Kline		
ر 1943 م			Roland Merritt		
1944	(No record available	1970	David C. Reiss		
1945	of award)	1971	John E. Baker		
1946		1972	Richard Bendall		
1947	Thomas Allison Mont, Jr.	1973	Robert Bodell		

The Maryland Ring, a memorial to Charles L. Linhardt, Jr., to the Maryland male resident who is adjudged the best athlete of the year.

Football	winners include:	1966	George Stem - Back	1973	Timothy Brannan - Football
1952	Dave Cianelli – Back	1967	Alan Pastrana – Football, Lacrosse	1974	Andris Bilmanis – Track
1953	John Alderton — End	1971	Anthony E. Greene - Football, track		Dave Dempsey - Lacrosse
1960	Rod Breedlove - Guard	1972	Bill Reilly – Football, Lacrosse		Al Neville – Football

Senior Merit Award, a plaque presented by the Atlantic Coast Conference to a senior for excellence in scholarship and athletics.

1957	Mike Sandusky - football, wrestling	1965	Donald E. Dunphy – swimming	1973	Thomas Schaeberle - Swimming
1958	Perry C. Moore – basketball, track	1966	Larry Bagranoff – football, lacrosse	1974	Dave Strauss — Wrestling
1959	Thomas Tait – track	1967	Steven H. Rosen – golf		
1960	Bjorn Andersen – track	1968	William S. Betts - track		
1961	Nick Kovalakides – track	1969	Billy Lovett – football		
1962	Stephen Hameroff – track	1970	Thomas Milroy – basketball		
1963	Raymond Altman – lacrosse	1971	Patrick M. Burke – football		
1964	David Nardo – football	1972	Russell Reid – wrestling		

Russell Reid - wrestling

The Alvin L. Aubinoe Trophy to the unsung hero of the season.

David Nardo - football

1956	Al Wharton - Tackle	1964	John Kenny – End	1972	Ron Kecman - Center
1957	Wilbur Main – Center	1965	Charles Krahling – Center	1973	Ken Scott - Tackle
1958	Ted Kershner - Back	1966	Bobby Collins – Back		
1959	Joe Gardi – Tackle	1967	Pat Baker – Back		
1960	Leroy Dietrich - Center	1968	Rick Carlson — End		
1961	Dick Barlund - End	1969	Paul E. Fitzpatrick - Back		
1962	Murnis Banner – Halfback	1970	Robert J. MacBride - Tackle		
1963	George Stem - Halfback	1971	Jeff Shugars - Quarterback		

The George C. Cook Memorial Scholarship Trophy to a member of the football team with the highest scholastic average.

1962 1963	Don White – Quarterback Dave Nardo – End	1968 1969	Ralph Friedgen – Guard William Grant – End	1973	James Martell – End
		1709		1973	James Marten - End
1964	Dave Nardo – End		Ralph H. Friedgen – Guard		
1965	Bruce Springer – Back	1970	Patrick M. Burke – Guard		
1966	Larry Bagranoff - Tackle	1971	Steve Fromang – Tackle		
1967	Chuck Tine - Tackle	1972	Steve Fromang – Tackle		

Geary F. Eppley Award to the graduating male senior athlete, who during his three years of varsity competition, lettered at least once and attained the highest over-all scholastic average.

1964	David D. Nardo – Football	1969	David Werchen - Tennis		
1965	Donald E. Dunphy – Swimming	1970	Alfred J. Szczerbicki – Lacrosse	1974	Tom McMillen – Basketball
1966	Tom Bichy – Baseball	1971	Patrick M. Burke – Football		
1967	Steven H. Rosen – Golf	1972	Ken Knechtel – Baseball		
1968	William S. Betts – Swimming	1973	Steve Fromang – Tackle		

Anthony C. Nardo Memorial Trophy to the best football lineman of the year. Bob Ward - Guard 1950 1957 Don Healy - Tackle 1964 Fred Joyce - Guard Bob Ward - Guard 1951 1958 Fred Cole - Tackle 1965 Dick Absher - End 1952 William Maletzky - Guard 1959 Tom Gunderman - Guard 1966 Dick Absher - End 1953 Stan Jones - Tackle Jim Lavrusky – Linebacker 1960 Garry Collins - End 1967 1954 Bob Pellegrini - Guard 1961 Bill Kirchiro - Tackle 1968 Ron Pearson - End Mike Sandusky - Tackle 1955 1962 Peter Mattia - Tackle Dave Crossan - Tackle 1969 Bob Beall-Tommy Marcos Trophy to the best football lineman of the year. 1970 Guy M. Roberts - End 1971 Dennis O'Hara - End 1972 Paul Vellano - Guard Jim Tatum Memorial Trophy to the outstanding tackle. 1959 Kurt Schwarz Peter Mattia 1964 Larry Bagranoff 1969 1960 Tom Sakovich 1965 Larry Bagranoff 1970 Peter Mattia 1961 Bill Kirchiro 1966 Tom Cichowski 1971 Guy Roberts Dave Crossan 1967 Paul Vellano 1962 Tom Myslinski 1972 1963 Olaf Drozdov 1968 Tom Plevin 1973 Randy White The Teke Trophy to the student who during his four years at the University has rendered the greatest service to football. John Idzik – Back Bob Ward – Guard Bob Rusevlyan – Back Kurt Schwarz – Tackle Vincent Scott – End 1950 1958 1966 Dick Absher - End Lou Stickel - Back 1951 1959 1967 1952 Ed Fullerton - Back 1960 1968 Billy Lovett - Fullback Gary Collins - End 1953 Bernie Faloney - Back 1961 1969 Kenneth B. Dutton - Back Tom Brown – Halfback Bob Burton – Halfback 1954 John Irvine - Center 1962 1970 Peter Mattia - Tackle 1971 Tommy Miller - Back 1955 1963 Bob Pellegrini – Center 1956 Mike Sandusky - Tackle 1964 Olaf Drozdov - Tackle 1972 Don Ratliff - End 1957 Gene Alderton - Center 1965 George Stem - Back 1973 Paul Vellano - Guard

The first regularly scheduled college football game to be televised was the Penn-Maryland game of October 5, 1940.

Dick Lamb, Historian, Football Writers Association

SPECIAL TERRAPIN AWARDS BEST DEFENSIVE BACK SPECIAL TERRAPIN AWARDS SPECIAL TERRAPIN AWA	Dick Lamb, Historian, Football Writers Association							
1952 Chester Hamutak — Haltback 1953 Dick Nolan — Halfback 1954 Ruph Felton — Fullback 1954 Dick Nolan — Halfback 1955 Ed Vereb — Haltback 1955 Ed Vereb — Haltback 1956 Ed Nuselvyan — Quarterback 1956 Bob Rusevlyan — Quarterback 1957 Bob Rusevlyan — Quarterback 1958 Bob Rusevlyan — Quarterback 1958 Bob Rusevlyan — Quarterback 1959 Bob Rusevlyan — Quarterback 1959 Jim Joyce — Fullback 1960 Dick Shiner — Quarterback 1961 Dick Shiner — Quarterback 1961 Tom Brown — Halfback 1962 Tom Brown — Halfback 1962 Dick Shiner — Quarterback 1961 Tom Brown — Halfback 1962 Joe Herzo — Fullback 1964 Tom Hickey — Tailback 1965 Malt Marciniak — Fullback 1965 Malt Marciniak — Fullback 1966 Bob Sullivan — Halfback 1966 Hob Sullivan — Halfback 1966 Hob Sullivan — Halfback 1966 Hob Sullivan — Halfback 1967 Billy Lovett — Fullback 1968 Billy Lovett — Fullback 1968 Billy Lovett — Fullback 1969 Tom Miller — Fullback 1969 Tom Miller — Fullback 1969 Tom Miller — Fullback 1969 Tom Greene — Safety 1971 Alt Neville — Quarterback 1971 Alt Neville — Quarterback 1972 Bob Avellini — Quarterback 1973 Bob Mary — Tackle 1955 Russell Dennis — End 1955 Mike Sandusky — Tackle 1956 Al Wharton — Tackle 1957 Tom Gunderman — Guard 1954 Mike Sandusky — Tackle 1966 Mike Sandusky — Tackle 1967 Tom Gunderman — Guard 1964 Dave Crossan — Tackle 1967 Marty Crytzer — End 1955 Mike Sandusky — Tackle 1966 Mike Sandusky — Tackle 1967 Marty Crytzer — End 1958 Mike Sandusky — Tackle 1968 Mike Sandusky — Tackle 1967 Marty Crytzer — End 1968 Mike Sandusky — Tackle 1967 Mike Sandusky — Tackle 1968 Mike Sandusky — Tackle 1967 Mike Grace — Guard 1968 Mike Sandusky — Tackle 1967 Mike Grace — Guard 1968 Mike Grace — Guard 1969 Mike Grace — Guard	SPECIAL TERRAPIN AWARDS							
1953		BEST OFFENSIVE BACK BEST DEFENSIVE BACK						
1954 Ron Waller — Halfback 1954 Joe Horning — Halfback 1955 Ed Vereb — Halfback 1956 Ed Vereb — Halfback 1956 Bob Rusevlyan — Quarterback 1957 Bob Rusevlyan — Quarterback 1958 Jim Joyce — Fullback 1959 Jim Joyce — Fullback 1960 Dale Betty — Quarterback 1960 Jim Davidson — Quarterback 1961 Tom Brown — Halfback 1962 Joe Hrezo — Fullback 1962 Joe Hrezo — Fullback 1963 Dick Shiner — Quarterback 1964 Joe Hrezo — Fullback 1965 Vall Marciniak — Fullback 1965 Vall Marciniak — Fullback 1966 Vall Marciniak — Fullback 1966 Vall Marciniak — Fullback 1966 Vall Marciniak — Fullback 1967 Bob Colbert — Halfback 1968 Billy Lovett — Fullback 1968 Billy Lovett — Fullback 1968 Billy Lovett — Fullback 1969 Tom Miller — Fullback 1969 Tom Miller — Fullback 1970 Art Seymore — Halfback 1971 Al Neville — Quarterback 1971 Larry Marshall — Halfback 1972 Bob Avellini — Quarterback 1973 Harry Walters — Linebacker 1973 Louis Carter — Tailback 1974 Harry Walters — Linebacker 1975 Marty Crytzer — End 1953 Marty Crytzer — End 1953 Marty Crytzer — End 1954 Tom Guarderman — Guard 1955 Rob Back — Center 1960 Bob Marchan — Guard 1957 Rod Breedlove — Guard 1960 Rod Breedlove — Guard 1960 Rod Breedlove — Guard 1961 Rod Breedlove — Guard 1961 Rod Breedlove — Guard 1962 Marthy Crytzer — End 1963 Gene Feher — Center 1960 Miles Sandusky — Tackle 1961 Roger Shoals — Tackle 1962 Marthy Crytzer — End 1963 Gene Feher — Center 1960 Rod Breedlove — Guard 1967 Rod Breedlove — Guard 1968 Bill Meister — Guard 1968 Bill Meister — Guard 1969 Peter Mattia — Tackle 1969 Bill Meister — Guard 1969 Peter Mattia — Ta	1952	Chester Hanutak - Haltback	195	52	Ed Fullerton - Halfback			
1954 Ron Waller — Halfback 1955 Ed Vereb — Halfback 1956 Fred Hamilton — Halfback 1956 Bob Rusevlyan — Quarterback 1957 Bob Rusevlyan — Quarterback 1958 Bob Rusevlyan — Quarterback 1958 Bob Rusevlyan — Quarterback 1958 Jim Joyce — Fullback 1959 Jim Joyce — Fullback 1959 Dwayne Fletcher — Quarterback 1960 Dick Shiner — Quarterback 1961 Tom Brown — Halfback 1962 Jok Horzor — Fullback 1963 Dick Shiner — Quarterback 1964 Tom Brown — Halfback 1965 Jok Horzor — Fullback 1965 Walt Marciniak — Fullback 1964 Bob Sulliv an — Halfback 1965 Walt Marciniak — Fullback 1966 Lou Stickel — Halfback 1967 Bob Colbert — Halfback 1968 Billy Lovett — Fullback 1968 Billy Lovett — Fullback 1969 Tom Miller — Fullback 1969 Tom Miller — Fullback 1970 Art Seymore — Halfback 1971 Al Neville — Quarterback 1971 Larry Marshall — Halfback 1972 Bob Smith — Safety Harry Walters — Linebacker 1972 Bob Smith — Safety 1973 Louis Carter — Tailback 1973 Bob Smith — Safety 1974 Harry Walters — Linebacker 1975 Marty Crytzer — End 1975 Bob Smith — Safety 1975 Marty Crytzer — End 1975 Bob Smith — Safety 1975 Marty Crytzer — End 1975 Bob Smith — Safety 1976 Al Wharton — Tackle 1976 Mike Sandusky — Tackle 1977 Mathy Crytzer — Carter 1978 Mathy Crytzer — Carter 1978 Mathy Crytzer — Carte	1953	Ralph Felton - Fullback	195	53	Dick Nolan – Halfback			
1955 Ed Vereb — Halfback 1956 Bob Rusevlyna — Quarterback 1957 Bob Rusevlyna — Quarterback 1958 Bob Rusevlyna — Quarterback 1958 Jim Joyce — Fullback 1959 Jim Joyce — Fullback 1959 Dwayne Fletcher — Quarterback 1960 Dale Betty — Quarterback 1961 Dwayne Fletcher — Quarterback 1961 Dwayne Fletcher — Quarterback 1962 Dwayne Fletcher — Quarterback 1963 Dwayne Fletcher — Quarterback 1964 Dwayne Fletcher — Quarterback 1965 Dwayne Fletcher — Quarterback 1966 Dwayne Fletcher — Quarterback 1968 Bwit Marterback 1968 Dwayne Fletcher — Quarterback 1968 Dwayne Fletcher — Quarterback 1969 Dwayne Fletcher — Quarterback 1960 Dwayne Fletcher — Quart	1954		195	54	Joe Horning – Halfback			
1956 Fred Hamilton — Hallback 1956 Bob Rusevlyan — Quarterback 1957 Bob Layenyan — Quarterback 1958 Bob Rusevlyan — Quarterback 1958 Jim Joyce — Fullback 1959 Jim Joyce — Fullback 1959 Jim Joyce — Fullback 1960 Dale Betty — Quarterback 1961 Jim Davidson — Quarterback 1961 Jim Davidson — Quarterback 1961 Jim Davidson — Quarterback 1962 Tom Brown — Halfback 1962 Tom Brown — Halfback 1963 Joe Hrezo — Fullback 1964 Tom Hickey — Tailback 1964 Tom Hickey — Tailback 1965 Walt Marciniak — Fullback 1966 Bob Zulliarok 1967 Billy Lovett — Fullback 1968 Billy Lovett — Fullback 1968 Billy Lovett — Fullback 1968 Billy Lovett — Fullback 1969 Tom Miller — Fullback 1970 Art Seymore — Halfback 1970 Art Seymore — Halfback 1971 Al Neville — Quarterback 1971 Al Neville — Quarterback 1971 Bob Smith — Safety 1972 Bob Avellini — Quarterback 1973 Bob Smith — Safety 1973 Louis Carter — Tailback 1974 Bob Smith — Safety 1975 Bob Smith — Safety 1975 Marty Crytzer — End 1953 Bob Smith — Safety 1975 Marty Crytzer — End 1955 Russell Dennis — End 1955 Russell Dennis — End 1955 Russell Dennis — End 1955 Pred Cole — Tackle 1956 Al Wharton — Tackle 1957 Tom Gunderman — Guard 1957 Rod Breedlove — Guard 1958 Fred Cole — Tackle 1960 Bob Hacker — Center 1960 Bob Hacker — Center 1960 Bob Hacker — Center 1961 Roger Shoals — Tackle 1961 Roger Shoals — Tackle 1962 Matt Arbutina — Tackle 1964 Joe Frantaroli — Guard 1967 Rod Breedlove — Guard 1967 Rod Breedlove — Guard 1968 Bill Meister — Guard 1969 Pred Shoals — Tackle 1966 Matt Arbutina — Tackle 1967 Rod Breedlove — Guard 1969 Pred Shoals — Tackle			195	55	Lynn Beightol – Quarterback			
1958 Bob Ruserlyan — Quarterback 1958 Jim Joyce — Fullback 1959 Jim Joyce — Fullback 1960 Dale Betty — Quarterback 1961 Dick Shiner — Quarterback 1961 Jim Davidson — Quarterback 1962 Tom Brown — Halfback 1963 Dick Shiner — Quarterback 1961 Joe Hrezo — Fullback 1963 Dick Shiner — Quarterback 1963 Dick Shiner — Quarterback 1963 Ernie Arizzi — Halfback 1964 Tom Hickey — Tailback 1965 Walt Marciniak — Fullback 1965 Walt Marciniak — Fullback 1966 Alan Pastrana — Quarterback 1966 Alan Pastrana — Quarterback 1966 Billy Lovett — Fullback 1967 Billy Lovett — Fullback 1968 Tom Miller — Fullback 1970 Art Seymore — Halfback 1970 Art Seymore — Halfback 1970 Art Seymore — Halfback 1971 Al Neville — Quarterback 1971 Bob Avellini — Quarterback 1971 Bob Smith — Safety 1972 Bob Avellini — Quarterback 1973 Bob Smith — Safety 1973 Harry Walters — Linebacker 1953 Marty Crytzer — End 1953 Marty Crytzer — End 1954 Jack Bowersox — Guard 1954 Jack Bowersox — Guard 1954 John Alderton — End 1955 Russell Dennis — End 1955 Mike Sandusky — Tackle 1956 Al Wharton — Tackle 1956 Al Wharton — Tackle 1956 Mike Sandusky — Tackle 1958 Fred Cole — Tackle 1958 Fred Cole — Tackle 1959 Tom Gunderman — Guard 1959 Rod Breedlove — Guard 1959 Rod Breedlove — Guard 1950 Roger Shoals — Tackle 1961 Dave Crossan — Tackle 1961 Dave Crossan — Tackle 1964 Joe Frattaroli — Guard 1966 Joe Frattaroli — Guard 1967 Mike Grace — Guard 1968 Bill Meister — Guard 1968 Bill Meister — Guard 1969 Peter Matty — Joe Fra	1956	Fred Hamilton - Halfback	195	56	Bob Rusevlyan – Quarterback			
1958 Bob Ruseviyan — Quarterback 1958 Jim Joyce — Fullback 1959 Jim Joyce — Fullback 1960 Dale Betty — Quarterback 1961 Jim Davidson — Quarterback 1961 Jim Davidson — Quarterback 1961 Joe Herzo — Fullback 1962 Joe Hrezo — Fullback 1963 Joe Hrezo — Fullback 1963 Doe Hrezo — Fullback 1964 Tom Hickey — Tailback 1965 Walt Marciniak — Fullback 1965 Walt Marciniak — Fullback 1965 Walt Marciniak — Fullback 1966 Alan Pastrana — Quarterback 1966 Alan Pastrana — Quarterback 1966 Billy Lovett — Fullback 1967 Billy Lovett — Fullback 1968 Billy Lovett — Fullback 1968 Billy Lovett — Fullback 1968 Kenny Dutton — Halfback 1969 Tom Miller — Fullback 1970 Art Seymore — Halfback 1970 Art Seymore — Halfback 1971 Al Neville — Quarterback 1971 Bob Avellini — Quarterback 1971 Bob Swillin — Safety 1972 Bob Avellini — Quarterback 1973 Bob Swillin — Safety 1973 Louis Carter — Tailback 1973 Harry Walters — Linebacker 1975 Marty Crytzer — End 1953 Marty Crytzer — End 1954 John Alderton — End 1955 Russell Dennis — End 1955 Mike Sandusky — Tackle 1956 Al Wharton — Tackle 1956 Al Wharton — Tackle 1956 Mike Sandusky — Tackle 1957 Tom Gunderman — Guard 1959 Tom Gunderman — Guard 1959 Rod Breedlove — Guard 1959 Fred Cole — Tackle 1961 Roger Shoals — Tackle 1961 Dave Crossan — Tackle 1961 Roger Shoals — Tackle 1962 Walter Rock — Guard 1964 Joe Frattaroli — Guard 1964 Joe Frattaroli — Guard 1964 Joe Frattaroli — Guard 1966 Joe Frattaroli — Guard 1967 Mike Grace — Guard 1968 Bill Meister — Guard 1968 Bill Meister — Guard 1969 Pat Burke — Guard 196	1957		195	57	Bob Layman - Halfback			
1960 Dale Betty = Quarterback 1960 Jim Davidson = Quarterback 1961 Jim Davidson = Quarterback 1962 Joe Hrezo = Fullback 1963 Dick Shiner = Quarterback 1963 Erine Arizzi = Halfback 1964 Tom Hickey = Tailback 1964 Tom Hickey = Tailback 1965 Walt Marciniak = Fullback 1966 Lou Stickel = Halfback 1967 Billy Lovett = Fullback 1968 Billy Lovett = Fullback 1968 Billy Lovett = Fullback 1968 Kenny Dutton = Halfback 1969 Tom Miller = Fullback 1969 Tom Miller = Fullback 1970 Tony Greene = Safety 1970 Art Seymore = Halfback 1970 Tony Greene = Safety 1971 Al Neville = Quarterback 1971 Larry Marshall = Halfback 1972 Bob Avellini = Quarterback 1973 Bob Smith = Safety 1973 Louis Carter = Tailback 1973 Bob Smith = Safety 1973 Louis Carter = Tailback 1973 Bob Smith = Safety 1974 Harry Walters = Linebacker 1955 Marty Crytzer = End 1953 Marty Crytzer = End 1954 John Alderton = Lnd 1955 Mike Sandusky = Tackle 1956 Al Wharton = Tackle 1956 Mike Sandusky = Tackle 1957 Tom Gunderman = Guard 1957 Rod Breedlove = Guard 1958 Fred Cole = Tackle 1958 Boh Sactit = End 1959 Tom Gunderman = Guard 1959 Rod Breedlove = Guard 1950 Rod Breedlove = Guard 1960 Bob Hacker = Center 1960 Bob Hacker = Center 1961 Roger Shoals = Tackle 1962 Walter Rock = Guard 1964 Joe Frattaroli = Guard 1964 Joe Frattaroli = Guard 1964 Joe Frattaroli = Guard 1966 Tom Cichowski = Tackle 1967 Ron Peason = Guard 1968 Bill Meister = Guard 1969 Pat Burke = Guard 1970 Pat Burke = Guard 1970 Pat Burke = Guard 1971 Tim Brannan 1971 Chris Cowdrey = End 1973 Bart Purvis = Guard 1972 Paul Vellano = Guard 1973 Bart	1958		195	58	Jim Joyce - Fullback			
1961 Dick Shiner - Quarterback 1961 Tom Brown - Halfback 1962 Joe Hrezo - Fullback 1963 Dick Shiner - Quarterback 1964 Bob Sullivan - Halfback 1964 Bob Sullivan - Halfback 1965 Walt Marciniak - Fullback 1965 Fred Cooper - Halfback 1966 Alan Pastrana - Quarterback 1966 Lou Stickel - Halfback 1967 Billy Lovett - Fullback 1968 Billy Lovett - Fullback 1968 Billy Lovett - Fullback 1968 Billy Lovett - Fullback 1969 Tom Miller - Fullback 1969 Tom Miller - Fullback 1969 Tony Greene - Safety 1970 Art Seymore - Halfback 1970 Tony Greene - Safety 1971 Al Neville - Quarterback 1971 Larry Marshall - Halfback 1972 Bob Avellini - Quarterback 1973 Larry Marshall - Halfback 1973 Larry Marshall - Halfback 1973 Harry Walters - Linebacker 1973 Larry Marshall - Halfback 1973 Harry Walters - Linebacker 1974 John Alderton - End 1975 Marty Crytzer - End 1953 Bob Morgan - Tackle 1954 Jack Bowersox - Guard 1954 Jack Bowersox - Guard 1955 Mike Sandusky - Tackle 1956 Al Wharton - Tackle 1956 Al Wharton - Tackle 1957 Tom Gunderman - Guard 1957 Rod Breedlove - Guard 1958 Ben Scotti - End 1959 Tom Gunderman - Guard 1959 Rod Breedlove - Guard 1950 Rod Breedlove - Guard 1960 Bob Hacker - Center 1960 Dave Crossan - Tackle 1961 Roger Shoals - Tackle 1961 Dave Crossan - Tackle 1962 Roger Shoals - Tackle 1963 Joe Fertante - Guard 1964 Joe Frattaroli - Guard 1965 Henry Gareis - End 1969 Bill Meister - Guard 1969 Peter Mattia - Tackle 1969 Peter Mattia - Tackle 1960 Peter Mattia - Tackle 1960 Peter Mattia - Tackle 1960	1959	Jim Joyce - Fullback	195	59	Dwayne Fletcher - Quarterback			
1961 Dick Shimer — Quarterback 1961 Tom Brown — Halfback 1962 Joe Hrezo — Fullback 1963 Ernie Arizzi — Halfback 1964 Tom Hickey — Tailback 1965 Walt Marciniak — Fullback 1965 Fred Coper — Halfback 1966 Alan Pastrana — Quarterback 1966 Alan Pastrana — Quarterback 1966 Lou Stickel — Halfback 1967 Billy Lovett — Fullback 1968 Billy Lovett — Fullback 1968 Billy Lovett — Fullback 1968 Bob Colbert — Halfback 1968 Billy Lovett — Fullback 1968 Kenny Dutton — Halfback 1969 Tom Miller — Fullback 1969 Tony Greene — Safety 1970 Art Seymore — Halfback 1970 Tony Greene — Safety 1971 Al Neville — Quarterback 1971 Larry Marshall — Halfback 1972 Bob Avellini — Quarterback 1971 Larry Marshall — Halfback 1972 Bob Smith — Safety 1973 Louis Carter — Tailback 1973 Harry Walters — Linebacker BEST OFFENSIVE LINEMAN 1952 Tom Cosgrove — Center 1952 John Alderton — End 1953 Marty Crytzer — End 1953 Marty Crytzer — End 1954 John Alderton — End 1955 Russell Dennis — End 1955 Mike Sandusky — Tackle 1956 Al Wharton — Tackle 1956 Mike Sandusky — Tackle 1957 Tom Gunderman — Guard 1957 Rod Breedlove — Guard 1958 Fred Cole — Tackle 1958 Rod Breedlove — Guard 1959 Rod Breedlove — Guard 1950 Roger Shoals — Tackle 1961 Roger Shoals — Tackle 1962 Roger Shoals — Tackle 1962 Walter Rock — Guard 1964 Joe Frattaroli — Guard 1965 Matt Arbutina — Tackle 1965 Larry Bagranoff — Tackle 1966 Tom Cichowski — Tackle 1966 Joe Fertataroli — Guard 1967 Ron Pearson — Guard 1967 Ron Pearson — Guard 1968 Henry Gareis — End 1969 Bill Meister — Guard 1969 Mike Sandusky — End 1971 Tim Brannan — Guard 1971 Tim Brannan — Guard 1971 Tim Brannan — Guard 1972 Pat Burke — Guard 1973 Randy White — Tackle 1973 Randy Wh	1960	Dale Betty - Quarterback	196	50	Jim Davidson – Quarterback			
1963 Dick Shiner — Quarterback 1964 Tom Hickey — Tailback 1965 Walt Marciniak — Fullback 1965 Fred Cooper — Halfback 1966 Alan Pastrana — Quarterback 1966 Alan Pastrana — Quarterback 1966 Billy Lovett — Fullback 1968 Billy Lovett — Fullback 1968 Billy Lovett — Fullback 1968 Sent Path Path Path Path Path Path Path Pat	1961		196	51	Tom Brown – Halfback			
1964 Tom Hickey = Tailback 1965 Walt Marciniak = Fullback 1965 Walt Marciniak = Fullback 1965 Fred Cooper = Halfback 1967 Billy Lovett = Fullback 1966 Lou Stickel = Halfback 1967 Billy Lovett = Fullback 1968 Billy Lovett = Fullback 1968 Billy Lovett = Fullback 1968 Renny Dutton = Halfback 1969 Tom Miller = Fullback 1969 Tomy Greene = Safety 1970 Art Seymore = Halfback 1970 Tony Greene = Safety 1971 Larry Marshall = Halfback 1972 Bob Avellini = Quarterback 1971 Larry Marshall = Halfback 1972 Bob Smith = Safety 1973 Louis Carter = Tailback 1973 Harry Walters = Linebacker 1973 Harry Walters = Linebacker 1973 Harry Walters = Linebacker 1952 John Alderton = End 1953 Bob Morgan = Tackle 1954 Jack Bowersox = Guard 1954 Jack Bowersox = Guard 1954 Jack Bowersox = Guard 1955 Mike Sandusky = Tackle 1956 Mike Sandusky = Tackle 1957 Tom Gunderman = Guard 1957 Rod Breedlove = Guard 1958 Fred Cooper = Halfback 1961 Tom Gunderman = Guard 1957 Rod Breedlove = Guard 1957 Rod Breedlove = Guard 1958 Fred Cooper 1960 Tom Sankovich = Tackle 1961 Roger Shoals = Tackle 1961 Roger Shoals = Tackle 1962 Walter Rock = Guard 1964 Joe Frattaroli = Guard 1966 Tom Cichowski = Tackle 1965 Larry Bagranoff = Tackle 1965 Matt Arbutina = Tackle 1966 Jim Lavrusky = Linebacker 1967 Mike Grace = Guard 1968 Bill Meister = Guard 1969 Peter Mattia = Tackle 1960 Peter Mattia = Tackle 1961 Peter Mattia = Tackle 1960 Peter Mat	1962	Tom Brown – Halfback	196	52				
1965 Walt Marciniak	1963	Dick Shiner – Quarterback	196	63	Ernie Arizzi – Halfback			
1966 Alan Pastrana — Quarterback 1967 Billy Lovett — Fullback 1967 Billy Lovett — Fullback 1968 Bob Colbert — Halfback 1968 Bob Colbert — Halfback 1969 Tom Miller — Fullback 1969 Tom Miller — Fullback 1969 Tony Greene — Safety 1970 Art Seymore — Halfback 1970 Tony Greene — Safety 1971 Al Neville — Quarterback 1971 Larry Marshall — Halfback 1972 Bob Avellini — Quarterback 1972 Bob Smith — Safety Harry Warshall — Halfback 1973 Louis Carter — Tailback 1973 Bob Smith — Safety Harry Watters — Linebacker 1973 Marty Crytzer — End 1953 Bob Morgan — Tackle 1954 Jack Bowersox — Guard 1954 Jack Bowersox — Guard 1954 Jack Bowersox — Guard 1955 Mike Sandusky — Tackle 1956 Al Wharton — Tackle 1956 Mike Sandusky — Tackle 1957 Tom Gunderman — Guard 1957 Rod Breedlove — Guard 1958 Fred Cole — Tackle 1958 Bon Scotti — End 1959 Tom Gunderman — Guard 1959 Rod Breedlove — Guard 1960 Bob Hacker — Center 1961 Dave Crossan — Tackle 1962 Roger Shoals — Tackle 1961 Dave Crossan — Tackle 1962 Roger Shoals — Tackle 1963 Gene Feher — Center 1964 Joe Fertartoli — Guard 1965 Matt Arbutina — Tackle 1966 Jim Lavrusky — Linebacker 1967 Ron Pearson — Guard 1968 Bill Meister — Guard 1969 Peter Mattia — Tackle 1969 Bill Meister — Guard 1970 Chris Cowdrey — End 1971 Tim Brannan 1971 Chris Cowdrey — End 1972 Tim Brannan — Guard 1973 Bart Purvis — Guard 1973 Bart Purvis — Guard 1973 Bart Purvis — Guard 1973 Paul Vellano — Guard 1973 Bart Purvis — Guard 1973 Paul Vellano — Guard 1973 Bart Purvis — Guard 1973 Paul Vellano — Guard	1964	Tom Hickey – Tailback	196	64	Bob Sullivan – Halfback			
1967 Billy Lovett - Fullback 1968 Billy Lovett - Fullback 1968 Billy Lovett - Fullback 1969 Tom Miller - Fullback 1969 Tom Miller - Fullback 1969 Tony Greene - Safety 1970 Art Seymore - Halfback 1970 Tony Greene - Safety 1971 Al Neville - Quarterback 1971 Larry Marshall - Halfback 1972 Bob Avellini - Quarterback 1972 Bob Smith - Safety 1973 Louis Carter - Tailback 1973 Harry Walters - Linebacker 1973 Marty Crytzer - End 1953 Marty Crytzer - End 1953 Marty Crytzer - End 1954 Tom McLuckie - Guard 1955 Russell Dennis - End 1955 Mike Sandusky - Tackle 1956 Al Wharton - Tackle 1956 Al Wharton - Tackle 1957 Tom Gunderman - Guard 1957 Rod Breedlove - Guard 1958 Fred Cole - Tackle 1958 Ben Scotti - End 1959 Tom Gunderman - Guard 1959 Tom Gunderman - Guard 1959 Rod Breedlove - Guard 1960 Bob Hacker - Center 1960 Tom Sankovich - Tackle 1961 Roger Shoals - Tackle 1961 Dave Crossan - Tackle 1962 Roger Shoals - Tackle 1964 Joe Frattaroli - Guard 1964 Joe Frattaroli - Guard 1964 Joe Frattaroli - Guard 1966 Matt Arbutina - Tackle 1966 Jim Lavrusky - Linebacker 1967 Ron Pearson - Guard 1969 Bill Meister - Guard 1969 Bill Meister - Guard 1969 Peter Mattia - Tackle 1961 Poter Mattia - Tackle 1967 Mike Grace - Guard 1969 Peter Mattia - Tackle 1967 Mike Grace - Guard 1969 Peter Mattia - Tackle 1969 Peter Mattia - Tackle 1969 Peter Mattia - Tackle 1960 Guy Roberts - End 1970 Pat Burke - Guard 1970 Guy Roberts - End 1971 Tim Brannan 1971 Chris Cowdrey - End 1972 Tim Brannan 1971 Chris Cowdrey - End 1973 Bart Purvis - Guard 1973 Randy White - Tackle 1973 Randy Wh	1965	Walt Marciniak - Fullback	196	65	Fred Cooper – Halfback			
1967 Billy Lovett - Fullback 1968 Billy Lovett - Fullback 1968 Billy Lovett - Fullback 1968 Kenny Dutton - Halfback 1969 Tony Greene - Safety 1970 Art Seymore - Halfback 1970 Tony Greene - Safety 1971 Al Neville - Quarterback 1971 Larry Marshall - Halfback 1972 Bob Avellini - Quarterback 1973 Bob Smith - Safety Harry Walters - Linebacker 1973 Bob Smith - Safety Harry Walters - Linebacker 1952 John Alderton - End 1953 Marty Crytzer - End 1953 Bob Morgan - Tackle 1954 Jack Bowersox - Guard 1954 Tom McLuckie - Guard 1955 Mike Sandusky - Tackle 1956 Al Wharton - Tackle 1957 Tom Gunderman - Guard 1958 Fred Cole - Tackle 1958 Fred Cole - Tackle 1959 Tom Gunderman - Guard 1959 Tom Gunderman - Guard 1959 Rod Breedlove - Guard 1950 Rod Breedlove - Guard 1960 Bob Hacker - Center 1960 Tom Sankovich - Tackle 1961 Roger Shoals - Tackle 1962 Roger Shoals - Tackle 1962 Walter Rock - Guard 1964 Joe Frattaroli - Guard 1964 Joe Frattaroli - Guard 1964 Joe Frattaroli - Guard 1965 Matt Arbutina - Tackle 1966 Tom Cichowski - Tackle 1966 Tom Cichowski - Tackle 1966 Tom Cichowski - Tackle 1967 Ron Pearson - Guard 1968 Bill Meister - Guard 1969 Peter Mattia - Tackle 1969 Bill Meister - Guard 1969 Peter Mattia - Tackle 1969 Peter Mattia - Tackle 1960 Tom Sannon - Guard 1960 Pat Burke - Guard 1960 Pat Burke - Guard 1970 Guy Roberts - End 1971 Tim Brannan 1971 Chris Cowdrey - End 1972 Tim Brannan - Guard 1973 Bart Purvis - Guard 1973 Bart Purvis - Guard 1973 Pat Velano - Guard 1973 Pat Ve	1966	Alan Pastrana - Quarterback	196	66	Lou Stickel – Halfback			
1968 Billy Lovett - Fullback 1968 Kenny Dutton - Halfback 1969 Tom Miller - Fullback 1969 Tony Greene - Safety 1970 Art Seymore - Halfback 1970 Tony Greene - Safety 1971 Al Neville - Quarterback 1971 Larry Marshall - Halfback 1972 Bob Avellini - Quarterback 1972 Bob Smith - Safety 1973 Larry Marshall - Halfback 1972 Bob Smith - Safety 1973 Harry Walters - Linebacker 1973 Harry Walters - Linebacker 1973 Harry Walters - Linebacker 1952 John Alderton - End 1953 Marty Crytzer - End 1953 Bob Morgan - Tackle 1954 Jack Bowersox - Guard 1954 Jack Bowersox - Guard 1955 Mike Sandusky - Tackle 1956 Al Wharton - Tackle 1956 Mike Sandusky - Tackle 1957 Tom Gunderman - Guard 1957 Rod Breedlove - Guard 1958 Ben Scotti - End 1959 Tom Gunderman - Guard 1959 Rod Breedlove - Guard 1959 Rod Breedlove - Guard 1960 Bob Hacker - Center 1960 Dave Crossan - Tackle 1961 Dave Crossan - Tackle 1962 Roger Shoals - Tackle 1963 Gene Feher - Center 1963 Gene Feher - Center 1964 Olaf Drozdov - Tackle 1965 Matt Arbutina - Tackle 1965 Larry Bagranoff - Tackle 1966 Tom Cichowski - Tackle 1966 Larry Bagranoff - Tackle 1966 Matt Arbutina - Tackle 1967 Mike Grace - Guard 1969 Bill Meister - Guard 1969 Bill Meister - Guard 1969 Pat Burke - Guard 1969 Guy Roberts - End 1970 Guy Roberts - End 1971 Tim Brannan 1971 Chris Cowdrey - End 1971 Tim Brannan - Guard 1972 Paul Vellano - Guard 1973 Bart Purvis - Guard 1973 Randy White - Tackle			196	67	Bob Colbert – Halfback			
1969 Tom Miller - Fullback 1969 Tony Greene - Safety 1970 Art Seymore - Halfback 1970 Tony Greene - Safety 1971 Al Neville - Quarterback 1971 Larry Marshall - Halfback 1972 Bob Avellini - Quarterback 1972 Bob Smith - Safety 1973 Louis Carter - Tailback 1973 Harry Walters - Linebacker	1968		196	68	Kenny Dutton - Halfback			
1970	1969	· · · · · · · · · · · · · · · · · · ·	196	69	Tony Greene - Safety			
1971			197	70	Tony Greene - Safety			
1972		•	19	71	Larry Marshall - Halfback			
1973			19'	72	Bob Smith - Safety			
BEST OFFENSIVE LINEMAN 1952			19	73	Harry Walters - Linebacker			
1953 Marty Crytzer - End 1953 Bob Morgan - Tackle 1954 Jack Bowersox - Guard 1955 Mike Sandusky - Tackle 1955 Mike Sandusky - Tackle 1956 Al Wharton - Tackle 1956 Mike Sandusky - Tackle 1957 Tom Gunderman - Guard 1957 Rod Breedlove - Guard 1958 Ben Scotti - End 1959 Rod Breedlove - Guard 1959 Tom Gunderman - Guard 1959 Rod Breedlove - Guard 1960 Bob Hacker - Center 1960 Tom Sankovich - Tackle 1961 Roger Shoals - Tackle 1962 Walter Rock - Guard 1962 Roger Shoals - Tackle 1962 Walter Rock - Guard 1963 Gene Feher - Center 1963 Joe Ferrante - Guard 1964 Joe Frattaroli - Guard 1964 Olaf Drozdov - Tackle 1965 Matt Arbutina - Tackle 1965 Matt Arbutina - Tackle 1966 Tom Cichowski - Tackle 1967 Ron Pearson - Guard 1967 Ron Pearson - Guard 1968 Henry Gareis - End 1969 Bill Meister - Guard 1969 Bill Meister - Guard 1969 Peter Mattia - Tackle 1970 Pat Burke - Guard 1970 Guy Roberts - End 1971 Tim Brannan 1971 Chris Cowdrey - End 1973 Bart Purvis - Guard 1973 Randy White - Tackle	-5				BEST DEFENSIVE LINEMAN			
1954 Jack Bowersox - Guard 1955 Russell Dennis - End 1956 Al Wharton - Tackle 1957 Tom Gunderman - Guard 1958 Fred Cole - Tackle 1959 Tom Gunderman - Guard 1959 Rod Breedlove - Guard 1950 Bob Hacker - Center 1961 Roger Shoals - Tackle 1962 Roger Shoals - Tackle 1963 Gene Feher - Center 1964 Joc Frattaroli - Guard 1965 Matt Arbutina - Tackle 1966 Tom Cichowski - Tackle 1967 Ron Pearson - Guard 1968 Bill Meister - Guard 1969 Bill Meister - Guard 1960 Bill Meister - Guard 1961 Guard 1962 Roger Shoals - Tackle 1963 Gene Feher - Center 1964 Joc Frattaroli - Guard 1965 Matt Arbutina - Tackle 1966 Tom Cichowski - Tackle 1967 Ron Pearson - Guard 1968 Bill Meister - Guard 1969 Bill Meister - Guard 1969 Tim Brannan 1970 Pat Burke - Guard 1971 Tim Brannan 1972 Tim Brannan - Guard 1973 Bart Purvis - Guard 1973 Randy White - Tackle 1975 Mike Grace - Guard 1974 Paul Vellano - Guard 1975 Paul Vellano - Guard 1977 Paul Vellano - Guard 1978 Randy White - Tackle	1952	Tom Cosgrove – Center	195	52				
1955 Russell Dennis - End 1955 Mike Sandusky - Tackle 1956 Al Wharton - Tackle 1957 Tom Gunderman - Guard 1957 Rod Breedlove - Guard 1958 Fred Cole - Tackle 1958 Ben Scotti - End 1959 Tom Gunderman - Guard 1959 Rod Breedlove - Guard 1960 Bob Hacker - Center 1960 Tom Sankovich - Tackle 1961 Roger Shoals - Tackle 1962 Roger Shoals - Tackle 1962 Walter Rock - Guard 1963 Gene Feher - Center 1963 Joe Ferrante - Guard 1964 Joe Ferrante - Guard 1964 Joe Frattaroli - Guard 1964 Olaf Drozdov - Tackle 1965 Matt Arbutina - Tackle 1965 Larry Bagranoff - Tackle 1966 Tom Cichowski - Tackle 1966 Jim Lavrusky - Linebacker 1967 Ron Pearson - Guard 1968 Bill Meister - Guard 1968 Henry Gareis - End 1969 Bill Meister - Guard 1969 Peter Mattia - Tackle 1970 Guy Roberts - End 1971 Tim Brannan 1971 Chris Cowdrey - End 1972 Tim Brannan - Guard 1972 Paul Vellano - Guard 1973 Bart Purvis - Guard 1973 Randy White - Tackle	1953	Marty Crytzer – End	195	53				
1956		Jack Bowersox - Guard	195	54	Tom McLuckie - Guard			
1957 Tom Gunderman - Guard 1958 Ben Scotti - End 1959 Tom Gunderman - Guard 1959 Rod Breedlove - Guard 1959 Rod Breedlove - Guard 1960 Bob Hacker - Center 1960 Tom Sankovich - Tackle 1961 Roger Shoals - Tackle 1961 Dave Crossan - Tackle 1962 Roger Shoals - Tackle 1962 Walter Rock - Guard 1963 Gene Feher - Center 1963 Joe Ferrante - Guard 1964 Joe Frattaroli - Guard 1964 Olaf Drozdov - Tackle 1965 Matt Arbutina - Tackle 1965 Larry Bagranoff - Tackle 1966 Tom Cichowski - Tackle 1966 Jim Lavrusky - Linebacker 1967 Ron Pearson - Guard 1968 Bill Meister - Guard 1969 Bill Meister - Guard 1969 Peter Mattia - Tackle 1970 Pat Burke - Guard 1970 Guy Roberts - End 1970 Pat Burke - Guard 1971 Chris Cowdrey - End 1972 Tim Brannan 1971 Chris Cowdrey - End 1973 Bart Purvis - Guard 1973 Randy White - Tackle	1955	Russell Dennis – End	195	55	Mike Sandusky – Tackle			
1957 Tom Gunderman – Guard 1957 Rod Breedlove – Guard 1958 Fred Cole – Tackle 1958 Ben Scotti – End 1959 Tom Gunderman – Guard 1959 Rod Breedlove – Guard 1960 Bob Hacker – Center 1960 Tom Sankovich – Tackle 1961 Roger Shoals – Tackle 1961 Dave Crossan – Tackle 1962 Roger Shoals – Tackle 1962 Walter Rock – Guard 1963 Gene Feher – Center 1963 Joe Ferrante – Guard 1964 Joc Frattaroli – Guard 1964 Olaf Drozdov – Tackle 1965 Matt Arbutina – Tackle 1965 Larry Bagranoff – Tackle 1966 Tom Cichowski – Tackle 1965 Larry Bagranoff – Tackle 1967 Ron Pearson – Guard 1967 Mike Grace – Guard 1968 Bill Meister – Guard 1968 Henry Gareis – End 1969 Bill Meister – Guard 1969 Peter Mattia – Tackle 1970 Pat Burke – Guard 1970 Guy Roberts – End 1971 Tim Brannan 1972 <td< td=""><td></td><td>Al Wharton - Tackle</td><td>195</td><td>56</td><td>Mike Sandusky – Tackle</td></td<>		Al Wharton - Tackle	195	56	Mike Sandusky – Tackle			
1959 Tom Gunderman - Guard 1959 Rod Breedlove - Guard 1960 Bob Hacker - Center 1960 Tom Sankovich - Tackle 1961 Roger Shoals - Tackle 1961 Dave Crossan - Tackle 1962 Roger Shoals - Tackle 1962 Walter Rock - Guard 1963 Gene Feher - Center 1963 Joe Ferrante - Guard 1964 Joe Frattaroli - Guard 1964 Olaf Drozdov - Tackle 1965 Matt Arbutina - Tackle 1965 Larry Bagranoff - Tackle 1966 Tom Cichowski - Tackle 1966 Jim Lavrusky - Linebacker 1967 Ron Pearson - Guard 1968 Bill Meister - Guard 1968 Henry Gareis - End 1969 Bill Meister - Guard 1969 Peter Mattia - Tackle 1970 Guy Roberts - End 1971 Tim Brannan 1971 Chris Cowdrey - End 1972 Tim Brannan - Guard 1972 Paul Vellano - Guard 1973 Bart Purvis - Guard 1973 Randy White - Tackle		Tom Gunderman - Guard	195	57	Rod Breedlove - Guard			
1959 Tom Gunderman – Guard 1959 Rod Breedlove – Guard 1960 Bob Hacker – Center 1960 Tom Sankovich – Tackle 1961 Roger Shoals – Tackle 1961 Dave Crossan – Tackle 1962 Roger Shoals – Tackle 1962 Walter Rock – Guard 1963 Gene Feher – Center 1963 Joe Ferrante – Guard 1964 Joe Frattaroli – Guard 1964 Olaf Drozdov – Tackle 1965 Matt Arbutina – Tackle 1965 Larry Bagranoff – Tackle 1966 Tom Cichowski – Tackle 1966 Jim Lavrusky – Linebacker 1967 Ron Pearson – Guard 1967 Mike Grace – Guard 1968 Bill Meister – Guard 1968 Henry Gareis – End 1969 Bill Meister – Guard 1969 Peter Mattia – Tackle 1970 Pat Burke – Guard 1970 Guy Roberts – End 1971 Tim Brannan 1971 Chris Cowdrey – End 1972 Tim Brannan – Guard 1972 Paul Vellano – Guard 1973 Bart Purvis – Guard 1973 <	1958	Fred Cole - Tackle	195	58	Ben Scotti – End			
1960 Bob Hacker — Center 1960 Tom Sankovich — Tackle 1961 Roger Shoals — Tackle 1962 Roger Shoals — Tackle 1962 Walter Rock — Guard 1963 Gene Feher — Center 1963 Joe Ferrante — Guard 1964 Joc Frattaroli — Guard 1964 Olaf Drozdov — Tackle 1965 Matt Arbutina — Tackle 1965 Larry Bagranoff — Tackle 1966 Tom Cichowski — Tackle 1966 Jim Lavrusky — Linebacker 1967 Ron Pearson — Guard 1968 Bill Meister — Guard 1968 Henry Gareis — End 1969 Bill Meister — Guard 1969 Peter Mattia — Tackle 1970 Pat Burke — Guard 1970 Guy Roberts — End 1971 Tim Brannan 1971 Chris Cowdrey — End 1972 Tim Brannan — Guard 1973 Bart Purvis — Guard 1973 Randy White — Tackle		Tom Gunderman - Guard	195	59	Rod Breedlove - Guard			
1961 Roger Shoals — Tackle 1962 Roger Shoals — Tackle 1963 Gene Feher — Center 1964 Joc Frattaroli — Guard 1965 Matt Arbutina — Tackle 1966 Tom Cichowski — Tackle 1967 Ron Pearson — Guard 1968 Bill Meister — Guard 1969 Bill Meister — Guard 1970 Pat Burke — Guard 1971 Tim Brannan 1972 Tim Brannan — Guard 1973 Bart Purvis — Guard 1974 Walter Rock — Guard 1962 Walter Rock — Guard 1963 Joe Ferrante — Guard 1964 Olaf Drozdov — Tackle 1965 Larry Bagranoff — Tackle 1966 Jim Lavrusky — Linebacker 1967 Mike Grace — Guard 1968 Henry Gareis — End 1969 Peter Mattia — Tackle 1970 Guy Roberts — End 1971 Chris Cowdrey — End 1972 Paul Vellano — Guard 1973 Randy White — Tackle		Bob Hacker – Center	196	60	Tom Sankovich – Tackle			
1962Roger Shoals – Tackle1962Walter Rock – Guard1963Gene Feher – Center1963Joe Ferrante – Guard1964Joc Frattaroli – Guard1964Olaf Drozdov – Tackle1965Matt Arbutina – Tackle1965Larry Bagranoff – Tackle1966Tom Cichowski – Tackle1966Jim Lavrusky – Linebacker1967Ron Pearson – Guard1967Mike Grace – Guard1968Bill Meister – Guard1968Henry Gareis – End1969Bill Meister – Guard1969Peter Mattia – Tackle1970Pat Burke – Guard1970Guy Roberts – End1971Tim Brannan1971Chris Cowdrey – End1972Tim Brannan – Guard1972Paul Vellano – Guard1973Bart Purvis – Guard1973Randy White – Tackle		Roger Shoals - Tackle	196	61	Dave Crossan – Tackle			
1963 Gene Feher — Center 1963 Joe Ferrante — Guard 1964 Joc Frattaroli — Guard 1964 Olaf Drozdov — Tackle 1965 Matt Arbutina — Tackle 1965 Larry Bagranoff — Tackle 1966 Tom Cichowski — Tackle 1966 Jim Lavrusky — Linebacker 1967 Ron Pearson — Guard 1968 Bill Meister — Guard 1968 Henry Gareis — End 1969 Bill Meister — Guard 1969 Peter Mattia — Tackle 1970 Pat Burke — Guard 1970 Guy Roberts — End 1971 Tim Brannan 1971 Chris Cowdrey — End 1972 Tim Brannan — Guard 1972 Paul Vellano — Guard 1973 Bart Purvis — Guard 1973 Randy White — Tackle			196	62	Walter Rock - Guard			
1964 Joc Frattaroli - Guard 1965 Matt Arbutina - Tackle 1966 Tom Cichowski - Tackle 1967 Ron Pearson - Guard 1968 Bill Meister - Guard 1969 Bill Meister - Guard 1970 Pat Burke - Guard 1971 Tim Brannan 1971 Tim Brannan 1972 Tim Brannan - Guard 1973 Bart Purvis - Guard 1964 Olaf Drozdov - Tackle 1965 Larry Bagranoff - Tackle 1966 Jim Lavrusky - Linebacker 1967 Mike Grace - Guard 1968 Henry Gareis - End 1969 Peter Mattia - Tackle 1970 Guy Roberts - End 1971 Chris Cowdrey - End 1972 Paul Vellano - Guard 1973 Randy White - Tackle	1963		196	63	Joe Ferrante – Guard			
1965 Matt Arbutina – Tackle 1966 Tom Cichowski – Tackle 1967 Ron Pearson – Guard 1968 Bill Meister – Guard 1969 Bill Meister – Guard 1970 Pat Burke – Guard 1971 Tim Brannan 1972 Tim Brannan – Guard 1973 Bart Purvis – Guard 1965 Larry Bagranoff – Tackle 1966 Jim Lavrusky – Linebacker 1967 Mike Grace – Guard 1968 Henry Gareis – End 1969 Peter Mattia – Tackle 1970 Guy Roberts – End 1971 Chris Cowdrey – End 1972 Paul Vellano – Guard 1973 Randy White – Tackle			196	64	Olaf Drozdov – Tackle			
1966 Tom Cichowski – Tackle 1966 Jim Lavrusky – Linebacker 1967 Ron Pearson – Guard 1967 Mike Grace – Guard 1968 Bill Meister – Guard 1968 Henry Gareis – End 1969 Bill Meister – Guard 1969 Peter Mattia – Tackle 1970 Pat Burke – Guard 1970 Guy Roberts – End 1971 Tim Brannan 1971 Chris Cowdrey – End 1972 Tim Brannan – Guard 1972 Paul Vellano – Guard 1973 Bart Purvis – Guard 1973 Randy White – Tackle		Matt Arbutina – Tackle	196	65	Larry Bagranoff — Tackle			
1967 Ron Pearson – Guard 1968 Bill Meister – Guard 1969 Bill Meister – Guard 1970 Pat Burke – Guard 1971 Tim Brannan 1972 Tim Brannan – Guard 1973 Bart Purvis – Guard 1974 Mike Grace – Guard 1976 Henry Gareis – End 1977 Peter Mattia – Tackle 1970 Guy Roberts – End 1971 Chris Cowdrey – End 1972 Paul Vellano – Guard 1973 Randy White – Tackle			196	66	Jim Lavrusky – Linebacker			
1968 Bill Meister – Guard 1968 Henry Gareis – End 1969 Bill Meister – Guard 1969 Peter Mattia – Tackle 1970 Pat Burke – Guard 1970 Guy Roberts – End 1971 Tim Brannan 1971 Chris Cowdrey – End 1972 Tim Brannan – Guard 1972 Paul Vellano – Guard 1973 Bart Purvis – Guard 1973 Randy White – Tackle			196	67	Mike Grace — Guard			
1969 Bill Meister – Guard 1969 Peter Mattia – Tackle 1970 Pat Burke – Guard 1970 Guy Roberts – End 1971 Tim Brannan 1971 Chris Cowdrey – End 1972 Tim Brannan – Guard 1972 Paul Vellano – Guard 1973 Bart Purvis – Guard 1973 Randy White – Tackle			196	68	Henry Gareis – End			
1970Pat Burke - Guard1970Guy Roberts - End1971Tim Brannan1971Chris Cowdrey - End1972Tim Brannan - Guard1972Paul Vellano - Guard1973Bart Purvis - Guard1973Randy White - Tackle			190	69	Peter Mattia - Tackle			
1971 Tim Brannan 1971 Chris Cowdrey — End 1972 Tim Brannan — Guard 1972 Paul Vellano — Guard 1973 Bart Purvis — Guard 1973 Randy White — Tackle			19	70	•			
1972 Tim Brannan – Guard 1972 Paul Vellano – Guard 1973 Bart Purvis – Guard 1973 Randy White – Tackle			19	71	Chris Cowdrey – End			
1973 Bart Purvis – Guard 1973 Randy White – Tackle			19	72	Paul Vellano – Guard			
			19	73	Randy White - Tackle			
			45					

TERP LEADERS OVER THE YEARS

(regular season games)

SCORING

97	Bob Shemonski – 1950
96	Lou Gambino — 1947
96	Ed Vereb – 1955
84	Louis Carter — 1973
69	Steve Mike-Mayer — 1973
66	Ed Modzelewski – 1951
55	Dary Hill – 1963
55	Steve Mike-Mayer — 1972
54	Kambiz Behbahani — 1971
54	Bernie Faloney — 1953
54	Dick Bielski – 1954
53	Ralph Felton — 1953
50	Billy Lovett - 1968
48	Dan Bungori — 1971
48	Jimmy Joyce — 1959

TOUCHDOWNS

16	Lou Gambino — 1947
16	Bob Shemonski — 1950
16	Ed Vereb - 1955
14	Louis Carter — 1973
11	Ed Modzelewski – 1951
9	Bernie Faloney — 1954
8	Dan Bungori — 1971
8	Jimmy Joyce — 1959
8	Daryl Hill – 1963
8	Billy Lovett - 1968

TOUCHDOWN RECEPTIONS 8 Dan Bungori — 1971

Billy Van Heusen - 1966

7	Daryl Hill — 1963
6	Don Ratliff — 1972
5	Walter White — 1973
4	Tom Brown — 1962
4	Gary Collins — 195960-61
4	Lloyd Colteryahn — 1952
4	Lou Weidensaul - 1951-52

INTERCEPTIONS

10	Bob Sullivan — 1965
10	BOD Sullivali — 1905
8	Tom Brown — 1961
7	Bob Smith — 1972
6	Larry Marshall — 1971
6	Tom Brown - 1962
6	Bernie Faloney - 1953
6	Joe Horning — 1951

RUSHING PLAYS

221	Art Seymore — 1970
218	Louis Carter — 1973
217	Billy Lovett - 1968
182	Bo Hickey — 1964
169	Tommy Miller – 1969
156	Len Chiaverini — 1962
137	Jimmy Joyce — 1959
137	Billy Lovett - 1967
125	Lou Gambino — 1947
119	Louis Carter — 1972
117	Monte Hinkle — 1971

TOTAL OFFENSE

1426	Dick Shiner – 1962
1395	Alan Pastrana - 1966
1386	Jack Scarbath - 1952
1265	Al Neville - 1971
1257	Bob Avellini - 1972-

NATIONAL RANKINGS

	AP 1951		UPI 1951
1	Tennessee	1	Tennessee
2	Mich. St.	2	Mich. St.
3	MARYLAND	3	Illinois
4	Illinois	4	MARYLAND
5	Ga. Tech	5	Ga. Tech
6	Princeton	6	Princeton
7	Stanford	7	Stanford
8	Wisconsin	8	Wisconsin
9	Baylor	9	Baylor
10	Oklahoma	10	T.C.U.
	1953		1953
1	MARYLAND	1	MARYLAND
2	Notre Dame	2	Notre Dame
3	Mich. St.	3	Mich. St.
4	Oklahoma	4	U.C.L.A.
5	U.C.L.A.	5	Oklahoma
6	Rice	6	Rice
7	Illinois	7	Illinois
8	Ga.Tech	8	Texas
9	Iowa	9	Ga. Tech
10	West Va.	10	Iowa
	1954		
1	Ohio St.		
2	U.C.L.A.		
3	Oklahoma		
4	Notre Dame		
5	Navy		
6	Mississippi		
7	Army		
8	MARYLAND		
9	Wisconsin		
10	Arkansas		
	1955		1955
1	Oklahoma	1	Oklahoma
2	Mich. St.	2	Mich. St.
3	MARYLAND	3	MARYLAND
4	U.C.L.A.	4	U.C.L.A.
5	T.C.U.	5	Ohio St.
6	Ohio State	6	T.C.U.
7	Ga. Tech	7	Ga. Tech
8	Notre Dame	8	Auburn
9	Mississippi	9	Notre Dame
10	Auburn	10	Mississippi

1186	Dick Shiner - 1963
1076	Tommy Mont - 1942
1042	Phil Petry - 1964
1022	Dick Shiner - 1961
YAR	DS PASSING
1499	Alan Pastrana — 1966

1499	Alan Pastrana — 1966
1324	Dick Shiner - 1962
1275	Al Neville – 1971
1251	Bob Avellini – 1972
1165	Dick Shiner - 1963
1149	Jack Scarbath — 1952
1076	Tommy Mont - 1942
1053	Alan Pastrana - 1968

MOST PASS COMPLETIONS

121	Dick Shiner - 1962
108	Dick Shiner - 1963
107	Al Neville - 1971
102	Al Pastrana - 1966
98	Bob Avellini 1972

MOST YARDS PASS RECEPTIONS

593	Lloyd Colteryahn 195.
557	Tom Brown - 1962
536	Billy Van Heusen - 1966
516	Daryl Hill – 1963
515	Don Ratliff – 1972
499	Roland Merritt — 1969
490	Dan Bungori — 1971
472	Frank Russell — 1972

MOST PASS RECEPTIONS

47	Tom Brown - 1962
43	Daryl Hill – 1963
39	Frank Russell – 1973
36	Don Ratliff — 1972
32	Dan Bungori — 1971
32	Dennis O'Hara — 1971
32	Lloyd Colteryahn — 1952
30	Frank Russell — 1972
30	Gary Collins — 1960-61
27	Walter White — 1973
26	Don Ratliff – 1970
26	Ernie Arizzi — 1962

MOST TOUCHDOWN PASSES

17	Alan Pastrana – 1966
12	Tommy Mont — 1942
10	Al Neville- 1971
10	Dick Shiner — 1963
10	Jack Scarbath — 1952
10	Vic Turyn — 1947

YARDS RUSHING

TAR	DS RUSHING
963	Billy Lovett - 1968
945	Art Seymore - 1970
904	Lou Gambino — 1947
894	Bo Hickey - 1964
834	Ed Modzelewski – 1951
801	Louis Carter — 1973
753	Chet Hanulak - 1953
642	Ed Vereb - 1955
629	Tom Miller - 1969
625	Ed Modzelewski - 1949
602	Len Chiaverini — 1962

MARYLAND FOOTBALL RECORDS

SINGLE GAME - INDIVIDUAL

SCORING

Most Points Scored

31 by Bob Shemonski vs. Virginia Tech, 1950 (5 TD's, 1 PAT)

Most Touchdowns Scored

5 by Bob Shemonski vs. Virginia Tech, 1950

Most Points-After-Touchdown Scored

6 by Bob Dean vs. South Carolina, 1949

6 by Don Decker vs. West Virginia, 1951

6 by Vincent Scott vs. Virginia, 1960

Most Touchdown Passes Caught

2 by Don Gleasner vs. Virginia, 1945

2 by Leroy Mortor vs. Michigan State, 1946

2 by Lou Gambino vs. West Virginia, 1947

2 by Elmer Wingate vs. George Washington, 1948

2 by Stan Karnash vs. George Washington, 1949

2 by Pete Augsburger vs. South Carolina, 1949

2 by Henry Fox vs. Georgetown, 1949

2 by Lloyd Colteryahn vs. LSU, 1952

2 by Bill Walker vs. Alabama, 1953

2 by Gary Collins vs. Clemson, 1959

2 by Billy Van Heusen vs. N. C. State, 1966 2 by Billy Van Heusen vs. Florida State, 1966

2 by Dan Bungori vs. Florida, 1971

Most Touchdowns Responsibility (Run and Pass)

5 by Bob Shemonski vs. Virginia Tech, 1950

Most Field Goals Scored

3 by Vincent Scott vs. West Virginia, 1959

3 by Steve Mike-Mayer vs. Villanova, 1972

3 by Steve Mike-Mayer vs. Villanova, 1973

TOTAL OFFENSE

Most Net Yards Gained Rushing and Passing

312 by Bob Avellini vs Duke, 1972

Most Total Plays

46 by Al Neville vs. Penn State, 1971 (35 passes, 11 rushes)

Best Offensive Average (Minimum Four Plays, Rushing and Passing)

24.0 by Ernie Arizzi vs. Syracuse, 1961 (4 plays, 96 yards)

RUSHING

Most Yards Gained Rushing (Net)

193 by Ray Poppleman vs. Western Maryland, 1931 (24 carries)

Most Rushes

39 by Billy Lovett vs. North Carolina, 1968

39 by Billy Lovett vs. South Carolina, 1968

Best Rushing Average

24.0 by Ernie Arizzi vs. Syracuse, 1961 (4 carries)

Longest Scoring Run From Scrimmage

90 yards by Dick Burgee vs. Missouri, 1954

Longest Non-Scoring Run From Scrimmage

76 yards by Harry Bonk vs. North Carolina, 1948

Most Yards Gained Passing

314 by Bob Avellini vs Duke, 1972 (21 for 31)

Most Passes Attempted

35 by Jim Corcoran vs. Penn State, 1965 (completed 18)

35 by Jeff Shugars vs. Miami (Ohio), 1969 (completed 19)

35 by Al Neville vs. Penn State 1971 (completed 23)

Most Passes Completed

23 by Al Neville vs. Penn State, 1971 (attempted 35)

Best Completion Percentage (Minimum, 10 attempts)

.818 by Bob Avellini vs Clemson, 1972 (9 for 11)

Most Touchdown Passes Thrown

3 by Tommy Mont vs. Connecticut, 1942

3 by Vic Turyn vs. George Washington, 1948

3 by Stan Lavine vs. George Washington, 1949

3 by Jack Scarbath vs. West Virginia, 1951

3 by Jack Scarbath vs. LSU, 1952

3 by Dale Betty vs. North Carolina State, 1959 3 by Dale Betty vs. Clemson, 1959

3 by Dick Novak vs. West Virginia, 1959

3 by Dick Shiner vs. Penn State, 1961

3 by Alan Pastrana vs. North Carolina State, 1966

Most Passes Caught

10 by Darryl Hill vs. Clemson, 1963

Most Yards Gained By Pass Receptions

142 yards by Roland Merritt vs. Miami (Ohio) on 6 catches (one an 82 vard touchdown play), 1969 143 - Bungori

Longest Scoring Pass and Run

92 yards by Stan Lavine to Ed Bolton vs. S. Carolina, 1949 (pass 15 vds., run 77 vds.)

Longest Scoring Run After Pass

77 yards by Ed Bolton on pass from Stan Lavine vs. S. Carolina, 1949 (pass 15 yards)

Longest Non-Scoring Pass and Run

73 vards by Tommy Mont to Hubie Werner vs. Lakehurst, 1942 (pass 32 yds., run 41 yds.)

Longest Non-Scoring Run After Pass

41 yards by Hubie Werner vs. Lakehurst, 1942, on 32-yards pass from Tommy Mont

Longest Scoring Pass

40 yards by Dick Novak to Jim Davidson vs. West Virginia, 1959

Longest Non-Scoring Pass

50 yards by Alan Pastrana to Ralph Donofrio vs. Wake Forest, 1966

Most Passes Had Intercepted

4 by Dick Shiner vs. Navy, 1963

4 by Alan Pastrana vs. Clemson, 1966

Most Passes Intercepted

3 by Bob Shemonski vs. Georgia, 1951

3 by Tom Brown vs. Air Force, 1961

3 by Bob Sullivan vs. Navy, 1965

3 by Bob Smith vs. V.M.1., 1972

Most Yards Gained On Interception Runbacks

111 yards by Dick Lewis vs. North Carolina State, 1956

Longest Scoring Run Of Intercepted Pass

100 yards by Joe Horning vs. Missouri, 1951 (105 actual)

100 yards by Dickie Lewis vs. N. C. State, 1956 (103 actual) 100 yards by Tom Brown vs. Virginia, 1962

Longest Non-Scoring Run Of Intercepted Pass

89 yards by Kevin Benson vs Virginia 1973

Longest Scoring Run Of Intercepted Pass By Opponent

93 yards by Walter Matson of Pennsylvania, 1941

OTHERS

Most Punts

11 by Greg Fries vs. Clemson, 1968, Syracuse, 1969

Most Total Yards Punting

510 by Bill Guckeyson vs. Syracuse, 1936

Best Punting Average

53 yards by Lynn Beightol vs. Oklahoma, 1956 Orange Bowl (3

Longest Punt With Roll

88 yards by John Fritsch vs. Miami, 1956

Note: "Untz" Brooke Brewer had a 93-yard punt vs. VMI, 1916, but records are incomplete. Kick may have been measured from point of kick, not from line of scrimmage.

Longest Punt With Roll By Opponent

84 yards by Charlie Justice of North Carolina, 1948

Most Punts Returned

8 by Larry Marshall vs. Villanova, 1971 (141 yards)

Most Yards Gained Returning Punts

146 by Bob Shemonski vs. North Carolina State, 1950 (5 returns)

Longest Punt Return For Touchdown

100 yards by Frank Brady of Navy, 1951

Longest Punt Return For Touchdown by Opponent

100 yards by Frank Brady of Navy, 1951

Longest Non-Scoring Punt Return

67 yards by John McVicker vs. Syracuse, 1956

Most Punts Blocked

1 by several players

Most Kickoffs Returned

6 by Larry Marshall vs. Miami (Ohio), 1969 (129 yards)

Most Yards Returning Kickoffs

153 by Tom Brown vs. Miami, 1962 (5 returns)

Longest Kickoff Return For Touchdown

100 yards by Dick Novak and Dennis Condie vs. Virginia, 1960 (102) actual). Novak ret. to nine yard line, then lateraled to Condie

who returned 91 yards. 100 yards by Kenny Ambrusko vs. Navy, 1964 (101 actual)

Longest Kickoff Return For Touchdown By Opponent

93 yards by Jim McPherson of North Carolina, 1926

Longest Non-Scoring Kickoff Return

76 yards by Howie Dare vs. Miami, 1957

Longest Scoring Run With Recovered Fumble

23 yards by Howie Dare vs. North Carolina State, 1954

Longest Non-Scoring Run With Recovered Fumble By Opponent

75 yards by Dave Russell of Washington and Lee, 1942

Most Opponents Fumbles Recovered

3 by Tom Gunderman vs. Miami, 1957

Longest Field Goal

54 yards by Steve Mike-Mayer vs. Villanova 1973

SINGLE GAME RECORDS - TEAM SCORING

Highest Score

Maryland 80 - Washington College 0, 1927

Most Total Points Scored By Both Teams

90 in 1971; Maryland 27 Penn State 63

Largest Victory Margin

80-0 vs. Washington College, 1927

Largest Defeat Margin

0-76 vs. Navv. 1913

Most Touchdowns Scored

12 vs. Washington College, 1927

Most Points-After-Touchdown Scored

8 vs. Washington College, 1927

8 vs. Missouri, 1954

Most Field Goals Scored

3 vs Villanova, 1972

Most Touchdowns Scored Passing

4 vs. George Washington, 1948 (3 by Vic Turyn, 1 by John Idzik)

4 vs. Navy, 1952 (2 by Jack Scarbath, 1 by Lloyd Colteryahn, 1 by Bernie Faloney)

4 vs. George Washington, 1954 (2 by Frank Tamburello, 1 by Charles Boxold, 1 by Lynn Beightol)

4 vs. Tulane 1973 (2 by Louis Carter, 1 by Ben Kinard, 1 by Al

Most Touchdowns Scored Passing By Opponents

4 by Wake Forest, 1958 (3 by Norm Snead, 1 by Charlie Parker)

4 by Virginia 1965 (by Bob Davis)

4 by Florida 1971 (by John Reaves)

Most Safeties Scored

2 vs. Delaware, 1947

2 vs. Georgetown, 1950

TOTAL OFFENSE

Most Total Yards Gained

602 vs. West Virginia, 1951 (523 rushing, 79 passing)

Fewest Total Yards Gained

29 vs. Syracuse, 1959

Most Total Plays

93 vs. North Carolina State 1973

RUSHING

Most Net Yards Gained Rushing

577 vs. Virginia Tech, 1950

Fewest Net Yards Gained Rushing

Minus 58 vs. Navy, 1965

Most Rushes

76 vs. Miami, 1958

Fewest Rushes

24 vs. North Carolina State, 1965

Best Average Per Rush

10.5 yards vs. Virginia Tech, 1950 (577 yards, 55 rushes)

Fewest Net Yards Gained Rushing By Opponents

Minus 21 by West Virginia, 1951

Minus 21 by UCLA, 1955

Most First Downs Rushing

24 vs. Washington and Lee, 1951 Fewest First Downs Rushing by Opponent

0 by Wake Forest 1973

Fewest First Downs Rushing

1 vs. Michigan State, 1944

1 vs. Syracuse, 1959

PASSING

Most Yards Gained Passing

336 vs. Penn State 1971 (27 for 40)

Fewest Yards Gained Passing

0 vs. Michigan State, 1944

0 vs. Vanderbilt, 1948

0 vs. Missouri, 1951

Most Passes Attempted

48 vs. South Carolina 1971 (23 completions for 210 yards)

Most Passes Completed

27 vs. Penn State 1971 (40 attempts for 336 yards)

Fewest Passes Completed

0 vs. Michigan State, 1944 (1 attempt)

0 vs. Vanderbilt, 1948 (12 attempts)

0 vs. Missouri, 1951 (3 attempts)

Fewest Passes Attempted

1 vs. Michigan State, 1944

1 vs. Wake Forest, 1969

Best Completion Percentage (Minimum 10 attempts)

.824 vs. Tulane 1973 (14 completions, 17 attempts)

Most Passes Intercepted

7 vs. Georgia, 1951

Most Passes Had Intercepted

6 by Pennsylvania, 1941

Most First Downs Passing

18 vs. Penn State 1971

Fewest First Downs Passing

0 - 13 times, last vs. Wake Forest, 1969

Most Passes Attempted By Opponents

57 by West Virginia, 1951 (19 completions)

Fewest Passes Completed by Opponents

0 by Syracuse, 1939 (5 attempts)

0 by Michigan State, 1944 (0 attempts)

0 by Delaware, 1948 (3 attempts)

0 by Boston University, 1952 (6 attempts)

0 by Kentucky, 1956 (3 attempts) Fewest Yards Gained Passing By Opponents

Minus 1 by Clemson, 1956

OTHERS

Most Punts

14 vs. Virginia, 1937

14 vs. Western Maryland, 1940

Fewest Punts

1 vs. Washington and Lee, 1953

1 vs. Georgia, 1953

1 vs. Syracuse, 1955

1 vs. North Carolina State, 1954

1 vs. South Carolina, 1962

Most Total Yards Punting

510 vs. Syracuse, 1936 (10 punts)

Best Punting Average

51.7 yards vs. Washington and Lee, 1951 (155 yds., 3 punts)

Most Total First Downs

Fewest Total First Downs

29 vs. Wake Forest, 1963

1 vs. Michigan State, 1944

Fewest Total First Downs by Opponent

1 by Wake Forest 1973 (passing)

Most Fumbles

8 vs. Georgia, 1952 (lost 2)

Fewest Fumbles

0 vs. VMI, 1945 0 vs. West Virginia, 1960 0 vs. Kentucky, 1954 0 vs. Virginia, 1960 0 vs. South Carolina, 1958 0 vs. Syracuse, 1972 0 vs. South Carolina, 1959 0 vs. Duke, 1973

Most Fumbles Lost

6 vs. North Carolina, 1947

Most Fumbles By Opponents

8 by South Carolina, 1948

8 by Mississippi, 1953

Most Opponents Fumbles Recovered

5 vs. Missouri in Gator Bowl, Jan. 1, 1950

5 vs. West Virginia, 1950

5 vs. North Carolina, 1960

Most Penalties

18 vs. Virginia Tech, 1950

Most Yards Penalized

130 vs. Virginia Tech, 1948 130 vs. Virginia Tech, 1950

Fewest Penalties

0 vs. Duke, 1941

Most Penalties By Opponents

15 by Miami, 1957

Most Yards Opponents Penalized

135 by North Carolina, 1953

Fewest Penalties By Opponents

0 by Western Maryland, 1937

0 by Western Maryland, 1939

0 by Florida, 1939

0 by Washington and Lee, 1941

0 by William and Mary, 1945

0 by South Carolina, 1953

SEASON RECORDS - INDIVIDUAL SCORING

Most Points Scored, Regular Season

97 by Bob Shemonski, 1950 (10 games)

96 by Lou Gambino, 1947 (10 games)

96 by Ed Vereb, 1955 (10 games)

Most Points Scored, One Season, Including Bowl Games

114 by Lou Gambino (96 in 1947 season plus 3 TD's in 1948 Gator Bowl)

102 by Ed Vereb (96 in 1955 season plus one TD in 1956 Orange

Most Touchdowns Scored, Regular Season

16 by Lou Gambino, 1947 (10 games)

16 by Bob Shemonski, 1950 (10 games)

16 by Ed Vereb, 1955 (10 games)

Most Touchdowns Scored One Season, Including Bowl

19 by Lou Gambino (16 in 1947 season plus 3 in 1948 Gator Bowl)

17 by Ed Vereb (16 in 1955 season plus one in 1956 Orange Bowl)

Most Points-After-Touchdown Scored, All Games

41 by Don Decker (37 in 1951 season, 4 in 28-13 1952 Sugar Bowl victory over Tennessee, 55 attempts)

Most Touchdown Passes Caught

8 by Dan Bungori, 1971 in 11 games

Most Touchdowns Responsibility (Run and Pass)

21 by Alan Pastrana, 1966 (17 TD passes, 4TD's)

Most Field Goals

12 by Steve Mike-Mayer 1973 (15 including Peach Bowl)

Most Points by Kicking

69 by Steve Mike-Mayer 1973 (79 including Peach Bowl)

TOTAL OFFENSE

Most Yards Total Offense (Rushing and Passing)

1,426 by Dick Shiner, 1962, 10 games

Most Total Plays

314 by Dick Shiner, 1963, 10 games

RUSHING

Most Net Yards Rushing, Regular Season

963 by Billy Lovett, 1968, 10 games

904 by Lou Gambino, 1947, 10 games

834 by Ed Modzelewski, 1951, 9 games

Note: Ray Poppleman gained 1,350 yards in 1931 but his total is believed to be total offense, not net yardage.

Most Net Yards Rushing, Including Bowl Games

1.069 by Lou Gambino (includes 904 yards of 1947 season plus 165 in 22 carries in 1948 Gator Bowl)

987 by Ed Modzelewski (includes 834 yards of 1951 plus 153 in 1952 Sugar Bowl)

Most Rushes

221 by Art Seymore in 11 games, 1970

Best Rushing Average

9.8 yards by Chet Hanulak, 1953

PASSING

Most Yards Gained Passing

1,499 by Alan Pastrana in 10 games, 1966 (102 completions in 195 attempts)

Most Passes Attempted

222 by Dick Shiner in 10 games, 1963 (completed 108)

Most Passes Completed

121 by Dick Shiner in 10 games, 1962 (203 attempts)

Best Completion Percentage

.621 by Dale Betty in 10 games, 1960 (completed 82 of 132)

Most Touchdown Passes Thrown

17 by Alan Pastrana, 1966, 10 games

Most Passes Caught

47 by Tom Brown in 10 games, 1962 (557 yards)

Most Yards Gained on Pass Receptions

593 by Lloyd Colteryahn, 1952 (32 receptions, 9 games)

Most Passes Had Intercepted

16 by Dick Shiner in 10 games, 1962

Most Passes Intercepted

10 by Bob Sullivan in 10 games, 1965 (Led nation)

Most Yards Returning Intercepted Passes

147 by Joe Horning, 1951 (6 interceptions in 9 games)

OTHERS

Most Punts

72 by Greg Fries, 1968 and 1969 (each 10 games)

Best Punting Average

43.7 by Bill Walker in 10 games, 1955 (15 punts). Walker added four punts in 1956 Orange Bowl for an 11-game average of 41.2, 19 punts.

Most Punts Returned

40 by Bob Smith in 11 games 1973 (420 yards)

Most Yards Gained on Punt Returns

420 by Bob Smith in 11 games 1973 (40 returns)

Most Yards Gained On Punt Returns

408 by Bob Shemonski in 10 games, 1950, 28 returns

Best Punt Return Average (More Than Three Returns)

24.5 by Tom Brown on 8 returns, 1961

Most Kickoffs Returned

24 by Kenny Dutton, 1967 (454 yards)

Most Yards Gained on Kickoff Returns

587 by Larry Marshall on 22 returns, 1971

Best Kickoff Return Average (More Than Three)

44 yards by Howie Dare, 1957 (6 returns for 264 yards)

Best Point-After-Touchdown Average

1.000 by John Hannigan, 1961 (17 for 17)

1.000 by Bernardo Bramson, 1965 (15 for 15)

SEASON RECORDS — TEAM **SCORING**

Most Points Scored

353 in 9 regular season games, 1951

381 in 10 games, including 1951 season plus '52 Sugar Bowl

Fewest Points Scored (Full Season)

39 in 9 games, 1940

Most Points Scored By Opponents

299 in 10 games, 1968

Fewest Points Scored By Opponents

31 in 10 regular season games, 1953

38 in 11 games, 1953 season plus 1954 Orange Bowl

Most Touchdowns Scored

52 in 9 regular-season games, 1951

56 in 10 games, 1951 season plus 1952 Sugar Bowl

Most Field Goals Scored

12 in 1973 (15 including Peach Bowl)

Most Points-After-Touchdown Scored

38 in 9 regular-season games, 1951

42 in 10 games, 1951 season plus 1952 Sugar Bowl

TOTAL OFFENSE

Most Yards Gained Rushing and Passing

3,822 in 9 games, 1951 (2,921 rushing, 901 passing)

4,216 in 12 games including 1973 Peach Bowl (2,434 rushing & 1,784 passing)

Most Yards Gained Rushing and Passing By Opponents

4,192 in 10 games, 1968 (2,272 rushing, 1,920 passing)

Fewest Yards Gained Rushing and Passing By Opponents

1,691 in 10 games, 1955 (761 yards rushing, 930 passing)

Oklahoma gained 202 yards rushing, 53 passing, in 1956 Orange Bowl for 11-game total of 1,946 yards

RUSHING

Most Yards Gained Rushing

2,921 in 9 regular-season games, 1951

3,210 in 10 games, 1951 season plus 28-13 victory over Tennessee in 1952 Sugar Bowl

Most Rushing Plays

601 in 1973

Most Yards Gained Rushing By Opponents

2,371 in 9 games, 1967

PASSING

Most Yards Gained Passing

1,982 in 11 games. 1972

Most Passes Attempted

287 in 11 games, 1972 (159 completions)

Most Passes Completed

159 in 11 games, 1972 (287 attempts)

Best Passing Percentage

.593 in 11 games 1973 (118 of 199)

Most Yards Gained Passing By Opponents

1,920 in 10 games, 1968

Fewest Yards Gained Passing By Opponents

731 in 10 games, 1957 (Note: early records incomplete)

Best Passing Percentage By Opponents

.527 in 9 games, 1967 (77 completions, 146 attempts)

Most Pass Interceptions

34 in 9 games, 1951

38 in 10 games, including the 28-13 victory over Tennessee in the Sugar Bowl, Jan. 1, 1952

Most Pass Interceptions By Opponents

23 in 10 games, 1948

OTHERS

Most Punts

79 in 11 games, 1970

Most Yards All Punts

2,832 in 10 games, 1969 (73 punts); 3180 in 11 games, 1970

Best Punting Average

41.5 yards in 10 games, 1953 (37 punts)

Most Punts By Opponents

87 in 11 games, 1973

Most First Downs

210 in 11 games, 1972

Most First Downs By Opponents

222 in 10 games, 1968

Most Fumbles

44 in 10 games, 1950 (Lost 22)

Most Opponents Fumbles

40 in 10 games, 1960 (Maryland recovered 19)

40 in 11 games. 1971 (Maryland recovered 22)

Fewest Fumbles

17 in 10 games, 1960 (Lost 7)

Most Penalties

78 in 11 games, 1953 (492.5 yards)

Most Yardage Lost By Penalties

757 in 11 games, 1972

Best Seasons

1951-Won 9 Lost 0 during regular season, defeated Tennessee 28-13 in 1952 Sugar Bowl for 10-0 record

1953-Won 10 Lost 0 during 1954 regular season, lost to Oklahoma 7-0 in 1954 Orange Bowl for 10-1 record

1955-Won 10 Lost 0 during regular season, lost to Oklahoma 20-6

in 1956 Orange Bowl for 10-1 record.

Worst Season

1967-Won 0 Lost 9

CAREER RECORDS - INDIVIDUAL

SCORING

Most Points Scored Regular Season

126 by Ed Modzelewski in 28 games, 1949-51 (21 touchdowns)

Most Points Scored All Games

134 by Steve Mike-Mayer 1972-73 (25 FG & 59 PAT) includes 3 FG & PAT in 1973 Peach Bowl

Most Touchdowns Scored, All Games

22 by Ed Modzelewski, 30 games, 1949-51 (21 regular season)

22 by Bob Shemonski, 30 games, 1949-51 (19 regular season)

Most Points-After-Touchdown Scored

63 by Don Decker, 1951-52 (82 attempts)

Most Touchdown Passes Caught

12 by Gary Collins, 1959-60-61 (30 games)

Most Touchdowns Responsibility, Run and Pass

35 by Jack Scarbath, 1950-51-52

Most Field Goals

22 by Steve Mike-Mayer (25 including 1973 Peach Bowl)

Most Points By Placekicker

124 by Steve Mike-Mayer 1972-73 (134 including 1973 Peach Bowl)

Most Consecutive Points-After-Touchdown Scored

28 by Bernardo Bramson, Nov. 7, 1964 to Sept. 24, 1966

Note: Bramson made his first nine in '64, missed one, then made final eight. He was 15-15 for 1965, made his first five in '66, missed one, then made 19 straight, to complete 56-58 record.

TOTAL OFFENSE

Most Net Yards Gained Rushing and Passing

2,838 by Jack Scarbath, regular season, 1950-52, 28 games 2,909 by Jack Scarbath, includes regular seasons 1950-52, plus 71 yards in 1952 Sugar Bowl (average 5.7 per play)

Most Total Plays, Rushing and Passing

790 by Dick Shiner, 1961-63, 30 games (avg. gain 3.0 yards)

RUSHING

Most Net Yards Gained Rushing, Regular Season

1,913 by Ed Modzelewski, 28 games, 1949-51

1,913 by Billy Lovett, 29 games, 1966-68

Most Net Yards Gained Rushing, All Games

2,102 by Ed Modzelewski, 30 games, including 36 yards in 1950 Gator Bowl and 153 yards in 1952 Sugar Bowl

Most Rushes

452 by Billy Lovett, 29 games, 1966-68

Best Rushing Average, Regular Season Games

8.1 yards by Chet Hanulak, 28 games, 1951-53 (1,544 yards, 190 carries)

Best Rushing Average, All Games

7.9 yards by Chet Hanulak, 30 games, including 35 yards on 4 carries in 1952 Sugar Bowl and 39 yards on 12 carries in 1954 Orange Bowl.

PASSING

Most Yards Gained Passing

3,410 by Dick Shiner, 30 games, 1961-63

Most Passes Attempted

536 by Dick Shiner, 30 games, 1961-63

Most Passes Completed

287 by Dick Shiner, 30 games, 1961-63

Best Completion Percentage

.583 by Dale Betty, 1958-60, 30 games (127 for 218)

Most Touchdown Passes Thrown, Regular Season

23 by Alan Pastrana, 20 games, 1966 and 1968

Most Passes Caught, Regular Season 74 by Gary Collins, 30 games, 1959-61 Most Yards Gained By Pass Receptions 1,182 by Gary Collins, 30 games, 1959-61 Most Passes Intercepted 17 by Tom Brown, 30 games, 1960-62

YEAR BY YEAR RECORDS

	MARYLAND		1901 (1-7-0)	5	Richmond Col
	AGGIES	6	Del. Col		Navy 12
	1892 (0-3-0)	10	Gallaudet Re		Mt. St. Marys
_		-	Johns Hopkins 6		Geo. Washington 0
	St. Johns		Rock Hill Col		Wash. Col 5
_	Episcopal Hi	_	Central Hi		St. Johns
0		27	U.S. Marines 0	0	Gallaudet 5
	1893 (6-0-0)	0	Wal'k Ath. Cl		1908 (3-8-0)
36	Eastern Hi	0	West. Md	5	Central High 0
10	Central Hi)	1902 (3-5-2)	5	Tech. High 6
18	Balt. City Col) _		ō	Richmond Col
6	St. Johns Col		Georgetown 27	ō	Johns Hopkins 10
18	W. Md. Col		Mt. St. Jos 0	0	Navy 57
16	Orient Ath. Col		Columbian U	5	Gallaudet 0
	1894 (3-3-0)	6	Olympia Ath 0	0	Fred'bg Col
		0	Wash. Col	12	Balto. Poly 6
52	W. Md. Col	_	Mt. St. Marys 5	0	St. Johns
12		_	West. Md	0	Wash. Col
6	St. Johns		Johns Hopkins	0	Geo. Washington 57
6	Georgetown		Del. Col 0		1909 (2-5-0)
0	Col. Ath. Cl			0	Richmond Col 12
U			1903 (7-4-0)	0	Johns Hopkins 9
	1895 — No Team	0	Georgetown 28	0	Tech. High
	No Games	5	Clifton Ath 0	5	Rock Hill 0
	1896 (6-2-2)	21	Gunton Tem 0	0	George Washington 26
0	Eastern Hi	0	St. Johns	ő	N. C. State
0	Gallaudet () 28	Wash. Col 0	14	
32	Business Hi) 27	Tech. Hi 0		
10	Central Hi		Mt. St. Marys 2		1910 (4-3-1)
18	Alexandria Hi (West. Md 0	12	Central High 0
20	Bethel Mil. Ac		U. of Md 0	12 20	Richmond Col 0
0	Episcopal Hi		Dela. Col	11	Johns Hopkins
16	West. Md		Columbian U 0		·
				21	Catholic II
14)	1904 (2-4-2)	21 11	Catholic U
14 0				11	George Washington 0
		0	Georgetown 22	11 0	George Washington
0	U. of Md	0	Georgetown	11 0 0	George Washington 0 V.M.I. 8 St. Johns 6
0 24	U. of Md	0 0 0 0	Georgetown 22 Ran. Macon 0 Ftress Monroe 0	11 0 0	George Washington 0 V.M.I. 8 St. Johns 6 West. Md. 17
0 24 4	U, of Md	0 0 0 6 0 0 11	Georgetown 22 Ran. Macon 0 Ftress Monroe 0 Mt. St. Marys 6	11 0 0 3	George Washington 0 V.M.I. 8 St. Johns 6 West. Md. 17 1911 (4-4-2)
0 24 4 0	U. of Md	0 0 0 6 0 0 11	Georgetown 22 Ran. Macon 0 Ftress Monroe 0 Mt. St. Marys 6	11 0 0 3	George Washington 0 V.M.I. 8 St. Johns 6 West. Md. 17 1911 (4-4-2) Tech. High 0
0 24 4 0	U. of Md	0 0 0 6 0 11 0 0 6 22	Georgetown 22 Ran. Macon 0 Ftress Monroe 0 Mt. St. Marys 6 West. Md. 5	11 0 0 3	George Washington 0 V.M.I. 8 St. Johns 6 West. Md. 17 1911 (4-4-2) Tech. High 0 Richmond 0
0 24 4 0 4	U. of Md	0 0 0 6 0 11 0 0 5 22 6	Georgetown 22 Ran. Macon 0 Ftress Monroe 0 Mt. St. Marys 6 West. Md. 5 Gallaudet 5	11 0 0 3 6 0 5	George Washington 0 V.M.I. 8 St. Johns 6 West. Md. 17 1911 (4-4-2) Tech. High 0 Richmond 0 Fred'bg Col. 0
0 24 4 0 4 6	U. of Md. (2-4-0) Central Hi. (5-1) Eastern Hi. (7-1) J. Hopkins 36 St. Johns (6-1) Gallaudet 11 Balt. Med. Col. 16	0 0 0 6 0 11 0 0 5 22 6	Georgetown 22 Ran. Macon 0 Ftress Monroe 0 Mt. St. Marys 6 West. Md. 5 Gallaudet 5 U. of Md. 6 Dela. Col. 18	11 0 0 3 6 0 5	George Washington 0 V.M.I. 8 St. Johns 6 West. Md. 17 1911 (4-4-2) Tech. High 0 Richmond 0 Fred'bg Col. 0 Central High 14
0 24 4 0 4 6	U, of Md. (2-4-0) Central Hi. (Eastern Hi. (1) J. Hopkins (1) Gallaudet (1) Balt. Med. Col. (1) 1898 (2-5-0)	0 0 0 0 0 11 0 0 6 22 6 0 0	Georgetown 22 Ran. Macon 0 Ftress Monroe 0 Mt. St. Marys 6 West. Md. 5 Gallaudet 5 U. of Md. 6 Dela. Col. 18 1905 (6-4-0)	11 0 0 3 6 0 5 0 3	George Washington 0 V.M.I. 8 St. Johns 6 West. Md. 17 1911 (4-4-2) Tech. High 0 Richmond 0 Fred'bg Col. 0 Central High 14 Johns Hopkins 6
0 24 4 0 4 6 0	U. of Md	0 0 0 0 0 11 0 0 6 22 6 0 0	Georgetown 22 Ran. Macon 0 Ftress Monroe 0 Mt. St. Marys 6 West. Md. 5 Gallaudet 5 U. of Md. 6 Dela. Col. 18 1905 (6-4-0) Balt. Poly In. 0	11 0 0 3 6 0 5 0 3 6	George Washington 0 V.M.I. 8 St. Johns 6 West. Md. 17 1911 (4-4-2) Tech. High 0 Richmond 0 Fred'bg Col. 0 Central High 14 Johns Hopkins 6 Catholic U. 6
0 24 4 0 4 6 0	U. of Md	0 0 0 6 0 11 0 0 6 22 6 0 0 0 7 20 16	Georgetown 22 Ran. Macon 0 Ftress Monroe 0 Mt. St. Marys 6 West. Md. 5 Gallaudet 5 U. of Md. 6 Dela. Col. 18 1905 (6-4-0) Balt. Poly In. 0 Gallaudet 0	11 0 0 3 6 0 5 0 3	George Washington 0 V.M.I. 8 St. Johns 6 West. Md. 17 1911 (4-4-2) Tech. High 0 Richmond 0 Fred'bg Col. 0 Central High 14 Johns Hopkins 6 Catholic U. 6 St. Johns 27
0 24 4 0 4 6 0 5 0 36	U. of Md. (2-4-0) Central Hi. (5-4-0) Central Hi. (6-4-0) Central Hi. (7-4-0) Leastern Hi. (7-4-0) St. Johns (7-4-0) Gallaudet 10 Balt. Med. Col. 10 1898 (2-5-0) Columbian U. 11 West. Md. 3 Eastern Hi. (3-4-0)	0 0 0 0 0 0 11 0 0 0 22 6 0 0 0 7 20 1 0	Georgetown 22 Ran. Macon 0 Ftress Monroe 0 Mt. St. Marys 6 West. Md. 5 Gallaudet 5 U. of Md. 6 Dela. Col. 18 1905 (6-4-0) Balt. Poly In. 0 Gallaudet 0 West. Md. 10	11 0 0 3 6 0 5 0 5 0 5	George Washington 0 V.M.I. 8 St. Johns 6 West. Md. 17 1911 (4-4-2) Tech. High 0 Richmond 0 Fred'bg Col. 0 Central High 14 Johns Hopkins 6 Catholic U. 6 St. Johns 27 Wash. Col. 17
0 24 4 0 4 6 0 5 0 36	U. of Md. (2-4-0) Central Hi. (5-4-0) Central Hi. (6-4-0) Central Hi. (7-4-0) Central Hi. (7-4-0) St. Johns (7-4-0) Gallaudet (1-4-0) Balt. Med. Col. (1-4-0) 1898 (2-5-0) Columbian U. (1-4-0) West. Md. (3-3-0) Eastern Hi. (6-4-0) Gallaudet (3-4-0)	0 0 0 0 0 0 0 0 0 0 0 0 0 0 0 0 0 0 0	Georgetown 22 Ran. Macon 0 Ftress Monroe 0 Mt. St. Marys 6 West. Md. 5 Gallaudet 5 U. of Md. 6 Dela. Col. 18 1905 (6-4-0) Balt. Poly In. 0 Gallaudet 0 West. Md. 10 Navy 17	11 0 0 3 6 0 5 0 5 6 0 5 6	George Washington 0 V.M.I. 8 St. Johns 6 West. Md. 17 1911 (4-4-2) Tech. High 0 Richmond 0 Fred'bg Col. 0 Central High 14 Johns Hopkins 6 Catholic U. 6 St. Johns 27 Wash. Col. 17 West. Md. 0
0 24 4 0 4 6 0 5 0 36 0	U. of Md. (2-4-0) Central Hi. (5-14-0) Central Hi. (6-14-0) Central Hi. (7-14-0) Central Hi. (7-14-0) J. Hopkins 30 St. Johns (7-14-0) Gallaudet 10 1898 (2-5-0) Columbian U. 11 West. Md. 31 Eastern Hi. (6-14-0) Gallaudet 33 Johns Hopkins 11	0 0 0 0 0 0 0 0 0 0 0 0 0 0 0 0 0 0 0	Georgetown 22 Ran. Macon 0 Ftress Monroe 0 Mt. St. Marys 6 West. Md. 5 Gallaudet 5 U. of Md. 6 Dela. Col. 18 1905 (6-4-0) Balt. Poly In. 0 Gallaudet 0 West. Md. 10 Navy 17 Wm. & Mary 0	11 0 0 3 6 0 5 0 5 6 0 5 6	George Washington 0 V.M.I. 8 St. Johns 6 West. Md. 17 1911 (4-4-2) Tech. High 0 Richmond 0 Fred'bg Col. 0 Central High 14 Johns Hopkins 6 Catholic U. 6 St. Johns 27 Wash. Col. 17 West. Md. 0 Gallaudet 2
0 24 4 0 4 6 0 36 0 0	U. of Md. (2-4-0) Central Hi. (2-4-0) Central Hi. (3-4-0) Central Hi. (4-4-0) Eastern Hi. (5-4-0) Gallaudet (1-4-0) Balt. Med. Col. (1-4-0) Columbian U. (1-4-0) West. Md. (3-4-0) Eastern Hi. (5-4-0) Gallaudet (3-4-0) Johns Hopkins (1-4-0) Episcopal Hi. (3-4-0)	0 0 0 0 0 0 0 0 0 0 0 0 0 0 0 0 0 0 0	Georgetown 22 Ran. Macon 0 Ftress Monroe 0 Mt. St. Marys 6 West. Md. 5 Gallaudet 5 U. of Md. 6 Dela. Col. 18 1905 (6-4-0) Balt. Poly In. 0 Gallaudet 0 West. Md. 10 Navy 17 Wm. & Mary 0 Mt. St. Josephs 0	11 0 0 3 6 0 5 0 5 6 0 5 6	George Washington 0 V.M.I. 8 St. Johns 6 West. Md. 17 1911 (4-4-2) Tech. High 0 Richmond 0 Fred'bg Col. 0 Central High 14 Johns Hopkins 6 Catholic U. 6 St. Johns 27 Wash. Col. 17 West. Md. 0
0 24 4 0 4 6 0 5 0 36 0	U. of Md. (2-4-0) Central Hi. (5-10) Central Hi. (6-10) Eastern Hi. (7-10) J. Hopkins (7-10) Gallaudet (7-10) Balt. Med. Col. (10) 1898 (2-5-0) Columbian U. (11) West. Md. (3) Eastern Hi. (6-10) Gallaudet (7-10) Johns Hopkins (1-10) Episcopal Hi. (3) Rock Hill Col. (1-10)	0 0 0 0 0 0 0 0 0 0 0 0 0 0 0 0 0 0 0	Georgetown 22 Ran. Macon 0 Ftress Monroe 0 Mt. St. Marys 6 West. Md. 5 Gallaudet 5 U. of Md. 6 Dela. Col. 18 1905 (6-4-0) Balt. Poly In. 0 Gallaudet 0 West. Md. 10 Navy 17 Wm. & Mary 0 Mt. St. Josephs 0 St. Johns 5	11 0 0 3 6 0 5 0 5 6 0 5 6	George Washington 0 V.M.I. 8 St. Johns 6 West. Md. 17 1911 (4-4-2) Tech. High 0 Richmond 0 Fred'bg Col. 0 Central High 14 Johns Hopkins 6 Catholic U. 6 St. Johns 27 Wash. Col. 17 West. Md. 0 Gallaudet 2 1912 (6-1-1)
0 24 4 0 4 6 0 36 0 0	U. of Md. (2-4-0) Central Hi. (2-4-0) Central Hi. (3-4-0) Central Hi. (4-4-0) Eastern Hi. (5-4-0) Gallaudet (1-4-0) Balt. Med. Col. (1-4-0) Columbian U. (1-4-0) West. Md. (3-4-0) Eastern Hi. (5-4-0) Gallaudet (3-4-0) Johns Hopkins (1-4-0) Episcopal Hi. (3-4-0)	0 0 0 0 0 0 0 0 0 0 0 0 0 0 0 0 0 0 0	Georgetown 22 Ran. Macon 0 Ftress Monroe 0 Mt. St. Marys 6 West. Md. 5 Gallaudet 5 U. of Md. 6 Dela. Col. 18 1905 (6-4-0) Balt. Poly In. 0 Gallaudet 0 West. Md. 10 Navy 17 Wm. & Mary 0 Mt. St. Josephs 0 St. Johns 5 Wash. Col. 17	11 0 0 3 6 0 5 0 3 6 0 5 6 6 6 6 6 6	George Washington 0 V.M.I. 8 St. Johns 6 West. Md. 17 1911 (4-4-2) Tech. High 0 Richmond 0 Fred'bg Col. 0 Central High 14 Johns Hopkins 6 Catholic U. 6 St. Johns 27 Wash. Col. 17 West. Md. 0 Gallaudet 2 1912 (6-1-1)
0 24 4 0 4 6 0 36 0 0	U. of Md. (2-4-0) Central Hi. (5-4-0) Central Hi. (6-4-0) Central Hi. (7-4-0)	0 0 0 0 0 0 0 0 0 0 0 0 0 0 0 0 0 0 0	Georgetown 22 Ran. Macon 0 Ftress Monroe 0 Mt. St. Marys 6 West. Md. 5 Gallaudet 5 U. of Md. 6 Dela. Col. 18 1905 (6-4-0) Balt. Poly In. 0 Gallaudet 0 West. Md. 10 Navy 17 Wm. & Mary 0 Mt. St. Josephs 0 St. Johns 5 Wash. Col. 17 U. of Md. 5	11 0 0 3 6 0 5 0 5 6 0 5 6 6	George Washington 0 V.M.I. 8 St. Johns 6 West. Md. 17 1911 (4-4-2) Tech. High 0 Richmond 0 Fred'bg Col. 0 Central High 14 Johns Hopkins 6 Catholic U. 6 St. Johns 27 Wash. Col. 17 West. Md. 0 Gallaudet 2 1912 (6-1-1) Tech. High 6 Richmond Col. 0 U. of Md. 0
24 4 0 4 6 0 5 0 0 36 0 0 27	U. of Md. (2-4-0) Central Hi. (5-10) Central Hi. (6-10) Eastern Hi. (7-10) J. Hopkins (7-10) Gallaudet (7-10) Balt. Med. Col. (10) 1898 (2-5-0) Columbian U. (11) West. Md. (3) Eastern Hi. (6-10) Gallaudet (7-10) Johns Hopkins (1-10) Episcopal Hi. (3) Rock Hill Col. (1-10)	0 0 0 0 0 0 0 0 0 0 0 0 0 0 0 0 0 0 0	Georgetown 22 Ran. Macon 0 Ftress Monroe 0 Mt. St. Marys 6 West. Md. 5 Gallaudet 5 U. of Md. 6 Dela. Col. 18 1905 (6-4-0) Balt. Poly In. 0 Gallaudet 0 West. Md. 10 Navy 17 Wm. & Mary 0 Mt. St. Josephs 0 St. Johns 5 Wash. Col. 17 U. of Md. 5 Dela. Col. 12	11 0 0 3 6 0 5 0 5 6 0 5 6 6 6 3 1 46 58 13	George Washington 0 V.M.I. 8 St. Johns 6 West. Md. 17 1911 (4-4-2) Tech. High 0 Richmond 0 Fred'bg Col. 0 Central High 14 Johns Hopkins 6 Catholic U. 6 St. Johns 27 Wash. Col. 17 West. Md. 0 Gallaudet 2 1912 (6-1-1) Tech. High 6 Richmond Col. 0 U. of Md. 0 Johns Hopkins 0
24 4 0 4 6 0 5 0 0 36 0 0 27	U. of Md	0 0 0 0 0 0 0 0 0 0 0 0 0 0 0 0 0 0 0	Georgetown 22 Ran. Macon 0 Ftress Monroe 0 Mt. St. Marys 6 West. Md. 5 Gallaudet 5 U. of Md. 6 Dela. Col. 18 1905 (6-4-0) Balt. Poly In. 0 Gallaudet 0 West. Md. 10 Navy 17 Wm. & Mary 0 Mt. St. Josephs 0 St. Johns 5 Wash. Col. 17 U. of Md. 5 Dela. Col. 12 1906 (5-3-0)	11 0 0 3 6 0 5 0 5 6 6 6 8 13	George Washington 0 V.M.I. 8 St. Johns 6 West. Md. 17 1911 (4-4-2) Tech. High 0 Richmond 0 Fred'bg Col. 0 Central High 14 Johns Hopkins 6 Catholic U. 6 St. Johns 27 Wash. Col. 17 West. Md. 0 Gallaudet 2 1912 (6-1-1) Tech. High 6 Richmond Col. 0 U. of Md. 0 Johns Hopkins 0 St. Johns 27
24 4 0 4 6 0 0 36 0 0 0 27	U. of Md	0 0 0 0 0 0 0 0 0 0 0 0 0 0 0 0 0 0 0	Georgetown 22 Ran. Macon 0 Ftress Monroe 0 Mt. St. Marys 6 West. Md. 5 Gallaudet 5 U. of Md. 6 Dela. Col. 18 1905 (6-4-0) Balt. Poly In. 0 Gallaudet 0 West. Md. 10 Navy 17 Wm. & Mary 0 Mt. St. Josephs 0 St. Johns 5 Wash. Col. 17 U. of Md. 5 Dela. Col. 12 1906 (5-3-0) Tech. Hi. 0	11 0 0 3 6 0 5 0 5 6 6 6 8 13 0 13	George Washington 0 V.M.I. 8 St. Johns 6 West. Md. 17 1911 (4-4-2) Tech. High 0 Richmond 0 Fred'bg Col. 0 Central High 14 Johns Hopkins 6 Catholic U. 6 St. Johns 27 Wash. Col. 17 West. Md. 0 Gallaudet 2 1912 (6-1-1) Tech. High 6 Richmond Col. 0 U. of Md. 0 Johns Hopkins 0 St. Johns 27 Gallaudet 6
24 4 0 4 6 0 0 36 0 0 0 27	U. of Md. (2-4-0) Central Hi. (2-4-0) Central Hi. (3-4-0) Central Hi. (4-4-0) Eastern Hi. (5-4-0) St. Johns (6-4-0) Gallaudet 10 1898 (2-5-0) Columbian U. 11 West. Md. 3 Eastern Hi. (6-4-0) Gallaudet 3 Johns Hopkins 10 Episcopal Hi. 3 Rock Hill Col. (1-4-0) West. Md. 2 Eastern Hi. (2-4-0) West. Md. 2 Eastern Hi. (2-4-0) West. Md. 2 Eastern Hi. (4-4-0) Leastern Hi. (4-4-0) Leastern Hi. (4-4-0) Leastern Hi. (4-4-0)	0 0 0 0 0 0 0 0 0 0 0 0 0 0 0 0 0 0 0	Georgetown 22 Ran. Macon 0 Ftress Monroe 0 Mt. St. Marys 6 West. Md. 5 Gallaudet 5 U. of Md. 6 Dela. Col. 18 1905 (6-4-0) Balt. Poly In. 0 Gallaudet 0 West. Md. 10 Navy 17 Wm. & Mary 0 Mt. St. Josephs 0 St. Johns 5 Wash. Col. 17 U. of Md. 5 Dela. Col. 12 1906 (5-3-0) Tech. Hi. 0 Balt. City Col. 0	11 0 0 3 6 0 5 0 5 6 6 0 5 6 6 6 8 13 13 17	George Washington 0 V.M.I. 8 St. Johns 6 West. Md. 17 1911 (4-4-2) Tech. High 0 Richmond 0 Fred'bg Col. 0 Central High 14 Johns Hopkins 6 Catholic U. 6 St. Johns 27 Wash. Col. 17 West. Md. 0 Gallaudet 2 1912 (6-1-1) 1 Tech. High 6 Richmond Col. 0 U. of Md. 0 Johns Hopkins 0 St. Johns 27 Gallaudet 6 West. Md. 7
24 4 0 4 6 0 0 36 0 0 0 27	U. of Md	0 0 0 0 0 0 0 0 0 0 0 0 0 0 0 0 0 0 0	Georgetown 22 Ran. Macon 0 Ftress Monroe 0 Mt. St. Marys 6 West. Md. 5 Gallaudet 5 U. of Md. 6 Dela. Col. 18 1905 (6-4-0) Balt. Poly In. 0 Gallaudet 0 West. Md. 10 Navy 17 Wm. & Mary 0 Mt. St. Josephs 0 St. Johns 5 Wash. Col. 17 U. of Md. 5 Dela. Col. 12 1906 (5-3-0) Tech. Hi. 0 Balt. City Col. 0 Navy 12	11 0 0 3 6 0 5 0 5 6 6 6 8 13 0 13	George Washington 0 V.M.I. 8 St. Johns 6 West. Md. 17 1911 (4-4-2) Tech. High 0 Richmond 0 Fred'bg Col. 0 Central High 14 Johns Hopkins 6 Catholic U. 6 St. Johns 27 Wash. Col. 17 West. Md. 0 Gallaudet 2 1912 (6-1-1) 1 Tech. High 6 Richmond Col. 0 U. of Md. 0 Johns Hopkins 0 St. Johns 27 Gallaudet 6 West. Md. 7 Penn. Mil. Col. 13
24 4 0 4 6 0 0 36 0 0 27 0 26 0 0	U. of Md	0 0 0 0 0 0 0 0 0 0 0 0 0 0 0 0 0 0 0	Georgetown 22 Ran. Macon 0 Ftress Monroe 0 Mt. St. Marys 6 West. Md. 5 Gallaudet 5 U. of Md. 6 Dela. Col. 18 1905 (6-4-0) Balt. Poly In. 0 Gallaudet 0 West. Md. 10 Navy 17 Wm. & Mary 0 Mt. St. Josephs 0 St. Johns 5 Wash. Col. 17 U. of Md. 5 Dela. Col. 12 1906 (5-3-0) Tech. Hi. 0 Balt. City Col. 0 Navy 12 Georgetown 28	11 0 0 3 6 0 5 0 5 6 6 0 5 6 6 6 8 13 13 17	George Washington 0 V.M.I. 8 St. Johns 6 West. Md. 17 1911 (4-4-2) Tech. High 0 Richmond 0 Fred'bg Col. 0 Central High 14 Johns Hopkins 6 Catholic U. 6 St. Johns 27 Wash. Col. 17 West. Md. 0 Gallaudet 2 1912 (6-1-1) 1 Tech. High 6 Richmond Col. 0 U. of Md. 0 Johns Hopkins 0 St. Johns 27 Gallaudet 6 West. Md. 7
24 4 0 4 6 0 0 36 0 0 0 27	U. of Md	0 0 0 0 0 0 0 0 0 0 0 0 0 0 0 0 0 0 0	Georgetown 22 Ran. Macon 0 Ftress Monroe 0 Mt. St. Marys 6 West. Md. 5 Gallaudet 5 U. of Md. 6 Dela. Col. 18 1905 (6-4-0) Balt. Poly In. 0 Gallaudet 0 West. Md. 10 Navy 17 Wm. & Mary 0 Mt. St. Josephs 0 St. Johns 5 Wash. Col. 17 U. of Md. 5 Dela. Col. 12 1906 (5-3-0) Tech. Hi. 0 Balt. City Col. 0 Navy 12 Georgetown 28 Mt. Wash. Cl. 29	11 0 0 3 6 0 5 0 5 6 6 6 31 46 58 13 0 13 17	George Washington 0 V.M.I. 8 St. Johns 6 West. Md. 17 1911 (4-4-2) Tech. High 0 Richmond 0 Fred'bg Col. 0 Central High 14 Johns Hopkins 6 Catholic U. 6 St. Johns 27 Wash. Col. 17 West. Md. 0 Gallaudet 2 1912 (6-1-1) 1 Tech. High 6 Richmond Col. 0 U. of Md. 0 Johns Hopkins 0 St. Johns 27 Gallaudet 6 West. Md. 7 Penn. Mil. Col. 13 1913 (6-3-0)
24 4 0 4 6 0 0 36 0 0 0 27 0 26 0 0 0	U. of Md. (2-4-0) Central Hi. (5-4-0) Central Hi. (6-4-1) Eastern Hi. (7-4-1) J. Hopkins (7-4-1) St. Johns (7-4-1) Gallaudet (7-4-1) West. Md. (7-4-1) Western Hi. (7-4-1) Western Hi. (7-4-1)	0 0 0 0 0 0 0 0 0 0 0 0 0 0 0 0 0 0 0	Georgetown 22 Ran. Macon 0 Ftress Monroe 0 Mt. St. Marys 6 West. Md. 5 Gallaudet 5 U. of Md. 6 Dela. Col. 18 1905 (6-4-0) Balt. Poly In. 0 Gallaudet 0 West. Md. 10 Navy 17 Wm. & Mary 0 Mt. St. Josephs 0 St. Johns 5 Wash. Col. 17 U. of Md. 5 Dela. Col. 12 1906 (5-3-0) Tech. Hi. 0 Balt. City Col. 0 Navy 12 Georgetown 28 Mt. Wash. Cl. 29 St. Johns 4	11 0 0 3 6 0 5 0 5 6 6 0 5 6 6 6 8 13 13 17	George Washington 0 V.M.I. 8 St. Johns 6 West. Md. 17 1911 (4-4-2) Tech. High 0 Richmond 0 Fred'bg Col. 0 Central High 14 Johns Hopkins 6 Catholic U. 6 St. Johns 27 Wash. Col. 17 West. Md. 0 Gallaudet 2 U. of Md. 0 Johns Hopkins 0 St. Johns 27 Gallaudet 6 West. Md. 7 Penn. Mil. Col. 13 1913 (6-3-0) Balto City 10
0 24 4 6 0 36 0 0 27 0 26 0 0 0	U. of Md. (2-4-0) Central Hi. (5-4-0) Central Hi. (6-4-1) Eastern Hi. (7-4-1) J. Hopkins (7-4-1) Gallaudet (7-4-0) Columbian U. (7-4-1) West. Md. (7-4-1) Western Hi. (7-4-1) Western Hi. (7-4-1) Western Hi. (7-4-1) Georgetown Prep	0 0 0 0 0 0 0 0 0 0 0 0 0 0 0 0 0 0 0	Georgetown 22 Ran. Macon 0 Ftress Monroe 0 Mt. St. Marys 6 West. Md. 5 Gallaudet 5 U. of Md. 6 Dela. Col. 18 1905 (6-4-0) Balt. Poly In. 0 Gallaudet 0 West. Md. 10 Navy 17 Wm. & Mary 0 Mt. St. Josephs 0 St. Johns 5 Wash. Col. 17 U. of Md. 5 Dela. Col. 12 1906 (5-3-0) Tech. Hi. 0 Balt. City Col. 0 Navy 12 Georgetown 28 Mt. Wash. Cl. 29 St. Johns 4 Rock Hill Col. 0	11 0 0 3 6 0 5 0 5 6 6 6 31 46 58 13 0 13 17 13	George Washington 0 V.M.I. 8 St. Johns 6 West. Md. 17 1911 (4-4-2) Tech. High 0 Richmond 0 Fred'bg Col. 0 Central High 14 Johns Hopkins 6 Catholic U. 6 St. Johns 27 Wash. Col. 17 West. Md. 0 Gallaudet 2 1912 (6-1-1) 1 Tech. High 6 Richmond Col. 0 U. of Md. 0 Johns Hopkins 0 St. Johns 27 Gallaudet 6 West. Md. 7 Penn. Mil. Col. 13 1913 (6-3-0)
0 24 4 6 0 0 36 0 0 0 27 0 0 0 0 0 0 0 0 0 0 0 0 0 0 0	U. of Md. 1897 (2-4-0) Central Hi. Eastern Hi. J. Hopkins St. Johns Gallaudet Balt. Med. Col. 1898 (2-5-0) Columbian U. 11 West. Md. Eastern Hi. Gallaudet 33 Johns Hopkins 10 Episcopal Hi. 1899 (1-4-0) West. Md. 2 Eastern Hi. Johns Hopkins 10 Eastern Hi. Johns Hopkins 4 Delaware Col. 3 St. Johns 6 1900 (3-4-1) Western Hi. Gib. Ath. Cl. 1 Georgetown Prep Episcopal Hi. 3	0 0 0 0 0 0 0 0 0 0 0 0 0 0 0 0 0 0 0	Georgetown 22 Ran. Macon 0 Ftress Monroe 0 Mt. St. Marys 6 West. Md. 5 Gallaudet 5 U. of Md. 6 Dela. Col. 18 1905 (6-4-0) Balt. Poly In. 0 Gallaudet 0 West. Md. 10 Navy 17 Wm. & Mary 0 Mt. St. Josephs 0 St. Johns 5 Wash. Col. 17 U. of Md. 5 Dela. Col. 12 1906 (5-3-0) Tech. Hi. 0 Balt. City Col. 0 Navy 12 Georgetown 28 Mt. Wash. Cl. 29 St. Johns 4 Rock Hill Col. 0 Wash. Col. 0	11 0 0 3 6 0 5 0 5 6 6 6 8 13 17 13 17 13	George Washington 0 V.M.I. 8 St. Johns 6 West. Md. 17 1911 (4-4-2) Tech. High 0 Richmond 0 Fred'bg Col. 0 Central High 14 Johns Hopkins 6 Catholic U. 6 St. Johns 27 Wash. Col. 17 West. Md. 0 Gallaudet 2 1912 (6-1-1) 1 Tech. High 6 Richmond Col. 0 U. of Md. 0 Johns Hopkins 0 St. Johns 27 Gallaudet 6 West. Md. 7 Penn. Mil. Col. 13 1913 (6-3-0) Balto City 10 Richmond Col. 0
0 24 4 6 0 36 0 0 27 0 26 0 0 0 0 0 0 0	U. of Md. (24-0) Central Hi. (5astern Hi. (6astern Hi. (7astern Hi. (0 0 0 0 0 0 0 0 0 0 0 0 0 0 0 0 0 0 0	Georgetown 22 Ran. Macon 0 Ftress Monroe 0 Mt. St. Marys 6 West. Md. 5 Gallaudet 5 U. of Md. 6 Dela. Col. 18 1905 (6-4-0) Balt. Poly In. 0 Gallaudet 0 West. Md. 10 Navy 17 Wm. & Mary 0 Mt. St. Josephs 0 St. Johns 5 Wash. Col. 17 U. of Md. 5 Dela. Col. 12 1906 (5-3-0) Tech. Hi. 0 Balt. City Col. 0 Navy 12 Georgetown 28 Mt. Wash. Cl. 29 St. Johns 4 Rock Hill Col. 0	11 0 0 3 6 0 5 0 5 6 6 0 5 6 6 8 13 17 13 17 13	George Washington 0 V.M.I. 8 St. Johns 6 West. Md. 17 1911 (4-4-2) Tech. High 0 Richmond 0 Fred'bg Col. 0 Central High 14 Johns Hopkins 6 Catholic U. 6 St. Johns 27 Wash. Col. 17 West. Md. 0 Gallaudet 2 1912 (6-1-1) 6 Richmond Col. 0 U. of Md. 0 Johns Hopkins 0 St. Johns 27 Gallaudet 6 West. Md. 7 Penn. Mil. Col. 13 1913 (6-3-0) 10 Balto City 10 Richmond Col. 0 Johns Hopkins 0
0 24 4 6 0 36 0 0 27 0 26 0 0 0 0 0 0 0 0 0 0 0 0 0 0 0 0 0	U. of Md. (1897 (2-4-0)) Central Hi. (20) Eastern Hi. (31) J. Hopkins (18) St. Johns (18) Gallaudet (18) Balt. Med. Col. (18) 1898 (2-5-0) Columbian U. (18) West. Md. (18) Eastern Hi. (18) Gallaudet (18) Johns Hopkins (18) Episcopal Hi. (18) Rock Hill Col. (18) 1899 (1-4-0) West. Md. (18) Eastern Hi. (18) Johns Hopkins (18) Leastern Hi. (18) Johns Hopkins (18) West. Md. (18) Eastern Hi. (18) Johns Hopkins (18) West. Md. (18) Eastern Hi. (18) Johns Hopkins (18) Western Hi. (18) Georgetown Prep (18) Episcopal Hi. (18) Gonzaga Hi. (18) Georgetown Prep (18)	0 0 0 0 0 0 0 0 0 0 0 0 0 0 0 0 0 0 0	Georgetown 22 Ran. Macon 0 Ftress Monroe 0 Mt. St. Marys 6 West. Md. 5 Gallaudet 5 U. of Md. 6 Dela. Col. 18 1905 (6-4-0) Balt. Poly In. 0 Gallaudet 0 West. Md. 10 Navy 17 Wm. & Mary 0 Mt. St. Josephs 0 St. Johns 5 Wash. Col. 17 U. of Md. 5 Dela. Col. 12 1906 (5-3-0) Tech. Hi. 0 Balt. City Col. 0 Navy 12 Georgetown 28 Mt. Wash. Cl. 29 St. Johns 4 Rock Hill Col. 0 Wash. Col. 0	11 0 0 3 6 0 5 0 5 6 6 6 31 46 58 13 17 13 27 45 26 46 0 13	George Washington 0 V.M.I. 8 St. Johns 6 West. Md. 17 1911 (4-4-2) Tech. High 0 Richmond 0 Fred'bg Col. 0 Central High 14 Johns Hopkins 6 Catholic U. 6 St. Johns 27 Wash. Col. 17 West. Md. 0 Gallaudet 2 1912 (6-1-1) 1 Tech. High 6 Richmond Col. 0 U. of Md. 0 Johns Hopkins 0 St. Johns 27 Gallaudet 6 West. Md. 7 Penn. Mil. Col. 13 1913 (6-3-0) 10 Balto City 10 Richmond Col. 0 Johns Hopkins 0 West. Md. 0 Navy 76 St. Johns 0
0 24 4 6 0 36 0 0 27 0 26 0 0 0 0 0 0 0	U. of Md	0 0 0 0 0 0 0 0 0 0 0 0 0 0 0 0 0 0 0	Georgetown 22 Ran. Macon 0 Ftress Monroe 0 Mt. St. Marys 6 West. Md. 5 Gallaudet 5 U. of Md. 6 Dela. Col. 18 1905 (6-4-0) Balt. Poly In. 0 Gallaudet 0 West. Md. 10 Navy 17 Wm. & Mary 0 Mt. St. Josephs 0 St. Johns 5 Wash. Col. 17 U. of Md. 5 Dela. Col. 12 1906 (5-3-0) Tech. Hi. 0 Balt. City Col. 0 Navy 12 Georgetown 28 Mt. Wash. Cl. 29 St. Johns 4 Rock Hill Col. 0 Wash. Col. 0 1907 (3-6-0) Tech. High 0	11 0 0 3 6 0 5 0 5 6 6 6 31 46 58 13 17 13 27 45 26 46 0 13	George Washington 0 V.M.I. 8 St. Johns 6 West. Md. 17 1911 (4-4-2) Tech. High 0 Richmond 0 Fred'bg Col. 0 Central High 14 Johns Hopkins 6 Catholic U. 6 St. Johns 27 Wash. Col. 17 West. Md. 0 Gallaudet 2 1912 (6-1-1) 1 Tech. High 6 Richmond Col. 0 U. of Md. 0 Johns Hopkins 0 St. Johns 27 Gallaudet 6 West. Md. 7 Penn. Mil. Col. 13 1913 (6-3-0) 13 Balto City 10 Richmond Col. 0 Johns Hopkins 0 West. Md. 0 Navy 76

0 Gallaudet		1921 (3-5-1)		1928 (6-3-1)
7 Penn. Mil 27	3	Rutgers 0	31	Wash, Col 0
4044 (5.0.0)	0	Syracuse	19	North Carolina
1914 (5-3-0)				
0 Balto. Poly 6		St. Johns	7	South Carolina 21
6 Catholic Ú 0	10	Va. Poly	13	West. Md 6
13 West. Md 20	7	North Carolina 16	0	V.M.I 0
	0	Yale 28	6	Va. Poly 9
14 Johns Hopkins 0		Catholic U 0		
10 St. Johns 0			6	Yale 0
3 Wash. Col 0		Carnegie Tech 21	18	Virginia 2
0 Gallaudet 23	6	N. C. State 6	6	W. & L 0
			26	Johns Hopkins 6
26 Penn. Mil 0		1922 (4-5-1)		
2025 (0.0.0)	-	the state of the s		
1915 (6-3-0)		Third Army 0		1929 (4-4-2)
31 Balto Poly 0	0	Richmond 0	34	Wash, Col 7
0 Haverford 7	0	Pennsylvania 12	0	North Carolina 43
0 Catholic U 16	0	Princeton		
	3		6	South Carolina
_		North Carolina 27	13	Gallaudet 6
14 Penn Mil	0	Va. Poly 21	6	V.M.I
27 St. Johns	3	Yale 45	13	Virginia 13
28 Wash. Col	3	Johns Hopkins 0	13	Yale 13
51 West. Md 0	54	Catholic U 0		
0 Johns Hopkins 3	7	N. C. State 6	24	
O Johns Hopkins	′	N. C. State	39	Johns Hopkins 6
			0	West. Md
		1923 (7-2-1)		
MARYLAND	53	Randolph Macon 0		1930 (7-5-0)
	3	Pennsylvania 0	60	Wash. Col 6
STATE	23		13	Yale
1916 (6-2-0)		Richmond 0		
	7	Va. Poly 16	21	North Carolina 28
6 Dickinson	14	North Carolina 0	21	St. Johns
7 Navy	26	St. Johns 0	20	V.M.I 0
15 V.M.I 9		Yale	14	Virginia 6
6 Haverford		N. C. State	41	W. & L
31 St. Johns 6	40	Catholic U 6	13	V. Poly
10 N.Y.U 7	6	Johns Hopkins 6	0	Navy 6
13 Catholic U 9			21	Johns Hopkins 0
54 Johns Hopkins 0		1924 (3-3-3)	7	Vanderbilt
			Ó	West. Md
1917 (4-3-1)	23	Wash. Col	U	West. Ma
20 Dela. Col 0	7	Wash. & Lee 19		1021 /0 1 1)
	38	Richmond 0		1931 (8-1-1)
0 Navy 62	0	Va. Poly	13	Wash. Col 0
14 V.M.I	6	North Carolina 0	7	Virginia 6
29 Wake Forest	_		6	Navy 0
6 N. C. State 10		Catholic U 0	6	Kentucky 6
13 St. Johns	0	Yale 47		· · · · · · · · · · · · · · · · · · ·
	0	N. C. State 0	41	V.M.I
0 Penn. State	0	Johns Hopkins 0	20	Va. Poly 0
7 Johns Hopkins 0	ŭ	Company	12	Vanderbilt
		1925 (2-5-1)	13	W. & L
1918 (4-1-1)			35	Johns Hopkins
6 American U		Wash. Col 0	41	·
7 V.M.I 6	16	Rutgers 0	41	West, Md 6
19 West. Md 0	0	Va. Poly		1932 (5-6-0)
	0	Virginia 6		
6 New York U 2	ő	North Carolina 16	63	Wash. Col 0
19 St. Johns	_		6	Virginia 7
0 Johns Hopkins 0	14	Yale 43	0	Va. Poly
	3	Washington & Lee 7	ō	Duke 34
1919 (5-4-0)	7	Johns Hopkins 7		
6 Swarthmore 10			24	St. Johns
13 Virginia 0		192 6 (5-4-1)	12	V.M.I
<u> </u>	60		0	Vanderbilt
0 West Va		Wash. Col 0	7	Navy 28
0 Va. Poly 6	0	South Carolina	6	W. & L 0
0 Yale	0	Chicago 21	23	Johns Hopkins 0
27 St. Johns 0	8	Va. Poly		West. Md
13 Catholic U 0	14	North Carolina 6	′	West. Md
	- 1			1022 /270)
20 West. Md	38			1933 (3-7-0)
14 Johns Hopkins 0		Yale 0	20	St. Johns 0
	6	Virginia 6	0	Va. Poly
		W. & L 3	0	Tulane
	0		13	V.M.I
		Johns Hopkins 14		
	17	Johns Hopkins	1.2	
UNIVERSITY		·	7	West Md
	17	1927 (4-7-0)	7	West Md. 13 Virginia 6
OF MARYLAND	17	1927 (4-7-0) Wash. Col 0	7 0 7	West Md. 13 Virginia 6 Duke 38
	17	1927 (4-7-0)	7	West Md. 13 Virginia 6
OF MARYLAND 1920 (7-2-0)	17	1927 (4-7-0) Wash. Col 0	7 0 7	West Md. 13 Virginia 6 Duke 38 Johns Hopkins 7
OF MARYLAND 1920 (7-2-0) 54 Randolph Macon 0	17 80 26 6	1927 (4-7-0) Wash. Col. 0 South Carolina 0 North Carolina 7	7 0 7 27 33	West Md. 13 Virginia 6 Duke 38 Johns Hopkins 7 W. & L. 13
OF MARYLAND 1920 (7-2-0) 54 Randolph Macon	17 80 26 6 13	1927 (4-7-0) Wash. Col. 0 South Carolina 0 North Carolina 7 Va. Poly 7	7 0 7 27	West Md. 13 Virginia 6 Duke 38 Johns Hopkins 7
OF MARYLAND 1920 (7-2-0) 54 Randolph Macon 0 0 Rutgers 6 0 Princeton 35	80 26 6 13	1927 (4-7-0) Wash. Col. 0 South Carolina 0 North Carolina 7 Va. Poly 7 V.M.I. 6	7 0 7 27 33	West Md. 13 Virginia 6 Duke 38 Johns Hopkins 7 W. & L. 13 Florida 19
OF MARYLAND 1920 (7-2-0) 54 Randolph Macon 0 0 Rutgers 6 0 Princeton 35 14 Catholic U 0	80 26 6 13 10 6	1927 (4-7-0) Wash. Col. 0 South Carolina 0 North Carolina 7 Va. Poly 7 V.M.I. 6 W. & L. 13	7 0 7 27 33 0	West Md. 13 Virginia 6 Duke 38 Johns Hopkins 7 W. & L. 13 Florida 19 1934 (7-3-0)
OF MARYLAND 1920 (7-2-0) 54 Randolph Macon 0 0 Rutgers 6 0 Princeton 35	80 26 6 13 10 6	1927 (4-7-0) Wash. Col. 0 South Carolina 0 North Carolina 7 Va. Poly 7 V.M.I. 6 W. & L. 13 Yale 30	7 0 7 27 33 0	West Md. 13 Virginia 6 Duke 38 Johns Hopkins 7 W. & L. 13 Florida 19 1934 (7-3-0) St. Johns 0
OF MARYLAND 1920 (7-2-0) 54 Randolph Macon 0 0 Rutgers 6 0 Princeton 35 14 Catholic U 0 27 Wash. Col. 0	80 26 6 13 10 6	1927 (4-7-0) Wash. Col. 0 South Carolina 0 North Carolina 7 Va. Poly 7 V.M.I. 6 W. & L. 13	7 0 7 27 33 0	West Md. 13 Virginia 6 Duke 38 Johns Hopkins 7 W. & L. 13 Florida 19 1934 (7-3-0) St. Johns 0 W. & L. 7
OF MARYLAND 1920 (7-2-0) 54 Randolph Macon	80 26 6 13 10 6 6	1927 (4-7-0) Wash. Col. 0 South Carolina 0 North Carolina 7 Va. Poly 7 V.M.I. 6 W. & L. 13 Yale 30	7 0 7 27 33 0	West Md. 13 Virginia 6 Duke 38 Johns Hopkins 7 W. & L. 13 Florida 19 1934 (7-3-0) St. Johns 0
OF MARYLAND 1920 (7-2-0) 54 Randolph Macon 0 0 Rutgers 6 0 Princeton 35 14 Catholic U 0 27 Wash. Col. 0 7 Va. Poly 0 13 North Carolina 0	80 26 6 13 10 6 6 0	1927 (4-7-0) Wash. Col. 0 South Carolina 0 North Carolina 7 Va. Poly 7 V.M.I. 6 W. & L. 13 Yale 30 Virginia 21 Vanderbilt 39	7 0 7 27 33 0	West Md. 13 Virginia 6 Duke 38 Johns Hopkins 7 W. & L. 13 Florida 19 1934 (7-3-0) St. Johns 0 W. & L. 7 Navy 16
OF MARYLAND 1920 (7-2-0) 54 Randolph Macon 0 0 Rutgers 6 0 Princeton 35 14 Catholic U 0 27 Wash. Col. 0 7 Va. Poly 0 13 North Carolina 0 10 Syracuse 7	17 80 26 6 13 10 6 6 0 20	1927 (4-7-0) Wash. Col. 0 South Carolina 0 North Carolina 7 Va. Poly 7 V.M.I. 6 W. & L. 13 Yale 30 Virginia 21 Vanderbilt 39 Johns Hopkins 14	7 0 7 27 33 0	West Md. 13 Virginia 6 Duke 38 Johns Hopkins 7 W. & L. 13 Florida 19 1934 (7-3-0) St. Johns 0 W. & L. 7 Navy 16 Va. Poly 9
OF MARYLAND 1920 (7-2-0) 54 Randolph Macon 0 0 Rutgers 6 0 Princeton 35 14 Catholic U 0 27 Wash. Col. 0 7 Va. Poly 0 13 North Carolina 0	17 80 26 6 13 10 6 6 0 20	1927 (4-7-0) Wash. Col. 0 South Carolina 0 North Carolina 7 Va. Poly 7 V.M.I. 6 W. & L. 13 Yale 30 Virginia 21 Vanderbilt 39	7 0 7 27 33 0	West Md. 13 Virginia 6 Duke 38 Johns Hopkins 7 W. & L. 13 Florida 19 1934 (7-3-0) St. Johns 0 W. & L. 7 Navy 16

		_			
22	Virginia	0 6	Pennsylvania 55	19	South Carolina
	V.M.I	0 0	Georgetown 26	20	North Carolina 49
	Indiana	7 0	Rutgers 20		
14		_	-	0	Vanderbilt 34
6	Georgetown	U U	V.M.I 27	14	West Va
19	Johns Hopkins	0 6	W. & L 0		
13	soms repaire transcription				1949 (9-1-0)
	4005 (7.00)		4040 (7.00)	0.4	
	1935 (7-2-2)		1942 (7-2-0)	34	Va. Poly
39	St. Johns	6 34	Connecticut 0	33	Georgetown
/	Va. Poly	0 14	Lake NAS 0	7	Mich. State
0	North Carolina 3	3 2 7	Rutgers	14	N. C. State 6
			V.M.I 29		
	V.M.I				
20	Florida	6 51	West. Md 0	40	George Washington 14
		7 13	Florida 0	14	Boston U
14					
7	Indiana	3 0	Duke 42	47	West Va
0	W. & L		Virginia 12	12	Miami 0
			•	13	
12	Georgetown	6 32	W. & L 28		(Gator Bowl, Jan. 1, 1950)
		0		20	Missouri
	- 1		1943 (4-5-0)	20	W1330u11
22	West. Md	7 _	_		
		7	Curtis B. CG 13		1950 (7-2-1)
	1936 (6-5-0)	13	Wake Forest	7	Georgia 27
20	St. Johns	0 '19	Rich. AAB 6	35	Navy 21
6	Va. Poly	0 2	West. Va 6	34	Mich. State 7
		_			
0		4 0	Penn State 45	25	Georgetown 14
21	Virginia	0 43	Greenv. AAB 18	13	N. C. State 16
		0			
12	Richmond	0 0	Virginia	26	Duke 14
20	Syracuse	0 0	Bainbridge 46	23	George Washington 7
	Florida	7		7	North Carolina 7
6			V.M.I	7	
7	V.M.I	3		41	West Va 0
		7	1944 (1-7-1)		V.P.I
6	Coolgatation	_		US	Val ale 1
19	W. & L	6 0	HampSyd 12		
	West. Md	2 0	Wake Forest		1951 (10-0-0)
0	West. Mu	_		E4	
		6	West. Va 6	54	W. & L
		0	Mich. State 8	33	George Washington 6
	1937 (8-2-0)	. 6	and the second s	43	_
28	St. Johns	0 0	Florida	43	Georgia 7
	_	_ 7	Virginia	14	North Carolina
21	Pennsylvania 2	8		27	L.S.U 0
6	West. Md	0	Mich. State		
		1 19	Penn State	35	Missouri 0
3	Virginia	0 .	_	40	
13	Syracuse	0 °	V.M.I 6	40	Navy 21
	•			53	N. C. State 0
13	Florida	7	1945 (6-2-1)	54	West Va
q	V.M.I	7 60		54	
			Guilford Col 6		(Sugar Bowl, Jan. 1, 1952)
14	Penn State 2	21	Richmond 0	20	Tennessee
12	Georgetown	2		28	Tennessee
			Merch. M.A 6		
8	W. & L	0 13	V D I 01		4050 (7.0.0)
			Va. Polv		1952 17-2-01
			Va. Poly	40	1952 (7-2-0)
	1938 (2-7-0)	13	West Va	13	Missouri
	1938 (2-7-0)	13	West Va		Missouri
6	1938 (2-7-0) Richmond	13 9 14	West Va	13	Missouri
_	Richmond 1	13 9 14 33 38	West Va. 13 W. & M. 33 V.M.I. 0		Missouri 10 Auburn 7 Clemson 0
0	Richmond	13 9 14 33 38	West Va	13	Missouri
0	Richmond 1 Penn State 5 Syracuse 5	13 9 14 9 38 3 19	West Va. 13 W. & M. 33 V.M.I. 0 Virginia 13	13 28 37	Missouri 10 Auburn 7 Clemson 0 Georgia 0
0	Richmond 1 Penn State 5 Syracuse 5	13 9 14 33 38	West Va. 13 W. & M. 33 V.M.I. 0	13 28 37 38	Missouri 10 Auburn 7 Clemson 0 Georgia 0 Navy 7
0 0 14	Richmond 1 Penn State 5 Syracuse 5 West. Md.	13 9 14 33 38 33 19 8 19	West Va. 13 W. & M. 33 V.M.I. 0 Virginia 13	13 28 37 38	Missouri 10 Auburn 7 Clemson 0 Georgia 0
0 0 14 19	Richmond 1 Penn State 5 Syracuse 5 West. Md. 7 Virginia 2	13 9 14 33 38 33 19 8 19	West Va. 13 W. & M. 33 V.M.I. 0 Virginia 13 South Carolina 13	13 28 37 38 34	Missouri 10 Auburn 7 Clemson 0 Georgia 0 Navy 7 L.S.U. 6
0 0 14 19	Richmond 1 Penn State 5 Syracuse 5 West. Md. 7 Virginia 2	13 9 14 33 38 33 19 8 19	West Va. 13 W. & M. 33 V.M.I. 0 Virginia 13 South Carolina 13 1946 (3-6-0)	13 28 37 38 34 34	Missouri 10 Auburn 7 Clemson 0 Georgia 0 Navy 7 L.S.U. 6 Boston U. 7
0 0 14 19 14	Richmond 1 Penn State 3 Syracuse 5 West. Md. 7 Virginia 2 V.M.I. 4	13 9 14 9 38 33 19 8 19 17	West Va. 13 W. & M. 33 V.M.I. 0 Virginia 13 South Carolina 13 1946 (3-6-0)	13 28 37 38 34 34	Missouri 10 Auburn 7 Clemson 0 Georgia 0 Navy 7 L.S.U. 6
0 0 14 19 14 7	Richmond Penn State Syracuse West. Md. Virginia V.M.I. Florida	13 19 14 33 38 33 19 8 19 17 17	West Va. 13 W. & M. 33 V.M.I. 0 Virginia 13 South Carolina 13 1946 (3-6-0) Bainbridge 0	13 28 37 38 34 34 14	Missouri 10 Auburn 7 Clemson 0 Georgia 0 Navy 7 L.S.U. 6 Boston U. 7
0 0 14 19 14 7 7	Richmond Penn State Syracuse West. Md. Virginia V.M.I. Florida Georgetown	13 9 14 33 38 33 19 8 19 27 7 21 54 4 7	West Va. 13 W. & M. 33 V.M.I. 0 Virginia 13 South Carolina 13 1946 (3-6-0) Bainbridge 0 Richmond 37	13 28 37 38 34 34 14	Missouri 10 Auburn 7 Clemson 0 Georgia 0 Navy 7 L.S.U. 6 Boston U. 7 Mississippi 21
0 0 14 19 14 7 7	Richmond Penn State Syracuse West. Md. Virginia V.M.I. Florida Georgetown	13 9 14 33 38 33 19 8 19 27 7 21 54 4 7	West Va. 13 W. & M. 33 V.M.I. 0 Virginia 13 South Carolina 13 1946 (3-6-0) Bainbridge 0	13 28 37 38 34 34 14	Missouri 10 Auburn 7 Clemson 0 Georgia 0 Navy 7 L.S.U. 6 Boston U. 7 Mississippi 21
0 0 14 19 14 7 7	Richmond Penn State Syracuse West. Md. Virginia V.M.I. Florida	13 9 14 33 38 33 19 8 19 77 77 71 54 4 7 13 0	West Va. 13 W. & M. 33 V.M.I. 0 Virginia 13 South Carolina 13 1946 (3-6-0) Bainbridge 0 Richmond 37 North Carolina 33	13 28 37 38 34 34 14	Missouri 10 Auburn 7 Clemson 0 Georgia 0 Navy 7 L.S.U. 6 Boston U. 7 Mississippi 21 Alabama 27
0 0 14 19 14 7 7	Richmond Penn State Syracuse West. Md. Virginia V.M.I. Florida Georgetown	13 9 14 33 38 33 19 8 19 27 7 21 54 4 7	West Va. 13 W. & M. 33 V.M.I. 0 Virginia 13 South Carolina 13 1946 (3-6-0) Bainbridge 0 Richmond 37 North Carolina 33 Va. Poly 0	13 28 37 38 34 34 14	Missouri 10 Auburn 7 Clemson 0 Georgia 0 Navy 7 L.S.U. 6 Boston U. 7 Mississippi 21 Alabama 27
0 0 14 19 14 7 7	Richmond Penn State Syracuse West. Md. Virginia V.M.I. Florida Georgetown	13 9 14 33 38 33 19 8 19 77 77 71 54 4 7 13 0	West Va. 13 W. & M. 33 V.M.I. 0 Virginia 13 South Carolina 13 1946 (3-6-0) Bainbridge 0 Richmond 37 North Carolina 33 Va. Poly 0	13 28 37 38 34 34 14	Missouri 10 Auburn 7 Clemson 0 Georgia 0 Navy 7 L.S.U. 6 Boston U. 7 Mississippi 21 Alabama 27
0 0 14 19 14 7 7	Richmond	13 9 14 33 38 33 19 8 19 7 7 7 7 7 7 7 7 7 7 7 7 7 7 7 7 7 7 7	West Va. 13 W. & M. 33 V.M.I. 0 Virginia 13 South Carolina 13 1946 (3-6-0) Bainbridge 0 Richmond 37 North Carolina 33 Va. Poly 0 W. & M. 41	13 28 37 38 34 34 14	Missouri 10 Auburn 7 Clemson 0 Georgia 0 Navy 7 L.S.U. 6 Boston U. 7 Mississippi 21 Alabama 27 1953 (10-1-0) National Champions
0 0 14 19 14 7 7 19	Richmond	13 9 14 33 38 63 19 8 19 27 21 54 4 7 13 0 6 7	West Va. 13 W. & M. 33 V.M.I. 0 Virginia 13 South Carolina 13 1946 (3-6-0) Bainbridge 0 Richmond 37 North Carolina 33 Va. Poly 0 W. & M. 41 South Carolina 21	13 28 37 38 34 34 14 7	Missouri 10 Auburn 7 Clemson 0 Georgia 0 Navy 7 L.S.U. 6 Boston U. 7 Mississippi 21 Alabama 27 1953 (10-1-0) National Champions Co-Champions, ACC
0 0 14 19 14 7 7 19	Richmond	13 9 14 33 38 33 19 8 19 7 7 7 7 7 7 7 7 7 7 7 7 7 7 7 7 7 7 7	West Va. 13 W. & M. 33 V.M.I. 0 Virginia 13 South Carolina 13 1946 (3-6-0) Bainbridge 0 Richmond 37 North Carolina 33 Va. Poly 0 W. & M. 41 South Carolina 21 W. & L. 7	13 28 37 38 34 34 14	Missouri 10 Auburn 7 Clemson 0 Georgia 0 Navy 7 L.S.U. 6 Boston U. 7 Mississippi 21 Alabama 27 1953 (10-1-0) National Champions Co-Champions, ACC Missouri 6
0 0 14 19 14 7 7 19	Richmond Penn State Syracuse West. Md. Virginia V.M.I. Florida Georgetown W. & L. 1939 (2-7-0) HampSyd. West. Md.	13 9 14 33 38 33 19 8 19 27 21 54 4 7 13 0 6 7 0 17 0 24	West Va. 13 W. & M. 33 V.M.I. 0 Virginia 13 South Carolina 13 1946 (3-6-0) Bainbridge 0 Richmond 37 North Carolina 33 Va. Poly 0 W. & M. 41 South Carolina 21 W. & L. 7	13 28 37 38 34 34 14 7	Missouri 10 Auburn 7 Clemson 0 Georgia 0 Navy 7 L.S.U. 6 Boston U. 7 Mississippi 21 Alabama 27 1953 (10-1-0) National Champions Co-Champions, ACC Missouri 6
0 0 14 19 14 7 7 19 26 12 7	Richmond Penn State Syracuse West. Md. Virginia V.M.I. Florida Georgetown W. & L. 1939 (2-7-0) HampSyd. West. Md. Virginia	13 9 14 33 38 33 19 8 19 27 17 17 17 17 17 18 19 19 19 19 19 19 19 19 19 19 19 19 19	West Va. 13 W. & M. 33 V.M.I. 0 Virginia 13 South Carolina 13 1946 (3-6-0) Bainbridge 0 Richmond 37 North Carolina 33 Va. Poly 0 W. & M. 41 South Carolina 21 W. & L. 7 Mich, State 26	13 28 37 38 34 34 14 7	Missouri 10 Auburn 7 Clemson 0 Georgia 0 Navy 7 L.S.U. 6 Boston U. 7 Mississippi 21 Alabama 27 1953 (10-1-0) National Champions Co-Champions, ACC Missouri 6 W. & L. 0
0 0 14 19 14 7 7 19	Richmond Penn State Syracuse West. Md. Virginia V.M.I. Florida Georgetown W. & L. 1939 (2-7-0) HampSyd. West. Md. Virginia Rutgers	13 9 14 33 38 33 19 8 19 27 17 17 17 17 17 18 19 19 19 19 19 19 19 19 19 19 19 19 19	West Va. 13 W. & M. 33 V.M.I. 0 Virginia 13 South Carolina 13 1946 (3-6-0) Bainbridge 0 Richmond 37 North Carolina 33 Va. Poly 0 W. & M. 41 South Carolina 21 W. & L. 7	13 28 37 38 34 34 14 7	Missouri 10 Auburn 7 Clemson 0 Georgia 0 Navy 7 L.S.U. 6 Boston U. 7 Mississippi 21 Alabama 27 1953 (10-1-0) National Champions Co-Champions, ACC Missouri 6 W. & L. 0 Clemson 0
0 0 14 19 14 7 7 19 26 12 7	Richmond Penn State Syracuse West. Md. Virginia V.M.I. Florida Georgetown W. & L. 1939 (2-7-0) HampSyd. West. Md. Virginia Rutgers	13 9 14 33 38 33 19 8 19 27 17 17 17 17 17 18 19 19 19 19 19 19 19 19 19 19 19 19 19	West Va. 13 W. & M. 33 V.M.I. 0 Virginia 13 South Carolina 13 1946 (3-6-0) Bainbridge 0 Richmond 37 North Carolina 33 Va. Poly 0 W. & M. 41 South Carolina 21 W. & L. 7 Mich. State 26 N. C. State 28	13 28 37 38 34 34 14 7	Missouri 10 Auburn 7 Clemson 0 Georgia 0 Navy 7 L.S.U. 6 Boston U. 7 Mississippi 21 Alabama 27 1953 (10-1-0) National Champions Co-Champions, ACC Missouri 6 W. & L. 0
0 0 14 19 14 7 7 19 26 12 7 12 0	Richmond Penn State Syracuse West. Md. Virginia V.M.I. Florida Georgetown W. & L. 1939 (2-7-0) HampSyd. West. Md. Virginia Rutgers Florida	13 9 14 33 38 53 19 8 19 77 21 54 7 7 3 0 6 7 0 17 0 24 25 7	West Va. 13 W. & M. 33 V.M.I. 0 Virginia 13 South Carolina 13 1946 (3-6-0) Bainbridge 0 Richmond 37 North Carolina 33 Va. Poly 0 W. & M. 41 South Carolina 21 W. & L. 7 Mich. State 26 N. C. State 28	13 28 37 38 34 34 14 7	Missouri 10 Auburn 7 Clemson 0 Georgia 0 Navy 7 L.S.U. 6 Boston U. 7 Mississippi 21 Alabama 27 1953 (10-1-0) National Champions Co-Champions, ACC Missouri 6 W. & L. 0 Clemson 0 Georgia 13
0 0 14 19 14 7 7 19 26 12 7	Richmond Penn State Syracuse West. Md. Virginia V.M.I. Florida Georgetown W. & L. 1939 (2-7-0) HampSyd. West. Md. Virginia Rutgers Florida Georgetown	13 9 14 33 38 53 19 8 19 77 77 77 77 77 77 70 17 0 24 12 14 25 7	West Va. 13 W. & M. 33 V.M.I. 0 Virginia 13 South Carolina 13 1946 (3-6-0) Bainbridge 0 Richmond 37 North Carolina 33 Va. Poly 0 W. & M. 41 South Carolina 21 W. & L. 7 Mich. State 26 N. C. State 28 1947 (7-2-2)	13 28 37 38 34 34 14 7	Missouri 10 Auburn 7 Clemson 0 Georgia 0 Navy 7 L.S.U. 6 Boston U. 7 Mississippi 21 Alabama 27 1953 (10-1-0) National Champions Co-Champions, ACC Missouri 6 W. & L. 0 Clemson 0 Georgia 13 North Carolina 0
0 0 14 19 14 7 7 19 26 12 7 12 0	Richmond Penn State Syracuse West. Md. Virginia V.M.I. Florida Georgetown W. & L. 1939 (2-7-0) HampSyd. West. Md. Virginia Rutgers Florida Georgetown	13 9 14 33 38 53 19 8 19 77 77 77 77 77 77 70 17 0 24 12 14 25 7	West Va. 13 W. & M. 33 V.M.I. 0 Virginia 13 South Carolina 13 1946 (3-6-0) Bainbridge 0 Richmond 37 North Carolina 33 Va. Poly 0 W. & M. 41 South Carolina 21 W. & L. 7 Mich. State 26 N. C. State 28 1947 (7-2-2) South Carolina 13	13 28 37 38 34 34 14 7	Missouri 10 Auburn 7 Clemson 0 Georgia 0 Navy 7 L.S.U. 6 Boston U. 7 Mississippi 21 Alabama 27 1953 (10-1-0) National Champions Co-Champions, ACC Missouri 6 W. & L. 0 Clemson 0 Georgia 13
0 0 14 19 14 7 7 19 26 12 7 12 0 0	Richmond Penn State Syracuse West. Md. Virginia V.M.I. Florida Georgetown W. & L. 1939 (2-7-0) HampSyd. West. Md. Virginia Rutgers Florida Georgetown Penn State	13 9 14 33 38 63 19 8 19 77 77 77 77 77 77 70 17 0 17 0 24 12 14 25 7	West Va. 13 W. & M. 33 V.M.I. 0 Virginia 13 South Carolina 13 1946 (3-6-0) Bainbridge 0 Richmond 37 North Carolina 33 Va. Poly 0 W. & M. 41 South Carolina 21 W. & L. 7 Mich. State 26 N. C. State 28 1947 (7-2-2) South Carolina 13	13 28 37 38 34 34 14 7	Missouri 10 Auburn 7 Clemson 0 Georgia 0 Navy 7 L.S.U. 6 Boston U. 7 Mississippi 21 Alabama 27 1953 (10-1-0) National Champions Co-Champions Co-Champions, ACC 6 W. & L. 0 Clemson 0 Georgia 13 North Carolina 0 Miami (Fla.) 0
0 0 14 19 14 7 7 19 26 12 7 12 0 0	Richmond Penn State Syracuse West. Md. Virginia V.M.I. Florida Georgetown W. & L. 1939 (2-7-0) HampSyd. West. Md. Virginia Rutgers Florida Georgetown Rutgers Florida Georgetown Penn State V.M.I.	13 9 14 33 38 33 19 8 19 27 4 7 17 17 17 17 17 17 17 17 17 17 17 17 19 10 11 17 17 17 17 19 10 10 10 10 10 10 10 10 10 10 10 10 10	West Va. 13 W. & M. 33 V.M.I. 0 Virginia 13 South Carolina 13 1946 (3-6-0) Bainbridge 0 Richmond 37 North Carolina 33 Va. Poly 0 W. & M. 41 South Carolina 21 W. & L. 7 Mich. State 26 N. C. State 28 1947 (7-2-2) South Carolina 13 Delaware 19	13 28 37 38 34 34 14 7 20 52 20 40 26 30 24	Missouri 10 Auburn 7 Clemson 0 Georgia 0 Navy 7 L.S.U. 6 Boston U. 7 Mississispi 21 Alabama 27 1953 (10-1-0) National Champions Co-Champions Co-Champions, ACC Missouri W. & L. 0 Clemson 0 Georgia 13 North Carolina 0 Miami (Fla.) 0 South Carolina 6
0 0 14 19 14 7 7 19 26 12 7 12 0 0	Richmond Penn State Syracuse West. Md. Virginia V.M.I. Florida Georgetown W. & L. 1939 (2-7-0) HampSyd. West. Md. Virginia Rutgers Florida Georgetown Penn State	13 9 14 33 38 33 19 8 19 27 4 7 17 17 17 17 17 17 17 17 17 17 17 17 19 10 11 17 17 17 17 19 10 10 10 10 10 10 10 10 10 10 10 10 10	West Va. 13 W. & M. 33 V.M.I. 0 Virginia 13 South Carolina 13 1946 (3-6-0) Bainbridge 0 Richmond 37 North Carolina 33 Va. Poly 0 W. & M. 41 South Carolina 21 W. & L. 7 Mich. State 26 N. C. State 28 1947 (7-2-2) South Carolina 13 Delaware 19 Richmond 6	13 28 37 38 34 34 14 7	Missouri 10 Auburn 7 Clemson 0 Georgia 0 Navy 7 L.S.U. 6 Boston U. 7 Mississippi 21 Alabama 27 1953 (10-1-0) National Champions Co-Champions Co-Champions, ACC 6 W. & L. 0 Clemson 0 Georgia 13 North Carolina 0 Miami (Fla.) 0
0 0 14 19 14 7 7 19 26 12 7 12 0 0	Richmond Penn State Syracuse West. Md. Virginia V.M.I. Florida Georgetown W. & L. 1939 (2-7-0) HampSyd. West. Md. Virginia Rutgers Florida Georgetown Rutgers Florida Georgetown Penn State V.M.I.	13 9 14 33 38 33 19 8 19 27 4 7 17 17 17 17 17 17 17 17 17 17 17 17 19 10 11 17 17 17 17 19 10 10 10 10 10 10 10 10 10 10 10 10 10	West Va. 13 W. & M. 33 V.M.I. 0 Virginia 13 South Carolina 13 1946 (3-6-0) Bainbridge 0 Richmond 37 North Carolina 33 Va. Poly 0 W. & M. 41 South Carolina 21 W. & L. 7 Mich. State 26 N. C. State 28 1947 (7-2-2) South Carolina 13 Delaware 19 Richmond 6	13 28 37 38 34 34 14 7 20 52 20 40 26 30 24 27	Missouri 10 Auburn 7 Clemson 0 Georgia 0 Navy 7 L.S.U. 6 Boston U. 7 Mississippi 21 Alabama 27 1953 (10-1-0) National Champions Co-Champions Co-Champions, ACC Missouri W. & L. 0 Clemson 0 Georgia 13 North Carolina 0 Miami (Fla.) 0 South Carolina 6 George Washington 6
0 0 14 19 14 7 7 19 26 12 7 12 0 0	Richmond Penn State Syracuse West. Md. Virginia V.M.I. Florida Georgetown W. & L. 1939 (2-7-0) HampSyd. West. Md. Virginia Rutgers Florida Georgetown Penn State V.M.I. Syracuse	13 9 14 33 38 33 19 8 19 27 27 21 54 4 7 13 0 6 7 0 17 0 24 12 14 25 7 14 20 19 13 43 10 18	West Va. 13 W. & M. 33 V.M.I. 0 Virginia 13 South Carolina 13 1946 (3-6-0) Bainbridge 0 Richmond 37 North Carolina 33 Va. Poly 0 W. & M. 41 South Carolina 21 W. & L. 7 Mich. State 26 N. C. State 28 1947 (7-2-2) South Carolina 13 Delaware 19 Richmond 6 Duke 19	13 28 37 38 34 34 14 7 20 52 20 40 26 30 24 27 38	Missouri 10 Auburn 7 Clemson 0 Georgia 0 Navy 7 L.S.U. 6 Boston U. 7 Mississippi 21 Alabama 27 1953 (10-1-0) National Champions Co-Champions Co-Champions, ACC 6 Missouri 6 W. & L. 0 Clemson 0 Georgia 13 North Carolina 0 Miami (Fla.) 0 South Carolina 6 George Washington 6 Mississippi 0
0 0 14 19 14 7 7 19 26 12 7 12 0 0	Richmond Penn State Syracuse West. Md. Virginia V.M.I. Florida Georgetown W. & L. 1939 (2-7-0) HampSyd. West. Md. Virginia Rutgers Florida Georgetown Penn State V.M.I. Syracuse	13 9 14 33 38 53 19 8 19 77 77 71 54 74 7 13 0 6 7 7 0 17 0 24 12 14 25 7 14 20 19 13 43 10 18	West Va. 13 W. & M. 33 V.M.I. 0 Virginia 13 South Carolina 13 1946 (3-6-0) Bainbridge 0 Richmond 37 North Carolina 33 Va. Poly 0 W. & M. 41 South Carolina 21 W. & L. 7 Mich. State 26 N. C. State 28 1947 (7-2-2) South Carolina 13 Delaware 19 Richmond 6 Duke 19 Va. Poly 19	13 28 37 38 34 34 14 7 20 52 20 40 26 30 24 27 38 21	Missouri 10 Auburn 7 Clemson 0 Georgia 0 Navy 7 L.S.U. 6 Boston U. 7 Mississippi 21 Alabama 27 1953 (10-1-0) National Champions Co-Champions Co-Champions, ACC C Missouri 6 W. & L. 0 Clemson 0 Georgia 13 North Carolina 0 Miami (Fla.) 0 South Carolina 6 George Washington 6 Mississippi 0 Alabama 0
0 0 14 19 14 7 7 19 26 12 7 12 0 0 0	Richmond Penn State Syracuse West. Md. Virginia V.M.I. Florida Georgetown W. & L. 1939 (2-7-0) HampSyd. West. Md. Virginia Rutgers Florida Georgetown Penn State V.M.I. Syracuse	13 9 14 33 38 53 19 8 19 77 77 71 54 74 7 13 0 6 7 7 0 17 0 24 12 14 25 7 14 20 19 13 43 10 18	West Va. 13 W. & M. 33 V.M.I. 0 Virginia 13 South Carolina 13 1946 (3-6-0) Bainbridge 0 Richmond 37 North Carolina 33 Va. Poly 0 W. & M. 41 South Carolina 21 W. & L. 7 Mich. State 26 N. C. State 28 1947 (7-2-2) South Carolina 13 Delaware 19 Richmond 6 Duke 19	13 28 37 38 34 34 14 7 20 52 20 40 26 30 24 27 38 21	Missouri 10 Auburn 7 Clemson 0 Georgia 0 Navy 7 L.S.U. 6 Boston U. 7 Mississippi 21 Alabama 27 1953 (10-1-0) National Champions Co-Champions Co-Champions, ACC C Missouri 6 W. & L. 0 Clemson 0 Georgia 13 North Carolina 0 Miami (Fla.) 0 South Carolina 6 George Washington 6 Mississippi 0 Alabama 0
0 0 14 19 14 7 7 7 19 26 12 7 7 12 0 0 0 7	Richmond Penn State Syracuse West. Md. Virginia V.M.I. Florida Georgetown W. & L. 1939 (2-7-0) HampSyd. West. Md. Virginia Rutgers Florida Georgetown Penn State V.M.I. Syracuse 1940 (2-6-1) HampSyd.	13 9 14 33 38 53 19 8 19 77 77 77 70 17 0 17 0 24 12 19 12 19 13 43 10 18 7 7	West Va. 13 W. & M. 33 V.M.I. 0 Virginia 13 South Carolina 13 1946 (3-6-0) Bainbridge 0 Richmond 37 North Carolina 33 Va. Poly 0 W. & M. 41 South Carolina 21 W. & L. 7 Mich. State 26 N. C. State 28 1947 (7-2-2) South Carolina 13 Delaware 19 Richmond 6 Duke 19 Va. Poly 19 West Va. 0	13 28 37 38 34 34 14 7 20 52 20 40 26 30 24 27 38 21	Missouri 10 Auburn 7 Clemson 0 Georgia 0 Navy 7 L.S.U. 6 Boston U. 7 Mississippi 21 Alabama 27 1953 (10-1-0) National Champions Co-Champions Co-Champions, ACC C Missouri 6 W. & L. 0 Clemson 0 Georgia 13 North Carolina 0 Miami (Fla.) 0 South Carolina 6 George Washington 6 Mississippi 0 Alabama 0 Oklahoma 7
0 0 14 19 14 7 7 19 26 12 7 12 0 0 0	Richmond Penn State Syracuse West. Md. Virginia V.M.I. Florida Georgetown W. & L. 1939 (2-7-0) HampSyd. West. Md. Virginia Rutgers Florida Georgetown Penn State V.M.I. Syracuse 1940 (2-6-1) HampSyd.	13 9 14 33 8 19 8 19 17 17 17 17 17 17 18 19 19 10 11 12 14 17 19 10 10 10 11 11 12 13 14 15 16 17 17 17 18 19 19 19 19 19 19 19 19 19 19	West Va. 13 W. & M. 33 V.M.I. 0 Virginia 13 South Carolina 13 1946 (3-6-0) Bainbridge 0 Richmond 37 North Carolina 33 Va. Poly 0 W. & M. 41 South Carolina 21 W. & L. 7 Mich. State 26 N. C. State 28 1947 (7-2-2) South Carolina 13 Delaware 19 Richmond 6 Duke 19 Va. Poly 19 West Va. 0 Duquesne 0	13 28 37 38 34 34 14 7 20 52 20 40 26 30 24 27 38 21	Missouri 10 Auburn 7 Clemson 0 Georgia 0 Navy 7 L.S.U. 6 Boston U. 7 Mississippi 21 Alabama 27 1953 (10-1-0) National Champions Co-Champions Co-Champions, ACC C Missouri 6 W. & L. 0 Clemson 0 Georgia 13 North Carolina 0 Miami (Fla.) 0 South Carolina 6 George Washington 6 Mississippi 0 Alabama 0
0 0 14 19 14 7 7 7 19 26 12 7 7 12 0 0 0 7	Richmond Penn State Syracuse West. Md. Virginia V.M.I. Florida Georgetown W. & L. 1939 (2-7-0) HampSyd. West. Md. Virginia Rutgers Florida Georgetown Penn State V.M.I. Syracuse 1940 (2-6-1) HampSyd.	13 9 14 33 8 19 8 19 17 17 17 17 17 17 18 19 19 10 11 12 14 17 19 10 10 10 11 11 12 13 14 15 16 17 17 17 18 19 19 19 19 19 19 19 19 19 19	West Va. 13 W. & M. 33 V.M.I. 0 Virginia 13 South Carolina 13 1946 (3-6-0) Bainbridge 0 Richmond 37 North Carolina 33 Va. Poly 0 W. & M. 41 South Carolina 21 W. & L. 7 Mich. State 26 N. C. State 28 1947 (7-2-2) South Carolina 13 Delaware 19 Richmond 6 Duke 19 Va. Poly 19 West Va. 0 Duquesne 0 North Carolina 19	13 28 37 38 34 34 14 7 20 52 20 40 26 30 24 27 38 21	Missouri 10 Auburn 7 Clemson 0 Georgia 0 Navy 7 L.S.U. 6 Boston U. 7 Mississippi 21 Alabama 27 1953 (10-1-0) National Champions Co-Champions Co-Champions, ACC C Missouri 6 W. & L. 0 Clemson 0 Georgia 13 North Carolina 0 Miami (Fla.) 0 South Carolina 6 George Washington 6 Mississippi 0 Alabama 0 Oklahoma 7
0 0 14 19 14 7 7 19 26 12 7 12 0 0 0 7	Richmond Penn State Syracuse West. Md. Virginia V.M.I. Florida Georgetown W. & L. 1939 (2-7-0) HampSyd. West. Md. Virginia Rutgers Florida Georgetown Penn State V.M.I. Syracuse 1940 (2-6-1) HampSyd. Pennsylvania Virginia	13 9 14 33 8 19 8 19 17 17 17 17 17 17 18 19 19 10 10 11 12 14 17 19 10 10 10 10 10 10 10 10 10 10	West Va. 13 W. & M. 33 V.M.I. 0 Virginia 13 South Carolina 13 1946 (3-6-0) Bainbridge 0 Richmond 37 North Carolina 33 Va. Poly 0 W. & M. 41 South Carolina 21 W. & L. 7 Mich. State 26 N. C. State 28 1947 (7-2-2) South Carolina 13 Delaware 19 Richmond 6 Duke 19 Va. Poly 19 West Va. 0 Duquesne 0 North Carolina 19	13 28 37 38 34 34 14 7 20 52 20 40 26 30 24 27 38 21	Missouri 10 Auburn 7 Clemson 0 Georgia 0 Navy 7 L.S.U. 6 Boston U. 7 Mississippi 21 Alabama 27 1953 (10-1-0) National Champions Co-Champions Co-Champions, ACC C Missouri 6 W. & L. 0 Clemson 0 Georgia 13 North Carolina 0 Miami (Fla.) 0 South Carolina 6 George Washington 6 Mississippi 0 Alabama 0 Oklahoma 7 * (Orange Bowl)
0 0 14 19 14 7 7 19 26 12 7 12 0 0 0 7	Richmond Penn State Syracuse West. Md. Virginia V.M.I. Florida Georgetown W. & L. 1939 (2-7-0) HampSyd. West. Md. Virginia Rutgers Florida Georgetown Penn State V.M.I. Syracuse 1940 (2-6-1) HampSyd. Pennsylvania Virginia Florida	13 9 14 33 38 39 8 19 8 17 17 17 17 17 18 19 19 10 11 12 14 12 14 12 14 12 14 12 14 12 14 17 18 19 19 19 19 19 19 19 19 19 19	West Va. 13 W. & M. 33 V.M.I. 0 Virginia 13 South Carolina 13 1946 (3-6-0) Bainbridge 0 Richmond 37 North Carolina 33 Va. Poly 0 W. & M. 41 South Carolina 21 W. & L. 7 Mich. State 26 N. C. State 28 1947 (7-2-2) South Carolina 13 Delaware 19 Richmond 6 Duke 19 Va. Poly 19 West Va. 0 Duquesne 0 North Carolina 19 Vanderbilt 6	13 28 37 38 34 34 14 7 20 52 20 40 26 30 24 27 38 21	Missouri 10 Auburn 7 Clemson 0 Georgia 0 Navy 7 L.S.U. 6 Boston U. 7 Mississippi 21 Alabama 27 1953 (10-1-0) National Champions Co-Champions Co-Champions, ACC C Missouri 6 W. & L. 0 Clemson 0 Georgia 13 North Carolina 0 Miami (Fla.) 0 South Carolina 6 George Washington 6 Mississippi 0 Alabama 0 Oklahoma 7
0 0 14 19 14 7 7 19 26 12 7 12 0 0 0 7	Richmond Penn State Syracuse West. Md. Virginia V.M.I. Florida Georgetown W. & L. 1939 (2-7-0) HampSyd. West. Md. Virginia Rutgers Florida Georgetown Penn State V.M.I. Syracuse 1940 (2-6-1) HampSyd. Pennsylvania Virginia	13 9 14 33 38 39 8 19 8 17 17 17 17 17 18 19 19 10 11 12 14 12 14 12 14 12 14 12 14 12 14 17 18 19 19 19 19 19 19 19 19 19 19	West Va. 13 W. & M. 33 V.M.I. 0 Virginia 13 South Carolina 13 1946 (3-6-0) Bainbridge 0 Richmond 37 North Carolina 33 Va. Poly 0 W. & M. 41 South Carolina 21 W. & L. 7 Mich. State 26 N. C. State 28 1947 (7-2-2) South Carolina 13 Delaware 19 Richmond 6 Duke 19 Va. Poly 19 West Va. 0 Duquesne 0 North Carolina 19 Vanderbilt 6 N. C. State 0	13 28 37 38 34 34 14 7 20 52 20 40 26 30 24 27 38 21 *0	Missouri 10 Auburn 7 Clemson 0 Georgia 0 Navy 7 L.S.U 6 Boston U 7 Mississippi 21 Alabama 27 1953 (10-1-0) National Champions Co-Champions, ACC Missouri 6 W. & L 0 Clemson 0 Georgia 13 North Carolina 0 Miami (Fla.) 0 South Carolina 6 George Washington 6 Mississippi 0 Alabama 0 Oklahoma 7 *(Orange Bowl)
0 0 14 19 14 7 7 19 26 12 7 12 0 0 0 0 7	Richmond Penn State Syracuse West. Md. Virginia V.M.I. Florida Georgetown W. & L. 1939 (2-7-0) HampSyd. West. Md. Virginia Rutgers Florida Georgetown Penn State V.M.I. Syracuse 1940 (2-6-1) HampSyd. Pennsylvania Virginia Florida West. Md.	13 9 14 33 18 38 38 39 8 19 8 7 17 17 17 17 17 18 19 19 10 10 11 12 14 17 18 19 19 19 19 19 19 19 19 19 19	West Va. 13 W. & M. 33 V.M.I. 0 Virginia 13 South Carolina 13 1946 (3-6-0) Bainbridge 0 Richmond 37 North Carolina 33 Va. Poly 0 W. & M. 41 South Carolina 21 W. & L. 7 Mich. State 26 N. C. State 28 1947 (7-2-2) South Carolina 13 Delaware 19 Richmond 6 Duke 19 Va. Poly 19 West Va. 0 Duquesne 0 North Carolina 19 Vanderbilt 6 N. C. State 0	13 28 37 38 34 34 14 7 20 52 20 40 26 30 24 27 38 21 *0	Missouri 10 Auburn 7 Clemson 0 Georgia 0 Navy 7 L.S.U. 6 Boston U. 7 Mississippi 21 Alabama 27 1953 (10-1-0) National Champions Co-Champions, ACC Missouri 6 W. & L. 0 Clemson 0 Georgia 13 North Carolina 0 Miami (Fla.) 0 South Carolina 6 George Washington 6 Mississippi 0 Alabama 0 Oklahoma 7 *(Orange Bowl)
0 0 14 19 14 7 7 19 26 12 7 12 0 0 0 0 7	Richmond Penn State Syracuse West. Md. Virginia V.M.I. Florida Georgetown W. & L. 1939 (2-7-0) HampSyd. West. Md. Virginia Rutgers Florida Georgetown Penn State V.M.I. Syracuse 1940 (2-6-1) HampSyd. Pennsylvania Virginia Florida West. Md. Georgetown	13 9 14 33 19 8 19 8 19 17 17 17 17 13 10 14 17 18 19 10 11 12 14 15 16 17 18 19 19 19 19 19 19 19 19 19 19	West Va. 13 W. & M. 33 V.M.I. 0 Virginia 13 South Carolina 13 1946 (3-6-0) Bainbridge 0 Richmond 37 North Carolina 33 Va. Poly 0 W. & M. 41 South Carolina 21 W. & L. 7 Mich. State 26 N. C. State 28 1947 (7-2-2) South Carolina 13 Delaware 19 Richmond 6 Duke 19 Va. Poly 19 West Va. 0 Duquesne 0 North Carolina 19 Vanderbilt 6 N. C. State 0 (Gator Bowl, Jan. 1, 1948)	13 28 37 38 34 34 14 7 20 52 20 40 26 30 24 27 38 21 *0	Missouri 10 Auburn 7 Clemson 0 Georgia 0 Navy 7 L.S.U 6 Boston U 7 Mississippi 21 Alabama 27 1953 (10-1-0) National Champions Co-Champions, ACC Missouri 6 W. & L 0 Clemson 0 Georgia 13 North Carolina 0 Miami (Fla.) 0 South Carolina 6 George Washington 6 Mississippi 0 Alabama 0 Oklahoma 7 *(Orange Bowl)
0 0 14 19 14 7 7 19 26 12 7 12 0 0 0 0 7	Richmond Penn State Syracuse West. Md. Virginia V.M.I. Florida Georgetown W. & L. 1939 (2-7-0) HampSyd. West. Md. Virginia Rutgers Florida Georgetown Penn State V.M.I. Syracuse 1940 (2-6-1) HampSyd. Pennsylvania Virginia Florida West. Md.	13 9 14 33 19 8 19 8 19 17 17 17 17 13 10 14 17 18 19 10 11 12 14 15 16 17 18 19 19 19 19 19 19 19 19 19 19	West Va. 13 W. & M. 33 V.M.I. 0 Virginia 13 South Carolina 13 1946 (3-6-0) Bainbridge 0 Richmond 37 North Carolina 33 Va. Poly 0 W. & M. 41 South Carolina 21 W. & L. 7 Mich. State 26 N. C. State 28 1947 (7-2-2) South Carolina 13 Delaware 19 Richmond 6 Duke 19 Va. Poly 19 West Va. 0 Duquesne 0 North Carolina 19 Vanderbilt 6 N. C. State 0	13 28 37 38 34 34 7 20 52 20 40 26 30 24 27 38 21 *0	Missouri 10 Auburn 7 Clemson 0 Georgia 0 Navy 7 L.S.U. 6 Boston U. 7 Mississippi 21 Alabama 27 1953 (10-1-0) National Champions Co-Champions, ACC Missouri 6 W. & L. 0 Clemson 0 Georgia 13 North Carolina 0 Miami (Fla.) 0 South Carolina 6 George Washington 6 Mississippi 0 Alabama 0 Oklahoma 7 *(Orange Bowl) 1954 (7-2-1) Kentucky 0 U.C.L.A. 12
0 0 14 19 14 7 7 7 19 26 12 7 12 0 0 0 7 7	Richmond Penn State Syracuse West. Md. Virginia V.M.I. Florida Georgetown W. & L. 1939 (2-7-0) HampSyd. West. Md. Virginia Rutgers Florida Georgetown Penn State V.M.I. Syracuse 1940 (2-6-1) HampSyd. Pennsylvania Virginia Florida West. Md. Georgetown Penn State V.M.I. Syracuse	13 9 14 33 8 19 8 17 17 17 17 17 17 17 17 17 17	West Va. 13 W. & M. 33 V.M.I. 0 Virginia 13 South Carolina 13 1946 (3-6-0) Bainbridge 0 Richmond 37 North Carolina 33 Va. Poly 0 W. & M. 41 South Carolina 21 W. & L. 7 Mich. State 26 N. C. State 28 1947 (7-2-2) South Carolina 13 Delaware 19 Richmond 6 Duke 19 Va. Poly 19 West Va. 0 Duquesne 0 North Carolina 19 Vanderbilt 6 N. C. State 0 (Gator Bowl, Jan. 1, 1948) 20	13 28 37 38 34 34 14 7 20 52 20 40 40 26 30 24 27 38 21 *0	Missouri 10 Auburn 7 Clemson 0 Georgia 0 Navy 7 L.S.U. 6 Boston U. 7 Mississippi 21 Alabama 27 1953 (10-1-0) National Champions Co-Champions, ACC Missouri 6 W. & L. 0 Clemson 0 Georgia 13 North Carolina 0 Miami (Fla.) 0 South Carolina 6 George Washington 6 Mississippi 0 Alabama 0 Oklahoma 7 * (Orange Bowl) 1954 (7-2-1) Kentucky 0 U.C.L.A. 12 Wake Forest 13
0 0 14 19 14 7 7 19 26 12 7 7 12 0 0 0 0 7	Richmond Penn State Syracuse West. Md. Virginia V.M.I. Florida Georgetown W. & L. 1939 (2-7-0) HampSyd. West. Md. Virginia Rutgers Florida Georgetown Penn State V.M.I. Syracuse 1940 (2-6-1) HampSyd. Pennsylvania Virginia Florida West. Md. Georgetown Penn State V.M.I. Syracuse	13 9 14 33 8 19 8 17 17 17 17 17 17 17 17 17 17	West Va. 13 W. & M. 33 V.M.I. 0 Virginia 13 South Carolina 13 1946 (3-6-0) Bainbridge 0 Richmond 37 North Carolina 33 Va. Poly 0 W. & M. 41 South Carolina 21 W. & L. 7 Mich. State 26 N. C. State 28 1947 (7-2-2) South Carolina 13 Delaware 19 Richmond 6 Duke 19 Va. Poly 19 West Va. 0 Duquesne 0 North Carolina 19 Vanderbilt 6 N. C. State 0 (Gator Bowl, Jan. 1, 1948)	13 28 37 38 34 34 14 7 20 52 20 40 26 30 24 27 38 21 *0	Missouri 10 Auburn 7 Clemson 0 Georgia 0 Navy 7 L.S.U 6 Boston U 7 Mississippi 21 Alabama 27 1953 (10-1-0) National Champions Co-Champions, ACC Missouri 6 W. & L 0 Clemson 0 Georgia 13 North Carolina 0 Miami (Fla.) 0 South Carolina 6 George Washington 6 George Washington 6 Mississippi 0 Alabama 0 Oklahoma 7 *(Orange Bowl) 1954 (7-2-1) Kentucky 0 U.C.L.A 12 Wake Forest 13 North Carolina 0 U.C.L.A 12 Wake Forest 13 North Carolina 0
0 0 14 19 14 7 7 7 19 26 12 7 12 0 0 0 7 7	Richmond Penn State Syracuse West. Md. Virginia V.M.I. Florida Georgetown W. & L. 1939 (2-7-0) HampSyd. West. Md. Virginia Rutgers Florida Georgetown Penn State V.M.I. Syracuse 1940 (2-6-1) HampSyd. Pennsylvania Virginia Florida West. Md. Georgetown Pennsylvania Virginia Florida West. Md. Georgetown Viminia Florida Rutgers Florida Georgetown Penn State V.M.I. Syracuse	13 9 14 33 18 38 19 8 17 17 17 17 17 17 17 17 17 18 19 19 10 10 11 12 14 17 17 18 19 19 19 19 19 19 19 19 19 19	West Va. 13 W. & M. 33 V.M.I. 0 Virginia 13 South Carolina 13 1946 (3-6-0) Bainbridge 0 Richmond 37 North Carolina 33 Va. Poly 0 W. & M. 41 South Carolina 21 W. & L. 7 Mich. State 26 N. C. State 28 1947 (7-2-2) South Carolina 13 Delaware 19 Richmond 6 Duke 19 Va. Poly 19 West Va. 0 Duquesne 0 North Carolina 19 Vanderbilt 6 N. C. State 0 (Gator Bowl, Jan. 1, 1948) 0 Georgia 20	13 28 37 38 34 34 14 7 20 52 20 40 40 26 30 24 27 38 21 *0 7	Missouri 10 Auburn 7 Clemson 0 Georgia 0 Navy 7 L.S.U 6 Boston U 7 Mississippi 21 Alabama 27 1953 (10-1-0) National Champions Co-Champions, ACC Missouri 6 W. & L 0 Clemson 0 Georgia 13 North Carolina 0 Miami (Fla.) 0 South Carolina 6 George Washington 6 George Washington 6 Mississippi 0 Alabama 0 Oklahoma 7 *(Orange Bowl) 1954 (7-2-1) Kentucky 0 U.C.L.A 12 Wake Forest 13 North Carolina 0 U.C.L.A 12 Wake Forest 13 North Carolina 0
0 0 14 19 14 7 7 19 26 12 7 7 12 0 0 0 0 7	Richmond Penn State Syracuse West. Md. Virginia V.M.I. Florida Georgetown W. & L. 1939 (2-7-0) HampSyd. West. Md. Virginia Rutgers Florida Georgetown Penn State V.M.I. Syracuse 1940 (2-6-1) HampSyd. Pennsylvania Virginia Florida West. Md. Georgetown Virginia Rutgers Roman Rutgers Florida Georgetown Penn State V.M.I. Syracuse	13 9 14 33 8 19 8 17 17 17 17 17 17 17 17 17 17	West Va. 13 W. & M. 33 V.M.I. 0 Virginia 13 South Carolina 13 1946 (3-6-0) Bainbridge 0 Richmond 37 North Carolina 33 Va. Poly 0 W. & M. 41 South Carolina 21 W. & L. 7 Mich. State 26 N. C. State 28 1947 (7-2-2) South Carolina 13 Delaware 19 Richmond 6 Duke 19 Va. Poly 19 West Va. 0 Duquesne 0 North Carolina 19 Vanderbilt 6 N. C. State 0 (Gator Bowl, Jan. 1, 1948) 19 Georgia 20 1948 (6-4-0) Richmond 0	13 28 37 38 34 34 14 7 20 52 20 40 26 27 38 21 *0 7 13 33 7	Missouri 10 Auburn 7 Clemson 0 Georgia 0 Navy 7 L.S.U. 6 Boston U. 7 Mississippi 21 Alabama 27 1953 (10-1-0) National Champions Co-Champions Co-Champions, ACC C Missouri 6 W. & L. 0 Clemson 0 Georgia 13 North Carolina 0 George Washington 6 Mississippi 0 Alabama 0 Oklahoma 7 * (Orange Bowl) 1954 (7-2-1) Kentucky 0 U.C.L.A 12 Wake Forest 13 North Carolina 0 Miami (Fla.) 9
0 0 14 19 14 7 7 19 26 12 7 7 12 0 0 0 0 7	Richmond Penn State Syracuse West. Md. Virginia V.M.I. Florida Georgetown W. & L. 1939 (2-7-0) HampSyd. West. Md. Virginia Rutgers Florida Georgetown Penn State V.M.I. Syracuse 1940 (2-6-1) HampSyd. Pennsylvania Virginia Florida West. Md. Georgetown Virginia Rutgers Roman Rutgers Florida Georgetown Penn State V.M.I. Syracuse	13 9 38 38 39 8 19 8 17 17 17 17 17 17 18 19 10 11 12 12 13 14 16 17 17 17 17 18 19 19 19 19 19 19 19 19 19 19	West Va. 13 W. & M. 33 V.M.I. 0 Virginia 13 South Carolina 13 1946 (3-6-0) Bainbridge 0 Richmond 37 North Carolina 33 Va. Poly 0 W. & M. 41 South Carolina 21 W. & L. 7 Mich. State 26 N. C. State 28 1947 (7-2-2) South Carolina 13 Delaware 19 Richmond 6 Duke 19 Va. Poly 19 West Va. 0 Duquesne 0 North Carolina 19 Vanderbilt 6 N. C. State 0 (Gator Bowl, Jan. 1, 1948) 19 Georgia 20 1948 (6-4-0) Richmond 0	13 28 37 38 34 34 14 7 20 52 20 40 40 26 30 24 27 38 21 *0 7	Missouri 10 Auburn 7 Clemson 0 Georgia 0 Navy 7 L.S.U 6 Boston U 7 Mississippi 21 Alabama 27 1953 (10-1-0) National Champions Co-Champions, ACC Missouri 6 W. & L 0 Clemson 0 Georgia 13 North Carolina 0 Miami (Fla.) 0 South Carolina 6 George Washington 6 George Washington 6 Mississippi 0 Alabama 0 Oklahoma 7 *(Orange Bowl) 1954 (7-2-1) Kentucky 0 U.C.L.A 12 Wake Forest 13 North Carolina 0 U.C.L.A 12 Wake Forest 13 North Carolina 0
0 0 14 19 14 7 7 19 26 12 7 12 0 0 0 7 6 0 6 0 6 0 0 14 7 7	Richmond Penn State Syracuse West. Md. Virginia V.M.I. Florida Georgetown W. & L. 1939 (2-7-0) HampSyd. West. Md. Virginia Rutgers Florida Georgetown Penn State V.M.I. Syracuse 1940 (2-6-1) HampSyd. Pennsylvania Virginia Florida West. Md. Georgetown Virginia Rutgers Florida Georgetown Penn State V.M.I. Syracuse	13 9 14 33 18 38 39 8 19 8 17 17 17 17 17 18 19 10 10 11 12 13 10 10 11 12 13 14 15 16 17 17 17 18 19 19 19 19 19 19 19 19 19 19	West Va. 13 W. & M. 33 V.M.I. 0 Virginia 13 South Carolina 13 1946 (3-6-0) Bainbridge 0 Richmond 37 North Carolina 33 Va. Poly 0 W. & M. 41 South Carolina 21 W. & L. 7 Mich. State 26 N. C. State 28 1947 (7-2-2) South Carolina 13 Delaware 19 Va. Poly 19 West Va. 0 Duquesne 0 North Carolina 19 Vanderbilt 6 N. C. State 0 (Gator Bowl, Jan. 1, 1948) 19 Georgia 20 1948 (6-4-0) Richmond 0 Delaware 0	13 28 37 38 34 34 14 7 20 52 20 40 26 30 24 27 38 21 *0	Missouri 10 Auburn 7 Clemson 0 Georgia 0 Navy 7 L.S.U. 6 Boston U. 7 Mississippi 21 Alabama 27 1953 (10-1-0) National Champions Co-Champions Co-Champions, ACC C Missouri 6 W. & L. 0 Clemson 0 Georgia 13 North Carolina 0 George Washington 66 Mississippi 0 Alabama 0 Oklahoma 7 * (Orange Bowl) 7 * (Orange Bowl) 1954 (7-2-1) Kentucky 0 U.C.L.A 12 Wake Forest 13 North Carolina 0 Miami (Fla.) 9 South Carolina 0
0 0 14 19 14 7 7 19 26 12 7 12 0 0 0 7 6 0 6 0 6 0 0 14 7 7	Richmond Penn State Syracuse West. Md. Virginia V.M.I. Florida Georgetown W. & L. 1939 (2-7-0) HampSyd. West. Md. Virginia Rutgers Florida Georgetown Penn State V.M.I. Syracuse 1940 (2-6-1) HampSyd. Pennsylvania Virginia Florida West. Md. Georgetown Pennsylvania Virginia Florida Virginia Florida West. Md. Georgetown V.M.I. Rutgers W. & L. 1941 (3-5-1) HampSyd.	13 9 14 33 8 19 8 19 8 17 17 17 17 17 17 17 17 17 17	West Va. 13 W. & M. 33 V.M.I. 0 Virginia 13 South Carolina 13 1946 (3-6-0) Bainbridge 0 Richmond 37 North Carolina 33 Va. Poly 0 W. & M. 41 South Carolina 21 W. & L. 7 Mich. State 26 N. C. State 28 1947 (7-2-2) South Carolina 13 Delaware 19 Richmond 6 Duke 19 Va. Poly 19 West Va. 0 Duquesne 0 North Carolina 19 Vanderbilt 6 N. C. State 0 (Gator Bowl, Jan. 1, 1948) 0 Georgia 20 1948 (6-4-0) Richmond 0 Delaware 0 Va. Poly 0	13 28 37 38 34 34 14 7 20 20 26 30 24 27 38 21 *0 20 7 13 33 33 7 20 42 42	Missouri 10 Auburn 7 Clemson 0 Georgia 0 Navy 7 L.S.U. 6 Boston U. 7 Mississippi 21 Alabama 27 1953 (10-1-0) National Champions Co-Champions Co-Champions, ACC C Missouri 6 W. & L. 0 Clemson 0 Georgia 13 North Carolina 0 Miami (Fla.) 0 South Carolina 6 Mississippi 0 Alabama 0 Oklahoma 7 *(Orange Bowl) 1954 (7-2-1) Kentucky 0 U.C.L.A. 12 Wake Forest 13 North Carolina 0 Miami (Fla.) 9 South Carolina 0 Miami (Fla.) 9 South Carolina 0 N. C. State 14
0 0 14 19 14 7 7 19 26 12 7 12 0 0 0 7 7 6 0 6 0 0 14 7 7 7 7 7 7 12 12 12 12 12 12 12 14 14 14 14 14 14 14 14 14 14 14 14 14	Richmond Penn State Syracuse West. Md. Virginia V.M.I. Florida Georgetown W. & L. 1939 (2-7-0) HampSyd. West. Md. Virginia Rutgers Florida Georgetown Penn State V.M.I. Syracuse 1940 (2-6-1) HampSyd. Pennsylvania Virginia Florida West. Md. Georgetown Pennsylvania Virginia Florida Virginia Florida West. Md. Georgetown V.M.I. Rutgers W. & L. 1941 (3-5-1) HampSyd.	13 9 14 33 8 19 8 19 8 17 17 17 17 17 17 17 17 17 17	West Va. 13 W. & M. 33 V.M.I. 0 Virginia 13 South Carolina 13 1946 (3-6-0) Bainbridge 0 Richmond 37 North Carolina 33 Va. Poly 0 W. & M. 41 South Carolina 21 W. & L. 7 Mich. State 26 N. C. State 28 1947 (7-2-2) South Carolina 13 Delaware 19 Richmond 6 Duquesne 0 North Carolina 19 Va. Poly 19 West Va. 0 Duquesne 0 North Carolina 19 Vanderbilt 6 N. C. State 0 (Gator Bowl, Jan. 1, 1948) 0 Georgia 20 1948 (6-4-0) Richmond 0 Delaware 0 Va. Poly <	13 28 37 38 34 34 14 7 20 52 20 40 26 30 24 27 38 21 *0	Missouri 10 Auburn 7 Clemson 0 Georgia 0 Navy 7 L.S.U. 6 Boston U. 7 Mississippi 21 Alabama 27 1953 (10-1-0) National Champions Co-Champions Co-Champions, ACC 6 Missouri 6 W. & L. 0 Clemson 0 Georgia 13 North Carolina 0 Miami (Fla.) 0 South Carolina 6 Mississippi 0 Alabama 0 Oklahoma 7 * (Orange Bowl) 1954 (7-2-1) Kentucky 0 U.C.L.A 12 Wake Forest 13 North Carolina 0 Miami (Fla.) 9 South Carolina 0 N. C. State 14 Clemson 0
0 0 14 19 14 7 7 19 26 12 7 12 0 0 0 0 7 7 6 0 6 0 0 14 7 7 7 7 7 7 1 8 1 8 1 8 1 8 1 8 1 8 1 8	Richmond Penn State Syracuse West. Md. Virginia V.M.I. Florida Georgetown W. & L. 1939 (2-7-0) HampSyd. West. Md. Virginia Rutgers Florida Georgetown Penn State V.M.I. Syracuse 1940 (2-6-1) HampSyd. Pennsylvania Virginia Florida West. Md. Georgetown Virginia Florida Virginia Florida Virginia Florida Virginia Florida West. Md. Georgetown V.M.I. Rutgers W. & L. 1941 (3-5-1) HampSyd. West. Md.	13 9 14 38 38 19 8 17 17 17 17 17 17 17 17 17 17	West Va. 13 W. & M. 33 V.M.I. 0 Virginia 13 South Carolina 13 1946 (3-6-0) Bainbridge 0 Richmond 37 North Carolina 33 Va. Poly 0 W. & M. 41 South Carolina 21 W. & L. 7 Mich. State 26 N. C. State 28 1947 (7-2-2) South Carolina 13 Delaware 19 Richmond 6 Duquesne 0 North Carolina 19 Va. Poly 19 West Va. 0 Duquesne 0 North Carolina 19 Vanderbilt 6 N. C. State 0 (Gator Bowl, Jan. 1, 1948) 0 Georgia 20 1948 (6-4-0) Richmond 0 Delaware 0 Va. Poly <	13 28 37 38 34 34 34 7 20 52 20 40 26 30 24 27 38 21 *0 7 7	Missouri 10 Auburn 7 Clemson 0 Georgia 0 Navy 7 L.S.U. 6 Boston U. 7 Mississippi 21 Alabama 27 1953 (10-1-0) National Champions Co-Champions Co-Champions, ACC 6 Missouri 6 W. & L. 0 Clemson 0 Georgia 13 North Carolina 0 Miami (Fla.) 0 South Carolina 6 Mississippi 0 Alabama 0 Oklahoma 7 * (Orange Bowl) 1954 (7-2-1) Kentucky 0 U.C.L.A 12 Wake Forest 13 North Carolina 0 Miami (Fla.) 9 South Carolina 0 N. C. State 14 Clemson 0
0 0 14 19 14 7 7 19 26 12 7 12 0 0 0 0 7 7 6 0 6 0 0 14 7 7 7 7 12 12 12 12 12 12 14 14 14 14 15 16 16 16 16 16 16 16 16 16 16 16 16 16	Richmond Penn State Syracuse West. Md. Virginia V.M.I. Florida Georgetown W. & L. 1939 (2-7-0) HampSyd. West. Md. Virginia Rutgers Florida Georgetown Penn State V.M.I. Syracuse 1940 (2-6-1) HampSyd. Pennsylvania Virginia Florida West. Md. Georgetown V.M.I. Syracuse 1940 (2-6-1) HampSyd. Pennsylvania Virginia Florida West. Md. Georgetown V.M.I. Rutgers W. & L. 1941 (3-5-1) HampSyd. West. Md. Duke	13 9 14 33 8 19 8 17 17 17 17 17 17 17 17 18 19 10 11 12 14 17 18 19 19 10 10 11 11 12 13 14 16 17 17 17 17 17 17 17 17 18 19 19 19 19 19 19 19 19 19 19	West Va. 13 W. & M. 33 V.M.I. 0 Virginia 13 South Carolina 13 1946 (3-6-0) Bainbridge 0 Richmond 37 North Carolina 33 Va. Poly 0 W. & M. 41 South Carolina 21 W. & L. 7 Mich. State 26 N. C. State 28 1947 (7-2-2) South Carolina 13 Delaware 19 Richmond 6 Duke 19 West Va. 0 Duquesne 0 North Carolina 19 Vanderbilt 6 N. C. State 0 (Gator Bowl, Jan. 1, 1948) 0 Georgia 20 1948 (6-4-0) Richmond 0 Delaware 0 Va. Poly 0 Delaware 0 Va. Poly 0	13 28 37 38 34 34 34 7 20 52 20 40 26 30 24 27 38 21 **0 20 7 7 13 33 7 7 20 40 40 40 40 40 40 40 40 40 40 40 40 40	Missouri 10 Auburn 7 Clemson 0 Georgia 0 Navy 7 L.S.U. 6 Boston U. 7 Mississippi 21 Alabama 27 1953 (10-1-0) National Champions Co-Champions Co-Champions ACC Missouri 6 W. & L. 0 Clemson 0 Georgia 13 North Carolina 0 Miami (Fla.) 0 South Carolina 6 Mississippi 0 Alabama 0 Oklahoma 7 *(Orange Bowl) 1954 (7-2-1) Kentucky 0 U.C.L.A 12 Wake Forest 13 North Carolina 0 Miami (Fla.) 9 South Carolina 0 N. C. State 14 Clemson 0 George Washington 6 <
0 0 14 19 14 7 7 19 26 12 7 12 0 0 0 0 7 7 6 0 6 0 0 14 7 7 7 7 12 12 12 12 12 12 14 14 14 14 15 16 16 16 16 16 16 16 16 16 16 16 16 16	Richmond Penn State Syracuse West. Md. Virginia V.M.I. Florida Georgetown W. & L. 1939 (2-7-0) HampSyd. West. Md. Virginia Rutgers Florida Georgetown Penn State V.M.I. Syracuse 1940 (2-6-1) HampSyd. Pennsylvania Virginia Florida West. Md. Georgetown Virginia Florida Virginia Florida Virginia Florida Virginia Florida West. Md. Georgetown V.M.I. Rutgers W. & L. 1941 (3-5-1) HampSyd. West. Md.	13 9 14 33 8 19 8 17 17 17 17 17 17 17 17 18 19 10 11 12 14 17 18 19 19 10 10 11 11 12 13 14 16 17 17 17 17 17 17 17 17 18 19 19 19 19 19 19 19 19 19 19	West Va. 13 W. & M. 33 V.M.I. 0 Virginia 13 South Carolina 13 1946 (3-6-0) Bainbridge 0 Richmond 37 North Carolina 33 Va. Poly 0 W. & M. 41 South Carolina 21 W. & L. 7 Mich. State 26 N. C. State 28 1947 (7-2-2) South Carolina 13 Delaware 19 Richmond 6 Duke 19 Va. Poly 19 West Va. 0 Duquesne 0 North Carolina 19 Vanderbilt 6 N. C. State 0 (Gator Bowl, Jan. 1, 1948) Georgia 20 1948 (6-4-0) Richmond 0 Delaware 0 Va. Poly 0 Duke 13	13 28 37 38 34 34 34 7 20 52 20 40 26 30 24 27 38 21 *0 7 7	Missouri 10 Auburn 7 Clemson 0 Georgia 0 Navy 7 L.S.U. 6 Boston U. 7 Mississippi 21 Alabama 27 1953 (10-1-0) National Champions Co-Champions Co-Champions, ACC 6 Missouri 6 W. & L. 0 Clemson 0 Georgia 13 North Carolina 0 Miami (Fla.) 0 South Carolina 6 Mississippi 0 Alabama 0 Oklahoma 7 * (Orange Bowl) 1954 (7-2-1) Kentucky 0 U.C.L.A 12 Wake Forest 13 North Carolina 0 Miami (Fla.) 9 South Carolina 0 N. C. State 14 Clemson 0
0 0 14 19 14 7 7 19 26 12 7 12 0 0 0 0 7 6 0 6 0 0 14 7 7 7 12 12 12 12 12 12 12 12 12 12 12 12 12	Richmond Penn State Syracuse West. Md. Virginia V.M.I. Florida Georgetown W. & L. 1939 (2-7-0) HampSyd. West. Md. Virginia Rutgers Florida Georgetown Penn State V.M.I. Syracuse 1940 (2-6-1) HampSyd. Pennsylvania Virginia Florida West. Md. Georgetown V.M.I. Syracuse 1940 (2-6-1) HampSyd. Pennsylvania Virginia Florida West. Md. Georgetown V.M.I. Rutgers W. & L. 1941 (3-5-1) HampSyd. West. Md. Duke	13 9 14 33 8 19 8 17 17 17 17 17 17 17 17 18 19 10 11 12 14 17 18 19 19 10 10 11 11 12 13 14 16 17 17 17 17 17 17 17 17 18 19 19 19 19 19 19 19 19 19 19	West Va. 13 W. & M. 33 V.M.I. 0 Virginia 13 South Carolina 13 1946 (3-6-0) Bainbridge 0 Richmond 37 North Carolina 33 Va. Poly 0 W. & M. 41 South Carolina 21 W. & L. 7 Mich. State 26 N. C. State 28 1947 (7-2-2) South Carolina 13 Delaware 19 Richmond 6 Duke 19 West Va. 0 Duquesne 0 North Carolina 19 Vanderbilt 6 N. C. State 0 (Gator Bowl, Jan. 1, 1948) 0 Georgia 20 1948 (6-4-0) Richmond 0 Delaware 0 Va. Poly 0 Delaware 0 Va. Poly 0	13 28 37 38 34 34 34 7 20 52 20 40 26 30 24 27 38 21 **0 20 7 7 13 33 7 7 20 40 40 40 40 40 40 40 40 40 40 40 40 40	Missouri 10 Auburn 7 Clemson 0 Georgia 0 Navy 7 L.S.U. 6 Boston U. 7 Mississippi 21 Alabama 27 1953 (10-1-0) National Champions Co-Champions Co-Champions ACC Missouri 6 W. & L. 0 Clemson 0 Georgia 13 North Carolina 0 Miami (Fla.) 0 South Carolina 6 Mississippi 0 Alabama 0 Oklahoma 7 *(Orange Bowl) 1954 (7-2-1) Kentucky 0 U.C.L.A 12 Wake Forest 13 North Carolina 0 Miami (Fla.) 9 South Carolina 0 N. C. State 14 Clemson 0 George Washington 6 <

	1955 (10-1-0)	21	Penn State		1968 (2-8)
		10	N. C. State		
	Co-Champions ACC			14	
13	Missouri		Wake Forest	14	Syracuse
7	U.C.L.A 0	16	Virginia 28	28	Duke 30
20	Baylor 6			33	North Carolina 24
	_		1962 (6-4-0)		
28	Wake Forest 7	7	SMU 0	21	South Carolina 19
25	North Carolina 7			11	N. C. State
34	Syracuse	13	Wake Forest 2	14	Wake Forest
		14	N. C. State 6	• •	
27	South Carolina 0	31	North Carolina 13	0	Clemson 16
13	L.S.U 0	_ :		13	Penn State 57
25	Clemson	24	Miami 28	23	Virginia 28
		13	South Carolina 11	25	Virginia
	George Washington 0	7	Penn State 23		4000 (0.7)
*6	Oklahoma 20				1969 (3-7)
	*(Orange Bowl)	7	Duke	7	West Virginia 31
	(Orange Bown)	14	Clemson		
	1956 (2-7-1)	40	Virginia 18	7	N. C. State 24
	1950 (2.7-1)	40	Vilginia	19	Wake Forest
12	Syracuse		1963 (3-7-0)	9	
6	Wake Forest 0				
		14	N. C. State	20	
0	Baylor	13	South Carolina 21	0	South Carolina 17
6	Miami (Fla)			0	Clemson 40
6	North Carolina 34		Duke 30	21	Miami (Ohio)
7	Tennessee	7	North Carolina 14		
		21	Air Force	0	Penn State 48
0	Kentucky 14		Wake Forest 0	17	Virginia
6	Clemson 6				-
	South Carolina	15	Penn State		1970 (2-9)
		7	Navy 42		
25	N. C. State	•	Clemson	3	Villanova 21
				12	Duke
	1957 (5·5·0)	21	Virginia 6		
12	Texas A&M				_
			1964 (5.5)	11	Miami
13	N. C. State 48	2	Oklahoma 13	7	Syracuse 23
0	Duke 14				
_		24	South Carolina 6		South Carolina
	Wake Forest 0	13	N. C. State 14	0	N. C. State 6
21	North Carolina 7	17	Duke	11	Clemson 24
0	Tennessee				
		10	North Carolina 9		
		17	Wake Forest	17	Virginia
7	Clemson 26	9	Penn State	10	West Virginia 20
16	Miami (Fla.) 6	_			
		27	Navy 22		1971 (2-9)
12	Virginia 0	34	Clemson 0		1371 (2-3)
	1050 /460)	10	Virginia 0		
	1958 (4-6-0)		virginia 0	13	Villanova
0	Wake Forest		1965 (4-6)	25	N.C. State 7
			1905 (4-0)	35	
21	N. C. State 6	24		14	North Carolina
21			Ohio U	14	North Carolina
21 0	N. C. State 6 Clemson 8	7	Ohio U	14 14	North Carolina 35 Wake Forest 18
21 0 10	N. C. State 6 Clemson 8 Texas A&M 14	7	Ohio U	14 14 13	North Carolina 35 Wake Forest 18 Syracuse 21
21 0 10 0	N. C. State 6 Clemson 8 Texas A&M 14 North Carolina 27	7 10	Ohio U. 7 Syracuse 24 Wake Forest 7	14 14	North Carolina 35 Wake Forest 18
21 0 10	N. C. State 6 Clemson 8 Texas A&M 14	7 10 10	Ohio U. 7 Syracuse. 24 Wake Forest. 7 North Carolina. 12	14 14 13	North Carolina 35 Wake Forest 18 Syracuse 21 South Carolina 35
21 0 10 0	N. C. State 6 Clemson 8 Texas A&M 14 North Carolina 27	7 10 10 7	Ohio U. 7 Syracuse 24 Wake Forest 7 North Carolina 12 N. C. State 29	14 14 13 6 23	North Carolina 35 Wake Forest 18 Syracuse 21 South Carolina 35 Florida 27
21 0 10 0 7 10	N. C. State 6 Clernson 8 Texas A&M 14 North Carolina 27 Auburn 20 South Carolina 6	7 10 10 7	Ohio U. 7 Syracuse. 24 Wake Forest. 7 North Carolina. 12	14 14 13 6 23 38	North Carolina 35 Wake Forest 18 Syracuse 21 South Carolina 35 Florida 27 V.M.I. 0
21 0 10 0 7 10 14	N. C. State 6 Clemson 8 Texas A&M 14 North Carolina 27 Auburn 20 South Carolina 6 Navy 40	7 10 10 7	Ohio U. 7 Syracuse 24 Wake Forest 7 North Carolina 12 N. C. State 29	14 14 13 6 23	North Carolina 35 Wake Forest 18 Syracuse 21 South Carolina 35 Florida 27 V.M.I. 0 Penn State 63
21 0 10 0 7 10 14 26	N. C. State 6 Clemson 8 Texas A&M 14 North Carolina 27 Auburn 20 South Carolina 6 Navy 40 Miami (Fla.) 14	7 10 10 7 27 7	Ohio U. 7 Syracuse 24 Wake Forest 7 North Carolina 12 N. C. State 29 South Carolina 14 Navy 19	14 14 13 6 23 38	North Carolina 35 Wake Forest 18 Syracuse 21 South Carolina 35 Florida 27 V.M.I. 0 Penn State 63
21 0 10 0 7 10 14 26	N. C. State 6 Clemson 8 Texas A&M 14 North Carolina 27 Auburn 20 South Carolina 6 Navy 40	7 10 10 7 27 7 6	Ohio U. 7 Syracuse. 24 Wake Forest 7 North Carolina 12 N. C. State 29 South Carolina 14 Navy 19 Clemson 0	14 14 13 6 23 38 27	North Carolina 35 Wake Forest 18 Syracuse 21 South Carolina 35 Florida 27 V.M.I. 0 Penn State 63 Clemson 20
21 0 10 0 7 10 14 26	N. C. State 6 Clemson 8 Texas A&M 14 North Carolina 27 Auburn 20 South Carolina 6 Navy 40 Miami (Fla.) 14	7 10 10 7 27 7 6	Ohio U. 7 Syracuse 24 Wake Forest 7 North Carolina 12 N. C. State 29 South Carolina 14 Navy 19	14 14 13 6 23 38 27	North Carolina 35 Wake Forest 18 Syracuse 21 South Carolina 35 Florida 27 V.M.I. 0 Penn State 63
21 0 10 0 7 10 14 26	N. C. State 6 Clemson 8 Texas A&M 14 North Carolina 27 Auburn 20 South Carolina 6 Navy 40 Miami (Fla.) 14	7 10 10 7 27 7 6 27	Ohio U. 7 Syracuse 24 Wake Forest 7 North Carolina 12 N. C. State 29 South Carolina 14 Navy 19 Clemson 0 Virginia 33	14 14 13 6 23 38 27	North Carolina 35 Wake Forest 18 Syracuse 21 South Carolina 35 Florida 27 V.M.I. 0 Penn State 63 Clemson 20 Virginia 29
21 0 10 0 7 10 14 26 44	N. C. State 6 Clemson 8 Texas A&M 14 North Carolina 27 Auburn 20 South Carolina 6 Navy 40 Miami (Fla.) 14 Virginia 6 1959 (5-5-0)	7 10 10 7 27 7 6 27	Ohio U. 7 Syracuse. 24 Wake Forest 7 North Carolina 12 N. C. State 29 South Carolina 14 Navy 19 Clemson 0	14 14 13 6 23 38 27	North Carolina 35 Wake Forest 18 Syracuse 21 South Carolina 35 Florida 27 V.M.I. 0 Penn State 63 Clemson 20
21 0 10 0 7 10 14 26 44	N. C. State 6 Clemson 8 Texas A&M 14 North Carolina 27 Auburn 20 South Carolina 6 Navy 40 Miami (Fla.) 14 Virginia 6 1959 (5-5-0) West Va. 7	7 10 10 7 27 7 6 27	Ohio U. 7 Syracuse 24 Wake Forest 7 North Carolina 12 N. C. State 29 South Carolina 14 Navy 19 Clemson 0 Virginia 33 Penn State 19	14 14 13 6 23 38 27	North Carolina 35 Wake Forest 18 Syracuse 21 South Carolina 35 Florida 27 V.M.I. 0 Penn State 63 Clemson 20 Virginia 29
21 0 10 0 7 10 14 26 44	N. C. State 6 Clemson 8 Texas A&M 14 North Carolina 27 Auburn 20 South Carolina 6 Navy 40 Miami (Fla.) 14 Virginia 6 1959 (5-5-0)	7 10 10 7 27 7 6 27 7	Ohio U. 7 Syracuse 24 Wake Forest 7 North Carolina 12 N. C. State 29 South Carolina 14 Navy 19 Clemson 0 Virginia 33 Penn State 19 1966 (4-6)	14 14 13 6 23 38 27	North Carolina 35 Wake Forest 18 Syracuse 21 South Carolina 35 Florida 27 V.M.I. 0 Penn State 63 Clemson 20 Virginia 29 1972 (5-5-1)
21 0 10 0 7 10 14 26 44	N. C. State 6 Clemson 8 Texas A&M 14 North Carolina 27 Auburn 20 South Carolina 6 Navy 40 Miami (Fla.) 14 Virginia 6 1959 (5-5-0) West Va. 7 Texas 26	7 10 10 7 27 7 6 27 7	Ohio U. 7 Syracuse 24 Wake Forest 7 North Carolina 12 N. C. State 29 South Carolina 14 Navy 19 Clemson 0 Virginia 33 Penn State 19	14 14 13 6 23 38 27 14 27	North Carolina 35 Wake Forest 18 Syracuse 21 South Carolina 35 Florida 27 V.M.I. 0 Penn State 63 Clemson 20 Virginia 29 1972 (5-5-1) N.C. State 24
21 0 10 0 7 10 14 26 44	N. C. State 6 Clemson 8 Texas A&M 14 North Carolina 27 Auburn 20 South Carolina 6 Navy 40 Miami (Fla.) 14 Virginia 6 1959 (5-5-0) West Va. 7 Texas 26 Syracuse 29	7 10 10 7 27 7 6 27 7	Ohio U. 7 Syracuse 24 Wake Forest 7 North Carolina 12 N. C. State 29 South Carolina 14 Navy 19 Clemson 0 Virginia 33 Penn State 19 1966 (4-6) Penn State 15	14 14 13 6 23 38 27 14 27	North Carolina 35 Wake Forest 18 Syracuse 21 South Carolina 35 Florida 27 V.M.I. 0 Penn State 63 Clemson 20 Virginia 29 1972 (5-5-1) N.C. State 24 North Carolina 31
21 0 10 0 7 10 14 26 44 27 0 0 7	N. C. State 6 Clemson 8 Texas A&M 14 North Carolina 27 Auburn 20 South Carolina 6 Navy 40 Miami (Fla.) 14 Virginia 6 1959 (5-5-0) West Va. 7 Texas 26 Syracuse 29 Wake Forest 10	7 10 10 7 27 7 6 27 7	Ohio U. 7 Syracuse. 24 Wake Forest 7 North Carolina 12 N. C. State 29 South Carolina 14 Navy 19 Clemson 0 Virginia 33 Penn State 19 1966 (4-6) Penn State 15 Wake Forest 7	14 14 13 6 23 38 27 14 27	North Carolina 35 Wake Forest 18 Syracuse 21 South Carolina 35 Florida 27 V.M.I. 0 Penn State 63 Clemson 20 Virginia 29 1972 (5-5-1) N.C. State 24
21 0 10 0 7 10 14 26 44 27 0 0 7	N. C. State 6 Clemson 8 Texas A&M 14 North Carolina 27 Auburn 20 South Carolina 6 Navy 40 Miami (Fla.) 14 Virginia 6 1959 (5-5-0) West Va. 7 Texas 26 Syracuse 29 Wake Forest 10 North Carolina 7	7 10 10 7 27 7 6 27 7	Ohio U. 7 Syracuse. 24 Wake Forest 7 North Carolina 12 N. C. State 29 South Carolina 14 Navy 19 Clemson 0 Virginia 33 Penn State 19 1966 (4-6) Penn State 15 Wake Forest 7 Syracuse 34	14 14 13 6 23 38 27 14 27	North Carolina 35 Wake Forest 18 Syracuse 21 South Carolina 35 Florida 27 V.M.I. 0 Penn State 63 Clemson 20 Virginia 29 1972 (5-5-1) N.C. State 24 North Carolina 31 V.M.I. 16
21 0 10 0 7 10 14 26 44 27 0 0 7	N. C. State 6 Clemson 8 Texas A&M 14 North Carolina 27 Auburn 20 South Carolina 6 Navy 40 Miami (Fla.) 14 Virginia 6 1959 (5-5-0) West Va. 7 Texas 26 Syracuse 29 Wake Forest 10	7 10 10 7 27 7 6 27 7	Ohio U. 7 Syracuse. 24 Wake Forest 7 North Carolina 12 N. C. State 29 South Carolina 14 Navy 19 Clemson 0 Virginia 33 Penn State 19 1966 (4-6) Penn State 15 Wake Forest 7	14 14 13 6 23 38 27 14 27	North Carolina 35 Wake Forest 18 Syracuse 21 South Carolina 35 Florida 27 V.M.I. 0 Penn State 63 Clemson 20 Virginia 29 1972 (5-5-1) N.C. State 24 North Carolina 31 V.M.I. 16 Syracuse 16
21 0 10 7 10 14 26 44 27 0 0 7 14 6	N. C. State 6 Clemson 8 Texas A&M 14 North Carolina 27 Auburn 20 South Carolina 6 Navy 40 Miami (Fla.) 14 Virginia 6 1959 (5-5-0) West Va. 7 Texas 26 Syracuse 29 Wake Forest 10 North Carolina 7 South Carolina 22	7 10 10 7 27 7 6 27 7	Ohio U. 7 Syracuse. 24 Wake Forest 7 North Carolina 12 N. C. State 29 South Carolina 14 Navy 19 Clemson 0 Virginia 33 Penn State 19 1966 (4-6) Penn State 15 Wake Forest 7 Syracuse 34	14 14 13 6 23 38 27 14 27 24 26 28 12 23	North Carolina 35 Wake Forest 18 Syracuse 21 South Carolina 35 Florida 27 V.M.I. 0 Penn State 63 Clemson 20 Virginia 29 1972 (5-5-1) N.C. State 24 North Carolina 31 V.M.I. 16 Syracuse 16 Wake Forest 0
21 0 10 0 7 10 14 26 44 27 0 0 7 14 6	N. C. State 6 Clemson 8 Texas A&M 14 North Carolina 27 Auburn 20 South Carolina 6 Navy 40 Miami (Fla.) 14 Virginia 6 1959 (5-5-0) West Va. 7 Texas 26 Syracuse 29 Wake Forest 10 North Carolina 7 South Carolina 22 Navy 22	7 10 10 7 27 7 6 27 7 7 34 7 21 28	Ohio U. 7 Syracuse 24 Wake Forest 7 North Carolina 12 N. C. State 29 South Carolina 14 Navy 19 Clemson 0 Virginia 33 Penn State 19 Wake Forest 7 Syracuse 34 Duke 19 West Va. 9	14 14 13 6 23 38 27 14 27	North Carolina 35 Wake Forest 18 Syracuse 21 South Carolina 35 Florida 27 V.M.I. 0 Penn State 63 Clemson 20 Virginia 29 1972 (5-5-1) N.C. State 24 North Carolina 31 V.M.I. 16 Syracuse 16 Wake Forest 0 Villanova 7
21 0 10 0 7 10 14 26 44 27 0 0 7 14 6 14 28	N. C. State 6 Clemson 8 Texas A&M 14 North Carolina 27 Auburn 20 South Carolina 6 Navy 40 Miami (Fla.) 14 Virginia 6 1959 (5-5-0) West Va. 7 Texas 26 Syracuse 29 Wake Forest 10 North Carolina 7 South Carolina 22 Navy 22 Clemson 25	7 10 10 7 27 7 6 27 7 34 7 21 28	Ohio U. 7 Syracuse 24 Wake Forest 7 North Carolina 12 N. C. State 29 South Carolina 14 Navy 19 Clemson 0 Virginia 33 Penn State 19 Wake Forest 7 Syracuse 34 Duke 19 West Va. 9 South Carolina 2	14 14 13 6 23 38 27 14 27 24 26 28 12 23	North Carolina 35 Wake Forest 18 Syracuse 21 South Carolina 35 Florida 27 V.M.I. 0 Penn State 63 Clemson 20 Virginia 29 1972 (5-5-1) N.C. State 24 North Carolina 31 V.M.I. 16 Syracuse 16 Wake Forest 0
21 0 10 0 7 10 14 26 44 27 0 0 7 14 6 14 28	N. C. State 6 Clemson 8 Texas A&M 14 North Carolina 27 Auburn 20 South Carolina 6 Navy 40 Miami (Fla.) 14 Virginia 6 1959 (5-5-0) West Va. 7 Texas 26 Syracuse 29 Wake Forest 10 North Carolina 7 South Carolina 22 Navy 22	7 10 10 7 27 7 6 27 7 7 34 7 21 28 14	Ohio U. 7 Syracuse 24 Wake Forest 7 North Carolina 12 N. C. State 29 South Carolina 14 Navy 19 Clemson 0 Virginia 33 Penn State 19 1966 (4-6) Penn State 15 Wake Forest 7 Syracuse 34 Duke 19 West Va. 9 South Carolina 2 N. C. State 24	14 14 13 6 23 38 27 14 27 24 26 28 12 23 37 14	North Carolina 35 Wake Forest 18 Syracuse 21 South Carolina 35 Florida 27 V.M.I. 0 Penn State 63 Clemson 20 Virginia 29 1972 (5-5-1) N.C. State 24 North Carolina 31 V.M.I. 16 Syracuse 16 Wake Forest 0 Villanova 7 Duke 20
21 0 10 0 7 10 14 26 44 27 0 0 7 14 6 14 28 55	N. C. State 6 Clemson 8 Texas A&M 14 North Carolina 27 Auburn 20 South Carolina 6 Navy 40 Miami (Fla.) 14 Virginia 6 1959 (5-5-0) West Va. 7 Texas 26 Syracuse 29 Wake Forest 10 North Carolina 7 South Carolina 2 Navy 22 Clemson 25 Virginia 12	7 10 10 7 27 7 6 27 7 34 7 21 28	Ohio U. 7 Syracuse 24 Wake Forest 7 North Carolina 12 N. C. State 29 South Carolina 14 Navy 19 Clemson 0 Virginia 33 Penn State 19 Wake Forest 7 Syracuse 34 Duke 19 West Va. 9 South Carolina 2	14 14 13 6 23 38 27 14 27 24 26 28 12 23 37 14 24	North Carolina 35 Wake Forest 18 Syracuse 21 South Carolina 35 Florida 27 V.M.I. 0 Penn State 63 Clemson 20 Virginia 29 1972 (5-5-1) N.C. State 24 North Carolina 31 V.M.I. 16 Syracuse 16 Wake Forest 0 Villanova 7 Duke 20 Virginia 23
21 0 10 0 7 10 14 26 44 27 0 0 7 14 6 14 28 55	N. C. State 6 Clemson 8 Texas A&M 14 North Carolina 27 Auburn 20 South Carolina 6 Navy 40 Miami (Fla.) 14 Virginia 6 1959 (5-5-0) West Va. 7 Texas 26 Syracuse 29 Wake Forest 10 North Carolina 7 South Carolina 22 Navy 22 Clemson 25	7 10 10 7 27 7 6 27 7 7 34 7 21 28 14 21	Ohio U. 7 Syracuse 24 Wake Forest 7 North Carolina 12 N. C. State 29 South Carolina 14 Navy 19 Clemson 0 Virginia 33 Penn State 19 1966 (4-6) Penn State 15 Wake Forest 7 Syracuse 34 Duke 19 West Va. 9 South Carolina 2 N. C. State 24 Clemson 14	14 14 13 6 23 38 27 14 27 24 26 28 12 23 37 14	North Carolina 35 Wake Forest 18 Syracuse 21 South Carolina 35 Florida 27 V.M.I. 0 Penn State 63 Clemson 20 Virginia 29 1972 (5-5-1) N.C. State 24 North Carolina 31 V.M.I. 16 Syracuse 16 Wake Forest 0 Villanova 7 Duke 20 Virginia 23 Penn State 46
21 0 10 0 7 10 14 26 44 27 0 0 7 14 6 14 28 55	N. C. State 6 Clemson 8 Texas A&M 14 North Carolina 27 Auburn 20 South Carolina 6 Navy 40 Miami (Fla.) 14 Virginia 6 1959 (5-5-0) West Va. 7 Texas 26 Syracuse 29 Wake Forest 10 North Carolina 7 South Carolina 22 Navy 22 Clemson 25 Virginia 12 N. C. State 28	7 10 10 7 27 7 6 27 7 7 34 7 21 28 14 21 10	Ohio U. 7 Syracuse. 24 Wake Forest 7 North Carolina 12 N. C. State 29 South Carolina 14 Navy 19 Clemson 0 Virginia 33 Penn State 19 1966 (4-6) Penn State 15 Wake Forest 7 Syracuse 34 Duke 19 West Va. 9 South Carolina 2 N. C. State 24 Clemson 14 Virginia 41	14 14 13 6 23 38 27 14 27 24 26 28 12 23 37 14 24	North Carolina 35 Wake Forest 18 Syracuse 21 South Carolina 35 Florida 27 V.M.I. 0 Penn State 63 Clemson 20 Virginia 29 1972 (5-5-1) N.C. State 24 North Carolina 31 V.M.I. 16 Syracuse 16 Wake Forest 0 Villanova 7 Duke 20 Virginia 23
21 0 10 0 7 10 14 26 44 27 0 0 7 14 6 6 14 28 55 33	N. C. State 6 Clemson 8 Texas A&M 14 North Carolina 27 Auburn 20 South Carolina 6 Navy 40 Miami (Fla.) 14 Virginia 6 1959 (5-5-0) West Va. 7 Texas 26 Syracuse 29 Wake Forest 10 North Carolina 7 South Carolina 22 Navy 22 Clemson 25 Virginia 12 N. C. State 28	7 10 10 7 27 7 6 27 7 7 34 7 21 28 14 21	Ohio U. 7 Syracuse 24 Wake Forest 7 North Carolina 12 N. C. State 29 South Carolina 14 Navy 19 Clemson 0 Virginia 33 Penn State 19 1966 (4-6) Penn State 15 Wake Forest 7 Syracuse 34 Duke 19 West Va. 9 South Carolina 2 N. C. State 24 Clemson 14	14 14 13 6 23 38 27 14 27 24 26 28 12 23 37 14 24 16 31	North Carolina 35 Wake Forest 18 Syracuse 21 South Carolina 35 Florida 27 V.M.I. 0 Penn State 63 Clemson 20 Virginia 29 1972 (5-5-1) N.C. State 24 North Carolina 31 V.M.I. 16 Syracuse 16 Wake Forest 0 Villanova 7 Duke 20 Virginia 23 Penn State 46 Clemson 6
21 0 10 0 7 10 14 26 44 27 0 0 7 14 6 6 14 28 55 33	N. C. State 6 Clemson 8 Texas A&M 14 North Carolina 27 Auburn 20 South Carolina 6 Navy 40 Miami (Fla.) 14 Virginia 6 1959 (5-5-0) West Va. 7 Texas 26 Syracuse 29 Wake Forest 10 North Carolina 7 South Carolina 22 Navy 22 Clemson 25 Virginia 12 N. C. State 28	7 10 10 7 27 7 6 27 7 7 34 7 21 28 14 21 10	Ohio U. 7 Syracuse 24 Wake Forest 7 North Carolina 12 N. C. State 29 South Carolina 14 Navy 19 Clemson 0 Virginia 33 Penn State 19 1966 (4-6) Penn State 15 Wake Forest 7 Syracuse 34 Duke 19 West Va. 9 South Carolina 2 N. C. State 24 Clemson 14 Virginia 41 Florida State 45	14 14 13 6 23 38 27 14 27 24 26 28 12 23 37 14 24 16 31	North Carolina 35 Wake Forest 18 Syracuse 21 South Carolina 35 Florida 27 V.M.I. 0 Penn State 63 Clemson 20 Virginia 29 1972 (5-5-1) N.C. State 24 North Carolina 31 V.M.I. 16 Syracuse 16 Wake Forest 0 Villanova 7 Duke 20 Virginia 23 Penn State 46
21 0 10 0 7 10 14 26 44 27 0 0 7 14 6 14 28 55 33	N. C. State 6 Clemson 8 Texas A&M 14 North Carolina 27 Auburn 20 South Carolina 6 Navy 40 Miami (Fla.) 14 Virginia 6 1959 (5-5-0) West Va. 7 Texas 26 Syracuse 29 Wake Forest 10 North Carolina 7 South Carolina 22 Navy 22 Clemson 25 Virginia 12 N. C. State 28 1960 (6-4-0) West Va. 8	7 10 10 7 27 7 6 27 7 7 34 7 21 28 14 21 10	Ohio U. 7 Syracuse. 24 Wake Forest 7 North Carolina 12 N. C. State 29 South Carolina 14 Navy 19 Clemson 0 Virginia 33 Penn State 19 1966 (4-6) Penn State 15 Wake Forest 7 Syracuse 34 Duke 19 West Va. 9 South Carolina 2 N. C. State 24 Clemson 14 Virginia 41	14 14 13 6 23 38 27 14 27 24 26 28 12 23 37 14 24 16 31	North Carolina 35 Wake Forest 18 Syracuse 21 South Carolina 35 Florida 27 V.M.I. 0 Penn State 63 Clemson 20 Virginia 29 1972 (5-5-1) N.C. State 24 North Carolina 31 V.M.I. 16 Syracuse 16 Wake Forest 0 Villanova 7 Duke 20 Virginia 23 Penn State 46 Clemson 6
21 0 10 0 7 10 14 26 44 27 0 0 7 7 14 6 14 28 55 33	N. C. State 6 Clemson 8 Texas A&M 14 North Carolina 27 Auburn 20 South Carolina 6 Navy 40 Miami (Fla.) 14 Virginia 6 1959 (5-5-0) West Va. 7 Texas 26 Syracuse 29 Wake Forest 10 North Carolina 7 South Carolina 22 Navy 22 Clemson 25 Virginia 12 N. C. State 28 1960 (6-4-0) West Va. 8 Texas 34	7 10 10 7 27 7 6 27 7 34 7 21 28 14 21 10	Ohio U. 7 Syracuse 24 Wake Forest 7 North Carolina 12 N. C. State 29 South Carolina 14 Navy 19 Clemson 0 Virginia 33 Penn State 19 Wake Forest 7 Syracuse 34 Duke 19 West Va. 9 South Carolina 2 N. C. State 24 Clemson 14 Virginia 41 Florida State 45	14 14 13 6 23 38 27 14 27 24 26 28 12 23 37 14 24 16 31	North Carolina 35 Wake Forest 18 Syracuse 21 South Carolina 35 Florida 27 V.M.I. 0 Penn State 63 Clemson 20 Virginia 29 1972 (5-5-1) N.C. State 24 North Carolina 31 V.M.I. 16 Syracuse 16 Wake Forest 0 Villanova 7 Duke 20 Virginia 23 Penn State 46 Clemson 6
21 0 10 0 7 7 10 14 26 44 27 0 0 7 7 14 6 14 28 55 33	N. C. State 6 Clemson 8 Texas A&M 14 North Carolina 27 Auburn 20 South Carolina 6 Navy 40 Miami (Fla.) 14 Virginia 6 1959 (5-5-0) West Va. 7 Texas 26 Syracuse 29 Wake Forest 10 North Carolina 7 South Carolina 22 Navy 22 Clemson 25 Virginia 12 N. C. State 28 1960 (6-4-0) West Va. 8 Texas 34 Duke 20	7 10 10 7 27 7 6 27 7 34 7 21 28 14 21 10 17 21	Ohio U. 7 Syracuse 24 Wake Forest 7 North Carolina 12 N. C. State 29 South Carolina 14 Navy 19 Clemson 0 Virginia 33 Penn State 19 Wake Forest 7 Syracuse 34 Duke 19 West Va. 9 South Carolina 2 N. C. State 24 Clemson 14 Virginia 41 Florida State 45 1967 (0-9) Oklahoma 35	14 14 13 6 23 38 27 14 27 24 26 28 12 23 37 14 24 16 31	North Carolina 35 Wake Forest 18 Syracuse 21 South Carolina 35 Florida 27 V.M.I. 0 Penn State 63 Clemson 20 Virginia 29 1972 (5-5-1) N.C. State 24 North Carolina 31 V.M.I. 16 Syracuse 16 Wake Forest 0 Villanova 7 Duke 20 Virginia 23 Penn State 46 Clemson 6 Miami (Fla.) 28
21 0 10 0 7 10 14 26 44 27 0 0 7 7 14 6 14 28 55 33	N. C. State 6 Clemson 8 Texas A&M 14 North Carolina 27 Auburn 20 South Carolina 6 Navy 40 Miami (Fla.) 14 Virginia 6 1959 (5-5-0) West Va. 7 Texas 26 Syracuse 29 Wake Forest 10 North Carolina 7 South Carolina 22 Navy 22 Clemson 25 Virginia 12 N. C. State 28 1960 (6-4-0) West Va. 8 Texas 34	7 10 10 7 27 7 6 27 7 34 7 21 28 14 21 10	Ohio U. 7 Syracuse 24 Wake Forest 7 North Carolina 12 N. C. State 29 South Carolina 14 Navy 19 Clemson 0 Virginia 33 Penn State 19 Wake Forest 7 Syracuse 34 Duke 19 West Va. 9 South Carolina 2 N. C. State 24 Clemson 14 Virginia 41 Florida State 45	14 14 13 6 23 38 27 14 27 24 26 28 12 23 37 14 24 16 31	North Carolina 35 Wake Forest 18 Syracuse 21 South Carolina 35 Florida 27 V.M.I. 0 Penn State 63 Clemson 20 Virginia 29 1972 (5-5-1) N.C. State 24 North Carolina 31 V.M.I. 16 Syracuse 16 Wake Forest 0 Villanova 7 Duke 20 Virginia 23 Penn State 46 Clemson 6 Miami (Fla.) 28
21 0 10 0 7 7 10 14 26 44 27 0 0 7 7 14 6 6 14 28 55 33	N. C. State 6 Clemson 8 Texas A&M 14 North Carolina 27 Auburn 20 South Carolina 6 Navy 40 Miami (Fla.) 14 Virginia 6 1959 (5-5-0) West Va. 7 Texas 26 Syracuse 29 Wake Forest 10 North Carolina 7 South Carolina 22 Navy 22 Clemson 25 Virginia 12 N. C. State 28 1960 (6-4-0) West Va. 8 Texas 34 Duke 20	7 10 10 7 27 7 6 27 7 34 7 21 28 14 21 10 17 21	Ohio U. 7 Syracuse 24 Wake Forest 7 North Carolina 12 N. C. State 29 South Carolina 14 Navy 19 Clemson 0 Virginia 33 Penn State 19 Wake Forest 7 Syracuse 34 Duke 19 West Va. 9 South Carolina 2 N. C. State 24 Clemson 14 Virginia 41 Florida State 45 1967 (0-9) Oklahoma 35	14 14 13 6 23 38 27 14 27 24 26 28 12 23 37 14 24 16 31	North Carolina 35 Wake Forest 18 Syracuse 21 South Carolina 35 Florida 27 V.M.I. 0 Penn State 63 Clemson 20 Virginia 29 1972 (5-5-1) N.C. State 24 North Carolina 31 V.M.I. 16 Syracuse 16 Wake Forest 0 Villanova 7 Duke 20 Virginia 23 Penn State 46 Clemson 6 Miami (Fla.) 28
21 0 10 0 7 7 10 14 26 44 27 0 0 7 7 14 6 14 28 55 33 31 0 7	N. C. State 6 Clemson 8 Texas A&M 14 North Carolina 27 Auburn 20 South Carolina 6 Navy 40 Miami (Fla.) 14 Virginia 6 1959 (5-5-0) West Va. 7 Texas 26 Syracuse 29 Wake Forest 10 North Carolina 7 South Carolina 22 Navy 22 Clemson 25 Virginia 12 N. C. State 28 Texas 34 Duke 20 N. C. State 13 Clemson 17	7 10 10 7 27 7 6 27 7 7 34 7 21 28 14 21 10 17 21	Ohio U. 7 Syracuse 24 Wake Forest 7 North Carolina 12 N. C. State 29 South Carolina 14 Navy 19 Clemson 0 Virginia 33 Penn State 19 1966 (4-6) Penn State 15 Wake Forest 7 Syracuse 34 Duke 19 West Va. 9 South Carolina 2 N. C. State 24 Clemson 14 Virginia 41 Florida State 45 1967 (0-9) Oklahoma 35 Syracuse 7 N. C. State 31	14 14 13 6 23 38 27 14 27 24 26 28 12 23 37 14 24 16 31 8	North Carolina 35 Wake Forest 18 Syracuse 21 South Carolina 35 Florida 27 V.M.I. 0 Penn State 63 Clemson 20 Virginia 29 1972 (5-5-1) N.C. State 24 North Carolina 31 V.M.I. 16 Syracuse 16 Wake Forest 0 Villanova 7 Duke 20 Virginia 23 Penn State 46 Clemson 6 Miami (Fla.) 28 1973 (8-4) West Virginia 20
21 0 10 0 7 10 14 26 44 27 0 0 7 7 14 6 14 28 55 5 33 31 0 7 7 7 10 10 10 10 10 10 10 10 10 10 10 10 10	N. C. State 6 Clemson 8 Texas A&M 14 North Carolina 27 Auburn 20 South Carolina 6 Navy 40 Miami (Fla.) 14 Virginia 6 1959 (5-5-0) West Va. 7 Texas 26 Syracuse 29 Wake Forest 10 North Carolina 7 South Carolina 22 Navy 22 Clemson 25 Virginia 12 N. C. State 28 1960 (6-4-0) West Va. 8 Texas 34 Duke 20 N. C. State 13 Clemson 17 Wake Forest 13	7 10 10 7 27 7 6 27 7 7 34 7 21 28 14 21 10 17 21	Ohio U. 7 Syracuse 24 Wake Forest 7 North Carolina 12 N. C. State 29 South Carolina 14 Navy 19 Clemson 0 Virginia 33 Penn State 19 1966 (4-6) Penn State 15 Wake Forest 7 Syracuse 34 Duke 19 West Va. 9 South Carolina 2 N. C. State 24 Clemson 14 Virginia 41 Florida State 45 1967 (0-9) Oklahoma 35 Syracuse 7 N. C. State 31 North Carolina 14	14 14 13 6 23 38 27 14 27 24 26 28 12 23 37 14 24 16 31 8	North Carolina 35 Wake Forest 18 Syracuse 21 South Carolina 35 Florida 27 V.M.I. 0 Penn State 63 Clemson 20 Virginia 29 1972 (5-5-1) N.C. State 24 North Carolina 31 V.M.I. 16 Syracuse 16 Wake Forest 0 Villanova 7 Duke 20 Virginia 23 Penn State 46 Clemson 6 Miami (Fla.) 28 1973 (8-4) West Virginia 20 North Carolina 3
21 0 10 0 7 10 14 26 44 27 0 0 7 14 6 6 14 28 55 5 33 3 1 0 7 7 10 10 10 10 10 10 10 10 10 10 10 10 10	N. C. State 6 Clemson 8 Texas A&M 14 North Carolina 27 Auburn 20 South Carolina 6 Navy 40 Miami (Fla.) 14 Virginia 6 1959 (5-5-0) West Va. 7 Texas 26 Syracuse 29 Wake Forest 10 North Carolina 7 South Carolina 22 Navy 22 Clemson 25 Virginia 12 N. C. State 28 1960 (6-4-0) West Va. 8 Texas 34 Duke 20 N. C. State 13 Clemson 17 Wake Forest 13 South Carolina 0	7 10 10 7 27 7 6 27 7 7 34 7 21 128 14 21 10 17 21	Ohio U. 7 Syracuse 24 Wake Forest 7 North Carolina 12 N. C. State 29 South Carolina 14 Navy 19 Clemson 0 Virginia 33 Penn State 19 1966 (4-6) Penn State 15 Wake Forest 7 Syracuse 34 Duke 19 West Va. 9 South Carolina 2 N. C. State 24 Clemson 14 Virginia 41 Florida State 45 1967 (0-9) Oklahoma 35 Syracuse 7 N. C. State 31 North Carolina 14 South Carolina 31	14 14 13 6 23 38 27 14 27 24 26 28 12 23 37 14 24 16 31 8	North Carolina 35 Wake Forest 18 Syracuse 21 South Carolina 35 Florida 27 V.M.I. 0 Penn State 63 Clemson 20 Virginia 29 1972 (5-5-1) N.C. State 24 North Carolina 31 V.M.I. 16 Syracuse 16 Wake Forest 0 Villanova 7 Duke 20 Virginia 23 Penn State 46 Clemson 6 Miami (Fla.) 28 1973 (8-4) West Virginia 20 North Carolina 3 Villanova 3
21 0 10 0 7 10 14 26 44 27 0 0 7 7 14 6 14 28 55 5 33 31 0 7 7 7 10 10 10 10 10 10 10 10 10 10 10 10 10	N. C. State 6 Clemson 8 Texas A&M 14 North Carolina 27 Auburn 20 South Carolina 6 Navy 40 Miami (Fla.) 14 Virginia 6 1959 (5-5-0) West Va. 7 Texas 26 Syracuse 29 Wake Forest 10 North Carolina 7 South Carolina 22 Navy 22 Clemson 25 Virginia 12 N. C. State 28 1960 (6-4-0) West Va. 8 Texas 34 Duke 20 N. C. State 13 Clemson 17 Wake Forest 13	7 10 10 7 27 7 6 27 7 7 34 7 21 28 14 21 10 17 21	Ohio U. 7 Syracuse 24 Wake Forest 7 North Carolina 12 N. C. State 29 South Carolina 14 Navy 19 Clemson 0 Virginia 33 Penn State 19 1966 (4-6) Penn State 15 Wake Forest 7 Syracuse 34 Duke 19 West Va. 9 South Carolina 2 N. C. State 24 Clemson 14 Virginia 41 Florida State 45 1967 (0-9) Oklahoma 35 Syracuse 7 N. C. State 31 North Carolina 14	14 14 13 6 23 38 27 14 27 24 26 28 12 23 37 14 24 16 31 8	North Carolina 35 Wake Forest 18 Syracuse 21 South Carolina 35 Florida 27 V.M.I. 0 Penn State 63 Clemson 20 Virginia 29 1972 (5-5-1) N.C. State 24 North Carolina 31 V.M.I. 16 Syracuse 16 Wake Forest 0 Villanova 7 Duke 20 Virginia 23 Penn State 46 Clemson 6 Miami (Fla.) 28 1973 (8-4) West Virginia 20 North Carolina 3 Villanova 3 Villanova 3
21 0 10 0 7 10 14 26 44 27 0 0 7 14 6 6 14 28 55 33 31 0 7 7 10 10 10 10 10 10 10 10 10 10 10 10 10	N. C. State 6 Clemson 8 Texas A&M 14 North Carolina 27 Auburn 20 South Carolina 6 Navy 40 Miami (Fla.) 14 Virginia 6 1959 (5-5-0) West Va. 7 Texas 26 Syracuse 29 Wake Forest 10 North Carolina 7 South Carolina 22 Navy 22 Clemson 25 Virginia 12 N. C. State 28 1960 (6-4-0) West Va. 8 Texas 34 Duke 20 N. C. State 13 Clemson 17 Wake Forest 13 South Carolina 0 Penn State 28	7 10 10 7 7 7 7 6 27 7 7 34 7 21 28 14 21 10 0 3 9 0 0 0	Ohio U. 7 Syracuse 24 Wake Forest 7 North Carolina 12 N. C. State 29 South Carolina 14 Navy 19 Clemson 0 Virginia 33 Penn State 19 1966 (4-6) Penn State 15 Wake Forest 7 Syracuse 34 Duke 19 West Va. 9 South Carolina 2 N. C. State 24 Clemson 14 Virginia 41 Florida State 45 1967 (0-9) Oklahoma 35 Syracuse 7 N. C. State 31 North Carolina 14 South Carolina 14 South Carolina 31 Penn State 38	14 14 13 6 23 38 27 14 27 24 26 28 12 23 37 14 24 16 31 8	North Carolina 35 Wake Forest 18 Syracuse 21 South Carolina 35 Florida 27 V.M.I. 0 Penn State 63 Clemson 20 Virginia 29 1972 (5-5-1) N.C. State 24 North Carolina 31 V.M.I. 16 Syracuse 16 Wake Forest 0 Villanova 7 Duke 20 Virginia 23 Penn State 46 Clemson 6 Miami (Fla.) 28 1973 (8-4) West Virginia 20 North Carolina 3 Villanova 3
21 0 0 0 7 7 10 14 26 44 27 0 0 0 7 7 14 6 6 14 28 55 33 31 0 7 7 10 10 10 10 10 10 10 10 10 10 10 10 10	N. C. State 6 Clemson 8 Texas A&M 14 North Carolina 27 Auburn 20 South Carolina 6 Navy 40 Miami (Fla.) 14 Virginia 6 1959 (5-5-0) West Va. 7 Texas 26 Syracuse 29 Wake Forest 10 North Carolina 7 South Carolina 2 Navy 22 Clemson 25 Virginia 12 N. C. State 28 1960 (6-4-0) West Va. 8 Texas 34 Duke 20 N. C. State 13 Clemson 17 Wake Forest 13 South Carolina 0 Penn State 28 North Carolina 19	7 10 10 7 27 7 6 27 7 34 7 21 28 14 21 10 17 21	Ohio U. 7 Syracuse 24 Wake Forest 7 North Carolina 12 N. C. State 29 South Carolina 14 Navy 19 Clemson 0 Virginia 33 Penn State 19 Language Syracuse Wake Forest 7 Syracuse 34 Duke 19 West Va. 9 South Carolina 2 N. C. State 24 Clemson 14 Virginia 41 Florida State 45 1967 (0-9) Oklahoma 35 Syracuse 7 N. C. State 31 North Carolina 14 South Carolina 31 Penn State 38 Clemson 28	14 14 13 6 23 38 27 14 27 24 26 28 12 23 37 14 16 31 8	North Carolina 35 Wake Forest 18 Syracuse 21 South Carolina 35 Florida 27 V.M.I. 0 Penn State 63 Clemson 20 Virginia 29 1972 (5-5-1) N.C. State 24 North Carolina 31 V.M.I. 16 Syracuse 16 Wake Forest 0 Villanova 7 Duke 20 Virginia 23 Penn State 46 Clemson 6 Miami (Fla.) 28 1973 (8-4) West Virginia 20 North Carolina 3 Villanova 3 Syracuse 0 N.C. State 24
21 0 0 0 7 7 10 14 26 44 27 0 0 0 7 7 14 6 6 14 28 55 33 31 0 7 7 10 10 10 10 10 10 10 10 10 10 10 10 10	N. C. State 6 Clemson 8 Texas A&M 14 North Carolina 27 Auburn 20 South Carolina 6 Navy 40 Miami (Fla.) 14 Virginia 6 1959 (5-5-0) West Va. 7 Texas 26 Syracuse 29 Wake Forest 10 North Carolina 7 South Carolina 22 Navy 22 Clemson 25 Virginia 12 N. C. State 28 1960 (6-4-0) West Va. 8 Texas 34 Duke 20 N. C. State 13 Clemson 17 Wake Forest 13 South Carolina 0 Penn State 28	7 10 10 7 27 7 6 27 7 34 7 21 28 14 21 10 17 21	Ohio U. 7 Syracuse 24 Wake Forest 7 North Carolina 12 N. C. State 29 South Carolina 14 Navy 19 Clemson 0 Virginia 33 Penn State 19 1966 (4-6) Penn State 15 Wake Forest 7 Syracuse 34 Duke 19 West Va. 9 South Carolina 2 N. C. State 24 Clemson 14 Virginia 41 Florida State 45 1967 (0-9) Oklahoma 35 Syracuse 7 N. C. State 31 North Carolina 14 South Carolina 31 Penn State 38 Clemson 28 Wake Forest 35	14 14 13 6 23 38 27 14 27 24 26 28 12 23 37 14 24 24 26 31 8	North Carolina 35 Wake Forest 18 Syracuse 21 South Carolina 35 Florida 27 V.M.I. 0 Penn State 63 Clemson 20 Virginia 29 1972 (5-5-1) N.C. State 24 North Carolina 31 V.M.I. 16 Syracuse 16 Wake Forest 0 Villanova 7 Duke 20 Virginia 23 Penn State 46 Clemson 6 Miami (Fla.) 28 1973 (8-4) West Virginia 20 North Carolina 3 Villanova 3 Syracuse 0 N.C. State 24 Wake Forest 0
21 0 0 0 7 7 10 14 26 44 27 0 0 0 7 7 14 6 6 14 28 55 33 31 0 7 7 10 10 10 10 10 10 10 10 10 10 10 10 10	N. C. State 6 Clemson 8 Texas A&M 14 North Carolina 27 Auburn 20 South Carolina 6 Navy 40 Miami (Fla.) 14 Virginia 6 1959 (5-5-0) West Va. 7 Texas 26 Syracuse 29 Wake Forest 10 North Carolina 7 South Carolina 22 Virginia 12 N. C. State 28 1960 (6-4-0) 8 Texas 34 Duke 20 N. C. State 13 Clemson 17 Wake Forest 13 South Carolina 0 Penn State 28 North Carolina 19 Virginia 12	7 10 10 7 27 7 6 27 7 34 7 21 28 14 21 10 17 21	Ohio U. 7 Syracuse 24 Wake Forest 7 North Carolina 12 N. C. State 29 South Carolina 14 Navy 19 Clemson 0 Virginia 33 Penn State 19 Language Syracuse Wake Forest 7 Syracuse 34 Duke 19 West Va. 9 South Carolina 2 N. C. State 24 Clemson 14 Virginia 41 Florida State 45 1967 (0-9) Oklahoma 35 Syracuse 7 N. C. State 31 North Carolina 14 South Carolina 31 Penn State 38 Clemson 28	14 14 13 6 23 38 27 14 27 24 26 28 12 23 37 14 16 31 8	North Carolina 35 Wake Forest 18 Syracuse 21 South Carolina 35 Florida 27 V.M.I. 0 Penn State 63 Clemson 20 Virginia 29 1972 (5-5-1) N.C. State 24 North Carolina 31 V.M.I. 16 Syracuse 16 Wake Forest 0 Villanova 7 Duke 20 Virginia 23 Penn State 46 Clemson 6 Miami (Fla.) 28 1973 (8-4) West Virginia 20 North Carolina 3 Villanova 3 Syracuse 0 N.C. State 24 Wake Forest 0 Duke 10
21 0 0 0 7 7 10 14 26 44 27 0 0 0 7 7 14 6 6 14 28 55 33 31 0 7 7 10 10 10 10 10 10 10 10 10 10 10 10 10	N. C. State 6 Clemson 8 Texas A&M 14 North Carolina 27 Auburn 20 South Carolina 6 Navy 40 Miami (Fla.) 14 Virginia 6 1959 (5-5-0) West Va. 7 Texas 26 Syracuse 29 Wake Forest 10 North Carolina 7 South Carolina 2 Navy 22 Clemson 25 Virginia 12 N. C. State 28 1960 (6-4-0) West Va. 8 Texas 34 Duke 20 N. C. State 13 Clemson 17 Wake Forest 13 South Carolina 0 Penn State 28 North Carolina 19	7 10 10 7 27 7 6 27 7 34 7 21 28 14 21 10 17 21	Ohio U. 7 Syracuse 24 Wake Forest 7 North Carolina 12 N. C. State 29 South Carolina 14 Navy 19 Clemson 0 Virginia 33 Penn State 19 1966 (4-6) Penn State 15 Wake Forest 7 Syracuse 34 Duke 19 West Va. 9 South Carolina 2 N. C. State 24 Clemson 14 Virginia 41 Florida State 45 1967 (0-9) Oklahoma 35 Syracuse 7 N. C. State 31 North Carolina 14 South Carolina 31 Penn State 38 Clemson 28 Wake Forest 35	14 14 13 6 23 38 27 14 27 24 26 28 12 23 37 14 24 24 26 31 8	North Carolina 35 Wake Forest 18 Syracuse 21 South Carolina 35 Florida 27 V.M.I. 0 Penn State 63 Clemson 20 Virginia 29 1972 (5-5-1) N.C. State 24 North Carolina 31 V.M.I. 16 Syracuse 16 Wake Forest 0 Villanova 7 Duke 20 Virginia 23 Penn State 46 Clemson 6 Miami (Fla.) 28 1973 (8-4) West Virginia 20 North Carolina 3 Villanova 3 Syracuse 0 N.C. State 24 Wake Forest 0 Duke 10
21 0 0 0 7 7 10 14 26 44 27 0 0 0 7 7 14 6 6 14 28 55 33 31 0 7 7 10 10 10 10 10 10 10 10 10 10 10 10 10	N. C. State 6 Clemson 8 Texas A&M 14 North Carolina 27 Auburn 20 South Carolina 6 Navy 40 Miami (Fla.) 14 Virginia 6 1959 (5-5-0) West Va. 7 Texas 26 Syracuse 29 Wake Forest 10 North Carolina 7 South Carolina 22 Navy 22 Clemson 25 Virginia 12 N. C. State 28 Texas 34 Duke 20 N. C. State 13 Clemson 17 Wake Forest 13 South Carolina 0 Penn State 28 North Carolina 0 Penn State 28 North Carolina 19 Virginia 19 Virginia 19	7 10 10 7 27 7 6 27 7 34 7 21 28 14 21 10 17 21	Ohio U. 7 Syracuse 24 Wake Forest 7 North Carolina 12 N. C. State 29 South Carolina 14 Navy 19 Clemson 0 Virginia 33 Penn State 19 1966 (4-6) Penn State 15 Wake Forest 7 Syracuse 34 Duke 19 West Va. 9 South Carolina 2 N. C. State 24 Clemson 14 Virginia 41 Florida State 45 1967 (0-9) Oklahoma 35 Syracuse 7 N. C. State 31 North Carolina 14 South Carolina 31 Penn State 38 Clemson 28 Wake Forest 35	14 14 13 6 23 38 27 14 27 24 26 28 12 23 37 14 24 16 31 8	North Carolina 35 Wake Forest 18 Syracuse 21 South Carolina 35 Florida 27 V.M.I. 0 Penn State 63 Clemson 20 Virginia 29 1972 (5-5-1) N.C. State 24 North Carolina 31 V.M.I. 16 Syracuse 16 Wake Forest 0 Villanova 7 Duke 20 Virginia 23 Penn State 46 Clemson 6 Miami (Fla.) 28 1973 (8-4) West Virginia 20 North Carolina 3 Villanova 3 Syracuse 0 N.C. State 24 Wake Forest 0 Duke 10 Penn State 42
21 0 10 0 7 10 14 26 44 27 0 0 7 14 6 6 14 28 55 33 3 1 0 7 7 10 10 14 14 14 14 14 14 14 14 14 15 16 16 16 16 17 16 17 16 17 17 18 17 18 18 18 18 18 18 18 18 18 18 18 18 18	N. C. State 6 Clemson 8 Texas A&M 14 North Carolina 27 Auburn 20 South Carolina 6 Navy 40 Miami (Fla.) 14 Virginia 6 1959 (5-5-0) West Va. 7 Texas 26 Syracuse 29 Wake Forest 10 North Carolina 7 South Carolina 22 Navy 22 Clemson 25 Virginia 12 N. C. State 28 1960 (6-4-0) West Va. 8 Texas 34 Duke 20 N. C. State 13 Clemson 17 Wake Forest 13 South Carolina 0 Penn State 28 North Carolina 0 Penn State 28 North Carolina 19 Virginia 19	7 10 10 7 27 7 6 27 7 34 7 21 28 14 21 10 17 21	Ohio U. 7 Syracuse 24 Wake Forest 7 North Carolina 12 N. C. State 29 South Carolina 14 Navy 19 Clemson 0 Virginia 33 Penn State 19 1966 (4-6) Penn State 15 Wake Forest 7 Syracuse 34 Duke 19 West Va. 9 South Carolina 2 N. C. State 24 Clemson 14 Virginia 41 Florida State 45 1967 (0-9) Oklahoma 35 Syracuse 7 N. C. State 31 North Carolina 14 South Carolina 31 Penn State 38 Clemson 28 Wake Forest 35	14 14 13 6 23 38 27 14 27 24 26 28 12 23 37 14 24 16 31 8	North Carolina 35 Wake Forest 18 Syracuse 21 South Carolina 35 Florida 27 V.M.I. 0 Penn State 63 Clemson 20 Virginia 29 1972 (5-5-1) N.C. State 24 North Carolina 31 V.M.I. 16 Syracuse 16 Wake Forest 0 Villanova 7 Duke 20 Virginia 23 Penn State 46 Clemson 6 Miami (Fla.) 28 1973 (8-4) West Virginia 20 North Carolina 3 Villanova 3 Syracuse 0 N.C. State 24 Wake Forest 0 Duke 10 Penn State 42 Virginia 0
21 0 0 0 7 7 10 14 26 44 27 0 0 0 7 7 14 6 6 14 28 55 33 3 1 10 10 10 10 10 10 10 10 10 10 10 10 1	N. C. State 6 Clemson 8 Texas A&M 14 North Carolina 27 Auburn 20 South Carolina 6 Navy 40 Miami (Fla.) 14 Virginia 6 1959 (5-5-0) West Va. 7 Texas 26 Syracuse 29 Wake Forest 10 North Carolina 7 South Carolina 22 Navy 22 Clemson 25 Virginia 12 N. C. State 28 1960 (6-4-0) 8 Texas 34 Duke 20 N. C. State 13 Clemson 17 Wake Forest 13 South Carolina 0 Penn State 28 North Carolina 19 Virginia 12 1961 (7-3-0) SMU 6 Clemson 21 </td <td>7 10 10 7 27 7 6 27 7 34 7 21 28 14 21 10 17 21</td> <td>Ohio U. 7 Syracuse 24 Wake Forest 7 North Carolina 12 N. C. State 29 South Carolina 14 Navy 19 Clemson 0 Virginia 33 Penn State 19 1966 (4-6) Penn State 15 Wake Forest 7 Syracuse 34 Duke 19 West Va. 9 South Carolina 2 N. C. State 24 Clemson 14 Virginia 41 Florida State 45 1967 (0-9) Oklahoma 35 Syracuse 7 N. C. State 31 North Carolina 14 South Carolina 31 Penn State 38 Clemson 28 Wake Forest 35</td> <td>14 14 13 6 23 38 27 14 27 24 26 28 12 23 37 14 24 16 31 8</td> <td>North Carolina 35 Wake Forest 18 Syracuse 21 South Carolina 35 Florida 27 V.M.I. 0 Penn State 63 Clemson 20 Virginia 29 1972 (5-5-1) N.C. State 24 North Carolina 31 V.M.I. 16 Syracuse 16 Wake Forest 0 Villanova 7 Duke 20 Virginia 23 Penn State 46 Clemson 6 Miami (Fla.) 28 1973 (8-4) West Virginia 20 N.C. State 24 Wake Forest 0 Duke 10 Penn State 42 Virginia 0 Clemson 13</td>	7 10 10 7 27 7 6 27 7 34 7 21 28 14 21 10 17 21	Ohio U. 7 Syracuse 24 Wake Forest 7 North Carolina 12 N. C. State 29 South Carolina 14 Navy 19 Clemson 0 Virginia 33 Penn State 19 1966 (4-6) Penn State 15 Wake Forest 7 Syracuse 34 Duke 19 West Va. 9 South Carolina 2 N. C. State 24 Clemson 14 Virginia 41 Florida State 45 1967 (0-9) Oklahoma 35 Syracuse 7 N. C. State 31 North Carolina 14 South Carolina 31 Penn State 38 Clemson 28 Wake Forest 35	14 14 13 6 23 38 27 14 27 24 26 28 12 23 37 14 24 16 31 8	North Carolina 35 Wake Forest 18 Syracuse 21 South Carolina 35 Florida 27 V.M.I. 0 Penn State 63 Clemson 20 Virginia 29 1972 (5-5-1) N.C. State 24 North Carolina 31 V.M.I. 16 Syracuse 16 Wake Forest 0 Villanova 7 Duke 20 Virginia 23 Penn State 46 Clemson 6 Miami (Fla.) 28 1973 (8-4) West Virginia 20 N.C. State 24 Wake Forest 0 Duke 10 Penn State 42 Virginia 0 Clemson 13
21 0 0 0 7 7 10 14 26 44 27 0 0 0 7 7 14 6 6 14 28 55 33 3 1 10 10 10 10 10 10 10 10 10 10 10 10 1	N. C. State 6 Clemson 8 Texas A&M 14 North Carolina 27 Auburn 20 South Carolina 6 Navy 40 Miami (Fla.) 14 Virginia 6 1959 (5-5-0) West Va. 7 Texas 26 Syracuse 29 Wake Forest 10 North Carolina 2 North Carolina 22 Virginia 12 N. C. State 28 1960 (6-4-0) West Va. 8 Texas 34 Duke 20 N. C. State 13 Clemson 17 Wake Forest 13 South Carolina 0 Penn State 28 North Carolina 19 Virginia 12 1961 (7-3-0) SMU 6 Clemson 21 Syracuse 21	7 10 10 7 27 7 6 27 7 34 7 21 28 14 21 10 17 21	Ohio U. 7 Syracuse 24 Wake Forest 7 North Carolina 12 N. C. State 29 South Carolina 14 Navy 19 Clemson 0 Virginia 33 Penn State 19 1966 (4-6) Penn State 15 Wake Forest 7 Syracuse 34 Duke 19 West Va. 9 South Carolina 2 N. C. State 24 Clemson 14 Virginia 41 Florida State 45 1967 (0-9) Oklahoma 35 Syracuse 7 N. C. State 31 North Carolina 14 South Carolina 31 Penn State 38 Clemson 28 Wake Forest 35	14 14 13 6 23 38 27 14 27 24 26 28 12 23 37 14 24 16 31 8	North Carolina 35 Wake Forest 18 Syracuse 21 South Carolina 35 Florida 27 V.M.I. 0 Penn State 63 Clemson 20 Virginia 29 1972 (5-5-1) N.C. State 24 North Carolina 31 V.M.I. 16 Syracuse 16 Wake Forest 0 Villanova 7 Duke 20 Virginia 23 Penn State 46 Clemson 6 Miami (Fla.) 28 1973 (8-4) West Virginia 20 North Carolina 3 Villanova 3 Syracuse 0 N.C. State 24 Wake Forest 0 Duke 10 Penn State 42 Virginia 0
21 0 0 0 7 7 10 14 26 44 27 0 0 0 7 7 14 6 6 14 28 55 33 3 1 10 10 10 10 10 10 10 10 10 10 10 10 1	N. C. State 6 Clemson 8 Texas A&M 14 North Carolina 27 Auburn 20 South Carolina 6 Navy 40 Miami (Fla.) 14 Virginia 6 1959 (5-5-0) West Va. 7 Texas 26 Syracuse 29 Wake Forest 10 North Carolina 7 South Carolina 22 Navy 22 Clemson 25 Virginia 12 N. C. State 28 1960 (6-4-0) 8 Texas 34 Duke 20 N. C. State 13 Clemson 17 Wake Forest 13 South Carolina 0 Penn State 28 North Carolina 19 Virginia 12 1961 (7-3-0) SMU 6 Clemson 21 </td <td>7 10 10 7 27 7 6 27 7 34 7 21 28 14 21 10 17 21</td> <td>Ohio U. 7 Syracuse 24 Wake Forest 7 North Carolina 12 N. C. State 29 South Carolina 14 Navy 19 Clemson 0 Virginia 33 Penn State 19 1966 (4-6) Penn State 15 Wake Forest 7 Syracuse 34 Duke 19 West Va. 9 South Carolina 2 N. C. State 24 Clemson 14 Virginia 41 Florida State 45 1967 (0-9) Oklahoma 35 Syracuse 7 N. C. State 31 North Carolina 14 South Carolina 31 Penn State 38 Clemson 28 Wake Forest 35</td> <td>14 14 13 6 23 38 27 14 27 24 26 28 12 23 37 14 16 31 8 13 23 31 38 22 37 30 22 37 30 22 33 32 38 31 31 31 31 31 31 31 31 31 31 31 31 31</td> <td>North Carolina 35 Wake Forest 18 Syracuse 21 South Carolina 35 Florida 27 V.M.I. 0 Penn State 63 Clemson 20 Virginia 29 1972 (5-5-1) N.C. State 24 North Carolina 31 V.M.I. 16 Syracuse 16 Wake Forest 0 Villanova 7 Duke 20 Virginia 23 Penn State 46 Clemson 6 Miami (Fla.) 28 1973 (8-4) West Virginia 20 North Carolina 3 Syracuse 0 N.C. State. 24 Wake Forest 0 Duke 10 Penn State 42 Virginia 0 Clemson 13 Tulane 9</td>	7 10 10 7 27 7 6 27 7 34 7 21 28 14 21 10 17 21	Ohio U. 7 Syracuse 24 Wake Forest 7 North Carolina 12 N. C. State 29 South Carolina 14 Navy 19 Clemson 0 Virginia 33 Penn State 19 1966 (4-6) Penn State 15 Wake Forest 7 Syracuse 34 Duke 19 West Va. 9 South Carolina 2 N. C. State 24 Clemson 14 Virginia 41 Florida State 45 1967 (0-9) Oklahoma 35 Syracuse 7 N. C. State 31 North Carolina 14 South Carolina 31 Penn State 38 Clemson 28 Wake Forest 35	14 14 13 6 23 38 27 14 27 24 26 28 12 23 37 14 16 31 8 13 23 31 38 22 37 30 22 37 30 22 33 32 38 31 31 31 31 31 31 31 31 31 31 31 31 31	North Carolina 35 Wake Forest 18 Syracuse 21 South Carolina 35 Florida 27 V.M.I. 0 Penn State 63 Clemson 20 Virginia 29 1972 (5-5-1) N.C. State 24 North Carolina 31 V.M.I. 16 Syracuse 16 Wake Forest 0 Villanova 7 Duke 20 Virginia 23 Penn State 46 Clemson 6 Miami (Fla.) 28 1973 (8-4) West Virginia 20 North Carolina 3 Syracuse 0 N.C. State. 24 Wake Forest 0 Duke 10 Penn State 42 Virginia 0 Clemson 13 Tulane 9
21 0 10 0 7 7 10 14 26 44 27 0 0 7 7 14 6 6 14 28 55 33 3 1 1 0 7 7 10 10 10 10 10 10 10 10 10 10 10 10 10	N. C. State 6 Clemson 8 Texas A&M 14 North Carolina 27 Auburn 20 South Carolina 6 Navy 40 Miami (Fla.) 14 Virginia 6 1959 (5-5-0) West Va. 7 Texas 26 Syracuse 29 Wake Forest 10 North Carolina 27 South Carolina 22 Virginia 12 N. C. State 28 1960 (6-4-0) 20 West Va. 8 Texas 34 Duke 20 N. C. State 13 Clemson 17 Wake Forest 13 South Carolina 19 Virginia 12 North Carolina 19 Virginia 12 1961 (7-3-0) SMU 6 Clemson 21 Syracuse 21	7 10 10 7 27 7 6 27 7 34 7 21 28 14 21 10 17 21	Ohio U. 7 Syracuse 24 Wake Forest 7 North Carolina 12 N. C. State 29 South Carolina 14 Navy 19 Clemson 0 Virginia 33 Penn State 19 1966 (4-6) Penn State 15 Wake Forest 7 Syracuse 34 Duke 19 West Va. 9 South Carolina 2 N. C. State 24 Clemson 14 Virginia 41 Florida State 45 1967 (0-9) Oklahoma 35 Syracuse 7 N. C. State 31 North Carolina 14 South Carolina 31 Penn State 38 Clemson 28 Wake Forest 35	14 14 13 6 23 38 27 14 27 24 26 28 12 23 37 14 16 31 8 13 23 31 38 22 37 30 22 37 30 22 33 32 38 31 31 31 31 31 31 31 31 31 31 31 31 31	North Carolina 35 Wake Forest 18 Syracuse 21 South Carolina 35 Florida 27 V.M.I. 0 Penn State 63 Clemson 20 Virginia 29 1972 (5-5-1) N.C. State 24 North Carolina 31 V.M.I. 16 Syracuse 16 Wake Forest 0 Villanova 7 Duke 20 Virginia 23 Penn State 46 Clemson 6 Miami (Fla.) 28 1973 (8-4) West Virginia 20 N.C. State 24 Wake Forest 0 Duke 10 Penn State 42 Virginia 0 Clemson 13
21 0 10 0 7 7 10 14 26 44 27 0 0 7 7 14 6 6 14 28 55 33 31 0 7 7 10 11 11 15 15 16 17 17 18 18 18 18 18 18 18 18 18 18 18 18 18	N. C. State 6 Clemson 8 Texas A&M 14 North Carolina 27 Auburn 20 South Carolina 6 Navy 40 Miami (Fla.) 14 Virginia 6 1959 (5-5-0) West Va. 7 Texas 26 Syracuse 29 Wake Forest 10 North Carolina 2 North Carolina 22 Virginia 12 N. C. State 28 1960 (6-4-0) West Va. 8 Texas 34 Duke 20 N. C. State 13 Clemson 17 Wake Forest 13 South Carolina 0 Penn State 28 North Carolina 19 Virginia 12 1961 (7-3-0) SMU 6 Clemson 21 Syracuse 21	7 10 10 7 27 7 6 27 7 34 7 21 28 14 21 10 17 21	Ohio U. 7 Syracuse 24 Wake Forest 7 North Carolina 12 N. C. State 29 South Carolina 14 Navy 19 Clemson 0 Virginia 33 Penn State 19 1966 (4-6) Penn State 15 Wake Forest 7 Syracuse 34 Duke 19 West Va. 9 South Carolina 2 N. C. State 24 Clemson 14 Virginia 41 Florida State 45 1967 (0-9) Oklahoma 35 Syracuse 7 N. C. State 31 North Carolina 14 South Carolina 31 Penn State 38 Clemson 28 Wake Forest 35	14 14 13 6 23 38 27 14 27 24 26 28 12 23 37 14 16 31 8 13 23 31 38 22 37 30 22 37 30 22 31 31 31 31 31 31 31 31 31 31 31 31 31	North Carolina 35 Wake Forest 18 Syracuse 21 South Carolina 35 Florida 27 V.M.I. 0 Penn State 63 Clemson 20 Virginia 29 1972 (5-5-1) N.C. State 24 North Carolina 31 V.M.I. 16 Syracuse 16 Wake Forest 0 Villanova 7 Duke 20 Virginia 23 Penn State 46 Clemson 6 Miami (Fla.) 28 1973 (8-4) West Virginia 20 North Carolina 3 Syracuse 0 N.C. State. 24 Wake Forest 0 Duke 10 Penn State 42 Virginia 0 Clemson 13 Tulane 9

MARYLAND COACHES DOWN THE YEARS

MARYLAND AGGIES

UNIVERSITY OF MARYLAND

Year	Head Coach	WLT	1920 \	720	1956	271
			1921	3 5 1	1957 Y Tommy Mont	5 5 0
1892	*W. W. Skinner	030	1922	4 5 1	1958	460
1893	*S. H. Harding	600	1923	7 2 1	1959 \	5 5 0
1894	*J. G. Bannon	3 3 0	1924	3 3 3	1960	6 4 0
1895	No Team		1925	251	1961	7 3 0
1896	*Grenville Lewis	622	1926	5 4 1	1962 > Tom Nugent	6 4 0
1897	*John Lillibridge	2 4 0	1927 > H. C. Byrd	470	1963	3 7 0
1898	*J. F. Kenly	250	1928	6 3 1	1964	5 5 0
1899	*S. M. Cooke	1 4 0	1929	4 4 2	1965	460
1900	*F. H. Peters	3 4 1	1930	7 5 0	1966 Lou Saban	460
1901	*E. B. Dunbar	170	1931	8 1 1	1967 Bob Ward	090
1902	D. John Markey	352	1932	560	1968 Bob Ward	280
1903	D. John Markey	7 4 0	1933	3 7 0	1969 Roy Lester	3 7 0
1904	D. John Markey	2 4 2	1934	7 3 0	1970 Roy Lester	290
1905	Fred Nielsen	640	1935) Jack Faber	7 2 2	1971 Roy Lester	290
1906	Fred Nielsen	5 3 0	1936	650	1972 Jerry Claiborne	5 5 1
1907	C. G. Church & C. W. Melick	360	1937	8 2 0	1973 Jerry Claiborne	8 4 0
1908	Bill Lang	380	1938 Frank M. Dobson	270	•	
1909	8arney Cooper & E. P. Larkir	250	1939	270	81 Year Totals	377 340 37
1910	R. Alston	4 3 1	1940 Jack Faber, Al Heagy	261		
1911	C. F. Donnelly & H. C. Byrd	4 4 2	1941 Al Woods	3 5 1		
1912	1	6 1 1	1942 Clark Shaughnessy	720		
1913	H. C. Byrd	630	1943 Clarence Spears	4 5 0	*Teams coached by captai	ine
1914	n. c. byłd	5 3 0	1944 Clarence Spears	171	a Gator Bowl co-champio	
1915	J	6 3 0	1945 Paul "Bear" Bryant	6 2 1	Georgia, 20-20	113, 1164
			1946 Clark Shaughnessy	360	b Gator Bowl champions,	defeated
			1947 - a \	722	Missouri. 20-7	deredica
	MARYLAND STATE		1948	6 4 0	c Sugar Bowl champions,	defeated
			1949 - b	9 1 0	Tennessee, 28-13	delegied
			1950	7 2 1	d National champions, los	et to Oklahoma
			1951 - c ⟩Jim Tatum	10 0 0	in Orange Bowl	oc to Oktonoma
1916		6 2 0	1952	720	e Orange Bowl, lost to Ok	Jahoma 6-20
1917	LI C Bornel	4 3 1	1953 - d	10 1 0	5 5 1411.90 20111, 1031 10 01	
1918	H. C. Byrd	4 1 1	1954	721		
1919		5 4 0	1955 - e J	10 1 0		

ALL TIME MARYLAND FOOTBALL RECORDS AGAINST ALL OPPONENTS

						•					
	W	L	Т	Gallaudet	9	6	1	Orient Ath. Club	1	0	0
		_	_	Georgetown Univ	6	9	0	Pennsylvania	1	4	0
Air Force Acad	2	0	0	Georgetown Prep	1	1	0	Penn State	1	19	.0
Alabama	1	1	0	George Washington	10	3	0	Penn Military	3	1	0
Alex. High	1	0	0	Univ. of Georgia	3	2	1	Princeton	Ō	2	ō
American Univ	0	1	0	Gibralter Ath. Club	ō	1	Ò	Randorph Macon Col	0	2	1
Auburn Univ	1	1	0	Gonzaga High	1	1	Ô	Rich, Army Air 8ase	1	0	Ö
Bainbridge Training	1	1	0	Greenville (SC) AAB	1	ò	õ	Richmond Univ	9	5	2
8altimore City Col	2	0	0	Guilford Col	1	0	ő		3	1	0
Baltimore Med. Col	0	1	0	-	1	0	0	Rock Hill Col	4	3	0
Baltimore Poly	3	1	0	Gunton Temple Bapt, Ch.			_	Rutgers Univ		-	0
Baylor Univ	í	1	0	Hampden-Sydney	2	2	0	St. Johns Col	18	11	_
Bethel Mil. Acad	1	0	0	Haverford Col	0	2	0	Univ. of S. C.	17	11	0
Boston Univ	2	0	0	Indiana Univ	0	2	0	SMU	2	0	0
8usiness High	1	0	0	Johns Hopkins	16	11	5	Swarthmore Col	0	1	0
Carnegie Tech	0	1	0	Univ. of Kentucky	1	1	1	Syracuse Univ	6	13	1
Catholic Univ.	8	1	2	Lakehurst Nav. Air St	1	0	0	Tech. High	5	2	0
	6	2	0	Louisiana State Univ	3	0	0	UCLA	1	1	0
Central High	1	0	0	U. S. Marine Barracks	1	0	0	Univ. of Tenn	1	2	0
Charlotte Hall Mil	0	1	0	Merchant Marine Acad	1	0	0	Univ. of Texas	0	2	0
Chicago Univ	_	-	_	Miami (Florida)	5	5	0	Texas A & M	0	2	0
Clemson Univ.	11	10	1	Miami (Ohio)	ō	1	0	Third Army Corps	1	0	0
Clifton Ath. Club	1	0	0	Michigan State	1	4	0	Tulane Univ	1	1	0
Columbia Ath. Club	0	1	0	Mississippi	1	1	ō	Vanderbilt	1	5	0
Connecticut	1	0	0	Missouri	6	Ó	ō	Villanova	2	2	0
Curtis Bay Coast Guard .	0	1	0	Mt. St. Joseph's Col	2	0	Õ	Virginia	21	15	2
Delaware	3	5	1	Mt. St. Mary's Col	2	2	1	Virginia Mil. Inst	14	9	2
Dickinson Col	1	0	0	Mt. Washington Club	ō	1	ó	Virginia Tech	14	10	0
Duke Univ	4	14	0	Navv	5	14	ő	Wake Forest	14	7	1
Duquesne Univ	1	0	0	New York Univ	2	0	ő	Walbrook Ath. Club	0	1	0
Eastern High	4	0	0		15	22	1	Washington & Lee	13	5	2
Episcopal High	0	3	0	Univ. of N. C	11	15	4	Washington Col	18	3	1
Univ. of Florida	5	8	0	N. C. State			•	Western High	0	0	1
Florida State	0	2	0	Ohio Univ	1	0	0	Western Md	18	13	1
Fortress Monroe	0	0	1	Oklahoma Univ	0	4	0	West Va	7	5	2
Fredericksburg Col	2	0	0	Old Univ. of Md	3	2	1	William & Mary	1	2	0
				Olympia Ath. Club	1	0	0	Yale Univ	2	8	1
				55							

DR. WILSON H. ELKINS PRESIDENT UNIVERSITY OF MARYLAND

This year Dr. Elkins completed his twentieth year at the University as its twenty-first president. He is chief executive officer of the Board of Regents and head of the growing five-campus system which includes University College and its world-wide program of education.

During his period in office, President Elkins has seen the University grow from an annual enrollment of 8,500 students to more than 70,000. The total operating budget which was \$23 million in 1954 in more than \$225 million this year.

In addition to degrees from the University of Texas, Dr. Elkins earned his B.Litt. and Ph.D. degrees at Oxford University as a Rhodes Scholar.

Long a sports enthusiast and an avid golfer, Maryland's President was elected to the Texas Sports Hall of Fame in 1963 and was the recipient of the Distinguished Alumnus Award from the University of Texas in 1972. While an undergraduate there he earned eight varsity letters in football, basketball, and track.

Dr. Elkins began his professional career as a history instructor before serving as President of San Angelo Junior College and Texas Western College (the University of Texas at El Paso).

He is a member of the Southern Regional Education Board and past president of the National Association of



State Universities and Land-Grant Colleges, the Middle States Association of Colleges and Secondary Schools, and the Southern University Conference.



ALFRED J. HANLON

ASSISTANT DIRECTOR OF ATHLETICS

Alfred J. Hanlon is concerned primarily with scheduling, team travel, personnel policies and general office administration. He has been with the Athletic Department since 1969, when he retired from the U.S. Air Force with the rank of colonel after directing the Maryland AFROTC program for two years.

A rated command pilot, Hanlon commanded a heavy bomber squadron in England and North Africa during World War II. He has served in a wide variety of command an dstaff positions since that time. His military decorations include the Legion of Merit, the Air Medal with two oak leaf clusters, the Air Force Commendation Medal and the Presidential Unit Citation Badge.

Hanlon is a native of Boston and a 1939 graduate of Harvard University, where he was a varsity letterman in track. He is married to the former Barbara Foster of Boston, and they have three grown children, Christopher, Brenda and Mark.



Athletic Council

Dr. John E. Faber, Jr. (Faculty Chairman)

Dr. John W. Churchill (Assoc. Prof. of Recreation)

Dr. James W. Dally (Prof. & Chairman Mechanical Engr.)

Miss Dorothy McKnight (Asst. Prof. Physical Education &

Coordinator of Women's Intercollegiate Athletics)
Dr. John Curtis (Prof. & Head Agric. & Res. Econ.)

Dr. Charles Taff (Prof. & Head Bus. Admin.)

Dr. Herman Belz (Assoc. Prof. History)

Dr. Robert Wiley (Prof. Horticulture & President, Alumni Assoc.)

Mr. Mark Strumpf (President SGA)

Mr. James H. Kehoe Jr. (Director of Athletics)



DR. JOHN E. FABER

CHAIRMAN, THE ATHLETIC COUNCIL

First appointed to the athletic council in 1951, Dr. John Faber has served as its chairman since 1963. Dr. Faber is the University's representative to the Atlantic Coast Conference. He is currently serving his second term as President of the ACC having also served in 1969-70.

For 36 years Dr. Faber served as lacrosse coach at the University. During that time the accomplishments of his

teams secured a place for him as one of the greatest names in Maryland athletic history. He won 276 games suffering only 75 losses with two ties. Five times his Terps were undisputed national champions and two other times they shared that honor with another school.

A professor in the microbiology department, the University is fortunate to have such a man as its Faculty Chairman of Athletics.



EXECUTIVE DIRECTOR MARYLAND EDUCATIONAL FOUNDATION

Col. Thomas M. Fields

When Jim Kehoe assumed the duties as Director of Athletics at the University of Maryland he realized that financial stability was absolutely necessary to achieve the goals he set for Maryland athletics.

Kehoe has achieved many of those goals and financial stability is one of them. The University athletic department was one of only 10 percent in the nation that operated without a deficit last year and Tom Fields had a big hand in achieving that goal.

When Kehoe lured Col. Fields into retirement from the Marine Corps, contributions to the Maryland Education Foundation were minimal. For the fiscal year ending June 30, 1970, the contributions totaled approximately \$30,000.

For the fiscal year ending June 30, 1974, contributions totaled just over \$386,000, an increase of over 1200 per-

During the past year the Terrapin Club renewed 96 percent of their contributions and the membership now stands at 1200, quite a jump from the 132 original members.

Of the 1200 members, six are life members, (\$10,000 contribution), 102 are Diamondback members (\$1,000 annual contribution) 380 are Gold members (\$500 annual contribution) and 712 are Silver members (\$100 or more annual contribution).

The goal established by Col. Fields last year was \$350,000 and everyone termed that an unrealistic goal. However as he has with each previous goal Fields once again topped it with his \$386,000 and now has a goal of \$500,000 for the coming year with a membership increase to 2000.

With the results he has achieved in the past through hard work and determination he will achieve that goal as well.

The former Maryland All-American distance runner and teammate of Kehoe's took over his duties at Maryland in 1970 and his success has followed the pattern of his life.

His service to his country followed the same pattern he established as a track star for the Terrapins and recently as a University Administrator.

During World War II he served in combat on Guadalcanal, Vella Lavella, Bouganville and Iowa Jima. He also served in Korea and Vietnam and at the time of his retirement from the Corps he was the Deputy Director of Information Headquarters Marine Corps.

Colonel Fields and his wife, the former Patricia T. Hansel, have four children. They are Thomas M. Jr. 19, Karen 18, Lori 16 and David 14.



SPORTS INFORMATION DIRECTOR

John W. "Jack" Zane (Maryland '60)

The duties of a sports information director are primarily to disseminate information concerning the various athletic teams and at Maryland this means continuous work with teams of championship caliber.

The many outstanding young men and women at Maryland provide a wealth of material for the news media and the information is well received.

Zane assumed the duties as SID at Maryland in 1970 after serving as an Associate with Dan Daniels for a year, and following six years as SID at George Washington University.

He has hosted the news media for National Championships in Basketball, Wrestling and Lacrosse, for one of the finest Holiday basketball tournaments in the nation, the Maryland Invitational, and annually for one of the major Invitational Indoor Track Meets.

Maryland publications in Wrestling and Lacrosse have been honored by COSIDA as being among the best in the nation the past two years.

Zane received his degree in Journalism from Maryland and while a undergraduate served as the first Executive Sports Editor of the Diamondback and SMC of Pi Kappa Alpha Fraternity. He was a member of the Sigma Delta Chi Journalism Fraternity at Maryland and now is a member of the Maryland Professional Chapter.

While at GW he served as President of the Southern Conference SID's and on the Executive Committee of the Southern Conference Sportswriters Association and currently serves on the Public Relations Committee of the Atlantic Coast Conference.

He is a member of Co-SIDA, the Football Writers and Basketball Writers of America, the Sports Reporters Association of Baltimore and ACC Sportswriters. He is also a member of the Washington D.C. Touchdown Club and Maryland's Terrapin Club. This past year he was honored with a Honorary Membership in Maryland's "M" Club.

In 1970 and each subsequent year he has been listed among Personalities of the South a annual biographical publication.

A graduate of Southern High of Lothian, Maryland he served four and a half years in the Navy before enrolling at Maryland. He is married to the former Judy Allen of Fayetteville, West Virginia, a graduate of The George Washington University.

Assistant to

the Athletic Director

Russ Potts, Assistant to the Athletic Director for Promotions and Advertising, has added a new dimension to the Maryland athletic department. His duties encompass three areas: (a) All advertising sales for the athletic department such as printed programs, scoreboard and sponsorship of the football and basketball radio networks, (b) ticket promotions for football and basketball, and (c) all television and radio negotiations.

Potts also supervises arrangements for the Jerry Claiborne and Lefty Driesell television shows seen on WMAL-

TV in Washington.

The modern scoreboards in Cole Field House and Byrd Stadium are the sales work of the Winchester, Virginia native. The magic message systems have also added another advertising and promotion dimension to the Terrapin football and basketball games.

The football and basketball banquets, which have grown to be among the nation's best in college ranks, are also the

responsibility of the 35-year old Potts.

This year's football television schedule gives Maryland its' most extensive coverage in history with two games live (Florida and North Carolina) and four other games shown

on a delayed basis on WMAL and WBFF.

He directs the production of the nation's largest football and basketball printed programs. In addition, the football and basketball radio networks have grown from a humble beginning in 1970 to their current status of 28 for football and 35 for basketball.



THE MARYLAND FOOTBALL RADIO NETWORK

The Maryland football radio network will be heard over 28 stations in Maryland, the District of Columbia, Virginia and West Virginia for 1974. WMAL Radio of Washington is the originating station with Mal Campbell calling the action for the Terps and Len Hathaway doing the color. Network sponsors are: The F & M Schaefer Brewing Company (1/4 sponsorship), Shenandoah Downs-Charles Town Race Course (1/8 sponsorship), the Wild Life Preserve (1/8 sponsorship), and Maryland Apple Growers.

The network is the creation of Russ Potts, Sports Promotion Director at the University. As late as 1970, Maryland had only one station, but has experienced tremendous

growth in the past four years.



Potts is a 1964 Maryland graduate where he received a B.S. Degree in Journalism. He served as President of Phi Delta Theta Social Fraternity and Sigma Delta Journalism Fraternity during his undergraduate days at Maryland. He was selected to the 1966 edition of 'Outstanding Young Men in America.'

Russ is married to the former Emily Strite of Martinsburg, West Virginia. They are the parents of two daughters, Kristi (6) and Katie (3).

Ellen Futtrell of WMAL is the program director for the weekly broadcast of the Terps games, while Potts serves as network coordinator. Coach Jerry Claiborne will do a weekly pre-game show, beginning fifteen minutes before kickoff on all network stations.

WMAL	Washington, D.C.	(630)
	(Originating station)	
WCBM	Baltimore, Md.	(680)
WAMD	Aberdeen, Md.	(970)
WFMD	Frederick, Md.	(930)
WFRE-FM	Frederick, Md.	(99.9)
WMSG	Oakland, Md.	(1050)
WARK	Hagerstown, Md.	(1490)
WNAV	Annapolis, Md.	(1430)
WMSG-FM	Oakland, Md.	(92.1)
WTTR	Westminster, Md.	(1470)
WTHU	Thurmont, Md.	(1450)
WARK-FM	Hagerstown, Md.	(106.9)
WBOC	Salisbury, Md.	(960)
WDMV	Pocomoke City, Md.	(540)
WETT	Ocean City, Md.	(1590)
WCUM	Cumberland, Md.	(1230)
WHPL	Winchester, Va.	(610)
WNAV-FM	Annapolis, Md.	(99.1)
WEFG-FM	Winchester, Va.	(102.5)
WCST-FM	Berkeley Springs, W. Va.	(93.5)
WCTR	Chestertown, Md.	(1530)
WCUM-FM	Cumberland, Md.	(102.9)
WCST	Berkeley Springs, W. Va.	(1010)
WEMD	Easton, Md.	(1460)
WCEM	Cambridge, Md.	(1240)
WKIK	Leonardtown, Md.	(1370)
WKLP	Keyser, W. Va.	(1390)
WASA	Havre de Grace, Md.	(1330)

THE TRAINING STAFF



DR. STANFORD A. LAVINE - Team Physician

Dr. Stanford A. Lavine is Terrapin Team Physician.

As a quarterback on the 1949 Maryland eleven, Stan established one Terrapin record and shares another.

Against South Carolina, Lavine passed 15 yards to Ed Bolton who ran 77 yards to score. The 92-yard touchdown play remains the longest scoring pass and run in the Maryland record book.

Against George Washington, Lavine completed three touchdown passes, a mark he shares with several other Terp quarterbacks.

Dr. Lavine is an orthopedic surgeon.



ASSISTANT TRAINER — John J. Bush

John J. Bush joined the Maryland training staff two years ago to assist with the Football duties and also serve as the Head Basketball Trainer.

In his first year with the Terp Basketball team he was kept busy but despite numerous plaguing injuries kept the squad active through the finals of the NCAA Eastern Regionals.

The 1969 graduate of Florida State came to Maryland from the U.S. Army where he served with the Airborne Rangers. He holds a private pilot's license and is a 27 year old bachelor.



TRAINER - WILLIAM FRY

William "Spider" Fry, a 1951 graduate of the University, returned to his alma Mater in March, 1967, as Head Trainer of Athletics. He had served for five years in a similar capacity at Dartmouth College.

As an undergraduate, Fry earned his letter in varsity soccer and a B.S. degree in Physical Education. He was an assistant trainer for several years before becoming head trainer at Dartmouth in 1962. He was director of District III for the National Athletic Trainers Association in 1958

Spider and Sandy (Penn State '61) have one daughter, Elizabeth Kay, who has just turned six.



ASSISTANT TRAINER — Robert James Weir

Jim Weir, a 10 year veteran of the United States Navy, joined the athletic department as assistant trainer in 1970. He trained for three years at the Naval Academy under Red Romo as a Hospitalman 2nd class in the Navy.

A native of Chelsea, Michigan he attended Oliver College prior to entering the Navy and is a graduate of the Navy Physical Therapy Technical School.

Jim, 35, and his wife Merlene have two sons James 11, and Robert 8.

Athletic Department Staff

Mailing Address: Box 295

College Park, Md.

20740

Telephone; AREA CODE (301)

ADMINISTRATION

Athletic Director – Jim Kehoe	454-4705
Assistant AD – Al Hanlon	454-4706
Assistant to AD – Russ Potts	454-4687
Administrative Asst. – Frank Gray	454-2641
Faculty Chairman – Jack Faber	454-4705
Business Manager — Bob Wall	454-2122
Educational Found. — Col. Tom Fields	454-4562
M Club — Al Heagy	454-5158
Coor. Women's Ath Dorothy McKnight	454-2625
Director of Golf Course - Frank Cronin	454-2131

COACHES - MEN

Basketball – Left Driesell	2126
Basketball-Assistants: Joe Harrington454-	4112
Dave Pritchett454	4112
Howard White454	4112
Cross Country — Bob Dean	3124
Fencing – Dr. Robert Tyler	46 14
Golf – Dave Sigler	5622
Lacrosse – Bud Beardmore	4328
Soccer — Bud Beardmore	4328
Swimming — Bill Campbell	2756
Tennis – Doyle Royal	4857
Track – Frank Costello	4816

Basketball — Dorthy McKnight	454-2625
Field Hockey — Sue Tyler	454-2625
Gymnastics – Patricia Long	454-2929
Lacrosse - Dr. Margarite Arrighi	454-2626
Swimming – Joy Freundschuh	454-4614
Tennis - Dr. Joan Hult	454-2625
Track - Linda Farrah	454-2625
Volleyball — Barbara Drum	454-2626

OTHERS	
Trainer – William Fry	454-4819
Assistant Trainers: Jim Weir	454-4819
John J. Bush	
Equipment – Ron Fulton	454-4817
Jack Gable	
Stadium & Grounds – Lindy Kehoe	454-2822
Bud Apply	454-2825
Sports Information — Jack Zane	864-4076
Promotions – Russ Potts	

Assistant – Inf. & Pro. – Steve Sigafoose 454-5173

Atlantic Coast Conference (919)

Commissioner-Bob James275	-3269
Asst Service Bureau - Marvin Francis 273	-3149
Asst. – Officials – Norvall Neve	-3025

ACC-Mailing Address: P.O. Box 6271
Summit Station
Greensboro, N.C. 27405



Bob Wall, Business Mgr.



Bud Apple, Grounds



Steve Sigafoose, Asst. Info. and Promotions



Lindy Kehoe, Grounds Supervisor



Ron Fulton, Jack Gable, Equipment Mgr.

1973 IN REVIEW

NOTES & HIGHLIGHTS

NATIONAL RANKING: 17th United Press International

20th Associated Press

ALL-AMERICANS: Randy White-First Team

Paul Vellano-First Team
Louis Carter-Honorable Men-

tion

Bob Smith-Honorable Mention

NCAA STATISTICS: 8th in Nation Rushing Defense

112.1 Yards per game-4 td's
12th in Nation Total Defense
245.1 Yards per game-14 td's
10th in Nation Scoring Defense
11.3 pts per game

8th in Nation—Steve Mike-Mayer 6.3 pts per game Kick Scoring 15th in Nation—Louis Carter 84 pts on 14 touchdowns

NATIONAL LINEMAN OF WEEK (AP): Randy White, after 23-3 win over North Carolina

NATIONAL COACH OF WEEK (UPI): Jerry Claiborne after 42-9 win over Tulane

NATIONAL BACKFIELD OF WEEK (UPI): Louis Carter after 42-9 win over Tulane

NATIONAL COACH OF YEAR RUNNER-UP (UPI): Jerry Claiborne



Terps smother Tulane . . .



Frank Romano 64 zeros in on loose ball in Peach Bowl

NOTES: In final three games of regular season Maryland outscored opponents I03-22 topping Virginia 33-0, Clemson 28-13 and Tulane 42-9.

vs Tulane: Terps gained 445 yards against Bowl Bound and Nationally ranked Green Wave in 42-9 win. Tulane gained only 53 yards rushing on 32 plays, then went on to defeat LSU the following week Louis Carter scored twice and passed for a pair of td's

vs Clemson: Terps received Peach Bowl bid following 28-13 win over Clemson with team learning of invitation upon arrival at the Greenville-Spartanburg Airport. Louis Carter ran for 127 yards and scored three touchdowns.

vs Virginia: Terps recorded third shutout and held fifth opponent without touchdown as they defeated Virginia 33-0. Maryland gained 512 yards against Cavaliers the highest total since 1954, with 392 yards rushing. Alan Bloomingdale picked up 98 on nine carries.

vs Penn State: Penn State scored twice in first 1:24 of game with 98 yard KO return, and recovered fumble of ensuing KO. Terps came back on halfback pass by Ken Roy to Frank Russell, Steve Mike-Mayer FG and Louis Carter pass to Walter White for 16-12 lead. Bob Smith returned punt 83 yards for 22-22 half-time tie. Interception and fumble helped Penn State to 42-22 win with 20 point 3rd quarter.

vs Duke: Terps win 30-10 in Oyster Bowl with 20 point 4th quarter. Carter throws two td passes 21 yards to Walter White and 25 to Ken Roy. Paul Vellano voted MVP trophy by press only the second defensive player to win it in 27 year history of the game.

vs Wake Forest: Terps held Wake Forest without a first down rushing and only one first down in game that coming on a screen pass the only completion in 18 attempts. Terps gained 347 yards rushing and 467 in game, the highest total at the time, since 1954. Deacons gained only 44 yards rushing on 32 carries and 69 yards total offense on 50 plays.

vs North Carolina State: Terps gave N.C. State 17-0 lead on three fumbles and a interception, and held three times inside the 10 with only a field goal resulting. Louis Carter ran for 110 yards and caught four passes, Walter White caught eight for 112 yards and Frank Russell added five catches as Terps rolled up 387 yards but eventually lost 24-22 missing field goal try with 15 seconds left.

vs Syracuse: Terps gain first win over Orange since 1961 with 38-0 shutout. Bob Avellini hit Walter White with 60 yard td pass on fourth play of game and Terps went on to lead 24-0 at half.

vs Villanova: Steve Mike-Mayer kicks three field goals, one a record 54 yarder, as Terps win 31-3. Bob Smith returns five punts for 108 yards including 56 yard td. Al Neville suffered discolated elbow in second half.

vs North Carolina: Terps broke Tar Heels ACC winning streak at 15 and first Maryland win in Chapel Hill in 12 years with 23-3 win. Frank Russell and Walter White each caught two td passes. Randy White is named National Lineman of Week by AP.

vs West Virginia: Terps suffered disappointing loss 20-13 on Danny Buggs punt return of 69 yards with eight seconds left in game. Mountaineers also scored on 75 yard pass with 5:36 remaining to tie the score 13-13.

62



Bob Smith 26 knocks ball loose in Peach Bowl



Jim Brechbeil 31 blocks punt for safety against Virginia, 46 is Ken Schroy

CAREER RECORDS TO WATCH in 74

MOST POINTS SCORED REGULAR SEASON: 126 by Ed

Modzelewski in 28 games, 1945-51 (21 td's) Louis Carter has 120 in 22 games (20 td's) Steve Mike-Mayer has 124 in 22 games (22FG & 58 PAT)

MOST POINTS SCORED ALL-GAMES:

134 by Steve Mike-Mayer in 23 games (25 FG & 59 PAT)

133 by Bob Shemonski in 30 games (22 td's & 1 Pat)

132 by Ed Modzelewski in 30 games (22 td's)

MOST TOUCHDOWNS SCORED:

22 by Ed Modzelewski in 30 games (21 regular season)

22 by Bob Shemonski in 30 games (19 regular season) 20 by Louis Carter in 23 games (all regular season)

MOST PAT'S SCORED: 63 by Don Decker (82 attempts)

58 by Steve Mike-Mayer (67

attempts)

MOST FIELD GOALS:

25 by Steve Mike-Mayer (23 games)

MOST POINTS BY PLACEKICKER:

134 by Steve Mike-Mayer (23 games)

Most passes caught; 74 by Gary Collins (30 games)

71 by Frank Russell (23 games)

MOST YARDS GAINED PASS RECEPTIONS:

1,182 by Gary Collins (30 games) 975 by Frank Russell (23 games)



Walter White takes 60 yd td pass at Syracuse

Maryland Basketball 1974-75



Lefty Driesell

Maryland lost 47 percent of the offense and 60 percent of the rebounding from its fourth ranked basketball team when the Class of '74 graduated in May.

When Tom McMillen, the Terrapins Rhodes Scholar, delivered his Commencement Address it officially marked the end of the McMillen-Elmore Era that had delivered a NIT Championship, a berth in the NCAA Eastern Regionals and 73 victories in the last three years.

McMillen and Elmore, both All-Americans and first round NBA draft choices, contributed 1,128 points and 751 rebounds last year and a three year total of 2,824 points along with 1,912 rebounds.

What would be a catastrophe to many programs served as merely added inspiration to Terrapin Coach Charles G. "Lefty" Driesell. His program in five years had delivered 100 victories to Maryland fans who had witnessed only 59 in the previous five years and 84 over a eight year span prior to Driesell's arrival at College Park.

With his program established Driesell has five established veterans returning in All-American Guard John Lucas, Seniors Owen Brown, 6-foot-8 forward, Tom Roy a 6-foot-9 center-forward and Guard Bill Hahn along with junior Maurice Howard a 6-foot-3 guard.

Lucas and Howard form the best backcourt combination in the Atlantic Coast Conference and the Terrapins won 10 of the 11 games that Owen Brown started in last year, the only loss a 103-100 decision to NCAA Champion North Carolina State in overtime.

Joining the veterans are four high school All-Americans including Moses Malone, the 6-foot-11 center from Petersburg, Virginia and the most highly sought after high school player in the country. Chris Patton, 6-foot-9 from St. Francis High in Athol Springs, New York and Brad Davis a 6-foot-3 guard from Monaca, Pennsylvania were also on all of the high school All-American teams. Mike Cherry was All-State in Elm City, North Carolina as a 6-foot-5 forward and John Newsome, 6-foot-6 led his Norfolk Catholic team to a outstanding season.

The fourth All-American enrolled at College Park a year ago but was ineligible in Steve Sheppard the high school "Player of the Year" in New York for 1973. Sheppard came to College Park on his own, had a fine year in the classroom and at 6-foot-6 is expected to break into the lineup somewhere probably competing for the spot vacated by McMillen.

Lucas led Maryland in scoring as a sophomore with his 20.1 points a game and 564 points for the season, hit 51 percent of his shots from the field and 75 percent from the free throw line while contributing 159 assists. Howard scored at a 12.2 points a game pace, hit 55 percent of his shots and led the team at the free throw line hitting 79 percent.

As is typical with Lefty Driesell coached teams the Terrapins were nationally ranked in scoring, margin of victory, rebounding and field goal percentage. The Terps hit 51 percent of their shots from the field last year, the fifth Driesell Coached team to achieve the 50 percent mark and the seventh to score over 80 points a game. It also was his ninth team to win over 20 games in a season and seventh to rank among the top 11 teams in the nation. In fourteen years as a head coach he has never had a team that was out-rebounded and his last 13 teams have hit better than 70 percent of their free throws including 75 percent by the 1973-74 Terrapins.

NAME	CLASS	HEIGHT	WEIGHT	HOME TOWN
John Boyle	Jr.	6-7	210	Hyattsville, Maryland
Owen Brown	Sr.	6-8	205	LaGrange, Illinois
Mike Cherry	Fr.	6-5	190	Elm City North Carolina
Brad Davis	Fr.	6-3	180	Monaca, Pennsylvania
Bill Hahn	Sr.	5-11	150	Mishawaka, Indiana
Maurice Howard	Jr.	6-3	170	Philadelphia, Pennsylvania
John Lucas	Jr.	6-4	170	Durham, North Carolina
Moses Malone	Fr.	6-11	210	Petersburg, Virginia
John Newsome	Fr.	6-6	195	Norfolk, Virginia
Chris Patton	Fr.	6-9	210	Bessemer, Alabama
Tom Roy	Sr.	6-9	210	South Windsor, Connecticut
Steve Sheppard	So.	6-6	210	New York, New York

AMC SLASHES THE LIST PRICE OF FACTORY AIR CONDITIONING. Just Compare:

Retail Lis	st Price
Pinto	\$383
Vega	\$398
Maverick	
Nova	\$421
Duster	\$395
VW	
Toyota (Corolla)	\$370
Datsun (HL 610 series)	
AMC / GREMLIN	\$222

AMC has frozen the list price of factory air. During AMC's Super Economy Sale, factory air conditioning on Gremlins lists for less than any other car. Only \$222.*

Gremlin also has something nobody else has at any price—the AMC suyer Protection Plan.™ It simply means

that under normal use and service, if anything AMC did goes wrong with your new '74 in the first 12 months or 12,000 miles, except tires—we'll fix or replace it. Free.

But hurry. The \$222 Gremlin Air Conditioning Special is for a limited time only.

Get it while it's hot. The supply is limited.

See your AMC Dealer today.



^{*}Manufacturer's suggested retail price of factory installed air conditioning on Gremlin. Price comparison based on manufacturer's suggested retail price of vehicles equipped with factory air. Prices subject to change without notice. Supplies are limited. May not be available at all dealers.



JERRY CLAIBORNE

ACC & District III "Coach of the Year" 1973