UNIVERSITY OF

2006 FOOTBALL

23

Adam PODLESH, P

185

Josh WILSON, CB

Conrad BOLSTON, DT

TERRAPINS

Sam HOLLENBACH, DB









Shawne Merriman, 2005 NFL Defensive Rookie of the Year

50

D

2006 SCHEDULE

DOWN

TO GO

TEin

0:00

406

T.O.L

EE

BALL ON

QTR

4

DAY	DATE	OPPONENT	TIME
Sat.	Sept. 2	WILLIAM & MARY	6:00 pm
Sat.	Sept. 9	MIDDLE TENNESSEE	
Thu.	Sept. 14	West Virginia	7:45 pm
Sat.	Sept. 23	FLORIDA INT'L.	6:00 pm
Sat.	Oct. 7	Georgia Tech*	TBA
Sat.	Oct. 14	Virginia*	тва
Sat.	Oct. 21	NC STATE* (HOMECOMING)	тва
Sat.	Oct. 28	FLORIDA STATE*	тва
Sat.	Nov. 4	Clemson*	тва
Sat.	Nov. II	MIAMI*	тва
Sat.	Nov. 18	Boston College*	тва
Sat.	Nov. 25	WAKE FOREST*	тва -
Sat.	Dec. 2	ACC Championship*	1:00 pm

Home Games in **BOLD CAPS**; *Denotes ACC game All times and dates subject to change; All times Eastern

D HIAMHINE

Page 21
Page 31
a - ma pameta i a - Maria - Ma Maria - Maria - Ma Maria - Maria - Mar
SEASON PREVIEW
The star
ALL
Page 51
MARKHEM
PROFILES
The second se
Page 69
62 State State
er in der Bereiten ander Beitingen ander Beide treeste versie Beide treeste versie
AND I DE
Page 109
If inclusion tand and inclusion tand
ALIHAR
PALES AND
5 CAR
Page 127
Terps
en al a a a a a a a a a a a a a a a a a a
ACC

This is Maryland Football 1-30
2006 Schedule
Table of Contents2
The Maryland Philosophy
Game Day at Byrd
Byrd Stadium
Gossett Team House 10
Terps NFL Connection 12
Terps and the NFL Draft14
Terps Quarterback Legacy15
Fridge Fever
Honored Terps
Going Bowling
ACC - Conference of Champions
Acc - conterence of champions
In the Media Spotlight
No Better Place to Be
So MuchSo Close
Walk-ons
Coaching Staff 31-50
Head Coach Ralph Friedgen
Assistant Coaches
Chris Cosh. Def. Coordinator/
Inside Linebackers
Tim Banks, Secondary 39
Bryan Bossard, Wide Receivers
Tom Brattan, Offensive Line
John Donovan, Quarterbacks
Ray Rychleski, Special Teams/
Tight Ends & H-Backs
Al Seamonson, Outside Linebackers/
Ar Seamonson, Outside Linebackers/
Special Teams Asst 44
Dave Sollazzo, Defensive Line/
Recruiting Coordinator
Phil Zacharias, Running Backs
Support Staff
Coaching Aides 50
couching reaccession
2005 Season Outlook 51-68
2005 Season Preview
2005 Season Freview
Preseason Depth Chart
Alphabetical Roster
Numerical Roster
Terps By State
Personnel Breakdown
Quick Facts
Quion 1 40001 1 1 1 1 1 1 1 1 1 1 1 1 1 1 1 1
2006 Terrapin Profiles 69-108
Rister Brofiles
Player Profiles
Newcomer Profiles 105
2006 Preseason Honors 108
2005 Season Review 109-126
2005 Review Notebook 110
2005 Final Statistics
Offensive Game-by-Game Stats
Defensive Game-by-Game Stats
Team Game-by-Game Stats 117
Season Superlatives 118
Participation Chart 119
Game-by-Game Starters
Game-by-Game Capsules 121
2006 Travel Itinerary
Atlantic Coast Conference 127-132
About the Atlantic Coast Conference 128
2005 ACC Deview
2005 ACC Review 129
2005 Team Statistics 130

2005 Individual Statistics1312005 ACC Players of the Week132



2006 Media Guide Credits

The 2006 University of Maryland Football Media Guide was published by the Maryland athletic media relations office with the intent to serve all media and followers of Terrapin football. Additional copies may be purchased for \$20. Mail orders should include \$3 for postage and handling. Call (301) 314-7064 to order.

The guide was written and edited by Greg Creese, associate media relations director. Additional writing and editorial assis-tance was provided by Doug Dull, associate athletics director for media relations. Layout and design by Patrick Fischer, publica-

media relations. Layout and design by Patrick Fischer, publica-tions coordinator and assistant media relations director. Covers and first 30 pages designed by John Schaffhauser. Research and editorial assistance by Michael S. Gerton, Kelly Bramble, Adam Zundell, Jamie Zeitz, Mariel Brady and Sam Angell. Photography by Greg Fiume, Tony Quinn, Larry French, John Studwell, John H. Reid III, Dave Christianson, Bruce Schwartzman, John Consoli, Bill Welch, Kari Merton Feron, Bill Vauchan, NFL Photos. Annanolis and Anne Arundel County Vaughan, NFL Photos, Annapolis and Anne Arundel County

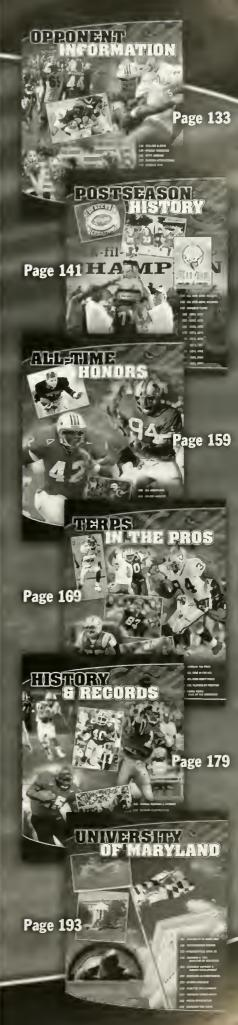
Chamber of Commerce. The Maryland athletic media relations staff extends its thanks to all ACC and opponent sports information offices, the NFL,



nne Turkos and her staff in university archives, and all members f past sports information staffs that have assisted in compiling formation that is an integral part of this guide. Any corrections r additions to the media guide are welcome and should be irected, in writing, to Greg Creese.

The University of Maryland is an equal opportunity institution ith respect to both education and employment. The university oes not discriminate on the basis of race, color, origin, sex or andicap in admission or access to, or treatment or employment h, its programs and activities as required by federal (Title VI, its programs and activities as required by federal (Title VI, its programs and activities as required by federal (Title VI, its programs and activities as required by federal (Title VI, samended, Title IX of the 1972 Educational Amendment, ection 504 of the Rehabilitation Act of 1973, or related legal equirements should be directed to the Office of Human elations, 1130 Shriver Laboratory, East Wing, College Park, laryland 20742-4321; telephone—301-405-2838. Inquiries conerning the application of Section 504 and Part 34 of the C.F.R. to the University of Maryland, College Park, Maybe directed to ne Director, Disabled Student Services, 0126 Shoemaker Hall, niversity of Maryland, College Park, Md. 20742; telephone — 01-314-7682 (voice) or 301-314-7683 (TTY).e or Doug Dull.

Opponent Information 133-	140
William & Mary (Sept. 2)	134
Middle Tennessee (Sept. 9)	134
Florida International (Sept. 23)	135
Georgia Tech (Oct. 7)	136
/irginia (Oct. 14)	136
Florida State (Oct. 28)	137
Clemson (Nov. 4)	138
Miami (Nov. 11)	138
Boston College (Nov. 18)	139
2006 Composite Schedule	140
Postseason History 141- Bowl Game Results	158
Bowl Game Capsules	142
All-Time Bowl Records	149
feam Capsules	150
1949 & 1951 1952 & 1953 National Champions	150
1952 & 1955 National Champions	
1973 & 1974	153
1975 & 1976	154
1978 & 1982 1983 & 1984	
1985 & 2001	
2002 & 2003	158
III Minus Hanana ICO	100
All-Time Honors 159- All-Americans	160
Outstanding Award Winners	161
Ionorable Mention All-Americans	161
ACC Special Honors	162
All-ACC Selections	162
All-ACC Academic Selections	163
ferps in the Hall of Fame	164
Maryland Team Awards	166
Juaches Awarus	100
errak Scholarship	168
eFrak Scholarship	168
Ferps in the Pros 169	168 178
Ferps in the Pros	168 178 170
Ferps in the Pros 169- Terps on 2006 NFL Rosters 169- Terps in Other Pro Leagues 169- All-Time Terps in the NFL 169-	168 178 170 170 171
Ferps in the Pros 169- Ferps on 2006 NFL Rosters 169- Ferps in Other Pro Leagues 160- All-Time Terps in the NFL 160- Ferp Coaches in the NFL 160-	168 178 170 170 171 173
Ferps in the Pros 169- Ferps on 2006 NFL Rosters 169- Ferps in Other Pro Leagues 169- NI-Time Terps in the NFL 169- Ferp Coaches in the NFL 169- First Round Draft Picks 169-	168 178 170 170 171 173 174
Ferps in the Pros 169- Ferps on 2006 NFL Rosters 169- Ferps in Other Pro Leagues 169- NI-Time Terps in the NFL 169- Ferp Coaches in the NFL 169- First Round Draft Picks 169- NI-Time NFL Draft Picks 169-	168 178 170 170 171 173 174 174
Ferps in the Pros 169- Ferps on 2006 NFL Rosters 169- Ferps in Other Pro Leagues 169- NI-Time Terps in the NFL 169- Ferp Coaches in the NFL 169- First Round Draft Picks 169-	168 170 170 170 171 173 174 174 174
Ferps in the Pros 169- Ferps on 2006 NFL Rosters 169- Ferps in Other Pro Leagues 169- NII-Time Terps in the NFL 169- Ferp Coaches in the NFL 169- First Round Draft Picks 169- NII-Time NFL Draft Picks 169- NFL Players by Position. 169- Frank Reich: King of the Comeback 169-	168 170 170 171 173 174 174 176 178
Ferps in the Pros 169- Ferps on 2006 NFL Rosters 169- Ferps in Other Pro Leagues 169- NII-Time Terps in the NFL 169- Ferp Coaches in the NFL 169- First Round Draft Picks 169- NII-Time NFL Draft Picks 169- NII-Time NFL Draft Picks 169- FL Players by Position. 179- Frank Reich: King of the Comeback 179-	168 170 170 171 173 174 174 174 176 178
Ferps in the Pros 169- Ferps on 2006 NFL Rosters 169- Ferps in Other Pro Leagues 169- NII-Time Terps in the NFL 169- Ferp Coaches in the NFL 169- First Round Draft Picks 169- NII-Time NFL Draft Picks 169- NII-Time NFL Draft Picks 169- VIFL Players by Position. 179- Frank Reich: King of the Comeback 179- Annual Records & Finishes 179-	168 170 170 171 173 174 174 174 176 178 192 180
Ferps in the Pros 169- Ferps on 2006 NFL Rosters 169- Ferps in Other Pro Leagues 169- WI-Time Terps in the NFL 169- First Round Draft Picks 169- WI-Time NFL Draft Picks 169- WI-Time NFL Draft Picks 179- Annual Records & Finishes 1179- MI-Time Composite Totals 179-	168 170 170 171 173 174 174 176 178 178 180 181 182
Ferps in the Pros 169- Ferps on 2006 NFL Rosters 169- Ferps in Other Pro Leagues 169- WI-Time Terps in the NFL 169- Ferp Coaches in the NFL 169- Ferp Coaches in the NFL 169- Ferp Coaches in the NFL 179- WI-Time Composite Totals 179- MI-Time Composite Totals 179- <th>168 170 170 171 173 174 174 174 176 178 192 180 181 182 189</th>	168 170 170 171 173 174 174 174 176 178 192 180 181 182 189
Ferps in the Pros 169- Ferps on 2006 NFL Rosters 169- Ferps in Other Pro Leagues 169- MI-Time Terps in the NFL 169- Ferp Coaches in the NFL 169- Ferp Coaches in the NFL 169- Ferp Coaches in the NFL 169- Inst Round Draft Picks 179- NII-Time Keich: King of the Comeback 179- Annual Records & Finishes 179- NII-Time Composite Totals 179- Annual Records & Finishes 179- NII-Time Results 179- Annual Records & Finishes 179- NII-Time Composite Totals 179- NII-Time Results 179- Annual Records & Finishes 179- NII-Time Results 179- Annual Records & Finishes 179- NII-Time Composite Totals 179- Rushing Records 179- Rushing Records 179-	168 170 170 171 173 174 174 176 178 192 180 181 182 189 189
Ferps in the Pros 169- Ferps on 2006 NFL Rosters 169- Ferps in Other Pro Leagues 169- MI-Time Terps in the NFL 169- Ferp Coaches in the NFL 169- Ferp Coaches in the NFL 169- First Round Draft Picks 169- WI-Time NFL Draft Picks 179- WI-Time Composite Totals 179- Annual Records & Finishes 179- MI-Time Composite Totals 179- Mulair Records 180- Wil-Time Composite Totals 180- Wil-Time Records 180- Mulair Records 180- Annual Records 180- Annual Records 19- Annual Records 19- Mil-Time Composite Totals 19- Annual Records 19- Annual Records 19- Annual Records 19- Mil-Time Secords 19- Mil-Time Records 19- Mil-Time Records 19- Annual Records 19- Mil-Time Records 19- Mill-Time Records	168 170 170 171 173 174 174 176 178 180 181 182 189 189 189 190
Ferps in the Pros 169- Ferps on 2006 NFL Rosters 169- Ferps in Other Pro Leagues 169- MI-Time Terps in the NFL 169- Ferp Coaches in the NFL 169- Ferp Coaches in the NFL 169- First Round Draft Picks 169- WI-Time NFL Draft Picks 179- WI-Time Composite Totals 179- Annual Records & Finishes 179- MI-Time Composite Totals 179- MI-Time Composite Totals 179- Mulait Records & Finishes 179- Annual Records & Finishes 10- WI-Purpose Records 10- Annual Records 10- Annual Records 10- Annual Records 10- <	168 170 170 171 173 174 174 174 176 178 180 181 182 189 189 189 190 190
Ferps in the Pros 169- Ferps on 2006 NFL Rosters 169- Ferps in Other Pro Leagues 169- WI-Time Terps in the NFL 169- First Round Draft Picks 169- WI-Time NFL Draft Picks 169- WI-Time NFL Draft Picks 179- Annual Records & Finishes 179- Annual Records & Finishes 179- Annual Records & Sinishes 160- Composite Totals 179- Annual Records 160- Composite Totals 179- Annual Records 179- Cotal Offense Records 170-	168 170 170 171 173 174 174 174 176 178 180 181 182 189 189 189 189 190 190
Ferps in the Pros 169- Ferps on 2006 NFL Rosters 169- Ferps in Other Pro Leagues 110- WI-Time Terps in the NFL 110- Ferp Coaches in the NFL 110- First Round Draft Picks 110- WI-Time NFL Draft Picks 110- WI-Time NFL Draft Picks 117- WI-Time NFL Draft Picks 1179- Annual Records & Finishes 1179- MI-Time Composite Totals 129- MI-Time Composite Totals 129- MI-Time Records & Finishes 110- MI-Time Composite Totals 129- Multiple Records 120- Rushing Records 120- Yotal Offense Records 120- Receiving Records 120- Scoring Records 120- Scoring Records 120- Multiple Records 120- Multiple Records 120- Multiple Records 120-	168 170 170 171 173 174 174 174 176 178 192 180 181 182 189 189 189 189 190 190 191
Ferps in the Pros 169- Ferps on 2006 NFL Rosters 169- Ferps in Other Pro Leagues 170- WI-Time Terps in the NFL 170- Ferp Coaches in the NFL 171- Ferp Coaches in the NFL 179- MI-Time Composite Totals 179- Annual Records & Finishes 179- MI-Time Composite Totals 179- Annual Records & Finishes 179- MI-Time Composite Totals 179- Annual Records & Finishes 179- Annual Records & Finishes 179- MI-Time Composite Totals 179- Annual Records 179- Annual Records 179- Annual Records 179- Annual Records 180- Rushing Records 19- Passing Records 19- Acceiving Records 19- Punting Records 19- Punting Records 19- <	168 170 170 171 171 173 174 174 174 176 178 180 181 182 189 189 189 189 189 189 190 190 191 191 191
Ferps in the Pros 169- Ferps on 2006 NFL Rosters Ferps in Other Pro Leagues MI-Time Terps in the NFL Ferp Coaches in the NFL Ferp Coaches in the NFL Ferp Coaches in the NFL Ferp Coaches in the NFL Ferp Coaches in the NFL Ferp Coaches in the NFL Ferp Coaches in the NFL Ferp Coaches in the NFL Ferp Coaches in the NFL Ferp Coaches in the NFL Ferp Coaches in the NFL Ferp Coaches in the NFL Ferp Coaches in the NFL Ferp Coaches in the NFL Ferp Coaches in the NFL Ferp Coaches in the NFL Ferp Coaches in the NFL Ferp Coaches in the NFL Draft Picks Ferp Coaches in the NFL WI-Time NFL Draft Picks Ferp Composite Totals Frank Reich: King of the Comeback History & Records MI-Time Composite Totals Ferp Coaches in the NFL MI-Time Composite Totals Ferp Coaches MI-Time Composite Totals Ferp Coaches MI-Time Composite Totals Ferp Coaches MI-Time Compose Records Ferp Coaches Aushing Records Ferp Coaches Passing Records Ferp Coaches Coring Records Ferp Coaches	168 170 170 171 173 174 174 174 174 176 178 180 181 182 189 189 189 189 189 189 190 190 191 191 191 192 192
Ferps in the Pros 169- Ferps on 2006 NFL Rosters 169- Ferps in Other Pro Leagues 169- MI-Time Terps in the NFL 169- Ferp Coaches in the NFL 179- MI-Time NFL Draft Picks 179- Munual Records & Finishes 179- Annual Records & Finishes 179- Annual Records & Finishes 179- Multime Composite Totals 179- Annual Records & Finishes 179- Annual Records & Finishes 179- Coaches Records 179- Annual Records & Finishes 179- Multime Composite Totals 179- Coaches Records 179- Annual Records & Finishes 179- Annual Records & Finishes 179- Coaches Records & Finishes 179-	168 178 170 170 171 173 174 174 174 176 178 180 181 182 189 189 189 189 189 190 190 191 191 191 192 192
Ferps in the Pros 169- Ferps on 2006 NFL Rosters. Ferps in Other Pro Leagues. WI-Time Terps in the NFL Ferp Coaches in the NFL Ferp Coaches in the NFL Ferp Coaches in the NFL First Round Draft Picks. First Round Draft Picks. WI-Time NFL Draft Picks. WI-Time NFL Draft Picks. WI-Time NFL Draft Picks. WI-Time NFL Draft Picks. WI-Time NFL Draft Picks. 179- Annual Records & Finishes 179- Annual Records - State Cords 179- Annual Records - State Cords - State Cords 179- Aushing Records - State Cords	168 170 170 171 173 174 174 174 176 178 180 181 182 189 189 189 189 189 190 190 190 191 191 192 192 192
Ferps in the Pros 169- Ferps on 2006 NFL Rosters. Ferps in Other Pro Leagues. WI-Time Terps in the NFL Ferp Coaches in the NFL Ferp Coaches in the NFL Ferp Coaches in the NFL First Round Draft Picks. First Round Draft Picks. WI-Time NFL Draft Picks. WI-Time NFL Draft Picks. WI-Time NFL Draft Picks. 179- Annual Records & Finishes 179- MI-Time Composite Totals. Fear-by-Year Results. Individual Records Rushing Records. Rushing Records Passing Records. Yotal Offense Records Feare Records. Portal Offense Records Feare Records. Punting Records Fortal Offense Records. Punting Records Fortal Records. Punting Records Feare Records. Scoring Records Feare Records. Punting Records Feare Records. Fortal Offense Records Feare Records. Fortal Return Records Feare Records. Fortal	168 170 170 171 173 174 174 174 174 176 178 180 181 182 189 189 189 189 190 190 190 191 191 192 192 192 192 208
Ferps in the Pros 169- Ferps on 2006 NFL Rosters. Ferps in Other Pro Leagues. WI-Time Terps in the NFL Ferp Coaches in the NFL Ferp Coaches in the NFL Ferp Coaches in the NFL First Round Draft Picks WI-Time NFL Draft Picks WI-Time NFL Draft Picks WI-Time NFL Draft Picks WI-Time NFL Draft Picks WI-Time NFL Draft Picks WI-Time NFL Draft Picks WI-Time Composite Totals Yanual Records & Finishes WI-Time Composite Totals MI-Time Composite Totals Year-by-Year Results Individual Records Rushing Records Rushing Records Passing Records Year Results Fotal Offense Records Receiving Records Passing Records Passing Records Passing Records Passing Records Passing Records Punting Records Passing Records Punt Return Records Passing Records	168 170 170 171 173 174 174 174 174 176 178 192 180 181 182 189 189 190 190 190 191 191 192 192 192 192 192 192
Ferps in the Pros 169- Ferps on 2006 NFL Rosters Ferps in Other Pro Leagues WI-Time Terps in the NFL Ferp Coaches in the NFL Ferp Coaches in the NFL Ferp Coaches in the NFL First Round Draft Picks First Round Draft Picks NI-Time NFL Draft Picks NFL Players by Position. Frank Reich: King of the Comeback. 179- Annual Records & Finishes NI-Time Composite Totals MI-Time Composite Totals Fear-by-Year Results ndividual Records Passing Records Rushing Records Passing Records Cords Records Foral Offense Records Passing Records Foral Offense Records Passing Records Foral Offense Records Punting Records Foral Offense Records Punt Return Records Foral Offense Records Gickoff Return Records Foral Sacks Records Interception Records Foral Sacks Records Anterception Records Foral Sacks Records Sacks Records Foral Sacks Records Interception Records Foral Sacks Records Interception Records Foral Sacks Iniversity of Maryland F	168 170 170 171 173 174 180 181 182 189 190 191 192 192 192 194 196
Ferps in the Pros 169- Ferps on 2006 NFL Rosters Ferps in Other Pro Leagues MI-Time Terps in the NFL Ferp Coaches in the NFL Ferp Coaches in the NFL First Round Draft Picks MI-Time NFL Draft Picks MI-Time NFL Draft Picks MI-Time NFL Draft Picks MI-Time NFL Draft Picks MI-Time NFL Draft Picks MI-Time Composite Totals Frank Reich: King of the Comeback MI-Time Composite Totals MI-Time Composite Totals Fear-by-Year Results Individual Records MI-Time Composite Totals Passing Records Passing Records Passing Records Passing Records Punting Records Punting Records Punting Records Punting Records Punting Records Punting Records Punting Records Punting Records Punt Return Records Punt Return Records Fackles/Sacks Records Interception Records Passing ushed Alumni. President C.D. Mote Jr. President C.D. Mote Jr. Puthetics Director Deborah Yow	168 170 170 171 173 174 174 174 174 174 174 174 178 192 180 181 182 189 190 191 191 192 192 192 192 192 192 192 192 192 192 192 193 194 196 197 198
Ferps in the Pros 169- Ferps on 2006 NFL Rosters 169- Ferps in Other Pro Leagues 110- WI-Time Terps in the NFL 110- Ferp Coaches in the NFL 111- Ferp Coaches in the NFL Draft Picks 111- Annual Records & Finishes 1179- Annual Records - Multime Composite Totals 111- Aushing Records - Multime Records 111- Passing Records - Multime Records 111- Pointing Records - Multime Records 111- Punt Return Records - Multime Records 111- Auker Sacks Records 111-	168 170 170 171 173 174 174 174 174 174 175 180 181 182 189 190 191 192 193 196 197 198 200
Ferps in the Pros 169- Ferps on 2006 NFL Rosters. 169- Ferps in Other Pro Leagues. 111- WI-Time Terps in the NFL 111- First Round Draft Picks. 111- WI-Time NFL Draft Picks. 111- WI-Time NFL Draft Picks. 117- WI-Time NFL Draft Picks. 179- Annual Records & Finishes 179- Cotal Offense Records & Finishes 180- Coring Records & Finishes 19- Punting Records & Finishes 19- Antra Return Records & Finishes 193- Anterceptio	168 170 170 171 173 174 175 174 174 174 175 180 181 182 189 190 190 191 192 192 192 192 192 192 192 192 208 194 195 198 200 201
Ferps in the Pros 169- Ferps on 2006 NFL Rosters. Ferps in Other Pro Leagues. WI-Time Terps in the NFL Ferp Coaches in the NFL Ferp Coaches in the NFL Ferp Coaches in the NFL First Round Draft Picks. WI-Time NFL Draft Picks. WI-Time NFL Draft Picks. WI-Time NFL Draft Picks. WI-Time NFL Draft Picks. 179- Annual Records & Finishes 179- MI-Time Composite Totals. Fear-by-Year Results. Individual Records Rushing Records. Rushing Records Passing Records. Yearsing Records Passing Records. Yotal Offense Records Passing Records. Punting Records Passing Records. Passing Records <td< th=""><th>168 170 170 171 173 174 174 174 176 178 192 180 181 182 189 189 190 190 190 190 191 191 192 192 192 192 192 192 192 192</th></td<>	168 170 170 171 173 174 174 174 176 178 192 180 181 182 189 189 190 190 190 190 191 191 192 192 192 192 192 192 192 192
Ferps in the Pros 169. Ferps on 2006 NFL Rosters. 169. Ferps in Other Pro Leagues 11. WI-Time Terps in the NFL 11. Ferp Coaches in the NFL 11. First Round Draft Picks 11. WI-Time NFL Draft Picks 11. Frank Reich: King of the Comeback 11. History & Records 11. Annual Records & Finishes 11. MI-Time Composite Totals 11. Year-by-Year Results 11. ndividual Records 11. Rushing Records 11. Passing Records 11. Receiving Records 11. Passing Records 11. Punting Records 11. Punting Records 11. Punting Records 11. Punt Return Records 11. Passing Used Alumni. 11. President C.D. Mote Jr. 11. President C.D. Mote Jr.	168 170 170 171 173 174 180 180 190 190 191 192 192 192 194 196 197 198 200 201 202 2
Ferps in the Pros 169 Ferps on 2006 NFL Rosters. 169 Ferps in Other Pro Leagues 11 WI-Time Terps in the NFL 12 Ferp Coaches in the NFL 13 Ferp Coaches in the NFL 169 Ferp Coaches in the NFL 15 Ferp Coaches in the NFL 15 Ferp Coaches in the NFL 15 Ferp Coaches in the NFL 179 MI-Time Composite Totals 179 Annual Records & Finishes 179 Mul-Time Composite Totals 179 Munual Records 179 Mul-Time Composite Totals 179 Annual Records 179 Mul-Time Composite Totals 179 Mul-Purpose Records 179 Aushing Records 179 Strong Records 179 Aushing Records 10 Scoring Records 10 Punting Records 10 Punting Records 10 Strength & Condison 193 Jniversity of Maryland 193 Jniversity of Maryland 193 Jniversity of	168 170 170 171 173 174 175 174 180 181 182 180 191 192 192 192 193 194 196 197 208 2
Ferps in the Pros 169. Ferps on 2006 NFL Rosters. 169. Ferps in Other Pro Leagues 11. WI-Time Terps in the NFL 11. Ferp Coaches in the NFL 11. First Round Draft Picks 11. WI-Time NFL Draft Picks 11. Frank Reich: King of the Comeback 11. History & Records 11. Annual Records & Finishes 11. MI-Time Composite Totals 11. Year-by-Year Results 11. ndividual Records 11. Rushing Records 11. Passing Records 11. Receiving Records 11. Passing Records 11. Punting Records 11. Punting Records 11. Punting Records 11. Punt Return Records 11. Passing Used Alumni. 11. President C.D. Mote Jr. 11. President C.D. Mote Jr.	168 170 170 171 173 174 174 176 178 180 181 182 189 189 190 190 190 190 191 191 192 192 192 192 192 192 192 192



Our goal is to strive to be the best in everything we do.

In the classroom, our expectation is that each and every student-athlete will earn a degree while achieving the highest possible academic average.

185355

31

On the field, we expect to become a consistent Top 20 team. Our primary goals are to win the conference championship and be in a position to contend for the national title. We will do this by mastering the art of preparation, which will enable us to perform at our optimal level.

We will apply the lessons learned through football into our daily lives. We will learn to be accountable for our actions, to rely on one another, and always do what's best for the good of the team.

We will embrace the concept of family through team bonding and working toward common goals.

We will learn to fight through adversity and to be winners in every aspect of our lives.

We will develop relationships that last a lifetime.

We will have fun playing the great game of football.



FANTE DAN AT

 School record home attendance average in 2005
 Miami and Florida State headline home slate in 2006 **Maryland Alma Mater** Hail Alma Mater! Hail to thee, Maryland! Steadfast in loyalty, For thee we stand.

ALCO MAL

Love for the black and gold, Deep in our hearts we hold, Singing thy praise forever Throughout the land.

Maryland Victory Song

Maryland, we're all behind you. Wave high the black and gold, For there is nothing half so glorious As to see our men victorious We've got the team, boys, We've got the steam, boys, So keep on fighting, don't give in! M-A-R-Y-L-A-N-D Maryland will win.

OUR HOUSE

GOSSETT FOOTBALL TEAM HOUSE

MASO

m m/m

Attendance at Byrd Stadium has continued to break records over the last five years. In 2005, Maryland set a school record for per-game attendance when an average of 52,426 fans attended the five home games at Byrd. The Terrapins have drawn more than 50,000 fans in each of the last three seasons, the first time in school history that milestone has been achieved. In Friedgen's five seasons, a total of 1,506,721 fans have attended 31 home games, an average of 48,604. The home attendance in the last five years is more than the previous eight years combined prior to Friedgen's return to **College Park.**

111

SECTION

 Undefeated at Home in 2001 and 2003
 24-7 Under Friedgen at Home

ante Ma

AL F

WWWWWWWWW

DUR HORSE GRAAT

AUT LIFE FIL

TEPS UTE ME

The Gossett Football Team House expansion project, which began with the first phase in the Spring of 2002, will improve the University of Maryland's football facility to better meet the needs of Terrapin student-athletes and recruits through the expansion of four components:

Expanded academic support and career development unit

New recruit meeting room/dining facility with kitchen

🔊 New team meeting auditorium

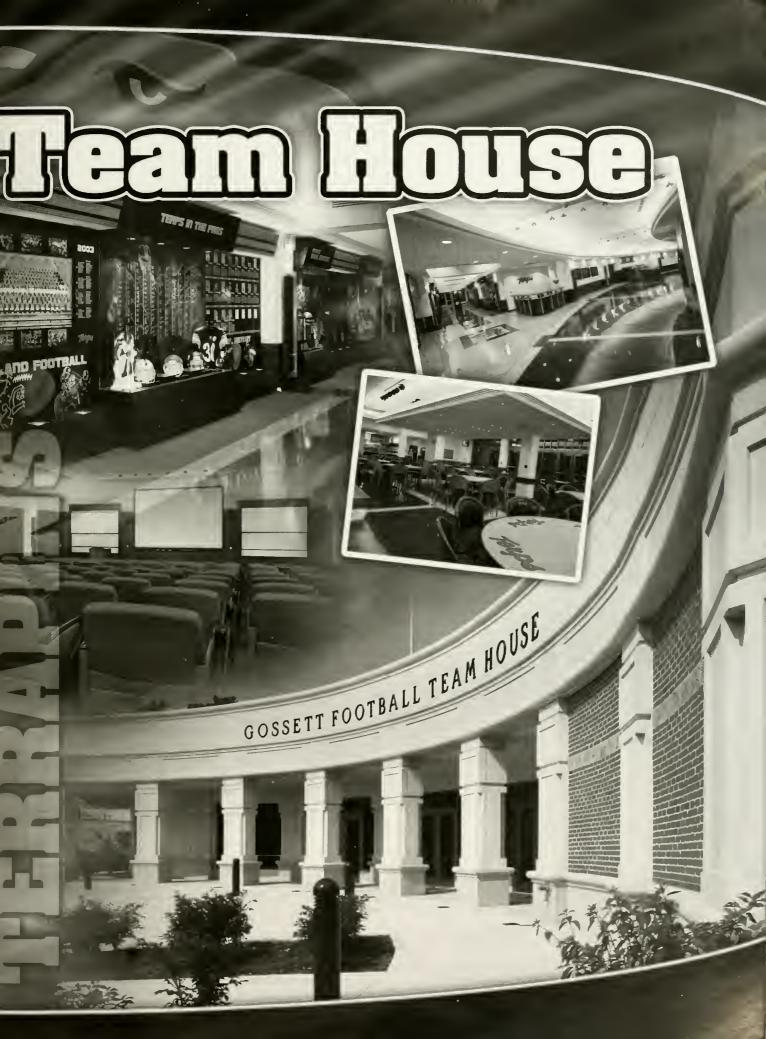
Expanded entrance and lobby

Phase One of the 15,500 square-foot renovation included the creation of an expanded academic support lab. This increased the existing space dedicated to support and strengthen the academic and career-achievement initiatives of football studentathletes by more than 4,000 square feet. In addition, a brand new video board was finished in time for the 2002 season, giving fans a more vibrant and exciting experience in Byrd Stadium with game action and replays shown on a board measuring 21 feet by 28 feet.

Phases Two and Three, completed in the summer of 2004, include a 3,500 square-foot meeting room and dining facility which will provide a multipurpose showcase for hosting recruits and their families.

It also includes a new team meeting auditorium which will give the entire football team the opportunity to meet together in one room, allowing the coaching staff to teach using state-of-the-art technology in an environment that has sufficient seating space for all the players. This addition will help transform the staff's capability to effectively present offensive and defensive game plans.

The construction also includes an enhanced entrance and lobby for the Gossett Team House that will showcase the program's tradition, importance and success. A striking first impression for recruits and visitors, the entrance and lobby will highlight the rich past of Maryland football and will showcase the Terps' return to national prominence.



HH: 125 NFL Concelon

Beginning with Maryland's first-ever NFL draft pick in 1937 and continuing in 2000 with Frank Wycheck's lateral in the "Music City Miracle," the Terrapins have fashioned an impressive tradition in the National Football League. Names like Scarbath, Jones, Nolan, White, Avellini, Esiason, Shiner, O'Donnell, Collins, Nehemiah, Lewis, Glover, Atkinson and Mike-Mayer have dotted NFL rosters over the years. In all, nearly 150 Terrapins have gone on to play professionally following their Maryland careers.

DID YOU KNOW?

Maryland has had 192 National Football League Draft choices since 1937, fourthmost among Atlantic Coast Conference schools.

Including Vernon Davis, the 6th pick overall in the 2006 Draft, there have been 14 Terrapins taken in the first round of the NFL Draft, including a pair of No. 2 overall selections in Jack Scarbath (1953) and Randy White (1975).

Butkus and Bednarik award-winning linebacker E.J. Henderson was selected early in the second round of the 2003 NFL Draft by the Minnesota Vikings. Henderson was the 40th selection overall.

Four former Terrapin quarterbacks have appeared in the Super Bowl: Boomer Esiason (1988), Frank Reich (1990-93), Neil O'Donnell (1995, 2000) and Scott Zolak (1996).

27 former Terrapins were on NFL rosters prior to the start of the 2006 training camps.



Three former Maryland head coaches (Bobby Ross, Lou Saban and Clark Shaughnessy) and four former Maryland players (Dick Modzelewski, Dick Nolan, Ron Waller, Mike Tice) have gone on to serve as head coaches in the NFL.

Former Dallas Cowboy Randy White made eight Pro Bowl appearances during his career, among the most in NFL history. White was co-MVP of Super Bowl XII and was later inducted into the Pro Football Hall of Fame.

Shawne Merriman 2005 NFL Defensive Rookie of the Year



Merriman was honored at halftime of this year's Terp-Wake Forest basketball game. Maryland has had 24 players in the last three years alone drafted or signed as free agents by NFL teams.

Domonique Foxworth

signed as free agents by NFL teams. Since 2001, 73% (8 of 11) of Maryland's starting defensive backs have gone

on to sign with NFL teams..

Curome Cox

Jermaine Lewis

RWISC

Notable Former NFL TERPS

Oakland Raider LaMont Jordan at a Terps' women's basketball game in-2006

Frank Wycheck

Nick Novak

Madieu Williams



E.J. Henderson

Eric Barton

Boomer Esiason

LI

Randy White

NFC PRO *****

CPPS

Chad Scott

Kevin Glover

Randy Starks

Car

-0

 $\tilde{\mathcal{D}}$

1

Shawn Merriman 12th overall pick of the 2005 NFL Draft

OROLA

Domonique Foxworth 3rd round pick in 2005 of the Denver Broncos

20

FOXWORTH

D'Qwell Jackson, seen here in Browns minicamp, was the second pick of the second round.

DAVIS

Vernon Davis, seen here with 49er coach Mike Nolan, was the No. 6 overall pick of the 2006 NFL Draft. He is the highest Terp selected since 1975 and the highest a tight end has been picked in the NFL since 1972.

Te a

73404

S_r)

HURARE

Davis blew scouts away at the NFL Combine with his speed and strength.

H

0

Davis was featured on the NFL's website, among other places, leading up to the draft.

Jackson is one of several Terps to improve his stock at the Senior Bowl in the past five years.

Four Terrapins were invited to the NFL Combine in Indianapolis and were limited in their work at Maryland's annual Pro Day. Despite that fact, over 50 NFL scouts and executives showed up to put the other NFL-eligible Terrapins through their paces.

TANS

DUARHERBACK-

Jack Scarbath

JACK SCARBATH (1950-52) — Maryland's split T quarterback was runner-up to Billy Vessels for the Heisman Trophy and was a unanimous All-America selection in 1952. In three seasons, the Terps were 24-4-1 with Scarbath as QB, including 10-0 in 1951.

DICK SHINER (1961-63) — An honorable mention All-America selection in 1962 and a two-time first team All-ACC choice who helped lead the Terps to a 21-17 win over Penn State.

BOB AVELLINI (1972-74) — Set school marks at the time for total offense (312 yards) and passing yards (314) while completing 21 of 31 passes in a game in his first career start his sophomore year vs. Duke. Went on to have a 10-year NFL career.

BOOMER ESIASON (1981-83) — A two-time All-American who set 17 school records, led the Terps to the ACC championship in 1983 and a berth in the Tangerine Bowl. Arguably the most prolific lefthanded quarterback in NFL history, Esiason was a four-time Pro Bowl selection and league MVP in '88.

FRANK REICH (1983-84) — Best known for leading the Buffalo Bills back from a 32-point deficit in the 1992 NFL playoffs against Houston, he also commanded the greatest comeback in the college game as well rallying the Terps after halftime against No. 6 Miami (Fla.) and down 31-0. Maryland pulled off the miracle upset, 42-40, and Reich finished the season as one of the top-rated passers in the country. Appeared in four Super Bowls.

STAN GELBAUGH (1984-85) — Played behind Esiason and Reich before moving into the Terps' starting lineup in '84 when Reich went down to injury. Gelbaugh stepped in to lead Maryland to four wins and a one-point loss on the road to Penn State. The following season, the Terps went on to win the ACC title and a Cherry Bowl championship. NEIL O'DONNELL (1987-89) — A two-year starter in college, he ended his career in the No. 2 spot on most major Terp passing charts. Drafted by the Steelers in 1990, he became the team's franchise player during his six seasons, making a Pro Bowl appearance in only his second year and leading Pittsburgh to an appearance in Super Bowl XXX.

SCOTT ZOLAK (1989-90) — Despite starting just one season for the Terps, he finished his collegiate career among Terp leaders in passing yards (3,124) and completions (270). His 2,589 passing yards in 1990 ranked as the second-highest single-season total in school history and helped earn him honorable mention All-America recognition from Football News. He was taken in the fourth round of the 1991 NFL draft by the New England Patriots.

SCOTT MILANOVICH (1993-95) — Left campus as one of the most decorated Terrapin QBs ever. In fact, Milanovich still owns most Maryland passing records, including career standards for yards (7,301), TDs (49) and completions (650).

SHAUN HILL (2000-2001) — Sparked the Terrapins to the 2001 ACC championship and earned team MVP honors, throwing for 13 touchdowns and rushing for seven more. Originally picked up by the Vikings, Hill is currently with the 49ers and in his fifth NFL season.

SCOTT MCBRIEN (2002-2003) — Southpaw transfer from West Virginia who led the Terrapins to 21 wins in his two years as a starter — most by any Terp QB in two years — and was named MVP of the Peach and Gator Bowls. Currently with the <u>Montreal Alo</u>uettes of the CFL. Boomer Estason

Frank Reich

Scott Zolak

an Gelhaugi

111

Shaun Hill

Neil O'Donnell

Scott McBrien

It caught on quickly and continues to spread... Fridge Fever, that is.

Perhaps never in the history of Maryland Athletics has a coach overseen a more immediate and dramatic turnaround of his team's fortunes than Ralph Friedgen, the consensus national Coach of the Year in 2001, who is second all-time in the Atlantic Coast Conference in the number of wins in the first five years of his career.

Friedgen's rookie season included an ACC title, a BCS appearance in the FedEx Orange Bowl, and a final ranking of No. 10... Maryland finished each of the next two seasons by winning 10 of its last 11 games, including dominating performances in postseason bowls (30-3 over Tennessee in the 2002 Chick-fil-A Peach Bowl and 41-7 over West Virginia in the 2004 Toyota Gator Bowl).

A high-powered, exciting offense that has resulted in back-to-back scoring records... an attacking suffocating defensive style... standout special teams play — all have been hallmarks of Friedgen's Terrapin teams, as they have posted a 41-20 record the past five seasons.

tery

Some people look at a football field and see hash marks and yard lines. Ralph Friedgen sees plays and patterns invisible to every other naked eye. And if anyone on defense does see them, they see them a step too late. More important, Ralph has the skill to teach what he sees to his players.

You always hear about great middleweights who are 'pound for pound' the best fighters in the world. That's meant as a compliment to smaller men. Ralph is not a small man, but pound for pound he's still the best offensive coach in

114F

the country.

Ivan Maisel ESPN.com



Every coach studies him, but few see what Maryland. Every coach studies him, but few see what Maryland head coach a Bable. Friedgen ses on the se Coach Friedgen's ability to break down film

was a feature story on ESPN.com last year.

NILLING AND INCOME LAND FARE & FARE & DIFFLOR INCOME FAREFUL F

Toupe

CTQ.

You Gotta

Believe!

Those of us who watched Coach Friedgen for all those years as an assistant knew that if any school would finally have the good sense to hire him, he would be a dynamic head coach. His first three years at Maryland have certainly proven to be true. Everyone knew he had a brilliant offensive mind, but now Coach Friedgen has shown that he has the complete package of skills to make Maryland an annual contender for the ACC championship. Ralph Friedgen is the real deal.

23

Tony Barnhart, The Atlanta Journal-Constitution

Friedgen was featured in the *Sports Illustrated* 2003 College Football Preview.

nd the scenes, the

eline sages are the best at preparit

The Terp football team was g the university athletics der ment award for service male sports team for 2005

GATON BOWL

SCOTT MCBRIEN was named MVP of the Peach and Gator Bowls in his last two years with the Terps.

ADAM PODLESH, P Two-time Ray Guy semifinalist, three-time All-ACC and 2005 Academic All-ACC

JOSH WILSON, CB 2005 Academic All-ACC

ALL-TIME ACC FOOTBALL PLAYERS

As part of its 50th anniversary, the conference will announce its greatest players this week, but we couldn't weight

Enjoy.

Former Tern RAND^{dn't} wait WHITE was chosent at it, so as the best player's how we in ACC history b the Raleigh Newschehe best Observer 50 ever.



NO. 1 RANDY WHITE



the ACC. "We were playing NC State, and I jumped up to block a pass," he said, laughing and the thought. "That ol State First caught me right thought. "That ol State First caught me right up Man, I mill got a big of scatt from that up Man, I mill got a big of scatt from that. The defensive tackle scarred many an offense



NO. 13 TORRY NOLT

NO. 14 WILLIAM PERRY

NO. 15

E.J. HENDERSON shows off his 2002 Butkus Award as the nation's top linebacker. NICK NOVAK, PK Two-time first team All-ACC (2002-03); ACC's all-time leading scorer

> VERNON DAVIS, TE First team All-American by the Associated Press and AFCA

D'QWELL JACKSON, LB ACC Defensive Player of the Year First team All-American by the AFCA and Sports Illustrated

vier/

Tey

HONORING

D'Qwell Jackson attended the 2005 ESPN/Home Depot College Football Awards Show as a finalist for the Bednarik Award. Jackson was also a semifinalist for the Butkus Award in '05.

> Reserved Seating

> > OTBALL

BOARD

HIE

17

1- 1/- 1-1

3

E.J. HENDERSON was the recipient of the Chuck Bednarik Award as the • nation's outstanding defensive player. The University of Maryland made its third bowl trip in as many years when it was invited to play West Virginia University in the 2004 Toyota Gator Bowl. For the second straight year, the Terps saved one of their best efforts for a national TV audience and the postseason, as they beat West Virginia, 41-7 2

PEACHIBOWL

PEACH

Maryland fans continued to show their ability to travel with their Terps, as more than 15,000 fans were estimated to have made the trip to Jacksonville. Maryland has made bowl trips in three of the past five seasons. In going to bowls in each of Ralph Friedgen's first three years, the team made threestraight bowl appearances for the fourth time in school history (1973-78 and 1982-85). GATOR

2

PIONS

525

Thepe

G.

The Terps' last two postseason victories have been by a combined 71-10 score, with victories over nationally prominent schools such as Tennessee and West Virginia.

Maryland set 10 school bowl-game records in the New Year's Day victor over West Virginia in the 2004 Toyota Gator Bowl.

Γ CONFERENCE OF

CHAMPIONSHIP

The Atlantic Coast Conference enjoyed its best season ever in 2005 and looks for even brighter things in 2006. Last year, the league added its 12th member, Boston College, which made an immediate impact by tying for the best record in the Atlantic Division.

ACC teams have won two of the last seven national championships. five titles since 1990 and nine national crowns overall since the 1981 season.

The ACC now features three teams who played in five of the first six BCS National Championshpi games.

In 2005, the ACC had a leaguerecord eight teams earn bowl bids. Since 2001, a total of 33 ACC teams have taken part in postseason play. In 2002, the ACC set an NCAA record for the percentage of teams in a conference that reached the postseason when seven of the thennine teams earned bids.

For the first time ever, the ACC surpassed 3.8 million in attendance. The 12 league teams drew 3,835,260. Ten of the 12 ACC schools, including Maryland, drew 85 percent or better in percentage of capacity.

The ACC remains the all-time winnignest conference in bowl play among conferences with 75 or more appearances. The ACC is 21-12 in postseason play over the last five years and has the best bowl winning percentage (.636) among all I-A leagues during that span.

With 10 of its 12 teams listed in the top 45, the ACC was the second ranked conference in the nation in the final Sagarin Computer poll.

Players from all 12 Atlantic Coast Conference schools pose for a group photo at ACC Kickoff, 2005.

TERRAPINS

[]:[][]

TIGERS

BALL ON

OTR

erizonwireless

20

ACC

MARYLAND

TERPS

NWOO

TO GO

騙る

TOYOT

31







ш 0

Z

243

2

243

علا

2

0

3

E-

S

4

0

3

G

-

Z

L A

F

đ

2006 ACC Bowl Schedule

EMERALD BOWL Date & Time: Wednesday, December 27 Stadium & Site: AT&T Park (38,437), San Francisco, Calif. Teams: ACC vs. Pac-10

GAYLORD HOTELS MUSIC CITY BOWL Date & Time: Friday, December 29 Site & Stadium: The Coliseum (67,000), Nashville, Tenn. Teams: ACC vs. SEC

CHAMPS SPORTS BOWL Date & Time: Friday, December 29 Stadium & Site: Florida Citrus Bowl (65,438), Orlando, Fla. Teams: ACC vs. Big Ten

MEINEKE CAR CAR BOWL Date & Time: Saturday, December 30 Stadium & Site: Bank of America Stadium (73,238), Charlotte, N.C. Teams: ACC vs. Big East/Navy

CHICK-FIL-A BOWL Date & Time: Saturday, December 30 Stadium & Site: Georgia Dome (71,149), Atlanta, Ga. Teams: ACC vs. SEC

MPC COMPUTERS BOWL Date & Time: Sunday, December 31 Stadium & Site: Bronco Stadium (30,000), Boise, Idaho Teams: ACC vs. Western Athletic

TOYOTA GATOR BOWL Date & Time: Monday, January 1 Stadium & Site: Alltel Stadium (73,000), Jacksonville, Fla. Teams: ACC vs. Big 12/Big East/Notre Dame

FEDEX ORANGE BOWL Date & Time: Tuesday, January 2 Stadium & Site: Dolphins Stadium (72,230), Miami, Fla. Teams: ACC vs. BCS opponent

BOWL CHAMPIONSHIP SERIES Date & Time: TBA Conference champion is awarded an automatic berth in the BCS



















EMERALD

GAYLORD HOTELS

(set)

MUSIC CITY BOWL

MMA



E

R

P

S



BOWI



ROW

HAMPIONS

IN HIF

DID YOU KNOW?


Playing for the Terps means competing in the nation's fourth-largest media market.

- The Terps are covered extensively by two of the nation's top 10 newspapers: the Washington Post and the Baltimore Sun.
- Solution With the second state of the second s
- The Maryland Terrapin radio network, which can be accessed up and down the East Coast, boasts one of the largest coverage areas in collegiate sports. Johnny Holliday, one of the top announcers in college football, is in his 28th year as Voice of the Terps.
- Every major national television network ABC, NBC, CBS and FOX – has a major news-gathering affiliate in both Washington and Baltimore. No university in the East boasts eight major news outlets within a 35-mile radius of its campus – except the University of Maryland.
 - ACC football will receive extensive live television coverage over the next decade, with ABC, ESPN/ESPN2/ESPNU and Lincoln Financial Sports combining for more than 200 telecasts.
- The Tyser Tower press box at Byrd Stadium seats more than 160 members of the print media on its third level and features state-ofthe-art facilities for radio and television on the fourth level.
- FridgeTV.com made a successful debut in 2003 and has unique insider's views of the Terrapin football program, making it the top coaches' web site in college football.

Subject With App

ad Block

The Ralph Friedgen Show, featuring the popular Terrapins football coach, airs weekly on Comcast SportsNet, one of the top regional sports networks on cable.



NIBHHHR PLEGGGGGGGG

Terp Athletics Sixth in Comprehensive Ranking

The University of Maryland athletics department was ranked sixth in the nation in 2004 in a comprehensive rating system that determines the new Excellence in Athletics Cup, an award developed by the Laboratory for the Study of Intercollegiate Athletics at Texas A&M University.

The national award recognizes key areas including graduation rates, financial efficiency, equity effectiveness and competitive excellence.

INSIDE ENRON: WHY THE CRASH HAO TO HAPPEN USA B WORLD REPORT

> PROGRAMS Guide to Over 300 Schools

AMERICA'S BES

There is no better place to be than the University of Maryland, College Park. With its top-ranked academic programs, nationally recognized faculty, diverse population, and lush 1,580-acre campus located between Washington, D.C., and Baltimore, Md., it's no wonder the University of Maryland is a sought-after destination for some of the state's — and the country's — best and brightest students. RS

5

Ξ

UNI

Attracting them are some 111 majors and some of the highest-ranked programs in the country. As of 2005, 70 programs rank in the Top 25 nationally and 45 programs are in the Top 15. For instance, in the latest U.S. News & World Report undergraduate rankings, the University of Maryland's business school was ranked 22nd nationally, while the engineering school was also ranked 22nd. In graduate school rankings, the A. James Clark School of Engineering, the School of Public Affairs, the College of **Behavioral & Social Sciences, the Robert H. Smith School of Business** and the College of Education all had specialties listed among the Top 25 in the nation, according to U.S. News & World Report.

High-tech, engineering, and service industries thrive in close proximity to the campus, offering a wide spectrum of internships, work-study opportunities and career choices for students. And, the campus is surrounded by the dynamic cultural opportunities that only a major metropolitan area can provide.

Whether your focus is the sciences or the humanities, a small-town atmosphere or a metropolitan feel, the University of Maryland offers a wide range of educational and cultural opportunities.

There truly is no better place to be than the University of Maryland, College Park. City lights, history, sparkling waterfronts, monumental landscapes. Jazz, film festivals, marches and demonstrations. Shopping, professional sports, regattas on the Chesapeake Bay. Not just one city, but three. Not just any city, but the nation's capital a major port city, and the state capital of Maryland. HT'S ALL HERE beyond the University of Maryland campus

UNITER

WASHINGTON

WASHINGTON, D.C.


The nation's capital and its major attractions are within 10 miles of Byrd Stadium. And the highly efficient Metro rail system, with a station at the campus doorstep, makes navigating the greater Washington, D.C., area easy. Campus shuttle buses serve the College Park Metro station, allowing easy access to one of the country's model transportation systems.

BALTIMORE

The 12th-largest city in the United States is often referred to as the "Charm City." Located just 35 miles north of the University of Maryland, its rejuvenation as an urban center is unprecedented. The Inner Harbor, its National Aquarium and tall ships, and the nearby Oriole Park at Camden Yards create an exciting, vibrant holiday atmosphere in a city that boasts one of the world's great sea ports.

ANNAPOLIS

The state capital of Maryland lies just 30 miles east of the University of Maryland. Long called the "sailing capital of the United States," Annapolis is located at the mouth of the Severn River on the Chesapeake Bay. The historic downtown area is known for its wonderful eating and shopping opportunities. There are few places in the world that rival the Chesapeake Bay area for its appealing qualities.



Baltimore Ravens

Washington Capitols

CAMPUS NEIGHBORS

- Arlington National Cemetery
- FDR Memorial
 Federal Bureau of
- Investigation
 Ford's Theatre
- Frederick Douglass
 Museum
- John F. Kennedy Center for the Performing Arts
- Library of Congress
- Lincoln Memorial
- MCI Center
- National Aquarium
- National Archives
- National Gallery of Art
- National Mall
- National Zoo
- Oriole Park at Camden Yards
- Pentagon
- Smithsonian Institution
- Supreme Court of the United States
- U.S. Capitol
- Union Station
- Vietnam Veterans Memorial
- Washington Monument
- Washington National Cathedral
- White House

D.C. United

FROM-WARREN TO FLORE CENTE

Important to any college program are walk-on players, who not only make a difference in aiding a team's depth and continuity, but can also earn their own scholarship and bid for significant playing time.

Take the case of Chad Scott. After playing two seasons at Towson in 1993 and 1994, Scott chose to walk on at Maryland, uninvited. By the end of his first semester on campus, Scott was awarded a scholarship and became a Terrapin co-captain for his senior year in 1996. The rest is history. Scott was a first-round draft choice of the Pittsburgh Steelers in 1997 and is now a member of the World Champion New England Patriots.

Scott exemplifies the ultimate walk-on scenario. However, every season at Maryland, there are walk-on players who find their niche and contribute greatly to the Terrapins' program. With recent scholarship reductions, walk-on players have become a vital component to the rebuilding of Maryland football fortunes.

Another example is receiver Jermaine Arrington, who walked on and was the Terps' leading receiver in 1998, moving on to sign a free-agent contract with the San Francisco 49ers.

The latest Maryland player to go from walk-on to standout is former safety Madieu Williams, a transfer from Towson who became the first Terrapin picked in the 2003 NFL Draft, going in the second round to the Cincinnati Bengals. Williams was one of the top defensive rookies in the NFL in 2004, finishing with 103 tackles, three interceptions and two sacks as a starting cornerback.

> Chad Scott as a Maryland Terrapin

Madieu Williams as a Maryland Terrapin

> Madieu Williams as a Cincinnati Bengal

Williams was on the Terps' media guide cover his senior season.

Chad Scott as a New England Patriot

> Chad Scott (3) became a team captain in 1996 and graced the Maryland media guide cover that season.

THE TERPS

Dan Ennis

Linebacker David Holloway and kicker Dan Ennis were each walk-ons when they started at Maryland. Both now on scholarship, Hollowa has started the last two seasons and racked up 116 tackles while Ennis enters 2006 as the team's starting placekicker after holding the duties in 2005.

David Holloway

Players who walked on at Maryland and made significant contributions under Coach Friedgen:

Dan Ennis, PK Team's starting placekicker in 2005 and heading into 2006.

Moises Fokou, LB Player to watch at "Will" linebacker and special teams in 'OG

Joey Haynos, TE Competing for the starting job i 2006.

David Holloway, LB An honors candidate who enter his third year as a starter.

Scott McBrien, QB Peach Bowl and Gator Bowl MV

Ryan McDonald, C Starting center in 2005.

Nick Novak, PK ACC's all-time leading scorer at current Arizona Cardinal.

Madieu Williams, S All-ACC selection in 2003 and current Cincinnati Bengal.

FOAGEING SHAFF

P

- 32 RALPH FRIEDGEN 38 - CHRIS COSH
- **39 TIM BANKS**

12/De

- **40 BRYAN BOSSARD**
- 41 TOM BRATTAN
- 42 JOHN DONOVAN
- 43 RAY RYCHLESKI
- 44 AL SEAMONSON
- 45 DAVE SOLLAZZO
- 46 PHIL ZACHARIAS
- 47 DWIGHT GALT/DAN HICKSON
- **48 FOOTBALL STAFF**
- **49 SUPPORT STAFF**
- **50 COACHING AIDES**

HEAD COACH RALPH FRIEDGEN MARYLAND '70 · SIXTH YEAR AT MARYLAND



Ralph Friedgen, the second-winningest fifthyear head coach in Atlantic Coast Conference history, enters his sixth year at the University of Maryland with a reputation as one of the

top minds in college football. This season, Friedgen will also assume the duties of the team's offensive coordinator, marking the first time he will call the offensive plays in his tenure at Maryland.

A long-time successful assistant coach at Georgia Tech, where he was credited with overseeing one of the nation's most potent offensive attacks, Friedgen continues to build a new level of pride and glory to his alma mater's football program, guiding the Terps to a 41-20 record and a trio of major bowl appearances – including two decisive wins – in his five seasons as a collegiate head coach.

Not only do his 41 wins match the mark of Terp legend Jerry Claiborne in his first five years. They also fall just shy of the all-time ACC mark of 44, set by Clemson's Danny Ford in the early '80s. In addition, in his first three seasons at the helm of the Terrapin program, Friedgen became the first coach in conference lore to lead a team to three-straight seasons of 10 wins or more while his 36 wins in his first four years ranked him in the top 10 in NCAA history, surpassing the fourth year marks of coaches such as Frank Leahy and Joe Paterno.

The consensus national Coach of the Year in 2001 after leading Maryland to its first ACC championship since 1985, Friedgen and Company have returned Maryland to prominence on the national scene. The Terrapins have won more games (41) in the five seasons under Friedgen than they had in the 10 seasons prior to his arrival (37).

Long overlooked as a head-coaching candidate, the 1970 Maryland graduate was tapped as the Terps' head football coach following the 2000 season, and he wasted no time in returning the program to the glory days it achieved when Friedgen was an assistant to Bobby Ross in the 1980s.

Five years ago, in his first season as the Terps' grid boss, Maryland won its first seven games and eventually halted Florida State's reign as perennial ACC champion, earning the league's automatic berth in the Bowl Championship Series' FedEx Orange Bowl. In 2002, despite a 1-2 start and without 19 seniors from the previous year, the Terps made their way back to a major bowl game, winning 10 of their last 11 games and finishing in a tie for second in the ACC. The 2003 campaign provided a bit of déjà vu for Friedgen and the Terrapins as they again started 1-2, and again ran off 10 wins in their final 11 games to earn a second New Year's bowl bid in three years.

Friedgen's Terps have gone to bowl games in three of five seasons, participating in the BCS Orange Bowl his first year before posting lopsided victories over Tennessee

(30-3) in the Chick-fil-A Peach Bowl and over West Virginia (41-7) in the Toyota Gator Bowl.

His offensive success notwithstanding, Friedgen's teams at Maryland have been superb on defense, ranking among the nation's leaders annually while producing the ACC's Defensive Player of the Year in three of the last five seasons (E.J. Henderson in 2001 and 2002; D'Qwell Jackson in 2005).

Named the winner of the Frank Broyles Award as the top assistant coach in the country in 1999 while at Tech,

Friedgen brought 32 years of assistant coaching experience (including 21 as an offensive coordinator either in college or the NFL) with him in his return to College Park.

The 59-year-old Friedgen (pronounced FREE-jun) owns the rare distinction of coordinating the offense for both a collegiate national champion (Georgia Tech in 1990) and a Super Bowl team (San Diego in 1994).

Friedgen spent 20 seasons with the aforementioned Ross in coaching stops at The Citadel, Maryland, Georgia Tech and the NFL's San Diego Chargers. He returned to



On Friedgen...

"Some people look at a football field and see hash marks and yard lines. Ralph Friedgen sees plays and patterns invisible to every other naked eye. And if anyone on defense does see them, they see them a step too late. More important, Ralph has the skill to teach what he sees to his players."

"You always hear about great middleweights who are "pound for pound" the best fighters in the world. That's meant as a compliment to smaller men. Ralph is not a small man, but pound for pound he's still the best offensive coach in the country."

- Ivan Maisel, ESPN.com

ech in 1997, where he served another successful stint as iffensive coordinator and quarterbacks coach under good riend George O'Leary.

A 1970 graduate of Maryland, where he earned degree in physical education, Friedgen launched his oaching career as a graduate assistant before heading fif to a series of jobs that included The Citadel (1973-79), Villiam & Mary (1980) and Murray State (1981). In '82, he eturned to Maryland as offensive coordinator and offensive ne coach under Ross, with Friedgen's tenure lasting intil 1986. During that stretch, the Terps captured three consecutive ACC championships (1983-85) and played in our bowl games. All told, the Terrapins were 39-15-1 from 982-86 and won two bowl games (the Sun Bowl in 1984 and the Cherry Bowl in 1985). It is the type of success friedgen has re-instilled in his current group of Terrapins.

The Ross-Friedgen connection began in 1973, when Ross hired the former Maryland offensive guard is defensive line coach at The Citadel. Friedgen spent weven seasons at The Citadel, the last three as offensive coordinator and offensive line coach. He then worked one season (1980) as offensive coordinator at William & Mary and one season (1981) as assistant head coach at Murray State before Ross tapped him to be his offensive coordinator at Maryland in 1982.

During his five-year stay at Maryland under Ross, Finedgen was instrumental in the development of future pro quarterbacks Boomer Esiason, Frank Reich and Stan Selbaugh, all of whom spent at least 10 seasons in the National Football League. Esiason played professionally rom 1984-97, Reich from 1985-98 and Gelbaugh from 1986-95.

ACC BEST CAREER STARTS BY WINS FIRST FIVE SEASONS

1.	Danny Ford, Clemson	1979-83	44
2.	Ralph Friedgen, Maryland*	2001-05	41
	Jerry Claiborne, Maryland	1972-76	41
4.	Dick Crum, North Carolina	1978-81	40
5.	Bobby Ross, Maryland	1982-86	39
	Chuck Amato, NC State*	2000-04	39
7.	Tommy Bowden, Clemson* 1	999-2003	38
8.	George O'Leary, Georgia Teo	h 1995-99	36
9.	Dick Shendan, NC State	1986-90	34
10	Tommy West, Clemson	1994-98	31
* A	ctive Coach		

FRIEDGEN VS. THE ACC

vs. Boston College	0 - 1
vs. Clemson	3 - 2
vs. Duke	4 - 0
vs. Florida State	1 - 4
vs. Georgia Tech	2 - 2
vs. Miami	0 - 0
vs. North Carolina	4 - 0
vs. NC State	3 - 2
vs. Virginia	3 - 2
vs. Virginia Tech	0 - 2
vs. Wake Forest	5 - 0

Friedgen followed Ross to Georgia Tech in 1987, becoming the Yellow Jackets' offensive coordinator and quarterbacks coach for the next five seasons, including the 1990 campaign when Tech, unranked in the preseason, captured the national championship with an 11-0-1 record. The national title came just two years after the Jackets had posted back-to-back seasons of three wins or less. When Ross was named head coach of the San Diego Chargers in 1992, he tapped Friedgen to serve as running game coordinator for two seasons (1992-93) before elevating him to offensive coordinator in 1994, when the Chargers advanced to the Super Bowl for the first time in franchise history During his time with the Chargers, Friedgen helped a club that had not made the playoffs in a decade reach postseason play three times in five seasons.



On Friedgen...

"The thing that is most impressive to me about Ralph Friedgen is that he adapts to personnel changes and the shifts that you see in the course of a game unlike many coaches you will find in the college game. He is a coach that gives you a secure feeling that — no matter how many players leave the program through graduation or through the NFL – this is a team that will never feel like it is rebuilding. That it will always be on a steady flow upward.

"I think great leaders have a certain aura that you can't pinpoint and he is a tremendous leader because he gives such a secure, confident feeling to the fans and anybody associated with the program that a solid job is going to be done and that Maryland is going to be in contention, year-in and year-out."

- Mel Kiper Jr., ESPN Football Analyst & Maryland native

ACTIVE TOP 20

(Minimum five years as Division IA head coach; Record at four-year colleges only)

					0	Postseason
-	Yrs	Won	Lost	Tied	Pct	W-L-T
I. LARRY COKER, Miami, Fla.	5	53	9	0	.855	3-2-0
2. PETE CARROLL, Southern California	5	54	10	0	.844	3-2-0
BOB STOOPS, Oklahoma	7	75	16	0	.824	4-4-0
URBAN MEYER, Florida	5	48	11	0	.814	3-0-0
5. DAN HAWKINS, Colorado	10	93	22	1	.806	0-4-0
6. MARK RICHT, Georgia	5	52	13	0	.800	3-2-0
7. PHILLIP FULMER, Tennessee	14	128	37	0	.776	7-6-0
BOBBY BOWDEN, Florida State	40	359	107	4	.768	19-9-1
STEVE SPURRIER, South Carolina	16	149	45	2	.765	6-7-0
0. LLOYD CARR, Michigan	11	102	34	0	.750	5-6-0
JOE PATERNO, Penn State	40	354	117	3	.750	21-10-1
2. JIM TRESSEL, Ohio State	20	185	70	2	.724	4-1-0
3. DENNIS ERICKSON, Idaho	17	144	57	1	.714	5-5-0
TOM AMSTUTZ Toledo	5	45	18	0	.714	2-2-0
15. CHRIS AULT, Nevada	21	177	73	1	.707	1-2-0
FRANK SOLICH, Ohio	7	62	26	0	.704	2-3-0
17. GARY PATTERSON, Texas Christian	6	42	18	0	.700	2-3-0
8. RALPH FRIEDGEN, Maryland	5	41	20	0	.672	2-1-0
9. TOMMY BOWDEN, Clemson	9	70	37	0	.654	3-3-0
20. DENNIS FRANCHIONE, Texas A&M	23	171	92	2	.649	5-3-0



On Friedgen...

"Those of us who watched Coach Friedgen for all those years as an assistant knew that if any school would finally have the good sense to hire him, he would be a dynamite head coach. His first three years at Maryland have certainly proven that to be true.

"Everyone knew he had a brilliant offensive mind, but now Coach Friedgen has shown that he has the complete package of skills to make Maryland an annual contender for the ACC championship. Ralph Friedgen is the real deal."

-Tony Barnhart, The Atlanta Journal-Constitution

Known for developing balanced offensive attacks with multiple looks, Tech was one of only two teams in the country in 1999 to average at least 200 yards rushing and 200 yards passing. Tech also accomplished the feat under Friedgen's guidance in 1990, '91 and '98. The 1999 team, with the diminutive Joe Hamilton at guarterback, set 59 school records, rewriting many marks established by the 1990 national championship team, which was led by another Friedgen pupil, Shawn Jones (1989-92). Friedgen was a finalist for the Broyles Award as the nation's top assistant coach in 1998 when the Rambling Wreck set a then-school record with 50 touchdowns.

The first Maryland alum since Bob Ward (1967-68) to serve as the Terps' head football coach, Friedgen originally came to Maryland as a guarterback in the mid-'60s and spent most of his career as an offensive lineman, lettering in 1966 and '68 and capturing Academic All-ACC honors. He was a two-time winner of the George C. Cook Memorial Award (1968-69) for having the highest academic average on the football team.

Friedgen's coaching roots run deep. His father, also named Ralph (though not a "Sr."), was a high school coach for more than 30 years and masterminded, among other teams, the 1964 Westchester County (N.Y.) High School team that went undefeated and averaged 44 points per

game running what was then an unusual multiple offense. It was an offense run by a 190-pound quarterback later recruited by Maryland who shared his name. Maybe as a sign of things to come, the younger Ralph called all of his team's offensive plays from his junior year on.

Friedgen and his wife, the former Gloria Spina, have three daughters: Kelley, Kristina and Katie. Gloria is currently the Coordinator of Alumni Affairs and Outreach for the College of Health and Human Performance at Maryland while both she and Coach Friedgen serve on that college's Board of Visitors. Kelley is in her second year as an associate at Arnold and Porter in D.C., specializing in pharmaceutical and medical device law; Kristina is in her third year in the theater program at Maryland; and Katie will be attending her first year of college at Maryland, majoring n art in the fall of 2006.



On Friedgen...

"I grew up watching Maryland football, first with Jerry Claiborne and then with Bobby Ross, and what Ralph Friedgen has done in three years is restore all of the luster to the program that those guys built. The tradition that they established, he took years of dust off of it and shined it probably brighter than when those great coaches were here.

"I think that what is most exciting for all of us who are Terrapin fans is to see where it is that he takes the program from here. Because when he gets all of his guys in there - look out. There is no reason to believe that Ralph can't take Terrapin football to heights it has never seen before."

- Scott Van Pelt, ESPN anchor and Maryland grad



MARYLAND FOOTBALL

HE FRIEDGEN FILE

AST FACTS

IName	Ralph Harry Friedgen
nunciation	FREE-jun
te of Birth	April 4, 1947
metown	Harrison, N.Y.
ha Mater	Maryland, '70
mily	Wife, Gloria; daughters, Kelley (29), Kristina (20), Katie (18)
lying Experience	Guard, two letters at Maryland (1966 and '68)
ars in Coaching (College)	37 (32)

Terry 11 10

OACHING XPERIENCE

larvland

06-	Head Coach/Offensive Coordinator
01-05	Head Coach
97-200	gia Tech 0 Assistant Coach - Offensive Coordinator/Quarterbacks Diego Chargers
94-96 92-93	Assistant Coach - Offensive Coordinator Assistant Coach - Running Game Coordinator/H-Backs/Tight Ends
	gia Tech Assistant Coach - Offensive Coordinator/Ouarterbacks
lary	Assistant Coach - Offensive Coordinator/
82-86	Offensive Line
1urr	ay State
81	Assistant Head Coach

/illiam & Mary

Assistant Coach - Offensive Coordinator 80 he Citadel 77-79 Assistant Coach - Offensive Coordinator 73-76 Assistant Coach - Defensive Line

laryland 69-72

Graduate Assistant

IALPH FRIEDGEN'S IOWL HISTORY

Overall, 2-1 as a head coach ears as head coach in bold)

- 82 Aloha Bowl (Washington 21, Maryland 20)
- 83 -- Citrus Bowl (Tennessee 30, Maryland 23)
- 84 Sun Bowl (Maryland 28, Tennessee 27)
- 85 Cherry Bowl (Maryland 35, Syracuse 18)
- 90 Citrus Bowl (Georgia Tech 45, Nebraska 21)
- 91 Aloha Bowl (Georgia Tech 18, Stanford 17)
- 97 Carquest Bowl (Georgia Tech 35, West Virginia 30)
- 98 Gator Bowl (Georgia Tech 35, Notre Dame 28)
- 99 Gator Bowl (Miami 28, Georgia Tech 13)
- 01 Orange Bowl (Florida 56, Maryland 23)
- 02 Peach Bowl (Maryland 31, Tennessee 3)
- 03 Gator Bowl (Maryland 41, West Virginia 7)

YEAR-BY-YEAR HEAD COACHING RESULTS

2001

10-2-0 (7-0, 3-1, 0-1) • ACC: 7-1-0, Champions						
S1			North Carolina	W	23-7	44,080
S8			Eastern Michigan	W	50-3	42,105
S22			at Wake Forest	W	27-20	22,372
S29			West Virginia	W	32-20	40,166
06	[25]	[-]	Virginia	W	41-21	44,197
011	[22]	[15]	at Georgia Tech	W	20-17 (ot)	40,574
020	[12]	[-]	Duke	W	59-17	43,528
027	[10]	[18]	at Florida State	L	31-52	82,565
N3	[15]	[-]	Troy State	W	47-14	38,415
N10	[13]	[-]	Clemson	W	37-20	52,462
N17	[10]	[-]	at NC State	W	23-19	51,500
FedEx Orange Bow!						
J2	[6]	[5]	Florida	L	23-56	73,640
1 at Miami, Fla. (Pro Player Stadium)						

2002

11-3-0 (6-1, 3-1, 1-1) • ACC: 6-2-0, T-2nd

A25	[21]	vs. Notre Dame1	L	0-22	72,903
S7		Akron	W	44-14	48,057
S14		Florida State	L	10-37	51,758
S21		E. Michigan	W	45-3	46,098
S28		Wofford	W	37-8	44,098
05		at West Virginia	W	48-17	55,146
017		Georgia Tech	W	34-10	41,766
026		at Duke	W	45-12	23,451
N2		at North Carolina	W	59-7	44,000
N9	[25] [14]	NC State	W	24-21	52,915
N16	[19]	at Clemson	W	30-12	72,000
N23	[18]	at Virginia	L	13-48	58,358
N30	[25]	Wake Forest	W	32-14	39,006
Chic	k-fil-A Pea	ich Bowl			
D21	[40]	Tannagaga2	16/	20.2	60.000

031 [18] vs. Tennessee² W 30-3 68,330 at East Rutherford, N.J. (Giants Stadium); ² at Atlanta, Ga. D31 [18] (Georgia Dome)



The Friedgen Family (clockwise from top middle): Gloria, Ralph, Kelley, Katie and Kristina

2003

10-3-0 (6-0, 3-3, 1-0) • ACC: 6-2-0, 2nd

A28 [15]	at Northern Illinois	L	13-20 (ot)	28,018	
S6 [11]	at Florida State	L	10-35	82,885	
S13	The Citadel	W	61-0	51,594	
S20	West Virginia	W	34-7	51,973	
S27	at E. Michigan	W	37-13	19,628	
04	Clemson	W	21-7	51,545	
011	Duke	W	33-20	50,084	
023	at Georgia Tech	L	3-7	51,524	
N1	North Carolina	W	59-21	51,195	
N13	Virginia	W	27-17	51,027	
N22	at NC State	W	26-24	53,800	
N29	at Wake Forest	W	41-28	18,783	
Toyota Gator Bowl					
J1 [23] [20	vs. West Virginia	W	41-7	78,892	
at Jacksonville, Fla.					

2004

5-6-0 (4-2, 1-4) • ACC: 3-5-0, T-8th S4 [22] [-] Northern Illinois W 23-20 51,830 S11 [23] [-] Temple 45-22 51 292 W S18 [21] [7] at West Virginia L 16-19 (ot) 60,358 S25 [23] [-] • at Duke W 55-21 16,298 O9 [23] [-] · Georgia Tech L 7-20 52,733 • N.C. State L 016 3-13 52,179 023 at Clemson L 7-10 78.000 O30 [-] [5] • Flonda State 52,203 W 20-17 N6 [-] [12] • at Virginia L 0-16 63,072 N18 [-] [15] • at Virginia Tech L 6-55 65,115 N27 Wake Forest W 13-7 48,226

2005

5-6-0 (1-4, 3-2, 1-0) · ACC: 3-5-0, T-4th Atlantic Division

000						
S3			vs Navy 1	W	23-20	67,809
S10	[-]	[25]	Clemson	L	24-28	50,609
S17			West Virginia	L	19-31	52,413
S24			 at Wake Forest 	W	22-12	26,022
01	[-]	[19]	Virginia	W	45-33	52,656
08			at Temple	W	38-7	11,311
O20	[-]	[3]	Virginia Tech	L	9-28	54,838
029	[-]	[10]	 at Flonda State 	L	27-35	82,626
N12			• at North Carolina	W	33-30 (ot)	50,000
N19	[-]	[23]	 Boston College 	L	16-31	51,585
N26			 at NC State 	L	14-20	52,312
3 at Baltimore, Md. (M&T Bank Stadium)						



Ralph Friedgen and his wife. Gloria, meet President George W. Bush at the 2002 White House Correspondent's Dinner.



TERP HIGHLIGHTS UNDER FRIEDGEN

- A 41-20 record in his first five years, including the first back-to-back-to-back 10-win seasons in university history (10-2 in 2001, 11-3 in 2002 and 10-3 in 2003).
- A school record-tying 11-victory season in 2002, when the Terps won 10 of their last 11 games. Only the 1976 team won as many games.
- Maryland was joined by only four other Division I-A schools - Miami (Fla.), Oklahoma, Texas and Washington State - to have won as many as 10 games in the 2001, 2002 and 2003 seasons.
- A top 20 final national ranking in both major national polls for three straight years (2001-03). Maryland ended 2003 ranked 17th in the ESPN/USA Today Coaches' poll and 20th by the Associated Press A year ago, the Terps were ranked 13th in both polls and in 2001 the team finished 10th in the ESPN/USA Today poll and 11th in the AP standings. It was the program's best three-year ranking finish since 1974-76 (when the Terps finished 13th, 13th and eighth).
- Friedgen is the second-most successful fifth-year coach in ACC history, with his 41-20 mark eclipsing those of such former league mentors as Bobby Ross and Lou Holtz. Friedgen is currently 18th among all active coaches for Division I-A victories.
- Bowl appearances in his first three seasons, including dominating wins in the 2004 Toyota Gator Bowl (41-7) and a 2002 Chick-fil-A Peach Bowl victory over perennial national power Tennessee (a team ranked fifth in the two major preseason polls). The Terrapins also earned a BCS Orange Bowl berth during the 2001 campaign.
- A 25-15 (.625) Atlantic Coast Conference record, including a 7-1 mark in 2001 when the Terps became the first team other than Florida State to win an outright ACC title since the Seminoles joined the league, and a 6-2 mark and runner-up finish in 2002.

- Twenty-four wins in 31 games at Byrd Stadium, where the Terps averaged a school-record 52,426 fans in 2005.
- The program's first major national award winner since '74 in linebacker E.J. Henderson, a two-time consensus first team All-American who was named the winner of the Dick Butkus Award (nation's outstanding linebacker) and the Chuck Bednarik Trophy (nation's outstanding defensive player) in 2002.
- Back-to-back school records in number of first team All-ACC performers in 2001 (7) and 2002 (8) and an ACC-best 13 overall all-conference honors.
- Twenty-nine weeks in at least one of the country's two major Top 25 polls, including a streak of seven consecutive weeks at the start of the 2004 campaign.
- The only consensus national coach of the year awar (2001) in Maryland football history.
- Three-straight seasons of over 31,000 season tickets sold (2004-present).
- Back-to-back school scoring records (2001 and 2002 and a two-year team scoring average of more than 33 points per game in those seasons.
- A NCAA-low four passing touchdowns allowed in 200 The defense also had four-straight seasons (2001-2004) where is allowed 20 points or less a contest.
- Seventeen Terps earning All-American recognition, including two first teamers (Vernon Davis and D'Qwel Jackson) in 2005.
- Three of the last five ACC Defensive Players of the Year.
- Twenty-seven national TV appearances, including a school-record eight showings in 2002. (The Terrapins played on national television or ABC Regional a tot of six times in 2005).



Ralph Friedgen with his former quarterback Boomer Esiason and son Gunnar prior to the 2002 Kickoff Classic.

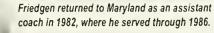


FRIEDGEN THROUGH THE YEARS



Terry

Friedgen (17) was the starting quarterback for Harrison High School in New York, playing under his father Ralph Friedgen.

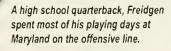


iedgen as a student at

aryland in 1968.



A





Friedgen, winner of the 1999 Frank Broyles Award as the nation's top assistant coach, with 2000 winner Mark Mangino, then an assistant at Oklahoma.

h F redge

After stints at Georgia Tech and with the NFL's San Diego Chargers, Friedgen returned to his alma mater, as he was named head coach on Nov. 29, 2000.

Friedgen speaking at the 2003 Gator Bowl Press Conference.

DEF. COORDINATOR/INSIDE LINEBACKERS CHRIS COSH

VIRGINIA TECH '83 · SECOND YEAR AT MARYLAND

Chris Cosh enters his first year as defensive coordinator and inside linebackers coach at Maryland. The 2006 season will be his 25th as a full-time coach at the

collegiate level and the second of his career in College Park.

Cosh comes to College Park after spending the last two seasons as a linebackers coach at Kansas State. The Wildcats defense ranked 32nd nationally in 2005 allowing an average of 128.9 yards per game in one of the nation's toughest-running conferences. Junior linebacker Brandon Archer was an honorable mention All-Big 12 selection, an honor which came a year after Cosh helped coach the newcomer to second team honors in his first year as a starter.

In the four years prior to his trek to Manhattan, Kan., Cosh served under Lou Holtz as linebackers coach (1999-2002) and defensive coordinator (2003) at South Carolina. In his tenure, he helped produce some of the Southeastern Conference's top linebackers, Kalimba Edwards (two-time first team All-SEC, Butkus and Lombardi Awards finalist in 2001) among them. His success as a position coach also included ultimate New York Jets first round pick and Pro Bowler John Abraham (1999) and freshman All-American Lance Laurev (2002).

In addition to serving under coaching legends Snyder and Holtz (who he also worked under as a graduate assistant at Virginia Tech), Cosh was the defensive coordinator at Michigan State under current Miami Dolphins head coach Nick Saban. In that 1998 season, the Spartans upset No. 1 Ohio State and knocked off Notre Dame. Cosh's unit helped spark those wins with the 10th-ranked pass defense in the nation.

Cosh's current stint at Maryland is his second, as he coached the Terp linebackers in 1997 while also heading up the team's recruiting efforts. In that lone year at Maryland, linebackers Eric Barton and Kendal Ogle finished second and third, respectively, in the ACC in tackles. The greatest testament to his skill as a coach of linebackers may have come in his previous job at Illinois (1992-96) when he coached Dana Howard (1994) and Kevin Hardy (1995) to consecutive Butkus Awards while also coaching DE Simeon Rice while a defensive coordinator to consensus All-America honors. A former linebacker who earned his bachelo degree in physical education from Virginia Tech in 198 Cosh also got his start in coaching in Blacksburg. He th made five different stops (Wisconsin-Oshkosh, Southea Missouri State, UNLV and two at Minnesota) before settle in at Illinois with all but one full-time job working either defensive coordinator or linebackers coach.

Born May 12, 1959, Cosh and his wife, Mary, hai two sons, James Joseph and Billy. Cosh is a native Washington, D.C., and graduated from Bishop McNama High School in Forestville, Md.

The Cosh File

Personal

Date of Birth:	May 12, 1959
Hometown:	Washington, D.C.
Alma Mater:	Virginia Tech, '83

Coaching Experience

Maryland	5 1
2006-	Assistant Coach - Defensive Coordinator/
	Inside Linebackers
1997	Assistant Coach - Inside Linebackers/
	Recruiting Coordinator
Kansas State	
2004-05	Assistant Coach - Linebackers
South Carolin	าล
2003	Assistant Coach Defensive Coordinator/
	Linebackers Coach
1999-2002	Assistant Coach - Linebackers
Michigan Sta	te
1998	Assistant Coach - Defensive Coordinator
Illinois	
1995-96	Asssistant Coach - Defensive Coordinator/
	Linebackers Coach
1994	Assistant Head Coach/Linebackers Coach
1991-92	Assistant Coach - Linebackers
Minnesota	
1991	Assistant Coach - Linebackers
1984	Graduate Assistant
UNLV	
1990	Assistant Coach - Linebackers
Southeast Mi	ssouri State
1989	Assistant Coach - Defensive Line
Wisconsin-O	shkosh
1985-88	Assistant Coach - Defensive Coordinator
Virginia Tech	
1983	Student Assistant
Plavin	a Experience

Playing Experience

ch Football (linebacker), 1977-81

Recruiting Areas

Maryland (private schools and Anne Arundel County), Washington D.C. and Northern Ohio





M BANKS

CENTRAL MICHIGAN '95 · FOURTH YEAR AT MARYLAND

Tim Banks enters his fourth season at the University of Maryland, assuming the role of secondary coach after serving his first three seasons as the Terrapins'

nside linebackers coach. Banks came to College Park rom the University of Memphis.

Terry

SECONDARY

In his first three seasons with the Terps, Banks elped coach a linebacking unit that was one of the keys to defense that has been consistently among the national eaders since 2001. Under his tutelage, D'Qwell Jackson amed first team All-ACC honors in 2004 and 2005 while eing named the league's Defensive Player of the Year as senior. A Bednarik Award finalist in 2005, Jackson led ne ACC as a junior and senior and finished second in the ICAA in tackles as a senior with 137. The Terp defense anked 21st nationally in 2004 and 15th in 2003 while oasting the nation's sixth-best scoring defense (15.6 ppg) in that inaugural season for Banks.

Banks joined the Memphis staff when former Clemson head coach Tommy West took the reins of the iger program in '01. He oversaw outside linebackers in his first season in Memphis before taking over as cornerbacks coach for the 2002 campaign. In his first season coaching cornerbacks, the Tigers finished ninth in Division I-A in pass defense, allowing an average of just 165.8 yards per game.

Now entering his 11th year of coaching at the collegiate level, Banks is another Terrapin coach with ties to recently-retired defensive coordinator Gary Blackney. Prior to his being hired at Memphis, Banks served as defensive backs coach at Bowling Green State under Blackney where he coached defensive backs. In Banks' first season coaching the secondary at Bowling Green, the Falcons posted immediate results, tripling their interception total from the previous year.

In addition to coaching under Blackney, Banks also served alongside current Terp assistant Al Seamonson, who was the Falcons' linebackers coach in 2000. All told, Banks spent two years as a full-time coach at BGSU -both during the Blackney regime -- serving one (1999) as a running backs coach and the other (2000) in charge of the defensive backs.



Tim and Robin Banks



Bowling Green was also the site of the start of Banks' coaching career as he was the school's graduate assistant for the 1996 season after completing his collegiate playing career. After serving that season working with the Falcons' defense, he was hired to his first full-time post, coaching defensive backs at Ferris State University in Big Rapids, Mich. In his two seasons, he worked as the Bulldogs' defensive backs coach while also having a hand in the passing game and special teams.

A four-year letterwinner at cornerback for Central Michigan, Banks graduated in 1995 with a bachelor of science degree in industrial management. In his time with the Chippewas, Banks eamed All-MAC honors as a junior and a senior while also being named his team's most valuable defensive back in those seasons. A co-captain his senior year, Banks finished his career with over 200 tackles and a pair of interceptions.

Born December 16, 1971, Banks is a native of Detroit, Mich. He and his wife, Robin, were married in 1994.

The Banks File

Personal

Date of Birth:	December 16, 197
Hometown:	Detroit, Mich
Alma Mater:	Central Michigan, '94

Coaching Experience

Maryland	•
2006 -	Assistant Coach – Secondary
2003-05	Assistant Coach - Inside Linebackers
Memphis	
2002	Assistant Coach - Comerbacks
2001	Assistant Coach - Outside Linebackers
Bowling Green	
2000	Assistant Coach - Defensive Backs
1999	Assistant Coach - Running Backs
Ferris State Univ	ersity
1997-98	Assistant Coach - Defensive Backs
Bowling Green	
1996	Graduate Assistant - Defense

Playing Experience

Central Michigan University 1991-94 Football (cornerback)

Recruiting Areas

Maryland (Calvert, Charles, St. Mary's and Baltimore Counties; Baltimore city), Central Florida, Detroit (Mich.) and Georgia

WIDE RECEIVERS BRYAN BOSSARD **DELAWARE '89 · SECOND YEAR AT MARYLAND**



Brvan Bossard is in his second year as wide coach receivers at Maryland after joining the staff in March, 2005.

In his first season in College Park, Bossard's

troops had the strongest campaign of any in Ralph Friedgen's first five years. In fact, it had not been since the pass-happy days of 1993 that the Terrapins had three wide receivers with 34 or more receptions, a feat accomplished by the 2005 group of senior receivers (Melendez (40), Walker (35) and Fenner (34)). This on the heels of a unit whose leader posted just 23 catches the year before.

Bossard came to the Terps after a three-year stint at nearby Delaware where his most recent stint with the Blue Hens - his second - was a productive one. In his first season back in Newark. Delaware succeeded offensively despite the team having four different freshmen starters at wide receiver and a first-year quarterback. Most importantly, his efforts in '03 helped lead the Blue Hens to a 15-1 record

and the Division I-AA national championship. For the first time in school history, three different UD receivers caught 50 passes or more.

In 2004, Bossard helped coach receiver David Boler to a top 30 national ranking in I-AA in both receptions per game (21st, 5.91) and receiving yards per game (29th, 82.1).

Prior to heading back to Delaware, Bossard served as a defensive backs coach at the University of Wyoming from 2000-01. He took that post in Laramie after one year at Army, his first coaching job at the I-A level (wide receivers).

Bossard's longest consecutive stint at any school was his in first post at Delaware where he was receivers coach from 1994-98. The highlight of his first stint included playoff appearances in 1995, 1996 and 1997, each of which featured 12-2 records and national semifinal berths.

Now in his 15th year overall as a full-time coach. Bossard's first collegiate coaching post was as a graduate assistant at Delaware (1990), followed by jobs with Morehouse College (1991), West Chester University (1992) and Bucknell (1992-93). Every job he has had has either involved coaching receivers or coaching the players trying to stop them (defensive backs).

Prior to beginning his career as a college coacl Bossard served one year as an assistant coach at Glasgo High School in Newark, Del., helping lead his team to th state title in his only season.

In addition to his coaching at the collegiate leve Bossard also served summer coaching internships will the National Football League's Chicago Bears in 1996 an '97.

A native of and all-state prep performer from Dove Del., Bossard was a standout defensive back at UD fror 1985-88, helping the Blue Hens advance to the I-A playoffs in both his sophomore and senior seasons. three-year letterwinner, he earned second team All-Yanke Conference honors as a senior and was selected as th team's Outstanding Senior Defensive Player (Blue Hei Touchdown Club). He posted 122 tackles that season including the fourth-highest total in school history (22 vs Navy).

Bossard graduated from Delaware in 1989 with bachelor's degree in agricultural business management He and his wife, Kimber, have a three-year old son, Xen,



The Bossard File

Personal

Date of Birth	June 29, 1967
Hometown	Dover, Del.
Alma Mater	Delaware, '89

Coaching Experience

Maryland	
2005-	Assistant Coach - Wide Receivers
Delaware	
2002-04	Assistant Coach - Wide Receivers
1994-98	Assistant Coach – Wide Receivers
1990	Graduate Assistant - Defensive Backs
Wyoming	
2000-01	Assistant Coach – Defensive Backs
U.S. Military Acad	emy
1999	Assistant Coach - Wide Receivers
Bucknell	
1992-93	Assistant Coach – Defensive Backs
West Chester	
1992	Assistant Coach – Defensive Backs
Morehouse Colleg	je
1991	Assistant Coach – Defensive Backs
Glasgow High Scl	nool
1989 Assistant Co	ach - Running Backs/Defensive Backs
Plaving	Experience

Delaware Defensive Back

1985-88

Recruiting Areas Maryland (Prince George's County), Washington D.C., Eastern Pennsylvania and Delaware,

MARYLAND FOOTBALL

DFFENSIVE LINE TOM BRATTAN DELAWARE '72 · SIXTH YEAR AT MARYLAND



Tom Brattan is in his sixth season as the Terps' offensive line coach. He boasts 34 years of coaching experience, including 24 at the collegiate level.

The Maryland offenve line has been one of the strengths under Brattan since 001, producing six first team All-ACC performers and a andful of other players honored by both the conference nd national media. In 2006, the Terps will return four arters to an offensive line with arguably more depth and ilent than any the team has produced in Brattan's tenure.

In that five-year span, Brattan's accomplishments ave been noteworthy to say the least. In 2005, he rentored a first-year player in Jared Gaither to third team eshman All-America honors and helped a young line to

The Brattan File

Personal

Date of Birth	October 14, 1950
Hometown	Newark, Del.
Alma Mater	Delaware, '72
Pronunciation	rhymes with latin

Coaching Experience

Maryland	•
2001-	Assistant Coach - Offensive Line
Stanford	
1999-2000	Assistant Coach - Offensive Line
	(centers and guards)
Northwester	n
1997-98	Assistant Head Coach
1992-98	Assistant Coach - Offensive Line
William & Ma	iry
1984-91	Assistant Coach - Offensive Coordinator/
	Offensive Line
1983	Assistant Coach - Offensive Backfield
Highland Spr	rings (Va.) High School
1979-82	Head Coach
Lloyd C. Bird	I (Va.) High School
1978	Head Coach
McKean (Del	.) High School
1977	Head Coach
	rings (Va.) High School
1973-75	Assistant Coach - Offensive Line
Delaware	
1972	Graduate Assistant

Playing Experience

Delaware	
1971	Cente

Recruiting Areas

Southeast Virginia (Richmond/Tidewater), Georgia and metropolitan Chicago.

a season that helped Lance Ball to second team All-ACC recognition at tailback, all despite losing its top player (OT Stephon Heyer) prior to the season. The season was reminiscent of the 2003 campaign when an injury-plagued unit still produced the nation's 24th-best rushing offense, allowed just 20 sacks and had a first team All-ACC performer in C.J. Brooks.

In previous seasons, the Terp line has had similar success.

In 2002, Brattan had four of five linemen earn All-ACC recognition while the team had the ACC's second-rated rushing attack (198.8 ypg) and scoring offense (32.2 ppg) while allowing a paltry 21 sacks in 14 games. In his first year of 2001, the Terps averaged 35.5 points per game, allowed just 18 sacks and paved the way for a 1,242-yard season from Doak Walker finalist Bruce Perry. In doing so, Melvin Fowler earned All-ACC recognition en route to being drafted by the Browns in the third round and Todd Wike also earned a first team all-league nod.

Prior to coming to Maryland, Brattan spent two years at Stanford University, where he served as the Cardinal's line coach in charge of centers and guards. Of the two years Brattan spent with the Cardinal, 1999 was the brightest. Stanford went 8-4 that season and had wins over Arizona, UCLA, Oregon State and Notre Dame on the way to a Rose Bowl bid. The '99 Stanford offense scored at least 31 points in all but three games and hit the 50-point plateau three times. That year, Brattan's offensive line allowed just 15 sacks despite 385 passing attempts (an average of one sack for every 27 attempts).

Brattan took his first job at the collegiate level at William & Mary in 1983 as an offensive backfield coach. After just one season, he was promoted to offensive coordinator and served the remainder of his tenure (1984-91) in that capacity. He also worked with the offensive line at William & Mary. In that time, the Tribe advanced to the NCAA Division I-AA playoffs on three occasions. From 1986 to 1990, William & Mary earned national rankings in three seasons (No. 9 in 1986; No. 13 in 1989; No. 7 in 1990). The success was largely a product of Brattan's offensive design as his unit ranked in the top 20 in offense in 1985 and '86, while it had the top-rated attack in Division I-AA for the 1990 season and the sixth-best in '91.

Brattan took his success at the I-AA level to his next job, Northwestern, where he resided from 1992-98 as offensive line coach. In Brattan's first three years at the



Megan, Tom, Anne, Kristen and Kate Brattan

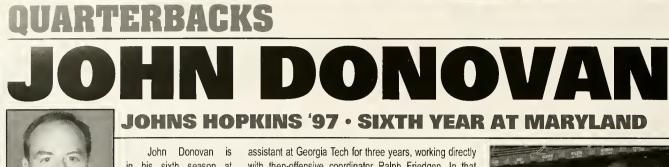
school, the Wildcats continued their struggle to regain their winning ways, pushing their streak of seasons without a winning mark to 23.

Then in 1995, the Wildcats were in the national spotlight as they came seemingly out of nowhere to win the Big Ten championship for the first time in 47 years and advance to the Rose Bowl where they ultimately fell to Southern California. They finished that season — despite the Rose Bowl loss — ranked seventh in the nation with a 10-2 record. Brattan's offensive line allowed just eight sacks all year while helping propel Darnell Autry to a new school rushing record. Northwestern finished fifth nationally that season in rushing.

The Wildcats went on to post a combined 15-1 conference record in 1995 and 1996, taking the Big Ten crown both years after having won just five league games in the previous three years. In '96, they earned a bid to play Tennessee in the Citrus Bowl.

Brattan got his start in coaching as a graduate assistant at his alma mater, Delaware, in 1972. After one year in Newark, he took his first full-time coaching post at Highland Springs (Va.) High School as an offensive line coach. After three years (1973-75) at Highland Springs, he moved back to his home state and took his first head coaching job at McKean High School in 1977. He spent one year at McKean – the same high school that helped produce Maryland legend Randy White – before moving back to Virginia and taking over as the head coach at Lloyd C. Bird High School. After serving at Bird in 1978, he returned to Highland Springs — this time as a head coach — for his final four years (1979-82) at the prep level.

A native of Newark, Del., Brattan is a 1972 graduate of his hometown school where he earned his bachelor's degree in history and later earned his master's degree in education in 1977. He was a member of the Blue Hen football team and earned a varsity letter in 1971. He and his wife, Anne, have three children — Kristen, Kate and Megan, a current Maryland student.



in his sixth season at Maryland and his first as quarterbacks coach. Donovan spent his first four years with the Terps as assistant recruiting

coordinator, last year mentoring the running backs and was named quarterbacks coach in June of 2006.

Donovan's first year as a full time assistant at the Division I-A level was a strong one. His unit came into 2005 as a question mark with no returning starter and without the services of Josh Allen. In the end, Donovan got strong performances from Mario Merrills and Keon Lattimore and ultimately found a viable starter in Lance Ball. Ball ended up rushing for over 100 yards in four of the team's final seven games, earning second team All-ACC honors along the way.

Prior to taking over as running backs coach, Donovan's position in the recruiting department included maintaining and organizing the Terrapins' recruiting database, setting up all recruiting events (official and unofficial visits, game day visits, recruiting weekends, etc.) and serving as director of all football camps held by the University of Maryland. In addition, he oversaw the group of graduate assistants employed by the team from 2001-2004.

Donovan's current post is his first full-time coaching position at the Division I-A level, but that is not to say that he lacks experience in the coaching ranks. Prior to coming to College Park, he served as an offensive graduate

The Donovan File Personal

Date of Birth:	September 11, 1974
Hometown:	River Edge, N.J.
Alma Mater:	Johns Hopkins University, '97

Coaching Experience

warytano	
2005	Running Backs
2001-04	Assistant Recruiting Coordinator
Georgia Tech	
1998-2001	Graduate Assistant - Offense
Villanova University	
1997-98	Assistant Secondary Coach

Playing Experience Johns Hopkins University 1993-96 Football (defensive back)

1993-90

Recruiting Areas Maryland (Cecil and Harford Counties), Southern New Jersey, Southern and Central Ohio. assistant at Georgia Tech for three years, working directly with then-offensive coordinator Ralph Friedgen. In that time, he broke down all opponent game film, assisted with coaching quarterbacks (1998) and the offensive line (1999-2000) while helping Friedgen with game planning and practice preparation. During his tenure, Tech won an ACC Championship (1998) and had the nation's leading offense (1999), averaging over 200 yards passing and rushing while setting 59 school records in the process.

Notably, Donovan's first job as a position coach at the Division I-Alevel – though temporary -- came when Friedgen departed at the end of the 2000 season to become the Terrapins' head coach. Bill O'Brien was elevated to serve as the team's offensive coordinator for the 2000 Peach Bowl in Friedgen's absence and Donovan was called upon to serve as the Yellow Jackets' running backs coach for the game.





Stacey and John Donovan

Prior to his arrival in Atlanta, Donovan worked as an assistant secondary coach at Villanova, helping the Wildcats in 1997 to a 12-1 season and a No. 1 ranking (Division I-AA) in the season's final six weeks. His responsibilities with the Wildcats included coaching the team's safeties, coordinating scout teams for the offense and special teams and breaking down game film for the defense.

A 1997 graduate of Johns Hopkins, Donovan was a three-year starter for the Blue Jays' football team. He was twice named an all-conference defensive back and recorded 12 career interceptions. While in school, he worked as a training camp intern for the Carolina Panthers, assisting general manager Bill Polian with the team's internal operations. He later went on to earn his master's degree in economics from Georgia Tech.

A native of River Edge, N.J., Donovan married the former Stacey Spicer of Potomac, Md., in May, 2005. The couple had their first child, John Patrick, in May of 2006.

SPECIAL TEAMS COORDINATOR/TIGHT ENDS & H-BACKS RYCHLESK



MILLERSVILLE '79 • SIXTH YEAR AT MARYLAND

Ray Rychleski is in his sixth year as Maryland's special teams coordinator and tight ends/H-backs coach. He is in his 27th year of coaching overall, and his 25th at the collegiate level.

The last two seasons were special ones for Rychleski as a tight ends coach. He helped harness the extreme physical talents of Vernon Davis, resulting in Davis being the team's leading receiver in 2004 and the ACC's leading receiver in 2005. Davis went on to become the first tight end in school history named first team All-American by the Associated Press and was ultimately the sixth overall pick of the NFL Draft by the San Francisco 49ers, highest by a Terrapin since Randy White in 1975.

On special teams in 2005, Rychleski helped produce a kicker in Dan Ennis -- who had never played football prior

The Rychleski File

Pers	onal
Date of Birt	h September 27, 1957
Hometown	Old Forge, Pa.
Alma Mater	Millersville (Pa.), '79
Pronunciati	on nch-LESS-key
Coac	hing Experience
Maryland	• •
2001-	Assistant Coach - Special Teams Coordinator
	Tight Ends & H-Backs
Wake Fore	st
1999-2000	Assistant Coach - Tight Ends/ Special Teams
1996-98	Outside Linebackers
1993-95	Defensive Line
East Strou	dsburg
1992	Assistant Coach -
	Special Teams Coordinator/Defensive Backs
Toronto Ar	•
Summer, 19	
Penn State	•
1991	Graduate Assistant - Offensive Line
Northeaste	
1989-90	Assistant Coach - Defensive Coordinator/
	Inside Linebackers
Temple	
1981-88	GA/Assistant Coach -
	Outside Linebackers and Rovers
-	y (Pa.) High School
1980	Head Coach - Freshman Team
•	Pa.) Township High School
1979 As	sistant Coach - Quarterbacks/Defensive Backs

Recruiting Areas Maryland (Cecil and Harford Counties; Western Mary-

land), North Carolina and West Virginia



to college -- and got the team a respectable season from him including 11-straight field goals to start the year. Punter Adam Podlesh was again solid, earning second team All-ACC honors for the third consecutive season and finishing 13th nationally in puntin average (43.6). The year previous, Nick Novak became the Atlantic Coast Conference's alltime leading scorer with 393 points (tied for fifth in NCAA history) while return man Steve Suter set the all-time ACC record for punt return yards as he finished his career with 1,271.

In 2003, Rychleski's tight ends and special teamers both made headway. Jeff Dugan continued to impress as one of the top blocking tight ends in the country while Novak had his second consecutive 100-point season, earning first team All-ACC honors and being named a Lou Groza semifinalist. Podlesh -- the first Terp freshman ever to be honored by the league -- was a Ray Guy semifinalist with his 42.3-yard average and Suter - though hobbled - returned two punts for touchdowns, repeating as a first team all-conference pick.

In '02, Rychleski saw Dugan earned honorable mention All-ACC status, while the special teams had three first team All-ACC performers. Novak finished his sophomore season ranked fifth in the NCAA in field goals and 16th in scoring, and Brooks Barnard led the ACC in punting and finished 12th nationally with a 43.1-yard average. But while the Terrapin return game was nearly an afterthought the year before, Suter blossomed under Rychleski's guidance into one of the top return men in the country. Suter finished 2002 with an ACC-record 771 punt return yards while finishing second in the conference in kick return average and tying an NCAA record with four punt returns for a touchdown.

In 2001, Matt Murphy went from a player in search of a position to a tight end displaying enough skills to be selected by the Detroit Lions in the 2002 NFL Draft. Highlights from Rychleski's special teams units included the fourth-best net punting average in the nation, first team All-ACC recognition for Barnard, and Novak earning honorable mention all-conference status in just his first year.

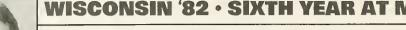
Prior to coming to College Park, Rychleski served for eight years at Wake Forest University where his tenure could best be described as diverse. For the 1999 and 2000 seasons, Rychleski was the Demon Deacons' tight ends coach while also serving as the team's special teams coach. For the three years prior to becoming tight ends coach and special teams coach (1996-98), he worked with WFU's outside linebackers. During his first three seasons at Wake (1993-95), Rychleski coached the defensive line.

Rychleski began his coaching career on the prep level in Pennsylvania in 1979 before heading to Temple University, where he took a position as a graduate assistant. After a short time as the Owls' graduate assistant, he was promoted into his first full-time collegiate coaching post. He spent eight years at Temple (1981-88) before heading to Northeastern (1989-90) as a defensive coordinator/ inside linebackers coach. After two years at Northeastern, Rychleski spent a year at Penn State (1991, graduate assistant) and one summer with the Toronto Argonauts (1992, defense) as a volunteer assistant.

In 1992, Rychleski was hired as a special teams coordinator and defensive backs coach at East Stroudsburg University where he helped the Warriors to their best record in 13 years. After his brief stint there, he left for Wake Forest in 1993.

A native of Old Forge, Pa.. Rychleski earned his degree in social studies from Millersville (Pa.) State College (now known as Millersville University) in 1979.

OUTSIDE LINEBACKERS/SPECIAL TEAMS ASST. SEAMONSON WISCONSIN '82 • SIXTH YEAR AT MARYLAND



Al Seamonson is in his sixth season as outside linebackers coach for the Terrapins. He also assists Ray Rychleski in working with special teams. In five years in College

Park, Seamonson has guickly gained the respect of pundits and peers as an outstanding, organized defensive football coach.

Last season, Seamonson helped David Holloway to another productive year (61 tackles, 4.5 TFLs, 3.0 sacks) from his "Sam" spot while working to replace one of the defense's top players of the year in Shawne Merriman. Merriman was a first team All-ACC pick in '04 and ended up second in the ACC in sacks and tackles for loss en route to being the 12th overall pick of the 2005 NFL Draft and the eventual NFL Defensive Rookie of the Year. In addition, Holloway - a former walk-on - was one of the pleasant surprises of the season as he finished fifth on the team in tackles and tied for the team lead in fumble recoveries in his first year as a starter.

In 2003, Seamonson helped lead a defense that was again one of the top units in the nation in scoring (sixth) and total defense (15th). Merriman finished the season with

The Seamonson File

Personal	
Date of Birth	September 7, 1959
Hometown	Stoughton, Wis.

toughton, Wis. Alma Mater Wisconsin, '82

Coaching Experience

waryiand	
2001 -	Assistant Coach - Outside Linebackers/
	Special Teams Assistant
Bowling G	· · · · · · · · · · · · · · · · · · ·
2000	Assistant Coach -
2000	
	Special Teams Coordinator/Linebackers
The Citad	el
1987-99	Assistant Coach - Special Teams Coordinator/
	Linebackers/Wide Receivers
United Str	
	ates Military Academy (Army)
1985-86	Assistant Coach - Linebackers
Wisconsir	1
1983-84	Graduate Assistant - Defensive Backs
1982-83	Part-Time Assistant Coach - Wide Receivers

1978-81

Wide Receiver

Recruiting Areas

Northern and Western Virginia, South Carolina and North Florida


the second-most sacks in the ACC. In '02, he helped coach a Terp defense that ranked first in the ACC and seventh nationally in scoring, allowing just 16.3 points per game. In addition, the Maryland rushing and passing defense each ranked in the top three in the league while the team was second in the conference in sacks (37) and red-zone defense. Seamonson's outside linebackers were a source of both steady improvement and big plays while Merriman was named to The Sporting News' ACC All-Rookie team. All of this came on the heels of a team that had the nation's fourth-best turnover margin (+1.45 average) and the ACC's lowest scoring defense (19.1 points per game) in his first season on the job in 2001.

Seamonson boasts 23 years of collegiate coaching experience. Prior to coming to Maryland, he spent the 2000 season at Bowling Green State University - where he worked under former Terp defensive coordinator Gary Blackney - as the Falcons' special teams coordinator and linebackers coach. In his lone year at Bowling Green, Seamonson helped the Falcons produce a defensive unit that ranked fourth in the MAC in rushing defense and total defense.

Seamonson's coaching tenure prior to BGSU was weighted heavily in military settings. From 1987-99, he coached at The Citadel, where he started as a wide receivers coach (1987) before serving the remainder of his tenure (1988-99) as special teams coordinator and linebackers coach. At The Citadel, Seamonson coached under former Terp offensive coordinator Charlie Taaffe and worked alongside current defensive line coach Dave Sollazzo. He helped coach five linebackers to All-Southern Conference honors and one (J.J. Davis) to an appearance in the Senior Bowl. The highlight of his tenure was in 1992 when the

Bulldogs led Division I-AA in scoring defense, yielding just 13.0 points per contest en route to a Southern Conference championship while advancing to the I-AA playoffs for the third time in five years.

The Citadel was not Seamonson's first taste of the military life, however, as he was a linebackers coach at the U.S. Military Academy (Army) in West Point. N.Y., for the 1985 and '86 seasons. In his first season at Army, the Cadets were one of the surprise teams in the country as they won the



1985 Peach Bowl, 31-29, over Illinois. It was one of just four times in the Academy's history that it had gone to a bowl game.

A 1982 graduate of Wisconsin and a two-year letterwinner for the Badgers at wide receiver, Seamonson got his start in coaching in Madison. In 1982, he served as a volunteer coach for Wisconsin's wide receivers. He then was a graduate assistant for the next two years where he worked for the Badgers' secondary unit.

Born September 7, 1959, in Stoughton, Wis., Seamonson was a wide receiver at Stoughton High School and was a captain for the all-state Shrine Team in 1977. He and his wife, Kristi, have three children: Kylen, Kalvin and Karter.



Karter, Al, Kristi, Kalvin and Kylen Seamonson

DEFENSIVE LINE/RECRUITING COORDINATOR DAVE SOLLAZZO THE CITADEL '77 · SEVENTH YEAR AT MARYLAND



Dave Sollazzo is in his seventh season as defensive line coach and second season as recruiting coordinator at the University of Maryland. It is his ninth season overall at

the university as he was a volunteer defensive line coach for the Terps in 1986 and '87 as well as a graduate assistant in 1984. In his five years with the Terps, Sollazzo's unit has been one of the most overachieving groups on the team.

Last year, Maryland's defensive line was one somewhat in transition but the unit again played well. Conrad Bolston had his best season, leading the team with 5.0 sacks and the team found what appears to be a player it will count on for years to come in first-year player Jeremy Navarre (25 tackles, 2.5 TFLs), a converted fullback.

In 2004, the Terrapin defense ranked 21st nationally, giving up an average of 315.3 yards per game. Though

The Sollazzo File

reisunai	
Date of Birth	December 24, 1955
Hometown	Harnson, N.Y.
Alma Mater	The Citadel, '77
Pronunciation	so-LAH-zo

Coaching Experience

Maryland	
2005-	Assistant Coach - Defensive Line/
	Recruiting Coordinator
2001-04	Assistant Coach - Defensive Line/NFL Liaison
Georgia Te	ech
1999-2000	Assistant Coach - Defensive Tackles
The Citade	el
1989-98	Assistant Coach - Defensive Line
Guilford (N	N.C.) College
1988	Assistant Coach - Defensive Line
Maryland	
1986-87	Volunteer Assistant Coach - Defensive Line
Stratford (S.C.) High School
1985	Assistant Coach - Defensive Coordinator
Maryland	
1984	Graduate Assistant - Linebackers
North Cha	rleston (S.C.) High School
1983	Assistant Coach - Defensive Coordinator
Fort Johns	son (S.C.) High School
1978-82	Assistant Coach - Defensive Coordinator
Plavi	ing Experience

Playing Experience The Citadel 1973-76 De

Defensive line

Recruiting Areas

Maryland (Howard and Montgomery Counties), Northem New Jersey, Eastern New York and Connecticut it had lost standout DT Randy Starks a year early (selected by the Tennessee Titans in the 2004 NFL Draft), the defensive line still performed well, helping the team to top 25 rankings in three categories. In '03, the Terps were first in the league in total defense (15th nationally) and pass defense while finishing third in rushing defense. They recorded 35 sacks, just one fewer than league leader Florida State, and Starks became just the second Maryland tackle in 15 years to earn first team allconference honors.

In 2002, Maryland finished

second in the league in total defense while holding its opponents to an average of 57 yards below their season rushing averages coming into their respective games with the Terrapins. In addition, the Terps finished atop the league and seventh nationally in scoring defense, yielding just 16.3 points per game. Individually, Starks earned second team All-ACC honors in just his second season.

In his first year back at UM, Sollazzo took a group that entered the season as a concern in terms of talent and depth, and turned it into a rock-solid unit that helped anchor one of the top defenses in the ACC as the team led the league in rushing and scoring defense. Under his tutelage, nose tackle Charles Hill became an honorable mention All-ACC pick and, ultimately, a third-round choice of the Houston Texans in the 2002 NFL Draft.





Dave, Ellen and Christopher Sollazzo

Prior to his current stint at Maryland, Sollazzo was at Georgia Tech in 1999 and 2000 as a defensive tackles coach. In his two years in Atlanta, Tech participated in a pair of bowl games — the Gator Bowl in 1999 and the Peach Bowl in 2000.

Before joining the Yellow Jackets, Sollazzo was the defensive line coach at The Citadel from 1989-98. The Citadel was another homecoming for Sollazzo, as he had lettered for the Bulldogs for three years on the defensive line from 1974-76. In that time, he started 33 consecutive games under former Maryland coach Bobby Ross. His position coach was Ralph Friedgen.

As a coach at The Citadel, Sollazzo coached Brad Keeney to All-America honors and Southern Conferenceleading totals in sacks and tackles for loss in 1995. In addition, he coached nine other defensive linemen to allconference honors while with the Bulldogs. The highlight of his coaching career in Charleston, however, may have been his involvement in helping The Citadel in 1992 to the Southern Conference championship and a No. 1 ranking at the end of the regular season. That '92 squad led the nation in scoring defense at 13 points per game and finished sixth in pass efficiency defense. In 1997, he was a part of an impressive defensive effort in which the Bulldogs finished their season by not allowing a touchdown in their final 13 quarters.

Along with his ties to Maryland and The Citadel, Sollazzo has an extensive history in prep coaching. With the exception of the Maryland job in 1984 (a season that saw the Terps win the ACC and earn a berth in the Sun Bowl), Sollazzo was a high school defensive coordinator in South Carolina from 1978-85.

Sollazzo was born in the same hometown as Friedgen, Harrison, N.Y., on Christmas Eve. 1955, and earned his degree from The Citadel in 1977. He is married to the former Ellen Beloin of Farmington, Conn. The couple's first child. Christopher Francis, was born in October of 2003.

RUNNING BACKS PHI Zacharias is in Zacharias. 47. has spent his coaching career prior No stranger to success at the college level Zacharia

Phil Zacharias is in his first season coaching running backs at Maryland. He joined the Terps in June, 2006.

Zacharias possesses a wealth of experience, his

and collegiate levels. He spent the 2005 season working with the defensive line at Temple and the 2006 campaign will be his 26th year in coaching (20 as a college coach).

The Zacharias File Personal

Date of Birth	February 12, 1959
Hometown	Sewickley, Pa.
Alma Mater	Salem College
Pronunciation	zak-uh-RYE-us

Coaching Experience

Maryland	
2006-	Assistant Coach – Running Backs
Temple	
2005	Assistant Coach - Defensive Line
Baltimore Ravens	
2002-04 Defe	ensive Assistant/Outside Linebackers
Notre Dame	
2002 Assistant	Coach - Linebackers/Special Teams
Stanford	
1995-2001	Assistant Coach – Defensive Ends/
	Special Teams Coordinator
Los Angeles Rams	
1994	Intern
Rutgers	
1991-93 As	sistant Coach – Outside Linebackers
Eastern Michigan	
	sistant Coach – Outside Linebackers
Morehead State	
1986-88 Assistant	Coach – Linebackers, Special Teams
	and Def. Coord.
North Carolina	
1985	Graduate Assistant - Defense
St. Paul's College (V	•
1982-84	Assistant Coach – Secondary
Georgetown College	
1981	Assistant Coach – Linebackers
Playing E	xperience

Salem College 1977-80

AND FOOTBALL

Running Back/Linebacker

Recruiting Areas

Maryland (Caroline, Dorchester, Kent, Oueen Anne's, Somerset, Worchester and Wicomico counties), upstate New York, Canada, Massachussetts and Rhode Island Zacharias, 47, has spent his coaching career prior to this season on the defensive side of the ball while also working with special teams. He joined the Baltimore Ravens in 2002 as a defensive line assistant and coached outside linebackers in 2003 before serving as defensive assistant in 2004. In 2003, linebacker Terrell Suggs was named Defensive Rookie of the Year and fellow linebackers Peter Boulware and Adalius Thomas were both selected to the Pro Bowl. Thomas was the conference's special teams selection. In 2004, the Ravens ranked sixth in the National Football League in total defense and had four defensive players selected to the Pro Bowl (Suggs, safety Ed Reed, linebacker Ray Lewis and cornerback Chris McAlister).

Prior to his move into the NFL ranks, Zacharias spent seven years at Stanford (1995-2001), directing defensive ends and special teams under Tyrone Willingham. In four of his seven seasons, he coached a Pac-10 leader in sacks. Under his tutelage, the Cardinal ranked second nationally in punt returns (2001) and kickoff returns (1995). In addition, Zacharias tutored first team All-America kick returner Luke Powell and Lombardi Award finalist Kailee Wong, a secondround selection of the Minnesota Vikings. No stranger to success at the college level, Zacharias' stops have included trips to the Rose, Sun, Liberty and Seattle bowl games.

Zacharias began his coaching career at Georgetown (Kentucky) College in 1981 as a secondary coach before moving to Saint Paul College in Virginia, where he monitored defensive backs from 1982-84. He also served as an assistant at North Carolina (graduate assistant, 1985), Morehead State (defensive coordinator, 1988; outside linebackers and special teams, 1987; strength coach and outside linebackers, 1986), Eastern Michigan (outside linebackers, 1989-90), Rutgers (outside linebackers, 1991-93) and Asbury Park (N.J.) HS (defensive coordinator, 1994).

A four-year letterwinner at Salem College (W.Va.), Zacharias earned a bachelor's degree in physical education and health in 1981 before receiving his master's in education at Georgetown College in 1982. He attended Quaker Valley High School in Leetsdale, Pa., where he played football, baseball and ran track.

Zacharias was born February 12, 1959, in Sewickley, Pa. He and his wife Linda have a 15-year old son Jameson.



ECTOR OF STRENGTH & CONDITIONING DWIGHT GALT



MARYLAND '81 17TH YEAR AT MARYLAND

Dwight Galt, a member of the Terps' strength staff since 1989, is in his 17th year at Maryland and his 12th year as the school's director of strength and conditioning. His

esponsibilities include managing the department's three veight-training facilities, and coordinating strength and onditioning programs for the Terps' 27 varsity sports, with pecial emphasis on football.

In addition to earning his bachelor's degree in usiness management in 1981 and his master's degree 1 exercise physiology in 1989 from Maryland, Galt is Aaster Strength and Conditioning Coach (MSCC) certified vith the Collegiate Strength and Conditioning Coaches' Association and is currently one of just 43 coaches to eam his distinction.

Galt began his career at Maryland as an intem trength coach in 1984 and assisted with the training of the 984 and 1985 ACC champion football teams. In 1989, he recame a full-time assistant strength coach at the university. ind for the next three years worked with all of Maryland's ntercollegiate sports programs. In 1992, Galt became the issistant strength coach for football and he is now in his 16th ear of providing complete athletic development training to erp football team members.

Galt, 48, and his wife Jan are natives of Silver Spring. Ad., and have four children: Angie, Teri, Dwight IV and ommy, with the two boys joining the Terrapin football team 1 2005.



Teri, Tommy, Angie, Deege, Jan and Dwight Galt

DIRECTOR OF FOOTBALL OPERATIONS N HICKSON



SECOND YEAR AT MARYLAND

Dan Hickson is in his second season with the Terrapins and his first as Director of Football Operations. He served as an assistant recruiting coordinator in 2005.

Hickson gives the Terrapins a presence both as a ocal recruiter and as a football mind. He comes to Maryland after three years as offensive line coach at Georgetown Jniversity where he also recruited Maryland, Washington

D.C., Connecticut, Rhode Island, Tennessee and North Carolina for the Hoyas.

He joined the Hoyas after two years as an offensive line coach at Good Counsel High School in Wheaton, Md., a school that he had previously served as a coach (1990-99) and assistant athletics director (1997-2002). In between stops at Good Counsel, Hickson also worked for two years as offensive line coach and recruiting coordinator at Catholic University in D.C.

A retired police lieutenant who was a member of D.C.'s Metro Police force for over 23 years, Hickson is also the father of former Maryland graduate assistant, Brian Hickson, and a member of the Maryland High School Football Coaches Association and the American Football Coaches Association.

RON OHRINGER



Head Equipment Manager Maryland, '85 19th Year at Maryland

Ron Ohringer is in his 19th year as

the Terrapins' head equipment manager. Ohringer oversees the ordering, inventory, maintenance and distribution of all athletic equipment for the university's 27 intercollegiate sports programs. While managing the overall equipment operation for the entire department, Ohringer primarily serves as the football equipment manager on a day-to-day basis.

A native of nearby Bethesda, Md., Ohringer graduated from Maryland with a bachelor's degree in journalism and public relations in 1985. While a student in College Park, he served the football team as a manager and was the team's head student manager for his final three years.

Following graduation, Ohringer utilized his degree by serving as an assistant with both the Washington Redskins and Philadelphia Eagles of the National Football League. He also worked with the Washington Commandos of the Arena Football League and the former Alexandria Dukes baseball team in the Carolina League.

Ohringer was married on November 28, 1992 to Amy Brennan. The couple resides in Laurel, Md., and has two children: Casey Ryan (9) and Derek James (5).

KEVIN GLOVER



Director of Character Education Maryland, '84 Third Year at Maryland

A name that will be familiar to Terp and local NFL fans alike, Kevin Glover is in his third season with the Terrapins as the school's first-ever Director of Character Education.

As it relates to the Maryland football program, Glover serves as a liaison between the team and the National Football League, taking care of all dealings regarding scouts and agents. He also, however, works with the university's other varsity sports programs, helping provide developmental programs and appropriate speakers on topics of interest to each team and their growth, collectively and individually.

A first team All-American (*The Sporting News*) at Maryland in 1984 and a member of the Maryland Athletics Hall of Fame, Glover was a second-round selection of the Detroit Lions in 1985. He anchored a line that helped Barry Sanders to 2,053 yards in 1997 and ultimately saw Glover earn three trips to the Pro Bowl. He was his team's NFL Player Association Representative for six seasons and was ultimately elected to serve on that organization's Executive Committee for two years.

An active speaker in local youth and church organizations, Glover and his wife, Cestaine, reside in Columbia, Md., and have three children: Maya, Matthew and Zaria.

JONAH BASSETT

A:IX

Football Video Director Catawba College, '99 Third Year at Maryland

Jonah Bassett is in his third year as the Terrapins' football video director. His duties entail working with his staff to videotape all Maryland practices, scrimmages and games and then use the team's state-of-the-art XOS Sports Pro video equipment to edit and break down the footage to best serve the needs of the coaches and players.

Bassett came to Maryland after spending four years with the Atlanta Falcons, serving in the capacity of assistant video director and intern along the way. His experience includes stints with the Barcelona Dragons of NFL Europe (2000), Catawba College (1993-99), the Frankfurt Galaxy of NFL Europe (1999) and the Montreal Alouettes of the Canadian Football League (1999). He worked with former Terrapin offensive coordinator Charlie Taaffe while in Montreal.

A native of Rutland, Vt., Bassett is a 1999 graduate of Catawba College in Salisbury, N.C. Bassett married the former Donna Johnson in May of 2003. The couple had their first child, Jonah Jr., in February of 2005.

JOHN KELLEY

Graduate Assistant -- Offense Towson, '96 Second Year at Maryland

John Kelley is in his second

season with the Maryland football team and his first year as the offensive graduate assistant. He served as a video intern in 2005. His duties include breaking down opponent film, working with the defensive scout team and assisting with the offensive line.

Kelley, the older brother of former Maryland safety/ quarterback Chris Kelley, coached at outside linebackers at Wesley College in 2004, helping lead the Wolverines to an 8-2 mark. Before his stint at Wesley, Kelley served as a student assistant to the defensive coordinator at Towson, working with the defensive line at his alma mater.

A 2002 graduate of Towson, Kelley was a defensive end for the Tigers in 2001-02, serving as team captain his senior year. A native of Germantown., he earned his bachelor's degree in sports studies in 2004.

JOHN PACZKOWSKI

Graduate Assistant -- Defense The College of New Jersey, '96 Third Season

John Paczkowski is in his third

season with the Maryland football team and his seconyear as the defensive graduate assistant. He served as a video intern in 2004. His duties include breaking down opponent film, working with the offensive scout team and assisting with the secondary.

Prior to coming to Maryland, "Petch" worked for eigh years as a high school coach in the state of New Jersey, most recently serving as the defensive coordinator at Elizabeth High School in 2002 and 2003.

A native of Carteret, N.J., Paczkowski is a 1996 graduate of The College of New Jersey where he was a linebacker/defensive end, earning his degree in psychology.

DARRYL CONWAY



Assistant AD/ Sports Medicine Delaware '93 Third Year at Maryland

Darryl Conway was hired in

June 2004 as Maryland's assistant athletics director for sports medicine after spending three years as the head athletic trainer at the University of Central Florida. Conway oversees all medical and athletic training operations for the Terrapins' 27 varsity athletic programs.

Conway, who has been an athletic trainer at both the collegiate and professional levels, came to the Terrapins after serving as head athletic trainer at the University of Central Florida for three years. There he was the head trainer for the Golden Knight football squad, while supervising the assistant trainers, graduate assistants and student assistants who provide training coverage of Central Florida's 17 varsity sports. At UCF, Conway was responsible for overseeing the compilation and input of daily medical records, the computerized injury surveillance program and the NCAA injury surveillance system. He served as a clinical instructor/field experience supervisor for athletic training students, assisted in the development of marketing and fundraising projects for the sports medicine department and served as the site coordinator for the NCAA drug testing program at UCF.

Prior to his position at Central Florida, Conway served as the Director of Sports Medicine at the University of Northern Iowa, working as the head trainer for the Panthers' football and men's basketball teams from 1999 to 2001. He was the head athletic trainer at Morgan State University in Baltimore for one season and was an assistant trainer and professor at Delaware, his alma mater, for two years. From 1993 to 1996, Conway was an assistant trainer with the NFL's New York Jets.



Conway earned a bachelor's degree in physical Jucation studies, magna cum laude, from the University Delaware in 1993, before receiving a master's degree in hysical education and a certificate in sports management om Adelphi University two years later.

Conway has taught numerous collegiate courses lated to athletic training, has made numerous esentations and has co-authored several scholarly iblications and book chapters. He has been a member the National Athletic Trainers' Association (NATA) nce 1989, and is also a member of the United States leightlifting Federation.

Conway and his wife, Tracy, have a son, Michael.

BRYAN MATSON



Head Football Trainer Towson, '99 Second Season

Brvan Matson is in his second year as the Terrapins' head football

ainer. He joined the team just prior to the 2005 season nd is responsible for the day-to-day medical care of the otball team. Matson supervises a staff of staff assistant thletic trainers, and student athletic trainers at the Gossett eam House athletics training room, overseeing the team's jury treatment at practices, games and in rehabilitation.

Matson comes to Maryland after two years serving in ie same capacity with the University of Cincinnati football rogram. His travels in the field have included stops at UCF nd Florida Hospital in Orlando (2001-03) and as a trainer r HEALTHSOUTH (2001). While with the Golden Knights, latson worked with football, men's basketball and men's nd women's golf.

In his current post at Maryland, Matson returns to his oots in many respects. A 1999 graduate of Towson with a A in athletic training, he was a student athletic trainer for ne Tigers. Also a graduate of Sparrows Point High School Baltimore, Matson went on to eam his M.Ed at Auburn hile serving as a graduate assistant trainer and working ith the Tigers' football team.

Prior to enrolling at Towson, Matson was in the U.S. lavy (1991-95), ultimately rising to the rank of Second lass Petty Officer. He and his wife, Alli, currently reside in aurel with their son Jake who will turn two in December of 006



Associate Head Trainer **Baldwin-Wallace '96 Seventh Year** at Maryland

Matt Charvat is in his seventh

ear with the athletic training staff at the University of laryland, handling responsibility with the football and omen's basketball teams. Charvat came to College Park fter three years on the training staff at Morehead State, /here he worked with the football, women's basketball and aseball teams.

A native of Hinckley, Ohio, Charvat earned his achelor's degree in sports medicine from Baldwin-Wallace

College in Berea, Ohio in 1996. He played baseball at Baldwin-Wallace and later worked two summers as a trainer for the Canton-Akron Indians Double A baseball team. Charvat earned his master's degree from Morehead State in exercise science in 1998.

HEATHER ARIANNA Associate Director of



ASCDU Syracuse '92 **10th Year at** Maryland

Heather Arianna, Associate Director of ASCDU, coordinates the academic support services for Terrapin football student-athletes. Arianna, who is in her 10th year at Maryland, earned her Bachelor's degree from Syracuse University in 1992 and a Master's degree in Education and College Student Personnel Services from the University of Louisville in 1994.

She worked in the Academic Support Units at Syracuse and Louisville and then served as an Academic Assistant at Florida State University before coming to Maryland in 1995. Before taking over coordination of the academic program for the Terrapins in 1997, she worked with Men's and Women's Soccer, Women's Lacrosse, Field Hockey, Wrestling, Women's Swimming and Men's Golf. Her current responsibilities include monitoring the eligibility and coordinating all of the academic support services for the football student athletes, teaching UNIV 100 (a freshmen orientation course) and managing the ASCDU Satellite Facility located in the Gossett Football Team House.





Football SID Florida St. '94 Sixth Year at Maryland

Greg Creese is in his sixth year in the Terrapin Athletics Media

Relations Department. He is Maryland's primary media contact for the football program after spending his first three seasons working with both the Terp football and women's lacrosse teams.

Prior to coming to Maryland in 2000, Creese served as a primary football contact at the University of New Mexico while also working with the Lobos' softball and track & field teams. He went to UNM after a stint as an intern at another Mountain West Conference school, San Diego State, where he worked with the Aztecs football, women's water polo and baseball teams. In his time in the Mountain West, he helped lead successful All-America campaigns for then-safety Brian Urlacher (UNM) and OT Kyle Turley (SDSU).

A 1994 graduate of Florida State, Creese has also worked as an intern at the University of Miami (Fla.) as well as in seasonal jobs with the Cleveland Indians, Orlando Cubs AA baseball team and the LPGA Toumament of Champions. He earned his master's degree in Sports Administration from St. Thomas University in Miami in 1997

Creese has two children: Austin (6) and Carter (2).

DAHLIA LEVIN



Head Learning Specialist for Football **Maryland '99 Fifth Year at** Maryland

Dahlia Levin, head learning specialist for football, joined the ASCDU staff on a full-time basis in 2000 after previously serving as an assistant, tutor and mentor in the athletics department for three years. Her areas of responsibility include class attendance, study hall and coordination of the tutor program. Levin graduated from Maryland in 1999 with a degree in sociology and completed her master's degree in Education and Jewish Studies.





Paula Broglio Administrative Assistant



Jess Klaube Administrative Assistant



Mona Felder Administrative Assistant



Teri Smith Administrative Assistant

Marc Heineke

Strength & Conditioning

Nathaniel Park

Assistant Equipment Manager



Barry Kagan Strength & Conditioning



Corliss Fingers Strength & Conditioning



Rob Anthony Sports Turf Manager



2006 MARYLAND FOO

Butch Rhoderick

FUABIN

GridIron

technologies

When it comes to coaching aides, the University of Maryland football program has been on the cutting edge since Ralph Friedgen arrived in 2001.

The Terrapins were at the forefront in video technology, being one of the first schools to own XOS Technologies (formerly known as Pinnacle). All Maryland practices and games are digitized into a computer system, broken down and tagged and then made into a database that can be sorted any way a player or coach wants (for example: a game could be sorted by all 3rd down plays in the red zone run to the short side of the field). Opponent's film is also loaded onto computers in the Gossett Team House and laptops so players and coaches can look at film both in College Park and on the road. Every coaches office and meeting room has an XOS computer so the Terrapins are completely "tapeless" (no video tape, all on computer).

The latest on the technological forefront for the Terrapins is the simulator the team recently purchased from Gridiron Technologies. The Pro Simulator is, at its core, is a football video game similar to the popular Madden series. But where it differs is that it has Maryland's plays and some of its opponent's formations loaded so that when players are off the field and in their leisure time playing video games, they can be reinforcing what is in their playbook that week. The system can also grade a player for his decision-making and knowledge of the offense or defense.

52 - 2006 SEASON PREVIEW

а 0

0

THE

PNA

8.1

60 - PRESEASON DEPTH CHART

sK

- **62 ALPHABETICAL ROSTER**
- **63 PRONUNCIATION GUIDE**
- **64 NUMERICAL ROSTER**
- 66 TERPS BY STATE
- **67 PERSONNEL BREAKDOWN**
- 68 QUICK FACTS

2006 SEASON PREVIEW

The song remains the same around College Park as the 2006 football season approaches for the University of Maryland, and so do the questions from those wondering what Ralph Friedgen's sixth year on the job will hold. Phrased as many different ways as there are blades of grass on the Byrd Stadium turf, the query "Do the recent 5-6 campaigns signal a decline in the Terp program?" will continue to be asked until the Terps return to the form of the three seasons under Friedgen prior to 2004-05.

In 2006, Maryland will again field a young team, but unlike in the past two seasons, it will be a youthful team that has seen its share of work on game day. An experienced quarterback, talent and depth on the offensive line and at tailback, and arguably the deepest and most versatile linebacking corps in the Atlantic Coast Conference are among the strengths.

The primary question comes at wide receiver, where the team is extremely talented but equally green, as well as in depth and who will start at several other spots, but there is no arguing that the pieces are in place for significant improvement in the win column. "WE HAVE TALENT - WE ARE JUST VERY YOUNG. OUR WORK IN THE SUMMER AND THE PRESEASON SHOULD HELP THEIR TECHNIQUE AND THINGS LIKE COMING OUT OF THEIR CUTS. CATCHING THE BALL WILL COME WITH CONFIDENCE. BUT HOW FAST THEY DEVELOP WILL PLAY A BIG ROLE IN WHAT KIND OF AN OFFENSE WE ARE." -RALPH FRIEDGEN

With the ACC's schedule's strength unquestioned year-in and year-out now, the Terrapins will have to earn their way to a fourth bowl in Friedgen's tenure. And if that is to happen, it will with the man called an "offensive mastermind" at the helm as Friedgen will serve as the team's offensive coordinator for the first time in his current stint with the Terps.

The following is a position-by-position look at the 2006 Maryland Terrapins:



OFFENSE

Despite the loss of its most explosive player (Verno Davis) a year early to the NFL Draft, the Terrapin offens could be more potent in 2006.

The Terps return an experienced, hard-workir senior quarterback and a young talented signal-call eons ahead of where he was when he took the field as freshman in 2004. They return an All-ACC back and ac one of the school's all-time leaders in touchdowns wi returns from injury. They return the most experienced ar talented offensive line in years (which also gets back i senior scheduled to have been the top player at the positio in 2005 but was also lost to injury). Last, but certainly nleast, its offensive coordinator this season will, for the fir, time, be the man who knows the system best – the ma who devised it.

At a glance, there is a single question mark to tr entire offense heading into fall.


"I believe the key to our offense right now is the development of our young wide receivers," said hea coach/offensive coordinator Ralph Friedgen. "We have talent – we are just very young. Our work in the summ and the preseason should help their technique and thing like coming out of their cuts. Catching the ball will corr with confidence. But how fast they develop will play a be role in what kind of an offense we are."

They are the tallest, fastest, most athletic group receivers Friedgen has had at Maryland. They are also the youngest and least experienced. And though their progres will be paramount to the team's success, they are not the lone area of focus.

"We also have to get better at quarterback than w have been the last few years," said Friedgen. "We have ha the ability to make plays, we need to eliminate mistake Heading in, I don't think we are where we have to be, bu don't think we are very far off either."

Quarterback

Sam Hollenbach's first season as the Terps' start was met with mixed reviews. His gunslinger's mentali gave Maryland the feeling that it could stay in any gam a sentiment not present the season previous. A secon look shows that completing just one pass in the Florid State game (he left due to injury) and interception kept him from leading the league in passing yards an quarterback rating. His other numbers were that goo (61% completions percentage, 2,539 yards). A year late he is more comfortable in the offense, an injured should



Josh Allen (left) and Lance Ball (right) could provide the Maryland offense with a dynamic one-two punch at tailback.

4 (d)	Bobby Sheahin	QB	6-1	172	So.	RS
10	Chris Turner	QB	6-3	217	Fr.	RS
12 (d)	Josh Portis	QB	6-3	200	So.	TR
14	Sam Hollenbach	QB	6-4	214	Sr.	2V
16	Jeremy Ricker	QB	6-2	201	Fr.	HS
19 (d)	Jordan Steffy	QB	6-1	214	So.	1V



Sam Hollenbach returns as the incumbent starter at quarterback for the Terps in 2006.

he played the second half of the season with is healed and the hope is that the turnovers will be a thing of the past. It is with these expectations that he enters the season as the clear-cut starter.

Hollenbach's primary competition for the starting job in 2006 will be sophomore **Jordan Steffy**. Steffy redshirted a year ago and in spring showed that he is clearly improved from a mental and mechanical standpoint. A complete quarterback who throws and runs with equal proficiency, Steffy would be a more viable option as the starter if he had shown that he could consistently move the offense in the spring. That success came in spurts. Regardless, he gives the team the best one-two punch it has had at the position in years.

Behind the top duo will be redshirt freshman Chris Turner, sophomore Bobby Sheahin and true freshman Jeremy Ricker, with all three having the same stumbling block to playing time – experience. Turner is the most comfortable at this point in the offensive system and heads the group. Sheahin, a transfer from West Virginia prior to 2005, throws and runs very well but is still working to pick up the system. Of the three this year, he is the most likely to move closer to the top of the depth chart if he can make progress in that department. Ricker is the highest-recruited quarterback in Friedgen's tenure and will likely redshirt.

The last of Maryland's quarterbacks, **Josh Portis**, will be sitting out the season due to NCAA transfer rules. Portis spent 2005 at Florida (as a reserve, he was the Gators' fourth-leading rusher) and in his short time at Maryland in the spring, he showed that the running skills he displayed in Gainesville were no fluke. Also possessing a strong arm, this year will serve as a learning experience and if he picks up on things well, expect him to be a senous challenger to the starting role in '07.

TAILBACK

7	J.P Humber	ΤB	6-0	221	Sr.	21
20	Morgan Green	TB	5-11	213	Fr.	HS
21	Keon Lattimore	TB	5-11	221	Jr.	2V
23 d	De'Rel Scott	TB	6-0	185	Fr.	HS
33	Josh Allen	TB	5-11	215	Sr.	3V
40 (d)	David Akatu	TB	5-8	184	Fr.	HS
44	Lance Ball	TB	5-9	216	Jr.	11

"Sam needs to cut down on tumovers, but he knows our offense and I have confidence in him," said Friedgen. "I am encouraged by our depth this year also and heading into future seasons. In the past we have struggled with having a senior quarterback leave and there is no one ready to step in but I feel like the numbers we have now are good for our future at the position as well as for competition this year."

Tailback

In 2005, the Terps entered a season for the first time in nearly a decade without a clear-cut starting tailback. A year later, the situation could not be more different.

Not only does the team return a player who looked like an emerging star at the end of last season in second team All-ACC back Lance Ball, but it also returns its top breakaway threat since 2002 in senior Josh Allen. Ball – the ACC's leading returning rusher (903 yards, 4.8 avg. in '05) – is not yet the home run hitter Allen has been in his career, but the package he possesses lacks little else. He has great balance, quick feet, sees the hole well and is a good pass catcher. The objective for Allen in the spring was to take it slow and not get hurt but by the end of the "I AM ANXIOUS TO SEE THE PROGRESS OF JOSH ALLEN AND WHAT HE CAN BRING BACK TO OUR OFFENSE. IF HE CAN GIVE US THE BREAKAWAY THREAT THAT HE GAVE US IN THE PAST AND YOU ADD THAT TO A LANCE (BALL). WHO I THINK WILL ONLY CONTINUE TO IMPROVE, I THINK WE CAN BE PRETTY GOOD. " - RALPH FRIEDGEN

session, the senior - who missed all of last season with a knee injury - was healthy, regaining his old speed and chomping at the bit. In short, the top of the Terrapins' depth chart looks to be in more than capable hands.

The possible contributions, however, do not end with the top two backs. Senior J.P. Humber looked like a downhill runner in the spring, putting himself next in line for playing time. His main competition will come from junior Keon Lattimore, a back who performed well last year but still seems to have untapped physical potential. Rounding out the group will be first-year players Morgan Green and Da'Rel Scott. Green showed in spring that he still has some learning to do while coaches are excited to see if the speedy Scott can adjust to life at the collegiate level.

"I am anxious to see the progress of Josh Allen and what he can bring back to our offense," said Friedgen. "If he can give us the breakaway threat that he gave us in the past and you add that to a Lance (Ball), who I think will only continue to improve, I think we can be pretty good. Behind them, J.P. Humber showed us in the spring that we will have a real good battle between he and Lattimore and you throw a couple of the young guys in the mix and we are pretty deep and talented."

Fullback

Leading the way for the Terp tailbacks will be a group whose main objective will be to add depth. Junior Tim Cesa has settled in at the position to the point where "converted linebacker" will likely no longer be required in front of his name. Cesa is an aggressive blocking back who began learning the finer points of the position last year and has clearly found a home.

The team's depth was depleted somewhat last year, but 2005 walk-on Chris Gronkowski - one of the strongest players on the team pound-for-pound - looks like he will be able to step in and give some solid support. Newcomer Cory Jackson will also get a good look and have a shot to play. The Morgantown, W.Va., native could bring a running threat to the position.


FULI	.BACK					
25 (d)	Kyle Fraser	FB	6-0	261	Fr.	RS
26 (d)	Chris Gronkowski	FB	6-2	245	Fr	RS
32	Tim Cesa	FB	6-1	256	Jr.	2V
38	Cory Jackson	FB	6-0	240	Fr.	HS


1	A CORRECT
10	
2 10-	
2 A	
Same C	
1 1.45	
	Tim Cesa has made the transiti

from linebacker to fullbac

Friedgen has hinted that first-year center Eva Eastburn could also get a look in goal line situations ar the Terp H-backs can also factor in when splitting up th repetitions.

"It is clear that Tim Cesa is developing into a good fullback," said Friedgen. "What we need is for some of th young kids like Gronkowski or Cory Jackson to come c and give us some help there. We could also get some he there from the H-back position from a player like (Jasoi Goode or Drew Gloster."





Isiah Williams (lef is one of the youn talents at wid receiver, while Dre Weatherly (right) the team's mos experienced wideou returnind

Nide Receiver

The Terp trio of Derrick Fenner, Danny Melendez and o Jo Walker have moved on, leaving the team without 109 f the 210 balls caught last season. That pretty much sums p the team's concerns at the position headed into 2006.

On the positive, the five players recruited for last eason all appear to have panned out from a talent erspective, a feat not often achieved in a single signing lass. This year's group of receivers, though lacking xperience, have the athletic intangibles that few – if any have ever had at Maryland.


At the "X" spot, second-year players Isaiah Williams nd Terrell Skinner will square off for the starting job. Villiams is the total package athletically, but has not put all together on the field. If he is able to, the team will ave a top-flight receiver. Skinner is a quiet, go-about-yourusiness player who Friedgen praises for his toughness on regular basis. A former quarterback, Skinner runs well, as long arms and made plays when given a chance in the pring. Sophomore Matt Goldberg is the veteran of the roup while first-year player Adrian Cannon could also be factor as the most highly-touted incoming receiver.

The team's most experience will reside at the "Z" pot where Drew Weatherly, one of just two senior wide eceivers, resides. In the offseason, Weatherly looked like he player the Terps thought they had when he arrived on ampus with then-wide receiver Vernon Davis. He has lood size and speed and looked in the spring like he will e able to utilize that this season. Sophomore Danny Dquendo (the starter in the slot) will back up Weatherly. Jquendo is quick and hard-nosed and has become one of the quarterbacks' favorite targets because of his reliable ands. Another player who may be a difference-maker s redshirt freshman Darrius Heyward-Bey, the fastest player on the team. Heyward-Bey is a field stretcher and is he continues to learn the offense, could become a major actor. True freshman Emani Lee-Odai will also work at Ζ.

Behind Oquendo in the slot is the fifth 2005 signee ooking to make his mark, Nolan Carroll. Carroll started making his move midway through last year, showing he had overcome an injury suffered as a prep and looks as hough the move from the outside was the correct one. He s quick and has shown the ability to make plays in traffic.

WIDE RECEIVERS

Х						
84	Isaiah Williams	WR	6-2	200	So.	1V
85	Terrell Skinner	WR	6-2	205	Fr,	RS
89 (d)	Matt Goldberg	WR	6-2	187	So.	SQ
89 (d)	Adrian Cannon	WR	6-3	200	Fr.	HS
Z						
8	D. Heyward-8ey	WR	6-2	206	Fr.	RS
11	Drew Weatherly	WR	6-3	216	Sr.	3V
17 (d)	Danny Qquendo	WR	6-0	188	So.	1V
87	Kevin Gresham	WR	5-11	170	So.	Tr.
83	Emani Lee-Odai	WR	6-3	180	Fr.	HS
Slot						
17 (d)	Danny Oquendo	WR	6-0	188	So.	1V
23 (d)	Emen Ifon	WR	5-8	165	So.	SQ
81	Stephen Smalls	WR	6-1	190	Fr.	HS
82	Nolan Carroll	WR	6-0	201	Fr.	RS
88	Greg Powell	WR	5-11	187	Sr.	1V





Danny Oquendo (left) takes over the starting spot at the slot, while Dan Gronkowski (right) is a former quarterback who will look to help fill the void left by the departed All-American Vernon Davis.

Senior Greg Powell is a steady receiver who will help from an experience standpoint while Stephen Smalls, the team's best leaper (47-inch vertical jump), will look to learn the offense.

"I like the group of receivers we have," said Friedgen. "You can't lose as much as we lost and just expect to move on without a hiccup. My hope is that they continue to progress throughout the season and give us some of what we see from an athletic standpoint. They should be a good group, it is just a matter of when."

Tight End

The ACC's top receiver and the Terps' top offensive player of a year ago has departed for the National Football League and has left in his wake shoes that no one expects to be filled completely. But what the Terrapins still have in the fold will hopefully add up to close to what has been lost with the departure of Vernon Davis.

Much in the same mold as Maryland's other departed tight end, Derek Miller, **Dan Gronkowski** and **Joey Haynos** will enter the season atop the depth chart serving as the squad's "big" tight ends. Both are over 6-5, have added size and strength in their last few years in the program and improved as blockers. What they have to offer in the passing game is not yet known, but both have good hands. Gronkowski's transition from quarterback, which he was when he arrived at Maryland, has been one of steady

TIGHT END/H-BACKS

13	Dan Gronkowski	ΤE	6-6	266	So.	SQ
15	Jason Goode	TE	6-3	233	Jr.	2V
45 (d)	Tommy Galt	TE	6-5	253	Fr.	RS
80	Joey Haynos	TE	6-7	267	Jr.	2V
86	Drew Gloster	TE	6-3	225	Fr.	HS

improvement while in the spring, Haynos showed the ability to get down the middle of the field and use his height to make plays.

The other player fitting the "big" tight end mode is Tommy Galt, a redshirt freshman who could get a look in multiple tight end or goal line formations.

The Terrapins do not utilize an H-back the way they did two years ago, but with the departure of Davis and the addition of Friedgen as offensive coordinator that could change that a bit. Junior **Jason Goode** and true freshman **Drew Gloster** each have the versatility to catch, block and split out wide. Goode has yet to break out but will be counted on to provide more of a spark to the passing game. Goode and Gloster both run well and could provide Friedgen with potential matchup problems for a defense as they progress.

"Our tight ends did better in the spnng than I anticipated," said Friedgen. "Gronkowski and Joey Haynos both block pretty well. Are they Vemon Davis? No. But they are two good tight ends and hopefully they can continue to improve."

Offensive Line

Strength or weakness at any other unit can always make a difference in an offense's performance, but no other unit can help compensate for shortcomings or accentuate strengths like an offensive line. Heading into this season, the Maryland offensive line looks to be the best and deepest of any in the Friedgen Era, and could be that difference-making type of group.

This year's offensive line returns three starters from 2005, its top lineman from 2004 (who missed '05 due to an injury) and starting-caliber depth at both tackle and guard. The lone concern as the season approaches is an inexperienced center position.

Maryland entered spring camp with sophomore Edwin Williams, the frontrunner for the starting job with the goal of improving his comfort at the pivot as much as his overall play. Less than a week into practice, he went down with a finger injury that required surgery and kept him out the remainder of spring. Williams has good size, quickness, strength and intelligence, but in work as a reserve a year ago, nerves got the better of him at times. He will be ready for fall camp but will see competition from redshirt freshman **Phil Costa** for the job as Costa took all of the reps with the first team in spring and continued to impress while getting noticeably bigger and stronger than he was as a true freshman. Newcomer **Evan Eastburn** will provide depth and hopefully get up to speed quickly.

Junior Andrew Crummey leads the pack of guards from his post on the right side. Once noticeably thin by lineman standards, the heady junior now looks that part at 301 pounds and could be poised for a breakout season. Garrick Clig and Lee Oliver will line up behind him. One of the team's strongest linemen, Clig got work as a backup center with the numbers low in the offseason, joining Crummey as possibilities to fill in if needed.

On the left side, it will be a battle for the starting job between incumbent **Donnie Woods** and sophomore **Jaimie Thomas**. Woods, who started all of last year despite an injured shoulder, missed spring as the injury healed while Thomas made ground. Woods plays smart and with passion and will be tough to unseat, while Thomas has been moving closer to the play anticipated of him when he first arrived, showing size and athleticism. Junior


"I THINK OUR OFFENSIVE LINE SHOULD BE SOLID AT ITS WORST. WE HAVE MORE DEPTH THAN WE HAVE HAD THAN IN THE PAST. IF WE CAN STAY HEALTHY, WE HAVE A CHANCE TO BE PRETTY DARNED GOOD." - RALPH FRIEDGEN Jack Griffin will likely redshirt while working to make the transition from the defensive side of the ball.

If the Terps don't lay claim to the league's best line, it will be hard to debate against their tackles. The team's top lineman from 2004 (and an anticipated honors candidate a year ago), **Stephon Heyer** returns after injuring his knee in camp a year ago. Heyer successfully made his way through spring and gives Maryland an experienced pass blocker with impeccable credentials on Hollenbach's blind side. Unlike in season's past, however, Heyer will not be a

OFFENSIVE LINE Tackle

Idenic						
58 (d)	Brandon Nixon	OT	6-6	314	Jr.	2V
67	Jack Griffin	OT	6-7	294	Jr.	2V
70	Stephon Heyer	OT	6-6	320	Sr.	3V
75	Dane Randolph	OT	6-5	285	So.	1V
77	Scott Burley	OT	6-5	326	Jr.	2V
78	Jared Gaither	OT	6-9	350	So.	1V
Guard						
61	Lee Oliver	OG	6-2	298	So.	SQ
63	Andrew Crumme	yOG_	6-5	301	Jr.	2V
66	Garrick Clig	OG	6-4	296	Jr.	1V
69	Donnie Woods	OG	6-3	289	Jr.	2V
76	Jaimie Thomas	OG	6-4	328	So.	1V
Center						
60	Edwin Williams	С	6-2	318	So.	1V
64	Evan Eastburn	С	6-2	290	Fr.	HS
72	Phil Costa	С	6-2	299	Fr.	RS





Jared Gaither (left) emerged as a dominant offensive tackle as a freshman in 2005. He got the chance to play due to a a season-ending injury to Stephon Heyer (right) who returns in 2006 to team with Gaither to make a formidable tandem at tackle. hoe-in for the job as junior **Scott Burley** is healthy and, at stout 6-5, 326 pounds, is playing his best ball.

On the right side, a potential star was born in 2005. With Heyer out, then-true frosh **Jared Gaither** stepped in fter game three at left tackle and did not relinquish the pot – or give up a sack – the entire season. At 6-9 and 350 ounds, Gaither is a load who can run and pass block and roved in last year's NC State game that he can handle re duties on the right side. Midway through that contest, aither shifted from the left to the right side of the line after the team struggled with overall No. 1 pick Mario Williams, nd from that point forward the freshman shut the star efensive end down.

Gaither's chief competition will come from **Dane** tandolph, another Terp bookend on the rise. Randolph aw significant action last year and has impoved seemingly ith every snap since moving from defensive tackle his eshman year. He continues to get bigger and stronger, yet as maintained his good feet, giving the team yet another ompetitive player at the tackle position.

"I think our offensive line should be solid at its worst," aid Friedgen. "We have more depth than we have had han in the past. If we can stay healthy, we have a chance be pretty darned good.

DEFENSE

For the first time in five years, the defensive side of ne ball had its share of difficulties last season. Though ne scoring average was relatively low based on the help pposition was given from turnovers, Maryland's defense tumbled at crucial points in games last year, often when ne Terps were trying to hold off the opposition or mount a omeback late in the contest.

On the other hand, the Terps were 19th nationally a pass defense and led the nation in passing touchdowns llowed, yielding just four TDs the entire season. That ill be something to build on for first-year defensive cordinator Chris Cosh, a local product who has had his hare of coaching at institutions known for producing a bugh, attacking defense (Illinois, Michigan State, Kansas tate). Cosh's style will not look drastically different from te successful, upfield style of that of his predecessor iary Blackney, yet his in-your-face coaching approach nd attention to every minute detail already has his players' ttention.

Maryland returns every top defensive lineman this eason, a slew of talented linebackers, and an improving roup of defensive backs. On paper, the weaknesses are aw and the expectation is a return to one of the nation's rading defensive units.

"I anticipate that we will be improved on defense his year," said Friedgen. "I don't think our philosophy has hanged with Coach Cosh coming on – we still like to get fter people. I have been pleased with what I have seen nd look forward to seeing how things go when we crank tings up."

Defensive Line

This year's defensive line will have at least one enefit that groups in previous years did not – all of its tarters and key reserves return this year. Last year, DE hawne Merriman left a year early for the NFL; the year



Jeremy Navarre saw significant playing time as a freshman in 2005 and should be an even bigger factor in the Terps defense this season.

before, DT Randy Starks did as well. This season, the hope is that continuity and the return of its top senior will help the unit take the next step.

At defensive tackle, senior **Conrad Bolston** returns after his finest season as a Terrapin. Bolston led the team in sacks (5.0) and was second in TFLs (5.5) from his spot on the interior last year, showing that he can fill a gap and get through one with equal proficiency. Bolston is strong, moves well, plays with great intensity and should be set for postseason honors if he continues on the track set last season. Behind him will be second-year player **Travis Ivey** who could be a Bolston-in-waiting and will likely benefit greatly from working behind the senior standout. Ivey has the ideal combination of size and athleticism, needing only to learn the finer points of playing the position to be an

DEFENSIVE LINE

0010110	ito Ella				
40 (d)	Jeremy Navarre DE	6-3	263	So.	1V
56	Deege Gait DE	6-4	254	Fr.	RS
91	Mack Frost DE/DT	6-5	257	So.	1V
98	Omarr Savage DE/DT	6-5	284	Jr.	2V
Defens	ive Tackle				
68	Carlos Feliciano NT	6-4	307	Jr.	2V
90	Travis lvey DT	6-4	311	Fr.	RS
91	Mack Frost DE/DT	6-5	257	So.	1V
92	Dre Moore DT	6-4	312	Jr.	2V
95	Conrad Bolston DT	6-3	303	Sr.	3V
98	Omarr Savage DE/DT	6-5	284	Jr.	2V
99	Rob Armstrong DT	6-4	327	Jr.	2V

effective contributor. Omarr Savage one of two defensive ends who will move inside to get a look.

At nose tackle, juniors **Carlos Feliciano** and **Dre Moore** will do battle for the starting job. Feliciano is good against the run, playing with good leverage and is a steady force. Moore will look to get off to a start that matches the finishes he experienced in his first two seasons at Maryland. One of the strongest players on the team, he moves tremendously well and has the skills of an allconference player. If he can get the "motor" running early and not let it stop, he could have a breakout year. Behind that duo will be **Rob Armstrong**. a player who returned from injury in the spring and played well at times. Also in the mix will be **Mack Frost**, the second end who will get a look inside.

The player who excited players as much as any in the offseason was defensive end Jeremy Navarre Navarre has noticeably added weight to his frame, plays with intensity and continues to use his hands well, and looked simply like he will be a force in year two. A former wrestler, Navarre has the strength to deal with men larger than him yet is quick enough to get around them. Behind Navarre, Frost and Savage will be battling for playing time as will second-year player Deege Galt. Frost has shown flashes in his time with the Terps and hope is he will make those appearances more frequently. Same goes for Savage whose long arms help him in the pass rushing department.



Conrad Bolston proved to be able to stuff the run and rush the passer after leading the team with 5.0 sacks last season.





David Holloway (left) and Wesley Jefferson (center) are the most experienced returning linebackers, whil Christian Varner (right) is expected to be a key player in a deep Terrapin secondar

"I would expect that we would be improved on the defensive line this year with the returnees and the progress of certain players," said Friedgen. "Jeremy Navarre's progress has been good to see and I hope a few other players at that position can help us out. Conrad Bolston had a good junior year and should be even better this season and at the nose. Dre Moore just needs to play at a high level every down. We know what we have in Feliciano so he will be challenged."

Linebackers

Similar to the concerns at tight end, the linebacking corps has lost a standout in 2005 ACC Defensive Player of the Year D'Qwell Jackson and fellow starter William Kershaw. Despite those losses, Maryland enters this year excited about its group of linebackers.

At LEO, Trey Covington returns after a solid first season as a starter. Covington is a sideline-to-sideline type of player and a good pass rusher. He improved on his run support last season, the strength of teammate Jermaine Lemons. Include in the mix redshirt freshmen Barrod Heggs and Jared Harrell (2005 defensive scout team Player of the Year) as well as athletic newcomer Brian Whitmore, and the Terrapins appear set for years to come. Heggs is growing at a rate that makes him a potential candidate at end, but regardless, Maryland has 3-4 players sophomore or younger at LEO and no lack of experience – a good combination.

The man looking to replace Jackson and move into the position that has produced three of the last five league defensive players of the year is junior Wesley Jefferson. Jefferson does not possess the size that made E.J. Henderson a orce nor the quickness that catapulted Jackson all over the field. Simply put, he is a natural football player. He makes plays on game day, rarely misses a tackle and always seems to be around the ball. There could be additions to the group of "Mike" linebackers, but for now that group includes Jefferson, veteran Chase **Bullock**, **Alex Schultz** and newcomer **Alex Wujciak**. Wujciak, a highly-touted prep, is athletic enough to have been a standout for his high school basketball team in the fall while also working to add weight for his first camp as a collegian.

Despite the loss of Kershaw, the Terps could be better than last year at "Will" linebacker. Sophomore **Erin Henderson** returns from injury and will battle for the starting job with **Moses Fokou**, a transfer who has excited coaches. Henderson will be tough to beat out, however, as he is a playmaker who runs well, has good size and plays with as much intensity as any player the Terrapins have.

LINEBACKERS

LEO					
50	Jermaine LemonsLEO	6-2	254	Jr.	1V
51 (d)	Brian Whitmore LEO	6-3	240	Fr.	HS
55	Trey Covington LEO	6-2	252	So.	1V
57	Jared Harrell LEO	6-4	231	Fr.	RS
93	Barrod Heggs LEO	6-2	265	Fr.	RS

Middle ("Mike")

35	Wesley Jefferson	LB	6-2	233	Jr.	2V	
42 (d)	Chase Bullock	LB	6-2	235	So.	SQ	
45 (d)	Alex Schultz	LB	6-1	234	Fr.	RS	
59	Alex Wujciak	LB	6-3	235	Fr.	HS	

Weakside (Will")

1	Erin Henderson	LB	6-3	242	So.	SO
42 (d)	Brian Dickerson	LB	5-10	207	So.	SO
43	Rick Costa	LB	6-0	246	So.	SO
48	Moses Fokou	LB	6-1	216	So.	RS
52	Chris Clinton	LB	6-2	245	Fr.	HS

Strongside ("Sam")

34	Dave Philistin	LB	6-2	223	So.	1V
47	Jeff Clement	LB	6-2	231	Fr.	RS
51 (d)	Steve Pfister	LB	6-2	217	Fr.	RS
54	David Holloway	LB	6-2	230	Sr.	2V
58 (d)	Adrian Moten	LB	6-1	210	Fr.	HS

Fokou spent last season on the scout team but opene coaches' eyes every week. He continued to make pla after play in the spring and the likelihood is that he an Henderson will share the field, regardless of who starts True freshman **Chris Clinton** joined the team as an earl enrollee in the spring and performed well, while anothe athletic player who sat out last season due to transfer rules **Rick Costa**, also joins the fray. The brother of center Phi Rick Costa has good speed and strength and seems to thrive on hitting.

Entering his third year starting at the "Sam" spc is senior **David Holloway**, the team's leading returnin tackler from a year ago. Holloway is a steady force why rarely makes assignment errors and combines skill in rul support as well as the pass rush. He will get a push fron the speedy **Dave Philistin**, one of several Terps who say action as a true freshman in 2005. Philistin is slightly bigge than Holloway and runs under a 4.6 in the 40-yard dash. Also working on the strong side will be **Jeff Clement** an **Steve Pfister**.

"I am never going to have a problem with competition and that is what we have at linebacker this year," sain Friedgen. "We are young, but I don't see that as a probler with this group. I am looking forward to seeing a health Erin Henderson and what he can do and also what role the transfers will play. I have complete confidence in Wesle (Jefferson). I don't expect him to be an E.J. or D'Qwell, bu you can't have those type of expectations for any player in his first year starting."

Defensive Backs

Friedgen credits Tim Banks, a former collegi defensive back and a Gary Blackney disciple from hi days at Bowling Green, for the work he has done with the secondary following Blackney's retirement last year. Bank has done nice work with the returning players, but where his coaching has shown is with several of the younge defensive backs.

MAPYLAND FOOTBALL

DEFENSIVE BACKS

	Field Co	rnerback						
	5	Isaiah Gardner	СВ	5-11	194	Jr.	1V	
	6	Anthony Wiseman	ιСΒ	5-9	185	Fr.	RS	
	9	Richard Taylor	СВ	5-10	194	So.	1V	
	27	Taji Thornton	СВ	6-1	180	Fr.	HS	
	31 (d)	Colin Nelson	DB	5-10	183	Jr.	RS	
	37 (d)	B. Jackson-Mills	CB	5-11	160	Fr.	HS	
	Bounda	ry Cornerback						
	2	Kevin Bames	СВ	6-1	181	So.	1V	
	4 (d)	Josh Wilson	CB	5-9	187	Sr.	3V	
	17 (d)	Adam Kareem	CB	5-9	187	Fr.	RS	
	18 (d)	LaQuan Williams	СВ	6-1	175	Fr.	HS	
	24	P. Washington	СВ	6-0	185	Fr.	HS	
	25 (d)	J. McCollough	CB	5-11	194	Fr.	RS	
	Strong S	afety						
	12 (d)	Marcus Wimbush	SS	5-10	202	Sr.	2V	
	18 (d)	Hunter Reddick	S	6-1	199	Jr.	RS	
	29	Jeff Allen	S	6-0	190	So.	1V	
	37 (d)	Jared Baum	DB	6-0	200	Fr.	RS	
	Free Safety							
	3	Christian Vamer	FS	5-11	196	Jr.	2V	
	19 (d)	Chima Amadi	FS	5-11	203	Jr.	SQ	
	30	J.J. Justice	S	6-1	219	Jr.	2V	
-				_				

Senior Josh Wilson is the anchor of the group at boundary comerback. Wilson is one of the team's fastest players, good in coverage and is arguably one of the best corners in the league in run support. He is also versatile enough to move to field corner if called upon. Sophomore **Kevin Barnes** works behind Wilson and – along with **Jamari McCullough** – is coming off of a very good spring. At 6-1, Barnes is the team's tallest corner and a a good leaper. McCullough showed a nose for the ball in spring and made great strides over last season, giving the Terps added depth. Redshirt Adam Kareem and newcomers **Pha'Terrell Washington** and LaQuan Williams will also work on the boundary side.

There will be competition for playing time at field comerback. Junior Isaiah Gardner will look to lock down the starting job in fall. The former Notre Dame transfer played well last season and will look to make use of what might be the secondary's all-around most athletic frame (sub-4.4 in the 40-yard dash; 42-inch vertical). Challenging Gardner will be **Richard Taylor** – another player who has made great strides in the last year – and **Anthony Wiseman**, the second-year player who seems fully recovered from a knee injury suffered his senior year of high school and back to his speedy ways. Two newcomers, **Brandon Jackson-Mills** and **Taji Thornton**, will also get their first crack at playing time on the field side.

Senior Marcus Wimbush heads the list at strong safety playing the pass better than he has at in point in his tenure. A big hitter, Wimbush will get competition from former Navy comerback Hunter Reddick and second-year player Jeff Allen. Reddick will give the team versatility in nickel and dime packages with his cover ability and showed in the spring that he is a playmaker.

Christian Varner enters his second year as the team's starting free safety. Vamer is instinctive and brings another big hitter to the defensive backfield. His cover skills are improved and he brings leadership to the secondary. Fellow junior J.J. Justice has also stepped up his skills in





Josh Wilson (left) is the leader of the Maryland secondary and could garner All-ACC recognition. Punter Adam Podlesh (right) is one of the leading candidates for the Ray Guy Award.

coverage and will compete with Vamer at the spot. Justice runs well for a player his size and is has played both safety spots, giving the Terps even more versatility.

"I couldn't be happier with the job Tim Banks has done," said Friedgen. "Players like Josh Wilson we didn't have to worry about – we knew we would be okay there. But where I have seen a difference is in players like Jamani McCullough and Kevin Barnes. Even a player like Marcus Wimbush. They just seem to be more comfortable with what they are doing and I think Tim has done a great job communicating with them. It has improved our depth and improved competition."

Specialists

Maryland returns nearly every player in key special teams slots this year. It did not lose a kicker, punter or snapper and appears to be in good shape in the returns.

Senior Dan Ennis and sophomore Obi Egekeze will be at it again in the fall, working to determine the team's starting placekicker. Ennis got off to a fast start last season, hitting his first 11 field goals, but had a little trouble down the stretch, opening the race back up. Egekeze injured his leg in camp last year and was never a factor, but hopes to display the strong leg that had him highly-touted as a prep. He will also be in a battle for kickoff duties with Chris Roberts

Entering his final season, Adam Podlesh is a viable All-American candidate at punter. Podlesh has had three outstanding seasons to date, displaying any quality the Terps could have hoped for out of the position – distance, hang time. directional kicking and placement.

The long snapping duties will be manned by Andrew Schmitt, while Brendan McDermond will handle short

SPECIALISTS


11	Dan Ennis	PK	5-10	158	Sr.	1V
22	Greg Gaston	ΡK	5-9	181	Fr	RS
39	Obi Egekeze	PK	6-2	218	So.	SQ
49	Chns Roberts	ΡK	6-1	194	So.	1V
Punters						
36	Adam Podlesh	Ρ	5-11	205	Sr.	_3V
Snaps						
31	Andrew Schmitt	LS	6-0	230	So.	_1V
53	B. McDermond	SS	6-2	251	Jr.	1V

snaps. The Terrapins enter this season with the secondlongest streak in the nation for games without a punt block, dating back to November of the 1999 season (Georgia has the longest streak with its last block taking place in September, 1999).

The lone loss from last season was Jo Jo Walker, one of the league leaders in all-purpose yards. Handling punts will be Danny Oquendo, a tough player whose good hands won him the job. Josh Wilson will open the year getting a look returning kicks, giving the team a speedy breakaway threat at that spot.

"We need to improve at kicker," said Friedgen. "It's as simple as that. I don't know if I need to put more pressure on them, but that is what I am going to do and we will see who comes out best. Adam Podlesh is one of the best punters in the country and hopefully he closes his career with his finest season. He has given us all that we could have asked to this point."

EAM



60 • 2006 SEASON PREVIEW



Terry

DEFENSIVE END Nousero

40	Jeremy Navarre	6-3	263	So1V			
91	Mack Frost	6-5	257	So1V			
98	Qmarr Savage	6-5	284	Jr2V			
45	Deege Galt	6-4	254	FrRS			



NOSE TACKLE

92	Dre Moore	6-4	312	Jr2V
or 68	Carlos Felician	o 6-5	307	Jr2V
99	Rob Armstrong	6-4	327	Jr2V
91	Mack Frost	6-5	257	So1V



DEFENSIVE TACKLE Conrad Bolston 6-3 303 95

Sr.-3V 6-4 311 Fr.-RS 90 Travis Ivey 98 Qmarr Savage 6-5 284 Jr.-2V



.EO				
5	Trey Covington	6-3	252	So1V
0	Jermaine Lemon	s6-2	254	Jr1V
3	Barrod Heggs	6-2	265	FrRS
7	Jared Harrell	6-4	231	FrRS
1	Brian Whitmore	6-3	240	FrHS
	5 0 3 7	5 Trey Covington 0 Jermaine Lemon 3 Barrod Heggs 7 Jared Harrell	5 Trey Covington 6-3 0 Jermaine Lemons6-2 3 Barrod Heggs 6-2 7 Jared Harrell 6-4	5 Trey Covington 6-3 252 0 Jermaine Lemons6-2 254 3 Barrod Heggs 6-2 265 7 Jared Harrell 6-4 231



DEFENSE



FIELD CORNER

	Isalah Gardner	5-11	194	Jr1V
	Richard Taylor	5-10	194	So1V
	Anthony Wisema	n 5-9	185	FrRS
1	Colin Nelson	5-10	183	JrRS
7	B. Jackson-Mills	5-11	160	FrHS
7	Taji Thomlon	6-1	180	Fr-HS



MI	KE			
35	Wesley Jefferso	on 6-2	233	Jr2V
42	Chase Bullock	6-2	235	So1V
45	Alex Schultz	6-1	234	FrRS
59	Alex Wujciak	6-3	235	FrHS

Erin Henderson 6-3 242 So.-SQ

Moises Fokou 6-1 216 Jr.-SQ Chns Clinton 6-2 245 Fr.-HS Rick Costa 6-0 246 So.-SQ

So.-SQ

Sr.-2V

So.-1V

Fr.-RS

Fr.-RS

Fr.-HS

PR

KR

Bnan Dickerson 5-10 207

 David Holloway
 6-2
 230

 Dave Philistin
 6-2
 233

 Jeff ClemenI
 6-2
 231

Steven Pfister 6-2 217

Adnan Moten

6-1 210



STRONG SAFETY

12	Marcus Wimbus	sh5-'	10202	Sr2\
18	Hunter Reddick	6-1	199	JrRS
or 29	Jeff Allen	6-0	190	So1\
37	Jared Baum	6-0	200	FrRS



FREE SAFETY

3	Christian Varn	er5-11	196	Jr2V
30	J.J. Justice	6-1	219	Jr2V
19	Chima Amadi	5-11	203	JrSQ



10U	INDARY CO	RNI	ER 👘	
	Kevin Barnes	6-1	181	So1V
5	Jaman McCollough	5-11	194	FrRS

25	Jaman McCollough	5-11	194	FrRS
17	Adam Kareem	5-9	187	FrRS
24	P.T. Washington	6-0	185	FrHS
18	LaQuan Williams	6-1	175	FrHS

N
0
0
0
Ζ
\geq
3
~
2
Z
77
5
6

Ō	
5	
MA	
HY	
AN	
0	
FL	
010	

	-	1
		1
3V		
SQ		1
1V		ļ
211		1

SF	PEC	IALISTS									
PK	11	Dan Ennis	5-10	158	Sr1V	КО	39	Obi Egekeze	6-2	218	SoSQ
1	39	Qbi Egekeze	6-2	218	SoSQ		49	Chris Roberts	6-1	194	So1V
	49	Chns Roberts	6-1	194	So1V	р	36	Adam Podlesh	5,11	205	Sr3V
	22	Greg Gaston	5-9	181	FrRS	r	30	Adamit buican	0-11	200	01.07

WILL

1

53 48 49

42

WILL

54

34

47

51

58

17	Danny Oquendo	6-0	188	So1V	н
85	Terrell Skinner	6-2	205	FrRS	
3	Christian Vamer	5-11	196	Jr2V	LS
4	Josh Wilson	5-9	187	Sr3V	
85	Terrell Skinner	6-2	205	FrRS	SS

Н	3 6 89	Adam Podlesh Matt Goldberg	5-11 6-2		Sr3V SoSQ
LS	32 32	Andrew Schmitt Tim Cesa	6-0 6-1	230 256	So.•1V Jr2V
SS	53 32	B. McDermond Andrew Schmitt		251 230	Jr1V So1V

ALPHABETICAL ROSTER

		But	11-4	11/		-	
No.	Name	Pos.	Hgt	Wgt	CI.	Exp.	Hometown (High School/Last School)
40	David Akatu	TB	5-8	184	Fr.	HS	Rockville, Md. (Bethesda-Chevy Chase HS)
29	Jeff Allen	S	6-0	190	So.	1V	Woodbridge, Va. (DeMatha HS)
33	Josh Allen	TB	5-11	215	Sr.	3V	Tampa, Fla. (Eleanor Roosevelt HS (Md.)
19 (d)	Chima Amadi	FS	5-11	203	Jr.	SQ	Riverdale, Md. (Laurel HS)
99	Rob Armstrong	DT	6-4	327	Jr.	2V	Arlington, Va. (Washington Lee HS/Fork Union Military)
44	Lance Ball	TB	5-9	216	Jr.	1V	Teaneck, N.J. (Teaneck HS)
2	Kevin Barnes	СВ	6-1	181	So.	1V	Glen Burnie, Md. (Old Mill HS)
37 (d)	Jared Baum	DB	6-0	200	Fr.	RS	Bel Air, Md. (Archbishop Curley HS)
95	Conrad Bolston	DT	6-3	303	Sr.	3V	Burtonsville, Md. (St. John's College HS)
42 (d)	Chase Bullock	LB	6-2	235	So.	SQ	Durham, N.C. (Northern HS)
77	Scott Burley	OT	6-5	326	Jr.	2V	Baltimore, Md. (Woodlawn HS)
89 (d)	Adrian Cannon	WR	6-3	200	Fr.	HS	Pontiac, Mich. (Avondale HS)
82	Nolan Carroll	WR	6-0	201	Fr.	RS	Green Cove Springs, Fla. (Clay HS)
32	Tim Cesa	FB	6-1	256	Jr.	2V	Kennesaw, Ga. (Harrison HS)
47	Jeff Clement	LB	6-2	231	Fr.	RS	Westville, N.J. (Deptford HS)
66	Garrick Clig	OG	6-4	296	Jr.	1V	Port Orange, Fla. (Spruce Creek HS)
52	Chris Clinton	LB	6-2	245	Fr.	HS	Lakeland, Fla. (Evangel Christian HS/Fork Union Milit.)
		C	6-2	299		RS	
72	Phil Costa				Fr.		Moorestown, N.J. (Holy Cross HS)
43	Rick Costa	LB	6-0	246	So.	SQ	Moorestown, N.J. (Holy Cross HS/Temple Univ.)
55	Trey Covington	LEO	6-3	252	So.	<u>1V</u>	Bowie, Md. (Eleanor Roosevelt HS)
63	Andrew Crummey	OG	6-5	301	Jr.	2V	Van Wert, Ohio (Van Wert HS)
42 (d)	Brian Dickerson	LB	5-10	207	So	SQ	Bethesda, Md. (Walt Whitman HS)
64	Evan Eastburn	С	6-2	290	Fr.	HS	Boulder, Colo. (Fairview HS)
39	Obi Egekeze	PK	6-2	218	So.	SQ	Augusta, Ga. (Westside HS)
22 (d)	Dan Ennis	PK	5-10	158	Sr.	1V	Sykesville, Md. (Glenelg HS)
68	Carlos Feliciano	NT	6-4	307	Jr.	2V	Elizabeth, N.J. (Elizabeth HS)
48	Moses Fokou	LB	6-1	216	So.	RS	Rockville, Md. (The Bullis School/Frostburg State)
25 (d)	Kyle Fraser	FB	6-0	261	Fr.	RS	Herndon, Va. (Langley HS)
91	Mack Frost	DE	6-5	257	So.	1V	Columbia, S.C. (Spring Valley HS)
78	Jared Gaither	OT	6-9	350	So.	1V	White Plains, Md. (Roosevelt HS/Hargrave Mil.)
56	Deege Galt	DE	6-4	254	Fr.	RS	Silver Spring, Md. (Good Counsel HS)
45	Tommy Galt	TE	6-5	253	Fr.	RS	Silver Spring, Md. (Good Counsel HS)
5	Isaiah Gardner	CB	5-11	194	Jr.	1V	Virginia Beach, Va. (Salem HS/Notre Dame)
22 (d)	Greg Gaston	PK	5-9	181	Fr.	RS	Memphis, Tenn. (Christian Brothers HS)
86	Drew Gloster	TE	6-3	225	Fr.	HS	Germantown, Md. (Good Counsel HS)
89 (d)	Matt Goldberg	WR	6-2	187	So.	SQ	Baltimore, Md. (Mount St. Joseph HS)
15	Jason Goode	TE	6-3	233	Jr.	2V	Baltimore, Md. (Woodlawn HS)
20	Morgan Green	TB	5-11	213	Fr.	HS	White Plains, Md. (Lackey HS/Hargrave Milit.)
87				170			
	Kevin Gresham	WR	5-11		So.	Tr.	Lothian, Md. (Riverdale Baptist HS/Cheyney Univ.)
67	Jack Griffin	OT	6-7	294	Jr.	2V	Enfield, Conn. (Enfield HS)
26 (d)	Chris Gronkowski	FB	6-2	245	Fr.	RS	Amherst, N.Y. (Williamsville North HS)
13	Dan Gronkowski	TE	6-6	266	So.	SQ	Amherst, N.Y. (Williamsville North HS)
57	Jared Harrell	LEO	6-4	231	Fr.	RS	Milton, Mass. (Tabor Academy)
80	Joey Haynos	TE	6-7	267	Jr.	2V	Rockville, Md. (Gonzaga College HS)
93	Barrod Heggs	LEO	6-2	265	Fr.	RS	Garden City, Ga. (Groves HS)
1	Erin Henderson	LB	6-3	242	So.	SQ	Aberdeen, Md. (Aberdeen HS)
70	Stephon Heyer	OT	6-6	320	Sr.	3V	Lawrenceville, Ga. (Brookwood HS)
8	Darrius Heyward-Bey	WR	6-2	206	Fr.	RS	Silver Spring, Md. (McDonogh School)
14	Sam Hollenbach	QB	6-4	214	Sr.	2V	Sellersville, Pa. (Pennridge HS)
54	David Holloway	LB	6-2	230	Sr.	2V	Stephentown, N.Y. (Albany Academy)
7	J.P Humber	TB	6-0	221	Sr.	2V	Lakeland, Fla. (George Jenkins HS)
23 (d)	Emen Ifon	WR	5-8	165	So.	SQ	Laurel, Md. (Laurel HS)
90	Travis Ivey	DT	6-4	311	Fr.	RS	Riverdale, Md. (Riverdale Baptist HS)
38	Cory Jackson	FB	6-0	240	Fr.	HS	Morgantown, W.Va. (University HS)
37	Brandon Jackson-Mills	CB	5-11	160	Fr.	HS	Germantown, Md. (Northwest HS)
35							
	Wesley Jefferson	LB	6-2	233	Jr.	2V	Clinton, Md. (Gwynn Park HS)
30	J.J. Justice	S	6-1	219	Jr.	2V	Lisbon, Conn. (Norwich Free Academy)
17	Adam Kareem	CB	5-9	187	Fr.	RS	Baltimore, Md. (Baltimore Polytechnic Inst.)
21	Keon Lattimore	TB	5-11	221	Jr.	2V	Owings Mills, Md. (Mt. St. Joseph HS/Hargrave M.A.)
83	Emani Lee-Odai	WR	6-3	180	Fr.	HS	Washington, D.C. (Anacostia HS)
50	Jermaine Lemons	LEO	6-2	254	Jr.	1V	Tampa, Fla. (Thomas Jefferson HS)
25 (d)	Jaman McCollough	СВ	5-11	194	Fr.	RS	Baltimore, Md. (Randallstown HS)
53	Brendan McDermond	LS	6-2	251	Jr.	1V	Columbia, Md. (River Hill HS)

A MARYLAND FOOTBALL

nh'	Terry	1	21				and the second se
	Name	Pos.	Hgt	Wgt	CI.	Exp.	Hometown (High School/Last School)
	Dre Moore	DT	6-4	312	Jr.	2V	Charlotte, N.C. (Independence HS)
	Adrian Moten	LB	6-1	210	Fr.	HS	Suitland, Md. (Gwynn Park HS)
)	Jeremy Navarre	DE	6-3	263	So.	1V	Joppatowne, Md. (Joppatowne HS)
ĺ)	Colin Nelson	DB	5-10	183	Jr.	RS	Landover, Md. (Eleanor Roosevelt/McDaniel College)
)	Brandon Nixon	ОТ	6-6	314	Jr.	2V	Pottstown, Pa. (Pottstown HS)
	Lee Oliver	OG	6-2	298	So.	SO	Germantown, Md. (Northwestern HS)
)	Danny Oquendo	WR	6-0	188	So.	1V	Hackensack, N.J. (Hackensack HS)
)	Steve Pfister	LB	6-2	217	Fr.	RS	Columbia, Md. (Mount St. Joseph HS)
1	Dave Philistin	LB	6-2	223	So.	1V	Manchester, N.H. (Manchester Central HS)
	Adam Podlesh	Р	5-11	205	Sr.	3V	Pittsford, N.Y. (Pittsford Sutherland HS)
)	Josh Portis	OB	6-3	200	So.	TR	Woodland Hills, Calif. (W.H. Taft HS/Florida)
.1	Greg Powell	WR	5-11	187	Sr.	1V	Annapolis, Md. (Annapolis HS)
	Dane Randolph	OT	6-5	285	So.	1V	Columbia, Md. (Wilde Lake HS)
I)	Hunter Reddick	S	6-1	199	Jr.	RS	San Diego, Calif. (Navy)
·)	Jeremy Ricker	QB	6-2	201	Fr.	HS	Hummelstown, Pa. (Bishop McDevitt HS)
	Chris Roberts	PK	6-1	194	So.	1V	Fallston, Md. (John Carroll HS/Kings College)
	Omarr Savage	DE	6-5	284	Jr.	2V	Piscataway, N.J. (Piscataway HS)
}	Andrew Schmitt	LS	6-0	230	So.	1V	Derry, Pa. (Derry Area HS)
}	Alex Schultz	LB	6-1	234	Fr.	RS	Gretna, La. (DeLaSalle HS/Towson)
11 — }	Da'Rel Scott	TB	6-0	185	Fr.	HS	Conshohocken, Pa. (Plymouth-Whitemarsh HS)
1	Bobby Sheahin	QB	6-1	172	So.	RS	Brookville, Md. (Sherwood HS/WVU)
	Terrell Skinner	WR	6-2	205	Fr.	RS	St. Petersburg, Fla. (Boca Ciega HS)
	Stephen Smalls	WR	6-1	190	Fr.	HS	Lancaster, Pa. (Conestoga Valley HS)
)	Jordan Steffy	OB	6-1	214	So.	110	Leola, Pa. (Conestoga Valley HS)
<u> </u>	Richard Taylor	CB	5-10	194	So.	1V	Centreville, Va. (Centreville HS)
	Jaimie Thomas	OG	6-4	328	So.	1V	Harrisburg, Pa. (Bishop McDevitt HS)
	Taji Thornton	CB	6-1	180	Fr.	HS	Homestead, Fla. (South Dade HS)
	Chris Turner	OB	6-3	217	Fr.	RS	Simi Valley, Calif. (Chaminade HS)
	Christian Varner	FS	5-11	196	Jr.	2V	Baltimore, Md. (Randallstown HS)
	Pha'Terrell Washington	CB	6-0	185	Fr.	HS	White Plains, Md. (Westlake HS)
		WR	6-3	216	Sr.	3V	Georgetown, Del. (Sussex Central HS)
	Drew Weatherly Brian Whitmore	LEO	6-3	240	Fr.	HS	Chesapeake, Va. (Oscar F. Smith HS)
}				318	S0.	1V	
	Edwin Williams	C	6-2	200		1V 1V	Washington, D.C. (DeMatha HS)
1	Isaiah Williams	WR	6-2		So.	HS	Montclair, N.J. (Bergen Catholic HS) Baltimore, Md. (Baltimore Polytechnic HS)
)	LaQuan Williams	CB	6-1	175	Fr.		
	Josh Wilson	CB	5-9	187	Sr.	3V	Upper Marlboro, Md. (DeMatha HS)
)	Marcus Wimbush	SS	5-10	202	Sr.	2V	Washington, D.C. (Dunbar HS)
	Anthony Wiseman	CB	5-9	185	Fr.	RS	Silver Hill, Md. (DeMatha HS)
	Donnie Woods	OG	6-3	289	Jr.	2V	Dade City, Fla. (Thomas Jefferson HS)
	Alex Wujciak	LB	6-3	235	Fr.	HS	West Caldwell, N.J. (Seton Hall Prep)

1) indicates duplicate number.

ey: * indicates varsity letters earned; RS indicates redshirted in 2005; SO indicates on squad in 2005 but did not letter; HS indicates high school; TR indicates transfer.

PRONUNCIATION GUIDE

Player	Pronunciation	Player	Pronunciation
Chima Amadi	CHIH-muh uh-MAH-dee	Jeremy Navarre	nuh-VAR
Tim Cesa	CHASE-uh	Danny Oquendo	oh-KEHN-doh
Phil and Rick Costa	KAH-stuh	Dave Philistin	FILL-liss-teen
Obi Egekeze	oh-bee egg-uh-KAY-zuh	Adam Podlesh	pod-lesh
Carlos Feliciano	fuh-lee-see-AH-noh	Bobby Sheahin	SHEE-in
Moses Fokou	MOH-zes FO-koo	Terrell Skinner	tuh-REHL
Stephon Heyer	steff-ahn high-err	Stephen Smalls	STEFF-ahn
Sam Hollenbach	HALL-un-bock	Jaimie Thomas	jay-mee
Deege Galt	DEEJ GAWLT	Pha'Terrell Washington	fuh-TARE-ull
Jared Harrell	huh-RELL	LaOuan Williams	luh-KWAN
Joey Haynos	HAY-nohce	Alex Wujciak	WOO-jack
Barrod Heggs	beh-RAHD		
Darrius Heyward-Bey	HAY-werd BAY	Coach	Pronunciation
Emen Ifon	EH-min EYE-fahn	Bryan Bossard	BO-sard
Keon Lattimore	KEE-ahn	Tom Brattan	rhymes with latin
Emani Lee-Odai	eh-MON-ee lee oh-DYE	Ralph Friedgen	FREE-jun
Jamari McCollough	juh-MAR-ree muh-KUHL-luh	Ray Rychleski	rich-LESS-key
Garrick Clig	pronounced with hard g	Dave Sollazzo	so-LAH-zo
Dre Moore	DRAY	Phil Zachanas	zack-uh-RY-us

NUMERICAL ROSTER

No.	Name	Pos.	Hgt	Wgt	CI.	Exp.	Hometown (High School/Last School)
1	Erin Henderson	LB	6-3	242	So.	SQ	Aberdeen, Md. (Aberdeen HS)
1							
2	Kevin Barnes	CB	6-1	181	So.	1V	Glen Burnie, Md. (Old Mill HS)
3	Christian Varner	FS	5-11	196	Jr.	2V	Baltimore, Md. (Randallstown HS)
4 (d)	Bobby Sheahin	QB	6-1	172	So.	RS	Brookville, Md. (Sherwood HS/WVU)
4 (d)	Josh Wilson	CB	5-9	187	Sr.	3V	Upper Marlboro, Md. (DeMatha HS)
5	Isaiah Gardner	CB	5-11	194	Jr.	1V	Virginia Beach, Va. (Salem HS/Notre Dame)
6	Anthony Wiseman	CB	5-9	185	Fr.	RS	Silver Hill, Md. (DeMatha HS)
7	J.P Humber	TB	6-0	221	Sr.	2V	Lakeland, Fla. (George Jenkins HS)
8	Darrius Heyward-Bey	WR	6-2	206	Fr.	RS	Silver Spring, Md. (McDonogh School)
9	Richard Taylor	CB	5-10	194	So.	1V	Centreville, Va. (Centreville HS)
10	Chris Turner	QB	6-3	217	Fr.	RS	Simi Valley, Calif. (Chaminade HS)
			6-3	216	Sr.		
<u>11</u>	Drew Weatherly	WR				3V	Georgetown, Del. (Sussex Central HS)
12 (d)	Josh Portis	QB	6-3	200	So.	TR	Woodland Hills, Calif. (W.H. Taft HS/Florida)
12 (d)	Marcus Wimbush	SS	5-10	202	Sr.	2V	Washington, D.C. (Dunbar HS)
13	Dan Gronkowski	TE	6-6	266	So.	SQ	Amherst, N.Y. (Williamsville North HS)
14	Sam Hollenbach	QB	6-4	214	Sr.	2V	Sellersville, Pa. (Pennridge HS)
15	Jason Goode	TE	6-3	233	Jr.	2V	Baltimore, Md. (Woodlawn HS)
16	Jeremy Ricker	QB	6-2	201	Fr.	HS	Hummelstown, Pa. (Bishop McDevitt HS)
17 (d)	Adam Kareem	CB	5-9	187	Fr.	RS	Baltimore, Md. (Baltimore Polytechnic Inst.)
17 (d)	Danny Oquendo	WR	6-0	188	So.	1V	Hackensack, N.J. (Hackensack HS)
18 (d)	Hunter Reddick	S	6-1	199	Jr.	RS	San Diego, Calif. (Navy)
<u>18 (d)</u>	LaQuan Williams	СВ	6-1	175	Fr.	HS	Baltimore, Md. (Baltimore Polytechnic HS)
19 (d)	Chima Amadi	FS	5-11	203	Jr.	SQ	Riverdale, Md. (Laurel HS)
19 (d)	Jordan Steffy	QB	6-1	214	So.	1V	Leola, Pa. (Conestoga Valley HS)
20	Morgan Green	TB	5-11	213	Fr.	HS	White Plains, Md. (Lackey HS/Hargrave Milit.)
21	Keon Lattimore	TB	5-11	221	Jr.	2V	Owings Mills, Md. (Mt. St. Joseph HS/Hargrave M.A.)
22 (d)	Dan Ennis	PK	5-10	158	Sr.	1V	Sykesville, Md. (Glenelg HS)
22 (d)	Greg Gaston	PK	5-9	181	Fr.	RS	Memphis, Tenn. (Christian Brothers HS)
23 (d)	Emen Ifon	WR	5-8	165	So.	SQ	Laurel, Md. (Laurel HS)
23 (d)	Da'Rel Scott	TB	6-0	185	Fr.	HS	Conshohocken, Pa. (Plymouth-Whitemarsh HS)
24	Pha'Terrell Washington	CB	6-0	185	Fr.	HS	White Plains, Md. (Westlake HS)
25 (d)	Kyle Fraser	FB	6-0	261	Fr.	RS	Herndon, Va. (Langley HS)
25 (d)	Jamari McCollough	CB	5-11	194	Fr.	RS	Baltimore, Md. (Randallstown HS)
26 (d)	Chris Gronkowski	FB	6-2	245	Fr.	RS	Amherst, N.Y. (Williamsville North HS)
27	Taji Thornton	CB	6-1	180	Fr.	HS	Homestead, Fla. (South Dade HS)
29	Jeff Allen	S	6-0	190	So.	1V	Woodbridge, Va. (DeMatha HS)
30	J.J. Justice	S	6-1	219	Jr.	2V	Lisbon, Conn. (Norwich Free Academy)
31 (d)	Colin Nelson	DB	5-10	183	Jr.	RS	Landover, Md. (Eleanor Roosevelt/McDaniel College)
31 (d)	Andrew Schmitt	LS	6-0	230	So.	1V	Derry, Pa. (Derry Area HS)
32	Tim Cesa	FB	6-1	256	Jr.	2V	Kennesaw, Ga. (Harrison HS)
33	Josh Allen	TB	5-11	215	Sr.	3V	Tampa, Fła. (Eleanor Roosevelt HS (Md.)
						-	
34	Dave Philistin	LB	6-2	223	So.	1V	Manchester, N.H. (Manchester Central HS)
35	Wesley Jefferson	LB	6-2	233	Jr.	2V	Clinton, Md. (Gwynn Park HS)
36	Adam Podlesh	Р	5-11	205	Sr.	3V	Pittsford, N.Y. (Pittsford Sutherland HS)
37 (d)	Jared Baum	DB	6-0	200	Fr.	RS	Bel Air, Md. (Archbishop Curley HS)
37 (d)	Brandon Jackson-Mills	CB	5-11	160	Fr.	HS	Germantown, Md. (Northwest HS)
38	Cory Jackson	FB	6-0	240	Fr.	HS	Morgantown, W.Va. (University HS)
39	Obi Egekeze	PK	6-2	218	So.	SQ	Augusta, Ga. (Westside HS)
40 (d)	David Akatu	TB	5-8	184	Fr.	HS	Rockville, Md. (Bethesda-Chevy Chase HS)
40 (d)	Jeremy Navarre	DE	6-3	263	So.	1V	Joppatowne, Md. (Joppatowne HS)
42 (d)	Chase Bullock	LB	6-2	235	So.	SQ	Durham, N.C. (Northern HS)
42 (d)	Brian Dickerson	LB	5-10	207	So.	SQ	Bethesda, Md. (Walt Whitman HS)
43	Rick Costa	LB	6-0	246	_So.	SQ	Moorestown, N.J. (Holy Cross HS/Temple Univ.)
44	Lance Ball	TB	5-9	216	Jr.	1V	Teaneck, N.J. (Teaneck HS)
45 (d)	Tommy Galt	TE	6-5	253	Fr.	RS	Silver Spring, Md. (Good Counsel HS)
45 (d)	Alex Schultz	LB	6-1	234		RS	Gretna, La. (DeLaSalle HS/Towson)
and the second s					Fr.		
47	Jeff Clement	LB	6-2	231	Fr.	RS	Westville, N.J. (Deptford HS)
48	Moses Fokou	LB	6-1	216	So.	RS	Rockville, Md. (Frostburg State)
49	Chris Roberts	PK	6-1	194	So.	1V	Fallston, Md. (John Carroll HS/Kings College)
50	Jermaine Lemons	LEO	6-2	254	Jr.	1V	Tampa, Fla. (Thomas Jefferson HS)
51 (d)	Steve Pfister	LB	6-2	217	Fr.	RS	Columbia, Md. (Mount St. Joseph HS)
<u>51 (d)</u>	Brian Whitmore	LEO	6-3	240	Fr.	HS	Chesapeake, Va. (Oscar F. Smith HS)
52	Chris Clinton	LB	6-2	245	Fr.	HS	Lakeland, Fla. (Evangel Christian HS/Fork Union Milit.)

MARYLAND FOOTBALL

0.	Name	Pos.	Hgt	Wgt	CI.	Exp.	Hometown (High School/Last School)
3	Brendan McDermond	LS	6-2	251	Jr.	1V	Columbia, Md. (River Hill HS)
1	David Holloway	LB	6-2	230	Sr.	2V	Stephentown, N.Y. (Albany Academy)
5	Trey Covington	LEO	6-2	252	So.	1V	Bowie, Md. (Eleanor Roosevelt HS)
3	Deege Galt	DE	6-4	254	Fr.	RS	Silver Spring, Md. (Good Counsel HS)
7	Jared Harrell	LEO	6-4	231	Fr.	RS	Milton, Mass. (Tabor Academy)
3 (d)	Adrian Moten	LB	6-1	210	Fr.	HS	Suitland, Md. (Gwynn Park HS)
) (d)	Brandon Nixon	OT	6-6	314	Jr.	2V	Pottstown, Pa. (Pottstown HS)
}	Alex Wujciak	LB	6-3	235	Fr.	HS	West Caldwell, N.J. (Seton Hall Prep)
)	Edwin Williams	С	6-2	318	So.	1V	Washington, D.C. (DeMatha HS)
1	Lee Oliver	OG	6-2	298	So.	SO	Germantown, Md. (Northwestern HS)
3	Andrew Crummey	OG	6-5	301	Jr.	2V	Van Wert, Ohio (Van Wert HS)
1	Evan Eastburn	С	6-2	290	Fr.	HS	Boulder, Colo. (Fairview HS)
5	Garrick Clig	OG	6-4	296	Jr.	1V	Port Orange, Fla. (Spruce Creek HS)
7	Jack Griffin	OT	6-7	294	Jr.	2V	Enfield, Conn. (Enfield HS)
3	Carlos Feliciano	NT	6-4	307	Jr.	2V	Elizabeth, N.J. (Elizabeth HS)
)	Donnie Woods	OG	6-3	289	Jr.	2V	Dade City, Fla. (Thomas Jefferson HS)
)	Stephon Heyer	OT	6-6	320	Sr.	3V	Lawrenceville, Ga. (Brookwood HS)
2	Phil Costa	С	6-2	299	Fr.	RS	Moorestown, N.J. (Holy Cross HS)
5	Dane Randolph	OT	6-5	285	So.	1V	Columbia, Md. (Wilde Lake HS)
3	Jaimie Thomas	OG	6-4	328	So.	1V	Harrisburg, Pa. (Bishop McDevitt HS)
7	Scott Burley	OT	6-5	326	Jr.	2V	Baltimore, Md. (Woodlawn HS)
3	Jared Gaither	OT	6-9	350	So.	1V	White Plains, Md. (Roosevelt HS/Hargrave Mil.)
)	Joey Haynos	TE	6-7	267	Jr.	2V	Rockville, Md. (Gonzaga College HS)
1	Stephen Smalls	WR	6-1	190	Fr.	HS	Lancaster, Pa. (Conestoga Valley HS)
2	Nolan Carroll	WR	6-0	201	Fr.	RS	Green Cove Springs, Fla. (Clay HS)
3	Emani Lee-Odai	WR	6-3	180	Fr.	HS	Washington, D.C. (Anacostia HS)
1	Isaiah Williams	WR	6-2	200	So.	1V	Montclair, N.J. (Bergen Catholic HS)
j	Terrell Skinner	WR	6-2	205	Fr.	RS	St. Petersburg, Fla. (Boca Ciega HS)
5	Drew Gloster	TE	6-3	225	Fr.	HS	Germantown, Md. (Good Counsel HS)
7	Kevin Gresham	WR	5-11	170	So.	Tr.	Lothian, Md. (Riverdale Baptist HS/Cheyney Univ.)
3	Greg Powell	WR	5-11	187	Sr.	1V	Annapolis, Md. (Annapolis HS)
) (d)	Adrian Cannon	WR	6-3	200	Fr.	HS	Pontiac, Mich. (Avondale HS)
) (d)	Matt Goldberg	WR	6-2	187	So.	SO	Baltimore, Md. (Mount St. Joseph HS)
)	Travis lvey	DT	6-4	311	Fr.	RS	Riverdale, Md. (Riverdale Baptist HS)
	Mack Frost	DE	6-5	257	So.	1V	Columbia, S.C. (Spring Valley HS)
2	Dre Moore	DT	6-4	312	Jr.	2V	Charlotte, N.C. (Independence HS)
3	Barrod Heggs	LEO	6-2	265	Fr.	RS	Garden City, Ga. (Groves HS)
5	Conrad Bolston	DT	6-3	303	Sr.	3V	Burtonsville, Md. (St. John's College HS)
3	Omarr Savage	DE	6-5	284	Jr.	2V	Piscataway, N.J. (Piscataway HS)
)	Rob Armstrong	DT	6-4	327	Jr.	2V	Arlington, Va. (Washington Lee HS/Fork Union Military)

) indicates duplicate number.

Torn

RA

ey. * indicates varsity letters eamed; RS indicates redshirted in 2005; SO indicates on squad in 2005 but did not letter; HS indicates high school; TR indicates transfer.

PRONUNCIATION GUIDE

Player	Pronunciation	Player	Pronunciation
Chima Amadi	CHIH-muh uh-MAH-dee	Jeremy Navarre	nuh-VAR
Tim Cesa	CHASE-uh	Danny Oquendo	oh-KEHN-doh
Phil and Rick Costa	KAH-stuh	Dave Philistin	FILL-liss-teen
Obi Egekeze	oh-bee egg-uh-KAY-zuh	Adam Podlesh	pod-lesh
Cartos Feliciano	fuh-lee-see-AH-noh	Bobby Sheahin	SHEE-in
Moses Fokou	MOH-zesFO-koo	Terrell Skinner	tuh-REHL
Stephon Heyer	steff-ahn high-err	Stephen Smalls	STEFF-ahn
Sam Hollenbach	HALL-un-bock	Jaimie Thomas	jay-mee
Deege Galt	DEEJ GAWLT	Pha'Terrell Washington	fuh-TARE-ull
Jared Harrell	huh-RELL	LaOuan Williams	luh-KWAN
Joey Haynos	HAY-nohce	Alex Wujciak	WOO-jack
Barrod Heggs	beh-RAHD		
Damus Heyward-Bey	HAY-werd BAY	Coach	Pronunciation
Emen Ifon	EH-min EYE-fahn	Bryan Bossard	BO-sard
Keon Lattimore	KEE-ahn	Tom Brattan	rhymes with latin
Emani Lee-Odai	eh-MON-ee lee oh-DYE	Ralph Friedgen	FREE-jun
Jamari McCollough	juh-MAR-ree muh-KUHL-luh	Ray Rychleski	nch-LESS-key
Gamick Clig	pronounced with hard g	Dave Sollazzo	so-LAH-zo
Dre Moore	DRAY	Phil Zacharias	zack-uh-RY-us

14

RPS BY STATE

	Name	Pos.	CI.	Hometown (High School/Last School)
CAL	IFORNIA (3)			
12 (d)	Josh Portis	OB	So.	Woodland Hills, Calif. (W.H. Taft HS/Flonda)
18 (d)	Hunter Reddick	S	Jr.	San Diego, Calif. (Navy)
0	Chris Tumer	OB	Fr.	Simi Valley, Calif. (Chaminade HS)
	ORADO (1)	~	F.	De Mar Onte (Estation (UD)
54	Evan Eastburn	C	Fr.	Boulder, Colo. (Fairview HS)
	INECTICUT (2)	OT	la .	Enfeld Coop (Enfeld UC)
37	Jack Griffin	OT S	Jr. • Jr.	Enfield, Conn. (Enfield HS) Lisbon, Conn. (Norwich Free Academy)
30	J.J. Justice	3	· JI.	Lisbon, Conn. (Norwich Free Academy)
DEL	AWARE (1)			
		WR	Sr.	Georgetown, Del. (Sussex Central HS)
11	Drew Weatherly	¥¥IX	<u>JI.</u>	Georgetown, Dei: (Sussex Central H3)
	RIDA (9)			
33	Josh Allen	TB	Sr.	Tampa, Fla. (Eleanor Roosevelt HS (Md.)
32	Nolan Carroll	WR	Fr.	Green Cove Springs, Fla. (Clay HS)
56	Gamck Clig	OG	Jr.	Port Orange, Fla. (Spruce Creek HS)
52	Chris Clinton	LB	Fr.	Lakeland, Fla (Evangel Christian HS/Fork Union Milit
7	J.P Humber	TB	Sr.	Lakeland, Fla. (George Jenkins HS)
50	Jermaine Lemons	LEO	Jr.	Tampa, Fla. (Thomas Jefferson HS)
35	Terrell Skinner	WR	Fr.	St. Petersburg, Fla. (Boca Ciega HS)
27	Taji Thomton	CB	Fr.	Homestead, Fla. (South Dade HS)
59	Donnie Woods	OG	Jr.	Dade City, Fla. (Thomas Jefferson HS)
GEO	RGIA (4)			
32	Tim Cesa	FB	Jr.	Kennesaw, Ga. (Hamison HS)
39	Obi Egekeze	PK	So	Augusta, Ga. (Westside HS)
93	Barrod Heggs	LEO	Fr.	Garden City, Ga. (Groves HS)
70	Stephon Heyer	OT	Sr.	Lawrenceville, Ga. (Brookwood HS)
-				
LOU	ISIANA (1)			
	Alex Schultz	LB	Fr.	Gretna, La. (DeLaSalle HS/Towson)
- 1-1				
MAR	RYLAND (42)			
0	David Akatu	TB	Fr.	Rockville, Md. (Bethesda-Chevy Chase HS)
(d) 9	Chima Amadi	FS	Jr.	Riverdale, Md. (Laurel HS)
2	Kevin Barnes	CB	So	Glen Bumie, Md. (Old Mill HS)
37 (d)	Jared Baum	DB	Fr.	Bel Air, Md. (Archbishop Curley HS)
95	Conrad Bolston	DT	Sr.	Burtonsville, Md. (St. John's College HS)
7	Scott Burley	OT	Jr.	Baltimore, Md. (Woodlawn HS)
55	Trey Covington	LEO	So	Bowie, Md. (Eleanor Roosevelt HS)
	Drew Gloster	TE	Fr.	Gennantown, Md. (Good Counsel HS)
36	Drew Gloster Brian Dickerson	TE LB	Fr. So	Germantown, Md. (Good Counsel HS) Bethesda. Md. (Walt Whitman HS)
36 12 (d)		LB	So	Bethesda, Md. (Walt Whitman HS)
36 42 (d) 22 (d)	Brian Dickerson Dan Ennis	LB PK	So Sr.	Bethesda, Md. (Walt Whitman HS) Sykesville, Md. (Glenelg HS)
36 12 (d) 22 (d) 18	Brian Dickerson Dan Ennis Moses Fokou	LB PK LB	So Sr. So	Bethesda, Md. (Walt Whitman HS) Sykesville, Md. (Glenelg HS) Rockville, Md. (The Bullis School/Frostburg State)
36 12 (d) 22 (d) 18 78	Brian Dickerson Dan Ennis Moses Fokou Jared Gaither	LB PK LB OT	So Sr. So So	Bethesda, Md. (Walt Whitman HS) Sykesville, Md. (Gleneig HS) Rockville, Md. (The Bullis School/Frostburg State) White Plains, Md. (Roosevelt HS/Hargrave Mil.)
36 12 (d) 22 (d) 18 78 56	Brian Dickerson Dan Ennis Moses Fokou Jared Gaither Deege Galt	LB PK LB OT DE	So Sr. So So Fr.	Bethesda, Md. (Walt Whitman HS) Sykesville, Md. (Gleneig HS) Rockville, Md. (The Bullis School/Frostburg State) White Plains, Md. (Roosevelt HS/Hargrave Mil.) Silver Spring, Md. (Good Counsel HS)
36 42 (d) 22 (d) 48 78 56 45	Brian Dickerson Dan Ennis Moses Fokou Jared Gaither Deege Galt Tommy Galt	LB PK LB OT DE TE	So Sr. So So Fr. Fr.	Bethesda, Md. (Walt Whitman HS) Sykesville, Md. (Glenelg HS) Rockville, Md. (The Bullis School/Frostburg State) White Plains, Md. (Roosevelt HS/Hargrave Mil.) Silver Spring, Md. (Good Counsel HS) Silver Spring, Md. (Good Counsel HS)
36 42 (d) 22 (d) 48 78 56 45 39 (d)	Brian Dickerson Dan Ennis Moses Fokou Jared Gaither Deege Galt Tommy Galt Matt Goldberg	LB PK LB OT DE TE WR	So Sr. So Fr. Fr. So	Bethesda, Md. (Walt Whitman HS) Sykesville, Md. (Glenelg HS) Rockville, Md. (The Bullis School/Frostburg State) White Plains, Md. (Roosevelt HS/Hargrave Mil.) Silver Spring, Md. (Good Counsel HS) Silver Spring, Md. (Good Counsel HS) Baltimore, Md. (Mount St. Joseph HS)
36 42 (d) 22 (d) 48 78 56 45 39 (d) 15	Brian Dickerson Dan Ennis Moses Fokou Jared Gaither Deege Galt Tormry Galt Matt Goldberg Jason Goode	LB PK LB OT DE TE WR TE	So Sr. So So Fr. Fr. So Jr.	Bethesda, Md. (Walt Whitman HS) Sykesville, Md. (Gleneig HS) Rockville, Md. (The Bullis School/Frostburg State) White Plains, Md. (Roosevelt HS/Hargrave Mil.) Silver Spring, Md. (Good Counsel HS) Silver Spring, Md. (Good Counsel HS) Baltimore, Md. (Mount St. Joseph HS) Baltimore, Md. (Woodlawn HS)
36 42 (d) 22 (d) 48 78 56 45 39 (d) 15 20	Brian Dickerson Dan Ennis Moses Fokou Jared Gaither Deege Galt Tormmy Galt Matt Goldberg Jason Goode Morgan Green	LB PK LB OT DE TE WR TE TB	So Sr. So Fr. Fr. So Jr. Fr.	Bethesda, Md. (Walt Whitman HS) Sykesville, Md. (Gleneig HS) Rockville, Md. (The Bullis School/Frostburg State) White Plains, Md. (Roosevelt HS/Hargrave Mil.) Silver Spring, Md. (Good Counsel HS) Baltimore, Md. (Mount St. Joseph HS) Baltimore, Md. (Woodlawn HS) White Plains, Md. (Lackey HS/Hargrave Milit.)
36 42 (d) 22 (d) 48 56 45 39 (d) 15 20 37	Brian Dickerson Dan Ennis Moses Fokou Jared Gaither Deege Galt Tormry Galt Matt Goldberg Jason Goode Morgan Green Kevin Gresham	LB PK LB OT DE TE WR TE TB WR	So Sr. So Fr. Fr. So Jr. Fr. So	Bethesda, Md. (Walt Whitman HS) Sykesville, Md. (Gleneig HS) Rockville, Md. (The Bullis School/Frostburg State) White Plains, Md. (Roosevelt HS/Hargrave Mil.) Silver Spring, Md. (Good Counsel HS) Baltimore, Md. (Mount St. Joseph HS) Baltimore, Md. (Woodlawn HS) White Plains, Md. (Lackey HS/Hargrave Milit.) Lothian, Md. (Riverdale Baptist HS/Cheyney Univ.)
36 42 (d) 22 (d) 18 78 56 45 39 (d) 15 20 37	Brian Dickerson Dan Ennis Moses Fokou Jared Gaither Deege Galt Tormmy Galt Matt Goldberg Jason Goode Morgan Green	LB PK LB OT DE TE WR TE TB WR LB	So Sr. So Fr. Fr. So Jr. Fr. So Jr. So So So	Bethesda, Md. (Walt Whitman HS) Sykesville, Md. (Glenelg HS) Rockville, Md. (The Bullis School/Frostburg State) White Plains, Md. (Roosevelt HS/Hargrave Mil.) Silver Spring, Md. (Good Counsel HS) Baltimore, Md. (Mount St. Joseph HS) Baltimore, Md. (Mount St. Joseph HS) Baltimore, Md. (Woodlawn HS) White Plains, Md. (Lackey HS/Hargrave Milit.) Lothian, Md. (Riverdale Baptist HS/Cheyney Univ.) Aberdeen, Md. (Aberdeen HS)
36 32 (d) 22 (d) 48 56 35 39 (d) 15 20 37 1 3	Brian Dickerson Dan Ennis Moses Fokou Jared Gaither Deege Galt Tornmy Galt Matt Goldberg Jason Goode Morgan Green Kevin Gresham Enin Henderson Damius Heyward-Bey	LB PK LB OT DE TE WR TE TB WR LB WR	So Sr. So Fr. Fr. So Jr. Fr. So So Jr. Fr. So So Fr. So Fr. So So Fr.	Bethesda, Md. (Walt Whitman HS) Sykesville, Md. (Glenelg HS) Rockville, Md. (The Bullis School/Frostburg State) White Plains, Md. (Roosevelt HS/Hargrave Mil.) Silver Spring, Md. (Good Counsel HS) Silver Spring, Md. (Good Counsel HS) Baltimore, Md. (Mount St. Joseph HS) Baltimore, Md. (Mount St. Joseph HS) Baltimore, Md. (Woodlawn HS) White Plains, Md. (Lackey HS/Hargrave Milit.) Lothian, Md. (Riverdale Baptist HS/Cheyney Univ.) Aberdeen, Md. (Aberdeen HS) Silver Spring, Md. (McDonogh School)
36 32 (d) 22 (d) 48 78 56 45 39 (d) 15 20 37 1 3 23 (d)	Brian Dickerson Dan Ennis Moses Fokou Jared Gaither Deege Gatt Tormry Galt Matt Goldberg Jason Goode Morgan Green Kevin Gresham Enn Henderson Darrius Heyward-Bey Emen Ifon	LB PK LB OT DE TE WR TE TB WR LB WR WR	So Sr. So Fr. Fr. So Jr. Fr. So So Fr. So So So Fr. So So	Bethesda, Md. (Walt Whitman HS) Sykesville, Md. (Glenelg HS) Rockville, Md. (The Bullis School/Frostburg State) White Plains, Md. (Roosevelt HS/Hargrave Mil.) Silver Spring, Md. (Good Counsel HS) Baltimore, Md. (Good Counsel HS) Baltimore, Md. (Mount St. Joseph HS) Baltimore, Md. (Woodlawn HS) White Plains, Md. (Lackey HS/Hargrave Milit.) Lothian, Md. (Riverdale Baptist HS/Cheyney Univ.) Aberdeen, Md. (Aberdeen HS) Silver Spring, Md. (McDonogh School) Laurel, Md. (Laurel HS)
36 32 (d) 22 (d) 18 78 56 15 39 (d) 15 20 37 1 3 23 (d) 90	Brian Dickerson Dan Ennis Moses Fokou Jared Gaither Deege Galt Tormry Galt Matt Goldberg Jason Goode Morgan Green Kevin Gresham Erin Henderson Damius Heyward-Bey Emen Ifon Travis Ivey	LB PK LB OT DE TE WR TE TB WR LB WR WR DT	So Sr. So So Fr. So Jr. So So Fr.	Bethesda, Md. (Walt Whitman HS) Sykesville, Md. (Gleneig HS) Rockville, Md. (The Bullis School/Frostburg State) White Plains, Md. (Roosevelt HS/Hargrave Mil.) Silver Spring, Md. (Good Counsel HS) Baltimore, Md. (Good Counsel HS) Baltimore, Md. (Mount St. Joseph HS) Baltimore, Md. (Mount St. Joseph HS) Baltimore, Md. (Lackey HS/Hargrave Milit.) Lothian, Md. (Ruerdale Baptist HS/Cheyney Univ.) Aberdeen, Md. (Aberdeen HS) Silver Spring, Md. (McDonogh School) Laurel, Md. (Laurel HS) Riverdale, Md. (Riverdale Baptist HS)
36 32 (d) 32 (d) 48 78 56 45 39 (d) 15 20 37 1 3 23 (d) 37 37	Brian Dickerson Dan Ennis Moses Fokou Jared Gaither Deege Galt Tormmy Galt Matt Goldberg Jason Goode Morgan Green Kevin Gresham Erin Henderson Damus Heyward-Bey Emen Ifon Travis Ivey Brandon Jackson-Mills	LB PK LB OT DE TE WR TE TB WR LB WR WR DT CB	So Sr. So Fr. Fr. Jr. Fr. So So Fr. So So Fr.	Bethesda, Md. (Walt Whitman HS) Sykesville, Md. (Gleneig HS) Rockville, Md. (The Bullis School/Frostburg State) White Plains, Md. (Roosevelt HS/Hargrave Mil.) Silver Spring, Md. (Good Counsel HS) Baltimore, Md. (Good Counsel HS) Baltimore, Md. (Moodlawn HS) White Plains, Md. (Lackey HS/Hargrave Milit.) Lothian, Md. (Riverdale Baptist HS/Cheyney Univ.) Aberdeen, Md. (Aberdeen HS) Silver Spring, Md. (McDonogh School) Laurel, Md. (Lacved HS) Riverdale, Md. (Riverdale Baptist HS) Germantown, Md. (Northwest HS)
36 42 (d) 22 (d) 18 78 56 55 59 9 (d) 15 5 20 37 1 3 23 (d) 90 37 35	Brian Dickerson Dan Ennis Moses Fokou Jared Gaither Deege Galt Tommy Galt Matt Goldberg Jason Goode Morgan Green Kevin Gresham Erin Henderson Damus Heyward-Bey Ermen Ifon Travis Ivey Brandon Jackson-Mills Wesley Jefferson	LB PK LB OT DE TE WR TE TB WR LB WR WR DT CB LB	So Sr. So Fr. Fr. So Jr. Fr. So So Fr. So Fr. So Fr. So Fr. So Fr. So Fr. Jr. Fr. Jr.	Bethesda, Md. (Walt Whitman HS) Sykesville, Md. (Glenelg HS) Rockville, Md. (The Bullis School/Frostburg State) White Plains, Md. (Roosevelt HS/Hargrave Mil.) Silver Spring, Md. (Good Counsel HS) Baltimore, Md. (Mount St. Joseph HS) Baltimore, Md. (Mount St. Joseph HS) Baltimore, Md. (Mount St. Joseph HS) Baltimore, Md. (Lackey HS/Hargrave Milit.) Lothian, Md. (Riverdale Baptist HS/Cheyney Univ.) Aberdeen, Md. (Aberdeen HS) Silver Spring, Md. (McDonogh School) Laurel, Md. (Riverdale Baptist HS) Riverdale, Md. (Riverdale Baptist HS) Germantown, Md. (Northwest HS) Clinton, Md. (Gwynn Park HS)
36 42 (d) 22 (d) 87 87 87 88 66 55 53 99 (d) 55 520 33 77 1 33 23 (d) 90 35 57 77	Brian Dickerson Dan Ennis Moses Fokou Jared Gaither Deege Galt Tormmy Galt Matt Goldberg Jason Goode Morgan Green Kevin Gresham Erin Henderson Damus Heyward-Bey Emen Ifon Travis Ivey Brandon Jackson-Mills	LB PK LB OT TE TE TB WR LB WR UB WR UB WR CB CB	So Sr. So Fr. Fr. So Jr. Fr. So So Fr. So Fr. So Fr. So Fr. So Fr. Jr. Fr. Jr. Fr. Jr. Fr.	Bethesda, Md. (Walt Whitman HS) Sykesville, Md. (Glenelg HS) Rockville, Md. (The Bullis School/Frostburg State) White Plains, Md. (Roosevelt HS/Hargrave Mil.) Silver Spring, Md. (Good Counsel HS) Silver Spring, Md. (Good Counsel HS) Baltimore, Md. (Mount St. Joseph HS) Baltimore, Md. (Woodlawn HS) White Plains, Md. (Lackey HS/Hargrave Milit.) Lothian, Md. (Riverdale Baptist HS/Cheyney Univ.) Aberdeen, Md. (McDonogh School) Laurel, Md. (Riverdale Baptist HS) Riverdale, Md. (Riverdale Baptist HS) Germantown, Md. (Northwest HS) Clinton, Md. (Gwynn Park HS) Baltimore, Md. (Baltimore Polytechnic Inst.)
36 42 (d) 42 (d) 42 (d) 48 88 88 88 86 55 55 55 520 55 520 77 1 33 37 1 33 37 1 33 37 1 33 37 1 33 37 1 35 55 1 37 1 37 1 37 1 23 (d) 37 23 (d) 37 25 27 27 27 27 27 27 27 27 27 27	Brian Dickerson Dan Ennis Moses Fokou Jared Gaither Deege Galt Tormry Galt Matt Goldberg Jason Goode Morgan Green Kevin Gresham Erin Henderson Darius Heyward-Bey Ermen Ifon Travis Ivey Brandon Jackson-Mills Wesley Jefferson Adam Kareem Keon Lattimore	LB PK LB OT TE TE TB WR LB WR LB WR UB WR CB LB CB TB	So Sr. So Fr. Fr. So Jr. Fr. So So Fr. So Fr. So Fr. So Fr. Jona So Fr. Jr. Fr. Jr. Fr. Jr. Fr. Jr. Fr. Jr.	Bethesda, Md. (Walt Whitman HS) Sykesville, Md. (Gleneig HS) Rockville, Md. (The Bullis School/Frostburg State) White Plains, Md. (Roosevelt HS/Hargrave Mil.) Silver Spring, Md. (Good Counsel HS) Silver Spring, Md. (Good Counsel HS) Baltimore, Md. (Mount St. Joseph HS) Baltimore, Md. (Woodlawn HS) White Plains, Md. (Lackey HS/Hargrave Milit.) Lothian, Md. (Riverdale Baptist HS/Cheyney Univ.) Aberdeen, Md. (Achedeen HS) Silver Spring, Md. (McDonogh School) Laurel, Md. (Riverdale Baptist HS) Germantown, Md. (Northwest HS) Clinton, Md. (Gwynn Park HS) Baltimore, Md. (Baltimore Potytechnic Inst.) Owings Mills, Md. (Mt. St. Joseph HS/Hargrave M.A.)
36 42 (d) 42 (d) 48 78 56 55 50 55 520 5 5 20 37 1 3 323 (d) 90 90 97 97 97 97 97 97 97 97 97 97	Brian Dickerson Dan Ennis Moses Fokou Jared Gaither Deege Galt Tornmy Galt Matt Goldberg Jason Goode Morgan Green Kevin Gresham Erin Henderson Damius Heyward-Bey Emen Ifon Travis Ivey Brandon Jackson-Mills Wesley Jefferson Adam Kareem	LB PK LB OT TE TE TB WR LB WR UB WR UB WR CB CB	So Sr. So Fr. Fr. So Jr. Fr. So So Fr. So Fr. So Fr. So Fr. So Fr. Jr. Fr. Jr. Fr. Jr. Fr.	Bethesda, Md. (Walt Whitman HS) Sykesville, Md. (Glenelg HS) Rockville, Md. (The Bullis School/Frostburg State) White Plains, Md. (Roosevelt HS/Hargrave Mil.) Silver Spring, Md. (Good Counsel HS) Silver Spring, Md. (Good Counsel HS) Baltimore, Md. (Mount St. Joseph HS) Baltimore, Md. (Woodlawn HS) White Plains, Md. (Lackey HS/Hargrave Milit.) Lothian, Md. (Riverdale Baptist HS/Cheyney Univ.) Aberdeen, Md. (McDonogh School) Laurel, Md. (Riverdale Baptist HS) Riverdale, Md. (Riverdale Baptist HS) Germantown, Md. (Northwest HS) Clinton, Md. (Gwynn Park HS) Baltimore, Md. (Baltimore Polytechnic Inst.)
36 42 (d) 42 (d) 48 78 56 55 55 50 55 520 55 520 53 77 1 33 55 17 721 25 (d) 53 33 55 55 55 55 55 55 55 55	Brian Dickerson Dan Ennis Moses Fokou Jared Gaither Deege Galt Tormry Galt Matt Goldberg Jason Goode Morgan Green Kevin Gresham Erin Henderson Darrius Heyward-Bey Emen Iton Travis Ivey Brandon Jackson-Mills Wesley Jefferson Adam Kareem Keon Lattimore Jaman McCollough	LB PK LB OT DE TE WR TE TB WR WR WR WR DT CB LB CB TB CB	So Sr. So Fr. Fr. So Jr. Fr. So Fr. So Fr. So Fr. So Fr. Jona Fr. Jr. Fr. Jr. Fr. Jr. Fr. Jr. Fr. Jr. Fr.	Bethesda, Md. (Walt Whitman HS) Sykesville, Md. (Glenelg HS) Rockville, Md. (The Bullis School/Frostburg State) White Plains, Md. (Roosevelt HS/Hargrave Mil.) Silver Spring, Md. (Good Counsel HS) Baltimore, Md. (Good Counsel HS) Baltimore, Md. (Mount St. Joseph HS) Baltimore, Md. (Mount St. Joseph HS) Baltimore, Md. (Ackey HS)/Hargrave Milit.) Lothian, Md. (Riverdale Baptist HS/Cheyney Univ.) Aberdeen, Md. (Aberdeen HS) Silver Spring, Md. (McDonogh School) Laurel, Md. (Riverdale Baptist HS) Germantown, Md. (Northwest HS) Clinton, Md. (Bynn Park HS) Baltimore, Md. (Bultimore Polytechnic Inst.) Owings Mills, Md. (Mt. St. Joseph HS/Hargrave M.A.) Baltimore, Md. (Randalistown HS)
36 42 (d) 42 (d) 42 (d) 48 78 88 66 55 55 55 520 55 520 53 77 1 33 33 77 21 21 25 (d) 53 58 88 88 88 88 88 88 88 89 89 8	Brian Dickerson Dan Ennis Moses Fokou Jared Gaither Deege Galt Tormry Galt Matt Goldberg Jason Goode Morgan Green Kevin Gresham Erin Henderson Darrius Heyward-Bey Emen Ifon Travis Ivey Brandon Jackson-Mills Wesley Jefferson Adam Kareem Keon Lattmore Jaman McCollough Brendan McDermond	LB PK LB OT DE TE WR TE TB WR LB WR WR DT CB LB CB CB CB LS	So Sr. So Fr. Fr. So Jr. Fr. So So Fr. So Fr. So Fr. So Fr. Jor. Fr. Jr. Fr. Jr. Fr. Jr.	Bethesda, Md. (Walt Whitman HS) Sykesville, Md. (Glenelg HS) Rockville, Md. (The Bullis School/Frostburg State) White Plains, Md. (Roosevelt HS/Hargrave Mil.) Silver Spring, Md. (Good Counsel HS) Silver Spring, Md. (Good Counsel HS) Baltimore, Md. (Mount St. Joseph HS) Baltimore, Md. (Roverdale Baptist HS) Coursel, Md. (Riverdale Baptist HS/Cheyney Univ.) Aberdeen, Md. (Aberdeen HS) Silver Spring, Md. (McDonogh School) Laurel, Md. (Alterdale Baptist HS) Germantown, Md. (Northwest HS) Clinton, Md. (Gwynn Park HS) Baltimore, Md. (Baltimore Polytechnic Inst.) Owings Mills, Md. (Mt. St. Joseph HS/Hargrave M.A.) Baltimore, Md. (Randallstown HS) Columbia, Md. (River Hill HS) Suitland, Md. (Gwynn Park HS)
36 42 (d) 42 (d) 48 78 88 66 55 55 520 53 77 21 21 25 (d) 53 58 40 (d) 40 (d)	Brian Dickerson Dan Ennis Moses Fokou Jared Gaither Deege Galt Tommy Galt Matt Goldberg Jason Goode Morgan Green Kevin Gresham Erin Henderson Damius Heyward-Bey Emen Ifon Travis Ivey Brandon Jackson-Mills Wesley Jefferson Adam Kareem Keon Lattimore Jaman McCollough Brendan McDermond Adrian Moten	LB PK LB OT DE TE TE TB WR LB WR LB WR CB CB CB CB CB CB LB	So Sr. So So Fr. So Jr. Fr. So So Fr. So Fr. So Fr. Jr.	Bethesda, Md. (Walt Whitman HS) Sykesville, Md. (Glenelg HS) Rockville, Md. (Glenelg HS) White Plains, Md. (Roosevelt HS/Hargrave Mil.) Silver Spring, Md. (Good Counsel HS) Silver Spring, Md. (Good Counsel HS) Baltimore, Md. (Mount St. Joseph HS) Baltimore, Md. (Mount St. Joseph HS) Baltimore, Md. (Mount St. Joseph HS) Baltimore, Md. (Lackey HS/Hargrave Milit.) Lothian, Md. (Lackey HS/Hargrave Milit.) Lothian, Md. (Riverdale Baptist HS/Cheyney Univ.) Aberdeen, Md. (McDonogh School) Laurel, Md. (Riverdale Baptist HS) Germantown, Md. (Northwest HS) Clinton, Md. (Baltimore Polytechnic Inst.) Owings Mills, Md. (Mt. St. Joseph HS/Hargrave M.A.) Baltimore, Md. (River HIH S) Columbia, Md. (River HIH HS) Suitland, Md. (Gwynn Park HS) Joppatowne, Md. (Joppatowne HS)
36 42 (d) 42 (d) 48 88 86 66 55 99 (d) 52 00 37 1 33 34 1 35 57 1 35 57 1 35 55 35 56 35 35 57 35 57 35 57 35 57 35 57 35 57 35 57 35 57 35 57 35 57 35 57 35 57 35 57 57 57 57 57 57 57 57 57 5	Brian Dickerson Dan Ennis Moses Fokou Jared Gaither Deege Galt Tormry Galt Matt Goldberg Jason Goode Morgan Green Kevin Gresham Erin Henderson Damus Heyward-Bey Emen Ifon Travis Ivey Brandon Jackson-Mills Wesley Jefferson Adam Kareem Keon Latimore Jamai McCollough Brendan McDermond Adnan Mcten	LB PK LB OT DE TE WR TE TB WR LB WR WR DT CB LB CB B CB B LS LB LB E E	So Sr. So So Fr. Fr. So Jr. Fr. So Fr. So Fr. Jr. Fr. So So	Bethesda, Md. (Walt Whitman HS) Sykesville, Md. (Gleneig HS) Rockville, Md. (The Bullis School/Frostburg State) White Plains, Md. (Roosevelt HS/Hargrave Mil.) Silver Spring, Md. (Good Counsel HS) Silver Spring, Md. (Good Counsel HS) Baltimore, Md. (Mount St. Joseph HS) Baltimore, Md. (Woodlawn HS) White Plains, Md. (Lackey HS/Hargrave Milit.) Lothian, Md. (Riverdale Baptist HS/Cheyney Univ.) Aberdeen, Md. (Northwest HS) Silver Spring, Md. (McDonogh School) Laurel, Md. (Riverdale Baptist HS) Germantown, Md. (Northwest HS) Clinton, Md. (Battimore Polytechnic Inst.) Owings Mills, Md. (Mt. St. Joseph HS/Hargrave M.A.) Baltimore, Md. (Bartimore Polytechnic Inst.) Owings Mills, Md. (Mt. St. Joseph HS/Hargrave M.A.) Baltimore, Md. (Bartimore Polytechnic Inst.) Owings Mills, Md. (Mt. St. Joseph HS/Hargrave M.A.) Baltimore, Md. (Gavynn Park HS) Suitland, Md. (Giver Hill HS) Suitland, Md. (Givern HS) Landover, Md. (Joppatowne HS) Landover, Md. (Eleanor Roosevelt/McDaniel College)
36 12 (d) 12 (d) 12 (d) 12 (d) 18 78 365 55 39 (d) 15 20 37 1 33 33 343 355 77 21 25 (d) 33 88 40 (d) 31 (d)	Brian Dickerson Dan Ennis Moses Fokou Jared Gaither Deege Galt Tormry Galt Matt Goldberg Jason Goode Morgan Green Kevin Gresham Erin Henderson Damius Heyward-Bey Ermen Ifon Travis Ivey Brandon Jackson-Mills Wesley Jefferson Adam Kareem Keon Lattimore Jaman McCollough Brendan McDermond Adrian Moten Jeremy Navarre Colin Nelson	LB PK LB DE TE TE TB WR TE LB LB LB CB CB CB CB CB CB CB CB CB CB CB CB CB	So Sr. So So Fr. Fr. So Jr. Fr. So So Fr. Jr. Fr. Jr. Fr. Jr. Fr. Jr. Fr. Jr. Fr. Jr. So. Jr. So. Jr. So. Jr.	Bethesda, Md. (Walt Whitman HS) Sykesville, Md. (Gleneig HS) Rockville, Md. (The Bullis School/Frostburg State) White Plains, Md. (Roosevelt HS/Hargrave Mil.) Silver Spring, Md. (Good Counsel HS) Silver Spring, Md. (Good Counsel HS) Baltimore, Md. (Mount St. Joseph HS) Baltimore, Md. (Mount St. Joseph HS) Baltimore, Md. (Woodlawn HS) White Plains, Md. (Lackey HS/Hargrave Milit.) Lothian, Md. (Riverdale Baptist HS/Cheyney Univ.) Aberdeen, Md. (Rochdeen HS) Silver Spring, Md. (McDonogh School) Laurel, Md. (Riverdale Baptist HS) Germantown, Md. (Northwest HS) Clinton, Md. (Batlimore Potytechnic Inst.) Owings Mills, Md. (Mt. St. Joseph HS/Hargrave M.A.) Baltimore, Md. (Randallstown HS) Columbia, Md. (River Hill HS) Suitland, Md. (Gwynn Park HS) Joppatowne, Md. (Joppatowne HS) Landover, Md. (Eleanor Roosevel/McDaniel College) Germantown, Md. (Northwester HS)
36 12 (d) 12 (d) 12 (d) 12 (d) 18 66 55 19 (d) 15 20 37 1 33 34 35 17 21 25 (d) 33 58 40 (d) 11 (d)	Brian Dickerson Dan Ennis Moses Fokou Jared Gaither Deege Galt Tormry Galt Matt Goldberg Jason Goode Morgan Green Kevin Gresham Erin Henderson Darius Heyward-Bey Emen Iton Travis Ivey Brandon Jackson-Mills Wesley Jefferson Adam Kareem Keon Lattmore Jaman McCollough Brendan McDermond Adnan Moten Jeremy Navarre Colin Nelson Lee Oliver	LB PK LB OT TE TE WR TE TB WR UB WR WR WR DT CB LB CB CB CB LS LB DE DB DG CG LB	S0 Sr. S0 S0 Fr. S0 Jr. Fr. S0 S0 Jr. Fr. S0 Fr. Jr. Fr. Jr. Fr. Jr. S0. Fr. Jr. S0. Fr. Jr. Fr. Jr. Fr. Jr. S0. Fr.	Bethesda, Md. (Walt Whitman HS) Sykesville, Md. (Glenelg HS) Rockville, Md. (The Bullis School/Frostburg State) White Plains, Md. (Roosevelt HS/Hargrave Mil.) Silver Spring, Md. (Good Counsel HS) Baltimore, Md. (Good Counsel HS) Baltimore, Md. (Mount St. Joseph HS) Baltimore, Md. (Woodlawn HS) White Plains, Md. (Lackey HS/Hargrave Milit.) Lothian, Md. (Riverdale Baptist HS/Cheyney Univ.) Aberdeen, Md. (Aberdeen HS) Silver Spring, Md. (McDonogh School) Laurel, Md. (Riverdale Baptist HS) Germantown, Md. (Northwest HS) Clinton, Md. (Bultimore Polytechnic Inst.) Owings Mills, Md. (Mt. St. Joseph HS/Hargrave M.A.) Baltimore, Md. (River Hill HS) Suitand, Md. (Gwynn Park HS) Suitand, Md. (Gwynn Park HS) Suitand, Md. (Guynn Park HS) Suitand, Md. (Buynn Park HS) S
36 12 12 12 12 12 15 15 15 15 16 17 17 17 17 125 133 18 40 10 131 11 11 11 11 11	Brian Dickerson Dan Ennis Moses Fokou Jared Gaither Deege Galt Tommy Galt Matt Goldberg Jason Goode Morgan Green Kevin Gresham Erin Henderson Darius Heyward-Bey Emen Ifon Travis Ivey Brandon Jackson-Mills Wesley Jefferson Adam Kareem Keon Lattimore Jaman McCollough Brendan McDermond Adrian McDer Jeremy Navarre Colin Nelson Lee Oliver Greg Powell	LB PK LB OT DE TE WR TE B WR UB UB UB CB CB CB CB CB CB CB CB CB CB CB CB CB	S0 Sr. S0 So Fr. So Jr. Fr. S0 Fr. S0 Fr. S0 Fr. S0 Fr. S0 Fr. Jr. Fr. Jr. Fr. Jr. Fr. S0. Fr.	Bethesda, Md. (Walt Whitman HS) Sykesville, Md. (Glenelg HS) Rockville, Md. (The Bullis School/Frostburg State) White Plains, Md. (Roosevelt HS/Hargrave Mil.) Silver Spring, Md. (Good Counsel HS) Baltimore, Md. (Mount St. Joseph HS) Baltimore, Md. (Mount St. Joseph HS) Baltimore, Md. (Mount St. Joseph HS) Baltimore, Md. (Roverdale Baptist HS/Cheyney Univ.) Aberdeen, Md. (Aberdeen HS) Silver Spring, Md. (McDonogh School) Laurel, Md. (Riverdale Baptist HS) Germantown, Md. (Northwest HS) Clinton, Md. (Gwynn Park HS) Baltimore, Md. (Baltimore Polytechnic Inst.) Owings Mills, Md. (Mt. St. Joseph HS/Hargrave M.A.) Baltimore, Md. (Baltimore Polytechnic Inst.) Owings Mills, Md. (Northwest HS) Columbia, Md. (River Hill HS) Suitland, Md. (Gwynn Park HS) Joppatowne, Md. (Joppatowne HS) Landover, Md. (Bearnor Roosevelt/McDaniel College) Germantown, Md. (Northwestern HS) Columbia, Md. (Mourt St. Joseph HS) Annapolis, Md. (Annapolis HS)
36 42 (d) 42 (d) 42 (d) 42 (d) 42 (d) 42 (d) 48 78 36 45 55 20 37 1 3 23 (d) 300 37 35 57 36 40 (d) 31 (d) 38 75	Brian Dickerson Dan Ennis Moses Fokou Jared Gaither Deege Galt Tormry Galt Matt Goldberg Jason Goode Morgan Green Kevin Gresham Erin Henderson Damus Heyward-Bey Emen Ifon Travis Ivey Brandon Jackson-Mills Wesley Jefferson Adam Kareem Keon Latimore Jamai McCollough Brendan McDermond Adnan Moten Jeremy Navarre Colin Nelson Lee Oliver Steve Pfister Greg Powell Dane Randolph	LB PK LB DE TE WR LB UR UR UR UR UR UR UR CB LB CB CB CB CB CB CB CB CB CB CB CB CB CB	So Sr. So So Fr. So Jr. So Fr. So Fr. So Fr. Jr. Fr. Jr. So. Jr. So. Fr. So. So.	Bethesda, Md. (Walt Whitman HS) Sykesville, Md. (Glenelg HS) Rockville, Md. (The Bullis School/Frostburg State) White Plains, Md. (Roosevelt HS/Hargrave Mil.) Silver Spring, Md. (Good Counsel HS) Silver Spring, Md. (Good Counsel HS) Baltimore, Md. (Mount St. Joseph HS) Baltimore, Md. (Woodlawn HS) White Plains, Md. (Lackey HS/Hargrave Milit.) Lothian, Md. (Riverdale Baptist HS/Cheyney Univ.) Aberdeen, Md. (Aberdeen HS) Silver Spring, Md. (McDonogh School) Laurel, Md. (Ruverlale Baptist HS) Germantown, Md. (Northwest HS) Clinton, Md. (Gwynn Park HS) Baltimore, Md. (Baltimore Polytechnic Inst.) Owings Mills, Md. (Mt. St. Joseph HS/Hargrave M.A.) Baltimore, Md. (Gavgnn Park HS) Columbia, Md. (River Hill HS) Suitland, Md. (Gwynn Park HS) Joppatowne, Md. (Joppatowne HS) Landover, Md. (Icenaro Roosevelt/McDaniel College) Germantown, Md. (Northwestern HS) Columbia, Md. (Nount St. Joseph HS) Annapolis, Md. (Mount St. Joseph HS) Annapolis, Md. (Wilde Lake HS)
36 12 12 12 12 12 12 15 36 15 20 37 22 33 343 355 17 25 36 40 31 34 35 31 31 36 37	Brian Dickerson Dan Ennis Moses Fokou Jared Gaither Deege Galt Tormry Galt Matt Goldberg Jason Goode Morgan Green Kevin Gresham Erin Henderson Damius Heyward-Bey Emen Ifon Travis Ivey Brandon Jackson-Mills Wesley Jefferson Adam Kareem Keon Latimore Jaman McCollough Brendan McDermond Adrian Moten Jeremy Navarre Colin Nelson Lee Oliver Steve Pfister Greg Powell Dane Randolph Chris Roberts	LB PK LB DE TE TE TB WR LB UR UR UR UR UR UR CB CB LB LB LB E CB CB CB CB CB CB CB CB CB CB CB CB CB	So Sr. So So Fr. So Jr. Fr. So Fr. So Fr. Jo. Fr. Jr. Fr. Jr. Fr. Jr. So. Fr. So. Fr. So. So.	Bethesda, Md. (Walt Whitman HS) Sykesville, Md. (Glenelg HS) Rockville, Md. (Glenelg HS) Rockville, Md. (The Bullis School/Frostburg State) White Plains, Md. (Roosevelt HS/Hargrave Mil.) Silver Spring, Md. (Good Counsel HS) Silver Spring, Md. (Good Counsel HS) Baltimore, Md. (Mount St. Joseph HS) Baltimore, Md. (Woodlawn HS) White Plains, Md. (Lackey HS/Hargrave Milit.) Lothian, Md. (Riverdale Baptist HS/Cheyney Univ.) Aberdeen, Md. (Northwest HS/Cheyney Univ.) Aberdeen, Md. (Northwest HS) Germantown, Md. (Northwest HS) Clinton, Md. (Gwynn Park HS) Baltimore, Md. (Baltimore Polytechnic Inst.) Owings Mills, Md. (Mt. St. Joseph HS/Hargrave M.A.) Baltimore, Md. (Baltimore Polytechnic Inst.) Owings Mills, Md. (Mt. St. Joseph HS/Hargrave M.A.) Baltimore, Md. (Borgen Park HS) Sourbain, Md. (River Hill HS) Suitland, Md. (River Hill HS) Joppatowne, Md. (Joppatowne HS) Landover, Md. (Eleanor Roosevelt/McDaniel College) Germantown, Md. (Northwestern HS) Columbia, Md. (Mount St. Joseph HS) Annapolis, Md. (Minapolis HS) Columbia, Md. (Wide Lake HS) Fallston,
36 12 12 12 12 18 36 55 20 37 1 33 33 33 33 33 33 33 33 33 33 33 33 33 33 33 33 33 33 33 340 35 36 40 31 31 31 31 31 31 32 33 34	Brian Dickerson Dan Ennis Moses Fokou Jared Gaither Deege Galt Tormmy Galt Matt Goldberg Jason Goode Morgan Green Kevin Gresham Erin Henderson Damius Heyward-Bey Ermen Ifon Travis Ivey Brandon Jackson-Mills Wesley Jefferson Adam Kareem Keon Lattimore Jaman McCollough Brendan McDermond Adrian Moter Jaremy Navarre Colin Nelson Lee Oliver Steve Pfister Greg Powell Dane Randolph Chris Roberts Bobby Sheahin	LB PK LB DE TE TE TB WR TE LB LB UR CB CB CB CB CB CB CB CB CB CB CB CB CB	So Sr. So So Fr. Fr. So Jr. Fr. So Fr. So Fr. Jr. So. Fr. So. So. So. So. So. So. So.	Bethesda, Md. (Walt Whitman HS) Sykesville, Md. (Gleneig HS) Rockville, Md. (The Bullis School/Frostburg State) White Plains, Md. (Roosevelt HS/Hargrave Mil.) Silver Spring, Md. (Good Counsel HS) Silver Spring, Md. (Good Counsel HS) Baltimore, Md. (Mount St. Joseph HS) Baltimore, Md. (Woodlawn HS) White Plains, Md. (Lackey HS/Hargrave Milit.) Lothian, Md. (Riverdale Baptist HS/Cheyney Univ.) Aberdeen, Md. (Actored HS) Silver Spring, Md. (McDonogh School) Laurel, Md. (Riverdale Baptist HS) Germantown, Md. (Northwest HS) Climton, Md. (Bardiatimore Potytechnic Inst.) Owings Mills, Md. (Mt. St. Joseph HS/Hargrave M.A.) Baltimore, Md. (Bardiatimore Potytechnic Inst.) Owings Mills, Md. (Mt. St. Joseph HS/Hargrave M.A.) Baltimore, Md. (Joppatowne HS) Landover, Md. (Gwynn Park HS) Suitand, Md. (River Hill HS) Suitand, Md. (Kount St. Joseph HS) Landover, Md. (Joppatowne HS) Landover, Md. (Ioppatowne HS) Columbia, Md. (Mount St. Joseph HS) Annapolis, Md. (Annapolis HS) Columbia, Md. (Mount St. Joseph HS) Annapolis Md. (John Carroll HS/Kings Coll
36 12 12 12 12 13 36 15 15 15 16 17 17 17 17 155 16 17 17 17 17 17 155 16 17 17 17 17 17 17 121 125 133 140 151 161 17 17 17 10 11 12 13 13	Brian Dickerson Dan Ennis Moses Fokou Jared Gaither Deege Galt Tommy Galt Matt Goldberg Jason Goode Morgan Green Kevin Gresham Enn Henderson Damius Heyward-Bey Emen Ifon Travis Ivey Brandon Jackson-Mills Wesley Jefferson Adam Kareem Keon Lattimore Jaman McCollough Brendan McDermond Adrian Moten Jeremy Navarre Colin Nelson Lee Oliver Steve Pfister Greg Powell Dane Randolph Chris Roberts Bobby Sheahin Chnstan Vamer	LB PK LB OT DE TE TE WR TE LB WR WR WR CB CB CB CB CB CB CB CB CB CB CB CB CB	So Sr. So So Fr. So So Jr. Fr. So So So Fr. Jr. So. Jr. So. So. Fr. So. So. So. So. So. So.	Bethesda, Md. (Walt Whitman HS) Sykesville, Md. (Gienelg HS) Rockville, Md. (The Bullis School/Frostburg State) White Plains, Md. (Roosevelt HS/Hargrave Mil.) Silver Spring, Md. (Good Counsel HS) Silver Spring, Md. (Good Counsel HS) Baltimore, Md. (Mount St. Joseph HS) Baltimore, Md. (Mount St. Joseph HS) Baltimore, Md. (Woodlawn HS) White Plains, Md. (Lackey HS/Hargrave Milit.) Lothian, Md. (Riverdale Baptist HS/Cheyney Univ.) Aberdeen, Md. (Achedeen HS) Silver Spring, Md. (McDonogh School) Laurel, Md. (Riverdale Baptist HS) Germantown, Md. (Northwest HS) Clinton, Md. (Bardialtimore Potytechnic Inst.) Owings Mills, Md. (Mt. St. Joseph HS/Hargrave M.A.) Baltimore, Md. (Randallstown HS) Columbia, Md. (River Hill HS) Suitand, Md. (Gwynn Park HS) Joppatowne, Md. (Joppatowne HS) Landover, Md. (Rount St. Joseph HS) Annapolis, Md. (Annapolis HS) Columbia, Md. (Wount St. Joseph HS) Annapolis, Md. (Annapolis HS) Columbia, Md. (Wilde Lake HS) Falston, Md. (John Carroll HS/Kings College) Brokville, Md. (Sandallstown HS)
36 12 12 12 12 15 36 15 37 1 33 21 25 17 21 25 133 368 40 31 31 31 34 39 4 32	Brian Dickerson Dan Ennis Moses Fokou Jared Gaither Deege Galt Tormmy Galt Matt Goldberg Jason Goode Morgan Green Kevin Gresham Erin Henderson Darius Heyward-Bey Emen Ifon Travis Ivey Brandon Jackson-Mills Wesley Jefferson Adam Kareem Keon Latitmore Jaman McCollough Brendan McDermond Adrian Moten Jeremy Navarre Colin Nelson Lee Oliver Steve Pfister Greg Powell Dane Randoiph Chins Roberts Bobby Sheahin Chastan Vamer Pha Terrell Washington	LB PK LB OT DE TE WR LB WR UB WR UB UB CB CB CB CB CB CB CB CB CB CB CB CB CB	S0 Sr. S0 So Fr. So Jr. Fr. S0 So Fr. So So Fr. So Fr. Jr. Fr. Jr. Fr. Jr. Fr. So. Fr. So. So. So. So.	Bethesda, Md. (Walt Whitman HS) Sykesville, Md. (Glenelg HS) Rockville, Md. (The Bullis School/Frostburg State) White Plains, Md. (Roosevelt HS/Hargrave Mil.) Silver Spring, Md. (Good Counsel HS) Silver Spring, Md. (Good Counsel HS) Baltimore, Md. (Mount St. Joseph HS) Baltimore, Md. (Roverdale Baptist HS/Cheyney Univ.) Aberdeen, Md. (Lackey HS/Hargrave Milit.) Lothian, Md. (Riverdale Baptist HS/Cheyney Univ.) Aberdeen, Md. (Aberdeen HS) Silver Spring, Md. (McDonogh School) Laurel, Md. (Baltimore Polytechnic Inst.) Okings Mills, Md. (Mrt St. Joseph HS/Hargrave M.A.) Baltimore, Md. (Baltimore Polytechnic Inst.) Owings Mills, Md. (Morthwest HS) Columbia, Md. (Gwynn Park HS) Joppatowne, Md. (Joppatowne HS) Landover, Md. (Icerand Roosevel/McDaniel College) Germantown, Md. (Northwestem HS) Columbia, Md. (Mount St. Joseph HS) Annapolis, Md. (Annapolis HS) Columbia, Md. (Northwestem HS) Columbia, Md. (Wilde Lake HS) Fallston, Md. (Wilde Lake HS) <td< td=""></td<>
36 12 12 12 12 13 36 15 15 15 16 17 17 17 17 155 16 17 17 17 17 17 155 16 17 17 17 17 17 17 121 125 133 140 151 161 17 17 17 10 11 12 13 13	Brian Dickerson Dan Ennis Moses Fokou Jared Gaither Deege Galt Tommy Galt Matt Goldberg Jason Goode Morgan Green Kevin Gresham Enn Henderson Damius Heyward-Bey Emen Ifon Travis Ivey Brandon Jackson-Mills Wesley Jefferson Adam Kareem Keon Lattimore Jaman McCollough Brendan McDermond Adrian Moten Jeremy Navarre Colin Nelson Lee Oliver Steve Pfister Greg Powell Dane Randolph Chris Roberts Bobby Sheahin Chnstan Vamer	LB PK LB OT DE TE TE WR TE LB WR WR WR CB CB CB CB CB CB CB CB CB CB CB CB CB	So Sr. So So Fr. So So Jr. Fr. So So So Fr. Jr. So. Jr. So. So. Fr. So. So. So. So. So. So.	Bethesda, Md. (Walt Whitman HS) Sykesville, Md. (Gienelg HS) Rockville, Md. (The Bullis School/Frostburg State) White Plains, Md. (Roosevelt HS/Hargrave Mil.) Silver Spring, Md. (Good Counsel HS) Silver Spring, Md. (Good Counsel HS) Baltimore, Md. (Mount St. Joseph HS) Baltimore, Md. (Mount St. Joseph HS) Baltimore, Md. (Woodlawn HS) White Plains, Md. (Lackey HS/Hargrave Milit.) Lothian, Md. (Riverdale Baptist HS/Cheyney Univ.) Aberdeen, Md. (Achedeen HS) Silver Spring, Md. (McDonogh School) Laurel, Md. (Riverdale Baptist HS) Germantown, Md. (Northwest HS) Clinton, Md. (Bardialtimore Potytechnic Inst.) Owings Mills, Md. (Mt. St. Joseph HS/Hargrave M.A.) Baltimore, Md. (Randallstown HS) Columbia, Md. (River Hill HS) Suitand, Md. (Gwynn Park HS) Joppatowne, Md. (Joppatowne HS) Landover, Md. (Rount St. Joseph HS) Annapolis, Md. (Annapolis HS) Columbia, Md. (Wount St. Joseph HS) Annapolis, Md. (Annapolis HS) Columbia, Md. (Wilde Lake HS) Falston, Md. (John Carroll HS/Kings College) Brokville, Md. (Sandallstown HS)

).	Name	Pos.	Cl.	Hometown (High School/Last School)
	SSACHUSSET			
	Jared Harrell	LEO	Fr.	Milton, Mass. (Tabor Academy) Rockville, Md. (Conzada College HS)
•	Joey Haynos	TE	Jr.	Rockville, Md. (Gonzaga College HS)
	CHIGAN (1) Adnan Cannon	WR	Fr.	Burlies Meh (Avondolo US)
.1-1		WR	Η.	Pontiac, Mich. (Avondale HS)
IEV	N HAMPSHIRE Dave Philistin	(1) LB	So.	Manchester, N H. (Manchester Central HS)
			00.	Walterester, HTT, manageresteresteresteresteresteresteresteres
IEV	N JERSEY (9) Lance Ball	TB	Jr.	Teaneck, N.J. (Teaneck HS)
7	Jeff Clement	LB	Fr.	Westville, N.J. (Deptford HS)
2	Phil Costa	С	Fr.	Moorestown, N.J. (Holy Cross HS)
3	Rick Costa	LB	So	Moorestown, N.J. (Holy Cross HS/Temple Univ.)
8	Carlos Feliciano	NT	Jr.	Elizabeth, N.J. (Elizabeth HS)
7 (d)		WR	So.	Hackensack, N.J. (Hackensack HS)
8 4	Omarr Savage	DE	Jr.	Piscataway, N.J. (Piscataway HS) Montclair, N.J. (Bergen Catholic HS)
4 9	Isaiah Williams Alex Wujciak	WR LB	So. Fr.	Montclair, N.J. (Bergen Catholic HS) West Caldwell, N.J. (Seton Hall Prep)
-		LU	<u> </u>	West Galdwell, N.J. (Seton Hair Hep)
UEV 6 (d)	N YORK (5) Chns Gronkowski	FB	Fr.	Amherst, N.Y. (Williamsville North HS)
3 3	Dan Gronkowski	TE	Fr. So	Amherst, N.Y. (Williamsville North HS) Amherst, N.Y. (Williamsville North HS)
3 i4	David Holloway	LB	So Sr.	Amnerst, N.Y. (Williamsville North HS) Stephentown, N.Y. (Albany Academy)
14 16	Adam Podlesh	P	Sr.	Pittsford, N Y. (Pittsford Sutherland HS)
16	Enic Levy	DT	Fr.	Comwall, N.Y. (Don Bosco Prep)
				Contrain, it. (por second rep)
2 (d)	RTH CAROLIN/ Chase Bullock	A (2) LB	So	Durbon N.C. (Northern HS)
12 (d) 12	Dre Moore	DT	 Jr.	Durham, N.C. (Northem HS) Charlotte, N.C. (Independence HS)
	Andrew Crummey	-	Jr.	Van Wert, Ohio (Van Wert HS)
14	Sam Hollenbach	OB	Sr.	Sellersville, Pa. (Pennndge HS)
58 (d)		OT	Jr.	Pottstown, Pa. (Pottstown HS)
6	Jeremy Ricker	OB	Fr.	Hummelstown, Pa (Bishop McDevitt HS)
	Andrew Schmitt	LS	So.	Derry, Pa. (Derry Area HS) Construction Pa. (Plymouth.)/(hitemarsh HS)
	De'Rel Scott Stephen Smalls	TB	Fr. Fr.	Conshohocken, Pa. (Plymouth-Whitemarsh HS) Lancaster, Pa. (Conestoga Valley HS)
31	Stephen Smalls	M/D	h I	Lancaster Pa (Conestoda valley no)
0 (d)	Index Staffy	WR		
		OB	So.	Leola, Pa. (Conestoga Valley HS)
6	Jaimie Thomas	OB OG		
6 501		OB OG	So. So.	Leola, Pa. (Conestoga Valley HS) Hamsburg, Pa. (Bishop McDevitt HS)
'6 SOL	Jaimie Thomas UTH CAROLINA Mack Frost	OB OG A (1)	So.	Leola, Pa. (Conestoga Valley HS)
6 SOU 1 TEN	Jaimie Thomas UTH CAROLIN/ Mack Frost	OB OG A (1)	So. So.	Leola, Pa. (Conestoga Valley HS) Hamsburg, Pa. (Bishop McDevitt HS) Columbia, S.C. (Spring Valley HS)
'6 SOU 11 FEN 22 (d)	Jaimie Thomas UTH CAROLINA Mack Frost INESSEE (1) Greg Gaston	OB OG A (1) DE	So. So.	Leola, Pa. (Conestoga Valley HS) Hamsburg, Pa. (Bishop McDevitt HS)
76 SOU 91 FEN 22 (d) VIR	Jaimie Thomas UTH CAROLINA Mack Frost INESSEE (1) Greg Gaston GINIA (6)	ов од А (1) DE РК	So. So. So Fr.	Leola, Pa. (Conestoga Valley HS) Hamsburg, Pa. (Bishop McDevitt HS) Columbia, S.C. (Spring Valley HS) Memphis, Tenn. (Chnstian Brothers HS)
76 SOU 91 FEN 22 (d) VIR 29	Jaimie Thomas UTH CAROLINA Mack Frost INESSEE (1) Greg Gaston GINIA (6) Jeff Allen	OB OG A (1) DE PK	So. So. So Fr. So	Leola, Pa. (Conestoga Valley HS) Hamsburg, Pa. (Bishop McDevitt HS) Columbia, S.C. (Spring Valley HS) Memphis, Tenn. (Chnstian Brothers HS) Woodbridge, Va. (DeMatha HS)
6 500 11 7 EN 22 (d) 29 99	Jaimie Thomas UTH CAROLIN/ Mack Frost INESSEE (1) Greg Gaston GINIA (6) Jeff Allen Rob Armstrong	ов од А (1) DE РК	So. So. So Fr.	Leola, Pa. (Conestoga Valley HS) Hamsburg, Pa. (Bishop McDevitt HS) Columbia, S.C. (Spring Valley HS) Memphis, Tenn. (Chnstian Brothers HS)
76 SOU TEN 22 (d) VIR 29 99 25 (d)	Jaimie Thomas UTH CAROLIN/ Mack Frost INESSEE (1) Greg Gaston GINIA (6) Jeff Allen Rob Armstrong	OB OG A (1) DE PK S DT	So. So. So Fr. So Jr.	Leola, Pa. (Conestoga Valley HS) Hamsburg, Pa. (Bishop McDevitt HS) Columbia, S.C. (Spring Valley HS) Memphis, Tenn. (Chnstian Brothers HS) Woodbridge, Va. (DeMatha HS) Arlington, Va. (Washington Lee HS/Fork Union Military
76 SOU 7EN 22 (d) 29 99 25 (d) 5	Jaimie Thomas UTH CAROLIN/ Mack Frost INESSEE (1) Greg Gaston GINIA (6) Jeff Allen Rob Armstrong Kyle Fraser	OB OG A (1) DE PK S DT FB	So. So. So Fr. So Jr. Fr.	Leola, Pa. (Conestoga Valley HS) Hamsburg, Pa. (Bishop McDevitt HS) Columbia, S.C. (Spring Valley HS) Memphis, Tenn. (Chnstian Brothers HS) Woodbridge, Va. (DeMatha HS) Arlington, Va. (Washington Lee HS/Fork Union Military Hemdon, Va. (Langley HS)
6 SOU 11 FEN 22 (d) VIR 29 99 25 (d) 5	Jaimie Thomas UTH CAROLINA Mack Frost INESSEE (1) Greg Gaston GINIA (6) Jeff Allen Rob Armstrong Kyle Fraser Isaiah Gardner Richard Taylor	OB OG A (1) DE PK S DT FB CB	So. So. Fr. So Jr. Fr. Jr.	Leola, Pa. (Conestoga Valley HS) Hamsburg, Pa. (Bishop McDevitt HS) Columbia, S.C. (Spring Valley HS) Memphis, Tenn. (Chnstian Brothers HS) Woodbridge, Va. (DeMatha HS) Arlington, Va. (Washington Lee HS/Fork Union Military Hemdon, Va. (Langley HS) Virginia Beach, Va. (Salem HS/Notre Dame)
6 SOU 11 FEN 22 (d) VIR 29 99 99 99 99 95 (d) 5 9	Jaimie Thomas UTH CAROLINA Mack Frost INESSEE (1) Greg Gaston GINIA (6) Jeff Allen Rob Armstrong Kyle Fraser Isaiah Gardner Richard Taylor Bnan Whitmore	OB OG DE PK S DT FB CB CB CB LEO	So. So. So Fr. So Jr. Fr. Jr. So.	Leola, Pa. (Conestoga Valley HS) Hamsburg, Pa. (Bishop McDevitt HS) Columbia, S.C. (Spring Valley HS) Memphis, Tenn. (Christian Brothers HS) Woodbridge, Va. (DeMatha HS) Arlington, Va. (DeMatha HS) Arlington, Va. (Washington Lee HS/Fork Union Military Hemdon, Va. (Langley HS) Virginia Beach, Va. (Salem HS/Notre Dame) Centreville, Va. (Centreville HS)
76 SOU TEN 22 (d) VIR 29 99 99 99 99 99 95 (d) 5 9 9 11 (d) 8 8 8 8 8 8 8 8 8 8 8 8 8 8 8 8 8 8 8	Jaimie Thomas UTH CAROLINA Mack Frost INESSEE (1) Greg Gaston GINIA (6) Jeff Allen Rob Armstrong Kyle Fraser Isaiah Gardner Richard Taylor	OB OG DE PK S DT FB CB CB CB LEO	So. So. So Fr. So Jr. Fr. Jr. So.	Leola, Pa. (Conestoga Valley HS) Hamsburg, Pa. (Bishop McDevitt HS) Columbia, S.C. (Spring Valley HS) Memphis, Tenn. (Christian Brothers HS) Woodbridge, Va. (DeMatha HS) Arlington, Va. (DeMatha HS) Arlington, Va. (Washington Lee HS/Fork Union Military Hemdon, Va. (Langley HS) Virginia Beach, Va. (Salem HS/Notre Dame) Centreville, Va. (Centreville HS)
6 SOU TEN 22 (d) VIR 29 99 99 95 (d) 5 9 11 (d) 33	Jaime Thomas UTH CAROLIN/ Mack Frost INESSEE (1) Greg Gaston GINIA (6) Jeff Allen Rob Armstrong Kyle Fraser Isaiah Gardner Richard Taylor Bnan Whitmore SHINGTON D.(OB OG A (1) DE PK S DT FB CB CB CB LEO C. (3)	So. So. Fr. So Jr. Fr. Jr. So. Fr.	Leola, Pa. (Conestoga Valley HS) Hamsburg, Pa. (Bishop McDevitt HS) Columbia, S.C. (Spring Valley HS) Memphis, Tenn. (Chnstian Brothers HS) Woodbridge, Va. (DeMatha HS) Arlington, Va. (Washington Lee HS/Fork Union Military Hemdon, Va. (Langley HS) Virginia Beach, Va. (Salem HS/Notre Dame) Centreville, Va. (Centreville HS) Chesapeake, Va. (Oscar F. Smith HS)
76 SOU TEN 22 (d) VIR 29 99 99 955 (d) 5 9 9 161 (d) 8 33 60	Jaimie Thomas JTH CAROLIN/ Mack Frost INESSEE (1) Greg Gaston GINIA (6) Jeff Allen Rob Armstrong Kyle Fraser Isaiah Gardner Richard Taylor Brian Whitmore SHINGTON D.4 Emani Lee-Odai	OB OG A (1) DE PK S DT FB CB CB LEO C. (3) WR	So. So. Fr. So Jr. Fr. Jr. So. Fr. Fr.	Leola, Pa. (Conestoga Valley HS) Hamsburg, Pa. (Bishop McDevitt HS) Columbia, S.C. (Spring Valley HS) Memphis, Tenn. (Chnstian Brothers HS) Woodbridge, Va. (DeMatha HS) Arlington, Va. (Washington Lee HS/Fork Union Military Hemdon, Va. (Langtey HS) Virginia Beach, Va. (Salem HS/Notre Dame) Centreville, Va. (Centreville HS) Chesapeake, Va. (Oscar F. Smith HS) Washington, D.C. (Anacostia HS)
391 TEN 22 (d) VIR 229 99 25 (d) 5 3 51 (d) WAS 333 60 12 (d)	Jaime Thomas UTH CAROLINA Mack Frost INESSEE (1) Greg Gaston GINIA (6) Jeff Allen Rob Armstrong Kyle Fraser Isaiah Gardner Richard Taylor Brian Whitmore SHINGTON D.(Emani Lee-Odai Edwin Williams Marcus Wimbush	OB OG A (1) DE PK S DT FB CB CB CB CB CB CB CB CB CB CB CB CB CB	So. So. So Fr. So Jr. Fr. Jr. Fr. So. Fr. So. Fr. So.	Leola, Pa. (Conestoga Valley HS) Hamsburg, Pa. (Bishop McDevitt HS) Columbia, S.C. (Spring Valley HS) Memphis, Tenn. (Christian Brothers HS) Woodbridge, Va. (DeMatha HS) Artington, Va. (Washington Lee HS/Fork Union Military Hemdon, Va. (Langtey HS) Virginia Beach, Va. (Salem HS/Notre Dame) Centreville, Va. (Centreville HS) Chesapeake, Va. (Oscar F. Smith HS) Washington, D.C. (Anacostia HS) Washington, D.C. (DeMatha HS)
76 SOU TEN 22 (d) VIR 29 99 25 (d) 5 3 3 11 (d) WAS 33 60 22 (d) 2 (d)	Jaimie Thomas UTH CAROLINA Mack Frost INESSEE (1) Greg Gaston GINIA (6) Jeff Allen Rob Armstrong Kyle Fraser Isaiah Gardner Richard Taylor Brian Whitmore SHINGTON D.4 Emani Lee-Odai Edwin Williams	OB OG A (1) DE PK S DT FB CB CB CB CB CB CB CB CB CB CB CB CB CB	So. So. So Fr. So Jr. Fr. Jr. Fr. So. Fr. So. Fr. So.	Leola, Pa. (Conestoga Valley HS) Hamsburg, Pa. (Bishop McDevitt HS) Columbia, S.C. (Spring Valley HS) Memphis, Tenn. (Chnstian Brothers HS) Woodbridge, Va. (DeMatha HS) Artington, Va. (Washington Lee HS/Fork Union Military Hemdon, Va. (Langtey HS) Virginia Beach, Va. (Salem HS/Notre Dame) Centreville, Va. (Centreville HS) Chesapeake, Va. (Occar F. Smith HS) Washington, D.C. (Anacostia HS) Washington, D.C. (DeMatha HS)

MARYLAND FOOTBALI

PERSONNEL BREAKDOWN

A Terry 1

)ffense (21)

Sam Hollenbach
Lance Ball, J.P. Humber, Keon Lattimore
Tim Cesa
Danny Oquendo, Greg Powell, Drew
Weatherly, Isaiah Williams
Jason Goode, Joey Haynos
Scott Burley, Garrick Clig, Andrew Crummey, Jared Gaither, Jack Griffin (DL in '05), Brandon Nixon, Dane Randolph, Jaimie Thomas, Edwin Williams, Donnie Woods

)efense (20)

ne	Conrad Bolston, Carlos Feliciano, Mack Frost, Jack Gnffin, Dre Moore, Jeremy Navarre, Omarr Savage
nebacker	Trey Covington, David Holloway, Wesley Jefferson, Jermaine Lemons, Dave Philistin
∋condary	Jeff Allen, Kevin Barnes, Isaiah Gardner, J.J. Justice, Richard Taylor, Chnstian Varner, Josh Wilson, Marcus Wimbush

Specialists (5)

unter	Adam Podlesh
cker	Dan Ennis, Chris Roberts
naps	Brendan McDermond, Andrew Schmitt

ettermen Returning (46) Lettermen Lost (17)

Offense (13) Ou

Ouarterback	Joel Statham
Tailback	Mario Merrills
Fullback	Matt Deese, Ricardo Dickerson
Wide Receiver	Paschal Abiamin, Derrick Fenner, Danny Melendez, Jo Jo Walker
Tight End	Vernon Davis, Derek Miller, Brad Schell
Line	Russell Bonham, Ryan McDonald

Defense (4)

D'Qwell Jackson, William Kershaw Linebacker Secondary Milton Harris, Gerrick McPhearson

Head coach Ralph Friedgen leads the team through

"Terp Alley" prior to every Maryland home game.

Specialists (0)

Kicker Punter

Snaps

Starters Returning (16)

Offense (7)

OB	Sam Hollenbach	10/11
ТB	Lance Ball	4/4
FB	Tim Cesa	3/3
OT	Jared Gaither	8/8
OG	Andrew Crummey	11/16
OG	Donnie Woods	10/11
ОТ	Brandon Nixon	11/12

Defense (7)

DE	Jeremy Navarre	10/10
DT	Conrad Bolston	11/21
DT	Dre Moore	3/3
LB	David Holloway	11/22
LB	Trey Covington	9/9
СВ	Josh Wilson	11/15
S	Chnstian Vamer	10/10

Specialists (2)

PK	Dan Ennis	11/11
Ρ	Adam Podlesh	35/35

Starters Lost (8) Offense (4)

VIII	51135 (4)	
TE	Vernon Davis	11/17
WR	Derrick Fenner	9/19
WR	Jo Jo Walker	8/11
С	Ryan McDonald	11/11

Defense (4)

LB	D'Owell Jackson	10/34
LB	William Kershaw	10/20
CB	Gerrick McPhearson	10/16
S	Milton Harris	11/11

Specialists (0)

Note: 2005 starts/career starts in third column.

2006 Lettermen at a Glance Offense

Returning: 21 Lost: 13

Defense Returning: 20 Lost. 4

Specialists Returning: 5 Lost: 0

2006 Starters at a **Glance** Offense Returning: 7 Lost. 4

Defense Returning 7 Lost: 4

Specialists Returning: 2 Lost: 0



04



QUICK FACTS

General

Name of School	University of Maryland
City, Zip	College Park, Md. 20742
Founded	1856
Enrollment	35,392
Nickname	Terrapins, Terps
School Colors	Red, White, Black, Gold
Stadium	Byrd Stadium
Capacity (Surface)	51,500 (Natural Grass)
Affiliation	NCAA Division I-A
Conference / Division	Atlantic Coast Conference / Atlantic
President (Alma Mater, Year)	Dr. C.D. Mote, Jr. (California '51)
Athletics Director (Alma Mater, Year)	Deborah A. Yow (Elon '74)

History

First year of footbal	I	1892
All-time record		575-504-43 (.532/1,125 games)
All-time bowl/playof	f record	8-10-2
Yrs. in postseason	20 (1947-49	9-51-53-55-73-74-75-76-77-78-80-82-83-84-85-90-01-02-03)
Last postseason appearance		2003
Last postseason res	sult	def. West Virginia, 41-7 (Toyota Gator Bowl, 1/1/04)

Media Relations

Associate Director/Football Contact	Greg Creese	
Office	301-314-7065	
E-Mail	gcreese@umd.edu	
Assoc. A.D./Media Relations	Doug Dull	
SID office phone	(301) 314-7064	
Home phone	(410) 796-4449	
E-Mail	ddull@umd.edu	
Press Box Phone	301-405-7810	
SID Mailing Address	2725 Comcast Center, College Park, MD 20742	
Overnight Address	2725 Comcast Center, College Park, MD 20742	
Web Site	www.umterps.com	



Coaching Staff

0		
Head Coach	Ralph Friedg	
Alma Mater, Year	Maryland (1	
Record at school (years)	41-20	
Career record (years)	sa	
Football office phone	301-314-70	
Best time to reach coach	Through Media Relations Office	
Weekly Press Conference	Tuesday, 1 p.	
	(available online at www.wmucsports.col	

ASSISTANT COACHES

AUDIOTAIL OUNDIED			
Chris Cosh (Virginia Tech '83)	Def. Coordinator/ Inside Linebackers	2nd year at Maryla	
Tim Banks (Central Michigan '94)	Secondary	4th year at Maryla	
Bryan Bossard (Delaware '89)	Wide Receivers	2nd year at Maryla	
Tom Brattan (Delaware '72)	Offensive Line	6th year at Maryla	
John Donovan (Johns Hopkins '97)	Quarterbacks	6th year at Maryla	
Ray Rychleski (Millersville '79)	Special Teams Coordinator/ Tight Ends	6th year at Marylar	
Al Seamonson (Wisconsin '82)	Outside Linebackers/ Special Teams Assistant	6th year at Marylar	
Dave Sollazzo (The Citadel '77)	Defensive Line/ Recruiting Coordinator	7th year at Marylar	
Phil Zacharias (Salem College '81)	Running Backs	1st year at Marylar	
John Paczkowski (Col. of N.J. '96)	Graduate Assistant (Defense)	3rd year at Marylar	
John Kelley (Towson '04)	Graduate Assistant (Offense)	3rd year at Marylar	

FOOTBALL STAFF

Dan Hickson	Director of Football Operations	2nd year at Marylan
Jonah Bassett (Catawba Col. '99)	Video Coordinator	3rd year at Marylar
Bryan Matson (Toson '99)	Head Football Athletic Trainer	2nd year at Marylan
Dwight Galt (Maryland '81)	Strength & Conditioning Coach	18th year at Marylan
Brian White (Juaniata '04)	Strength & Conditioning Intern	1st year at Marylan

Team Information

	5.
	3-5 (T-4th Atlantic Division
	Not ranke
	Multip
	Multip
Offense: 21	Defense: 20
Specialty: 5	Total: 46
Offense: 13	Defense: 4
Specialty: 0	Total: 17
Offense: 7	Defense: 7
Specialty: 2	Total: 16
	Specialty: 5 Offense: 13 Specialty: 0 Offense: 7

A


WE

ia.

BELIEVE

Te you

69-75 - AKATU - CESA 76-81 - CLEMENT - GARDNER 82-87 - GASTON - HUMBER 88-93 - IFON - PFISTER 94-99 - PHILISTIN - TAYLOR 100-104 - THOMAS - WOODS 105-107 - NEWCOMERS 108 - PRESEASON HONORS



TAILBACK 5-8 · 203 · FR.-HS ROCKVILLE, MD. (BETHESDA-CHEVY CHASE HS)

On Akatu: First-year walk-on who joined the Terps in spring ... competing at one of the team's deepest spots, will likely work with the scout team in '06.

High School: A three-year letterwinner at Bethesda-Chevy Chase High School in Bethesda, Md. ... a three-year varsity captain ... also lettered two years in track ... part of the Maryland 4A bronze medal 4x100 relay team ... high school coach was John Zehner.

Personal: David Akatu was bom February 15, 1988 in Lagos, Nigeria ... son of Margaret and Patrick Akatu ... brother, Bernard, was a walk-on receiver at Notre Dame from 1998-2002 ... enrolled in the College of Letters and Sciences.

JEFF ALLEN



SAFETY 6-0 • 190 • SO.-1V WOODBRIDGE, VA. (DEMATHA HS)

On Allen: Promising young safety who will get a shot at increased playing time this season ... saw significant action on special teams as a freshman ... athletic player with a nose for the ball ... solid tackler.

2005 (Freshman): Played in all 11 games, primarily on special teams (kick coverage) ... recorded eight tackles (four solo) ... (vs. *CU*) ... lone tackle came when he took out the legs of KR Duane Coleman on opening kickoff ... (vs. Navy) ... finished with one tackle in the first game of his career.


High School: A three-year letterwinner and two-year starter at DeMatha High School in Hyattsville, Md. ... a versatile athlete who played tailback, safety and returned kicks ... rushed 133 times for 1,128 yards and 15 touchdowns as a senior ... averaged 106.3 yards per game and 8.5 yards per carry ... also recorded 54 tackles and four interceptions ... rushed for 85 yards and two TDs in WCAC championship game ... ran for over 800 yards with eight touchdowns as a junior ... a consensus first team all-state pick as a defensive back ... first team All-Metro (*Washington Post*), All-WCAC and all-county ... selected to play in the Good Samaritan Bowl all-star game ... named to George Michael's Golden 11 team ... a *SuperPrep* All-American ... an All-East region selection by *PrepStar* ... team won state his last two years and was 22-1 in that time ... also lettered two years in track ... an early commitment who was also recruited by Virginia Tech ... high school coach was Bill McGregor.

Personal: Jeffrey Allen Jr. was born November 9, 1986 ... son of Jeff and Jean Allen ... father and two uncles also played football at DeMatha ... traveled over one hour each way to school every day from Woodbridge, Va...enrolled in the College of Letters and Sciences.

ALLEN'S CAREER STATISTICS

 Defense
 G-GS
 UT
 AT
 TT/Avg
 TFL
 Sacks
 Int.

 2005
 11-0
 4
 4
 8/0.7
 0.0-0
 0.0-0
 0



TAILBACK 5-11 · 215 · SR.-3V TAMPA, FLA. (ELEANOR ROOSEVELT HS [MD])

On Allen: Fifth-year back missed all of last season rehabilitating an injury suffered at the end of 2004 ... was a significant contributor in each of his first three years ... is completely recovered ... a good north-south runner with breakaway speed ... has posted 21 rushing touchdowns, a total that ties him for sixth on the school's all-time list ... averages 4.8 yards per carry for his career ... a 2004 Iron Terp who posted a 355-pound bench, 565-pound squat and 4.49 time in the 40-yard dash ... did not test in 2005 due to injury.

2004 (Junior): Played in all 11 games, starting nine ... finished the season second on the team with 533 rushing yards and a team-high tying five TDs ... also caught eight passes for 96 yards and a touchdown ... (vs. WFU) ... rushed 18 times for 74 yards and a touchdown ... went off left tackle and bounced outside for a 13-yard touchdown run in the first quarter ... left the game in the second quarter with an injured knee ... dislocated his left knee, tearing the anterior cruciate and lateral collateral ligament ... (vs. FSU) ... had a seasonhigh 121 total yards, including a career-best 98 receiving yards, and a touchdown ... took a swing pass, sidestepped a defender, then beat three Seminoles to the end zone for a 72-yard, second-half TD -- the biggest play of the season for the Terps ... the play was the team's longest from scrimmage of the season and Pontiac's nominee for National Play of the Week ... (at Duke) ... had 15 carries for 87 yards (5.8 avg.)

and a TD ... touchdown came on a five-yard rush off r tackle at the beginning of the fourth quarter ... (vs. NIU carried the ball 22 times for 102 yards and one TD ... carr the ball on all four plays of the Terps' first scoring drive of second half, finishing the drive with 24 yards and cappin with a one-yard touchdown run.

2003 (Sophomore): Played in all 13 games, starting ein ... ranked sixth in the ACC with 70.9 rushing vards game ... led Maryland with eight rushing touchdowns a 922 yards ... (at NCSU) ... averaged 6.3 yards per car finishing with 144 rushing yards on 23 attempts ... longrun of the game was 32 yards but his 28-yard scamper the sideline (on 1st-and-21 from the 11) was one of the k plays in the Terps' comeback ... run came on the Terps' fir touchdown drive ... added a 25-yard reception on a scre pass in the second quarter to gain a first down ... /vs. U ... named ACC Offensive Back of the Week ... had an incr ible performance, rushing for 257 yards on 38 carries w two touchdowns ... 257-yard day was the 11th-best in AC history and the third-best single-game rushing performan in Maryland history behind only LaMont Jordan's 306 yar against Virginia in 1999 and Bruce Perry's 276 yards Wake Forest in 2001 ... it was also the second-best rushi day in the ACC (eighth-best nationally) in 2003 ... 38 rushir attempts in the game stands as the fifth-highest total in single game in Terp history ... second touchdown came an 80-yard run in the second guarter when he bounced right tackle and outran the Virginia defenders downfield the end zone ... run was the longest of his career ... (UNC) ... had a career-long reception for 43 yards and t first career-receiving touchdown on a screen pass from Sco McBrien in the second quarter ... ran for a touchdown in the second quarter on a 5-yard play as he banged his way up th middle to the end zone ... (at EMU) ... finished with 71 yar on 18 rushing attempts and three receptions for 31 yards scored two rushing touchdowns ... second touchdown ru of the game featured a stiff-arm of the linebacker on the w to an 8-yard score ... (vs. WVU) ... gained 54 yards on 1 rushing attempts ... showed good awareness by catching pass which deflected off Jo Jo Walker for a gain of 18 yards the first quarter... scored a touchdown in the second quart ... (vs. The Citadel) ... finished with 136 yards on 11 rushin attempts ... sprinted off left tackle for a 72-yard touchdow on the first offensive play of the game ... also had a 28-ya reception that came in the second guarter after he broke tw tackles ... (at NIU) ... had 67 yards on 20 rushing attempt ... scored the Terps' first offensive touchdown of the seaso on a one-yard run in the first quarter.

2002 (Freshman): Saw action in eight games ... finished to season second on the team in rushing yards (405) and To (eight) despite missing five games ... averaged a robust 6. yards per carry ... tackled for a loss only twice on 60 carries . (at UNC) ... had six carries for 91 yards (15.6 avg.) with W touchdowns ... scored the Terps' final two TDs of the gam with a 2-yard run in the third quarter and a 60-yard jaunt i the fourth quarter ... (at Duke) ... had two cames for 16 yard. including an 11-yard TD run in the second guarter ... left th game with a sprained left wrist ... (at WVU) ... had a tear and career-high 116 yards on 16 carries, while also addin two TDs ... named ACC Rookie of the Week for his play broke through two tackles to score the second Marylan touchdown of the day, a 70-yard run in the first quarter became the first Terp freshman to run for over 100 yard since 1998 ... had first career catch for five yards ... (v.



'offord') ... posted 63 yards rushing on 14 carries ... scored o rushing touchdowns (1 and 10 yards) ... had 38 yards shing and a touchdown in the fourth quarter alone ... (vs. *MU*) ... saw the first action of his collegiate career and led e Terps in rushing with 86 yards on 10 carries ... scored his st career TD on an 8-yard run in the fourth quarter.

igh School: A three-year letterwinner and 2002 gradue of Eleanor Roosevelt High School in Greenbelt, Md. ... ghly rated running back who was named a SuperPrep Allmerican following his senior season ... rated 34th among e nation's running backs by SuperPrep ... totaled 2,999 shing yards his junior and senior seasons ... a consensus I-state selection who was named second team All-Met / The Washington Post in 2001 ... named first team allague and first team all-county ... rushed for 1,771 yards 1d 21 touchdowns on just 129 cames (13.7 average) as senior despite missing three games with a bruised knee caught nine passes for 117 yards and two touchdowns helped Roosevelt to a 12-1 record, a state Class 4A inner-up finish and a final Associated Press state ranking No. 7 ... as a junior in 2000, he rushed for 1,228 yards 1d 14 touchdowns ... had three TD catches among his x receptions ... named second team all-state and second am all-county ... an outstanding track athlete who was the 001 state Class 4A champion in the 100 meters (10.8) and e Prince George's County champion in the triple jump and ng jump as a junior ... ran on the winning 4x200 relay team the Nike New Balance Games in January of 2002, posting

a time of 1:28.62 (the 10th-fastest high school indoor mark ever, according to *Track & Field News*) ... also recruited by Georgia Tech, Pittsburgh and Georgia ... high school coach was Rick Houchens.

Personal: Joshua Allen was born June 11, 1983 ... son of Leonard Allen ... majoring in kinesiology ... relocated to Bladensburg, Md., from Tampa, Fla., after his sophomore year of high school when his father was transferred for job-related reasons.

ALLEN'S CAREER STATISTICS

Rushing	G-GS	Att.	Gain	Lost	Net	Avg.	TD	LP
2002	8-0	60	407	2	405	6.8	8	70
2003	13-8	186	957	35	922	5.0	8	80
2004	11-9	144	577	- 44	533	3.7	5	28
Career	32-17	390	1,941	81	1,860	4.8	21	80
Galeel	52-17	350	1,941	01	1,000	4.0	21	ou

Receiving	G-GS	Rec	Yds	Avg	TD	LP
2002	8-0	3	8	2.7	0	5
2003	13-8	14	220	15.7	1	43
2004	11-9	8	96	12.0	1	72
Career	32-17	25	324	13.0	2	72

AMADI



FREE SAFETY 5-11 · 203 · JR.-SQ RIVERDALE, MD. (LAUREL HS)

On Amadi: Third-year safety who walked on in 2003 ... has been a solid contributor on the defensive scout team the last few years ... an Iron Terp with the highest strength index (713) among defensive backs the last two years ... strength index is sixth-highest on the team this year ... at 203 pounds, bench presses 385.

2005 (Sophomore): Did not see game action ... named defensive scout team Player of the Week for his work in practice leading up to the Virginia Tech game.

2004 (Redshirt Freshman): Did not see game action.

2003 (Freshman): Redshirt season.

High School: A 2003 graduate and four-year letterwinner at Laurel High School in Laurel, Md. ... named team captain his senior year ... earned second place on the team in the Strongest Spartan competition ... played linebacker, running back, tight end and defensive end ... served as senior class vice president and junior class treasurer at Laurel ... high school coach was Mike Rodden.

Personal: Chimenem Amadi was bom February 3, 1985 ... son of Leticia and Clement Amadi ... nickname is pronounced "chimm-uh" ... majoring in cell biology

ROB ARMSTRONG



NOSE TACKLE 6-4 · 327 · JR.-2V ARLINGTON, VA. (WASHINGTON LEE HS/ FORK UNION MILITARY)

On Armstrong: A strong inside force who saw significant action in his first two years (23 games) before missing last year due to injury ... will work once again at nose tackle ... came back from injury in the spring and played well.

2005 (Junior): Redshirt season ... sat out the season with an injured back.

2004 (Sophomore): Saw action in all 11 games, starting two ... finished the year with 16 tackles (six solo) and 2.5 tackles for loss ... also posted three quarterback hurries ... (at Duke) ... made his first career start and recorded two tackles ... combined with D'Qwell Jackson to stop RB Justin Boyle for a short gain on Duke's second play from scrimmage ... (at WVU) ... had a career-high four tackles (three solo) and had his first career TFL ... combined with Conrad Bolston to stop Kay-Jay Harris for a one-yard loss late in the third quarter.

2003 (Freshman): Played in 12 games, seeing the field more as the season progressed ... lone game in which he did not play was the first of the year, Northern Illinois ... finished with 12 tackles (six solo) and two quarterback hurries ... (vs. UVa) ... tied a season-high with three tackles (one solo) ... also recorded the first QB hurry of his career ... had a big stop on a Wali Lundi run for no gain in the first quarter ... (at GT) ... finished with three tackles (one solo) ... vs. Duke) ... had three tackles (two solo) ... (vs. The Citadel) ... recorded the first tackle of his collegiate career ... (at FSU) ... saw his first action as a Terp.

Prep: A 2003 graduate of Fork Union Military Academy in Fork Union, Va. ... a 10-game starter ... was the team's second-leading tackler from his defensive tackle spot as he notched 55 stops ... also posted seven sacks, one interception and two fumble recoveries ... also recruited by Virginia Tech, Michigan State, Virginia and Ohio State ... prep coach was John Shuman.

High School: A 2002 graduate of Washington Lee High School in Arlington, Va. ... originally signed with Virginia out of high school ... saw action as an offensive and defensive tackle ... led team in tackles from his defensive tackle spot ... a first team All-Northern Region selection ... earned alldistrict honors as both an offensive and defensive lineman ... first team all-district all three years ... rated the No. 31 overall prospect in the state of Virginia by SuperPrep ... also competed in wrestling ... was a top five finisher in





the heavyweight division as a junior and senior ... initially signed with Virginia out of high school ... high school coach was Chad Lewis.

Personal: Robert Armstrong was born July 6, 1983, in Woodbridge, Va.... is the son of Willie and Kathy Armstrong ... a family studies major ... is one of five siblings (has three brothers and one sister).

ARMSTRONG'S CAREER STATISTICS

Defense	G-GS	ŲΤ	AT	TT/Avg	TFL	Sacks	Int.
2003	12-0	6	6	12/1.0	0.0-0	0.0-0	0
2004	11-2	6	10	16/1.5	2.5-3	0.0-0	0
2005		F	Redsh	irt season			
Career	23-2	12	16	28/1.2	2.5-3	0.0-0	0

BALL

1.4



TAILBACK 5-9 • 216 • JR.-1V TEANECK, N.J. (TEANECK HS)


On Ball: Fourth-year junior who is coming off of a breakout sophomore campaign ... finished 2005 as the starting tailback and closed the campaign with four 100-yard efforts in his last seven games ... a natural runner with good vision ... has very good feet for a player his size, can make defenders miss or go through them ... has a knack for finding holes ... also has good hands as a pass-catcher ... an Iron Terp in 2005.

2005 (Sophomore): Saw action in all 11 games, starting four ... second team All-ACC ... led the Terps and finished third in the ACC in rushing with 903 yards on 189 carries (4.8 yards per carry) ... posted four 100-yard rushing games, tied for seventh-most in a season in school history ... also recorded 18 receptions for 153 yards ... (vs. BC) ... rushed for 135 yards and a touchdown on 28 carries ... had a career-long 65-yard run down the right sideline to set up 1st-and-goal in the fourth quarter ... six-yard touchdown run put Maryland on the board 1:08 into the second guarter ... (at UNC) ... led the team with 163 rushing yards on 39 carries ... racked up 47 yards and a touchdown (on a one-yard pitch) on the Terps' opening drive ... finished the first half with 111 yards on the ground ... 39 carries was the third-most in school history and most since 1980 ... (at FSU) ... led the team in rushing with 120 yards on 21 carries (5.7 ypc) ... caught a pass out of the backfield with one hand and scampered 24 yards to the Florida States six-yard line in the second quarter, setting up the Terps' first touchdown ... first rush of the fourth quarter went 37 yards to the Florida State 22-yard line ... run was a new career-long ... (vs. VT) ... led the team in rushing with 75 yards on 15 carries (5.0 yards per carry) ... broke through a hole on the right side for an 18-yard gain in Hokie territory during the second quarter ... (at *TU*) ... finished with 54 yards and a touchdown on 11 carries (4.9 ypc) ... rushed for a five-yard touchdown in the fourth quarter, the fifth rushing score of the game for the Terps ... (vs. *UVA*) ... in his first-ever start, rushed for a career-high 163 yards and two touchdowns ... scored from 14 yards out on the first play of the fourth quarter, his first career touchdown ... later in the quarter, took a draw out of the shotgun and went in for a 35-yard score ... (vs. *Navy*) ... rushed for 39 yards on five carries ... had a 17-yard run with under five minutes to go in the game, bringing the Terps to the Navy 33 ... kept Maryland's game-winning scoring drive alive on 4th-and-8, taking a short Sam Hollenbach pass and slipping numerous Navy defenders to pick up 20 yards (career-high) and the first down ... catch-and-run was the play of the game.

2004 (Redshirt Freshman): Saw action in four game including three of the last four of the season ... rushed fo times for one yard on the season ... named scout tea Player of the Week for his work in practice leading up to the Georgia Tech game.

2003 (Freshman): Redshirt season ... named offensiv scout team Player of the Week for the Duke game.

High School: A three-year letterwinner and two-year start at Teaneck High School in Teaneck, N.J. ... rushed for 3,4C yards on 457 career carries with 39 touchdowns ... ran fr 1,473 yards on 240 carries (6.1 avg.) with 18 touchdowr as a senior ... also had 10 receptions for 180 yards in 10



a first team all-state, all-county and all-league selection a senior ... first team All-Northern New Jersey, all-league and all-county while rushing for 1,591 yards as a junior ... veraged 9.3 yards a carry and posted 20 TDs as a junior ... in the fastest 20-yard shuttle at the Northeast Nike Football amp hosted by Penn State ... team went 8-3 in 2002, lling to the eventual state champ in the second round of e playoffs ... also competed in track and baseball ... was cruited by Michigan State, Penn State, Syracuse, Virginia nd Boston College.

ersonal: Lance Ball was born June 19, 1985 ... son of brenzo and Betty Ball ... a peer leader at his high school brother, Lorenzo, Jr., was an assistant coach at his high chool ... majoring in family studies.

IALL'S CAREER STATISTICS

ushing	G.GS	Att.	Gain	Lost	Net	Avg.	TD	LP
)04	4-0	4	6	5	1	0.2	0	3
)05	11-4	189	956	53	903	4.8	6	65
areer	15-5	193	962	58	904	4.7	6	65
eceiving	G-GS	R	ec.	Yds.	Avg.		TD	Long
)04	4-0		0	0	0.0		0	
005	11-4		18	153	8.5		0	24
areer	15-4		18	153	8.5		Ð	24

BARNES



ORNERBACK -1 · 181 · SO.-1V JLEN BURNIE, MD. OLD MILL HS)

n Barnes: Third-year player who will compete for a starting bot at comerback this year ... has good speed and cover kills ... a good leaper ... needs to get stronger but is a ayer to watch ... one of five Terp defensive backs who ran sub-4.5 40-yard dash in the spring ... played very well in re latter half of spring ball this year.

005 (Redshirt Freshman): Saw action in 10 games, playing rimanily on special teams ... finished the season with four tokles, all solo, and a pass breakup ... (vs. *CU*) ... knocked own RB James Davis for first career tackle in first quarter . finished the game with a season-best two tackles (both plo) and a PBU.

004 (Freshman): Redshirt season ... named defensive cout team Player of the Week for his work leading up to the NC State and Virginia Tech games.

igh School: A three-year letterwinner and two-year starter t Old Mill High School in Millersville, Md. ... saw action at pmerback and wide receiver ... posted 62 tackles (32 solo), tree interceptions, three PBUs and a fumble recovery as a senior ... also had 17 receptions for 435 yards and three TDs in '03 as well as one rushing touchdown ... had nine interceptions and 129 tackles in his two years as a starter ... also posted 10 receptions for 222 yards and four TDs as a junior ... senior honors include Big School all-state by the Associated Press, All-Met by the *Baltimore Sun* and honorable mention All-Met by *The Washington Post* ... also a Mid-Atlantic all-region pick by *SuperPrep* ... an all-region selection by *PrepStar* ... named second team Big School all-state (AP), honorable mention All-Met (*Baltimore Sun*) and all-county as a junior ... also competed in track and basketball ... won state 4A high jump with a leap of 6-6 in his first year competing (junior) ... an early commitment who was also recruited by Virginia and Duke ... high school coach was Mike Marcus.

Personal: Kevin Barnes was born September 15, 1986 ... is the son of Debra and Kenneth Hilliard ... enrolled in the College of Letters and Sciences.

BARNES' CAREER STATISTICS


Defense	G-GS	UT	AT	TT/Avg	TFL	Sacks	int.
2005	10-0	4	0	4/0.4	0.0-0	0.0-0	0

GOMERAD BOLSTON



NOSE TACKLE 6-3 · 303 · SR.-3V BURTONSVILLE, MD. (ST. JOHN'S COLLEGE HS)

On Bolston: Fourth-year senior enters his third year as a starter and the anchor of the Terp defensive line ... strong player who has shown the ability to get upfield ... can hold the point and rush the passer with nearly equal proficiency ... an honors candidate in 2006 ... a quick first step and gets a great push ... an Iron Terp with, at 303 pounds, the second-highest strength index on the team (a measure of pound-for-pound strength).



TERRAPIN PROFILES • 73

2006 MARYLAND FOOTE

2005 (Junior): Started all 11 games at nose tackle, posting 38 tackles (17 solo) and career-highs in tackles for loss (5.5) and sacks (5.0) ... led the team in sacks and tied for third in TFLs ... led all Terp linemen in tackles ... (vs. BC) ... was in on five tackles, including his fourth sack of the season ... also forced a fumble ... (at FSU) ... registered three tackles, including one TFL ... teamed with D'Qwell Jackson for a loss of four yards on a Lorenzo Booker sweep ... (vs. UVa) ... registered three tackles, including one for a loss ... sacked QB Margues Hagans for a loss of four yards in the third guarter ... (at WFU) ... recorded three tackles ... fell on a Chris Davis fumble with 3:22 to go in the first half, setting up the Terps for 1st-and-10 at the Wake Forest 15-yard line ... (vs. WVU) ... was around the ball all game, registering a sack and forcing a fumble while making three tackles ... (vs. CU) ... finished with five tackles, including three solos .. fought through the middle of the line to sack QB Charlie Whitehurst, forcing 4th-and-long.

2004 (Sophomore): Played in all 11 games, starting 10 at defensive tackle ... finished the season with 27 tackles (nine solo) ... tied for third on the team with 2.5 sacks ... also had five TFLs, batted down a pass and posted five QB hurries ... (vs. *FSU*) ... recorded one tackle, a half-sack and a half-TFL ... contained QB Wyatt Sexton before combining with David Holloway for a five-yard sack early in the third quarter ... (vs. *NCSU*) ... finished with four tackles (one solo) and two TFLs for four yards ... (at Duke) ... recorded three tackles (two solo) and a sack ... sacked Mike Schneider for a loss of four yards on a 3rd-and-6 in the second quarter ... (at WVU) ... first career start ... had a career-high six tackles (three solo) and recorded his second career sack.

2003 (Freshman): Saw spot duty in nine games ... finished the season with seven tackles, two TFLs and one sack ... (vs. *CU*) ... recorded his first career sack in the second quarter as he powered his way to the QB for a loss of three yards ... finished with two tackles (one solo) ... (vs. *The Citadel*) ... recorded the first two tackles of his collegiate career (one solo) ... bulled through the line in the third quarter to record a tackle for a loss of two yards ... (at *FSU*) ... saw his first action as a Terp.

High School: A 2003 graduate of St. John's College High School in Washington, D.C. ... two-way starter who played both offensive tackle and defensive tackle ... as a senior in 2002, was a first team All-Met (defense) choice and first team All-WCAC selection in addition to being named all-area by the Pigskin Club of Washington, D.C. ... was named to the SuperPrep All-America team as a defensive lineman ... averaged closed to 85 snaps per game while playing both ways ... led his team in tackles and sacks and was the top player on a defense that held the opposition to an average of 14.5 ppg ... as a junior, recorded 55 tackles, 14 sacks and caused two fumbles on his way to earning all-city honors on both sides of the ball ... also was named second team All-Met by The Washington Post ... an outstanding wrestler who was 48-4 with 44 pins as a junior ... considered at least 14 scholarship offers, including Ohio State, Boston College, Florida, Tennessee and Penn State, among others ... high school coach as a senior was former Maryland offensive line coach Elliot Uzelac.

Personal: Conrad Bolston was bom January 9, 1985 ... the son of Adria and Norman Bolston ... enjoys reading science fiction ... majoring in environmental science and policy-environmental politics.

BOLSTON'S CAREER STATISTICS

Detense	6-65	U	AI	TT/Avg	TFL	Sacks	lnt.
2003	9-0	4	3	7/0.8	2.0-5	1.0-3	0
2004	11-10	9	18	27/2.5	5.0-20	2.5-16	0
2005	11-11	17	21	38/3.5	5.5-32	5.0-30	0
Career	31-21	30	42	72/2.3	12.5-57	8.5-49	0

Ghase Bullock



LINEBACKER 6-2 · 235 · SO.-SQ DURHAM, N.C. (NORTHERN HS)

On Bullock: Athletic linebacker who has improved on his size and strength and will compete for playing time at linebacker this year ... worked as a reserve at the "Mike" spot last year.

2005 (Redshirt Freshman): Played in one game ... recorded four tackles (all assisted) in reserve action against Temple.

2004 (Freshman): Redshirt season.

High School: A three-year letterwinner and two-year starter at Northern High School in Durham, N.C. ... also started the second half of his sophomore season ... posted 277 tackles in his two years as a starter ... posted 150 tackles as a senior ... finished his junior season with 16 TFLs, five sacks and an interception ... a Shrine Bowl participant who was an All-Piedmont Conference and all-area selection as a senior ... also a Mid-Atlantic all-region pick by *SuperPrep* in 2003 as well as an all-region selection by *PrepStar* ... allarea as a junior ... lettered two years in basketball and one in track ... has a personal best of 22.9 in the 200 meters ... was recruited by Virginia, South Carolina, Clemson and NC State ... high school coach was Gary Merrill.

Personal: Chase Bullock was born February 13, 1986 ... son of Sharon Bullock and Fitzgerald Teru ... majoring in criminology and criminal justice.

BULLOCK'S CAREER STATISTICS Defense G-GS UT AT TI/Avg TFL Sacks 2005 1-0 0 4 4/4.0 0.0-0 0.0-0

Int.

0

SGOTT BURLEY



OFFENSIVE TACKLE 6-5 · 326 · JR.-2V BALTIMORE, MD. (WOODLAWN SENIOR HS)

On Burley: Third-year tackle who will compete for a starting job on what has become a deep and talented offensive line ... has ideal size and good strength ... played through injury (back) in his sophomore season and should be improved – i. for no other reason but his health -- in 2006.

2005 (Sophomore): Played in the season's final eight gameafter missing the first three due to injury (back) ... was in for a total of 44 plays, allowing one sack and committing one penalty.

2004 (Freshman): Saw action in four games ... one of eigh true freshmen to play ... was in on 15 offensive plays.

High School: A four-year letterwinner and starter at Woodlawn Senior High School in Woodlawn, Md. ... spent all four years at offensive tackle while seeing action at defensive tackle as a junior and senior ... recorded 45 pancake blocks his senior season ... allowed just one sack in the last two seasons and none as a junior ... finished with six sacks as a



MARY LAND FOOTBALL

enjor in spot duty at DT ... graded out at over 90 percent on ffense as a junior ... an all-state selection by the Associated ress and the Maryland High School Football Coaches Assoation as a senior ... also first team All-Met by the Baltimore un as a senior and second team his junior season ... was I-city, all-county and all-division as a junior and senior ... SuperPrep All-American and the third-rated player overall the Mid-Atlantic region ... named to the PrepStar "Dream eam" as one of the best 150 players in the country ... rated s the 11th-best offensive tackle in the nation by SuperPrep team went 34-10 in his four years ... set the school record ith a 540-pound squat ... also lettered two years in track & eld and one each in basketball and wrestling ... county shot ut champion as a senior ... also recruited by Penn State, liami, Florida, Virginia Tech and Notre Dame ... high school oach as a senior was Leonard Hart.

ersonal: Scott Burley was bom January 2, 1986 ... son of abrina Burley ... active in a child-mentoring program as a rep called "Each One Teach One" ... enrolled in the College f Letters and Sciences.

CARROLL



NIDE RECEIVER 5-0 · 201 · FR.-RS 5REEN COVE SPRINGS, FLA. CLAY HS)

In Carroll: Second-year player who is one of a number f young receivers who will get a good look this season ... ame to Maryland after being sidelined with a leg injury his enior season in high school, but quickly showed that he is ecovered and possesses the coveted speed he possessed efore the injury ... has good hands and performed well in he spring ... could be a player to watch.

005 (Freshman): Redshirt season ... named offensive cout team Player of the Week for his work in practice leading p to the Florida State game.

ligh School: A three-year letterwinner and starter at Clay ligh School in Green Cove Springs, Fla. ... missed most of is senior year after suffering a broken leg in game two of 004 ... still named to the *Florida Times Union*'s Super 11 nd Super 24 teams ... an All-Southeast region selection by *PrepStar* ... an All-Dixie region pick by *SuperPrep* ... timed t 4.48 in the 40-yard dash at the Nike combine in Atlanta . recorded a 39-inch vertical jump ... team won district his ast two seasons... also lettered one year in soccer ... also acruited by Ole Miss, Louisville, Colorado and Indiana ... igh school coach as a senior was Jim Reape. Personal: Nolan Carroll Jr. was born January 16, 1987 ... son of Jennifer and Nolan Carroll ... enrolled in the College of Letters and Sciences... planned major is business ... father earned the rank of Senior Master Sergeant in the Air Force and mother was a Lt. Commander in the Navy ... mother is currently a Florida state representative ... aunt works for the NSA at Fort Meade.



FULLBACK 6-1 • 256 • JR.-2V KENNESAW, GA. (HARRISON HS)

On Cesa: Fourth-year player who successfully made the transition from linebacker to fullback last season ... enters 2006 as the starter ... very physical blocker who runs well ... plays with a non-stop motor ... a tandem of he and Lance Ball in the backfield had great success down the stretch in '05 ... team's backup long snapper ... posted a 425-pound bench in spring testing.

2005 (Sophomore): Played in nine games, starting four of the last five at fullback ... missed first two games with mononucleosis ... had one reception for five yards ... (vs. *BC*) ... recorded the first catch of his career, a five-yard gain ... (at UNC) ... was the prime blocker for TB Lance Ball all day, helping him reach 161 yards on the ground ... (at *FSU*) ... made first career start at fullback ... (vs. *WVU*) ... saw first action of the season ... opened up a big hole for Mario Merrills, setting up an eight-yard run in the first quarter.

2004 (Redshirt Freshman): Saw action in five games with no starts ... finished the season with 14 tackles (six solo), one tackle for loss and one forced fumble ... (at UVa) ... recorded four tackles (one solo) and had one TFL for two yards ... came flying into the backfield on a blitz to tackle a Virginia tailback for a loss of two yards on a run in the third quarter ... TFL was the first of his career ... (vs. TU) ... replaced an injured D'Qwell Jackson (elbow) at middle linebacker in the second quarter ... had a career-high seven tackles (four solo) to tie for second-most on the team ... stopped a keeper by QB Walter Washington for no gain on a 3rd-and-1 in the fourth quarter, then posted his first career forced fumble the next play (4th-and-1).

2003 (Freshman): Redshirt season ... made the travel roster as a freshman but did not play, preserving his redshirt.

High School: A four-year letterwinner and three-year starter at Harrison High School in Kennesaw, Ga. ... totaled 145 tackles (82 solo), eight TFLs, six sacks and 13 QB hurries in 2002 ... in addition, he caught 21 passes for 236 yards and two touchdowns as a tight end ... as a junior in 2001, he was




an all-region choice after totaling 49 tackles, one sack, six TFLs, two interceptions and causing a pair of fumbles for a team which went 9-3 and finished ranked No. 8 in the state ... as a sophomore, he played in the state championship game as Harrison posted a record of 12-3 and finished the year ranked No. 2 in the state ... named first team all-state (Class 5A) and to the SuperPrep all-region team following his senior season ... named to PrepStar ... ranked as the 18th-best linebacker in the nation by Tom Lemming on ESPN. com ... team posted a 12-1 record in 2002, losing its only game of the season in the third round of the state playoffs ... Harrison finished the year ranked fifth in the state ... also ran track (sprints and discus) where he recorded personal bests of 11.7 (100 meters) and 24.00 (200 meters) ... was also recruited by Boston College, Notre Dame and Vanderbilt ... high school coach was Bruce Cobleigh.

Personal: Tim Cesa was born September 15, 1984 ... son of Mary and Joe Cesa ... last name is pronounced "chase-uh" ... carried a 3.9 grade-point average in high school ... majoring in kinesiology.

CESA'S CAREER STATISTICS

Rushing	G-GS	Att. G	ain Lost	Net	Avg.	TD	LP
2004	5-0	(play	ed defense)			
2005	9-3	0	0 0	0	0.0	0	**
Career	14-3	0	0 0	0	0.0	0	**
Receiving	G-GS	Rec.	Yds.	Avg.	1	D	Long
Receiving 2004	G-GS 5-0		Yds. played defe	M_	1	D	Long
				M_	1	D	Long 5



LINEBACKER 6-2 · 231 · FR.-RS WESTVILLE, N.J. (DEPTFORD HS)

On Clement: Second-year player looking to compete for playing time behind starting "Sam" linebacker David Holloway.

2005 (Freshman): Redshirt season.

High School: A three-year letterwinner and starter at Deptford High School in Westville, N.J. ... played tight end and defensive end ... finished his senior year with 79 tackles, 18 TFLs, nine sacks, five QB hurries, nine pass breakups, two fumble recoveries and an interception ... also had 11 receptions for 189 yards and two TDs ... recorded 69 tackles, nine tackles for loss, two sacks and an interception his junior year ... a first team all-county, all-Group III, all-conference and all-South Jersey selection ... named Defensive Lineman of the Year by the Touchdown Club of Southern New Jersey ... an All-East region selection by PrepStar ... an All-Northeast region pick by SuperPrep ... first team all-county and all-group as a junior ... team was 23-1 in his final two years, winning a pair of state championships ... also lettered one year in basketball ... was also recruited by Penn State, North Carolina, Wisconsin, Minnesota, Boston College and Purdue ... high school coach was Al Orio.

Personal: Jeffrey Clement Jr. was born July 19, 1987 ... son of Mary and Jeff Clement Sr. ...majoring in criminology and criminal justice.




On Clig: Guard in his fourth year who will be competing for playing time ... a physical player whose strong suit is run blocking ... an Iron Terp with the ninth-highest strength index on the team and highest among offensive linemen for the second year in a row. 2005 (Sophomore): Played in five games, seeing action on field goal and PAT special teams units.

2004 (Redshirt Freshman): Saw playing time in two games ... was in for a combined 20 plays against Temple and Duke.

2003 (Freshman): Redshirt season ... offensive scout team Player of the Week for his work in practice in the week leading up to the Florida State game.

High School: A four-year letterwinner at Spruce Creek High School in Port Orange, Fla. ... spent time at offensive guard, offensive tackle and defensive tackle in his four years ... was the Silver Hawks' primary trap blocker ... started his senior season at right guard ... also played defensive tackle in goal-line situations, notching 27 tackles ... a second team all-state selection in 5A, the second-largest class of football in Florida ... first team All-Five Star Conference and all-district despite the fact that his team did not win a game in 2002 ... started all 10 games at offensive tackle as a junior ... rated as the fourth-best offensive line prospect in Central Florida by Orlando Sentinel analyst Bill Buchalter ... rated as the 53rd-best offensive guard in the nation by Rivals. com ... member of Spruce Creek's renowned weightlifting team (school has won 10 state titles) ... was also recruited by Florida, Tennessee, Vanderbilt and UCF ... coached by Jared Zito his senior year.

Personal: Garrick Clig was born November 26, 1984 ... son of Tom and Jayne Clig ... carried over a 3.0 cumulative grade-point average as a prep ... majoring in criminology and criminal justice.



CENTER 6-2 · 299 · FR.-RS MOORESTOWN, N.J. (HOLY CROSS HS)

On Costa: Second-year player who will get a good look at center ... performed well enough in practice to make every road trip as a true freshman, though his redshirt was preserved ... hard-nosed player who is intelligent and has good feet ... spent most of spring as the No. 1 center with Edwin Williams out due to injury.

2005 (Freshman): Redshirt season.

High School: A three-year starter and letterwinner at Holy Cross High School in Delran, N.J. ... spent all three years at left guard and did not miss a game in his career ... had almost 80 pancake blocks his senior season ... a second team all-state pick by the Associated Press ... a first team All-South New Jersey selection by the *Philadelphia Inquirer* and Courier Post ... also first team all-county ... was all-pa rochial as a junior and senior and all-county all three year ... an All-East region pick by *PrepStar* ... team finished 9his senior year, advancing to the NJSIAA non-public final ... very agile ... posted a 4.58 pro shuttle time at the Nik Training Camp, fifth-best among 71 linemen participating . personal bests in high school were a 335-pound bench an 480-pound squat ... also a three-year letterwinner in golf ... also recruited by North Carolina, Temple, Minnesota an Syracuse ... high school coach was Jerry McConnell.

Personal: Phil Costa was born July 11, 1987 ... son of Heler and Dr. Richard Costa ... brother, Rick Jr., is a linebacker who transferred to Maryland at the start of last year after spending his freshman year at Temple ... father is a former competitive bodybuilder who was Mr. New Jersey in 1980 ... an avia fisherman ... started lifting weights at age seven...majoring in criminology and criminal justice.

RIGK COSTA



LINEBACKER 6-0 · 246 · SO.-RS MOORESTOWN, N.J. (HOLY CROSS HS/TEMPLE)

On Costa: Physical, athletic linebacker who could be in the mix this year ... transferred in from Temple prior to the 2005 season ... before injuring his shoulder toward the end of '05, showed he has a non-stop motor ... missed the first half of spring, but started working his way back in at weakside linebacker as the session wore down ... set the school record in spring for linebackers with a 42-inch vertical jump.

2005 (Sophomore): Sat out the season due to NCAA transfer rules.

2004 (Freshman at Temple): Redshirt season.

High School: A three-year letterwinner at Holy Cross High School in Delran, N.J. ... played linebacker, safety and wide receiver ... posted 127 tackles and three interceptions as a senior and 77 stops as a junior ... had seven interceptions his junior year, returning three for interceptions ... eamed first team all-state honors from the Associated Press and Gannett newspapers as a senior ... first team All-South Jersey by the *Philadelphia Inquirer* in 2003 ... first team All-Parochial by the *Camden Courier Post* ... was second team all-state and all-area as a junior ... also lettered three years in basetball

 \dots first team All-South Jersey as a senior, hitting .514 with five homers and 36 stolen bases \dots high school coach was Jerry McConnell.

Personal: Richard Costa Jr. was born December 22, 1985 in Moorestown, N.J. ... son of Helen and Dr. Richard Costa ... brother, Phil, is a center in his second year with the Terps father is a former competitive bodybuilder who was Mr. ew Jersey in 1980 ... plays the piano and is a nine-handicap olfer...enrolled in the College of Letters and Sciences.



.EO j-2 • 252 • SO.-1V 30WIE, MD. ELEANOR ROOSEVELT HS)

In Covington: Third-year end who came onto the scene in 005, his first as a starter ... has worked to improve his size nd strength ... an excellent pass rusher ... has great feet nd uses his hands well ... an Iron Terp with the third-highest trength index among outside linebackers.

005 (Redshirt Freshman): Played in all 11 games, starting the final nine ... finished the season with 39 tackles (15 solo), 5 tackles for loss, 3.0 sacks and three passes batted down (at NCSU) ... registered three tackles, including one for loss ... (vs. VT) ... registered nine tackles, including three massisted ... teamed with Jeremy Navarre to stop the irginia Tech ball carrier for a loss in the first quarter ... (vs. (Va) ... finished with four tackles, including a career-high vo sacks ... sacked Marques Hagans from behind to set up rd-and-15 in the second quarter ... sacked Hagans again to et up 4th down late in the fist half ... (at WFU) ... recorded bur tackles and one pass breakup ... brought down QB en Mauk behind the line of scrimmage with :37 seconds o go in the first half for his first career sack ... named ACC tookie of the Week ... (vs. WVU) ... made first career start



at defensive end ... finished with a career-high nine tackles, including five unassisted ... (vs. Navy) ... recorded two tackles in first college game.

2004 (Freshman): Redshirt season ... defensive scout team Player of the Year ... named defensive scout team Player of the Week for his work in practice leading up to the Northern Illinois and Florida State games.

High School: A three-year letterwinner and starter at Eleanor Roosevelt High School in Greenbelt, Md. ... finished his senior season with 112 tackles, 19 sacks, three forced fumbles, two fumble recoveries, one blocked punt and two batted-down passes ...recorded 92 tackles, 13 sacks, 17 TFLs and two interceptions as a junior ... an all-state selection by the Associated Press ... first team All-Met by The Washington Post ... named to the PrepStar "Dream Team" as one of the best 150 players in the country ... a SuperPrep All-American who was rated as the fifth-best player overall in the Mid-Atlantic region ... named to George Michael's "Golden 11" team ... team posted a 12-1 record in 2003, losing its only game of the season in the 4A state semifinals ... also lettered one year in wrestling and basketball ... was recruited by Colorado, Tennessee, Virginia, Syracuse, UCLA and Boston College, among others ... high school coach was Rick Houchens.

Personal: George Covington III was born November 23, 1986 ... son of George and Deborah Covington ... majoring in kinesiology ... carried better than a 3.0 grade-point average in high school ... worked an internship his senior year with the Department of Agriculture.

COVINGTON'S CAREER STATISTICS Defense G-GS UT AT TT/Ava

Delense	0-00	01	A1	TIMAY	IL.	Jacks	
2005	11-9	15	24	39/3.5	5.5-24	3.0-14	0-0
		TV.	7				
					-		
CR	UI	Y.	ľ				



GUARD 6-5 • 301 • JR.-2V VAN WERT, OHIO (VAN WERT HS)

On Crummey: Junior lineman who enters the season as the incumbent at right guard ... can play either guard spot or center ... an intelligent, athletic lineman ... has very good feet ... has the most starts (16) of any returnee on offense ... has added 26 pounds to his frame since 2003 ... an Iron Terp for the second straight season.

2005 (Sophomore): Started all 11 games at right guard ... finished the season with the second-highest cumulative grade on the team ... on a team-high 684 total plays, he



posted 15 big blocks against just two sacks and no penalties ... (at UNC) ... had arguably his finest game of the season ... recorded a team-high five big blocks on 72 plays ... allowed no sacks ... (at FSU) ... was in on 52 plays ... missed no assignments and allowed no sacks while registering one big block ... (vs. VT) ... recorded one big block and missed just one assignment on 41 plays ... (at TU) ... had no missed assignments and did not allow a sack in 61 plays ... credited with one big block ... (vs. UVa) ... in on 78 plays and recorded two big blocks ... (at WFU) ... played the most downs of any offensive lineman, recording three big blocks ... (vs. WVU) ... played a team-high 59 plays and did not allow a sack ... (vs. Navy) ... had one big block and just two missed assignments on a team-high 74 plays.

2004 (Redshirt Freshman): Played in 10 games, starting five at right guard ... missed one game due to injury ... a second team Freshman All-American by *The Sporting News* ... had seven big blocks, allowing one sack and getting called for one penalty on 366 plays for the season ... (vs. *WFU*) ... had three "big blocks" on 25 plays ... had a key block, sealing the outside on Josh Allen's 13-yard touchdown run in the first quarter ... (vs. *TU*) ... made his first career start and saw time on 62 plays to tie for the team lead ... was not called for any penalties ... (vs. *NIU*) ... saw time at guard on six plays in his first game action as a Terp.

2003 (Freshman): Redshirt season ... named offensive scout team Player of the Week for his work in practice the week of the Northern Illinois game.

0.1

High School: A 2003 graduate of Van Wert (Ohio) High School ... a three-year starter and varsity letterman ... started at both offensive guard and defensive end as a junior and senior while serving as a starter at tackle as a sophomore

... first team all-state in Division III and Offensive Lineman of the Year in the Western Buckeye League as a senior ... also first team all-district while earning all-league honors as a guard and defensive end in 2002 ... was second team allleague as a junior ... rated as the 34th-best offensive guard in the nation by *Rivals.com* ... also wrestled and competed in track (shot put and discus) ... was also recruited by Purdue, Boston College, Wake Forest and Michigan State ... high school coach was Jeff Hood.

Personal: Andrew Crummey was born October 22, 1984 ... is the son of Janet and George Crummey ... is interested in political science and chose Maryland partially because of its close proximity to the nation's capital ... brother, Pat, was on the New York Giants' practice squad and was a former All-American at Youngstown State ... majoring in government and politics.





LINEBACKER 5-10 · 207 · SO.-SQ BETHESDA, MD (WALT WHITMAN HS)

On Dickerson: Third-year walk-on who will work with the defensive scout team ... injured his knee in the spring and his status for 2006 is uncertain.

2005 (Redshirt Freshman): Did not see game action ... defensive scout team Player of the Week for the week of practice leading up to the West Virginia game.

2004 (Freshman): Redshirt season.

High School: A 2003 graduate of Walt Whitman High School in Bethesda, Md. ... was an honorable mention All-Met his senior year (*Washington Post*) ... also named all-league and second-team all-county ... was a guard on the Viking basketball squad and a defenseman on the lacrosse team ... high school coach was Dean Swink.

Personal: Brian Dickerson was born April 22, 1986 ... enrolled in the College of Letters and Sciences ... has aspirations to become a teacher.





PLACEKICKER 6-2 · 218 · SO.-SQ AUGUSTA, GA. (WESTSIDE HS)

On Egekeze: Sophomore kicker who will compete again this season with Dan Ennis for the starting job ... injury slowed his chance at earning the spot last year ... will also compete with Chris Roberts for kickoff duties.

2005 (Redshirt Freshman): Did not see game action ... missed the first eight games after injuring his right quad covering a kickoff in a preseason scrimmage.

2004 (Freshman): Redshirt season.

High School: A three-year starter and letterwinner at Westside High School in Augusta, Ga. ... handled placekicking and punting duties in his tenure with the Patriots ... was 9-of-11 on field goals and 21-of-22 on PATs as a senior ... hit a school-record 54-yard field goal twice (once as a senior and once as a junior) ... had 27 touchbacks on 40 kicks in 2003 ... was 8-of-12 on field goals and 26-of-28 on PATs as a junior ... an all-state and all-conference selection as a junior



and senior ... an all-area pick as a sophomore and senic ... all-Dixie region by *SuperPrep* as a senior ... a *PrepSla* all-region pick as well ... also a three-year letterwinner i soccer and basketball ... also recruited by Georgia, Ohi State, Texas and Penn State ... high school coach wa Gerald Barnes.

Personal: Chukwuemeka Egekeze was born Nov. 8, 198 ... son of Uzoma Egekeze ... brother, Ndu, played on Pen State's basketball team ... other brother (Nkem) playe soccer at Mercer ... member of the National Honor Societ who carried a 3.86 GPA as a prep ... name is pronounce choo-kweh-MEH-kuh egg-uh-KAY-zuh (or just OH-bee) .. majoring in finance.



PLACEKICKER 5-10 · 158 · SR.-1V SYKESVILLE, MD. (GLENELG HS)

On Ennis: Former walk-on who had a solid year in his firs as the Terrapins' full-time placekicker ... player had neve played football before coming to Maryland and ended up ranked in the nation's top 20 in field goals last season .. hard worker who has improved both his consistency an range the last few years ... bench presses nearly twice he body weight (290 pounds).

2005 (Junior): The team's starting placekicker in all 17 games ... was 17-of-25 with a long of 45 yards in his firs. season as the Terps' kicker ... opened the season hitting his first 11 field goal attempts ... finished the season fourth in the ACC and 19th in NCAA in field goals per game with 1.55 ... (at UNC) ... made the game-winning field goal in overtime, putting the Terps up 33-30 after they started the extra session with the ball ... connected from 37 yards ou to tie the score at 10 late in the first half ... was 2-for-4 or field goals for the game ... (at FSU) ... was 2-for-2 on field goals ... nailed a 40-yard field goal to open the second half scoring ... hit from 35 yards out to put Maryland up 27-21 early in the fourth quarter ... (at TU) ... was successful from 24 yards out to put the Terps on the scoreboard in the first quarter ... had his first unsuccessful field goal attempt of the season, a 38-yard try late in the third quarter ... (vs. UVa) ... drilled 45-yard field goal in the third quarter, the longest of his career ... converted all six of his extra point attempts ... (at WFU) ... successful on all three field goal attempts ... connected from 23, 25 and 37 yards out ... (vs. Navy) ... was a perfect 3-for-3 on field goals in his first game as Maryland's placekicker ... hit from 26, 27 and 40 yards.

2004 (Sophomore): Served as the team's backup placekicker but did not see game action. **003 (Redshirt Freshman):** Played in two games ... ittempted no field goals but converted all four PATs he ittempted on the season.

002 (Freshman): Redshirt season.

tigh School: A 2002 graduate of Glenelg (Md.) High School . did not play football as a prep ... earned letters as a junior nd senior in soccer and track & field ... was his soccer eam's most valuable midfielder as a senior ... member of the state champion 4x800-meter relay team ... member of GA, the Art Club and Christian Fellowship as a prep.

Yersonal: Daniel Ennis was born on August 31, 1984 in Baltimore, Md. ... son of Danny and Rebecca Ennis ... najoring in history ... a Terp fan growing up, he lists running ut of the locker room in full uniform for the first time at Byrd Stadium as his biggest athletic thrill.

ENNIS' CAREER STATISTICS

G-GS	XP-A	FGM-FGA	Lg	Pts
2-0	4-4	0-0	-	4
0-0	0-0	0-0	-	0
11-11	23-27	17-25	45	74
13-11	27-31	17-25	45	78
	2-0 0-0 11-11	2-0 4-4 0-0 0-0 11-11 23-27	2-0 4-4 0-0 0-0 0-0 0-0 11-11 23-27 17-25	2-0 4-4 0-0 - 0-0 0-0 0-0 - 11-11 23-27 17-25 45



VOSE TACKLE 5-4 • 307 • JR.-2V ELIZABETH, N.J. (ELIZABETH HS)

On Feliciano: A consistent performer who will factor in on he defensive front as he has the last two years ... working at lose tackle behind Dre Moore and Rob Armstrong ... excels n run support ... plays with very good leverage and will get even better as he continues to improve his strength.

2005 (Sophomore): Played all 11 games, working as a backup nose tackle ... recorded 11 tackles (two solo) and batted down one pass ... (at TU) ... tied a career high with hree tackles ... (vs. CU) ... recorded three tackles.


2004 (Freshman): Played in four games ... did not record any statistics.

High School: A four-year letterwinner and three-year starter at Elizabeth High School in Elizabeth, N.J. ... posted 75 ackles, 26 TFLs and 18 sacks in the last two years at lefensive tackle ... had a career-high 10 sacks as a senior .. first team all-state by the Newark Star Ledger and third eam all-state by the Associated Press ... also an all-conference and all-county pick while eaming all-region honors from SuperPrep as a senior ... a PrepStar All-American ... ranked as the No. 11 offensive tackle in the nation by Riva/s.com ... all-county, all-conference and second team all-Group 4 as a junior ... also lettered two years in track (shot put and javelin) and basketball ... was also recruited by Ohio State, Virginia, Iowa and Michigan State ... high school coach was Jeff Wiener.

Personal: Carlos Feliciano was born May 13, 1986 ... is the son of Tony and Idalmi Feliciano ... criminology and criminal justice major.

FELICIANO'S CAREER STATISTICS

Defense	G-GS	UT	AT	TT/Avg	TFL	Sacks	int
2004	4-0	0	0	0/0.0	0.0-0	0.0-0	0-0
2005	11-0	2	9	11/1.0	0.0-0	0.0-0	0-0
Career	15-0	2	9	11/0.7	0.0-0	0.0-0	0-0



LINEBACKER 6-1 · 216 · SO.-RS ROCKVILLE, MD. (THE BULLIS SCHOOL/ FROSTBURG STATE)

On Fokou: Player who walked on before the 2005 season after playing his first two seasons at Frostburg State ... virtually came out of nowhere last year to be one of the surprise defensive scout team players and enters 2006 as the backup at "Will" linebacker ... showed great instincts and toughness in spring ball ... is the team's second-fastest outside linebacker.

2005 (Sophomore): Redshirt season ... sat out the season due to NCAA transfer rules ... was defensive scout team player of the week for his work leading up to the Virginia and Boston College games.

2004 (Freshman at FSU): Played in all 10 games, finishing second on the team in tackles with 70 total ... also posted 5.5 tackles for loss, 1.5 sacks and blocked a pair of kicks.

High School: A two-year letterwinner at The Bullis School in Potomac, Md. ... played running back and linebacker ... All-IAC and a second team All-Met pick by the Washington Post his senior year ... conference MVP his senior year as well ... also lettered two years in basketball ... high school coach was Walt King.

Personal: Moise Fokou was born August 28, 1985 in Cameroon ... son of Jean-Marie and Louise Takougre ... legal guardian was Debbie Dyson ... brother, Achille Kolla, is a defensive back on Catholic University's football team ... enrolled in the College of Letters and Sciences ... career ambition is to be an electrical engineer.

FOKOU'S CAREER STATISTICS

Defense	G-GS	UT	AT	TT/Avg	TFL	Sacks	Int.
2004 (@	FSU)10-10	34	36	70/7.0	5.5-40	1.5-11	0-0
2005		F	Redsh	irt season			
Career	10-10	34	36	70/7.0	5.5-40	1.5-11	0-0

FRASER



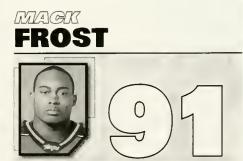
FULLBACK 6-0 · 261 · FR.-RS HERNDON, VA. (LANGLEY HS)

On Fraser: Second-year walk-on will work as a backup at fullback ... will most likely work with the offensive scout team but could play a role in goal-line situations.

2005 (Freshman): Redshirt season.

High School: A three-year letterwinner and starter at Langley High School in McLean, Va. ... led the North region in tackles as a junior with 104 ... career numbers included two interceptions, one returned for a touchdown, one blocked field goal, five forced fumbles and 800 yards rushing ... all-district as a junior ... also lettered three years in baseball ... high school coach was John Howerton.

Personal: Kyle Fraser was born November 23, 1986 ... son of Margaret and Eric Fraser ... enrolled in the College of Letters and Sciences.



DEFENSIVE END 6-5 · 257 · SO.-1V COLUMBIA, S.C. (SPRING VALLEY HS)

On Frost: Third-year player who saw playing time for the first time in his career last season ... has the ideal height but could add a few more pounds ... an athletic player with a 32-inch vertical jump.

2005 (Redshirt Freshman): Saw action in six games ... finished the season with three tackles and batted down a pass ... (at NCSU) ... posted first career pass breakup,



batting down a Marcus Stone pass ... (vs. *CU*) ... posted a season-best two tackles (both solo).

2004 (Freshman): Redshirt season ... named defensive scout team Player of the Week for his work leading up to the Georgia Tech game.

High School: A three-year letterwinner and starter at Spring Valley High School in Columbia, S.C. ... notched 45 tackles, five TFLs, three sacks, four forced fumbles and an interception as a senior despite missing the first three games with a high ankle sprain ... best season as a prep was his junior year, when he finished with 77 tackles, five sacks and 11 QB hurries ... an all-state pick by the *High School Sports Report* as well as an all-region and all-area selection as a senior ... was also all-region and all-area as a junior ... an all-South Carolina region selection who was rated as the sixth-best player overall in the state by *SuperPrep* ... a *PrepStar* All-American ... third team All-South by Fox Sports Net ... also lettered two years in basketball ... chose Maryland over Auburn, Florida, South Carolina and Virginia ... high school coach was Jimmy Noonan.

Personal: Mack Frost, Jr., was born February 13, 1986 ... son of Mack and Cynthia Frost ... enrolled in the College of Letters and Sciences ... carried better than a 3.3 grade-point average as a prep ... born in Louisiana and loves cajun food.

FROST'S CAREER STATISTICS

Defense G-GS UT AT TT/Avg TFL Sacks Int 2005 6-0 2 1 3/0.5 0.0-0 0.0-0 0-0 JANTED GAITHER



OFFENSIVE TACKLE 6-9 · 350 · SO.-1V WHITE PLAINS, MD. (E. ROOSEVELT HS/ HARGRAVE MILITARY)

On Gaither: Second-year player who looks like one of the ACC's burgeoning young stars ... had a tremendous campaign in his first at the college level, not allowing a single sack from his left tackle position ... could play right tackle this season with the return of Stephon Heyer ... ideal combination of size and athleticism ... player who is naturally very strong and has yet to reach his physical potential ... an honors candidate, despite his youth ... in the spring, set the school record for an offensive lineman with a 36-inch vertical jump.

2005 (Freshman): Saw action in all 11 games, starting the last eight ... named a third team Freshman All-American by *College Football News* and honorable mention by *The Sporting News* ... finished the season with a 1.122 grade,

second-highest on the team ... did not allow a sack in 583 offensive plays (all at left tackle) ... was whistled for just two penalties all year ... (at NCSU) ... on a day the team struggled in pass protection (6 sacks), gave up no sacks and managed two pancake blocks and no penalties in 70 offensive plays ... (vs. BC) ... was in on 83 plays ... did not allow a sack and recorded two pancake blocks ... (at UNC) ... was team's highest-rated blocker on 77 plays ... yielded no sacks and has just one missed assignment ... cleared a hole on the right side for Lance Ball for a 13-yard gain in the first quarter ... opened up a similar seam later in the quarter, setting up a 10-yard Ball pickup ... (at FSU) ... was in for all 65 plays ... did not allow any sacks and credited with a pair of big blocks ... (vs. VT) ... was team's second-highest rated lineman ... in on a team-high 64 plays ... credited with a team-high tying three big blocks ... made a big block on LB Xavier Adibi to open up a hole for Lance Ball on a 12-yard pickup where he knocked the star linebacker two yards out of bounds ... (vs. UVa) ... started and was in on a team-high 80 plays ... credited with three big blocks ... was second on the team with three pancake blocks ... allowed no sacks and was whistled for no penalties ... (at WFU) ... made first career start at left tackle ... did not allow a sack and was credited with one big block.

Prep: Attended Hargrave Military Academy in Chatham, Va. ... started every game at right tackle ... a four-star recruit by *Rivals.com* ... rated as the No. 3 prep school prospect in the nation by *Rivals.com* ... recruited out of prep school

by Penn State and Virginia Tech ... coach at Hargrave w Robert Prunty.

High School: A one-year letterwinner and starter at Elear Roosevelt High School in Greenbelt, Md. ... played bask ball for three years before going out for football for the fi time as a senior ... played defensive tackle and tight end one of the top teams in the state ... recorded 89 tackle nine sacks, and one forced fumble while batting down for passes at the line of scrimmage ... was primarily a blocki tight end, but finished the season with three receptions 93 yards and a pair of touchdowns ... earned significa postseason honors despite playing only one year ... ranki as the 36th-best defensive tackle in the nation by Rivals.cc ... an honorable mention All-Met selection by the Washingt Post ... a SuperPrep All-American and Mid-Atlantic all-regin pick ... a PrepStar honorable mention selection ... selecti to play for Maryland in the Super 44 all-star game ... fir team all-league and all-county ... team posted a 12-1 reco in 2003, losing its only game of the season in the 4A sta semifinals ... lettered four years in basketball ... was a mai D-I recruit in basketball ... had verbally committed to Sou Carolina in hoops before deciding to play football ... w also recruited in football by Florida, Georgia, Pittsburgh ai Clemson ... high school coach was Rick Houchens.

Personal: Jared Gaither was born March 11, 1936. so of Joyce Gaither and David Suggs.. enrollec in the Cilles of Letters and Sciences.



ARYLAND FOOTBAL



Terpi


EFENSIVE END 4 · 254 · FR.-RS ILVER SPRING, MD. 100D COUNSEL HS)

Galt: Second-year player who worked with the defensive out team in 2005 ... hard worker who will continue to prove with time ... could factor in on snaps.

)5 (Freshman): Redshirt season.

jh School: A three-year high school letterwinner and twoar starter at Good Counsel High School in Wheaton, Md. ... im captain who finished his senior season with 53 tackles, sacks, 15 TFLs, 10 QB hurries, two fumble recoveries, pass breakups and a blocked punt ... a second team Big hool all-state selection and All-Met pick (*Washington Post*) irst team All-WCAC ... named to George Michael's Golden team ... an All-Atlantic region selection by *PrepStar* ... a d-Atlantic all-region pick by *SuperPrep* ... helped lead ood Counsel to an 11-1 record with its first loss coming in e state title game to DeMatha ... finished No. 2 in the state er the 30-29 thriller ... lettered two years in basketball ... is also recruited by Boston College, Virginia, Army and mes Madison ... high school coach was Bob Milloy.

rsonal: Dwight Galt IV was born March 12, 1987, 16 nutes before twin brother and fellow Terp, Tommy ... n of Jan and Dwight Galt III ... father is the Maryland's ig-time director of strength and conditioning ... nickname pronounced DEEJ ... enrolled in the College of Letters d Sciences.



IGHT END -5 • 253 • FR.-RS ILVER SPRING, MD. GOOD COUNSEL HS)

n Galt: Player in his second season who has shown omise as a tight end, a position that will be tightly contested s season with the loss of Vernon Davis and Derek Miller like his brother, Deege, will also continue to work at long and short snapper ... more in the mold of Maryland's "big" or blocking tight ends.

2005 (Freshman): Redshirt season.

High School: A three-year high school letterwinner and two-year starter at Good Counsel High School in Wheaton, Md. ... team captain who finished his senior season with 71 tackles, five sacks, 11 TFLs, 11 QB hurries, three fumble recoveries, two interceptions and two pass breakups ... also had three receptions for 71 yards ... a consensus first team all-state selection ... also named second team All-Met (Washington Post) and first team All-WCAC ... a Maryland Dream Team and George Michael Golden 11 pick ... the 19th-rated player in the state of Maryland by Rivals.com ... an All-Atlantic region selection by PrepStar ... a Mid-Atlantic all-region pick by SuperPrep ... helped lead Good Counsel to an 11-1 record with its first loss coming in the state title game to DeMatha ... team finished second in the state after the 30-29 loss ... lettered two years in basketball ... was also recruited by Boston College, Virginia, Army and James Madison ... high school coach was Bob Milloy.

Personal: Tommy Galt was born March 12, 1987, 16 minutes after twin brother and fellow Terp, Deege ... son of Jan and Dwight Galt III ... father is the Terps' long-time director of strength and conditioning...enrolled in the College of Letters and Sciences.

GARDNER



CORNERBACK 5-11 · 194 · JR.-1V VIRGINIA BEACH, VA. (SALEM HS/NOTRE DAME)

On Gardner: Player in his third year at Maryland who will get a shot at the starting cornerback spot opposite Josh Wilson in 2006 ... has good speed and is a solid tackler ... transferred from Notre Dame in September of 2004 ... versatile enough to play both safety and cornerback ... played very well in the spring ... an Iron Terp last season who did missed several tests due to injury this year ... set the school record for defensive backs with a 42-inch vertical jump in the spring.

2005 (Sophomore): Saw action in 10 games, starting one ... finished the season with 15 tackles (nine solo) and two pass breakups ... (vs. UVa) ... recorded a career-high four tackles, including three solos ... (at WFU) ... broke up passes on consecutive plays in the fourth quarter to impede the Deacons' comeback attempt ... (vs. Navy) ... made first career start as a Terp, playing comerback.



2004 (Redshirt Freshman): Sat out the season in compliance of NCAA transfer rules ... worked with the Terrapins' defensive scout team.

2003 (Freshman at Notre Dame): Redshirt season.

High School: A three-year letterwinner at Salem High School in Virginia Beach, Va. ... rushed for 1,068 and 18 touchdowns in seven games, while also playing cornerback his senior year ... an all-state pick as junior when he rushed for 1,118 yards and 25 touchdowns and caught 25 passes for 313 yards and two touchdowns ... finished his career with 2,415 yards rushing and 47 touchdowns ... named a *SuperPrep* and *theislands.com* All-American ... was an *ESPN.com* top 30 running back and theislands.com top 25 back ... was listed as Virginia's top running back by *Rivals. com* ... ranked 11th on *The Sporting News*/Student Sports High School Football magazine of the East's best running backs ... an all-city and all-conference selection his junior and senior years ... team MVP and captain as a senior ... also ran track, competing in the sponts.

Personal: Isaiah Gardner was born January 16, 1985 ... son of Frances Knight and Ronald Gardner ... was a competitive gymnast from the ages of 8-12 ... major is criminology and criminal justice.

GARDNER'S CAREER STATISTICS Defense G-GS UT AT TT/Avg IFL Sacks

Detense	G-GS	UT	AT	TT/Avg	TFL	Sacks	Int
2005	10-1	9	6	15/1.5	0.0-0	0.0-0	0-0

GREG GASTON



PLACEKICKER 5-9 · 181 · FR.-RS MEMPHIS, TENN. (CHRISTIAN BROTHERS HS)

On Gaston: Walk-on kicker in much the same position Dan Ennis was years ago ... will not compete for a job this season but could work to compete in coming years.

2005 (Freshman): Redshirt season.

High School: A one-year letterwinner at Christian Brothers High School in Memphis, Tenn. ... was 6-of-9 with a long of 39 yards his senior year ... 39-yarder was a game winner ... also lettered one year in soccer ... part of the Maryland 4A bronze medal 4x100 relay team ... high school coach was Kevin Locastro.

Personal: Greg Gaston Jr. was born July 15, 1987 in Salisbury, Md. ... son of Greg and Mary Gaston ... father is the television voice of the Memphis Tigers and a Memphis sports talk radio host ... enrolled in the College of Letters and Sciences ... member of National Honor Society as a prep.





WIDE RECEIVER 6-2 · 187 · SO.-SQ BALTIMORE, MD. (MOUNT ST. JOSEPH HS)

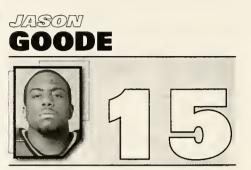
On Goldberg: Second-year receiver who worked with the offensive scout team last year ... has good size ... made some plays in last year's spring game.

2005 (Redshirt Freshman): Did not play ... name offensive scout team Player of the Week for his work in practice leading up to the Navy and Boston College games.

2004 (Freshman): Redshirt season.

High School: A two-year letterwinner at Mount St. Joseph High School in Baltimore, Md. ... was team captain his senior season ... a Super 22 award winner as a junior ... voted Most Dedicated Player by his coaches ... also lettered in track and field ... named Team MVP for sprinters/middle distance runners in his senior year ... recruited by Richmond, Delaware and William & Mary ... high school coach was Mike Working.

Personal: Matthew Goldberg was born February 7, 1986 ... parents are Bertha and Joseph Goldberg ... majoring in general business.



TIGHT END 6-3 · 233 · JR.-2V BALTIMORE, MD. (WOODLAWN HS)

On Goode: Third-year Terp who will be expected to help fill the vacancies left at tight end, especially as a pass catcher ... has good size, good hands and runs well ... was more of an H-back last year ... posted the fastest 40-yard dash time among tight ends in the spring as well as a 37-inch vertical jump.

2005 (Sophomore): Played in all 11 games ... recorded seven receptions for 40 yards ... (at NCSU) ... caught two passes for a season-high 12 yards ... (vs. Navy) ... made first career reception (eight yards) in the red zone to help set up a Dan Ennis field goal.



2004 (Freshman): Played in one game ... did not reany statistics ... got hurt in a two-minute drill the week of seeing action in his first game or he would have playia more significant role ... (vs. *CU*) ... had the key block Josh Allen's one-yard touchdown run, the Terps' only sign of the day.

High School: A four-year high school letterwinner three-year starter who finished his prep career at Wood High School in Woodlawn, Md. ... spent his first three yes at Archbishop Curley High School in Baltimore ... plat quarterback, tailback, fullback, wide receiver, tight end defensive end ... missed the first three games of 2003 a transferring but still finished with 56 carries for 509 yards avg.) and 21 receptions for 438 yards (20.9 ypc) and TDs ... accounted for 13 total touchdowns and two two-p conversions, leading his team in scoring ... a Mid-Atla; all-region selection by SuperPrep and honorable-men pick by PrepStar ... first team All-Met by the Baltimore : ... a first team Big School all-state selection as an "athle by the Associated Press ... an all-conference pick a junior and senior ... helped lead Woodlawn to a spot in state 4A semifinals his senior year ... lettered four ya in basketball ... named Curley's Most Valuable Playe basketball as a junior ... was also recruited by Colora Boston College, UCLA and Penn State ... high school co was Leonard Hart.

Personal: Jason Goode was born September 13, 198 son of Nom's and Stephanie Goode ... enrolled in the Coll of Letters and Sciences.

GOODE'S CAREER STATISTICS

Receiving	G-GS	Rec.	Yds.	Avg.	ID	Le
2005	10-0	7	40	5.7	0	
	V77					
JAG			_			L.
GR						
U 11						
		٦				
		/	\frown			-
1	36	1	0			
			1-	<u> </u>	7	1
			\cap		/	/
FIL	12		U	1/		/
	119					
B. A. S. Contraction of	Can de la cale					

OFFENSIVE GUARD 6-7 · 294 · JR.-2V ENFIELD, CONN. (ENFIELD HS)

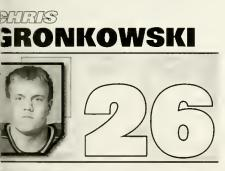
On Griffin: A blue-collar type performer who spent his fi two seasons working on the defensive line but will mo to offensive guard this season ... was a quick learner defense, playing in his first season ... has good feet a height for the position ... has added 24 pounds since join the Terps in 2004.

2005 (Sophomore): Played in all 11 games, starting the fi eight at defensive tackle ... made 11 tackles (three solo) had two multi-tackle games ... recorded two assisted tackl against West Virginia and a career-high four (all-assisted at Temple. 14 (Freshman): Played in five games ... posted three kles (one solo) ... also batted down one pass ... pass akup came late in the Duke game as he batted down a ke Schneider effort.

h School: A four-year letterwinner and three-year starter Enfield (Conn.) High School ... team's second-leading kler as a senior with 45 stops ... also had seven sacks, QB humes, two forced fumbles, one fumble caused and ven pass breakups ... had 40 tackles and 15 sacks as a hor ... named first team all-state as an offensive guard by New Haven Register and as a defensive tackle by the rtford Courant ... an All-New England region selection by perPrep ... rated by SuperPrep as the 12th-best player in region ... PrepStar all-region as well ... all-conference as unior and senior ... honorable mention All-Courant as a fensive tackle his junior year ... team went 10-2 and made the state semifinals -- best in school history -- his senior ar ... also lettered three years in basketball ... recruited Penn State, Boston College, Iowa and Wisconsin ... high nool coach was Jay Gaucher.

rsonal: John Griffin, Jr., was born January 20, 1986 ..., son John and Jeris Griffin ... enrolled in the College of Letters d Sciences ... carried over a 3.0 GPA as a prep.

RIF	FIN'S	C	AR	EER S	TAT	STIC	s
fense	G-GS	UT	AT	TT/Avg	TFL	Sacks	Int.
174	5-0	2	1	3/0.6	0.0-0	0.0-0	0
)5	11-8	3	9	12/1.1	0.0-0	0.0-0	0
reer	16-8	5	10	15/0.9	0.0-0	0.0-0	0




ULLBACK -2 · 245 · FR.-RS MHERST, N.Y. VILLIAMSVILLE NORTH HS)

n Gronkowski: Player who walked on last year and is a possibility of working his way into the rotation at lback ... played well enough in the spring to challenge "playing time behind Tim Cesa ... an Iron Terp with the ghth-highest strength index on the team and tops among nning backs.

05 (Freshman): Redshirt season.

gh School: A three-year letterwinner at Williamsville North gh School in Williamsville, N.Y. ... averaged 6.2 yards per my his senior year while posting 453 receiving yards ... so made 82 tackles on defense, forcing four fumbles and cording a pair of defensive touchdowns ... an all-league id second team All-Western New York pick ... also lettered ree years in baseball ... recruited by Penn, Buffalo and aw Hampshire to name a few ... high school coach was ke Mammolitti. Personal: Chris Gronkowski was born December 26, 1986 in Buffalo, N.Y. ... son of Gordon and Diane Gronkowski ... is the third of five brothers ... National Honor Society ... father lettered three years as an offensive guard at Syracuse ... brother, Gordie, Jr., is a senior first baseman at Jacksonville (Fla.) University ... brother, Dan, is a tight end for the Terps ... enrolled in the Robert H. Smith School of Business.



TIGHT END 6-6 · 266 · SO.-1V AMHERST, N.Y. (WILLIAMSVILLE NORTH HS)

On Gronkowski: Player with good size who originally joined the team as a quarterback but made the switch to tight end where he has shown steady improvement every year ... has good hands ... one of the program's first-ever "greyshirts" ... joined the team for the first time at the Gator Bowl after deferring his enrollment for the spring of 2004 (was part of the 2003 signing class) ... an Iron Terp the last two seasons ... highest strength index among tight ends this season.

2005 (Redshirt Freshman): Saw action in five games ... finished the season with two receptions for 37 yards ... (vs. *CU)* ... hauled in a 25-yard Sam Hollenbach pass, a careerlong ... (vs. *Navy)* ... recorded his first career reception, a 12-yard effort.

2004 (Freshman): Redshirt season ... was the offensive scout team Player of the Week for his work in practice the week of the Duke and Virginia games.



High School: A four-year letterwinner and three-year starter at Williamsville (N.Y.) North High School ... started two years at quarterback and one at wide receiver ... completed 122 of 207 passes for 1,407 yards and 16 touchdowns as a senior ... completion, yardage and touchdown totals were all school records ... Offensive Most Valuable Player of his league ... a Western New York All-Academic team selection ... set a then-school record with 539 yards receiving in his sophomore season ... also lettered four years in baseball, three in basketball and one in hockey ... was also recruited by Arizona, Purdue and Syracuse ... high school coach was Mike Mammoliti.

Personal: Daniel Gronkowski was bom January 21, 1985 ... son of Gordon and Diane Gronkowski ... is the second of five brothers ... National Honor Society ... finished second nationally in the Punt, Pass and Kick competition as a ninthgrader ... father lettered three years as an offensive guard at Syracuse ... brother, Gordie, Jr., is a senior first baseman at Jacksonville (Fla.) University ... brother, Chris, walked on as a fullback last year at Maryland ... a marketing major.

GRONKOWSKI'S CAREER STATISTICS

Receiving	G-GS	Rec.	Yds.	Avg.	TD	Long
2005	5-0	2	37	18.5	0	25



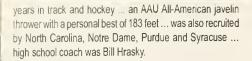
LEO 6-4 · 231 · FR.-RS MILTON, MASS. (TABOR ACADEMY)

On Harrell: Promising young linebacker who will get a look this season ... an athletic player who needs to continue to get bigger and stronger.

2005 (Freshman): Redshirt season ... Defensive Scout Team Player of the Year ... named scout team Player of the Week for his work in practice leading up to the Navy, Virginia and North Carolina games.


High School: A two-year letterwinner and starter at Tabor Academy in Marion, Mass. ...spent his first two years at Thayer Academy in Braintree, Mass. ... started at defensive end but also played tight end and some wide receiver ... recorded 65 tackles, four sacks and batted down three passes his senior year ... posted 70 tackles, eight sacks and recovered a fumble while catching seven passes for 159 yards as a junior ... had eight career receiving touchdowns ... an All-East region selection by *PrepStar*... an All-New England region pick by *SuperPrep* ... the second-rated player overall in the state of Massachussetts and the No. 35 defensive end nationally by *Rivals.com* ... ranked as the 22nd-best tight end in the country by *ESPN.com*'s Tom Lemming ... lettered two

TERRAPIN PROFILES • 83



Personal: Jared Harrell was born April 8, 1986 ... son of Dana and Michelle Harrell ... father played halfback at Syracuse in the early '70s ...enrolled in the College of Letters and Sciences... planning on majoring in business ... last name is pronounced huh-RELL.

JOEY HAYNOS



TIGHT END 6-7 · 267 · JR.-2V ROCKVILLE, MD. (GONZAGA COLLEGE HS)

On Haynos: Third-year player who has come along and should play a bigger role in 2005 ... will vie for the starting job this year ... saw action in two-tight end sets as a redshirt freshman ... strength has improved steadily over his last two years ... has good hands and can use his height to his advantage.

2005 (Sophomore): Played in nine games ... had one reception for three yards and a touchdown ... (vs. *CU*) ... caught first career touchdown (on first career reception), a three-yard strike that capped a 67-yard scoring drive.

2004 (Redshirt Freshman): Saw action in eight games ... did not record any receiving statistics ... had the second-highest blocking grade of the season among tight ends (was in on 34 plays).



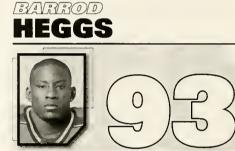
2003 (Freshman): Redshirt season.

High School: A three-year letterwinner at Gonzaga College High School in Washington, D.C. ... started both ways (TE/LB) as a senior ... totaled 30 catches for 375 yards and one touchdown in 2003, including a five-catch, 75-yard game against Good Counsel ... lettered as a quarterback in 2001 and a wide receiver in 2002 ... was named to the first team Washington Catholic Athletic Conference (WCAC) team as a senior ... team posted a 10-0 record in 2003, winning the WCAC Championship ... also played basketball ... high school coach was Kenny Lucas.

Personal: Joey Haynos was born August 28, 1984 ... son of Maureen and Joe Haynos ... majoring in economics.

HAYNOS' CAREER STATISTICS

Receiving	G-GS	Rec	Yards	Avg	TĐ	LP
2004	8-0	0	0	0.0	0	
2005	9-0	1	3	3.0	1	3
Career	17-0	1	3	3.0	1	3



LEO 6-2 · 265 · FR.-RS GARDEN CITY, GA. (GROVES HS)

On Heggs: One of a number of young linebacker/ends who will get a shot at playing time in 2006.

2005 (Freshman): Redshirt season ... named defensive scout team Player of the Week for his work in the week of practice leading up to the Clemson game.

High School: A four-year starter and letterwinner at the Groves High School in Garden City, Ga. ... played tight end his first two years before spending his final two as an offensive tackle and defensive end ... finished his senior season with 67 tackles (29 solo) and 5.5 sacks ... recorded a career-high 16.5 sacks as a junior while blocking four punts ... named Region 3 AAAAA co-defensive player of the year as a senior ... an All-Coastal Empire first team selection by the Savannah Morning News as a junior and senior ... an All-Southeast region pick by PrepStar ... first team all-region as a junior ... helped lead his school to its first playoff appearance in 29 years his junior season ... team also appeared in the playoffs his senior year ... a four-year letterwinner in basketball (forward/center) and baseball (right field) ... recruited by Georgia Tech, Auburn, UCF and Louisville ... high school coach was Karl DeMasi.

Personal: Barrod Heggs was bom October 8, 1986 ... son of Archie and Terri Heggs ... first name is pronounced buhr-AHD ... enrolled in the College of Letters and Sciences.

HENDERSON



LINEBACKER 6-3 • 242 • SO.-SQ ABERDEEN, MD. (ABERDEEN HS)

On Henderson: Third-year linebacker who will get his s at a starting job in 2006 ... young legacy who looked c standing last spring and in fall camp of '05 before injuring knee (left ACL) ... started his first season at quarterback quickly switched to weakside linebacker ... runs well and i playmaker ... emotional, hard-working player ... 365-pou bench tied for highest among inside linebackers.

2005 (Redshirt Freshman): Missed the entire season a tearing his left anterior cruciate ligament in the second we of fall camp.

2004 (Freshman): Redshirt season ... named offens scout team Player of the Week for his work in practice lead up to the Temple game ... had already moved to defer but ran the option to help the team prepare for Templ Walter Washington.

High School: A four-year letterwinner and starter at Ab. deen High School in Aberdeen, Md. ... played quarterba and linebacker, excelling on both sides of the ball ... v 84-of-155 for 1,580 yards, 20 touchdowns and four interce tions as a senior while leading his team to its first-ever st championship ... also ran for 883 yards with eight TDs wh posting a team-high 138 tackles and two interceptions ... b. game may have been in the state 2A semifinals when threw for three TDs on a sprained ankle, bringing his tel back from an 18-point deficit to advance ... junior numb included 1,005 yards passing, 15 TDs, 350 yards rush and six TDs while averaging over 13 tackles per game Baltimore Sun Player of the Year as a senior ... also first te. all-state (Associated Press), first team All-Met (Baltime Sun) and all-county ... AP all-state as a junior at mid linebacker ... a Mid-Atlantic all-region pick by SuperPrep an all-region selection by PrepStar ... ranked the sixth-bi inside linebacker in the country by ESPN.com's Tom Le ming ... also played basketball and ran track ... recruited Virginia, Purdue and North Carolina ... high school coa was Joseph Harbert.

Personal: Erin Henderson was born July 1, 1986 ... s of Eric and Quinette Henderson ... older brother, E. was a two-time All-American who won the Butkus a Bednarik awards while at Maryland and currently pla for the Minnesota Vikings ... majoring in communicatic ... hometown is the same as that of retired major leag all-star Cal Ripken, Jr.

MARYLAND FOOTBALL



FENSIVE TACKLE 6 • 320 • SR.-3V WRENCEVILLE, GA. ROOKWOOD)

Terry

Heyer: Fifth-year senior who returns for his final season r missing 2005 due to injury ... a postseason honors didate ... was the Terps' top lineman in 2004 ... has r long arms ... wears a size-22 sneaker off the field but is to squeeze into an 18 cleat on game days ... 24 career ts ... will likely line up at left tackle, the spot he manned 003 and 2004.

5 (Redshirt Junior): Redshirt season ... missed the year r tearing the anterior cruciate ligament in his left knee in first week of fall camp.

4 (Junior): Started all 11 games at left tackle ... the nest-rated Terp lineman ... second on the team with 18 blocks" ... allowed just three sacks on 651 offensive 's ... (vs. WFU) ... tied for second on the team with three blocks" ... called for no penalties on 71 offensive plays vs. FSU) ... was the team's highest-rated lineman and for the team lead with two "big blocks" ... (vs. NCSU) vas the Terps' highest-graded offensive lineman and one "big block", despite suffering a knee injury during game (which he played through) ... (vs. GT) ... was the n's second-highest rated lineman ... was in on 59 plays was not called for any penalties ... (at Duke) ... led the n with 77 plays and tied for the team lead with three blocks" ... was not called for any penalties ... (vs. NIU) long with Kyle Schmitt, was the highest-graded lineman tied for the team lead with four "big blocks" ... was called to penalties on 62 plays.

3 (Sophomore): Started all 13 games at left tackle ... shed the season with the offensive line's second-highest posite grade (1.261), trailing only Kyle Schmitt ... had big blocks" and was called for just two penalties in 737 nsive plays ... (vs. UVa) ... finished with three "big blocks" a team-high 69 offensive plays ... (vs. UNC) ... Terps' nest-graded offensive lineman ... tied for the team lead ong linemen with four "big blocks" ... (vs. UNC) ... notched "big block" with no missed assignments ... (vs. Duke) ... orded a team-high three "big blocks" ... (vs. CU) ... Terps' ond highest-graded offensive lineman ... finished with two blocks" and no missed assignments on 70 plays ... (vs. U) ... recorded two "big blocks" on 60 plays.



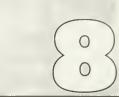
2002 (Freshman): Saw action in each of the final 13 games, starting one ... posted seven "big blocks" and was called for just two penalties in 178 plays ... (vs. *WFU*) ... played nine snaps and and posted a strong composite grade in limited action ... had one "big block" ... (at *CU*) ... saw the most action of the reserve offensive linemen, playing 11 snaps and graded very highly ... recorded one "big block" ... (at *UNC*) ... made first career start at left tackle and graded highly in his debut ... start was necessitated by an injury to Matt Crawford (regular LT Eric Dumas moved to right tackle) ... recorded four "big blocks."

High School: A two-year letterwinner and 2002 graduate of Brookwood High School in Lawrenceville, Ga.... had not played football before going out for the team as a freshman ... added six inches and 100 pounds to his frame from his freshman to his senior year ... helped Brookwood to a 5-5 record in 2001 ... played for a high school program which won 100 games during the decade of the 1990s and won a state title in 1996 ... also recruited by Georgia, Michigan, Arkansas, Clemson, Ohio State, Florida, Alabama, Aubum, Vanderbilt and Kentucky ... Brookwood High is the alma mater of Denver Broncos placekicker Jason Elam.

Personal: Stephon Heyer was born January 16, 1984 ... son of Ronald and Glenda Heyer ... name is pronounced "STEFF-ahn HIGH-err" ... majoring in criminology and criminal justice ... the Atlanta Falcons helped him find proper-fitting cleats in high school.

DARRIUS HEYWARD-BEY





WIDE RECEIVER 6-2 · 206 · FR.-RS SILVER SPRING, MD. (MCDONOGH SCHOOL)

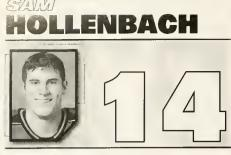
On Heyward-Bey: A promising young receiver who could add another dimension to the Terps' offensive attack ... has good size and amazing speed ... one of several young wideouts who will be asked to step up this season ... made big plays in game situations in the spring ... one of the fastest players in the ACC.

2005 (Freshman): Redshirt season.

High School: A three-year letterwinner and two-year starter at the McDonogh School in Owings Mills, Md. ... played wide receiver and outside linebacker as a prep ... had 47 receptions for 821 yards and 10 touchdowns as senior and 40 for 802 yards and 12 TDs as a junior ... consensus first team all-state as a senior ... a PrepStar All-American ... SuperPrep All-American was ranked 17th nationally at his position by that publication ... listed as the 23rd-best wide receiver in the nation by ESPN.com's Tom Lemming ... a four star player by Rivals.com who was picked as the fourth-best player overall in the state of Maryland and the 12th-best wide receiver in the country ... an all-area and allconference selection as a junior ... a first team All-American in the indoor 60 meters ... was fifth at nationals as a junior as well as MIAA champ in the 100 and 200 meters ... timed at 4.38 in the 40-yard dash at the Nike combine hosted by Virginia ... ran a 6.35 in the 55-meter dash in January, 2005 ... also posted a 40-inch vertical jump as a prep ... was also recruited by Boston College, Alabama, Pittsburgh, Virginia and Michigan State, among others ... high school coach was Dominic D'Amico.

Personal: Damus Heyward-Bey was born February 26, 1987 ... son of Vivian Heyward-Bey ... enrolled in the College of Letters and Sciences ... plans to major in communications.






QUARTERBACK 6-4 · 214 · SR.-2V SELLERSVILLE, PA. (PENNRIDGE HS)

On Hollenbach: Fifth-year senior who enters the season as the incumbent at quarterback ... a hard-working player with good size and strength ... had a solid first season as a starter ... will be one of the league leaders in most passing categories if he can cut down on mistakes ... three-time Iron Terp ... did not test in 2006 as he continued to rehabilitate his shoulder ... strength numbers in index (701), power clean (320), vertical jump (33-1/2) and squat (655) recorded in past seasons set team records for a quarterback.

2005 (Junior): Played in all 11 games, starting 10 ... was injured for lone non-start (Florida State) ... finished the season 192-of-315 for 2,539 yards with 13 TDs and 15 interceptions ... yardage total ranks sixth for a single season in school history ... ranked fourth in the conference in total offense with 229.2 yards per game ... stood second in the league in passing yards per game (230.8) was fifth in the ACC in passing efficiency (132.8) ... (at UNC) ... was 19-for-32 for a career-high 374 yards and two touchdowns ... hit Jo Jo Walker (67 yards down the middle) and Danny Melendez (80 yards on 1st-and-10, down the right sideline) to give Maryland the lead late in the fourth ... the pass was new a career long and Maryland's longest play from scrimmage this year ... connected with Vernon Davis for a 24-yard touchdown to open the scoring in the second half ... (at FSU) ... did not start in an effort to rest his sprained left shoulder ... entered the game on second down of the final drive of the first guarter, replacing starter Joel Statham ... was forced back out after just five snaps due to injury (back) ... completed his only pass attempt of the day, to Vernon Davis for 29 yards ... (vs. VT) ... finished 14-of-30 for 158 yards and a touchdown, playing through a shoulder that was sprained in the first half ... went 22 yards on an option to pick up a first down on 2nd-and-15 in the first guarter ... (at TU) ... was 19-of-29 for 228 yards ... plunged into the end zone for his second rushing touchdown of the season with 7:45 left in the third quarter ... (vs. UVa) ... threw two touchdowns and set then-career highs in passing yards with 320 and completions with 25 on 33 attempts ... hit Danny Melendez in the back of the end zone for a 10-yard touchdown strike to give the Terps their first lead of the day ... found Vernon Davis in the end zone from 24 yards out in the second guarter ... (vs. WVU) ... finished the day 20-for-31 for 291 yards and two touchdowns with no interceptions ... sparked the Terp offense in the second half, leading two scoring drives in the fourth quarter to close the gap from 15 to two ... (vs. CU) ... was 18-for-28 with two touchdowns and 288 yards ... scored first career rushing touchdown, a one-yard dive

in the second quarter to give Terps their first lead of the day



... (vs. Navy) ... threw for 217 yards and a touchdown in the win ... engineered Maryland's game-winning scoring drive, starting at their own 18 with 4:43 remaining and moving the Terps 82 yards in 3:42 ... capped the drive with an 11-yard touchdown pass to Drew Weatherly.

2004 (Sophomore): Played in three games, starting the season finale against Wake Forest ... was 22-for-36 for 229 yards with no touchdowns or interceptions ... (*vs. WFU*) ... went 16-for-27 for 164 yards with no TDs or interceptions ... (*at VT*) ... played well when called upon late in the game, going 5-for-8 for 53 yards.

2003 (Redshirt Freshman): Saw limited action in one game (The Citadel) ... did not record any statistics.

2002 (Freshman): Redshirt season ... named offensive scout team Player of the Week for his work in practice the week of the Virginia game.

High School: A three-year letterwinner and two-year starter at Pennridge High School in Perkasie, Pa., where he played for his father, Jeff ... in his two seasons as a starter, he completed 168 of 308 (.545) passes for 2,754 yards and 26


touchdowns ... he also rushed 57 times for 140 yards a 11 scores ... as a senior, he led Pennridge to an 8-3 reco including four come-from-behind victories that were deciin the final minute of play ... two of those victories came the road against perennial Pennsylvania powers North Pe and Central Bucks West ... passed for 1,250 yards and touchdowns in 2001 ... earned a host of awards and hond following his senior season, including the Maxwell Awa (one of 25 students-athletes in Philadelphia and South Jers areas), first team all-area by the Philadelphia Daily News a the Philadelphia Inquirer, first team All-National Conferen and third team all-state by the Pennyslvania Football News a preseason and postseason SuperPrep all-region choice nominated to play in the Big 33 all-star game ... as a juni passed for 1,504 yards while throwing about 10 times p game for a team that totaled 2,500 yards rushing ... was all-league baseball player as a junior ... also recruited Michigan State, Illinois and Pittsburgh.

Personal: Samuel Hollenbach was born September 9, 19 in Doylestown, Pa. ... son of Jeff and Elizabeth Hollenbach majoring in mechanical engineering ... would like to take h degree and combine it with his interest in cars ... his fath Jeff, was a guarterback at the University of Illinois (19) 1 '74) as well as at Pennridge ... had a 3.93 grade-point rage and was a member of the National Honor Society a prep ... also served as the president of the Fellowship Christian Athletes in high school... pronounced "HALLbock."

OLLENBACH'S AREER STATISTICS

sing	G-GS	Att	Comp	Int	Yds	Pct	TD	LP
3	1-0	0	0	0	0		0	**
,4	3-1	36	22	0	229	611	0	21
5	11-10	315	192	15	2,539	.610	13	80
eer	15-11	351	214	15	2,768	.610	13	80
shing	G-GS		Att	Net	Avg		TD	LP
3	1-0		0	0	0.0		0	
A	2.1		0	(17)	/ 2 1)		0	7

eer	15-11	80	(-35)	(-2.3)	2	22
5	11-10	72	(-18)	(-0.2)	2	22
4	3-1	8	(-17)	(-2.1)	0	7
3	1-0	0	0	0.0	0	



NEBACKER 2 · 230 · SR.-2V TEPHENTOWN, N.Y. LBANY ACADEMY)

Holloway: Senior who is the lone returning rter at linebacker ... former walk-on who is shown very good instincts and strong y in his first two years as a starter ... a re tackler who makes limited assignment ors ... an Iron Terp with the highest strength tex on the team ... enters the season having inted a team-high 22 consecutive games recorded a 605-pound squat, 420-pound nch (a 90-pound improvement since 2003) d 36 1/2 -inch vertical jump.

05 (Junior): Started all 11 games at ongside linebacker ... posted 61 tackles solo), fifth-most on the tearn ... added 4.5 kles for loss, three sacks, an interception, ee pass breakups, two QB hurries, two ced fumbles and one blocked kick ... (vs.) ... recorded six tackles and a quarterback rry ... (at UNC) ... recorded four tackles, luding one for a loss ... also credited with juarterback hurry ... (at FSU) ... recorded ven tackles, a sack, an interception and a ced fumble ... sacked Drew Weatherford on rd down with under two minutes to go in the t half, setting up fourth-and-long ... forced Neatherford fumble late in the third quarter came up with a big interception late in the rd quarter, halting a Seminole drive that d advanced deep into Maryland territory ...

(vs. UVa) ... recorded three tackles, including a sack, forced a fumble and broke up a pass ... hit QB Marques Hagans from behind as he released the ball, causing an incomplete pass on 3rd-and-10 on the Cavaliers' first drive of the day ... (vs. WVU) ... recorded a career-high 10 tackles ... blocked an Adam Bednarik punt, causing it go just six yards ... (vs. CU) ... tied for third on team with seven tackles ... halted Clemson's final drive of the first half, tackling RB James Davis on third down inducing the Tigers to run out the clock ... (vs. Navy) ... finished third on the team in tackles with six ... tracked down QB Lamar Owens from behind at the line of scrimmage to set up a 4th-and-long with under four minutes to go in the first half.

2004 (Sophomore): Started all 11 games at strongside linebacker ... finished fifth on the team with 53 tackles (29 solo) ... tied for second in the ACC and for the team lead with two fumble recoveries ... also posted 4.0 TFLs, 1.5 sacks, one pass breakup and one QB hurry ... (vs. WFU) ... had five tackles and his first career PBU ... (at VT) ... set a career high with nine tackles (three solo) ... (at UVa) ... recorded six tackles (three solo) and one TFL ... came around the right side to tackle Alvin Pearman on a run for a loss of one yard in the fourth quarter ... (vs. FSU) ... finished with four tackles, a half-sack and a TFL ... forced QB Wyatt Sexton out of the pocket with an inside blitz, leading to an 11-yard sack in the second quarter ... (at CU) ... finished with two solo tackles, his first career sack and a blocked punt ... broke through the right side of the line to dive and block a punt, giving the offense a short field on its first-quarter touchdown drive ... came around the left end to sack Charlie Whitehurst for an eight-yard loss in the second guarter ... (at Duke) ... had one solo tackle and recovered his second fumble of the season ... fumble recovery at the end of first quarter led to a touchdown drive ... (at WVU) ... had eight solo tackles and one TFL ... dove



and dragged RB Jason Colson down by the collar with one hand on a second down in the third quarter ... (vs. NIU) ... made his first career start ... finished with eight tackles (four solo) and recovered a fumble on kickoff coverage that led to a Josh Allen touchdown run early in the third quarter.

2003 (Redshirt Freshman): Played in The Citadel and Florida State games ... posted two unassisted tackles on the season ... was defensive scout team Player of the Week for his work in practice leading up to the Duke game.

2002 (Freshman): Redshirt season ... named defensive scout team Player of the Week for his work in practice the week leading up to the Eastern Michigan game.

High School: Four-year varsity starter and a 2002 graduate of Albany Academy ... eamed All-Independent Private Academy and all-county honors as a senior in 2001 ... Offensive Player of the Year as a senior and Defensive Player of the Year as a junior ... earned 10 varsity letters during his prep career (also played basketball and track) ... a New York state scholar-athlete.

Personal: David Holloway was born December 4, 1983 ... his father, Brian Holloway, was an NFL All-Pro who played with the New England Patriots and Los Angeles Raiders ... his maternal grandfather, Johnny "Pie" McKenzie, played in the NHL for the Boston Bruins ... is the oldest of eight children... majoring in economics.

HOLLOWAY'S CAREER STATISTICS

J.P.


Defense	G-GS	UT	AT	TT/Avg	TFL	Sacks	Int
2003	2-0	2	0	2/1.0	0.0-0	0.0-0	0-0
2004	11-11	29	24	53/4.8	4.0-14	1.5-11	0-0
2005	11-11	31	30	61/5.5	4.5-24	3.0-21	1-0
Career	24-22	62	54	116/4.8	8.5-38	4.5-32	1-0



TAILBACK 6-0 • 221 • SR.-2V LAKELAND, FLA. (GEORGE JENKINS HS)

On Humber: Senior tailback who hopes to be in the mix at tailback this season ... has good size, runs well and has good quickness for a player of his stature ... has never been thrown for a loss and averages 5.8 yards per carry on 24 career attempts heading into 2006 ... has struggled with injury in the past ... runs downhill when healthy.

2005 (Junior): Played in eight games, rushing four times for 53 yards ... (at *TU*) ... ran hard in first action of the season ... rushed for 53 yards on four carries (13.2 yards per carry) ... had a long of 37 yards.



2004 (Sophomore): Saw action in one game ... rushed six times for 17 yards ... missed most of the season due to injury (shoulder) ... (at Duke) ... rushed six times for 17 yards.

2003 (Redshirt Freshman): Played in four games with no starts ... finished the season with 14 carries for 68 yards, averaging 4.9 yards per carry ... (*Gator Bowl vs. WVU*) ... had four carries for 29 yards (7.3 avg.).

2002 (Freshman): Redshirt season ... named offensive scout team Player of the Week for his work in the weeks of practice leading up to the Duke and Akron games.

High School: A three-year letterwinner and two-year starter at George Jenkins High School in Lakeland, Fla. ... had never played football before his sophomore year of high school ... combined for nearly 1,200 all-purpose yards (700 rushing) as a senior despite being sidelined for the season with a dislocated shoulder in the sixth game of the year ... had five rushing and three receiving touchdowns in 2001 ... had a career-long 94-yard TD run against rival Lakeland High School ... played tailback and receiver as a junior and accounted for 1,800 all-purpose yards ... an honorable mention all-district and All-Polk County selection as a senior despite missing four games ... second team all-county and honorable mention all-district as a junior ... an All-Dixie region pick by SuperPrep ... was the first football player from his high school to earn a Division I-A scholarship also a member of the GJHS weightlifting and track teams ... was also recruited by Alabama and Arkansas ... high school coach was Casey Vaughn.

Personal: John Humber was born August 9, 1983 ... son of Clement and Pauline Humber ... majoring in criminology and criminal justice ... grew up playing soccer ... spent time volunteering at the Soaring Eagle Football Camp for kids in high school.

HUMI	BER':	s c	ARI	EER	STA	TIS	TL	CS	- 2
Rushing	G-GS	Att.	Gain	Lost	Net	Avg.	TD	LP	
2003	4-0	14	68	0	68	4.9	0	16	H
2004	1-0	6	17	0	17	2.8	0	5	F
2005	8-0	4	53	0	53	13.2	0	37	ł
Career	13-0	24	138	0	138	5.8	0	37	



WIDE RECEIVER 5-8 · 165 · SO.-SQ LAUREL, MD. (LAUREL)


On Ifon: Third-year player who will work with the Terp offensive scout team ... an Iron Terp who posted the fourth-highest strength index on the team ... could get a look on special teams ... ran a sub-4.5 time in the 40-yard dash with a 43-inch vertical jump in spring testing.

2005 (Redshirt Freshman): Did not play.

2004 (Freshman): Redshirt season.

High School: A two-year letterwinner at Laurel (Md.) High School ... amassed close to 1,000 yards rushing his senior year, scoring four touchdowns ... on defense, he recorded eight interceptions ... a member of the Prince George's County North All-Star team ... selected as team captain and MVP his senior year ... lettered in track and field ... recruited by Georgetown and Davidson ... high school coach was Mike Rudden.

Personal: Emen Abasi Ifon was born August 14, 1986 ... parents are Dora and Ekwere Ifon ... enrolled in the College of Letters and Sciences.



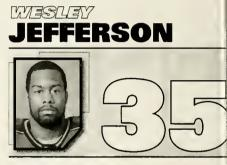
DEFENSIVE TACKLE 6-4 • 31 1 • FR.-RS RIVERDALE, MD. (RIVERDALE BAPTIST HS)

On Ivey: Redshirt freshman looking to earn playing time on the defensive line ... lacks experience but has all of the physical intangibles ... ideal size and is athletic for his build.

2005 (Freshman): Redshirt season.

High School: A two-year letterwinner and starter at River Baptist High School in Upper Marlboro, Md. ... took up fc ball his junior year of high school ... transferred from DeMa after his sophomore season ... played defensive end, ti end and offensive tackle in his two seasons ... recorded tackles, 16 sacks, 32 quarterback hurries and batted do six passes as a senior ... also had 16 receptions and to touchdowns from his tight end position in '04 ... an honoramention All-Independent schools selection ... also lettere basketball where he played power forward, averaging ei points and seven rebounds a game ... recruited by Illin Kent State and Texas Southern ... high school coach w Kervin Wyatt, a former Terrapin letterwinner (1976-79) w played linebacker and offensive line.

Personal: Travis Ivey was born December 22, 1986 son of Curtis and Noreata Ivey ... enrolled in the Colleg-Letters and Sciences.



LINEBACKER 6-2 · 233 · JR.-2V CLINTON, MD. (GWYNN PARK HS)

On Jefferson: Fourth-year linebacker who is the slated move into the starting "Mike" linebacker position this seasc a spot that has produced three of the last five ACC Defensi Players of the Year (E.J. Henderson in 2001 and '02; D'Qw Jackson in 2005) ... an instinctive player who always seen to be around the ball ... a sure tackler ... one of the mc sought-after recruits on the Terp roster as a prep ... recordt a 38 ½-inch vertical jump in offseason testing.

2005 (Sophomore): Played in all 11 games, starting tv ... finished the season with the highest tackle total (57, 1 solo) among non-starters ... also had three TFLs, a sac a fumble recovery and two forced fumbles ... (at NCSU) finished second on the team in tackles with eight in secon career start ... wrapped up the ball carrier behind the lin of scrimmage on 3rd-and-1 at the end of the first quarter ... (at TU) ... made first career start at "Mike" linebacker registered a team-high tying nine tackles ... also recovere a fumble ... (vs. UVa) ... registered two tackles ... tackle RB Cedric Peerman for a loss on 3rd-and-short inside th Maryland five-yard line to bring up fourth down late in th game ... (vs. WVU) ... recorded 12 tackles, tying a caree high ... combined with D'Qwell Jackson to stuff RB Jase Gwaltney at the goal line in the second guarter ... forced fumble on a kick return in the fourth quarter, giving Marylan possession deep in Mountaineer territory ... (vs. CU) saw time at linebacker, making one tackle ... wrapped u RB James Davis for no gain on 3rd-and-short forcing th



gers to punt in the third quarter ... (vs. Navy) ... saw action "Will" linebacker ... finished with three tackles, including to unassisted.

104 (Redshirt Freshman): Played in eight games, missing ree due to injury ... finished the season with 22 tackles ine solo) with one TFL ... (vs. *TU*) ... had a team-high 12 ckles (seven solo), including his first career tackle on kick werage in the first quarter and one TFL ... combined with cardo Dickerson for a TFL to force a fourth down in the ird quarter and with Jon Condo to stop a third-quarter reen pass in the backfield ... (vs. *NIU*) ... first career ame action.

103 (Freshman): Redshirt season ... named Defensive cout Team Player of the Year ... named scout team Player the Week three times during the season ... weekly honors ime against Northern Illinois, West Virginia and Georgia ach.

igh School: A three-year starter and letterwinner at middle bebacker for Gwynn Park High School in Brandywine, Md. the consensus No. 1 prep linebacker in the country ... betched 149 tackles (88 solo) as a senior to go along with) sacks, one interception, nine forced fumbles and seven mble recoveries ... recorded 168 tackles, 39 TFLs, 13 ticks, three forced fumbles and three interceptions as a nior ... selected to play in the 2003 U.S. Army All-American owl ... a Parade All-American ... first team All-USAby USA wday ... first team all-state by the Associated Press as a nior and senior ... rated the No. 1 outside linebacker and e 25th-best player overall in the country by ESPN.com's

Tom Lemming ... described by Lemming as a player who "plays like a young Ray Lewis" ... first team All-Metro and Defensive Player of the Year by The Washington Post All-American and top-rated linebacker in the country by SuperPrep ... also SuperPrep's 12th-rated player in the country overall, No. 2-rated player in the Mid-Atlantic region and a member of that publication's Elite 50 ... rated the second-best player in the Atlantic East region by Rivals.com ... named Defensive Player of the Year as a junior by the Gazette newspapers ... sophomore season saw an appearance in the state championships and featured a linebacking corps that included Jefferson, Kellen Pruitt (Syracuse) and Seth Mitchell (Michigan State) ... also played basketball as a freshman and sophomore ... recruited by Miami (Fla.), Ohio State, Florida State, Notre Dame, Penn State and Virginia, among others ... high school coach was Danny Hayes.

Personal: Wesley Jefferson was born April 23, 1985 ... son of Michael and Roscheta Jefferson ... took up playing the piano in his senior year of high school and likes vintage automobiles ... majoring in criminology and criminal justice.

JEFFERSON'S CAREER STATISTICS

Defense	G-GS	01	AI	TT/Avg	- IFL	Sacks	Int.
2004	8-0	9	13	22/2.8	1.0-1	0.0-0	0-0
2005	11-2	19	38	57/5.2	3.0-16	1.0-12	0-0
Career	20-2	28	51	79/3.9	4.0-17	1.0-12	0-0

J.J. JUSTICE



SAFETY 6-1 · 219 · JR.-2V LISBON, CONN. (NORWICH FREE ACADEMY)

On Justice: Big, athletic defensive back who has spent time at both free and strong safety in his first two years ... has a good combination of size and speed ... earned Iron Terp status for the first time in his career this season ... second-highest strength index among defensive backs.

2005 (Sophomore): Played in all 11 games, starting one (Clemson) ... recorded nine tackles (four solo) ... (vs. *CU*) ... made first career start, playing free safety in place of an injured Christian Vamer ... finished with one tackle ... (vs. *Navy*) ... recorded three tackles.

2004 (Freshman): One of just two true freshmen to play in all 11 games ... made three tackles (two solo), all on special teams.

High School: A four-year starter and letterwinner at the Norwich (Conn.) Free Academy ... started at defensive back four years and at quarterback his last three ... also




spent time at tailback and long snapper ... finished with 38 tackles (23 solo), eight TFLs, one sack and six PBUs as a senior while rushing for over 1,500 yards ... had 30 tackles and three interceptions as a junior while throwing for over 1,000 yards and 20 TDs and rushing for another 14 touchdowns ... an all-state selection by the New Haven Register and the Connecticut High School Coaches Association as a junior and senior ... a SuperPrep All-American rated as the second-best player, regardless of position, in the New England region ... rated by Rivals.com as the best player in New England ... a PrepStar All-American ... a finalist for the Gatorade state Player of the Year ... all-conference and all-area as a junior and senior ... rated the 15th-best safety in the nation by ESPN.com's Tom Lemming ... led his team to an 11-1 record and the state semifinals as a junior ... a three-year letterwinner in track ... state champion javelin thrower as a junior and senior with a personal record of 176 feet ... timed at 11.3 in the 100 meters ... recruited by Boston College, Syracuse, Purdue, Penn State and Connecticut high school coach was Steve Robichaud.

Personal: James Justice, Jr., was bom April 29, 1986 ... son of Jim and Mary Justice ... father played college football at Syracuse, lettering in 1973 ... major is sociology.

JUSTICE'S CAREER STATISTICS

Defense	G-GS	UT	AT	TT/Avg	TFL	Sacks	Int.
2004	11-0	2	1	3/0.3	0.0-0	0.0-0	0-0
2005	11-1	4	5	9/0.8	0.0-0	0.0-0	0-0
Career	22-1	6	6	12/0.5	0.0-0	0.0-0	0-0



CORNERBACK 5-9 · 187 · FR.-RS BALTIMORE, MD. (BALTIMORE POLYTECHNIC INSTITUTE)

On Kareem: Walk-on who will likely work with the defensive scout team in 2006.

High School: A one-year letterwinner at Baltimore (Md.) Polytechnic Institute ... played cornerback ... also lettered two years in track ... ran hurdles and relays ... high school coach was Stephen Williams.

Personal: Adam Kareem was born February 7, 1987 in Washington, D.C. ... son of Zainab Kareem and Paul Henderson ... is one of five children ... a mechanical engineering major ... interested in a career in automotive design.

LATTIMORE



TAILBACK 5-11 · 221 · JR.-2V OWINGS MILLS, MD. (HARGRAVE MILITARY/ MT. ST. JOSEPHS HS)

On Lattimore: Player who showed flashes at tailback last year ... good combination of size, speed and quickness ... competing for playing time at a position that has become wellstocked ... a strong blocker ... did not participate in spring drills as he continued to rehabilitate his right shoulder.

2005 (Sophomore): Played in eight games, starting two at tailback ... rushed 58 times for 181 yards and three touchdowns ... (at *TU*) ... made first career start at tailback ... finished with 20 yards on 10 carries ... (vs. *UVa*) ... rushed for 46 yards and two touchdowns on 16 carries ... took a handoff and bounced out to the left for a nine-yard touchdown run to tie the game at 14 in the second quarter ... other score was a one-yard plunge at the goal line ... (at *WFU*) ... led the team in rushing with a career-high 76 yards and a touchdown on 15 carries ... all of his yards came in the second half ... rushed for 12 yards on his first carry of the day, then followed

it up on the very next play with a 10-yard run ... pounded into the end zone for his first career touchdown from three yards out early in the fourth quarter ... (vs. Navy) ... caught one pass for a two-yard gain ... made two big blocks out of the backfield in blitz coverage to enable a pair of first down completions by Sam Hollenbach during the Terps' final first half scoring drive.

2004 (Freshman): Played in five games despite missing the first four with a dislocated shoulder ... rushed seven times for 15 yards ... rushed four times at Clemson (11 yards) and three at Virginia Tech (four yards).

Prep: Attended Hargrave Military Academy in Chatham, Va. ... played tailback for a team that finished 8-1 ... rushed for 425 yards with four touchdowns ... caught a 28-yard touchdown pass against West Virginia's junior varsity team.

High School: A three-year letterwinner and starter at Mount Saint Josephs High School in Baltimore ... played wide receiver and spent some time at defensive back ... was hampered his senior season by an ankle injury, but caught 28 passes for 346 yards and four touchdowns in the seven games that he played ... also rushed for 643 yards and 11 TDs, while returning two kickoffs for scores ... top game of 2002 came against Gilman when he scored five TDs (four rushing, one kickoff return), posted 121 yards rushing and 117 receiving ... had a strong junior season, scoring 23 touchdowns (nine rush, nine pass, five returns) ... ran for 1,294 yards and had 581 receiving yards as a junior ... a first team all-state selection (Associated Press) as a senior and second team as a junior ... first team All-Metro by the *Baltimore Sun* both years ... the sixth-rated player in the



Mid-Atlantic region by SuperPrep ... rated the fifth-bereceiver in the East by The Sporting News ... ranked tr 20th-best wide receiver in the country by ESPN.com's Tor Lemming ... also ran track and was his basketball team starting forward ... was also recruited by Miami, NC Star and Virginia ... high school coach was Mike Working.

Personal: Keon Lattimore was born July 6, 1984 ... sc of Sunseria Keith ... brother is Baltimore Ravens' star line backer and 2004 Maryland graduate, Ray Lewis ... enrolle in the College of Letters and Sciences.

LATTIMORE'S CAREER STATISTICS

Rushing	G-GS	Att.	Gain	Lost	Net	Avg.	TD	Li
2004	4-0	7	15	0	15	2.1	0	
2005	8-2	58	211	30	181	3.1	3	2
Career	12-2	65	226	30	196	3.0	3	2

Receiving	G-GS	Rec.	Yds.	Avg.	TD Lon
2004	4-0	1	(-3)	(-3.0)	0 (-
2005	8-2	4	5	1.2	0
Career	12-2	5	2	0.4	0

JERMANNE LEMONS



LEO 6-2 • 254 • JR.-1V TAMPA, FLA. (THOMAS JEFFERSON HS)

On Lemons: Fourth-year junior who saw the most significar playing time of his career last season at "LEO" ... a physi cal player who is tough against the run and in one-on-on situations.

2005 (Sophomore): Saw action in all 11 games ... registere 18 tackles, seven of which were unassisted ... (vs. Navy). nothced a career-high eight tackles in his first career start. stood up a Navy ball carrier at the line on opening drive of th second half, cleaning the way for William Kershaw and other: to pile onto the back and force a third and long.

2004 (Redshirt Freshman): Saw action in two games ... did not record any statistics ... named defensive scout tean Player of the Week for his work in practice leading up to the Duke game.

2003 (Freshman): Redshirt season.

High School: A four-year letterwinner and starter at Thomas Jefferson High School in Tampa, Fla. ... recorded 74 tackles and seven sacks as a senior ... posted 80 tackles, 11 sacks and four fumble recoveries as a junior ... an honorable men tion all-state selection in 2002 ... first team All-North Sur Coast, All-Hillsborough County and All-Western Conferenc

MARYLAND FOOTBALL



ck as a senior ... an all-conference and all-district performer s a junior ... rated as the 18th-best defensive end in the naon by *Rivals.com* ... ranked as the 82nd-best player overall the state of Florida by the *Orlando Sentinel* ... Tampa efferson team went 13-2 in 2002, losing in the state finals school had nine Division I prospects his senior season . high school teammate of current Terp Donnie Woods ... ttered three years in basketball ... was also recruited by lichigan State, Notre Dame, South Carolina and Tulane ... gh school coach was Mike Simmonds.

ersonal: Jermaine Lemons was born November 15, 1984 . son of Curtis and Wanda Lemons ... carried a 3.5 gradebint average in high school ... majoring in family studies.

EMONS' CAREER STATISTICS

efense	G-GS	UT	AT	TT/Avg	TFL	Sacks	Int
004	2-0	0	0	0/0.0	0.0-0	0.0-0	0-0
005	11-2	7	11	18/1.6	0.0-0	0.0-0	0-0
areer	13-2	7	11	18/1.4	0.0-0	0.0-0	0-0

High School: A three-year letterwinner and starter at Randallstown High School in Randallstown, Md. ... transferred from Milford Academy after his freshman season ... posted 31 tackles (27 solo), a sack, one forced fumble and four interceptions his senior year ... also rushed 14 times for 211 yards and caught 38 passes for 422 yards and a touchdown ... notched 56 tackles and six interceptions while catching 28 passes and nine TDs as a junior ... senior honors include honorable mention all-state (Big School), second team All-Met (Baltimore Sun) and first team all-county ... a SuperPrep All-American ... an All-Atlantic region pick by PrepStar ... the 18th-ranked corner in the country and sixth-rated player overall in the state of Maryland by Rivals.com ... was selected as second team All-Met and all-Baltimore City/County by the Baltimore Sun as a junior ... also competed in track four years, specializing in the 200 meters, 400 meters and 300-meter hurdles ... was also recruited by Penn State, Pittsburgh, Purdue and Virginia Tech ... high school coach was Albert Howard.

Personal: Jamari McCollough was born February 6, 1987 ... son of Gregory and Pamela McCollough ... father played fullback at Bowie State in the '70s ... is a family studies major.





CORNERBACK 5-11 • 194 • FR.-RS BALTIMORE, MD. RANDALLSTOWN HS)

On McCullough: Second-year player who will be among a andful of comers competing for playing time this season ... ill start fall working at the boundary spot ... made noticeable trides in the spring.

005 (Freshman): Redshirt season.



LONG SNAPPER 6-2 · 251 · JR.-1V COLUMBIA, MD. (RIVER HILL HS)

On McDermond: Specialist who earned the duties of field goal (short) snaps last year ... performed well in his first season on the job ... Terps had no kicks blocked in 2006. 2005 (Sophomore): Played in all 11 games, serving as the Terps' first stringer on short snaps (kicks) ... was part of a unit that did not allow a blocked kick.

2004 (Redshirt Freshman): Did not see game action.

2003 (Freshman): Redshirt season.

High School: A three-year letterwinner at River Hill High School in Clarksville, Md. ... recorded nine tackles on special teams his senior year ... received the Minds In Motion Scholar-Athlete Award in 2000, 2001 and 2002 ... a recipient of the Boosters Athletic Scholarship Award for excellence in athletics and academics in 2003 ... high school coach was Brian Van Deusen.

Personal: Brendan McDermond was born August 12, 1984 in Philadelphia, Pa. ... son of Diane and James McDermond ... majoring in criminology and criminal justice.





DEFENSIVE TACKLE 6-4 · 312 · JR.-1V CHARLOTTE, N.C. (INDEPENDENCE HS)

On Moore: Talented third-year player who finished last season as the starter at defensive tackle ... good combination of size, speed and agility ... history at Maryland has been of slow starts, but very strong play at the end of the year ... fast start could mean an honors campaign in '06 ... originally signed as a grayshirt ... at nearly 300 pounds, posted the third-highest strength index (a measure of pound-for-pound strength) on the team ... an Iron Terp ... 365-pound clean in 2005 is a school record for defensive linemen.





2005 (Sophomore): Played in 10 games, starting the last three ... finished the season with 18 tackles (eight solo) and one tackle for loss ... (at UNC) ... first career start ... finished the day with a pair of tackles ... took down TB Ronnie McGill for a loss of five yards, his lone TFL of the season ... (vs. VT) ... recorded a season-high six tackles (two solo) ... (vs. Navy) ... finished with three tackles, including two solos ... stopped RB Matt Hall for no gain to set up fourth down near the end of the third period.

2004 (Redshirt Freshman): Played in each of the season's final eight games ... registered 12 tackles (six unassisted), 1.5 TFLs, one sack and three quarterback hurries ... (vs. WFU) ... tied a career high with four tackles, had a half-TFL and a QB hurry ... combined with D'Qwell Jackson to collapse the line and stop TB Chris Barclay for a four-yard loss in the second quarter ... hurried a Cory Randolph throw in the fourth quarter, forcing an incompletion and a third-and-long ... (at VT) ... finished with four tackles (one solo) ... recorded a QB hurry as he put pressure on Bryan Randall from the right side and leveled him as he released the ball in the first quarter ... (at CU) ... notched his first career sack, taking down Charlie Whitehurst for a loss of two yards ... (vs. GT) ... made his first career tackles, collecting three (two solo) ... (at Duke) ... made his collegiate debut.

2003 (Freshman): Redshirt season ... one of the standout performers for the scout team ... named scout team Player of the Week three times ... eamed the recognition the weeks of games against The Citadel, Clemson and NC State.

High School: A 2003 graduate of Independence High School in Charlotte, N.C. ... played just one year with the varsity ... had never played football but was asked to join the junior varsity team in his junior season based on his size ... made varsity as a senior and was one of four all-state performers from his school ... posted 107 tackles (69 unassisted), 12 tackles for loss and three sacks in his lone season with the varsity ... a first team all-state selection by the Associated Press ... led all defensive linemen in voting for all-state ... was also all-conference, all-county and all-district for the Patriots ... invited to play in the Shrine Bowl (North Carolina all-stars vs. South Carolina all-stars) ... team went 13-0 and beat its opponents by an average of 51-8 en route to the state championship ... teammate was consensus national player of the year and current Florida QB Chris Leak ... was also recruited by North Carolina, East Carolina, Wake Forest and Duke ... high school coach was Tommy Knotts.

Personal: Marchondray Moore was born June 9, 1985 ... son of Melvin and Lois Moore ... majoring in family studies first name is pronounced "dray."

MOOI	KE'S	GA		ER SI	TATE	STIC	S
Defense	G-GS	UT	AT	TT/Avg	TFL	Sacks	In

	0.00	• •		1111119		ouchs	1111
2004	8-0	6	6	12/1.5	1.5-4	1.0-2	0-0
2005	10-3	10	18	28/2.5	1.0-5	0.0-0	0-0
Career	18-3	14	16	40/2.2	2.5-9	1.0-2	0-0

JEREMY NAVARRE



DEFENSIVE END 6-3 · 263 · SO.-1V JOPPATOWNE, MD. (JOPPATOWNE HS)

On Navarre: Young defensive end who earned the starting role last season ... switched from fullback – where he worked in the spring of 2005 – to defensive end during fall camp ... has good hands and plays with good leverage ... had an outstanding spring ... should be improved after a year at the position and in the weightroom ... has added nearly 18 pounds since arriving at Maryland last spring.

2005 (Freshman): Played in all 11 games, starting 10 ... posted 25 tackles (2.5 for a loss) with one pass breakup ... (at UNC) ... in on a season-high tying five tackles ... (at FSU) ... had one of the finest games of his freshman campaign ... finished with three tackles, including two for losses ...



NAVARRE

tackled TB Lorenzo Booker for a five-yard loss in the fi quarter ... (vs. V7) ... recorded the first TFL of his care wrapping up RB Mike Imoh behind the line in the first quar ... (vs. WVU) ... registered a career-high five tackles ... (v Navy) ... finished with two tackles in his first career start became the first true freshman to start a season opener the Ralph Friedgen era.


High School: A three-year letterwinner and starter at Jo patowne High School in Joppatowne, Md. ... graduate high school early and enrolled at Maryland ... started both fullback and defensive end each of his last three yea as a prep ... a very productive player who posted nea-300 tackles in his final two seasons ... had 145 tackle (110 solo), 11 sacks and four fumble recoveries to go alo: with 15 receptions for 290 yards and three TDs his seni year ... posted 14 tackles in the state championship gan ... had 152 tackles, 11 sacks and six fumble recoveries a a junior ... a consensus first team all-state pick as a juni and senior ... first team All-Met (Baltimore Sun) both yea as well ... named Harford County defensive player of the vear as a senior and Baltimore Sun Athlete of the Year a junior ... a SuperPrep All-American and that publication No. 2 fullback in the nation ... an All-Atlantic region choir by PrepStar ... selected as a National Football Foundation Scholar-Athlete, an award his father also earned in 1981 team was 1A state runners up his senior season after goin from 4-5 to 8-5 en route to a state championship his juni year ... a state champion wrestler who went 88-2 in h prep career, closing with 71-straight wins before enrolling Maryland ... also recruited by Penn State, Boston Colleg and Virginia ... high school coach was Bill Waibel.

Personal: Jeremy Navarre was born March 16, 1987 son of George and Sherri Navarre ... wears a size 15 sho

... father also played football and wrestled at Joppatowr and was the school's first-ever state wrestling champ majoring in kinesiology.

NAVARRE'S CAREER STATISTICS

Defense	G-GS	UT	AT	TT/Avg	TFL	Sacks	I
2005	11-10	7	18	25/2.3	2.5-9	0.0-0	(



OFFENSIVE TACKLE 6-6 · 314 · JR.-2V POTTSTOWN, PA. (POTTSTOWN HS)

On Nixon: Physically-gifted tackle who started last season right tackle ... cut down on assignment errors as the season went on last year, but still needs to improve ... has good fer for a player his size ... will not play in 2006 ... plan is that h return for his senior season in 2007.

05 (Sophomore): Started all 11 games at right tackle posted 20 "big blocks" – second most on the team ... 's in on a line-high 703 offensive plays ... (at *FSU*) ... 'd the team's second-highest grade, posting three "big teks" with no penalties, sacks allowed or missed assignation in 65 plays ... (vs. UVa) ... recorded three pancake cks and had just one penalty with no sacks allowed in offensive plays.


04 (Redshirt Freshman): Played in six games with one Int ... posted six "big blocks" while allowing three sacks d being called for one penalty in 201 plays ... (at CU) ... it career start ... registered one "big block" ... (vs. TU) ... the two "big blocks" in 32 offensive plays.

03 (Freshman): Redshirt season.

gh School: A four-year starter and letterwinner at Pottwn (Pa.) High School ... played offensive tackle, defensive kle, nose guard and defensive end ... averaged over a pancake blocks a game in '02 ... did not allow a sack J unior year ... first team all-league and all-area on both les of the ball ... first team All-Southeast Pennsylvania the *Philadelphia Inquirer* at offensive tackle as a senior rated as the 25th-best offensive tackle in the nation by *PN.com*'s Tom Lemming ... *SuperPrep*'s 15th-rated player the in the state of Pennsylvania ... started at tackle as a 4, 270-pound ninth grader ... also competed in track & field top marks include a 53-foot mark in the shot put and 135 et in the discus ... selected Maryland over West Virginia, C State, Virginia, Purdue and Penn State ... high school ach was Jody Cwik.

rsonal: Brandon Nixon was born December 2, 1984 ... n of Darryl Nixon and Margo Boekhoudt ... majoring in nily studies.





FFENSIVE GUARD -2 * 298 * SO.-SQ ERMANTOWN, MD. VORTHWEST HS)

n Oliver: An invited walk-on in 2004 who worked at left ard last year ... will likely work with the offensive scout am.

05 (Redshirt Freshman): Did not see game action ... med offensive scout team Player of the Week for his work practice leading up to the Clemson game.

04 (Freshman): Redshirt season.

High School: A three-year letterwinner at Northwest High School in Germantown, Md. ... named all-league and allcounty as a senior ... honored as a member of the Northwest All-Half Decade Team ... selected as Most Improved Player in 2002 ... also lettered in track and field and wrestling ... high school coach was Randy Trivers.

Personal: Lee Oliver was born February 11, 1986 ... parents are Sonnie and Jim Oliver ... enrolled in the College of Letters and Sciences.

WIDE RECEIVER 6-0 • 188 • SO.-1V HACKENSACK, N.J. (HACKENSACK HS)

On Oquendo: Promising second-year receiver who will get a look in the slot ... played some in the slot as a true freshman while seeing time on special teams as well ... a heady player who is fast and tough ... will enter fall camp as the team's punt returner ... has good hands ... led the team in special teams tackles last year.

2005 (Freshman): One of four true freshmen to see action in all 11 games ... started the finale against NC State ... finished the season with three receptions for 20 yards ... outstanding on special teams, finishing with 10 tackles and two fumble recoveries ... fumble recoveries were against West Virginia and Boston College ... (vs. NCSU) ... first career start ... finished with a season-high two receptions for 10 yards.

High School: A three-year letterwinner and starter at Hackensack (N.J.) High School ... played wide receiver and safety ... career-best numbers in 2004 included 45 receptions for 843 yards with nine touchdowns ... also returned seven punts (125 yards), 12 kickoffs (293 yards) and notched 81 tackles (53 solo) to go along with two sacks and three interceptions ... led his team in tackles as a junior with 94 while catching 27 passes for 540 yards and seven touchdowns ... returned two kicks and one punt for TDs as a junior ... first team allstate by the Associated Press and Newark Star Ledger as a senior ... also an all-league and all-county pick as a junior and senior ... recipient of the Madison Square Garden High School Heisman ... an All-East region selection by PrepStar ... team went 10-2 and lost in the state championship game his senior year ... lettered four years in track and was one of the state's top hurdlers ... 2005 time of 7.62 in the high hurdles was fourth-best in the country ... was also recruited by Virginia Tech, Boston College, Purdue and Rutgers ... high school coach was Ralph Dass.



Personal: Daniel Oquendo Jr. was born July 8, 1987 ... son of Ana Garcia and Daniel Oquendo ... enrolled in the College of Letters and Sciences ... last name is pronounced "oh-KEN-doh."

OQUENDO'S CAREER STATISTICS Receiving G-GS Rec. Yds. Avg. TD Long 2005 11-1 3 20 6.7 0 10 STEVE PFISTER DISTER

LINEBACKER 6-2 · 217 · FR.-RS COLUMBIA, MD. (MOUNT ST. JOSEPH HS)

On Pfister: Player in his second year who will likely work with the defensive scout team ... walked on in 2005.

2005 (Freshman): Redshirt season.

High School: Lettered three years in football, his most recent at Mount St. Joseph High School in Baltimore ... spent his first two years at Long Reach HS ... in nine games as a senior, led his team in tackles (93), sacks (5), tackles for loss (10) and blocked kicks (5) ... first team all-city ... a Baltimore Touchdown Club All-Star and Super 22 selection ... All-MIAA first team ... also lettered four years in lacrosse

... high school coach was Mike Working.

Personal: Steven Pfister Jr. was born June 8, 1987 in Columbia, Md. ... son of Steven and Theresa Pfister ... major is criminology and criminal justice.



LINEBACKER 6-2 · 223 · SO.-1V MANCHESTER, N.H. (MANCHESTER CENTRAL HS)

On Philistin: Athletic linebacker who saw significant action as a backup in his true freshman season ... will be in the mix this year at the "Sam" spot ... got better as the year went on last season ... is the team's fastest linebacker ... an Iron Terp with the seventh-highest strength index on the team ... posted a 40 ½-inch vertical jump in spring testing.

2005 (Freshman): Played in 10 of 11 games ... lone game he did not play was the season-opener ... finished fourth on the team among true freshmen in tackles, notching seven (five solo) ... also had 0.5 tackles for loss and a QB hurry ... (*at NCSU*) ... finished with a season-high tying two tackles (one solo) and shared his his first career TFL ... (*at UNC*) ... recorded a pair of solo tackles ... (*vs. VT*) ... finished the day with one tackle and the first quarterback hurry of his career.

High School: A four-year letterwinner and three-year starter at Manchester Central High School in Manchester, N.H. ... played inside linebacker and tailback his last two years after starting at defensive end as a sophomore ... finished his senior season with 108 tackles, one interception (returned for a TD), 4.5 sacks, one blocked punt (that he recovered and returned for a TD) and one fumble recovery ... also rushed for 1,002 yards and 13 touchdowns, averaging 8.5 yards per carry ... had 27 career sacks ... a three-time all-state selection who was New Hampshire state player of the year in 2004 ... rated as the No. 5 outside linebacker in the country by ESPN.com's Tom Lemming ... a PrepStar All-American ... an All-New England pick by SuperPrep (third-rated player in the region) ... team won state championships all four years he played including a 13-0 season in '04 ... team was 47-3 in his career ... lettered two years in track (sprints and shot put) ... also recruited by Ohio State, Michigan, Boston College and West Virginia ... high school coach was Jim Schubert.



Personal: Dave Philistin was born September 24, 1986 ... son of Liz Murphy ... brother, Jacques, was an All-American nose tackle at Norfolk State ... enrolled in the College of Letters and Sciences.

PHILISTIN'S CAREER STATISTICS Defense G-GS UT AT TT/Avg TFL

 Defense
 G-GS
 UT
 AT
 TT/Avg
 TFL
 Sacks
 Int.

 2005
 10-0
 5
 2
 7/0.7
 0.5-0
 0.0-0
 0

 (a)
 D)(a)
 (b)
 (c)
 <t





PUNTER 6-0 · 205 · SR.-3V PITTSFORD, N.Y. (PITTSFORD SUTHERLAND HS)

On Podlesh: Two-time Ray Guy Award semifinalist now in his final year as the Terrapins' punter ... a good athlete with a strong leg ... strength as a punter is his consistency ... excels at placement and directional kicks ... also serves as the Terps' holder ... has not had a punt blocked in his th years on the job ... has three of the top seven punting av age seasons in Maryland history ... second all-time in sch history for punting average ... an Iron Terp with impress strength and speed numbers ... set the school record fr punter in the spring with a 325-pound clean and a 4.44 ti in the 40-yard dash in spring testing.

2005 (Junior): Started all 11 games at punter ... secr team All-ACC behind Ray Guy Award winner Ryan Pla emeier of Wake Forest ... an Academic All-ACC selection ranked second in the ACC and 13th in the nation in punt average at 43.6 yards per punt ... (at UNC) ... averaged 4 yards on four punts ... downed three inside the 20-yard line (at FSU) ... averaged 43 yards on four punts ... had first p of the game downed at the two-yard line ... long boot of day was 57 yards ... (vs. VT) ... averaged 43.6 yards on t punts ... deadened a 54-yard punt at the Hokie one-yard l late in the third quarter ... (vs. UVa) ... averaged 49.5 ya on two punts ... first punt of the game went 52 yards to Cavalier 13-yard line ... (at WFU) ... in the battle betwe the ACC's top two punters (Podlesh and Ryan Plackemeir Podlesh came out on top with an average of 49.7 ya on six punts ... pinned the Deacons inside the 20 with 49-vard punt in the first quarter ... had his punt downed the two-yard line by Josh Wilson ... booted a 60-yarder the fourth quarter, his longest of the day ... had an amaz 47.7-yard net average on the day ... earned ACC Special of the Week honors ... (vs. CU) ... averaged 47.3 yards three punts ... booted a 59-yard punt in the fourth guar leaving Clemson to start at their own 14 after a short rete ... (vs. Navy) ... averaged 49.5 yards on two punts, his b being a season-long 61-yarder.

2004 (Sophomore): Started all 11 games at punter ... second team All-ACC pick ... a Ray Guy Award semifina ... seventh in the nation with a net punting average of 3! ... second in the ACC and 10th nationally with an avera of 43.8 yards per punt ... dropped 33 percent (21-of-63) his punts inside the opponents' 20-yard line ... (at VT) averaged 43.3 yards on six punts with two downed insi the Hokies' 20-yard line and one within their 10-yard line had a 46-yard punt downed at Virginia Tech's 16-yard li in the second guarter ... longest punt of the night (47 yard downed at the Hokies' nine-yard line in the fourth quarter (vs. FSU) ... punted eight times and averaged 45.0 yai per punt ... downed punts of 52, 44 and 37 yards inside f Florida State 20 ... (at CU) ... punted seven times and av aged 40.6 yards per punt ... downed three kicks inside t Clemson 20, including a 45-yard punt downed on the Tige seven-yard line in the first quarter ... downed punts of 30 a 31 yards inside the Clemson 15 in the fourth guarter ... (NCSU) ... averaged 45.2 yards on 11 punts with two put downed inside the Wolfpack's 10-yard line ... had a care long 70-yard punt in the second guarter that was down on NC State's five-yard line ... 51-yard punt at the end the third guarter was downed on the Wolfpack's seven-ya line ... (vs. GT) ... named ACC Special Teams Player of t Week ... had an outstanding game, averaging 49.8 yards nine punts with one punt downed within the Georgia Te 10-yard line ... had a season-long 59-yard punt in the fi guarter ... had a 39-yard punt downed on the Yellow Jac nine-yard line in the second guarter ... (at WVU) ... average 46.5 yards on two punts ... had his first punt of the gar downed on West Virginia's nine-yard line ... punt was al

longest of the day (49 yards) ... (vs. NIU) ... averaged 7 yards on three punts ... first punt of the game went for yards and pinned Northern Illinois at their 15-yard line ... d a net average of 50 yards for the game.

03 (Redshirt Freshman): Starting punter for all 13 nes ... a second team All-ACC selection ... a Ray Guy ard semifinalist ... finished the regular season second the ACC with a 42.3-yard average per punt, which was fifth-best single-season mark in school history and best er by a freshman ... (at WFU) ... averaged 37.8 yards on r punts with two downed within the 20-yard line ... had a punt downed within the 10-yard line ... (at NCSU) ... araged 46 yards on five punts ... had one downed inside State's 20-yard line ... longest punt of the night went for yards in the first quarter ... (vs. UNC) ... averaged 38.5 ds on his two punts of the game ... had one downed on rth Carolina's 3-yard line in the fourth quarter ... his other

punt of the game was fumbled and recovered by the Terps, as it hit a North Carolina player in the back on the Tar Heels' 12-yard line ... (vs. Duke) ... had four punts for a 42.8-yard average ... longest of the night was 46 yards ... his last punt of the game was downed at Duke's 2-yard line ... (vs. CU) ... finished with seven punts for a 41-yard average ... three of his punts were downed within the 20-yard line and two within the 10 ... had one downed on Clemson's 1-yard line in the fourth guarter ... five of his seven punts were kicked into the wind ... (vs. WVU) ... only punt of the night traveled 58 yards and was downed at West Virginia's 4-yard line ... (vs. The Citadel) ... his only punt of the game was for 60 yards, and was downed within the 20-yard line ... forced two touchbacks on three kickoffs ... (at FSU) ... averaged 43.7 yards per kick on seven punts for 306 yards ... his longest kick of the night was 52 yards ... had three punts downed within the 20-yard line ... (at NIU) ... was outstanding in his first game at the collegiate level, averaging 45.4 yards on



his eight punts ... had four downed inside the 20-yard line and one inside the 10 ... his longest punt of the night was 63 yards, longest by a Terp in over two years.

2002 (Freshman): Redshirt season.

High School: A three-year letterwinner and 2002 graduate of Pittsford Sutherland High School (near Rochester, NY.). punted and also played fullback and linebacker as a senior ... named first team all-state as a scholar-athlete by the New York coaches' association ... earned all-region honors from SuperPrep and first team all-state honors as a punter/kicker from the New York State Writers Association in 2001 after connecting on 4 of 6 field goal attempts (including kicks of 47 and 37 yards) and punting for a 40.7-yard average ... in addition, 86 percent of his kickoffs resulted in touchbacks ... also totaled 92 tackles, five sacks, 638 rushing yards and nine touchdowns while playing on both sides of the ball ... was selected first team All-Greater Rochester by the Rochester Democrat & Chronicle and first team All-Monroe County ... posted the fastest 200- (21.58) and 400-meter times (50.5) in the state as a junior ... ran the third leg of the state title-winning 4x100 relay team in 2000 ... also recruited by Penn State, Syracuse, Michigan State, Wisconsin and Stanford ... high school coach was Scott Barker.

Personal: Adam Podlesh was born August 11, 1983 ... son of Jack and Jean Podlesh ... is a marketing major ... last name is pronounced "PAHD-lesh."

PODLESH'S CAREER STATISTICS

JOSH

Punting	G-GS	Punts	Yds	Avg	120	110	LP
2003	13-13	53	2,241	42.3	22	9	63
2004	11-11	63	2,755	43.7	21	9	70
2005	11-11	44	1,918	43.6	17	8	61
Career	35-35	160	6,914	43.2	60	26	70



QUARTERBACK 6-3, 200, SO.-TR WOODLAND HILLS, CALIF. (WM. HOWARD TAFT HS/ FLORIDA)

On Portis: Transfer from the University of Florida who should be a factor at quarterback in 2007 ... will sit out 2006 due to NCAA transfer rules ... one of the first players in Ralph Friedgen's five-plus years to bring the run-pass skills that seem to best fit the Friedgen offense ... an excellent runner with a live arm ... set school record for 40-yard dash time for quarterbacks in spring testing. 2005 (Freshman @ UF): Saw action in six of Florida's 11 games ... decided to transfer prior to the Gators' trip to the Outback Bowl ... was 6-of-11 for 81 yards with no touchdowns and one interception ... was also the team's fourth-leading rusher heading into the bowl game with 24 carries for 163 yards (5.6 avg.) ... led the Gators in rushing twice (at Kentucky and vs. Wyoming) ... top passing day was a 3-for-5 performance for 45 yards against Mississippi State ... season-high rushing day saw him carry the ball eight times for 59 yards at Kentucky ... career-high 29-yard carry to the one-yard line set up a DeShawn Wynn touchdown.

High School: A three-year letterwinner at William Howard Taft High School in Woodland Hills, Calif. ... threw for 2,294 yards and 36 touchdowns with only seven interceptions ... he also ran for 865 yards with 13 rushing TDs ... as a junior, he threw for 1,881 yards with 21 touchdowns while rushing for 245 yards and three touchdowns ... an all-state selection as a senior ... was also league Offensive Player of the Year and first team all-city in Los Angeles ... rated the fifth-best dual threat quarterback in the country by Scout.com ... high school coach was Troy Starr.

Personal: Josh Portis was born July 14, 1987 ... son of Patricia Portis ... cousin is Washington Redskins running back Clinton Portis ... enrolled in the College of Letters and Sciences.

PORTIS' CAREER STATISTICS

Passing	G-GS	Att (Comp	Int	Yds	Pct	TD	LP
2005 (@ U	F) 6-0	6	11	1	81	.545	0	28
Rushing	G-GS	ļ	Att	Net	Avg		٢D	LP
2005 (@ UI	F) 6-0		24	163	6.8		0	30






WIDE RECEIVER 5-11 • 187 • SR.-1V ANNAPOLIS, MD. (ANNAPOLIS HS)

On Powell: Senior slot receiver who has been an integral part of the Terps' kick coverage teams ... walked-on in 2002 ... has good quickness and reliable hands ... an Iron Terp with the sixth-highest strength index on the team ... posted a 525-pound squat in spring testing, highest among receivers.

2005 (Junior): Played in all 11 games, seeing action primarily on special teams ... recorded seven tackles (four solo) ... was in on a career-high two stops against Clemson and posted special teams tackles against Navy, Wake Forest, Temple, Boston College and NC State.



2004 (Redshirt Sophomore): Played in one game ... did not record any statistics ... named offensive scout team Player of the Week for his work in practice in the week leading up to the Clemson game.

2003 (Sophomore): Redshirt season.

High School: A one-year letterwinner at Annapolis High School in Annapolis, Md. ... transferred to Annapolis after spending two years as a prep in Canada, playing football, rugby and volleyball ... played tight end and linebacker in high school ... lettered in wrestling at AHS as well ... high school coach was Roy Brown.

Personal: Gregory Powell was born March 19, 1984 in Annapolis ... son of Dawn and Dean Powell ... uncle, Alan Pastrana, played football for Maryland in the late '60s and later for the Denver Broncos cousin is professional motocross rider and X Games gold medalist, Travis Pastrana ... a kinesiology major ... lists bull riding and triathlons as activities in which he has participated.

RANDOLPH



OFFENSIVE TACKLE 6-5 · 285 · SO.-1V COLUMBIA, MD. (WILDE LAKE HS)

On Randolph: Sophomore who made the switch fridefense to offense before last season and performed we enough to see the field in his first year at tackle ... has on 41 pounds since arriving at Mvaryland ... moves very will had an outstanding spring ... an Iron Terp for the secc straight year ... has the 10th-highest strength index on team and second-highest among offensive linemen.

2005 (Redshirt Freshman): Saw action in four games had two "big blocks" and allowed two sacks in 56 plays was not called for any penalties ... highest grade of season came in limited action against Clemson, but b effort was in his play at Temple ... spelled Brandon Nix in the NC State game.

2004 (Freshman): Redshirt season.

High School: A two-year letterwinner and starter at Wi Lake High School in Columbia, Md. . . . attended Sandalwc High School in Jacksonville, Fla., as a sophomore . . . prim



FOOTB

layed defensive end but also started at offensive guard senior finished his career at WLHS with 157 tackles 14 sacks in his two seasons ... recorded 85 tackles, 10 s, eight sacks and batted down five passes as a senior *SuperPrep* All-American and Mid-Atlantic region pick ... repStar All-American ... a second team All-Met selection the Baltimore Sun as a senior ... all-county as a junior and or ... also competed in track three years and basketball ... an early commit who also considered Penn State and Inia ... high school coach was Douglass DuVall.

sonal: Dane Randolph was born September 4, 1986 ... of Angela Randolph and Kevin Coley ... enrolled in the ege of Letters and Sciences ... mother is an officer in Navy stationed at Fort Meade ... has lived in Maryland, ida, West Virginia, Canada and Portugal due to military kground ... carried over a 3.2 GPA in high school.

ionter Keddick



\FETY 1 • 199 • JR.-RS \N DIEGO, CALIF. IORSE HS/NAVY)

Reddick: Player in his second year who will compete strong safety this season ... sat out last season after isferring from Navy ... a hard-working player ... saw hificant action in his first two years at the Naval Academy played comer for the Midshipmen ... runs well and is an eptional leaper (40-inch vertical jump) ... showed a nose the ball in the spring.

5 (Redshirt Sophomore): Sat out due to NCAA transfer s.

4 (Sophomore (Navy): Played in all 12 games, startthe last 10 at cornerback ... recorded 52 tackles, had re PBUs, blocked an extra point and led the team with re interceptions ... (vs. UNM) ... posted eight tackles in solo) in the Emerald Bowl ... (vs. Army) ... had five kles, broke up a pass and blocked an extra point ... Air Force) ... posted a career-high seven tackles and rcepted two passes.

IS (Freshman @ Navy): Played the final six games of the son ... missed the first seven after suffering an injury in camp ... played primarily on special teams.

h School: A three-year letterwinner at Morse High School an Diego, Calif. ... played defensive and strong safety ... m captain his senior year and most valuable player as a or and senior ... also lettered four years in basketball and re years in track ... defensive player of the year as a junior his basketball team ... was also recruited by Colorado te ... high school coach was John Shacklett. Personal: Hunter Reddick was born June 5, 1984 in San Diego ... son of Toni Reddick ... major is mathematics.

REDDICK'S CAREER STATISTICS

Defense	G-GS	UT	AT	TT/Avg	TFL	Sacks	Int.
2003 (@ 1	Navy) 6-0	0	0	0/0.0	0.0-0	0.0-0	0-0
2004 (@ 1	Navy)12-10	29	23	52/4 3	0.0-0	0.0-0	3-8
2005			D	id not play			
Career	18-10	29	23	52/2.9	0.0-0	0.0-0	3-8

ROBERTS



PLACEKICKER 6-1 • 194 • JR.-1V FALLSTON, MD. (JOHN CARROLL HS/ KINGS COLLEGE)

On Roberts: First-year kicker with a big leg ... handled kickoff duties last year and will compete for that job again this season ... did not play in 2004 ... posted the best squat among placekickers (490).

2005 (Sophomore): Played in all 11 games ... handled kickoff duties ... posted 11 touchbacks in 59 kickoffs ... kicked just one ball out of bounds.

2003 (Freshman @ K.C.): Spent one season at Kings College in Wilkes-Barre, Pa. ... handled some kickoff duties and had one punt for 32 yards ... punt was downed inside the 20-yard line.

High School: A three-year letterwinner at John Carroll High School in Bel Air, Md. ... also lettered in soccer, wrestling and track and field ... high school coach was Sean Ireton.

Personal: Christopher Roberts was born January 21, 1985 ... parents are Jeanne and John Roberts ... majoring in chemistry.

OMARR SAVAGE



DEFENSIVE END 6-5 • 284 • JR.-2V PISCATAWAY, N.J. (PISCATAWAY HS)

On Savage: Fourth-year junior who saw his most significant action last season ... has long arms and good size ... has improved on playing with his pads lower, something he struggled with when he first arrived at Maryland ... has shown the ability to get upfield.

2005 (Sophomore): Played in all 11 games, starting the season finale against NC State ... finished the season with nine tackles (four solo), a sack , a tackle for loss and one fumble recovery ... (at NCSU) ... lone start of the season produced his finest effort ... finished with a career-high four tackles and a sack ... third quarter, two-yard sack of Marcus Stone produced an intentional grounding call.

2004 (Redshirt Freshman): Saw action in six games ... posted four tackles (all solo) with a TFL and a sack ... (vs. *FSU*) ... posted his first career sack, stopping Wyatt Sexton for a two-yard loss ... (vs. *TU*) ... recorded three solo tackles, the first of his career and a season-high.

2003 (Freshman): Redshirt season.

High School: A 2003 graduate of Piscataway (N.J.) High School ... a three-year starter at defensive end who also saw time as a starter at tight end ... posted 147 career tackles ... had 57 tackles, 30 tackles for a loss, three sacks and one fumble recovery as a senior ... made 55 tackles, 12 for a loss, six sacks, three forced fumbles and two interceptions as a junior ... an all-state selection and Super 100 pick (New Jersey Coaches Association) in 2002 ... an all-region selection by SuperPrep in 2002 ... earned all-group, all-division, all-county, all-area and all-conference honors as a junior and senior ... helped lead his team to a 12-0 record and the Central Jersey Group 4 state title as a senior ... Piscataway allowed just 5.7 ppg that season ... also competed in track, where he had a personal record of 150 feet in the javelin ... was recruited by Boston College. Clemson and his hometown team, Rutgers ... high school coach was Joe Kuronyi.

Personal: Omarr Savage was born January 27, 1985 ... son of Sally and Abdullah Savage ... majoring in criminology and criminal justice.

SAVA	GE'S	C	AR	EER S	TAT	ISTIC	S:
Defense	G-GS	UT	AT	TT/Avg	TFL	Sacks	Int
2004	6-0	4	0	4/0.7	1.0-2	1.0-2	0-0
2005	11-1	4	5	9/0.8	1.0-2	1.0-2	0-0

17-1 8 5 13/0.8

Career

2.0-4 2.0-4 0-0





LONG SNAPPER 6-0 * 230 * SO.-1V DERRY, PA. (DERRY AREA)

On Schmitt: Third-year player who took over long snapping duties last season ... Terps continued their streak of seasons without a punt blocked, the second-longest in the nation (none since 1999) ... recorded a 525-pound squat in spring ... does a good job of getting down field in punt coverage.

2005 (Redshirt Freshman): Served as long snapper in all 11 games ... did not have a punt blocked or an errant snap ... finished the season with three tackles (one unassisted) and a forced fumble.

2004 (Freshman): Redshirt season ... named defensive scout team Player of the Week for his work in practice leading up to the West Virginia game.

High School: A three-year letterwinner at Derry Area High School in Derry, Pa. ... two-way player started at five different positions over his career ... was a Keystone Conference All-Star ... played quarterback at the Foothills Football Classic

... three-year starter and letterwinner on the basketball and volleyball teams ... a first team all-section and second team all-district setter in volleyball ... high school coach was Jim Paul.

Personal: Andrew Schmitt was born June 2, 1985 ... parents are Tina and Ed Schmitt ... brother, Kyle, played center for the Terps from 2000-04 and is currently with the Arizona Cardinals ... nickname is "Duey" ... majoring in geography and GIS cartography.

SCHI	ΛΙΤΤ	S				
CARE						
Defense	G-GS	UT	AT	TT/Avg	TFL	Sacks
2005	11-0	1	2	3/0.3	0.0-0	0.0-0

SCHULTZ



LINEBACKER 6-1 • 234 • FR.-RS GRETNA, LA. (DELASALLE HS/TOWSON)

On Schultz: Linebacker who joined the Terps in spring of 2006 after redshirting his first year at Towson (Md.) University ... 365-pound bench tied for highest among inside linebackers.

2005 (Freshman @ Towson): Redshirt season.

High School: A four-year letterwinner at DeLaSalle High School in New Orleans, La. ... recorded 78 tackles, 11 TFLs, six sacks on defense while registering 44 pancake blocks and five receptions for 158 yards on offense his senior year ... played every position other than quarterback, defensive back, kicker and punter his senior year ... an All-Metro, allregion, All-Elite (Catholic Schools) selection ... also lettered three years in basketball and one in rugby ... high school coach was Richard Walker.

Personal: Alex Schultz was born February 7, 1986 in Hot Springs, Ark. ... son of Dr. Melvin Schultz ... is one of seven children (has three brothers, three sisters) ... father played football at Harvard from 1964-67 ... majoring in physiology and neurobiology.





QUARTERBACK 6-0, 172, SO.-RS BROOKVILLE, MD. (SHERWOOD HS/ WEST VIRGINIA)

Int

0-0

On Sheahin: Signal caller in his second year at Maryland after transferring from West Virginia prior to the 2005 season ... eligible to play this year after sitting out last season ... a right-handed clone of fellow WVU transfer Scott McBrien in that he is quick and has a live arm, and did not experience playing time in Morgantown as McBrien had before transferring ... recorded a 36 1/2-inch vertical jump in spring testing.

2005 (Redshirt Freshman): Sat out due to NCAA tranrules ... worked with the scout team offense ... namet fensive scout team Player of the Week for his work lead up to the Temple game.

2004 (Freshman @ WVU): Redshirt season.

High School: A three-year letterwinner at Sherwood H School in Sandy Spring, Md. ... passed for over 1,200 ya his senior year ... an honorable mention All-Met pick by *Washington Post* ... also an all-county and all-league f ... selected to play in the East-West All-Star game his se year ... team was 10-2 and 4A state runner-up in 2002 high school coach was Tom Crowell.

Personal: Robert Sheahin Jr. was bom May 10, 1985 ... of Bob and Linda Sheahin ... majoring in communicati ... brother, Chris, spent one year on Navy's football tean lists his parents as the people he most admires.

SKINNER



WIDE RECEIVER 6-2 · 205 · FR.-RS ST. PETERSBURG, FLA. (BOCA CIEGA HS)

On Skinner: One of a number of receivers who show promise in their first year with the Terps ... will get a lithis season ... a high school quarterback who has the buspeed and quickness to make an impact ... hard workerhas a long wingspan (6'-9") ... has a 36-inch vertical jur-

2005 (Freshman): Redshirt season ... Defensive Sc Team Player of the Year ... named scout team Player of Week for his work in practice leading up to the West Virg and North Carolina games.

High School: A three-year letterwinner and starter at Bi Ciega High School in Gulf Port, Fla. ... played quarterba comerback and linebacker in his three years ... in the Bog run-oriented offense, he rushed for 917 yards on 97 can with 13 touchdowns ... was 32-of-61 for 382 yards pass with six touchdowns ... rushed for 200 yards in his team's lo playoff win ... also returned an interception and a punt for touchdown in 2004 ... named Pinellas County Player of Year by the St. Petersburg Times ... team captain who v All-Sun Coast, all-conference and a Pinellas County all-... was his team's defensive player of the year as an outs linebacker his sophomore season ... an All-Southeast red selection by PrepStar ... team won its district his senior y ... also a two-year letterwinner in basketball ... was a recruited by UCF, Ole Miss, Iowa State, Michigan State a Georgia Tech ... high school coach was Jean Gordon.

sonal: Terrell Skinner Jr. was born February 24, 1987 on of Yvonne and Terrell Skinner ... father is a police ctive ... majoring in pre-physical therapy.



JARTERBACK 1 • 214 • SO.-1V OLA, PA. ONESTOGA VALLEY HS)

Steffy: Redshirt sophomore who will look to compete for starting job this season ... an intelligent, athletic quarack ... has a strong arm and throws a nice ball ... has d feet ... showed in the spring that the redshirt season helped him both physically and mentally ... recorded chool record for quarterbacks with a 355-pound bench is in spring testing.

5 (Sophomore): Redshirt season.

4 (Freshman): Played in six games ... completed 12 2 passes for 132 yards ... (at UVa) ... came in late in fourth quarter, completing 2 of 6 passes for 48 yards ... nected with Vernon Davis across the middle for a 43-yard ipletion, the longest of his career ... (vs. *GT*) ... came in ng the third quarter and completed 5 of 9 passing atpts for 38 yards ... hit Steve Suter along the right sideline a 3rd-and-8 for 13 yards and a first down in the third rter ... connected with Davis for a 13-yard completion on a *x*-action pass in the fourth quarter, leading the Terps down field where they scored their only touchdown of the game *x*. *TU*) ... made his debut at the collegiate level, entering game late in the third quarter ... rushed for three yards wo carries and attempted three passes ... scrambled to : up 14 yards on a run in the fourth quarter.

h School: A four-year letterwinner and starter at Conesa Valley High School in Lancaster, Pa. ... took over the ting job midway through his freshman year ... was 397-654 (60.7%) for 5,587 yards with 51 touchdowns and 25 rceptions for his career ... last two seasons were his best ne completed 283 of 447 passes for 3,781 yards and 34 with only 13 interceptions ... rushed for 929 yards and ouchdowns in his career ... a SuperPrep All-American all-Northeast region selection ... an all-region pick by pStar ... first team all-section as a junior and second n as a senior ... named his section's Offensive Back of Year as a junior ... also honorable mention all-state as enior ... led his school to the District III championship he after taking over as the starting QB midway through reshman season ... a four-year letterwinner in basketball ust the second player in school history to record 1,000

points in his career ... was recruited by Penn State, Clemson, Virginia Tech and Michigan State ... high school coach was Gerald Novak.

Personal: Jordan Steffy was born September 26, 1985 ... son of Shari Steffy-Long and Arnie Long ... an excellent bowler (best game is a 243), his grandmother owns the local lanes ... volunteered in his free time with the Special Olympics as a prep ... enrolled in the College of Letters and Sciences.

STEF	FY'S	CA	REE	R S	ΤΑΤΙ	STI	CS	5
Passing	G-GS	Att	Comp	Int	Yds	Pct	TD	LP
2004	6-0	32	12	1	132	.375	0	43
2005			Red	shirt se	ason			
Career	6-0	32	12	1	132	.375	0	43
Rushing	G-GS		Att	Net	Avg	1	D	LP
2004	6-0		24	(-31)	(-1.3)		0	14
2005			Red	shirt se	ason			
Career	6-0		24	(-31)	(-1.3)		0	14



ELIGHARD TAYLOR



CORNERBACK 5-10 · 194 · SO.-1V CENTREVILLE, VA. (CENTREVILLE HS)

On Taylor: Third-year comerback who saw marked improvement last season ... athletic player who could compete for playing time this season ... played mostly on special teams last year ... an Iron Terp the last two years ... ran spints (60 meters) for the Terp track team in the spring of 2006 ... posted a 37½-inch vertical jump in the spring.

2005 (Redshirt Freshman): Played in seven games, including each of the last four ... made one assisted tackle ... (at NCSU) ... recorded first career tackle.

2004 (Freshman): Redshirt season ... did not get much work due to a shoulder injury.

High School: A three-year letterwinner and two-year starter at Centreville (Va.) High School ... played tailback, comerback and outside linebacker ... in nine games, rushed for 1,452 yards (161.3 ypg) and 16 touchdowns ... also had two receiving TDs ... rushed for over 750 yards in six games as a junior, but moved to OLB in the last four games to help a depleted defense ... second team all-state (Virginia High School Coaches Association), all-distnct and all-region as a senior ... also earned second team All-Met honors from *The Washington Post* ... selected to George Michael's "Golden 11" team ... a Mid-Atlantic all-region pick by *SuperPrep* ... also an all-region selection by *PrepStar* ... lettered three years in basketball ... was also recruited by Georgia Tech and Boston College ... high school coach was Mike Skinner.

Personal: Richard Taylor was born November 5, 1985 ... son of Curtis and Abigail Taylor ... brothers played football at Purdue (Curtis) and South Carolina State (Steve) ... is a communication major.

TAYL	OR'S	C/	AR	EER S	TATI	STIC	S
Defense	G-GS	UT	AT	TT/Avg	TFL	Sacks	Int
2005	7-0	0	1	1/0.1	0.0-0	0.0-0	0-0





OFFENSIVE GUARD 6-4 · 328 · SO.-1V HARRISBURG, PA. (BISHOP MCDEVITT HS)

On Thomas: Offensive guard who will be fighting for playing time and possibly a starting spot this year ... very physical, athletic player ... has a 78-inch wingspan ... recorded the second-best squat (655 pounds) among offensive linemen in spring testing last year ... did not test in 2006.

2005 (Redshirt Freshman): Played in all 11 games, starting one ... posted three "big blocks" and allowed one sack in 162 total plays ... (*at NCSU*) ... team's highest-graded lineman ... (*at TU*) ... earned first career start.

2004 (Freshman): Redshirt season ... offensive scout team Player of the Week for his work in practice the week of the Northern Illinois game.

High School: A three-year letterwinner and starter at Bishop McDevitt High School in Harrisburg, Pa. ... played offensive tackle all three years while spending significant time at defensive tackle as a junior and senior ... allowed no sacks in his junior or senior seasons while only giving up one as a sophomore ... had over 40 pancake blocks as a senior ... was the lone returning starter on a line that ended up blocking for the state's leading rusher, sophomore LeSean McCoy, who had 2,561 yards in 10 games in 2003 ... a *SuperPrep* All-American and All-Northeast region selection ... first team all-state as a senior ... first team all-conference as a junior and senior ... an honorable-mention pick by *PrepStar* ... lettered three years in basketball ... also recruited by Notre Dame, Tennessee and Penn State ... high school coach was Jeff Weachter.

Personal: Jaimie Thomas was born August 22, 1986 ... son of Jerome and Charley Thomas ... member of the National Honor Society ... carried over a 3.7 grade-point average in high school ... brothers Jonathan and Joseph both attend Maryland ... enrolled in the College of Letters and Sciences.

GLIEIS TURNER



QUARTERBACK 6-3 • 217 • FR.-RS WEST HILLS, CALIF. (CHAMINADE HS)

On Turner: Redshirt freshman who will be counted on to provide depth in 2006 ... showed improvement throughout his first year in his accuracy and knowledge of the offense.

2005 (Freshman): Redshirt season ... named offensive scout team Player of the Week for his work in practice leading up to the Wake Forest game.

High School: A three-year letterwinner and starter at Chaminade High School in West Hills, Calif. ... a drop-back passer in a pass-oriented offense ... was 139-of-265 for 2,047 yards with 16 touchdowns and 11 interceptions as a senior ... best season was his junior year when he passed for nearly 3,400 yards and 30 touchdowns with 10 interceptions ... had two 400-yard passing days as a junior ... second team All-CIF (California Interscholastic Federation) as a senior ... an All-Mission league selection as a junior and senior ... named a "Far West" all-region pick by *SuperPrep* ... an all-region selection by *PrepStar* ... a three-year letterwinner in baseball (pitcher) ... also recruited by Louisville, Boise State, Oregon, Utah and Texas Tech ... high school coach was Ben McEnroe.

Personal: Christopher Turner was born September 8, 1987 ... son of John and Grace Turner ... an avid scuba diver ... father was the original drummer in the band RATT ... majoring in government and politics.





FREE SAFETY 5-11 • 196 • JR.-2V BALTIMORE, MD. (RANDALLSTOWN HS)

On Varner: One of two returning starters in the defensive backfield ... a heady, instinctive player who has dramatically improved his speed and strength since his arrival at Maryland ... a big hitter ... has added 16 pounds since the

start of 2004 ... an Iron Terp ... posted a $37 ^{\prime}\!\!2$ inch verjump and 545-pound squat in the spring.

2005 (Sophomore): Played in all 11 games, starting 1 finished the season with 36 tackles (18 solo), a TFL 1 pass breakups, one forced fumble and a team-high t interceptions ... (at UNC) ... recovered a North Carr fumble late in the game, halting the Tar Heels on a pote game-winning scoring drive ... (at FSU) ... recorded a car high nine tackles ... (vs. VT) ... recorded five tackles interception and a pass breakup ... intercepted Marcus : near midfield late in the third quarter ... (at TU) ... finis with a tackle and an interception ... picked off a pass thr by WR Michael Loveland in the third guarter ... (at WF started and recorded two solo tackles ... went up high ir air to knock down a pass which would have gained a down in the fourth quarter ... (vs. WVU) ... recorded tackles ... had a pass break up on a deep Adam Bedr. ball late in third quarter to force 3rd-and-8 ... (vs. Navi made four tackles despite spraining his elbow in the first ... interception at the end of the game was the first of career and clinched the victory for Maryland.

2004 (Freshman): Saw action in all 11 games ... *F* All-Freshman by *The Sporting News* ... played priman nickel and dime situations ... was one of two true fresh to have played in every game ... posted 17 tackles (13 s and two pass breakups ... (vs. *FSU*) ... had one tackle and the set of the



MARYLAND FOOTBALL

... tipped away a third-down pass to force a 45-yard field attempt, which was no good, late in the fourth quarter ... would have found an open Chauncy Stovall in the end if it hadn't been tipped away ... (at CU) ... recorded a wr-high six tackles (five solo) ... (vs. TU) ... notched two ackles ... (vs. NIU) ... made his collegiate debut, making olo tackle and recording a PBU.

School: A four-year letterwinner and three-year er at Randallstown (Md.) High School ... saw action at arback, quarterback, wide receiver, safety and tailback career ... recorded seven interceptions - returning or touchdowns - as a senior ... set the school record terceptions in a game with four against Perry Hall ... caught 41 passes for 635 yards and six touchdowns passing for over 500 yards and three TDs ... had his year at QB as a junior, passing for 1,200 yards and Os while running for more than 1,300 yards and 10 downs ... also notched three interceptions from his afety position as a junior ... a SuperPrep All-American Mid-Atlantic all-region selection ... named first team ate by the Associated Press ... first team All-Met by altimore Sun ... was all-city and all-county as a junior senior ... also a four-year letterwinner in baseball and -year letterwinner in basketball ... was also recruited by nia Tech, Virginia and Ohio State ... high school coach Albert Howard.

onal: Christian Varner was born November 20, 1985 on of Donna Varner ... is a communication major ... named "Bam Bam" by his mother when he was in sixth e for being a small player who made big hits on the all field.


RNER'S CAREER STATISTICS

ıse	G-GS	UT	AT	TT/Avg	TFL	Sacks	_Int
	11-0	13	4	17/1.5	0.0-0	0.0-0	0-0
	11-10	18	18	36/3.3	1.0-1	0.0-0	3-0
er	22-10	31	22	53/2.4	1.0-1	0.0-0	3-0

EATHERLY

DE RECEIVER 3 · 216 · SR.-3V ORGETOWN, DEL. JSSEX CENTRAL HS)

Veatherly: Senior receiver who has the most experience by returnee at the position ... the leading returning wide ver, trailing only RB Lance Ball in overall receptions ... good size and is a good possession receiver ... at 6-3, very good speed and showed the ability to get downin the spring, something he had not done as much in ious seasons.



2005 (Junior): Played in nine games, starting two ... finished

the season sixth on the team in receiving with 10 catches for 83 yards and a touchdown ... (vs. CU) ... earned first start of his career at wide receiver ... had two receptions for 28 yards ... (vs. Navy) ... set new career-highs for receptions (four) and yards (36) ... caught the game-winning touchdown pass with 1:01 to go, an 11-yard strike from Sam Hollenbach in the back of the end zone between two defenders ... caught back-to-back balls, both for first downs, to keep Maryland's final first-half scoring drive alive.

2004 (Sophomore): Played in eight games ... posted nine receptions for 103 yards ... (vs. *FSU*) ... caught two passes for a season-best 25 yards ... caught a ball thrown behind him and hung on after taking a hit to pick up a first down in the first quarter ... took a Statham pass, turned and extended past the chains to pick up a first down late in the first half ... (at Duke) ... caught two passes for 22 yards ... caught a Statham pass near the left sideline for a 10-yard gain and a first down in the second quarter ... (vs. *TU*) ... caught two passes for a total of 21 yards ... eight-yard grab in the second quarter was the first reception of his career.

2003 (Freshman): Saw the field as a reserve, playing in four games ... one of five true freshmen to play in as many as four games ... finished with one carry for one yard ... (vs. *Duke*) ... recorded his first career rushing attempt as he took an end-around from Joel Statham in the fourth quarter for a gain of one yard ... (vs. *WVU*) ... first game seeing playing time at WR.

High School: A three-year letterwinner and starter at Sussex Central High School in Georgetown, Del. ... had 24 receptions for 415 yards with six touchdowns as a senior ... also had three rushing touchdowns and one kickoff return for a TD despite missing a game-and-a-half with a high ankle sprain ... posted a career-high four interceptions in 2002 ... had a breakout junior season in which he caught 26 passes for 585 yards and nine touchdowns while rushing for another 300 yards and three TDs ... returned four kicks for touchdowns as a junior as well ... named the Gatorade state Player of the Year as a senior ... second team all-state as a senior and first team as a junior ... first team all-conference both seasons ... ranked a top 50 player at his position by Rivals. com ... also competed in basketball ... was also recruited by Iowa, Oregon, Virginia Tech and Penn State ... high school coach was John Wells.

Personal: Andrew Weatherly was bom April 28, 1984 ... son of Andrew Brown and Margarette Weatherly ... majoring in family studies.

WEATHERLY'S CAREER STATISTICS

Receiving	G-GS	Rec.	Yds.	Avg.	TD	Long
2003	4-0	0	0	0.0	0	
2004	8-0	9	103	11 4	0	18
2005	9-2	10	83	94	1	15
Career	21-2	19	186	10.5	1	18

WILLIAMS



CENTER 6-2 · 318 · SO.-1V WASHINGTON, D.C. (DEMATHA HS)

On Williams: The favorite to take over the starting center spot vacated by Ryan McDonald ... has impressed coaches with his strength and work ethic ... moves very well ... will be effective if he can cut down on assignment errors ... fell four points shy of Iron Terp status this year.

2005 (Redshirt Freshman): Played in each of the season's final 10 games ... played a total of 145 plays, recording two "big blocks" while allowing one sack ... (*al TU*) ... was in on 46 plays and did not allow a sack or commit a penalty ... had no missed assignments ... (*vs. UVa*) ... was in on 26 plays and did not allow a sack ... (*at WFU*) ... credited with three "big blocks" while not allowing a sack ... (*vs. WVU*) ... played 25 plays at center and did not allow a sack ... (*vs. CU*) ... made college debut, splitting time at center with Ryan McDonald.



2004 (Freshman): Redshirt season ... offensive scout team Player of the Year ... earned scout team Player of the Week for his work in practice the week of the NC State, Florida State and Virginia Tech games (three of the season's final six games).

High School: Atwo-year letterwinner and starter at DeMatha Catholic High School in Hyattsville, Md. ... went to DeMatha to play basketball but finished his prep career as the school's top offensive lineman ... switched from basketball to football prior to his junior season and ultimately played offensive guard (junior season), offensive tackle and defensive end (senior season) ... consistently graded out over 90 percent his senior season ... also recorded 78 tackles and six sacks ... named first team All-Met by The Washington Post and the Pigskin Club as a senior ... also earned first team All-WCAC. all-county and All-Gazette honors in 2003 ... named a Mid-Atlantic all-region pick by SuperPrep ... also an all-region selection by PrepStar ... DeMatha finished '03 as the state's No. 1 team and the 14th-ranked team in the nation by USA Today ... was in the basketball program two years ... an early commit who was also recruited by Pittsburgh and Virginia Tech ... high school coach was Bill McGregor.

Personal: Edwin Williams was born December 10, 1986 ... son of Edwin and Cheron Williams ... enrolled in the College of Letters and Sciences.

WILLIAMS

DS/AV/AVI



WIDE RECEIVER 6-2 · 200 · SO.-1V MONTCLAIR, N.J. (BERGEN CATHOLIC HS)

On Williams: Second-year receiver who has all the tools to be a standout ... has good size and blazing speed ... needs to continue to learn the offensive system ... one of several young receivers who will be asked to step up this season.

2005 (Freshman): Saw action in four games ... caught one pass for four yards ... (at TU) ... recorded first career reception, a four-yard catch from Joel Statham in the fourth quarter ... (vs. CU) ... made collegiate debut at wide receiver but did not record any statistics.

High School: A two-year letterwinner and starter at Bergen Catholic High School in Oradell, N.J. ... set single-season school records in 2004 with 45 receptions for 897 yards and 12 touchdowns ... also had nine kickoff returns for 308 yards (34.2-yard average) ... caught 11 passes for 229 yards and three TDs as a junior ... named second team all-state by the Associated Press and Newark Star Ledger ... first team allgroup, All-North Jersey and all-county ... an All-East region pick by PrepStar ... an All-Northeast selection by SuperPrep ... team lost its first two games before running the table for a 10-2 record and the Group 4 state championship his senior year ... a three-year letterwinner in track ... was also recruited by Syracuse, Wisconsin and West Virginia ... high school coach was Fred Stengel.

Personal: Isaiah Williams was born January 30, 1987 ... son of Ira and Rita Williams ... is a communication major ... father played football at Rutgers and brother, Ira Jr., played at Wake Forest from 1998-2001 ... sister, Tahirah, is a guard on the UConn basketball team.

I. WILLIAMS' CAREER STATISTICS

Receiving	G-GS	Rec.	Yds.	Avg.	TD L	ong
2005	4-0	1	4	4.0	0	4

Josh Wilson



CORNERBACK 5-9 • 187 • SR.-3V UPPER MARLBORO, MD. (DEMATHA HS)

On Wilson: Honors candidate who is one of the most oplete comerbacks in the ACC ... an intelligent player with u good speed, quickness and one-on-one cover skills ... pl with attitude ... a good tackler who isn't afraid to mix it ur ran sprints for the Maryland track team last year ... blaze the fastest time of his career in spring testing this year ... Iron Terp in 2005 (did not test in clean or squat in '06).

2005 (Junior): Started all 11 games at boundary cor ... an Academic All-ACC selection ... team's fourth-lea tackler with 73 ... also had 3.5 tackles for loss, two sa eight pass breakups, two fumble recoveries and an intertion ... ranked 20th in the ACC in tackles with 6.6 per ga and 10th in passes defensed with 0.82 ... led team with blocked punts ... (at NCSU) ... finished with six tackles his first career interception ... picked off a pass near the ri sideline in the fourth guarter ... (vs. BC) ... finished with ei tackles, a fumble recovery and a pass breakup ... blocke punt deep in Boston College territory, setting the offense at the 24-yard line ... recovered a Matthew Ryan fumble 4th-and-3 in Maryland territory ... (at UNC) ... was in on se tackles ... left the game in the second half after sufferin concussion ... (at FSU) ... registered four tackles, includ two TFLs ... wrapped up TB Leon Washington for no gain first down in the first guarter ... tackled TB Lorenzo Boo for a loss on 1st-and-10 late in the third guarter ... (vs.) ... finished with seven tackles, a sack and one pass bre up ... ran up the middle on a corner blitz to sack Marcus V for an eight-yard loss and force fourth-and-long in the f quarter ... (at TU) ... registered five tackles and one pe break up ... blocked a punt early in the third quarter, first of his career ... (vs. UVa) ... notched a career-high tackles to go along with three pass break ups ... (at WF ... saw action at safety for the first time in his career t finished with three tackles and his first career touchdo ... raced down on punt coverage to tackle PR Willie Id. at the 16-yard line in the first quarter ... went down to knees to down another Adam Podlesh punt at the two-y line ... recovered a Chris Davis fumble deep in Wake For territory and took it 20 yards for the score ... (vs. WVU finished with 11 tackles, including the first sack of his car ... broke up a pass down the right sideline to WR Brand Myles ... sacked QB Adam Bednarik for a four-vard los the third quarter, setting up 4th-and-long ... (vs. CU) ... post seven tackles ... flew in seemingly out of nowhere in goal to stop RB Reggie Merriweather short of the end zone force fourth down ... (vs. Navy) ... recorded three tackles 3 had one pass breakup ... stuffed QB Lamar Owens in red zone on a crucial fourth down run midway through



cond quarter, causing the ball carrier to attempt an illegal ward pass ... play forced a turnover on downs.

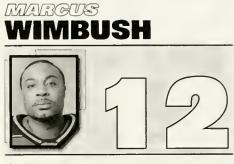
04 (Sophomore): Played in all 11 games, starting the last ir ... finished the season with 27 tackles (13 solo), two pass eakups and five QB hurries ... tied for second in the ACC d second on the team with two forced fumbles ... tied for rd on the team with four QB hurries ... (vs. WFU) ... made fourth start of the season and had three tackles ... had a e block on a Steve Suter punt return in the third quarter ... d a hard hit on WR Nate Morton to ensure an incompletion Wake's final play of the game ... (at VT) ... notched three lo tackles with one PBU ... had good coverage downfield d nearly made an interception on a pass in the second arter ... (at UVa) ... set a career high with seven tackles ree solo) and forced one fumble ... forced fumble when laid a hit on Alvin Pearman in the first quarter, jarring e ball loose ... (vs. FSU) ... made his first career start at merback and finished with four tackles and a QB hurry ... tzed from his comerback position to hit QB Wyatt Sexton he threw and forced an incomplete pass late in the third quarter ... (vs. NIU) ... recorded two tackles (one solo) and forced one fumble ... sped downfield on a kickoff and hit the NIU return man to knock the ball loose at the start of the second half ... the forced fumble was the first of his career and led to a Maryland touchdown.

2003 (Freshman): Saw action in 11 games, third-most among true freshmen ... finished the season with two solo tackles ... both tackles came against The Citadel.

High School: A 2003 graduate of DeMatha High School in Hyattsville, Md. ... two-year varsity starter who played wide receiver and cornerback in addition to returning kickoffs and punts ... as a senior in 2002, was named first team allstate, first team All-Met, first team All-WCAC and first team All-Prince George's County ... also was named to George Michael's "Golden 11" all-star team and was a *SuperPrep* all-region selection ... versatile player who had five interceptions and was also his team's leading receiver (27 catches, 694 yards, six touchdowns) as a senior ...helped DeMatha to a spot in the WCAC championship game as a senior ... also ran track at DeMatha, where he was a part of a school record-setting 4x100 relay team ... also considered Clemson, Syracuse, North Carolina, NC State and South Carolina ... high school coach was Bill McGregor.

Personal: Joshua Wilson was born March 11, 1985 ... son of Valanda and Timothy Wilson ... his father (deceased) lettered as a fullback in football at Maryland from 1974-76 (the Terps won ACC titles all three years) and was the blocking back for NFL Hall of Famer Earl Campbell in Houston ... carnes his father's NFL trading card for good luck ... majoring in marketing ... mom is currently enrolled at the school of business at Maryland.

WILSON'S CAREER STATISTICS							
Defense	G-GS	UT	AT	TT	TFL	Sacks	Int
2003	11-0	2	0	2/0.2	0.0-0	0.0-0	0-0
2004	11-4	13	14	27/2.5	0.0-0	0.0-0	0-0
2005	11-11	41	32	73/6.6	3.5-17	2.0-12	1-6
Career	33-15	56	46	102/3.1	3.5-17	2.0-12	1-6



SAFETY 5-10 • 202 • SR.-2V WASHINGTON, D.C. (DUNBAR HS)

On Wimbush: Safety in his final season who came on last year as a contributor in nickel and dime situations ... enters fall camp as the starter at strong safety this season ... also played on special teams last year ... a sure tackler.

2005 (Junior): Saw the most extensive playing time of his career, seeing action in all 11 games ... finished the season with 20 tackles (11 solo), a half TFL and one quarterback hurry ... (at FSU) ... recorded a career-high seven tackles ... on 4th-and-8, stopped WR Greg Carr short of the first down marker, forcing a turnover on downs in Maryland territory ... (at TU) ... credited with one tackle ... hurried QB Mike McGann on 3rd-and-long, causing him to overthrow his target early in the second half ... (vs. WVU) ... posted three tackles, then a career-high ... (vs. CU) ... made first tackle of his career, on special teams, forcing ball carrier down at his own 13-yard line.

2004 (Sophomore): Saw action in one game (Duke) ... did not record any statistics ... missed three games due to injury (fractured right thumb) ... named scout team Player of the Week for his work in practice the week of the Clemson game.

2003 (Redshirt Freshman): Played in three games ... did not record any statistics.

2002 (Freshman): Redshirt season ... named defensive scout team Player of the Week for his work in practice the week of the Clemson game.

High School: A three-year letterwinner at Dunbar High School in Washington, D.C. ... in his three-year career at DHS, he totaled 20 interceptions, 198 tackles and 12 caused fumbles ... named The Washington Post Defensive Player of the Year as a senior in 2000 ... was a SuperPrep All-America selection who totaled 58 tackles, three interceptions and caused four fumbles as a senior ... rated the 13th-best defensive back in the country and fifth-best player overall in the Mid-Atlantic Region by SuperPrep ... team went 9-3 and won its third straight DCIAA championship in 2000 ... was a preseason Mid-Atlantic all-region choice by PrepStar ... named to George Michael's "Golden 11' All-Star team as a senior ... totaled more than 100 tackles, nine interceptions and 10 pass breakups as a junior in capturing All-Met and all-league recognition ... was also recruited by Pittsburgh and Michigan State ... high school coach was Craig Jefferies.

Personal: Marcus Wimbush was born November 1, 1982 ... son of Jacqueline and Jessie Smith ... biological father is Frederick Wimbush ... majoring in criminology and criminal justice.

TT

0/0.0

0/0.0

20/1.8

TFL Sacks

0.0-0

0.0-0

0.0-0

0.0-0

0.0-0

0.0-0

0.5-0

0.5-0

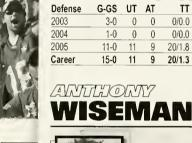
Int

0-0

0-0

0-0

0-0



WIMBUSH'S

CAREER STATISTICS

11 9

3-0 0 0

1-0 0 0

11-0

15-0 11 9 20/1.3



CORNERBACK 5-9 · 185 · FR.-RS SILVER HILL, MD. (DEMATHA HS)


On Wiseman: Second-year player who could compete for playing time at cornerback this season ... came to Maryland after injuring his knee his senior season, but seemed to return to the form that had him as one of the most coveted corners in the country as a prep ... showed in spring testing that his speed has returned (tied for the second-fastest time among defensive backs).

2005 (Freshman): Redshirt season.

High School: A three-year letterwinner and starter at De-Matha High School in Hyattsville, Md. ... played cornerback and tailback ... missed most of his senior season after injuring his left knee on a punt return in game two vs. Gilman ... scored two rushing touchdowns in the Stags' season opener against H.D. Woodson ... was the team's leading rusher as a junior and sophomore ... ran for over 1,000 yards with 18 touchdowns in 2003 ... had three TDs in his team's state championship win his junior year ... listed as the 10th-best cornerback in the nation by Rivals.com ... a SuperPrep All-American ... an All-East region selection by PrepStar ... honorable mention all-state as a junior by the Associated Press ... first team All-WCAC and All-Gazette as a junior ... team won state his last two years and was 22-1 in that time ... also a three-year letterwinner in track and three-time All-American ... was the national prep record holder in the indoor 200-meters with a time of 21.64 ... was also recruited by Miami, Florida, Nebraska, Michigan and Virginia Tech ... high school coach was Bill McGregor.

Personal: Anthony Wiseman was born March 8, 1987 ... son of Vanessa Wiseman ... is the first member of his family to attend college ... enrolled in the College of Letters and Sciences.






OFFENSIVE GUARD 6-3 · 289 · JR.-2V DADE CITY, FLA. (THOMAS JEFFERSON HS)

On Woods: Junior who enters this season as the starter at left guard and is one of the team's most consistent offensive linemen ... a smart football player ... the highest-rated offensive lineman for the Terps a year ago ... missed spring ball rehabilitating his left shoulder ... played the entire 2005 campaign with shoulder problems.

2005 (Sophomore): Played in all 11 games, starting 10 at left guard ... lone non-start came when he tweaked his knee in pregame warm-ups against Temple ... team's highest-graded lineman on the season ... had a team-high 22 "big blocks" while giving up just one sack in 662 plays ... (vs. BC) ... was the team's highest-rated offensive lineman on 83 plays tied for team lead in "big blocks" with three ...(at UNC) ... was in on 78 plays ... did not allow a sack and was credited with three "big blocks" ... (at FSU) ... in on 65 plays ... did not allow a sack and was credited with a "big block" ... (vs. VT) ... team's highest-rated lineman on 50 plays ... yielded no sacks, had no missed assignments and was whistled for no penalties ... credited with one "big block" ... (at TU) ... was team's highest-rated lineman ... in on 44 plays ... made a team-high four "big blocks" ... did not allow a sack, had no missed assignments and committed no penalties despite injuring his knee in pregame warm-ups ... nominated for ACC Player of the Week ... (vs. UVa) ... was in on 69 plays and made four "big blocks" ... (at WFU) ... was team's second-highest rated lineman ... did not allow a sack and made three "big blocks" ... (vs. WVU) ... in on 46



plays and did not yield a sack ... (vs. Navy) ... earned highe rating of all offensive lineman.

2004 (Redshirt Freshman): Saw action in eight game starting the season finale ... posted four "big blocks" whi committing just two penalties and three missed assignmer in 177 offensive plays ... (vs. WFU) ... first career start ... ti for the highest grade among lineman, posting two "big block with no penalties, sacks or missed assignments.

2003 (Freshman): Redshirt season ... offensive scout tea Player of the Week for his work leading up to the Easter Michigan game ... joined the team at the Peach Bowl at the close of 2002, as he graduated from high school early.

High School: A two-year starter and letterwinner at Thoma Jefferson High School in Tampa, Fla. ... one of the mo highly-touted prep linemen in the nation before suffering knee injury his senior year of high school ... played his fir, two years at Pasco High School in Dade City, Fla. ... to, the ACL in his knee in practice prior to the sixth game of h senior season, but still managed first team all-state hono in class 4A ... was a second team All-Gridiron pick which the all-state team in Florida that encompasses all player regardless of their school's classification ... a PrepStar ar SuperPrep All-American ... first team all-county by the Tamp Tribune and St. Petersburg Times ... first team all-conference and all-county as a junior and senior ... rated as Hillsborouc County's top offensive lineman after his junior year by th Tampa Tribune ... Jefferson went 13-2 in 2002, losing the state finals ... school had nine Division I prospects h senior season ... high school teammate of fellow Terp recru Jermaine Lemons ... competed in track (shot and discus weightlifting and wrestling ... was also recruited by Florid State, Tennessee, Oklahoma and LSU ... high school coac was Mike Simmonds.

Personal: Donald Woods was born January 27, 198in Dade City, Fla. ... son of Don and Donna Woods . father played on two Florida state championship basketba teams ... brother, Brian, is an assistant coach at Jefferso and played college football at Ole Miss in 1994 & '95 . grandfather, Lester Bales, was a pitcher in the Clevelan Indians organization ... majoring in criminology and criminal justice ... one of 10 children in his family (has six sister three brothers).

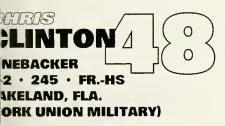
NEWCOMER PROFILES



Terry

h School: A four-year starter and letterwinner at ndale High School in Auburn Hills, Mich. ... played wide eiver, safety, cornerback and started one game at runback ... finished his senior season with 57 receptions 302 yards and nine touchdowns ... also returned one off 90 yards for a TD ... in only game at tailback, ran for yards and three touchdowns ... recorded two interceps as a defensive back ... finished his four years as the ime leading receiver at AHS ... first team all-state by the roit News, Detroit Free Press and the Associated Press Ill-area, all-county and all-league as a junior and senior hosen as the No. 4 "blue chip" prospect in the state by Detroit News ... a PrepStar All-American ... an all-region by SuperPrep ... lettered three seasons in basketball ... precruited by Kentucky, Illinois, Iowa State and NC State high school coach was Steven Deutsch.

sonal: Adrian Cannon was born August 12, 1988 ... son Iulious and Shirla Cannon.



Clinton: An early enrollee who joined the Terps in the ing ... worked at "Will" linebacker ... posted a 36-inch tical jump in spring testing.

P: Spent 2005 at Fork Union Military Academy in Fork ion, Va. ... played inside and outside linebacker, starting 11 games ... recorded 110 tackles, four sacks, three erceptions and 10 tackles for loss ... coach at Fork Union s John Shuman.

sh School: A three-year letterwinner and starter at angel Christian High School in Lakeland, Fla. ... primarily yed linebacker and tight end ... recorded 110 tackles, 17 kles for loss, nine sacks, seven pass breakups and one ble recovery (returned for a TD) his senior year ... posted D tackles (63 solo) as a junior ... first team all-state (1A) an all-county selection ... an All-Southeast region pick by *apStar* ... an All-Dixie region selection by *SuperPrep* ... ped lead team to a 10-3 record and a regional champion-p appearance ... a good athlete who also lettered three ars in track and field, two years in basketball and one in seball ... reportedly ran in the 4.5 range in the 40-yard sh as a prep ... was also recruited by Georgia Tech, South rolina, Georgia and Alabama ... high school coach was an Davis.

Personal: Christopher Clinton was born September 22, 1985 ... son of Nadine Clinton ... planning on majoring in business.



High School: A two-year starter and letterwinner at Fairview High School in Boulder, Colo. ... attended Bergen Catholic High School in New Jersey his sophomore year ... was teammates at Bergen Catholic with current Terp Isaiah Williams ... played center, defensive line and fullback in short yardage situations ... though primarily an offensive lineman, rushed for 160 yards and two TDs as a senior ... first team all-state by the Denver Post as a junior and senior ... an All-Colorado selection (all classifications) ... all-league and all-county ... team captain who was also a PrepStar All-Region pick ... the 14th-best player in the state of Colorado according to Rivals. com ... earned his team's Gold Helmet Award, the annual honor to the team's top student-athlete ... timed at 4.9 in the 40-yard dash with a 400-pound bench and 675-pound squat ... also recruited by Purdue, Clemson, San Diego State and Colorado ... high school coach was Tom McCartney (son of Bill McCartney).

Personal: Evan Eastburn was born November 11, 1987 ... son of Greg and Terri Eastburn ... is the first known Terp gridder from the state of Colorado.

(GOOD COUNSEL HS)

High School: A three-year starter and letterwinner at Good Counsel High School in Wheaton, Md. ... played H-back and defensive end ... posted 33 receptions for 552 yards (16.7 avg.) and six touchdowns his senior year ... also recorded 42 tackles, seven sacks, two tackles for loss and a pass breakup ... averaged 23.6 yards per kick return with one TD ... caught six passes for 125 yards and a TD in the WCAC finals ... had 25 receptions for 362 yards and two touchdowns as a junior ... an all-state selection ... first team All-Metro by the Washington Post and the Pigskin Club ... first team All-WCAC and all-county ... named to George Michael's Golden 11 team ... the 30th-ranked wide receiver in the nation and seventh-ranked player overall in the state of Maryland by Rivals.com the No. 21 receiver in the nation by ESPN.com ... a PrepStar All-American ... a Mid-Atlantic all-region pick by SuperPrep ... team was 19-5 his last two years, losing in the WCAC finals both years ... also an all-league selection

In basketball recruited by Virginia Tech, Georgia, Miami, Penn State and Oklahoma, to name a few ... played with current Terps Tommy and Deege Galt in high school ... high school coach was Bob Milloy.

Personal: Drew Gloster was born August 10, 1988 ... son of Terry and Jocelyn Gloster ... father is a Montgomery County police officer ... grandfather, Sandy Stephens, was an All-American quarterback -- the first in school history -- who led Minnesota to the Rose Bowl in 1960 and 1961 while finishing fourth in balloting for the Heisman Trophy in '61.


GREEN TAILBACK 5-11 · 213 · FR.-HS WHITE PLAINS, MD. (HARGRAVE MILITARY ACAD.)

On Green: First-year tailback who joined the team in the spring ... impressively, earned Iron Terp status in his firstever spring testing session ... the second-strongest tailback, pound-for-pound, of those who tested in 2006.

Prep: Spent the 2005 season at Hargrave Military Academy in Chatham, Va. ... on a talent-rich team, rushed 21 times for 151 yards (7.2 avg.) with one touchdown ... coach at Hargrave was Robert Prunty.

High School: A three-year letterwinner and starter at Lackey High School in White Plains, Md. ... one of the region's leading rushers from 2002-04 ... finished his career fifth on the state's all-time rushing list with 5,133 yards ... rushed 209 times for 1,363 yards with 23 touchdowns as a senior despite missing six games with a hamstring injury ... season-best effort came in the opener when he ran for 220 yards on 23 carries with six touchdowns ... top season as a prep was 2003 when he ran for 2,630 yards on 360 carries with 26 TDs ... rushed for over 1,200 yards as a sophomore ... was Big School second team all-state and first team All-SMAC as a senior ... a PrepStar and SuperPrep All-American ... rated as the 14th-best RB prospect in the nation by SuperPrep ... the sixth-rated player (regardless of position) in the state and 12th-rated tailback nationally by Rivals.com ... consensus first team all-state and All-Met (Washington Post) as a junior ... also a member of George Michael's Golden 11 team that season and conference MVP ... rated by ESPN.com's Tom Lemming as the No. 8 prep fullback in the nation ... team went 13-1 his senior year, falling in the state 3A title game (he rushed for 127 yards and a TD in the game) ... timed at 4.53 in the 40-yard dash at the Elite Combine in East Rutherford, N.J. ... an early commit who was also recruited by Virginia. Penn State, NC State, Florida and Boston College ... high school coach was Scott Chadwick.

Personal. Morgan Green was bom March 7, 1987 ... son of James and Denise Green ... aunt and uncle are both Maryland graduates ... plans to major in criminal justice.



007

JACKSON FULLBACK 6-0 · 240 · FR.-HS MORGANTOWN, W.VA. (UNIVERSITY HS)

0

0

High School: A four-year starter and letterwinner at University High School in Morgantown, W.Va. ... played linebacker, tailback and defensive end in his tenure ... had an outstanding senior season, finishing with 1,307 rushing vards and 17 touchdowns to go along with 161 tackles, two sacks, one interception and two fumble recoveries ... had nearly 1,000 yards rushing and over 100 tackles as a junior ... posted 224 yards rushing with a touchdown in a playoff game as a junior ... a first team all-state pick as a junior and senior ... was second team all-state as a defensive lineman as a sophomore ... conference player of the year ... the 12th-ranked inside linebacker in the country by ESPN.com ... a PrepStar All-American ... ranked the second-best player in the state of West Virginia by Rivals.com ... also lettered one year in wrestling ... spent most seasons weight training ... posted a 625-pound squat as a prep ... was also recruited by Stanford, NC State, Iowa and West Virginia ... high school coach was John Kelley.

Personal: Cory Jackson was born March 12, 1988 ... son of Terrence and Melissa Jackson ... comes from a very athletic family (four brothers, one sister) ... brother, Todd, played football at West Virginia ... brother, Drew, was a junior college All-American in baseball who was ultimately drafted ... father played football and baseball at Yale ... an avid reader who carried nearly a 4.0 grade point average in high school.

JACKSON-MILLS

5-11 • 160 • FR.-HS GERMANTOWN, MD. (NORTHWEST HS)

High School: Athree-year letterwinner and one-year starter at Northwest High School in Germantown, Md. ... played cornerback and wide receiver in high school ... recorded 32 tackles, four pass breakups, an interception, two forced fumbles and two blocks (one kick, one punt) his senior season ... named his school's special teams player of the year as a junior and senior ... honorable mention all-county by the Montgomery County Coaches Association and the *Gazette* newspapers ... a *PrepStar* all-region selection ... timed at 4.4 in the 40-yard dash ... a three-year letterwinner in track ... finished third in state with a time of 22.32 in the 200 meters as a junior ... signed with Maryland prior to his senior year ... high school coach was Randy Trivers.

Personal: Brandon Jackson-Mills was born March 10, 1988 ... son of Jackie Jackson and Tommy Mills.

LEE-ODA wide receiver 6-3 · 180 · Fr.-Hs washington, d.c. (anacostia Hs)

High School: A three-year starter and letterwinner at Anacostia High School in Washington, D.C. ... did it all for the Indians, playing wide receiver, defensive back, returning punts and kicks ... finished his senior season with 46 receptions for 796 yards and five touchdowns ... an honorable mention All-Met pick by the *Washington Post* ... an all-conference selection as a sophomore, junior and senior ... named to the D.C. Coaches' all-star team ... an honorable mention all-region pick by *PrepStar* ... team MVP as a junior ... also lettered three years in track (sprints) ... also recruited by West Virginia, Pittsburgh, Illinois, North Carolina and NC State ... high school coach was Willie Stewart.

Personal: Emani Lee-Odai was born January 13, 1988 ... son of Sharrone Lee and Ben Odai ... inducted into the National Honor Society as a prep.

ANDERVAN MOTEN LINEBACKER 6-1 · 210 · FR.-HS SUITLAND, MD. (GWYNN PARK HS)

High School: A three-year letterwinner and starter at Gwynn Park High School in Brandywine, Md. ... versatile athlete who played quarterback, tight end, linebacker and safety ... finished his senior season with 118 tackles, nine sacks, four interceptions (two returned for a touchdown) and seven fumble recoveries ... one of his returns for a TD was an 80-yard scamper in the state championship game against Westminster ... posted 90 tackles, 10 sacks and three interceptions as a junior ... a consensus all-state selection ... first team All-Met by the Washington Post ... All-Gazette and All-Examiner pick who was the Gazette's Defensive Player of the Year ... named to George Michael's Golden 11 team ... PrepStar all-region ... 39th-ranked outside linebacker in the country by ESPN.com ... a Mid-Atlantic all-region pick by SuperPrep ... runs a reported 4.5 in the 40-yard dash ... teammate of fellow recruit Quintin McCree ... GPHS was 14-0, winning its first-ever state championship his senior year ... was also recruited by Penn State, Syracuse and Illinois ... high school coach was Danny Hayes.

Personal: Adrian Moten was born April 22, 1988 ... son of Anthony and Vanette Moten.

RICKER QUARTERBACK 6-2 · 201 · FR. HUMMELSTOWN, PA. (BISHOP MCDEVITT HS)

High School: A four-year letterwinner and three-ye starter at Bishop McDevitt High School in Harrisburg, P ... signal-caller who had a strong career, completing 37 of-603 (.625) passes for 5,245 yards with 67 touchdow and 25 interceptions ... was 138-of-256 for 2,186 yards wi 30 TDs and 13 interceptions as a senior ... also rushed f six touchdowns in 2005 ... threw for over 1,800 yards ar 17 TDs as a junior ... served as his team's punter and wr a second team all-state selection by the Associated Pre-... all-conference as a junior and senior ... the ninth-rankquarterback in the nation by ESPN.com ... the fifth-rank. dual threat quarterback in the nation by Rivals.com ... name to the Rivals Top 100 team ... named to PrepStar's Drea Team ... a SuperPrep all-region selection ... despite losir its star TB LeSean McCoy, the Ricker-led Crusaders we 13-1, losing in the state 4A semifinals ... committed to th Terps prior to his senior season ... also recruited by Orego North Carolina, Pittsburgh and Virginia ... high school coar was Jeff Weachter.

Personal: Jeremy Ricker was born on Halloween, 1987 son of Robert and Patricia Ricker ... has three aunts wh were Division I javelin throwers.

DA REL SCOTT TAILBACK 6-0 · 185 · FR.-HS CONSHOHOCKEN, PA. (PLYMOUTH-WHITEMARSH HS)

High School: A four-year letterwinner and three-year startat Plymouth-Whitemarsh High School in Plymouth Meetin. Pa. ... played tailback and free safety ... had a monster senic season, rushing 232 times for 2,523 yards (10.9 yards pe carry) and 38 touchdowns ... rushed for over 1,200 yard as a junior ... was the Maxwell Award winner for conferenc player of the year as a junior and senior ... all-state by th Associated Press as a senior ... a Big 33 All-Star gam selection ... area player of the year by the Times-Herald . ranked by Rivals.com as the No. 21 "athlete" in the nation . a SuperPrep all-region selection ... team was 8-3, winning the league championship his senior year ... lettered four years i track (sprints) and basketball (guard) ... won state in the 10 meters as a junior with a time of 10.56 ... was also recruite by Virginia, Penn State, Boston College and Georgia Tecl ... high school coach as a senior was Joe lacovitti.

Personal: Da'Rel Scott was born May 26, 1988 ... son c Glona Scott ... brother, Lee, was a defensive back at LaSall and brother, James, ran track at St. Joseph's. IDE RECEIVER

Terry

TEPHEN

a **Smalls:** An early enrollee who joined the Terps in king camp ... posted an amazing 46½-inch vertical jump offseason testing.

ah School: A four-year letterwinner and three-year starter Conestoga Valley High School in Lancaster, Pa. ... played te receiver and cornerback ... played both ways his final b years ... recorded 95 career receptions for 1,854 yards d 13 touchdowns ... averaged 68.7 receiving yards per me for his career and 19.5 yards per catch ... had 52 peptions in his senior season (2004) ... first team all-sec-In ... a War of the Roses and Tri-County all-star ... league de Receiver of the Year as a junior ... as a senior, was 28th-ranked player in the state of Pennsylvania and the ind-ranked wide receiver in the nation by Rivals.com ... yed in the Manheim Touchdown Club North-South All-Star me in 2005 ... posted a 43-inch vertical jump at the Nike ombine in Charlottesville in 2004 ... a prep teammate of rdan Steffy ... lettered four years in track and three years basketball ... also recruited by Connecticut, Indiana, chigan State and Pittsburgh ... high school coach was erad Novak.

arsonal: Stephen Smalls was born September 10, 1986 ... n of Greg Smalls ... first name is pronounced "STEFF-ahn" attended Harrisburg Community College in 2005.



igh School: A three-year letterwinner and starter at South ade High School in Homestead, Fla. ... recorded 38 tackles 4 unassisted), three interceptions, nine pass breakups hile forcing two fumbles his senior season ... member of defense that was ranked first in the Miami-Dade County ea, yielding just 115 yards per game ... all four defensive acks from his team were recruited to play college ball this ear (on to Maryland, two to NC State, one to UMass) ... alled the nation's "top sleeper recruit" by the *Miami Herald* nd listed as one of that paper's Top 25 recruits in the area... am finished 10-1, falling in the state 6A quarterfinals ... a ree-year letterwinner in track & field ... personal best of 0.8 in the 100 meters as a prep ... was also recruited by C State, UCF, USF and Eastern Michigan ... high school wach was Don Drinkhahn.

ersonal: Taji Thomton was born September 17, 1987 ... on of Michelle Clumie and Herham Thomton ... name is onounced TAH-jee.

EAM

WASHINGTON CORNERBACK 6-0 · 185 · FR.-HS WHITE PLAINS, MD. (WESTLAKE HS)

High School: A three-year letterwinner and starter at West Lake High School in Waldorf, Md. ... played tailback, slotback, cornerback and safety as a prep ... as a senior, rushed 51 times for 478 yards (9.4 avg.) and six TDs, caught 12 passes for 129 yards and three TDs and recorded two interceptions and four pass breakups ... ran for 154 yards on six carried against Great Mills (25.7 avg.) ... rushed for 608 yards and 10 TDs as a junior and 1,187 yards with 14 TDs as a sophomore ... posted a career-high five interceptions as a junior ... second team all-state (big school) as a senior ... also first team all-county and All-Southern Maryland (Washington Post) ... first team all-conference and All-Southern Maryland as a junior ... the 15th-ranked safety in the nation by ESPN. com ... the 10th-ranked player in Maryland and the 13thranked safety in the nation by Rivals.com ... a Mid-Atlantic all-region pick by SuperPrep ... runs a reported 4.4 in the 40-yard dash with a 39-inch vertical jump ... lettered two years in track ... also recruited by Penn State, Virginia Tech, Florida and North Carolina ... high school coach was Dominic Zacharelli.

Personal: Pha'Terrell Washington was born November 28, 1987 ... son of Gary and Cheryl Washington ... has been a big Maryland football and basketball fan since childhood.



High School: A four-year letterwinner and starter at Oscar F. Smith High School in Chesapeake, Va. ... played left tackle all four years, his last three doubling as defensive end as well ... had 75 tackles in his junior and senior seasons, setting the school record for tackles for loss (27) in the process ... posted 22 of the 27 TFLs his senior year ... also had five forced fumbles, three recoveries and an interception returned for a TD in '05 ... recorded 24 sacks in his last two years ... first team all-state as a defensive end and offensive tackle his senior year ... honorable mention all-state as a junior ... all-district and all-region as a junior and senior ... the No. 17 defensive end in the nation by ESPN.com ... the 22ndranked strongside defensive end in the country by Rivals. com ... team was 22-2 in his last two seasons, finishing fourth in the state in 2005 ... also ran track (sprints, relays and shot) ... was also recruited by Virginia Tech, Florida, Miami, Ohio State and Tennessee ... high school coach was Rich Morgan.

Personal. Brian Whitmore was born March 10, 1988 ... son of Alfanza and Ocia Whitmore.


WILLIAMS CORNERBACK 6-1 · 175 · FR.-HS BALTIMORE, MD. (BALT. POLYTECHNIC HS)

0

0

High School: A three-year letterwinner and two-year starter at Baltimore (Md.) Polytechnic Institute ... played quarterback and safety ... as a senior, rushed 67 times for 804 yards and six touchdowns ... passed for over 630 yards and seven TDs ... posted 37 tackles and 10 interceptions his senior year ... had an amazing 20 interceptions his last two seasons ... posted three interceptions in a game twice in his career ... returned two punts and one kickoff for a touchdown his senior year ... honorable mention all-state (small school) ... also second team all-city by the *Sun* as a junior ... has a reported a 40-inch vertical jump ... lettered four years in basketball (shooting guard), averaging over 20 points per game ... also recruited by Virginia, Virginia Tech and James Madison ... high school coach was Anthony Knox.

Personal: LaQuan Williams was born June 27, 1988 ... son of Daphne Boone and Lasalle Williams.



High School: A four-year letterwinner and three-year starter at Seton Hall Prep School in West Orange, N.J. ... played linebacker, tight end and punter ... senior statistics included 140 tackles, five sacks, four forced fumbles, one interception, 20 receptions for 250 yards and four touchdown receptions ... had 145 tackles, five sacks and one interception as a junior ... also caught 23 passes for 450 yards and three touchdowns in '04 ... state of New Jersey Defensive Player of the Year in 2005 ... first team all-state by the Associated Press and Newark Star Ledger ... the 17th-rated inside linebacker in the nation by ESPN.com ... the 18th-ranked player in New Jersey and the 24th-rated middle linebacker in the country by Rivals.com ... team was a state semifinalist his senior season ... also a three-year starter (power forward) for his school's basketball team ... team was ranked No. 1 in the state his junior year ... also recruited by Michigan State, Louisville, Nebraska, Wisconsin and Rutgers ... high school coach was John Finnegan.

Personal: Alex Wujciak was born April 15, 1988..., son of Alan and Erin Wujciak ... father played offensive guard at Notre Dame during the Irish's national championship season in 1974... played at the same time as Daniel "Rudy" Ruettiger and can be seen in the famous shot of Ruettiger shown at the end of the film ... last name is pronounced "WOO-jack."



PRESEASON HONORS

TEAM

NATIONAL RANKINGS

38th		Phil Steele
41st		Lindy's
47th	The Spo	rting News

ACC PREDICTIONS


Phil Steele
The Sporting News
Lindy's
Athlon

#17, Most Improved Teams of '06 Phil Steele

UNIT

5th-ranked OL in NCAA	The Sporting News
16th-ranked OL in NCAA	Phil Steele
20th-ranked RBs in NCAA	Phil Steele





INDIVIDUAL

LANGE BAUL TAILBACK

First Team All-ACC Athlon First Team All-ACC Lindy's Third Team All-ACC Phil Steele 34th-ranked RB in NCAA Phil Steele "Toughest to Bring Down" (ACC) Lindy's

CONRAD

BOLSTOM **DEFENSIVE TACKLE**

Watch List	Outland Trophy
Second Team All-ACC	Athlon
Second Team All-ACC	The Sporting News
16th-ranked DT in NCAA	The Sporting News

ADERIAN GANNON

WIDE RECEIVER 35th-ranked Freshman WR in NCAA

AVNDRENT GRUMMEY

OFFENSIVE GUARD

Second Team All-ACC 15th-ranked OG in NCAA

JARED GATTIER

OFFENSIVE TACKLE

	and the second of the second o
Watch List	Outland Trophy
First Team All-ACC	The Sporting News
Second Team All-ACC	Athlon
Second Team All-ACC	Lindy's
Fourth Team All-ACC	Phil Steele
7th-ranked OT in NCAA	The Sporting News
32nd-ranked OT in NCAA	Phil Steele
Second Team All-ACC Fourth Team All-ACC 7th-ranked OT in NCAA	Lindy's Phil Steele The Sporting News

DREW

GLOSTER **TIGHT END**

14th-ranked Freshman TE in NCAA




STEPHON GEVER **OFFENSIVE TACKLE**



Phil Steel

Second Team All-ACC 19th-ranked OT in NCAA

S/IVIA GOULENBAGH



/atch List	Davey O'Brien Award
/atch List	Maxwell Award
hird Team All-ACC	Phil Steele
2nd-ranked QB in NCAA	Phil Steele
hird Team All-ACC	Phil S

WESLEY JEFFFROM LINEBACKER

Third Team All-ACC

ADAVA PODUESH



PUNTER

2

	They want the second state
First Team All-ACC	Athlon
First Team All-ACC	Lindy's
First Team All-ACC	Phil Steele
First Team All-ACC	The Sporting News
4th-ranked P in NCAA	Lindy's
5th-ranked P in NCAA	Phil Steele
6th-ranked P in NCAA	The Sporting News

JERENNY BIGKER

QUARTERBACK

13th-ranked Recruit in ACC	The Sporting News
13th-ranked Recruit in ACC	Lindy's
15th-ranked Freshman QB in NCAA	Phil Steele
Top 100 Incoming Freshman	Lindy's

BRAN MUTTORE

DEFENSIVE END

70th-ranked Freshman DL in NCAA

Phil Steele

JOSH MASON CORNERBACK



Second Team All-ACC Fourth Team All-ACC 41st-ranked CB in NCAA The Sporting News Phil Steele Phil Steele

MARYLAND FOOTBALI



Phil Steele

Phil Steele Phil Steele

Phil Steele

phy

2005 SFASON IN REVIEW

1er, 20

Acc

110 - 2005 REVIEW NOTEBOOK 113 - 2005 SEASON STATISTICS 115 - OFFENSIVE GAME-BY-GAME 116 - DEFENSIVE GAME-BY-GAME 117 - TEAM GAME-BY-GAME 118 - SEASON SUPERLATIVES 119 - PARTICIPATION CHART 120 - 2005 STARTERS 121 - GAME RECAPS

2005 REVIEW NOTEBOOK


Friedgen Ranks Fifth

Ralph Friedgen was the top second-, third- and fourth-year coach in ACC history by wins. At the end of season five, he ranks second all-time among ACC coaches having completed five years at an institution. The mark of 44 wins set by Clemson's Danny Ford from 1979-83 is three more than the 41 of Friedgen between 2001 and 2005. His mark of 41 ties him for second with former Terrapin great Jerry Claiborne (1972-76) on the list, also making it a school record for victories in that amount of time.

Seniors Bid Farewell

A total of 13 seniors played their final game as Terrapins as the 2005 season closed at NC State. The following is a list of the seniors on last year's team (* = letters earned prior to 2005):

Name	Letters	Hometown
Russell Bonham, OG	***	Winston-Salem, N.C.
Ricardo Dickerson, FB/LB	***	Hyattsville
Derrick Fenner, WR	***	Hampton, Va.
Milton Harris, S	*	Lanham
D'Qwell Jackson, LB	***	Largo, Fla.
William Kershaw, LB	***	Raeford, N.C.
Ryan McDonald, C	*	Hagerstown
Gerrick McPhearson, CB	**	Columbia
Danny Melendez, WR	***	Lancaster, Pa.
Mario Merrills, TB	***	Columbia
Derek Mitter, TE	***	Carliste, Pa.
Jo Jo Walker, WR	***	Carrollton, Texas
Chris Williams, DB		Olney, Md.



Sam Hollenbach threw for more yards than any other first year starter under Coach Friedgen at Maryland.

Sam Quarter-bach

- In the last few seasons, all eyes have been on the quarterback position at Maryland. In 2004, there was little mention of **Sam Hollenbach** as a serious contender for the job, but a start against Wake Forest in the 2004 finale and a solid season in 2005 suggested the Terps may have found their man.
- Hollenbach had found the bottom of the depth chart in his first two years, struggling both with the offense and with delivering the football. Perseverance, work and a change in his throwing motion, however, have steadily moved him to the starting job and early season success.
- In his 11 games last season, the Pennsylvania native was 192-of-315 (61 percent) for 2,539 yards with 13 touchdowns and 15 interceptions. He also rushed for a pair of TDs.
 - Hollenbach finished 2005 ranked in the top five of the ACC in efficiency (132.8/5th), passing average (230.8/2nd) and total offense (229.2/4th), a claim only one other league QB (Charlie Whitehurst) could make.
 - Eliminate the five plays he played injured against FSU (he completed his lone pass for 29 yards before coming back out) and Hollenbach averaged 251 yards passing per game in '05, tops in the ACC.
- Hollenbach is 6-5 in his career as a starter.
- In the win at UNC, he threw two interceptions that each led to Tar Heel scores, but overcame the setbacks to post some career numbers. He finished 19-of-31 for 374 yards and three touchdowns. The yardage total (second-highest single-game total in the ACC in 2005) and touchdowns were both new career highs and his two late TDs -- both over 60 yards -- paced the Terrapin comeback.
- Against #19/18 Virginia, Hollenbach didn't start slow, but the way he finished made it seem like it. Two early interceptions dogged the Pennsylvania native, but his final three quarters showed no fear as he completed 18 of his final 22 passes for 249 yards. On the day, he finished 25-of-33 for 320 yards with a pair of TDs and interceptions. His completion and yardage totals were both career highs.

How He Stacks Up

Below is a look at how **Sam Hollenbach** compares to the other three starting quarterbacks (Shaun Hill, Scott McBrien and Joel Statham) in their first seasons under **Ralph Friedgen**.

Att-Cmp-Int	TD	Yds.	Eff. Rtg.	YPG
329-197-9	13	2,380	128.2	216.4
284-162-10	15	2,497	141.3	178.4
217-118-12	8	1,520	114.3	168.9
315-192-15	13	2,539	132.8	230.8
	329-197- 9 284-162-10 217-118-12	329-197 -9 13 284-162-10 15 217-118-12 8	329-197-9132,380284-162-10152,497217-118-1281,520	329-197-9 13 2,380 128.2 284-162-10 15 2,497 141.3 217-118-12 8 1,520 114.3

*Hollenbach only played five snaps in game 8 vs. FSU

Receivers Have Big Year

- One of the noticeable differences in the 2005 tear was that of the team's receivers under first-yea coach **Bryan Bossard**.
- In 2004, Maryland's leading wide receiver wa Derrick Fenner, who caught 35 passes for 43 yards and two touchdowns. The top three receiver accounted for 80 receptions, 954 yards and thre touchdowns.
- By comparison, the top three wide receivers of 200 -- Danny Melendez, Jo Jo Walker and Fenner - posted 109 receptions for 1,481 yards and seve TDs. The team had three wide receivers and a tigt end with more receptions and yards than last year' leading receiver had with one game still left in th season.
- The team's top producer in the passing game in '0 was tight end **Vernon Davis** who had 51 reception for 871 yards and six TDs. Davis led the ACC in receiving yards per game.



Senior Danny Melendez was an integra part of the Terrapin receiving corps in 2005

Green Shells

- Though the 2004 Terrapins were a young group Maryland out-did itself when it came to playing with youth on the field in 2005.
- Early in the season, Coach Friedgen liked to throw out a note about the number of players on the roster with three or more years eligibility remaining, but his number (58) had been based on a look at studentathletes receiving financial aid.
- A look at the entire roster is astounding. A total of 72 Maryland players were sophomore or younger with 47 of those Terps being freshmen (redshirt or true).
- On the season, Maryland had seven true freshmen and 13 redshirt freshmen see action.
- With DE Jeremy Navarre starting in game one and OT Jared Gaither in game four, the Terps had a true freshman start the earliest in a season in Friedgen's tenure on either side of the ball.

MARYLAND FOOTBALL

loting the Terp Jefense

When he was hired to come to Maryland, the talk about the mark **Ralph Friedgen** would make in College Park was all about offense. In each of the four seasons heading into 2005, however, the most consistent Terp unit was the defense.

Since 2001, the Maryland defense has allowed an average of 19.0 points per game. The 2005 campaign was the team's first in that time finishing a season with a scoring average above 20.0 as it allowed 24.5 points per contest.

Since 2001, 39 of Maryland's 61 opponents (64%) have been held to 20 points or less.

Since 2002, Maryland has held its opposition scoreless in 88 quarters (15 in 2005). When it held Virginia Tech scoreless in the first quarter of this year's game, it became the first team to hold the Hokies scoreless in any quarter through seven games of 2005.

Maryland has held eight opponents to 100 yards or less passing since 2001 and two (Navy and West Virginia) this season.

Under Friedgen, Maryland has held its opposition below 100 yards rushing 14 times.

In week five of 2005, Virginia's Marques Hagans became the first quarterback since Chris Rix in 2003 to throw for more than 250 yards against Maryland. Hagans was 17-of-35 (.485) for 270 yards and no TDs against the Terps.

Just twice since game two of 2003 has a quarterback been able to pass for more than one touchdown against the Terrapins (Virginia Tech's Bryan Randall last year and Clemson's Charlie Whitehurst in week two of this season).


The Terps' effort in game four of '05 was its first true notable accomplishment of 2005. The Terrapins held Wake Forest to just 244 yards of offense, but more importantly, 111 on the ground, 159 below the Deacs' average coming into the game.

Though it struggled holding Virginia Tech in check in the fourth quarter, the Maryland defense did have at least one notable accomplishment against the Hokies as it intercepted QB Marcus Vick three times (Vick had only been picked twice in his previous six games of the season).

erps Lead Nation

Opposing offenses struggled to find the end zone through the air against Maryland's defense last year. The Terrapins finished the year as the national leaders in fewest passing touchdowns allowed and ranked 19th nationally in pass defense. The ledger:

k.	Team Pass TDs Allo	Pass TDs Allowed	
	Maryland	4	
	Auburn, Georgia, Miami (Fla.), Ohio State	8	
	Alabama, Tennessee, Tulsa	9	



D'Qwell Jackson was named the ACC Defensive Player of the Year, the second Terp to earn that honor under head coach Ralph Friedgen, after finishing second in the nation with an average of 13.7 tackles per game.

Jackson ACC Defensive P.O.T.Y.

- **D'Qwell Jackson** was considered undersized as a prep. He began his career playing in the shadows of a legend (E.J. Henderson) early in his career. His career now complete at Maryland, the team's emotional leader has been through just about everything and emerged as the unquestionable star of the Maryland defense, an All-American, and one of the top defensive players at any position in the country.
- In 2005, Jackson made the cut on several of the nation's premier postseason awards. He earned mention for the Butkus Award (semifinalist), Lott Trophy (finalist) and Bednarik Award (finalist). He follows the heels of his predecessor, E.J. Henderson, who won both the Butkus (nation's best linebacker) and Bednarik (nation's best defensive player) in 2002 and in December of 2005 was named the ACC's Defensive Player of the Year.
- Jackson led the Terrapin defense in tackling in each of his three years as a starter (136 in 2003; an ACCbest 123 in 2004; and an ACC-best 137 in 2005).
- In '05, Jackson finished second in the nation with an average of 13.7 tackles per game and led the NCAA for much of the year.
- Jackson posted 15 or more tackles in a game five times in 2005.
- Against West Virginia, Jackson moved into the Maryland career top 10 with his 359th tackle. He finished his career fourth with 447.

- The fiercest competitor on the Terp roster, Jackson led Maryland in tackles in 22 of 34 games the last three years and all but one of the 10 games he played in this year.
- Jackson had 22 career games with double-digit tackles (in 34 starts).
- In the final game of his career at Maryland, Jackson was all over the field against NC State. He finished with 13 tackles (nine solo), 3.5 tackles for loss, and two sacks.
- In his final regular season trip to his home state of Florida, Jackson posted a game-high (both teams) 15 tackles and a tackle for loss against No. 10/9 FSU.
- After missing the Temple game due to injury, Jackson returned to the lineup against No. 3 Virginia Tech and finished with a team-high 11 tackles and an interception -- his first of the year -- which he returned 21 yards to the Hokie 33-yard line.
- Against No. 19/18 Virginia, Jackson led the team in tackles with 14 while recording a sack and a half TFL.
 - Jackson -- a first team All-ACC selection who finished second in balloting (by two votes) for Defensive Player of the Year honors -- averaged 11.2 tackles per game last year, making him the lone player in the league to average 10 or more tackles per game.
 - Jackson was selected in the second round (the second pick of the round) in the 2006 NFL Draft by the Cleveland Browns.

The Duke' Leads the ACC

- One of the most physically-gifted players in the history of Maryland football, TE Vernon "Duke" Davis has had a breakout season in 2005.
- Davis led the team in receiving yards last year from his H-back position, posting 441 yards (on 27 receptions) in what could best be described as a down year for Maryland's pass offense. As a junior, he shattered those marks.
- Davis finished 2005 with 51 receptions for 871 yards and six touchdowns. His 79.2 yards per game receiving led the ACC and 42nd nationally.
- Davis averaged 17.1 yards per reception, an amazing number for a tight end and a total that ranks in the Maryland top 10 for a single season.
- When the season closed, Davis owned three of the top five games in terms of receiving yards by a tight end in the NCAA. The other two were posted by Tulsa's Garrett Mills.
- Against North Carolina, Davis set a career high with seven receptions for 138 yards and a touchdown. His 24-yard TD grab was one-handed, falling backwards and was one of the "Top Plays" on ESPN that evening.

- In catching five passes for a career-high 158 yards against West Virginia (the NCAA's current 15th-ranked team against the pass), Davis became the first Maryland player to record back-to-back 100-yard receiving games since 1995 when Jermaine Lewis posted 205 yards on nine catches (9/23/95 vs. Duke) and 189 (9/28/95 at Georgia Tech) in consecutive contests.
- Against Clemson, the Washington, D.C. native had his first big game of 2005. He finished with a careerhigh six receptions for 140 yards and a touchdown, often dragging tacklers with him if not running by them.
- For his efforts against both Clemson, West Virginia and North Carolina this year, Davis was named John Mackey National Tight End of the Week. He and UCLA's Marcedes Lewis are the only two players to receive the award three times.
- Davis was named a first team All-American by the Associated Press and AFCA, among others. He was ultimately selected with the sixth overall pick of the 2006 NFL Draft by the San Francisco 49ers.



Adam Podlesh finished 2005 with a 3 net punting average, which led the AC and was seventh in the NCI

Podlesh Has Another Strong Season

- Junior Adam Podlesh settled into his career Maryland before the ink had dried in the reco books on his predecessor Brooks Barnard's stror career. Though Podlesh has not broken the major of Barnard's records, Maryland finds itself wi arguably the most complete and versatile punter the nation.
- On 160 career punts, Podlesh has dropped percent (60) inside the opponents' 20-yard line.
- With a 43.6-yard average in 2005, Podlesh ranke 13th nationally and second in the ACC in puntir average (trailing only Ray Guy Award winner Rya Plackemeier).
- Against North Carolina, Podlesh averaged 42.5 yarc on his four punts, but more impressively landed thre punts inside the 20-yard line.
- Podlesh had one of his best games as a Terp Wake Forest this year. Dueling the ACC's other to punter, Ryan Plackemeier, Podlesh posted a 49 yard average on six punts with three balls downe inside the 20-yard line. In addition, his net averag for the day was an impressive 47.7 yards per kick.
- In 2004, Podlesh maintained a 44.8-yard averag (second-best in the ACC and 10th-best in the nation while his net average (39.4) led the ACC and wa also seventh in the NCAA.
- In being named the second team All-ACC punter i 2003, Podlesh became the first freshman in scho history to be recognized by the league. He earne the honor for the second-straight season in 2004.





Vernon Davis was a finalist for the Mackey Award after leading the Terps in receptions and receiving yards in 2005

Terpy **2005 SEASON STATISTICS**

ESULTS	ES	U	-11	S
--------	----	---	-----	---

ORD)		OVERALL	HOME	AWAY		NEUTR	AL
GAN	IES		5-6	1-4	3-2		1-0	
NFER	ENCE		3-5	1-3	2-2		0-0	
1-CO	NFERE	NCE	2-1	0-1	1-0		1-0	
	Rank	ing						
0	Md	Орр	Opponent	W/L, Score	Overall	ACC	Time	Attend
3	-/rv	-/	vs. Navy@ . STM	W, 23-20	1-0	0-0	3:13	67,809
10	-/	25/rv	CLEMSON IESPHI	L, 24-28	1-1	0-1	3.15	50,609
17	-/	rv/rv	WEST VIRGINIA (JP:Raycom)	L, 19-31	1-2	0-1	3.15	52,413
24	-/	-/	at Wake Forest* (ESPNU)	W. 22-12	2-2	1-1	3:21	26,022
01	-/	19/18	VIRGINIA* UPRaycom	W, 45-33	3-2	2-1	3:35	52.656
08	en/m	-/	at Temple	W, 38-7	4-2	2-1	2:50	11,311
20	rv/rv	3/3	VIRGINIA TECH* (ESPN)	L, 9-28	4-3	2-2	3.17	54.838
29	-/rv	10/9	at Flonda State* (ABC)	L, 27-35	4-4	2-3	3:35	82,626
12	_/	-/	at North Carolina" (PRaycom)	W, 33-30 (ot)	5-4	3-3	3.46	50,000
19	-/-	23/23	BOSTON COLL * (JP Raycom)	L, 16-31	5-5	3-4	3:27	51,585
26	_/_	-/-	at NC State" (ESPN)	L, 14-20	5-6	3-5	3.35	52,312

notes Atlantic Coast Conference game ... Rankings listed as AP / ESPN-USA Today and are correct as to the of the game, or in case of future opponents, are current rankings

EAM STATISTICS

		MD		OPP
DRING		270		275
ints Per Game		24.5		25.0
ST DOWNS	-	242		195
shing		95		92
ISSING		128		85
naity		19	_	18
SHING YARDAGE	-	1,483	-	1,823
rds gained rushing		1,867		2,108
rds lost rushing		384		285
shing Attempts		432		459
erage Per Rush		3.4		4.0
erage Per Game		134.8		165.7
lager er game		10-16		24
SING YARDAGE		2,740		2,033
-Comp-Int	26	51-210-17	2	74-168-9
erage Per Pass	50	7.8		7.4
		13.0		12.1
erage Per Catch		249.1		184.8
erage Per Game		249.1		4
Is Passing		4.223		3.856
TAL OFFENSE		783		733
tal Plays				
erage Per Play		5.4		5.3
erage Per Game		383.9		350.5
K RETURNS: #-YARDS		36-794		47-944
NT RETURNS: #-YARDS		27-147		20-253
RETURNS: #-YARDS		9-53		17-215
K RETURN AVERAGE		22 1		20.1
NT RETURN AVERAGE	-	5.4		12.6
RETURN AVERAGE		5.9		12.6
WBLES-LOST		21-8		23-11
VALTIES-YARDS		56-485		73-627
erage Per Game		44_1		57.0
NTS-YARDS		44-1,918		54-2,043
rerage Per Punt		43.6		37.8
et punt average	_	35.6		32.9
IE OF POSSESSION/GAME		30:06		29:54
D-DOWN CONVERSIONS		53/150		55/156
d-Down Pct		35%		35%
I-DOWN CONVERSIONS		10/17		6/17
h-Down Pct		59%		35%
CKS BY-YARDS		21-121		31-220
SC YARDS		32		108
UCHDOWNS SCORED		32		34
LD GOALS-ATTEMPTS		17-25		12-16
F-ATTEMPTS		23-25		33-33
TENDANCE		262,129		222.271
ames Avg Per Game		5/52,426		5/44.454
eutral Site Games				1/67,809
	1ST 26	2ND 95	3RD 50	4TH 96
ryland	20	95	50	96

54

55

48

118

OT TOTAL 3

270

275

R		S	H		N	G
	U	\mathbf{c}		ш	N	

G	Att	Gain	Loss	Net	Avg	TO	Lg	Avg/G
11	189	956	53	903	48	6	65	82.1
11	82	347	34	313	38	4	24	28 5
8	58	211	30	181	3.1	3	23	226
11	14	66	11	55	3.9	0	12	5.0
9	4	53	0	53	13.2	0	37	59
11	1	7	0	7	7.0	0	7	0.6
3	8	13	13	0	0.0	1	9	0.0
11	72	214	232	-18	-0.2	2	22	-1.6
11	4	0	11	-11	-28	0	0	-1.0
11	432	1867	384	1483	3.4	16	65	134.8
11	459	2108	285	1823	40	24	38	165.7
	11 11 8 11 9 11 3 11 11 11 11	11 189 11 82 8 58 11 14 9 4 11 1 3 8 11 72 11 4 11 432	$\begin{array}{cccccccccccccccccccccccccccccccccccc$	$\begin{array}{c ccccccccccccccccccccccccccccccccccc$				

PASSING

	G	Effic	Att-Cmp-Int	Pct	Yds	TD	Lg	Avg/G
Sam Hollenbach	11	132.75	315-192-15	61.0	2539	13	80	230.8
Joel Statham	3	104 12	36-18-2	50.0	201	2	29	67.0
Total	11	129.82	351-210-17	59.8	2740	15	80	249.1
Opponents	11	121.89	274-168-9	61.3	2033	4	59	184.8

RECEIVING

	G	No	Yds	Avg	TO	Lg	Avg/G
Vemon Davis	11	51	871	17.1	6	73	79.2
Danny Melendez	11	40	584	14.6	2	80	53.1
Jo Jo Walker	11	35	480	13.7	3	67	43.6
Demick Fenner	9	34	417	12.3	2	45	46.3
Lance Ball	11	18	153	8.5	0	24	13.9
Drew Weatherly	9	10	83	8.3	1	15	92
Jason Goode	11	7	40	5.7	0	9	3.6
Keon Latumore	8	4	5	12	0	5	0.6
Danny Oquendo	11	3	20	6.7	0	10	1.8
Dan Gronkowski	5	2	37	18.5	0	25	7.4
Mario Merrills	11	1	21	21.0	0	21	1.9
J.P. Humber	9	1	10	10.0	0	10	1.1
Ricardo Dickerson	11	1	7	7.0	0	7	0.7
Tim Cesa	9	1	5	5.0	0	5	0.6
Isaiah Williams	4	1	4	4.0	0	4	1.0
Joey Haynos	9	1	3	30	1	3	0.3
Total	11	210	2740	13.0	15	80	249.1
Opponents	11	168	2033	12.1	4	59	184.8

PUNTING

	No.	Yds	Avg	Long	TB	FC	50+	t20	Bikd
Adam Podlesh	44	1918	43.6	61	5	7	10	17	0
Total	44	1918	43.6	61	5	7	10	17	0
Opponents	54	2043	37.8	61	6	4	7	11	3

PUNT RETURNS

No.	Yds	Avg	TD	Long
25	141	5.6	0	22
2	6	3.0	0	0
27	147	5.4	0	22
20	253	12.6	1	61
	25 2 27	25 141 2 6 27 147	25 141 5.6 2 6 3.0 27 147 5.4	25 141 5.6 0 2 6 3.0 0 27 147 5.4 0

INTERCEPTIONS

	No.	Yds	Avg	TD	Long
Chnsban Vamer	3	0	0.0	0	0
D'Qwell Jackson	2	22	11.0	0	21
Milton Harris	1	23	23.0	0	23
Josh Wilson	1	6	6.0	0	6
William Kershaw	1	2	2.0	0	2
David Holloway	1	0	0.0	0	0
Total	9	53	5.9	0	23
Opponents	17	215	12.6	4	37

KICK RETURNS

	No.	Yds	Avg	TD	Long
Jo Jo Walker	29	674	23.2	0	60
Vernon Davis	3	68	22.7	0	31
Danny Oquendo	3	35	11.7	0	17
Demck Fenner	1	17	17.0	0	17
Total	36	794	22.1	0	60
Opponents	47	944	20.1	0	35

FUMBL	E	RE	TU	RN	S
	No.	Yds	Avg	TD	Long
Josh Wilson	1	20	20.0	1	20
Christian Vamer	1	7	7.0	0	7
Gemick McPhearson	n 1	5	5.0	0	5
Total	3	32	10.7	1	20
Opponents	2	108	54.0	1	94

2006 MARYLAND FOOTE

ponents

SCORING

				PA	ATs				
	TO	FGs	Kick	Rush	Rcv	Pass	OXP	Saf	Points
Dan Ennis	0	17-25	23-25	0-0	0	0-0	0	0	74
Lance Ball	6	0-0	0-0	0-0	0	0-0	0	0	36
Vernon Davis	6	0-0	0-0	0-0	0	0-0	0	0	36
Mano Merrills	4	0-0	0-0	1-1	0	0-0	0	0	26
Keon Lattimore	3	0-0	0-0	0-0	0	0-0	0	0	18
Jo Jo Walker	3	0-0	0-0	0-0	0	0-0	0	0	18
Derrick Fenner	2	0-0	0-0	0-0	1	0-0	0	0	14
Danny Melendez	2	0-0	0-0	0-0	0	0-0	0	0	12
Sam Hollenbach	2	0-0	0-0	0-0	0	0-5	0	0	12
Joey Haynos	1	0-0	0-0	0-0	0	0-0	0	0	6
Drew Weatherly	1	0-0	0-0	0-0	0	0-0	0	0	6
Josh Wilson	1	0-0	0-0	0-0	0	0-0	0	0	6
Joel Statham	1	0-0	0-0	0-0	0	1-1	0	0	6
Total	32	17-25	23-25	1-1	1	1-6	0	0	270
Opponents	34	12-16	33-33	0-1	0	0-0	0	1	275

	G	Rush	Rec	PR	KOR	IR	Tot	Avg/G
Jo Jo Walker	11	55	480	141	674	0	1350	122.7
Lance Ball	11	903	153	0	0	0	1056	96.0
Vemon Davis	11	7	871	0	68	0	946	86.0
Danny Melendez	11	0	584	0	0	0	584	53.1
Demick Fenner	9	0	417	0	17	0	434	48.2
Mario Merrills	11	313	21	0	0	0	334	30.4
Keon Lattimore	8	181	5	0	0	0	186	23.2
Drew Weatherly	9	0	83	0	0	0	83	9.2
J.P Humber	9	53	10	0	0	0	63	7.0
Danny Oquendo	11	0	20	0	35	0	55	5.0
Total	11	1483	2740	147	794	53	5217	474.3
Opponents	11	1823	2033	253	944	215	5268	478.9

TOTAL OFFENSE

	Flays	Kush_	F 4 3 5	Total	AVU
11	387	-18	2539	2521	22
11	189	903	0	903	8
11	82	313	0	313	2
3	44	0	201	201	6
8	58	181	0	181	2
11	783	1483	2740	4223	38
11	733	1823	2033	3856	35
	11 11 11 3 8 11 11	11 387 11 189 11 82 3 44 8 58 11 783	11 387 -18 11 189 903 11 82 313 3 44 0 8 58 181 11 783 1483	11 387 -18 2539 11 189 903 0 11 182 313 0 3 44 0 201 8 58 181 0 11 783 1483 2740	11 387 -18 2539 2521 11 189 903 0 903 11 82 313 0 313 3 44 0 201 201 8 58 181 0 181 11 783 1483 2740 4223

KICKOFFS

	No.	Yds	Avg	TB	OB	Retn	Net	Yd
Chris Roberts	58	3487	60.1	11	1			
Adam Podlesh	1	52	52.0	0	0			
Total	59	3539	60.0	11	1	944	40.3	
Opponents	55	3384	61.5	19	0	794	40.2	

FIELD GOALS

	FGM-FGA	Pct	01-19	20-29	30-39	40-49	50-99	Lg	E
Dan Ennis	17-25	68.0	0-0	8-8	6-9	3-8	0-0	45	
Opponents	12-16	75.0	0-0	4-5	3-5	5-6	0-0	45	

FG SEQUENCE	Maryland	Opponents
Navy	(26),(27),(40)	-
Clemson	(21)	-
West Virginia	(33),(34)	(40)
Wake Forest	(23),(37),(25)	(42)
Virginia	(45)	(43),(39),(29),(36)
Temple	(24),38,36	-
Virginia Tech	(38),38,47	20
Florida State	(40),(35)	47
North Carolina	42,43,(37),(28)	(45),(41),(24),38
Boston College	(27)	38,(27)
NC State	45,44	(38),(29)

Numbers in (parentheses) indicate field goal was made.

DEFENSE

				Tackl	es	·I	-Sacks-	Pas	5 Oef		Fumt	oles	Blkd	
		GP	Solo	Ast	Total	TFL/Yds	No-Yds	Int-Yds	BrUp	QBH	Rcv-Yds	FF	Kick	Saf
52	D'Qwell Jackson	10	56	81	137	6.5-24	4.0-19	2-22	1	1				
27	Milton Harris	11	46	36	82	6.0-54	1.0-9	1-23	3	2		4		
48	William Kershaw	10	34	42	76	5.5-12	1.0-2	1-2		1				
4	Josh Wilson	11	41	32	73	3.5-17	2.0-12	1-6	8		2-20		2	
54	David Holloway	11	31	30	61	4.5-24	3.0-21	1-0	3	2		2	1	
35	Wesley Jefferson	. 11	19	38	57	3.0-16	1.0-12				1-0	2		
55	Trey Covington	11	15	24	39	5.5-24	3.0-14		3					
95	Conrad Bolston	11	17	21	38	5.5-32	5.0-30				1-0	2		
38	Gernck McPhearson	11	26	11	37	0.5-0			6		3-5	1		
3	Christian Vamer	11	18	18	36	1.0-1		3-0	3		1-7			
40	Jeremy Navarre	11	7	18	25	2.5-9			1	1				
12	Marcus Wimbush	11	11	9	20	0.5-0				1		,		
92	Dre Moore	10	8	10	18	1.0-5								
50	Jermaine Lemons	11	7	11	18									
20	Isaiah Gardner	10	9	6	15			· · ·	2					
67	Jack Griffin	11	3	8	11									
68	Carlos Feliciano	11	2	9	11				1					
17	Danny Oquendo	11	5	5	10						2-0			
29	Jeff Allen	11	4	5	9									
98	Ornarr Savage	11	4	5	9	1.0-2	1.0-2				1-0			
30	J.J. Justice	11	4	5	9									
34	Dave Philistin	10	5	2	7	0.5-0				1				
88	Greg Powell	11	4	3	7									
2	Kevin Barnes	10	4		4				1					
42	Chase Bullock	1		4	4									
31	Andrew Schmitt	11	1	2	3							1		
91	Mack Frost	6	2	1	3				1					
36	Adam Podlesh	11	1	1	2									
69	Donnie Woods	11	2		2									
83	Dernick Fenner	9	2		2									
24	Richard Taylor	7		1	1									
84	Derek Miller	11	1		1									
58	Brandon Nixon	11	1		1									
49	Chris Roberts	11	1		1									
18	Vemon Davis	11	1		1									
44	Lance Ball	11	1		1									
9	Jo Jo Walker	11	1		1					1				
	Total	11	401	438	839	47-220	21-121	9- 53	33	10	11- 32	12	3	,
	Opponents	11	432	417	849	89-353	31-220	17-215	34	25	8-108	14		1

BLOCKEO KICKS

IS MARYLAND FOOTBALL

54-David Holloway (punt vs. West Virginia); 4-Josh Wilson 2 (punt at Temple, punt vs. Boston College)

DFFENSIVE GAME-BY-GAME

N2HIM								
-Yds. / TD	#7 Humber	#8 Merrills	#9 Walker	#14 Hollenbach	#16 Statham	#21 Lattimore	#44 Ball	
Navy	dnp-cd	30-149 / 1	1-21/0	3-2/0	dnp-cd	1-(-1) / 0	5-39/0	
mson	dnp-cd	15-21/0	0-0/0	8-(-25) / 1	dnp-cd	7-26 / 0	8-34/0	
st Virginia	0-0/0	9-35/0	2-11/0	10-2/0	dnp-cd	1-(-3) / 0	7-5/0	
Nake Forest	0-0/0	6-1/0	1-(-6) / 0	6-45 / 0	dnp-cd	15-76 / 1	17-51/0	
ginia	0-0/0	0-0/0	4-23/0	7-23/0	dnp-cd	16-46 / 2	17-163 / 2	
femple	4-53/0	12-66 / 3	1-6 / 0	5-26 / 1	3-(-5) / 0	10-20 / 0	11-54 / 1	
ginia Tech	0-0/0	1-0/0	1-(-1)/0	8-5/0	dnp-cd	8-17/0	15-75/0	
Flonda State	0-0/0	3-17 / 0	2-(-3) / 0	2-(-13) / 0	5-5/1	dnp-inj	21-120/0	
North Carolina	0-0/0	0-0/0	2-4/0	7-(-14) / 0	dnp-cd	0-0/0	39-161 / 1	
ston College	0-0/0	3-21/0	0-0/0	7-(-30) / 0	0-0/0	dnp-inj	28-135 / 1	- 4 B Dana
VC State	0-0/0	3-3/0	0-0/0	9-(-39) / 0	dnp-cd	dnp-inj	21-66 / 1	

ECEIVING

V.

Terry

p-Yds./TD	#5 R.Dickerson	#8 Merrills	#9 Walker	#11 Weatherly	#13 Gronkowski	#15 Goode	#17 Oquendo
Navy	1-7/0	0-0/0	5-53/0	4-36 / 1	1-12/0	1-8/0	0-0/0
mson	0-0/0	0-0/0	1-14/0	2-28/0	1-25 / 0	0-0/0	0-0/0
st Virginia	0-0/0	0-0/0	5-48 / 1	0-0/0	0-0/0	1-4 / 0	0-0/0
Nake Forest	0-0/0	0-0/0	2-47/0	dnp-inj	dnp-cd	0-0/0	0-0/0
jinia	0-0/0	0-0/0	6-69/0	0-0/0	dnp-cd	1-7 / 0	0-0/0
ſemple	0-0/0	0-0/0	2-18/0	0-0/0	0-0/0	1-4 / 0	1-10/0
ginia Tech	0-0/0	0-0/0	1-6 / 0	0-0/0	0-0/0	0-0/0	0-0/0
Flonda State	0-0 / 0	0-0/0	3-50 / 1	2-11/0	dnp-cd	0-0/0	0-0/0
North Carolina	0-0/0	0-0/0	1-67/1	dnp-inj	dnp-cd	0-0/0	0-0/0
ston College	0-0 / 0	1-21/0	6-47 / 0	0-0/0	dnp-cd	1-5 / 0	0-0/0
VC State	0-0/0	0-0 / 0	3-61/0	2-8/0	dnp-cd	2-12/0	2-10/0
c-Yds. / TD	#18 Davis	#21 Lattimore	#44 Ball	#80 Haynos	#81 Abiamiri	#83 Fenner	#85 Melendez
Navy	2-26 / 0	1-2/0	2-37/0	0-0/0	dnp-cd	2-36/0	0-0/0
mson	6-140 / 1	2-4/0	0-0 / 0	1-3 / 1	dnp-cd	dnp-inj	5-74/0
st Virginia	5-158 / 1	0-0 / 0	1-1/0	0-0/0	dnp-cd	6-48 / 0	2-32 / 0
Nake Forest	2-28 / 0	0-0/0	2-9/0	dnp-cd	dnp-cd	3-33 / 0	3-52/0
ginia	4-59 / 1	1-(-1) / 0	1-4 / 0	0-0/0	dnp-cd	3-57 / 0	9-125 / 1
Terrole	5-79/0	0-0/0	2-7/0	0-0/0	dnp-cd	4-42/0	5-78/0
Temple	5-7970	0-070	2-110	00/0			
ginia Tech	4-48/0	0-0/0	2-9/0	0-0/0	dnp-cd	3-63 / 1	4-32/0
ginia Tech					dnp-cd dnp-cd	3-63 / 1 3-49 / 1	4-32 / 0 2-15 / 0
ginia Tech Florida State	4-48 / 0	0-0/0	2-9/0	0-0/0	· · · · · · · · · · · · · · · · · · ·		
	4-48 / 0 4-54 / 0	0-0 / 0 dnp-inj	2-9 / 0 2-27 / 0	0-0 / 0 dnp-cd	dnp-cd	3-49/1	2-15/0

ASSIN	G		FIELD G	DALS	PUNTING	5
C-I/Y/TD	#14 Hollenbach	#16 Statham	Made, Missed	#22 Ennis	No-Avg. / In20	#36 Podlesh
Navy	30-19-2/217/1	dnp-cd	vs. Navy	26g, 27g, 40g	vs. Navy	2-49.5/0
mson	28-18-1 / 288 / 2	dnp-cd	Clemson	21g	Clemson	3-47.3 / 1
st Virginia	31-20-0 / 291 / 2	dnp-cd	West Virginia	33g, 34g	West Virginia	6-38.7 / 1
Nake Forest	22-12-1 / 169 / 0	dnp-cd	at Wake Forest	23g, 37g, 25g	at Wake Forest	6-49.7/3
ginia	33-25-2/320/2	dnp-cd	Virginia	45g	Virginia	2-49.5 / 1
Temple	29-19-1/228/0	6-3-0/24/0	at Temple	24g, 38wl, 36wr	at Temple	1-49.0 / 1
ginia Tech	30-14-2 / 158 / 1	dnp-cd	Virginia Tech	38g, 38sh, 47wr	Virginia Tech	5-43.6 / 1
Flonda State	1-1-0 / 29 / 0	29-15-1/177/2	at Florida State	40g, 35g	at Florida State	4-43.0 / 2
North Carolina	31-19-2/374/3	dnp-cd	at North Carolina	42wl, 43wl, 37g, 28g	at North Carolina	4-42.5/3
ston College	45-25-2 / 230 / 1	1-0-1/0/0	Boston College	27g	Boston College	6-37.8/2
VC State	35-20-2 / 235 / 1	dnp-cd	at NC State	45wr, 44wi	at NC State	5-42.4/2

injury cd - coach's decision

DEFENSIVE GAME-BY-GAME

UT-AT-TT / Sk	#2 Barnes	#3 Varner	#4 Wilson	#12 Wimbush	#17 Oquendo	#20 I.Gardner	#27 Harris	#29 Jf.Allen
vs. Navy	0-0-0 / 0.0	4-0-4 / 0.0	1-2-3/0.0	0-0-0/0.0	1-1-2 / 0.0	0-0-0/0.0	2-0-2/0.0	0-1-1/0.0
Clemson	2-0-2/0.0	1-0-1 / 0.0	3-4-7 / 0.0	1-0-1 / 0.0	0-0-0/0.0	0-0-0/0.0	3-3-6 / 0.0	1-1-2 / 0.0
West Virginia	1-0-1/0.0	1-3-4 / 0.0	5-6-11 / 1.0	2-1-3/0.0	0-2-2/0.0	dnp-inj	4-2-6 / 0.0	0-0-0/0.0
at Wake Forest	0-0-0/0.0	2-0-2 / 0.0	3-0-3 / 0.0	2-1-3 / 0.0	0-0-0/0.0	1-0-1 / 0.0	6-0-6 / 0.0	1-0-1 / 0.0
Virginia	0-0-0/0.0	1-5-6 / 0.0	9-3-12 / 0.0	1-0-1 / 0.0	1-0-1/0.0	3-1-4 / 0.0	4-1-5 / 0.0	0-0-0/0.0
at Temple	0-0-0/0.0	1-0-1 / 0.0	2-3-5 / 0.0	0-1-1/0.0	0-1-1/0.0	0-3-3 / 0.0	4-4-8 / 1.0	0-1-1/0.0
Virginia Tech	1-0-1/0.0	2-3-5 / 0.0	3-4-7 / 1.0	0-1-1 / 0.0	1-0-1/0.0	1-0-1 / 0.0	5-2-7 / 0.0	0-0-0 / 0.0
at Florida State	0-0-0/0.0	3-6-9 / 0.0	2-2-4 / 0.0	3-4-7 / 0.0	1-0-1 / 0.0	2-1-3 / 0.0	1-5-6 / 0.0	0-1-1 / 0.0
at North Carolina	0-0-0/0.0	0-0-0/0.0	3-4-7 / 0.0	2-1-3 / 0.0	0-1-1 / 0.0	2-1-3 / 0.0	9-7-16/0.0	0-0-0 / 0.0
Boston College	dnp-cd	1-1-2 / 0.0	5-3-8 / 0.0	0-0-0/0.0	1-0-1/0.0	0-0-0/0.0	5-7-12 / 0.0	1-1-2 / 0.0
at NC State	0-0-0/0.0	2-0-2/0.0	5-1-6 / 0.0	0-0-0/0.0	0-0-0/0.0	0-0-0/0.0	3-5-8 / 0.0	1-0-1/0.0

UT-AT-TT / Sk	#30 Justice	#34 Philistin	#35 Jefferson	#38 McPhearsn	#40 Navarre
vs. Navy	2-1-3/0.0	dnp-cd_	2-1-3 / 0.0	0-0-0/0.0	0-2-2 / 0.0
Clemson	1-0-1 / 0.0	0-0-0/0.0	2-6-8 / 0.0	2-2-4 / 0.0	1-0-1 / 0.0
West Virginia	0-1-1/0.0	0-0-0/0.0	3-10-13 / 0.0	1-0-1/0.0	1-4-5 / 0.0
at Wake Forest	0-0-0/0.0	0-0-0/0.0	5-1-6 / 1.0	2-0-2/0.0	0-0-0/0.0
Virginia	1-0-1 / 0.0	0-0-0/0.0	1-1-2/0.0	2-3-5/0.0	0-0-0/0.0
at Temple	0-0-0/0.0	1-0-1/0.0	0-9-9/0.0	5-1-6 / 0.0	2-2-4 / 0.0
Virginia Tech	0-0-0/0.0	0-1-1 / 0.0	1-1-2 / 0.0	4-2-6 / 0.0	0-2-2/0.0
at Florida State	0-1-1 / 0.0	1-0-1 / 0.0	1-3-4 / 0.0	2-0-2/0.0	2-1-3 / 0.0
at North Carolina	0-2-2 / 0.0	2-0-2 / 0.0	0-0-0/0.0	1-0-1/0.0	0-5-5 / 0.0
Boston College	0-0-0/0.0	0-0-0 / 0.0	0-2-2 / 0.0	5-2-7 / 0.0	1-1-2 / 0.0
at NC State	0-0-0/0.0	1-1-2 / 0.0	4-4-8/0.0	2-1-3/0.0	0-1-1 / 0.0

UT-AT-TT / Sk	#48 Kershaw	#50 Lemons	#52 Jackson	#54 Holloway	#55 Covington	#67 Griffin	#68 Feliciano
vs. Navy	1-1-2/0.0	2-6-8 / 0.0	9-9-18 / 1.0	5-1-6 / 0.0	0-2-2 / 0.0	1-0-1/0.0	0-1-1 / 0.0
Clemson	2-5-7 / 0.0	1-1-2 / 0.0	4-12-16 / 0.0	3-4-7/0.0	0-1-1/0.0	0-1-1/0.0	1-2-3 / 0.0
West Virginia	5-5-10 / 0.0	0-0-0 / 0.0	2-13-15 / 0.0	3-7-10 / 0.0	5-4-9 / 0.0	0-2-2/0.0	1-0-1 / 0.0
at Wake Forest	8-0-8 / 0.0	1-0-1 / 0.0	8-1-9 / 0.0	2-2-4 / 0.0	4-1-5 / 1.0	1-0-1/0.0	0-0-0/0.0
Virginia	3-4-7 / 1.0	1-0-1 / 0.0	5-9-14 / 1.0	2-1-3 / 1.0	2-2-4 / 2.0	0-0-0/0.0	0-0-0/0.0
at Temple	1-8-9 / 0.0	0-1-1 / 0.0	dnp-inj	0-3-3/0.0	0-2-2 / 0.0	0-4-4 / 0.0	0-3-3 / 0.0
Virginia Tech	4-5-9 / 0.0	0-0-0 / 0.0	4-7-11 / 0.0	3-3-6 / 0.0	3-6-9 / 0.0	1-0-1 / 0.0	0-0-0/0.0
at Florida State	4-7-11 / 0.0	0-1-1/0.0	5-10-15 / 0.0	4-3-7 / 1.0	0-1-1/0.0	0-0-0/0.0	0-1-1 / 0.0
at North Carolina	5-4-9/0.0	0-1-1 / 0.0	5-5-10 / 0.0	2-2-4 / 0.0	0-1-1/0.0	0-1-1 / 0.0	0-1-1 / 0.0
Boston College	1-3-4 / 0.0	1-1-2 / 0.0	5-11-16 / 0.0	3-3-6 / 0.0	0-2-2 / 0.0	0-0-0/0.0	0-0-0 / 0.0
at NC State	dnp-cd	1-0-1/0.0	9-4-13 / 2.0	4-1-5 / 1.0	1-2-3/0.0	0-0-0/0.0	0-1-1/0.0

JT-AT-TT / Sk	#88 G.Powell	#91 Frost	#92 Moore	#95 Bolston	#97 Marsh	#98 Savage
vs. Navy	1-0-1/0.0	0-0-0/0.0	2-1-3/0.0	2-1-3/0.0	dnp-cd	0-0-0/0.0
Clemson	0-2-2/0.0	2-0-2/0.0	0-0-0/0.0	3-2-5 / 1.0	0-0-0/0.0	0-0-0/0.0
West Virginia	0-0-0/0.0	0-0-0/0.0	1-1-2 / 0.0	1-2-3 / 1.0	0-0-0/0.0	0-1-1 / 0.0
at Wake Forest	1-0-1 / 0.0	dnp-cd	1-0-1 / 0.0	1-2-3 / 0.0	0-0-0 / 0.0	0-0-0/0.0
Virginia	0-0-0/0.0	dnp-cd	0-0-0/0.0	1-2-3 / 1.0	dnp-cd	0-0-0/0.0
at Temple	0-1-1 / 0.0	0-1-1 / 0.0	dnp-inj	1-4-5/0.0	0-0-0/0.0	0-2-2/0.0
Virginia Tech	0-0-0/0.0	dnp-cd	2-4-6 / 0.0	1-2-3/0.0	dnp-cd	0-1-1 / 0.0
at Florida State	0-0-0/0.0	dnp-cd	0-2-2/0.0	2-1-3/0.0	dnp-cd	0-0-0/0.0
at North Carolina	0-0-0/0.0	0-0-0/0.0	1-1-2 / 0.0	2-2-4 / 0.0	dnp-cd	0-0-0/0.0
Boston College	1-0-1/0.0	dnp-cd	1-1-2 / 0.0	2-3-5 / 1.0	dnp-cd	0-1-1/0.0
at NC State	1-0-1 / 0.0	0-0-0/0.0	0-0-0/0.0	1-0-1 / 1.0	dnp-cd	4-0-4 / 1.0

dnp-inj – did not play/injury: dnp-cd – did not play/coach's decision

FEAM GAME-BY-GAME

e	SCORE	FIRS Tot	T DOWNS Ru-Pa-Pe	RUSHING No-Yds-TD	PASSING A-C-I	Yds	TD	TOTAL OFF. PI-Yds	PUNTS No-Avg	FUM F-L	PEN No-Yds	SACKS BY No-Yds	3RD DNS	4TH DNS	TIME OF POSS.
YLAND	23	29	16-12-1	40-210-1	30-19-2	217	1	70-427	2-49.5	2-0	2-20	1- 2	2-9	1-1	29 43
	20	17	12- 5-0	49-246-3	12- 5-1	97	0	61-343	4-44.2	0-0	8-51	1-13	6-14	2-4	30:17
YLAND	24	19	4-13-2	38- 56-1	28-18-1	288	2	66-344	3-47.3	2-1	8-98	1- 5	4-13	3-4	30°26
Ison	28	19	7- 7-5	40-114-2	22-18-0	178	2	62-292	4-36.5	3-0	4-37	3-18	5-14	1-2	29:34
YLAND	19	15	2-12-1	29- 50-0	31-20-0	291	2	60-341	6-38.7	4-1	4-30	2- 6	2-13	1-3	24:20
Virginia	31	18	13- 3-2	64-301-4	11- 8-0	86	0	75-387	6-30.8	3-1	9-68	2-17	9-19	0-0	35:40
YLAND	22	19	11- 7-1	46-162-1	22-12-1	169	0	68-331	6-49 7	2-1	4-45	2-16	3-12	0-0	30:30
ake Forest	12	14	6- 7-1	39-111-1	35-18-0	133	0	74-244	8-47 4	4-2	5-50	1- 2	5-19	0-3	29.30
YLAND	45	33	15-16-2	46-250-4	33-25-2	320	2	79-570	2-49.5	2-0	5-31	6-22	7-11	1-1	32:02
	33	19	9-10-0	35-136-2	35-17-0	270	0	70-406	4-41.5	1-0	2-30	1- 9	7-17	1-2	27:58
_YLAND	38	26	13-11-2	46-220-5	35-22-1	252	0	81-472	1-49.0	3-1	5-34	1- 9	5-13	1-3	33:21
Jmple	7	11	3- 6-2	37-110-1	16- 8-1	116	0	53-226	7-29.0	3-3	7-71	2-11	3-12	0-0	26:39
YLAND	9	16	8- 5-3	33- 96-0	30-14-2	158	1	63-254	5-43.6	1-0	5-49	1- 8	4-15	0-0	29:25
nia Tech	28	25	15- 8-2	48-286-4	23-14-3	211	0	71-497	2-43.0	2-1	7-71	4-28	5-10	0-1	30:35
YLAND	27	19	6-10-3	33-126-1	30-16-1	206	2	63-332	4-43.0	1-1	4-40	1- 6	6-14	1-2	27:02
onda State	35	22	9-11-2	33-136-3	37-27-2	264	1	70-400	2-34.5	1-0	9-91	3-18	6-12	0-1	32:58
YLAND	33	24	9-14-1	49-150-1	31-19-2	374	3	80-524	4-42.5	0-0	4-35	0- 0	6-18	1-1	31:59
orth Carolina	30	18	5-13-0	28- 89-1	40-25-0	335	1	68-424	7-41.1	2-1	8-55	3-21	3-13	1-1	28:01
RYLAND	16	24	8-15-1	39-133-1	46-25-3	230	1	85-363	6-37.8	2-1	1-10	1-11	8-18	0-1	32:29
on College	31	18	9- 9-0	44-221-2	24-16-1	230	0	68-451	3-26.0	3-3	7-54	4-29	3-12	0-2	27:31
KYLAND	14	18	3-13-2	33- 30-1	35-20-2	235	1	68-265	5-42.4	2-2	14-93	5-33	6-14	1-1	29:50
	20	14	4- 6-4	42- 73-1	19-12-1	113	0	61-186	7-38.0	1-0	7-49	7-54	3-14	1-1	30:10

Turnovers akeaways - 20

Alcondys 25 Points Following Tumovers Md. – 33 (4 TD, 3 FG) Opp. - 83 (11 TD, 2 FG)

Special Teams

Blocked Kicks (by Md.) – 3 Blocked Kicks (by Opp.) – 0

Kickoff Coverage

Terry

Vickoffs – Md. 59, Opp. 55 Fair Catches By – Md. 0, Opp. 0 Touchbacks By – Md 11, Opp. 19 Onside Attempts – Md. 1 (0 rec.), Opp. 0 (0 rec.) Out of Bounds By – Md.1, Opp. 0 Returns Allowed (Md.) – 47-944 (20.1 avg.) Returns Allowed (Opp.) – 36-794 (22.1 avg.)

Punt Coverage

Punts – Md. 44, Opp. 54 Blocks By – Md. 3, Opp. 0 Fair Catches Forced – Md. 7, Opp. 4 Touchbacks By – Md. 5, Opp. 6 Inside 20 – Md. 17, Opp. 11 Returns Allowed (Md) – 20-253 (12.6 avg.) Returns Allowed (Opp.) – 27-147 (5.4 avg.)


Red Zone

Md. Scores/Times in Red Zone Scoring Percentage – 37-47 (.787) TD Percentage – 23-47 (489) Scores – 37 (23 TD, 14 FG) Non-Scores – 10 (2 Fumbles, 4 Int, 3 Missed FG, 1 Downs)

<u>Opp. Scores/Times in Red Zone</u> Scoring Percentage – 33-38 (.868) TD Percentage – 26-38 (.684) Scores – 33 (26 TD, 7 FG) Non-Scores – 5 (2 Downs, Fumble, 2 M-FG)

TERRAPINS WHEN...

	Total	ACC	
Record		3-5	Leading at Hal
Home		1-3	Tied at Halfum
Away			Behind at Halft
Neutral			
			Leading After 3
Current Streak	Lost 2	Lost 2	Tied After 3rd (
Current Home Streak	Lost 2	Lost 2	Behind After 3
Current Road Streak	Lost 1	Lost 1	
			Overtime
Day Game	4-5	3-4	
Night Game		0-1	Scoring 20+ Po
TV Game	4-6	1-5	Sconng 30+ Po
			Allowing 10- P
September	2-2		Allowing 20- Pi
October	. 2-2	1-2	
November	1-2	1-2	With 100-Yard
			Allowing 100-Y
vs. Top 25		1-4	With 300-Yard
			Allowing 300-Y
Sconng First		2-0	Ŭ
Come-From-Behind			Outgain Oppor
			Fewer Tumove
Leading After 1st Qtr			More Time of F
Tied After 1st Qtr	0-2	0-1	
Behind After 1st Qtr		0-4	



SEASON SUPERLATIVES

Individual Maryland Game Highs

Lance Ball at North Carolina (Nov 12, 2005)

Rushes	39
Yards Rushing	163
TD Rushes	3
Long Rush	65
Pass attempts	45
Pass completions	25
Yards Passing	374
TD Passes	3
Long Pass	80
Receptions	9
Yards Receiving	158
TD Receptions	1
Long Reception	80
Field Goals	3
Long Field Goal	45
Punts	6
Punting Avg	49.7
Long Punt	61
Long Punt Return	22
Long Kickoff Return	60
Tackles	18
Sacks	2.0
Tackles For Loss	3.5

Interceptions

Lance Ball vs Virginia (Oct 01, 2005) Mario Merrills at Temple (Oct 08, 2005) Lance Ball vs Boston College (Nov 19, 2005) Sam Hollenbach vs Boston College (Nov 19, 2005) Sam Hollenbach vs Virginia (Oct 01, 2005) Sam Hollenbach vs Boston College (Nov 19, 2005) Sam Hollenbach at North Carolina (Nov 12, 2005) Sam Hollenbach at North Carolina (Nov 12, 2005) Sam Hollenbach at North Carolina (Nov 12, 2005) Danny Melendez vs Virginia (Oct 01, 2005) Vernon Davis vs West Virginia (Sep 17, 2005) 15 times, most recent by Vemon Davis at NC State (Nov 26, 2005) Danny Melendez at North Carolina (Nov 12, 2005) Dan Ennis vs Navy (Sep 03, 2005) Dan Ennis at Wake Forest (Sep 24, 2005) Dan Ennis vs Virginia (Oct 01, 2005) Adam Podlesh vs West Virginia (Sep 17, 2005) Adam Podlesh at Wake Forest (Sep 24, 2005) Adam Podlesh vs Boston College (Nov 19, 2005) Adam Podlesh at Wake Forest (Sep 24, 2005) Adam Podlesh vs Navy (Sep 03, 2005) Jo Jo Walker at Temple (Oct 08, 2005) Jo Jo Walker at Florida State (Oct 29, 2005) D'Owell Jackson vs Navy (Sep 03, 2005) Trey Covington vs Virginia (Oct 01, 2005) D'Owell Jackson at NC State (Nov 26, 2005) D'Owell Jackson at NC State (Nov 26, 2005) Christian Varner vs Navy (Sep 03, 2005) Christian Varner at Temple (Oct 08, 2005) Christian Varner vs Virginia Tech (Oct 20, 2005) Milton Harris vs Virginia Tech (Oct 20, 2005) D'Owell Jackson vs Virginia Tech (Oct 20, 2005) William Kershaw at Florida State (Oct 29, 2005) David Holloway at Florida State (Oct 29, 2005) D'Owell Jackson vs Boston College (Nov 19, 2005) Josh Wilson at NC State (Nov 26, 2005)

Maryland Team Highs

Rushes	49	at North Carolina (Nov 12, 2005)
Yards Rushing	250	vs Virginia (Oct 01, 2005)
Yards Per Rush	5.4	vs Virginia (Oct 01, 2005)
TD Rushes	5	at Temple (Oct 08, 2005)
Pass attempts	46	vs Boston College (Nov 19, 2005)
Pass completions	25	vs Virginia (Oct 01, 2005)
		vs Boston College (Nov 19, 2005)
Yards Passing	374	at North Carolina (Nov 12, 2005)
Yards Per Pass	12.1	at North Carolina (Nov 12, 2005)
TD Passes	3	at North Carolina (Nov 12, 2005)
Total Plays	85	vs Boston College (Nov 19, 2005)
Total Offense	570	vs Virginia (Oct 01, 2005)
Yards Per Play	7.2	vs Virginia (Oct 01, 2005)
Points	45	vs Virginia (Oct 01, 2005)
Sacks By	6	vs Virginia (Oct 01, 2005)
First Downs	33	vs Virginia (Oct 01, 2005)
Penalties	14	at NC State (Nov 26, 2005)
Penalty Yards	98	vs Clemson (Sep 10, 2005)
Tumovers	4	vs Boston College (Nov 19, 2005)
		at NC State (Nov 26, 2005)
Interceptions By	3	vs Virginia Tech (Oct 20, 2005)

Individual Opponent Game Highs

5)

Rushes	25	FERGUSON, Umar, at Temple (Oct 08, 2005)
Yards Rushing	133	Vick, M., vs Virginia Tech (Oct 20, 2005)
TD Rushes	2	Hall, Matt, vs Navy (Sep 03, 2005)
		Merriweather, R, vs Clemson (Sep 10, 2005)
		GWALTNEY, Jason, vs West Virginia (Sep 17, 200
1		Marques Hagans, vs Virginia (Oct 01, 2005)
		Imoh, M., vs Virginia Tech (Oct 20, 2005)
Long Rush	38	Merriweather, R, vs Clemson (Sep 10, 2005)
		Vick, M., vs Virginia Tech (Oct 20, 2005)
Pass attempts	40	Baker, M, at North Carolina (Nov 12, 2005)
Pass completions	27	Weatherford, D, at Florida State (Oct 29, 2005)
Yards Passing	335	Baker, M, at North Carolina (Nov 12, 2005)
TD Passes	2	Whitehurst, C, vs Clemson (Sep 10, 2005)
Long Pass	59	Marques Hagans, vs Virginia (Oct 01, 2005)
Receptions	7	Davis, C, at Florida State (Oct 29, 2005)
		Reid, W, at Florida State (Oct 29, 2005)
Yards Receiving	115	Holley, J, at North Carolina (Nov 12, 2005)
TD Receptions	2	Baham, C, vs Clemson (Sep 10, 2005)
Long Reception	59	Fontel Mines, vs Virginia (Oct 01, 2005)
Field Goals	4	Connor Hughes, vs Virginia (Oct 01, 2005)
Long Field Goal	45	Barth, C, at North Carolina (Nov 12, 2005)
Punts	8	Plackemeier, R, at Wake Forest (Sep 24, 2005)
Punting Avg	47.4	Plackemeier, R, at Wake Forest (Sep 24, 2005)
Long Punt	61	Plackemeier, R, at Wake Forest (Sep 24, 2005)
Long Punt Retum	61	Reid, W, at Florida State (Oct 29, 2005)
Long Kickoff Return	35	Michael Johnson, vs Virginia (Oct 01, 2005)
Tackles	14	SCHULTZ, G., at Temple (Oct 08, 2005)
		Hall, V., vs Virginia Tech (Oct 20, 2005)
		Silva, J, vs Boston College (Nov 19, 2005)
Sacks	4.0	Williams, M., at NC State (Nov 26, 2005)
Tackles For Loss	5.0	Williams, M., at NC State (Nov 26, 2005)
Interceptions	2	Hudson, M., at NC State (Nov 26, 2005)

Opponent Team Highs

Rushes	64	vs West Virginia (Sep 17, 2005)
Yards Rushing	301	vs West Virginia (Sep 17, 2005)
Yards Per Rush	6.0	vs Virginia Tech (Oct 20, 2005)
TD Rushes	4	vs West Virginia (Sep 17, 2005)
		vs Virginia Tech (Oct 20, 2005)
Pass attempts	40	at North Carolina (Nov 12, 2005)
Pass completions	27	at Florida State (Oct 29, 2005)
Yards Passing	335	at North Carolina (Nov 12, 2005)
Yards Per Pass	9.6	vs Boston College (Nov 19, 2005)
TD Passes	2	vs Clemson (Sep 10, 2005)
Total Plays	75	vs West Virginia (Sep 17, 2005)
Total Offense	497	vs Virginia Tech (Oct 20, 2005)
Yards Per Play	7.0	vs Virginia Tech (Oct 20, 2005)
Points	35	at Florida State (Oct 29, 2005)
Sacks By	7	at NC State (Nov 26, 2005)
First Downs	25	vs Virginia Tech (Oct 20, 2005)
Penalties	9	vs West Virginia (Sep 17, 2005)
		at Flonda State (Oct 29, 2005)
Penalty Yards	91	at Flonda State (Oct 29, 2005)
Turnovers	4	at Temple (Oct 08, 2005)
		vs Virginia Tech (Oct 20, 2005)
		vs Boston College (Nov 19, 2005)
Interceptions By	3	vs Boston College (Nov 19, 2005)

PARTICIPATION CHART

							- 1				
VIORS (15)	NA	CU	WV	WF	VA	TM	VT	FS	NC	BC	ST
R.Dickerson FB	S	S	S	S	S	x	X	X	х	X	×
Merrills TB	S	S	S	S	X	х	X	S	х	X	×
Walker WR	S cd	S cd	S cd	S cd	S cd	x cd	S	S cd	x cd	S cd	x cd
Harris SS	S	S	S	S	S	S	S	S	S	S	S
Js.Allen TB	inj	inj	inj	inj	inj	inj	inj	inj	inj	inj	inj
McPhearson CB	X	S	S	S	S	S	S	S	S	S	S
Kershaw LB	S	S	S	S	S	S	S	S	S	S	cd
Jackson LB	S	S	S	S	S	inj	S	S	S	S	S
McDonald C	S	S	S	S	S	S	S	S	S	S	S
Heyer OT	inj	inj	inj	inj	ınj	inj	inj	ınj	inj	inj	inj
Bonham OG	cd_	cd	х	cd	cd	х	х	cd	cd	cd	Х
Fenner WR	S	រាj	S	S	S	S	S	S	S	S	cd
Miller OT/TE	S	S	S	× _	Х	S	X	X	X	X	X
Melendez WR	X	X	- X	- ×	X	S 11-7	× 12-7	X	S	X	S
ss Participation	11-9	10-9	12-10	11-9	11-8	11-7	12-1	11-8	11-7	11-7	10-5
VIORS (22)	NA	cu	wv	WF	VA	ТМ	VT	FS	NC	вс	ST
Wilson CB	S	S	S	S	S	S	S	S	S	S	S
Humber TB	cd	cd	x	x	x	x	×	x	x	x	x
Weatherly WR	X	S	x	inj	x	x	x	x	inj	х	S
Wimbush SS	x	х	x	X	×	х	X	X	X	X	X
Hollenbach OB	S	S	S	S	S	S	S	х	S	S	S
Statham OB	cd	cd	cd	cd	cd	X	cd	S	cd	Х	cd
Davis TE	S	S	S	S	S	S	S	S	S	S	S
Reddick DB	tr	tr	tr	tr	tr	tr	tr_	tr	tr	tr	tr
Ennis PK	S	S	S	S	S	S	S	S	S	S	S
Jones TB	cd	cd	cd	cd	cd	cđ	cd	cd	cd	cd	Cd
Podlesh P	S	S	S cd	S	S	S	S cd	S	S	S	S
Petty LB Brooks LB	cd cd	cd cd	cd	cd	cd cd	cd cd	cd	cd cd	cd cd	cd cd	cd cd
Callahan TB	inj	inj	inj	inj	inj	inj	inj	inj	inj	inj	inj
Smith LB	inj	inj	inj	inj	inj	inj	10	inj	inj	inj	IN]
Holloway LB	S	S	S	S	S	S	S	S	S	S	S
Quaintance OG	cd	cd	cd	cd	cd	X	cd	cd	cđ	cd	cd
Abiamin WR	cd	cd	cd	cd	cd	cd	cd	cd	cd	cd	cd
Schell TE	х	X	Х	х	X	Х	х	Х	х	х	X
Powell WR	Х	Χ.	Х	Х	Х	X	Х	Х	Х	X	Х
Bolston DT	S	S	S	S	S	S	S	S	S	S	S
Armstrong DT	inj	inj	inj	inj	inj	inj	inj	inj	inj	inj	inj
iss Participation	11-7	11-8	12-7	11-7	12-7	14-7	12-7	13-7	11-7	13-7	12-8
PHOMORES (25)	NA	CU	wv	WF	VA	тм	VТ	FS	NC	BC	ST
Varner CB	S	x	S	S	S	S	S	S	S	S	S
Goode H-Back	X	x	×	×	x	x	X	x	x	x	x
Steffy OB	cd	cd	cd	cd	cd	cd	cd	cd	cd	cd	cd
Amadi FS	cd	cd	¢d	cd	cd	cd	cd	cd	cd	cd	cd
I.Gardner SS	S	х	inj	х	X	×	X	х	х	X	X
Lattimore TB	X	X	Х	_X	Х	S	S	ınj	X	inj	ınj
Saha FS	cd	X	Х	X	X	X	cd	cd	_cd _	cd	X
Justice SS	X	S	X	х	X	X	X	X	X	X	X
Cesa FB	<u>inj</u>	inj	X	X	X	X	S	S	S	S	X
Jefferson LB Ball TB	X	X	X	X	X	S	X	X	X	S	S
Lemons DE	x S	× S	X	X	S x	x	X	X	S x	x	×
Fokou LB	cd	cd	cd	cd	cd	cd	cd	cd	cd	cd	cd
McDermond LS	x	x	x	x	X	X	x	x	X	x	x
Nixon OT	S	S	S	ŝ	S	S	S	S	S	S	S
Crummey OG	S	S	S	S	S	S	S	S	S	S	S
Clig OG	IN	inj	X	cd	X	inj	X	X	X	cd	cd
Griffin DT	S	S	S	S	S	S	S	S	X	х	X
Feliciano DT	Х	х	X	X	х	х	х	X	×	x	X
Woods OG	S	S	S	S	S	Х	S	S	S	S	S
Burley OT	_cd	cd	cd	X	×	X	Х	X	X	_X	X
Haynos TE	<u>X</u>	X	X	cd	X	X	cd	X	X	X	cd
PHOMORES (Cont	L)NA	CU	WV	WF	VA	TM	VT	FS	NC	BC	ST

Terry

84 Wooten WR	cđ	cd	cđ	cd	cd	cd	cd	cd	cd	cd	cd
92 Moore DT	X	Х	Х	X	Х	INJ	Х	Х	S	S	S
98 Savage DE	X	X	X	X	X	X	X	X	X	10.7	S
Class Participation	17-7	17-6	19-5	19-5	21-6	19-6	19-6	19-6	20-7	18-7	18-8
R-FRESHMEN (21)	NA	cu	wv	WF	VA	TM	VT	FS	NC	BC	ST
1 Henderson LB	inj	inj		inj	inj	in)				inj	
2 Barnes CB	X	×	nj x	x	X	X	inj x	inj x	inj x	cd	inj X
4 Sheahin OB	cd	cd	cd	cd	cd	cd	cd	cd	cd	cd	cd
13 D.Gronkowski TE	x	x	x	cd	cd	x	x	cd	cd	cd	cd
23 Ifon WR	cd	cd	cd	cd	cd	cd	cd	cd	cd	cd	cd
24 Taylor FS	inj	inj	x	cd	X	x	cd	X	x	X	x
31 A.Schmitt LS	x	×	x	x	x	x	X	×	x	x	x
39 Egekeze PK	inj	inj –	inj	in	inj	inj	inj	107	cd	cd	cd
42 Bullock LB	cd	cd	cd	cd	cd	X	cd	cd	cd	cd	cd
42 B.Dickerson LB	cd	cd	cd	cd	cd	inj	cd	cd	cd	cd	cd
43 Deese FB	in	inj	inj	X	X	x	X	X	x	X	X
49 R.Costa LB	cd	cd	cd	cd	cd	cd	cd	cd	cd	cd	cd
49 Roberts PK	x	X	X	x	X	X	X	X	X	x	x
55 Covington DE	X	X	S	S	S	S	S	S	S	S	S
60 E.Williams OT	cd	X	x	x	X	X	X	X	X	x	x
61 Oliver OL	cd	cd	cd	cd	cd	cd	cd	cd	cd	cd	cd
75 Randolph OT	cd	x	x	cd	cd	X	cd	cd	cd	cd	X
76 Thomas OT	X	×	X	X	X	S	X	X	x	X	×
89 Goldberg WR	cd	cd	cd	cd	cd	cd	cd	cd	cd	cd	cd
91 Frost DE	X	X	X	cd	cd	x	cd	cd	x	cd	X
97 Marsh NT	cd	x	×	x	cd	X	cd	cd	cd	cd	cd
Class Participation	7-0	10-0	10-1	8-1	8-1	13-2	8-1	8-1	9-1	7.1	10-1
ondoor annoipation	10		101			10 2	01		51		101
TRUE FRESHMEN (25		CU	wv	WF	VA	TM	VT	FS	NC	BC	ST
6 Wiseman CB	cd	cd	cd	cd	cd	cd	cd	cd	cd	cd	cd
6 Wiseman CB	cd	cd	cd	cd	cd	cd	cd	cd	cd	cd	cd
6 Wiseman CB 10 Turner QB	cd cd	cd cd	cd cd	cd cd	cd cd	cd cd	cd cd	cd cd	cd cd	cd cd	cd cd
6 Wiseman CB 10 Turner QB 17 Oquendo WR	cd cd X	cd cd x	_ cd cd x	cd cd x	cd cd x	cd cd x	cd cd x	cd cd x	cd cd x	cd cd x	cd cd S
6 Wiseman CB 10 Turner QB 17 Oquendo WR 23 Skinner WR	cd cd x cd	cd cd x cd	cd cd x cd	cd cd x cd	cd cd x cd	cd cd x cd	cd cd x cd	cd cd x cd	cd cd x cd	cd cd x cd	cd cd S cd
6 Wiseman CB 10 Turner QB 17 Oquendo WR 23 Skinner WR 25 Fraser TB	cd cd x cd cd	cd cd x cd cd	cd cd x cd cd	cd cd x cd cd	cd cd x cd cd	cd cd x cd cd	cd cd x cd cd	cd cd x cd cd	cd cd x cd cd	cd cd x cd cd	cd cd S cd cd
6 Wiseman CB 10 Turner QB 17 Oquendo WR 23 Skinner WR 25 Fraser TB 25 McCollough CB	cd cd x cd cd cd cd	cd cd x cd cd cd	cd cd x cd cd cd	cd cd x cd cd cd	cd cd x cd cd cd	cd cd x cd cd cd	cd cd x cd cd cd	cd cd x cd cd cd	cd cd x cd cd cd	cd cd cd cd cd	cd cd S cd cd cd
6 Wiseman CB 10 Turner QB 17 Oquendo WR 23 Skinner WR 25 Fraser TB 25 McCollough CB 26 C.Gronkowski FB	cd cd x cd cd cd cd cd	cd cd x cd cd cd cd cd	cd cd x cd cd cd cd	cd cd x cd cd cd cd	cd cd x cd cd cd cd	cd cd x cd cd cd cd	cd cd x cd cd cd cd cd	cd cd x cd cd cd cd	cd cd x cd cd cd cd	cd cd cd cd cd cd	cd Cd S Cd Cd Cd Cd Cd
6 Wiseman CB 10 Turner QB 17 Oquendo WR 23 Skinner WR 25 Fraser TB 25 McCollough CB 26 C.Gronkowski FB 29 Jf.Allen DB	cd cd x cd cd cd cd cd x	cd cd cd cd cd cd cd cd x	cd cd cd cd cd cd cd cd x	cd cd cd cd cd cd cd cd x	cd cd x cd cd cd cd cd x	cd cd cd cd cd cd cd x	cd cd cd cd cd cd cd cd x	cd cd cd cd cd cd cd x	cd cd cd cd cd cd cd x	cd cd cd cd cd cd cd x	cd cd S cd cd cd cd cd x
6 Wiseman CB 10 Turner QB 17 Oquendo WR 23 Skinner WR 25 Fraser TB 25 McCollough CB 26 C.Gronkowski FB 29 Jf.Allen DB 34 Philistin LB	cd cd x cd cd cd cd cd cd x cd	cd cd x cd cd cd cd cd x x x	bo cd cd cd cd cd cd cd cd x x	cd cd cd cd cd cd cd x x	cd cd x cd cd cd cd cd x x x	cd cd cd cd cd cd cd x x	cd cd cd cd cd cd cd cd x x	cd cd cd cd cd cd cd cd x x	cd cd cd cd cd cd cd x x	cd cd cd cd cd cd cd x x	cd cd S cd cd cd cd x x
6 Wiseman CB 10 Turner QB 17 Oquendo WR 23 Skinner WR 25 Fraser TB 25 McCollough CB 26 C.Gronkowski FB 29 Jf.Allen DB 34 Philistin LB 40 Navarre DT	cd cd x cd cd cd cd cd cd cd x cd S	cd cd cd cd cd cd cd cd x x x S	cd cd x cd cd cd cd x x x S	cd cd cd cd cd cd cd cd x x x S	cd cd x cd cd cd cd cd cd x x x S	cd cd cd cd cd cd cd x x x S	cd cd cd cd cd cd cd x x x S	cd cd cd cd cd cd cd cd x x x S	cd cd x cd cd cd cd cd x x x S	cd cd x cd cd cd cd cd x x x S	cd cd S cd cd cd cd cd x x x x
6 Wiseman CB 10 Turner QB 17 Oquendo WR 23 Skinner WR 25 Fraser TB 25 McCollough CB 26 C.Gronkowski FB 29 Jf.Allen DB 34 Philistin LB 40 Navarre DT 45 T.Galt DE	cd cd x cd cd cd cd cd cd cd x cd cd s cd	cd cd cd cd cd cd cd x x x S cd	cd cd cd cd cd cd cd x x x S cd	cd cd cd cd cd cd cd cd x x x S cd	cd cd x cd cd cd cd cd x x x S cd	cd cd cd cd cd cd cd cd x x x S S cd	cd cd cd cd cd cd cd x x x S cd	cd cd cd cd cd cd cd cd x x x S cd	cd cd cd cd cd cd cd x x x S cd	cd cd cd cd cd cd cd cd x x x S cd	cd cd S cd cd cd cd cd x x x x x cd
6 Wiseman CB 10 Turner QB 17 Oquendo WR 23 Skinner WR 25 Fraser TB 25 McCollough CB 26 C.Gronkowski FB 29 Jf.Allen DB 34 Philistin LB 40 Navarre DT 45 T.Galt DE 46 Peoples LB	cd cd x cd cd cd cd cd cd cd cd cd cd cd cd cd	cd cd cd cd cd cd cd x x x S cd cd	cd cd cd cd cd cd cd cd x x x S cd cd	cd cd cd cd cd cd cd cd x x S cd cd cd	cd cd x cd cd cd cd cd x x x S cd cd	cd cd cd cd cd cd cd x x x S cd cd	cd cd cd cd cd cd cd cd x x x S cd cd	cd cd cd cd cd cd cd cd x x x S cd cd	cd cd x cd cd cd cd cd x x x S cd cd	cd cd cd cd cd cd cd cd x x x S cd cd cd cd	cd cd S cd cd cd cd x x x x x x cd cd cd cd cd cd cd cd cd cd cd cd cd
6 Wiseman CB 10 Turner QB 17 Oquendo WR 23 Skinner WR 25 Fraser TB 25 McCollough CB 26 C.Gronkowski FB 29 Jf.Allen DB 34 Philistin LB 40 Navarre DT 45 T.Galt DE 46 Peoples LB 47 Clement DE	cd cd x cd cd cd cd cd cd x cd S cd cd cd cd cd cd cd cd cd cd cd cd cd	cd cd x cd cd cd cd cd x x x s cd cd cd cd cd cd cd cd cd cd cd cd cd	cd cd x cd cd cd cd cd x x x S cd cd cd cd cd cd cd cd cd cd cd cd cd	cd cd cd cd cd cd cd cd x x x S cd cd cd cd	cd cd cd cd cd cd cd cd x x x S cd cd cd cd	cd cd cd cd cd cd cd x x x S cd cd cd cd	cd cd x cd cd cd cd cd x x x S cd cd cd cd cd cd cd cd cd cd cd cd cd	cd cd cd cd cd cd cd x x x S cd cd cd cd	cd cd cd cd cd cd cd x x x S cd cd cd cd cd cd cd cd cd cd cd cd cd	cd cd x cd cd cd cd cd x x x S cd cd cd cd cd cd cd cd cd cd cd cd cd	b b b b b b b b b b c c c c c c c c c c
6 Wiseman CB 10 Turner QB 17 Oquendo WR 23 Skinner WR 25 Fraser TB 25 McCollough CB 26 C.Gronkowski FB 29 Jf.Allen DB 34 Philistin LB 40 Navarre DT 45 T.Galt DE 46 Peoples LB 47 Clement DE 51 Pfister LB	cd	cd cd cd cd cd cd cd cd x x S cd cd cd cd cd cd cd cd cd cd cd cd cd	cd cd x cd cd cd cd cd x x x S cd cd cd cd cd cd cd cd cd cd cd cd cd	cd cd x cd cd cd cd cd x x S cd cd cd cd cd cd cd cd cd cd cd cd cd	cd cd x cd cd cd cd cd x x S cd cd cd cd cd cd cd cd cd cd cd cd cd	cd cd cd cd cd cd cd x x S cd cd cd cd cd cd cd cd cd cd cd cd cd	cd x cd	cd cd cd cd cd cd cd x x S cd cd cd cd cd cd	cd cd x cd cd cd cd x x x S cd cd cd cd cd cd cd cd cd cd cd cd cd	cd cd cd cd cd cd cd x x x S cd cd cd cd cd cd cd cd cd cd cd cd cd	b b b b b b b b c c c c c c c c c c c c
6 Wiseman CB 10 Turner QB 17 Oquendo WR 23 Skinner WR 25 Fraser TB 25 McCollough CB 26 C.Gronkowski FB 29 Jf. Allen DB 34 Philistin LB 40 Navarre DT 45 T.Galt DE 46 Peoples LB 47 Clement DE 51 Pfister LB 56 D.Galt DE	cd	cd cd cd cd cd cd cd cd x x S cd cd cd cd cd cd cd cd cd cd cd cd cd	cd x x bD bD cd cd cd cd cd x x x x S S bD cd cd cd cd cd cd cd cd cd cd cd cd cd	cd cd x cd cd cd cd cd x x S cd cd cd cd cd cd cd cd cd cd cd cd cd	cd cd x cd cd cd cd cd x x S cd cd cd cd cd cd cd cd cd cd cd cd cd	cd cd cd cd cd cd cd cd x x S cd cd cd cd cd cd cd cd cd cd cd cd cd	cd x cd	cd cd cd cd cd cd cd cd x x S cd cd cd cd cd cd cd	cd cd x cd cd cd cd cd x x x S cd cd cd cd cd cd cd cd cd cd cd cd cd	cd cd cd cd cd cd cd cd x x x S cd cd cd cd cd cd cd cd cd cd cd cd cd	5 5 5 5 5 5 5 5 5 5 5 5 5 5 5 5 5 5 5
 6 Wiseman CB 10 Turner QB 17 Oquendo WR 23 Skinner WR 25 Fraser TB 25 McCollough CB 26 C.Gronkowski FB 29 Jf.Allen DB 34 Philistin LB 40 Navarre DT 45 T.Galt DE 46 Peoples LB 47 Clement DE 51 Pfister LB 56 D.Galt DE 57 Harrell DE 	cd cd x cd cd cd cd cd cd cd S S cd cd cd cd cd cd cd cd cd cd cd cd cd	cd cd cd cd cd cd cd cd x x x S cd cd cd cd cd cd cd cd cd cd cd cd cd	cd x b b cd cd cd cd cd x x x x S cd cd cd cd cd cd cd cd cd cd cd cd cd	cd cd x cd cd cd cd cd x x x S cd cd cd cd cd cd cd cd cd cd cd cd cd	cd cd cd cd cd cd cd cd cd cd cd cd cd c	cd cd cd cd cd cd cd cd x x x S cd cd cd cd cd cd cd cd cd cd cd cd cd	Cd X Cd Cd Cd Cd Cd X X X S Cd Cd Cd Cd Cd Cd Cd Cd Cd Cd	cd cd cd cd cd cd cd cd cd cd cd cd cd c	cd cd x cd cd cd cd x x x S cd cd cd cd cd cd cd cd cd cd cd cd cd	cd cd cd cd cd cd cd cd x x x S cd cd cd cd cd cd cd cd cd cd cd cd cd	は 2 3 5 5 5 5 5 5 5 5 5 5 5 5 5
 6 Wiseman CB 10 Turner QB 17 Oquendo WR 23 Skinner WR 25 Fraser TB 25 McCollough CB 26 C.Gronkowski FB 29 Jf.Allen DB 34 Philistin LB 40 Navarre DT 45 T.Galt DE 46 Peoples LB 47 Clement DE 51 Pfister LB 56 D.Galt DE 57 Harrell DE 72 P.Costa OC 	cd x cd cd cd cd cd cd x cd cd cd cd cd cd cd cd cd cd cd cd cd	cd cd x cd cd cd cd x x x S cd cd cd cd cd cd cd cd cd cd cd cd cd	b3 x b3 b5 b5 c4 c4 x x x x x c4 c5 c5 c4 c4 c4 c4 c4 c4 c4 c4 c4 c4 c4 c4 c5 c4 c5 c4 c5 c5 c5 c5 c5 c5 c5 c5 c5 c5 c5 c5 c5	cd cd x cd cd cd cd cd x x x S cd cd cd cd cd cd cd cd cd cd cd cd cd	cd cd cd cd cd cd cd x x x S cd cd cd cd cd cd cd cd cd cd cd cd cd	cd cd cd cd cd cd cd x x x S cd cd cd cd cd cd cd cd cd cd cd cd cd	cd cd x cd cd cd cd cd x x x S cd cd cd cd cd cd cd cd cd cd cd cd cd	cd cd cd cd cd cd cd x x x S cd cd cd cd cd cd cd cd cd cd cd cd cd	cd cd x cd cd cd cd x x x S cd cd cd cd cd cd cd cd cd cd cd cd cd	cd	ත් ති ති ති ති ති ති ති ති ති ති ති ති ති ත
 6 Wiseman CB 10 Turner OB 17 Oquendo WR 23 Skinner WR 25 Fraser TB 25 McCollough CB 26 C.Gronkowski FB 29 Jf.Allen DB 34 Philistin LB 40 Navarre DT 45 T.Galt DE 46 Peoples LB 47 Clement DE 51 Pfister LB 56 D.Galt DE 57 Harrell DE 72 P.Costa OC 78 Gaither OT 	cd x cd cd cd cd cd cd cd cd cd cd	cd cd cd cd cd cd cd x x S cd cd cd cd cd cd cd cd x x x x x x x x	cd cd x cd cd cd cd x x x S Cd cd cd cd cd cd cd cd cd x x x x x x x	cd cd x cd cd cd cd x x x S cd cd cd cd cd cd cd cd s S	cd x cd cd cd cd cd x x x S cd cd cd cd cd cd cd cd s S	cd x cd cd cd cd cd x x x S cd cd cd cd cd cd cd cd s S	cd cd cd cd cd cd cd x x x S cd cd cd cd cd cd cd cd cd s cd cd cd cd cd cd cd cd cd cd cd cd cd	cd x cd cd cd cd cd x x x S cd cd cd cd cd cd cd cd s S	cd cd x cd cd cd cd x x x S cd cd cd cd cd cd cd cd cd cd cd cd cd	cd cd cd cd cd cd cd x x x S cd cd cd cd cd cd cd cd s S S	ත් ති ති ති ති ති ති ති ති ති ති ති ති ති ත
 6 Wiseman CB 10 Turner OB 17 Oquendo WR 23 Skinner WR 25 Fraser TB 25 McCollough CB 26 C.Gronkowski FB 29 Jf.Allen DB 34 Philistin LB 40 Navarre DT 45 T.Galt DE 46 Peoples LB 47 Clement DE 51 Pfister LB 56 D.Galt DE 57 Harrell DE 72 P.Costa OC 78 Gaither OT 79 Marshall OT 	cd x cd cd cd cd cd x x cd cd cd cd cd cd cd cd cd cd x z cd cd cd cd cd cd cd cd cd cd cd cd cd	cd cd cd cd cd cd cd x x S Cd cd cd cd cd cd cd cd x x x cd cd cd cd cd cd cd cd cd cd cd cd cd	cd x cd cd cd cd cd x x S cd cd cd cd cd cd cd cd cd cd	cd cd x cd cd cd cd cd x x x S cd cd cd cd cd cd cd cd cd cd cd cd cd	cd x cd cd cd cd cd x x x S cd cd cd cd cd cd cd cd cd s cd cd cd cd cd cd cd cd cd cd cd cd cd	cd x cd cd cd cd cd x x x S cd cd cd cd cd cd cd cd cd s cd cd s cd cd cd cd cd cd cd cd cd cd cd cd cd	cd cd cd cd cd cd cd x x x S cd cd cd cd cd cd cd cd cd cd s cd cd cd cd cd cd cd cd cd cd cd cd cd	cd x cd cd cd cd cd x x x S cd cd cd cd cd cd cd cd cd s cd cd s cd cd cd cd cd cd cd cd cd cd cd cd cd	cd x cd cd cd cd cd x x x S cd cd cd cd cd cd cd cd cd cd cd cd cd	cd cd cd cd cd cd cd cd cd cd cd cd cd c	b b c c c c c c c c c c c c c
 6 Wiseman CB 10 Turner OB 17 Oquendo WR 23 Skinner WR 25 Fraser TB 25 McCollough CB 26 C.Gronkowski FB 29 Jf.Allen DB 34 Philistin LB 40 Navarre DT 45 T.Galt DE 46 Peoples LB 47 Clement DE 51 Pfister LB 56 D.Galt DE 57 Harrell DE 72 P.Costa OC 78 Gaither OT 79 Marshall OT 82 Carroll WR 	cd x cd cd cd cd cd x x cd cd cd cd cd cd cd cd cd cd cd cd cd	cd cd cd cd cd cd cd x x x S cd cd cd cd cd cd cd cd cd cd cd cd cd	cd cd x cd cd cd cd cd x x S cd cd cd cd cd cd cd cd cd cd	cd cd x cd cd cd cd cd x x x S cd cd cd cd cd cd cd cd cd cd cd cd cd	cd cd cd cd cd cd cd cd cd cd cd cd cd c	cd cd cd cd cd cd cd x x x S cd cd cd cd cd cd cd cd cd s cd cd cd cd cd cd cd cd cd cd cd cd cd	cd	cd cd cd cd cd cd cd cd cd cd cd cd cd c	cd x cd cd cd cd cd x x x S cd cd cd cd cd cd cd cd cd cd cd cd cd	cd cd cd cd cd cd cd cd cd cd cd cd cd c	bb bb bb bb bb bb bb bb bb bb bb bb bb
 6 Wiseman CB 10 Turner OB 17 Oquendo WR 23 Skinner WR 25 Fraser TB 25 McCollough CB 26 C.Gronkowski FB 29 Jf.Allen DB 34 Philistin LB 40 Navarre DT 45 T.Galt DE 46 Peoples LB 47 Clement DE 51 Pfister LB 56 D.Galt DE 57 Harrell DE 72 P.Costa OC 78 Gaither OT 79 Marshall OT 82 Carroll WR 87 I.Williams WR 	cd x cd	cd cd cd cd cd cd cd cd cd cd cd cd cd c	cd x cd	cd x cd cd cd cd x x x S Cd cd cd cd cd cd cd cd cd cd cd x x x x	cd cd cd cd cd cd cd cd cd cd cd cd cd c	cd cd cd cd cd cd cd x x x S cd cd cd cd cd cd cd cd cd cd cd cd cd	cd	cd cd cd cd cd cd cd cd cd cd cd cd cd c	cd cd cd cd cd cd cd cd cd cd cd cd cd c	cd cd x cd cd cd cd cd cd cd cd cd cd cd cd cd	Cd S S Cd Cd Cd X X X X X Cd Cd Cd Cd Cd Cd Cd Cd Cd Cd Cd Cd Cd
 6 Wiseman CB 10 Turner OB 11 Oquendo WR 23 Skinner WR 25 Fraser TB 25 McCollough CB 26 C.Gronkowski FB 29 Jf.Allen DB 34 Philistin LB 40 Navarre DT 45 T.Galt DE 46 Peoples LB 47 Clement DE 51 Pfister LB 56 D.Galt DE 57 Harrell DE 72 P.Costa OC 78 Gaither OT 79 Marshall OT 82 Carroll WR 83 Heyward-Bey WR 	cd x cd	cd	cd x cd	cd x cd cd cd cd cd x x x S cd cd cd cd cd cd cd cd cd cd cd cd cd	cd cd x cd cd cd cd x x x S C cd cd cd cd cd cd cd cd cd cd cd cd cd	cd cd cd cd cd cd cd cd cd cd cd cd cd c	cd	cd cd cd cd cd cd cd cd cd cd cd cd cd c	cd cd cd cd cd cd cd cd cd cd cd cd cd c	cd	Cd S Cd Cd Cd Cd X X X X Cd Cd Cd Cd Cd Cd Cd Cd Cd Cd Cd Cd Cd
 6 Wiseman CB 10 Turner QB 11 Oquendo WR 23 Skinner WR 25 Fraser TB 25 McCollough CB 26 C.Gronkowski FB 29 Jf.Allen DB 34 Philistin LB 40 Navarre DT 45 T.Galt DE 46 Peoples LB 47 Clement DE 51 Pfister LB 56 D.Galt DE 57 Harrell DE 72 P.Costa OC 78 Gaither OT 79 Marshall OT 82 Carroll WR 87 Hwyard-Bey WR 90 Ivey DT 	cd	cd x x cd	cd x cd	cd cd cd cd cd cd cd cd cd cd cd cd cd c	cd cd cd cd cd cd cd cd cd cd cd cd cd c	cd cd cd cd cd cd cd x x x S Cd cd cd cd cd cd cd cd cd cd x x x x cd cd cd cd cd cd cd cd cd cd cd cd cd	cd	cd cd cd cd cd cd cd cd cd cd cd cd cd c	cd cd cd cd cd cd cd cd cd cd cd cd cd c	cd cd x cd cd cd cd x x x x S cd cd cd cd cd cd cd cd cd cd cd cd cd	Cd S Cd Cd Cd X X X X X Cd Cd Cd Cd Cd Cd Cd Cd Cd Cd Cd Cd Cd
 6 Wiseman CB 10 Turner OB 11 Oquendo WR 23 Skinner WR 25 Fraser TB 25 McCollough CB 26 C.Gronkowski FB 29 Jf.Allen DB 34 Philistin LB 40 Navarre DT 45 T.Galt DE 46 Peoples LB 47 Clement DE 51 Pfister LB 56 D.Galt DE 57 Harrell DE 72 P.Costa OC 78 Gaither OT 79 Marshall OT 82 Carroll WR 87 I.Williams WR 89 Heyward-Bey WR 90 Ivey DT 93 Heggs DE 	cd x cd	cd x x cd cd cd cd	cd x cd cd cd cd cd x x x S Cd cd cd cd cd cd cd cd cd cd cd cd cd cd	cd cd cd cd cd cd cd cd cd cd cd cd cd c	cd	cd cd cd cd cd cd cd x x x S Cd cd cd cd cd cd cd cd cd cd cd x x x cd cd cd cd cd cd cd cd cd cd cd cd cd	cd	cd cd cd cd cd cd cd cd x x x S Cd cd cd cd cd cd cd cd cd cd cd cd cd cd	cd cd cd cd cd cd cd cd cd cd cd cd cd c	cd	Cd S Cd Cd Cd Cd X X X X Cd Cd Cd Cd Cd Cd Cd Cd Cd Cd Cd Cd Cd
 6 Wiseman CB 10 Turner QB 11 Oquendo WR 23 Skinner WR 25 Fraser TB 25 McCollough CB 26 C.Gronkowski FB 29 Jf. Allen DB 34 Philistin LB 40 Navarre DT 45 T.Galt DE 46 Peoples LB 47 Clement DE 51 Pfister LB 56 D.Galt DE 57 Harrell DE 79 Marshall OT 82 Carroll WR 89 Heyward-Bey WR 90 Ivey DT 93 Heggs DE 96 Levy DT Class Participation 	cd cd	cd cd	cd cd	cd cd	cd cd	cd cd	cd x cd cd	cd cd	cd cd	cd cd	여 여 여 여 여 여 여 조
 6 Wiseman CB 10 Turner QB 11 Oquendo WR 23 Skinner WR 25 Fraser TB 25 McCollough CB 26 C.Gronkowski FB 29 Jf.Allen DB 34 Philistin LB 40 Navarre DT 45 T.Galt DE 46 Peoples LB 47 Clement DE 51 Pfister LB 56 D.Galt DE 57 Harrell DE 72 P.Costa OC 78 Gaither OT 79 Marshall OT 82 Carroll WR 87 I.Williams WR 89 Heyward-Bey WR 90 Ivey DT 93 Heggs DE 96 Levy DT 	cd x cd	cd x cd	cd x cd cd cd cd x x x S Cd cd cd cd cd cd cd cd cd cd cd cd cd cd	cd cd cd cd cd cd cd cd cd cd cd cd cd c	cd	cd cd cd cd cd cd cd x x x S Cd cd cd cd cd cd cd cd cd cd cd cd cd x x x x	cd	cd cd cd cd cd cd cd cd cd cd cd cd cd c	cd cd cd cd cd cd cd cd cd cd cd cd cd c	cd	Cd S S Cd Cd S Cd X X X X Cd Cd Cd Cd Cd Cd Cd Cd Cd Cd Cd Cd Cd

x - indicates played in game

S - indicates started game

cd - indicates did not play/coach's decision

ınj - indicates did not play or travel due to injury

dnt - indicates did not travel for reason other than injury

rs - indicates will sit out season as a redshirt



2005 STARTERS

Offense

GAME	Wide Receiver	Left Tackle	Left Guard	Center	Right Guard	Right Tackle	Tight End	Quarterback	Tailback	FB/TE/WR	WR / TE
vs. Navy	Fenner ¹¹	Miller ¹³	Woods ²	McDonald ¹	Crummey ⁶	Nixon ²	Davis ⁷	Hollenbach ²	Memilis ¹	R.Dickerson ¹	Walker
Clemson	Weatherly ¹	Miller ¹⁴	Woods ³	McDonald ²	Crummey ⁷	Nixon ³	Davis ⁸	Hollenbach ³	Memilis ²	R.Dickerson ²	Walker
West Virginia	Fenner ¹²	Miller ¹⁵	Woods ⁴	McDonald ³	Crummey ⁸	Nixon ⁴	Davis ⁹	Hollenbach ⁴	Memilis ³	R.Dickerson ³	Walker ⁶
at Wake Forest	Fenner ¹³	Gaither1	Woods⁵	McDonald ⁴	Crummey ⁹	Nixon ⁵	Davis ¹⁰	Hollenbach ⁵	Memilis ⁴	R.Dickerson ⁴	Walker ⁷
Virginia	Fenner ¹⁴	Gaither ²	Woods ⁶	McDonald ⁵	Crummey ¹⁰	Nixon ⁶	Davis ¹¹	Hollenbach ⁶	Ball ¹	R.Dickerson ⁵	Walker
at Temple	Fenner ¹⁵	Gaither ³	Thomas ¹	McDonald ⁶	Crummey ¹¹	Nixon?	Davis ¹²	Hollenbach7	Lattimore ¹	Miller ¹⁶	Melendez
Virginia Tech	Fenner ¹⁶	Gaither	Woods ⁷	McDonald ⁷	Crummey ¹²	Nixon ⁸	Davis ¹³	Hollenbach ⁵	Lattimore ²	Cesa ¹	Walker
at Flonda State	Fenner ¹⁷	Gaither⁵	Woods ⁸	McDonald ⁸	Crummey ¹³	Nixon ⁹	Davis ¹⁴	Statham ¹¹	Merrills ⁵	Cesa ²	Walker10
at North Carolina	Fenner ¹⁸	Gaither ⁶	Woods ⁹	McDonald ⁹	Crummey ¹⁴	Nixon ¹⁰	Davis ¹⁵	Hollenbach ⁹	Ball ²	Cesa ³	Melendez
Boston College	Fenner ¹⁹	Gaither7	Woods ¹⁰	McDonald ¹⁰	Crummey ¹⁵	Nixon ¹¹	Davis ¹⁶	Hollenbach ¹⁰	Ball ³	Cesa ⁴	Walker
at NC State	Weatherly ²	Gaither®	Woods11	McDonald ¹¹	Crummey ¹⁶	Nixon ¹²	Davis ¹⁷	Hollenbach11	Ball ⁴	Oquendo ¹	Melendez

Defense

GAME	Def. End	Def. Tackle	Nose Tackle	Def. End	WLB	MLB	SLB	Cornerback	Strong Safety	Free Safety	Cornerback
vs. Navy	Navarre ¹	Griffin ¹	Bolston ¹¹	Lemons ¹	Kershaw ¹²	Jackson ²⁵	Holloway ¹²	I.Gardner ³	Harris ¹	Vamer'	Wilson ⁵
Clemson	Navarre ²	Griffin ²	Bolston ¹²	Lemons ²	Kershaw ¹³	Jackson ²⁶	Holloway13	McPhearson?	Harris ²	Justice1	Wilson ⁶
West Virginia	Navarre ³	Griffin ³	Bolston ¹³	Covington ¹	Kershaw ¹⁴	Jackson ²⁷	Holloway ¹⁴	McPhearson ⁸	Hamis ³	Vamer ²	Wilson ⁷
at Wake Forest	Navarre ⁴	Griffin ⁴	Bolston ¹⁴	Covington ²	Kershaw ¹⁵	Jackson ²⁸	Holloway ¹⁵	McPhearson ⁹	Hams ⁴	Vamer ³	Wilson ⁸
Virginia	Navarre ⁵	Griffin⁵	Bolston ¹⁵	Covington ³	Kershaw ¹⁶	Jackson ²⁹	Holloway ¹⁶	McPhearson ¹⁰	Harnis⁵	Vamer ⁴	Wilson ⁹
at Temple	Navarre ⁶	Griffin ⁶	Bolston ¹⁶	Covington ⁴	Kershaw ¹⁷	Jefferson ¹	Holloway ¹⁷	McPhearson ¹¹	Harris ⁶	Vamer ^s	Wilson ¹⁰
Virginia Tech	Navarre?	Griffin ²	Bolston ¹⁷	Covington ⁵	Kershaw ¹⁸	Jackson ³⁰	Holloway ¹⁸	McPhearson ¹²	Harris ⁷	Vamer ⁶	Wilson ¹¹
at Flonda State	Navarre ⁸	Griffin ⁸	Bolston ¹⁸	Covington ⁶	Kershaw ¹⁹	Jackson ³¹	Holloway ¹⁹	McPhearson ¹³	Hamis ⁸	Vamer ⁷	Wilson ¹²
at North Carolina	Navarre ⁹	Moore ¹	Bolston ¹⁹	Covington?	Kershaw ²⁰	Jackson ³²	Holloway ²⁰	McPhearson ¹⁴	Hamis ⁹	Vamer ^e	Wilson ¹³
Boston College	Navarre ¹⁰	Moore ²	Bolston ²⁰	Covington ⁸	Kershaw ²¹	Jackson ³³	Holloway ²¹	McPhearson ¹⁵	Hamis ¹⁰	Vamer ⁹	Wilson ¹⁴
at NC State	Savage ¹	Moore ³	Bolston ²¹	Covington ⁹	Jefferson ²	Jackson ³⁴	Holloway ²²	McPhearson ¹⁶	Hams ¹¹	Vamer ¹⁰	Wilson ¹⁵

Class Starters by Game (INCLUDES PUNTER & KICKER)

GAME	Seniors	Juniors	Sophomores	Redshirt Freshmen	True Freshmen	Total
Northern Illinois	9	7	7	0	1 (Navarre)	24
Clemson	9	8	6	0	1 (Navarre)	24
West Virginia	10	7	5	1 (Covington)	1 (Navarre)	24
at Wake Forest	9	7	5	1 (Covington)	2 (Navarre/Gaither)	24
Virginia	8	7	6	1 (Covington)	2 (Navarre/Gaither)	24
at Temple	7	7	6	2 (Covington/Thomas)	2 (Navarre/Gaither)	24
Virginia Tech	7	7	7	1 (Covington)	2 (Navarre/Gaither)	24
at Flonda State	8	7	6	1 (Covington)	2 (Navarre/Gaither)	24
at North Carolina	7	7	7	1 (Covington)	2 (Navarre/Gaither)	24
Boston College	7	7	7	1 (Covington)	2 (Navarre/Gaither)	24
at NC State	5	8	8	1 (Covington)	2 (Oquendo/Gaither)	24

Terrapin Playing-Experience Superlatives

Most overall starts, career —	Offense 19, Derrick Fenner (WR) 17, Derek Miller (OT/TE), Vernon Davis (TE)
Most overall starts, 2005 —	11, Ryan McDonald (OC), Brandon Nixon (OT), Andrew Crummey (OG), Vernon Davis (TE)
Most consecutive starts, career —	13, Vernon Davis (TE) 11, McDonald (OC), Nixon (OT), Crummey (OG)
Most consecutive starts, 2005 —	11, Ryan McDonald (OC), Brandon Nixon (OT),

Defense

34, D'Qwell Jackson (LB)

22, David Holloway (LB)

11, Conrad Bolston (NT), David Holloway (LB), Milton Harris (SS), Josh Wilson (CB)

22, David Holloway (LB)

20, Conrad Bolston (NT)

11, Conrad Bolston (NT), David Holloway (LB),



Tern

GAME 1

M&T Bank Stadium Baltimore, Md. Sept. 3, 2005

MARYLAND

IAVY

JIMORE, Md. (AP) - Sam Hollenbach threw an 11-yard touchdown pass to Drew Weatherly with seconds left, capping a frantic 82-yard drive that carned Maryland past Navy in a game played at T Bank Stadium in Baltimore

Hollenbach went 19-for-30 for 217 yards, and Mario Memills ran for 149 yards on 30 carries to help vland recover from an early 11-point deficit in the opener for both teams

After a 6-yard touchdown run by Matt Hall gave Navy a 20-15 lead with 4:43 left, Hollenbach Jught the Terrapins back. The key play came just before the touchdown, when Lance Ball took a Int pass on a fourth-and-8 from the Navy 31 and slipped several tackles during a 20-yard gain.

Hollenbach then fired the winning pass to Weatherly in the middle of the end zone before Merrills in the conversion.

A crowd of 67,809 nearly filled the Baltimore Ravens' stadium for the first meeting between the ms since 1965

Hollenbach, who won the starting job during spring practice, threw two early interceptions that wed Navy to take a 14-3 lead. But he and Merrills got the Terrapins' offense going in the second i, and Maryland's defense permitted only six points over the final three quarters.

Hall scored two touchdowns, and quarterback Lamar Owens ran for 122 yards for the ¹shipmen

Midway through the third quarter, the Terrapins launched a 58-yard drive that produced Dan Ennis' d field goal, a 40-yarder that cut Navy's lead to 14-9 with 6 seconds left in the period. Merrills ran 45 yards on six carries

ing the march. The Terrapins later had

en the lead for the first e, on a 12-yard run by mills with 9 15 to go.

Owens ran for 80 yards 1 passed for 73 in the t half, and Navy scored chdowns on its first two ssessions in taking a 14-6 ftime lead.

After Ennis kicked a yard field goal to cap a yard opening drive, Navy swered with a 12-play, 80d drive that ended with a ard touchdown run by tt Hall. The Midshipmen nverted four third downs. luding a 37-yard pass m Owens to Jason nlinson on third-and-5 m the Navy 25.

The Terrapins' next ssession ended with interception by Navy abacker Jake Biles. The **Jshipmen promptly moved** yards in six plays, taking 4-3 lead on a 7-yard run Marco Nelson on the final y from scrimmage in the t quarter.

	1ST	2NO	3R0	4TH		FINAL
MARYLANO (1-0)	3	3	3	14		23
NAVY (0-1)	14	0	0	6	•	20
First Quarter						
MO - FG Oan Ennis	26, 10:42					
NA - Matt Hall 3 run	(Joey Bulle	en kick) 4 «	43			
NA - Marco Nelson	7 run (Bulle	n kick), 0:0	14			
Second Quarter						
MO - FG Oan Ennis	27, 0 11					
Third Quarter						
MO - FG Oan Ennis	40, 0.06					
Fourth Quarter						
MO - Mano Memlis	12 run (Sar	n Hollenba	ch pass fa	led), 9.15		
NA - Matt Hall 6 run	(Bullen rus	h failed), 4	43			
MO - Orew Weather	ty 11 pass f	from Sam H	lollenbach	(Mano Me	emlis n	un), 1.01
		Maryla	and	1	A	
First Downs		29			7	
Rushes-Yards		40-21	0	49-	246	

First Downs	29	
Rushes-Yards	40-210	49-246
Comp-Att-Int	19-30-2	5-12-1
Passing Yards	217	97
Return Yards	95	78
Punts-Average	2-49 5	4-44 2
Fumbles-Lost	2-0	0-0
Penattes-Yards	2-20	8-51
Sacks By-Yards Lost	1-2	1-13
Time of Possession	29 43	30 17

INO/VIOUAL STATISTICS

- RUSHING Maryland Mano Memilis 30-149, Lance Ball 5-39, Jo Jo Walker 1-21, Sam Hollenbach 3-2, Keon Latumore 1-minus 1, Navy - Lamar Owens 19-122 Matt Hall 17-68, Reggie Campbell 3-25, Marco Nelson 2-10, Brian Hampton 3-9, Karl Whittaker 1-8, Enc Shuey 1-7 Trey Hines 1-0, Team 1-minus 1 Eddie Martin 1-minus 2. PASSING - Maryland, Sam Hollenbach 19-30-2-217: Navy Lamar Owens 5-11-0-97
- Bnan Hampton 0-1-1-0
- RECEIVING Maryland Jo Jo Walker 5-53, Orew Weatherly 4-36, Lance Ball 2-37, Derrick Fenner 2-36, Vernon Oavis 2-26, Oan Gronkowski 1-12, Jason Goode 1-8, Rucardo Dickerson 1-7, Keon Latimore 1-2; Navy Jason Tomlinson 3-72, Reggie Campbell 1-17, Marco Nelson 1-8
- MISSEO FIELO GOALS None
- TACKLES Maryland O'Qwell Jackson 9-9-18, Jermaine Lemons 2-6-8, David Hol-

- Ioway 5-1-6, Christian Varner 4-0-4 Navy Rob Caldwell 9-4-13, Keenan Little 5-4-9, Jake Biles 4-5-9, Greg Thrasher 2-5-7, Jeremy McGown 2-5-7 ATT 67.809 WEATHER 81 degrees, mostly sunny

GAME 2

Byrd Stadium College Park, Md. Sept. 10, 2005

MARYLAND

23

20 #25 CLEMSON

COLLEGE PARK, Md. (AP) - Reggie Merriweather scored his second touchdown on a 38-yard run with 2:58 remaining, capping a furious fourth-quarter rally that carried Clemson past Maryland.

Clemson (2-0, 1-0 Atlantic Coast Conference) trailed 24-14 before Charlie Whitehurst's second touchdown pass to Curtis Baham cut the deficit to three points with 7.35 remaining.

After a punt by Maryland, Whitehurst directed a 61-yard drive that concluded on Merriweather's winning carry around right end.

Whitehurst went 18-for-22 for 178 yards. With Clemson down by 10, he took the Tigers 86 yards in five plays, including a outstanding long pass to Baham that covered the final 51 yards.

Sam Hollenbach went 18-for-28 for 288 yards and two touchdowns for Maryland (1-1, 0-1). His main target was Verrion Davis, who had six catches for 140 yards and a touchdown.

Clemson took a 14-10 lead in the third quarter on a 6-yard touchdown pass from Whitehurst to Baham. The 63-yard drive followed an interception by Tye Hill and was aided by two personal foul calls against Maryland

The Terrapins came nght back, using a 29-yard TD pass from Hollenbach to Davis to go up 17-14. The play capped an 80-yard drive in which Davis caught a 30-yarder on a third-and-7 from the Maryland 23.

After Clemson punted, Hollenbach deftly engineered a 63-yard drive in which he went 5-for-5 for 57 yards. After completing a 25-yard swing pass to tight end Dan Gronkowski on fourth-and-1 from the Clemson 31, Hollenbach averted pressure in the pocket and flipped a 3-yard TD pass to Joey Haynos. the sophomore's first career

reception.

Hollenbach went 5-for-9 for 126 yards in the first half, helping Maryland take a 10-7 lead

Clemson appeared stopped on its opening possession when Whitehurst fumbled a snap and inadvertently dropped to one knee on a third-and-3 from his 32. But Maryland was called for unsportsmanlike conduct, giving the Tigers a first down.

Memweather ultimately concluded the 17-play drive with a fourth-down touchdown run from the 1. The Tigers held the ball for 9 minutes, 47 seconds - the longest drive in Clemson history

The Terrapins answered with a field goal, then took advantage of a Clemson miscue to take a 10-7 lead

The Tigers were prepared to punt when the snap soared over the head of Cole Chason, who chased down the ball and was tackled on his 2. On fourth down, Hollenbach scored on a sneak

Box	Score
- UUA	UCUIC

	1ST	2NO	3RO	4TH	FINAL
CLEMSON (2-0, 1-0)	7	0	7	14	28
MARYLANO (1-1, 0-1)	3	7	14	0	24

First Quarter

- CU Reggie Merriweather 1 run (Jad Dean kick), 5.13 MO - FG Oan Ennis 21, 0:20
- Second Quarter

MO - Sam Hollenbach 1 run (Oan Ennis kok 11.05

- Third Quarte
- CU Curbs Baham 6 pass fr Charlie Whitehurst (Dean kuck , 9 14 MO Vemon Oavis 29 pass fr Sam Hollenbach (Ennis kuck , 6 34
- MO Joey Haynos 3 pass fr Sam Hollenbach (Ennis kick), 0.43

Fourth Quarter CU - Curtis Baham 51 pass fr Charlie Whitehursl (Dean lock), 7 35

CU - Reggie Merriweather 38 run (Dean kick) 2:58

	Maryland	Clemson
First Downs	19	19
Rushes-Yards	38-56	40-114
Comp-Att-Int	18-28-1	18-22-0
Passing Yards	288	178
Return Yards	119	111
Punts-Average	3-47.3	4-36.5
Fumbles-Lost	2-1	3-0
Penalbes-Yards	8-98	4-37
Sacks By-Yards Lost	1-5	3-18
Time of Possession	30:26	29:34

INDIVIOUAL STATISTICS

- RUSHING Maryland Lance Ball 8-34, Keon Lattimore 7-26, Mano Memilis 15-21, Sam Hollenbach 8-minus 25, Clemson: James Davis 20-82, Reggie Merrweather 10-75, Charlie Whitehurst 5-1, Chansi Stuckey 1-minus 1, Team 4-minus 43 PASSING - Maryland Sam Hollenbach 18-28-1-288, Clemson Charlie Whitehurst
- 18-22-0-178 RECEIVING - Maryland Vernon Davis 6-140, Danny Melendez 5-74. Drew Weatherly
- 2-28. Keon Lattimore 2-4. Dan Gronkowski 1-25. Jo Jo Walker 1-14. Joey Haynos 1-3, Clemson, Aaron Kelly 4-26, James Davis 3-24. Curtis Baham 2-57. Bobby Williamson 2-23, Kelvin Grant 2-19, Chansi Stuckey 2-15, Rendrick Taylor 2-10, Require Merriweather 1-4
- Regge nerrmeszer 1-4 WISSED FELD GOALS None TACKLES Manyland D Owell Jackson 4-12-16, Wesley Jefferson 2-6-8, Da-vid Holloway 3-4-7 Josh Wilson 3-4-7 William Kershaw 2-5-7, Clemson Anthrony Waters 5-8-13, Nck Watkins 4-5-9 Tramaine Billie 3-5-8, Sergio Gilliam 6-1-7 Gaines Adams 3-3-6, C.J. Gaddis 2-4-6 ATT 50,607, WEATHER 77 degrees, hazy

2006

MARYLAND

FOO

24

28



Bvrd Stadium College Park, Md. Sept. 17, 2005

MARYLAND

WEST VIRGINIA

COLLEGE PARK, Md. - Backup guarterback Pat White directed three fourth-guarter touchdown drives. and West Virginia rushed for 301 yards in a victory over the Terrapins before 52,413, the seventh-largest crowd in Byrd Stadium history.

Freshman Jason Gwaltney scored two touchdowns for the Mountaineers (3-0), who had lost three straight at Maryland (1-2) since 1997. West Virginia let a 15-point lead dwindle to 21-19 before Gwaltney scored on a 15-yard run with 4:56 left.

The Mountaineers then recovered a fumble by Maryland guarterback Sam Hollenbach, and Pat McAfee kicked a 40-yard field goal to make it 31-19 with 2:18 remaining.

Holding a 7-6 lead late in the third quarter, WVU went on an 80-yard scoring drive. Darius Reynaud gained 27 yards on a reverse, and Owen Schmitt capped the march with a 3-yard TD run with 14:52 remaining

Schmitt had runs of 20 and 34 yards on the Mountaineers' next series, and Pernell Williams scored from the 1 to make it 21-6.

The lead held up - barely

The Terrapins began their comeback with a 73-yard touchdown throw from Hollenbach to tight end Vemon Davis with 10:22 left. Davis caught the medium-length pass at the right sideline and easily outran the Mountaineers to the end zone

Antonio Lewis fumbled away the kickoff, and Hollenbach converted the mistake into a 12-yard touchdown pass to Jo Jo Walker. But the conversion pass failed.

Hollenbach went 20-for-31 for 291 yards. Davis caught five passes for 158 yards, but the Terrapins could muster only 50 yards rushing against a defense that entered the game ranked No. 1 in the nation in yards allowed (128.5).

The Mountaineers led 7-3 at halftime.

Eaced with a third-and-10 from his own 3 on the first play of the second quarter, Bednarik completed a 48yard pass to Brandon Myles. It was his only throw on the 15-play drive, which ended on a 1-yard touchdown run by Gwaltney for a 7-0 lead

Walker returned the ensuing kickoff 57 yards to the West Virginia 36, but the drive fizzled when Maryland was stopped on a fourth-and-1 from the 27.

Late in the half, a 27-yard completion from Hollenbach to Danny Melendez set up a 33-yard field goal by Dan Ennis

Maryland closed to 7-6 in the third quarter when Ennis kicked a 34-yard field goal four plays after the Terrapins converted a fourth-and-6 from the West Virginia 35. Hollenbach was 3-for-3 for 40 yards on the 45-yard drive

	1ST	2NO	3RO	4TH	•	FINAL
WEST VIRGINIA (3-0)	0	7	0	24	-	31
MARYLANO (1-2)	0	3	3	13	•	19
Second Quarter WV - Jason Gwalthey MD - FG Dan Ennis 3 Third Quarter MD - FG Dan Ennis 3 Fourth Quarter WV - Owen Schmitt 3 WV - Vemenl Williams MD - Vemon Davis 77 MD - Jo Jo Walker 12 WV - Jason Gwalthey WV - FG Pal McAfee	3, 0.55 4, 5.18 7 run (McA 1 run (Mc 3 pass fr S pass fr S 15 run (N	fee kick), 1 cAfee kick) sam Hollen am Hollent	4 52 , 10 41 bach (Enn bach (pass			
		Maryla	ind	West	Virginia	3
First Downs		Maryla 15	ind		Virginia 8	3
First Downs Rushes-Yards						3

1/021162-19102	23-30	04-301
Comp-Att-Int	20-31-0	8-11-0
Passing Yards	291	86
Relum Yards	79	142
Punis-Average	6-38.7	6-30.8
Fumbles-Losi	4.1	3-1
Penalties-Yards	4-30	9-68
Sacks By-Yards Lost	2-6	2-17
Time of Possession	24.20	35 40

INDIVIDUAL STATISTICS

RUSHING - Maryland: Mano Memilis 9-35, Jo Jo Walker 2-11, Lance Bail 7-5, Sam Hollenbach 10-2, Keon Lattmore 1-minus 3, West Virginia. Owen Schmitt 6-80, Pat White 9-62, Pemell Williams 16-46, Jason Gwaltney 12-44, Danus Reynaud

2-38, Adam Bednank 9-31, Jeremy Bruce 1-9, Jason Colson 1-7. PASSING - Maryland Sam Hollenbach 20-31-0-291, West Virginia. Adam Bednank 5-6-0-57. Pal White 3-5-0-29

RECEIVING - Maryland Demck Fenner 6-48, Vemon Davis 5-158, Jo Jo Walker 5-48, Danny Melendez 2-32, Jason Goode 1-4, Lance Ball 1-1; West Virginia Brandon Myles 3-52, Jason Colson 2-22, Vaughn Rivers 2-8, Pernell Williams 1-4 MISSED FIELD GOALS - None

TACKLES - Maryland, D'Owell Jackson 2-13-15, Wesley Jefferson 2-10-12, Josh Wilson 5-6-11, William Kershaw 5-5-10, David Holloway 3-7-10, West Virginia

Jay Henry 4-2-6, Mike Lorello 3-3-6, Antonio Lewis 4-1-5, Craig Wilson 2-3-5 ATT - 52,413 WEATHER - 84 degrees, hazy



GAME 4

Groves Stadium Winston-Salem, N.C. Sept. 24, 2005

19 WAKE FOREST MARYLAND

31

WINSTON-SALEM, N.C. (AP) -- Josh Wilson returned a fumble 20 yards for a touchdown to le Maryland's solid defensive effort in a win over Wake Forest.

Keon Lattimore ran for 76 yards and the only offensive touchdown for the Terrapins (2-2, 1-Atlantic Coast Conference), who continued their recent dominance against the Demon Deacons (1-0-1). Maryland has won seven straight in the series.

Chris Barclay ran for 86 yards and a touchdown for Wake Forest, which fell behind 13-0 in the fm half and never recovered

Wake Forest came into the game averaging better than 270 yards rushing, tops in the conference and eighth-best in the nation. Micah Andrews led the league and ranked fourth nationally at 153 yard per game, while Barclay was coming off a 210-yard, four-touchdown game against East Carolina - pa of a 407-yard rushing day for the Demon Deacons.

Meanwhile, the Terrapins came in rated last in the league in rushing defense after allowing We Virginia to run for 301 yards in last week's loss.

But things looked guite different Saturday for both teams, a welcome sight for the Terps.

Maryland allowed Wake Forest 111 yards rushing and 244 total yards, while recovering tw fumbles and holding the Demon Deacons to 5-for-19 on third-down conversions. And except for Barclay's 4-yard scoring run late in the third, Wake Forest's offense seemed out of rhythm all day.

Andrews, meanwhile, wasn't a factor, finishing with six carries for 23 yards - all in the first hall He also had a costly fumble when he was hit from behind while scrambling for yards in the secon quarter.

Wilson ran in and scooped up the loose ball in stride, racing down the left sideline for the touchdown and a 10-0 lead with 4 minutes left in the half. The Terrapins increased that lead on Dan Ennis' second field goal with 1:50 left, and led 13-3 at halftime after Sam Swank got the Demon Deacons on the board with a 42-yard kick on the final play of the half.

Wake Forest closed to within 16-10 on Barclay's run, but got no closer. The Terrapins responded two possessions later with a 77-yard touchdown drive, getting a 33-yard pass from Sam Hollenbach to Danny Melendez to set up Lattimore's 3-yard run for a 22-10 lead with 13:19 left.

Box Score FINAL 2NO 380 MARYLAND (2-2, 1-1) 10 WAKE FOR. (1-3, 0-1) First Quarter MD - FG Dan Ennis 23, 10:00 Second Quarter MD - Josh Wilson 20 fumble return (Ennis kick), 4 00 MD - FG Dan Ennis 37, 1.50 WF - FG Sam Swank 42, 0:00 Third Quarter MD - FG Dan Ennis 25, 7.31 WF - Chris Barclay 4 run (Swank kick), 2.36 Fourth Quarter MD - Keon Latamore 3 run (pass failed), 13.19 WF - safety, Anderson tackled Hollenbach in end zone, 11:24

	Maryland	Wake Forest
First Downs	19	14
Rushes-Yards	46-162	39-111
Comp-Att-Int	12-22-1	18-35-0
Passin Yards	169	133
Relum Yards	33	141
Punts-Average	6-49.7	8-47 4
Fumbles-Losi	2-1	4-2
Penalties-Yards	4-45	5-50
Sacks By-Yards Lost	2-16	1-2
Time of Possession	30.30	29 30

INDIVIDUAL STATISTICS

RUSHING - Maryland Keon Lattimore 15-76, Lance Ball 17-51, Sam Hollenbach 6-45, Mano Memilis 6-1, Team 1-minus 5, Jo Jo Walker 1-minus 6, Wake Foresi, Chins Barclay 20-86, M.Andrews 6-23, B. Mauk 11-8, N. Morton 1-1, C. Davis 1-minus 7

PASSING - Maryland, Sam Hollenbach 12-22-1-169; Wake Forest B Mauk 18-35-0-133

RECEIVING - Maryland: Danny Melendez 3-52, Demck Fenner 3-33, Jo Jo Walker 2-47, Vemon Davis 2-28, Lance Ball 2-9, Wake Forest: N. Morton 5-45, D. McWhite 4-23, C. Davis 3-8, R Belton 2-20, K Manon 1-16, D Boldin 1-14, Z. Selmon 1-8, Chris Barday 1-minus 1

MISED FIELD GOALS - None TACKLES - Maryland D'Owell Jackson B-1-9, William Kershaw B-0-8, Mitton Hams 7-0-7, Wesley Jefferson 4-1-5, Trey Covington 3.1-4, David Holloway 2:2-4, Wake Forest, P Ghee 9-1-10, J Gatts 4-2-6, J. Abbate 3-3-6, S. Amoux 5-0-5 ATT - 26.022 WEATHER - 79 degrees, cloudy



Byrd Stadium College Park, Md. Oct. 1, 2005



GAME 6

Lincoln Financial Field Philadelphia, Pa. Oct. 8, 2005

38

IARYLAND

Invland's Dan Ennis kicked a

-yard field goal on the opening

ve, and Hughes answered

h 29-yarder to get Virginia

aryland to punt, then took a 26-

lead on Hughes' fourth field

The Cavaliers finally forced

ok within a point.

19/18 VIRGINIA

ILLEGE PARK, Md. (AP) - Lance Ball ran for 163 yards and scored two fourth-quarter touchdowns, and Maryland assed 570 yards in offense to hand No. 19 Virginia its first defeat.

Sam Hollenbach went 25-for-33 for 320 yards and two touchdowns, and Danny Melendez had nine catches for yards to lead the Terrapins (3-2, 2-1 Atlantic Coast Conference) to their third straight home win over Virginia (3-1,

Marques Hagans threw for 270 yards and scored two rushing touchdowns for the Cavaliers, who also got four 11 goals from Connor Hughes Chns Cook also returned an interception 30 yards for a touchdown, but it wasn't bugh.

Seeking to reverse their fortunes at home after losses to Clemson and West Virginia, the Terps wore their mate black jerseys for Homecoming. Maryland's offense was more of a factor than the uniform switch, but whatever reason, the Terrapins avoided their first 0-3 start at home since 1993

The Terrapins trailed 26-24 before a 44-yard pass from Hollenbach to Demck Fenner set up a 14-yard touchdown by Ball on the opening play of the fourth quarter. Maryland then forced the Cavaliers to punt for the first time since ty in the first quarter

Virginia appeared poised to get the ball back, but a pass interference call on Marcus Hamilton on a third-and-8 n the Maryland 8 extended the drive, and Ball ran in from the 35 to end the 94-yard march and put the Terrapins up 26 with 8:44 to go

Hagans scored on a 3-yard run to pull Virginia to 38-33, but Maryland clinched the win with an 80-yard drive that Icluded with Keon Lattimore's

der wrth 1.50 left. Box Sco	1ST	2NO	3RO	4TH		FINAL
nes, ran for 93 yards in the VIRGINIA (3-1, 1-1)	0	20	6	7	•	33
t half to help Maryland take a MARYLAND (3-2, 2-1)	7	14	3	21		45
the Terrapins' second ssession, Hollenbach capped 32-yard drive with a 10-yard Wangues Hagar Va. Margues Hagar Va. Amargues Hagar Va. Chis Cook301 MO. Keen Latimore Va. FG Connor Hug MD. Vernon Davis MD. Vernon Davis MD. Vernon Davis MD. FG Connor Hug MD. Vernon Davis Third Quarter MD. FG Connor Hug MD. FG Connor Hug MD. Vernon Davis Third Quarter MD. FG Connor Hug MD. Ya Margues Hagar Va. FG Connor Hug MD. Vernon Davis Third Quarter	nlerceptio e 9 run (O hes 43, 7 24 pass fr hes 39, 0 45, 12 12	n retum (H an Ennis ki 43 Hollenbach 16	lughes kick ck), 9:51	k), 13 42		
chdowns in a 71-second span go up 14-7. After Hagans ran an 11-yard score to complete rive in which he accounted for of 69 yards. Cook got his first	ihes 36, 1 run (Ennis run (Ennis iis 3 run (H	44 kick), 14 5 kick), 8 44 lughes kicl	k), 5 27			
chdowns in a 71-second span go up 14-7. After Hagans ran an 11-yard score to complete mve in which he accounted for f69 yards. Cook got his first reer interception return for a	ihes 36, 1 run (Ennis run (Ennis iis 3 run (H	44 kick), 145 kick), 844 lughes kicl nnis kick), 1	<), 5 27 1 50	Vir		
chdowns in a 71-second span go up 14-7. After Hagans ran an 11-yard score to complete mve in which he accounted for f69 yards. Cook got his first eer interception return for a chdown.	ihes 36, 1 run (Ennis run (Ennis iis 3 run (H	44 kick), 14 5 kick), 8 44 lughes kicl	<), 5 27 1 50		ginia 9	
chdowns in a 71-second span go up 14-7. After Hagans ran an 11-yard score to complete rive in which he accounted for of 69 yards. Cook got his first eer interception retum for a chdown. Lattmore tied it with a	ihes 36, 1 run (Ennis run (Ennis iis 3 run (H	44 kick), 14 5 kick), 8 44 lughes kicl mis kick), 1 Maryla	k), 5 27 1 50 and			
chdowns in a 71-second span go up 14-7. After Hagans ran an 11-yard score to complete rive in which he accounted for of 69 yards. Cook got his first eer interception return for a chdown. Lattmore tied it with a ard TD run, but Hughes put	ihes 36, 1 run (Ennis run (Ennis iis 3 run (H	44 kick), 145 kick), 844 lughes kicl nnis kick), 7 <u>Maryla</u> 33	k), 5 27 1 50 and	35-	9	
chdowns in a 71-second span go up 14-7. After Hagans ran an 11-yard score to complete me in which he accounted for of 69 yards. Cook got his first eer interception return for a chdown. Lattimore tied it with a ard TD run, but Hughes put ginia back in front with a 43-	ihes 36, 1 run (Ennis run (Ennis iis 3 run (H	44 kick), 14 5 kick), 8 44 lughes kick nnis kick), 7 Maryla 33 46-25	k), 5 27 1 50 and 50 -2	35-	19 136	
chdowns in a 71-second span go up 14-7. After Hagans ran an 11-yard score to complete invein which he accounted for of 69 yards. Cook got his first eer interception return for a chdown. VA - FG Connor Hug Fourth Quarter MD - Lance Ball 14 i MD -	ihes 36, 1 run (Ennis run (Ennis iis 3 run (H	44 kick), 14 5 kick), 8 44 lughes kicl unis kick), <u>Maryla</u> 33 46-25 25-33	k), 5 27 1 50 and 50 -2	35- 17- 2	19 -136 35-0	
chdowns in a 71-second span go up 14-7. After Hagans ran an 11-yard score to complete rive in which he accounted for of 69 yards. Cook got his first chdown. Latimore tied it with a ard TD run, but Hughes put gima back in front with a 43- ter for a characteristic space and the second chdown. Latimore tied it with a ard TD run, but Hughes put Generation and the second characteristic space	ihes 36, 1 run (Ennis run (Ennis iis 3 run (H	44 kick), 14 5 kick), 8 44 fughes kicl unis kick), Maryla 33 46-25 25-33 320	k), 5 27 1 50 and 50 1-2	35- 17- 2 1	19 -136 35-0 70	
chdowns in a 71-second span go up 14-7. After Hagans ran an 11-yard score to complete more in which he accounted for of 69 yards. Cook got his first eer interception return for a chdown. Lattmore tied it with a ard TD run, but Hughes put ginia back in front with a 43- d field goal	ihes 36, 1 run (Ennis run (Ennis iis 3 run (H	44 kick), 14 5 kick), 8 44 lughes kick), Manyla 33 46-25 25-33 320 38	k), 5 27 1 50 and 50 2 1 5	35- 17- 2 1 4-4	19 -136 35-0 70 80	
chdowns in a 71-second span go up 14-7. After Hagans ran an 11-yard score to complete mve in which he accounted for of 69 yards. Cook got his first eer interception return for a chdown. Lattimore bed it with a ard TD run, but Hughes put gina back in front with a 43- d field goal After Hollenbach went 5- 5 for 62 yards on an 88-yard	ihes 36, 1 run (Ennis run (Ennis iis 3 run (H	44 kick), 14 5 kick), 8 44 lughes kick), Maryla 33 46-25 25-33 320 38 2-49	k), 5 27 1 50 50 50 5	35- 17- 2 1 4-4	19 -136 35-0 70 80 \$1.5	
chdowns in a 71-second span go up 14-7. After Hagans ran an 11-yard score to complete mve in which he accounted for of 69 yards. Cook got his first eer interception retum for a chdown. Lattimore tied it with a ard TD run, but Hughes put gima back in front with a 43- d field goal After Hollenbach went 5- 55 for 62 yards on an 88-yard rch that ended with a 24-	ihes 36, 1 run (Ennis run (Ennis iis 3 run (H	44 kick), 14 5 kick), 8 44 lughes kicl inis kick), ' Maryla 33 46-22 25-33 320 38 2-49 2-0	k), 5 27 1 50 50 	35- 17- 2 1 4-4 1 2-	19 -136 35-0 70 80 \$1.5 -0	
chdowns in a 71-second span go up 14-7. After Hagans ran an 11-yard score to complete me inwhich he accounted for of 69 yards. Cook got his first eer interception return for a chdown. Lattimore tied it with a ard TD run, but Hughes put ginia back in front with a 43- d field goal After Hollenbach went 5- 5 for 62 yards on an 88-yard First Downs Rushes-Yards Com_ARt-Int Passing Yards Return Yards Punts-Average First Downs Return Yards Punts-Average	ihes 36, 1 run (Ennis run (Ennis iis 3 run (H	44 kick), 14 5 kick), 8 44 lughes kicl inis kick), ' Maryla 33 46-22 25-33 320 38 2-49 2-0 5-3'	k), 5 27 1 50 50 	35- 17- 2 1 4-4 1 2- 1	19 -136 35-0 70 80 \$1.5 -0 -30	

	Maryland	Virginia
First Downs	33	19
Rushes-Yards	46-250	35-136
Come Att-Int	25-33-2	17-35-0
Passing Yards	320	270
Return Yards	38	180
Punts-Average	2-49 5	4-41.5
Fumbles-Lost	2-0	1-0
Penalties-Yards	5-31	2-30
Sacks B -Yards Lost	6-22	1-9
Time of Possession	32:02	27.58

23, Sam Hollenbach 7-23, Team 2-minus 5, Virginia. Marques Hagans 17-55, Michael Johnson 10-46, Wali Lundy 5-18, Cednc Peerman 3-17 PASSING - Maryland Sam Hollenbach 25-33-2-320; Virginia 17-35-0-270.

RECEIVING - Maryland, Oanny Melendez 9-125, Jo Jo Walker 6-69, Vernon Oavis 4-59, Demick Fenner 3-57, Jason Goode 1-7, Lance Ball 1-4, Keon Latamore 1-minus 1, Virginia: Deyon Williams 5-62, Jonathan Stupar 3-51, Fontel Mines 2-77, Ottowa Anderson 2-17, Emmanuel Byers 2-16, Tom Santi 1-33, Michael Johnson 1-8, Jason Snelling 1-6

MISSED FIELD GOALS - None

TACKLES - Maryland O'Owell Jackson 5-9-14, Josh Wilson 9-3-12, William Kershaw 3-4-7, Christian Vamer 1-5-6, Milton Harris 4-1-5, Gernok McPhearson 2-3-5, Virgina: Kai Parham 5-5-10, Brennan Schmidt 5-3-8, Nate Lyles 5-3-8, Chris Gorham 6-0-6, Marcus Hamilton 4-2-6 ATT - 52,656 WEATHER - 70 degrees, clear

MARYLAND

45

33

PHILADELPHIA, Pa -- Mario Merrills ran for three touchdowns as Maryland ran its winning streak to three games by scoring 38 unanswered points in a non-conference victory at Temple played before 11,311 at Lincoln Financial Field

Merrills led a trip of Terrapin rushers who gained at least 50 yards, as the Terps rolled up 220 yards and five touchdowns on the ground. The senior had 66 yards on 12 carries and scored three straight TDs for the Terps in the second and third guarters.

Lance Ball added 54 yards and a touchdown on 11 carnes, while J.P. Humber came off the bench for 53 yards in his first four rushes of the year.

Maryland guarterback Sam Hollenbach completed 19 of 29 passes for 228 yards to lead the Terps, while Vernon Davis and Danny Melendez each had five catches

Temple took advantage of a Maryland fumble in the first guarter and drove 38 yards for the opening score. Umar Ferguson, who led all rushers in the game with 96 yards on 25 carnes, scored for the Owls from 2 yards out to give the hosts a lead with 4.15 left in the first quarter

Maryland responded immediately with a 73-yard scoring drive to set up a 24-yard field goal by Dan Ennis, who had his string of successful field goals ended at 11 later in the game

The Terps' next drive ended in an interception in the Temple end zone, but Maryland rallied later in the second quarter to go 66 yards in seven plays to set up a 6-yard touchdown by Merrills, giving the Terps the lead with 5:36 before halftime. Merrills scored on a 1-yard run to cap a 67-yard drive on


Maryland's next possession and the Terps took a 17-7 lead into halftime. Josh Wilson blocked a Temple punt on the opening possession of the second half, settup up

the Terps at the Temple 45yard line. From there, the Terps needed five plays to score, as Memills went over from the 2.

Maryland Again, scored on its next possession, using a 22vard punt return from Jo Jo Walker to set up a 31-yard sconng drive that ended on a 1-yard dive by Hollenbach.

Ball ended the Maryland sconng eaerly in the fourth guarter on a 5vard run.

The Terrapin defense, led by nine tackles each from William Kershaw and Wesley Jefferson, forced four second-half turnovers from the Owls. Senior linebacker D'Owell Jackson, the leading tackler in the ACC coming into the game, did not play due to a leg injury.



INOIVIOUAL STATISTICS

- USHING Maryland Mano Memilis 12-66, Lance Bail 11-54, J.P. Humber 4-53, Sam Hollenbach 5-26, Keon Lattimore 10-20, Jo Jo Walker 1-6, Joel Statham 3-minus 5, Temple, Umar Ferguson 25-96, G. Coleman 2-6, B. Allbrooks 2-5, Josh Bundy I-4, Colin Clancy 1-3, M. Billops 1-1, Mike McGann 5-minus 5
- PASSING Maryland Sam Hollenbach 19-29-1-228, Joel Statham 3-6-0-24 Temple
- Mike McGann 8-14-0-116, Colin Clancy 0-1-0-0, M. Loveland 0-1-1-0 RECEIVING Maryland: Vernon Davis 5-79, Danny Melendez 5-78, Demick Fenner 4-42, Jo Jo Walker 2-18, Lance Ball 2-7, Danny Oquendo 1-10, J P. Humber
- 1-10, Isaiah Williams 1-4, Jason Goode 1-4 Temple B Allbrooks 4-63, Jamel Harrs 228, L. Azubruke 1-13, D. Hamilton, Integ. D. Rabidol 3-4-0, tailed Harrs 2-28, L. Azubruke 1-13, D. Hamilton, Integ. D. Rabidol 3-4-0, tailed MISSED FIELD GOALS - Maryland, Dan Ennis 38, 36 TACKLES - Maryland William Kershaw 1-8-9, Weisely Jefferson 0-9-9, Milton Hairris 4-4-8, Gemck McPhearson 5-1-6, Josh Willison 2-3-5, Conrad Bolston 1-4-5, Tempie G. Schultz 7-7-14, Ray Lamb 6-5-11, Justin Johnson 5-6-11, D. Wilbourn 5-4-9, Antwon Burton 1-8-9
- ATT 11,311 WEATHER 74 steady rain, gusty winds



Byrd Stadium College Park, Md. Oct. 20, 2005

MARYLAND

#3/3 VIRGINIA TECH

COLLEGE PARK, Md. (AP) - Marcus Vick ran for a career-high 133 yards and a touchdown and a strong defensive performance from No. 3 Virginia Tech helped the unbeaten Hokies pull away in the second half for a 28-9 win in a Thursday Night game at Byrd Stadium.

Mike Imoh had two touchdowns for Virginia Tech (7-0, 4-0 Atlantic Coast Conference), which scored 21 straight points after halftime to keep alive its hopes of playing for the national championship in January. The Terrapins (4-3, 2-2) came in with a three-game winning streak.

Although he threw a career-high three interceptions - all in the third guarter - the little brother of Atlanta Falcons star Michael Vick rushed 16 times for 133 yards and completed 14 of 23 passes for 211 yards.

His 8-yard touchdown run in the second guarter made it 7-0, and he directed scoring drives of 81, 99 and 37 vards in the second half.

That was more than enough support for a defense that forced two turnovers and kept the Terrapins out of the end zone until Sam Hollenbach threw a 10-yard touchdown pass to Derrick Fenner with 2:16 to qo

Hollenbach was 14-of-30 for 158 yards and two interceptions, and Lance Ball had 75 yards rushing on 15 attempts.

The Terrapins wore their alternate black jerseys for the second time this season, hoping for the same result as the last time: a 45-33 victory over Virginia on Oct. 1.

The Hokies scored on their first possession of the third quarter to take a 14-3 lead. A 38-yard run by Vick got Tech to the Maryland 31, and five plays later Imoh scored from the 2.

The teams then traded interceptions before Maryland missed a field goal attempt.

After the Terrapins failed to capitalize on Vick's third interception, a punt left Virginia Tech on its own 1. Ten plays later, Imoh ran in from the 10 to make it 21-3 with 10:45 left.

Branden Ore added a 4-yard TD run with 6:47 to go.

Maryland threatened first, moving to the Tech 21 in the first quarter before James Anderson intercepted Hollenbach at the 12

The Hokies ran only 11 plays and had minus-2 yards rushing during a scoreless

first period, the only quarter this season in which Virginia Tech has failed to score.

Vick finally got the offense moving on Tech's third possession. He began an 80-yard drive with an 18-yard completion to David Clowney, then added four runs for 43 yards, including a sprint around right end for a touchdown

The next time Tech got the ball. Vick completed a 48-yard pass to Clowney to set up a first-and-goal at the 7. On fourth down from the 1, Imoh lost possession of the ball while trying to dive over the top and Maryland recovered - the first time this season Tech lost a fumble.

The Terrapins then moved 73 yards in 13 plays before Ennis kicked a 38vard field goal and Maryland was within 7-3 at halftime

	1ST	2NO	3RD	4TH	
VA. TECH (7-0, 4-0)	0	7	7	14	
MARYLANO (4-3, 2-2)	0	3	0	6	
Second Quarter					
VT - Marcus Vick 8 r	un (8rand	on Pace k	ick), 11.35		
MO - FG Oan Ennis	38, 3:00				
Third Quarter					
VT - Mike Imoh 2 rur	I (Pace kii	ck), 11.35			
Fourth Quarter					
VT - Mike Imoh 10 r.	in (Pace k	ick), 10:45	5		
	10	1 0.45			
VT - Branden Ore 4	run (Pace	kiCk), b 4/			

MD - Oemick Fenner 10 pass fr Sam Hollenbach (pass failed), 2,16

	Maryland	Virginia Tech
First Downs	16	25
Rushes-Yards	33-96	48-286
Comp-Att-Int	14-30-2	14-23-3
Passing Yards	158	211
Relum Yards	93	87
Punts-Average	5-43.6	2-43.0
Fumbles-Lost	1-0	2-1
Penalbes-Yards	5-49	7-71
Sacks By-Yards Lost	1-8	4-28
Time of Possession	29.25	30:35

INDIVIDUAL STATISTICS RUSHING - Maryland Lance Ball 15-75, Keon Latitmore 8-17, Sam Hol-lenbach 8-5, Mario Merrills 1-0, Jo Jo Walker 1-minus 1; Virginia Tech. Marcus Vick 16-133, Mike Imoh 18-86, Branden Ore 9-48, George Bell 2-10, Eddie Royal 1-8, Josh Morgan 1-3, Team 1-minus 2. PASSING - Maryland Sam Hollenbach 14-30-2-158; Virginia Tech. Marcus Vick 14-23-3-211.

Vick 14-23-3-211. RECE/IVING- Maryland. Vernon Davis 4-48, Danny Melendez 4-32, Oernek Fenner 3-63, Lance Ball 2-9, Jo Jo Walker 1-6, Virginia Tech: David Clowney 3-76, Josh Morgan 3-63, Eddie Royal 3-33, Mike Imoh 3-21, Jeff King 1-11, Jesse Allen 1-7. MISSED FIELD GOALS - Maryland Oan Ennis 38, 47. TACKLES - Maryland: D'Qwell Jackson 4-7-11, William Kershaw 4-5-9, Trey Comiglion 3-6-9, Million Harris 5-2-7, Josh Wilson 3-4-7; Virginia Tech: Vince Hall 6-8-14, Xavier Adibi 4-6-10, James Anderson 2-7-9, Jummy Williams 3-3-5

Jimmy Williams 3-3-6 ATT - 54,838. WEATHER - 54 degrees, cloudy



GAME 8

Doak S. Campbell Stadium Tallahassee, Fla. Oct. 29, 2005

#10/9 FLORIDA STATE 9

MARYLAND

28

FINAL

28

9

TALLAHASSEE, Fla. (AP) - Drew Weatherford and James Coleman scored fourth-guarter touchdow to lead No. 10 Florida State to a come-from-behind victory over Maryland.

Weatherford's 15-yard run with 8:52 left gave the Seminoles a 28-27 lead and they scored thre minutes later on Coleman's 1-yard run. Coleman's score was set up by Ernie Sims' interception.

Maryland's final bid for a tie ended with 52 seconds left when Joel Statham was sacked by A. Nicholson at the Florida State 40.

The Seminoles avoided losing to the Terps for a second straight year.

Maryland (4-4, 2-3) scored 24 straight points midway through the game, building a 24-14 lead p Dan Ennis' 40-vard field goal three minutes into the second half.

But the Seminoles turned to their favorite weapon, freshman wide receiver Greg Carr, to get bat into the game

The 6-foot-6 Carr caught a 37-yard pass to the Maryland 1 and then, after two plays lost yards, h broke open in the end zone to snag a 4-yard scoring pass to cut Maryland's lead to 24-21.

After Ennis kicked a 35-yard field goal to start the fourth quarter and give the Terrapins a 27-2, lead, Carr was again center stage.

Leon Washington scored on a 3-yard run on Florida State's first offensive series and Willie Reli added a 61-yard punt return TD to give the Seminoles a 14-0 lead in the opening minute of the secon quarter.

But Maryland countered with three touchdowns in a span of nine minutes to take a 21-14 halftime lead. Statham ran for a score and added touchdown passes covering 29 yards to Derrick Fenner and 20 yards to Jo Jo Walker.

Statham, who sparked Maryland's 20-17 victory over Florida State a year ago, completed 15 of 29 passes for 177 yards.

Weatherford, a redshirt freshman leading the ACC in passing, completed 27 of 37 passes for 264 yards, but was intercepted twice. Reid had seven catches for 90 yards and finished with 227 all purpose yards.

Box Sco	1ST	2NO	3RO	4TH		FINA
MARYLANO (4-4, 2-3)	0	21	3	3		2
FLORIOA ST. (7-1, 5-1)	7	7	7	14	•	3
First Quarter						
FS - Leon Washingto	n 3 run (0	Gary Cism	esia kick).	11 51		
Second Quarter			56-G 11-61()			
FS - Willie Reid 61 pi	unt return	(Cismesia	kick) 14-	05		
MD - Joel Statham 1						
MO - Oemick Fenner				er bass fr	Statha	m)
	23 pass i 24	, occi otat	itan (i ein	iei puss ii	VIODIC	
MD - Jo Jo Walker 20	-	lool Staths	m (Oon Er	anic kick)	0.47	
Third Quarter	pass ir c			IIIIS KICK).	041	
MD - FG Dan Ennis 4		Monthorf	rd (Ciamo	an kick) f	16	
FS - Greg Carr 4 pas		Weatherfo	ord (Cisme	sia kick), 6	645	
FS - Greg Carr 4 pas Fourth Quarter	s fr Drew	Weatherfo	ord (Cisme	sia kick), 6	645	
FS - Greg Carr 4 pas Fourth Ouarter MO - FG Dan Ennis 3	s fr Drew 15, 13 03				6 45	
FS - Greg Carr 4 pas Fourth Ouarter MO - FG Dan Ennis 3 FS - Drew Weatherfo	s fr Drew 15, 13 03 rd 15 run	(Cismesia	. kick), 8.5.		5 45	
FS - Greg Carr 4 pas Fourth Ouarter MO - FG Dan Ennis 3	s fr Drew 15, 13 03 rd 15 run	(Cismesia	. kick), 8.5.		645	
FS - Greg Carr 4 pas Fourth Ouarter MO - FG Dan Ennis 3 FS - Drew Weatherfo	s fr Drew 15, 13 03 rd 15 run	(Cismesia	. kick), 8.5. k), 5133	2	a State	9
FS - Greg Carr 4 pas Fourth Quarter MO - FG Dan Ennis 3 FS - Drew Weatherfo FS - James Coleman First Downs	s fr Drew 15, 13 03 rd 15 run	(Cismesia ismesia kio Maryl a 19	kick), 8.5. k), 5.33 and	2 Florid	a State	2
FS - Greg Carr 4 pas Fourth Ouarter MO - FG Dan Ennis 3 FS - Drew Weatherfo FS - James Coleman	s fr Drew 15, 13 03 rd 15 run	(Cismesia ismesia kio Maryla	kick), 8.5. k), 5.33 and	2 Florid	a Stat	2
FS - Greg Carr 4 pas Fourth Quarter MO - FG Dan Ennis 3 FS - Drew Weatherfo FS - James Coleman First Downs	s fr Drew 15, 13 03 rd 15 run	(Cismesia ismesia kio Maryl a 19	kick), 8.5; k), 5 33 and 26	2 Florid	a State	9
FS - Greg Carr 4 pas Fourth Quarter MO - FG Dan Ennis 3 FS - Drew Weatherfo FS - James Coleman First Downs Rushes-Yards	s fr Drew 15, 13 03 rd 15 run	(Cismesia ismesia kio Maryla 19 33-12	kick), 8.5; k), 5 33 and 26 -1	2 Florid 33 27- 2	a State 22 -136 37-2 64	2
FS - Greg Carr 4 pas Fourth Quarter MO - FG Dan Ennis 3 FS - Drew Weatherlo FS - James Coleman First Downs Rushes-Yards Comp-Att-Int	s fr Drew 15, 13 03 rd 15 run	(Cismesia ismesia kio Maryla 19 33-12 16-30	. kick), 8.5; ik), 5°33 and 26 -1	2 Florid 33 27- 2	a Stati 22 -136 37-2	2
FS - Greg Carr 4 pas Fourth Quarter MO - FG Dan Ennis 3 FS - Drew Weatherfo FS - James Coleman First Downs Rushes-Yards Comp-Att-Int Passing Yards	s fr Drew 15, 13 03 rd 15 run	(Cismesia ismesia kio Maryla 19 33-12 16-30 206	kick), 8.5; k), 5 33 and -1	2 Florid 33 27- 2 2	a State 22 -136 37-2 64	2
FS - Greg Carr 4 pas Fourth Ouarter MO - FG Dan Ennis 3 FS - Drew Weatherfo FS - James Coleman First Downs Rushes-Yards Comp-Att-Int Passing Yards Relum Yards	s fr Drew 15, 13 03 rd 15 run	(Cismesia ismesia kio 19 33-12 16-30 206 136	kick), 8.5; ik), 5.33 and 26 -1 0	2 Florid 33 27- 2 2 2- 2-	a State 22 -136 37-2 64 14	2
FS - Greg Carr 4 pas Fourth Ouarter MO - FG Dan Ennis 3 FS - Drew Weatherlo FS - James Coleman First Downs Rushes-Yards Comp-Att-Int Passing Yards Punts-Average	s fr Drew 15, 13 03 rd 15 run	(Cismesia ismesia kio 19 33-11 16-30 206 136 4-43	kick), 8.5; k), 5 33 and 26 -1 0	2 Florid 33 27- 2 2 2 2 - 1	a State 22 -136 37-2 64 14 34 5	2
FS - Greg Carr 4 pas Fourth Ouarter MO - FG Dan Ennis 3 FS - Drew Weatherfo FS - James Coleman First Downs Rushes-Yards Comp-Att-Int Passing Yards Return Yards Return Yards Furnbles-Lost	s fr Drew 15, 13 03 rd 15 run	(Cismesia ismesia kic 19 33-11 16-30 206 136 4-43 1-1	kick), 8.5; k), 5 33 and -1 0	2 Florid 33 27- 2 2 2 2 4 1 9	a State 22 -136 37-2 64 14 34 5 -0	2

INDIVIDUAL STATISTICS

RUSHING - Maryland Lance Ball 21-120, Mano Memills 3-17, Joel Statham 5-5, Jo Jo Walker 2-minus 3, Sam Hollenbach 2-minus 13, Flonda State: Lorenzo Booker 14-60, Leon Washington 10-41, Drew Weatherford 3-25, Chins Davis 1-8, James Coleman 2-5, 8.J Dean 1-0, Antone Smith 1-0, Team 1-minus 3

PASSING - Maryland: Joel Statham 15-29-1-177, Sam Hollenbach 1-1-0-29, Flonda State Drew Weatherford 27-37-2-264

RECEIVING - Maryland Vernon Davis 4-54, Jo Jo Walker 3-50, Demok Fenner 3-49, Lance Ball 2-27, Dan Melendez 2-15, Drew Weatherly 2-11, Flonda State Willie Reid 7-90, Chris Davis 7-63, Greg Carr 4-55, Lorenzo Booker 4-19, Joslin Shaw 2-16, James Coleman 2-4, Rod Owens 1-17 MISSEO FIELD GOALS - Flonda State Gary Cismesia 47 TACKLES - Maryland: D'Owell Jackson 5-10-15, William Kershaw 4-7-11, Chnsban

Vamer 3-6-9, David Holloway 4-3-7, Marcus Wimbush 3-4-7, Flonda State Emie Sims 3-8-11, Roger Williams 4-4-8, Pat Watkins 2-5-7, Kyler Hall 1-6-7 ATT - 82,626 WEATHER - 70 degrees, clear

MARYI

35



Kenan Stadium Chapel Hill, N.C. Nov. 12, 2005

RTH CAROLINA

MARYLAND

VHAPEL HILL, N.C. (AP) - Dan Ennis kicked a 28-yard field goal in overtime to give Maryland a victory orth Carolina

The Terrapins (5-4, 3-3 Atlantic Coast Conference) bolstered their bowl hopes by rallying from a 10pint deficit with 9 minutes to play. Lance Ball ran for 161 yards and a touchdown, while Vemon Davis had even catches for 139 yards and a score

Connor Barth - who kicked the tying field goal with 9 seconds left in regulation - missed a 38-yarder in econd part of the overtime for the Tar Heels (4-5, 3-3).

Matt Baker threw for 335 yards, while Jesse Holley had six catches for 115 yards for the Tar Heels.

Both teams came into Kenan Stadium needing the win for their postseason push. But Maryland leaves beding to beat either Boston College at home next week or win at North Carolina State in the season hale to earn its sixth win.

Sam Hollenbach threw two long touchdown passes - the second 80 yards to Danny Melendez - to help taryland rally and take a 30-27 lead. The Tar Heels responded, moving 76 yards in the 2-minute drill to at up Barth's 24-yard field goal

But after Ennis' kick to start the overtime, the Tar Heels had a chance to win the game when Holley eaded alone for the end zone. But Baker's throw was late, and Gerrick McPhearson got there just in time to the ball away

Barth - who kicked the game-winner on the final play of last year's upset of unbeaten Miami - then otted on the field looking

attod on the nord rooming							
or his fourth field goal. But							
high snap appeared to take	Box Sco	re					
im out of rhythm, and the	Don ooo	IST	2NO	3RO	4TH	OT	FINAL
ck went wide right as the	MARYLAND (5-4, 3-3)	7	3	7	13	3	33
errapins spilled on the field	NORTH CAR. (4-5, 3-3)	3	10	7	10	0	30
celebration.							
	First Ouarter						
The Tar Heels led 20-	NC - FG Connor Bar			2.54			
7 when Baker connected	MD - Lance Ball 1 rut Second Quarter	1 (Dan Ei	nnis kick), i	5 51			
ith a diving Mike Mason	NC - R. McGill 6 run i	(Barth ke	-k) 4.22				
or a 19-yard touchdown	MD - FG Dan Ennis 3		NI, 7 EE				
te in the third guarter, and	NC - FG Connor Bart		0				
areen Taylor returned an	Third Quarter						
terception 25 yards for a	MD - Vernon Davis 2			,		3 57	
r /	NC - M Mason 19 pa	iss fr M	Baker (Bar	th kick), 2	52		
uchdown and a 27-17 lead	Fourth Quarter				07		
ith 9:07 left in the fourth.	NC - K Taylor 25 inte						
But Hollenbach led the	MD - Jo Jo Walker 67 MD - Dan Melendez 8						
erps to a quick response.	NC - FG Connor Bart				104), g.uz		
acing a third-and-long, the	Qvertime						
uarterback sidestepped	MD - FG Dan Ennis 2	8					
n oncoming rusher and			Maryla	and		Carolin	а
t Jo Jo Walker deep for a	First Downs		24	0		18	
7-yard touchdown. Then,	Rushes-Yards Comp-Att-Int		49-11			40-0	
ter a North Carolina punt,	Passing Yards		374			35	
ollenbach again went deep,	Return Yards		121			154	
is time to Melendez for the	Punts-Average		4-42			41.1	
ino billo to molelluez for the	Europhics Locat		0.0			3 4	

INDIVIDUAL STATISTICS

Fumbles-Lost

Penalties-Yards

Sacks By-Yards Lost

Time of Possession

RUSHING - Maryland Lance Ball 39-161, Jo Jo Walker 2-4 Team 1-minus 1, Sam Hollenbach 7-minus 14 UNC, R McGill 22-65, M Baker 1-21, B Edwards 4-3 W Wheth 1-0

4-35

28.01

- PASSING Maryland Sam Hollenbach 19-31-2-374, UNC M. Baker 25-40-0-335 RECEIVING - Maryland Vernon Davis 7-139, Demck Fenner 6-53, Lance Ball 3-28, Danny Melendez 2-87, Jo Jo Walker 1-67, UNC, J. Holley 6-115, J. Pollock 6-74 R McGill 4-28, M Mason 3-72, J Hamlett 3-19, B Edwards
- -7, W Wright 1-20 MISSED FIELD GOALS - Maryland Dan Ennis 42, 43, Connor Barth 38
- TACKLES-Maryland Milton Harrs 9-7-16, D'Owell Jackson 5-5-10, William Kershaw 5-49, Josh Wilson 3-4-7, Jeremy Navarre 0-5-5, UNC. T. Goddard 6-5-11, T. Richardson 5-6-11, L. Edwards 4-7-11, K. Taylor 3-8-11, D. Mapp 4-6-10 ATT - 50,000 WEATHER - 62, clear

GAME 10

Byrd Stadium College Park, Md. Nov. 19, 2005

MARYLAND

30

33 (OT)

#23/23 BOSTON COLLEGE 31

COLLEGE PARK, Md. (AP) - Jolonn Dunbar scored on a 94-yard fumble return, Ray Henderson took an interception 35 yards for a touchdown, and the No. 23 Boston College Eagles overcame four turnovers but forced four from Maryland in a victory.

BC got two touchdowns apiece from its offense and defense.

Matt Ryan completed 16 of 24 passes for 230 yards, and Andre Callender had 121 yards rushing for the Eagles, who never trailed in their regular-season finale.

Playing in its first year in the Atlantic Coast Conference, Boston College (8-3, 5-3) finished tied with Flonda State atop the Atlantic Division. But the Seminoles will advance to the title game by virtue of their 28-17 win over the Eagles in September.

Lance Ball ran for 135 yards and a touchdown for Maryland (5-5, 3-4), which still needs one win to become eligible to receive a bowl bid. The Terrapins conclude the regular season next week at NC State.

Dunbar's school-record fumble return gave Boston College a 14-0 lead in the first quarter. The sophomore linebacker picked up the ball in stride and sprinted down the right sideline, outdistancing Maryland wide receiver Danny Melendez, who was screened by BC safety Larry Anam.

Henderson's touchdown came with 4.36 left after the Terrapins closed to 24-16.

Maryland quarterback Sam Hollenbach went 25-for-45 for 230 yards and a touchdown.

Boston College also gave the ball away four times, but the Terrapins didn't capitalize on their takeaways as well as the Eagles

The Terrapins trailed 14-10 at halftime, and after a scoreless third quarter, Boston College went up 21-10 on a 1-yard touchdown run by L.V. Whitworth with 10:57 left.

A 65-yard run by Ball set up a 7-yard touchdown pass from Hollenbach to Vemon Davis, and after a Boston College field goal, Henders

The Eagles took the opening kickoff and moved 79 yards in eight plays to take a 7-0 lead After Whitworth ran four times for 19 yards and gained 34 yards on a screen pass. Callender scored on a 14-yard run.

Josh Wilson blocked a punt for Maryland at the end of the Eagles' next possession, and the Terrapins advanced to the 5 before Dunbar picked up a fumble on a third-down play.

Another mistake by the Eagles' special teams enabled Maryland to close to 14-7. After Dejuan Tribble fumbled a punt at the BC 20, Hollenbach completed a 14-yard pass to Melendez on third-and-10 before Ball ran it in from the 6

Minutes later, Maryland botched an excellent chance to pull even. Hollenbach moved the Terps 56 yards to the BC 8, then threw a pass in the end zone that was picked off by Eagles linebacker Jamie Silva

But Maryland closed to 14-10 on a 27-yard field goal by Dan Ennis with 1.53 left in the half.

	157	2NO	3R0	4TH	FINAL
OSTON COLL. (8-3, 5-	3) 14	0	0	17	31
ARYLAND (5-5, 3-4)	0	10	0	6	16
irst Ouarter BC - Andre Callende BC - Jolonn Dunbar iecond Quarter MD - Lance Ball 6 n	94 fumble	retum (Tr	oost kick		

BC - L.V. Whitworth 1 run (Ryan Ohliger kick), 10:57

MD - Vernon Davis 7 pass fr Sam Hollenbach (pass failed), 8.12 BC - FG Ryan Ohliger 27: 4.56

BC - Ray Henderson 35 interception return (Ohliger kick | 4 36

	Maryland	Boston College
First Downs	24	18
Rushes-Yards	39-133	44-221
Comp-Att-Int	25-46-3	16-24-1
Passing Yards	230	230
Return Yards	91	259
Punts-Average	6-37 8	3-26 0
Fumbles-Lost	2-1	3-3
Penalbes-Yards	1-10	7-54
Sacks Br-Yards Lost	1-11	4-29
Time of Possession	32.29	27:31

INDIVIDUAL STATISTICS

RUSHING - Maryland Lance Ball 28-135, Mano Memilis 3-21. Vemon Davis 1-7. Sam Hollenbach 7-minus 30; Boston College Andre Callender 17-*21 L.V. Whitworth 19-89 Matt Ryan 7-13, Team 1-minus 2.

PASSING - Maryland Sam Hollenbach 25-45-2-230 Joel Statham 0-1-1-0 Boston College Matt Ryan 16-24-1-230

- RECEIVING Maryland: Danny Nelendez 6-59 Jo Jo Walker 6-47 Demok Fenner 4-36, Vemon Davis 4-32, Lance Ball 2-25, Mano Memilis 1-21, Tim Cesa 1-5 Jason Goode 1-5, Boston College Tony Gonzalez 4-40, L.V. Whitwortti 3-64. Will Blackmon 3-50, Chris Miller 2-20, Kevin Challenger 1-37. Ryan Thompson -8 Larry Lester 1-8, Ryan Purvis 1-3
- MISSED FIELD GOALS Boston College William Troost 38 TACKLES Marytand D Owell Jackson 5-11-16 Mitton Hams 5-7-12, Josh Wilson
- 5-3-8 Gernok McPhearson 5-2-7 David Holloway 3-3-6 Boston College Jame Silva 9-5-14 Nick Larkin 5-2-7 Jazzmen Williams 4-2-6 Larry Anam 1-5-6 ATT - 5* 585 WEATHER - 46 degrees, clear

ong score down the right

Ennis hit the left upnght

n this point after, which

rould have given the Terps a

our-point lead. That allowed

lorth Carolina to force the

vertime on Barth's kick

Ideline and a 30-27 lead.



16



Byrd Stadium College Park, Md. Nov. 26, 2005

MARYLAND

NC STATE

RALEIGH, N.C. (AP) - Toney Baker had the go-ahead touchdown on a 1-yard leap over the pile, Marcus Hudson returned one of his two interceptions 28 yards for a clinching score and North Carolina State beat Maryland in the ACC regular-season finale for both teams.

Mario Williams tied his own school record with four sacks for the Wolfpack (6-5, 3-5 Atlantic Coast Conference), who allowed a total of minus-6 yards in the third quarter.

The Terrapins (5-6, 3-5) were hampered by repeated turnovers and other mistakes down the stretch.

With Maryland trailing 10-7 in the fourth quarter, Hollenbach tried to connect with Danny Melendez, but Williams forced him to throw early Hudson stepped in front of Melendez and ripped the ball out of his hands, then sprinted up the sideline with his first interception of the season.

That made it 17-7, and on the next possession, Williams sacked Hollenbach and forced a fumble, with defensive tackle DeMano Pressley recovering for the Wolfpack. When the Terps held, John Deraney came on for a 29-yard field goal to increase the margin to 20-7.

Hollenbach bounced back to lead Maryland on a 75-yard drive to pull within 20-14, finishing it off with a scoring toss to tight end Vernon Davis that covered 15 yards. But NC State held on for its fourth win in the final five games when Hudson intercepted another of Hollenbach's passes with 34 seconds left.

Box Score

Hollenbach was 20-for-35 for 235 yards.

Maryland completely controlled the first half, yet led only 7-3 after Dan Ennis hooked two field goals wide left. And the only points for NC State - a 38-yard field goal by Deraney - came after Jo Jo Walker bobbled a punt into the hands of Hudson.

The Wolfpack needed to drive 13 yards to take a 3-0 lead. They struggled offensively in the opening half and finished with only 39 yards on 21 plays.

	1ST	2NO	3R0	4TH		FINAL
MARYLANO (5-6, 3-5)	0	7	0	7		14
NC STATE (6-5, 3-5)	3	0	7	10	•	20
First Quarter						
ST - FG John Deran	ey 38, 8.1	8				
Second Quarter						
MD - Lance Ball 1 ru	in (Dan Er	nis kick), 2	35			
Third Quarter	(,,-				
ST - Toney Baker 1	run (Derar	ney kick), 4	37			
Fourth Quarter	,					
ST - Marcus Hudsor	28 interc	eption retur	n (Derane	y kick), 9;	50	
ST - FG John Deran	ev 29.64	4		, ,.		
MD - Vemon Davis	15 pass fr	Sam Holler	bach (En	nis kick), 4	1.21	
		Maryla	nd	NC	State	
First Downs		18			14	
D 1 1/ 1		00.00				

Rushes-Yards	33-30	42-73	
Comp-Att-Int	20-35-2	12-19-1	
Passing Yards	235	113	
Return Yards	145	81	
Punts-Average	5-42 4	7-38.0	
Fumbles-Lost	2-2	1-0	
Penalbes-Yards	14-93	7-49	
Sacks By-Yards Lost	5-33	7-54	
Time of Possession	29.50	30.10	

INOIVIDUAL STATISTICS

- RUSHING Maryland Lance Ball 21-66, Mano Memils 3-3, Sam Hollenbach 9-minus 39, NC State Toney Baker 15-65, Andre Brown 13-41, Darrell Blackman 1-minus 1, Team 1-minus 1, Marcus Stone 12-minus 31.
- PASSING Maryland Sam Hollenbach 20-35-2-235, NC State. Marcus Stone 12-10-1-113
- RECEIVING Maryland Vemon Davis 8-108, Jo Jo Walker 3-61, Danny Melendez 2-30, Jason Goode 2-12, Danny Oquendo 2-10, Drew Weatherly 2-8, Lance Bail 1-6, NC State Tramain Hall 2-29, Andre Brown 2-23, Lamart Barrett 2-21, Bran Iclark 2-17, LJ Williams 2-11, Darrell Blackman 1-12, Toney Baker 1-0
- MISSED FIELD GOALS Maryland. Dan Ennis 45, 44
- TACKLES Maryland D'Owell Jackson 9-4-13, Wesley Jefferson 4-4-8, Milton Hams 3-5-8, Josh Wilson 5-1-6, David Holloway 4-1-5, NC State Garland Heath 5-4-9, Mano Williams 5-3-8, Oliver Hoyte 3-4-7, Stephen Tulloch 5-0-5, Marcus Hudson 4-1-5

ATT - 52,312 WEATHER - 44 degrees, clear

'06 TRAVEL ITINERARY

West Virginia

Depart College Park: Headquarters:

14

20

Wed., September 13 at 3:00 p.m. Holiday Inn Meadow Lanes 340 Racetrack Road Washington, Pa. 15301 (724) 222-6200

Georgia Tech

Depart College Park: Headquarters:

Fri., October 6 at 10:00 a.m. Marriott Atlanta Airport 4711 Best Road Atlanta, Ga. 30337 (404) 766-7900

Virginia

Depart College Park: Headquarters: Fri., October 13 at Noon Doubletree Hotel – Charlottesville 909 Hilton Heights Road Charlottesville, Va. 22901 (800) 494-9467

Clemson

Depart College Park: Headquarters: Fri., November 3 at 10:00 a.m. Marriott Greenville-Spartanburg Airport One Parkway East Greenville, S.C. 29615 (864) 297-0300

Boston College

Depart College Park: Headquarters:

Fri., November 17 at 10:00 a.m. The Westin Waltham-Boston 70 Third Avenue Waltham, Mass. 02451 (781) 290-5600

128 - THE ACC 129 - 2005 ACC REVIEW 130 - TEAM STATISTICS 131 - INDIVIDUAL STATISTICS 132 - PLAYERS OF THE WEEK

Terp

Hig

100

I. GARDNER

Peppe

CHAMPIONSHIP

abc)

THE ATLANTIC COAST CONFERENCE

THE TRADITION



John Swofford, ACC Commissioner

Consistency. It is the mark of true excellence in any endeavor. However, in today's intercollegiate athletics, competition has become so balanced and so competitive that it is virtually impossible to maintain a high level of consistency.

Yet the Atlantic Coast Conference has defied the odds. Now in its 54th year of competition, the ACC has long enjoyed the reputation as one of the strongest and most competitive intercollegiate conferences in the nation. And that is not mere conjecture, the numbers support it.

Since the league's inception in 1953, ACC schools have captured 100 national champion-ships, including 52 in women's

competition and 48 in men's. In addition, NCAA individual titles have gone to ACC studentathletes 130 times in men's competition and 71 times in women's action.

The conference had an immediate impact on the national college football scene in the fall of 1953 when the University of Maryland captured the first of what would eventually be five national football titles for the ACC. Clemson laid claim to the league's second national title in 1981 while Georgia Tech followed suit in 1990. Florida State pocketed national titles No. 4 and 5 in 1993 and 1999, respectively.

In addition, Miami has laid claim to five national gridiron titles over the past 22 seasons. Four of the Hurricanes' five national titles (1983, 1987, 1989, 2001) were unanimous with both the sportswriters and coaches polls in agreement, while in 1991 Miami (AP) shared the national title with Washington (coaches).

This past season an all-time high 14 ACC players earned first team All-America recognition while two others garnered second team honors. The 12 institutions that take to the field this fall under the ACC banner have produced 513 first or second team gridiron All-Americans and 71 first-team academic All-Americans.

Led by NC State junior Mario Williams, the first overall selection, the ACC set an NCAA record with 12 players selected in the first round of the 2006 NFL draft. Williams was the first ACC player to be the NFL's first overall selection. Seven of the top 15, and 15 of the first 37 players drafted were from the ACC and the conference led all conferences with a league-record 51 players selected over the seven rounds.

The 12 current ACC schools have had 2,093 players selected in the annual professional football draft, including 204 first round selections.

If success is best measured in terms of wins and losses, then the ACC over the years has proved itself to be among the elite in Division I-A football. The ACC is the nation's winningest bowl conference as the 12 current league teams are a combined 139-119-5 (.538) in post-season play.

Following its 5-3 bowl mark in 2005, the ACC is the only conference to post a .500-orbetter record in post-season play in each of the past five seasons. Since 2001, the ACC is 21-12 in post-season play and has the best bowl winning percentage (.636) among all BCS conferences.

In 2002, the ACC set an NCAA record when seven of its nine teams (78%) received bowl bids.

Georgia Tech and Boston College are tied for the second-best bowl game winning percentages in Division I-A history. The Yellow Jackets are 22-12 (.636) while the Eagles are 11-6. Florida State 20-13-2 (.600) is eighth.

For the first time in ACC history, league schools surpassed the 3.8 million mark in total attendance in 2005. Over 73 home games, ACC teams drew 3,835,260 fans, breaking the existing record of 3,693,032 set in 2004.

2005-06 IN REVIEW

The 2005-06 academic year concluded with the league pocketing an all-time high six national team titles and 15 individual NCAA crowns. In all, the ACC has won 57 national team titles over the last 16 years. The ACC has won two or more NCAA titles in 24 of the past 26 years.



Atlantic Coast Conference 4512 Weybridge Lane Greensboro, NC 27407

Phone	336-851-6062	ACC Media Relati	ons Staff
Media Relations Fax	336-854-8797	Brian Morrison	Assistant Commissioner
	336-547-6261	Jason Leturmy	Associate Director
Administrative Fax	336-316-6097	Lindsey Rogers	Associate Director
E-Mail	bmorrison@theacc.org	Kristie Le	Assistant Director
Web Address	theacc.com	Barb Dery	Administrative Assistant

2005-06 NATIONAL CHAMPIONSHIPS

Field HockeyMaryland
Women's Basketball Maryland
Women's GolfDuke

Men's Soccer Maryland Men's Lacrosse Virginia Men's Track & Field ... Florida State

THE CHAMPIONSHIPS

The conference will conduct championship competition in 25 sports during the 2006-0 academic year - 12 for men and 13 for women.

The first ACC championship was held in swimming on February 25, 1954. Th conference did not conduct championships in cross country, wrestling or tennis during th first year.

The 12 sports for men include football, cross country, soccer, basketball, swimming indoor and outdoor track, wrestling, baseball, tennis, golf and lacrosse. Fencing, which wa started in 1971, was discontinued in 1981.

Women's sports were initiated in 1977 with the first championship meet being held i tennis at Wake Forest University.

Championships for women are currently conducted in cross country, volleyball, fiel hockey, soccer, basketball, swimming, indoor and outdoor track, tennis, golf, lacross softball and rowing.

A HISTORY

The Atlantic Coast Conference was founded on May 8, 1953, at the Sedgefield Inn nea Greensboro, N.C., with seven charter members, Clemson, Duke, Maryland, North Carolina NC State, South Carolina and Wake Forest, drawing up the conference by-laws.

The withdrawal of seven schools from the Southern Conference came early on the morning of May 8, 1953, during the Southern Conference's annual spring meeting. On Jun 14, 1953, the seven members met in Raleigh, N.C., where a set of bylaws was adopted and the name became officially the Atlantic Coast Conference.

Suggestions from fans for the name of the new conference appeared in the region' newspapers prior to the meeting in Raleigh. Some of the names suggested were: Dixie Mid South, Mid Atlantic, East Coast, Seaboard, Colonial, Tobacco, Blue-Gray, Piedmon Southern Seven and the Shoreline.

Duke's Eddie Cameron recommended that the name of the conference be the Atlanti Coast Conference, and the motion was passed unanimously. The meeting concluded wit each member institution assessed \$200.00 to pay for conference expenses.

On December 4, 1953, conference officials met again at Sedgefield and officiall admitted the University of Virginia as the league's eighth member. The first and only withdrawal of a school from the ACC came on June 30, 1971, when the University of Sout Carolina tendered its resignation.

The ACC operated with seven members until April 3, 1978, when the Georgia Institute of Technology was admitted. The Atlanta school had withdrawn from the Southeaster Conference in January of 1964.

The ACC expanded to nine members on July 1, 1991, with the addition of Florida State University.

The conference expanded to 11 members on July 1, 2004, with the addition of the University of Miami and Virginia Polytechnic Institute and State University. On October 17 2003, Boston College accepted an invitation to become the league's 12th member on July 1, 2005.

FOOT

Terps 1 10 **2005 ACC REVIEW**

CC Standings

1	ACC G	ames					Overall								
antic Division	W	L	For	Орр	Hm	Rd	W	L	For	Орр	Hm	Rd	Nu	vs.Div.	Streak
rida State	5	3	219	180	3-1	2-2	8	5	376	286	5-1	2-3	1-1	3-2	Lost 1
ston College	5	3	181	160	3-1	2-2	9	3	310	191	5-1	4-2	0-0	4-1	Won 3
mson	4	4	222	161	2-2	2-2	8	4	316	211	4-2	3-2	1-0	3-2	Won 4
State	3	5	136	182	1-3	2-2	7	5	249	212	4-3	2-2	1-0	2-3	Won 3
ryland	3	5	190	217	1-3	2-2	5	6	270	275	1-4	3-2	1-0	1-4	Lost 2
ke Forest	3	5	202	227	2-2	1-3	4	7	269	316	3-3	1-4	0-0	2-3	Lost 2
astal Division	w	L	For	Орр	Hm	Rd	w	L	For	Орр	Hm	Rd	Nu	vs.Div.	Streak
jinia Tech	7	1	263	86	3-1	4-0	11	2	440	168	5-1	5-0	1-1	4-1	Won 1
ımi	6	2	238	118	3-1	3-1	9	3	325	171	6-1	3-1	0-1	4-1	Lost 1
orgia Tech	5	3	154	162	3-1	2-2	7	5	222	241	4-2	3-2	0-1	3-2	Lost 2
th Carolina	4	4	148	188	3-1	1-3	5	6	198	288	4-2	1-4	0-0	2-3	Lost 1
ainio															
Jinia	3	5	177	202	3-1	0-4	7	5	320	279	5-1	1-4	1-0	2-3	Won 1

ndividual Honors

yer of t	he Year	Ch	nris B	arclay,	RB, Geo	rgia Tech	
fensive	Player	of	the	Year:	D'Qwell	Jackson,	LB,
Marylar	nd	_					

- okie of the Year: James Davis, RB, Clemson ach of the Year: Frank Beamer, Virginia Tech an Piccolo Award: Ryan Best, DB, Virginia
- cobs Blocking Trophy: Eric Winston, OT, Miami 1 Tatum Award: Bredan Dewan, Duke; David Castillo,

Florida State

lowl Results

amps Sports Bowl: Clemson 19, Colorado 10
C Computers Bowl: Boston College 27, Boise St. 21
herald Bowl: Utah 38, Georgia Tech 10
sic City Bowl: Virginia 34, Minnesota 31
ick-fil-A Peach Bowl: LSU 40, Miami 3
ineke Car Care: NC State 14, South Florida 0
yota Gator Bowl: Virginia Tech 35, Louisville 24
dEX Orange Bowl: Penn St. 26, Florida State 23 (3ot)



Qwell Jackson is the second Maryland player to n the ACC Defensive Player of the Year honors.

M

1st Team Offense

QB	Marcus Vick, Jr., Virginia Tech
RB	Chris Barclay, Sr., Wake Forest *
RB	Tyrone Moss, Jr., Miami
WR	Calvin Johnson, So., Georgia Tech *
WR	Chansi Stuckey, Jr., Clemson
TE	Vernon Davis, Jr., Maryland
T	Eric Winston, Sr., Miami
T	D'Brickashaw Ferguson, Sr., Virginia
G	Jason Murphy, Sr., Virginia Tech
G	Kyle Ralph, Sr., North Carolina
С	Will Montgomery, Sr., Virginia Tech
PK	Connor Hughes, Sr., Virginia
*denot	es unanimous selection

2nd Team Offense

QB	Charlie Whitehurst, Sr., Clemson
RB	Lance Ball, So., Maryland
RB	P.J. Daniels, Sr., Georgia Tech
WR	Will Blackmon, Sr., Boston College
WR	Greg Carr, Fr., Florida State
TE	Jeff King, Sr., Virginia Tech
TE	T.J. Williams, Sr., NC State
T	Jimmy Martin, Sr., Virginia Tech
T	Jeremy Trueblood, Sr., Boston College
G	Josh Beekman, Jr., Boston College
G	Roman Fry, Jr., Clemson
С	Pat Ross, Sr., Boston College
PK	Jad Deam Jr., Clemson

Honorable Mention:

QB: Kyle Wright, So., Miami (29). RB: James Davis, Fr., Clemson (21). WR: Jesse Holley, Jr., North Carolina (28); Deyon Williams, Jr., Virginia (28); Sinorice Moss, Sr., Miami (23). TE: Greg Olsen, So., Miami (25). T: Steve Vallos, Jr., Wake Forest (33); Brad Honeycutt, Sr., Georgia Tech (26). G: Tony Tella, Jr., Miami (52); Tyler McMeans, Sr., Miami (47). C: David Castillo, Sr., Florida State (31).

151	leam Detense
DL	Mathias Kiwanuka, Sr., Boston College
DL	Darryl Tapp, Sr., Virginia Tech
DL	Mario Williams, Jr., NC State
DL	Manny Lawson, Jr., NC State
LB	D'Qwell Jackson, Sr., Maryland
LB	Stephen Tulloch, Jr., NC State
LB	Kai Parham, Jr., Virginia
DB	Jimmy Williams, Sr., Virginia Tech
DB	Kelly Jennings, Sr., Miami
DB	Tye Hill, Sr., Clemson
DB	John Talley, Jr., Duke
Ρ	Ryan Plackemeier, Sr., Wake Forest
SP	Devin Hester, Jr., Miami

2nd Team Defense

DL	Enc Henderson, Sr., Georgia Tech
DL	Brodrick Bunkley, Sr., Florida State
DL	Kamerion Wimbley, Sr., Florida State
DL	Jonathan Lewis, Sr., Virginia Tech
LB	A.J. Nicholson, Sr., Florida State
LB	Vince Hall, So., Virginia Tech
LB	Gerris Wilkinson, Sr., Georgia Tech
DB	Brandon Meriweather, Jr., Miami
DB	Josh Gattis, Jr., Wake Forest
DB	Marcus Hamilton, Jr., Virginia
DB	Dawan Landry, Sr., Georgia Tech
P	Adam Podlesh, Jr., Maryland
SP	Darrell Blackman, So., NC State

Honorable Mention:

DL: Orien Hamis, Sr., Miami (31); Gaines Adams, Jr., Clemson (26); Tommy Davis, Sr., North Carolina (22). LB: Anthony Waters, Jr., Clemson (32); Jon Abbate, So., Wake Forest (27); Emie Sims, Jr., Florida State (23); Roger McIntosh, Sr., Miami (21); Tommy Richardson, Sr., North Carolina (20). DB: Marcus Hudson Sr.,, NC State Milton Harris (29); Jamaal Fudge, Sr., Clemson (23); Jamie Silva, So., Boston College (23); Milton Harris, Sr., Maryland (22); Garland Heath, Jr., NC State (21); Pat Watkins, Sr., Florida State (20).







Vernon Davis







Adam Podlesh





2005 TEAM STATISTICS

TOTAL OFFENSE

School	NCAA	G	Run	Pass	Plys	Yds	PP	TD	PG
Boston College	51	12	1740	2913	865	4653	5.4	38	387.8
Clemson	53	12	1836	2779	827	4615	5.6	34	384 6
Maryland	56	11	1483	2740	783	4223	5.4	31	383.9
Virginia Tech	57	13	2479	2473	900	4952	5.5	48	380.9
Flonda State	59	13	1222	3674	902	4896	5.4	41	376.6
Virginia	64	12	1711	2684	813	4395	5.4	35	366.2
Wake Forest	68	11	2173	1774	817	3947	4.8	27	358.8
Miami	73	12	1651	2586	788	4237	5.4	38	353.1
Georgia Tech	78	12	1845	2343	882	4188	4.7	25	349.0
North Carolina	102	11	1116	2357	759	3473	46	19	315.7
NC State	103	12	1493	2282	775	3775	4.9	27	314 6
Duke	116	11	1398	1331	719	2729	3.8	21	248.1

RUSHING OFFENSE

School	NCAA	G	Att	Yds	Avg	Lg	TD	PG
Wake Forest	23	11	525	2173	4.1	71	20	197.5
Virginia Tech	29	13	599	2479	4.1	45	30	190.7
Georgia Tech	49	12	464	1845	40	51	13	153.8
Clemson	50	12	450	1836	4.1	65	20	153.0
Boston College	59	12	449	1740	3.9	57	21	145.0
Virginia	63	12	450	1711	3.8	70	20	142.6
Miami	70	12	448	1651	3.7	46	18	137.6
Maryland	73	11	432	1483	3.4	65	16	134.8
Duke	81	11	435	1398	3.2	81	16	127.1
NC State	83	12	440	1493	3.4	65	13	124.4
North Carolina	106	11	403	1116	2.8	62	10	101.5
Flonda State	109	13	376	1222	3.2	58	20	94.0

PASSING OFFENSE

School	NCAA	G	Att	Cmp	Int	Pct.	Yds	Avg Ti) PG
Flonda State	18	13	526	303	19	57.6	3674	7.0 2	1 282.6
Maryland	31	11	351	210	17	59.8	2740	7.8 1	5 249.1
Boston College	35	12	416	260	12	62.5	2913	7.0 1	7 242.8
Clemson	45	12	377	248	10	65.8	2779	7.4 1	231.6
Virginia	57	12	363	224	13	61.7	2684	7.4 1	5 223.7
Miami	71	12	340	195	12	574	2586	7.6 2	215.5
North Carolina	72	11	356	183	12	51.4	2357	6.6	9 214 3
Georgia Tech	89	12	418	197	12	47.1	2343	5.6 1	2 195.2
Virginia Tech	91	13	301	181	10	60.1	2473	8.2 1	3 190 2
NC State	92	12	335	183	14	54.6	2282	6.8 1	1902
Wake Forest	104	11	292	172	10	58.9	1774	6.1	7 161.3
Duke	113	11	284	134	17	47.2	1331	4.7	5 121.0

SCORING OFFENSE

School	NCAA	G	TD	XP	2XP	FG	Saf	Pts	Avg
Virginia Tech	17	13	55	51-52	1-3	19-22	0	440	33.8
Florida State	44	13	46	43-44	2-2	17-24	1	376	28.9
Miami	55	12	41	34-39	0-2	15-20	0	325	27.1
Virginia	59	12	36	36-36	0-0	22-25	1	320	26.7
Clemson	61	12	35	34-35	0-0	24-31	0	316	26.3
Boston College	64	12	40	37-39	0-0	11-18	0	310	25.8
Maryland	69	11	32	23-25	2-7	17-25	0	270	24.5
Wake Forest	71	11	30	30-30	0-0	19-24	1	269	24.5
NC State	95	12	29	28-29	0-0	15-20	1	249	20.8
Georgia Tech	103	12	27	27-27	0-0	11-21	0	222	18.5
North Carolina	104	11	23	23-23	0-0	11-21	2	198	18.0
Duke	110	11	22	20-21	1-1	7-10	1	177	16.1

KICKOFF RETURNS

School	NCAA	G	Ret	Yds	Long	TD	Avg
NC State	5	12	34	864	77	0	25 4
North Carolina	7	11	40	997	96	2	24.9
Virginia	24	12	43	961	68	0	22.3
Maryland	32	11	36	794	60	0	22.1
Clemson	35	12	30	658	81	0	21.9
Duke	40	11	50	1089	100	1	21.8
Boston College	50	12	34	715	43	0	21.0
Georgia Tech	67	12	35	707	58	0	20.2
Flonda State	72	13	44	885	46	0	20.1
Virginia Tech	88	13	24	457	36	0	19.0
Miami	106	12	24	433	33	0	18.0
Wake Forest	116	11	43	688	32	0	16.0

TOTAL DEFENSE

School	NCAA	G	Run	Pass	Plys	Yds	PP	TD	PG
Virginia Tech	1	13	1214	2005	789	3219	4.1	17	247.6
Miami	4	12	1415	1826	828	3241	3.9	19	270.1
NC State	8	12	1286	2298	841	3584	4.3	21	298.7
Flonda State	14	13	1409	2611	896	4020	4.5	32	309.2
Boston College	16	12	1090	2650	846	3740	44	16	311.7
Clemson	20	12	1447	2352	804	3799	4.7	22	316.6
Georgia Tech	22	12	1247	2563	793	3810	48	25	317.5
North Carolina	42	11	1520	2321	762	3841	5.0	34	349.2
Maryland	43	11	1823	2033	733	3856	5.3	28	350.5
Virginia	60	12	1814	2695	857	4509	5.3	33	375.8
Wake Forest	69	11	1468	2780	766	4248	5.5	35	386.2
Duke	89	11	2280	2244	740	4524	6.1	52	411.3

RUSHING DEFENSE

School	NCAA	G	Att	Yds	Avg	Lg	TD	PG
Boston College	5	12	420	1090	2.6	65	6	90.8
Virginia Tech	8	13	402	1214	3.0	44	6	93.4
Georgia Tech	13	12	409	1247	3.0	52	9	103.9
NC State	14	12	461	1286	2.8	62	11	107.2
Florida State	18	13	492	1409	2.9	78	17	108.4
Miami	23	12	474	1415	3.0	81	11	117.9
Clemson	25	12	431	1447	3.4	49	12	120.6
Wake Forest	38	11	369	1468	4.0	57	13	133.5
North Carolina	42	11	434	1520	3.5	42	21	138 2
Virginia	62	12	456	1814	4.0	58	18	151.2
Maryland	78	11	459	1823	4.0	38	24	165.7
Duke	108	11	444	2280	5.1	71	30	207.3

PASSING DEFENSE

School	NCAA	G	Att	Cmp	Int	Pct.	Yds	Avg	TD	PG
Miami	1	12	354	165	14	46.6	1826	5.2	8	152.2
Virginia Tech	3	13	387	192	19	49.6	2005	5.2	11	154 2
Maryland	19	11	274	168	9	61.3	2033	7.4	4	184.8
NC State	26	12	380	185	13	48.7	2298	6.0	10	191.5
Clemson	29	12	373	211	14	56.6	2352	6.3	10	196.0
Florida State	33	13	404	239	12	592	2611	6.5	15	200.8
Duke	36	11	296	176	9	59 5	2244	7.6	22	204.0
North Carolina	49	11	328	189	11	57.6	2321	7.1	13	211.0
Georgia Tech	52	12	384	205	21	53.4	2563	6.7	16	213.6
Boston College	62	12	426	260	11	61.0	2650	6.2	10	220.8
Virginia	71	12	401	249	15	62.1	2695	6.7	15	224.6
Wake Forest	92	11	397	218	14	54.9	2780	7.0	22	252.7

SCORING DEFENSE

School	NCAA	G	TD	XP	2XP	FG	Saf	Pts	A
501001	NCAA	U	10	AP	ZAP	ru	291		Avg
Virginia Tech	2	13	19	18-18	0-1	12-18	0	168	12.9
Miami	4	12	19	19-19	0-0	12-21	1	171	14.2
Boston College	7	12	21	20-20	0-1	15-20	0	191	15.9
Clemson	11	12	23	20-20	1-2	17-22	0	211	17.6
NC State	12	12	25	24-25	0-0	12-22	1	212	17.7
Georgia Tech	23	12	28	26-27	1-1	15-17	0	241	20.1
Florida State	28	13	34	30-31	1-3	16-24	1	286	22.0
Virginia	40	12	34	31-33	1-1	14-22	0	279	23.2
Maryland	55	11	34	33-33	0-1	12-16	1	275	25.0
North Carolina	63	11	37	34-36	0-1	10-15	1	288	26.2
Wake Forest	77	11	39	35-38	0-1	15-15	1	316	28.7
Duke	111	11	54	54-54	0-0	10-15	0	408	37.1

PUNT RETURNS

School	NCAA	G	Ret	Yds	Long	TD	Avg
Florida State	9	13	54	801	87	4	14.8
Miami	35	12	37	407	48	2	11.0
Boston College	50	12	31	302	32	0	9.7
North Carolina	58	11	31	286	40	1	9.2
Virginia Tech	62	13	46	408	44	0	8.9
Clemson	86	12	30	207	47	1	6.9
Virginia	87	12	20	137	16	0	6.8
NC State	90	12	36	242	26	0	6.7
Duke	97	11	25	159	23	0	6.4
Georgia Tech	105	12	35	198	20	0	5.7
Maryland	107	11	27	147	22	0	5.4
Wake Forest	110	11	28	149	22	0	5.3

NET PUNTING

School	NCAA	G	No.	Yards	Avg.	Yds.	Avg	h.
Wake Forest	1	11	68	3195	47.0	221	3.2	4"
Miami	25	12	66	2572	39.0	150	2.3	36
Georgia Tech	27	12	87	3433	39.5	282	3.2	36
Florida State	29	13	74	2859	38.6	116	1.6	35
Maryland	31	11	44	1918	43.6	253	5.8	35
Duke	34	11	76	3144	41.4	430	5.7	35
North Carolina	36	11	68	2736	40.2	207	3.0	35
Virginia Tech	49	13	52	2244	43.2	230	4.4	34
Virginia	70	12	54	2122	39.3	278	5.1	33
NC State	82	12	76	2931	38.6	381	5.0	32
Boston College	102	12	66	2561	38.8	383	5.8	31
Clemson	114	12	55	1845	33.5	207	3.8	25

3RD DOWN CONVERSIONS - (OFI

School	G	Conv	Att	Pct	
Virginia	12	76	176	43.2	
Boston College	12	76	177	42.9	
Virginia Tech	13	72	170	42.4	
Clemson	12	62	163	38.0	
Florida State	13	68	188	36.2	
Georgia Tech	12	71	198	35.9	
Maryland	11	53	150	35.3	
North Carolina	11	58	166	34.9	
Wake Forest	11	63	186	33.9	
Duke	11	58	172	33.7	
Miami	12	51	159	32.1	
NC State	12	42	165	25.5	

QUARTERBACK SACKS BY

School	G	Sacks	Yards	PG
NC State	12	42	293	3.50
Flonda State	13	44	273	3.38
Georgia Tech	12	36	257	3.00
Boston College	12	35	203	2.92
Virginia Tech	13	37	219	2.85
Miami	12	34	250	2.83
North Carolina	11	31	219	2.82
Clemson	12	32	195	2.67
Maryland	11	21	118	1.91
Duke	11	19	121	1.73
Virginia	12	19	115	1.58
Wake Forest	11	15	98	1.36

TIME OF POSSESSION

G	For	Орр	Mar.
13	32:37	27:23	+5:14
11	32:06	27:54	+4:12
12	31:49	28:11	+3:38
11	30:46	29:14	+1:32
11	30:44	29:16	+1:28
12	30:37	29:23	+1:14
11	30:06	29:54	+0:12
12	29:02	30:58	-1:56
12	29:01	30:59	-1:58
12	29:01	30:59	-1:58
12	28:28	31:32	-3:04
13	28:12	31:48	-3:36
	13 11 12 11 11 12 11 11 12 12 12 12 12 12	13 32:37 11 32:06 12 31:49 11 30:46 11 30:44 12 30:37 11 30:06 12 20:01 12 29:02 12 29:01 12 29:01 12 29:01 12 28:28	13 32:37 27:23 11 32:06 27:54 12 31:49 28:11 11 30:46 29:14 11 30:46 29:14 12 30:37 29:23 11 30:06 29:54 12 29:02 30:58 12 29:02 30:59 12 29:01 30:59 12 29:01 30:59 12 28:28 31:32

FIRST DOWNS PER GAME

School	G	Rush	Pass	Pen	Total	PG
Maryland	11	95	128	19	242	22.0
Virginia Tech	13	148	113	21	282	21.7
Boston College	12	97	140	18	255	21.2
Clemson	12	110	119	23	252	21.0
Georgia Tech	12	104	112	24	240	20.0
Virginia	12	98	114	23	235	19.6
Florida State	13	67	156	20	243	18.7
Wake Forest	11	113	74	14	201	18.3
Miami	12	83	114	20	217	18.1
North Carolina	11	77	100	21	198	18.0
NC State	12	76	91	18	185	15.4
Duke	11	79	60	15	154	14.0

Terps 10 **2005 INDIVIDUAL STATISTICS**

USHING YARDAGE PER GAME

ty.

yer, School	NCAA	G	Att	Yards	Avg	Lg	TD	PG
s Barclay, Sr WF	15	10	218	1127	52	10	71	112.7
Daniels, Sr. GT	49	11	198	930	4.7	3	51	84 5
ice Ball, So. Md.	51	11	189	903	4.8	6	65	82.1
hes Davis, Fr. Clem.	56	11	165	879	5.3	9	40	79.9
Whitworth, So. BC	80	12	189	807	4.3	5	47	67.2
inc Humes, Sr VT	90	12	162	752	4.6	11	41	62.7
ah Andrews, So. WF	92	10	110	621	5.6	1	44	62 1
ire Brown, Fr. NCS	100	11	129	667	52	6	65	60.6
gie Memweather, Jr. Cl	lem.	12	149	715	4.8	7	38	59.6
Ire Callender, So. BC		12	142	708	5.0	3	57	59.0
inden Ore, Fr., VT		12	109	647	5.9	6	45	53.9
li Lundy, Sr., UVa		11	144	574	4.0	10	28	52.2
artie Jones, So., Miami		11	123	507	4.1	5	42	46.1
tin Boyle, So., Duke		10	134	458	3.4	9	34	45.8
ey Baker, Fr., NCS		12	124	546	4.4	5	36	45.5

ECEPTIONS PER GAME

yer, School	NCAA	G	Rec	Yards	TD	LG	Avg	PG
ansi Stuckey, Jr. Clem.	46	12	64	770	4	40	12.0	5.33
yon Williams, Jr. UVa	61	12	58	767	7	90	13.2	4.83
mon Davis, Jr. Md.	70	11	51	871	6	73	17.1	4.64
lie Reid, Sr. FSU	76	11	50	634	1	43	12.7	4 55
'vin Johnson, So. GT	77	12	54	888	6	59	16.4	4.50
se Holley, Jr. UNC	90	11	47	670	1	49	14.3	4.27
I Blackmon, Sr. BC	93	12	51	763	4	61	15.0	4.25
is Davis, Jr. FSU		13	51	666	5	56	13.1	3.92
ron Kelly, Fr. Clem.		12	47	575	2	41	12.2	3.92
mick Fenner, Sr. Md.		9	34	417	2	45	12.3	3.78

ECEIVING YARDAGE PER GAME

					_			
iyer, School	NCAA	G	Rec	Yards	TD	LG	Avg	PG
mon Davis, Jr. Md.	42	11	51	871	6	73	17.1	79.2
Ivin Johnson, So. GT	52	12	54	888	6	59	16.4	74.0
jansi Stuckey, Jr. Clem.	70	12	64	770	4	40	12.0	64.2
yon Williams, Jr. UVa	71	12	58	767	7	90	13.2	63.9
I Blackmon, Sr BC	72	12	51	763	4	61	15.0	63.6
se Holley, Jr. UNC	77	11	47	670	1	49	14.3	60.9
lie Reid, Sr. FSU		11	50	634	1	43	12.7	57.6
eg Carr, Fr. FSU		11	30	618	9	63	20.6	56.2
an Clark, Sr. NCS		10	25	537	6	96	21.5	53.7
nny Melendez, Sr. Md.		11	40	584	2	80	14.6	53.1

ASSING EFFICIENCY (MINIMUM 15 ATTEMPTS PER GAME)

iyer, School	NCAA	G	Att	Cmp	Int	Pct.	Yds.	TD	Eff.
rcus Vick, Jr. VT	23	13	_ 289	177	10	61.2	2393	17	143.3
le Wright, So. Miami	33	12	307	180	10	58.6	2403	18	137.2
itthew Ryan, So. BC	36	10	195	121	5	62.1	1514	8	135.7
arlie Whitehurst, Sr. Clem.	39	11	340	229	10	67.4	2483	11	133.5
m Hollenbach, Jr. Md.	43	11	315	192	15	61.0	2539	13	132.8
irques Hagans, Sr. UVa	51	12	343	213	12	62.1	2492	14	129.6
ew Weatherford, Fr. FSU	66	13	469	276	18	58.8	3208	18	121.3
arcus Stone, So. NCS	80	9	154	75	6	48.7	1015	8	113.4
itt Baker, Sr. UNC	83	11	346	180	11	52.0	2345	9	111.2
ggie Ball, Jr. GT	95	11	379	182	12	48.0	2165	11	99.3

OTAL OFFENSE YARDAGE PER GAME

ayer, School	NCAA	GP	Run	Pass	Plays	Total	PP	TDR	PG
ew Weatherford, Fr. FSU	35	13	-28	3208	536	3180	5.9	21	244 6
arques Hagans, Sr. UVa	43	12	310	2492	458	2802	6.1	17	233.5
iggie Ball, Jr. GT	47	11	381	2165	483	2546	5.3	15	231.5
m Hollenbach, Jr. Md.	49	11	-18	2539	387	2521	6.5	15	229.2
arlie Whitehurst, Sr. Clem.	50	11	26	2483	390	2509	6.5	14	228.1
arcus Vick, Jr. VT	60	13	380	2393	436	2773	6.4	23	213.3
att Baker, Sr. UNC	64	11	-34	2345	425	2311	5.4	11	210.1
le Wright, So. Miami	72	12	-101	2403	371	2302	6.2	19	191.8
atthew Ryan, So. BC	90	10	94	1514	232	1608	6.9	13	160.8
ck Asack, Fr. Duke		9	95	966	258	1061	4.1	7	117.9

ALL-PURPOSE YARDAGE PER GAME

Player, School	NCAA	G	Run	Rec	PntR	KoR	Yds	PG
Chns Barclay, Sr. WF	15	10	1127	159	0	222	1508	150.8
Jo Jo Walker, Sr. Md.	49	11	55	480	141	674	1350	122.7
Willie Reid, Sr. FSU	56	11	5	634	541	145	1325	120.5
Will Blackmon, Sr. BC	62	12	21	763	124	489	1397	116.4
P J. Daniels, Sr. GT	100	11	930	174	0	0	1104	100.4
Lance Ball, So. Md		11	903	153	0	0	1056	96.0
James Davis, Fr. Clem.		11	879	152	0	0	1031	93.7
Chansi Stuckey, Jr. Clem		12	78	770	199	22	1069	891
Darrell Blackman, So. NCS		12	203	151	122	582	1058	88.2
L.V. Whitworth, So. BC		12	807	244	0	0	1051	87.6

SCORING PER GAME

Player, School	NCAA	G	TD	XPT	PAT	FG	Pts	PG
Jad Dean, Jr. Clem.	19	12	0	0	34-35	24-31	106	8.8
Brandon Pace, Jr. VT	28	13	0	0	51-52	19-22	108	8.3
Connor Hughes, Sr. UVa	29	12	0	0	36-36	21-24	99	8.2
Sam Swank, Fr. WF	40	11	0	0	29-29	19-24	86	7.8
Gary Cismesia, So. FSU	64	13	0	0	42-43	17-24	93	7.2
Dan Ennis, Jr. Md.	79	11	0	0	23-25	17-25	74	6.7
Jon Peattie, Jr. Miami	83	12	0	0	34-39	15-20	79	6.6
John Deraney, Jr. NCS		12	0	0	28-28	15-20	73	6.1
Chns Barclay, Sr. WF		10	10	0	0	0	60	6.0
Wali Lundy, Sr. UVa		11	11	0	0	0	66	6.0

FIELD GOALS PER GAME

Player, School	NCAA	G	FG	FGA	LG	Pct.	PG	
Jad Dean, Jr. Clem.	3	12	24	31	49	.774	2.00	
Connor Hughes, Sr. UVa	8	12	21	24	50	.875	1.75	
Sam Swank, Fr. WF	9	11	19	24	52	.792	1.73	
Dan Ennis, Jr. Md.	19	11	17	25	45	.680	1.55	
Brandon Pace, Jr. VT	22	13	19	22	45	.863	1 46	
Gary Cismesia, So. FSU	32	13	17	24	49	.708	1.31	
Jon Peattle, Jr. Miami	39	12	15	20	49	.750	1.25	
John Deraney, Jr. NCS	39	12	15	20	48	.750	1.25	
Connor Barth, So. UNC	64	11	11	21	45	.523	1.00	
Travis Bell, So. GT	70	12	11	21	48	.523	0.92	

PUNTING AVERAGE

Player, School	NCAA	G	Punt	Yds	LG	120	Avg	
Ryan Plackemeier, Sr. WF	1	11	67	3165	82	20	47.2	
Adam Podlesh, Jr. Md.	13	11	44	1918	61	17	43.6	
Nic Schmitt, Jr. VT	15	13	52	2244	65	14	432	
Chris Sprague, Sr. Duke	41	11	76	3144	64	20	414	
Johnny Ayers, So. BC	43	12	62	2561	56	19	41.3	
David Wooldndge, Jr. UNC	46	11	66	2713	56	13	41.1	
John Deraney, Jr. NCS	60	12	72	2884	57	23	40.1	
Chris Gould, So. UVa	62	12	53	2122	53	13	40.0	
Bnan Monroe, Jr. Miami	66	12	64	2549	57	24	39.8	
Ben Arndt Sr. GT	70	12	87	3433	78	22	39.5	

KICKOFF RETURNS (MINIMUM 1.2 RETURNS PER GAME)

Player, School	NCAA	G	Ret	Yds	Long	TD	Avg	
Darrell Blackman, So. NCS	6	12	20	582	77	0	29.1	
Cedno Peerman, Fr. UVa	22	12	21	542	43	0	25.8	
Brandon Tate Fr. UNC	22	11	21	542	96	1	25.8	
Kenny O'Neal, Fr. FSU	38	11	21	503	46	0	24.0	
Ronnie Drummer, So. Duke	40	11	16	382	100	1	23.9	
Jo Jo Walker, Sr. Md.	50	11	29	674	60	0	23.2	
Will Blackmon, Sr. BC	67	12	22	489	43	0	22.2	
Chris Davis, So. Duke	76	11	20	425	35	0	212	
Michael Johnson, Jr. UVa	77	11	16	336	68	0	21.0	
Chris Woods, Sr. GT	82	11	17	346	58	0	20.4	

DUNT RETURNS (MINIMUM 1.2 RETURNS PER GAME)

Player, School	NCAA	G	Ret	Yds	Long	TD	Avg
Willie Reid, Sr. FSU	4	11	31	541	87	3	17.5
Devin Hester, Jr. Miami	12	10	22	312	48	1	14.2
Brandon Tate, Fr. UNC	46	11	29	267	40	0	9.2
Will Blackmon, Sr. BC	52	12	15	124	32	0	8.3
Eddie Royal, So. VT	53	13	32	263	29	0	8.2
Chns Davis, So. Duke	63	11	22	167	23	0	7.6
Chansi Stuckey, Jr. Clem.	67	12	27	199	47	1	74
Pat Clark, So. GT	73	12	30	191	20	0	6.4
Darrell Blackman, So. NCS	78	12	21	122	20	0	5.8
Jo Jo Walker, Sr. Md.	81	11	25	141	22	0	5.6

INTERCEPTIONS PER GAME

Player, School	NCAA	G	Int	Yds	Long	TD	PG	
Marcus Hamilton, Jr. UVa	5	12	6	28	14	0	0.50	
Josh Gattis, Jr. WF	9	11	5	126	41	2	0.45	
John Talley, Jr. Duke	9	11	5	73	35	0	0.45	
Garland Heath, Jr. NCS	16	12	5	40	40	0	0.42	
Philip Wheeler, So. GT	42	12	4	18	10	0	0.33	
Dawan Landry, Sr. GT	42	12	4	12	12	0	0.33	
Aaron Rouse, Jr. VT	62	13	4	52	25	0	0.31	
Lovon Ponder, Fr. Miami	68	11	3	44	42	0	0.27	
Alphonso Smith, Fr. WF	68	11	3	27	23	1	0.27	
Trimane Goddard, So. UNC	68	11	3	1	1	0	0.27	

TACKLES PER GAME

Player	NCAA	G	Solo	Assist	Sack	Total	PG	
D'Qwell Jackson, Sr. Md.	2	10	56	81	4.0	137	13.7	
Stephen Tulloch, Jr. NCS	12	12	59	75	6.0	134	11.2	
Anthony Waters, Jr. Clem.	39	11	65	37	1.5	102	9.3	
Vince Hall, So. VT	63	13	43	69	3.0	112	8.6	
Kai Parham, Jr. UVa	65	12	54	49	8.5	103	8.6	
A.J. Nicholson, Sr. FSU	79	12	53	47	1.0	100	8.3	
Larry Edwards, Jr. UNC	80	11	43	48	1.5	91	8.3	
Tommy Richardson, Sr. UNC	80	11	46	45	1.0	91	8.3	
Michael Brown, Fr. Duke		11	49	35	1.0	84	7.6	
Jon Abbate, So. WF		10	41	35	2.0	76	7.6	
William Kershaw, Sr. Md.		10	34	42	1.0	76	7.6	
Milton Harris, Sr. Md.		11	47	36	1.0	83	7.5	
Roger McIntosh, Sr. Miami		12	50	39	5.5	89	7.4	
Brandon Meriweather, Jr. Mia	ami	12	57	31	1.0	88	7.3	
Jamie Silva, So. BC		12	60	27	1.0	87	7.2	
Oliver Hoyte, Sr. NCS		11	27	52	1.0	79	7.2	
Gerris Wilkinson, Sr. GT		12	42	43	4.0	85	7.1	
Buster Davis, Jr. FSU		13	38	53	2.0	91	7.0	
Chris Reis, Sr. GT		12	57	27	0.5	84	7.0	
Josh Wilson, Jr. Md.		11	41	32	2.0	73	6.6	
Josh Gattis, Jr. WF		11	46	26	0.0	72	6.5	
Dawan Landry, Sr. GT		12	51	25	0.0	76	6.3	
James Anderson, Sr. VT		13	41	41	3.0	82	6.3	
Ray Henderson, Sr. BC		12	39	36	0.0	75	6.2	
Pat Watkins, Sr. FSU		13	44	33_	0.0		5.9	

QUARTERBACK SACKS

			-
Player, School	G	Total	PG
Mario Williams, Jr. NCS	12	14 5	1.21
Manny Lawson, Sr. NCS	12	10.5	0.88
Mathias Kiwanuka, Sr. BC	11	9.5	0.86
Darryl Tapp, Sr. VT	13	10.0	0.77
Tommy Davis, Sr. UNC	11	8.0	0.73
Gaines Adams, Jr. Clem.	12	8.5	0.71
Kai Parham, Jr. UVa	12	8.5	0.71
Brodrick Bunkley, Sr. FSU	13	9.0	0.69
Kamerion Wimbley, Sr. FSU	11	7.5	0.68
Eric Henderson, Sr. GT	10	6.5	0.65

TACKLES FOR LOSS

Player, School	G	Total	PG	
Mario Williams, Jr. NCS	12	24.0	2.00	
Brodnck Bunkley, Sr. FSU	13	25.0	1.92	
Stephen Tulloch, Jr. NCS	12	21.0	1.75	
Manny Lawson, Sr. NCS	12	19.5	1.62	
Mathias Kiwanuka, Sr. BC	11	16.5	1.50	
Kai Parham, Jr. UVa	12	14.5	1.21	
Charles Bennett, Sr. Clem.	12	14.5	1.21	
KaMichael Hall, Jr. GT	12	14.0	1.17	
Anthony Waters, Jr. Clem.	11	12.5	1.14	
Darryl Tapp, Sr. VT	13	14.5	1.12	

Player, School	G	Total	PG
Kelly Jennings, Sr. Miami	12	16	1.33
John Tailey, Jr. Duke	11	13	1.18
Josh Gattis, Jr. WF	11	12	1.09
Alphonso Smith, Fr. WF	11	12	1.09
Cedrick Holt, Sr. UNC	11	12	1.09
Marcus Hudson, Sr. NCS	12	13	1.08
Marcus Hamilton, Jr. UVa	12	12	1.00
Tony Carter, Fr. FSU	13	12	0.92
Garland Heath, Jr. NCS	12	11	0.92
Josh Wilson, Jr. Md.	11	9	0.82

Milton Ha

FUMBLES CAUSED

Player, School	G	Total	F
Milton Harris, Sr. Md.	11	5	0.
Eric Henderson, Sr GT	10	4	0.
Kelly Jennings, Sr. Mami	12	4	0.
Michael Brown, Fr. Duke	11	3	0
Oliver Hoyte, Sr. NCS	11	3	0
Gaines Adams, Jr. Clem.	12	3	0.
Darryl Tapp, Sr. VT	13	3	0
Durrell Mapp, So. UNC	10	2	(
Conrad Bolston, Jr. Md.	11	2	0.
David Holloway, Jr. Md.	11	2	0.

ACC PLAYERS OF THE WEEK

OFFENSIVE BACK

S6	Micah Andrews	Wake Forest
S12	Reggie Ball	Georgia Tech
S19	Tyrone Moss	Miami
S26	Barrington Edwards	North Carolina
03	Marcus Vick	Virginia Tech
	Cory Randolph	Wake Forest
010	Quinton Porter	Boston Colleg
	Brian Clark	NC State
017	Marques Hagans	Virginia
024	Charlie Whitehurst	Clemson
031	Chris Barclay	Wake Forest
	Tyrone Moss	Miami
N7	Andre Brown	NC State
N14	Kyle Wright	Miami
N21	James Davis	Clemson
N28	Cedric Humes	Virginia Tech

OFFENSIVE LINE

FYLAND FOOTBALI

S6	Brad Honeycutt	Georgia Tech
S12	Will Montgomery	Virginia Tech
S19	Vernon Davis	Maryland
S26	Jeff King	Virginia Tech
03	Ryan McDonald	Maryland
010	Eric Winston	Miami
017	Barry Richardson	Clemson
024	Brian Chacos	North Carolina
031	Eric Winston	Miami
N7	Anthony Wollschlager	Miami
N14	D'Brickashaw Ferguson	Virginia
N21	Will Montgomery	Virginia Tech
N28	Will Montgomery	Virginia Tech

DEFENSIVE LINE

S6	Kamerion Wimbley	Florida State
	D'Qwell Jackson	Maryland
S12	Gaines Adams	Clemson
S19	Kai Parham	Virginia
S26	Kai Parham	Virginia
	Brian Toal	Boston College
03	Jon Abbate	Wake Forest
010	Vince Hall	Virginia Tech
017	Kai Parham	Virginia
024	Vince Hall	Virginia Tech
031	Eric Henderson	Georgia Tech
N7	Manny Lawson	NC State
	Brodrick Bunkley	Florida State
N14	Mathias Kiwanuka	Boston College
N21	Darryl Tapp	Virginia Tech
N28	Mario Williams	NC State

DEFENSIVE BACK

S6	Aaron Rouse	Virginia Tech
S12	Roland Minor	Virginia Tech
S19	AJ Nicholson	Florida State
S26	Brandon Menweather	Miami
03	Larry Edwards	North Carolina
010	Garland Heath	NC State
017	Jamie Silva	Boston Colleg
024	Alphonso Smith	Wake Forest
031	Ernie Sims	Florida State
N7	AJ Davis	NC State
N14	Milton Harris	Maryland
N21	KaMichael Hall	Georgia Tech
N28	Marcus Hudson	NC State

SPECIALIST

Jad Dean	Clemson
Nick Watkins	Clemson
Connor Hughes	Virginia
Adam Podlesh	Maryland
Brandon Tate	North Carolina
Devin Hester	Miami
Connor Hughes	Virginia
Ryan Plackemeier	Wake Forest
Willie Reid	Florida State
Wallace Wright	North Carolina
Lawrence Timmons	Florida State
Ben Arndt	Georgia Tech
Nic Schmitt	Virginia Tech
	Nick Watkins Connor Hughes Adam Podlesh Brandon Tate Devin Hester Connor Hughes Ryan Plackemeier Willie Reid Wallace Wnght Lawrence Timmons Ben Arndt

ROOKIE

S6	James Davis	Clemson
S12	Drew Weatherford	Florida State
S19	Kenny Phillips	Miami
S26	Trey Covington	Maryland
_	Branden Albert	Virginia
03	Drew Weatherford	Florida State
010	Greg Carr	Florida State
017	James Davis	Clemson
024	Greg Carr	Florida State
031	Andre Brown	NC State
N7	Andre Brown	NC State
N14	James Davis	Clemson
N21	Branden Ore	Virginia Tech
N28	Branden Ore	Virginia Tech



Vernon Davis

DPPONENTP Information

MCGREW

- 134 WILLIAM & MARY
- **134 MIDDLE TENNESSEE**
- **135 WEST VIRGINIA**
- **135 FLORIDA INTERNATIONAL**
- **136 GEORGIA TECH**
- **136 VIRGINIA**
- 137 NC STATE
- **137 FLORIDA STATE**
- 138 CLEMSON
- 138 MIAMI
- **139 BOSTON COLLEGE**
- **139 WAKE FOREST**
- **140 COMPOSITE SCHEDULE**



September 2, 2006 Byrd Stadium • College Park, Md.

GENERAL INFORMATION

Location: Williamsburg, Va. 23187
Founded: 1693
Enrollment: 5,700
Nickname: Tribe
Colors: Green, Gold and Silver
Stadium: Walter J. Zable Stadium
at Cary Field (12,259)
Surface: Field Turf
Conference: Atlantic 10
President: Gene R. Nichol
Athletic Director: Terry Driscoll

HISTORY

First year of Football: 1893
All-Time Record: 509-490-41
All-Time Postseason Record: 8-8
Years in Postseason Play: 12
Last Postseason Appearance: 2004
Result: Lost to James Madison,
34-48 in I-AA semifinals

SPORTS INFORMATION

Football SID: Pete Clawson
Office: (757) 221-3369
Home: (757) 645-4040
E-mail: pmclaw@wm.edu
Football Assistant: Mark Hoskins
Phone: (757) 221-3344
Fax: (757) 221-3412
Press Box Phone: (757) 221-3414
SID Mailing Address: PO Box 399,
Williamsburg, VA 23187
Website Address: www.TribeAthletics.com

COACHING STAFF

AND FOOTBAL

Head Coach: Jimmye Laycock
(William and Mary, '70)
Career Record: 175-119-2 (26)
At School: Same
Football Office Phone: (757) 221-3337
Best Time to Reach Coach: Momings
Weekly Press Conference: Tuesdays, Noon
Assistant Coaches: Zbig Kepa, OC/WR;
Bob Soldentch, AHC/OL; Matt McLeod,
DC/LB; Trevor Andrews, RC/DL; Steven
Jerry, RB; Scott Boone, S; Chris Willets,

Jerry, RB; Scott Boone, S; Chris Willets, TE; Wes Dodson, DA; John Sauer, SC

TEAM INFORMATION

2005 Record: 5-6	
2005 Conference Record: 3-5 (T	
3rd, Southern Division)	
2005 Final Rankings: N/A	
Basic Offense: Pro-Style	
Basic Defense: Multiple 4-2	
Lettermen Returning/Lost: 29/18	
Starters Returning/Lost: 13/11	

SERIES HISTORY

Series Record: 1-2
Series at Maryland: William
and Mary leads 1-0
Series at William and Mary: Series tied 1-1
First Meeting: 1905, Maryland, 17-0
Last Terrapin Win at Maryland: N/A
Last Terrapin Win at William
and Mary: 1905 (17-0)
Last Tribe Win at Maryland: 1945 (33-14)
Last Tribe Win at William and
Mary: 1946 (41-7)
Current Series Streak: William
and Mary has won two
Maryland's Largest Margin of
Victory: 17 (17-0, 1905)
William and Mary's Largest Margin
of Victory: 34 (41-7, 1946)

2006 SCHEDULE

Sept. 2	at Maryland	
Sept. 16	Maine	
Sept. 23	VMI	
Sept. 30	Hofstra	
Oct. 7	at Massachusetts	
Oct. 14	at Liberty	
Oct. 28	Villanova	
Nov. 4	at Towson	
Nov. 11	at Delaware	
Nov. 18	Richmond	

2005 RESULTS

Sept. 1	at Marshall	L	24-36
Sept. 10	at VMI	W	41-7
Sept. 17	at Rhode Island	L	29-48
Sept. 24	Liberty	W	42-0
Oct. 8	New Hampshire	W	42-10
Oct. 15	at Northeastern	W	44-41
Oct. 22	Towson	W	44-13
Oct. 29	at Villanova	L	21-35
Nov. 5	James Madison	L	29-30
Nov. 12	Delaware	L	21-22
Nov 19	at Richmond	L	7-41



MIDDLE TENNESSEE BLUE RAIDERS

September 9, 2006

Byrd Stadium · College Park, Md.

GENERAL INFORMATION

Location: Murfreesboro, Tenn. 37132
Founded: 1911
Enrollment: 22,554
Nickname: Blue Raiders
Colors: Royal Blue and White
Stadium: Johnny "Red" Floyd Stadium
(Horace Jones Field) (30,788)
Surface: Synthetic
Conference: Sun Belt
President: Dr. Sidney McPhee
Athletic Director: Chris Massaro

HISTORY

First year of Football: 1911 All-Time Record: 493-352-28 All-Time Bowl Record: 2-2 Years in Postseason Play: 11 Last Postseason Appearance: 1994 Result: Lost to Marshall in first round of I-AA playoffs

SPORTS INFORMATION

Football SID: Mark Owens
Office: (615) 898-2450
Home: (615) 907-5797
E-mail: owens@goblueraiders.com
Football Assistant: Tony Stinnett
Office: (615) 904-8209
Fax: (615) 898-5626
Press Box Phone: (615) 898-2312
SID Mailing Address: MTSU Box
20, Murfreesboro, TN 37132
Website Address: www.GoBlueRaiders.com

COACHING STAFF

TEAM INFORMATION

2005 Record: 4-7
2005 Conference Record: 3-4 (T4th)
2005 Final Rankings: N/A
Basic Offense: Multiple
Basic Defense: 4-3/Multiple
Lettermen Returning/Lost: 44/23
Starters Returning/Lost: 12/10

SERIES HISTORY

Series Record: 1-0 Series at Maryland: Maryland leads 1-0 Series at Middle Tennessee: N/A First Meeting: 2000 Last Terrapin Win at Maryland: 2000 (45-27) Last Terrapin Win at Middle Tennessee: N/A Last Blue Raider Win at Middle Tennessee: N/A Current Series Streak: Maryland has won on Maryland's Largest Margin of Victory: 18 (45-27) Middle Tennessee's Largest Margin of Victory: N/A

2006 SCHEDULE

Aug. 31	FIU
Sept. 9	at Maryland
Sept. 14	Tennessee Tech
Sept. 23	at Oklahoma
Sept. 30	at North Texas
Oct. 6	Louisville
Oct. 21	at Louisiana-Monroe
Oct. 28	at Louisiana-Lafayette
Nov. 4	Florida Atlantic
Nov. 11	at Arkansas State
Nov. 18	at South Carolina
Nov 25	Troy

Sept. 3	at Alabama	L	7-2
Sept. 10	North Texas	L	7-1
Sept. 17	Akron	L	7-1
Oct. 1	at Vanderbilt	W	17-1
Oct. 15	at Florida Atlantic	W	35-1
Oct. 22	Louisiana-Lafayette	L	10-1
Nov. 5	Arkansas State	W	45-
Nov. 12	Louisiana-Monroe	L	31-3
Nov. 19	at NC State	L	3-2
Nov. 26	at Troy	W	17-
Dec. 3	at FIU	L	31-3

GAME 3 NEST VIRGINIA

MOUNTAINEERS

ieptember 14, 2006

Nountaineer Field · Morgantown, W.Va.

ENERAL VFORMATION

cation: Morgantown, W.Va. 26507 unded: 1867 rollment: 26,051 ckname: Mountaineers slors: Old Gold and Blue adium: Mountaineer Field at Milan Puskar Stadium (60,000) inface: Astroturf onference: Big East esident: David C. Hardesty, Jr. hletic Director: Ed Pastilong

IISTORY

rst year of Football: 1891 I-Time Record: 642-438-45 I-Time Bowl Record: 10-15 Pars in Postseason Play: 25 Ist Postseason Appearance: 2006 Nokia Sugar Bowl esult: Defeated Georgia, 38-35

PORTS INFORMATION

potball SID: Shelly Poe
Office: (304) 293-2821
Home: (304) 599-7259
E-mail: shelly.poe@mail.wvu.edu
ootball Assistant: Michael Fragale
Home: (304) 296-2029
E-mail: Michael.fragale@mail.wvu.edu
ax: (304) 293-3799
ress Box Phone: (304) 293-3799
ID Mailing Address: PO Box 0877,
Morgantown, WV 26507
Vebsite Address: www.msnsportsnet.com
1

CACHING STAFF

lead Coach: Rich Rodnguez
(West Virginia, '86)
areer Record: 84-58-2 (13)
t School: 39-22 (5)
ootball Office Phone: (304) 293-4194
lest Time to Reach Coach: Through SID
Veekly Press Conference:
Tuesdays, 1:00 p.m.
ssistant Coaches: Rick Trickett, AHC/OL;
Jeff Casteel, DC/LB; Calvin Magee,
OC/RB; Tony Gibson, DB; Herb Hand,
TE/RC; Butch Jones, WR; Bill Kirelawich,
DL, Bill Stewart, QB/ST; Bruce Tall, S

TEAM INFORMATION

2005 Record: 11-1 2005 Conference Record: 6-0 (1st) 2005 Final Rankings: 5 [AP], 6 [USA Today] Basic Offense: Spread Basic Defense: 3-3 Stack Lettermen Returning/Lost: 49/17 Starters Returning/Lost: 15/9

SERIES HISTORY

Series Record: Tied, 21-21-2 Series at Maryland: Tied, 10-10-1 Series at West Virginia: West Virginia leads, 11-9-1 First Meeting: 1919, West Virginia, 27-0 Last Terrapin Win at Maryland: 2003 (34-7) Last Terrapin Win at West

Virginia: 2002 (48-17) Last Mountaineer Win at

Maryland: 2005 (30-19) Last Mountaineer Win at West Virginia: 2004 (19-16/OT)

Current Series Streak: West Virginia has won two Maryland's Largest Margin of

Victory: 46 (54-7, 1951) West Virginia's Largest Margin of Victory: 31 (55-24, 1988)

2006 SCHEDULE

Sept. 2	Marshall	
Sept. 9	Eastern Michigan	
Sept. 14	Maryland	
Sept. 23	at East Carolina	
Oct. 7	at Mississippi State	
Oct. 14	Syracuse	
Oct. 20	at Connecticut	
Nov. 2	at Louisville	
Nov. 16	at Pitt	
Nov. 25	USF	
Dec. 2	Rutgers	

2005 RESULTS

Sept. 4	at Syracuse	W	15-7
Sept. 10	Wofford	W	35-7
Sept. 17	at Maryland	W	31-19
Sept. 24	East Carolina	W	20-15
Oct. 1	Virginia Tech	L	17-34
Oct. 8	at Rutgers	W	27-14
Oct. 15	Louisville	W	46-44
Nov. 2	Connecticut	W	45-13
Nov. 9	at Cincinnati	W	38-0
Nov. 24	Pitt	W	45-13
Dec. 3	at USF	W	28-13
Nokia Suga	ar Bowl		
Jan. 2	Georgia	W	38-35

GAME 4

FLA. INTERNATIONAL GOLDEN PANTHERS

September 23, 2006

Byrd Stadium · College Park, Md.

GENERAL INFORMATION

Location: Miami, Fla. 33199 Founded: 1972 Enrollment: 34,000 Nickname: Golden Panthers Colors: Blue and Gold Stadium: FlU Stadium (17,000) Surface: Astroplay Conference: Sun Belt President: Dr. Modesto A. Maidique Athletic Director: Rick Mello

HISTORY

First year of Football: 2002 All-Time Record: 15-29 All-Time Bowl Record: N/A Years in Postseason Play: N/A Last Postseason Appearance: N/A Result: N/A

SPORTS INFORMATION

Football SID: Rich Ketch Office: (305) 348-3164 Home: (954) 680-0992 Cell: (786) 256-0464 E-mail: ketchr@fiu.edu Football Assistant: Margaret Betch Office: (305) 348-6666 Fax: (305) 348-2963 Press Box Phone: (305) 348-0257 SID Mailing Address: 11200 SW 8 Street, Golden Panther Arena, Miami, Florida 33199 Website Address: www.FlUSports.com

COACHING STAFF

Head Coach: Don Strock (Virginia Tech, '73) Career Record: 15-29 (4) At School: Same Football Office Phone: (305) 222-4150 Best Time to Reach Coach: Contact SID Weekly Press Conference: Monday Mornings, times TBA Assistant Coaches: Bruce Hardy, AHC/ST/TE; Joe Barantovich, OL; Greg Briner, OC/WR; Hurlie Brown, DB; Kevin Fouquier, DC/DL; Carmen Grosso, TE; Vernon Hargreaves, LB; Madre Hill, RB; Leon Searcy, OL; David Tabor, GA; Marcus Wilder, GA

TEAM INFORMATION

2005 Record: 5-6 2005 Conference Record: 3-4 (T 4th) 2005 Final Rankings: N/A Basic Offense: Pro-Set Basic Defense: 4-3 Lettermen Returning/Lost: 40/28 Starters Returning/Lost: 12/11

SERIES HISTORY

Series Record: First Meeting

2006 SCHEDULE

Aug. 31	at Middle Tennessee
Sept. 9	at South Flonda
Sept. 16	Bowling Green
Sept. 23	at Maryland
Sept. 30	Arkansas State
Oct. 7	at North Texas
Oct. 14	at Miami
Oct. 28	at Alabama
Nov. 11	Louisiana-Monroe
Nov. 18	Louisiana-Lafayette
Nov. 25	at Flonda Atlantic
Dec. 2	Trov

Aug. 31	at Kansas State	L	21-35
Sept. 10	at Texas Tech	L	3-56
Sept. 24	at Arkansas State	L	24-66
Oct. 1	Flonda A&M	W	23-6
Oct. 15	North Texas	L	10-13
Oct. 20	at Troy	L	13-18
Nov. 5	at Louisiana-Monroe	W	31-29
Nov. 12	at Louisiana-Lafayette	L	7-28
Nov. 19	Western Kentucky	W	38-35
Nov. 26	Florida Atlantic	W	52-6
Dec. 3	Middle Tennessee	Ŵ	35-31





GEORGIA TECH YELLOW JACKETS

October 7, 2006

Bobby Dodd Stadium · Atlanta, Ga.

GENERAL INFORMATION

Location: Atlanta, Ga. 30332
Founded: 1885
Enrollment: 16,000
Nickname: Yellow Jackets, Rambling Wreck
Colors: Old Gold and White
Stadium: Bobby Dodd Stadium
Surface: Natural Grass
Conference: Atlantic Coast/Coastal Division
President: Dr. G. Wayne Clough
Athletic Director: Dan Radakovich

HISTORY

First year of Football: 1892
All-Time Record: 637-431-43
All-Time Bowl Record: 22-12
Years in Postseason Play: 33
Last Postseason Appearance:
2005 Emerald Bowl
Result: Lost to Utah, 10-38

SPORTS INFORMATION

Football SID: Allison George
Office: (404) 894-5445
Home: (678) 595-7728
E-mail: ageorge@at.gtaa.gatech.edu
Football Assistant: Chris Capo
Office: (404) 894-5445
Email: ccapo@at.gtaa.gatech.edu
Fax: (404) 894-1248
Press Box Phone: (404) 894-1204
SID Mailing Address: 150 Bobby Dodd
Way, N.W. Atlanta, GA 30332-0455
Website Address: www.RamblinWreck.com

COACHING STAFF

FOOTBAL

AND

Head Coach: Chan Gailey
(Florida, '74)
Career Record: 52-33 (7)
At School: 28-22 (4)
Football Office Phone: (404) 894-5420
Best Time to Reach Coach: Contact SID
Weekly Press Conference:
Tuesdays, 11:30 a.m.
Assistant Coaches: Joe D'Alessandris, OL;

Buddy Geis, AHC/WR; Jeep Hunter, TE; Brian Jean-Mary, LB; Charles Kelly, ST; Curtis Modkins, RB; Patrick Nix, OC/OB; Giff Smith, DL; RC; Jon Tenuta, AHC/DC/DB

TEAM INFORMATION

2005 Record: 7-5 2005 Conference Record: 5-3/3rd. Coastal)

Loop completion income a constant
2005 Final Rankings: N/A
Basic Offense: Multiple
Basic Defense: Multiple
Lettermen Returning/Lost: 47/18
Starters Returning/Lost: 15/10

SERIES HISTORY

Series Record: Georgia Tech leads, 12-5-0 Series at Maryland: Series tied, 3-3 Series at Georgia Tech: Georgia Tech leads, 7-1 First Meeting: 1988 Last Terrapin Win at Maryland: 2002 (34-10) Last Terrapin Win at Georgia Tech: 2001 (20-17) Last Yellow Jacket Win at Maryland: 2004 (20-7) Last Yellow Jacket Win at Georgia Tech: 2003 (7-3) Current Series Streak: Georgia Tech has won two Maryland's Largest Margin of Victory: 35 (42-7, 1994) Georgia Tech's Largest Margin of Victory: 38 (38-0, 1993)

2006 SCHEDULE

Sept. 2	Notre Dame	
Sept. 9	Samford	
Sept. 16	Troy	
Sept. 21	Virginia	
Sept. 30	at Virginia Tech	
Oct. 7	Maryland	
Oct. 21	at Clemson	
Oct. 28	Miami	
Nov. 4	at NC State	
Nov. 11	at North Carolina	
Nov. 18	Duke	
Nov. 25	at Georgia	

2005 RESULTS

Sept. 3	at Auburn	W	23-14
Sept. 10	North Carolina	W	27-21
Sept. 17	Connecticut	W	28-13
Sept. 24	at Virginia Tech	L	7-51
Oct. 6	NC State	L	14-17
Oct. 15	at Duke	W	35-10
Oct. 29	Clemson	W	10-9
Nov. 5	Wake Forest	W	30-17
Nov. 12	at Virginia	L	17-27
Nov 19	at Miami	W	14-10
Nov 26	Georgia	L	7-14
Emerald B	ow/		
Dec. 29	Utah	L	10-38



VIRGINIA CAVALIER

October 14, 2006

Scott Stadium · Charlottesville, Va.

GENERAL INFORMATION

Location: Charlottesville, Va. 22904 Founded: 1819 Enrollment: 20,018 Nickname: Cavaliers, Wahoos, 'Hoos Colors: Orange and Blue Stadium: Hamison Field at Scott Stadium (61,500) Surface: Prescription Athletic Turf Conference: Atlantic Coast/Coastal Division President: John T. Casteen III Athletic Director: Craig Littlepage

HISTORY

First year of Football: 1888
All-Time Record: 594-513-48
All-Time Bowl Record: 7-9
Years in Postseason Play: 16
Last Postseason Appearance:
2005 Music City Bowl
Result: Defeated Minnesota, 34-31

SPORTS INFORMATION

Football SID: Michael Colley
Office: (434) 982-5500
Home: (434) 975-5477
E-mail: mcc7k@virginia.edu
Football Assistant: Cathy Bongiovi
Home: (434) 825-6711
E-mail: cab5er@virginia.edu
Fax: (434) 982-5525
Press Box Phone: (434) 296-5910
SID Mailing Address: PO Box 400853
Charlottesville, VA 22904-4853
Website Address: www.virginiasports.com

COACHING STAFF

Head Coach: Al Groh
(Virginia, '67)
Career Record: 63-76 (11)
At School: 37-26 (5)
Football Office Phone: (434) 982-5900
Best Time to Reach Coach: Contact SID
Weekly Press Conference:
Tuesdays, 12:15 p.m.
Assistant Coaches: Levem Belin, DAC/
DL; Steve Bernstein, AHC/DB; Dave
Borbely, RGC/OL; Bob Diaco, ST/LB;
John Garrett, AHC/WR; Mike Groh, OC/
RC/OB; Mike London, DC/DL; Anthony
Poindexter, AST/RB; Bob Price, ARC/TE;
Rich Yahner, GA; Kase Luzar, GA

TEAM INFORMATION

2005 Record: 7-5
2005 Conference Record: 3-5 (5th, Coastal)
2005 Final Rankings: N/A
Basic Offense: Multiple
Basic Defense: Multiple
Lettermen Returning/Lost: 32/17
Starters Returners/Lost. 13/10

SERIES HISTORY

Series Record: Maryland leads, 40-28-2 Series at Maryland: Maryland leads, 20-11-2 Series at Virginia: Maryland leads, 20-16-0 First Meeting: 1919, Maryland 13-0 Last Terrapin Win at Maryland: 2005 (45-33) Last Terrapin Win at Virginia: 1990 (35-30) Last Cavalier Win at Maryland: 1999 (34-30) Last Cavalier Win at Maryland: 2004 (16-0) Current Series Streak: Maryland has won on Maryland's Largest Margin of Victory: 43 (55-12, 1959)

Virginia's Largest Margin of Victory: 45 (45-0, 1997)

2006 SCHEDULE

Sept. 2	at Pittsburgh
Sept. 9	Wyoming
Sept. 16	Western Michigan
Sept. 21	at Georgia Tech
Sept. 30	at Duke
Oct.7	at East Carolina
Oct. 14	Maryland
Oct. 14 Oct. 19	Maryland North Carolina
Oct. 19	North Carolina
Oct. 19 Oct. 28	North Carolina NC State
Oct. 19 Oct. 28 Nov. 4	North Carolina NC State at Florida State

Sept. 3	Western Michigan	W	31-1
Sept. 17	at Syracuse	W	27-2
Sept. 24	Duke	W	38-
Oct. 1	at Maryland	L	45-3
Oct. 8	at Boston College	L	17-2
Oct. 15	Florida State	W	26-2
Oct. 22	at North Carolina	L	5
Nov. 5	Temple	W	51-
Nov. 12	Georgia Tech	W	27-1
Nov. 19	Virginia Tech	L	14-5
Nov. 26	at Miami	L	17-2
Music City B	owl		
Dec. 30	Minnesota	W	34-3



NC STATE NOLFPACK

Ictober 21, 2006

yrd Stadium · College Park, Md.

ENERAL

cation: Raleigh, N.C. 27695
unded: 1887
rollment: 29,957
:kname: Wolfpack
lors: Red and White
adium: Carter-Finley Stadium (57,082)
rface: Natural Grass
nference: Atlantic Coast/Atlantic Division
ancellor: Dr. James L. Oblinger
nletic Director: Lee Fowler

ISTORY

st year of Football: 1892 -Time Record: 515-497-55 -Time Bowl Record. 12-10-1 ars in Postseason Play: 24 st Postseason Appearance: 2005 Meineke Car Care Bowl sult: Defeated South Florida, 14-0

PORTS INFORMATION

otball SID: Annabelle Vaughan
Office: (919) 515-2102
Home: (919) 858-9763
E-mail: Annabelle_vaughan@ncsu.edu
otball Assistant: Pat Norris
Office: (919) 515-1180
Home: (919) 795-4095
E-mail: pat_noms@ncsu.edu
x: (919) 515-2898
ess Box Phone: (919) 515-3393
D Mailing Address: P.O. Box 8502
Raleigh, NC 27695-8501
ebsite Address: www.gopack.com

OACHING STAFF

ad Coach: Chuck Amato
(NC State, '69)
reer Record: 46-28 (6)
School: Same
otball Office Phone: (919) 515-2114
est Time to Reach Coach: Contact SID
eekly Press Conference:
Mondays, 2:00 p.m.
sistant Coaches: Curt Cignetti, TE/RC;
Dwayne Dixon, WR; Steve Dunlap, DC/LB;
Rick Kravitz, S/ST; Pat Meyer, OL; Dick
Portee, RB; Todd Stroud, AHC/DL; Marc
Trestman, OC/QB; Greg Williams, CB

TEAM INFORMATION

2005 Record: 7-5
2005 Conference Record: 3-5 (4th, Atlantic)
2005 Final Rankings: N/A
Basic Offense: Multiple
Basic Defense: 4-3
Lettermen Returning/Lost: 29/24
Starters Returning/Lost: 13/11

SERIES HISTORY

Series Record: NC State leads, 30-28-4 Series at Maryland: Maryland leads, 14-12-2 Series at NC State: NC State leads, 17-13-1 First Meeting: 1909, NC State, 33-0 Last Terrapin Win at Maryland: 2000 (35-28) Last Terrapin Win at NC State: 2003 (26-24) Last Wolfpack Win at Maryland: 2004 (13-3) Last Wolfpack Win at NC State: 2004 (20-14) Current Series Streak: NC State has won two Maryland's Largest Margin of Victory: 53 (53-0, 1951)

NC State's Largest Margin of Victory: 35 (48-13, 1957)

2006 SCHEDULE

Sept. 2	Appalachian State
Sept. 9	Akron
Sept. 16	at Southem Mississippi
Sept. 23	Boston College
Oct. 5	Florida State
Oct. 14	Wake Forest
Oct. 21	at Maryland
Oct. 28	at Virginia
Nov. 4	Georgia Tech
Nov. 11	at Clemson
Nov. 18	at North Carolina
Nov. 25	East Carolina

2005 RESULTS

2003	NEGULIG		
Sept. 4	Virginia Tech	L	16-20
Sept. 17	Eastern Kentucky	W	54-10
Sept. 24	North Carolina	L	24-31
Oct. 6	at Georgia Tech	W	17-14
Oct. 13	Clemson	L	10-31
Oct. 22	at Wake Forest	L	19-27
Oct. 29	Southern Mississip	piW	21-17
Nov. 5	at Florida State	W	20-15
Nov. 12	at Boston College	L	10-30
Nov. 19	Middle Tennessee	W	24-3
Nov. 26	Maryland	W	20-14
Meineke Ca	r Care Bowl		
Dec. 31	USF	W	14-0

GAME 8

FLORIDA STATE SEMINOLES

October 28, 2006

Byrd Stadium · College Park, Md.

GENERAL INFORMATION

Location: Tallahassee, Fla 32306 Founded: 1851 Enrollment: 38,886 Symbol: Seminoles Colors: Garnet and Gold Stadium: Bobby Bowden Field at Doak S. Campbell Stadium (82,300)

Surface: Natural Grass Conference: Atlantic Coast/Atlantic Division President: Dr. T.K. Wetherell Athletic Director: Dave Hart, Jr.

HISTORY

First year of Football: 1947 All-Time Record: 426-205-17 All-Time Bowl Record: 19-13-2 Years in Postseason Play: 34 Last Postseason Appearance: 2006 Orange Bowl Result: Defeated by Penn State, 23-26

SPORTS INFORMATION

 Assoc. AD: Rob Wilson

 Office:
 (850) 644-1403

 Home:
 (850) 894-5801

 E-mail:
 rlwilson@mailer.fsu.edu

 Football
 Signa

 Office:
 (850) 644-0615

 E-mail:
 purnto@mailer.fsu.edu

 Football
 Signa

 Press
 Box Phone:

 SID
 Mailing

 Address:
 FSU

 Atheltics,
 Sports

 Sports
 Information, University Center

 D, Room
 103, Tallahassee, FL 32306

 Website
 Address:

COACHING STAFF

- Head Coach: Bobby Bowden (Howard, '53) Career Record: 359-107-4 (40) At School: 286-79-4 (30) Football Office Phone: (850) 644-1465 Best Time to Reach Coach: Contact SID Weekly Press Conference: Sundays, times TBA Assistant Coaches: Mickey Andrews,
- AHC/DC; Jeff Bowden, OC/WR; Mark McHale, OL; Billy Sexton, AHC/RB, Kevin Steele, EHC/LB; Jody Allen, DE; Daryl Dickey, QB, Odell Haggins, DT; John Lilly, TE/RC; James Colzie, GA/D;

TEAM INFORMATION

2005 Record: 8-5 2005 Conference Record: 5-3 (1st, Atlantic) 2005 Final Rankings: 23/23 Basic Offense: Pro Set Basic Defense: 4-3 Multiple Lettermen Returning/Lost: 46/26 Starters Returning/Lost: 10/14

SERIES HISTORY

Series Record: Florida State leads, 15-1-0 Series at Maryland: Florida State leads, 6-1-0 Series at Florida State: Florida State leads, 8-0-0 First Meeting: 1966, Florida State, 45-24 Last Terrapin Win at Maryland: 2004 (20-17) Last Terrapin Win at Florida State: N/A Last Seminole Win at Florida State: N/A State: 2005 (35-27) Current Series Streak: Florida State has won one Maryland's Largest Margin of Victory: 3 (20-17, 2004) Florida State's Largest Margin of

2000	JUNEVULE	
Sept. 4	at Miami	
Sept. 9	Troy	
Sept. 16	Clemson	
Sept. 23	Rice	
Oct. 5	at NC State	
Oct. 14	at Duke	
Oct. 21	Boston College	
Oct. 28	at Maryland	
Nov. 4	Virginia	
Nov. 11	Wake Forest	
Nov. 18	Westem Michigan	
Nov 25	Florida	

2005 RESULTS

Sept. 5	Miami	W	10-7
Sept. 10	The Citadel	W	62-10
Sept. 17	at Boston College	W	28-17
Oct. 1	Syracuse	W	38-14
Oct. 8	Wake Forest	W	41-24
Oct. 15	at Virginia	L	21-26
Oct. 22	at Duke	W	55-24
Oct. 29	Maryland	W	35-27
Nov. 5	NC State	L	15-20
Nov. 12	at Clemson	L	14-35
Nov. 26	at Florida	L	7-34
Dec. 3	Virginia Tech	W	27-22
Orange Bo	wl		
Jan. 3	Penn State	L	23-26

2006 MARYLAND FOC



CLEMSON TIGERS

November 4, 2006 Clemson Memorial Stadium · Clemson, S.C.

GENERAL INFORMATION

Founded: 1889 Enrollment: 17,181 Nickname: Tigers Colors: Burnt Orange and Northwest Purple Stadium: Clemson Memorial Stadium (Death Valley) Surface: Natural Grass Conference: Atlantic Coast/Atlantic Division President: James F. Barker Athletic Director: Dr. Terry Don Phillips

HISTORY

First year of Football: 1896 All-Time Record: 608-417-5 All-Time Bowl Record: 15-13 Years in Postseason Play: 28 Last Postseason Appearance: 2005 Champs Sports Bowl Result: Defeated Colorado, 19-10

SPORTS INFORMATION

COACHING STAFF

Head Coach: Tommy Bowden
(West Virginia, '77)
Career Record: 70-37 (9)
At School: 52-33 (7)
Football Office Phone: (864) 656-2796
Best Time to Reach Coach: Contact SID
Weekly Press Conference:
Tuesdays, 11:00 a.m.
Assistant Coaches: Brad Scott, AHC/OL;
Vic Koenning, DC/DB; Rob Spence,
OC/OB; David Blackwell, RC/IL; Burton
Burns, RB; Bily Napier, TE; Chns Rumph,
DL; Dabo Swinney, WR; Ron West, OL

TEAM INFORMATION

2005 Record: 8-4 2005 Conference Record: 4-4 (3rd, Atlantic) 2005 Final Rankings: 21/21 Basic Offense: Multiple Basic Defense: Multiple Lettermen Returning/Lost: 47/20 Starters Returning/Lost: 15/7

SERIES HISTORY

Series Record: Clemson leads, 29-23-2 Series at Maryland: Clemson leads, 12-11-1 Series at Clemson: Clemson leads, 16-11-1 First Meeting: 1952, Maryland, 28-0 Last Terrapin Win at Maryland: 2003 (21-7) Last Terrapin Win at Clemson: 2002 (30-12) Last Tiger Win at Clemson: 2004 (10-7) Current Series Streak: Clemson has won two Maryland's Largest Margin of Victory: 41 (41-0, 1974) Clemson's Largest Margin of Victory: 33 (40-7, 1991)

2006 SCHEDULE

Sept. 2	Florida Atlantic
Sept. 9	at Boston College
Sept. 16	at Florida State
Sept. 23	North Carolina
Sept. 30	Louisiana Tech
Oct. 7	at Wake Forest
Oct. 12	Temple 1
Oct. 21	Georgia Tech
Oct. 26	at Virginia Tech
Nov. 4	Maryland
Nov. 11	NC State
Nov. 25	South Carolina
1-Charlotte	N.C.

2005 RESULTS

Sept. 3	Texas A&M	W	25-24
Sept. 10	at Maryland	W	28-24
Sept. 17	Miami	L	30-36
Sept. 24	Boston College	L	13-16
Oct. 1	at Wake Forest	L	27-31
Oct. 13	at NC State	W	31-10
Oct. 22	Temple	W	37-7
Oct. 29	at Georgia Tech	L	9-10
Nov. 5	Duke	W	49-20
Nov. 12	Florida State	W	35-14
Nov. 19	South Carolina	W	13-9
Champs S	ports Bowl		
Dec. 27	Colorado	W	19-10



MIAMI HURRICANES

November 11, 2006 Byrd Stadium · College Park, Md.

GENERAL INFORMATION

Location: Coral Gables, Fla. 33146
Founded: 1926
Enrollment: 15,250
Nickname: Hurricanes
Colors: Orange, Green and White
Stadium: Orange Bowl (72,319)
Surface: Prescription Athletic Turf
Conference: Atlantic Coast/Coastal Division
President: Dr. Donna E. Shalala
Athletic Director: Paul Dee

HISTORY

First year of Football: 1926 All-Time Record: 533-291-19 All-Time Bowl Record: 18-14 Years in Postseason Play: 32 Last Postseason Appearance: 2005 Peach Bowl Result: Lost to Louisiana State, 40-3

SPORTS INFORMATION

Football SID: Rick Korch
Office: (305) 284-3249
E-mail: rkorch@miami.edu
Football Assistant: Evan Koch
Office: (305) 284-3241
E-mail: fekoch@miami.edu
Fax: (305) 284-2807
Press Box Phone: (305) 643-6864
SID Mailing Address: 5821 San Amaro
Drive Coral Gables, FL 33146
Website Address: www.humcanesports.com

COACHING STAFF

Head Coach: Larry Coker
(Northeastern State, '70)
Career Record: 53-9 (5)
At School: Same
Football Office Phone: Contact
SID, (305) 284-3249
Best Time to Reach Coach:
Tuesdays, 11:00 a.m.
Weekly Press Conference:
Tuesdays, 11:30 a.m.
Assistant Coaches: Rich Olson, OC; Randy
Shannon, DC; Todd Berry, OB; Mario
Cristobal, OL; Clint Hurtt, ADL; Marques
Mosely, WR; John Palmero, DL; Joe
Pannunzio, TE/ST; Tim Walton, DB

TEAM INFORMATION

2005 Record: 9-3 2005 Conference Record: 6-2 (2nd, Coastal) 2005 Final Rankings: 17 AP/18 USA Today Basic Offense: Pro Set Basic Defense: Multiple Lettermen Returning/Lost: 57/22 Starters Returning/Lost: 11/11

SERIES HISTORY

Series Record: Series Tied, 7-7 Series at Maryland: Maryland leads, 1-0 Series at Miami: Series Tied, 6-6 First Meeting: 1948, Maryland, 27-13 Last Terrapin Win at Maryland: 1982 (18-17) Last Terrapin Win at Miami: 1984 (42-40) Last Hurricane Win at Maryland: N/A Last Hurricane Win at Miami: 1987 (46-16) Current Series Streak: Miami has won two Maryland's Largest Margin of Victory: 30 (30-0, 1953) Miami's Largest Margin of

Victory: 30 (46-16, 1987)

2006 SCHEDULE

Sept. 4	Florida State
Sept. 9	Florida A&M
Sept. 16	at Louisville
Sept. 30	Houston
Oct. 7	North Carolina
Oct. 14	Florida International
Oct. 21	at Duke
Oct. 28	at Georgia Tech
Nov. 4	Virginia Tech
Nov. 11	at Maryland
Nov 18	at Virginia
Nov. 23	Boston College

Sept. 5	at Florida State	L	7-1
Sept. 17	at Clemson	W	36-3
Sept. 24	Colorado	W	23-
Oct. 1	South Florida	W	27-
Oct. 8	Duke	W	52-
Oct. 15	at Temple	W	34-
Oct. 29	North Carolina	W	34-1
Nov. 5	at Virginia Tech	W	27-
Nov. 12	at Wake Forest	W	47-1
Nov. 19	Georgia Tech	L	10-1
Nov. 26	Virginia	W	25-1
Peach Bowl			
Dec. 30	Louisiana State	L	3-4

PAME 11

BOSTON COLLEGE

lovember 18, 2006

lumni Stadium · Chestnut Hill, Mass.

ENERAL

cation: Chestnut Hill, Mass. 02467
unded: 1863
rollment: 14,500
ckname: Eagles
olors: Maroon and Gold
adium: Alumni Stadium (44,500)
Inface: Field Turf
onference: Atlantic Coast
esident: Rev. William P. Leahy, S.J.
hletic Director: Gene DeFilippo

ISTORY

rst year of Football: 1893 I-Time Record: 576-424-36 -Time Bowl Record: 11-6 vars in Postseason Play: 14 ist Postseason Appearance: 2005 MPC Computers Bowl ssult: Defeated Boise State, 27-21

PORTS INFORMATION

 Dotball SID: Chns Cameron

 Office: (617) 552-3004

 Home: (617) 553-0264

 E-mail: cameroch@bc.edu

 botball Assistant: Dick Kelley

 Office: (617) 552-3004

 Home: (617) 244-7087

 E-mail: kelleyn@bc.edu

 bx: (617) 552-4903

 ress Box Phone: (617) 552-4747

 D Mailing Address: 140 Commonwealth Ave.

 Conte Forum 321 Chestnut Hill, MA 02467

 ebsite Address: www.bceagles.com

OACHING STAFF

ead Coach: Tom O'Bnen
(Navy, '71)
areer Record: 66-42 (9)
School: Same
potball Office Phone: (617) 552-3010
est Time to Reach Coach: Contact SID
eekly Press Conference:
Sundays, 4:00 p.m.
ssistant Coaches: Dana Bible, OC/
QB/WR; Jim Bndge, TE; Dan Horton,
OL; Kevin Lempa, DB; Bill McGovern,
LB. Jerry Petercuskie, AHC; Frank
Spaziani, DC: Jason Swepson, RB:

Spaziani, DC; Jason Swepson, RB; Keith Willis, DL; Jay Civetti, GA

TEAM INFORMATION

2005 Record: 9-3 2005 Conference Record: 5-3 (T 1st, Atlantic) 2005 Final Rankings: 18 AP/ 17 USA Today Basic Offense: Pro-Style Basic Defense: 4-3 Lettermen Returning/Lost: 37/16 Starters Returning/Lost: 14/10

SERIES HISTORY

Series Record: Boston College leads, 2-1 Series at Maryland: Boston College leads, 2-0 Series at Boston College: N/A First Meeting: 1985 (Maryland, 31-13) Last Terrapin Win at Maryland: N/A Last Terrapin Win at Boston College: N/A Last Eagle Win at Maryland: 2005 (31-16) Last Eagle Win at Boston College: N/A Current Series Streak: Boston College has won two Maryland's Largest Margin of

Victory: 18 (31-13, 1985) Boston College's Largest Margin of Victory: 15 (31-16, 2005)

2006 SCHEDULE

Aug. 31	at Central Michigan
Sept. 9	Clemson
Sept. 16	BYU
Sept. 23	at NC State
Sept. 30	Maine
Oct. 12	Virginia Tech
Oct. 21	at Florida State
Oct. 28	Buffalo
Nov. 4	at Wake Forest
Nov. 11	Duke
Nov. 18	Maryland
Nov. 23	at Miami

2005 RESULTS

2003	HEOULIO		
Sept. 3	at BYU	W	20-3
Sept. 10	Army	W	44-7
Sept. 17	Florida State	L	17-28
Sept. 24	at Clemson	W	16-13
Oct. 1	Ball State	W	38-0
Oct. 8	Virginia	W	28-17
Oct. 15	Wake Forest	W	35-30
Oct. 27	at Virginia Tech	L	10-30
Nov. 5	at North Carolina	Ĺ	14-16
Nov. 12	NC State	W	30-10
Nov. 19	at Maryland	W	31-16
MPC Computers Bowl			
Dec. 28	Boise State	W	27-21

GAME 12

WAKE FOREST DEMON DEACONS

November 25, 2006

Byrd Stadium · College Park, Md.

GENERAL INFORMATION

Location: Winston-Salem, N C. 27109 Founded: 1834 Enrollment: 4,037 Nickname: Demon Deacons Colors: Old Gold and Black Stadium: Groves Stadium (31,500) Surface: Natural Grass Conference: Atlantic Coast/Atlantic Division President: Dr. Nathan O. Hatch Athletic Director: Ron Wellman

HISTORY

First year of Football: 1888 All-Time Record: 378-574-33 All-Time Bowl Record: 4-2 Years in Postseason Play: 6 Last Postseason Appearance: 2002 Seattle Bowl Result: Defeated Oregon, 38-17

SPORTS INFORMATION

Football SID: Mike Vest Office: (336) 758-5640 Home: (336) 575-7161 E-mail: vestma@wfu.edu Football Assistant: Lisa Hunter E-mail: hunterlr@wfu.edu Fax: (336) 758-5140 Press Box Phone: (336) 896-9158 SID Mailing Address: PO Box 7426 Wake Forest University, Winston-Salem, N.C. 27109 Website Address: www.WakeForestSports.com

COACHING STAFF

Head Coach: Jim Grobe (Virginia, '75) Career Record: 59-65-1 (11) At School: 26-32 (5) Football Office Phone: (336) 758-5633 Best Time to Reach Coach: Contact SID Weekly Press Conference: Tuesdays, 11:00 am Assistant Coaches: Dean Hood, DC/DB, Steed Lobotzke, OC/OL: Tim Billings, OR, Tom Elrod, FB/TE; Keith Henry, DE; Brad Lambert, LB; Billy Mitchell, AHC/RB/K, Ray McCartney, DL/RC; Jeff Mullen, QB

TEAM INFORMATION

2005 Record: 4-7 2005 Conference Record: 3-5 (T4th, Atlantic) 2005 Final Rankings: N/A Basic Offense: Multiple Basic Defense: 4-3 Lettermen Returning/Lost: 48/10 Starters Returning/Lost: 19/5

SERIES HISTORY

Series Record: 39-13-1 Series at Maryland: Maryland leads, 20-7 Series at Wake Forest: Maryland leads, 20-6-1 First Meeting: 1917, Maryland, 29-13 Last Terrapin Win at Maryland: 2004 (13-7) Last Terrapin Win at Wake Forest: 2005 (22-12) Last Demon Deacon Win at Maryland: 1998 (20-10) Last Demon Deacon Win at Wake Forest: 1997 (35-17) Current Series Streak: Maryland has won seven Maryland's Largest Margin of Victory: 52 (52-0, 1996) Wake Forest's Largest Margin of

Vake Forest's Largest Margin of Victory: 39 (39-0, 1944)

2006 SCHEDULE

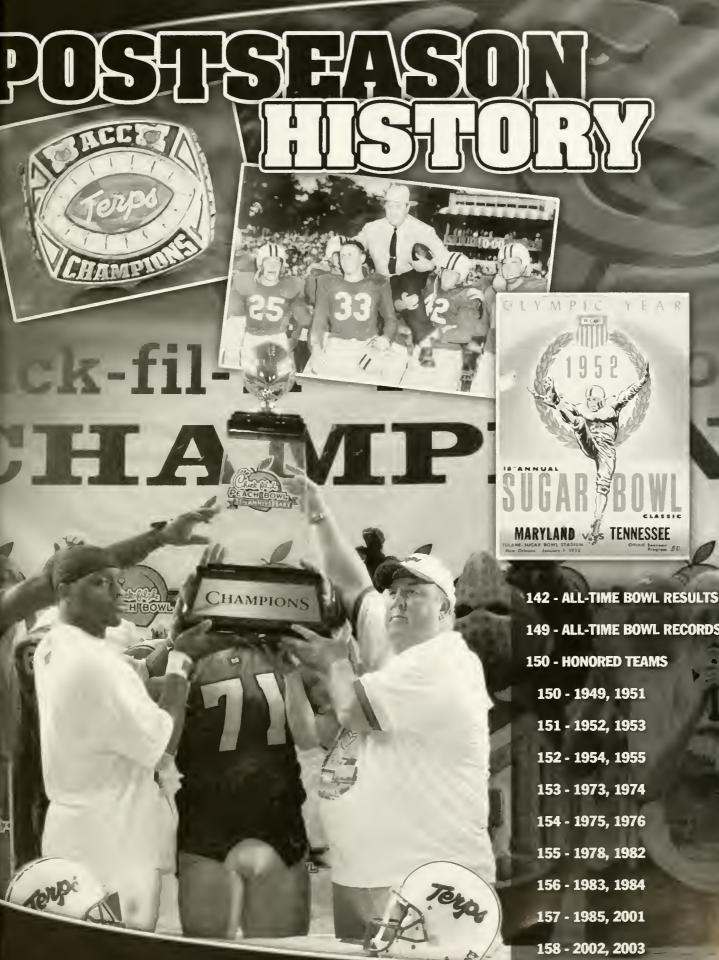
Nov. 25	at Maryland	
Nov. 18	Virginia Tech	
Nov. 11	at Florida State	
Nov. 4	Boston College	
Oct. 28	at North Carolina	
Oct. 14	at NC State	
Oct. 7	Clemson	_
Sept. 30	Liberty	_
Sept. 23	at Ole Miss	_
Sept. 16	at Connecticut	_
Sept. 9	Duke	
Sept. 2	Syracuse	


Vanderbilt	L	20-24
at Nebraska	1	3-31
East Carolina	W	44-34
Maryland	L	12-22
Clemson	W	31-27
at Flonda State	L	24-41
at Boston College	L	30-35
NC State	W	27-19
at Duke	W	44-6
at Georgia Tech	L	17-30
Miami	L	17-47
	at Nebraska East Carolina Maryland Clemson at Flonda State at Boston College NC State at Duke at Georgia Tech	at Nebraska L East Carolina W Maryland L Clemson W at Flonda State L at Boston College L NC State W at Duke W at Georgra Tech L

COMPOSITE SCHEDULE

				·									
	Terps	Wé	M	₩		GI	\mathbf{X}	ED			U	R	WF
SEPT. 2	WILLIAM & MARY	at Maryland	FLORIDA INT'L (Aug. 31)	MARSHALL	at Middle Tennessee (Aug. 31)	NOTRE DAME	at Pittsburgh	APPALACHIAN STATE	at Miami (Sept. 4)	FLORIDA ATLANTIC	FLORIDA STATE (Sept. 4)	at Central Michigan (Aug. 31)	SYRACUS
SEPT. 9	MIDDLE TENN.		at Maryland	EASTERN MICHIGAN	at South Florida	SAMFORD	WYOMING	AKRON	TROY	at Boston College	FLORIDA A&M	CLEMSON	DUKE
SEPT. 16	at West Virginia (Sept 14)	MAINE	TENN. TECH (Sept. 14)	MARYLAND (Sept. 14)	BOWLING GREEN	TROY	WESTERN MICHIGAN	at Southern Mississippi	CLEMSON	at Flonda State	at Louisville	BYU	at Connectic
SEPT. 23	FLORIDA INT'L	VMI	at Oklahoma	at East Carolina	at Maryland	VIRGINIA	at Georgia Tech	BOSTON COLLEGE	RICE	NORTH CAROLINA		at NC State	at Ole Miss
SEPT. 30		HOFSTRA	at North Texas		ARKANSAS STATE	at Virginia Tech	at Duke			LOUISIANA TECH	HOUSTON	MAINE	LIBERTY
ост. 7	at Georgia Tech	at UMass	LOUISVILLE (Oct. 6)	at Mississippi State	at North Texas	MARYLAND	at East Carolina	FLORIDA STATE (Oct. 5)	at NC State (Oct. 5)	at Wake Forest	NORTH CAROLINA		CLEMSO
ост. 14	at Vīrginia	at Liberty		SYRACUSE	at Miami		MARYLAND	WAKE FOREST	at Duke	TEMPLE (Oct. 12) Charlotte, N C.	FLORIDA INT'L	VIRGINIA TECH (Oct. 12)	at NC State
ост. 21	NC STATE		at Louisiana- Monroe	at Connecticut (Oct. 20)		at Clemson	NORTH CAROLINA (Oct. 19)	at Maryland	BOSTON COLLEGE	GEORGIA TECH	at Duke	at Florida State	
ост. 28	FLORIDA STATE	VILLANOVA	at Louisiana- Lafayette		at Alabama	MIAMI	NC STATE	at Virginia	at Maryland	at Virginia Tech (Oct. 26)	at Georgia Tech	BUFFALO	at North Carolina
NOV. 4	at Clemson	at Towson	FLORIDA ATLANTIC	at Louisville (Nov. 2)		at NC State	at Flonda State	GEORGIA TECH	VIRGINIA	MARYLAND	VIRGINIA TECH	at Wake Forest	BOSTO COLLEG
NOV. 11	MIAMI	at Delaware	at Arkansas State	CINCINNATI	LOUISIANA- MONROE	at North Carolina		at Clemson	WAKE FOREST	NC STATE	at Maryland	DUKE	at Flonda State
NOV. 18	at Boston College	RICHMOND	at South Carolina	at Pitt (Nov. 16)	LOUISIANA- LAFAYETTE	DUKE	MIAMI	at North Carolina	WESTERN MICHIGAN		at Virginia	MARYLAND	VIRGINI TECH
NOV. 25	WAKE FOREST		TROY	SOUTH FLORIDA	at Florida Atlantic	at Georgia	at Virginia Tech	EAST CAROLINA	FLORIDA	SOUTH CAROLINA	BOSTON COLLEGE (Nov. 23)	at Miami (Nov. 23)	at Marylan
DEC. 2				RUTGERS	TROY	· JEPPer · ACC		ACC CH CKSON		NSHIP ALLTEL			CRAMPIONES

M MARYLAND FOOTBALL





149 - ALL-TIME BOWL RECORDS 150 - HONORED TEAMS 150 - 1949, 1951 151 - 1952, 1953 152 - 1954, 1955 153 - 1973, 1974 154 - 1975, 1976 155 - 1978, 1982 156 - 1983, 1984 157 - 1985, 2001 158 - 2002, 2003

ALL-TIME BOWL RESULTS

Record in Bowls: 8-10-2

Jan. 1, 1948 • Gator Bowl Maryland 20, Georgia 20

Jan. 2, 1950 • Gator Bowl Maryland 20, Missouri 7

Jan. 2, 1952 • Sugar Bowl Maryland 28, Tennessee 13

Jan. 1, 1954 • Orange Bowl Oklahoma 7, Maryland 0

Jan. 2, 1956 • Orange Bowl Oklahoma 20, Maryland 6

Dec. 28, 1973 • Peach Bowl Georgia 17, Maryland 16

Dec. 16, 1974 • Liberty Bowl Tennessee 7, Maryland 3

Dec. 29, 1975 • Gator Bowl Maryland 13, Florida 0

Jan. 1, 1977 • Cotton Bowl Houston 30, Maryland 21

Dec. 22, 1977 • Hall of Fame Bowl Maryland 17, Minnesota 7

Dec. 23, 1978 • Sun Bowl Texas 42, Maryland 0

Dec. 20, 1980 • Tangerine Bowl Florida 35, Maryland 20

Dec. 25, 1982 • Aloha Bowl Washington 21, Maryland 20

Dec. 17, 1983 • Florida Citrus Bowl Tennessee 30, Maryland 23

Dec. 22, 1984 • Sun Bowl Maryland 28, Tennessee 27

Dec. 21, 1985 • Cherry Bowl Maryland 35, Syracuse 18

FOOTB

AND

Dec. 15, 1990 • Independence Bowl Maryland 34, Louisiana Tech 34


Jan. 2, 2002 • FedEx Orange Bowl Florida 56, Maryland 23

Dec. 31, 2002 • Chick-fil-A Peach Bowl Maryland 30, Tennessee 3

Jan. 1, 2004 • Toyota Gator Bowl Maryland 41, West Virginia 7

GATOR BOWL

GATOR BOWL JACKSONVILLE JAN. 1, 1948



MARYLAND 20 GEORGIA 20

In front of the first capacity crowd in Gator Bowl history, 16,666, Maryland's Lu Gambino was a one-man wrecking crew, rushing for 165 yards and scoring three touchdowns. Gambino's three scores propelled Maryland to a 20-7 lead, but Georgia reeled off 13 points in the fourth quarter to tie the game. The Bulldogs threatened to win the game in the closing seconds, but time ran out with Georgia on Maryland's four-yard line. Despite the tie, there was no question as to the game's most valuable player. Gambino won the Burkhalter Award, signifying the game's outstanding performer. Gambino was inducted into the Gator Bowl Hall of Fame in 1992.

	1st	2nd	3rd	4th		F
Maryland	0	7	13	0	-	20
Georgia	0	0	7	13	_	20
2-UM - Gambino 3	5-yard ru	in (McHi	ugh kick)		
3-UG - Rauch 1-ya	rd run (C	Geri kick)				
3-UM - Gambino 1	-yard rur	i (kick fa	iled)			
3-UM - Gambino 2-	4-yard p	ass from	Baroni	(McHug	h kick)	
4-UG - Geri 4-yard	run (kicl	(failed)				
4-UG - Donaldson	9-yard p	ass from	Rauch	(Geri ki	ck)	
		UM		UG		
First Downs		16		19		
Rushing Yards		247		216		
Passing		127		190		
Comp-Att-Int		7-14-1		12-20-1		
		5-44		4-40		
Punts-Avg.						
Punts-Avg. Fumbles-Lost		0-0		2-1		

RUSHING-Maryland, Gambino 22-165, Idzik 2-32, Bonk 5-23, LaRue 4-24, Turyn 4-9, Brown 2-6, Tucker 2-3, Siebert 3-3, Roth 3-(-16). Georgia, Donaldson 10-69, Gen 7-56, Henderson 8-48, Reid 7-46, Nestorak 3-6, Bodine 3-2, Bradberry 1-2, Brunson 3-(-2), Rauch 3 (-10). PASSING-Maryland, Baroni 7-14-127. Georgia, Rauch 12-20-190. Att 16,666



Maryland celebrates its first bowl in 1948.

GATOR BOWL

GATOR BOWL JACKSONVILLE JAN. 2, 1950



MARYLAND 20 MISSOURI 7

Three times in the first half Missouri turned the ball over, a all three times Maryland scored a touchdown as the Terrapi defeated the Tigers, 20-7, to earn their first-ever postseas victory. The Terrapin running attack, led by Bob Shemonski a Ed Modzelewski, amassed 266 rushing yards, the second-mu by a Maryland bowl team. Maryland defensive back John Id. set up Maryland's first score with a 26-yard interception retu to the Tiger 11-yard line. Shemonski scored on a sweep the next play for the go-ahead touchdown. Shemonski scor again on a six-yard run late in the second quarter to put t Terps up 20-0.

	1st	2nd	3rd	4th		F
Maryland	7	13	0	0	_	20
Missouri	0	0	0	7	_	7
1-UM - Shemonsk	i 11-yard	run (Dea	n kick			
2-UM - Modzelews	ski 3-yaro	I run (kic	k failed)		
2-UM - Shemonsk	i 6-yard r	un (Dear	1 kick)			
4-MO - Klein 4-yar	d run (Gl	lorioso ki	ck)			
		UM		MO		
First Downs		11		13		
Rushing Yards		266		100		
Passing		16		167		
Comp-Att-Int		2-17-1		11-29-3		
Punts-Avg.		7-39.0		3-38.0		
Fumbles-Lost		1-1		5-5		
Penalties-Yards		63	_	10		



Bob "Shoo-Shoo" Shemonski goes for a TD vs Missouri.

SUGAR BOWL

ULANE-SUGAR OWL EW ORLEANS AN. 2, 1952



MARYLAND 28 ENNESSEE 13

what may have been perhaps the biggest win in Maryland oball history, the Terps upset No. 1-ranked and regular ason national champion Tennessee, 28-13, in the 1952 ugar Bowł. The Terps were led by running back Ed "Mighty o" Modzelewski (153 yards on 28 carries) and the brilliant ay of running back/defensive back Ed Fullerton who scored to touchdowns and threw for another. The Terps put the game it of reach in the third quarter with a 46-yard interception for a uchdown by Fullerton, giving the Terps a 28-6 lead. Maryland hished the season with an overall record of 10-0-0 and a No. national ranking.

	1st 2nd	3rd	4th		F
Maryland	7 14	7	0	_	28
lennessee	0 6	0	7	-	13
I-UM - Fullerton 2	-yard run (Decker	kick)			-
2-UM - Shemonsk	i 7-yard pass from	n Fuller	ton (De	cker kick)
2-UM - Scarbath 1	-yard run (Decker	r kick}			
2-UT - Rechichar	A word page from	Davian	kick fail	ed)	
- nechichal	4-yalo pass lioni i	raylie i	NUCK I OII		
3-UM - Fullerton 4	6-yard interceptio	n returr			
3-UM - Fullerton 4		n returr			
3-UM - Fullerton 4	6-yard interceptio	n returr			
3-UM - Fullerton 4 4-UT - Payne 2-ya	6-yard interceptio ird run (Rechichar	n returr	(Deck		
3-UM - Fullerton 4 4-UT - Payne 2-ya First Downs	6-yard interceptio and run (Rechichar UM	n returr	UT		
3-UM - Fullerton 4 4-UT - Payne 2-ya First Downs Rushing Yards	6-yard interceptio ard run (Rechichar UM 18	n returr	UT 12		
3-UM - Fullerton 4 4-UT - Payne 2-ya First Downs Rushing Yards Passing	6-yard interceptio and run (Rechichar UM 18 289	n returr	UT 12 81	er kick)	
3-UM - Fullerton 4	6-yard interceptio and run (Rechichar UM 18 289 63	n returr	UT 12 81 75	er kick)	
3-UM - Fullerton 4 4-UT - Payne 2-ya First Downs Rushing Yards Passing Comp-Att-Int Retum Yards	6-yard interceptio rd run (Rechichar 18 289 63 7-13-1	n returr	UT 12 81 75 9-19-4	er kick)	
3-UM - Fullerton 4 4-UT - Payne 2-ya First Downs Rushing Yards Passing Comp-Att-Int	6-yard interceptio rd run (Rechichar 18 289 63 7-13-1 29	n returr	UT 12 81 75 9-19-4 16	er kick)	

PASSING-Maryland, Modzelewski 26-135, teimessee, Payne 11-34 PASSING-Maryland, Scarbath 6-9-57, Tennessee, Payne 7-14-75, Att. 80,271

ORANGE BOWL MIAMI JAN. 1, 1954



OKLAHOMA 7 MARYLAND 0

This was the first game of the contract that pitted the Big Eight Conference champion against the Atlantic Coast Conference champion. The Terrapins took an undefeated season and the nation's No. 1 ranking into the game against an Oklahoma squad that used a powerful running attack to grind out a second quarter touchdown to propel the Sooners to a 7-0 win. Twice the Terps had first down opportunities with the ball inside the 10-yard line and failed to come away with any points. Despite the narrow loss, the Terrapins claimed the 1953 national championship.

ORANGE BOWL MIAMI JAN. 2, 1956



OKLAHOMA 20 MARYLAND 6

The third-ranked Terps came into the Orange Bowl riding a 15-game winning streak, only to have it snapped by an Oklahoma team that extended its winning streak to 30 games with its 20-6 win. The Terps, who led 6-0 at halftime, were stunned when the Sooners went into their famous "fast break offense" and reeled off two third quarter touchdowns to earn the national championship. Ed Vereb, who scored the Terps' lone touchdown, finished with 108 rushing yards. Maryland was hurt by five turnovers.

	1st	2nd	3rd	4th	_	F
Maryland	0	0	0	0	_	0
Oklahoma	0	7	0	0	-	7
2-OU - Griggs 25-	yard run i	Leake ki	ck)			
		UM		OU		
First Downs		13		10		
Rushing Yards		176		208		
Passing		36		22		
Comp-Att-Int		5-12-0		4-6-1		
Return Yards		25		7		
Punts-Avg.		5-29.0		7-31.3		
Fumbles-Lost		1-1		2-2		
Penalty Yards		15		45		

RUSHING-Maryland, Felton 10-51. Oklahoma, Gnggs 13-89. PASSING-Maryland, Boxold 3-9-42. Oklahoma, Calame 4-4-22. RECEIVING-Maryland, Nolan 2-31. Oklahoma, Burns 3-17. Att. 68, 178.

Box Sc	ore				
	1st	2nd	3rd	4th	F
Maryland	0	6	0	0 —	6
Oklahoma	0	0	14	6 —	20
2-UM - Vereb 15-ya	ard run (kick faile	d)		
3-OU - McDonald 4	-yard ru	n (Prices	s kick)		
3-OU - O'Neil 1-yar	d run (P	nces kic	k)		
4-OU - Dodd 82-ya	rd interc	eption re	etum (k	ick failed)	
		UM		OU	
First Downs		9		16	
Rushing Yards		187		202	
Passing		46		53	
Comp-Att-Int		3-10-3		4-10-1	
Punts-Avg.		7-40.0		8-34 0	
Fumbles-Lost		3-2		1-1	
Penalties-Yards		4-61		4-35	

RUSHING-Maryland, Vereb 8-108. Oklahoma, Hams 9-63. PASSING-Maryland, Belghtol 2-7-46. Oklahoma, Hams 3-5-34 RECEIVING-Maryland, Cooke 1-21. Oklahoma, Bums 2-28 Att. 75,561



aryland celebrates its 1951 undefeated season.



"Shoo-Shoo" Shemonski highstepping in the 1954 Orange Bowl.



Ed Vereb rushed for the Terps' only TD and 108 yards in the '56 Orange Bowl.



2006 MARYLAND

PEACH BOWL

FULTON COUNTY STADIUM ATLANTA DEC. 28, 1973



GEORGIA 17 MARYLAND 16

Maryland came away from its first bowl game in 18 years a bitterly disappointed team. The Terrapins dominated Georgia in all phases, but the game was tied 10-10 at the half thanks to a couple of big plays by the Bulldogs. In the third quarter, a costly Terp fumble led to Georgia's go-ahead touchdown. Seven times the Terrapins were inside the Georgia 20-yard line, coming away with only nine points. The Terps' lone touchdown came via Walter White's 68-yard touchdown reception.

	1st	2nd	3rd	4th		F
Maryland	0	10	0	6	_	16
Georgia	0	10	7	0	_	17
2-UG - Poulous 62-	yard pas	is from J	ohnson	(Leavitt	kick), 5:2	27
2-UM - White 68-ya	rd pass fi	rom Cart	er (Mike-	Mayer I	cick), 5:0-	4
2-UM - Mike-Mayer	r 36-yard	i field go	al, 1:31			-
2-UG - Leavitt 26-y	ard field	goal, 0:	06			
3-UG - Johnson 1-				24		
4-UM - Mike-Mayer						
4-UM - Mike-Mayer						
i om mage	20 jaio	nora go	ui, 1.00			
				- 110		
		UM		UG		
First Downs		UM 15		11		
First Downs Rushing Yards						
Rushing Yards		15		11		
-		15 219		11 170		
Rushing Yards Passing Comp-Att-Int		15 219 242		11 170 114		
Rushing Yards Passing		15 219 242 8-18-1		11 170 114 5-16-1		
Rushing Yards Passing Comp-Att-Int Return Yards		15 219 242 8-18-1 78		11 170 114 5-16-1 135		

RUSHING-Maryland, Carter 29-126, Georgia, King 16-57. PASSING-Maryland, Kinard 4-8-113. Georgia, Johnson 5-16-114. RECEIVING: Maryland, White 2-106. Georgia, Poulous 2-62. Att 80.271



Coach Jerry Claiborne (left) congratulates Georgia coach Vince Dooley after the Bulldogs' win.

LIBERTY BOWN MEMORIAL STADIUM MEMPHIS DEC. 16, 1974



TENNESSEE 7 MARYLAND 3

The Maryland defense, led by AlI-ACC defensive tackle Randy White, shut out Tennessee for nearly four quarters but lost the game when the Volunteers' quarterback, Randy Wallace, found Larry Seivers for an 11-yard touchdown pass with 2:08 to play. The Terps were punting from their own 13 when a bad snap from the center was recovered by the Volunteers on the Maryland seven-yard line. Maryland had a chance to win the game but an apparent 20-yard touchdown pass was ruled out of bounds.

2-UM - Mike-Mayer 28-yard field goal

4-UT - Seivers 11-yard pass from Wallace (Towsend kick)

	UM	UT	
First Downs	16	15	
Rushing Yards	108	173	_
Passing	158	65	
Comp-Att-Int	15-22-2	7-16-0	
Return Yards	76	65	
Punts-Avg.	6-41.0	7-39.0	
Fumbles-Lost	3-3	4-2	
Penalties-Yards	4-63	8-69	

RUSHING-Maryland, Carter 22-65. Tennessee, Gayle 17-106. PASSING-Maryland, Aveilini 15-22-158. Tennessee, Holloway 6-15-54. RECEIVING: Maryland, White 5-68. Tennessee, Seivers 4-38. Att: 51.284



Louis Carter rushed for 65 yards in the Terps' 1974 Liberty Bowl appearance.

HIDCHER COLOR

Kim Hoover hauls in the only TD of the Terps' win in the '7 Gator Bowl.

GATOR BOWL

GATOR BOWL JACKSONVILLE DEC. 29, 1975



MARYLAND 13 FLORIDA 0

The ACC champion Terrapins headed into the 1975 Gal Bowl as a seven-point underdog to the Florida Gato However, this did not deter the Terps, who were comi off their best season (8-2-1) in 20 years. Maryland shut o the Gators, 13-0, in front of a large pro-Florida crowd in steady downpour. The Maryland defense held the SEC total offense leader scoreless and intercepted two Floripasses which led to the first 10 Maryland points. This w the first Terp win over an SEC team since 1955.

	1st	2nd	3rd	4th	_	F
Maryland	7	3	0	3	_	1:
Florida	0	0	0	0	_	0
1-UM - Hoover 19-	yard pas	s from D	ick (So	chko kia	: <u>k)</u> 6:15	
2-UM - Sochko 20-	yard field	d goal 6:	49			
4-UM - Sochko 27-	vard field	d goal 11	1:41			
		UM		UF		
First Downs		UM 15		UF 14		
First Downs Rushing Yards						
		15		14		
Rushing Yards		15 209		14 182		
Rushing Yards Passing		15 209 82		14 182 28		
Rushing Yards Passing Comp-Att-Int		15 209 82 7-16-0		14 182 28 3-19-3		
Rushing Yards Passing Comp-Att-Int Return Yards		15 209 82 7-16-0 26		14 182 28 3-19-3 25		

RUSHING-Maryland, Atkins 20-127. Florida, DuBose 18-95. PASSING-Maryland, Dick 5-13-67. Florida, Fisher 2-12-33. RECEIVING: Maryland, Hoover 2-24. Florida, Lecount 1-25. Att: 64,012

MARYLAND FOOTBALL

COTTON BOWL

OTTON BOWL ALLAS AN. 1, 1977



HALL OF FAME SUN

BOWL LEGION FIELD BIRMINGHAM

DEC. 22, 1977



BOWL

SUN BOWL EL PASO DEC. 23, 1978



1978 Sun Bowl

ve to is' is,

NO P



2006 MARYLAND

IOUSTON 30MARYLAND 17MARYLAND 21MINNESOTA 7

After allowing an early Minnesota touchdown run, the Terps scored the next 17 points and shut out the Golden Gophers over the next three quarters to leave Birmingham with a 17-7 win. Offensively, the Terps looked to George Scott who rushed for 75 yards and two second-quarter touchdowns to put Maryland in the lead for good. The Maryland defense held the Gophers to only 69 yards of total offense in the second half.

TEXAS 42 MARYLAND 0

The Maryland Terrapins, appearing in their sixth consecutive bowl and looking for their second straight bowl win, ran into a very determined Texas Longhorn team. The Longhorns' running game amassed 220 yards and five touchdowns, while the Texas defense held Maryland to 248 yards of total offense. It was the first time in 95 games the Terps had been held scoreless, ending the third-longest streak in the nation.

	1st 2nd	3rd	4th		F
/laryland	0 7	7	7	-	21
louston	21 6	0	3	_	30
-UH - Thomas 11-	yard run (Coplin	kick) 6	27		
-UH - Blackwell 33	-yard run (Coplin	n kick) (3.13		
-UH - Blackwell 1-	yard run (Coplin	kick) 0:	51		
-UM - Manges 6-y	ard run (Loncar	kick) 9:3	36		
-UH - Bass 33-yan	d pass from Dav	is (kick	failed)	0:55	
-UM - Sievers 11-y	ard pass from M	anges (Sochko	kick) 1 4	1
-UM - Wilson 1-ya	rd run (Sochko k	(ick) 8.4	.6		
-UH - Coplin 28-ya	rd field goal 0:1	8			
	UM		UH		
First Downs	17		20		
Rushing Yards	120		320		
assing	179		108		
Comp-Att-Int	17-32-0		5-8-0		
Return Yards	13		5		
Punts-Avg	6-44.0		4-36.0		
			4-3		
umbles-Lost	1-1		4-0		

aryland entered the 1977 Cotton Bowl with a perfect 11-0

bord, but the hopes for a perfect season were dashed

ickly when Houston scored 21 first-quarter points en

ute to a 30-21 win. The Cougars rushed for a total of 320

rds in the game and 144 in the 21-point first quarter. The

rps cut the lead to 27-21 in the fourth guarter, but a 5:42

ve by the Cougars late in the quarter resulted in a field al, slamming the door on any Terp comeback hopes.

RUSHING-Maryland, Scott 11-47. Houston, Blackwell 22-149.
PASSING-Maryland, Manges 17-32-179. Houston, Davis 5-8-108.
RECEIVING: Maryland, Kinney 6-72. Houston, Foster 3-62.
wt. 58,500



Eric Sievers caught his first college TD on this play in the '77 Cotton Bowl.

	1st	2nd	3rd	4th		F
Maryland	3	14	0	0	-	17
Minnesota	7	0	0	0	-	7
1-MN - Barber 1-ya	ird run (F	Rogind k	ck) 9:0)2		
1-UM - Sochko 32-	yard field	d goal 5:	21			
2-UM - Scott 2-yan	d run (So	chko kic	k) 7:04	1		
2-UM - Scott 1-yan	t run (So	chko kic	k) 4.53	3		
		UM		MN		
First Downs		15		17		
Rushing Yards		120		113		
Passing		211		155		
Comp-Att-Int		12-23-1		13-26-0		
Return Yards		3		6		
		5-36.8		9-27.7		
Punts-Avg		3-2		3-2		
Fumbles-Lost		5-2				

RUSHING-Maryland, Scott 24-75 Minnesota, Kitzmann 24-76. PASSING-Maryland, Dick 12-20-211. Minnesota, Avery 12-23-130. RECEIVING, Maryland, White 8-126. Minnesota, Anhom 5-49. Att. 47,000



George Scott ran for two TDs and 75 yards in the Terps' '77 Hall of Fame Bowl win.

Box Sco	ore					
	1st	2nd	3rd	4th		F
Maryland	0	0	0	0	-	0
Texas	21	7	14	0	-	42
1-UT - L. Jones 7-ya 1-UT - J. Jones 1-ya 1-UT - L. Jones 29-ya 2-UT - McBaeth 2-ya 3-UT - J. Jones 14-y 3-UT - H. Jones 32-y	rd run (d pass ird run ard run	Enxlebe from Mcl (Enxlebe (Enxleb	n kick) 7 Baeth (E en kick) en kick)	7.15 indeben 12:55 2:42	kick) 4:37	
		UM		UT		
First Downs		20		18		
Rushing Yards		34		220		
Passing		214		45		
Comp-Att-Int		17-43-4		2-7-0		
Return Yards		0		20		
Punts-Avg		8-37		7-41		
Fumbles-Lost		2-1		3-1		
Penalties-Yards		5-35		7-42		

RUSHING-Maryland, Alkins 10-15, Texas, H. Jones 14-104 PASSING-Maryland, O'Hare 12-27-146. Texas, McBaeth 2-5-45. RECEIVING Maryland, Richards 4-52. Texas, L. Jones 2-45. Att. 33,122



Charles Johnson's mood tells the story after the Terps lost in the '78 Sun Bowl.

TANGERINE BOWL

TANGERINE BOWL ORLANDO DEC. 20, 1980

ALOHA BOWL

ALOHA STADIUM HONOLULU DEC. 25, 1982



FLORIDA 35 MARYLAND 20

Maryland's Charlie Wysocki rushed for 159 yards and a touchdown, but it was not enough to overcome the passing attack of the Gators' Wayne Peace, who threw for 271 yards and two touchdowns. Peace's favorite receiver, Cris Collinsworth, caught eight passes for 166 yards, including a 21-yard touchdown catch that led to Florida's 28-20 lead. Maryland's Dale Castro tied a Tangerine Bowl record and established a new Terrapin bowl record when he booted his fourth field goal in the third quarter.

WASHINGTON 21 MARYLAND 20

Maryland and Washington made sure the fans who went to the inaugural Aloha Bowl got their money's worth. The Huskies' touchdown with :06 left secured Washington's come-frombehind, 21-20 victory. The Terps had a chance to go up by nine points with 3:39 left to play, but Jess Atkinson's 32-yard field goal attempt fell short. The Terps had fallen behind 14-6 in the first half and Boomer Esiason completed 10 passes for 120 yards and a touchdown in the third quarter, sparking Maryland to a 20-14 lead early in the forth. CITRUS BOWL

FLORIDA CITRUS BOWL ORLANDO DEC. 17, 1983

Box Score

1-UM - Atkinson 18-yard field goal 4.01 1-UT - Taylor 12 pass from Cockrell (Reveiz kick) 1:04 2-UM - Atkinson 48-yard field goal 13:43 2-UM - Atkinson 31-yard field goal 12:01 2-UT - Reveiz 25-yard field goal 4:34 3-UM - Atkinson 22-yard field goal 10:47

3-UT - Henderson 19-yard run (Cockreil pass failed) 5:29 3-UM - Badanjek 3-yard run (Badanjek run) 4 14 4-UT - Jones 1-yard run (Reveiz kick) 14:01 4-UT - Jones 2-yard run (Reveiz kick) 11:58 4-UM - Atkinson 26-yard field goal 4:34

ŨM

95

253

18-28-1

0-0.0

3-1

6-32

RUSHING-Maryland, Joyner 17-58 Tennessee, Jones 29-154

RECEIVING Maryland, David 4-66. Tennessee, Duncan 6-59.

PASSING-Maryland, Reich 14-22-192. Tennessee, Cockrell 16-23-18

UT

201

185 16-23-1

26

1-470

1-1

1-5

Maryland Tennessee

First Downs Rushing Yards

Comp-Att-Int Return Yards

Punts-Avg

Att. 50,183

Fumbles-Lost

Penalties-Yards

Passing



TENNESSEE 30 MARYLAND 23

Tennessee scored two touchdowns in the fourth quarter overcome a 20-16 deficit and defeat the Terps, 30-23, in 1983 Citrus Bowl. Maryland took a four-point lead into the fou quarter, thanks to outstanding play from reserve quarterb: Frank Reich. Reich entered the game in the second qua when starter Boomer Esiason suffered a shoulder inju Reich's one mistake of the day, an interception early in fourth quarter, set the Vols on Maryland's 14-yard line whed to a Tennessee touchdown run that was the difference.

	1st	2nd	3rd	4th		F
Maryland	3	6	11	0	-	20
Florida	00	_14	14	7	-	35
1-UM - Castro 34-ya	ird field	goal 4:5	50			
2-UF - Collinsworth 2	24-yard	pass fro	m Peac	e (Clark I	kick) 14:04	
2-UM - Castro 27-ya	rd field	goal 4:3	37			
2-UM - Castro 26-ya	rd field	goal 4 2	28		-	
2-UF - Jones 2-yard	run (C	lark kick) 1:46			
3-UM - Wysocki 2-ya	ard run	(Tice ru	n) 14 48	1		
3-UM - Castro 42-ya	rd field	goal 10	:00			
3-UF - Peace 1-yard	I run (C	lark kick) 4 43			
3-UF - Collinsworth	21-yard	pass fr	om Pea	ce (Clark	(kick) 3.29)
4-UF - Brown 2-yard	I run (C	lark kick) 9:31			
		UM		UF		
First Downs		19		16		
Rushing Yards		181		108		
Passing		155		271		
Comp-Att-Int		12-26-3		20-34-1		
Return Yards		14		54		
Punts-Avg.		4-39.0		6-340		
Fumbles-Lost		4-2		1-0		
Penalties-Yards		6-44		11-108		
RUSHING-Maryland	, Wyso		59 Flori		vn 16-71.	
PASSING-Maryland,	Tice 1	1-23-129	. Florid	a, Peace	20-24-27	1.

PASSING-Maryland, Tice 11-23-129. Flonda, Peace 20-24-271. RECEIVING. Maryland, Havener 4-83. Flonda, Collinsworth 8-166. Att: 52.541



6 MARYLAND FOOTBALL

Charlie Wysocki ran for 159 yards in the '80 Tangerine Bowl.

Box Se	core	•				
	1st	2nd	3rd	4th		F
Maryland	0	6	6	8	-	20
Washington	7	7	0	7	_	21
1-UW - Allen 27- 2-UM - D'Addio 1						
				4	-	2
2-UW - Allen 71-						
3-UM - Tice 36-	yard pass	from Es	iason (o	convers	ion faile	d) 12:18
4-UM - Nash 2-y	ard run (T	ice pass	from Es	siason)	10:44	
4-UW - Allen 11-	vard pass	from Co	wan (Ne	elson ki	ck) 0:06	

	UM	UW	
First Downs	17	20	
Rushing Yards	68	63	
Passing	251	369	
Comp-Att-Int	19-32-1	35-55-0	
Return Yards	45	43	
Punts-Avg.	7-38.0	5-45.0	
Fumbles-Lost	2-1	4-4	
Penalties-Yards	8-55	7-50	

RUSHING-Maryland, Nash 11-41. Washington, Robinson 16-50. PASSING-Maryland, Esiason 19-32-251. Washington, Cowan 33-55-369.

RECEIVING: Maryland, Tice 6-85. Washington, Skansi 10-81. Att: 30,055



Dave D'Addio rushes past Washington in the Aloha Bowl.

Bobby Ross (far left) and Boomer Esiason (second from left) visit Goofy at the Magic Kingdom.

146 • POSTSEASON HISTORY

27 SP

;UN **SOWL**

Terry

IN BOWL PASO :C. 22, 1984



1ARYLAND 28 ENNESSEE 27

Maryland Terrapins were truly the comeback team of 1984. yland trailed Tennessee 21-0 at halftime and erupted for hrrapin bowl record 22 points in the third quarter. Frank :h's third-quarter touchdown pass to Ferrell Edmunds put Terps up 22-21, but the ensuing kickoff was returned for uchdown by the Volunteers to give them a 27-22 lead. n with 8:03 left to play, the Terps' offense pounded out a i drive that was capped by a one-yard scoring run by Rick anjek for the game-winning touchdown.

	ore	2nd	3rd	4th		F
rvland	0	0	22	6	_	28
inessee	10	11	6	0	_	27
IT - Jones 2-ya	rd run (Re	- eveiz kic	k) 6·34			
T - Reveiz 24-						
T - Reveiz 52-	yard field	goal 5.1	3			
T - McGee 6-y	ard pass i	from Ro	binson			
(McGee pas	s from Ro	binson)	0:37			
M - Neal 57-ya	ard run (pa	ass faile	d) 10:35	5		
M - Atkinson 2	3-yard fiel	ld goal 6	:32			
M - Badanjek	1-yard run	(run fai	led) 3:4	7		
M - Edmunds 4						7
T - Penuska 1) 0:10	
M - Badanjek	1-yard run		ailed) 2			
		UM		UT		
st Downs		22		13		
shing Yards		229		148		
		201		132		
mp-Att-Int		17-28-1		15-24-0)	
ssing mp-Att-Int tum Yards		80		194)	
mp-Att-Int tum Yards hts-Avg		80 4-39 0		194 5-42 4)	
mp-Att-Int turn Yards hts-Avg nbles-Lost		80 4-39 0 2-2		194 5-42 4 2-2)	
mp-Att-Int tum Yards hts-Avg mbles-Lost halbes-Yards		80 4-39 0 2-2 8-63	-	194 5-42 4 2-2 6-49		
mp-Att-Int tum Yards hts-Avg mbles-Lost halbes-Yards SHING-Maryla	nd, Neai 1	80 4-39 0 2-2 8-63 12-107.		194 5-42 4 2-2 6-49 see, Jon	les 14-80	
mp-Att-Int tum Yards hts-Avg mbles-Lost halbes-Yards	nd, Neal 1 nd, Reich	80 4-39 0 2-2 8-63 12-107. 17-28-2	01. Ten	194 5-42 4 2-2 6-49 see, Jon n., Robi	ies 14-8(nson 15-	-24-132



After rallying from a 21-0 halftime deficit, the Terps carried coach Bobby Ross off the field after winning the '84 Sun Bowl.

CHERRY BOWL

PONTIAC SILVERDOME

Box Score

Syracuse Maryland

First Downs

Passing

Rushing Yards

Comp-Att-Int

Return Yards

Fumbles-Lost

Penalties-Yards

Punts-Avg.

18-30-204

Att: 51,858

PONTIAC, MICH. DEC. 21, 1985



MARYLAND 35 SYRACUSE 18

1st 2nd

6 22

1-SU - McAulay 26-yard field goal 10:27 1-UM - Gelbaugh 4-yard run (kick failed) 6:36 2-SU - Drummond 10-yard run (McAulay kick) 12:53 2-UM - Knight 3-yard pass from Gelbaugh (Badanjek run) 8.50 2-UM - Tye 8-yard fumble return (Plocki kick) 3:41 2-UM - Blount 20-yard run (Plocki kick) 1.43

3rd 4th

3-UM - Abdur-Ra'oof 6-yard pass from Gelbaugh (Plocki kick) 11:27 3-SU - McPherson 17-yard run (Schwedes from McPherson) 2:51 UM

22

244

223

14-20-1

99

3-38.7

0-0

5-54

RUSHING-Maryland, Blount 24-135. Syracuse, McPherson 21-111 PASSING-Maryland, Gelbaugh 14-20-223. Syracuse, McPherson

RECEIVING: Maryland, Abdur-Ra'oof 5-86. Syracuse, Slano 4-69

SU

28

241

204 18-30-3

135

1-52.0

3-2

3-26

Quarterback Stan Gelbaugh completed 14 passes for 223 yards, threw two TDs and rushed for another as Maryland defeated Syracuse 35-18. The Terrapins, who trailed 3-0 early in the first quarter, took their first lead thanks to Gelbaugh's four-yard touchdown run. Trailing 10-6 in the second quarter, Gelbaugh hit tight end Chris Knight for a three-yard score to put the Terps in the lead for good. The touchdown pass also was the start of a 22-point second guarter that tied a Maryland bowl record for points scored in a guarter.

INDEPENDENCE

BOWL INDEPENDENCE **STADIUM** SHREVEPORT, LA. DEC. 15, 1990



MARYLAND 34 LOUISIANA TECH 34

Tech's Chris Boniol hit a 29-yard field goal with no time remaining in the 1990 Independence Bowl, allowing the Bulldogs to escape Shreveport with a 34-34 tie. The Terrapins fell behind 31-20 early in the fourth guarter but rallied to take the lead when Scott Zolak threw a 15-yard touchdown pass to Brad Johnson with :52 remaining. However, on the ensuing kickoff, Tech's Lorenzo Baker returned the kick 41 yards to start the Bulldog drive on the Maryland 39-yard line. Five plays and 28 yards later, Boniol kicked his second field goal of the game to even the score.

	1st	2nd	3rd	4th		F
Maryland	14	0	6	14		34
Louisiana Tech	0	14	14	6	-	34
1-UM - Jackson 1-	yard run	(DeArm	as kick)	11.59		
1-UM - Jackson 2-	yard run	(DeArm	as kick)	5:06		
2-LT - Richardson	5-yard ru	in (Bonic	l kick) 8	3.30		
2-LT - Davis 3-yard	i run (Bo	niol kick	0:17			
3-LT- Richardson 1	I-yard ru	n (Bonio	kick) 1	0:35		
3-UM - Jackson 11	-yard rui	n (kick fa	iled) 7-4	14		
3-LT - Slaughter 7-	yard pas	s from J	ohnson	(Boniol	kick) 5:	52
4-LT - Boniol 36-ya	ard field o	oal 13.5	2			
4-UM - Mason 28-				Armas	kick) 11	20
4-UM - Johnson 15	5-yard pa	iss from	Zolak (I	DeArma	is kick) (:52
4-LT - Boniol 28-ya	ard field g	oal 0:00				
		UM		LT		
		16		25		
First Downs						
First Downs Rushing Yards		191		150		
		191 115		150 254		
Rushing Yards					3	
Rushing Yards Passing		115	-	254	3	
Rushing Yards Passing Comp-Att-Int		115 11-18-1	-	254 18-28-3		
Rushing Yards Passing Comp-Att-Int Retum Yards		115 11-18-1 22	-	254 18-28-3 3		
Rushing Yards Passing Comp-Att-Int Retum Yards Punts-Avg		115 11-18-1 22 4-37.2	-	254 18-28-3 3 1-34 0		
Rushing Yards Passing Comp-Att-Int Retum Yards Punts-Avg Fumbles-Lost	nd, Jacks	115 11-18-1 22 4-37.2 1-1 9-88		254 18-28-3 3 1-34 0 3-1 6-53	-	27-81.



Clarence Jones (74) lifts Troy Jackson in the air after the Terps' third-quarter score in the '90 Independence Bowl.

	1		1 de
	1		
-			
· 43	-	-	
3	-	3	2
9		17	
		-	-
		A	2º
	1		1

Len Lynch (63) hoists the 1985 Cherry Bowl trophy.

18

35

006 MARY



ORANGE BOWL

PRO PLAYER STADIUM MIAMI JAN. 2, 2002



FLORIDA 56 MARYLAND 23

Maryland made its first bowl appearance since 1990, but fell to the fifth-ranked Florida Gators, 56-23, Florida's Rex Grossman came off the bench to throw for 248 vards and four touchdowns. The Gators jumped out to a 14-0 lead, but the Terps rallied to close to within 14-10. Florida, however, scored five unanswered touchdowns to pull away. Marc Riley rushed for two touchdowns for the Terps. The teams combined for an Orange Bowl record 79 points and 1,019 total yards.

Box Score Florida Maryland 1-UF - Graham 1-yard run (Chandler kick) 9:51 1-UF – Jacobs 46-yard pass from Berlin (Chandler kick) 0:12 1-UM – Williams 64-yard pass from Hill (Novak kick) 0:00 2-UM – Novak 20-yard field goal 12:20 2-UF – Jacobs 15-yard pass from Grossman (Chandler kick) 2:18 Gaffney 4-yard pass from Grossman (Chandler kick) 0:03 3-UF - Graham 6-yard run (Chandler kick) 11:22 3-UF - Gillespie 11-yard run (Chandler kick) 7:26 3-UF - Gaffney 33-yard pass from Grossman (Chandler kick) 2.52 4-UM - Riley 1-yard run (Novak kick) 11:56 4-UF - Perez 10-yard pass from Grossman (Chandler kick) 10:16 4-UM - Riley 10-yard run (Novak kick) 5:10 UF UM First Downs 30 Rushing Yards 203 Passing 257 456 Comp-Att-Int 23-39-1 33-49-2 Return Yards 189 93 Punts-Avg 5-46.2 2-53.0 Fumbles-Los Penalties-Yards 4-20 6-43 RUSHING-Maryland, Hill 11-31. Florida, Graham 16-149. PASSING-Maryland, Hill 23-39-257. Florida, Grossman 20-28-248 RECEIVING-Maryland, Murphy 5-42. Florida, Jacobs 10-170. Att: 73.6



MARYLAND FOOTBAL

Marc Riley ran for two touchdowns, including this 10-yard run in the fourth quarter.

PEACH BOWL

GEORGIA DOME ATLANTA DEC. 31, 2002



MARYLAND 30 TENNESSEE 3

The Terps posted their first bowl win since 1985 with a dominating performance over the Tennessee Volunteers. QB Scott McBrien ran for a pair of touchdowns, Nick Novak booted three field goals, All-America linebacker E.J. Henderson registered 12 solo tackles, and cornerback Curome Cox returned an interception for a touchdown to highlight Maryland's performance. The Terps never trailed in the game, taking their opening possession in for a touchdown on a one-yard run by McBrien and taking a 17-3 lead into intermission. It was the most lopsided bowl loss in UT history.

Box Score Tennessee Maryland 30 10 1-UM - McBrien 1-yard run (Novak kick) 6:00 2-UM - Cox 54-yard interception return (Novak kick) 11:32 2-UT - Walls 38-yard field goal 4;46 2-UM - Novak 48-yard field goal 0:47 3-UM - Novak 44-yard field goal 6:48 4-UM - McBrien 6-yard run (Novak kick) 12:55 4-UM - Novak 25-yard field goal 4.12 UM UT First Downs 18 Rushing Yards 45 154 Passing 242 120 Comp-Att-Int 23-37-1 11-19-0 Return Yards 177 85 6-477 Punts-Avg 3-50.3 Fumbles-Lost 1-1 2-1 Penalties-Yards 8-68 2-10 RUSHING-Maryland, Perry 15-50. Tennessee: Houston 9-34. PASSING-Maryland, McBrien, 11-19-0-120. Tennessee, Clausen 23-37-RECEIVING-Maryland, Harrison 4-74 Tennessee Brown 5-75. Att: 68.330



Curome Cox set a school bowl record with a 54-yard interception return for touchdown in the Peach Bowl.

GATOR BOWL

ALLTEL STADIUM JACKSONVILLE JAN. 1. 2004



MARYLAND 41 WEST VIRGINIA 7

Former Mountaineer Scott McBrien threw for a career-high yards to help Maryland to a 41-7 victory over West Vird in the Gator Bowl, a rematch of a regular-season game was almost as lopsided. Playing against the team he let 2001, McBrien threw for three scores and ran for anot His teammate, Steve Suter, returned a punt for a touchdr and made a highlight-reel catch to help the once-downtroc Terrapins reach 10 wins for the third-straight year under co Ralph Friedgen.

Box Sc	nro									
BOX OU	1st	2nd	3rd	4th		F				
West Virginia	0	0	7	0		7				
Maryland	10	14	10	7		41				
1-UM - Novak 26-yard field goal 9:36										
1-UM - J. Williams 31-yard pass from McBrien (Novak kick) 0:00										
2-UM - Suter 76-yar	d punt i	eturn (N	ovak kid	ck) 13:5	5					
2-UM - J. Williams 2	2-yard	pass from	n McBr	ien (Nov	ak kick) 7:	49				
3-UM - McBrien 2-ya	ard run	(Novak ł	ick) 8:4	10						
3-WV - R. Marshall	15-yard	run (Co	oper kic	k) 6:10						
3-UM - Nick Novak	24-yard	field goa	al 1:25							
4-UM - Walker 14-ya	ard pun	t return (Novak I	kick) 6:4	2					
			UM		WV					
First Downs			26		9					
Rushes-Yards		48	3-141		29-155					
Passing Yards			381		86					
Comp-Att-Int		21	-33-0		11-19-0					
Return Yards			114		165					
Punts-Avg		2.	33.5		7-42.4					
Fumbles-Lost			5-0		2-2					
Penalties-Yards		6	6-45		6-40					
RUSHING- Marylan	d, Pe rr y	20-67.	West V	irgınia, I	Harris 6-56					
PASSING- Marylan	d, McB	rien 21-	33-0-38	31. Wes	t Virginia:	Marsh				
10-16-0-87.										
RECEIVING- Maryla	and, Su	er 4-84.	West V	irginia, I	Henry 3-46					
Att: 78,892.										



Gator Bowl MVP Scott McBrien threw for a caree high 381 yards against his form team in his final college game.

ALL-TIME BOWL GAME RECORDS

dividual Records

ISHING YARDS

- 23 carries), Lu Gambino vs. Georgia, 1948 Gator (28), Ed Modzelewski vs. Tennessee, 1952 Sugar
- 39), Charlie Wysocki vs. Florida, 1980 Tangenne
- (24), Alvin Blount vs. Syracuse, 1985 Cherry
- (20), Steve Atkins vs. Florida, 1975 Gator
- (29), Louis Carter vs. Georgia, 1973 Peach
- (8), Ed Vereb vs. Oklahoma, 1956 Orange (12), Tommy Neal vs. Tennessee, 1984 Sun

ISHING ATTEMPTS

Charlie Wysocki vs. Florida, 1980 Tangerine

ISHING TOUCHDOWNS

oy Jackson vs. Louisiana Tech, 1990 Independence

ards, Tommy Neal vs. Tennessee, 1984 Sun

SSING YARDS

(21 of 33, 3 TD, 0 Int.), Scott McBnen vs. West Virginia, 2004 Sator

- (23 of 39, 1 TD, 1 Int.), Shaun Hill vs. Florida, 2002 Orange 19 of 32, 2 TD, 1 Int.), Boomer Esiason vs. Washington, 1982 Aloha 14 of 20, 2 TD, 1 Int.), Stan Gelbaugh vs. Syracuse, 1985 Cherry (17 of 28, 1 TD, 3 Int.), Scott Zolak vs Louisiana Tech, 1990 independence
- (12 of 20, 0 TD, 1 Int.), Larry Dick vs. Minnesota, 1977 Hall (Fame
- (17 of 28, 1 TD, 1 Int.), Frank Reich vs. Tennessee, 1984 Sun

ISS COMPLETIONS

Shaun Hill vs. Florida, 2002 Orange

ISS ATTEMPTS

Shaun Hill vs. Flonda, 2002 Orange

ISSING TOUCHDOWNS

bott McBrien vs. West Virginia, 2004 Gator borner Esiason vs. Washington, 1982 Aloha ian Gelbaugh vs. Syracuse, 1985 Cherry bott Zolak vs. Louisiana Tech, 1990 Independence

NGEST TOUCHDOWN PASS

ouis Carter to Walter White vs. Georgia, 1973 Peach

TAL OFFENSE

yards (minus 14 run, 381 pass), Scott McBrien vs. West firginia, 2004 Gator yards (31 run, 257 pass), Shaun Hill vs. Flonda, 2002 Orange wards (4 cup. 251 pass), Bromer Egiason vs. Weshington

yards (1 run, 251 pass), Boomer Esiason vs. Washington, 983 Aloha

CEPTIONS

26 yards), Charlie White vs. Minnesota, 1977 Hall of Fame

CEIVING YARDS

(8 rec., 0 TD), Charlie White vs. Minnesota, 1977 Hall of ame (5 rec., 1 TD), Barry Johnson vs. Louisiana Tech, 1990

dependence 2 rec., 1 TD), Walter White vs. Georgia, 1973 Peach

JUCHDOWN RECEPTIONS

Ifar Williams from Scott McBrien vs. West Virginia, 2004 Gator Gambino from John Baroni, 1948 Gator xb Shemonski from Ed Fullerton, 1952 Gator alter White from Louis Carter, 1973 Peach

1, Kim Hoover from Larry Dick, 1975 Gator

- 1, Enc Sievers from Mark Manges, 1977 Cotton
- 1, Dave D'Addio from Boomer Esiason, 1982 Aloha
- 1, John Tice from Boomer Esiason, 1982 Aloha 1, Ferrell Edmunds from Frank Reich, 1984 Sun
- Ferrell Edmunds from Frank Reich, 1984 Sun
 Chris Knight from Stan Gelbaugh, 1985 Cherry
- I, Chris Knight from Stan Gelbaugh, 1985 Cherry
 Asizuddia Abdus Polaef from Stap Calbourb, 1985 Ch
- 1, Azizuddin Abdur-Ra'oof from Stan Gelbaugh, 1985 Cherry 1, Mark Mason from Scott Zolak, 1990 Independence
- 1, Barry Johnson from Scott Zolak, 1990 Independence
- Barry Johnson from Scott Zolak, 1990 Independen
 Johnson from Shour Lill, 2002 Oceanor
- 1, Jafar Williams from Shaun Hill, 2002 Orange 1, Jo Jo Walker from Scott McBrien, 2004 Gator

ALL-PURPOSE YARDAGE

198 (84 rec., 114 ret.), Steve Suter vs. West Virginia, 2004 Gator 189 (165 rush, 24 rec.), Lu Gambino vs. Georgia, 1948 Gator

184 (93 rush, 47 rec., 44 ret.), Mark Mason vs. Louisiana Tech, 1990 Independence

TOUCHDOWNS RESPONSIBLE FOR

- 4, Scott McBrien (31 pass, 22 pass, 2 run, 14 pass) vs. West Virginia, 2004 Gator
- 3, Lu Gambino (35 run, 1 run, 24 rec.) vs. Missouri, 1948 Gator
- 3, Ed Fullerton (2 run, 7 pass, 46 int.) vs. Tennessee, 1952 Sugar
- 3, Troy Jackson (2 run, 2 run, 11 run) vs. Louisiana Tech, 1990 Independence

FIELD GOALS

5 (18, 48, 31, 22, 26 yds.), Jess Atkinson vs. Tennessee, 1983 Citrus 4 (35, 27, 27, 43 yds.), Dale Castro vs. Florida, 1980 Tangerine

LONGEST FIELD GOAL

48 yards, Jess Atkinson vs. Tennessee, 1983 Citrus 48 yards, Nick Novak vs. Tennessee, 2002 Peach

PUNTING AVERAGE

53.0 (3 for 159 yds.), Lynn Beightol vs. Oklahoma, 1956 Orange 52.4 (5 for 262 yds.), Mike Sochko vs. Houston, 1977 Cotton

LONGEST PUNT

77 yards, Mike Sochko vs. Houston, 1977 Cotton

LONGEST KICKOFF RETURN

80 yards, Tommy Neal vs. Tennessee, 1983 Citrus
LONGEST PUNT RETURN/FOR A TD

76 yards, Steve Suter vs. West Virginia, 2004 Gator

FUMBLE RETURN FOR A TD 8 yard return, Scott Tye vs. Syracuse, 1985 Cherry

INTERCEPTION RETURN FOR A TD 54 yard return, Curome Cox vs. Tennessee, 2002 Peach



Lu Gambino holds the Maryland record for rushing yards in a game with 165, gained in the '48 Gator Bowl.

Team Records

FIRST DOWNS

26, 2004 Gator (7 rush, 16 pass, 3 pen.) vs. West Virginia 25, 1990 Independence (12 rush, 9 pass, 4 pen.) vs. Louisiana Tech

FIRST DOWNS RUSHING

14, 1952 Sugar vs. Tennessee

FIRST DOWNS PASSING

16, 2004 Gator vs. West Virginia 12, 1983 Citrus vs. Tennessee

FEWEST FIRST DOWNS

9, 1956 Orange vs. Oklahoma

RUSHING YARDS

289 yards, 1952 Sugar vs. Tennessee

RUSHING ATTEMPTS

54, 1980 Tangerine (177 yards) vs. Florida 54, 1984 Sun (229 yards) vs. Tennessee

RUSHING TOUCHDOWNS

3, 1950 Gator vs. Missoun 3, 1984 Sun vs. Tennessee

3, 1990 Independence vs. Louisiana Tech

FEWEST RUSHING YARDS 68, 1982 Aloha vs. Washington

PASSING YARDS 381 yards, 2004 Gator vs. West Virginia

PASS COMPLETIONS 23, 2002 Orange vs. Florida

PASS ATTEMPTS 43, 1978 Sun vs. Texas (17 completions)

PASSING TOUCHDOWNS 3, 2004 Gator vs. West Virginia

FEWEST PASSING YARDS 16, 1950 Gator vs. Missouri

TOTAL YARDS 522, 2004 Gator vs. West Virginia (141 rush, 381 pass) 467, 1985 Cherry vs. Syracuse (244 rush, 223 pass)

FEWEST TOTAL YARDS 212, 1954 Orange vs. Oklahoma

PASS INTERCEPTIONS 4, 1952 Sugar vs. Tennessee

FUMBLES LOST 3, 1973 Peach vs. Georgia 3, 1974 Liberty vs. Tennessee

PENALTY YARDS 120 on 12 penalthes, 1952 Sugar vs. Tennessee



006 MARYLAND LOOTE

1949

The Tatum system was clicking by the third season under the new coach. Maryland scored more points than in any previous season in its history - 266 to its opponents' 81. Jim Tatum and a collection of new players lifted Maryland to its first ranking in the AP poll. Newcomers such as Ed Modzelewski, Bob Ward, Bob Shemonski and junior All-America tackle Ray Krouse were instrumental in leading the Terrapins to eight decisive regular season victories, losing only to No. 13 Michigan State, 14-7. The Terps plowed through the opposition, and after beating No. 15 Boston U, by a 14-13 count, earned the No. 15 poll position themselves. Maryland ended the regular season with a 13-0 shutout at Miami. The Terps earned their first bowl victory with a 20-7 rout of Missouri in the Gator Bowl.

SOUTHERN CONF. STANDINGS

	SC	Overall		SC	Overall
Team	W-L-T	W-L-T	Team	W-L-T	W-L-T
No. Carolina	5-0-0	7-4-0	So. Carolina	3-3-0	4-6-0
Maryland	4-0-0	9-1-0	Wake Forest	3-3-0	4-6-0
Wash & Lee	3-1-1	3-5-1	G. Washington	2-3-0	4-5-0
Duke	4-2-0	6-3-0	NC State	3-6-0	3-7-0
Wm. & Mary	4-2-0	6-4-0	Virginia Tech	1-5-2	1-7-2
The Citadel	2-2-0	4-5-0	Richmond	2-6-0	3-7-0
Clemson	2-2-0	4-4-2	Davidson	1-5-0	2-8-0
Furman	3-3-0	3-6-0			

SOUTHERN CONF. BOWL GAME

Maryland 20, Missouri 7 Gator Bowl:

_					
M	RV		D RESULTS (9-1	. 4-0)	
			C: 4-0-0, 2nd	//	
	Coach: J				
S24			at Virginia Tech	W	34-7
S30			Georgetown	W	33-7
08	[-]	[13]	at Michigan State	L	7-14
022			at NC State	W	14-6
029			South Carolina HC	W	44-7
N5			George Washington	W	40-1-
N12	[-]	[15]	at Boston University	W	14-1
N24	[15]	[-]	West Virginia	W	47-7
D2	[14]	[-]	at Miami	W	13-0
Gator	Bowl				
J2	[14]	[20]	Missoun ¹	W	20-7

3RD

RANKE



Ed "Mighty Mo" Modzelewski running fe a TD at NC State on Oct. 22.



SOUTHERN CONFERENCE **CO-CHAMPIONS**

Maryland completed its only undefeated season in history and clobbered top-ranked and heavily favored Tennessee in the Sugar Bowl to lay its own claim to a national crown. Led by All-America tackles Bob Ward and Ray Krouse, brothers Ed and Dick Modzelewski, and QB Jack Scarbath, Maryland accepted a Sugar Bowl invitation against the recommendation of Southern Conference presidents who sought for all league institutions to boycott the bowls. The Terps were decided underdogs against No. 1 Tennessee, but Ed "Mighty Mo" Modzelewski's 153 rushing yards and a 28-13 victory prompted Tennessee coach Bob Neyland to state, "We were soundly beaten by a superior team."

SOUTH	ERN (CONF.	STANDI	NGS	
	SC	Overall		SC	Overall
Team	W-L-T	W-L-T	Team	W-L-T	W-L-T
Maryland	5-0-0	10-0-0	G. Washington	2-3-1	2-6-1
VMI	5-0-0	7-3-0	North Carolina	2-3-0	2-8-0
Wash & Lee	5-1-0	6-4-0	West Virginia	2-3-0	5-5-0
Wm. & Mary	5-1-0	7-3-0	NC State	2-6-0	3-7-0
Clemson	3-1-0	7-3-0	Richmond	2-6-0	3-8-0
Duke	4-2-0	5-4-1	The Citadel	1-3-0	4-6-0
South Carolina	5-3-0	5-4-0	Furman	1-4-1	3-6-1
Wake Forest	5-3-0	6-4-0	Davidson	1-5-0	1-8-0
			Virginia Tech	1-7-0	2-8-0

SOUTHERN CONF. BOWL GAME Maryland 28, Tennessee 13 Sugar Bowl:

MAC	BVI		D RESULTS (1	0.0 5.0	1
			SC: 5-0-0, Co-Champions	10-0, 5-0	'
	Coach: Ji	dans dans			
\$29	[16]	[-]	 at Washington & Lee 	W	54-14
06	[9]	[-]	George Washington	W	33-6
013	[10]	[-]	at Georgia	W	43-7
020	[7]	[]	 North Carolina 	W	14-7
027	[5]	[-]	at Louisiana State	W	27-0
N3	[4]	[-]	Missouri HC	W	35-0
N10	[3]	[-]	Navy 1	W	40-21
N17	[5]	[-]	NC State	W	53-0
N24	[4]		West Virginia	W	54-7
Sugar	Bowl				
J2	[3]	[1]	Tennessee 2		28-13
1 at Ba	Itimore, N	/d. (Me	monal Stadium)		
² at Ne	w Orlean	is, La. (Tulane-Sugar Bowl Stadium)		



Chet "The Jet" Hanulak raced for this 31-yard TD vs. Missouri on Nov. 3.

a mazing win streak continued in 1952, but it ended abruptly and ryland was kept out of a bowl game despite its No. 13 final ranking. The os had amassed 19 straight wins and 22 straight games without a defeat ore falling 21-14 at Mississippi on Nov. 15. The end came in the eighth ne of a schedule that was revised heavily after Southern Conference ms refused to play Maryland because the Terps had chosen to play in previous season's Sugar Bowl. Ole Miss scored a pair of fourth-quarter chdowns to upend the Terps, and Maryland fell 27-7 to Alabama the owing week to quell any hopes of a bowl bid. Bernie Faloney and Jack arbath both were All-Americans and Scarbath, a preseason favorite to the Heisman Trophy, finished second in the balloting.



Chet Hanulak raced past the Boston U. defenders for a 15-yard TD on Nov. 1.



ACC CO-CHAMPIONS

lege Park is home to the nation's No. 1 football team. The Maryland grid im swept past its 10 regular-season opponents with a perfect record and, so doing, scored a total of 298 points while limiting its opposition to a ford 31. Coach Jim Tatum was named the national coach of the year and my Old Line players were selected to various all-star teams. Operating t of the split T, Maryland ranked sixth in the nation in total offense with 159.5-yard average. On defense, the team yielded only 193.2 yards per me and led the country in rushing (83.9) and scoring defense (3.1). During 53 campaign, the Terps made up for two defeats handed them in 1952 decisively beating Mississippi and Alabama. After the Terps downed ami 30-0, Hurricanes coach Andy Gustafson summed up the nation's team by saying, "Maryland has one of the greatest teams I've ever en." Maryland began the season with a No. 9 preseason ranking by the sociated Press and took over the top spot in the polls on the final week of regular season after the No. 2 Terps waxed the No. 11 Crimson Tide, 21-The top-ranked and undefeated Terps tied No. 18 Duke for the inaugural C title, but fell to 10-1 after losing the Orange Bowl to Oklahoma, 7-0.

CC STANDINGS

	ACC			Overall		
am	W-L-T	Pts.	Орр.	W-L-T	Pts.	Opp.
ike	4-0-0	105	27	7-2-1	217	81
aryland	3-0-0	70	6	10-1-0	298	38
uth Carolina	2-3-0	58	70	7-3-0	198	97
orth Carolina	2-3-0	67	99	4-6-0	173	187
ake Forest	2-3-0	52	75	3-6-1	123	157
emson	1-2-0	25	34	3-5-1	139	172
State	0-3-0	14	80	1-9-0	80	263
ginia				1-8-0	75	242

CC BOWL GAME

ange Bowi: Oklahoma 7, Maryland 0


RANKED 13TH

MARYLAND RESULTS (7-2)

		m Tatur			
S20	[2]	[-]	at Missoun	W	13-1
S27	[2]	[-]	at Aubum	W	13-7
04	[3]	[-]	Clemson	W	28-0
011	[4]	[19]	at Georgia	W	37-0
O18	[2]	[20]	Navy	W	38-7
O25	[2]	[-]	Louisiana State HC	W	34-6
N1	[2]	[-]	at Boston U.	W	34-7
N15	[3]	[11]	at Mississippi	L	14-2
N22	[8]	[14]	at Alabama	L	7-27



Ed "Mighty Mo" Modzelewski running for a TD at NC State on Oct. 22.



First row, from left: Duke Wyre, head trainer; Ed O'Connor; Ralph Felton; Stan Jones; co-captains Bob Morgan and Bernie Faloney. Chet Hanulak, Dick Nolan; Charles Lattimer; Marty Crytzer, Tom Breunich; John Invine; Herb Hoffman. Second row: John Bowersox; Dick Shipley; Dick Bielski; Lynn Beightol; Ed Vereb; Ron Waller; Paul Kramer, Bill Walker, George Palahunik; Al Wharton; Don Espy; Tom Selep. Third row: Charles Boxold; Tom Schloemer; Fred Tullai; Tim Flynn; Dave Nusz; John Merricks; Stan Polyanski; George Albrecht, Don Brougher, Ralph Baiert; Russell Dennis; Bob Haroth; Jim Ryan; Joe Horning. Fourth row: Dick O'Donnell; Jim Skarda; Bill Venter, Ed Perry; John Uzick; Augie Waibet; Hal Tray; Lynn Szafranski; Gene Dyson; Frank Bartko; Gene Sullivan; Joe Ponzo, Vic Gilona: Bob Pelleginii. Fifth row: Ben Kopet; Dave Ritter; Dick Porter, Jim Parsons: Tom McLuckie; John Weiclecowski; Roger Curry; Ray Blackbum; George Claves; Bob Pivec; Jim Kilgallen; Martin Greenberg, head manager, John Lacey, assistant trainer. Sixth row: Managers Tom Cox, Donald Date and Tom O'Rourke; Assistant coaches Tom Mont, Vem Seibert, Jack Hennemier, Warren Giese and Emmett Cheek, Head coach Jim Tatum; Assistant coaches Bob Ward, Bill Dovell and Eddie Teague.

10-1-0	(5-0, 4-0), 1-1) •	ACC: 3-0-0, Co-Champions		
Head C	Coach. Ji	m Tatur	n		
S19	[9]	[-]	at Missouri	W	20-6
S26	[9]	[-]	Washington & Lee	W	52-0
03	[3]	[-]	at Clemson	W	20-0
010	[4]	[-]	Georgia	W	40-1
017	[3]	[-]	at North Carolina	W	26-0
023	[3]	[-]	at Miami	W	30-0
030	[2]	[-]	South Carolina HC	W	24-6
N7	[2]	[-]	George Washington 1	W	27-6
N14	[2]	[11]	Mississippi	W	38-0
N21	[2]	[11]	Alabama	W	21-0
Orange	Bowl				
J1	[1]	[4]	Oklahoma ²	L	0-7



The Terps carried coach Jim Tatum off the field at UNC after a 26-0 shutout of the Tar Heels.

954

Entering the season ranked No. 3 in the nation, the Terps began the 1954 campaign in convincing style, shutting out Kentucky 24-0 in their season opener. But the Terps stumbled in their next game, losing a close 12-7 decision to fourth-ranked UCLA. That dropped Maryland to No. 13 in the polls heading into its ACC matchup vs. Wake Forest. A 13-13 tie with the Demon Deacons sent the Terps tumbling out of the national rankings for the first time since 1950. Maryland rebounded to shut out North Carolina 33-0 before dropping a 9-7 road decision to Miami. The Terps went on to win their final five games by a combined score of 200-33, including a 74-13 Thanksgiving Day shellacking of Missouri. Maryland finished the season with a No. 8 national ranking.

ANKED 8



ACC STANDINGS

	ACC			Overall		
Team	W-L-T	Pts.	Орр.	W-L-T	Pts.	Opp.
Duke	4-0-0	122	47	8-2-1	270	161
Maryland	4-0-1	124	27	7-2-1	280	67
North Carolina	4-2-0	93	126	4-5-1	140	222
South Carolina	3-3-0	86	94	6-4-0	172	153
Clemson	1-2-0	40	49	5-5-0	193	121
Wake Forest	1-4-1	106	107	2-7-1	129	165
Virginia	0-2-0	14	53	3-6-0	113	162
NC State	0-4-0	27	109	2-8-0	_104	193

ACC BOWL GAME

Orange Bowl:

Duke 34, Nebraska 7






1954 co-captains Dick Bielski (41) and John Irvine (50).



ACC CO-CHAMPIONS

For the second time in the ACC's first three years, Maryland and Duke tied for the league title with identical 4-0 records. The Terps finished third in both polls while the Blue Devils earned a 16th listing in the UPI poll. The ACC posted a 22-18-1 mark against non-conference opponents. Maryland led the nation in defense against the rush, allowing 83.9 yards per game. Maryland had a 15-game win streak snapped with a 20-6 loss to Oklahoma in the Orange Bowl. Terp center Bob Pellegrini was a consensus All-American and national college lineman of the year.



ACC STANDINGS

	ACC			Overall		
Team	W-L-T	Pts.	Opp.	W-L-T	Pts.	Орр.
Maryland	4-0-0	105	26	10-1-0	217	77
Duke	4-0-0	94	14	7-2-1	196	95
Clemson	3-1-0	79	59	7-3-0	206	144
North Carolina	3-3-0	90	102	3-7-0	117	218
Wake Forest	3-3-1	105	100	5-4-1	131	157
South Carolina	1-5-0	75	176	3-6-0	120	209
NC State	0-2-1	38	71	4-5-1	206	193
Virginia	0-4-0	42	80	1-9-0	96	201

ACC BOWL GAME

Orange Bowl: Oklahoma 20, Maryland 6

MA	RY	LAN	D RESULTS (10	-1, 4-0))
10-1-0	(5-0, 5-0), 0-1) •.	ACC: 4-0-0, Co-Champions	_	
Head C	loach: J	im Tatur	n		
S17	[8]	[-]	at Missouri	W	13-12
S24	[5]	[1]	UCLA	W	7-0
01	[1]	[20]	at Baylor	W	20-6
08	[1]	[-]	Wake Forest	W	28-7
O15	[2]	[]	 at North Carolina 	W	25-7
022	[2]	[-]	at Syracuse	W	34-13
029	[1]	[-]	South Carolina HC	W	27-0
N5	[1]	[-]	Louisiana State	W	13-0
N12	[2]	[-]	at Clemson	W	25-12
N19	[2]	[-]	George Washington	W	19-0
Orange	Bowl				
J2	[3]	[1]	Oklahoma 1	L	6-20
1 at Mia	mi, Fla.	(Orange	e Bowl)		



Bob Pellegrini accepts his national college lineman of the year award.

MARYLAND FOOTBAL

73 RAN KE 1 D 2



CC STANDINGS

	ACC			Overall		
am	W-L-T	Pts.	Орр.	W-L-T	Pts.	Opp.
State	6-0-0	197	93	9-3-0	396	251
aryland	5-1-0	173	50	8-4-0	335	141
emson	4.2.0	147	129	5-6-0	231	263
ginia	3-3-0	122	161	4-7-0	199	300
ike	1-4-1	58	99	2-8-1	132	204
orth Carolina	1.5-0	150	159	4-7-1	242	266
ake Forest	0-5-1	38	194	1-9-1	73	326

Georgia 17, Maryland 16

arry Claiborne's second season as Maryland coach lifted the Terps to a 1 mark in the ACC, and their first national ranking in 12 seasons. The

wl game since the 1956 Orange Bowl. Maryland dominated Georgia in e Peach Bowl, outgaining the Bulldogs 461 to 284 on offense and driving side the Georgia 20-yard line seven times. Four tumovers proved costly, owever, and after a 10-10 tie at intermission, all Maryland could muster ere a pair of fourth-quarter field goals by Steve Mike-Mayer. Defensive ckle Randy White earned the first of his two All-America awards.

CC BOWL GAMES

ach	Bowl:	
berty	Bowl:	

NC State 31, Kansas 18





All-Americans Randy White (94) and Paul Vellano (72) bring down Penn State's Heisman Trophy winner John Cappelletti on Nov. 3.




aryland won its first conference championship in 18 years, sweeping ist all six of its league opponents. It marked the 10th time in conference story that a team had gone unbeaten in league play. The Terps extended eir win streak against ACC foes to 10. Maryland took a top-10 ranking into e Liberty Bowl before falling to Tennessee, 7-3, and ending the season Ith in the final AP poll. Maryland's Randy White was a consensus Allmerican and won both the Outland and Lombardi trophies.

ICC STANDINGS

	ACC			Overall		
am	W-L-T	Pts.	Орр.	W-L-T	Pts.	Opp.
aryland	6-0-0	198	35	8-4-0	316	104
emson	4-2-0	130	135	7-4-0	246	250
orth Carolina	4-2-0	146	115	7-5-0	364	279
C State	4-2-0	145	120	9-2-1	317	241
uke	2-4-0	110	136	6-5-0	201	208
rginia	1-5-0	61	111	4-7-0	207	239
ake Forest	0-6-0	31	169	1-10-0	74	348

ICC BOWL GAMES

berty Bowl:	Tennessee 7, Maryland 3
luebonnet Bowl:	NC State 31, Houston 31
un Bowl:	Mississippi State 26, North Carolina 24



MARYLAND RESULTS (8-4, 6-0) 8-4-0 (5-1, 2-1, 1-2) • ACC 6-0-0, Champions Head Coach, Jerry Claibome S14 [14] Alabama 16-21 [3] L 10-17 Flonda S21 [14] S28 North Carolina W 24-12 31-0 41-0 05 at Syracuse W Clemson W 012 019 · Wake Forest HC W 47-0 026 [15] NC State W 20-10 at Penn State N2 17-24 W 41-0 N9 [14] Villanova 56-13 Duke² W N16 [13] 10-0 W N23 at Virginia Liberty Bowl 3-7 D16 [10] [20] Tennessee at Tampa, Fla. (Tampa Stadium); 2 at Norfolk, Va. (Foreman Field); at Memphis, Tenn (Liberty Bowl Memonal Stadium)



Jerry Claiborne (left) collects the Terps' 1974 ACC title trophy.

1975 RANK Ε D



Maryland captured its second consecutive ACC gridiron title by posting a perfect 5-0 league mark and extending its win streak over conference opponents to 15, tying a league record. For the third straight year, the Terps took part in postseason competition, defeating Florida, 13-0, in the Gator Bowl. Maryland, which led the league in total offense with 375.2 yards per game, set an ACC single-game total offense mark with 802 yards in a 62-24 victory over Virginia, Nov. 22. Maryland's John Schultz was the nation's top kickoff returner with a 31.0 average.

ACC STANDINGS

	ACC			Overall		
Team	W-L-T	Pts.	Орр.	W-L-T	Pts.	Орр.
Maryland	5-0-0	182	73	9-2-1	312	150
Duke	3-0-2	131	84	4-5-2	197	212
NC State	2-2-1	131	115	7-4-1	260	210
Wake Forest	3-3-0	145	137	3-8-0	221	264
Clemson	2-3-0	102	141	2-9-0	177	381
North Carolina	1-4-1	119	159	3-7-1	207	272
Virginia	0-5-0	98	226	1-10-0	175	428

ACC BOWL GAMES

Gator Bowl: Peach Bowl: Maryland 13, Florida 0 West Virginia 13, NC State 10



ACC CHAMPIONS

The powerful Terrapins swept through the regular season undefeated and became only the second team in ACC history to win three consecutive league titles outright. Coach Jerry Claiborne's club ran its conference victory string to a record 20 straight. The Terps appeared in a bowl for the fourth straight year, losing to Southwest Conference champion Houston, 30-21, in the Cotton Bowl. Maryland tackle Joe Campbell was a consensus All-American. Maryland's No. 8 ranking in the final AP poll was the first Top 10 finish by an ACC team since 1960.

ACC STA	NDING	is				
	ACC			Overall		
Team	W-L-T	Pts.	Орр.	W-L-T	Pts.	Opp.
Maryland	5-0-0	111	24	11-1-0	294	115
North Carolina	4-1-0	144	102	9-3-0	243	220
Wake Forest	3-3-0	124	118	5-6-0	177	206
Duke	2-3-1	125	145	5-5-1	234	245
NC State	2-3-0	9 7	98	3-7-1	205	258
Virginia	1-4-0*	40	111	2-9-0	106	266
Clemson	0-4-1	76	123	3-6-2	172	237
*Loss to Virginia Tech counted as conference game						

ACC BOWL GAMES

Cotton Bowl:	Houston 30, Maryland 21
Peach Bowl:	Kentucky 21, North Carolina 0

2-9-0	106	266	023	[6]	[-]	• at Du
3-6-2	172	237	030	[5]	[-]	Kentuc
ne			N6	[6]	[-]	Cincinn
10			N13	[6]	[]	Clems
			N20	[6]	[-]	 at Virg
d 21			Cotton	Bowl		
			.11	[4]	[6]	Housto

l	-33	:	a.a. 40 400	~~~~~~~~~~~~~~~~~~~~~~~~~~~~~~~~~~~~~~
	-4-72-16-1-29	5. 80-47-10	ara 55 a64	1-41-3-22-3-86 69-5-55-55
	581-29-37- 77		6 - 62 ser 50-76-	564 42-71
	MARYLAND RESU		D)	


9-2-1 (4-1, 4-1-1, 1-0) • ACC: 5-0-0, Champions

Head	Coach: J	erry Cla	borne				
S6	[17]	[-]	Villanova	W	41-0		
S13	[14]	[20]	at Tennessee	L	8-26		
S20			at North Carolina	W	34-7		
S27	[20]	[-]	at Kentucky	Т	10-10		
04			Syracuse HC	W	24-7		
011			NC State	W	37-22		
018	[19]	[-]	at Wake Forest	W	27-0		
N1	[14]	[9]	Penn State	L	13-15		
N8	[16]	[-]	at Cincinnati	W	21-19		
N15			at Clemson	W	22-20		
N22	[20]	[-]	Virginia	W	62-24		
Gator Bowl							
D29	[17]	[13]	Florida 1	W	13-0		
1 at Ja	cksonvill	e, Fla. ((Gator Bowl)				



LeRoy Hughes stacks up the NC State QB with Randy White closing in on Oct. 11.

Ε



MARYLAND RESULTS (11-1, 5-0) 11 1 0 /6 0 5 0 0 1) • ACC: 5 0 0 Cham

1.0	10	0, 1	, 0, 0	- 17	100.	~	v	v.	OIII	201.0	ĉ
he	Co	ach	lorr	v Cl	aihorn	0					

			ACC. 5-0-0, Champions		
Head (Head Coach: Jerry Claiborne				
S11	[12]	[-]	Richmond	W	31-7
S18	[10]	[-]	at West Virginia	W	24-3
S25	[8]	[-]	at Syracuse	W	42-28
02	[7]	[-]	Villanova	W	20-9
09	[7]	[-]	 at NC State 	 W	16-6
016	[5]	[-]	Wake Forest	W	17-15
023	[6]	[-]	 at Duke 	W	30-3
O30	[5]	[-]	Kentucky	W	24-14
N6	[6]	[-]	Cincinnati	W	21-0
N13	[6]	[]	Clemson HC	W	20-0
N20	[6]	[~]	 at Virginia 	W	28-0
Cotton	Bowl				
J1	[4]	[6]	Houston 1	L	21-30
t at Da	llas, Texa	as (Cott	on Bowl)		



Mark Manges was featured on the cover of Sports Illustrated on Oct. 4.

TH RANKED 20



ACC STANDINGS

suffered its worst bowl loss ever, 42-0.

3	ACC			Overall		
ieam	W-L-T	Pts.	Opp.	W-L-T	Pts.	Opp.
lemson	6-0-0	183	71	11-1-0	368	131
laryland	5-1-0	159	62	9-3-0	261	167
IC State	4-2-0	133	112	9-3-0	280	108
North Carolina	3-3-0	124	132	5-6-0	199	216
Juke	2-4-0	56	108	4-7-0	108	247
Vake Forest	1-5-0	59	161	1-10-0	104	274
Virginia	0-6-0	75	143	2-9-0	139	236

he Terps fired out of the gates 8-0 including a 31-7 homecoming win ver No. 20 NC State. Maryland steadily rose in the polls, and after a 27shutout of Duke, was No. 5 heading into a showdown at No. 2 Penn tate. The Nittany Lions won a 27-3 decision in front of 78,019 which ropped Maryland to No. 13 in the polls. But after a 17-7 win at Virginia, he Terps were paired with Clemson for an ACC first-place showdown. No. 1 Maryland and No. 12 Clemson entered the regular-season finale both ed at 5-0. Clemson emerged from the Byrd Stadium shootout a 28-24 ctor. The loss sent Maryland into a Sun Bowl matchup with Texas, where

ACC BOWL GAMES

Sun Bowl:
angerine Bowl:
Sator Bowl:

Sun Bowl:	Texas 42, Maryland 0				
angerine Bowl:	NC State 30, Pittsburgh 17				
Sator Bowl:	Clemson 17, Ohio State 15				





Tim O'Hare threw for a TD in the Terps' homecoming win on Oct. 7.



Junior quarterback Boomer Esiason led the Terrapins and first-year head bach Bobby Ross to a seven-game midseason win streak which earned Maryland its first national ranking in two seasons. After early season losses at No. 7 Penn State and No. 17 West Virginia, Maryland scored points at will while rolling through its ACC schedule. The Terrapins' 31-point average was second only to its undefeated season of 1951, and Ross was named he national coach of the year by the Washington Touchdown Club. A 31-24 win at No. 10 North Carolina put Maryland back in the rankings, and another shootout with Clemson would determine the ACC champion. No. 16 Maryland was invited to the inaugural Aloha Bowl in Honolulu where it surrendered a last-second touchdown to No. 9 Washington, losing 21-20.


ACC STANDINGS

	ACC			Overall		
Team	W-L-T	Pts.	Opp.	W-L-T	Pts.	Орр.
Clemson	6-0-0	196	95	9-1-1	289	147
Maryland	5-1-0	222	121	8-4-0	373	220
North Carolina	3-3-0	146	100	8-4-0	348	149
Duke	3-3-0	172	179	6-5-0	307	290
NC State	3-3-0	111	131	6-5-0	206	255
Virginia	1-5-0	92	214	2-9-0	208	320
Wake Forest	0-6-0	91	186	3-8-0	200	286
Georgia Tech				6-5-0	239	286

ACC BOWL GAMES

Aloha Bowl:	Washington 21, Maryland 20				
Sun Bowl:	North Carolina 26, Texas 10				

RANKE D 2



MARYLAND RESULTS (8-4, 5-1)

			CC: 5-1-0, 2nd		
	Coach, E	Sobby R	DSS		
S11	[-]	[7]	at Penn State	L	31-39
S18	[-]	[17]	at West Virginia	L	18-19
S25			NC State	W	23-6
02			at Syracuse	W	26-3
09			Indiana State	W	38-0
016			Wake Forest	W	52-31
023			• Duke HC	W	49-22
030	[-]	[10]	 at North Carolina 	W	31-24
N7	[19]	[-]	Miami	W	18-17
N13	[18]	[11]	Clemson	L	22-24
N20	[19]	[-]	• at Virginia	W	45-14
Aloha	Bowl				
D25	[16]	[9]	Washington	L	20-21
1 at Ho	nolulu, l	ławaii (A	Noha Stadium)		




Willie Joyner ran for a 15-yard TD in a win over Indiana State on Oct. 9.

83

ACC CHAMPIONS

Maryland claimed its first ACC title since 1976, finishing undefeated to top runner-up North Carolina (4-2). Maryland opened the season by winning six of its first seven contests, including ACC matchups vs. Virginia, Wake Forest, Duke and North Carolina. The Terps were ranked seventh in the nation prior to suffering a 35-23 setback at the hands of No. 3-ranked Auburn on Nov. 5. Maryland closed the regular season and wrapped up the ACC crown topping NC State on the road, 29-6.



W 38-3

W 28-26

W 29-6

L 23-30

27-52 L

L 23-35

ACC STANDINGS

	ACC			Overall		
Team	W-L-T	Pts.	Орр.	W-L-T	Pts.	Opp.
Maryland	6-0-0	154	71	8-4-0	316	253
North Carolina	4-2-0	184	117	8-4-0	337	216
Georgia Tech	3-2-0	147	140	3-8-0	222	313
Duke	3-3-0	150	183	3-8-0	246	350
Virginia	3-3-0	145	150	6-5-0	252	280
NC State	1-5-0	108	159	3-8-0	236	246
Wake Forest	1-5-0	150	218	4-7-0	257	281
Clemson*				9-1-1	338	200

Not eligible for championship by conference action

ACC BOWL GAMES

Tennessee 30, Maryland 23 Florida Citrus Bowl: Florida State 28, North Carolina 3 Peach Bowl:

8-4-0 (5-1, 3-2, 0-1) • ACC: 6-0-0, Champions Head Coach: Bobby Ross S10 [17] [-] at Vanderbilt W 21-14 S17 West Virginia L 21-31 [17] [20] Pittsburgh S24 W 13-7 [-][17] 01 Virginia W 23-3 [19] 08 [16] [-] Syracuse W 34-13 015 [16] at Wake Forest W 36-33

Clemson ineligible for ACC title, game counts as Maryland win in ACC standings

MARYLAND RESULTS (8-4, 6-0)

[-]

at Orlando, Fla. (Florida Citrus Bowl)

022

029

N5

N12

N19

[15] [-]

[13] [3]

[7] [3]

[11] [17]

[20] [-]

Florida Citrus Bowl D17 [16] [-] • Duke H

at Auburn

at Clemson

• at NC State

Tennessee

North Carolina



Frank Reich led the Terps to an upset win over Pittsburgh in his first college start on Sept. 24.



ACC CHAMPIONS

Maryland pocketed the championship for the second year in a row and earned its fifth outright crown over the past 11 seasons. The title was not decided until the season's final weekend when the Terps knocked off Virginia, 45-34, for the league crown. Maryland, trailing Miami 31-0 at the half on Nov. 10, rallied for 42 second-half points to beat the No. 6 Hurricanes, 42-40, setting a record for the greatest comeback in NCAA Division I-A football history. The Terps, taking part in their third straight bowl game, defeated Tennessee in the Sun Bowl, 28-27.

Pts. Opp.

204 102 **Overall**

W-L-T

9-3-0

8-4-0

5-5-1

6-5-0

6-4-1

2-9-0

3-8-0

7-4-0

Pts.

380

337

234

205

296

128

263

346

Opp.

280

216

274

232

201

301

311

215

RANKED 12"
e contrar var and second and an entrar an eg
The set Mindle B2 FEWS 715 CE TON OF OF A Least Store I

MARYLAND RESULTS (9-3, 6-0) 9-3-0 (2-2, 5-1, 2-0) • ACC: 6-0-0 Champions

58			Syracuse	L	7-23
515			Vanderbilt	L	14-23
522	[-]	[17]	at West Virginia	W	20-17
529			Wake Forest	W	38-17
06	[-]	[11]	at Penn State	L_	24-25
D13			NC State HC	W	44-21
027			at Duke	W	43-7
V3			at North Carolina	W	34-23
V10	[~]	[6]	at Miami	W	42-40
N17	[-]	[20]	Clemson 1	W	41-23
124	[18]	[-]	 at Virginia 	W	45-34
Sun Bo	wl				
222	[12]	[-]	Tennessee 2	W	28-27



Rick Badanjek was named ACC player of the week after leading the Terps to a win over NC State on Oct. 13.

Virginia	3-1-2	189	108	8
North Carolina	3-2-1	119	125	5
Wake Forest	3-3-0	91	124	6
Georgia Tech	2-2-1	114	81	6
Duke	1-5-0	67	162	2
NC State	1-5-0	97	179	3
Clemson*				7
* Not eligible for ch	ampionship	by conf	erence a	ction
ACC BOW	/L GAI	VIES		

ACC STANDINGS

ACC

6-0-0

W-L-T

Sup Roule

Juin	UVVI.
Peach	Bowl:

Team

Maryland

Maryland 28, Tennessee 27 Virginia 27, Purdue 24

156 • POSTSEASON HISTORY

ACC CHAMPIONS

Maryland made it three championships in a row and six in 12 years by inishing unbeaten in ACC play. For the fourth straight year and 11th time in 13 seasons, the Terps took part in postseason play, knocking off Syracuse in the Cherry Bowl, 35-18. Maryland extended its ACC winning streak o 17 games with a 33-21 title-clinching victory over Virginia on the final weekend of the season. Offensive tackle J.D. Maarleveld was tabbed as a consensus All-American.

ACC STANDINGS

	ACC			Overall		
Team	W-L-T	Pts.	Opp.	W-L-T	Pts.	Орр.
Maryland	6-0-0	192	92	9-3-0	326	192
Georgia Tech	5-1-0	136	55	9-2-1	252	132
Clemson	4-3-0	167	122	6-6-0	244	222
Virginia	4-3-0	172	150	6-5-0	262	217
North Carolina	3-4-0	129	154	5-6-0	224	223
Duke	2-5-0	94	174	4-7-0	193	252
NC State	2-5-0	121	189	3-8-0	186	305
Wake Forest	1-6-0	99	174	4-7-0	212	249

ACC BOWL GAMES

Cherry Bowl:	Maryland 35, Syracuse 18
Independence Bowl:	Minnesota 20, Clemson 13
All-American Bowl:	Georgia Tech 17, Michigan State 14



			ID RESULTS (9-3, 6-0) CC: 6-0-0, Champions	
	Coach. E	the superior and the super-		-
S7	[7]	[19]	Penn State L	18-20
S14	[17]	[-]	Boston College W	
S21	[17]	[-]	West Virginia W	28-0
S28	[17]	[12]	at Michigan	0-20
05		_	at NC State	31-17
019			at Wake Forest	26-3
026			• Duke W	40-10
N2			North Carolina HC W	28-10
N9	[-]	[8]	Miami ² L	22-29
N16			• at Clemson W	34-31
N29_			• Virginia W	33-21
Cherry	Bowl			
D21			Syracuse 3 W	35-18
1 at Fo	xboro, N	tass. (Su	Ilivan Stadium); 2 at Baltimore, Md (Memonal Sta	dium);
3 at Po	intiac, M	ich. (Por	itiac Silverdome)	



Dan Plocki kicked a game-winning field goal with three seconds left to lift the Terps past Clemson on Nov. 16.



ACC CHAMPIONS

Under first-year head coach Ralph Friedgen, the consensus national Coach of the Year, the Terps claimed their first ACC title since 1985. Maryland became the first team other than Florida State to win the ACC title outright since the Seminoles joined the league in 1992. Maryland was selected to the Bowl Championship Series for the first time, meeting Florida in the FedEx Orange Bowl at Pro Player Stadium in Miami. E.J. Henderson was ACC Player of the Year and a consensus All-Amencan.

ACC STANDINGS

ACC			Overall		
W-L-T	Pts.	Орр.	W-L-T	Pts.	Opp.
7-1-0	271	173	10-2-0	413	266
6-2-0	304	194	8-4-0	403	304
5-3-0	237	145	8-5-0	337	271
4-4-0	246	215	8-5-0	405	281
4-4-0	212	185	7-5-0	319	257
4-4-0	246	268	7-5-0	369	339
3-5-0	213	247	6-5-0	292	311
3-5-0	178	244	5-7-0	249	331
0-8-0	164	390	0-11-0	212	491
	W-L-T 7-1-0 6-2-0 5-3-0 4-4-0 4-4-0 4-4-0 3-5-0 3-5-0	W-L-T Pts. 7-1-0 271 6-2-0 304 5-3-0 237 4-4-0 246 4-4-0 212 4-4-0 246 3-5-0 213 3-5-0 178	W-L-T Pts. Opp. 7.1-0 271 173 6-2-0 304 194 5-3-0 237 145 4-4-0 246 215 4-4-0 212 185 4-4-0 246 268 3-5-0 213 247 3-5-0 178 244	W-L-T Pts. Opp. W-L-T 7.1-0 271 173 10-2-0 6-2-0 304 194 8-4-0 5-3-0 237 145 8-5-0 4-4-0 246 215 8-5-0 4-4-0 212 185 7-5-0 4-4-0 246 268 7-5-0 3-5-0 213 247 6-5-0 3-5-0 178 244 5-7-0	W-L-T Pts. Opp. W-L-T Pts. 7.1-0 271 173 10-2-0 413 6-2-0 304 194 8-4-0 403 5-3-0 237 145 8-5-0 337 4-4-0 246 215 8-5-0 405 4-4-0 212 185 7-5-0 319 4-4-0 246 268 7-5-0 369 3-5-0 213 247 6-5-0 292 3-5-0 178 244 5-7-0 249

ACC BOWL GAMES

FedEx Orange Bowl:	Florida 56, Maryland 23
Toyota Gator Bowl:	Flonda State 30, Virginia Tech 17
Chick-fil-A Peach Bowl:	North Carolina 16, Aubum 10
Humanitarian Bowl:	Clemson 49, Louisiana Tech 24
Seattle Bowl:	Georgia Tech 24, Stanford 14
Tangerine Bowl:	Pittsburgh 34, NC State 19

RANKED 11TH



MA	RY	LAN	D RESULTS (1	10-2, 7-1)	
10-2-0	(7-0, 3-	1, 0-1) •	ACC: 7-1-0, Champions		
Head	Coach. F	Ralph Fri	edgen		
S1			North Carolina	W	23-7
S8			Eastern Michigan	W	50-3
S22			 at Wake Forest 	W	27-20
S29			West Virginia	W	32-20
06	[25]	[-]	Virginia	W	41-21
011	[22]	[15]	 at Georgia Tech 	W	ot 20-17
O20	[12]	[-]	• Duke ^{HC}	W	59-17
027	[10]	[18]	 at Florida State 	L	31-52
N3	[15]	[-]	Troy State	W	47-14
N10	[13]	[-]	Clemson	W	37-20
N17	[10]	[•]	 at NC State 	W	23-19
FedEx	Orange	Bowl			
J2	[6]	[5]	Florida1	L	23-56
1 at Mi	amı, Fla.	(Pro Pla	ayer Stadium)		



Ralph Friedgen is interviewed by ESPN after Maryland captured the 2001 ACC crown with a win over Clemson on Nov. 10.

Maryland closed the season by winning 10 of its final 11 games to match the 1976 team for most wins in school history (11) and finished the season ranked 13th in both major polls. The Terps tied for second in the ACC and captured their first bowl victory since 1985 - a 30-3 defeat of Tennessee in the Chick-fil-A Peach Bowl, Linebacker E.J. Henderson, the first two-time consensus All-American in Maryland history, won the Bednarik (nation's outstanding defensive player) and Butkus (nation's outstanding linebacker) awards. A school-record eight players were named first team All-ACC.

ACC STANDINGS


	ACC			Overall		
Team	W-L-T	Pts.	Opp.	W-L-T	Pts.	Opp.
Florida State	7-1-0	275	142	9-5-0	428	301
Maryland	6-2-0	247	161	11-3-0	451	228
Virginia	6-2-0	220	185	9-5-0	402	348
NC State	5-3-0	192	127	11-3-0	460	238
Georgia Tech	4-4-0	148	150	7-6-0	280	267
Clemson	4-4-0	197	223	7-6-0	330	349
Wake Forest	3-5-0	196	198	7-6-0	356	327
North Carolina	1-7-0	113	285	3-9-0	223	421
Duke	0-8-0	137	254	2-10-0	227	353

ACC BOWL GAMES

Chick-fil-A Peach Bowl:	Maryland 30,
Nokia Sugar Bowl:	Georgia 26, F
Mazda Tangerine Bowl:	Texas Tech 5
Toyota Gator Bowl:	NC State 28,
Continental Tire Bowl:	Virginia 48, W
Silicon Valley Classic:	Fresno State
Seattle Bowl:	Wake Forest

U.I	ieg
	Maryland 30, Tennessee 3
	Georgia 26, Florida State 13
	Texas Tech 55, Clemson 13
	NC State 28, Notre Dame 6
	Virginia 48, West Virginia 22
	Fresno State 30, Georgia Tech 21
	Wake Forest 38, Oregon 17

ED 1 RAN



MARYLAND RESULTS (11-3, 6-2)

11-3-0	(6-1, 3-1	, 1-1) • /	ACC: 6-2-0, T-2nd			
A25	[21]	[-]	vs. Notre Dame1	L,	0-22	
S7			Akron	W	44-14	
S14	[-]	[5]	Florida State	Ļ	10-37	
S21			E. Michigan	W	45-3	
S28			Wofford	W	37-8	
05			at West Virginia	W	48-17	
017			Georgia Tech	W	34-10	
026			• at Duke	W	45-12	
N2			 at North Carolina 	W	59-7	
N9	[25]	[14]	NC State	W	24-21	
N16	[19]	[-]	 at Clemson 	W	30-12	
N23	[18]	[-]	 at Virginia 	Ļ	13-48	
N30	[25]	[-]	Wake Forest	W	32-14	
Chick-	Chick-fil-A Peach Bowl					
D31	[18]	- [-]	vs. Tennessee ²	W	30-3	
1 at Ea	at East Rutherford, N.J. (Giants Stadium), ² at Atlanta, Ga. (Georgia Dome)					



QB Scott McBrien leaps into the end zon for the game-winning touchdown agains NC State on Nov. 9.



After starting its season 0-2, Maryland finished the season by winning 10 of its last 11 games for the second year in a row. In doing so, the Terrapins became the first team in Atlantic Coast Conference history to win 10 games after starting 0-2. The Terps finished 2003 10-3, winning the Toyota Gator Bowl by a resounding 41-7 margin over regional rival West Virginia, a team they had beaten once already earlier in the season. Scott McBrien was named the game's MVP after posting a career performance (21-33, 381 yards, 3 TDs, 0 int, 2 rush TD) against his former school. Ralph Friedgen's 31 wins in three years marked the seventh-most in NCAA history by a thirdyear coach and most-ever by an ACC coach. Ten players were named first or second team All-ACC, most by any team in the league.


ACC STANDINGS

	ACC			Overall		
Team	W-L-T	Pts.	Opp.	W-L-T	Pts.	Opp.
Florida State	7-1-0	269	138	10-3-0	419	219
Maryland	6-2-0	220	159	10-3-0	406	206
Clemson	5-3-0	212	168	9-4-0	367	250
NC State	4-4-0	256	250	8-5-0	489	385
Virginia	4-4-0	187	164	8-5-0	364	265
Georgia Tech	4-4-0	151	178	7-6-0	274	266
Wake Forest	3-5-0	242	236	5-7-0	335	357
Duke	2-6-0	139	265	4-8-0	210	343
North Carolina	1-7-0	184	322	2-10-0	317	459

ACC BOWL GAMES

Maryland 41, West Virginia 7
Mami 16, Florida State 14
NC State 56, Kansas 26
Virginia 23, Pittsburgh 16
Clemson 27, Tennessee 14
Georgia Tech 52, Tulsa 10

ED R ׂ ▲



MARYLAND RESULTS (10-3, 6-2)

10-3-0	(6-0,	3-3, 1	-0) • ACC: 6-2-0, 2nd			_
Head C	ìoach	: Ralp	h Friedgen			
A28	[15]	[-]	at Northern Illinois	L	13-20 ot	
S6	[-]	[11]	 at Florida State 	L	10-35	
S13			The Citadel	W	61-0	
S20			West Virginia	W	34-7	
S27			at Eastern Michigan	W	37-13	
04			Clemson	W	21-7	
011			Duke	W	33-20	
023			 at Georgia Tech 	L	3-7	
N1			North Carolina HC	W	59-21	
N13			Virginia	W	27-17	
N22			 at NC State 	W	26-24	
N29			 at Wake Forest 	W	41-28	
Toyota	Gato	r Bowl				
J1	[23]	[20]	vs. West Virginia'	W	41-7	
Final AP Poll #17						
1 at Jacksonville, Fla. (ALLTEL Stadium)						



Nick Novak celebrates his game-winning kick to beat NC State on Nov. 22.



- 160 ALL-AMERICANS
- 161 AWARD WINNERS
- 162 ACC HONORS
- 164 TERPS IN THE HALL OF FAME
- 166 TEAM AWARDS
- 168 COACHES AWARDS
- 168 LeFRAK SCHOLARSHIP

ALL-AMERICANS

Consensus First-Team Selections

1951	Bob Ward	G
1952	Dick Modzelewski	T
	Jack Scarbath	QB
1953	Stan Jones	T
1955	Bob Pellegrini	С
1961	Gary Collins	E
1974	Randy White	DT
1976	Joe Campbell	DT
1979	Dale Castro	PK
1985	J.D. Maarleveld	OT
2001	E.J. Henderson	LB
2002	E.J. Henderson	LB

Associated Press

First Team

1950	Bob Ward	G
1951	Bob Ward	G
1952	Jack Scarbath	OB
	Dick Modzelewski	T
1953	Stan Jones	Ţ
1955	Bob Pellegrini	С
1973	Randy White	DT
1974	Randy White	DT
2001	E.J. Henderson	LB
2002	E.J. Henderson	LB
2005	Vemon Davis	TE

Second Team

Second	Calli	
1923	Bill Supplee	E
1928	Gerald Snyder	FB
1949	Ray Krouse	Т
1951	Dick Modzelewski	Τ.
	Ed Modzelewski	FB
1953	Bernie Faloney	OB
1954	Bill Walker	E
1961	Gary Collins	E
1976	Joe Campbell	DT
1984	Eric Wilson	LB
2005	D'Owell Jackson	LB

Walter Camp

1951	Bob Ward	G
1952	Dick Modzelewski	T
	Jack Scarbath	QB
1953	Stan Jones	T
1955	Bob Pellegrini	С
1961	Gary Collins	E
1974	Randy White	DT
1979	Dale Castro	PK
2001	E.J. Henderson	LB
2002	E.J. Henderson	LB

UPI

MARYLAND FOOTBALL

m	
Bob Ward	G
Jack Scarbath	OB
Dick Modzelewski	Ţ
Stan Jones	Т
Bob Pellegrini	С
Gary Collins	E
	Jack Scarbath Dick Modzelewski Stan Jones Bob Pellegrini

EAM SELECTIONS **RST-T**



Bob Ward

1974 Randy White DT 1979 Dale Castro ΡK OT 1985 J.D. Maarleveld

Second Team

0000110	routit	
1950	Bob Ward	G
1951	Ed Modzelewski	FB
1953	Bemie Faloney	QB
1955	Mike Sandusky	T
	Bill Walker	E
1973	Paul Vellano	DG
1976	Joe Campbell	DT

American Football Coaches Assoc. First Team

1961 Gary Collins

1973	Paul Vellano	DG
1974	Randy White	DT
1976	Joe Campbell	DT
1985	J.D. Maarleveld	OT
2002	E.J. Henderson	LB
2005	Vernon Davis	TE
	D'Qwell Jackson	LB

Football News

First lea	m	
1984	Eric Wilson	LB
2001	E.J. Henderson	LB
2002	E.J. Henderson	LB

Second Team

1995	Stephen Ingram	OT
1999	LaMont Jordan	RB
2001	Bruce Perry	RB
	Brooks Barnard	Р

Football Writers Association

First lea	m	
1961	Gary Collins	E
1974	Randy White	DT
1976	Joe Campbell	DT
1979	Dale Castro	PK
2001	E.J. Henderson	LB
2002	E.J. Henderson	LB









Bob Pellegrini

Gary Collins





Joe Campbell

Randy White



Dale Castro



E.J. Henderson



Jack Scarbath

International News Service

First Tea	im	
1951	Bob Ward	G
1952	Jack Scarbath	OB
	Dick Modzelewski	Т
1953	Stan Jones	T
	Bemie Faloney	OB
1955	Bob Pellegrini	С

Second Team

Е

Secona	Team	
1952	Tom Cosgrove	C
1953	Chet Hanulak	HB
1955	Ed Vereb	HB

The Sporting News

Bob Ward	G
Jack Scarbath	QB
Dick Modzelewski	Т
Stan Jones	T
Bernie Faloney	OB
Bob Pellegrini	С
Mike Sandusky	Т
Randy White	DT
Steve Mike-Mayer	PK
Joe Campbell	DT
Dale Castro	PK
Kevin Glover	C
J.D. Maarleveld	OT
E.J. Henderson	LB
	Jack Scarbath Dick Modzelewski Stan Jones Bernie Faloney Bob Pellegrini Mike Sandusky Randy White Steve Mike-Mayer Joe Campbell Dale Castro Kevin Glover J.D. Maarleveld

Second Team

Second le		
1976	Ed Fulton	OG
1983	Boomer Esiason	QB
	Ron Solt	OG
2002	E.J. Henderson	LB
	Steve Suter	SP
2003	Randy Starks	DT
2004	Domonique Foxworth	CB
	Shawne Memiman	DE
2005	D'Owell Jackson	LB

Third Too

initu iea		
999	LaMont Jordan	RB
	Lewis Sanders	DB
002	Matt Crawford	OT
	Madieu Williams	FS

ISTANDING AWARD WINN

С

DT

LB

Valter Camp **Memorial Trophy** layer of the Year) 55 Bob Pellegrini

leisman Trophy

Jutst	anding Player)	
)52	Jack Scarbath	QB
	(runner-up)	

Chuck Bednarik Iward

Jutst	anding Def. Player of	the Year)	
002	E.J. Henderson		LE

Jutland Trophy

inen	nan of the Year)	
352	Dick Modzelewski	Т
-)74	Randy White	DT

ombardi Trophy

ineman of the Year) 174 Randy White



Jess Krajcovic

Ray Poppelman



D



Louis Carter



2001 Ralph Friedgen

(Eddie Robinson/FWAA) 2001 Ralph Friedgen

(Football News) 2001 Ralph Friedgen

(Walter Camp Foundation) 2001 Ralph Friedgen

(CNN/SI) 2001 Ralph Friedgen







Ξ

Postseason MVP

Guy Roberts

Eric Ogbogu

(Coaches All-America Game)

Steve Atkins

Scott McBnen

Scott Schankweiler

E.J Henderson (Def. MVP)

Scott McBnen (Off. MVP)

1974 Louis Carter

1974 Randy White

1984 Rick Badanjek

(Chick-fil-A Peach Bowl)

(Liberty Bowl)

(Gator Bowl)

(Sun Bowl)

(Cherry Bowl) 1985 Stan Gelbaugh

1975

2004

2002

Chuck Faucette

Honors

1971

1986

1998

(Blue-Gray Game)



Ε

LB

DE

TB

DT

RB

2004

RB

OB

LB

LB

OB

uy Roberts

131

Chuck Faucette

R

DT



UPI Lineman of the

Bob Pellegrini

Randy White

Butkus Award

2002 E.J. Henderson

the Year

(The Sporting News)

(Associated Press)

2001 Ralph Friedgen

2001 Ralph Friedgen

(ESPN/Home Depot)

Jim Tatum

Jerry Claiborne

Ralph Friedgen

(Washington_Touchdown Club) 1982 Bobby Ross

(Outstanding Linebacker of the Year)

National Coach of

Year

1955

1974

1953

1974

2001

С



Rick Badanjek

RICA

134	Ed Minion	T
	Norwood Sothoron	FB
	Vic Willis	E
335	Bill Guckeyson,	HB
	Vic Willis	E
936	Bill Guckeyson	HB
337	Jim Meade	HB
940	Ralph Albarano	T
	Bob Smith	С
342	Paul Flick	С
	Tommy Mont	OB
347	Lu Gambino	HB
	Gene Kinney	С
948	Ray Krouse	T
	Elmer Wingate	E
950	Ed Modzelewski	FB
951	Dave Cianelli	FB
	Tom Cosgrove	С
	Joe Petruzzo	HB
	Jack Scarbath	OB
352	Stan Jones	T
953	Ralph Felton	FB
	Chet Hanulak	HB
	John Irvine	C
	Bob Morgan	T
	Bill Walker	E
954	Dick Bielski	FB
	Jack Bowersox	G
	John Irvine	C

G		George Palahunik	G
OB		Bob Pellegrini	G
T		Ronnie Waller	HB
FB		Bill Walker	E
E	1955	Jack Davis	G
HB		Ed Heunng	T
E		Mike Sandusky	T
HB		Frank Tamburello	OB
HB	1956	Gene Alderton	С
T		Jack Davis	G
С		Mike Sandusky	T
C	1957	Gene Alderton	С
OB		Rod Breedlove	G
HB		Ed Cooke	E
С	1958	Rod Breedlove	G
T		Fred Cole	T
Е		Ben Scotti	E
FB	1959_	Rod Breedlove	G
FB		Gary Collins	E
С		Tom Gunderman	G
HB		Jim Joyce	FB
OB		Kurt Schwarz	T
T	1960	Dale Betty	OB
FB		Gary Collins	E
HB	1961	Bob Hacker	С
С	1962	Tom Brown	HB
T	_	Walter Rock	G
Ε		Dick Shiner	ÓB
FB		Roger Shoals	T
G	1965	Bob Sullivan	DB
С	1969	Ralph Sonntag	OT
			-

1970	Guy Roberts	DE
1972	Bob Smith	DB
	Paul Vellano	DG
1973	Louis Carter	TB
	Bob Smith	DB
	Randy White	DT
1974	Louis Carter	TB
	Steve Mike-Mayer	PK
	Stan Rogers	OT
	Bob Smith	DB
	Harry Walters	LB
	Walter White	TE
1975	Kevin Benson	LB
	Jim Brechbiel	DB
	Paul Divito	DG
	LeRoy Hughes	DE
1976	Brad Carr	LB
	Ed Fulton	ÓG
	Mark Manges	OB
	Ken Roy	DB
	Tom Schick	OT
	Larry Seder	DG
1977	Ted Klaube	DG
1978	Steve Atkins	TB
_	Lloyd Burruss	DB
	Charles Johnson	DT
	Bruce Palmer	DG
1979	Larry Stewart	OT
	Charlie Wysocki	TB
1980	Lloyd Burruss	DB
	Marlin Van Hom	DG

ΕN	ЛE	N	TION		AL	L-AN	
Palahunik	G					Charlie Wysocki	ТВ
llegrini	G	1970 1972	Guy Roberts	DE DB	1982	Jess Atkinson	PK
Waller	HB	1972	Bob Smith Paul Vellano	DG	1502	Mark Duda	OT
ker	E	4072				Boomer Esiason	OB
avis	G	1973	Louis Carter	TB		Dave Pacella	00
nng	T		Bob Smith	DB		John Tice	TE
andusky	T	4074	Randy White	DT	1983	Jess Atkinson	PK
amburello	OB	1974	Louis Carter	TB	1303	Clarence Baldwin	DB
Iderton	C		Steve Mike-Mayer	PK		Boomer Esiason	OB
avis	G		Stan Rogers	OT		Pete Koch	DT
	U		Bob Smith	DB		Ron Solt	OG
andusky Iderton	T C		Harry Walters	LB		Eric Wilson	UG
			Walter White	TE	1984		RB
eedlove	G	1975	Kevin Benson	LB	1964	Rick Badanjek	
ke			Jim Brechbiel	DB		Al Covington	DB
eedlove	G		Paul Divito	DG		Ferrell Edmunds	TE
ble	T		LeRoy Hughes	DE		Chuck Faucette	LB
otti	E	1976	Brad Carr	LB		Kevin Glover	C
eedlove	G		Ed Fulton	OG		Greg Hill	WR
ollins	E		Mark Manges	OB		Len Lynch	OG
Inderman	G		Ken Roy	DB		Bruce Mesner	DG
ce	FB		Tom Schick	OT	1985	Rick Badanjek	FB
hwarz	T		Larry Seder	DG		Al Covington	DB
etty	OB	1977	Ted Klaube	DG		Keeta Covington	DB
ollins	E	1978	Steve Atkins	TB	_	Ferrell Edmunds	TE
cker	С		Lloyd Burruss	DB		Chuck Faucette	LB
own	HB		Charles Johnson	DT		Len Lynch	0G
Rock	G		Bruce Palmer	DG		J.D. Maarleveld	OT
nner	ÓB	1979	Larry Stewart	OT		Bruce Mesner	DG
Shoals	T		Charlie Wysocki	TB	1986	Chuck Faucette	LB
llivan	DB	1980	Lloyd Burruss	DB		Bruce Mesner	DG
Sonntag	OT		Marlin Van Hom	DG		Keeta Covington	_ DB
		-					

	Ferrell Edmunds	TE
987	Ferrell Edmunds	TE
	Kevin Walker	LB
988	Matt D'Amico	LB
	Ben Jefferson	OT
	Dan Plocki	PK
	Warren Powers	DT
	Scott Saylor	LB
989	Larry Webster	DT
990	Barry Johnson	WR
992	Marcus Badgett	WR
993	Scott Milanovich	Ρ
994	Stephen Ingram	OT
995	Jermaine Lewis	WR
998	Enc Barton	LB
999	Brian Kopka	PK
000	Brooks Barnard	Ρ
002	Brooks Barnard	Ρ
	Nick Novak	PK
	Steve Suter	PR
004	D'Qwell Jackson	LB
	Shawne Memman	DE

2006 MARYLAND T

ACC HONORS

Special Honors PLAYER OF THE YEAR

1953	Bernie Faloney	В
1955	Bob Pellegrini	С
1974	Randy White	DT
2001	E.J. Henderson	LB

OFF.	PLAYER OF THE Bruce Perry	YEAR
2001	Bruce Perry	RB

DEF. P	PLAYER OF THE Y	/EAR
2001	E.J. Henderson	LB
2002	E.J. Henderson	LB
2005	D'Owell Jackson	LB

COACH OF THE YEAR 1053 55 lim Tatum

1330, 35	onn ratan
1973, 75, 76	Jerry Claiborne
1982	Bobby Ross
2001	Ralph Friedgen

JACOBS BLOCKING AWARD Bob Pellegrini 1955 OT 1969 Ralph Sonntag 1982 Dave Pacella OT **BRIAN PICCOLO AWARD** Al Neville 1972 QB 1974 David Visaggio DG 1984 J.D. Maarleveld OT 1989 Mike Anderson RB

OT 2001 Matt Crawford JIM TATUM AWARD 1997 Jonathan Claiborne 2004 Nick Novak ΡK



Jim Tatum






Al Neville

D'Qwell Jackson

J.D. Maarleveld
and the second second
122
9 ~
7 - 6

Matt Crawford



First Team

1953

1954

1955

1956

1957

1960

1961

1962

1963

1964

1965

1966

1969

1970

1971

1972

1973

1974

1975

1976

1977

1978

1979

S

Jack Bowersox, G

Bernie Faloney, B

Stan Jones, T

Dick Bielski, B

Bill Walker, E

Jack Davis, G

Ed Vereb, B

Jack Davis, G

Ed Cooke, E

Gary Collins, E

Gary Collins, E

Bob Hacker, C

Tom Brown, B

Walter Rock, G

Dick Shiner, OB

Dick Shiner, QB

Jerry Fishman, G

Bob Sullivan, B

Dick Absher, E

Guy Roberts, E

Dan Bungon, E

Paul Vellano, DG

Louis Carter, TB

Paul Vellano, DG

Randy White, DT

Louis Carter, TB

Stan Rogers, OT

Harry Walters, LB

Randy White, DT

Kevin Benson, LB

Jim Brechbiel, DB

Joe Campbell, DT

Roy Hughes, DE

Joe Campbell, DT

Mark Manges, QB

Brian Carr, LB

Ed Fulton, OG

Ken Roy, DB

Tom Schick, OT

Larry Seder, DG

Ted Klaube, DG

Lloyd Burruss, DB

Bruce Palmer, DG

Larry Stewart, OT

Charles Johnson, DT

Bob Smith, S

Steve Mike-Mayer, PK

Bob Smith, S

Bob Smith, S

Ralph Sonntag, OT

Ronnie Waller, B

Bob Pellegrini, C

Mike Sandusky, T

Mike Sandusky, T

Rod Breedlove, G

Chester Hanulak, B



ALL-ACC SELECTIONS



1980

1982

1983

1984

1985

1986

1987

1988

1990

1992

1993

1994

1995

1998

1999

2001

2002

2003

2004



Charlie Wysocki, TB

Charlie Wysocki, TB

Jess Atkinson, PK

Mark Duda, DT

Pete Koch, DT

Ron Solt, OG

Eric Wilson, LB

Al Covington, S

Kevin Glover, C

Bruce Mesner, DG

Eric Wilson, LB

AI Covington, S

Keeta Covington, CB

Chuck Faucette, LB

Bruce Mesner, DG

Keeta Covington, CB

Chuck Faucette, LB

Bruce Mesner, DG

Ferrell Edmunds, E

Warren Powers, DT

Barry Johnson, WR

Marcus Badgett, WR

Scott Milanovich, P

Stephen Ingram, OT

Jermaine Lewis, WR

Delbert Cowsette, NT

LaMont Jordan, RB

Lewis Sanders, DB

Brooks Barnard, P

Melvin Fowler, C

Tony Jackson, S

Bruce Perry, TB

Todd Wike, OG

Brooks Barnard, P

Matt Crawford, OT

E.J. Henderson, LB

Nick Novak, PK

Steve Suter, SP

C.J. Brooks, OG

Nick Novak, PK

Steve Suter, SP

C.J. Brooks, OG

D'Qwell Jackson, LB

Shawne Merriman, DE

Randy Starks, DT

Todd Wike, C

Domonique Foxworth, CB

Chris Downs, TB

E.J. Henderson, LB

Tony Okanlawon, CB

Eric Barton, LB

Kevin Walker, LB

Dan Plocki, PK

Greg Hill, WR

Dave Pacella, OT

Clarence Baldwin, DB

Lloyd Burruss, DB Marlin Van Horn, DG





E.J. Henderson

Ralph Friedgen

Vernon Davis

2005	Vemon Davis, TE
2005	D'Owell Jackson, LB
-	
Sec	ond Team
1953	Ralph Felton, B
	Bob Morgan, T
	Bill Walker, E
1954	John Irvine, C
	Bob Pellegrini, G
1955	Russell Dennis, E
	Frank Tamburello, B
	Bill Walker, E
1957	Gene Alderton, C
1961	Roger Shoals, T
	Bill Kirchiro, T
1963	Dick Shiner, QB
1964	Olaf Drozdov, DT
	Tom Hickey, B
1989	Larry Webster, DT
1991	Frank Wycheck, TE
	Mitch Suplee, C
	Dan DeArmas, PK
	Mike Webster, DL
	Mike Jarmolowich, LB
1992	Mike Jarmolowich, LB
1993	Jermaine Lewis, WR
1994	Geroy Simon, WR
	Scott Milanovich, OB
1995	Eric Ogbogu, LB
	Andreal Johnson, DB
1998	LaMont Jordan, RB
1999	Brad Messina, OT
	John Waerig, TE
	Jamie Wu, OG
2000	Kris Jenkins, DT
	LaMont Jordan, RB
2001	Matt Crawford, OT
	Guilian Gary, WR
2002	Shaun Hill, OB
2002	Lamar Bryant, OG
2003	Randy Starks, DT
2003	Jeff Dugan, TE
	Kevin Eli, LB Domonique Foxworth, CB
	D'Owell Jackson, LB Adam Podlesh, P
	Madieu Williams, S
2004	Chris Kelley, DB
2004	Adam Podlesh, P
2005	Lance Ball, RB
2005	Adam Podlesh, P
Thi	rd Team

l eam

1993	Stephen Ingram, OT
	Scott Milanovich, OB

Note The second and third teams have not been selected continuously

162 · ALL-TIME HONORS

ACC 50th Anniversary Team



AP ALL-ACC SELECTIONS

53	Bernie Faloney, B	1959	Tom Gunderman, G	
	Ralph Felton, B		Jim Joyce, B	
	Chet Hanulak, B	1960	Gary Collins, E	
	Stan Jones, T	1961	Gary Collins, E	
54	Dick Bielski, B		Bob Hacker, C	
55	Jack Davis, G	1962	Tom Brown, HB	
	Bob Pellegrini, C		Walter Rock, G	
	Mike Sandusky, T		Dick Shiner, OB	
	Frank Tamburello, B	1970	Guy Roberts, DE	
-	Ed Vereb B	1971	Dan Bungon, E	
56	Gene Alderton, C	1972	Bob Smith, DB	
	Jack Davis, G		Paul Vellano, DG	
	Mike Sandusky, T	1973	Louis Carter, TB	
57	Rod Breedlove, G		Bob Smith, DB	
	Ed Cooke, E		Paul Vellano, DG	
58	Rod Breedlove, G		Randy White, DT	

	Jim Joyce, B	
1960	Gary Collins, E	
1961	Gary Collins, E	
	Bob Hacker, C	
1962	Tom Brown, HB	
	Walter Rock, G	
	Dick Shiner, OB	
1970	Guy Roberts, DE	
1971	Dan Bungon, E	
1972	Bob Smith, DB	
	Paul Vellano, DG	
1973	Louis Carter, TB	
	Bob Smith, DB	
	Paul Vellano, DG	
	Randy White, DT	
	IA CEI	
EIVI	IC SEI	
Joe Muffler,	DE	1997
Dean Richa		1557
Jan Carinci,		1998
Ralph Lary,		1999
	and the second s	

Bob Pellegrini, C
Mike Sandusky, T
Ed Vereb, B
Bill Walker, E
Jack Davis, G
Mike Sandusky, T
Ed Cooke, E
Ben Scotti, E
Gary Collins, E
Gary Collins, E
Walter Rock, G
Dick Shiner, OB
Guy Roberts, DE
Dan Bungori, E
Bob Smith, DB
Paul Vellano, DG
Louis Carter, TB
Bob Smith, DB

Paul Vellano, DG

200-

200

UPI ALL-ACC

С

DT



Dan Bungori





Bob Smith

ALL-SOUTHERN

CONFERENCE

Bill Guckeyson, B Bill Guckeyson, B

Jim Meade, B

Lu Gambino, B

Ray Krouse, T

Stan Jones, T

Elmer Wingate, E

Ed Modzelewski, B

1935

1936 1937

1947

1949

1950

1951

1952



ALL-ACC ACAD CTIONS

54	John Irvine, C
	George Palahunik, G
55	John Healey, HB
_	Stanley Polyanski G
56	Donald Healey, T
	Mike Sandusky, T
	Tom Selep, FB
60	Dwayne Fletcher, HB
61	Bob Hacker, C
	Dick Novak, OB
63	David Nardo, G
67	Chuck Tine, G
68	Ralph Friedgen, OG
70	Pat Burke, OG
	Jerry Erhard, WB
_	Steve Fromang, C
_	Len Santacroce, C
	Scott Shank, FB
72	Jerry Erhard, E
73	Kim Hoover, WR
174	Bob Avellini, OB
	Jim Brechbiel, DB
	Derick Hams, DT
	Rick Jennings, TB
	Tom Schick, OG
	Phil Wagenheim, P
175	Mike Cielensky, DB
	Kim Hoover, WR
70	John Schultz, WB
76	Jonathan Claibome, S
	Gene Ochap, C
77	Bob Raba, TE
177	Jonathan Claiborne, S
	Ralph Lary, S
· · · ·	Chris Ward, DB
178	Kenny Watson, DT
110	John Baldante, DB
	Glenn Chamberlain, OG
	Scott Collins, OT
	Ralph Lary, S
	Phil Livingston, OT


	000 manot, DE
	Dean Richards, WB
1979	Jan Carinci, WB
	Ralph Lary, S
_	Phil Livingston, OT
	Kyle Lorton, C
	Jim Shaffer, DE
1980	Ralph Lary, S
	Kyle Lorton, C
1981	Mike Mueller, LB
	Brian Riendeau, OG
1982	Joe Aulisi, DE
1983	Greg Harraka, OT
1984	Greg Harraka, OT
	Frank Reich, OB
	Richard Shure, FB
1985	Dolph Tokarczyk, TE
1986	Mark Agent, OT
	Richard Shure, FB
	John Soma, OT
1987	Azizuddin Abdur-Ra'oof, WR
	Bob Arnold, DG
	Ken Oberle, OT
	Richard Shure, FB
	John Soma, OT
1988	Ken Oberle, OT
1989	Dean Green, WR
1990	Rick Fleece, NG
	Barry Johnson, WR
	Glenn Page, LB
	Chad Wiestling, HB
1991	Lubo Zizakovic, DT
1992	Marcus Badgett, WR
	Scott Rosen, S
1993	Russ Weaver, WR
1994	Russ Weaver, WR
	Mike Settles, LB
	Al Wallace, DE
1995	Al Wallace, DE
1996	Al Wallace, DE

1997	Mike Hull, TE
	Eric Ogbogu, DE
1998	Jamie Wu, OG
1999	Kevin Bishop, LB
	Todd Wike, OG
	Jamie Wu, OG
2000	Guilian Gary, WR
	Charles Hill, DT
_	Tony Jackson, SS
_	Tony Okanlawon, CB
2001	Brooks Barnard, P
	Melvin Fowler, C
	Shaun Hill, OB
	Rod Littles, S
	Todd Wike, OG
2002	Brooks Barnard, P
	Nick Novak, PK
_	Steve Suter, PR
	Todd Wike, C
	Madieu Williams, FS
2003	Jeff Dugan, TE
	C.J. Feldheim, DT
	Kyle Schmitt, C
	Nick Novak, PK

	Adam Podlesh, P
	Steve Suter, SP
	Dennard Wilson, S
4	Domonique Foxworth, CB
	Nick Novak, PK
	Adam Podlesh, P
	Kyle Schmitt, C
	Steve Suter, WR
5	Adam Podlesh, P
	Josh Wilson, CB



Richard Shure was on the All-ACC Academic Team in 1984, 1986 and 1987.



Mike Sandusky Bernie Faloney

Joe Muffler

Jonathan Claiborne



4

Ralph Lary, the first ACC football player to be a four-time All-ACC Academic Team choice.



TERPS IN THE HALL OF FAME JERRY CLAIBORNE DICK MODZELEWSK

National Football Foundation College Hall of Fame (1999)

Former Maryland football coach Jerry Claiborne was selected to join 12 legendary college football players and two other coaches among the 1999 class of inductees into the National Football Foundation College Hall of Fame.

Claiborne coached 28 seasons overall between stints at Virginia Tech (1961-70), Maryland (1972- 81) and Kentucky (1982-89), and compiled a 179-122-8 record in the process.

At Maryland, Claibome was named The Sporting News National Coach of the Year in 1974 after winning the Atlantic Coast Conference and finishing the season ranked No. 13 by the Associated Press. He was the District III Coach of the Year in 1973, 1975 and 1976.

In all, Claiborne was the coach of the year

in three different conferences --- Southern (1963), ACC (1973, 75, 76) and Southeastem (1983) --- while leading his teams to 11 bowl games. Throughout his coaching career, he was a strong advocate of the right combination of academics and athletics. In his years as head coach, he had four players named Academic All-America and 87 players earn academic all-conference honors. On the field, he coached 13 All-Americans and 53 who earned all-conference status.

STAN JONES

Pro Football Hall of Fame (1991) National Football Foundation College Hall of Fame (2000)

Stan Jones was the starting right tackle on the Terp defense that allowed only 31 points during 10 regular season games in 1953. With Jones leading the way, Maryland recorded six shutouts and allowed only one team, Georgia, to score more than six points.

It all added up to a 10-0 regular-season for the Terps, who captured the national championship despite an upset loss to Oklahoma in the Orange Bowl.

Jones earned consensus All-America honors in 1953 and was chosen "Outstanding College Lineman of 1953" by the College Football Coaching Board. A fifth-round draft choice of the Chicago Bears, Jones went on to have a lengthy pro career. He spent a majority of his career with the Bears (1954-65) before finishing at Washington (1966).

"I was very prepared for the NFL when I left Maryland," Jones said. "From my coaches who taught me football to my professors who taught me anatomy, physiology and weight training, I received a great education. I couldn't have picked a better place to go."

Jones was inducted into the Pro Football Hall of Fame in 1991 and selected for the College Football Hall of Fame in 2000.



National Football Foundation College Hall of Fame (1993)

Through three All-America years at Maryland and 14 All-Pro years in the National Football League, Dick Modzelewski was always "Little Mo." At 6-0, 235 pounds during his playing days at Maryland, he was one of the bigger collegiate linemen during the early 1950s. He was the second Mo at Maryland, following his older brother Ed, "Big Mo."

Dick Modzelewski played three years at defensive tackle for the Terps on the great teams which were 24-4-1. He became Maryland's first winner of a major national honor when he received the Outland Trophy as the nation's top lineman in 1952. Through his career at Maryland, the Terps fashioned a 22-game unbeaten streak.

At the end of his senior season, Modzelewski was named to every All-America team. He was a second-round draft choice of the Washington

Redskins. He spent 14 seasons in the NFL, with the Redskins, the Pittsburgh Steelers, the New York Giants and Cleveland Browns. Modzelewski was an All-Pro and on NFL championship teams with both the Giants (1956) and the Browns (1964).

Dick Modzelewski was inducted into the National Football Foundation College Hall of Fame in 1993.

BOB PELLEGRINI

National Football Foundation College Hall of Fame (1996)

Bob Pellegrini was recruited to Maryland as a quarterback, but made his name as one of college football's best linemen. In his first season, Pellegrini was a 6-2, 215-pound sophomore guard for the 1953 national champion Terrapins. He would play guard again in 1954 in an era when players went both ways, before switching to center for his senior year to fill a Terrapin void.

As a senior, Pellegrini led Maryland to its second 10-0 regular season and ACC championship in three years as the Terps defeated defending national champion UCLA. He was selected ACC Player of the Year, named consensus All-American and pictured as Herman Hickman's cover boy for Lineman of the Year in 1955.

Pellegrini led the Terps to a 27-4-1 record

over his career, with rankings in the Top 10 each season. He was the first pick in the Nation Football League draft by the Philadelphia Eagles. Pellegrini became one of the building bloc of an Eagle turnaround that took the team to the top of the football world. A losing team when h joined, the Eagles defeated Vince Lombardi's Green Bay Packers for the World Championsh four years later with Bob Pellegrini at linebacker.

Pellegrini was inducted into the National Football Foundation College Hall of Fame December 1996.



ARYLAND FOOTBALL



JACK SCARBAT

Terpy 1

lational Football oundation College lall of Fame (1983)

Jack Scarbath is an integral part of aryland football history. In his first start, e All-America quarterback scored the first uchdown in the new Byrd Stadium, a 21-yard n in the first game of the 1950 season.

Scarbath was the guarterback for head ach Jim Tatum's new split T offense for three asons (1950-52). Scarbath led the Terps a 24-4-1 record, including a perfect 10-0 ason and a 28-13 upset of national champion nnessee in the 1951 Sugar Bowl. Scarbath lled the signals during Maryland's 22-game beaten streak over the course of the 1950. 1 and '52 seasons.

During his stellar career, Scarbath rewrote e Terrapin record book, completing 125 of 260 isses for 2,287 yards, an average of 18.3 yards r completion. In 1951, AP and UPI voters med him honorable mention All-American. In

52, he was honored with first team All-America citations from AP, UPI, International News ervice, Colliers, and Look. He finished runner-up to Oklahoma's Billy Vessels in the 1952 eisman Trophy balloting

A first-round draft choice of the Washington Redskins, Scarbath went on to play with the edskins and Pittsburgh Steelers

He was inducted into the National Football Foundation College Hall of Fame in 1983.

JIM TATUM

lational Football oundation College Iall of Fame (1984)

In a brief time as a college football head ach -- one season at North Carolina (1942, 2-2), one at Oklahoma (1946, 8-3, Gator owl victory over North Carolina State) and ne years at Maryland (1947-55, 73-15-4, 2-2in bowl games) - Jim Tatum had become a aching legend

Tatum's Maryland teams from 1950-55 ere 51-8-2, with a perfect 10-0 record and ugar Bowl victory in 1951. The squad posted)-0 regular-season records in 1953 and 1955 fore both teams were upset by Oklahoma the Orange Bowl. Tatum's 1953 team was eclared national champion, and Tatum was amed national Coach of the Year.

During his career at Maryland, Tatum d the Terps to 19 consecutive wins and an beaten streak of 22 games (21-0-1) during

e 1950, '51 and '52 campaigns. In the 1952 Sugar Bowl, the Terrapins defeated top-ranked ennessee 23-13

Tatum left Maryland following the 1955 season to return to his alma mater, North Carolina, e coached the Tar Heels for three more seasons.

He was inducted into the National Football Foundation College Hall of Fame in 1984.



BOB WARD

National Football Foundation College Hall of Fame (1980)

Bob Ward weighed all of 165 pounds throughout his four-year playing career at Maryland and, even in the early 1950s, that was no size for a lineman. Especially a lineman who was a first team All-America middle guard on defense as a junior in 1950 and a first team offensive guard as a senior in 1951.

The forte of the Maryland teams of the early 1950s was consistency-a winning consistency. During Ward's four years, the team was a combined 32-7-1, winning two bowl games (1949 Gator over Missouri, 1951 Sugar over Tennessee to complete a perfect 10-0 season).

The awards and honors Ward earned as a Maryland player belie physical stature, but speak volumes about the man. He was the MVP of the 1949 Gator Bowl, Maryland's first bowl victory. He was the only player ever to earn All-America honors as both an offensive and defensive position

player. He earned Southern Conference Player of the Year honors as a senior and was chosen Lineman of the Year by the Washington Touchdown Club and the Philadelphia Sportswnters Association in 1951

Bob Ward was inducted into the National Football Foundation College Hall of Fame in 1980.



RANDY WHIT

Pro Football Hall of Fame (1994) **National Football Foundation College** Hall of Fame (1994)

Randy White changed the look of football's defensive lines. At Maryland, and later in an All-Pro National Football League career with the Dallas Cowboys, he was regarded as the quickest defensive lineman to play the game. He could be in an opponent's backfield before a quarterback could make a hand-off.

In 1974, White cleaned up the college football awards plate. He was honored with the Outland and Lombardi trophies as the top collegiate lineman, was ACC Player of the Year, was an unanimous first-team All-America choice, named the Delaware (his home state) Athlete of the Year and named the Amateur Athlete of the Year by the Philadelphia Sportswriters Association.

A first round draft choice of the Dallas Cowboys, White was an All-Pro performer throughout his career and shared Super Bowl MVP honors with Dallas teammate Harvey Martin when the Cowboys defeated Denver in Super Bowl XII.

White's jersey number, 94, has been retired at Maryland. He was inducted into the National Football Foundation College Hall of Fame and the Pro Football Hall of Fame in 1994.





MARYLAND TEAM AWARDS

RAY KROUSE MEMORIAL AWARD MOST VALUABLE PLAYER

1972	Ron Kecman, C
1974	Randy White, DT
1975	John Schultz, WB
1976	Tim Wilson, FB
1977	Ted Klaube, DG
1978	Neal Olkewicz, LB
1979	Brian Matera, LB
1980	Lloyd Burruss, DB
1981	Greg Vanderhout, DG
1982	John Tice, TE
1983	Boomer Esiason, QB
1984	Eric Wilson, LB
1985	Stan Gelbaugh, QB
1986	Chuck Faucette, LB
1987	Kevin Walker, LB
1988	Dan Plocki, PK
1989	Neil O'Donnell, QB
	Scott Saylor, LB
1990	Scott Zolak, QB
1991	Larry Webster, DT
1992	Marcus Badgett, WR
1993	Jason Kremus, WR
1994	Steve Ingram, OT
1995	Jermaine Lewis, WR
1997	Brian Cummings, QB
1998	Eric Barton, LB
1999	LaMont Jordan, TB
2000	Shawn Forte, FS
2001	E.J. Henderson, LB
2002	E.J. Henderson, LB
2003	Scott McBrien, QB
2004	D'Qwell Jackson, LB
2005	D'Qwell Jackson, LB

ALVIN L. AUBINOE
TROPHY
UNSUNG HERO OF THE
SEASON

1956	Al Wharton, T
1957	Wilbur Main, C
1958	Ted Kershner, B
1959	Joe Gardi, T
1960	Leroy Dietrich, C
1961	Dick Barlund, E
1962	Mumis Banner, HB
1963	George Stem, HB
1964	John Kenny, E
1965	Charles Krahling, C
1966	Bobby Collins, B
1967	Pat Baker, B
1968	Rick Carlson, E
1969	Paul Fitzpatrick, B
1970	Robert MacBride, OT
1971	Jeff Shugars, QB

1975	Jim Richey, QT
1976	Bob Raba, TE
1977	Don Rhodes, C
1978	Mike Simon, C
1979	Richard Cummins, QG
1980	Scott Fanz, QT
1981	Todd Wright, C
1982	Frank Kolencik, DG
	John Nash, RB
	Doug Miller, C
1983	Tyrone Furman, DG
1984	Bill Rogers, TE
1985	George Colton, OG
1986	Sean Sullivan, WR
1987	Robert Klein, DG
	Sean Scott, LB
1988	Matt D'Amico, LB
	Dan Plocki, PK
1989	Dean Green, WR
1990	Doug Stump, RB
1991	Greg Hines, LB
1992	Dan Prunzik, WR
1993	Russ Weaver, WR
1994	David Hack, OG
1997	Eric Hicks, DE
1998	John Waerig, TE
1999	Matt Kalapinski, FB
2000	Melvin Fowler, C
2001	Rod Littles, S
2002	James Lynch, FB
	Durrand Roundtree, DE
2003	Bernie Fiddler, FB
	Dennard Wilson, S
2004	Jon Condo, LS
	Rich Parson, WR
	Henry Scott, DT
2005	Ryan McDonald, C
	William Kershaw, LB

1972

1973

1974

1075

Ron Kecman, C

Frank Russell, WR

Ken Scott, DT

lim Richey OT

JOE F. BLAIR AWARD UNSUNG HERO OF THE SEASON 1995 Kevin Plank, SB

ANTHONY C. NARDO MEMORIAL TROPHY

BEST LINEMAN OF THE YEAR

1947	Pat McCarty, G
1948	Gene Kinney, T
1950	Bob Ward, G
1951	Bob Ward, G
1952	William Maletzky, G
1953	Stan Jones, T
1954	Bob Pellegrini, G

1000	minto oundoorty, r
1956	Al Wharton, T
1957	Don Healy, T
1958	Fred Cole, T
1959	Tom Gunderman, G
1960	Gary Collins, E
1961	Bill Kirchiro, T
1962	Dave Crossan, T
1963	Olaf Drozdov, DT
1964	Fred Joyce, G
1965	Dick Absher, E
1966	Dick Absher, E
1967	Jim Lavrusky, LB
1968	Ron Pearson, E
1969	Peter Mattia, DT

1955 Mike Sandusky, T

BOB BEALL, TOMMY MARCOS TROPHY BEST LINEMAN OF THE YEAR

1970	Guy Roberts, DE
1971	Dennis Q'Hara, E
1972	Paul Vellano, OG
1973	Randy White, DT
1974	Randy White, DT
1980	Enc Sievers, TE
1981	Dave Pacella, OT
1982	Dave Pacella, OT
1983	Ron Solt, QG
1984	Kevin Glover, C
1985	J.D. Maarleveld, OT
1986	Billy Hughes, C
1987	Billy Hughes, C
1988	Mark Agent, C
1989	Mike Kiselak, QG
1990	Clarence Jones, OT
1991	Mitch Suplee, C
1992	Steve Ingram, OT
1993	Steve Ingram, QT
1994	Steve Ingram, QT
1995	Johnnie Hicks, DT

THE TEKE TROPHY SERVICE OVER FOUR

YE/	NRS	
1949	John Idzik, B	
1950	John Idzik, B	
1951	Bob Ward, G	
1952	Ed Fullerton, B	
1953	Bernie Faloney, B	
1954	John Irvine, C	
1955	Bob Pellegrini, C	
1956	Mike Sandusky, T	
1957	Gene Alderton, C	
1958	Bob Rusevlyan, B	
1959	Kurt Schwarz, T	
1960	Vincent Scott, E	

TERRAPIN CLUB AWARD GREATEST CONTRIBUTION TO FOOTBALL

1961

1962

1963

1964

1965

1966

1967

1968

1969

1970

1971

1972

1973

1974

Gary Collins, E

Tom Brown, HB

Bob Burton, HB

Qlaf Drozdov, DT

George Stem, B

Dick Absher, E

Lou Stickel, B

Billy Lovett, FB

Ken Dutton, DB

Peter Mattia, DT

Tommy Miller, B

Paul Vellano, DG Randy White, DT

Don Ratliff, E

975	LeRo, Hughes, DE
976	Rob Raba, TE
977	Brad Carr, LB
978	Dean Richards, WR
979	James Shaffer, DE
980	Lloyd Burruss, HB
981	Charlie Wysocki TB
982	Mike Corvino, DG
983	Boomer Esiason, QB
984	Eric Wilson, LB
985	Rick Badanjek, FB
986	Chuck Faucette, LB
987	Ferrell Edmunds, TE
988	Dan Plocki, PK
989	Mark Agent, C
990	Barry Johnson, WR
991	Larry Webster, DT
992	Mike Jarmolowich, LB
993	Mark Mason, RB
994	Steve Ingram, QT
995	Jermaine Lewis, WR
997	Buddy Rodgers, RB
998	Kendall Ogle, LB
999	Jermaine Arrington, WR
	Jason Hatala, WR
	Aaron Thompson, LB
000	Jason Hatala, WR
001	Melvin Fowler, C
	Aaron Thompson, LB
002	Matt Crawford, QT
003	Curome Cox, CB
004	Domonique Foxworth, DB
005	D'Qwell Jackson, LB

2

2

HAPYLAND FOOTBAL

A.V. WILLIAMS AWARD

OUTSTANDING AND CONSPICUOUS

955	Ronnie Waller, HB	
956	Lynn Beightol, OB	
	Jack Davis, G	
957	Howie Dare, HB	
958	Bob Rusevlyan, OB	
959	Allen Bunge	
960	Dale Betty, OB	
961	Donald Brown	
962	Clayton Beardmore	
963	Samuel Bossert	
964	Bob Kopinsky	
965	Donald Dunphy	
966	Frank Costello	
967	Robert Karch	
968	Roland Merritt, DE	
969	David Reiss	
970	John Baker	
971	James Nomis	
972	Vince Struble	
973	Al Neville, QB	
974	Tyrone Neal	
975	LeRoy Hughes, DE	
976	Bob Raba, TE	
	Gene Ochap, C	
977	Brad Carr, LB	
978	Dean Richards, WR	
979	James Shaffer, DE	
980	Enc Sievers, TE	
981	Bnan Riendeau, OG	
982	Dave Pacella, OT	
983	Boomer Esiason, QB	
984	Eric Wilson, LB	
985	Scott Schankweiler, LB	
986	Lewis Askew, DG	
987	Robert Klein, DG	
988	Chad Sydnor, DB	
989	Bren Lowery, TB	
990	Barry Johnson, WR	
991	Lubo Zizakovic, DT	
993	Ed Regan, OG	
994	Corey Holobetz, TE	
995	Mike Settles, LB	
997	Pat Ward	
998	Paul Jackson, S	
999	Erwyn Lyght, DE	
000	Matt Kalapinski, FB	
001	Shaun Hill, OB	
	Tony Jackson, S	
002	Scooter Monroe, WR	
003	Leroy Ambush, LB	
004	Ray Custis, DB	
005	Derek Miller, TE	

JIM TATUM MEMORIAL AWARD

LINEMAN OF THE YEAR

Kurt A. Schwartz, OT 1959 Thomas E. Sankovich, OT 1960 1961 Bill Kirchiro, OG 1962 David Crossan, OT 1963 Olaf Drozdov, OT 1964 Larry Bagranoff, DT 1965 Larry Bagranoff, DT Thomas Cichowski, OT 1966 1967 Tom Myslinski, OT Thomas Plevin, DT 1968 Peter Mattia, DT 1969 1970 Peter Mattia, DT 1971 Guy Roberts, LB Paul Vellano, DG 1972 Randy White, DT 1973 1974 Randy White, DT 1975 Marion Koprowski, OT Paul Divito, DG 1976 Joe Campbell, DT 1977 Ted Klaube, DG Charles Johnson, DT 1978 1979 Kervin Wyatt, OG 1980 Ed Gall, DT 1981 Greg Vanderhout, DG 1982 Mark Duda, OT 1983 Ron Solt, OG Kevin Glover, OT 1984 1985 Leonard Lynch, OG 1986 Bruce Mesner, DG Robert Arnold, DG 1987 1988 Warren Powers, DT 1989 Mike Kiselak, OG 1990 Jack Bradford, LB Rick Fleece, NG 1991 Larry Webster, DT 1992 Steve Ingram, OT 1993 Steve Ingram, OT 1994 Steve Ingram, OT 1995 Johnnie Hicks, DL 1997 John Feugill, OT Delbert Cowsette, NT 1998 1999 John Waerig, TE Jamie Wu, OG 2000 Kris Jenkins, DT 2001 Charles Hill, NT Todd Wike, C 2002 2003 Randy Starks, DT 2004 Shawne Merriman, DE 2005 Conrad Bolston, DT

GE	ORGE C. COO
М	EMORIAL
AV	NARD
HIG	HEST ACADEMIC
AVI	ERAGE
1962	Don White, OB

1963 David Nardo, E 1964 David Nardo, E 1965 Bruce Springer, B 1966 Larry Bagranoff, OT 1967 Chuck Tine, OT 1968 Ralph Friedgen, OG 1969 Ralph Friedgen, OG Bill Grant, E 1970 Pat Burke, OG Steve Fromang, OT 1971 Steve Fromang, OT 1972 1973 James Martell, E 1974 Kim Hoover, WR 1975 Kim Hoover, WR 1976 Jonathan Claiborne, S Jonathan Claiborne, S 1977 1978 Joe Muffler, DE 1979 Ralph Lary, S Ralph Lary, S 1980 Mark Sobel, DE 1981 1982 Greg Harraka, C 1983 Greg Harraka, C 1984 Greg Harraka, C Dolph Tokarczyk, TE 1985 1986 Richard Shure, FB 1987 Richard Shure, FB 1988 John Rugg, OG 1989 Mark Agent, C 1990 Ken Oberle, OT 1991 Mitch Suplee, C 1992 Dave Marrone, LB 1993 Erick Wood, LB 1994 Corey Holobetz, TE 1995 Ken Lytle, PK 1997 Ryan Rezzelle, OT Ryan Rezzelle, OT 1998 1999 Jamie Wu, OG Brian Kopka, PK 2000 2001 Charles Hill, NT Todd Wike, C 2002 2003 C.J. Feldheim, NT 2004 Nick Noval, PK 2005 Ryan McDonald, C

OOK DR. JOHN E. FABER AWARD

IRON MAN AWARD

992	John Kaleo, OB
993	Scott Milanovich, OB
994	Jamie Bragg, C/DT
998	Kendall Ogle, LB
999	Jamie Wu, OG
000	Scott Rudolph, LS
001	Durrand Roundtree, DL
002	Durrand Roundtree, DL
003	Jeff Dugan, TE
	Leon Joe, LB
004	Kyle Schmitt, C
005	Vernon Davis, TE

OUTSTANDING SPECIALIST

1988	Ricky Johnson, TB	
	Scott Whittier, LB	
1989	Ricky Johnson, TB	
1990	Scott Zolak, OB	
1991	Troy Jackson, RB	
1992	John Kaleo, OB	
1993	Jermaine Lewis, WR	

TOP SPECIAL TEAMS PERFORMER

1988	Mark Agent, C
1989	Mike Kiselak, OG
1990	Clarence Jones, OT
1991	Mitch Suplee, C
1992	Steve Ingram, OT
1993	Steve Ingram, OT
1995	Chad Scott, CB
1997	Lewis Sanders, FS
1998	Brian Kopka, PK
1999	Brian Kopka, PK
2000	Brooks Barnard, P
	Brian Kopka, PK
2001	Brooks Barnard, P
2002	Brooks Barnard, P
	Steve Suter, PR
2003	Jon Condo, LS
2004	Adam Podlesh, P
2005	Adam Podlesh, P

HAMMER AWARD

1988_	Chad Sydnor, CB	
1989	Eddie Tomlin, S	
1990	Glenn Page, LB	
1991	Mike Jarmolowich, LB	
1992	Scott Rosen, S	

COACHES AWA R Ricky Johnson, TB

Offe	ensive Back
1952	Chet Hanulak, HB
1953	Ralph Felton, FB
1954	Ron Waller, HB
1955	Ed Vereb, HB
1956	Fred Hamilton, HB
1957	Bob Rusevlyan, OB
1958	Bob Rusevlyan, OB
1959	Jim Joyce, FB
1960	Dale Betty, OB
1961	Dick Shiner, QB
1962	Tom Brown, HB
1963	Dick Shiner, HB
1964	Tom Hickey, HB
1965	Walt Marcinak, HB
1966	Alan Pastrana, OB
1967	Billy Lovett, FB
1968	Billy Lovett, FB
1969	Tom Miller, FB
1970	Art Seymore, HB
1971	Al Neville, OB
1972	Bob Avellini, OB
1973	Louis Carter, TB
1974	Louis Carter, TB
1975	John Schultz, WB
1976	Mark Manges, OB
1977	Larry Dick, OB
	George Scott, HB
1978	Steve Atkins, TB
1979	Charlie Wyscoki, TB
1980	Charlie Wyscoki, TB
1981	Boomer Esiason, QB
1982	Boomer Esiason, QB
	Willie Joyner, RB
1983	Willie Joyner, RB
1984	Rick Badanjek, FB
1985	Rick Badanjek, FB
1986	Tommy Neal, RB
1987	Bren Lowery, RB

1900	Nicky Johnson, TD	1010
1989	Ricky Johnson, TB	1980
1990	Scott Zolak, OB	1981
1991	Troy Jackson, RB	1982
1992	John Kaleo, OB	1983
1993	Jermaine Lewis, WR	1984
1994	Allen Williams, RB	1985
1995	Buddy Rodgers, RB	1986
		1987
Off	ensive	1988
Lind	eman	1989
1952	Tom Cosgrove C	1990
1953	Marty Crytzer, E	1991
1954	Jack Bowersox, G	1992
1955	Russell Dennis, E	1993
1956	Al Wharton, OT	1994
1957	Tom Gunderman, G	1995
1958	Fred Cole, OT	-
1959	Tom Gunderman, G	– De
1960	Bob Hacker, C	1952
1961	Roger Shoals, OT	1953
1962	Roger Shoals, OT	1954
1963	Gene Feher, C	1955
1964	Joe Frattaroli, C	1956
1965	Matt Arbutina, OT	1957
1966	Tom Cichowski, OT	1958
1967	Ron Pearson, OG	1959
1968	Bill Meister, OG	1960
1969	Bill Meister, OG	1961
1970	Pat Burke, OG	1962
1971	Tim Brannon, OG	1963
1972	Tim Brannon, OG	1964
1973	Bart Purvis, OG	1965
1974	Stan Rogers, OG	1966
1975	Marion Koprowski, OT	1967
1976	Ed Fulton, OG	1968
	Tom Shick, OT	1969
1977	Mike Yeates, OG	1970
1978	Eric Sievers, TE	1971

9	Kerwin Wyatt, OG
0	Eric Sievers, TE
1	Dave Pacella, OT
2	Dave Pacella, OT
2 3	Ron Solt, OG
4	Kevin Glover, C
5	J.D. Maarleveld, OT
5 6	Billy Hughes, C
7	Billy Hughes, C
8	Mark Agent, C
9	Mike Kiselak, OG
0	Clarence Jones, OT
1	Mitch Suplee, C
1 2	Steve Ingram, OT
3	Steve Ingram, OT
4	Steve Ingram, OT
5	Darryl Gilliam, OT
efe	ensive Back

952

952	Ed Fullerton, HB
953	Dick Nolan, HB
954	Joe Homing, HB
955	Lynn Beightol, OB
956	Bob Rusevlyan, OB
957	Bob Layman, HB
958	Jim Joyce, FB
959	Dwayne Fletcher, HB
960	Jim Davidson, HB
961	Tom Brown, HB
962	Joe Hrezo, LB
963	Ernie Anzzi, HB
964	Bob Sullivan, HB
965	Fred Cooper, HB
966	Lou Stickel, HB
967	Bob Colbert, HB
968	Kenny Dutton, HB
969	Tony Greene, S
970	Tony Greene, S
971	Larry Marshall, HB

Bob Smith, S 1973 Harry Walters, HB 1974 Harry Walters, HB 1975 Kevin Benson, LB 1976 Brad Carr, LB Brad Carr, LB 1977 1978 Neal Olkewicz, LB 1979 none Brian Matera, LB 1980 1981 Llyod Burruss, HB 1982 Darnelll Dailey, LB 1983 none 1984 Clarence Baldwin, HB 1985 Al Covington, S 1986 Al Covington, S Keeta Covington, CB 1987 Chad Sydnor, CB 1988 Chad Sydnor, CB 1989 Eddie Tomlin, S 1990 Glenn Page, LB 1991 Mike Jarmolowich, LB 1992 Scott Rosen, DB 1993 Orlando Strozier, DB Andreal Johnson, CB 1994 1995 Chad Scott, CB

Defensive Lineman

952	John Adelman, E
953	Bob Morgan, T
954	Tom McLuckie, G
955	Mike Sandusky, T
956	Mike Sandusky, T
957	Rod Breedlove, G
958	Ben Scotti, E
959	Rod Breedlove, G
960	Tom Sankovich, T
961	Dave Crossan, T
962	Walter Rock, G

1963	Joe Ferrante, G
1964	Olaf Drozdov, DT
1965	Larry Bagranoff, DT
1966	Jim Lavrusky, DT
1967	Mike Grace, DG
1968	Henry Gareis, DE
1969	Peter Mattia, DT
1970	Guy Roberts, DE
1971	Chris Cowdrey, DE
1972	Paul Vellano, DG
1973	Randy White, DT
1974	Randy White, DT
1975	Paul Divito, DG
1976	Joe Campbell, DT
1977	Ted Klaube, DG
1978	Charles Johnson, DT
1979	Bruce Palmer, DG
1980	James Shaffer, DE
1981	Ed Gall, DT
1982	Greg Vanderhout, DG
1983	none
1984	Pete Koch, DG
1985	Bruce Mesner, DG
1986	Bruce Mesner, DG
1987	Ted Chapman, DT
1988	Warren Powers, DT
1989	Larry Webster, DT
1990	Rick Fleece, DG
1991	Larry Webster, DT
1992	Darren Drozdov, DT
1993	Jaime Flores, DE
1994	Jamie Bragg, DT
1995	Johnnie Hicks, DT

Note: These awards were discontinued after 1995.

FRAK SCHOLARSHIP

Adam Podlesh

The Samuel J. and Ethel LeFrak Foundation donated \$1 million in 2003 to establish the Samuel J. LeFrak Scholars Fund at the University of Maryland.

The gift will fund annual LeFrak Scholars in the sports of men's basketball, football and men's track. Beginning in 2004-05, the three LeFrak scholarships have been awarded annually, concurrently and in perpetuity to three studentathletes who exhibit extraordinary athletic ability, leadership and academic achievement.

Men's basketball player Nik Caner-Medley was the first-ever recipient of the LeFrak Scholarship at Maryland

for the 2003-04 season and Sean Lowe earned the honor for men's track. Punter Adam Podlesh is this year's recipient from the football team.

Prior to his death in April 2003, Samuel J. LeFrak, a 1940 graduate of the University of Maryland and one of its most distinguished alumni, was chairman of the Lefrak Organization, one of the world's largest private development companies. The firm's accomplishments include building Lefrak City, a community of apartments, stores and office buildings in Queens, N.Y.; and creating and developing Battery Park City in New York City, as well as Newport, a \$10 billion mixed-use community in New Jersey on 600 acres overlooking the Hudson River.

While a student at Maryland, LeFrak was a varsity track letterman, president of the Latch Key Honor Society, and an officer of his class and of Tau Epsilon Phi.

"In keeping with Dr. LeFrak's dedicated support of the university for more than 60 years, the foundation is happy to sustain his wishes to help the school in its many endeavors to maintain high scholastic and athletic standards," said Deborah Dolan, director of the LeFrak Foundation.

Said athletics director Deborah A. Yow, "The LeFrak scholar-athletes will serve as role models to young people across the country. We are very grateful for the generosity of Dr. and Mrs. LeFrak."



Samuel J. LeFrak

170 - TERPS IN THE PROS 171 - ALL-TIME IN THE NFL 174 - ALL-TIME DRAFT PICKS 176 - NFL PLAYERS BY POSITION

76

d p

IF PRU

2

178 - FRANK REICH: KING OF THE COMEBACK

TERPS IN THE PROS

NFL

Rob Abiamiri	TE	Baltimore Ravens
Eric Barton	LB	New York Jets
C.J. Brooks	OG	Miami Dolphins
John Condo	LS	New England Patriots
Curome Cox	FS	Denver Broncos
Jeff Dugan	TE	Minnesota Vikings
Melvin Fowler	OG	Buffalo Bills
Domonique Foxworth	CB	Denver Broncos
E.J. Henderson	LB	Minnesota Vikings
Eric Hicks	DE	Kansas City Chiefs
Shaun Hill	OB	San Francisco 49ers
Kris Jenkins	DT	Carolina Panthers
Leon Joe	LB	Chicago Bears
LaMont Jordan	RB	Oakland Raiders
Shawne Merriman	DE	San Diego Chargers
Nick Novak	K	Arizona Cardinals
Eric Ogbogu	DE	Dallas Cowboys
Bruce Perry	RB	Philadelphia Eagles
Lewis Sanders	CB	Houston Texans
Kyle Schmitt	С	Arizona Cardinals
Chad Scott	CB	New England Patnots
Randy Starks	DT	Tennessee Titans
Al Wallace	DE	Carolina Panthers
Madieu Williams	FS	Cincinnati Bengals
Dennard Wilson	DB	Washington Redskins

Kyle Schmitt C Cologne Centurions/Anizona Curtis Williams WR Berlin Thunder/Giants

ARENA FOOTBALL LEAGUE

Delbert Cowsette	OL/DL	New York Dragons
Latrez Hamson	WR/LB	New York Dragons
Charles Hill	OL/DL	Orlando Predators
John Kaleo	OB	Columbus Destroyers
Marlon Moye-Moore	FB/LB	Orlando Predators

CFL
5 10

Renard Cox	DB	Hamilton Tiger-Cats
Scott McBrien	OB	Montreal Alouettes
Geroy Simon	SB	B.C. Lions


Chad Scott



Scott McBrien played for the Rhein Fire in NFL Europe in 2005 before moving on to the Montreal Alouettes in the Canadian Football

League.

Shawne Merriman







LaMont Jordan



Domonique Foxworth



John Kaleo led the Tampa Bay Storm to the Arena Bowl XVII championship in 2003. He is now with the Columbus Destroyers.

E.J. Henderso

LL-TIME TERPS IN THE NFL

AZIZUDDIN ABDUR-RA'OOF, WR Kansas City (1988-89)

ROB ABIAMIRI, TE Baltimore (2005-)

DICK ABSHER, LB-K Washington (1967) Atlanta (1967-68) New Orleans (1969-71) Philadelphia (1972)

JOHN ALDERTON, DE Pittsburgh (1953)

O'BRIEN ALSTON, LB Indianapolis (1988-92)

STEVE ATKINS, RB Green Bay (1979-81) Philadelphia (1981)

JESS ATKINSON, PK N.Y. Giants (1985) St. Louis (1985) Washington (1986-87) Indianapolis (1988)

BOB AVELLINI, QB Chicago Bears (1975-83) N.Y. Jets (1984)

RICK BADANJEK, FB Washington (1986) Atlanta (1987-88)

BROOKS BARNARD New England (2003) Green Bay (2004)

ERIC BARTON, LB Oakland (1999-2003) N Y. Jets (2004-)

DICK BIELSKI, FB-TE-PK Philadelphia (1955-59) Dallas (1960-61) Baltimore Colts (1962-63)

ALVIN BLOUNT, RB Dallas (1987)

ROD BREEDLOVE, LB Washington (1960-64) Pittsburgh (1965-67)

BROOKE BREWER, HB Cleveland (1921) Akron (1922)

C.J. BROOKS, G Miami (2005-)

DONALD BROWN, DB Miami (1986) San Diego (1986) N.Y. Giants (1987)

J.B. BROWN, DB Miami (1989-96)

Pittsburgh (1997) Anzona (1998) Detroit (1999-2000)


TOM BROWN, S Green Bay (1964-68) Washington (1969)

LLOYD BURRUSS, S Kansas City (1981-91, 1993) Denver (1992)

HARRY BUTSKO, LB Washington (1963)

JOE CAMPBELL, DE New Orleans (1977-78) Oakland (1979-81) Tampa Bay (1981)

LOUIS CARTER, RB Oakland (1975) Tampa Bay (1976-78)



TED CHAPMAN, DE L.A. Raiders (1987)

TOM CICHOWSKI, T

FRED COLE, G L.A. Chargers (1960)

Denver (1967-68)

GARY COLLINS, FL-P Cleveland (1962-71)

LLOYD COLTERYAHN, E Baltimore Colts (1954-56)

GEORGE COLTON, G New England (1987)

JON CONDO, LS New England (2005-)

ED COOKE, DE

Chicago Bears (1958) Philadelphia (1958) Baltimore Colts (1959) N Y. Titans (1960-62) N Y. Jets (1963) Denver (1964-65) Miami (1966-67)

JIM CORCORAN, QB Boston (1968)

DELBERT COWSETTE, DL Indianapolis (2000) Washington (2000-2002) N.Y. Giants (2004)

CUROME COX, CB Denver (2005-)

RENARD COX, DB Jacksonville (2001)

CLIFF CROSBY, DB Cincinnati (1999) St. Louis (1999) Indianapolis (2000-03) Kansas City (2004-)

DAVE CROSSAN, C Washington (1965-69)

DAVE D'ADDIO, RB Detroit (1984)

MATT D'AMICO, LB Cincinnati (1989)

JACK DAVIS, G Boston (1960)

CHRIS DOWNS, RB Oakland (2004)

DARREN DROZDOV, DT Denver (1993)

MARK DUDA, DT St. Louis (1983-87)

JEFF DUGAN, TE Minnesota (2004-)

FERRELL EDMUNDS, TE Miami (1988-92) Seattle (1993-94)

STAN GELBAUGH, QB Buffalo (1986-89) Seattle (1992-95)

O'NEIL GLENN, OT New England (1991)

KEVIN GLOVER, C Detroit (1985-97) Seattle (1998-99)

BOOMER ESIASON, QB

Cincinnati (1984-92, 1997) N.Y. Jets (1993-95) Anzona (1996-97)



CHUCK FAUCETTE, LB San Diego (1987-88)

RON FAZIO, TE Philadelphia (1987)

RALPH FELTON, LB Washington (1954-60) Buffalo (1961-62)

JOHN FEUGILL, OL Denver (2000-01)

ANDY FLETCHER, FB Buffalo (1920)

MELVIN FOWLER, OL Cleveland (2002-05) Buffalo (2006-)

DOMONIQUE FOXWORTH, CB Denver (2005-)

ED FULLERTON, DB Pittsburgh (1953)

ED FULTON, G L.A. Rams (1978) Buffalo (1979)

LU GAMBINO, HB Baltimore Colts (1948-49)

TONY GREENE, CB Buffalo (1971-79)

CHET HANULAK, HB Cleveland (1954, 1957)

DON HEALY, T Chicago (1958-59) Dallas (1960-61) Buffalo (1962)

E.J. HENDERSON, LB Minnesota (2003-)

BO HICKEY, RB Denver (1967)

ERIC HICKS, DE Kansas City (1998-)

CHARLES HILL, DL Houston Texans (2002) Chciago (2003) Carolina (2004-05)

SHAUN HILL, QB Minnesota (2002-05) San Francisco (2006-)

STEVE INGRAM, OL Tampa Bay (1995) Jacksonville (1999)

BEN JEFFERSON, OT Indianapolis (1989-90)

KRIS JENKINS, DL Carolina Panthers (2001-)

RICK JENNINGS, WR Oakland (1976-77) Tampa Bay (1977) San Francisco (1977)

LEON JOE, LB Arizona (2004) Chicago (2005-)

BAL

FOOT

AND

BARRY JOHNSON, WR Denver (1991-92)

CHARLES JOHNSON, NT Green Bay (1979-80, 1983)

VERNON JOINES, WR Cleveland (1989-90) Denver (1991)

CLARENCE JONES, OT N Y. Giants (1991-94) St. Louis Rams (1995) New Orleans (1996-98) Carolina (1999)

STAN JONES, G-T-DT Chicago Bears (1954-65) Washington (1966)

LAMONT JORDAN, RB New York Jets (2001-04) Oakland (2005-

WILLIE JOYNER, RB Houston (1984)



Kris Jenkins was named a first team All-Pro and drew acclaim as one of the best defensive players in football in leading the Carolina Panthers to Super Bowl XXXVIII.

VINCE KINNEY, WR Denver (1978-79)

BILL KIRCHIRO, G Baltimore Colts (1962)

MIKE KISELAK, OL Dallas (1998-99)

PETE KOCH, DE Cincinnati (1984) Kansas City (1985-88) L.A. Raiders (1989-90)

RAY KROUSE, DT N.Y. Giants (1951-55) Detroit (1956-57) Baltimore Colts (1958-59) Washington (1960)

PETE LADYGO, G Pittsburgh (1952, 1954)

JERMAINE LEWIS, WR Baltimore Ravens (1996-2001) Houston Texans (2002) Jacksonville (2003-04)

JOHN LOOKABAUGH, E Washington (1946-47)

JAMES LYNCH, FB Minnesota (2003) Miami (2004) J.D. MAARLEVELD, T Tampa Bay (1986-87)

MARK MANGES, QB St. Louis (1978)

LARRY MARSHALL, KR-DB Kansas City (1972-73) Minnesota (1974) Philadelphia (1974-77) L.A. Rams (1978)

JIM MEADE, FB Washington (1939-40)

SHAWNE MERRIMAN, LB San Diego (2005-)

ROLAND MERRITT, WR Washington (1970)

BRUCE MESNER, DT Buffalo (1987) Kansas City (1988)

SCOTT MILANOVICH, QB Tampa Bay (1996-99)

STEVE MIKE-MAYER, PK San Francisco (1975-76) Detroit (1977) New Orleans (1978) Baltimore Colts (1979-80)

JAMES MILLING, WR Atlanta (1988-91) N.Y. Giants (1991) CHARLIE MILLS, FB

CHARLIE MILLS, FB Buffalo (1920)

DICK MODZELEWSKI, DT Washington (1953-54)

Pittsburgh (1955-64) N.Y. Giants (1956-63) Cleveland (1964-66)

ED MODZELEWSKI, FB Pittsburgh (1952) Cleveland (1955-59)

TOMMY MONT, QB Washington (1947-49)

BOB MORGAN, T Chicago Cardinals (1954) Washington (1954)

JOE MOSS, T Washington (1952)

MATT MURPHY, TE Detroit (2002) Houston Texans (2003-05)

CHIP MYRTLE, LB Denver (1967-72) San Diego (1974)

RENALDO NEHEMIAH, WR San Francisco (1982-84)

ED NICKLA, G Chicago (1959)

DICK NOLAN, DB N.Y. Giants (1954-57, 1959-61) Chicago Cardinals (1958) Dallas (1962)

JACK NORRIS, E Staten Island (1932)

NICK NOVAK, PK Washington (2005) Arizona (2005-)

NEIL O'DONNELL, QB Pittsburgh (1990-95) N Y. Jets (1996-97) Cincinnati (1998) Tennessee (1999-2003)

ERIC OGBOGU, LB N.Y. Jets (1998-2001) Cincinnati (2002) Dallas (2003-)

KENDALL OGLE, LB Cleveland (1999-2000)

TONY OKANLAWON, DB San Diego (2002-04)

NEAL OLKEWICZ, LB Washington (1979-89) DAVE PACELLA, G-C Philadelphia (1984)

ALAN PASTRANA, QB Denver (1969-70)

BOB PELLEGRINI, LB Philadelphia (1956, 1958-61) Nashington (1962-65)

PHIL PERLO, LB Houston (1960)

BRUCE PERRY, RB Philadelphia (2004-)

DAN PLOCKI, K Cleveland (1989)

WARREN POWERS, DE Denver (1989-92)

ROB RABA, TE V Y. Jets (1977-79) Baltimore Colts (1980) Nashington (1981)

DON RATLIFF, DE Philadelphia (1975)

FRANK REICH, QB Buffalo (1985-94) Carolina (1995) N.Y. Jets (1996) Detroit (1997-98)



GUY ROBERTS, LB Houston (1972-75) Allanta (1976) Miami (1977)

WALTER ROCK, T San Francisco (1963-67) Vashington (1968-73)

JEFF RODENBERGER, RB New Orleans (1987)

STAN ROGERS, T Denver (1975)

DURRAND ROUNDTREE, DE ndianapolis (2004) LEWIS SANDERS, DB Cleveland (2000-04) Houston (2005-)

MIKE SANDUSKY, T-G Pittsburgh (1957-65)

JACK SCARBATH, QB Washington (1953-54) Pittsburgh (1956)

SCOTT SCHANKWEILER, LB Buffalo (1987)

KYLE SCHMITT, OL Arizona (2006-)

KEN SCHROY, S N.Y. Jets (1977-84)

JOHN SCHULTZ, WR Denver (1976-78)

CHAD SCOTT, DB Pittsburgh (1997-2004) New England (2005-)

SEAN SCOTT, LB Dallas (1988)

BEN SCOTTI, DB Washington (1959-61) Philadelphia (1962-63) San Francisco (1964)

DICK SHINER, QB Washington (1964-66) Cleveland (1967) Pittsburgh (1968-69) N Y. Giants (1970) Atlanta (1971-73) New England (1973-74)

ROGER SHOALS, T Cleveland (1963-64) Detroit (1965-70) Denver (1971)

ERIC SIEVERS, TE San Diego (1981-88) L.A. Rams (1988) New England (1989-90)

GEROY SIMON, WR Tampa Bay (1997)

IRV SMITH, DB Washington (1993)

JERRY SNYDER, HB N.Y. Giants (1929) Staten Island (1930)

RON SOLT, G Indianapolis (1984-88, 1992) Philadelphia (1988-91)

RANDY STARKS, DT Tennessee (2004-) CHAD SYDNOR, DB Chicago (1989)

RATCLIFF THOMAS, LB Indianapolis (1998-2001)

JOHN TICE, TE New Orleans (1983-91) Minnesota (1992-94)

MIKE TICE, TE Seattle (1981-88, 1990-92) Washington (1989) Minnesota (1993, 1995)

STEVE TRIMBLE, DB Denver (1981-83)

BILLY VAN HEUSEN, SE-P Denver (1968-76)

ED VEREB, HB Washington (1960)

JOHN WAERIG, TE Detroit (2001)

KEVIN WALKER, LB Cincinnati (1988-92)

AL WALLACE, DE Philadelphia (1997-99) Chicago (2000) Carolina (2002-)

RON WALLER, HB-KR L.A. Rams (1955-58) L.A. Chargers (1960)

LARRY WEBSTER, DT Miami (1992-94) Cleveland (1995) Baltimore Ravens (1996-2001) N.Y. Jets (2002) RANDY WHITE, DT Dallas (1975-88)

WALTER WHITE, TE Kansas City (1975-79)

TODD WIKE, OG Oakland (2004)

MADIEU WILLIAMS, DB Cincinnati (2004-)

DENNARD WILSON, DB Washington (2004-)

ERIC WILSON, LB Buffalo (1985-86) Washington (1987)

TIM WILSON, RB-TE Houston (1977-82) New Orleans (1983-84)

ELMER WINGATE, DE Baltimore Colts (1953)

JOHN WRIGHT, FB Baltimore Colts (1947)

KERVIN WYATT, LB N.Y. Giants (1980)

FRANK WYCHECK, HB Washington (1993-94) Houston/Tennessee (1995-2003)

SCOTT ZOLAK, QB New England (1991-98) Miami (1999)

Note: Additions or corrections to the above list should be submitted to the Maryland media relations office.

TERPS AS COACHES IN THE NFL

Maryland Head Coaches to Coach In NFL

Bobby Ross Maryland (1982-86) San Diego Chargers (1992-96)

Detroit Lions (1997-2000)
Lou Saban
Maryland (1966)
Boston Patriots (1960-61)
Buffalo Bills (1962-65, 1972-76)

Denver Broncos (1962-05, 1972-197)
Clark Shaughnessy
Maryland (1942, 1946)
Los Angeles Rams (1948-49)

Los Angeles Rams (1948-49) Maryland Players

to Coach In NFL Dick Modzelewski

Cleveland Browns (1977) Dick Nolan

San Francisco 49ers (1968-75) New Orleans Saints (1978-80)




Lou Saban



C. Shaughnessy

Bobby Ross

Mike Tice Minnesota Vikings (2001-05) Ron Waller San Diego Chargers (1973)



ANDUSKY, T-G

ALL-TIME NFL DRAF PICKS

FIRST ROUND PICKS

1952	Ed Modzelewski, B (5)	Pittsburgh
1953	Jack Scarbath, B (2)	Washington
1954	Bernie Faloney, B (10)	San Francisco
1955	Dick Bielski, B (8)	Philadelphia
1956	Bob Pellegrini, C (3)	Philadelphia
_	Ed Vereb, B (11)	Washington
1962	Gary Collins, E	Cleveland Boston (AFL)
1975	Randy White, DT (2)	Dallas
1977	Joe Campbell, DE (7)	New Orleans
1984	Pete Koch, DE (16)	Cincinnati
	Ron Solt, OG (19)	Indianapolis
1997	Chad Scott, DB (24)	Pittsburgh
2005	Shawne Merriman, DE (12)	San Diego
2006	Vernon Davis, TE (6)	San Francisco






Ed Vereb






Jack Scarbath










Bob Pellegrini



Pete Koch



Shawne Merriman Vernon Davis

17	Lynn Beightol, B	Green Bay
22	George Albrecht, B	Detroit
26	George Palahunik, G	Philadelphia

1956

1	Bob Pellegrini, C	Philadelphia
1	Ed Vereb, B	Washington
8	Russ Dennis, E	Green Bay
10	Bob Laughery, B	Green Bay
11	Tom Selep, B	Detroit

1957

4	Mike Sandusky, T	San Francisco
14	Joe Lazzarino, T	Los Angeles Rams
15	Gene Alderton, C	Detroit
16	Ed Heuring, E	Chicago Bears
17	Frank Tamburello, B	Cleveland
18	Al Wharton, G	Chicago Bears
23	Jack Healy, B	New York Giants
29	Howie Dare, B	Green Bay

1958

3 Ed Cooke, E	Chicago Bears
3 Don Healy, T	Chicago Bears
28 Wilbur Main, B	Chicago Bears
1959 6 Fred Cole, G	Chicago Bears
14 Kurt Schwarz, G	Washington
1960	

3 Rod Breedlove, G	San Francisco

1961

16 Roger Shoals, T	Cleveland
17 Everett Cloud, B	Dallas

6	Bill Guckeyson, B
	944 Tommy Mont, B
16	945 Bill Byrd, C Lu Gambino, B
	946 Don Gleasner, E
	947 Emile Fritz, G

1948

1937

28	Harry Bonk, B	Boston

1950

20	Fred Davis, E	Detroit
25	Jim Brasher, C	Cleveland
26	Earl Roth, B	Washington

1951

2	Ray Krouse, T	New York Giants
4	Elmer Wingate, E	New York Yanks
9	Jake Rowden C	Washington
10	Chester Gierula, G	Cleveland

1952

ARYLAND FOOTBALI

1	Ed Modzelewski, B	Pittsburgh
6	Dave Cianelli, C	Texas
6	Ed Kensler, G	Washington
13	Tom Cosgrove, C	Cleveland
14	Joe Moss, T	Los Angeles Rams
16	Pete Ladvoo, G	Pittsburgh

23	Paul Nestor, T	Chicago Bears
24	Bob Ward, G	Texas
26	Chuck Fry, T	Chicago Cardinals
27	Bill Maletzky, G	Cleveland
28	Karney Scioscia, B	Chicago Bears
30	Bob Shemonski, B	Chicago Bears

1953

Philadelphia

New York Giants

New York Giants Chicago Bears

Chicago Bears

Boston

1	Jack Scarbath, B	Washington
2	Dick Modzelewski, T	Washington
4	Lloyd Colteryahn, E	Pittsburgh
4	Ed Fullerton, B	San Francisco
5	Stan Jones, T	Chicago Bears
7	John Alderton, E	Pittsburgh
8	Bob Morgan, T	Los Angeles Rams
8	Lew Weidensaul, E	Washington
22	Ed O'Connor, T	Pittsburgh
25	Art Hurd, G	Washington

1954

2

1	Bernie Faloney, B	San Francisco
2	Chet Hanulak, B	Cleveland
4	Dick Nolan, B	New York Giants
4	Charlie Boxold, B	San Francisco
4	Ralph Felton, B	Washington
2	Tom Breunich, T	Cleveland
3	Charles Lattimer, C	Pittsburgh
26	Ralph Baierl, T	Green Bay

1955

1	Dick Bielski, B	Philadelphia
2	Ron Waller, B	Los Angeles Rams
6	Jack Bowersox, G	Chicago Cardinals
8	Sam Irvine, C	Chicago Cardinals
8	Bill Walker, E	Detroit
13	Tom McLuckie, G	Chicago Cardinals
15	Don Brougher, C	Philadelphia

1 .	Gary Collins, E	Cleveland
7	Bill Kirchiro, G	St. Louis
4	Jim Davidson, B	Detroit
5	Dick Barlund, E	St. Louis

n' Terry fo

Green Bay
San Francisco
Philadelphia
Washington

7	Dick Shiner, QB	Washington
4	Ernie Arizzi, B	Philadelphia

3	Ken Ambrusko, B	Chicago Bears
4	Jerry Fishman, LB	Baltimore

2 Tom Cichowski, OT Green Bay

5	Dick Absher, TE	Philadelphia
4	Bo Hickey, FB	St. Louis

3	Tom Myslinski, OG	New York Jets

0	Ron Pearson, TE-LB	Chicago Bears
1	Alan Pastrana, OB	Denver
2	Harry Blackney, RB	New York Giants

Roland Merntt, WR	Washington
Ralph Sonntag, OT	Washington

1	Guy Roberts, LB	Houston
5	Larry Marshall, DB	Kansas City

	Bart Purvis, OT	Green Bay
4	Paul Vellano, DT	Chicago Bears

1	Randy White, DT	Dallas
3	Louis Carter, RB	Oakland
3	Steve Mike-Mayer, PK	San Francisco
3	Walter White, TE	Pittsburgh
5	Stan Rogers, OT	Denver
5	Bob Avellini, QB	Chicago Bears
0	Phil Wagenheim, P	Baltimore
0	Ken Schroy, DB	Philadelphia
2	Harry Walters, LB	Denver
6	Robert Smith, DB	Baltimore
7	Frank Russell, WR	Baltimore

1	Rick Jennings, RB	Oakland

1	Joe Campbell, DE	New Orleans
3	Tim Wilson, RB	Houston
3	Ed Fulton, OG	Los Angeles Rams
6	Tom Schick, OG	New Orleans
12	Dave Conrad, OT	New York Jets

4 N 10 V

Mark Manges, QB	Los Angeles Rams
Vince Kinney, WR	Denver

2	Steve Atkins, RB	Green Bay
3	Charles Johnson, DT	Green Bay

10 Larry Stewart, OT Baltimore

3	Lloyd Burruss, DB	Kansas City
4	Eric Sievers, TE	San Diego
6	Sam Johnson, DB	Detroit
11	Ed Gall, DT	New York Jets
-		

9	Darnell Dailey, LB	St. Louis

3	John Tice, TE	New Orleans
4	Mark Duda, DT	St. Louis
7	Gumest Brown, DT	Buffalo

1	Pete Koch, DE	Cincinnati
1	Ron Solt, OG	Indianapolis
2	Boomer Esiason, QB	Cincinnati
4	Dave D'Addio, RB	Detroit
7	Willie Joyner, RB	Houston
2	Russell Davis, WR	Buffalo

2	Kevin Glover, C	Detroit
3	Frank Reich, OB	Buffalo
7	Eric Wilson, LB	Green Bay

5	J.D. Maarleveld, OT	Tampa Bay
5	Donald Brown, DB	San Diego
6	Stan Gelbaugh, OB	Dallas
7	Rick Badanjek, RB	Washington
9	George Colton, OG	New England
11	Len Lynch, OG	New York Giants

8	Bruce Mesner, DE	Buffalo
9	Alvin Blount, RB	Dallas
10	Chuck Faucette, LB	New York Giants
11	Tommy Neal, RB	Denver

3	Kevin Walker, LB	Cincinnati
3	Ferrell Edmunds, TE	Miami
9	Azizuddin Abdur-Ra'oof, WR	Kansas City
10	O'Brien Alston, LB	Indianapolis
11	James Milling, WR	Atlanta

5

19	989	
2	Warren Powers, DE	Denver
5	Vernon Joines, WR	Cleveland
11 12	Dan Plocki, PK J.B. Brown, DB	Cleveland Miami
3	990 Neil O'Donnell, OB	Ditteburah
12	Blaine Rose, OG	Pittsburgh New England
4	991 Scott Zolak, OB	New England
4	Clarence Jones, OT	New York Giants
9	O'Neil Glenn, OG	New England
19	992	
	Larry Webster, DT	Miami
7	Derek Steele, DE	Indianapolis
19	993	
6	Frank Wycheck, TE	Washington
14	995	
7	Steve Ingram, OG	Tampa Bay
	996 Jermaine Lewis, WR	Baltimore
		Datamore
	997	Difference
1	Chad Scott, DB	Pittsburgh
	998	
6	Eric Ogbogu, DE	New York Jets
19	999	
5		Oakland
6	Kendall Ogle, LB	Cleveland
20	000	
4	Lewis Sanders, DB	Cleveland
7	Delbert Cowsette, DT	Washington
2(001	
2	Kris Jenkins, DT	Carolina
2	LaMont Jordan, RB	New York Jets
	002	
3	Melvin Fowler, C Charles Hill, DT	Cleveland Houston
7	Matt Murphy, TE	Detroit
-		
2	DO3 E.J. Henderson, LB	Minnesota
~		minic sold
	DO4	0:
2	Madieu Williams, S Randy Starks, DT	Cincinnati Tennessee
4	Leon Joe, LB	Chicago
7	Jeff Dugan, TE	Minnesota
7	Bruce Perry, RB	Philadelphia
20	005	
1	Shawne Merriman, DE	San Diego
3	Domonique Foxworth, CB	Denver
	006	
1 2	Vemon Davis, TE	San Francisco Cleveland
7	D'Qwell Jackson, LB Gerrick McPherson, CB	New York Giants

Source: NFL



2006 MARYLAND

NFL PLAYERS BY POSITION

Quarterbacks

1975-84 Bob Avellini Jim Corcoran 1968 1984-97 Boomer Esiason Stan Gelbaugh 1986-95 Shaun Hill 2002-1978 Mark Manges Scott Milanovich 1996-99 Tommy Mont 1947-49 Neil O'Donnell 1990-2003 Al Pastrana 1969-70 Frank Reich 1985-98 1953-56 Jack Scarbath Dick Shiner 1964-74 Scott Zolak 1991-99



Receivers/Tight Ends

Azizuddin Abdur-Ra'oof	1988-89
Dick Bielski	1955-63
Gary Collins	1962-71
Lloyd Colteryahn	1954-56
Vernon Davis	2006-
Jeff Dugan	2004-
Ferrell Edmunds	1988-94
Ron Fazio	1987
Rick Jennings	1976-77
Barry Johnson	1991-92
Vernon Joines	1989-91
Vince Kinney	1978-79
Jermaine Lewis	1996-2004
Roland Merritt	1970
James Milling	1988-91
Matt Murphy	2002-2005
Renaldo Nehemiah	1982-84
Rob Raba	1977-81
John Schultz	1976-78
Eric Sievers	1981-90
Geroy Simon	1997
John Tice	1983-94
Mike Tice	1981-95
Billy Van Heusen	1968-76
John Waerig	2001
Walter White	1975-79
Frank Wycheck	1993-2003



Frank Wychec



MARYLAND FOOTBALL

Running Backs

Steve Atkins	1979-81
Rick Badanjek	1986-88
Dick Bielski	1955-63
Alvin Blount	1987
Brooke Brewer	1921-22
Louis Carter	1975-78
Dave D'Addio	1984
Chris Downs	2004
Andy Fletcher	1920
Lu Gambino	1948-49
Chet Hanulak	1954-57
Bo Hickey	1967
LaMont Jordan	2001-
Willie Joyner	1984
James Lynch	2003-05
Jim Meade	1939-40
Charlie Mills	1920
Ed Modzelewski	1952, '55-59
Bruce Perry	2004-
Jeff Rodenberger	1987
Jerry Snyder	1929-30
Ed Vereb	1960
Ron Waller	1955-58, '60
Tim Wilson	1977-84
John Wright	1947



LaMont Jordan

Offensive Linemen

C.J. Brooks	2005-
Tom Cichowski	1967-68
Fred Cole	1960
George Colton	1987
Dave Crossan	1965-69
Jack Davis	1960
John Feugill	2000-2001
Melvin Fowler	2002-
Ed Fulton	1978-79
O'Neil Glenn	1991
Kevin Glover	1985-99
Don Healy	1958-62
Steve Ingram	1995, 1999
Ben Jefferson	1989-90
Clarence Jones	1991-2000
Stan Jones	1954-66
Bill Kirchiro	1962
Mike Kiselak	1998-99
Pete Ladygo	1952, '54
J.D. Maarleveld	1986-87
Bob Morgan	1954
Joe Moss	1952
Ed Nickla	1959
Dave Pacella	1984
Walter Rock	1963-73
Stan Rogers	1975
Mike Sandusky	1957-65
Kyle Schmitt	2005-
Ron Solt	1984-92
Todd Wike	2004



Kevin Glove

176 • TERPS IN THE PROS

Defensive Linemen

Terry

I I some

MA

ohn Alderton	1953
oe Campbell	1977-81
ed Chapman	1987
d Cooke	1958-67
elbert Cowsette	2000-05
arren Drozdov	1993
lark Duda	1983-87
nic Hicks	1998-
harles Hill	2002-05
ns Jenkins	2001-
harles Johnson	1979-80, '83
itan Jones	1954-66
ete Koch	1984-90
lay Krouse	1951-60
ohn Lookabaugh	1946-47
Iruce Mesner	1987-88
lick Modzelewski	1953-66
lob Morgan	1954
ack Norris	1932
nc Ogbogu	1998-
Varren Powers	1989-92
on Ratliff	1975
Valter Rock	1963-73
Jurrand Roundtree	2004
loger Shoals	1963-71
andy Starks	2004-
J Wallace	1997-2000, '02-
arry Webster	1992-2002
landy White	1975-88
Imer Wingate	1953



Linebackers

Dick Absher	1967-72
O'Brien Alston	1988-92
Enc Barton	1999-
Rod Breedlove	1960-67
Harry Butsko	1963
Matt D'Amico	1989
Chuck Faucette	1987-88
Ralph Felton	1954-62
E.J. Henderson	2003-
D'Qwell Jackson	2006-
Leon Joe	2004-
Shawne Merriman	2005-
Chip Myrtle	1967-72, '74
Eric Ogbogu	1997-
Kendall Ogle	1999
Neal Olkewicz	1979-89
Bob Pellegrini	1956, '58-65
Phil Perlo	1960
Guy Roberts	1972-77
Scott Schankweiler	1987
Sean Scott	1988
Ratcliff Thomas	1998-2001
Kevin Walker	1988-92
Eric Wilson	1985-87
Kervin Wyatt	1980



Ratcliff Thomas

Defensive Backs

1986-87
1989-2000
1964-69
1981-93
2005-
2001
1999-2004
2005-
1953
1971-79
1972-78
1954-62
2002
2000-
1977-84
1997-
1959-64
1993
1989
1981-83
2004-
2004-05



Randy White

J.B. Brown

Kickers/Punters

Dick Absher	1967-72
Jess Atkinson	1985-88
Brooks Barnard	2003-
Dick Bielski	1955-63
Gary Collins	1962-71
Larry Marshall	1972-78
Steve Mike-Mayer	1975-80
Nick Novak	2005-
Dan Plocki	1989
Billy Van Heusen	1968-76
Ron Waller	1955-58, '60



Jess Atkinson

2006 MARYLAND

When it comes to engineering record-setting comeback victories, no one has done it better than Maryland's Frank Reich, who was at the controls for the greatest comebacks in NCAA and NFL history.

Reich's first encounter with greatness occurred as a senior in 1984, when he came off the bench to lead the Terps to what then ranked as the biggest comeback in NCAA history. Down 31-0 at halftime to the defending national champion Miami Hurricanes, head coach Bobby Ross inserted Reich into the lineup in place of Stan Gelbaugh, and Reich proceeded to complete 12 of 16 passes for 260 yards and three touchdowns in propelling the Terps to a 42-40 victory in the Orange Bowl.

Eight years later, on Jan. 3, 1993, Reich met desting again as he led the Buffalo Bills to the greatest comeback in pro football annals. As in the Miami game in 1984, Reich came off the bench and performed his heroics against a top-notch opponent. This time the foe was the Houston Oilers, who appeared on their way to an easy playoff win by building a 35-3 lead early in the second half.

Reich, however, wasn't deterred. Filling in for the injured Jim Kelly, he demonstrated grace under fire by throwing for a career-high 289 yards and four touch-downs as the Bills went on to win 41-38 in overtime.

NOVEMBER 10, 1984 MARYLAND 42, MIAMI 40

	00	21	21	42		
7	24	3	6	40		
Bernie Koşar 1	yard run (Greg (Cox kick)		Mia, 7-0		
Willie Smith 7 y	ard pass from K	osar (Cox kick)		Mia, 14-0		
Smith 11 yard p	bass from Kosar	(Cox kick)		Mia, 21-0		
Cox 48 yard fie	ld goal			Mia, 24-0		
Charles Henry	1 yard pass from	Kosar (Cox kic	k)	Mia, 31-0		
Greg Hill 39 ya	rd pass from Fra	nk Reich (Jess	Atkinson kick)	Mia, 31-7		
Reich 1 yard ru	n (Atkinson kick)			Mia, 31-14		
Cox 19 yard fie	eld goal			Mia, 34-14		
Alvin Blount 1	ard pass from R	eich (Atkinson I	ick)	Mia, 34-21		
Tommy Neal 14	4 yard run (Atkins	on kick)		Mia, 34-28		
Hill 68 yard pas	ss from Reich (A	tkinson kick)		Md., 35-34		
Rick Badanjek	4 yard run (Atkin	son kick)		Md., 42-34		
Eddie Brown 5	yard pass from H	Kosar (2-pt pass	failed)	Md., 42-40		
Rushing: Maryland- Badanjek 18-40, Blount 9-36, Neal 6-33, Hill 1-minus 2, Reich 6-minus 14, Wright 1-minus						
14, Miami- Bratton 11-63, Highsmith 11-43, Oliver 5-15, Kosar 4-minus 9,						
	Willie Smith 7 y Smith 11 yard j Cox 48 yard fie Charles Henry Greg Hill 39 ya Reich 1 yard ru Cox 19 yard fie Alvin Blount 1 y Tommy Neal 1 Hill 68 yard pas Rick Badanjek Eddie Brown 5 danjek 18-40, l	7 24 Bernie Kosar 1 yard run (Greg (Willie Smith 7 yard pass from Ki Smith 11 yard pass from Kosar Cox 48 yard field goal Charles Henry 1 yard pass from Fra Reich 1 yard run (Atkinson kick) Cox 19 yard field goal Aivin Blount 1 yard pass from R Tommy Neal 14 yard run (Atkins Hill 68 yard pass from Reich (A Rick Badanjek 4 yard run (Atkins danjek 18-40, Blount 9-36, Neal	7 24 3 Bernie Kosar 1 yard run (Greg Cox kick) Willie Smith 7 yard pass from Kosar (Cox kick) Smith 11 yard pass from Kosar (Cox kick) Cox 48 yard field goal Charles Henry 1 yard pass from Kosar (Cox kic Greg Hill 39 yard pass from Frank Reich (Jess / Reich 1 yard run (Atkinson kick) Cox 19 yard field goal Alvin Blount 1 yard pass from Reich (Atkinson kick) Tommy Neal 14 yard run (Atkinson kick) Hill 68 yard pass from Reich (Atkinson kick) Rick Badanjek 4 yard run (Atkinson kick) Cadie Brown 5 yard pass from Kosar (2-pt pass danjek 18-40, Blount 9-36, Neal 6-33, Hill 1-min	7 24 3 6 Bernie Kosar 1 yard run (Greg Cox kick) Wille Smith 7 yard pass from Kosar (Cox kick) Smith 11 yard pass from Kosar (Cox kick) Cox 48 yard field goal Charles Henry 1 yard pass from Kosar (Cox kick) Greg Hill 39 yard pass from Frank Reich (Jess Atkinson kick) Reich 1 yard run (Atkinson kick) Cox 19 yard field goal Alvin Blount 1 yard pass from Reich (Atkinson kick) Tommy Neal 14 yard run (Atkinson kick) Hill 68 yard pass from Reich (Atkinson kick) Rick Badanjek 4 yard run (Atkinson kick) Eddie Brown 5 yard pass from Koar (2-pt pass failed) danjek 18-40, Blount 9-36, Neal 6-33, Hill 1-minus 2, Reich 6-minu		

Passing: Maryland- Reich 12-15-260 3 TD, 0 INT, Gelbaugh 6-14-35 0 TD, 1 INT, Miami- Kosar 30-50-363 4 TD, 2 INT

Receiving: Maryland- Hill 8-182, Holder 3-37, Blount 3-13, Abdur-Ra'oof 2-22, Badanjek 1-23, Edmunds 1-18; Miami- Smith 12-128, Bratton 7-169, Oliver 5-29, Highsmith 3-24, Brown 2-12, Henry 1-1

JANUARY 3, 1993 BUFFALO 41, HOUSTON 38

Houston Oile	ers	(21	/	3	0	38
Buffalo Bills		3	0	28	7	3	41
1-Oilers	9:09	Haywood Jeffire	es 3 yard pass fro	m Warren Moon (Al Del Greco kick)		Hou, 7-0
1-Bills	13:36	Steve Christie	36 yard field goa	1			Hou, 7-3
2-Oilers	6:01	Webster Slaug	hter 7 yard pass	from Moon (Del	Greco kick)		Hou, 14-3
2-Oilers	11:51	Curtis Duncan	26 yard pass from	m Moon (Del Gre	co kick)		Hou, 21-3
2-Oilers	14:46	Jeffires 27 yard	pass from Mooi	n (Del Greco kick	.)		Hou, 28-3
3-Oilers	1.41	Johnny McDov	vell 58 yard interc	ception return (De	el Greco kick)		Hou, 35-3
3-Bills	6:08	Kenneth Davis	1 yard run (Chris	stie kick)		Н	lou, 35-10
3-Bills	7:04	Don Beebe 38	yard pass from F	Frank Reich (Chri	istie kick)	Н	lou, 35-17
3-Bills	10:39	Andre Reed 26	6 yard pass from	Reich (Christie k	ick)	H	ou, 35-24
3-Bills	13:00	Reed 18 yard p	bass from Reich	(Christie kick)		Н	ou, 35-31
4-Bills	11:52	Reed 17 yard p	pass from Reich	(Christie kick)		E	Buf, 38-35
4-Oilers	14:48	Del Greco 26 y	ard field goal				Tie, 38-38
OT-Bills	3:06	Chnstie 32 yar	d field goal			E	Buf, 41-38
Rushing: Oil	ers- Wh	ite 19-75, Moon	2-7, Montgomer	y 1-0; Bills- Day	vis 13-68, Thomas	11-26, G	ardner 1-

Reich 1-minus 1
Passing: Oilers - Moon 36-50-371 4 TD, 2 INT, Bills - Reich 21-34-289 4 TD, 1 INT

Receiving: Ollers- Givens 9-117, Jeffires 8-98, Slaughter 8-73, Duncan 8-57, Hamis 2-24, White 1-11; Bills-Reed 8-136, Beebe 4-64, Metzelaars 3-43, Davis 2-25, Lofton 2-24, Thomas 2-minus 3

ISHORN7 GREEDRDS



- **182 YEAR-BY-YEAR RESULTS**
- 189 INDIVIDUAL RECORDS
 - 189 RUSHING, ALL-PURPOSE
 - 190 PASSING, TOTAL OFFENSE, RECEIVINING
 - **191 SCORING, PUNTING**
 - 192 PUNT & KICKOFF RETURNS TACKLES/SACKS, INT'S

ANNUAL RECORDS & FINISHES

Annual win-loss records since 1892 (SAIAA-South Atlantic Intercollegiate Athletic Association; SC-Southern Conference; ACC-Atlantic Coast Conference.)

	win-loss recor Overall							Conf.	Conf.	Fir	nal AP	
/ear	Record	н	Α	N	PF	PA	Conf.	Rec.	Finish	Coach	Rank	Bowl Game
892	0-3-0	0-1-0	0-1-0	0-1-0	0 (0.0)	128 (42.7)	••••			Will Skinner	- Turin	
893	6-0-0	5-0-0	1-0-0		104 (17.3)	16 (2.7)				Samuel Harding		
894	4-3-0	3-0-0	1-3-0		106 (15.1)	76 (10.9)				J.G. Bannon		
895	NO TEAM	5-0-0	1-0-0		100 (10.1)	10(10.0)				J.G. Darmon		
	6-2-2	5-2-2	1-0-0		112 (11.2)	34 (3.4)				Grenville Lewis		
896												
897	2-4-0	2-2-0	0-2-0		44 (7.3)	68 (11.3)				Grenville Lewis		
898	2-5-1	1-2-0	1-3-1		80 (10.0)	147 (18.4)				Frank Kenly		
899	1-4-0	1-1-0	0-3-0		26 (5.2)	157 (31.4)				S.M. Cooke		
900	3-4-1	2-4-1	1-0-0		68 (8.5)	67 (8.4)				F.H. Peters		
901	1-7-0_	1-4-0	0-2-0	0-1-0	49 (6.1)	129 (16.1)				Emmons Dunbar		
902	3-5-2	2-2-1	0-2-1	1-1-0	28 (2.8)	90 (9.0)				D. John Markey		
903	7-4-0	4-1-0	1-3-0	2-0-0	104 (9.5)	64 (5.8)				D. John Markey		
904	2-4-2	0-0-1	2-4-1		33 (4.1)	62 (7.8)				D. John Markey		
905	6-4-0	5-1-0	1-3-0		131 (13.1)	66 (6.6)				Fred Neilsen		
906	5-3-0	3-0-0	2-2-0	0-1-0	98 (12.3)	73 (9.1)				Fred Neilsen		
907	3-6-0	1-2-0	1-4-0	1-0-0	44 (4.9)	71 (7.9)				Charles Melick		
908	3-8-0	3-4-0	0-4-0		27 (2.5)	204 (18.5)				Bill Lang		
909	2-5-0	1-1-0	1-3-0	0-1-0	19 (2.7)	103 (14.7)				Bill Lang and Dr. Ed	wardla	rkin
910	4-3-1	2-0-0	1-3-1	1-0-0	78 (9.8)	42 (5.3)				Royal Alston		
911	4-4-2	4-3-2	0-1-0	1-0-0	37 (3.7)	72 (7.2)				Charley Donnelly/H.	C "Cud	lov" Burd
	6-1-1	4-0-0									C. Cull	ey byla
912			2-1-1		191 (23.8)	60 (7.5)				H.C. "Curley" Byrd		
913	6-3-0	4-2-0	2-1-0		184 (20.4)	139 (15.4)				H.C. "Curley" Byrd		
914	5-3-0	3-1-0	2-2-0		72 (9.0)	49 (6.1)				H.C. "Curley" Byrd		
915	6-3-0	6-0-0	0-3-0		161 (17.9)	69 (7.7)				H.C. "Curley" Byrd		
916	6-2-0	4-1-0	2-1-0		142 (17.8)	52 (6.5)				H.C. "Curley" Byrd		
917	4-3-1	3-0-0	1-2-1	0-1-0	89 (11.1)	159 (19.9)				H.C. "Curley" Byrd		
918	4-1-1	1-1-0	1-0-1	2-0-0	57 (9.5)	35 (5.8)				H.C. "Curley" Byrd		
919	5-4-0	2-2-0	3-2-0		93 (10.3)	74 (8.2)				H.C. "Curley" Byrd		
920	7-2-0	3-0-0	4-2-0		149 (16.6)	55 (6.1)	SAIAA	1-1-0	na	H.C. "Curley" Byrd	_	
921	3-5-1	0-1-0	2-3-0	1-1-1	45 (5.0)	127 (14.1)	SC	1-2-0	na	H.C. "Curley" Byrd		
922	4-5-1	0-0-1	3-5-0	1-0-0	77 (7.7)	137 (13.7)	SC	1-2-1	na	H.C. "Curley" Byrd		
923	7-2-1	5-0-0	2-1-0	0-1-1	216 (21.6)	56 (5.6)	SC	3-1-0	na	H.C. "Curley" Byrd		-
924	3-3-3	2-1-1	1-1-1	0-1-1	74 (8.2)	78 (8.7)	SC	2-2-1	na	H.C. "Curley" Byrd		
925	2-5-1	1-1-0	0-2-0	1-2-1	53 (6.6)	82 (10.3)	SC	0-4-0	na	H.C. "Curley" Byrd		
926	5-4-1	3-0-1	1-3-0	1-1-0	161 (16.1)	93 (9.3)	SC	1-3-1	na	H.C. "Curley" Byrd		
927	4-7-0	2-1-0	1-4-0	1-2-0	186 (16.9)	144 (13.1)	SC	2-3-0		H.C. "Curley" Byrd		
									na			
928	6-3-1	3-1-0	1-1-1	2-1-0	132 (13.2)	70 (7.0)	SC	2-2-1	na	H.C. "Curley" Byrd		
929	4-4-2	1-2-1	1-1-1	2-1-0	148 (14.8)	133 (13.3)	SC	1-2-1	na	H.C. "Curley" Byrd		
930	7-5-0	3-0-0	2-4-0	2-1-0	231 (19.3)	142 (11.8)	SC	4-1-0	na	H.C. "Curley" Byrd		
931	8-1-1	3-0-1	2-1-0	3-0-0	194 (19.4)	98 (9.8)	SC	4-0-0	na _	H.C. "Curley" Byrd		
932	5-6-0	2-1-0	2-2-0	1-3-0	148 (13.5)	158 (14.4)	SC	1-3-0	na	H.C. "Curley" Byrd		
933	3-7-0	2-1-0	1-3-0	0-3-0	107 (10.7)	149 (14.9)	SC	1-4-0	9th	H.C. "Curley" Byrd		
934	7-3-0	3-0-0	0-3-0	4-0-0	143 (14.3)	49 (4.9)	SC	3-1-0	T-3rd	H.C. "Curley" Byrd		
935	7-2-2	1-0-1	3-0-0	3-2-1	127 (11.5)	78 (7.1)	SC	3-1-1	3rd	Jack Faber		
936	6-5-0	1-2-0	2-2-0	3-1-0	117 (10.6)	59 (5.4)	SC	3-2-0	T-5th	Frank Dobson		
937	8-2-0	3-0-0	2-2-0	3-0-0	127 (12.7)	65 (6.5)	SC	2-0-0	1st	Frank Dobson		
938	2-7-0	0-4-0	0-3-0	2-0-0	86 (9.6)	235 (26.1)	SC	1-2-0	12th	Frank Dobson		
939	2-7-0	1-2-0	0-3-0	1-2-0	64 (7.1)	106 (11.8)	SC	0-1-0	14th	Frank Dobson		
940	2-6-1	0-3-1	0-3-0	2-0-0	39 (4.3)	171 (19.0)	SC	0-1-1	12th	Jack Faber/Al Heagy	Al Woo	ods
941	3-5-1	2-1-0	0-2-0	1-2-1	49 (5.4)	196 (21.8)	SC	1-2-0	12th	Jack Faber/Al Heag		
942	7-2-0	3-0-0	1-2-0	3-0-0	198 (22.0)	124 (13.8)	SC	1-2-0	13th	Clark Shaughnessy		
943	4-5-0	2-2-0	1-3-0	1-0-0	105 (11.7)	194 (21.6)	SC	2-0-0	2nd	Clarence Spears		
)44	1-7-1	0-3-1	0-3-0	1-1-0	46 (5.1)	170 (18.9)	SC	1-1-0	6th	Clarence Spears		
945	6-2-1	3-1-0	2-1-1	1-0-0		105 (11.7)		3-2-0	T-5th	Paul "Bear" Bryant		
					219 (24.3)		SC					
946	3-6-0	2-2-0	0-4-0	1-0-0	136 (15.1)	193 (21.4)	SC	2-5-0	12th	Clark Shaughnessy		Cotor Doubl (Coscoria, T. 00.00)
947	7-2-2	3-0-1	4-1-0	0-1-1	207 (18.8)	121 (11.0)	SC	3-2-1	T-6th	Jim Tatum	_	Gator Bowl (Georgia, T, 20-20)
948	6-4-0	2-2-0	4-2-0		207 (20.7)	132 (13.2)	SC	4-2-0	6th	Jim Tatum		
949	9-1-0	4-0-0	4-1-0	1-0-0	266 (26.6)	81 (8.1)	SC	4-0-0	2nd	Jim Tatum	#14	Gator Bowl (Missouri, W, 20-7)
950	7-2-1	3-1-0	3-1-1	1-0-0	274 (27.4)	120 (12.0)	SC	4-1-1	5th	Jim Tatum		
951	10-0-0	5-0-0	3-0-0	2-0-0	381 (38.1)	75 (7.5)	SC	5-0-0	T-1st	Jim Tatum	#3	Sugar Bowl (Tennessee, W, 28-13)
952	7-2-0	3-0-0	4-2-0		218 (24.2)					Jim Tatum	#13	

ARYLAND FOOTBALI

Atlantic Coast Conference Era

37.

_	Overall				05		0	Conf.	Conf.	Creat	Final AP	David Come
ear	Record	Н	A	N	PF	PA	Conf.	Rec.	Finish	Coach	Rank	Bowl Game
953	10-1-0	5-0-0	4-0-0	1-1-0	298 (27.1)	38 (3.5)	ACC	3-0-0	T-1st	Jim Tatum	#1	Orange Bowl (Oklahoma, L, 7-0)
954	7-2-1	5-0-0	2-2-1	0.4.0	280 (28.0)	67 (6.7)	ACC	4-0-1	2nd	Jim Tatum	#8	Orange Baul (Oklahama 1, 20, 6)
955	10-1-0	5-0-0	5-0-0	0-1-0	217 (19.7)	77 (7 0)	ACC	4-0-0	T-1st	Jim Tatum	#3	Orange Bowl (Oklahoma, L, 20-6)
956	2-7-1	0-3-1	2-4-0		68 (6.8)	168 (16.8)	ACC	2-2-1	4th	Tommy Mont		
957	5-5-0	3-2-0	2-3-0		119 (11.9)	144 (14.4)	ACC	4-3-0	T-3rd	Tommy Mont		
958	4-6-0	1-2-0	3-3-0	0-1-0	132 (13.2)	175 (17.5)	ACC	3-3-0	5th	Tommy Mont		
959	5-5-0	4-1-0	1-3-0	0-1-0	184 (18.4)	188 (18.8)	ACC	4-2-0	3rd	Tom Nugent		
960	6-4-0	2-2-0	4-2-0		171 (17.1)	164 (16.4)	ACC	5-2-0	3rd	Tom Nugent		
961	7-3-0	4-1-0	3-2-0		156 (15.6)	141 (14.1)	ACC	3-3-0	3rd	Tom Nugent		
962	6-4-0	4-1-0	2-3-0	0.4.0	170 (17.0)	128 (12.8)	ACC	5-2-0	3rd	Tom Nugent		
963	3-7-0	2-3-0	1-3-0	0-1-0	148 (14.8)	201 (20.1)	ACC	2-5-0	5th	Tom Nugent		
964	5-5-0	3-2-0	1-3-0	1-0-0	164 (16.4)	126 (12.6)	ACC	4-3-0	T-3rd	Tom Nugent		
965	4-6-0	1-4-0	3-2-0		132 (13.2)	164 (16.4)	ACC	3-3-0	T-5th	Tom Nugent		
966	4-6-0	4-1-0	0-5-0		180 (18.0)	204 (20.4)	ACC	3-3-0	T-3rd	Lou Saban		
967	0-9-0	0-4-0	0-5-0		46 (5.1)	231 (25.7)	ACC	0-6-0	8th	Bob Ward		
968	2-8-0	2-3-0	0-4-0	0-1-0	171 (17.1)	299 (29.9)	ACC	2-5-0	7th	Bob Ward		
969	3-7-0	2-3-0	1-4-0		100 (10.0)	249 (24.9)	ACC	3-3-0	T-3rd	Roy Lester		
970	2-9-0	1-5-0	1-3-0	0-1-0	112 (10.2)	241 (21.9)	ACC	2-4-0	T-6th	Roy Lester		
971	2-9-0	2-4-0	0-5-0		224 (20.4)	283 (25.7)	ACC	1-4-0	7th	Roy Lester		
972	5-5-1	4-1-0	1-4-1		243 (22.1)	217 (19.7)	ACC	3-2-1	3rd	Jerry Claiborne		
973	8-4-0	4-2-0	3-1-0	1-1-0	335 (27.9)	141 (11.8)	ACC	5-1-0	2nd	Jerry Claiborne	#20	Peach Bowl (Georgia, L, 17-16)
974	8-4-0	5-1-0	2-1-0	1-2-0	312 (26.0)	150 (12.5)	ACC	6-0-0	1st	Jerry Claiborne	#13	Liberty Bowl (Tennessee, L, 7-3)
975	9-2-1	4-1-0	4-1-1	1-0-0	312 (26.0)	150 (12.5)	ACC	5-0-0	1st	Jerry Claiborne	#13_	Gator Bowl (Florida, W, 13-0)
976	11-1-0	6-0-0	5-0-0	0-1-0	294 (24.5)	115 (9.6)	ACC	5-0-0	1st	Jerry Claiborne	#8	Cotton Bowl (Houston, L, 30-21)
977	8-4-0	4-2-0	3-2-0	1-0-0	254 (21.2)	179 (14.9)	ACC	4-2-0	T-3rd	Jerry Claiborne		Hall of Fame Bowl (Minnesota, W, 17-7)
978	9-3-0	4-1-0	5-1-0	0-1-0	261 (21.8)	167 (13.9)	ACC	5-1-0	2nd	Jerry Claiborne	#20_	Sun Bowl (Texas, L, 42-0)
979	7-4-0	5-1-0	2-3-0		198 (18.0)	135 (12.3)	ACC	4-2-0	T-2nd	Jerry Claiborne		
980	8-4-0	5-1-0	3-2-0	0-1-0	211 (17.6)	165 (13.8)	ACC	5-1-0	2nd	Jerry Claiborne		Tangenne Bowl (Florida, L, 35-20)
981	4-6-1	2-2-0	2-4-1		232 (21.1)	194 (17.6)	ACC	4-2-0	3rd	Jerry Claiborne		
982	8-4-0	5-1-0	3-2-0	0-1-0	373 (31.1)	220 (18.3)	ACC	5-1-0	2nd	Bobby Ross	#20	Aloha Bowl (Washington, L, 21-20)
983	8-4-0	5-1-0	3-2-0	0-1-0	316 (26.3)	253 (21.1)	ACC	6-0-0	1st	Bobby Ross		Fla. Citrus Bowl (Tennessee, L, 30-23)
984	9-3-0	2-2-0	5-1-0	2-0-0	380 (31.7)	280 (23.3)	ACC	6-0-0	1st	Bobby Ross	#12	Sun Bowl (Tennessee, W, 28-27)
985	9-3-0	4-1-0	3-1-0	2-1-0	326 (27.2)	192 (16.0)	ACC	6-0-0	1st	Bobby Ross	#18	Cherry Bowl (Syracuse, W, 35-18)
986	5-5-1	1-3-0	4-2-0	0-0-1	262 (23.8)	211 (19.2)	ACC	2-3-1	5th	Bobby Ross		
987	4-7-0	3-1-0	1-5-0	0-1-0	194 (17.6)	301 (27.4)	ACC	3-3-0	5th	Joe Krivak		
988	5-6-0	3-2-0	2-4-0		260 (23.6)	304 (27.6)	ACC	4-3-0	T-4th	Joe Krivak		
989	3-7-1	2-3-0	1-4-0	0-0-1	215 (19.5)	238 (21.6)	ACC	2-5-0	6th	Joe Krivak		
990	6-5-1	3-1-0	3-3-0	0-1-1	237 (19.8)	284 (23.7)	ACC	4-3-0	4th	Joe Krivak		Independence Bowi (La. Tech, T, 34-34)
991	2-9-0	1-3-0	1-5-0	0-1-0	138 (12.5)	302 (27.5)	ACC	2-5-0	6th	Joe Krivak		
992	3-8-0	2-4-0	1-4-0		292 (26.5)	365 (33.2)	ACC	2-6-0	8th	Mark Duffner		
993	2-9-0	1-4-0	1-5-0		243 (22.1)	479 (43.5)	ACC	2-6-0	T-7th	Mark Duffner		
994	4-7-0	3-2-0	1-5-0		270 (24.5)	326 (29.6)	ACC	2-6-0	7th	Mark Duffner		
995	6-5-0	3-2-0	3-3-0		210 (19.1)	251 (22.8)	ACC	4-4-0	T-5th	Mark Duffner		
996	5-6-0	4-2-0	1-3-0	0-1-0	187 (17.0)	239 (21.7)	ACC	3-5-0	T-6th	Mark Duffner		
997	2-9-0	1-5-0	1-4-0		161 (14.6)	355 (32.3)	ACC	1-7-0	8th	Ron Vanderlinder	1	
998	3-8-0	2-3-0	1-4-0	0-1-0	202 (18.4)	290 (26.4)	ACC	1-7-0	T-8th	Ron Vanderlinder		
999	5-6-0	3-3-0	2-3-0		292 (26.5)	260 (23.6)	ACC	2-6-0	T-8th	Ron Vanderlinder	I	
000	5-6-0	4-2-0	1-4-0		247 (22.5)	284 (25.8)	ACC	3-5-0	T-6th	Ron Vanderlinder	1	
001	10-2-0	7-0-0	3-1-0	0-1-0	390 (35.5)	210 (19.1)	ACC	7-1-0	1st	Ralph Friedgen	#11	Orange Bowl (Florida, L, 56-23)
002	11-3-0	6-1-0	4-1-0	1-1-0	451 (32.2)	228 (16.3)	ACC	6-2-0	T-2nd	Ralph Fnedgen	#13	Peach Bowi (Tennessee, W, 30-3)
003	10-3-0	6-0-0	3-3-0	1-0-0	406 (31.1)	206 (15.8)	ACC	6-2-0	2nd	Ralph Fnedgen	#17	Gator Bowl (West Virginia, W, 41-7)
		100	4 4 0		105 (17 7)	000 (00 0)	100		T Oab	Delet Friedres		
004	5-6-0	4-2-0	1-4-0		195 (17.7)	220 (20.0)	ACC	3-5-0	T-8th T-4th (AD)	Ralph Friedgen		

All-Time Composite Totals

All-Time Record	576-505-43 (.532)	All Conference	e Games					254-210-	13 (.546)
Total Games	1,125	South Atlantic	Intercol	egiate Athletic	Assoc. G	ames		1-1	1-0 (.500)
Home	312-174-17 (.636)	Southern Cor	ference (Sames				65-55	5-9 (.523)
At Byrd Stadium (since 1950)	180-106-1 (.629)	Atlantic Coas	Confere	nce Games				188-154	4-4 (.549)
Away	200-276-16 (.423)	Total Atlantic	Coast Co	nference Gam	es				346
Neutral	65-55-10 (.538)								
		ACC FI	VISH	ES (1953-2)	004)	ACC FI	NISHI	ES (2005	-PRES.)
Points Scored	19,348	First	9	Fifth	6	First	0	Fourth	1
Points Against	17,661	Second	8	Sixth	5	Second	0	Fifth	0
Bowl Games	8-10-2 (.450)	Third	11	Seventh	4	Third	0	Sixth	0
		Fourth	3	Eighth	6	* 2005 start of di	visional play		

2006 MARYLAND FORM

- N

YEAR-BY-YEAR RESULTS

Game-by-game results for every Maryland football season since 1892 Maryland was known as Maryland Agricultural College from 1892-1915, and as Maryland State College from 1916-1919. Maryland's conference affiliations: Atlantic Coast Conference since 1953, Southern Conference from 1921-51 (SC standings not available from 1921-32) and South Atlantic Intercollegiate Athletic Association in 1920

Home games were played at Byrd Field or "Old" Byrd Stadium, across the street from the campus on Battimore Ave., from 1923-1947 and again in 1949. Home games in 1948 were played at Griffith Stadium in Washington, D.C. Home games since 1950 have been played at Byrd Stadium on campus.

Home, road and neutral records are in parentheses (H, A, N). Maryland and opponent Associated Press rankings are in brackets – AP polls began in 1936. From 1961-1967, the Associated Press ranked only the nation's top 10 teams • – indicates conference games

^{HC} — indicates homecoming games

- Indicates games played on Thanksgiving Day

1892

0-3-0 (0-1, 0-1, 0-1)

Head	Head Coach: Will Skinner							
015	at St. John's (Annap	olis)	L	0-50				
N5	Johns Hopkins 1		L	0-62				
N19	Episcopal High		L	0-16				
1 at Cl	1 at Clifton Park, Md							

1893 D.C. CHAMPIONS 6-0-0 (5-0, 1-0)

Head	Coach: Samuel Harding	
012	Eastern High W	36-0
021	Central High W	10-0
O26	Baltimore City College W	18-0
N1	St. John's (Annapolis) W	6-0
N11	at Western Maryland W	18-10
N17	Orient Athletic Club W	16-6
-		

1894

4-3-0	(3-0, 1-3)		
Head	Coach: J.G. Bannon		
010	Onent Athletic Club	.W	30-0
012	Western Maryland	W	52-0
O20	at Washington College	.W	12-0
027	at St. John's (Annapolis)	L	6-22
N7	Georgetown	W	6-4
N21	at Colonial Athletic Club	L	0-26
N29	at Mount St. Mary's T	.L	0-24

1895

ND TEAM

1896

6-2-2	(5-2-2, 1-D)	
Head	Coach: Grenville Lewis	
O1D	Eastern HighL	D-6

017	Gallaudet	T	D-D	
021	Business High	W	34-D	
029	Central High	W	10-6	
N4	Alexandna High	W	18-0	
N10	Bethel Military	. W	20-10	
	Episcopal High		0-6	
N14	at Western Maryland	W	16-6	
	Central High	W	14-0	
N21	Old Maryland (Baltimore)	T.	0-0	
19	197			

2-4-0 (2-2, 0-2)

RYLAND FOOTBALI

Head	Coach: Grenville Lewis	
016	Central High .	W 24-6
O20	Eastern High	_ W 4-0
O30	Johns Hopkins	L 6-30
N13	at St. John's (Annapolis).	L 4-6
N17	Gallaudet	.L 6-16
N20	at Baltimore Medical 1	L 0-10
1 at B	altimore Md. (Electric Park)	

1898

2-5	-1 (1-	-2, 1-3	3-1)	
He	ad Cr	nach.	Frank	Ke

incua i			
013	Columbian U	Ĺ	5-17
015	at Western Maryland	L	0-32
	Eastern High	W	36-0
022	Gallaudet	L	0-33
O26	at Rock Hill	T	12-1
O29	at Johns Hopkins	L	0-16
N2	at Episcopal High	L	0-37
N5	at Rock Hill	W	27-0

nlv

1899

1-4-0 (1-1, 0-3)

Head	Coach: S.M. Cooke		
014	Western Maryland	L	0-21
O25	Eastern High.	W	26-0
O28	at Johns Hopkins	L	0-40
N8	at Delaware	.L	0-34
N10	at St John's (Annapolis)	L	0-62

1900

3-4-1 (2-4-1, 1-0)

ead	Coach: F.H. Peters		
)12	Western High	T	0-0
20	Gibraltar Athletic Club	L	0-17
24	Georgetown Prep	L	0-5
30	Episcopal High	L	6-34
12	Georgetown Prep	W	15-0
13	Gonzaga High	L	5-11
24	Gonzaga High	W	21-0
29	at Charlotte Hall Academy	W	21-0

1901

N

1-/-0	(1•4, 0•2, 0•1)
Head	Coach: Emmons Dunbar
05	at Delaware

	05	at DelawareL	0-24
	O16	GallaudetL	10-1
	019	Johns Hopkins 1L	0-6
	O30	Central HighL	0-11
	Ng	Rock Hill	6-11
	N13	U.S. MannesW	27-0
	N16	at Walbrook Athletic ClubL	0-36
	N23	Western Maryland	0-30
' at American Legion Park			

6.24

1902

3-5-2 (2-2-1, 0-2-1, 1-1) Head Coach: D John Markey

meau (Vacin. D. John Mancy			
015	Georgetown	L.	0-27	
018	Mount St. Joesph's	W	5-0	
022	Columbian (G.W)	W	11-1	
025	Olympia Athletic Club 1	W	6-0	
N1	at Washington College	T.	0-0	
N8	at Mount St. Mary's	L	0-5	
N15	at Western Maryland	L	6-26	
N19	Old Maryland (Baltimore)	L.	0-5	
N22	Johns Hopkins ²	L.	0-17	
N29	Delaware	.Τ	0-0	
1 at Washington, D.C.				
² at American Legion Park				

1903

7-4-0 (4-1, 1-3, 2-0)

Head Coach: D. John Markey					
S28	Georgetown	L	0-28		
02	Clifton Athletic Club	W	5-0		
07	Gunton Temple	W	21-0		
011	Washington College	W	28-0		
017	at St. John's (Annapolis)	L	0-18		
O28	Tech High 1	W	27-0		
031	at Columbian	W	6-0		
N7	at Mount St. Mary's	L.	0-2		
N14	Western Maryland 1	W	6-0		
N21	Old Maryland (Baltimore)	W	11-(
N27	at Delaware ²	L.	0-10		
1 at Washington, D.C.					
2 atWil	at Wilmington, Del.				

1904

2-4-2 (0-0-1, 2-4-1)							
Head (Head Coach: D John Markey						
S24	at Georgetown	L 0-22					
01	Randolph Macon	T 0-0					
08	at Fort Monroe	T 0-0					
015	at Mount St. Mary's	W 11-6					
022	at Western Maryland	L 0-5					
N5	at Old Maryland (Baltimore)	L 0-6					
N19	at Gallaudet	W 22-5					
N26	at Delaware 1	L 0-18					
1 at Wilmington, Del.							

1905

6-4-0 (5-1, 1-3) Head Coach: Frod I

Head Coach: Fred Neilsen					
07	Baltimore Poly Institute.	. W	20-0		
014	Gallaudet	W	16-0		
021	Western Maryland	L	0-10		
O25	at Navy	L	0-17		
O28	Mount St. Joseph's	W	28-0		
N4	at William & Mary	W	17-0		
N11	St John's (Annapolis)	W	27-5		
N18	at Washington College	L	0-17		
N25	Old Maryland (Baltimore)	W	23-5		
N30	at Delaware	. L	0-12		

1906

5-3-0 (3-0, 2-2, 0-1)

	Coach: Fred Neilsen	14 5 0
S29	Tech High	
06	Baltimore City College	W 22-
010	at Navy	L 0-1
O13	Georgetown 1	L 0-2
O20	at Mount Washington	L 0-2
N10	at St John's (Annapolis)	W 20-
N17	at Rock Hill	W 16-
N24	Washington College	W 35-
1 at W	ashington, D.C. (Griffith Sta	dium)

1907

3-6-0 (1-2, 1-4, 1-0)

Head Coach: Charles Melick					
S28	Tech High				
	Georgetown L 0-10				
O5	at Richmond L 5-11				
09	at Navy L. 0-12				
012	at Mount St. Mary's L 6-12				
O26	George Washington 1				
N9	at Washington College W 10-5				
N16	St. John's (Annapolis) L 0-16				
N23	at GallaudetL 0-5				
1 at M	ashington D.C. (Goffith Stadium)				

at washington, D.C. (Ghillith Stadium)

1908 3-8-0 (3-4, 0-4)

Head Coach: Bill Lang				
S26	Tech High			
630	Central High			

220	oonaar nyn		0-0
O3	at Richmond	.L	0-22
010	at Johns Hopkins	L.	0-10
014	Navy	.L	0-57
017	Gallaudet	W	5-0
024	at George Washington	L.	0-57
031	at Fredncksburg (Va.)	. L	0-10
N7	Baltimore Poly	W	12-0
N14	St John's (Annapolis)	L	0-31
N21	Washington College	1	0-11

.L 5-6

1909

2-5-0 (1-1, 1-3, 0-1)					
Head (Coach: Bill Lang and Dr. Edwar	rd La	arkin		
S25	Tech High	L	0-11		
02	at Richmond	L	0-12		
09	at Johns Hopkins	L	0 -9		
O16	Rock Hill	W	5-0		
023	George Washington 1	.L	0-26		
030	at NC State.	.L	0-33		
N6	at Gallaudet	W	14-12		
1 at Wa	ashington, D.C. (Gnffith Stadiun	n)			

1910

4-3-1 (2-0, 1-3-1, 1-0)	
Head (Coach: Royal Alston	
S26	Central High W	12-0
01	at RichmondW	20-0
08	at Johns HopkinsT	11-11
015	Catholic UW	21-0
019	George Washington 1 W	11-0
N12	at Virginia MilitaryL	0-8
N19	at St. John's (Annapolis)L	0-6
N24	at Western Maryland L	3-17
1 at Wa	shington, D C (Gnffith Stadium)	

1911 4-4-2 (4-3-2, 0-1)

Head Coach: Charley Donnelly/H.C. "Curley" Byrd

	Tech High	W	6-0
S30	Richmond	Τ	0-0
014	Fredncksburg (Va.)	W	5-0
	Central High	L	0-14
021	Johns Hopkins	. L	3-6
O28	Catholic U	.Τ.	6-6
N4	St John's (Annapolis)	L	0-27
N11	at Washington College	L	5-17
N18	Western Maryland	W	6-0
N25	Gallaudet	W	6-2

1912

6-1-1 (4-0-0, 2-1-1) Head Coach: H.C. "Curley" By

neau v	Juach. H.C. Culley Dylu	
S28	Tech High W	31-6
O5	Richmond W	46-0
013	at Johns Hopkins W	13-0
019	Old Maryland (Baltimore) W	58-0
O26	at St. John's (Annapolis) L	0-27
Ng	Gallaudet W	13-7
N23	at Western Maryland W	17-7
N30	at Pennsylvania MilitaryT	13-1

1913

6-3-0 (4-2, 2-1)	
Head (Coach: H.C. "Curley" Byrd	
S27	Baltimore City College W	27-10
04	Richmond W	45-0
011	at Johns Hopkins W	26-0
018	Western MarylandW	46-0
025	at NavyL	0-76
N8	at St. John's (Annapolis) W	13-0
N14	Washington College W	20-0
N22	GallaudetL	0-26
N27	Pennsylvania Military T L	7-27

1914

5-3-0 (3-1, 2-2)							
Head Coach: H C. *Curley* Byrd							
S26	Baltimore Poly	. L	0-6				
03	Catholic U.	W	6-0				
O10	at Western Maryland	. L	13-20				
024	at Johns Hopkins	.W	14-0				
027	at St. John's (Annapolis)	.W	10-0				
N6	Washington College	W	3-0				
N13	at Gallaudet	L	0-23				
N25	at Pennsylvania Military T	W	26-0				

1915

6-3-0 (6-0, 0-3)		
Head (Coach: H C. "Curley" Byrd		
S25	Baltmore Poly	W	31-0
02	at Haverford	. L	0-7
O9	at Catholic U	L	0-16
016	Gallaudet	W	10-3
023	Pennsylvania Military	W	14-1
030	St. John's (Annapolis).	W	27-1
N6	Washington College	W	28-1
N13	Western Maryland	.W	51-0

N25 at Johns Hopkins 7

L 0-3

1916

171

3-2-0	(4-1, 2-1)	
leac	I Coach: H.C. "Curley" ById	
36	Dickinson	W 6-0
211	at Navy .	L 7-14
)18	Virginia Military	W 15-9
)25	Haverford	.L 6-7
19	St John's (Annapolis)	W 31-6
116	Catholic U	W 13-9
√23	at New York U	W 10-7
130	at Johns Hopkins 1	W 54-0

Terry

· 1/

1917

1-3-1 (3-0, 1-2-1, 0-1)

lea	Coacil: H.C. Culley bylu		
)6	Delaware	W 20-0	
)13	al Navy	L 0-62	
020	al Virginia Military.	. T 14-14	
)27	Wake Forest	W 29-13	
13	NC State 1	.L 6-10	
110	St. John's (Annapolis)	W 13-3	
117	at Penn State	.L 0-57	
130	at Johns Hopkins †	W 7-0	
al \	Vashington, D.C. (Central H.S.	Stadium)	

1918 1-1-1 (1-1, 1-0-1, 2-0)

4.4.1	• •	1.1, 1.0.1, 2.0)						
lead	lead Coach: H.C. "Curley" Byrd							
026		Amencan U	۰L	6-13				
√2		at Virginia Military	W	7-6				
19		Western Maryland 1	W	19-0				
√16		New York U	W	6-2				
123		SI. John's (Annapolis) 1	W	19-14				
100		at Johns Hanking !	Ť	0.0				

128 at Johns Hopkins at Baltimore, Md (Homewood Field)

1919 5-4-0 (2-2, 3-2)

Coach: H.C "Curley" Byrd		
at Virginia	. W 13-0	
at West Virginia	L 0-27	
Virginia Tech	L 0-6	
at Yale	L 0-31	
at St. John's (Annapolis)	W 27-0	
Catholic U.	W 13-0	
Western Maryland	. W 20-0	
at Johns Hopkins 1	W 14-0	15,000
	Swarthmore	Swarthmore L 6-10 at Virginia W 13-0 at West Virginia L 0-27

1920

-2-0 (3-0, 4-2)

SAIAA: 1-1-0									
lead	lead Coach: H.C. "Curley" Byrd								
325	Randolph Macon	W	54-0						
)2	at Rutgers	L.	0-6						
90	• at Pnnceton	L	0-35						
016	Washington College	W	27-0						
)23	at Virginia Tech	W	7-0						
)30	at North Carolina	W	13-0						
16	at Catholic U.	W	14-0						
113	at Syracuse	W	10-7						
125	Johns Hopkins T	W	24-7						

1921

1-5-1 (0-1, 2-3, 1-1-1) SC: 1-2-0

lead Coach: H.C. *Curley* Byrd								
21	at Rutgers	W	3-0					
36	at Syracuse.		0-42					
)15	St. John's (Annapolis)	. L	3-7					
022	Virginia Tech 1	. W	10-7					
)29	North Carolina 2	. L	7-16					
15	at Yale	.L	0-28					
√12	at Catholic U	W	16-0					
119	at Carnegie Tech.	.L	0-21					
124	NC State T2	Τ	6-6					
at V	at Washington, D.C.							
at Baltimore, Mid. (Memorial Stadium)								

Id. (Memonal Stadium)

1922

4-5-1 (0-0-1, 3-5, 1-0) SC: 1-2-1

Head (Coach: H C. "Curley" Byrd		
S30	Third Army Corps 1	W	7-0
07	Richmond	Ŧ	0-0
014	at Pennsylvania		0-12
021	at Princeton.	L	0-26
O28	• at North Carolina .	L	3-27
N4	at Virginia Tech		0-21
N11	at Yale .	L	3-45
N18	at Johns Hopkins	-W	3-0
N25	at Catholic U	W	54-0
N 30	 al NC State [↑] 	W	7-6
' at Ba	Itimore, Md (Homewood Field	I)	

1923

7,000

7-2-1 (5-0, 2-1, 0-1-1) SC: 3-1-0 Head Coach: H C *Curley* Byrd

Thead coach. It o bulley byta						
S29	Randolph Macon.	W 53-0				
06	at Pennsylvania	W 3-0				
013	Richmond	W 23-0				
O20	Virginia Tech	L 9-16				
027	North Carolina	. W 14-0				
N3	SI. John's (Annapolis)	W 28-0				
N10	at Yale	. L 14-16	20,000			
N17	at NC State	. W 26-12				
N24	Catholic U. HC	W 40-6	3,000			
N29	Johns Hopkins 72 .	T 6-6				
1 at Wa	1 at Washington, D.C. (Gnffith Stadium)					
2 at Ba	llimore, Md (Memonal Stadu	um)				

1924

3-3-3 (2-1-1, 1-1-1, 0-1-1)

S27	Washington College	. W	23-0	
04	• Washington & Lee	L	7-19	
011	Richmond	. W	38-0	
018	Virginia Tech 1	L	0-12	
O25	at North Carolina	. W	6-0	
N1	at Catholic U	T	0-0	
N8	at Yale	L	0-47	20,000
N15	NC State	.Τ.	0-0	
N27	Johns Hopkins 72		0-0	20,000
1 at W	ashington D C. (Central H.S	Stadiu	m)	

1925

2-5-1 (1-1, 0-2, 1-2-1)			
SC: 0-	4-0		
Head (Coach: H.C. "Curley" Byrd		
S26	Washington College	W	13-0
010	Rutgers 1	W	16-0
017	Virginia Tech ²	L	0-3
024	• at Virginia	L	0-6
031	North Carolina 3	L	0-16
N7	at Yale	L	14-43
N14	Washington & Lee	L	3-7
N26	Johns Hopkins T	T	7-7
' at Ph	iladelphia, Pa		
2 at Wa	shington, D.C. (Griffith Stadiur	n)	
3 at Ba	tumore, Md (Memorial Stadiun	n)	

1926

3,500

9,000

SC: 1	* .		
Head	Coach: H.C. *Curley* Byrd		
S25	Washington College	W 63-0	
02	 at South Carolina 	L 0-12	
09	at Chicago	.L 0-21	
016	Virginia Tech 1	L 8-24	11,000
023	North Carolina	. W 14-6	
030	Gallaudet	W 38-7	
N6	at Yale	. W 15-0	
N13	• Virginia	T 6-6	
N20		. L 0-3	
N25	Johns Hopkins T2 .	.W 17-14	
1 at N	orfolk, Va		

1927 4-7-0 (2-1, 1-4, 1-2)

SC: 2-3-0

Head	Coach: H C. "Curley" Byrd		
S24	Washington College	W 80-0	
01	South Carolina	W 26-0	
08	at North Carolina	.L 6-7	
015	Virginia Tech 1	W 13-7	
022	at Virginia Military	W 10-6	
O29	Washington & Lee	L 6-13	
N5	al Yale	L 6-30	32,000
N12	• at Virginia	L 0-21	
N19	al Vanderbilt.	L 20-39	
N24	Johns Hopkins 12	. L 13-14	18,000
D3	Flonda ³ .	L 6-7	
1 at No	orfolk, Va		
² at Ba	altimore. Md. (Memonal Stadiur	n)	

³ at Jacksonville, Fla (Municipal Stadium)

1928

	3-1, 1-1-1, 2-1)			
SC: 2-				
Head (Coach: H C *Curley* Byrd	ł		
S29	Washington College.	.W	31-0	
06	North Carolina	. 1	19-26	
013	at South Carolina	L	7-21	
020	Western Maryland	.W	13-6	
027	at Virginia Military	.T.	0-0	
N3	Virginia Tech 1	L	6-9	
N10	al Yale	W	6-0	
N17	Virginia HC	W	18-2	6,000
N24	Washington & Lee 2	W	6-0	
N29	Johns Hopkins T3		26-6	
1 at No	rfolk, Va			
2 at Wa	ashington, D.C. (Gnffith St	adium)		
3 at Ba	Itimore, Md. (Memorial St.	adium)		

1929

4-4-2 (1-2-1, 1-1-1, 2-1) SC: 1-2-1 Head Coach: H.C "Curley" Byrd .W 34-7 S27 Washington College. . . 05 North Carolina ...L 0-43 O12 South Carolina. ...L 6-26 O19 at Gallaudet W 13-6 026 • at Virginia Military ... N2 • Virginia ^{HC} ...L 6-7 at YaleT 13-13 N9 N16 • Virginia Tech 1 W 24-0 N28 Johns Hopkins 12 .W 39-6 L 0-12

D7 Western Maryland ² ... at Norfolk, Va 2 at Baltimore, Md. (Memorial Stadium)

1930

7-5-0 (3-0, 2-4, 2-1)

SC: 4-1-0				
Head Coach: H.C *Curley* Byrd				
S27	Washington College	60-6		
04	at Yale L	13-40		
011	• at North Carolina L	21-28		
O18	St. John's (Annapolis) W	21-13		
025	at Virginia Military	20-0		
N1	• at Virginia	14-6		
N8	• Washington & Lee HC W	41-7	20,000	
N15	Virginia Tech 1W	13-7		
N22	at Navy	0-6	25,000	
N27	Johns Hopkins 12 W	21-0		
N29	at Vanderbilt L	7-22		
D6	Western Maryland 2 L	0-7		
1 at No	rfolk, Va			
² at Ba	ttmore, Md (Memonal Stadium)			

1931 8-1-1 (3-0-1, 2-1, 3-0)

SC: 4-0-0 Head Coach: H C *Curley" Byrd S26 Washington College W 13-0 03 Virginia W 7-6 W 6-0 16,000 O10 Navy 1 O17 Kentucky T 6-6 024 • at Virginia Military W 41-20 031 • at Virginia Tech... W 20-0 5,000 N7 at Vanderbill L 12-39 N21 • Washington & Lee HC N26 Johns Hopkins T2 W 13-7 W 35-14 D5 Western Maryland ² V ¹ at Washington, D.C. (Griffith Stadium) W 41-6

² at Baltimore, Md (Memonal Stadium)

1932

5-6-0 (2-1, 2-2, 1-3) SC: 1-3-0 Head Coach: H C *Curley* Byrd

nead coach, no ouncy byto					
W 63-0					
L 6-7					
L 0-23					
L 0-34					
W 24-7					
W 12-7					
.L 0-13					
.L 7-28					
W 6-0					
W 23-0					
L 7-39					
1 at Washington, D.C. (Griffith Stadium)					
2 at Baltimore, Md. (Memonal Stadium)					

1933

3-7-0 (2-1, 1-3, 0-3) SC: 1-4-0, 9th Head Coach: H C *Curley" Byrd S30 St. John's (Annapolis)....

07	 Virginia Tech 1 		L	0-14
014	at Tulane		L	0-20
021	• at Virginia Military		L	13-19
O28	Western Maryland 2		L	7-13
N4	at Virginia		L	0-6
N11	• Duke		L	7-38
N18	at Johns Hopkins .		W	27-7
N25	· Washington & Lee	HC	W	33-13
D2	Florida 3.		L	0-19
1 al No	rfolk, Va.			
2 al Baltimore, Md (Memonal Stadium)				
1 - 1 Ter				

W 20-0





1934 7-3-0 (3-0, 0-3, 4-0)

1-2-0 (2-0, 0-2, 4-0)			
SC: 3-1-0, T-3rd			
Head Coach: H.C.*	'Curley" Byrd		
S29	St. John's (Annapolis).	.W	13-0
06	 at Washington & Lee . 	L	0-7
013	at Navy	L	13-16
O20	Virginia Tech 1	W	14-9
027	Fionda ²	W	21-0
N3	• Virginia HC	W	20-0
N10	Virginia Military ²	W	23-0
N17	at Indiana	L	14-17
N24	Georgetown	.W	6-0
N29	Johns Hopkins T2	W	19-0

¹ at Norfolk, Va ² at Baltimore, Md (Memorial Stadium)

1935

7-2-2 (1-0-1, 3-0, 3-)	2-1)	
SC: 3-1-1, 3rd		
Head Coach: Jack	Faber	
S28	St. John's (Annapolis)W	39-6
O5	Virginia Tech ¹ W	7-0
012	North Carolina 1L	0-33
019	• at Virginia MilitaryW	6-0
026	at FlondaW	20-6
N2	• at VirginiaW	14-7
N9	Indiana 1L	7-13
N16	Washington & Lee HCT	0-0
N23	Georgetown 2 W	12-6
N28	Syracuse 11T	0-0
D4	Western Maryland 1 W	22-7
¹ at Baltimore, Md. (I	Memonal Stadium)	
2 at Mashington D.C.	Contrals One diseas	

² at Washington, D.C. (Griffith Stadium)

1936

6-5-0 (1-2, 2-2, 3-1)			
SC: 3-2-0, T-5th			
Head Coach: Frank	Dobson		
S26	St. John's (Annapolis)W	20-0	4,000
O3	Virginia Tech [†] W	6-0	
O10	at North CarolinaL	0-14	
017	at VirginiaW	21-0	
024	Syracuse 2W	20-0	15,000
031	at FloridaL	6-7	
N7	at Richmond W		
N14	Virginia Military HC L	7-13	12,000
N21	GeorgetownL	6-7	13,000
N26	Washington & Lee Ta W	19-6	7,000
D5	Western Maryland 3L	0-12	

¹ at Roanoke, Va ² at New York, N.Y. (Polo Grounds) ³ at Baltimore, Md (Memonal Stadium)

19 8-2-0 (3 SC: 2-0 Head C	-0, 2 -0, C	2, 3•0) hampio	SOUTHERN ns Dobson			RENCE PIONS
S25			St. John's (Annapolis)	W	28-0	
02			at Pennsylvania	L	21-28	
09			Western Maryland	W	6-0	7,000
016			at Virginia	W	3-0	
023	[-]	[17]	Syracuse 1	W	13-0	8,000
O30			Florida HC	. W	13-7	
N6			at Virginia Military	W	9-7	
N13			at Penn State	L	14-21	
N20			Georgetown 2	W	12-2	22,000
N25			Washington & Lee T	W	8-0	9,600
1 at Ball	timore	e, Md. (Memorial Stadium)			
² at Was	shingi	on, D.C	C. (Gnffith Stadium)			

1938

ARYLAND FOOTBALL

2-7-0 (0-4, 0-3, 2-0))			
SC: 1-2-0, 12th				
Head Coach: Fran	nk Dobson			
S24	Richmond	.L	6-19	
01	at Penn State.	.L	0-33	
08	at Syracuse	.L	0-53	
015	Western Maryland 1	.W	14-8	
022	Virginia	L	19-27	
029	Virginia Military	L	14-47	
N12	at Flonda	. L	7-21	
N19	Georgetown	.L	7-14	
N24	Washington & Lee 11	.W	19-13	
1 at Baltimore, Md	(Memorial Stadium)			

1939 2•7•0 (1•2, 0•3, 1•2)

4,500

7,000

S30	Hampden-Sydney	.W 26-0
07	Western Maryland 1	
D14	at Virginia	
021	at Rutgers	L 12-25
028	Florida HC	L 0-14
N4	at Penn State	L 0-12
N11	Georgetown 2	L 0-20
N18	 Virginia Military ³ 	L 0-13
N30	Syracuse T	L 7-10
1 at Baltimore,	Md (Memonal Stadium)	
at Washingto	n, D C. (Gnffith Stadium)	
^r at Washingto ⁹ at Norfolk, V		

1940

	2-6-1 (0-3-1, 0-3, 2-	0)	
	SC: 0-1-1, 12th		
	Head Coach: Jack	Faber	
	S28	Hampden-Sydney	6-7
	05	at PennsylvaniaL	0-51
	O12	Virginia HCL	6-19
	019	at Flonda.	0-19
14,000	025	Western Maryland 1 W	6-0
	N9 [-] [9]	GeorgetownL	0-41
	N16	at Virginia Military	0-20
8,000	N21	Rutgers Tt W	14-7
	N30	Washington & LeeT	7-7
5,000	1 at Baltimore, Md. (Memorial Stadium)	

1941

Head (Coach	: Jack	Faber	
S27			Hampden-Sydney W	18-0
04			Western Maryland 1T	6-6
011	[-]	[4]	Duke 1 L	0-50
018			FloridaW	13-12
025	[-]	[12]	at Pennsylvania	6-55
N1			at RutgersL	0-20
N8			Georgetown ²	0-26
N15			Virginia MilitaryL	0-27
N20			Washington & Lee T1W	6-0

1942

6,000 4,000 10,000 1,000

-2-0 (3-0, 1-2, 3-0)							
SC: 1-2-0, 13th							
Head Coach: Clark	Shaughnessy						
527	Connecticut	W	34-0				
D3	Lakehurst Naval Air Station	. W	14-0				
D10	Rutgers 1	W	27-13				
D17	at Virginia Military	L	0-29				
024	Western Maryland 1	. W	51-0				
D31	Florida ²	. W	13-0				
N7	• at Duke	L	0-42				
v14	at Virginia	.₩	27-12				
N21	Washington & Lee HC	W	32-28				
at Baltimore, Md. (1	Memorial Stadium)						

² at Washington, D.C. (Gnffith Stadium)

1943

	4-5-0 (2-2, 1-3, 1-0)			
	SC: 2-0-0, 2nd			
	Head Coach: Clare	ence Spears		
	S25	Curtis Bay Coast GuardL	7-13	2,000
	02	Wake ForestW	13-7	
	O9	Richmond Army Air Base W	19-6	_
	O16	at West VirginiaL	2-6	
7,000	023	Penn State HC L	0-45	5,000
	O30	at Greenville Air Base W	43-18	1
15,000	N6	at VirginiaL	0-39	4,000
	N13	at Bainbndge NavalL	0-46	- 1
5,000	N25	Virginia Military T1W	21-14	7,000
	1 at Roanoke, Va.			

1,500

1944 1.7.1 (0.3.1 0.3 1.1)

5,000 52,000 9,000

Hampden-Sydney • at Wake Forest West Virginia	L	0-12 0-39
		0-39
West Virginia	т	
	I	6-6
Michigan State	L	0-8
Virginia HC1	L	7-18
at Michigan State	L	0-33
Penn State	L	19-34
at Flonda	L	6-14
Virginia Military 12	W	8-6
	Virginia ^{HC1} at Michigan State Penn State at Flonda	Virginia HC1 L at Michigan State L Penn State L at Florida L • Virginia Military ¹⁷² W

1945

	6-2-1 (3-1, 2-1-1, 1-0)	
	SC: 3-2-0, T-5th	
	Head Coach: Paul "Bear" Bryant	
	S28 Guilford	7,000
	06 • at Richmond W 21-0	
10,000	O12 U.S. Merchant Marine	
	O20 • at Virginia TechL 13-21	
7,500	O27 at West VirginiaT 13-13	12,000
40,000	N3 • William & MaryL 14-33	
	N10 • Virginia Military HC W 38-0	7,000
	N24 [-] [13] Virginia ¹ W 19-13	
6,000	D1 • at South Carolina	
4,000	³ at Washington, D.C. (Griffith Stadium)	

1946

	3-6-0 (2-2,	0-4, 1-0)		
	SC: 2-5-0,	12th		
	Head Coac	h: Clark Shaughnessy		
	S28	Bainbridge Naval W	54-0	12,500
	04	Richmond	7-37	
	O12	at North CarolinaL	0-33	
	O18	Virginia Tech W	6-0	
	N2	at William & MaryL	7-41	
	N9	South CarolinaL	17-21	1
	N16	Washington & Lee 1W	24-7	
10,000	N23	at Michigan StateL	14-26	
	N30	at NC StateL	7-28	
	¹ at Baltimor	re, Md. (Memorial Stadium)		
7,500				



Charlie Weidinger completed this TD pass to William Bryant to lift the Terps to a 1937 homecoming win over Florida.

1947

SAN

7-2-2	23-0-1,	4-1, 0-	1-1)			
SC: 3	3-2-1, T-	6th				
Head	I Coach	i: Jim T	atum			
S27			 at South Carolina 	W	19-13	
03			Delaware	W	43-19	16,460
010			Richmond	W	18-6	
018	[-]	[17]	 at Duke 	L	7-19	
025			 at Virginia Tech 	W	21-19	12,500
N1			West Virginia HC	W	27-0	16,500
N8			at Duquesne	W	32-0	
N15	[-]	[19]	North Carolina '	L	0-19	22,000
N22			at Vanderbilt	W	20-6	
N29			NC State.	Τ.	0-0	14,000
Gato	r Bowl					
J1			Georgia 2	T	20-20	16,666
Lat 18	Vachunal	00.00	Coffith Staduum)			

Terpy

* at Washington, O.C. (Gnffith Stad * et Jacksonville, Fla. (Gator Bowt)

1	9)	4	B	

0-4-	U	(2-2,	4-2)	
SC:	4.	2-0.	6th	

٠	0.	e.,	-	· · ·				
H	ea	d	C	oa	ch:	Jim	Tatu	Π

Head	Coach	: Jim	latum			
S25			 at Richmond 	W	19-0	12,000
02			at Delaware	W	21-0	12,000
09			Virginia Tech	W	28-0	
016	[-]	[18]	• Ouke HC	L	12-13	22,000
023			George Washington.	W	47-0	
029			at Miami	W	27-13	35,000
N6			 at South Carolina. 	W	19-7	
N13	[-]	[6]	North Carolina		20-49	34.588
N20			at Vanderbilt.	L	0-34	
N27			at West Virginia.		14-16	18,000

home games at Gnffith Stadium in Washington, O.C.

1949

	~~	-				
9-1-	0 [4-0, 4	-1, 1-0)				
SC:	4-0-0, 2	nd				
Hea	d Coach	i: Jim Ti	atum			
S24			at Virginia Tech .	W	34-7	12,000
\$30			Georgetown .	W	33-7	18,227
'08	[-]	[13]	at Michigan State.		7-14	35,000
022			at NC State	W	14-6	15,000
029			• South Carolina HC	. W	44-7	17,762
N5			 George Washington. 	W	40-14	
N12	[-]	[15]	at Boston University	W	14-13	
N24	[15]	[-]	West Virginia 7	.W	47-7	16,117
32	[14]	[-]	at Miami	W	13-0	35,000
Gat	or Bowl					
12	[14]	[20]	Missoun 1	W	20-7	18,409
Fina	AP Pol	#14				
at	Jackson	rille, Fla	(Gator Bowl)			

	9)5	i 0	
-2-	1	3-1,	3-1-1,	1-0)
c.	Λ	1.1	5th	

30.	4-1-1, 00					
lea	d Coach:	: Jim T	atum			
Pres	eason A	P Poil	#15			
323	[15]	[-]	at Georgia	.L.	7-27	35,000
330	[15]	[-]	Navy .	W	35-21	43,836
37	[-]	[2]	at Michigan State	W	34-7	39,376
)14	[8]	[-]	Georgetown 1	W	25-14	8,869
021	[8]	[-]	NC State	L	13-16	24,502
328			• at Duke.		26-14	22,577
44	[16]	[-]	George Washington	W	23-7	18,272
V11	[18]	[-]	at North Carolina	T	7-7	32,000
18			at West Virginia	W	41-0	16,000
)2			Virginia Tech .	W	63-7	11,773
at	Nashingti	on, D (C. (Griffith Stadium)			

19	951		SOUTHERN	CO	NFER	ENCE
	0 [5-0, 3))	CI	HAME	PIONS
3C: 5	-0-0, Co	-Chan	npions			
fead	Coach:	Jim T	atum			
Prese	ason A	P Poli	#16			
129	[16]	[-]	 at Washington & Lee. 	W	54-14	9,000
)6	[9]	Н	George Washington.	W	33-6	25,732
)13	[10]	[-]	at Georgia	W	43-7	32,000
)20	[7]	-	North Carolina	.W	14-7	31,237
127	[5]	H	at Louisiana State	W	27-0	35,000
13	[4]	H	Missoun **	W	35-0	23,612
110	[3]	H	Navy 1	W	40-21	38,000
117	[5]	H	NC State	.W	53-0	17,140
124	[4]	H	West Virginia	W	54-7	14,385
iuga	r Bowl					
2	[3]	[1]	Tennessee 2	W	28-13	82,271
inal	AP Poll	#3				
at B	altimore,	, Md (Memorial Stadium)			
at N	ew Orlea	ans. Li	a (Tulane-Sugar Bowl Stadium)			
-						

1952

10

7-2-0 (3-0, 4-2) Head Coach: Jim Tatum Preseason AP Poll #2

S20	[2]	[-]	at Missoun	W	13-10	18,000
S27	[2]	[-]	at Aubum .	W	13-7	27,000
04	[3]	[-]	Clemson	W	28-0	32,000
011	[4]	[19]	at Georgia.	W	37-0	34,000
O18	[2]	[20]	Navy	W	38-7	44,746
025	[2]	[-]	Louisiana State ^{HC}	W	34-6	30,000
N1	[2]	[-]	at Boston U	W	34-7	32,568
N15	[3]	[11]	at Mississippi	L	14-21	32,500
N22	[8]	[14]	at Alabama	.L	7-27	33,178
Final A	P Po	1 #13				

1953

10-1-0 [5-0, 4-0, 1-1] ACC: 3-0-0, Co-Champions Head Coach: Jim Tatum

		1000 CT C	assa,	
resea	ison A	P Poll	#9	
19	[9]	[-]	at	Miss

			1110			
S19	[9]	[-]	at Missoun	W	20-6	21,000
S26	[9]	[-]	Washington & Lee	W	52-0	35,000
03	[3]	[-]	at Clemson	W	20-0	25,000
010	[4]	[-]	Georgia	W	40-13	27,000
017	[3]	[-]	at North Carolina	W	26-0	35,000
023	[3]	[-]	at Miami	W	30-0	42,157
030	[2]	[-]	South Carolina HC	W	24.6	22,000
N7	[2]	[-]	George Washington 1	W	27-6	8,000
N14	[2]	[11]	Mississippi	W	38-0	35,000
N21	[2]	[11]	Alabama	W	21-0	36,000
Oran	ge Bow	1				
J1	[1]	[4]	Oklahoma ²	L	0-7	68,640
Final	AP Pol	1#1				
1 at W	lashingt	on, D.	C (Gnffith Stadium)			
⁸ at M	iami, Fla	a (Ora	ange Bowl)			
		,				
		_				

1	954
	~~~

7-2-1	[5-0, 2-	2-1)				
ACC:	4-0-1,	2nd				
Head	Coach	i: Jim T	atum			
Prese	ason A	AP Poli	#3			
S18	[3]	[-]	at Kentucky.	W	20-0	36,000
01	[6]	[4]	at UCLA	.L	7-12	73,376
09	[13]	[-]	at Wake Forest	Т	13-13	12,000
016			North Carolina	W	33-0	26,000
022	[-]	[16]	at Miami	L	7-9	52,506
030			at South Carolina	W	20-0	24,000
N6			• NC State MC	W	42-14	
N13	[17]	[-]	Clemson	W	16-0	21,000
N20	[13]	[-]	George Washington.	W	48-6	
N25	[10]	[-]	Missoun T	W	74-13	20,000
Final	AP Pol	1 #8				

955	SOUTHERN CONFERENCE
1-0 (5-0, 5-0, 0-1) C: 4-0-0, Co-Champions	CHAMPIONS

10-1 AC( Head Pres S17 S24 O1 O8 O15 O22 O29 N5 N12 N19

1

Orar J2

Fina 1 at M •

	оасп	: JIM I	atum			
seas	son A	P Pot	#8			
	[8]	[-]	at Missoun	W	13-12	18,000
	[5]	[1]	UCLA	W	7-0	46,000
	[1]	[20]	at Baylor	W	20-6	39,000
	[1]	[-]	• Wake Forest	W	28-7	16,000
	[2]	[-]	at North Carolina	W	25-7	30,000
	[2]	[-]	at Syracuse	W	34-13	32,500
	[1]	[-]	South Carolina HC	W	27-0	25,000
	[1]	[-]	Louisiana State	W	13-0	28,000
	[2]	[-]	at Clemson	W	25-12	30,000
	[2]	[-]	George Washington	W	19-0	20,000
nge	Bow	1				
	[3]	[1]	Oklahoma 1	L	6-20	76,561
al Al	P Pol	1 #3				
Miar	mi, Fl	a. (Ora	inge Bowl)			
	_					

19	)5(	6				
2-7-1 (	0-3-1,	2-4)				
ACC: :	2-2-1,	4th				
Head	Coach	: Tomr	ny Mont			
Prese	ason A	AP Pol	#6			
S22	[6]	[-]	Syracuse	.L.	12-26	
S29			at Wake Forest	W	6-0	13,000
O6	[-]	[16]	Baylor .	L	0-14	25,000
012	[-]	[11]	at Miami	.L	6-13	44,304
020			<ul> <li>at North Carolina .</li> </ul>	L.	6-34	21,000
O27	[-]	[4]	at Tennessee	L	7-34	33,500
N3			Kentucky HC	.L	0-14	20,000
N10	[-]	[11]	Clemson	Τ.	6-6	18,000
N17			<ul> <li>at South Carolina</li> </ul>	. L	0-13	
N22			at NC State [⊤]	W	25-14	4,500

### 1957

5-5-0 (	3.2, 2	-3)				
ACC:	4-3-0,	T-3rd				
Head (	Coach	. Tomr	ny Mont			
S21	[-]	[2]	at Texas A & M	L	13-21	25,000
S28			NC State	L	13-48	24,000
05	[-]	[4]	• at Duke	L	0-14	25,000
012			Wake Forest.	W	27-0	16,000
O19	[]	[14]	North Carolina	W	21-7	43,000
O26			Tennessee	L	0-16	26,000
N2			at South Carotina	W	10-6	18,000
N9			• at Clemson	L	7-26	28,000
N15			at Miami	W	16-6	42,701
N23			• Virginia	W	12-0	10,500

### 1958

NATIONAL

**CHAMPIONS** 

4-6-0 (1-2, 3-3, 0-1)

520			at Wake Forest	1	0-34	8,000
527			at NC State	.W		11,000
24	[-]	[10]	Clemson	L	0-8	24,000
D11	• •	• •	Texas A & M	L	10-14	23,000
D18			at North Carolina	L	0-27	25,00
D25	[-]	[5]	at Aubum	L	7-20	28,00
11			South Carolina	W	10-6	20,00
8			Navy 1	L	14-40	30,03
V14			at Miami	W	26-14	26,74
122			at Virginia	W	44-6	18,00

### 1959

### 5-5-0 (4-1, 1-3, 0-1)

ACC:	4-2-0,	3rd			
Head	Coach	: Tom	Nugent		
S19			West Virginia	W	27-7
S26	[-]	[15]	at Texas	L	0-26
03	[-]	[20]	at Syracuse	L	0-29
010			Wake Forest	L	7-10
017			North Carolina .	.W.	14-7
031			at South Carolina	1	6-22

N21	• Virginia HC
D5	NC State
1 at Baltimore, Md	(Memonal Stadium)

Navy

[-] [11] • at Clemson

### 1960

N7

N14

6-4-0 (2-2, 4-2)

ACC:	5-2-0, 3rd	
fead	Coach: Tom Nugent	

Head	Coach	: Tom I	Nugent			
S17			at West Virginia		31-8	18,000
S24	[-]	[15]	Texas	. L.	0-34	31,000
01			• Duke	.L	7-20	25,000
08			at NC State .	L	10-13	14,000
015	[-]	[8]	Clemson	W	19-17	18,000
022			at Wake Forest .	.W.	14-13	11,000
029			South Carolina [№]		15-0	21,000
N5			at Penn State	L	9-28	30,126
N12			at North Carolina	W	22-19	26,000
N19			• at Virginia	W	44-12	14,000

### 1961

7-3-0 (4-1, 3-2) ACC: 3-3-0, 3rd

\$23         at Southem Methodist         W         14-6         17,000           \$30         • at Clemson         W         24-21         28,000           \$07         [-]         [7]         Syracuse         W         22-21         35,000           \$07         [-]         [7]         Syracuse         W         22-21         35,000           \$07         [-]         • North Carolina         L         8-14         23,000           \$021         Air Force         W         21-0         21,500           \$028         • at South Carolina         L         10-20         18,000           \$N4         Penn State **         W         21-17         39,000           \$N14         • NC State         W         10-7         25,000           \$N18         • Wake Forest         W         10-7         26,000           \$N25         • at Virginna         L         16-28         20,000		ason A	P POI	received votes			
07         [-]         [7]         Syracuse         W         22-21         35.000           014         [10]         [-]         • North Carolina         L         8-14         23.000           021         Air Force         W         21-0         21.500           028         • at South Carolina         L         10-20         18.000           N4         Penn Stale ^{IK} W         21-17         39.000           N11         • NC State	S23			at Southern Methodist	W	14-6	17,000
O14         [10]         [-]         • North Carolina         L         8-14         23.000           O21         Air Force         W         21-0         21.500           O28         • at South Carolina         L         10-20         18.000           N4         Penn State ^{KC} W         21-17         39.000           N11         • NC State         W         10-7         25.000           N18         • Wake Forest         W         10-7         24.000	S30			<ul> <li>at Clemson</li> </ul>	W	24-21	28,000
O21         Air Force         W         21-0         21.500           O28         • at South Carolina         L         10-20         18.000           N4         Penn State ^{MC} W         21-17         39.000           N11         • NC State         W         10-7         25.000           N18         • Wake Forest         W         10-7         24.000	07	[-]	[7]	Syracuse	W	22-21	35,000
O28         • at South Carolina         L         10-20         18,000           N4         Penn State HC         W         21-17         39,000           N11         • NC State         W         10-7         25,000           N18         • Wake Forest         W         10-7         24,000	014	[10]	[-]	North Carolina	L	8-14	23,000
N4         Penn State ^{HC} W         21-17         39,000           N11         • NC State         W         10-7         25,000           N18         • Wake Forest         W         10-7         24,000	021			Air Force	W	21-0	21,500
N11         • NC State         W 10-7         25,000           N18         • Wake Forest         W 10-7         24,000	028			at South Carolina	L	10-20	18,000
N18 • Wake Forest W 10-7 24.000	N4			Penn State HC	W	21-17	39,000
	N11			NC State	W	10-7	25,000
N25 • at Virginia L 16-28 20,000	N18			Wake Forest	W	10-7	24.000
	N25			at Virginia	L	16-28	20,000

### 1962

6-4-0	(4-1, 2-3)
ACC:	5-2-0. 3rd

ACC: 5-2-0, 3	Ird		
Head Coach	Tom Nugent		
S22	Southern Methodist	W 7-0	33,000
S29	at Wake Forest	W 13-2	12,000
O6	at NC State	W 14-6	13,000

30,000 47,000 30,000

21,000

22,000

20,000

32,000

26,000

16,000

15,000

L 14-22

W 28-25 W 55-12

W 33-28

	1				
٢	013	North Carolina	w	31-13	26,000
Ľ.	019			24-28	50,000
Ľ.	027	• South Carolina HC	W	13-11	32,000
Ē.	N3	at Penn State		7-23	41,834
L	N10	• at Duke		7-10	26,000
ř.	N17	Clemson		14-17	23,000
L	N24	• Virginia	¥Υ	40-18	18,000
i.	4000				
Ŀ	1963				
L	3-7-0 (2-3, 1-3, 0-1)	I			
Ľ	ACC: 2-5-0, 5th Head Coach: Tom	Nunent			
	S21		L	14-36	28.550
L	S28			13-21	13,550
L	05	• Ouke 1		12-30	20,000
L	012	North Carolina	L	7-14	21,000
2	O19 O26	Air Force . • at Wake Forest	W.	21-14 32-0	32,000 5,000
	N2	Penn State ^{HC}	Ľ	15-17	35,550
E	N9 [-] [4]	at Navy	L	7-42	30,000
Ľ	N16	at Clemson		6-21	30,000
٥.	N28	• Virginia ²	W	21-6	15,000
Ì	1 at Richmond, Va	ved from Nov. 23 due to the Kenned			
L	<ul> <li>The game was mu</li> </ul>	ved from Nov. 25 due to the Kenned	/ di	56551161011.	
L	1964				
	5-5-0 (3-2, 1-3, 1-0)				
	ACC: 4-3-0, T-3rd				
	Head Coach: Tom	Nugent			
	S19 [-] [2]	Oklahoma			36,500
11	S26	South Carolina	W	24-6	23,500
	O3 O10	at NC State     at Duke		13-14 17-24	14,800 27,000
11	017	North Carolina 1	LA.F	10-9	28,000
	024	Wake Forest	L	17-21	22,000
	O31	at Penn State	L	9-17	33,500
	N7	Navy			40,000
	N14	Clemson			26,500
	1 at Norfolk, Va	• at Virginia	VV	10-0	17,500
	at Norion, va				
1	1965				
	4-6-0 (1-4, 3-2) ACC: 3-3-0, T-5th				
	Head Coach: Tom I	Nugent			
	S25	Ohio U		24-7	28,000
	02	Syracuse	L	7-24	35,000
	O9 O16	at Wake Forest	W.	10-7	18,000
	023	at North Carolina     NC State	L	10-12 7-29	30,000 30,000
	030	at South Carolina .			30,000
	N6	at Navy	L	7-19	28,000
	N13	at Clemson			26,000
	N20	• Virginia		27-33	21,000
	D4	Penn State	L	7-19	24,000
	1066				
	1966				
	4-6-0 (4-1, 0-5) ACC: 3-3-0, T-3rd				
	Head Coach: Lou S	iaban			
	S17	at Penn State	L	7-15	40,911
	S24	<ul> <li>wake Forest</li> </ul>		34-7	26,500
	01 08	,	L W	7-28 21-19	25,000 28,400
	015	West Virginia	W	28-9	28,800
	O29	<ul> <li>South Carolina ^{HC}.</li> </ul>	W	14-2	35,400
	N5	at NC State			23,500
	N12 N19	Clemson     at Virginia		10-14 17-41	24,500 16,000
	N26	at Virginia     at Florida State	L	21-45	20,252
	1967				
	0-9-0 (0-4, 0-5)				
	ACC: 0-6-0, 8th Head Coach; Bob \	Vard			
11	S30	at Oklahoma	L	0-35	50,000
	07	Syracuse .	L	3-7	27,500
		NC State	L	9-31	27,100
	014 [-] [9]	and Month Country			
	021	at North Carolina     at South Carolina	L	0-14	32,000
		at North Carolina     at South Carolina     Penn State		0-14 0-31 3-38	33,427
	O21 O28 N4 N11	Penn State	L	3-38 7-28	
	O21 O28 N4 N11 N17	Penn State	L	3-38 7-28 17-35	33,427 34,700 28,000 14,500
	O21 O28 N4 N11	Penn State at Clemson at Wake Forest	L	3-38 7-28	33,427 34,700 28,000
	O21 O28 N4 N11 N17	Penn State	L	3-38 7-28 17-35	33,427 34,700 28,000 14,500

		_
<b>1968</b> 2-8-0 (2-3, 0-4, 0-1		
ACC: 2-5-0, 7th	)	
Head Coach: Bob		1 14.04
S21 S28	Florida State . at Syracuse	14-32
05	• Duke 1	L 28-30
012	North Carolina	W 33-24
O19 O26	South Carolina     at NC State	W 21-19
N2	<ul> <li>at Wake Forest</li> </ul>	L 14-38
N9 N16 [-] [3]	Clemson     Penn State     at Virginia	L 0-16
N16 [-] [3] N23	• at Virginia	.L 13-57
1 al Norfolk, Va		
1969		
3-7-0 (2-3, 1-4)		
ACC: 3-3-0, T-3rd		
Head Coach: Roy		
S20 S27	at West Virginia • NC State	.L 7-31 .L 7-24
04	at Wake Forest	W 19-14
011	Syracuse.	L 9-20
O18 O25	Duke     at South Carolina.	W 20-7
N1	at Clemson	L 0-40
N8	Miami-Ohio ^{HC}	1 21-34
N15 [] [5] N22	at Penn State	.L 0-48
	Yiiginia	¥¥ 17-14
1970		
2-9-0 (1-5, 1-3, 0-1	)	
ACC: 2-4-0, T-6th Head Coach: Roy	ester	
S12	Villanova	L 3-21
S19	at Ouke	.L 12-13
S26 O2	North Carolina     at Miami	.L. 20-53
010	at Syracuse	L 7-23
017	at Syracuse. • South Carolina HC • NC State 1	W 21-15
O24 O31	NC State 1     Clemson Penn State	. L 0-6
N7	Penn State	1. 0-34
N21	• at Virginia.	W 1/-14
N28 * at Norfolk, Va.	West Virginia	.L. 10-20
1971		
2-9-0 (2-4, 0-5)		
ACC: 1-4-0, 7th Head Coach: Roy	lector	
S11	Villanova	.L 13-28
S18	NC State	W 35-7
S25 O2	at North Carolina	L 14-35
09	Syracuse	L 13-21
016	at South Carolina.	. L 6-35
O23 O30	at Florida Virginia Military ⁸⁰	L 23-27 W 38-0
N6 [-] [6]	at Penn State	L 27-63
N13	at Clemson	
N20	• Virginia	L 27-29
4070		
1972		
5-5-1 (4-1, 1-4-1) ACC: 3-2-1, 3rd		
Head Coach: Jerry	Claiborne	
S9	at NC Slate	.T 24-24
S16	North Carolina	.L 26-31
S23 S30	Virginia Military at Syracuse	W 28-16
07	Wake Forest .	W 23-0
014	Villanova HC	.W 37-7
021	• at Duke	.L 14-20
O28 N4 [-] [10]	at Virginia     at Penn Slate	W 24-23
N4 [-] [10] N11	Clemson	L 16-46

N18

S15

S22

S29

06

013

020

1973 8-4-0 (4-2, 3-1, 1-1) ACC: 5-1-0, 2nd Head Coach: Jerry Claibome

West Virginia

Villanova

Syracuse

• at NC State

• at Wake Forest .

• at North Carolina

at Miami

L 8-28

L 13-20

W 23-3

W 31-3

W 38-0

.L 22-24 W 37-0

35,112 37,500

31,260

32,800

39,200

19,500

1		18				1	1
	027			Ouke 1	W	30-10	20,500
	N3	[-]	[6]	Penn State	L	22-42	44,135
	N10		[0]	Virginia ^{HC}		33-0	22,300
	N17			• at Clemson .		28-13	31,500
22.000	N24	[18]	[17]	Tulane	W	42-9	19,416
33,600 26,591		1 Bowl					
21,000	O28	[18]	[-]	Georgia 2	L	16-17	38,107
27,480		AP Pol					
28,200				ter Bowl)			
29,700	- at At	ama, v	sa (ru	ton County Stadium)			
15,500 27,300	10	7	4	ACC	CI	HAM	PIONS
30,000		_	1, 1-2)		-		
16,000			Champ	ions			
				Claibome			
			AP Poll				
	S14	[14]	[3]	Alabama	L	16-21	54,412
	S21	[14]	[-]	Florida 1		10-17	41,140
	\$28			North Carolina		24-12	17,800
31,000	05			at Syracuse		31-0	19,130
28,400	O12 O19	[18]	[_]	Clemson     Wake Forest HC		41-0 47-0	32,644 31,136
16,000	026	[15]	[ <b>-</b> ] [17]	NC State		20-10	49,647
23,400	N2	[15]	[10]	at Penn State		17-24	60,125
26,700	N9	[14]	[-]	Villanova		41-0	42,331
42,756 20,000	N16	[13]	[-]	• Ouke ²	W	56-13	24,000
20,000	N23	[11]	[-]	at Virginia	W	10-0	22,100
42,000		y Bow		-			
22,000	D16	[10]		Tennessee 3	L	3-7	51,284
		AP Pol		npa Stadium)			
				reman Field)			
				(Liberty Bowl Memorial Stadium)			
24,500	10	17	5	ACC	CI	HAM	PIONS
		<b>7</b>	-		CI	HAM	PIONS
12,877 20,806	9-2-1	(4-1, 4-	·1·1, 1·	D)	CI	HAM	PIONS
12,877 20,806 30,190	9-2-1 ACC:	( <b>4-1, 4</b> - 5-0-0,	1-1, 1- Champ	D)	CI	HAM	PIONS
24,500 12,877 20,806 30,190 19,872 15,400	9-2-1 ACC: Head	( <b>4-1, 4</b> 5-0-0, Coach	1-1, 1- Champ	0) ions Claibom e	CI	HAM	PIONS
12,877 20,806 30,190 19,872 15,400	9-2-1 ACC: Head	( <b>4-1, 4</b> 5-0-0, Coach	1-1, 1- Champ : Jerry	0) ions Claibom e	CI	41-0	<b>PIONS</b> 41,362
12,877 20,806 30,190 19,872 15,400 18,200	9-2-1 ACC: Head Prese S6 S13	(4-1, 4- 5-0-0, Coach ason /	1-1, 1- Champ Champ Champ Champ Champ	0) ions Claibome #17 Villanova . at Tennessee	.W	41-0 8-26	41,362 74,161
12,877 20,806 30,190 19,872 15,400 18,200 12,500 23,400	9-2-1 ACC: Head Prese S6 S13 S20	(4-1, 4- 5-0-0, Coach ason A [17] [14]	-1-1, 1- Champ : Jerry AP Poll [-] [20]	0) ions Claibome #17 Villanova . at Tennessee • at North Carolina	.W L W	41-0 8-26 34-7	41,362 74,161 43,000
12,877 20,806 30,190 19,872 15,400 18,200 12,500 23,400 14,000	9-2-1 ACC: Head Prese S6 S13 S20 S27	(4-1, 4- 5-0-0, Coach ason / [17]	1-1, 1- Champ : Jerry AP Poll [-]	0) ions Claibom e #17 Villanova . at Tennessee • at North Carolina at Kentucky	.W L W .T	41-0 8-26 34-7 10-10	41,362 74,161 43,000 55,000
12,877 20,806 30,190 19,872 15,400 18,200 12,500 23,400 14,000	9-2-1 ACC: Head Prese S6 S13 S20 S27 O4	(4-1, 4- 5-0-0, Coach ason A [17] [14]	-1-1, 1- Champ : Jerry AP Poll [-] [20]	0) ions Claiborn e #17 Villanova . at Tennessee • at North Carolina at Kentucky Syracuse "c	.W L W .T W	41-0 8-26 34-7 10-10 24-7	41,362 74,161 43,000 55,000 43,863
12,877 20,806 30,190 19,872 15,400 18,200 12,500 23,400	9-2-1 ACC: Head Prese S6 S13 S20 S27 O4 O11	(4-1, 4- 5-0-0, Coach ason / [17] [14] [20]	-1-1, 1- Champ : Jerry AP Poll [-] [20] [-]	0) ions Claibome #17 Villanova . at Tennessee • at North Carolina at Kentucky Syracuse ^{Inc}	.W L W.T W W	41-0 8-26 34-7 10-10 24-7 37-22	41,362 74,161 43,000 55,000 43,863 39,221
12,877 20,806 30,190 19,872 15,400 18,200 12,500 23,400 14,000	9-2-1 ACC: Head Prese S6 S13 S20 S27 O4	(4-1, 4- 5-0-0, Coach ason A [17] [14]	-1-1, 1- Champ : Jerry AP Poll [-] [20]	0) ions Claiborn e #17 Villanova . at Tennessee • at North Carolina at Kentucky Syracuse "c	.W L W .T W	41-0 8-26 34-7 10-10 24-7	41,362 74,161 43,000 55,000 43,863
12,877 20,806 30,190 19,872 15,400 18,200 12,500 23,400 14,000	9-2-1 ACC: Head Prese S6 S13 S20 S27 O4 O11 O18	(4-1, 4- 5-0-0, Coach ason / [17] [14] [20] [19]	-1-1, 1- Champ : Jerry AP Poll [-] [20] [-]	0)           ions           Claiborne           #17           Villanova .           at Tennessee           • at North Carolina           at Kentucky	.W L W W L W	41-0 8-26 34-7 10-10 24-7 37-22 27-0 13-15 21-19	41,362 74,161 43,000 55,000 43,863 39,221 19,300
12,877 20,806 30,190 19,872 15,400 18,200 12,500 23,400 14,000	9-2-1 ACC: Head Prese S6 S13 S20 S27 O4 O11 O18 N1 N8 N15	(4-1, 4- 5-0-0, Coach ason / [17] [14] [20] [19] [14] [16]	(	0)           ions           Claiborne           #17           Villanova .           at Tennessee           • at North Carolina           at Kentucky	.W L W W W W L W W	41-0 8-26 34-7 10-10 24-7 37-22 27-0 13-15 21-19 22-20	41,362 74,161 43,000 55,000 43,863 39,221 19,300 58,973 16,478 35,400
12,877 20,806 30,190 19,872 15,400 15,400 12,500 23,400 14,000 12,821	9-2-1 ACC: Head Prese S6 S13 S20 S27 O4 O11 O18 N1 N8 N15 N22	(4-1, 4- 5-0-0, Coach ason / [17] [14] [20] [19] [14] [16] [20]	(	0)           ions           Claiborne           #17           Villanova .           at Tennessee           • at North Carolina           at Kentucky	.W L W W L W	41-0 8-26 34-7 10-10 24-7 37-22 27-0 13-15 21-19	41,362 74,161 43,000 55,000 43,863 39,221 19,300 58,973 16,478
12,877 20,806 30,190 19,872 15,400 15,400 12,500 23,400 14,000 12,821	9-2-1 ACC: Head Prese S6 S13 S20 S27 O4 O11 O18 N1 N8 N15 N22 Gator	(4-1, 4- 5-0-0, Coach ason A [17] [14] [20] [14] [16] [20] Bowl	(-) (-) (-) (-) (-) (-) (-) (-) (-) (-)	0) ions Claibome #17 Villanova . at Tennessee • at North Carolina at Kentucky Syracuse ^{1v6} Syracuse ^{1v6} • NC Slate • NC Slate • NC Slate • at Ukeke Forest Penn State at Clemison • Virginia	W L W T W W L W W W	41-0 8-26 34-7 10-10 24-7 37-22 27-0 13-15 21-19 22-20 62-24	41,362 74,161 43,000 55,000 43,863 39,221 19,300 58,973 16,478 35,400 44,867
12,877 20,806 30,190 19,872 15,400 18,200 12,500 23,400 14,000 12,821 22,600 16,500	9-2-1 ACC: Head Prese S6 S13 S20 S27 O4 O11 O18 N1 N8 N15 N22 Gator D29	(4-1, 4- 5-0-0, Coach ason / [17] [14] [20] [14] [16] [20] Bowl [17]	(-) (-) (-) (-) (-) (-) (-) (-) (-) (-)	0)           ions           Claiborne           #17           Villanova .           at Tennessee           • at North Carolina           at Kentucky	.W L W W W W L W W	41-0 8-26 34-7 10-10 24-7 37-22 27-0 13-15 21-19 22-20	41,362 74,161 43,000 55,000 43,863 39,221 19,300 58,973 16,478 35,400
12,877 20,806 30,190 19,872 15,400 15,400 12,500 23,400 14,000 12,821	9-2-11 ACC: Head Prese S6 S13 S20 S27 O4 O11 O18 N1 N1 N1 N1 N1 N1 N22 Gator D29 Final	(4-1, 4- 5-0-0, Coach ason / [17] [14] [14] [16] [20] Bowl [17] AP Pol	-1.1, 1- Champ : Jerry AP Poll [20] [-] [-] [-] [-] [-] [13] I #13	0)           ions           Claiborne           #17           Villanova .           at Tennessee           • at North Carolina           at Kentucky	W L W T W W L W W W	41-0 8-26 34-7 10-10 24-7 37-22 27-0 13-15 21-19 22-20 62-24	41,362 74,161 43,000 55,000 43,863 39,221 19,300 58,973 16,478 35,400 44,867
12,877 20,806 30,190 19,872 15,400 18,200 12,500 23,400 14,000 12,821 22,600 16,500 43,000	9-2-11 ACC: Head Prese S6 S13 S20 S27 O4 O11 O18 N1 N1 N1 N1 N1 N1 N22 Gator D29 Final	(4-1, 4- 5-0-0, Coach ason / [17] [14] [14] [16] [20] Bowl [17] AP Pol	-1.1, 1- Champ : Jerry AP Poll [20] [-] [-] [-] [-] [-] [13] I #13	0) ions Claibome #17 Villanova . at Tennessee • at North Carolina at Kentucky Syracuse ^{1v6} Syracuse ^{1v6} • NC Slate • NC Slate • NC Slate • at Uke Forest Penn State at Clemison • Virginia	W L W T W W L W W W	41-0 8-26 34-7 10-10 24-7 37-22 27-0 13-15 21-19 22-20 62-24	41,362 74,161 43,000 55,000 43,863 39,221 19,300 58,973 16,478 35,400 44,867
12,877 20,806 30,190 19,872 15,400 12,500 12,500 12,500 12,821 14,000 12,821 22,600 16,500 43,000 16,200 20,100 45,653	9-2-1 ACC: Head Prese S6 S13 S20 O4 O11 O18 N1 N8 N15 N22 Gator D29 Final J at Ja	(4-1, 4- 5-0-0, Coach ason A [17] [14] [20] [14] [14] [14] [16] [20] Bowl [17] AP Pol cksonv	1-1, 1- Champ Champ (Jerry AP Poll [-] [20] [-] [9] [-] [13] I #13	0) ions Claibome #17 Villanova . at Tennessee • at North Carolina at Kentucky Syracuse ^{Iro} • NC Slate • NC Slate • NC Slate • NC Slate • At Wake Forest Penn State • at Clemson • Urginia Florida ¹ • (Gator Bowl)	W L W T W W L W W W W	41-0 8-26 34-7 10-10 24-7 37-22 27-0 13-15 21-19 22-20 62-24 13-0	41,362 74,161 43,000 55,000 43,863 39,221 19,300 58,973 16,478 35,400 44,867
12,877 20,806 30,190 19,872 15,400 18,200 23,400 14,000 12,821 22,600 16,500 43,000 16,200 20,100 45,653 53,012	9-2-1 ACC: Head Prese S6 S13 S20 S27 O4 O11 O18 N1 S S27 O4 O11 O18 N1 N15 N22 Gator D29 Final 1 S	(4-1, 4, 5-0-0, Coach ason A [17] [14] [20] [14] [16] [20] Bowl [17] [17] [16] [20] [20] [20] [17] [14] [16] [20] [20] [20] [20] [20] [20] [20] [20	1.1.1, 1- Champ c Jerry AP Poll [-] [20] [-] [-] [-] [13] [1413 5	0) ions Claibome #17 Villanova . a Tennessee • al North Carolina at Kentucky Syracuse ^{IIC} • NC Slate • NC Slate • NC Slate • NC Slate • NC Slate • At Wake Forest Penn State • at Clemson • Urginia Florida ¹ • (Gator Bowl) ACCC	W L W T W W L W W W W	41-0 8-26 34-7 10-10 24-7 37-22 27-0 13-15 21-19 22-20 62-24 13-0	41,362 74,161 43,000 55,000 43,863 39,221 19,300 58,973 16,478 35,400 44,867 64,012
12,877 20,806 30,190 19,872 15,400 18,200 12,500 12,500 12,600 14,000 12,821 22,600 16,500 43,000 20,100 45,653 25,012 22,300	9-2-1 ACC: Head Prese S6 S13 S20 S27 O4 O11 N8 N15 N22 Gator D29 Final. 1 at Ja S1 S20 S27 O4 O11 N15 N22 Gator 10 S13 S13 S20 S27 O4 O11 N15 S13 S13 S13 S20 S27 O4 O11 S13 S13 S13 S20 S27 O4 O11 S13 S13 S13 S20 S27 O4 O11 S13 S13 S13 S13 S13 S13 S13 S13 S13 S	(4-1, 4- (4-1, 4- (5-0-0), Coach ason A [17] [14] [14] [14] [14] [16] [20] Bowl [17] [16] [20] [16] [20] [17] [14] [17] [14] [14] [14] [14] [14] [14] [14] [14	1.1.1, 1- Champ Champ Champ Champ Champ Champ Champ Champ Champ Champ Champ Champ Champ Champ Champ Champ Champ Champ Champ Champ Champ Champ Champ Champ Champ Champ Champ Champ Champ Champ Champ Champ Champ Champ Champ Champ Champ Champ Champ Champ Champ Champ Champ Champ Champ Champ Champ Champ Champ Champ Champ Champ Champ Champ Champ Champ Champ Champ Champ Champ Champ Champ Champ Champ Champ Champ Champ Champ Champ Champ Champ Champ Champ Champ Champ Champ Champ Champ Champ Champ Champ Champ Champ Champ Champ Champ Champ Champ Champ Champ Champ Champ Champ Champ Champ Champ Champ Champ Champ Champ Champ Champ Champ Champ Champ Champ Champ Champ Champ Champ Champ Champ Champ Champ Champ Champ Champ Champ Champ Champ Champ Champ Champ Champ Champ Champ Champ Champ Champ Champ Champ Champ Champ Champ Champ Champ Champ Champ Champ Champ Champ Champ Champ Champ Champ Champ Champ Champ Champ Champ Champ Champ Champ Champ Champ Champ Champ Champ Champ Champ Champ Champ Champ Champ Champ Champ Champ Champ Champ Champ Champ Champ Champ Champ Champ Champ Champ Champ Champ Champ Champ Champ Champ Champ Champ Champ Champ Champ Champ Champ Champ Champ Champ Champ Champ Champ Champ Champ Champ Champ Champ Champ Champ Champ Champ Champ Champ Champ Champ Champ Champ Champ Champ Champ Champ Champ Champ Champ Champ Champ Champ Champ Champ Champ Champ Champ Champ Champ Champ Champ Champ Champ Champ Champ Champ Champ Champ Champ Champ Champ Champ Champ Champ Champ Champ Champ Champ Champ Champ Champ Champ Champ Champ Champ Champ Champ Champ Champ Champ Champ Champ Champ Champ Champ Champ Champ Champ Champ Champ Champ Champ Champ Champ Champ Champ Champ Champ Champ Champ Champ Champ Champ Champ Champ Champ Champ Champ Champ Champ Champ Champ	0) ions Claiborne #17 Villanova . at Tennessee • at North Carolina at Kentucky	W L W T W W L W W W W	41-0 8-26 34-7 10-10 24-7 37-22 27-0 13-15 21-19 22-20 62-24 13-0	41,362 74,161 43,000 55,000 43,863 39,221 19,300 58,973 16,478 35,400 44,867 64,012
12,877 20,806 30,190 19,872 15,400 18,200 23,400 14,000 12,821 22,600 16,500 43,000 16,200 20,100 45,653 53,012	9-2-1 ACC: Head Prese S6 S13 S20 S27 O4 O11 O18 N1 N8 N15 N22 Gator D29 Final. 1 at Ja	(4-1, 4, 5-0-0, 5-0-0, Coach ason / [17] [14] [20] [14] [16] [20] Bowl [17] AP Pol cksom	1.1.1, 1- Champ :: Jerry AP Poll [-] [20] [-] [-] [-] [-] [-] [-] [-] [-	0) ions Claibome #17 Villanova . at Tennessee • at North Carolina at Kentucky	W L W T W W L W W W W	41-0 8-26 34-7 10-10 24-7 37-22 27-0 13-15 21-19 22-20 62-24 13-0	41,362 74,161 43,000 55,000 43,863 39,221 19,300 58,973 16,478 35,400 44,867 64,012
12,877 20,806 30,190 19,872 15,400 18,200 23,400 14,000 12,821 22,600 16,500 43,000 16,200 20,100 43,653 53,012 22,300	9-2-1 ACC: Head Prese S6 S7 S20 S27 O4 O11 O18 N1 N8 N15 N22 Gator D29 Final. 1 at Ja C29 Final. 1 at Ja ACC: Kead N1 N8 S6 S6 S7 S7 S6 S7 S7 S7 S7 S7 S7 S7 S7 S7 S7 S7 S7 S7	(4-1, 4, 5-0-0, 5-0-0, Coach ason A [17] [14] [20] [14] [16] [20] Bowl [17] AP Polo Coach (6-0, 5 5-0-0, Coach	1.1.1, 1- Champ :: Jerry AP Poll [-] [20] [-] [-] [-] [-] [-] [-] [-] [-	0) ions Claibome #17 Villanova . at Tennessee • at North Carolina at Kentucky	W L W T W W L W W W W	41-0 8-26 34-7 10-10 24-7 37-22 27-0 13-15 21-19 22-20 62-24 13-0	41,362 74,161 43,000 55,000 43,863 39,221 19,300 58,973 16,478 35,400 44,867 64,012
12,877 20,806 30,190 19,872 15,400 18,200 23,400 14,000 12,821 22,600 16,500 43,000 16,200 20,100 43,653 53,012 22,300	9-2-1 ACC: Head Prese S6 S7 S20 S27 O4 O11 O18 N1 N8 N15 N22 Gator D29 Final. 1 at Ja C29 Final. 1 at Ja ACC: Kead N1 N8 S6 S6 S7 S7 S6 S7 S7 S7 S7 S7 S7 S7 S7 S7 S7 S7 S7 S7	(4-1, 4, 5-0-0, 5-0-0, Coach ason A [17] [14] [20] [14] [16] [20] Bowl [17] AP Polo Coach (6-0, 5 5-0-0, Coach	1.1.1, 1- Champ : Jerry AP Poll [-] [20] [-] [-] [-] [13] II #13 5-0, 0-1 Champ : Jerry	0) ions Claibome #17 Villanova . at Tennessee • at North Carolina at Kentucky	W L W T W W L W W W W	41-0 8-26 34-7 10-10 24-7 37-22 27-0 13-15 21-19 22-20 62-24 13-0	41,362 74,161 43,000 55,000 43,863 39,221 19,300 58,973 16,478 35,400 44,867 64,012
12,877 20,806 30,190 19,872 15,400 18,200 23,400 14,000 12,821 22,600 16,500 43,000 16,200 20,100 43,653 53,012 22,300	9-2-1 1 ACC: Frese S6 S13 S20 O4 O11 O18 N15 N22 Gator D29 Final 1 4 O29 Final 1 4 C: Heade Prese S11 S20 S27 O4 O11 O18 N15 N22 Gator S27 S27 S27 S27 S27 S27 S27 S27 S27 S27	(4-1, 4- 5-0-0, Coach ason A [17] [14] [20] [14] [16] [20] Bowl [17] AP Pol cksonv (6-0, 4 (5-0-0, Coach ason A	1.1.1, 1- Champ : Jerry AP Poll [-] [20] [-] [-] [-] [13] II #13 5-0, 0-11 Champ : Jerry AP Poll	0)           ions           Claibome           #17           Villanova .           at Tennessee           • at North Carolina           at Kentucky	W L W W W W W W W	41-0 8-26 34-7 10-10 37-22 27-0 12-119 22-20 62-24 13-0 HAMM 31-7 24-3	41,362 74,161 43,000 55,000 43,863 39,221 19,300 58,973 16,478 35,400 44,867 64,012 <b>PIONS</b> 41,088 35,107
12,877 20,806 30,190 19,872 15,400 18,200 23,400 14,000 12,821 22,600 16,500 43,000 16,200 20,100 43,653 53,012 22,300	9-2-1 1 ACC: Head Prese S6 S13 S20 O4 O11 O18 N1 N15 N15 N22 Gator D29 Final. ' at Ja Cite Head Prese S11 1:00 ACC: ' Head S25 S12 S27 O4 O4 O11 S18 S25 S13 S20 O4 O4 S13 S20 O4 S13 S20 O4 O4 S13 S27 S27 O4 O4 S13 S27 O4 O4 S13 S27 O4 O4 S13 S27 O4 O4 S13 S27 O4 O4 S13 S27 O4 O4 S13 S27 O4 O4 S13 S27 O4 O4 S13 S27 O4 O4 S13 S27 O4 O4 S13 S27 O4 S13 S27 O4 O4 S13 S27 O4 S13 S27 O4 S13 S27 O4 S13 S27 C C C C C C C C C C C C C C C C C C C	(4-1, 4- 5-0-0, Coach ason A [17] [14] [20] [14] [20] [14] [14] [16] [20] Bowl [17] AP Pol cksonv (6-0, s 5-0-0, Coach ason A [12] [10] [12] [13]	11, 1- Champ 2. Jerry 2. PP 0ill [-] [20] [-] [-] [-] [-] [-] [-] [-] [-	0) ions Claibome #17 Villanova . at Tennessee *at North Carolina at Kentucky Syracuse *c *NC State *at Wake Forest Penn State *at Wake Forest Penn State *Virginia *Virginia *Virginia *Origina *At Claibome #12 Richmond at West Virginia at Syracuse	W L W W W W W W W	41-0 8-26 34-7 10-10 7-22 27-0 13-15 22-20 62-24 13-0 13-0 13-0 13-0 13-0 13-0 13-0 13-0	41,362 74,161 43,000 55,000 43,863 39,221 19,300 58,973 16,478 35,400 44,867 64,012 <b>PIONS</b> 41,088 35,107 21,109
12,877 20,806 30,190 19,872 15,400 18,200 23,400 14,000 12,821 22,600 16,500 43,000 16,200 20,100 43,653 53,012 22,300	9-2-1 1 ACC: Prese S6 S13 S20 O4 O11 N8 N1 N22 Gator D29 Final. i at Ja 11:1:0 ACC: C: S11 S18 S25 S27 O4 O11 N1 N2 S25 S27 C4 O4 O11 N2 S25 S13 S20 O4 S13 S20 O4 S13 S20 O4 S13 S20 O4 S13 S20 O4 S13 S20 O4 S13 S20 O4 S13 S20 O4 S13 S20 O4 S13 S20 O4 S13 S20 O4 S13 S20 O4 S13 S20 O4 S13 S20 O4 S13 S20 O4 S13 S20 O4 S13 S20 O4 S13 S20 O4 S13 S20 O4 S13 S20 S27 C4 S13 S20 S13 S20 O4 S13 S20 S27 S13 S20 S27 S27 S13 S20 S27 S13 S20 S27 C4 S13 S20 S13 S20 S27 S13 S20 S27 S27 S13 S20 S13 S20 S13 S20 S27 S27 S27 S27 S27 S27 S27 S27 S27 S27	(4-1, 4- 5-0-0, Coach ason A [17] [14] [20] [20] [20] [14] [16] [20] Bowl [16] [20] [20] [20] [20] [20] [20] [20] [20	1-1, 1- Champ Poll (-) (20) (-) (20) (-) (-) (-) (-) (-) (-) (-) (-	0) ions Claibome #17 Villanova . at Tennessee • at North Carolina at Kentucky	W L W W W W W W W	41-0 8-26 34-7 10-10 13-15 21-19 22-20 62-24 13-0 13-0 8 2-24 13-0 8 <b>HAM</b>	41,362 74,161 43,000 55,000 43,863 39,221 19,300 58,973 16,478 35,400 44,867 64,012 PIONS 41,088 35,107 21,109 38,131
12,877 20,806 30,190 19,872 15,400 18,200 23,400 14,000 12,821 22,600 16,500 43,000 16,200 20,100 43,653 53,012 22,300	9-2-1 1 ACC: Head S6 S13 S20 O4 O11 O18 N15 N22 O4 O11 O18 N15 N22 S27 O4 O11 O18 N15 N25 S27 O4 O11 O18 N15 N25 S27 O4 O11 O18 N15 N25 S27 O4 O11 S15 S20 O4 O11 S20 O4 S13 S20 O4 O11 S20 O4 S13 S20 O4 O11 S25 S27 O4 O11 N8 N15 S25 S13 S20 O4 O11 S25 S27 O4 O11 S25 S27 O4 O11 S25 S27 O4 O11 S25 S27 O4 O11 S25 S27 O4 O11 S25 S27 O4 O11 S25 S27 S27 O4 O11 S25 S27 S27 O4 O11 S25 S27 S27 S27 S27 S27 S27 O4 O11 S25 S27 S27 S27 S27 S27 S27 S27 S27 S27 S27	(4-1, 4, 5-0-0, Coach ason <i>A</i> [17] [14] [20] [14] [16] [20] Bowl [17] AP Pol cksonv (6-0, c (5-0-0, Coach ason <i>A</i> [12] [10] [13] [12] [13] [12] [13] [14] [17] [14] [14] [14] [14] [14] [14] [15] [14] [14] [15] [14] [15] [14] [14] [15] [14] [15] [14] [15] [14] [15] [14] [15] [14] [15] [14] [15] [14] [15] [14] [15] [14] [15] [14] [15] [14] [15] [15] [14] [15] [15] [15] [15] [15] [15] [16] [17] [17] [16] [17] [17] [17] [17] [14] [17] [14] [17] [17] [14] [17] [17] [17] [17] [14] [17] [16] [17] [17] [17] [17] [16] [17] [17] [17] [17] [17] [17] [17] [17	1-1, 1- Champ 2 Jerry 11 [-] [20] [-] [-] [-] [-] [-] [-] [-] [-	0) ions Claiborne #17 Villanova . at Tennessee - at North Carolina at Kentucky	W L W W W W W W	41-0 8-26 34-7 10-10 24-7 37-22 27-0 62-24 13-15 21-19 22-20 62-24 13-0 <b>HAM</b> <b>HAM</b> <b>HAM</b>	41,362 74,161 43,000 55,000 43,863 39,221 19,300 58,873 16,478 35,400 44,867 64,012 <b>PIONS</b> 41,088 35,107 21,109 38,131 38,500
12,877 20,806 30,190 19,872 15,400 18,200 23,400 14,000 12,821 22,600 16,500 43,000 16,500 43,000 16,200 20,100 45,653 53,012 22,300 50,144	9-2-1 1 ACC: Frese S6 S13 S20 O4 O11 O18 N15 N22 Gator D29 Final ACC: Cator D29 Final ACC: S17 O4 O11 O18 N15 N22 Gator D29 Final S25 S13 S20 O4 O4 O11 O18 S25 S13 S20 O4 O11 O18 S13 S20 O4 O11 O18 S13 S20 O4 O11 O18 S13 S20 O4 O11 O18 S13 S20 O4 O11 O18 S13 S20 O4 O11 O18 S13 S20 O4 O11 O18 S13 S20 O4 O11 O18 S13 S20 O4 O11 O18 S13 S20 O4 O11 O18 S13 S20 O4 O11 O18 S13 S20 O4 O11 O18 S13 S20 Cator S13 S20 Cator S13 S20 Cator S13 S20 Cator S13 S20 Cator S13 S20 Cator S13 S20 Cator S13 S20 Cator S13 S20 Cator S13 S20 Cator S13 S20 Cator S13 S20 Cator S13 S20 Cator S13 S20 Cator S13 S20 Cator S13 S20 Cator S27 S13 S20 Cator S27 S13 S20 Cator S27 Cator S27 S13 S20 Cator S27 S13 S20 Cator S13 S20 S27 S13 S20 S27 S13 S20 S27 S13 S20 S27 S13 S20 S13 S20 S27 S13 S20 S27 S13 S20 S13 S20 S27 S13 S20 S13 S20 S13 S13 S20 S13 S13 S13 S13 S13 S13 S13 S13 S13 S13	(4-1, 4- 5-0-0, Coacht ason A [17] [14] [14] [16] [20] Bowl [17] [14] [16] [20] Bowl [17] [14] [16] [20] [8] [40] (5] (6-0, \$ 5-0-0, Coacht [12] [10] [12] [12] [12] [12] [13] [14] [14] [14] [14] [14] [14] [14] [14	1-1, 1- Champ 2 Jeryonu AP Poill [-] [20] [-] [-] [-] [1] [1] [1] [1] [1] [1] [1] [-] [-] [1] [1] [1] [-] [-] [-] [-] [-] [-] [-] [-	0)           ions           Claiborne           #17           Villanova .           at Tennessee           • at North Carolina           at Kentucky	W L W V V V V V V V V V V V V V V V V V	41-0 8-26 34-7 10-10 37-22 27-0 62-24 13-15 22-20 62-24 13-0 <b>HAIM</b> 31-7 24-3 42-28 20-9 42-28 20-9 16-6 17-15	41,362 74,161 43,000 55,003 39,221 19,300 58,973 16,478 35,400 44,867 64,012 <b>PIONS</b> 41,088 35,107 21,109 38,131 38,500 46,321
12,877 20,806 30,190 19,872 15,400 18,200 23,400 14,000 12,821 22,600 16,500 43,000 16,500 43,000 16,200 20,100 45,653 53,012 22,300 16,650 43,000 16,200 20,100 20,100 20,100 20,100 20,100 20,100 20,100 20,100 20,100 20,100 20,100 20,100 20,100 20,100 20,100 20,100 20,100 20,100 20,100 20,100 20,100 20,100 20,100 20,100 20,100 20,100 20,100 20,100 20,100 20,100 20,100 20,100 20,100 20,100 20,100 20,100 20,100 20,100 20,100 20,100 20,100 20,100 20,100 20,100 20,100 20,100 20,100 20,100 20,100 20,100 20,100 20,100 20,100 20,100 20,100 20,100 20,100 20,100 20,100 20,100 20,100 20,100 20,100 20,100 20,100 20,100 20,100 20,100 20,100 20,100 20,100 20,100 20,100 20,100 20,100 20,100 20,100 20,100 20,100 20,100 20,100 20,100 20,100 20,100 20,100 20,100 20,100 20,100 20,100 20,100 20,100 20,100 20,100 20,100 20,100 20,100 20,100 20,100 20,100 20,100 20,100 20,100 20,100 20,100 20,100 20,100 20,100 20,100 20,100 20,100 20,100 20,100 20,100 20,100 20,100 20,100 20,100 20,100 20,100 20,100 20,100 20,100 20,100 20,100 20,100 20,100 20,100 20,100 20,100 20,100 20,100 20,100 20,100 20,100 20,100 20,100 20,100 20,100 20,100 20,100 20,100 20,100 20,100 20,100 20,100 20,100 20,100 20,100 20,100 20,100 20,100 20,100 20,100 20,100 20,100 20,100 20,100 20,100 20,100 20,100 20,100 20,100 20,100 20,100 20,100 20,100 20,100 20,100 20,100 20,100 20,100 20,100 20,100 20,100 20,100 20,100 20,100 20,100 20,100 20,100 20,100 20,100 20,100 20,100 20,100 20,100 20,100 20,100 20,100 20,100 20,100 20,100 20,100 20,100 20,100 20,100 20,100 20,100 20,100 20,100 20,100 20,100 20,100 20,100 20,100 20,100 20,100 20,100 20,100 20,100 20,100 20,100 20,100 20,100 20,100 20,100 20,100 20,100 20,100 20,100 20,100 20,100 20,100 20,100 20,100 20,100 20,100 20,100 20,100 20,100 20,100 20,100 20,100 20,100 20,100 20,100 20,100 20,100 20,100 20,100 20,100 20,100 20,100 20,100 20,100 20,100 20,100 20,100 20,100 20,100 20,100 20,100 20,100 20,100 20,100 20,100 20,100 20,100 20,100 20,100 20,100 20,100 20,100 20,100 20,100 20,100 20,100 20,100 20,100 20,100 20	9-2-1 1 ACC: Head Prese S6 S13 S20 O4 O11 O18 N1 N15 N15 N22 Gator D29 Final. ' at Ja Cator D29 Final. ' at Ja S11-10 ACC: ' Head S11 S12 Cator Prese S13 S27 O4 O4 O11 O18 S12 Cator S13 S27 O4 O4 O11 S17 S17 S17 S17 S17 S17 S17 S17 S17 S	(4-1, 4- 5-0-0, Coacht ason A [17] [14] [14] [16] [20] Bowl [17] [20] Bowl [17] [14] [17] [14] [17] [14] [17] [17] [17] [17] [17] [17] [17] [17	1-1, 1- Champ : Jerry AP Poll [-] [20] [-] [-] [-] [-] [-] [-] [-] [-	0)           ions           Claiborne           #17           Villanova .           at Tennessee           • at North Carolina           at Kentucky	W L W W W W W W W W W W W W W W W W W W	41-0 8-26 34-7 10-10 13-15 22-20 62-24 13-0 13-0 22-20 62-24 13-0 13-0 8 42-28 20-9 16-6 17-15 30-3	41,362 74,161 43,000 55,000 43,863 39,221 19,300 58,973 16,478 35,400 44,867 64,012 <b>PIONS</b> 41,088 35,107 21,109 38,131 38,500 46,321 20,200
12,877 20,806 30,190 19,872 15,400 18,200 23,400 14,000 12,821 22,600 16,500 43,000 16,200 20,100 45,653 53,012 22,300 50,144 22,600 12,600	9-2-1 1 ACC: Frese S6 S13 S20 O4 O11 O18 N15 N22 Gator D29 Final ACC: S17 Gator D29 Final ACC: S17 O4 O11 O18 N15 N22 Gator Prese S3 S27 O4 O11 O18 S27 Gator S27 O4 O11 O18 S27 C C S13 S20 O4 O11 O18 S27 C C S13 S20 O4 O11 O18 S27 C C S13 S20 O4 O11 O18 S27 C C S13 S20 O4 O11 O18 S27 C C S13 S20 O4 O11 O18 S27 C C S13 S20 C C S13 S27 C C S13 S27 C C S13 S27 C C S13 S27 C C S13 S27 C C S13 S27 C C S13 S27 C C S13 S27 C C S13 S27 C C S13 S27 C C S13 S27 C C S13 S27 C C S13 S27 C C S13 S27 C C S13 S27 C C S14 S27 C C S15 S27 C C S15 S27 C C S15 S27 C C S15 S27 C C S15 S27 C C S17 S27 C S17 S27 C S17 S27 C S17 S27 C S27 C S17 S27 C S17 S27 C S27 C S14 S27 S27 C S27 C S27 C S27 S27 S27 S27 S27 S27 S27 S27 S27 S27	(4-1, 4- 5-0-0, Coacht ason A [17] [14] [14] [16] [20] Bowl [17] [14] [16] [20] Bowl [17] [14] [16] [20] [8] [40] (6-0, \$ 5-0-0, Coacht [12] [10] [12] [10] [12] [12] [12] [12] [13] [14] [14] [14] [14] [14] [14] [14] [14	1-1, 1- Champ 2 Jeryonu AP Poill [-] [20] [-] [-] [-] [1] [1] [1] [1] [1] [1] [1] [-] [-] [1] [1] [1] [-] [-] [-] [-] [-] [-] [-] [-	0)           ions           Claiborne           #17           Villanova .           at Tennessee           • at North Carolina           at Kentucky	W L W V V V V V V V V V V V V V V V V V	41-0 8-26 34-7 10-10 37-22 27-0 62-24 13-15 22-20 62-24 13-0 <b>HAIM</b> 31-7 24-3 42-28 20-9 42-28 20-9 16-6 17-15	41,362 74,161 43,000 55,003 39,221 19,300 58,973 16,478 35,400 44,867 64,012 <b>PIONS</b> 41,088 35,107 21,109 38,131 38,500 46,321

40,283 23,100

58,500

31,000	O23	[6]	[-]	at Duke	.W	30-3
28,000	030	[5]	H	Kentucky	W	24-14
22,000				,		
	N6	[6]	[]	Cincinnati	W	21-0
15,681	N13	[6]	[-]	Clemson HC	W	20-0
15,000						
	N20	[6]	[-]	• at Virginia	W	28-0
26,842	Cotto	n Bowl				
21,300	J1	[4]	[6]	Houston 1		21-30
21,500		1.1		Housion .	L	21-36
	Final	AP Poll	#8			
58,171	Lot Dr	alloc To	voc li	Cotton Bowl)		
29,326	arua	alias, le	ixas (i	Solion Bowly		
			_			
17,342						

186 • THE RECORD BOOK

MARYLAND FOOTBALL

					GI	
6		0	,,,,,,,,,,,,,,,,,,,,,,,,,,,,,,,,,,,,,,,	1		
	1		Tora ·	16		10
V	-		10 yes			1
	97	7				
	<b>.</b> ) (4-2, 3					
ACC	: 4-2-0,	T-3rd	Claibome			
	eason /		#10			
\$10 \$17	[10] [11]	[-]	at Clemson West Virginia	_W	21-14 16-24	44,650 45,123
1S24	[]	[5]	at Penn State.	L	9-27	62,079
01			at NC State Syracuse.	- L W	20-24 24-10	42,800 39,100
015			at Wake Forest	W	35-7	24,900
O22 O29			Duke ***     North Carolina	W L	31-13 7-16	44,867 42,683
N5 N12			Villanova at Richmond	W	19-13 27-24	30,186 17,000
N19			Virginia	W	28-0	33,787
Hall of D22	of Fame	Bowl	Minnesota 1	W	17-7	47,000
	limingh	am, Ala	(Legion Field)		11-1	41,000
	978 (4-1, 5	_				
ACC:	5-1-0.	2nd				
Head S9	Coach	: Jerry	Claibome Tulane	W	31-7	31,458
S16	[20]	[-]	at Louisville.	W	24-17	36,142
S23	[18] [15]	[-] [-]	at North Carolina . Kentucky	W	21-20 20-3	48,000 42,873
07	[12]	[20]	NC State HC	W	31-7	45,319
·014 021	]10] [6]	[-]	at Syracuse • Wake Forest	W	24-9 39-0	15,709 43,119
D28	[5]	[-]	• at Duke	W	27-0 3-27	23,600
1N4  N11	[5] [13]	[2] [-]	at Penn State • at Virginia	.L W	3-27 17-7	78,019 19,874
N18 Sun B	[11] Bowl	[12]	Clemson	L	24-28	51,376
D23	[13]	[14]	Texas 1	.L	0-42	33,122
	AP Pol		Sun Bowl)			
		10,000	our borny			
	979	-				
	(5-1, 2-					
Head			Claiborne			
S8 S15			villanova • at Clemson	W	24-20 19-0	31,684 52,274
S22 S29			Mississippi State at Kentucky	W	35-14 7-14	37,212 57,800
06			Penn State.	.L	7-27	52,348
D13	[-]	[17]	at NC State .     at Wake Forest	L .L	0-7 17-25	39,800 26,050
027 N3	11	[4.0]	at Duke     North Carolina ^{HC} .	W	27-0 17-14	34,200 35,618
N17	[-]	[18]	Louisville	W	28-7	25,104
N24			• Virginia.	W	17-7	26.071
	98(	_				
	(5-1, 3-					
Head			Claiborne		7.0	
S6 S13			Villanova Vanderbilt	W	7-3 31-6	32,650 27,150
S20 S27	[19]	[14]	at West Virginia • at North Carolina	W	14-11 3-17	48,038 51,400
						31,400
104	[-]	[6]		L	9-38	47,409
D11 D18			at Pittsburgh Repp State	L		47,409 48,123
D11 D18 025	[-]	[6]	at Pittsburgh Penn State • Wake Forest • at Duke	L L W W	9-38 10-24 11-10 17-14	47,409 48,123 36,472 17,400
D11 D18 025 V1 V15	[-]	[6]	at Pittsburgh Penn State Wake Forest • at Duke NC State ^{inc} • Clemson	L W W W W	9-38 10-24 11-10 17-14	47,409 48,123 36,472
D11 D18 025 V1 V15 N22		[6] [14]	at Pittsburgh Penn State • Wake Forest • at Duke	L W W W W	9-38 10-24 11-10 17-14 24-0	47,409 48,123 36,472 17,400 40,016
D11 D18 O25 V1 V15 N22 Tanga D20	(-) (-) erine Bo	[6] [14]	at Pittsburgh Penn State Wake Forest at Duke NC State ^{MC} Clemson at Virgima Flonda '	W W W W W	9-38 10-24 11-10 17-14 24-0 34-7	47,409 48,123 36,472 17,400 40,016 32,650
D11 D18 O25 V1 V15 N22 Tanga D20	(-) (-) erine Bo	[6] [14]	at Pittsburgh Penn State Wake Forest at Duke NC State ^{MC} Clemson at Virgima	W W W W W	9-38 10-24 11-10 17-14 24-0 34-7 31-0	47,409 48,123 36,472 17,400 40,016 32,650 22,407
D11 D18 O25 V1 V15 N22 Tanga D20 at O2 at O2	(-) (-) erine Bo rlando, <b>281</b>	[6] [14] owl Fla (Ta	at Pittsburgh Penn State Wake Forest at Duke NC State ^{MC} Clemson at Virgima Flonda '	W W W W W	9-38 10-24 11-10 17-14 24-0 34-7 31-0	47,409 48,123 36,472 17,400 40,016 32,650 22,407
D11 D18 O25 V1 V15 N22 Tange D20 at O2 at O2 4-6-1	[-] [-] erine Bo rlando, <b>981</b> (2-2, 2-	[6] [14] Fla (Ta 4-1)	at Pittsburgh Penn State Wake Forest at Duke NC State ^{MC} Clemson at Virgima Flonda '	W W W W W	9-38 10-24 11-10 17-14 24-0 34-7 31-0	47,409 48,123 36,472 17,400 40,016 32,650 22,407
D11 D18 025 V1 V15 N22 Tange D20 at O2 at O2 <b>4-6-1</b> ACC: Head	[-] [-] erine Bo rlando, <b>981</b> (2-2, 2- 4-2-0, 3	[6] [14] www Fia (Ta 4-1) 3rd	at Pittsburgh Penn State Vake Forest • at Duke • NC State ** • Clemson • at Virgima Florida ' ngerine Bowl)	U W W W W W	9-38 10-24 11-10 17-14 24-0 34-7 31-0 20-35	47,409 48,123 36,472 17,400 40,016 32,650 22,407 52,541
D11 D18 O25 V1 V15 N22 Tange D20 at O1 <b>4-6-1</b> ACC: Head S12 S19	[-] [-] erine Bo rlando, <b>981</b> (2-2, 2- 4-2-0, 3	[6] [14] www Fia (Ta 4-1) 3rd	at Pittsburgh Penn State • Wake Forest • at Duke • NC State ** • Clemson • at Virgima Florida ' ngenne Bowl) Claiborne at Vanderbilt West Virgimia	L L	9-38 10-24 11-10 17-14 24-0 34-7 31-0	47,409 48,123 36,472 17,400 40,016 32,650 22,407
D11 D18 025 V1 V15 N22 Tange D20 'at O1 <b>46-1</b> <b>46-1</b> <b>46-1</b> S12 S19 S26	[-] [-] erine Bo rlando, <b>981</b> (2-2, 2- 4-2-0, 3	[6] [14] www Fia (Ta 4-1) 3rd	at Pittsburgh Penn State Wake Forest • at Duke • NC State ** • Clemson • at Virgima Flonda ' ngenne Bowl) Claibome at Vanderbilt West Virginia • at NC State	L W W W W W W W W W W W W W W	9-38 10-24 11-10 17-14 24-0 34-7 31-0 20-35 17-23 13-17 34-9	47,409 48,123 36,472 17,400 40,016 32,650 22,407 52,541 38,624 38,624 38,624 38,300 47,500
D11 D18 O25 V1 V15 V22 Tange D20 at O1 Tat O	[-] [-] erine Bo rlando, <b>981</b> (2-2, 2- 4-2-0, 3	[6] [14] www Fia (Ta 4-1) 3rd	at Pittsburgh Penn State Wake Forest at Duke NC State *C Clemson at Virgima Flonda ' ngerine Bowl) Claibome at Vanderbilt West Virginia at Vanderbilt West Virginia at Syracuse at Flonda	L W W W W W W W U L L L	9-38 10-24 11-10 24-0 34-7 31-0 20-35 17-23 13-17 34-9 17-17 10-15	47,409 48,123 36,472 17,400 40,016 32,650 22,407 52,541 38,624 38,300 47,500 32,000 36,316
D11 D18 O25 V1 V15 V22 Tange D20 'at O 'at O 'at O 'at O 'at O 'at O 'at O 'at O 'at O 'st O ' ' ' ' ' ' ' ' ' ' ' ' ' ' ' ' ' ' '	[-] [-] erine Bo rlando, <b>981</b> (2-2, 2- 4-2-0, 3	[6] [14] www Fia (Ta 4-1) 3rd	at Pittsburgh Penn State	L W W W W W W L L L W T L W W	9-38 10-24 11-10 17-14 24-0 34-7 31-0 20-35 17-23 13-17 34-9 17-17	47,409 48,123 36,472 17,400 40,016 32,650 22,407 52,541 38,624 38,300 47,500 32,000 47,500 56,316 25,500
D11 D18 025 V1 V15 N22 Tange D20 at O2 Tange at O2 <b>1 C</b> S19 S26 O2 O10 017 O24 O31	[-] [-] erine Bo rlando, <b>981</b> (2-2, 2- 4-2-0, 3	[6] [14] www Fia (Ta 4-1) 3rd	at Pittsburgh Penn State	L L W W W W W L L L W T L W W L	9-38 10-24 11-10 27-14 24-0 34-7 31-0 20-35 20-35 13-17 34-9 17-17 10-15 45-33 24-21 10-17	47,409 48,123 36,470 17,400 40,016 32,650 22,407 52,541 38,624 38,300 47,500 32,000 56,316 25,500 31,800 32,100
D11 D18 025 V1 V15 N22 Tange D20 'at O2 'at O2 'at O4 Head S12 S19 S26 O2 O10 O17 O24	(-) (-) rlando, (2-2, 2- 4-2-0, 3 Coach	[6] [14] Fla (Ta 4-1) 3rd : Jerry (	at Pittsburgh Penn State		9-38 10-24 11-10 17-14 24-0 34-7 31-0 20-35 20-35 17-23 13-17 34-9 17-17 10-15 245-33 24-21	47,409 48,123 36,472 17,400 40,016 32,650 22,407 52,541 38,624 48,300 32,000 56,316 25,500 31,800

	5-1-0,		v Ross			
S11	[-]	[7]	at Penn State.	L	31-39	84,59
S18		[17]		L	18-19	56.04
S25	[_]	114	• NC State	Ŵ	23-6	34,30
02			at Syracuse	W	26-3	30,21
02			Indiana State	W	20-3 38-0	31,50
016			Wake Forest	W	52-31	35,10
023			Duke ^{HC}	W	49-22	40,10
023	r 1	[10]	at North Carolina	W	31-24	51,31
N7	[-]		Miami	W	31-24 18-17	
	[19]	[-]				43,20
N13	[18]	[11]		.L	22-24	51,75
N20 Aloba	[19] I Bowl	[-]	• at Virginia	W	45-14	20,00
D25	[16]	[9]	Washington	1	20-21	30,05
	AP Pol		riddinigion		EO E I	00,00
			ii (Aloha Stadium)			

8-4-0 (5-1, 3-2, 0-1)									
ACC:	ACC: 6-0-0, Champions								
Head	Coach	: Bobb	y Ross						
Prese	eason /	AP #17							
S10	[17]	[-]	al Vanderbilt.	W	21-14	40,856			
S17	[17]	[20]	West Virginia	. L	21-31	54,715			
S24	[-]	[17]	Pittsburgh	W	13-7	48,500			
01	[19]	[-]	Virginia	W	23-3	40,200			
08	[16]	[-]	Syracuse	W	34-13	43,700			
015	[16]	[-]	al Wake Forest	W	36-33	22,300			
022	[15]	[-]	• Duke HC	W	38-3	40,100			
029	[13]	[3]	North Carolina	W	28-26	51,200			
N5	[7]	[3]	at Aubum	L	23-35	75,600			
N12	[11]	[17]	• at Clemson **	.L.	27-52	81,000			
N19	[20]	[]	at NC State	W	29-6	32,300			
Florid	ia Citru	IS BOW	d						
D17	[16]	[-]	Tennessee 1	.L.	23-30	50,185			
1 at O	rlando,	Fla. (F	londa Citrus Bowl)						
** Cle	mson in	eligible	for ACC title, game counts as Man	yland w	In In ACC	standings			

### 1984 9-3-0 (2-2, 5-1, 2-0) ACC: 6-0-0, Champions

Head Coach: Bobby Ross

S8			Syracuse	7-23	38,850
\$1	5		VanderbiltL	14-23	34,100
S2	2 [-]	[17]	at West Virginia W	20-17	58,353
\$2	9		Wake Forest	38-17	32,700
06	[-]	[11]	at Penn State L	24-25	85,456
01	3		NC State HCW	44-21	43,450
02	7		at DukeW	43-7	17,500
N3			at North CarolinaW	34-23	48,000
N1	0 [-]	[6]	at MiamiW	42-40	31,548
N1	7 []	[20]	Clemson 1 W	41-23	60,575
N2	4 [18]	[-]	• at VirginiaW	45-34	43,017
Su	n Bowi				
D2	2 [12]	[-]	Tennessee 2W	28-27	50,126
Fin	al AP Pol	1#12			
1 af	Baltimore	e, Md. (	Memorial Stadium)		
2 at	El Paso,	Texas	(Sun Bowl)		

19	38	5		ACC C	намі	PIONS
9.3.0	(4-1.3	1. 2-1				
	6-0-0.					
			y Ross			
	ason /					
S7	[7]	[19]	Penn State		18-20	50,750
S14		[-]		W	31-13	30,210
S21		[]	West Virginia	W		51,250
S28	[17]		at Michigan	E	0-20	105.282
05	()	11	at NC State	W	31-17	29,500
019			at Wake Forest	W	26-3	23,700
026			• Duke	W	40-10	46,175
N2			• North Carolina HC	W	28-10	49,800
N9	[-]	[8]	Miami ²	L	22-29	62,350
N16			• at Clemson	W	34-31	78,037
N29			Virginia	W	33-21	48,950
Cherr	y Bow	1				
D21			Syracuse 3	W	35-18	51,858
Final	AP Po	II #18				
1 at Fo	oxboro,	Mass.	(Sullivan Stadium)			
² at Ba	altimon	e, Md (	Memonal Stadium)			
3 at P	ontiac,	Mich. (	Pontiac Silverdome)			

### 1986

#### 5-5-1 (1-3, 4-2, 0-0-1) ACC: 2-3-1, 5th Head Coach: Bobby Ross W 10-7 W 35-21 W 24-3 L 16-28 L 25-30 L 21-27 S1 at Pittsburgh. 48,120 S13 Vanderbill 45,275 63,500 44,920 45,380 S20 at West Virginia S27 [13] [-] • NC State. 011 Boston College HC 018 · Wake Forest 39,650 025 • at Duke .. W 27-19 18,600 N1 • at North Carolina L 30-32 46,000 [-] [2] at Penn State [-] [15] • Clemson 1 15-17 17-17 N8 at Penn State .. 85,651 58,758 27,800 N15 T N28 • at Virginia W 42-10 * at Baltimore, Md (Memonal Stadium)

### 1987

ACC CHAMPIONS

4-7-0 (3-1, 1-5, 0-1)				
ACC: 3-3-0, 5th				
Head Coach: Joe H	(nvak			
S5	at Syracuse.		11-25	35,234
S12	Virginia	W	21-19	35,550
S19	West Virginia	W	25-20	40,125
S26	at NC State	L	14-42	44,300
O10 [-] [3]	at Miami	L	16-46	43,020
017	at Wake Forest	W	14-0	25,175
O24	• Duke HC	W	23-22	37,400
O31	<ul> <li>North Carolina .</li> </ul>	L	14-27	35,425
N7 [-] [16]	Penn State 1	.L	16-21	62,500
N14 [-] [9]	<ul> <li>at Clemson</li> </ul>	. L	16-45	78,000
N21	at Vanderbilt.		24-34	34,816
1 at Baltimore, Md. (	Memorial Stadium)			

### 1988

5-6-0 (3	3-2, 2-	-4)				
ACC: 4	-3-0,	T-4th				
Head C	oach	: Joe ł	(nvak			
S3			Louisville	W	27-16	30,457
S17	[-]	[12]	at West Virginia	L	24-55	60,188
S24			NC State	W	30-26	32,291
01			at Syracuse	.L	9-20	45,197
08			Georgia Tech	W	13-8	36,969
015			Wake Forest HC	L	24-27	41,278
022			• at Duke	W	34-24	23,800
029			<ul> <li>at North Carolina</li> </ul>	W	41-38	45,000
N5			at Penn State	.L	10-17	78,000
N12	[-]	[16]	Clemson	L	25-49	45,000
N19			• at Virginia	L	23-24	30,600

### 1989

3-7-1 (2-3, 1-4, 0-0-1)

100.	2.0.0,0	01	
lead	Coach:	Joe	Клуак

Head (	Coach	: Joe	Krivak			
S2			<ul> <li>at NC State</li> </ul>	L	6-10	41,780
S9	[-]	[17]	West Virginia	L	10-14	45,000
S16			Western Michigan.	W	23-0	20,354
S23	[-]	[7]	at Clemson .	.L	7-31	77,000
S30	[-]	[6]	at Michigan	L	21-41	104,877
07			at Georgia Tech	L	24-28	32,062
014			at Wake Forest	W	27-7	17,500
021			• Duke HC	L	25-46	38,617
028			North Carolina	W	38-0	27,441
N11	[-]	[13]	Penn State '	T	13-13	61,215
N18	[-]	[16]	Virginia	L	21-48	38,113
' at Bal	timore	Md.	(Memonal Stadium)			

### 1990

6-5-1 (3-1, 3-3, 0-1-1)										
ACC: 4-3-0, 4th										
Head	Coach	: Joe X	(nvak							
S1			Virginia Tech	W	20-13	34,198				
<b>S</b> 8	[-]	[25]	at West Virginia	W	14-10	64,950				
S15	[-]	[16]	Clemson 1	L	17-18	39,255				
S22			NC State	W	13-12	25,371				
S29	[-]	[6]	at Michigan	.1	17-45	102,894				
06	[-]	[23]	Georgia Tech	.L	3-31	31,941				
013			Wake Forest HC	.W.	41-13	27,554				
O20			• at Duke	W	23-20	23,200				
027			at North Carolina	L	10-34	46,000				
N10	[-]	[21]	at Penn State	. L	10-24	83,000				
N17	[-]	[8]	• at Virginia	W	35-30	43,500				
Independence Bowl										
D15			Louisiana Tech ²	Т	34-34	48.325				
' at Ba	ltimore	. Md. (	Memonal Stadium)							
² at Sh	reveoc	nt La	(Independence Stadu	m)						

2006 MARYLAND

### 6 14

11

	<b>91</b> 3, 1-5, 0-1 5-0, 6th	))	
S7	ach: Joe [-] [22]	Krivak • Virginia Syracuse West Virginia	W 17-6 . L 17-31 L 7-37
	[-] [17]	at Pittsburgh • at Georgia Tech • at Wake Forest	L 20-24 L 10-34 .W 23-22
	[] [9] [-] [15]	• Duke [№] • at North Carolina Penn State ¹ • at Clemson	L 13-17 L 0-24 L 7-47 L 7-40
N23 ' at Baltir	[-] [22] nore, Md.	• at NC State	L 17-20
<b>19</b> 3-8-0 (2- ACC: 2-6	<b>4, 1-4)</b> 5-0, 8th		
	ach: Mar [-] [25]	<ul> <li>at Virginia</li> </ul>	L 15-28
S12	[-] [19]	NC State	L 10-14
S19 S26	[-] [9]	at West Virginia. at Penn State	L 33-34
03		Pittsburgh	. W 47-34
010 017	[-] [17]	Georgia Tech .     Wake Forest HC .	L 26-28 L 23-30
O24		• at Duke	W 27-25
	[-] [22] [-] [6]	North Carolina     at Flonda State	.L 24-31
N14		Clemson	W 53-23
2-9-0 (1- ACC: 2-6			
	ach: Mar		1 20 42
S4 S11	[-] [14]	Virginia.     ina.     ina.	L 29-43
S18		West Virginia	L 37-42
S25 02	[-] [8]	at Virginia Tech Penn State	
09	[] [0]	at Georgia Tech	L 0-38
O16 O30		Duke HC      at Clemson	
N6	[-] [1]	Florida State	L 20-49
N6 N13 N20	[-] [1]		L 20-49 L 21-44
N13 N20	94	Florida State     At NC State	L 20-49 L 21-44
N13 N20 <b>19</b> 4-7-0 (3- ACC: 2-6	<b>94</b> 2, 1-5) 6-0, 7th	Florida State     at NC State     at Wake Forest	L 20-49 L 21-44
N13 N20 <b>19</b> 4-7-0 (3- ACC: 2-( Head CC	<b>94</b> 2, 1-5) 6-0, 7th	Florida State     at NC State     at Wake Forest     k Duffner	L 20-49 L 21-44 W 33-32
N13 N20 <b>19</b> 4-7-0 (3- ACC: 2-6 Head CC S3 S10	<b>94</b> 2, 1-5) 6-0, 7th	Florida State     at NC State     at NC State     at Wake Forest     at Wake Forest     buffner     at Duke     Florida State     Florida State	L 20-49 L 21-44 W 33-32 L 16-49 L 20-52
N13 N20 <b>199</b> 4-7-0 (3- ACC: 2-4 Head Co S3 S10 S17	<b>94</b> 2, 1-5) 6-0, 7th pach: Mar	Florida State     at NC State     at Wake Forest     utwake Forest k Duffner     at Duke     Flonda State     at West Virginia	L 20-49 L 21-44 W 33-32 L 16-49 L 20-52 W 24-13
N13 N20 <b>19</b> 4-7-0 (3- ACC: 2-6 Head CC S3 S10	<b>94</b> 2, 1-5) 6-0, 7th pach: Mar	Florida State     at NC State     at Wake Forest     at Wake Forest     buffner     at Duke     Flonda State     at West Virginia     Wake Forest     at West Forest     at West Virginia     wake Forest	L 20-49 L 21-44 W 33-32 U 16-49 L 20-52 W 24-13 W 31-7 L 0-13
N13 N20 <b>1 9</b> 4-7-0 (3- ACC: 2-4 Head Co S3 S10 S17 S23 O1 O15	<b>94</b> 2, 1-5) 6-0, 7th pach: Mar	Florida State     at NC State     at NC State     at Wake Forest     at Wake Forest     buffner     at Duke     Flonda State     at West Virginia     Wake Forest     at West Virginia     Wake Forest     at Nerston     at North Carolina	L 20-49 L 21-44 W 33-32 W 33-32 W 24-13 W 31-7 L 17-41
N13 N20 <b>1 9</b> 4-7-0 (3- ACC: 2-( Head CC S3 S10 S17 S23 O1	<b>94</b> 2, 1-5) 6-0, 7th Dach: Mar [-] [4]	Florida State     at NC State     at Wake Forest     at Wake Forest     buffner     at Duke     Florida State     at West Virginia     Wake Forest     at West Virginia     wake Forest     at Clemson	L 16-49 L 20-44 W 33-32 L 20-52 W 24-13 W 31-7 L 0-13 L 17-41 W 42-27
N13 N20 <b>199:</b> 4-7-0 (3- ACC: 2-4 Head Cc S3 S10 S17 S23 O1 O15 O22 O29 N5	<b>94</b> 2, 1-5) 6-0, 7th Dach: Mar [-] [4] [-] [15]	Florida State     at NC State     at NC State     at Wake Forest     at Wake Forest     buffner     at Uuke     Flonda State     at West Virginia     Wake Forest     at West Virginia     Wake Forest     at Clemson     at North Carolina     Georgia Tech     Tulane     NO State     NO State	L 20-49 L 21-44 W 33-32 W 33-32 W 33-32 W 31-7 L 0-13 L 17-41 W 42-27 W 38-10 L 45-47
N13 N20 <b>199:</b> 4-7-0 (3- ACC: 2-4 Head Cc S3 S10 S17 S23 O1 O15 O22 O29 N5	<b>94</b> 2, 1-5) 6-0, 7th Dach: Mar [-] [4]	Florida State     at NC State     at NC State     at Wake Forest     at Wake Forest     buffner     at Uake     Flonda State     at West Virginia     Wake Forest     at West Vorginia     tet North Carolina     Georgia Tech     Tulane [№] NC State     NC State     NC State	L 20-49 L 21-44 W 33-32 W 33-32 W 33-32 W 31-7 L 0-13 L 17-41 W 42-27 W 38-10 L 45-47
N13 N20 199: 47-0 (3- ACC: 2-4 Head CC S3 S10 S17 S23 O1 O15 O22 O29 N5 N12 N19 199:	94 2, 1-5) 6-0, 7th pach: Mar [-] [4] [-] [15] [-] [21] 95	Florida State     at NC State     at NC State     at Wake Forest     at Wake Forest     buffner     at Uuke     Flonda State     at West Virginia     Wake Forest     at West Virginia     Wake Forest     at Clemson     at North Carolina     Georgia Tech     Tulane     NO State     NO State	L 20-49 L 21-44 W 33-32 W 33-32 W 33-32 W 31-7 L 0-13 L 17-41 W 42-27 W 38-10 L 45-47
N13 N20 199: 47-0 (3- ACC: 2-4 Head Cc 33 S10 S17 S23 O1 O15 O22 O29 N5 N12 O29 N5 N19 199: 6-5-0 (3- ACC: 4-	<b>94</b> 2, 1-5) 6-0, 7th pach: Mar [-] [4] [-] [15] [-] [21] <b>95</b> -2, 3-3) 4-0, T-5th	Florida State     at NC State     at Wake Forest     at Wake Forest     buffner     at Duke     Flonda State     reflonda State     at West Virginia     Wake Forest     at West Virginia     at Worth Carolina     Georgia Tech     Tulane ^{MC} at Stracuse	L 20-49 L 21-44 W 33-32 W 33-32 W 33-32 W 31-7 L 0-13 L 17-41 W 42-27 W 38-10 L 45-47
N13 N20 199: 47-0 (3- ACC: 2-4 Head CC S3 S10 S17 S23 O1 O15 O22 O29 N5 N12 N19 199: 6-5-0 (3- ACC: 4- Head CC	<b>94</b> 2, 1-5) 6-0, 7th pach: Mar [-] [4] [-] [15] [-] [21] <b>95</b> -2, 3-3) 4-0, T-5th	Florida State     at NC State     at Wake Forest     at Wake Forest     at Wake Forest     buffner     at Duke     at West Virginia     Wake Forest     at West Virginia     vorth Carolina     Georgia Tech     Tulane ^{NO} NC State     at Virginia     at Syracuse	L 20-49 L 21-44 W 33-32 W 33-32 W 33-32 W 31-7 L 0-13 L 17-41 W 42-27 W 38-10 L 45-47 L 21-46 L 16-21
N13 N20 199: 4-7-0 (3- ACC: 2-4 Head CC S3 S10 S17 S23 O1 O15 O22 O29 N5 N12 N19 199: 6-5-0 (3- ACC: 4- Head CC S9	<b>94</b> 2, 1-5) 6-0, 7th pach: Mar [-] [4] [-] [15] [-] [21] <b>95</b> -2, 3-3) 4-0, T-5th	Florida State     at NC State     at Wake Forest     at Wake Forest     buffner     at Duke     Flonda State     at West Virginia     Wake Forest     at West Virginia     Georgia Tech     Tulane     the Virginia     at Syracuse     at Syracuse	L 20.49 L 16.49 .L 20.52 W 23.32 W 33.32 W 31.7 L 0.13 .L 17.41 W 42.27 W 38.10 L 45.47 .L 21.46 L 16.21
N13 N20 199: 4-7-0 (3- ACC: 2-4 Head CC S3 S10 S17 S23 O1 O15 O22 O29 N5 N12 N19 199: 6-5-0 (3- ACC: 4- Head CC S2 S9 S16	<b>94</b> 2, 1-5) 6-0, 7th naach: Mara (-) [4] (-) [4] (-) [21] <b>95</b> 2, 3-3) (-0, T-5th naach: Mara	Florida State     at NC State     at NC State     at Wake Forest     at Wake Forest     buffner     at Duke     Florida State     at West Virginia     Wake Forest     at West Virginia     torth Carolina     North Carolina     the Unifner     at Virginia     at Syracuse     shorth Carolina     West Virginia	L 20-49 L 16-49 L 20-52 
N13 N20 199: 47-0 (3- ACC: 2- Head CC S3 S10 S17 S23 O1 O15 O22 O29 N5 N12 N19 C22 O29 N5 N12 N19 <b>199:</b> 6-5-0 (3- ACC: 4- Head CC S2 S9 S16 S28	<b>94</b> 2, 1-5) 6-0, 7th pach: Mar [-] [4] [-] [15] [-] [21] <b>95</b> -2, 3-3) 4-0, T-5th	Florida State     at NC State     at NC State     at Wake Forest     at Wake Forest     buffner     at Duke.     Flonda State.     at West Virginia     Wake Forest     at West Virginia     ceorgia Tech     Tulane ^{IIIC} into State     at Syracuse     it Duffner     at Tulane.         North Carolina     West Virginia     at Syracuse     it Duffner     at Tulane.         North Carolina     West Virginia     at Syracuse     it Duffner     at Tulane.         North Carolina     West Virginia     at Syracuse     it Duffner     at Tulane.     it Duffner     at Tulane.     it Duffner     at Tulane.     it Duffner     at Tulane.     it Duffner     at Syracuse     it Duffner     at Tulane.     it Duffner     it Tulane.     it Duffner     at Tulane.     it Duffner     at Tulane.     it Duffner     it Tulane.     it Tulane.     it Tulane.     it Duffner     it Tulane.     it Tulane.	L 20.49 L 21.44 W 33.32 L 16.49 L 20.52 W 24-13 W 31.7 L 0-13 L 17-41 W 42-27 W 38-10 L 45-47 L 21.46 L 16-21 W 29-10 W 32-18 W 31-17 W 41-28 L 3-31
N13 N20 199: 4-7-0 (3- ACC: 2-4 Head Cc 33 S10 S17 S23 O1 O15 O22 O29 N5 N19 199: 6-5-0 (3- ACC: 4- Head Cc S2 S9 S16 S23 S16 S23 S16 S23 S16 S23 S16 S23 S16 S23 S16 S23 S16 S23 S16 S23 S16 S23 S16 S23 S16 S23 S16 S23 S16 S23 S16 S23 S16 S23 S16 S23 S16 S23 S16 S23 S16 S23 S16 S17 S17 S17 S17 S17 S17 S17 S17 S17 S17	<b>94</b> 2, 1-5) 6-0, 7th 0-ach: Mara [-] [4] [-] [4] <b>95</b> <b>2</b> , 3-3) <b>4</b> -0, T-5th Mara 224] [-]	<ul> <li>Florida State</li> <li>at NC State</li> <li>at Wake Forest</li> <li>at Wake Forest</li> <li>at Wake Forest</li> <li>buke</li> <li>florida State</li> <li>at West Virginia</li> <li>at Clemson</li> <li>at Strate</li> <li>at Virginia</li> <li>at Clane</li> <li>North Carolina</li> <li>West Virginia</li> <li>buke</li> <li>at Georgia Tech</li> <li>at Georgia Tech</li> </ul>	L 20-49 L 21-44 W 33-32 L 16-49 L 20-52 W 20-52 W 20-52 W 22-13 W 31-7 L 0-13 L 17-41 W 42-27 W 38-10 L 45-47 L 21-46 L 16-21 W 29-10 W 29-10 W 32-18 W 31-17 W 41-28 L 3-31 W 9-6
N13 N20 199: 47-0 (3- ACC: 2- Head CC S3 S10 S17 S23 O1 O15 O22 O29 N5 N12 N19 C22 O29 N5 N12 N19 <b>199:</b> 6-5-0 (3- ACC: 4- Head CC S2 S9 S16 S28	<b>94</b> 2, 1-5) 6-0, 7th 0-ach: Mara [-] [4] [-] [4] <b>95</b> <b>2</b> , 3-3) <b>4</b> -0, T-5th Mara 224] [-]	<ul> <li>Florida State</li> <li>at NC State</li> <li>at Wake Forest</li> <li>at Wake Forest</li> <li>at Wake Forest</li> <li>buke</li> <li>florida State</li> <li>at West Virginia</li> <li>at Clemson</li> <li>at Strate</li> <li>at Virginia</li> <li>at Clane</li> <li>North Carolina</li> <li>West Virginia</li> <li>buke</li> <li>at Georgia Tech</li> <li>at Georgia Tech</li> </ul>	L 20-49 L 21-44 W 33-32 L 16-49 L 20-52 W 20-52 W 20-52 W 22-13 W 31-7 L 0-13 L 17-41 W 42-27 W 38-10 L 45-47 L 21-46 L 16-21 W 29-10 W 29-10 W 32-18 W 31-17 W 41-28 L 3-31 W 9-6
N13 N20 1994 Ar2-0 (3- ACC: 2- Head CC S3 S10 S17 S23 O1 O15 O22 O29 N5 N12 N19 199 6-5-0 (3- ACC: 4- Head CC S2 S9 S16 S28 (07 O21 O22 S28 N4	<b>94</b> 2, 1-5) 5-0, 7th aach: Mara (-) [4] (-) [21] <b>95</b> 2, 3-3) 4-0, T-5th Mara 2, 4-0, T-5th Mara 2, 4-1, T-5th Mara 3, 4-1, T-5th Mara 3, 7-1, T-	<ul> <li>Florida State</li> <li>at NC State</li> <li>at Wake Forest</li> <li>at Wake Forest</li> <li>at Wake Touke.</li> <li>Flonda State</li> <li>at West Virginia</li> <li>Wake Forest</li> <li>at Clemson</li> <li>at Corth Carolina</li> <li>Georgia Tech</li> <li>at Syracuse</li> </ul> tk Duffner <ul> <li>at Tulane.</li> <li>North Carolina</li> <li>West Virginia</li> <li>at Syracuse</li> </ul> tk Duffner <ul> <li>at Unther</li> <li>at Virginia</li> <li>at Syracuse</li> <li>at Wake Forest</li> <li>at Louisville</li> <li>at Nostate</li> </ul>	L 20.49 L 21.44 W 33.32 L 16.49 L 20.52 W 24-13 W 31.7 L 0-13 L 17.41 W 42-27 W 38-10 L 45.47 L 21.46 L 16-21 W 32-18 W 31.17 W 32-18 W 31.17 L 0-31 W 9-6 L 0-17 L 0-31 W 30-13
N13 N20 199: ACC: 2-4 Head CC S3 S10 S17 S23 O1 O15 O22 O29 N5 N12 N19 <b>199:</b> 6-5-0 (3- ACC: 4- Head CC S2 S9 S16 S23 (7 O21 O22 S28 N7 N7 N11 N11 N11 N11 N11 N11 N11 N11 N	<b>94</b> 2, 1-5) 5-0, 7th aach: Mara (-) [4] (-) [4] (-) [5] <b>95</b> 2, 3-3) 4-0, T-5th (-) [4] (-) [5] (-) [14] (-) [6]	<ul> <li>Florida State</li> <li>at NC State</li> <li>at Wake Forest</li> <li>at Wake Forest</li> <li>at Wake Touke</li> <li>Flonda State</li> <li>at West Virginia</li> <li>Wake Forest</li> <li>at West Virginia</li> <li>at North Carolina</li> <li>Georgia Tech</li> <li>Tulane ^{NC}</li> <li>at Syracuse</li> <li>at Syracuse</li> <li>at Syracuse</li> <li>at Georgia Tech</li> <li>at Georgia Tech</li> <li>at Syracuse</li> <li>at Syracuse</li> <li>at Syracuse</li> <li>at Georgia Tech</li> <li>at Georgia Tech</li> <li>at Syracuse</li> <li>at Syracuse</li> <li>at Georgia Tech</li> <li>at Georgia Tech</li> <li>at Georgia Tech</li> <li>at Georgia Tech</li> <li>at Syracuse</li> <li>at Cuisville</li> <li>at Clemson ^{KC}</li> <li>at Lousville</li> <li>at State</li> <li>Virginia</li> </ul>	L 20-49 L 21-44 W 33-32       
N13 N20 199: 47-0 (3- ACC: 2-4 Head CC S3 S10 S17 S23 O1 O15 O25 O29 N5 N12 O29 N5 N19 199: 6-5-0 (3- ACC: 4- Head CC S2 S9 S16 S23 S16 S23 S16 S23 S16 S23 S16 S23 S16 S23 S16 S23 S16 S23 S16 S23 S16 S23 S16 S23 S16 S23 S16 S23 S16 S23 S16 S23 S16 S23 S16 S23 S16 S23 S16 S23 S16 S23 S16 S23 S16 S23 S16 S23 S16 S23 S16 S23 S16 S23 S16 S23 S16 S23 S17 S17 S17 S17 S17 S17 S17 S17 S17 S17	94 2, 1-5) 6-0, 7th haach: Mara [-] [4] [-] [15] 95 2, 3-3) 4-0, T-5th pach: Mara 241 [-] [7] [-] [4] [7] [-] [4] [9] [5] 96 2, 1-3, 0- 96 96 2, 1-3, 0- 96 96 2, 1-3, 0- 96 96 96 96 96 96 96 96 96 96	<ul> <li>Florida State</li> <li>at NC State</li> <li>at Wake Forest</li> <li>at Wake Forest</li> <li>at Wake Virginia</li> <li>Wake Forest</li> <li>at West Virginia</li> <li>wake Forest</li> <li>at Clemson</li> <li>at Clemson #6</li> <li>at Virginia</li> <li>at Syracuse</li> <li>at Syracuse</li> <li>at Georgia Tech</li> <li>at Virginia</li> <li>at Georgia Tech</li> <li>at Syracuse</li> <li>at Syracuse</li> <li>at Syracuse</li> <li>at Carolina</li> <li>West Virginia</li> <li>at Georgia Tech</li> <li>at Carolina</li> <li>West Virginia</li> <li>at Carolina</li> <li>at Florida State</li> <li>at Florida State</li> </ul>	L 20-49 L 16-49 L 20-52 
N13 N20 199: 47-0 (3- ACC: 2-4 Head CC S3 S10 S17 S23 O1 O15 O22 O29 N5 N12 N19 199: 6-5-0 (3- ACC: 4- Head CC S2 S9 S16 6-5-0 (3- Head CC S2 S9 S16 S23 S28 (07 O21 O28 N4 N11 N18 P9: 6-5-0 (4- Head CC S2 S9 S16 S23 S28 S10 S17 S28 S10 S17 S17 S17 S17 S17 S17 S17 S17 S17 S17	94 2, 1-5) 6-0, 7th baach: Mark [-] [4] [-] [4] 95 2, 3-3) 4-0, T-5, th and 24] [-] [7] [-] [7] [-] [9] 96 96 2, 1-3, 0- 5-0, 7-6th	<ul> <li>Florida State</li> <li>at NC State</li> <li>at Wake Forest</li> <li>at Wake Forest</li> <li>at Wake Virginia</li> <li>Wake Forest</li> <li>at West Virginia</li> <li>wake Forest</li> <li>at Clemson</li> <li>at Clemson #6</li> <li>at Virginia</li> <li>at Syracuse</li> <li>at Syracuse</li> <li>at Georgia Tech</li> <li>at Virginia</li> <li>at Georgia Tech</li> <li>at Syracuse</li> <li>at Syracuse</li> <li>at Syracuse</li> <li>at Carolina</li> <li>West Virginia</li> <li>at Georgia Tech</li> <li>at Carolina</li> <li>West Virginia</li> <li>at Carolina</li> <li>at Florida State</li> <li>at Florida State</li> </ul>	L 20-49 L 16-49 L 20-52 
N13 N20 199: 4-7-0 (3- ACC: 2-4 Head Cc S3 S10 S17 S23 O1 O15 O22 O29 N5 N19 199: 6-5-0 (3- ACC: 4- Head Cc S2 S9 S16 S23 (07) C21 O21 O22 S9 S16 S23 S16 S23 S16 S23 S16 S23 S16 S23 S16 S23 S16 S23 S16 S23 S16 S23 S16 S23 S16 S23 S16 S23 S16 S23 S16 S23 S16 S23 S16 S23 S16 S17 S17 S17 S17 S17 S17 S17 S17 S17 S17	94 2, 1-5) 6-0, 7th baach: Mark [-] [4] [-] [4] 95 2, 3-3) 4-0, T-5, th and 24] [-] [7] [-] [7] [-] [9] 96 96 2, 1-3, 0- 5-0, 7-6th	<ul> <li>Florida State</li> <li>at NC State</li> <li>at Wake Forest</li> <li>at Wake Forest</li> <li>Flonda State</li> <li>Flonda State</li> <li>at West Virginia</li> <li>Wake Forest</li> <li>at Clemson</li> <li>at Clemson #C</li> <li>at Stracuse</li> <li>at Wate Forest</li> <li>at State</li> <li>at Wake Forest</li> <li>at Carolina</li> <li>West Virginia</li> <li>at Stracuse</li> <li>at Wake Forest</li> <li>at Georgia Tech</li> <li>at Stracuse</li> <li>at Wake Forest</li> <li>at Stracuse</li> <li>at Wake Forest</li> <li>at Stracuse</li> <li>at A Wake Forest</li> <li>at Carolina</li> <li>buke</li> <li>at Stracuse</li> <li>at Make Forest</li> <li>at Louisville</li> <li>at Reorgia Tech</li> <li>at Louisville</li> <li>at Florida State</li> <li>1)</li> <li>kbuffner</li> <li>Northem Illinois</li> </ul>	L 20-49 L 21-44 W 33-32 L 16-49 L 20-52 W 24-13 W 31-7 L 0-13 L 17-41 W 42-27 W 38-10 L 45-47 L 21-46 L 16-21 W 29-10 W 32-18 W 31-17 W 41-28 L 3-31 W 9-6 L 0-17 L 0-31 W 30-16 W 30-6
N13 N20 199: 47-0 (3- ACC: 2-4 Head CC S3 S10 S17 S23 O1 O15 O22 O29 N5 N12 N19 6-5-0 (3- ACC: 4- Head CC S2 S9 S16 6-5-0 (3- ACC: 4- Head CC S2 S9 S16 S23 S28 O7 O21 O28 N4 N11 N18 S23 S28 O7 O27 S28 S28 O7 O21 O28 N4 N18 S28 S28 O7 O27 S28 S28 O7 O27 S28 S28 O7 O27 S28 S28 O7 O27 S28 S28 O7 O27 S28 S28 O7 O27 S28 S28 O7 O27 S28 S28 O7 O27 S28 S28 S10 S17 S23 S28 S28 O7 O27 S28 S28 S10 S17 S23 S28 S28 O7 O27 S28 S28 S10 S17 S23 S28 S28 S10 S17 S23 S28 S28 S10 S17 S23 S28 S28 O7 O7 O27 S28 S28 S10 S28 S28 S28 S10 S17 S23 S28 S28 S10 S17 S23 S28 S28 S10 S17 S23 S10 S17 S23 S10 S17 S23 S10 S17 S23 S10 S17 S23 S10 S17 S23 S10 S17 S23 S10 S17 S23 S10 S17 S23 S10 S17 S23 S10 S17 S23 S10 S17 S23 S10 S17 S23 S10 S17 S23 S10 S17 S23 S10 S23 S10 S28 S28 S10 S28 S28 S10 S28 S28 S10 S28 S28 S10 S28 S28 S10 S28 S28 S10 S28 S28 S10 S28 S28 S10 S28 S28 S10 S28 S28 S10 S28 S10 S28 S28 S10 S28 S10 S28 S10 S28 S10 S28 S10 S28 S10 S28 S10 S10 S10 S10 S10 S10 S10 S10 S10 S10	94 2, 1-5) 6-0, 7th haach: Mara [-] [4] [-] [4] [-] [21] 95 2, 3-3) 4-0, T-5th A-0, T-5th A-0, T-5th [-] [14] [-] [14] [-] [6] 96 2, 1-3, 0- 5-0, T-6th Mara	<ul> <li>Florida State</li> <li>at NC State</li> <li>at Wake Forest</li> <li>at Wake Forest</li> <li>Flonda State</li> <li>Flonda State</li> <li>at West Virginia</li> <li>Wake Forest</li> <li>at Oergia Tech</li> <li>Tulane ^{MC}</li> <li>At Syracuse</li> <li>at Syracuse</li> <li>at Syracuse</li> <li>at Wake Forest</li> <li>at Qergia Tech</li> <li>at Syracuse</li> <li>at Wake Forest</li> <li>at Syracuse</li> <li>at Wake Forest</li> <li>at Wake Forest</li> <li>at Wake Forest</li> <li>at North Carolina</li> <li>West Virginia</li> <li>at Syracuse</li> <li>at Syracuse</li> <li>at Syracuse</li> <li>at At Wake Forest</li> <li>at Carolina</li> <li>buke</li> <li>at Carolina</li> <li>buke</li> <li>at Carolina</li> <li>buke</li> <li>at Syracuse</li> <li>at Florida State</li> <li>1)</li> <li>k Duffner</li> <li>Northem Illinois</li> <li>Alabama-Birmingham</li> <li>at Siracuse</li> </ul>	L 20.49 L 21.44 W 33.32 L 16.49 L 20.52 W 24.13 W 31.7 L 0.13 L 17.41 W 42.27 W 38.10 L 45.47 L 21.46 L 16.21 W 29-10 W 32.18 W 31.17 W 41.28 L 3.31 W 9.6 L 0.7 L 17.59 L 17.59 L 30.6 W 30.6 W 30.15 L 3.21
N13 N20 199: 47-0 (3- ACC: 2-4 Head Cc S3 S10 S17 S23 O1 O15 O22 N5 N12 N19 199: 4 ACC: 2- V19 N19 199: 4 ACC: 2- S3 S10 S17 S23 O1 O15 O25 N12 N19 199: 4 ACC: 2- S3 S10 S17 S23 O1 O15 O25 S17 S23 S10 S17 S23 S10 S17 S17 S23 S10 S17 S23 S10 S17 S17 S23 S10 S17 S23 S10 S17 S17 S23 S10 S17 S17 S23 S10 S17 S17 S23 S10 S17 S17 S23 S10 S17 S17 S23 S10 S17 S17 S23 S10 S17 S17 S23 S10 S17 S17 S23 S10 S17 S17 S23 S10 S17 S17 S23 S10 S17 S17 S23 S10 S17 S17 S23 S10 S17 S17 S23 S10 S17 S17 S23 S10 S17 S17 S23 S10 S17 S17 S23 S10 S17 S17 S23 S10 S17 S17 S23 S10 S17 S17 S23 S10 S17 S17 S23 S10 S17 S17 S17 S23 S10 S17 S17 S17 S17 S23 S10 S17 S17 S17 S17 S17 S17 S17 S17 S17 S17	94 2, 1-5) 6-0, 7th haach: Mara [-] [4] [-] [4] [-] [21] 95 2, 3-3) 2, 3-3] 2, 3-3] 2, 3-3] 2, 3-3] 2, 3-3] 2,	<ul> <li>Florida State</li> <li>at NC State</li> <li>at Wake Forest</li> <li>at Wake Forest</li> <li>Florida State</li> <li>Florida State</li> <li>at West Virginia</li> <li>Wake Forest</li> <li>at Oterst</li> <li>at Clemson</li> <li>at Syracuse</li> <li>at Syracuse</li> <li>at Georgia Tech</li> <li>at Syracuse</li> <li>at Georgia Tech</li> <li>at Syracuse</li> <li>at Georgia Tech</li> <li>at Wake Forest</li> <li>at Syracuse</li> <li>at North Carolina</li> <li>Weake Forest</li> <li>at Syracuse</li> <li>at Syracuse</li> <li>at Syracuse</li> <li>at North Carolina</li> <li>Weake Forest</li> <li>Ciemson #C</li> <li>at Louisvile</li> <li>at Root State</li> <li>Virginia</li> <li>at Florida State</li> </ul>	L 20-49 L 21-44 W 33-32 L 16-49 L 20-52 W 31-7 W 32-18 W 32-18 W 31-7 W 9-6 L 17-59 W 30-6 W 30-6 W 30-13 L 17-59 

36,198 41,310 40,442 38,328

36,326 42,011 17,342 35,423 50,000 57,416 73,000

36,491

44,400 27,550 55,727 95,818 35,891 26,250 31,132

17,850 22,099 64,127 25,223

35,015 50,000 42,008 38,829 42,008

42,000 36,218 31,487 62,000 36,255 35,120

12,521

20,831 38,014 62,852 24,787 68,000

48,500 30,429 24,456 27,126 40,900 48,309

18,159 32,215 48,055 41,015 44,137 19,107 43,603 36,386 45,652

45,720 68,400

32,517 30,057 39,200 54,542 32,550

			A			
012	<u>1</u> 1	[19]	at North Carolina	L	7-38	47,000
019	[-]	[10]		W	52-0	30.212
026				W	22-19	18,751
N2				.L	3-35	60,000
N14			Georgia Tech	W	13-10	22,510
N23	[-]	[3]	Florida State 1	L	10-48	31,989
1 at Miar	ni. Fla	a. (Pro l	Player Stadium)			
	,		-,,			
19	07					
		-				
2-9-0 (1	-5, 1-4	4)				
ACC: 1-	7-0.8	ith				
			anderlinden			
S6	• • • • •	11011-1	Ohio	1	14-21	30,100
	1.1	151		L.	7-50	72,237
S13	[-]	[5]				
S20	[-]	[6]	North Carolina		14-40	30,084
S27			at Temple		24-21	12,872
04			• Duke	W	16- <b>10</b>	23,206
011			West Virginia	.L	14-31	31,210
018			at Wake Forest	L	17-35	17,893
025			Clemson ^{HC}		9-20	27,270
N1			Virginia		0-45	23,479
N8			at NC State		28-45	43,500
N22			at Georgia Tech	. L	18-37	35,276
_	_	_				
19	91	8				
		-				
3-8-0 (2						
ACC: 1-						
Head C	oach:	Ron V	anderlinden			
S5			James Madison	W	23-15	36,547
\$12	[-]	[12]	at Virginia	L	19-31	42,800
S19	H	[19]	at West Virginia		20-42	52,279
S26	1.1	[10]	Temple		30-20	27,047
	r. 1	101			10-24	
03	[-]	[9]	Florida State			33,134
O10			at Clemson	L	0-23	73,000
017			Wake Forest HC	. L	10-20	23,419
031	[-]	[23]	Georgia Tech	.L	14-31	25,183
N7		• •	at North Carolina	L	13-24	51,200
N14			at Duke	W.	42-25	15,272
N21			NC State		21-35	21,589
		Md /	PSINet Stadium)		21-00	21,000
al Dall	Intore	, wa ti	-Sinet Stauturity			
	~	-				
19	9	J				
5-6-0 (3						
ACC: 2						
	oach	: Ron V	anderlinden			
S9			at Temple	.W	6-0	25,322
S11			Western Carolina	.W	51-10	36,376
S18			West Virginia	W	33-0	33,169
S 30	[-]	[9]	at Georgia Tech		31-49	44,612
09	11	[0]	at Wake Forest		17-14	19,321
016			Clemson		30-42	34,097
023			North Carolina		45-7	27,077
O30			• Duke HC	L	22-25	30,222
N6			at NC State	L	17-30	47,211
N13	[-]	[1]	at Flonda State	L	10-49	80,340
N20		1.1	Virginia		30-34	32,334
NZU			• • irginia		00-04	02,004
00	-	•				
20	U					
5-6-0 (4	-2.1.	4)				
ACC 3						
			anderlinden			
	Juacii	NULLY		145	17 10	46.060
S9			Temple		17-10	46,950
S16			at West Virginia		17-30	53,007
S23			Middle Tennessee		45-27	31,126
S28	[-]	[2]	Flonda State	L	7-59	47,044
07	.,		at Virginia		23-31	53,655
014	[-]	[5]	• at Clemson		14-35	85,000
021	1.1	[0]	Wake Forest ^{HC}	W	37-7	26,544
028			at Duke		20-9	20,033
N4			NC State		35-28 (2ot)	28,410
N11			at North Carolina	L	10-13	40,000
N18	[-]	[22]	Georgia Tech	. L	22-35	24,701
		-		-		
20	U		ACC	C	HAMPI	ONS
10-2-0	-	-	1			
ACC: 7						
11	oach	: Kalph	Friedgen			
			North Carolina .	.W	23-7	44,080
S1				141	60.2	10 105
			Eastern Michigan.	W	50-3	42,105
S1			eastern Michigan      at Wake Forest	w W	27-20	42,105
S1 S8 S22			at Wake Forest	W	27-20	22,372
S1 S8 S22 S29		[1]	tat Wake Forest West Virginia	W W	27-20 32-20	22,372 40,166
S1 S8 S22 S29 O6	[25]	[+]	at Wake Forest West Virginia Virginia	W W W	27-20 32-20 41-21	22,372 40,166 44,197
S1 S8 S22 S29 O6 O11	[25] [22]	[15]	at Wake Forest West Virginia     Virginia     at Georgia Tech	W W W	27-20 32-20 41-21 20-17 (ot)	22,372 40,166 44,197 40,574
S1 S8 S22 S29 O6 O11 O20	[25] [22] [12]	[15] [-]	at Wake Forest West Virginia     Virginia     at Georgia Tech Duke HC	W W W W	27-20 32-20 41-21 20-17 (ot) 59-17	22,372 40,166 44,197 40,574 43,528
S1 S8 S22 S29 O6 O11 O20 O27	[25] [22] [12] [10]	[15] [-] [18]	• at Wake Forest West Virginia	W W W W	27-20 32-20 41-21 20-17 (ot) 59-17 31-52	22,372 40,166 44,197 40,574 43,528 82,565
S1 S8 S22 S29 O6 O11 O20	[25] [22] [12]	[15] [-]	• at Wake Forest West Virginia. • Virginia. • at Georgia Tech. • Duke ^{rec} . • at Flonda State. Troy State	W W W W W L W	27-20 32-20 41-21 20-17 (ot) 59-17 31-52 47-14	22,372 40,166 44,197 40,574 43,528
S1 S8 S22 S29 O6 O11 O20 O27	[25] [22] [12] [10]	[15] [-] [18]	• at Wake Forest West Virginia	W W W W W L W	27-20 32-20 41-21 20-17 (ot) 59-17 31-52	22,372 40,166 44,197 40,574 43,528 82,565
S1 S8 S22 S29 O6 O11 O20 O27 N3	[25] [22] [12] [10] [15] [13]	[15] [-] [18] [-] [•]	• at Wake Forest West Virginia. • Virginia. • at Georgia Tech. • Duke ^{rec} . • at Flonda State. Troy State		27-20 32-20 41-21 20-17 (ot) 59-17 31-52 47-14	22,372 40,166 44,197 40,574 43,528 82,565 38,415
S1 S8 S22 S29 O6 O11 O20 O27 N3 N10 N17	[25] [22] [12] [10] [15] [13] [10]	[15] [-] [18] [-] [-] [-]	• at Wake Forest		27-20 32-20 41-21 20-17 (ot) 59-17 31-52 47-14 37-20	22,372 40,166 44,197 40,574 43,528 82,565 38,415 52,462
S1 S8 S22 S29 O6 O11 O20 O27 N3 N10 N17 FedEx	[25] [22] [12] [10] [15] [13] [10] Oran	[15] [-] [18] [-] [-] ge Boy	• at Wake Forest	W W W W W W W 	27-20 32-20 41-21 20-17 (ot) 59-17 31-52 47-14 37-20 23-19	22,372 40,166 44,197 40,574 43,528 82,565 38,415 52,462 51,500
S1 S8 S22 S29 O6 O11 O20 O27 N3 N10 N17 FedEx J2	[25] [22] [12] [10] [15] [13] [10] Oran [6]	(15) [-] [18] [-] [-] ge Boy [5]	• at Wake Forest	W W W W W W W 	27-20 32-20 41-21 20-17 (ot) 59-17 31-52 47-14 37-20	22,372 40,166 44,197 40,574 43,528 82,565 38,415 52,462
S1 S8 S22 S29 O6 O11 O20 O27 N3 N10 N17 FedEx J2 Final A	[25] [22] [12] [15] [13] [10] Oran [6] <b>(P Po</b>	[15] [-] [18] [-] [-] ge Bov [5] [1] #11	• at Wake Forest	W W W W W W W 	27-20 32-20 41-21 20-17 (ot) 59-17 31-52 47-14 37-20 23-19	22,372 40,166 44,197 40,574 43,528 82,565 38,415 52,462 51,500
S1 S8 S22 S29 O6 O11 O20 O27 N3 N10 N17 FedEx J2 Final A	[25] [22] [12] [15] [13] [10] Oran [6] <b>(P Po</b>	[15] [-] [18] [-] [-] ge Bov [5] [1] #11	• at Wake Forest	W W W W W W W 	27-20 32-20 41-21 20-17 (ot) 59-17 31-52 47-14 37-20 23-19	22,372 40,166 44,197 40,574 43,528 82,565 38,415 52,462 51,500

8		9	15	1	-		. 11	1		1	
	Contractor and								* •	,	11
2	20										1.3
	11-3-0			)							
) )	ACC: 6 Head C			Ened	laen						
, )	Presea				9011						10
	A25	[21]	[-]		Notre Dame			L	0-22		72,903
	S7 S14	[-]	[5]		n Inda State .				44-14 10-37		48.057 51,758
	S21	["]	[0]		lichigan				45-3		46.098
	S28			Woff	ford			W	37-8		44,098
_	05 017				lest Virginia orgia Tech				48-17 34-10		55,146 41,766
) 7	026			• at [	Duke			W	45-12		23,451
4	N2 N9	1061	[14]		North Carol State HC				59-7 24-21		44, <b>0</b> 00 52,915
2	N16	[25] [19]	[-]		Clemson				30-12		72,000
5 D	N23	[18]	[-]	• at \	Virginia			L.	13-48		58,358
3	N30 Chick-1	[25] fil-A P	[-] each E		ake Forest			¥¥.	32-14		39,006
) 9	D31	[18]	[-]		Tennessee ²			W	30-3		68,330
0	Final A			N.I	(Giants Sta	adium) ^{, 2} a	at Atlanta	Ga	(Georgia D	0017	ne)
6		511100	ionora,	, 14.0.	louns ou	aaroniy, s		Qu	100019/012		(0)
	20										
	10-3-0 ACC: 6			))							
	Head (	, .		Fried	dgen						
7	Presea	ison A	P Poil	#15	-			,	10.00		00.010
0 9	A28 S6	[15] [-]	[-]		lorthern Illir Florida Sta				13-20 (ot) 10-35		28,018 82,885
7	S13	C	6.4	The	Citadel			W.	61-0		51,594
4 0	S20				st Virginia actom Micl				34-7 37-13		51,973 19.628
9	S27 O4			• Cle	astern Micl emson	nıgan		W	37-13 21-7		19,628 51,545
3	011			۰Du	Jke			₩.	33-20		50,084
0 2	O23 N1				Georgia Te orth Carolin				3-7 59-21		51,524 51,195
9	N13			• Vir	rginia			.W	27-17		51,027
	N22 N29				NC State Wake Fore				26-24 41-28		53,800 18,783
	Toyota	Gato	r Bowl	1							
	J1	[23]	[20]		West Virgin	1ia'		W	41-7		78,892
	Final A			a. (AL	LTEL Stad	ium)					
2	2.000										
6	20	0	4								
9 2	5-6-0 (	4-2, 1-	.4)								
1	ACC: Head (			h Enc	daen						
7	Presea			#22							
7 2	S4	[22]	[-]	Nor	them Illinoi				23-20		51,830
1	S11 S18	[23] [21]	[+] [7]	Terr at V	nple Vest Virgini	a		.W	45-22 16-19 (ot)		51,292 60,358
0 4	S25	[23]	[-]	<ul> <li>at</li> </ul>	Duke			.W	55-21		16,298
4	09	[23]	[-]	• Ge	eorgia Tech	1		L	7-20 3-13		52,733 52,179
	O16 O23			• N	C State Clemson			L	3-13 7-10		52,179 78,000
	O30	[-]	[5]	• Fk	onda State			.W	20-17		52,203
	N6 N18	[-] [-]	[12] [15]		Virginia Virginia Te				0-16 6-55		63,072 65,115
0	N27	[.]	[10]		ake Forest				13-7		48,226
17 16	-										
4	20	_	_								
i5 10	5-6-0 (				c Division						
4	Head			h Fne	edgen						
3	S3		(07)		Navy 1				23-20		67,809
0	S10 S17	[-]	[25]		lemson st Virginia .				24-28 19-31		50,609 52,413
)1	S24			• at	Wake Fore	est		W	22-12		26,022
-	01 08	[-]	[19]		irginia Temple			W	45-33 38-7		52,656
S	020	[-]	[3]	• Vi	rginia Tech			L	9-28		54,838
	O29	[-]	[10]		Flonda Sta				27-35 33-30 (ot		82,626
	N12 N19	[-]	[23]		North Care oston Colle				33-30 (ot. 16-31	1	51,585
30 )5	N26			• at	NC State.				14-20		52,312
)5 '2	' at Ba	numore	e, Md.	(M&T	Bank Stad	sum)					
66											
97 14											
28											
55											

MARYLAND FOOTBALL

# INDIVIDUAL RECORDS

# RUSHING

### **RUSHING ATTEMPTS**

- Career-807, LaMont Jordan, 1997-2000 Season-334, Charlie Wysocki, 1980
  - Sr.-283, Steve Atkins, 1978 Jr.-334, Charlie Wysocki, 1980
  - So.-247, Charlie Wysocki, 1979
  - Fr.-159, LaMont Jordan, 1997
- Game-50, Charlie Wysocki vs. Duke, 1980

### **RUSHING YARDS**

1969

Career-4,147, LaMont Jordan, 1997-2000 Season-1,632, LaMont Jordan, 1999 Sr.-1,261, Steve Atkins, 1978 Jr.-1,632, LaMont Jordan, 1999 So.-1,242, Bruce Perry, 2001 Fr.-689, LaMont Jordan, 1997 Game-306, LaMont Jordan vs. Virginia, 1999 By Quarterback-139, Dennis O'Hara vs. Wake Forest,

### **RUSHING YARDS PER CARRY**

Career (min. 300 att.)-5.57, Ed Modzelewski, 1949-51
Career (min. 175 att.)-8.13, Chet Hanulak, 1951-53
Season (min. 200 att.)-6.14, LaMont Jordan, 1999
Season (min. 100 att.)-7.38, Ed Modzelewski, 1951
Season (min. 75 att.)-9.78, Chet Hanulak, 1953
Sr9.78, Chet Hanulak, 1953
Jr6.29, Chet Hanulak, 1952
So5.93, Alvin Blount, 1984
Fr5.64, Steve Atkins, 1975
Game (min. 10 att.)-15.0, Willie Joyner vs. No. Carolina, 1982

### **RUSHING TOUCHDOWNS**

Career-44, Rick Badanjek, 1982-85	
Season-16, LaMont Jordan, 1999	
Sr14, Ed Vereb, 1955	
Jr16, LaMont Jordan, 1999	
So10, Bruce Perry, 2001	
Fr9, Rick Badanjek, 1982	
Game-5, Bob Shemonski vs. Va. Tech, 1950	

### **100-YARD RUSHING GAMES**

Career-18, LaMont Jordan, 1997-2000

- Season–8, Charlie Wysocki, 1980; Steve Atkins, 1978 Sr.–8, Steve Atkins, 1978
  - Jr.-8, Charlie Wysocki, 1980
  - So.-5, Bruce Perry, 2001, LaMont Jordan, 1998; Charlie Wysocki, 1979

#### Fr.-2, LaMont Jordan, 1997; Wayne Wingfield, 1979 Consecutive-7, Steve Atkins, 1978

### **200-YARD RUSHING GAMES**

Career–3, Charlie Wysocki, 1978-81 Season–2, LaMont Jordan, 1999; Charlie Wysocki, 1979 Consecutive–2, Charlie Wysocki, 1979

### LONGEST TD RUN

98, Steve Atkins vs. Clemson, 1978

### LONGEST NON-SCORING RUN

76, Harry Bonk vs. No. Carolina, 1948






Steve Atkins



Ed Modzelewski



LaMont Jordan finished his career in 2000 as the all-time leading rusher in Terp history and third all-time in the ACC.



Steve Atkins holds the Terp record for all-purpose yards as a senior with 1,562 in 1978.

### **ALL-PURPOSE RUNNING**

Bruce Perry

### ALL-PURPOSE RUNNING ATTEMPTS

Career-888, LaMont Jordan, 1997-2000

- Season-338, Charlie Wysocki, 1980 Sr.-297, Steve Atkins, 1978
  - Jr.-338, Charlie Wysocki, 1980 So.-258, Charlie Wysocki, 1979
  - Fr.-186, LaMont Jordan, 1997

### **ALL-PURPOSE RUNNING YARDS**

Career-4,960, LaMont Jordan, 1997-2000 Season-1,840, LaMont Jordan, 1999

- Sr.-1,562, Steve Atkins, 1978
- Jr.-1,840, LaMont Jordan, 1999
- So.-1,718, Bruce Perry, 2001
- Fr.-920, LaMont Jordan, 1997

### ALL-PURPOSE YARDS PER PLAY

Career (min. 1,000 yds)-22.29, Lewis Sanders, 1996-99 Season (min. 600 yds)-21.00, Billy Van Heusen, 1966 Sr.-18.50, Barry Johnson, 1990 Jr.-21.00, Billy Van Heusen, 1966

- So.-18.54, Azizuddin Abdur-Ra'oof, 1985
- Fr.-15.37, Jermaine Lewis, 1992



### PASSING

### **PASSING ATTEMPTS**

Career–982, Scott Milanovich, 1992-95 Season–482, John Kaleo, 1992 Sr.–482, John Kaleo, 1992 Jr.–353, Dan Henning, 1986 So.–431, Scott Milanovich, 1993 Fr.–179, Calvin McCall, 1999 Game–62, Scott Milanovich vs. Florida St., 1995

### **PASSING COMPLETIONS**

Career-650, Scott Milanovich, 1992-95 Season-286, John Kaleo, 1992 Sr.-286, John Kaleo, 1992 Jr.-229, Scott Milanovich, 1994 So.-279, Scott Milanovich, 1993 Fr.-93, Calvin McCall, 1999 Game-46, Scott Milanovich vs. Florida St., 1995

### **PASSING YARDAGE**

Career-7,301, Scott Milanovich, 1992-95 Season-3,499, Scott Milanovich, 1993

- Sr.-3,392, John Kaleo, 1992
- Jr.-2,725, Dan Henning, 1986
- So.-3,499, Scott Milanovich, 1993 Fr.-1,264, Calvin McCall, 1999
- Game-498, Scott Milanovich vs. Va. Tech, 1993

# TOTAL OFFENSE

### **TOTAL OFFENSE PLAYS**

Career-1,150, Scott Milanovich, 1992-95 Season-588, John Kaleo, 1992

- Sr.–588, John Kaleo, 1992
- Jr.-418, Dan Henning, 1986 So.-522, Scott Milanovich, 1993
- Fr.-258, Calvin McCall, 1999

### **PASSING COMPLETION PCT.**

- Career (min. 200 att.)-.662, Scott Milanovich (650 of 982), 1992-95
- Season (min. 125 att.)-.688, Scott Milanovich (229 of 333), 1994
  - Sr.-. 665, Scott Milanovich (125 of 188), 1995
  - Jr.-.688, Scott Milanovich (229 of 333), 1994
  - So.-.647, Scott Milanovich (279 of 431), 1993
  - Fr.-. 520, Calvin McCall (93 of 179), 1999

Game (min. 10 att.)-.909, Bob Avellini (10 of 11) vs. Duke, 1974

### PASSING EFFICIENCY RATING POINTS

Career (min. 200 att.)-142.03, Scott McBrien, 2002-03 Season (min. 125 att.)-147.43, Frank Reich, 1984

- Sr.-147.43, Frank Reich, 1984
- Jr.-143.57, Scott Milanovich, 1994
- So.-144.48, Scott Milanovich, 1993
- Fr.-117.10, Calvin McCall, 1999

### **PASSING TOUCHDOWNS**

Career-49, Scott Milanovich, 1992-95 Season-26, Scott Milanovich, 1993 Sr.-19, Scott McBrien, 2003 Jr.-20, Scott Milanovich, 1994 So.-26, Scott Milanovich, 1993

Fr.–5, Calvin McCall, 1999
 Game–5, Scott Milanovich vs. NC State, 1994; Scott Milanovich vs. Wake Forest, 1993; Scott Milanovich vs. W. Virginia, 1993; Scott Milanovich vs. No. Carolina, 1993; John Kaleo vs. Clemson, 1992

### **400-YARD PASSING GAMES**

Career–5, Scott Milanovich, 1992-95 Season–5, Scott Milanovich, 1993 Consecutive–3, Scott Milanovich, 1993

### **300-YARD PASSING GAMES**

Career–10, Scott Milanovich, 1992-95 Season–5, Scott Milanovich, 1993 Consecutive–3, Scott Milanovich, 1993

### **PASSING INTERCEPTIONS**

Career–35, Scott Milanovich, 1992-95; Dick Shiner, 1961-63 Season–22, John Kaleo, 1992

LONGEST TOUCHDOWN PASS 92, Stan Lavine to Ed Bolton vs. So. Carolina, 1949

### LONGEST NON-SCORING PASS

76, Scott Milanovich to Jermaine Lewis vs. W. Virginia, 1993

### TOTAL OFFENSE YARDS

Career-7,111, Scott Milanovich, 1992-95 Season-3,472, John Kaleo, 1992 Sr.-3,472, John Kaleo, 1992

- Jr.-2,781, Scott McBrien, 2002 So.-3,437, Scott Milanovich, 1993
- Fr.-1,520, Calvin McCall, 1999

### TOUCHDOWNS RESPONSIBLE FOR

Career–53, Scott Milanovich, 1992-95 Season–29, Scott Milanovich, 1993

- Sr.-22, John Kaleo, 1992
- Jr.-22. Scott McBrien, 2002
- So.-29, Scott Milanovich, 1993
- Fr.-9, Rick Badanjek, 1982

### RECEIVING

### PASS RECEPTIONS

- Career-193, Jermaine Lewis, 1992-95 Season-77, Geroy Simon, 1994 Sr.-75, Marcus Badgett, 1992 Jr.-69, Russ Weaver, 1993 So.-77, Geroy Simon, 1994 Fr.-58, Frank Wycheck, 1990
- Game-16, Geroy Simon vs. Florida St., 1995

### **RECEIVING YARDAGE**

AND FOOTBAL

Career-2,932, Jermaine Lewis, 1992-95 Season-1,240, Marcus Badgett, 1992 Sr.-1,240, Marcus Badgett, 1992 Jr.-692, Jermaine Lewis, 1994 So.-957, Jermaine Lewis, 1993 Fr.-509, Frank Wycheck, 1990

Game-251, Marcus Badgett vs. Pittsburgh, 1992

### **RECEIVING YARDS PER CATCH**

Career (min. 35 rec.)-19.15, Billy Van Heusen, 1965-67 Season (min. 20 rec.)-21.44, Billy Van Heusen, 1966

- Sr.-18.53, Lloyd Colteryahn, 1952
- Jr.-21.44, Billy Van Heusen, 1966
- So.-19.17, Azizuddin Abdur-Ra'oof, 1985
- Fr.-17.52, Azizuddin Abdur-Ra'oof, 1984

### **RECEIVING TOUCHDOWNS**

Career-21, Jermaine Lewis, 1992-95

- Season-9, Jermaine Lewis, 1994; Marcus Badgett, 1992
  - Sr.-9, Marcus Badgett, 1992
  - Jr.-9, Jermaine Lewis, 1994 So.-8, Dan Bungori, 1971
  - Fr.-5, Sean Sullivan, 1983
- Game–3, Jermaine Lewis vs. W. Virginia, 1993; James Milling vs. No. Carolina, 1986; Guilian Gary vs. Georgia Tech, 2000; Vernon Davis vs. Duke, 2004

### **200-YARD RECEIVING GAMES**

Career–2, Jermaine Lewis, 1992-95; Marcus Badgett, 1990-92 Season–2, Marcus Badgett, 1992 Consecutive–2, Marcus Badgett, 1992

### **100-YARD RECEIVING GAMES**

Career-15, Jermaine Lewis, 1992-95 Season-5, Marcus Badgett, 1992 Consecutive-4, Jermaine Lewis, 1994

### LONGEST TOUCHDOWN RECEPTION

92, Ed Bolton from Stan Lavine vs. So. Carolina, 1949

### LONGEST NON-SCORING PASS

76, Jermaine Lewis from Scott Milanovich vs. West Virginia, 1993



Scott Milanovich holds or shares 31 Maryland passing records, including career marks for attempts, completions, yards and completion percentage.



Jermaine Lewis holds the Maryland career marks for receptions, receiving yards, receiving touchdowns, 200-yard receiving games and 100-yard receiving games.

## SCORING

### MOST POINTS SCORED

Career-393, Nick Novak, 2001-04 Season-125, Nick Novak, 2002 Sr.-96, Ed Vereb, 1955; Lu Gambino, 1947 Jr.-110, Nick Novak, 2003 So.-125, Nick Novak, 2002

Fr.-89, Nick Novak, 2001

### MOST TOUCHDOWNS

Career-46, Rick Badanjek, 1982-85 Season-17, LaMont Jordan, 1999 Sr.-16, Ed Vereb, 1955; Lu Gambino, 1947 Jr.-17, LaMont Jordan, 1999 So.-12, Bruce Perry, 2001 Fr.-9, Rick Badanjek, 1982

### **MOST TWO-POINT** CONVERSIONS

Career-5, Rick Badaniek, 1982-85 Season-3, Rick Badanjek, 1984

### MOST POINTS KICKING

Career-393, Nick Novak, 2001-04 Season-125, Nick Novak, 2002 Sr.-88, Jess Atkinson, 1984 Jr.-110, Nick Novak, 2003 So.-125, Nick Novak, 2002 Fr.-89, Nick Novak, 2001

### **MOST PATS**

Career-153, Nick Novak, 2001-04 Season-53, Nick Novak, 2002 Sr.-37, Jess Atkinson, 1984

- Jr.-38, Nick Novak, 2003
- So.-53, Nick Novak, 2002 Fr.-41, Nick Novak, 2001

Consecutive (Career)-93, Jess Atkinson, 1981-84 Consecutive (Season)-43, Nick Novak, 2002

### **BEST PAT PERCENTAGE**

Career-1.000, Dan Plocki (92 of 92), 1985-88; Dan DeArmas (62 of 62), 1989-92

#### Season-1.000, Jess Atkinson (39 of 39), 1982; Dan Plocki (29 of 29), 1986; Jess Atkinson (28 of 28), 1983; Dan Plocki (27 of 27), 1988; Dan DeArmas (24 of 24), 1989; Dan DeArmas (23 of 23), 1990; Dan Plocki (20 of 20), 1985; John Hannigan (17 of 17), 1961, Dan Plocki (16 of 16), 1987, Dan DeArmas (15 of 15), 1991; Bernardo Bramson (15 of 15), 1965; Ramon Paredes (13 of 13), 1985 Sr.-1.000, Dan Plocki (27 of 27), 1988 Jr.-1.000, Jess Atkinson (28 of 28), 1983 So.-1.000, Jess Atkinson (39 of 39), 1982 Fr.-1.000, Dan Plocki (20 of 20), 1985

### **MOST FIELD GOALS MADE**

Career-80, Nick Novak, 2001-04 Season-24, Nick Novak, 2002 & 2003 Sr.-17, Dan Plocki, 1988; Jess Atkinson, 1984 Jr.-24, Nick Novak, 2003 So.-24, Nick Novak, 2002 Fr.-16, Nick Novak, 2001 Game-5, Dale Castro vs. Mississippi St., 1979 Consecutive-16, Dale Castro, 1979

### FIELD GOALS ATTEMPTED

Career-107, Nick Novak, 2001-04 Season-28, Nick Novak, 2002 Sr.-26, Ed Loncar, 1978 Jr.-32, Nick Novak, 2003 So.-28, Nick Novak, 2002 Fr.-25, Nick Novak, 2001 Game-5, Dan Plocki vs. W. Virginia, 1985; Dale Castro vs. Mississippi St., 1979; Nick Novak vs. Duke, 2003

### **FIELD GOAL PERCENTAGE**

Career (min. 20 att.)-.778, Joe O'Donnell (28 of 36), 1994-96 Season (min. 12 att.)-.857, Nick Novak (24 of 28), 2002 Sr.-.850, Jess Atkinson (17 of 20), 1984 Jr.-. 809, Dale Castro (17 of 21), 1979 So.-.857, Nick Novak (24 of 28), 2002

Fr.-.846, Dan Plocki (11 of 13), 1985 Game-1.000, Dale Castro (5 of 5) vs. Miss. St., 1979

### LONGEST FIELD GOAL

54, Steve Mike-Mayer vs. Villanova, 1973 54, Nick Novak vs. Duke, 2003


### PUNTING

### **TOTAL PUNTS**

Career-268, Dan DeArmas, 1988-91 Season-90, Dan DeArmas, 1991 Game-12, Steve Adams vs. Florida, 1981

### PUNTING YARDS

Career-10,627, Dan DeArmas, 1988-91 Season-3,615, Dan DeArmas, 1991



Brooks Barnard

### **PUNTING AVERAGE**

Career-43.7, Brooks Barnard, 1999-2002 Season-44.7, Brooks Barnard, 2000 Sr.-43.1, Brooks Barnard, 2002 Jr.-44.5, Brooks Barnard, 2001 So.-44.7, Brooks Barnard, 2000 Fr.-42.3, Adam Podlesh, 2003 Game-53.8, Brooks Barnard vs. Temple, 2000 (6 punts)

### LONGEST PUNT

88, John Fntsch vs. Miami, 1956

### PUNT RETURNS

### **PUNT RETURNS**

Career-121, Steve Suter, 2001-04 Season-56, Steve Suter, 2002 Sr.-35, Larry Marshall, 1971 Jr.-40, Bob Smith, 1973 So.-56, Steve Suter, 2002

Fr.-16, Mike Lewis, 1979 Game-8, Larry Marshall vs. Villanova, 1971;

Steve Suter vs. West Virginia, 2002

### **PUNT RETURN YARDS**

Career-1,271, Steve Suter, 2001-04 Season-771, Steve Suter, 2002 Sr.-375, Larry Marshall, 1971 Jr.-420, Bob Smith, 1973 So.-771, Steve Suter, 2002 Fr.-136, Orlando Strozier, 1993 Game-146, Bob Shemonski vs. NC State, 1950

### **YARDS PER PUNT RETURN**

Career (min. 20 returns)-15.23, Joe Petruzzo, 1950-51 Season (min. 12 returns)-21.23, Joe Petruzzo, 1950 Sr.-15.31, Ronnie Waller, 1954 Jr.-14.57, Bob Shemonski, 1950

So.-21.23, Joe Petruzzo, 1950 Fr.-10.46, Orlando Strozier, 1993

### **PUNT RETURNS FOR** TOUCHDOWN

Career-6, Steve Suter, 2001-present Season-4, Steve Suter, 2002 (Tied NCAA Record)

### KICKOFF RETURNS

### **KICKOFF RETURNS**

Career-72, Keeta Covington, 1983-86 Season-34, Bren Lowery, 1988

- Sr.-23, Chad Scott, 1996 Jr.-34, Bren Lowery, 1988
- So.-25, Keeta Covington, 1984 Fr.-17, Rich Parson, 2001

### **KICKOFF RETURN YARDS**

Career-1,520, Keeta Covington, 1983-86 Season-702, Bren Lowery, 1988 Sr.-587, Larry Marshall, 1971 Jr.-702, Bren Lowery, 1988 So.-546, Steve Suter, 2002 Fr.-375, Rich Parson, 2001 Game-182, Allen Williams vs. Penn State, 1993

### **YARDS PER KICKOFF RETURN**

Career (min. 20 returns)-26.24, Tom Brown, 1960-62 Season (min. 12 returns)-31.00, John Schultz, 1975

- Sr.-31.00, John Schultz, 1975
- Jr.-24.38, Darryl Hill, 1963
- So.-24.82, Steve Suter, 2002
- Fr.-22.07, Tommy Neal, 1983

### **KICKOFF RETURNS FOR** TOUCHDOWN

Career-2, Lewis Sanders, 1996-99; Richard Jennings, 1972-75; Tom Brown, 1960-62; Dennis Condie, 1959-61 Season-2, Richard Jennings, 1975; Dennis Condie, 1960

### LONGEST KICKOFF RETURN FOR TD

100, Kenny Ambrusko vs. Navy, 1964; Dick Novak/Dennis Condie vs. Virginia, 1960 (Novak returned to the 9-yard line, ther lateraled to Condie who returned 91 yds. for TD)

### LONGEST NON-SCORING KICKOFF RET.

97, Sammy Johnson vs. Vanderbilt, 1980

## TACKLES/SACKS

### **TACKLES** (SINCE 1969)

Career-481, Eric Wilson, 1981-84 Season-188, Neal Olkewicz, 1978 Sr.-188, Neal Olkewicz, 1978 Jr.-178, Eric Wilson, 1983 So.-137, Ratcliff Thomas, 1994 Fr.-136, Mike Corvino, 1979

### TACKLES FOR LOSS (SINCE 1974)

Career-62, E.J. Henderson, 1999-2002

### Season-28, E.J. Henderson, 1999 Sr.-24, Randy White, 1974 Jr.-28, E.J. Henderson, 1999

So.-17, Aaron Thompson, 1999 Fr.-8, Mike Corvino, 1979

### TACKLES FOR LOSS YARDAGE (SINCE 1974)

Career-206, Mike Corvino, 1979-1982 Season-122, Randy White, 1974 Sr.-122, Randy White, 1974

Jr.-101, Marlin Van Horn, 1978 So.-75, Eric Ogbogu, 1995 Fr.-76, Mike Whaley, 2000

### SACKS (SINCE 1969)

Career-24, Mike Corvino, 1979-82 Season-13, Mark Duda, 1982; Bruce Palmer, 1978 Sr.-13, Mark Duda, 1982; Bruce Palmer, 1978

- Jr.-12, Bruce Mesner, 1985
- So.-8.5, Shawne Merriman, 2003
- Fr.-11.0, Glenn Page, 1987

### INTERCEPTIONS

### INTERCEPTIONS

FOOTBALL

AND

Career-17, Tom Brown, 1960-62 Season-10, Bob Sullivan, 1965 Sr.-10, Bob Sullivan, 1965 Jr.-8, Tom Brown, 1961 So.-7, Bob Smith, 1972 Fr.--6, Joe Horning, 1951

Game-4, Lendell Jones vs. Duke, 1982

### **INTERCEPTION RETURN YARDS**

Career-275, Tom Brown, 1960-62 Season-147, Joe Horning, 1951

### Sr.-133, Cliff Crosby, 1998

Jr.-112, Bill McFadden, 1981

So.-140, Frank Tamburello, 1954

Fr.-147, Joe Horning, 1951

Game-111, Dick Lewis vs. NC State, 1956

### **INTERCEPTION RETURNS FOR** TOUCHDOWN

Career-2, Bob Haley, 1966-68; Ernie Arizzi, 1961-63; Curome Cox, 2000-03; Domonique Foxworth, 2001-pres. Season-2, Bob Haley, 1968; Curome Cox, 2000-2002

### LONGEST INTERCEPTION **RETURN FOR TD**

100, Tom Brown vs. Virginia, 1962; Dick Lewis vs. NC State, 1956; Joe Horning vs. Missouri, 1951

### LONGEST NON-SCORING **INTERCEPTION RETURN**

89, Kevin Benson vs. Virginia, 1973

195 - UNIVERSITY OF MARYLAND
196 - DISTINGUISHED ALUMNI
197 - PRESIDENT C.D. MOTE JR.
198 - DEBORAH A. YOW DIRECTOR OF ATHLETICS
200 - ACADEMIC SUPPORT & CAREER DEVELOPMENT
202 - STRENGTH & CONDITIONING
203 - SPORTS MEDICINE
204 - ATHLETIC DEVELOPMENT
205 - TERRAPIN SPORTS RADIO
206 - MEDIA INFORMATION
208 - COVERING THE TERPS

ADMINI

Ð

# STRIVE FOR CLARITY, BUT ACCEPT AND UNDERSTAND AMBIGUITY.

That phrase captures one way in which an educated person approaches the world and its challenges. Students who graduate from the University of Maryland have been exposed to the tools that allow them to put that perspective to work. Imparting such a perspective may be an ambitious project for undergraduate education, but to aim for anything less would be unworthy of a great university's goals for its students. Thirteen years ago, Promises to Keep, a plan for undergraduate education at Maryland, articulated those goals so eloquently we repeat them here.

Undergraduate education at Maryland "aims to provide students with a sense of identity and purpose," a concern for others, a sense of responsibility for the quality of life around them, a continuing eagerness for knowledge and understanding, and a foundation for a lifetime of personal enrichment."

As we learn with and from one another, we try to "develop human values," "celebrate tolerance and fairness," "contribute to the social conscience," "monitor and assess private and collective assumptions," and "recognize the glory, tragedy and humor of the human condition." Your years at the University of Maryland can provide you with all the tools you need to accomplish these goals. Students here are "educated to be able to read with perception and pleasure, write and speak with clarity and verve, handle numbers and computation proficiently, reason mathematically, generate clear questions and find probable arguments, reach substantiated conclusions and accept ambiguity."

### AND WE ALSO HOPE YOU ENJOY THE JOURNEY.

# 2006 MARYLAND FOOTBALL

# UNIVERSITY OF MARYLAND

### The Campus

By virtually every measure of quality, the University of Maryland has gained national recognition as one of the fastest-rising comprehensive research institutions in the country. The momentum of recent years has poised the university to move it into the top ranks of higher education and take leadership in shaping the research university of the 21st century.

The university has enjoyed a decade of momentum in all of the areas that affect quality. The average high school GPA of entering students has zoomed from 3.01 to nearly 3.90, and the average SATs are now more than 1270. The student body is a model of diversity, with minorities making up more than 33 percent of all students, and at least one graduate and undergraduate student from every state in the nation.

The university has 79 graduate and undergraduate programs ranked in the Top 25 by U.S. News and World Report, up from just one program in 1991.

Sponsored research and outreach has nearly tripled in the same 10-year period, exceeding \$350 million last year. Private giving also has increased, and the university last year concluded its first campaign by topping its \$350 million goal by more than \$100 million. Alumni Association membership has been growing at an average rate of 10 percent a year since 1992.

One of the largest research universities in the United States, Fall 2005 enrollment was 25,442 undergraduate and 9,927 graduate students. There are 94 undergraduate programs, 89 master's programs, 70 doctoral programs and one first professional degree program. More than 100 centers and institutes are engaged in research and outreach.

Faculty at the University of Maryland, in all fields of knowledge, are engaged at the highest levels of national and international concern. The university's location near the center of federal policy-making and international political and economic activity enables it to play an active role in research and analysis of public policy.

Maryland is one of 30 public universities in the prestigious 63-member Association of American Universities and the only public institution in the Maryland-D.C. area with membership in the nation's most distinguished honor society, Phi Beta Kappa.

### **Did You Know?**

In 1991, Maryland had one program listed among Top 25 entrants in the U.S. News & World Report Rankings. Maryland now has 79 programs ranked among the nation's elite, and the university is ranked 18th nationally among public universities.



A report card published in Technology Review rated the top U.S. universities in their quest for intellectual property, commercial partners and profits. Johns Hopkins University and the University of Maryland (28th) were the Mid-Atlantic (Delaware, Maryland, Virginia, District of Columbia) schools to make the "campus patenting" top 50 list.



Black Issues In Higher Education ranked the university fourth nationally in bachelor's degrees eamed by African-American students at traditionally white schools. Maryland ranks first in African-American undergraduate degrees in social sciences and history.



The Wall Street Journal ranked the Robert H. Smith School of Business No. 15 a mong the world's business schools. Maryland is the top-ranked school in the Mid-Atlantic region (Delaware, Maryland, District of Columbia, Virginia). The Financial Times of London ranked the Robert H. Smith School of Business No. 3 in value for money, No. 6 overall among U.S. public business schools and No. 12 in placement rate.



In the undergraduate program rankings released by U.S. News & World Report both the A. James Clark School of Engineenng (No. 22) and the Robert H. Smith School of Business (No. 22) were ranked among the top 25.

### Libraries

Seven libraries make up the University of Maryland library system: McKeldin (main) Library, Architecture Library, Art Library, Engineering and Physical Sciences Library, Hornbake Library, Performing Arts Library and White Memorial (Chemistry) Library.

These libraries constitute the largest university research library institution in the Washington metropolitan area, providing vital resources to researchers, visiting scholars, and businesses throughout the region. The libraries' holdings include more than 2.5 million volumes, 24,000 subscriptions to periodicals and nearly 5 million items available in microfilm format.

### Research

Opportunities for conducting research abound at the University of Maryland, College Park, and in the surrounding area, both for faculty to advance their own expertise and bring their insights into the classroom, and for students to begin their exploration of their unique interests with practical experience. On campus, special facilities and a number of organized research centers, bureaus and institutes promote the acquisition and analysis of new knowledge in the arts, sciences and applied fields.

The university's enviable location — just nine miles from downtown Washington, D.C., and approximately 30 miles from both Baltimore and Annapolis — enhances the research of its faculty and students by providing access to some of the finest libraries and research centers in the country.

### Service

Programs of public service are central to the overall mission of the university. The philosophy is reflected in the wide array of programs and initiatives that benefit the state's business, agriculture and education communities.

With more than 90 high-technology firms in the three-county area of Montgomery, Prince George's and Frederick counties, the university has found abundant opportunity to extend its business and technology outreach programs to the region. Many of these programs are part of the Engineering Research Center, which operates the Technology Advancement Program and the Maryland Industrial Partnerships, programs designed to provide Maryland entrepreneurs and small businesses with research facilities, technical assistance, administrative support and access to technology that will advance their economic base.

The Institute for Systems Research has formed partnerships with major corporations, including Lockheed Martin, Westinghouse, BF Goodrich, Hughes Aircraft and Dupont to apply advanced systems research to solving industry problems in the fields of communications, manufacturing, controls and robotics.

The university opened the Clarice Smith Performing Arts Center in 2001, with its six state-of-the art performance halls, which has quickly become a center of cultural programming in the Washington metropolitan area. The university also boasts four art galleries and a broad range of public art throughout the beautiful campus. Additionally intercollegiate, club and intramural sports provide students of all levels an opportunity to participate as spectators or athletes.



# **DISTINGUISHED ALUMN**

Joseph Gildenhorn, '51, Bus. Administration

Dave Goldfarb, '79, Accounting

CAO, Lehman Brothers

Aerospace Engineering

Chief Administrator, NASA

Board of Directors, H&R

Herbert Hauptmann, '55, Math

Nobel Prize winner, physics

Jane Henson, '55, Art Education

Jim Henson, '60, Home Economics

CAO, Thrifty & Dollar Rental Cars

Congressman, Maryland's 5th district

Steny Hoyer, '63, Political Science

Harry Hughes, '49, Bus. Admin.

Former governor of Maryland

NFL Hall of Fame inductee, '91

Jeong Kim, '91, Ph.D. Engineering

Jeffrey Kluger, '76, Gov./Politics

Chris Kubasik, '83, Accounting

Tim Kurkjian, '78, Journalism

John Lauer, '63, Chemical Eng.

George Laurer, '51, Electrical Eng.

Inventor, Universal Price Code

Samuel LeFrak, '40, Bus. Admin.

Barbara Lucas, '67, Gov./Politics

Former govemor of Maryland

William Mayer, '66, Bus. Admin.

Chair, Exec. Comm., Park Ave.

Mark McEwen, '76, Radio/TV/Film

CEO, Homeland Security Corp

Tom McMillen, '74, Chemistry

Mike Miller, '64, Economics

President, Maryland Senate

Paul Mullan, '68, Marketing; '70, MBA

Anchor, WKMG News 6 Orlando

Marvin Mandel, '39, Arts/Law

Equity Partners

Liz Lerman, '70, Dance

Chairman, The LeFrak Organization

MacArthur Award Winner; Dance Co. Owner

Senior Vice President, Black & Decker

E-VP & CFO, Lockheed Martin

Reporter, ESPN & ESPN Magazine

Non-Executive Chairman, Diebold, Inc.

Stan Jones, '56, Education

President, Bell Labs

Author, Apollo 13

Block and Ashland Oil

Creator, The Muppets

Creator, The Muppets

Donald Himelfarb, '67, History

Michael Griffin, '77, Ph.D.

Roger Hale, '65, History

Partner, The JBG Companies; retired US Ambassador

William Apollony, '69, Sociology Senior Vice President, M&T Bank Sade Baderinwa, '93, Agriculture Co Anchor, ABC 7 New York

Zvi Barzilay, '73, Architecture President, Toll Brothers Builders

Robert Basham '70, Bus. Admin. Co-founder, Outback Steakhouse

Gail Berman, '78, Theatre President, Fox Entertainment

Bonnie Bernstein, '92, Journalism President, Velvet Hammer Media

Carl Bernstein, '65, Arts & Sciences Author, Watergate reporter

Eric Billings, '77, Finance & Economics CEO, Friedman, Billings, Ramsey Group Tim Brant, '73, Journalism

Sportscaster, ABC and Jefferson-Pilot Hal Brierley, '65, Chemical Engineering

Developer of frequent flyer programs Sergey Brin, '93, Mathematics Co-founder, Google, Inc. search engine

Kenneth Brody, '64, Electrical Eng. Former chairman, U.S. Export-Import Bank

John Brophy, '71, History Exec. Vice President, ACS Solutions Vicky Bullett, '90, General Studies WNBA & U.S. Olympian Dennis Cardoza, '82, Gov./Politics Congressman, California 18th District

Al Carey '78, Government President, PepsiCo Sales Connie Chung, '69, Journalism Emmy-winning Correspondent

Mark Ciardi, '83, Marketing Producer, "The Rookie" & "Miracle" A. James Clark '50, Civil Eng. President, Clark Enterprises

Fran Contino, '68, Accounting Executive Vice President & CFO, McCormick & Co.

Bob Corliss, '76, Gov./Politics President, Athlete's Foot

Larry David, '69, Bus. Admin. Executive producer, Seinfeld Raymond Davis, '37, Chemistry Nobel Prize Winner, Physics Dominique Dawes, '02, Speech

U.S. Olympian Len Elmore, '78, English Senior Counsel, LeBouef, Lamb, Greene & McRae, LLP; ESPN Commentator

Gordon England, '61, Electrical Engineering

Deputy Defense Sectretary Boomer Esiason, '84, Undergraduate Studies

Sportscaster, former NFL player Raul Fernandez, '90, Economics Chairman, ObjectVideo Carly Fiorina, '80, M.B.A. Pioneering Woman CEO Robert Fischell, '53, M.S. Physics Chairman, Fischell Biomedical, LLC Jon Franklin, '70, Journalism

AND FOOTBAL

Two-time Pulitzer Prize winner Ralph Friedgen, '70, P.E. Head coach, University of Maryland football

Fred Funk, '80, Criminology Progolfer

Tom Gallagher, '70, Marketing Chairman, President & CEO, Genuine Parts Co.



ari Bernste

Connie Chung



Dominique Dawes

Strategic Partner, Charterhouse Group International Renaldo Nehemiah, '81, Radio/TV/Film U.S. Track & Field Hall of Fame inductee, 1997 Paul Norris, '71, M.B.A. Non-Executive Chairman, W. R. Grace Tom Norris, '67, Sociology Congressional Medal of Honor Winner Jay Nussbaum, '66, Journalism Head of Global Sales, Citigroup Preston Padden, '70, Economics Executive Vice President, Disney George Pelecanos, '80, Radio, TV, Film

Novelist Robert Pincus, '68, Bus. Admin. Chairman. Milestone Advisors



Michael Griffin

Kevin Plank, '97, Business Admin. Founder & CEO, Under Armour Jesus Rangel, '78, Journalism Vice President, sales department, Anheuser-Busch Robert Ratliff, '58, Industrial Education Chairman, Massey-Ferguson tractors Judith Resnick, '77, Electrical Engineering

Second woman in space; died in '86 Challenger explosion Paul Richards, '91, M.S. Electrical Eng. NASA Astronaut Jimmy Roberts, '79, Radio/TV/Film Reporter, NBC Mark Rosenker, '69, Radio/TV Chairman, National Transportation Safety Board

Harvey Sanders, '72, Journalism Founder, Nautica Enterprises Ben Scotti, '59, Arts & Sciences Original syndicator, Baywatch series Tony Scotti, '61, Arts & Sciences Original syndicator, Baywatch series David Simon, '83, Undergraduate Studies Created TV series Homicide Harry Smith, '49, Electrical Eng. Inventor, pulse doppler radar Robert H. Smith, '50, Accounting Developer of Crystal City complex Ed Snider, '55, Accounting Chairman, Philadelphia Flyers Michele Snyder, '86, Architecture Minority Owner, Washington Redskins Deborah Spero, '70, English Commissioner, U.S. Customs & Border Protection Bert Sugar, '57, Bus. Admin. Boxing historian Mark Turner, '78, Urban Studies President, Steak Escape restaurant chain Joe Tydings, '51, Arts-Law Attorney Leo Van Munching, '50, Marketing/Bus. Admin. Headed one of America's top import companies Scott Van Pelt, '88, Radio, TV, Film ESPN Anchor Jim Walton, '81, Radio/TV/Film President, News Group, CNN Michael Ward, '72, Marketing Chairman & CEO, CSX Pam Ward, '84, Radio/TV/Film Co-anchor, ESPN and ESPN2 Randy White, '74, P.E. NFL Hall of Fame inductee, '94

Dianne Wiest, '69, Arts & Sciences Two-time Academy Award winner Gary Williams, '68, Marketing Head coach, University of Maryland men's basketball Morgan Wootten, '56, Phys Ed. U.S. Basketball Hall of Fame Dennis Wraase, '66, Accounting Chairman, President & CEO, PEPCO Holdings

Kevin Plank

Bert Sugai

Scott Van Pel



Mark McEwen

# PRESIDENT C.D. MOTE JR.



Terry

In September 1998, C. D. (Dan) Mote, Jr. began his tenure as President of the University of Maryland and Glenn L. Martin Institute Professor of Engineering. He was recruited to lead the University of Maryland to national eminence under a mandate by the state. Since assuming the presidency, he has encouraged an environment of excellence across the University and given new impetus to the momentum generated by a talented faculty and student body. Under his leadership, academic programs have flourished. In 2005, the University was ranked 18th among public research universities, up from 30th in 1998. President Mote has emphasized broad access to the university's model, enriched undergraduate curriculum programs and launched the Baltimore Incentive Awards Program to recruit and provide full support to high school students of outstanding potential who have overcome extraordinary adversity during their lives.

He has spurred the university to lead the state in the development of its high-tech economy, especially in the information and communication, bioscience and biotechnology, and nano-technology sectors. President Mote has greatly expanded the university's partnerships with corporate and federal laboratories and successfully negotiated to bring to the College Park area the first Science Research Park sponsored by the People's Republic of China. Under his leadership, the University has established a research park, The University of Maryland Enterprise Campus, M-Square, located on a 115-acre site adjacent to the University of Maryland/College Park Metro with 3 million square feet of development potential. Among its first tenants are the Center for Advanced Study of Language, a joint venture of the University and Department of Defense, and the National Oceanic and Atmospheric Administration's new World Weather and Climate Prediction Center.

During President Mote's second year in office, the University began the largest building boom in its history, with more than \$100 million in new projects breaking ground that year. New facilities address every aspect of university life, from the arts to recreation to classrooms and laboratories, and, in creative partnership with the private sector, new residential facilities. Highlights of the construction activity include the stunning Clarice Smith Performing Arts Center; the Comcast Center, a state of the art sports complex; a high tech research greenhouse; and new classrooms for chemistry, computer science, business and engineering. President Mote also led the development of a new Facilities Master Plan for development in the next 20 years, which is noted for its emphasis on environmental stewardship.

Dr. Mote is a leader in the national dialogue on higher education and his analyses of shifting funding models have been featured in local and national media. He has testified on major educational issues before Congress, representing the University and higher education associations on the problem of visa barriers for international students and scholars and on deemed export control issues. He has been asked to serve on a high level National Academies Committee appointed at the request of the Senate Energy Subcommittee of the Senate Energy and Natural Resources Committee to identify challenges to United States leadership in key areas of science and technology and to be a member of the Leadership Council of the National Innovation Initiative, an activity of the Council on Competitiveness. He has served as vice chair of the Department of Defense Basic Research Committee, and is a member of the Council of the National Academy of Engineering. In 2004-2005, he served as President of the Atlantic Coast Conference. In its last ranking in 2002, "Washington Business Forward" magazine counted him among the top 20 most influential leaders in the region.

Prior to assuming the Presidency at Maryland, Dr. Mote served on the University of California, Berkeley faculty for 31 years. From 1991 to 1998, he was Vice Chancellor at Berkeley, held an endowed chair in Mechanical Systems and was President of the UC Berkeley Foundation. He led a comprehensive capital campaign for Berkeley that raised \$1.4 B. He earlier served as chair of Berkeley's Department of Mechanical Engineering and led the department to its number one ranking in the National Research Council review of graduate program effectiveness.

Dr. Mote's research lies in dynamic systems and biomechanics. Internationally recognized for his research on the dynamics of gyroscopic systems and the biomechanics of snow skiing, he has produced more than 300 publications, holds patents in the U.S., Norway, Finland and Sweden, and has mentored 56 Ph.D. students. He received the B.S., M.S. and Ph.D. in mechanical engineering from the University of California, Berkeley. President Mote has received numerous awards and honors, including the Humboldt Prize awarded by the Federal Republic of Germany. He is a recipient of the Berkeley Citation, an award from the University of California-Berkeley similar to the honorary doctorate, and was named Distinguished Engineering Alumnus. He has received two honorary doctorates. He is a member of the U.S. National Academy of Engineering and serves on its Council, and is a member of the American Academy of Arts and Sciences. He was elected to Honorary Membership in the ASME International, its most distinguished recognition, and is a Fellow of the International Academy of Wood Science, the Acoustical Society of America, and the American Association for the

Advancement of Science. In Spring 2005, he was named recipient of the 2005 J. P. Den Hartog award by the ASME International Technical Committee on Vibration and Sound to honor his lifelong contribution to the teaching and/or practice of vibration engineering. In Fall 2005, he received the 2005 Founders Award from the National Academy of Engineering in recognition of his comprehensive body of work on the dynamics of moving flexible structures and for leadership in academia

He and his wife of over 40 years, Patricia Mote, have two married children, Melissa and Adam, and four grandchildren. Patsy Mote has continued her strong support of the arts and is spokesperson for the Clarice Smith Performing Arts Center and a member of Pnnce George's County Arts Commission.

### UNIVERSITY SYSTEM OF MARYLAND

William Kirwan	Chancellor
Irwin Goldstein	Vice Chancellor for Academic Affairs
Joseph A. Vivona	Vice Chancellor for
	Admin, And Finance

### UNIVERSITY ADMINISTRATION

C.D. Mote Jr.	President
William Destler	Vice President for Academic Affairs,
	Provost
Linda Clement	Vice President for Student Affairs
Jacques Gansler	Vice President for Research
Jeffrey Huskamp	Vice President and
	Chief Information Officer
John Porcari	Vice President for Administrative Affairs

Brodie Remington Vice President for University Relations

### BOARD OF REGENTS

David H. Nevins	Chairman
Robert L. Pevenstein	Vice Chairman
Robert L. Mitchell	Secretary
Orlan M. Johnson	Treasurer
Patricia S. Florestano	Assistant Treasurer
James T. Brady	
Thomas B. Finan. Jr.	
R. Michael Gill	
Alicia Coro Hoffman	
The Hon. Francis X. Kelly, Jr.	
Clifford M. Kendall	
Cheryl G. Krongrad	
The Hon. Marvin Mandel	
A. Dwight Pettit	
The Hon. Lewis R. Riley, ex officio	

2006 MARYLAND

# DEBORAH A. YOW DIRECTOR OF ATHLETICS · 13TH YEAR AT MARYLAND



0 1

Deborah A. Yow is in the 13th year of her outstanding tenure as director of athletics at the University of Maryland, a tenure that has seen unprecedented success and achievement in Maryland athletics. Each year has brought steady and continued improvement and accomplishment in Terrapin

athletics. In Yow's 12 years at Maryland, the Terrapins have won a remarkable 13 national championships and graduated student-athletes at an enviable rate as Maryland athletics has soared to sustained new heights among the nation's elite intercollegiate athletic programs.

The comprehensive success of Terrapin athletics under Debbie Yow's leadership is a clear and compelling testimony of her values of **excellence**, **teamwork** and **accountability**.

Likewise, her prior election to the presidency of the National Association of Collegiate Directors of Athletics is an indication of the wide respect with which she is regarded among its 6,100 members representing 1,600 colleges and universities in the U.S. and Canada.

She was honored recently by Street and Smith's Sports Business Journal as one of the 20 most influential people in intercollegiate athletics and she has received the Carl Maddox Sport Management Award presented by the United States Sports Academy for excellence in athletics administration.

Dr. Yow was selected to serve on the U.S. Department of Education's Commission on Opportunities in Athletics to review the status of Federal Title IX regulations. She recently served as the chair of the Atlantic Coast Conference Committee on Television. The committee is charged with overseeing the league's TV contracts and dealing with issues related to television. Yow led the committee during the successful renegotiation of comprehensive, multi-year ACC football and basketball contracts with ABC, ESPN, ESPN2 and syndication entities.

Additionally, she has represented intercollegiate athletics with presentations in a number of prominent settings such as the Harvard University School of Law conference on "Shaping the Future of Collegiate Athletics" and the Street and Smith's Sports Business Journal "National Forum on the Direction of Intercollegiate Athletics" in New York. She was also recently inducted into the State of Maryland Women's Hall of Fame and the North Carolina Sports Hall of Fame, joining fellow Terp Buck Williams as honorees.

Yow, who has served on the NCAA Management Council and the NCAA Division I Budget Committee, is a strong and steady voice on behalf of intercollegiate athletics in America.

IN DECEMBER OF 2004, DEBORAH A. YOW WAS NAMED ONE OF THE MOST INFLUENTIAL PEOPLE IN COLLEGE ATHLETICS BY STREET & SMITH'S SPORTS BUSINESS JOURNAL. Since taking over as AD at Maryland in 1994, she and her staff have:

- Transformed Terrapin athletics into a responsive, goaloriented organization with 27 sports and more than 700 student-athletes.
- Balanced all 12 of the department's annual budgets (none of the budgets were balanced in the 10 years prior to her arrival). The budget has now reached \$52 million annually and the multi-million dollar accumulated operating debt which her administration inherited has been eradicated.
- Greatly enhanced the academic support services provided for student-athletes, with an enviable exhausted eligibility graduation rate of approximately 85 percent for student athletes at Maryland.
- Led the Terrapins to a national all-sports ranking in the upper 7 percent of all NCAA Division I institutions.
- Significantly expanded marketing and fund-raising efforts on behalf of Terrapin athletics. As a result, private gifts to athletics have increased over 350 percent and corporate sponsorship revenues have increased by over 300 percent during her tenure at Maryland.
- Continued to dramatically improve venues and facilities for the department's 27 teams. The Comcast Center for men's and women's basketball and other sports that use the facility is a prime example of the dramatic upgrade of athletic facilities.
- · Implemented a strategic management model.
- Developed a comprehensive Internet strategy with management, marketing and fund-raising applications.



Yow congratulates one of the members of the Maryland Competitive Cheer team that won the 2006 NCA Division I National Championship.

- Significantly improved customer care in every area of Maryland athletics.
- The most recent achievements of Maryland athletics are exceptional:
- Maryland captured a remarkable four national championships during the 2005-06 academic season.
- In 2005-2006, the Terrapins achieved the highest student-athlete graduation rate in the history of Maryland athletics.
- Maryland was selected by U.S. News & World Report as one of the Top 20 athletic programs in the nation (for overall quality and competitive excellence).
- In 2005-06, Maryland Athletics won the inaugural PRISM Award as the most well-managed Division I collegiate athletics program in the nation.
- In men's basketball, the Terps won the Atlantic Coast Conference title over Duke in the championship game in 2004 and won the NCAA National Championship in 2002. Under Coach Gary Williams, the men's basketball team appeared in 11 consecutive NCAA Tournaments.
- Maryland was ranked as the sixth-finest athletic program in the nation by the Laboratory for the Study of Intercollegiate Athletics, based on comprehensive criteria such as graduation rates, financial efficiency, equity effectiveness and competitive excellence.
- Women's basketball won the 2006 NCAA National Championship under head coach Brenda Frese, completing an amazing turnaround that saw the program go from a 10-18 record to a National Championship in four seasons.
- In football, the Terps won the 2001 Atlantic Coast Conference championship and played in the 2002 Orange Bowl, followed that with an 11-win season and a 30-3 victory over the University of Tennessee in the Peach Bowl, again followed by a 10-win season and a 41-7 win over West Virginia in the Gator Bowl on New Year's Day 2004. Graduation rates in football are near 80 percent and the program was recently recognized by the American Football Coaches Association for its academic excellence under Coach Ralph Friedgen.
- Additionally, Maryland is one of only two universities in the nation to win National Championships in men's basketball, women's basketball and football. Stanford is the only other NCAA Division I institution to achieve that mark.
- Set an ACC single-game record for women's basketball attendance by drawing 17.243 to a regular-season game at Comcast Center.
- Hired Dave Cottle, the third-winningest active men's lacrosse coach in the U.S., who guided his team to the NCAA Final Four three times in the past four seasons.
- Field Hockey earned a National Championship in 2005-06 and has become a perennial participant in the Final Four in that sport.
- Women's Lacrosse has continued its winning ways with seven national championships from 1995-2001, with additional Final Four appearances.
- Men's Soccer has appeared in four consecutive Final Fours and won the NCAA National Championship in the 2005-06 season.



Dr. Yow with Boomer Esiason (left), Bonnie Bernstein (center) and Steve Francis (right)

- Football facilities have been significantly enhanced with team house, stadium and practice field upgrades. The Academic Center was the first improvement, as it took priority over all other initiatives.
- The Terrapins have moved into the new \$125 million Comcast Center, housing athletic department offices and seating for 18,000 fans for basketball and other events.
- In 2005-06, 13 Maryland teams competed in postseason play.
- The productivity, morale, and the competitive and academic achievement of Terrapin athletics are exceptional and continue to gain momentum.

Regarding the many achievements of Terrapin athletics over the past 12 years, Yow says, "We are pleased, but we are not satisfied... our vision is to be one of the Top 5 programs in the nation consistently... we see no reason to settle for less."

Yow is known for her goal-oriented and proactive management style. She consistently inspires and challenges those around her to "raise our sights and sharpen our tools... to work hard and work smart... to recognize that our only limitations are those that we place upon ourselves."

As a manager and a leader, she clearly models these principles. She is the only known current AD in NCAA Division I who has hired both the National Coach of the Year in football (while at Maryland) and the National Coach of the Year in men's basketball (while at Saint Louis University). In 2002, she brought to the University of Maryland Brenda Frese, who at that time was the National Coach of the Year in women's basketball. Four years later, Frese led the Terrapins to the NCAA National Championship at the Women's Final Four in Boston.

Dr. Yow is known as "a coach's AD," while also being highly organized and a strategic and proactive leader and administrator. Quite simply, Debbie Yow personifies the relational and management dynamics that are necessary to be an excellent administrator.

A successful former basketball coach at the University of Kentucky and University of Florida, she moved into athletics administration at the University of Florida and the University of North Carolina, Greensboro, followed by a successful tenure as AD at Saint Louis University from 1990 through 1994.

She has authored numerous articles and books on athletics management and human behavior, and is a respected leader in intercollegiate athletics in the United States.

Summing up the entire Maryland athletics program, our athletics director recently stated, "We have the finest student-athletes, coaches, support staff and administrative team in America. It is because of their courage, hard work and cooperative spirit that we now have a strong, viable athletic program. I am immensely proud of each of them. I am equally proud of our Terrapin fans who buy tickets, our Terrapin Club members who faithfully support the Maryland athletic program with their donations for scholarships, and the M Club members who serve and give liberally. We are also blessed with a terrific President, Dr. Dan Mote, who has fostered a mindset of excellence across our institution. He is a strong and balanced advocate for what he calls 'the three A's of the University -- Academics, the Arts and Athletics'. We have a great Terrapin family. That's the foundation for all of our success ... and the basis for our bright future. It's a great time to be a Terp."

# ACADEMIC SUPPORT & CAREER DEVELOPMENT

The University of Maryland is committed to providing the highest quality education to all of its students. The Department of Intercollegiate Athletics strives to provide studentathletes excellent opportunities to participate in an intercollegiate athletics program of the highest quality, with the result that their athletics participation becomes an integral and valued component of their total educational experience at the university.

### **CAREER NETWORKING NIGHT**

Because career development is an ongoing process, ASCDU provides a variety of programs for student-athletes throughout the year. Professional assistance with resumewriting, interviewing skills, graduate school search and job search is readily available to all student-athletes. During the spring

Terrapin student-athletes will find that the same hard work and discipline that has earned them success in athletics competition is also required in the classroom. Balancing the significant time demands and responsibilities required to be a successful studentathlete at the highest collegiate level is no small task. Therefore, as a result of their commitment to representing the university through athletics, Terrapin student-athletes are able to utilize support programs designed to meet their specific needs.

Led by associate athletics director Anton Goff, the mission of the Academic

Support and Career Development Unit (ASCDU) is to provide quality developmental programs and need-based services that will enhance academic progress, facilitate career development, and encourage the psychosocial growth of all UM student-athletes.

The Gossett Academic Support and Career Development Center for Terrapin student-athletes, named for long-time Terp supporters Barry and Mary Gossett, is located in the Comcast Center. It features a study center that includes 25 desktop computers, a tutoring center, a classroom, a CHAMPS/Life Skills resource room and individual offices for six professional academic counselors, a director of enrichment programs, an assistant program coordinator and two graduate assistants. In addition, a new academic wing was added to the Gossett football team house last Fall. It features offices for two counselors, a program assistant and the learning specialist; as well as a quiet study area, 29-desk computer lab, classroom, tutor rooms and classroom/lab for the individualized learning program.

Academic courses, programs and services offered by ASCDU include the following:

Student-athlete orientation

- Academic counseling
- · NCAA academic eligibility monitoring
- · Academic enrichment and career development presentations and workshops
- Accredited tutorial support
- · Individualized learning program
- · EDCP 108-K (College learning strategies and skills)
- EDCP 108-M (Math learning strategies and skills)
- UNIV 100 (First-year transitions to the university)

### **MARYLAND GAMEPLAN**

The Maryland Gameplan is intended to assist graduating Terrapin student-athletes as they begin the job search process. It is distributed to more than 500 corporations and businesses across the country, in addition to being featured on the M Club website. Prospective employers are introduced to our graduating student-athletes with resume information relative to academic, career and personal achievements. The Maryland Gameplan directory is produced annually in collaboration with the M Club.



semester ASCDU hosts the Career Networking Night, where studentathletes can learn about career interests and career planning. Unlike typical "job fairs," the purpose of this program is to allow student-athletes to explore multiple career opportunities by speaking directly to individuals in their chosen areas of interest. Employers at the Career Networking Night recognize the marketable qualities studentathletes have gained through athletic participation. Student-athletes leam about opportunities for internships and full-time jobs.

### STUDENT-ATHLETE ADVISORY COUNCIL

The Student-Athlete Advisory Council (S.A.A.C.) plays an important role in the Department of Intercollegiate Athletics. It consists of two representatives from each varsity sport and meets on a regular basis with representatives from the athletic administration. The S.A.A.C. mission is to enhance the total student-athlete experience by developing leadership skills, promoting student-athlete welfare and fostering a positive student-athlete image on the Maryland campus, local area and nationally.



### **CHAMPS/LIFE SKILLS PROGRAMS**

ASCDU houses the NCAA's (National Collegiate Athletic Association) Challenging Athletes' Minds for Personal Success (C.H.A.M.P.S.) Life Skills Program. The ASCDU staff, in collaboration with various other Department of Intercollegiate Athletics' units and campus resources, strives to provide a systematic personal development program designed to reach each student-athlete based on his or her individual needs. The focus of the program is on the individual academically, athletically and emotionally, and on the changing needs and skills of that individual in the years during college and after graduation. The menu of presentations, workshops and seminars is a comprehensive and balanced system of "life learning" programs promoted for use by each varsity sport team.



200 · UNIVERSITY OF MARYLAND

### Highlights of the CHAMPS/Life Skills Programs:

- Support efforts of every student-athlete toward intellectual development and graduation
- Use athletics as preparation for success in life
- Meet the changing needs of student-athletes
- Promote respect for diversity among student-athletes
- Enhance interpersonal relationships in the lives of student-athletes
- Assist student-athletes in building positive self-esteem
- Enable student-athletes to make meaningful contributions to their communities
- Promote ownership by the student-athletes of their academic, athletic, personal and social responsibilities
- Enhance partnerships between the NCAA, member institutions and their communities for the purpose of education
- Encourage the development of leadership skills

### CHAMPS/LIFE SKILLS PROGRAMS COMMITMENT STATEMENTS

Commitment to Academic Excellence

To support the academic progress of the student-athlete toward intellectual development and graduation.

#### Commitment to Athletic Excellence

To build philosophical foundations for the development of athletic programs that are broad-based, equitable and dedicated to the well-being of the student-athlete.

### **Commitment to Personal Development**

To support the development of a well-balanced lifestyle for student-athletes, encouraging emotional well-being, personal growth and decision-making skills.

### **Commitment to Career Development**

To encourage the student-athlete to develop and pursue career and life goals.

#### Commitment to Service

To engage student-athletes in service to his/her campus and surrounding communities.

### ACADEMIC SUPPORT FOR RETURNING ATHLETES PROGRAM

The Academic Support for Returning Athletes Program was created in 1986 to support the academic efforts of former varsity student-athletes at the University of Maryland, College Park. In 1989, ASRAP was assigned by the President's Office to the Academic Achievements Program and enrolled 40 students that year. As a member of the National Consortium for Academics and Sports (NCAS), the University of Maryland is committed to assisting its former athletes with degree completion. A key component of the program is community outreach. Each returning student completes a "workship" that allows the cost of tuition and fees to be exchanged for community services with youth. In 2002, ASRAP moved into the ASCDU.

### **UNDERGRADUATE PROGRAMS OF STUDY**

COLLEGE OF AGRICULTURE AND NATURAL RESOURCES (AGNR)

Agncultural and Resource Economics Agncultural Sciences, General Animal and Avian Sciences Biological Resources Engineering Environmental Science and Policy Landscape Architecture Natural Resources Management Natural Resource Sciences Nutrition and Food Sciences

### SCHOOL OF ARCHITECTURE, PLANNING, AND PRESERVATION (ARCH) Architecture

### COLLEGE OF ARTS AND HUMANITIES (ARHU)

American Studies
Studio Art
Art History and Archaeology
Asian and tEast European
Languages and Cultures
Central European, Russian, and
Eurasian
Studies
Classics
Communication
Comparative Literature
Dance
English Language and Literature
French and Italian Languages
and Literatures
Germanic Studies
History
Jewish Studies
Linguistics
Music/Music Performance/
Music Education
Philosophy
Romance Languages
Spanish and Portugese Languages
and Literatures
Theatre
Women's Studies

#### COLLEGE OF BEHAVIORAL AND SOCIAL SCIENCES (BSOS)

African American Studies Anthropology Criminology and Criminal Justice Economics Environmental Science and Policy Geography Government and Politics Hearing and Speech Sciences Psychology Sociology

#### ROBERT H. SMITH SCHOOL OF BUSINESS (BMGT) Accounting

Decision and Information Technologies Finance General Business and Management Logistics, Transportation, and Supply Chain Management Marketing Operations and Quality Management

### COLLEGE OF COMPUTER, MATHEMATICAL, AND PHYSICAL SCIENCES (CMPS)

Astronomy Computer Engineering Computer Science Environmental Science and Policy Geology Mathematics Physical Sciences Physics

### COLLEGE OF EDUCATION (EDUC)

Early Childhood Education
Elementary Education
Secondary Education
Special Education
Art
English
Foreign Language
Mathematics
Science
Social Studies
Speech and English
Theatre and English

### A. JAMES CLARK SCHOOL OF ENGINEERING (ENGR)

Aerospace Engineering Biological Resources Engineering Chemical Engineering Civil and Environmental Engineering Computer Engineering Electrical Engineering Engineering (B.S. in) Fire Protection Engineering Materials Science and Engineering Mechanical Engineering

#### COMBINED PROGRAMS

Arts - Dentistry Arts - Law Biochemistry/Pharmacy Animal Science/Veterinary Medicine

### COLLEGE OF HEALTH AND HUMAN PERFORMANCE (HLHP)

Family Studies Public and Community Health Kinesiological Science Physical Education

### PHILIP MERRILL COLLEGE OF JOURNALISM (JOUR)

Journalism

### COLLEGE OF LIFE SCIENCES (LFSC)

Biochemistry Biological Sciences Chemistry Environmental Science and Policy Microbiology

#### UNDERGRADUATE STUDIES (UGST) Civicus

College Park Scholars Division of Letters and Sciences Gemstone Individual Studies Program Law and Health Professions Pre-Dental Hygiene Pre-Dentistry Pre-Law Pre-Biomedical Science Research and Medical Technology Pre-Medicine Pre-Nursing Pre-Occupational Therapy Pre-Optometry Pre-Osteopathic Medicine Pre-Pharmacy Pre-Physical Therapy Pre-Physician Assistant Pre-Podiatric Medicine Pre-Veterinary Medicine University Honors Program

### CAMPUS-WIDE CERTIFICATES

Air Force Aerospace Studies Army ROTC African American Studies East Asian Studies East Asian Studies International Agriculture and Natural Resources Latin-American Studies Lesbian, Gay, Bi-Sexual and Transgender Studies Science, Technology, and Society Women's Studies

#### MULTI-COLLEGE PROGRAMS

Computer Engineering (CMPS, ENGR) Environmental Science and Policy (AGNR, BSOS, CMPS, LFSC)

# **STRENGTH & CONDITIONING**

In today's highly competitive world of collegiate football, the off-field preparation of the student-athlete is a critical component to the on-field success of any Division I program. Dwight Galt, Maryland's director of strength and conditioning, believes strongly that a solid off-field training program can dramatically improve levels of performance, as well as significantly reduce the chance of injury. The benefit of performing structured strength and power training throughout the entire year has allowed the Terps to reach new levels in physical development.

At the University of Maryland, the maximal development of athleticism is the primary goal of the strength and conditioning program. To accomplish this requires more than just strength and power training in the weight room. Speed improvement, agility, flexibility, conditioning, plyometrics and nutrition also play critical roles. The Terps' strength staff places substantial emphasis on all these areas, with special attention to the improvement of speed potential. Galt and his staff employ a wide range of state-of-the-art training methods to assist in enhancing all aspects of speed development.

The Terrapins are fortunate to train in one of the premier weight training facilities in the country. Conveniently located in the Gossett Football Team House, this facility has excellent aesthetic appeal, with two magnificent skylights and large windows overlooking the playing field at Byrd Stadium. The Terps' spacious weight room includes 7,200 square feet of functional floor space, with two elevated offices that are easily accessible to the training floor.

Maryland football players train with some of the best equipment available, including 20,000 pounds of customized York free weights, seven pieces of Keiser progressive air resistance machines, and a full line of Hammer strength equipment. The weight complex also features immense, self-contained power rack stations, Olympic lifting platforms with Eleiko bumper plates and 10 upper body pressing stations.

A meaningful goal of every Terrapin football player is achievement of the prestigious "Iron Terp" award, which is recognized twice a year to those team members who achieve extremely challenging strength goals, based on body weight. It is a great honor and matter of pride to earn an "Iron Terp" award, and the Terps must "pay the toll" to accomplish this.



# **PORTS MEDICINE**

The University of Maryland Department of Intercollegiate Athletics and the University of Maryland Medical Center's Sports Medicine program have joined forces to provide the best possible medical attention and care to all Terrapin student-athletes.

Says Deborah A. Yow, Maryland's director of athletics: "When we recruit student-athletes to play for Maryland, we owe them the best education, the best coaching and the best comprehensive health care. It is especially gratifying for us to partner with our medical center in the same fashion as other ACC institutions do with their medical schools."

### DARRYL CONWAY



**Assistant AD/Sports** Medicine **Delaware '93 Third Year at** Maryland

Darryl Conway was hired in

June 2004 as Maryland's assistant athletics director for sports medicine after spending three years as the head athletic trainer at the University of Central Florida. Conway will oversee all medical and athletic training operations for the Terrapins' 27 varsity athletic programs.

Conway, who has been an athletic trainer at both the collegiate and professional levels, comes to the Terrapins after serving as head athletic trainer at the University of Central Florida for three years. There he was the head trainer for the Golden Knight football squad, while supervising the assistant trainers, graduate assistants and student assistants who provide training coverage of Central Florida's 17 varsity sports. At UCF, Conway was responsible for overseeing the compilation and input of daily medical records, the computerized injury surveillance program and the NCAA injury surveillance system. He served as a clinical instructor/field experience supervisor for athletic training students, assisted in the development of marketing and fundraising projects for the sports medicine department and served as the site coordinator for the NCAA drug testing program at UCF.

Prior to his position at Central Florida, Conway served as the Director of Sports Medicine at the University of Northem Iowa, working as the head trainer for the Panthers' football and men's basketball teams from 1999 to 2001. He was the head athletic trainer at Morgan State University in Baltimore for one season and was an assistant trainer and professor at Delaware, his alma mater, for two years. From 1993 to 1996, Conway was an assistant trainer with the NFL's New York Jets.

Conway earned a bachelor's degree in physical education studies, magna cum laude, from the University of Delaware in 1993, before receiving a master's degree in physical education and a certificate in sports management from Adelphi University two years later.

Conway has taught numerous collegiate courses related to athletic training, has made numerous presentations and has co-authored several scholarly

publications and book chapters. He has been a member of the National Athletic Trainers' Association (NATA) since 1989, and is also a member of the United States Weightlifting Federation.

Conway and his wife. Tracy, have a son, Michael.

### **CRAIG BENNETT**, M.D.

### **Head Team Physician**/ **Orthopaedic Surgeon Third Year**

Craig H. Bennett, M.D., is in his third season as the head team physician and orthopaedic surgeon

for Maryland. Dr. Bennett is the Chief of Orthopaedic Sports Medicine at the University of Maryland School of Medicine and has also served as the head orthopaedic surgeon for the NFL's Baltimore Ravens. Prior to his arrival at Maryland, Dr. Bennett was at the University of Pittsburgh where he served as an assistant professor of orthopaedics, as a team physician for Pittsburgh's athletic department and as the associate team physician for the Pittsburgh Steelers.

A native of Buffalo, N.Y., Dr. Bennett graduated with honors from Brown University in 1985. He earned his medical degree from the University of California at San Francisco and completed his residency in orthopaedic surgery at Emory University in Atlanta, Georgia. He then completed a sports medicine-knee and shoulder fellowship at the University of Pittsburgh and subsequently stayed on staff at Pittsburgh for five years. While at Pittsburgh, he also served as the team physician for the men's basketball team.

Dr. Bennett was selected to the American Academy of Orthopaedic Surgeons Leadership Fellows Program in 2003-04 and Towson University honored him as their African-American Scholar of the Year in 2004 He is a board certified member of the American Board of Orthopaedic Surgery and a member of the NFL Team Physicians Association

### **Student Health Center**

Dr. Sacared Bodison and Dr. Stephen Fahey are full-time University Health Center physicians who specialize in sports medicine. Dr. Bodison is the assistant director for medical services at the Health Center and has been involved with the care of student-athletes since 1982. Dr. Fahey is an emergency physician who is in his 16th year working with the Terrapins Both doctors are available to treat student-athletes daily on an as-needed basis in the Health Center.









### **Primary Care Physician Ninth Year**

Dr. Yvette Rooks is in her ninth year as a primary care physician for Maryland's athletics programs. Dr. Rooks graduated from Update

Medical School/Health Science Center in Syracuse, N.Y., in 1993. She completed her residency in family medicine and a sports medicine fellowship at the University of Maryland, Baltimore, and is currently an assistant professor in the Department of Family Medicine at the University of Maryland School of Medicine.

In addition, Rooks the Residency Program Director in the Department of Family Medicine at University of Maryland Medical School. She also serves as the Director of the Primary Care Sports Medicine Fellowship.

Rooks graduated with honors from the State University of New York at Albany where she was a four-year starter on the volleyball team. She currently lives in Ellicott City, Md., and has an eight-year old daughter, Madison.

### BRIAN CORWELL, M.D.



**Primary Care Physician First Year** 

Dr. Brian Corwell is in his first year as a primary care team physician at the University of Maryland. He graduated from Tufts University in

1996 with a degree in biology and psychology. He then completed a pre-doctoral clinical fellowship at the National Institute of Health.

Dr. Corwell earned his medical degree from the University of Maryland in 2002, where he was a frequent volunteer in the College Park athletic clinic. Dr. Corwell completed his residency in Emergency Medicine at the Harvard Affiliated Beth Israel Deaconess Medical Center. He then returned to the University of Maryland to complete a fellowship in Sports Medicine. He has lectured and authored numerous publications on the subjects of Emergency and Sports Medicine.

Dr. Corwell lives in Baltimore with his wife, Viveka and newborn son. Gabriel.

# **ATHLETIC DEVELOPMENT**

### **TERRAPIN CLUB**

Athletic excellence is a tradition at the University of Maryland—a tradition alumni and friends alike want to see continue and flounsh. That's why we are inviting you to be a member of the Maryland Athletics Family by joining the Terrapin Club. Whether you are an alumnus of the University of Maryland or a friend interested in supporting the state's flagship campus, belonging to the Terrapin Club enables you to:

- Provide annual scholarship support for our student-athletes who will contribute to the community
- Share our vision to fully scholarship all sports to best represent the University
- · Take pride in the achievement of athletic excellence
- Participate in the camaraderie and fellowship unique to Terrapin
   Club members
- Receive a tax deduction for your financial contribution for scholarships
- Enjoy access to great benefits including priority seating in Byrd Stadium for football and Comcast Center for basketball, priority parking and tickets to other events

At Maryland, the Department of Intercollegiate Athletics operates without significant University funding and receives no state appropriations or tax dollars for operational expenses. Sanctioned by the University of Maryland College Park Foundation, 100% of the funds raised through the Terrapin Club are managed by the Foundation for the exclusive use of Maryland Athletics. Your contribution directly supports an annual studentathlete scholarship cost of over \$8 million and Terrapin Club and department expenses. The Terrapin Club provides scholarship support to many of the 700 student-athletes who compete on 27 varsity team representing the University of Maryland.

### **Getting Involved**

MARYLAND FOOTBALL

Direct Gifts are the most common way of contributing. They are made in the form of cash, stock, checks or credit card (Visa, MasterCard, American Express or Discover). For your convenience, a personal checking account can be debited a set amount every month.

In many cases, corporate matching gifts may be used to make your Terrapin Club contribution. Please contact your employer to see if you are eligible for a matching gift program.

### **Contribution Levels**

Recent Graduate	\$25 (year 1 after graduation)
Recent Graduate	\$75 (year 2 after graduation)
Bronze	\$50
Silver	\$125-\$249
Silver 250	\$250-\$599
Gold	\$600-\$1,199
Diamondback	\$1,200-\$1,999
Super Terrapin	\$2,000-\$4,999
Coaches Club	\$5,000-\$9,999
Top Terp	\$10,000 and More

### **Board of Directors**

President: Larry Grabenstein '72 Vice President: John Alahouzos '71

Secretary/Treasurer: Mary Pratt-Henaghan '02 Past President: Deborah Potter '87, '90

Robert Baker '66; Chuck Carr '85; Tom Ciandella '79; J. Douglas Cox '84; Cheryl Elstins; Marlene Feldman '75; Jon Forster '86; Rick Furlough; Barbara Hartley; Alan Horowitz '81; Alan Jefferson; Dan Konick '68; Ben McCarter, Karel Petraitis '67; Karabelle Pizzigati; J.R. Randels; Rosalie Reggetz; Cecelia Speake '73; James D. Stallings '72.

**M Club Executive Committee** 

Gerald Bechtle, Immediate Past President

Chris Rimorin, President

Helena Bragg, President Elect

Dan McGuire, Vice President

Marshall Fesche, Treasurer

Al Naylor, Past President

Lisa Gibson, Past President

Jack Heise, Legal Council

Steve Hayleck, Past President

David Diehl, Executive Director

Deborah Yow, Athletic Director

Jack Zane, Historian

Ed Gregory, Assistant Secretary



301-314-7020 800-653-7667 terrapinclub.com

### BYRD STADIUM EXPANSION APPROVED

A proposal to borrow funds to expand Byrd Stadium was approved by the University System of Maryland Board of Regents at its June meeting. The initial phase of Byrd Stadium expansion will add approximately 50 suites, mezzanine seats, a large area to host guests of the University President, work areas for media, work areas for coaches and game day staff, and enhanced seating for disabled customers. Other planned improvements including field level enhancements, which would also dramatically improve seating views in the first ten rows, adding chairbacks to select areas, and additional grandstand capacity.

The next steps in the process are to hire an architect and locate a sponsor to name the field. Work on both items is progressing.

### MAJOR GIFTS FUNDRAISING

The University of Maryland is about to launch its largest fund-raising campaign ever in our quest to be one of the top public research universities in the nation. The Department of Intercollegiate Athletics will have a challenging, major goal for private donations to the campaign. We are seeking gifts to improve our athletic facilites and endow scholarships for student-athletes to a level that matches the university's great expectations for the future.

During this new campaign, the Athletics Major Gifts staff will raise money for capital improvements to our football facilities, Varsity Team House, Ludwig Field, Shipley Field and others that will benefit our entire athletics program. Major gifts for facility renovation and scholarship endowment are an opportunity to have your name permanently and prominently linked with the tradition of Maryland Athletics. Many exciting naming opportunities for athletic facilities (such as Field Hockey/Women's Lacrosse Stadium and the Softball Stadium) are available in recognition of major gifts.

To obtain information on facility naming opportunities or endowments for student-athlete scholarships, please contact the Athletics Major Gifts Office at (301) 314-7020, or toll-free at 800-653-7667, or by e-mail at terrapinclub@umd.edu.

### THE M CLUB An 83-Year Tradition of "Athletes Helping Athletes"SM

The M Club was founded in 1923 by a group of former University of Maryland athletes led by Dr. H.C. "Curley" Byrd to encourage excellence in athletics. It is one of the oldest and most respected letterwinner clubs in the country with an organization of more than 4,500 former Maryland varsity athletes and a leader in the National Letter Winners Association.

The M Club goals are to help achieve the very best overall academic and athletic program for all the varsity teams, to aid the athletes in making positive contributions to the community, to obtain and maintain funds for awards and scholarships and to cultivate networking, social contact and good sportsmanship among the wearers of the "M."

Membership participation, through the payment of annual dues, helps build the scholarship endowment fund, support student-athletes' awards and recognition efforts and provide for career development initiatives. Members receive information about the current teams and news about former teammates through a monthly electronic newsletter and a quarterly printed newsletter.

In addition, active members receive information about, and discounts for, various M Club activities. Many benefits are intangible, though, including the satisfaction of having lettered at a great university

and being a part of a unique and exclusive organization that is nationally recognized. University of Maryland letterwinners interested in the M Club should call David Diehl at (301) 314-5372 or Dotti Warren at

(301) 314-7020, or visit our website at www.themclub.org Remember the M Club, "Athletes Helping Athletes."

204 • UNIVERSITY OF MARYLAND

### **RPS ON THE RADIO**

All of Maryland's games will be broadcast live on the Terrapin Sports Radio Network, which boasts one of the strongest coverage areas in college sports. Terrapin Sports Marketing, a division of Viacom Sports, manages the Terrapin Sports Radio Network. In it's fourth year as the multi-media marketing rights partner for University of Maryland Athletics, Terrapin Sports Marketing has built a stronger network that provides coverage in Maryland, Virginia, West Virginia, Pennsylvania, Delaware, New Jersey, and Washington DC.

Live 105.7 FM (WHFS) and ESPN Radio 1300 AM (WJFK-AM) in Baltimore serve as network's flagship stations, with many more affiliates across the state picking up the games.

Maryland's broadcasts will be accessible on the Internet via the Terps official athletics website, www.umterps.com.

### JOHNNY HOLLIDAY



### Play-by-Play Announcer **28th Year**

Johnny Holliday, now in his 28th year as "Voice of the Terps," is considered one of the finest play-byplay announcers in the country. In addition to calling the action for the

Maryland football and basketball teams, Holliday hosts the Ralph Friedgen and Gary Williams television shows. As the Terps' director of broadcasting, he also handles a myriad of speaking duties within the athletics department, ranging from banquets to golf outings.

Holliday has broadcast more than 1,000 Maryland football and basketball games in his 27 years with the Terps, including nine football bowl games, 10 Sweet 16 basketball contests, two Final Fours and the 2002 Men's Basketball National Championship triumph over Indiana.

In addition to his work with Marvland, Holliday is also in his 25th year with ABC Sports, where he can be heard nationwide weekday momings on ABC Radio, as well as XM and Sirius Satellite Radio. His long list of credits includes ABC's coverage of the 2000 and 1996 Summer Olympics and the Winter and Summer Olympics in 1984, 1988 and 1994. In addition, he has covered championship boxing, The Masters, and the Liberty and Aloha bowls.

In October 2003, Holliday was inducted into the Radio-Television Broadcasters Hall of Fame.

Holliday's announcing career allows him to lav claim as Washington's most versatile broadcaster, and among the best nationally. Whether it be in radio, where he was named America's No. 1 disc jockey during his rock 'n roll deejay days, to his public address duties with the Cleveland Browns, Oakland Raiders, and Golden State Warriors, to his work in Washington television for the Senators and Bullets, Hotliday makes a complicated business look easy.

He brings that ease to the Maryland coaches' television shows on Comcast SportsNet. Holliday is among the pioneer broadcasters for the sport of women's



The Terrapin Radio Network crew (left to right): Johnny Holliday, Tom Marchitto, Steve Rear, Ralph Friedgen, Brett Bassell and Tim Strachan.

basketball, earning a Distinguished Service Award from ACC women's basketball officials for his work on that league's women's basketball telecasts. Additionally, Holliday was named one of the nation's top 15 radio announcers for college basketball by ESPN's Dick Vitale and earned the 2005 Lindsey Nelson Outstanding Sportscaster Award from the American Football Foundation. In 2006, he was also presented the Chris Schenkle Award from the National Football Foundation.

In addition to his broadcasting accomplishments, Holliday is just as proud of the charitable work he has done in the community.

In May of 2006, Holliday was presented the James Cardinal Hickey National Figure Award by the Office of the Youth Ministry/Catholic Youth Organization (OYM/CYO) and he was one of five men honored in June of 2006 as "Father of the Year" by the Father's Day Council of Washington, D.C. and the American Diabetes Association (ADA).

Holliday is the proud father of three: Dr. Kellie Smaldore, an internal medicine physician in Bel Air, Md.; Tracie Rolle, a NICU nurse at Shady Grove Hospital in Rockville, Md.; and Moira McCarthy, a stay-at-home mother in Jacksonville, Fla.

### JONATHAN **CLAIBORNE**

Seventh Year



# **Color Commentary**

Former Terrapin standout Jonathan Claiborne is in his seventh season as the color analyst on Maryland's radio broadcast team. Claiborne, who lettered from 1975-77 as a safety, is the son of former

Terp head coach Jerry Claiborne, who was inducted into the National Football Foundation College Hall of Fame in 1999 after a 28-year career as head coach at Virginia Tech, Maryland and Kentucky.

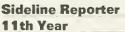
Onginally a walk-on at Maryland in the mid-'70s, Jonathan Claiborne eventually worked his way into a first-

string safety position and earned a scholarship. He was a two-year starter and played on three bowl teams. The Terps were 28-7-1 during his varsity playing career. Claiborne, who is now a practicing attorney in the

Baltimore area for the firm Whiteford, Taylor and Preston, excelled on and off the field while playing with the Terrapins. He was a two-time All-ACC Academic selection and a 1977 CoSIDA Academic All-American. He also was the recipient of a NCAA Post-graduate Scholarship in addition to earning a fellowship from the National Football Foundation and Hall of Fame. Claiborne earned a double degree at Maryland (history and accounting) with a cumulative GPA of 3.57. He was a two-time winner of the George C. Cock Award (given to the Terp varsity football player with the highest grade point average) and also won the Talbot T. Speer Award for leadership, scholarship and athletic ability.

Claiborne previously spent four years as a color analyst on Towson Tiger football radio broadcasts.

### TIM STRACHAN



Former DeMatha standout Tim Strachan is in his 11th season as the sideline reporter on Maryland's football broadcasts. Strachan, a 1999 graduate of the University of Maryland with a degree in communication, was

a student assistant coach with the Terps from 1996-99. He graduated from Georgetown University Law Center in the spring of 2004.

Strachan, who was paralyzed in a swimming accident before his senior year of high school, launched T13 Charities - A Foundation for Spinal Cord Injuries as a way to benefit others with spinal cord injunes. He is a professional motivational speaker and also is a freelance reporter for the Ralph Friedgen and Gary Williams coaches' television shows. He was named the 1999 Washingtonian of the Year by Washingtonian magazine.

# **MEDIA INFORMATION**

### FOOTBALL CONTACT INFORMATION

Greg Creese (primary contact) Assistant Director, Athletic Media Relations

### **Doug Dull**

Associate Athletics Director/ Athletic Media Relations

Mailing Address University of Maryland; Athletic Media Relations 2725 Comcast Center; Terrapin Trail College Park, MD 20741-0295

### Important Telephone Numbers

(301) 314-7064 — Media Relations Office (301) 314-9094 — Media Relations Fax (301) 405-7810 — Byrd Stadium Press Box (301) 314-7095 — Football Office Athletics Web Site — www.umterps.com

### CREDENTIALS

Credentials and working space for media members are issued at the sole and exclusive discretion of the University of Maryland Athletics Media Relations Office. Issuance of credentials may be based on the following priorities and guidelines:

- 1. Originating radio and television personnel involved in a live broadcast.
- Daily newspapers regularly covering the University of Maryland, the current-game opponent or another Atlantic Coast Conference school. Wire services, regional and national publications are also afforded this priority.
- Non-originating radio and television personnel producing reports on the game. Only local radio stations with a full-time sports director conducting a regular sports show receive consideration for credentials.
- Officially recognized University of Maryland daily student publications or student electronic media outlets with daily sports reports.
- 5. Non-daily newspapers or publications reporting on the game.

### **OTHER GUIDELINES**

- Season media credentials are issued to those outlets which cover Maryland Athletics on a regular basis. They do not guarantee working space in media work areas.
- With the exception of Terrapin beat reporters covering the team on a daily basis and producing daily reports, all passes are approved and issued on a game-by-game basis.
- Passes are non-transferable and are subject to immediate revocation if transferred to non-working members of a media outlet.
- Due to limited space and to ensure compliance with NCAA guidelines, no credentials will be issued to "free-lance" writers or photographers without a specific assignment received in writing by the assigning organization.
- The University of Maryland and the NCAA prohibit the issuance of credentials to representatives of an organization that regularly publishes gambling information, such as "tout sheets" or "tip sheets."
- Credentials are issued to web sites that are affiliated with national or regional media organizations, e.g. USA Today.com, ESPN.com, CBS SportsLine, etc., for web sites of Atlantic Coast Conference schools or non-conference opponents, or for the Atlantic Coast Conference office.

- Web sites that sponsor "message boards" or "chat rooms" where
  people are allowed to post anonymous information or rumors
  are ineligible for credentials or access to media functions. If a
  news-gathering medium has an online site that sponsors these
  anonymous forums, they may continue to request credentials
  under their traditional medium (newspaper, magazine, radio or
  television), but will not be granted additional passes or access
  for online staff.
- All persons picking up credentials will be required to furnish positive identification. All credentials are non-transferable, and no credentials will be issued to those under the age of 18.

### **CREDENTIAL REQUESTS**

Credential requests must be made by sports editors or sports directors on official letterhead no later than five days prior to an event. They should be sent to the attention of Ann Cabiness, Athletic Media Relations Office, University of Maryland, 2725 Comcast Center, College Park, MD 20741-0295. They may also be faxed to 301-314-9094. No credential requests will be accepted via e-mail or by phone.

Admission to media facilities are for working media only.

### **E-MAIL SERVICE**

Football releases can be obtained electronically by contacting Greg Creese at gcreese@umd.edu. List TERP NEWS in the subject heading, and include the name of your media outlet and phone number in your message. (This is a media service only).

### **INTERNET GUIDELINES**

The acceptance of media credentials is an acknowledgement of the University of Maryland's rights to the game and play-by-play coverage and an outlet's agreement to abide by any restrictions the University of Maryland may place on real-time play-by-play coverage and use of comprehensive game statistics. Failure to abide by these restrictions implemented by the University of Maryland may result in revocation of press credentials. Maryland reserves the right to grant approval for distribution of real time play-by-play, game-related statistics and information through the Internet ("real time" is defined as any online media providing live continual play-by-play coverage, in-game statistics, digital photographs, or audio or video of an event).

### PARKING

Game-day press parking is located in the Union Lane Garage which is adjacent to Cole Field House and along Field House Drive. The parking garage is best accessed from the Stadium Drive entrance to campus. Access is via pass only and is available on a limited basis.

### **PHOTOGRAPHY REGULATIONS**

Photo passes will be issued only to accredited photographers on assignment. Photographers should obtain an armband from the media-relations assistant on the field below Section 28 to gain admittance to the field. Under NCAA and ACC rules, photographers are not allowed between the 25-yard lines and must remain outside of the restraining lines surrounding the playing field.

Photographers are expected to comply with all University regulations and policies. Any photographer or any media a member not complying with instructions of University staff may be required to surrender their credentials.

### **PLAYER INTERVIEWS**

All player interviews must be arranged through Greg Creese or the Terps' assistant football contact. Players and coaches have been instructed not to participate in interviews unless they have been arranged through the Media Relations Office. Interviews will be conducted Tuesday through the start of practice on Thursday. No interviews will be allowed on Sunday or Friday. Player phone numbers will not be released, and members of the media are asked not to attempt to contact student-athletes or relatives on the telephone or via e-mail. Players are not available for live call-in radio shows.

### **POSTGAME INTERVIEWS**

Head coach Ralph Friedgen and selected players will be brought to the Gossett Team House Dining Facility on the main floor of the Gossett Football Team House for postgame interviews following home games. The team room is accessed through the front door of the complex, located one level above the playing field. Interviews with the visiting team coach and players will be coordinated by the opponent SID staff and specifics announced in the press box on game day. The interview area for the opposing coach is in the weight room of the Varsity Team House, located outside the stadium on the opposite side of the field from the Tyser Tower Press Box (unless otherwise stated). The Terps follow similar guidelines for coach and player interviews for road games.

Maryland's locker room is closed following games.

### **PRACTICE COVERAGE**

Only the first five periods (approx. 30 minutes) of practice are open. Media wishing to attend practice should contact the Media Relations Office in advance. All members of the media are asked to view practice from the sloped portion of the field (along Stadium Drive). Once the team goes into pads in the fall, TV B-roll and still photographers will be allowed to shoot warm-ups, stretching drills and the first four periods of practice. Team meetings before, during and after practice are private. Practices generally begin at 3:45 p.m. and conclude at 6 p.m. The team does not practice on Sunday during the season with the exception of the weeks on Thursday night games.

### **RALPH FRIEDGEN INTERVIEWS**

Coach Friedgen will be available to the media at his weekly Tuesday media luncheons, which begin at 1 p.m. in the Gossett Team House Dining Facility. Friedgen will also be available on the weekly ACC Teleconference held each Wednesday at 11:30 a.m. ET.

### STAYING IN COLLEGE PARK

Hotels	
UMUC Inn & Conference Center	301-985-7310
Greenbelt Marriott	301-441-3700
Best Western Maryland Inn	301-474-2800
Greenbelt Holiday Inn	301-982-7000
College Park Holiday Inn	301-345-6700
College Park Comfort Suites	301-441-8110
Courtyard by Marriott	301-441-3311
Quality Inn	301-864-5820
Days Inn	301-345-5000
Restaurants	
R.J. Bentley's	301-277-8898
94th Aero Squadron	301-699-9400
Applebee's	301-864-6118
Bennigan's	301-982-9780
Chef's Secret	301-345-6101
Chipotle	240-582-0015
Comerstone	301-779-7044
Ledo's	301-422-8622
New York Deli	301-345-0366
Santa Fe Cafe	301-779-1345
Sir Walter Raleigh Inn	301-474-6500
TGI Friday's	301-345-2503
Local Taxi Cabs	
Bonnette Sedan Taxi Service	301-422-2687
Capital Cab Company	301-322-8877
Greenbelt Cab Company	301-577-2000

**ARYLAND FOOTBALL** 

### GAME WEEK MEDIA SCHEDULE

#### Sunday

· Updatad offensive statistics posted on www.umterps.com by 1:00 p.m.

#### Monday

- Weekly relaasa posted on www.umterps.com by 2 p.m.
- Weekly release e-mailed by 5 p.m.
- ACC players of the weak announced

#### Tuesday

- Coach Friedgan media luncheon, 1 p.m. (Gossett Team House Dining Facility)
- (One-on-ones with Coach Friedgen are NOT available) Selected player interviews following media luncheon (Gossett Team Housa Dining Facility)
- Coach Friedgen press conference quotes posted on www. umterps.com by 3 p.m.
- Press conference can be heard live on www.wmucsports. com

#### **PRESS BOX**

The press box is located on the south side of Byrd Stadium in Tyser Tower. Access to Level 3 (pnnt) and Level 4 (radio, television booths) is via elevators.

### STATISTICAL SERVICES

Complete team and individual statistics by guarter, play-by-play. and postgame notes and quotes will be provided to the working media. Scores of other college games are provided before, during and after the game. In-game stat monitors are stationed throughout the press box. An internal PA system will provide updated statistics and notes throughout the game.

### **TELECONFERENCE**

The 12 ACC football coaches will be featured on a weekly teleconference each Wednesday from 10:30 a.m., to 12:30 p.m., beginning August 30, and concluding Tuesday, November 21. Each coach will have 10 minutes to make an opening statement and answer questions. There will be an instant replay of each teleconference on the Conference's internet site TheACC.com each Wednesday afternoon.

Jim Grobe, Wake Forest	10:30	Frank Beamer, Virginia Tech	10:40
Al Groh, Virginia	10.50	Chuck Amato, NC State	11:00
John Bunting, North Carolina	11:10	Larry Coker, Miami	11:20
Ralph Friedgen, Maryland	11:30	Chan Gailey, Georgia Tech	11:40
Bobby Bowden, Florida State	11.50	Ted Roof, Duke	12:00
Tommy Bowden, Clemson	12:10	Tom O'Bnen, Boston College	12:20

#### **TELEPHONES**

A limited number of telephones are available in the Tyser Tower Press Box (calling card required). Any additional telephone requests should be directed to Tom Divan, Asst. Director of Operations and Facilities, at 301-314-7027. List Doug Dull or Greg Creese as the contact person for all installations.

### **VIDEO SERVICES**

Highlights of Maryland home games not televised will be distributed via satellite. In addition, the Atlantic Coast Conference uplinks game highlights and selected interviews from each ACC school on Wednesday afternoons during the season.

#### WEB SITE

All of Maryland's news releases and statistics, as well as quotes from head coach Ralph Friedgen's weekly press conference, can be accessed via the World Wide Web at unterps.com

- Players availabla by appointment for elactronic interviews following practice
- Players may return phone calls to out-of-town media following practice (after 6:30 p.m.)
- Friedgen and players attending luncheon not available after practice.

#### Wednasday

- Coach Friedgen on ACC teleconference (11:30 a.m.) ACC weekly satellite feed during the afternoon
- Players available following practice
- Players may return phone calls to out-of-town media following practice (after 6:30 p.m.)
- Coach Friedgen available for brief post-practice interview

#### Thursday

- No player availability after practice
- Coach Friedgen available for brief post-practice interview

#### **Directions to Byrd Stadium** From Baltimore and Points North

Take I-95 South to Washington, D.C.'s Capital Beltway (I-495 East). Take Exit 27 and then follow signs to Exit 25 (U.S. 1 South toward College Park). Proceed approximately one mile south on U.S. Route 1 and take the exit for 193 West. At the second traffic light, turn left onto Stadium Drive. Follow signs for parking.

#### From Virginia and Points South

Take I-95 North to Washington, D.C.'s Capital Beltway (1-495). Continue North on 1-95/1-495 toward Baltimore. Take Exit 25 (U.S. 1 South toward College Park). Proceed approximately one mile south on U.S. Route 1 and take the exit for 193 West. At the second traffic light, follow signs for parking.

#### From Virginia and Points West

Take I-66 East or I-270 South to Washington, D.C.'s Capital Beltway (I-495). Go East on I-495 toward Baltimore/ Silver Spring. Take Exit 25 (U.S. 1 South toward College Park). Proceed approximately one mile south on U.S. Route 1 and take the exit for 193 West. At the second traffic light, turn left onto Stadium Drive. Follow signs for parking.

#### From Annapolis and Points East

Take U.S. 50 to Washington, D.C.'s Capital Beltway (1-495 West). Go North on I-95/1-495 toward Baltimore. Take Exit 25 (U.S. 1 South toward College Park). Proceed approximately one mile south on U.S. Route 1 and take the exit for 193 West. At the second traffic light, turn left onto Stadium Drive. Follow signs for parking.

#### From Washington, D.C. (Northwest/Southwest)

Take 16th St. North, which becomes Georgia Ave. North at Maryland/D.C. line. Go East on I-495 toward Baltimore. Take Exit 25 (U.S. 1 South toward College Park), Proceed approximately one mile south on U.S. Route 1 and take the exit for 193 West.At the second traffic light, follow signs for parking.

### From Washington, D.C. (Northeast/Southeast)

Take Rhode Island Ave. (U.S. 1 North) which becomes Baltimore Ave. North at Maryland/D.C. line. Proceed through the city of College Park. Turn left at main entrance. At the traffic circle with an "M" in it, take second right. Go straight on Campus Drive. Follow signs for parking.

### MEDIA RELATIONS STAFF



DOUG DULL Assoc. Athletics Director Office. 301-314-7064 Home 410-796-4449 E-Mail: ddull@umd edu



GREG CREESE Associate Director Office: 301-314-7065 E-Mail: gcreese@umd edu



CARRIE BITTMAN Assistant Director Office: 301-314-7068 Cell: 917-669-6686 E-Mail: cbittman@umd edu



NATALIA CICCONE Assistant Director Office: 301-314-7063 Cell: 814-880-9062 E-Mail: nciccone@umd edu



FISCHER Assistant Director/ Publications Coordinator Office: 301-314-7062 E-Mail: pfischer@umd.edu



ZUNDELL Assistant Director/ Office: 301-314-7066 Home: 301-617-9089 E-Mail: azundell@umd.edu

### **ANN CABINESS**

Office Manager/ Credential Requests Office: 301-314-7064

#### **GAMEDAY STAFF**

Sam Angell, Manel Brady, Alan Brody, Anne Cofer, Doug Gould, Stephanie Haas, Kate Homan, Daren Jenkins, Ben Kochanski, Dave Loeb, Jon Stratton, Andy Zink, Monica Zink.

# **COVERING THE TERPS**

Key: [SE] indicates sports editor [ASE] indicates assistant sports editor [B] indicates sports director [B] indicates sports director [C] indicates columnist [SW] indicates sports anchor [SR] indicates sports anchor [SR] indicates sports anchor [SR] indicates sports talk host [ESP] indicates exec. sports producer [SP] indicates exec. sports producer [SP] indicates assignment manager

### Maryland Radio Network

Johnny Holliday ABC Radio 1717 Desales St. NW Washington D C. 20036 (301) 946-4261 [home] (301) 946-9111 [fax] jholliday6@aol.com

Jonathan Claiborne 1410 Bolton Street Baltmore, MD 21217 (410) 523-5174 [home] (410) 347-9409 [work] jclaibome@wtplaw.com

#### Tim Strachan

3925 Washington St. Kensington, MD 20071 (301) 949-7110 [home] (202) 224-0695 [work] t13fund@aol.com

### **Print Outlets**

Washington Post 1150 15th St. NW Washington DC 20071 (202) 334-7685 [fax] sports@washpost.com Emilio Garcia-Ruiz [SE] Matt Rennie [ASE] Dan Steinberg [B] Barry Svrluga [SW] Michael Wilbon [C] Tony Komheiser [C] Thomas Boswell [C] Mike Wise [C]

#### Baltimore Sun 501 North Calvert Street Baltumore, MD 21278 (410) 332-6200 (410) 733-2518 [fax] sports@baltsun.com Tim Wheatley [SE] Steve Marcus [ASE] George VanDaniker [ASE] Heather Dinich [B]

Rick Maese [C] David Steele[C] John Eisenberg [C] Peter Schmuck [C] Washington Times

FOOTBAL

AND

3600 New York Ave, NE Washington DC 20002 (202) 636-3261 (202) 529-7869 (fax) sports@washingtontimes.com Mark Hartsell (SE] Pathck Stevens [B] Tom Knott [C] Dan Da'y [C] Dick Heller [C] Thom Loverto [C]

### Annapolis Capital 2000 Capital Drive

Annapolis, MD 21404 (410) 280-5923 (410) 280-5953 [fax] sports@capitalgazette.com Joe Gross [SE] Bill Wagner [B] John McNamara [B/C]

#### Washington Examiner 6208 Edsall Road

Alexandna, VA 22312 (703) 846-8335 (703) 846-8366 [fax] sports@dcexaminer.com Dan Rubin [SE] Leon Saffelle [ASE] Rick Snider [C] John Keim [SW] Bnan McNally [SW] Kevin Dunleavy [SW] Craig Stouffer [SW]

### Frederick News-Post

200 E Patnck Street Frederick, MD 21701 (301) 662-1177 (301) 662-8299 [fax] sgoldberg@fredenck.newspost.com Stan Goldberg [SE] John Cannon [SW] Brandon Oland [SW]

### Hagerstown Herald/Mail

100 Summit Ave: Hagerstown, MD 21740 (301) 733-5131 (301) 714-0245 [fax] sports@herald-mail.com Mark Keiler [SE, Moning Herald] Larry Yanos [SE, Daily Mail] Bob Parasiliti [B]

### Montgomery Gazette

1200 Quince Orchard Blvd. Gaithersburg, MD 20878 (301) 670-7183 [fax] sports@gazette.net Brian Heard [SE] John Wehmueller [ASE/SW] Jennifer Beekman [SW] Chay Rao [SW] James Peters [SW]

#### Montgomery Sentinel

30 Courthouse Square Suite 405 Rockville, MD 20850 (301) 838-0788 (301) 838-3458 [fax] editor-mc@thesentnel.com Bnan Karem [SE] Brandy Simms [SW] Ryan Gallagher [SW]

#### Prince George's Gazette

8201 Corporate Drive, Suite 1200 Landover, MD 20785 (301) 731-2117 (301) 731-2116 (301) 731-2141 [fax] selkm@gazette.net Seth Elkin [SE] Adam Rubenstein [ASE] Ted Black [SW] Derek Toney [SW] Terron Hampton [SW]

#### Salisbury Times

115 E Carroll Street Salisbury, MD 21801 (410) 749-7171, ext. 212 (410) 749-7290 [fax] syonker@smgpo.gannett.com Shawn Yonker [SE] Tim Brennan [SW] Jason Barbato [SW]

### Terrapin Times

P.O. Box 993 Bel Arr, MD 21014 (800) 594-9320 (410) 256-8838 [fax] Kcfish4life@hotmail.com (and) kcav5@aol.com Keith Cavanaugh [SE] Mark Clem [SW] Mike Ashley [SW] Chris King [SW]

### Wire/National Services

Associated Press 218 N Charles St. Suite 330 Baltimore, MD 21201 (410) 837-8315 [AP] (410) 560-2735 [home office] (410) 727-1550 [fax] sptswtr@aol.com Dave Ginsburg [SE]

#### USA Today

7950 Jones Branch Drive McLean, VA 22108 (703) 854-7629 (703) 854-2072 [fax] Tom O'Toole [SE] Kelly Whiteside [SW] Jack Carey [SW] Malcolm Moran [SW]

#### ESPN/Network Radio Correspondent

Crarg Heist 9757 Mountain Laurel Way #1C Laurel, MD 20723 (301) 490-8041 [home] (301) 906-8011 [cell] cheist@aol.com

### Student Media

The Diamonodock 3136 South Campus Dining Hall University of Maryland College Park, MD 20742 (301) 314-8200 (301) 314-8238 [fax] sports@dbk.umd.edu Andrew Zuckerman [SE] Stephen Whyno [B]

#### WMUC Radio

3130 South Campus Dining Hall University of Maryland College Park, MD 20742 (301) 314-7866 (301) 314-7879 [fax] Bret Lasky [SD] Nick Verderame Mark Leff

#### **Radio Outlets**

WHFS (105.7-FM) 600 Washington Ave Suite 201 Baltimore, MD 21204 (410) 828-7722 (410) 821-8256 [fax]

ESPN (1300-AM) 600 Washington Ave Suite 201 Baltimore, MD 21204 (410) 823-1570 (410) 821-5482 [fax]

WBAL (1090-AM) 3800 Hooper Avenue Baltimore, MD 21211 (410) 338-6592 (410) 338-6675 [fax] sdavis@wbal.com Steve Davis [SD] Jerry Coleman [SA] Stan White [SA] Jared Ruderman [SP]

WTEM (980-AM) 8750 Brookville Road

#### Silver Spring, MD 20910 (301) 770-5701 (301) 881-8025 [fax] scottlinn@clearchannel.com Andy Pollin [SD] Steve Czaban [STH] Rick "Doc" Walker [STH] Chns Johnson [SP] Scott Linn [SA] Bram Weinstein [SR] Al Galdi [SA] Scott Jackson [SA] Kevin Sheehan [SA]

WCBM (680-AM) 1726 Reisterstown Road, Suite 117 Baltumore, MD 21208 (410) 580-6800 (410) 580-6810 [fax]

#### WFMD (930-AM) 5966 Grove Hill Road Fredenck, MD 21703 (301) 663-4181 (301) 682-8018 [fax]

WJFK (106.7-FM) 10800 Main Street Fairfax, VA 22030 (703) 691-1900 (703) 352-0111 [fax]

### WMAL (630-AM)

4400 Jenrifer St. Washington DC 20015 (202) 686-3020 (202) 537-0009 [fax] Tblaz@cox.net Bryan.c.nehman@abc.com Tom Blaz [SR] Bryan Nehman [SR]

#### WNST (1570-AM) 1550 Hart Road

Idon Harrod Towson, MD 21286 (410) 821-9678 (410) 828-4698 [fax] steveh@wnst.net Paul Kopelke [GM] "Nasty" Nestor Apancio [SD] Bob Hayne [STH] Steve Hennessey [SP] Ray Bachman [SP] Terry Ford [STH] Dre w Forrester [STH] Jeremy Conn [STH]

#### WOLB (1450-AM) 5900 Princess Garden Parkway

Lanham, MD 20706 (301) 306-1111 (301) 306-1149 [fax]

### WTOP (1500-AM, 820-AM, 107.7-FM)

3300 Idaho Ave., NW Washington DC 20016 (202) 895-5060 (202) 895-5149 [fax] djohnson@wtopnews.com Dave Johnson [SD] Byron Kerr [SR] Jonathan Wamer [SR] Craig Hest [SR]

### **TV Outlets**

WBAL (NBC-11) 3800 Hooper Ave. Baltimore, MD 21211 (410) 333-1750 (410) 467-6671 [fax] 11sports@thewbalchannel.com Gerry Sandusky [SD] Pete Gilbert [SA] Chns Dachille [SP]

WBFF (FOX-45) 2000 W 41st St. Baltmore, MD 21211 (410) 467-5595 (410) 467-5093 [fax] Bruce Cunningham [SD] Amber Theohams[SA] Vince Villani [SP] Steve Penczek [SP]

#### WJZ (CBS-13) Television Hill Baltumore, MD 21211 (410) 578-7522 (410) 578-0642 [fax] mpupo@cbs.com Mark Viviano [SD] Mike Pupo [ESP] Stan Saunders [SR/SP] Stan Saunders [SR/SP]

Travis Thomas [SP] WMAR (ABC-2) 6400 York Road Baltimore, MD 21212 (410) 377-058 (410) 377-0493 [fax] martiyan@wmar.com Scott Garceau [SD] Adam Martiyan [SP] Lon Snyder [SP]

#### WJLA (ABC-7)/Newschannel 8

WJLA (ABC-7)/Newschar 1100 Wilson Blvd. 6th Floor Artington, VA 22209 (703) 236-9263 [fax] sports@wijla.com Tim Brant [SD] Greg Toland [SA] Keith Abemethy [SP] Alex Parker [SP] Ross MacCallum [SP]

#### WRC (NBC-4)

4001 Nebraska Ave NW Washington, DC 20016 (202) 885-4451 (202) 885-4002 [fax] wrcsports@nbc.com George Michael [SD] Lindsay Czamiak [SA] Joe Schreiber [ESP] Jeff Greenberg [ESP] Mallory Crossland [SP]

#### WTTG (FOX-5)

5151 Wisconsin Ave. Washington, DC 20016 (202) 895-3026 (202) 895-3010 [fax] feldyfox5@yahoo.com bill.kistner@foxtv.com Dave Feldman [SD] Lou Holder [SA/SR] Diane Roberts [SR] Bill Kistner [ESP]

#### WUSA (CBS-9)

4100 Wisconsin Ave. NW Washington, DC 20016 (202) 895-5600 (202) 363-6472 [fax] Brett Haber [SD] Joyce Jackson [SA] Levan Reid [SA]

### WHAG (NBC-25)

13 E. Washington St. Hagerstown, MD 21740 (301) 797-4408 (301) 745-4093 [fax] Shawn Stepner [SD] James Hill [SR]


#### WMDT (ABC-47) 202 Downtown Plaza Salisbury, MD 21803 (410) 742-4747, ext. 324 (410) 749-4777 [fax] sports@wmdl.com Nate Daugherty [SA]

#### Comcast SportsNet

7700 Wisconsin Ave. Suite 200 Bethesda, MD 20814 (240) 497-3401 (301) 718-3324 [fax] jyasharoff@comcastsportsnet.com Chick Hemandez [SA] Scott Hanson [SA] Brent Hams [SA] Kelli Johnson [SA] Jill Sorenson [SA] Sage Steele [SA] Michael Jenkins [SA] Russ Thaler [SA] Manus Payton [SA] Joe Yasharoff [AM]

#### Prince George's Co. Cable News 15

9475 Lottsford Rd., Suite 125 Largo, MD 20774 (301) 386-7627 (301) 322-6132 [fax] Dave Goldman [SD] David Barnes [SP] Chris Marks [SR]



### 2006 TERRAPIN FOOTBALL

	2006 CHRAPIN FUUTBALL					
2	DAY	DATE	OPPONENT WILLIAM & MARY	TIME 6:00 p.m.		
	Sat.	Sept. 14 Sept. 23	MIDDLE TENNESSEE at West Virginia FLORIDA INT'L	6:00 p.m. 7:45 p.m. 6:00 p.m.		
E	Sat. Sat.	Oct. 7 Oct. 14	at Georgia Tech* at Virginia*	TBA TBA		
	Sat. Sat. Sat.	Oct. 21 Oct. 28 Nov. 4	NC STATE* FLORIDA STATE* at Clemson*	TBA TBA TBA		
	<mark>Sat.</mark> Sat.	Nov. 11 Nov. 18	MIAMI* at Boston College*	TBA TBA		
	Sat. Sat.	Nov. 25 Dec. 2	WAKE FOREST* ACC Championship	1:00 p.m.		

Home games indicated by RED CAPS; *Atlantic Coast Conference game

ET.

Raiph FRIEDGEN Head Coach

7

Josh ALLEN, TB

David HOLLOWAY, LB

Stephon HEYER, 01