A Database Publication

A Data

Tomorrow's computers are here!

In-depth preview of the new Atari XE and ST series



I () AIA

MAG

(IF YOU'RE NOT YET AN

800XL; 1050 Disk Drive; Home Filing Manager; The Payoff; Demonstration Software. £269.99. (Normal cost £364.96).

The only way to make full use of ATARI USER is to become one. And the easiest way to do that is with ATARI Personal Computer Packs.

There isn't a better way to get into computers. There isn't a more comprehensive starter pack.

Only ATARI could give you a 64 Ram memory, cassette 'soundthrough' capabilities, a maximum of 256 colours on the screen at one time and 4 'sound' voices.

人 ATARI 800XL PERSON

COME

RIUSER

AZIAIE.

ATARI USER, STOP HERE.)

A choice of a 1050 Disk Drive or a 1010 Cassette Programmer Recorder and additional software.

No one else could offer you all this power at these prices.


And, as everything comes together, you can make the most of the unbeatable ATARI 800XL straight away.

Without doubt, ATARI Personal Computer Packs are the easiest way to get into computers.

The only difficulty is deciding which one. Now read on.

D NAL COMPUTER PACKS





Vol. 1 No. 1, May 1985

Managing Editor: Derek Meakin

Features Editors: Cliff McKnight

Mike Bibby

Editorial Team: Alan McLachlan

Kevin Edwards

Peter Bibby

Production Editor: Peter Glover

Layout Design: Heather Sheldrick

News editor: Mike Cowley
Advertisement Manager: John Riding

Advertising Sales: John Snowden

Editor in Chief: Peter Brameld

Editorial: 061-456 8835

Administration: 061-4568383

Advertising: 061-456 8500

Subscriptions: 061-4800173

Telex: 667664 SHARET G

Prestel Mailbox: 614568383

Published by:

Database Publications Ltd, Europa House, 68 Chester Road, Hazel Grove, Stockport SK7 5NY.

Subscription rates for 12 issues, post free:

£12 - UK

£15 - Eire (Sterling only)

£20 - Rest of world (surface)

£40 - Rest of world (airmail)

ABC Member of Audit
Bureau of Circulations

"Atari User" welcomes program listings and articles for publication. Material should be typed or computer-printed, and preferably double-spaced. Program listings should be accompanied by cassette tape or disc. Please enclose a stamped, self-addressed envelope, otherwise the return of material cannot be guaranteed. Contributions accepted for publication by Database Publications Ltd will be on an all-rights basis.

• 1985 Database Publications Ltd. No material may be reproduced in whole or in part without written permission. While every care is taken, the publishers cannot be held legally responsible for any errors in articles, listings or advertisements.

"Atari User" is an independent publication and Atari Corp (UK) Ltd are not responsible for any of the articles in this issue or for any of the opinions expressed.

News trade distribution:

Europress Sales and Distribution Limited, 11 Brighton Road, Crawley, West Sussex RH10 6AF. Tel: 0293 27053.

Profile

An in-depth look at the life and times of Jack Tramiel – and what his arrival will mean for today's Atari users.



Preview

We give you the lowdown on what to expect from the new Atari machines – both the 8 bit and the 16/32 bit range.



Special offers

Save money on a range of products – disc drives, modems and software packages.



News

Keep up to date with the latest happenings in the expanding world of Atari.



Attack Squash

An all-action game for you to type in and play. It even matches the level of difficulty to your level of skill.



Beginners

Don't worry if you're new to computing – this series starts you off on the ground floor.



Adventuring

We set the scene and ask: Have you got what it takes to survive in the fantastic world of adventures?

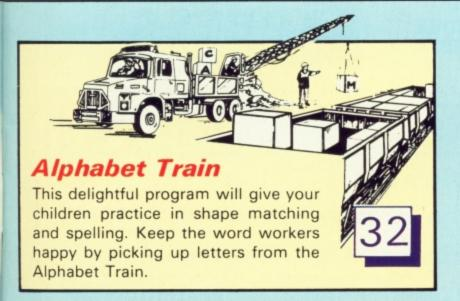


Bookshop

We've selected seven books about the Atari that deserve a place in your Atari collection.



contents





Sounds Interesting

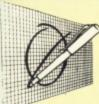
of ready-made Lots sounds for you to use in your own programs - or just sit and listen to them for fun.



Software

Our intrepid reviewers take a critical look at some of the latest Atari Software now in the shops.





Graphics

Default to Mode 0 in the first of a series about the Atari graphics modes.



6502

See how the chip at the heart of your Atari works - without even opening the box.



Hexer

You'll enter and run machine code with ease once you've typed in this useful utility program.



Microscope

Take a closer look at this simple reaction time program, then use it to see whether your own reactions are up to scratch.



Bit Wise

We lift the lid on binary notation in the first of our regular looks at the way the Atari works.



Mailbox

We've had lots of letters and enquiries already. Here's a few of the best.





Sounds

Read how to become a big noise in the Atari world as you are taken step by step through the SOUND command.



Order Form

Take out a subscription for Atari User - at a special introductory offer. Or buy this month's disc of listings.



Let's introduce ourselves .

WELCOME to the first edition of Atari User - the exciting new magazine for the whole range of Atari micros, written by Atari users for Atari users.

For years now we Atari aficionados have known that Atari's tremendous graphics and sound capabilities - plus the wide variety of add-ons and software - put them in a league of their own.

Now many more discerning micro users are waking up to this fact, and interest in Atari is soaring.

The latest Atari machines promise to totally dominate both the 8 bit and 16 bit fields. They are the most exciting microcomputer developments we've seen for a long time - as you'll gather from our previews. The tremendous interest shown

in these new models can only benefit users of the established range of Atari micros.

Certainly, Atari User will be catering for all Atari machines, old and new. Each issue will be packed with informative features, full length listings, hints and tips, hardware and software reviews, and all the latest news from the ever expanding world of the Atari. Beginner or experienced user, you'll always find something of personal interest to you in our pages.

Don't forget, though, this is your magazine. We're always willing to listen to your suggestions, so let us know what you want to see in our pages.

And we're on the lookout for new writers, too. If you have an article or program that would interest us, please let us know.



'ATARI'
MAIL ORDER
SPECIALISTS

SOFTWARE EXPRESS

INTERNATIONAL

BOOKS

TECHNICAL REFERENCES NOTES. 17.00	THE ATARI XL HANDBOOK 5.95			
ATARI ARCADE & GRAPHIC DESIGN13.95				
	COMPUTE!S GUIDE TO ADVENTURE GAMES 10 95			
	COMPUTER ANIMATION PRIMER. 19 95			
	POSTAGE + PACKING ON BOOKS. 75p			
PROGRAMS14.95				

INFOCOM'S INVISICLUES £7.10 PER TITLE + 25p P+P

UTILITIES

FROM O.S.S.

MAC 65 (ROM) & TOOLKIT (DISK)

BASIC XL (ROM) & TOOLKIT(DISK)

ACTION (ROM) & TOOLKIT (DISK)

FROM MMG

BASIC COMPILER (DISK)

MAGAZINES

ANTIC ANALOG PAGE 6

COMING SOON ATARI 520 ST

PHONE FOR DETAILS

GAMES SOFTWARE

DROPZONE C/D9.95/14.95
GHOSTBUSTERS DISK14.95
QUASIMODO c/D9.95/14.95
MR DO C/D9.95/14.95
ASYLUM (GRAPHIC ADVENTURE) 25.90 (DISK)
MINER 2049er12.95 ROM
HOMEWORD (WORD PROCESSOR) DISK
59.95

NEW OKIMATE 20 7 COLOUR PRINTER

NOW AVAILABLE£299.00

PERSONAL IMPORT & EXPORT SERVICE AVAILABLE

NOW OPEN ATARI SERVICE DEPARTMENT

SEND SAE FOR OUR PRICE LIST.
31 STONEYHURST ROAD
ERDINGTON, BIRMINGHAM B24 8HA


HOTLINE

(021) 384 5080

Profile

The dramatic change in Atari's fortunes has been due to one man — Jack Tramiel. This human dynamo is the best-known figure in the world of personal computing — and the most outspoken. The ex-inmate of Auschwitz who created Commodore, built it into a computing giant, initiated vigorous price-cutting, and rescued Atari with \$30 million of his own and a guarantee of an additional \$45 million. The story of Tramiel and how he fought his way to the top — and intends to stay there — is told by

MIKE COWLEY



The Man...aiming for another billion

A FORMER Commodore employee who ran afoul of Jack Tramiel was asked whether or not his ex-boss would make a good President of the United States.

"The trouble with Jack", he replied, "is that while he certainly has the ability, he just isn't democratic enough. Although he likes to do things for the people, he wouldn't want to be answerable to them".

This may simply have been a case of sour grapes. After all Tramiel's footprint still showed on the seat of the executive's trousers. But even those closest to Jack readily admit that he sometimes comes across like a wounded elephant, trampling underfoot everyone and everything in his path.

And this is why the new boss of Atari has the reputation of being the most feared – yet at the same time most respected – personality in the computer industry today.

When Jack Tramiel is around, he isn't just a man. In the language of the ghetto, he's THE man – and you'd better believe it.

At the end of a corporate battle

involving the head of the Tramiel clan it is said that he will not walk away until his victims' blood is splattered on the walls and the ceiling as well as the floor.

It is this ruthless approach – some would argue it's just good business – which enabled him to lead Commodore to become the first personal computer company to pass the magic \$1 billion turnover milestone.

And now he intends to serve up the same for Atari, the company which he had previously helped to bring to its knees.

Not that Jack Tramiel is overly concerned with what people say about his methods. He only cares for being a winner – so that end result for him will always justify the means.

"I believe business is war", is one of the Atari chief's favourite sayings. No one who knows him doubts his word.

Once asked to comment on the high turnover of executives while he was at Commodore — the standing joke at the time was you get a gold watch if you lasted a year — he said: "Our generals are all in the trenches —

so more of them get killed".

However when Jack Tramiel comes out on top he's not the only winner. For his entire business philosophy is based on the belief that the only way to make money is to give the customer true value.

"It is this more than anything else about Tramiel which bodes well for anyone who ever bought an Atari or is even thinking about buying one", an industry observer told me.

"With Jack you know he'll be in your corner fighting all the way. He's a street fighter from way back, and if he loses a few more executives than most along the way, he won't lose any sleep about it".

However those of his lieutenants who survive the rigours of the campaigns are richly rewarded for the absolute loyalty, supreme expertise and total commitment demanded.

More people at Commodore ended up millionaires in their own right than in any other high tech corporation in Silicon Valley. Bonus payments of up to 100 per cent of salary plus substantial allocations of shares saw to that.

"There's a touch of the godfather about Jack", said yet another Commodore man whose name never made the corporate roll of honour.

"His generosity knows no bounds, but neither does his wrath. You may not end up wearing a concrete overcoat, but the message is much the same".

Bald and rotund, at 55 years of age Jack Tramiel could be mistaken for somebody's favourite uncle. In fact he would not seem out of place dishing out bagels and lox behind the counter of a delicatessen.

It's only those heavily hooded shrewd eyes which provide the clue that here is a man whose character has been forged on the anvil of adversity – a man to be reckoned with.

As benefits a former New York cabbie, it doesn't take long to figure out that doing business with him will mean paying full fare — and not getting any change.

Yet those people who expect Jack Tramiel to surround himself with sycophants would be way off mark. For he enjoys nothing more than confrontation — "the more, the better" — with members of his team.

Constantly punctuating his remarks by banging his fist on the desk top, he demands ever more from his hard pressed executives. And with him it is argument he seeks, not discussion.

The people he most likes to have around him are the brilliant mavericks who do not always follow the rules.

Jack Tramiel, you see, is not entirely sold on rules. For rules often become orders which must be obeyed. And these, in turn, have been known to become excuses for some of the worst excesses of human behaviour.

And the young Jack knew only too well about these. Born in Poland, he was provided with a "ticket to hell" at the age of 11 when a number was burned into his flesh on entering Auschwitz.

He managed to survive the war as a slave labourer working on road construction – "they had to feed us or we wouldn't have been able to work".


Somewhat surprisingly Jack Tramiel insists he does not hate either the Germans or Germany today. In fact he chose to build a factory there close to an autobahn on which he had worked.

Asked why he would provide employment for the people who persecuted his race, he answered simply: "I live in the future".

At the end of the war he moved to the United States, joined the army there and learned to repair typewriters. It was this skill which was to set him on the road to joining the ranks of North America's self-made immigrant millionaires.

His wasn't to be an overnight rags to riches story however.

Once he became a civilian again he used his newfound skill to launch his



6We make computers for the masses, not the classes 9

own typewriter business in the tough, teeming Bronx neighbourhood much loved as the backdrop for gangster films.

Always an opportunist, he became one of the first to realise the potential of electro-mechanical adding machines.

In the mid-fifties Jack Tramiel and his wife Helen headed north to Toronto to open Everest Office Machines.

Securing the rights to a line of Czechoslovakian typewriters made the fledgling company so successful that it went public in 1962. And so the Commodore Portable Typewriter Corporation was born.

Three years later it nearly collapsed when its major backer, C.P. Morgan, was found to have built his business empire on fraudulent loans. In the wake of the adverse publicity Commodore was unable to get credit.

It was only an appeal by Jack Tramiel to financier Irving Gould which resulted in the company being bailed out at the eleventh hour.

To persuade the money man to come up with the lifeline, Jack turned over all of his stock with the proviso that some of it — an undetermined amount — was to be returned once Commodore was back on its feet.

It was only a matter of months before Jack Tramiel found himself once more with a piece of the action. So he adjusted his corporate gum shield and came out of the Commodore corner fighting.

Steering the company into the lucrative but volatile calculator market, he suddenly found himself at war for the first time with the big boys.

Texas Instruments was to eventually win the ugly battle for the main American market, leaving Jack Tramiel bloodied but unbowed. For he had already conceived the idea which was to enable him to make a triumphant comeback — a cheap computer for the masses.

Having at one time briefly considered buying Apple, he opted out in favour of setting up his own development team. And such was the excitement generated when he eventually unveiled the Commodore Pet that customers fell over themselves to pay for it in full in advance — then wait six months for delivery.

It wasn't long after that he decided to invade Europe, a place for which he has always had a soft spot.

Jack Tramiel remains convinced that the Europeans are much more appreciative of value for money than their brash American cousins – and that is what he was offering.

With no real competition facing Commodore in Europe in the late 70s, he was soon able to capture 80 per cent of the market in the UK and Germany.

So with booming sales on both sides of the Atlantic, his much quoted saying "We make computers for the masses, not the classes", became a fact of life.

In fact it was during Commodore's heyday that Jack Tramiel earned himself the reputation of being the source of memorable phrases.

"Business is like sex", he once told an interviewer. "You have to be involved".

And when discussing the possible threat of the MSX machines, he was moved to utter: "The Japanese are

coming - so we will become the Japanese".

ng

ed

ed

ce

15

elf

n.

at

in

ne

h

p

in

n

d

le

d

re

In

ıd

IC

Id

th

d

le

d

e

e

Yet it is his almost God-like commandment to Moses phrase — "It will be done" — which still echoes in the ears of his former colleagues.

When Jack Tramiel resigned from Commodore after an apparent disagreement with Gould, shock waves reverberated through the industry for months.

Now that Jack is back – this time at Atari – nothing much seems to have changed. Already members of his former Commodore clan – even some he unceremoniously dumped – have been clamouring to get back on board, such is the charisma of the man

When Warner Communications relinquished control of Atari to Tramiel few tears were shed. After all, the company had lost \$500 million in

1983. But the new boss is already forecasting billion dollar profits.

To achieve this he was soon seen to be resorting to his well proven methods. Within a month of taking over he had taken up the hatchet to reduce Atari's world wide staff from 5,000 to 1,500.

"Bodies were strewn everywhere", moaned one of the dear departed. And of the 40 buildings in the far flung Atari empire only seven still remain.

To ensure he maintains a permanent armlock on his new company, Jack Tramiel has placed his three sons in key executive positions.

Not that nepotism influenced this decision as Sam, Leonard and Gary are all time-proven executives in their own right. But their arrival has satisfied his Jewish desire for a close knit family unit. Yet his "family" is not

simply restricted to blood relatives. For he looks on every member of the Tramiel "war cabinet" as part of his immediate household.

No one – and that includes himself – will ever be found flying first class on company business.

In essence this is a reflection of the private face of Jack Tramiel, the man who enjoys nothing better than being at home with his wife eating Polish "peasant" food.

But a very close second comes his enormous appetite for business.

Now that he is armed with his new ST range of computers, he exudes the confidence of the general who has just been provided with the world's first nuclear missiles.

And with his finger on the button, the Apples of this world had better watch out.

Future looks very, very rosy

THE Atari computer is designed from the outset to be a complete personal computer, where virtually no extras are required to give you the facilities you want and need in a home computer.

For example, this article was written on an Atari 800XL 64k computer – whose keyboard is a joy to use – using Atariwriter, the excellent cartridge-based word processor program which even works on a 16k Atari using only cassette, if necessary, for data storage.

Many Atari owners are already aware of the chequered history of the company in the US, where the cut-throat competitive nature of the home computer market has seen the exit of Texas, Timex and Mattel from this battlefield over the last couple of years.

Now with Jack Tramiel's takeover of Atari, with his "business is war" philosophy, the company's expansion plans are based upon a distinct value-for-money policy where popular pricing rules the roost.

In Britain, unfortunately, Atari has always been regarded, purely in terms of computer sales, as less successful than other UK based companies, probably due to the old pricing policy where £300 to £600 was the Atari norm.

So the best home computer

By PHILIP MORRIS, Director, English Software

available lost out to the Spectrum, the Vic 20 and the Commodore 64. Sounds unbelievable doesn't it?

Anyway, the Lord works in mysterious ways, to quote a famous computer hacker, and the rest is now history.

Jack Tramiel moves in, takes over Atari, brings down prices in one or two fell swoops, making the best personal computer accessible to almost everybody.

OK, so Atari remains labelled with the games tag when, in fact, most home computers are used for entertainment anyway... rendering this label now pretty meaningless.

If you feel the need to use your computer for something other than games playing, and believe me, we all feel that need sometimes, then the Atari will help you compose music, design multi-colour graphic images, type letters (and articles) and much, much more.

This is the perfect place to encourage correspondence from readers who are using their Atari computers for applications that others might not have even dreamed of.

Let us now shatter some common

myths – that for instance the Atari cannot reproduce digitised sampled sound in the same way the Commodore 64 can. Well, in fact, yes it can. Games and other programs should be on the market this year that do feature high quality speech as an integral part of their action. Just wait and see.

Also, with the growth in the market for disc drives, the British Atari owner will fully begin to appreciate the great advantages of owning a reliable fast-access disc drive – fast, easy loading, and much more versatile than cassette.

Of course technology never stands still for more than 10 microseconds and the new Atari ST range represents a major step forward for Atari.

The future may lie in Atari's hands still . . . so where does that leave you, the user?

Well, obviously the software companies will always provide an ample supply of exciting and interesting software, with more and more UK companies now starting to manufacture add-ons and peripherals in much the same way as they do for other computers...cheaper RAM packs, cassette recorder interfaces, printer interfaces, and so on.

The future for Atari looks very, very rosy indeed. Roll on 1986.

THE ANATOMY OF THE ST

BRYAN WILLIAMS finds out why the new Atari ST machines are about to set the micro marketplace on fire

THE excitement surrounding the Atari ST range has not been seen in the computer industry for a long time. So what is it that has set the micro market on fire?

At the heart of the machine is the powerful Motorola 68000 micro-processor, already the de facto standard in 16/32 bit CPUs. Running at 8mHz, power and speed combine to give remarkable performance.

The new keyboard features a full typewriter layout with the addition of a cursor control section, a numeric keypad and 10 special function keys.

With the ST, Atari users have a built-in choice of language. The machine features not only a new version of Atari Basic but also Logo, the language much favoured in education because of its ease of use.

For machine language programmers, the 68000 is the obvious choice for the new generation of machines feature not only a new addressing modes and five different data types.

The three graphics modes give a choice of resolution. The intense colour display uses 320×200 dots with 16 colours on screen. The high resolution colour display uses 640×200 dots with four colours. For really high resolution, the monochrome

IF there is one single feature of the ST that has caused most healdines in the computer press—and created most consternation in the board-rooms of rival manufacturers—it is GEM.

The revolutionary, easy-to-use Graphics Environment Manager brings to the ST a new dimension in personal computing. What it is all about is described in the following pages.

display offers a staggering 640×400 dot display.

Sound is also prominent on the ST's list of features. The sound generator has three separate voices, each with its own pitch and volume settings. Waveform shaping controls make the notes sound as if they were played on a real instrument.

Another first for the ST is its built-in Midi interface which allows it to control many synthesisers used by today's musicians.

There's also an RS232C serial port

WHEN it arrives in Britain within the next few weeks the 520ST is expected to retail at between £600 and £700. The price will include a separate 500k $3\frac{1}{2}$ in floppy disc drive. This compares with £2,100 you have to pay for the 512k Macintosh, which has a similar operating system (but only allows a monochrome display), plus built-in disc drive and monitor. With the 520ST the monitor has to be purchased separately.

for modems and other serial devices and a Centronics parallel port suitable for dot matrix printers.

The ST can handle both floppy and hard discs. For floppies it has a built in port compatible with the 500k Sony $3\frac{1}{2}$ in drive. There's also a high speed hard disc interface with a data transfer rate of 1.3 mbytes per second.

Of course it wouldn't be an Atari without a joystick port, and the ST has two — one for the mouse which comes with the machine. With this, complicated keyboard instructions are a thing of the past. Simply use it to pull down a menu and select the item you want. If you've never used a

Language

Choose between Basic, the language of millions, or Logo, the educator's choice. Both are built in.

Microprocessor

The Motorola 68000 running at 8mHz gives a combination of power and speed.

Cartridge

Slot for programs and easy ROM expansion.

Keyboard


A full typewriter keyboard PLUS cursor and editing section, numeric keypad and ten special function keys.


mouse before, you'll be surprised at how much it simplifies your interaction with the machine. No more trying to remember whether it was Ctrl-K or Ctrl-Q that did what you wanted to do. Just point and click, it's that simple.

First in the range to arrive in Britain will be the 520ST, which has 512k RAM. Both it and the 128k 130ST have 192k ROM, expandable via the cartridge slot to a maximum of 320k.

With a list of features like these and a price well below comparable machines, it's no wonder the ST is causing such a lot of excitement.

Preview





New XE looks good – and IRST of the new-look Atari achines to hit the British market the 130XE. Like the previous It IS good!

FIRST of the new-look Atari machines to hit the British market is the 130XE. Like the previous generations of Atari — the 400/800, 1200XL and 600/800XL—it is based on the 8 bit 6502 chip.

In actual fact, the new machines use, the 65C02, a more modern version of the chip which has a few extra commands and uses less power.

The 130XE is far more than just a good-looking version of the 800XL. For one thing it has a massive 128k of RAM – together with many other new features, product improvements and manufacturer's cost reductions.

All of which will help to make it a winner right from the start.

It has a great degree of flexibility in its screen display found in no other product line. It has 16 screen modes — 11 graphics and five text — player/missile graphics and four voice sound.

On the outside there's a bright new design. The keyboard has been improved and feels better than ever, and the familiar function keys — Select, Option and so forth — are now positioned across the top of the keyboard.

If you're wondering about the cartridge slot – don't. It hasn't been forgotten. It has switched from the top of the machine to the back. So you'll still be able to run all your familiar cartridge software.

Another major difference between

the 130XE and the 800XL is that the new machine doesn't have the parallel input/output (PIO) connector on the back. However it should hardly be missed — Atari didn't use it for anything!

There will be two other machines in the XE range – the 65XE and the 65XEM.

The 65XE will have 64k RAM, and the 65XEM has a similar specification in everything except the sound.

You can think of the M as standing for Music, because instead of the standard four sound channels the XEM has eight channels and 64 harmonics. The superb quality sound is achieved by using a sampling rate of over 30kHz.

You may have read elsewhere of a 65XEP model. This was intended to be a portable version of the 65XE, but will not now be produced. However for those of you on the move, you may like to know that a 16 bit portable is promised instead.

One vital feature common to all in the XE series is compatibility with previous Atari machines — which means that the existing base of software, peripherals and applications will survive without growing obsolete. MENTION the Atari ST range and the chances are that within the next few seconds someone will say "GEM". The acronym on everyone's lips looks set to become the operating system of a whole new generation of micros, and with good reason.

Digital Research, the company that gave us what is arguably the least user-friendly operating system in the form of CP/M, is now set to unleash its Graphics Environment Manager and show that the leopard can indeed change its spots.

So while we're looking at the ST, let's look at GEM and what it will mean for Atari users.

In the days when CP/M was developed most programs had nothing more than text output. Consequently, it wasn't too difficult to capitalise on the Z80 architecture and produce an operating system which could be implemented on practically any Z80-based micro.

On the wings of this operating system such programs as Wordstar flew to fame. While it was undoubtedly a good program, it could never have achieved the eminence it did without CP/M.

Then came graphics. Suddenly the world was brighter for the user, but infinitely darker for the commercial programmer.

For while most machines incorporated primitives to print characters to the screen, the number of systems for handling graphics was almost equal to the number of brands of micros.

In crude terms, GEM is a graphics equivalent of CP/M, but this time not tied to a particular chip. However in order to do justice to GEM we need to consider another historical strand.

That is the one which stretches back from Apple's Macintosh to the research conducted by Xerox at Palo Alto. As Jack Tramiel has pointed out, GEM doesn't copy Macintosh so much as draw on the "desktop metaphor" which came out of the Xerox research.

Whichever way you look at it, the result is the WIMP philosophy – Windows, Icons, Mouse Programs. Because they share the same underlying ideas, GEM screens and Macintosh screens have a definite similarity.

Of course the major difference is

It's a GEM of an

ill

n

8,

ny

he

to

rd

/ill

as

to nd ch lly

ng

tar

ot-

er

did

he

ut

ial

ers

ns

st

of

CS

ot

in

to

es

he

lo

ut,

SO

ac

he

he

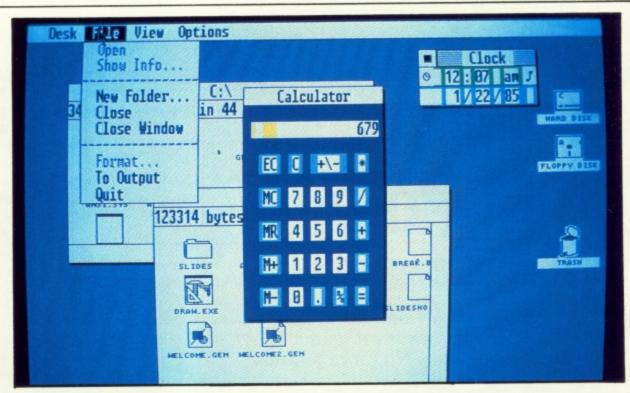
IS.

ne

nd

te

is



operating system!

portability. The mistake which Apple seems to have made is in assuming that the user friendliness is a function of the Macintosh, whereas it is actually a function of the underlying philosophy.

While the Macintosh is a delightful "one-off", GEM has the advantage that programs can be easily ported between machines which support the operating system — and this time DR haven't tied it to a particular chip.

For while Atari's ST range is the most publicised supporter of GEM, the system will become available on other 8088/8086 based machines. In

fact, since it's largely written in C, it could be implemented on any machine which supports a C compiler – which includes the Macintosh.

The advantages of a portable operating system might not be immediately apparent to the owner of a single micro. However when it comes to buying software the advantages become obvious.

Ian Turner, Ashton-Tate (UK)'s technical director, neatly summarises the advantage: "GEM offers an up-to-date, very user friendly environment vital to the continued development of complex integrated packages

like dBase III and Framework.

"For Ashton-Tate, which is not committed to a sole machine or system, GEM's easy portability strongly supports our future development strategy".

This means that with GEM on the Atari ST you can look forward to a wealth of powerful software while enjoying the acme of user friendliness.

More than 70 UK software companies ordered the GEM Programmer's Toolkit on the first day it was available in this country. Hence the ST shouldn't need to rely on imported – and therefore artificially expensive – software, as has the Macintosh.

All in all, the value for money offered by the Atari ST range and the advantages of GEM in terms of user friendliness and software availability look like producing a winning combination.

In the words of Sam Tramiel: "We chose the GEM interface because it represents the most advanced microcomputer technology for consumers to learn and use personal computers. It will help place Atari in a position to offer a powerful, easy-to-use personal computer at a low cost".

Unusually in the micro industry, this time the hype has an awful lot of truth in it.

AS an operating system, GEM interfaces between the user and the machine. However, what makes GEM different is its extreme user friendliness.

Traditional computer commands and keyboard entries have been replaced with easy-to-understand graphic images and an easy-to-use pointing device called a mouse.

Across the top of a GEM screen you'll see Menu Bars. Without once touching the keyboard, you can use the mouse to 'pull down' one of the menus and make a selection from it. It's as simple as that.

Organising your work is so much easier with GEM. By manipulating the screen display with the menu, you can collect a set of files into a folder, just as you might in your traditional filing cabinet. You can even put folders within other folders.

The GEM desktop also gives you access to the sort of tools you'd normally have on your desk like a calculator — no more searching through the desk drawers when all you want to do is one quick calculation.

Scissors and paperclips are also there, along with the most vital part of any office – the waste paper basket!

With GEM, moving information between files becomes much simpler. You can write the bulk of a report with your word processor, then 'cut and paste' into it information from your spreadsheet and database files.

To help you make the most of your Atari.

Why you should give your Atari

Disc Power!

Look what you get when you link your Atari to the versatile 1050 Disc Drive:

It's speedy!

You'll be amazed at how quickly your programs load and save. No more tedious waiting!

It's sure!

Disc systems are inherently more reliable and flexible than cassettes. No more lost files!

It's simple!

Despite its amazing capabilities, using the disc drive couldn't be simpler: it's easy to fit and even easier to operate!

With the 1050 comes DOS 3, Atari's latest disc operating system. Featuring a wide range of utilities, DOS 3 supports both single and dual density modes, so you'll be able to take advantage of the wealth of disc software that is now available.

And to get you going, we're offering £17 off this special disc starter pack!

The Pay-Off. An exciting adventure game that invites you to explore the dangerous streets of downtown New Jersey.

Home Filing Manager. A powerful database program that turns your Atari into a home filing cabinet.

Sound & Graphics Demonstration. See – and listen to – your Atari at its very best. Programs that stretches the power of your Atari to its very limits. An incredible experience!



Complete package only £19.99

Let your Atari teach you French, German, Italian, Spanish! Yes, you can turn your Atari into the world's most patient language teacher! Each pack in the "Conversational" series consists of five cassettes, designed to give you a thorough understanding of the language – ideal for studying before you go on holiday.

Normally £22.99 per pack.

Our price £18.99

Normal £195

Our £164 Inc.VAT

Save £35!

ATARI YOFA

Join the most powerful database eve de

MicroLink

What MicroLink can offer you:

- Registration on Telecom Gold plus your own mailbox and security password – for only £5 compared to the normal £40.
- The biggest bulletin board of them all with no waiting to take your place in the queue of callers.
- Direct contact, via electronic mail, with other
 users
- The ability to send and receive telex messages, both within Britain and all over the world.
- Free access to Microsearch, our unique product locater – an easy-to-use index of products, prices and availability. With powerful keyword searching, you find what you want within seconds.
- A chat service for real-time keyboard-tokeyboard communicating. Meet people with the same interests as yourself, share ideas and experiences.
- The latest news about all that's happening in the world of microcomputing. Read it on your own screen long before you see it on the printed page.
- Free software you can download directly into your micro – and save for your own use.

ri .. money-saving special offers from



Let your Atari be your passport into the exciting world of telecomputing!



Price includes VAT, post & packing

IT'S the fastest growing field in micro-computing. All over the world micros are talking to each other over the telephone line. As well as to the ever-increasing number of public and private databases, bulletin boards – and even giant mainframe computers.

We want all Atari User readers to share in the new technology that makes all this possible. So we're offering a unique starter pack at an unbeatable price. It gives you everything you need to get in touch with the big wide world outside:

- Modem
 - Software
 - Serial Interface

The modem is the amazing Miracle Technology WS2000. One of the most powerful on the market, it provides all the facilities you require. Yet it's simplicity itself to use. Just plug it into a standard British Telecom jack and you're away!

The package also features the superb Datari serial interface, which links the modern directly to the Atari's peripheral port without the need for the 850 serial interface.

The best hardware deserves the best software to drive it, and with the comprehensive Multi-Viewterm programs the package is complete. It supports all the standard baud rates - 1200/75, 75/1200, 1200/1200 and 300/300 full duplex.

Your Atari User package will allow you to talk directly to other computers, to send your own telex messages, to go tele-shopping – even to download free software programs directly into your Atari.

You will be able to join Micronet/Prestel, which will immediately open up to you a vast menu of 750,000 pages of information – instant world news, sports, holidays, hotels, train and airline timetables, all regularly updated.

And you can become one of a growing number of enthusiasts who are joining MicroLink, the giant database set up in conjunction with Telecom Gold, which is described more fully alongside.

But first, send for the Miracle package – and enter the fascinating, limitless world of communications!

everdevised for Atari users . . .

in association with

TELECOM GOLD

COMBINE the enthusiasm of thousands of micro users with the mainframe power and versatility of Telecom Gold and the result is a vast, nationwide communications link that will open up an exciting new world for you to explore.

Go online to MicroLink and you're immediately connected to a rapidly-develping network of information and personal computing power. And all you need to become part of MicroLink is your Atari computer and an appropriate modem and software, such as the Miracle package described on this page.

Communicating the MicroLink way is not only fast - it's much cheaper than you might expect. For instance, even if you live outside the London 01- call area you can still get direct access to the Telecom Gold mainframe computer at local call rates.

You can use your electronic mailbox to send a whole-page letter for less than the cost of a first class stamp. And you can send the same message to 500 different destinations in the UK for no extra charge. (It would only cost you 30p more to send 50 copies to your friends in Australia!)

And you don't need to be a computer genius to use MicroLink! You get instant access to dozens of services with plain English commands, or by selecting what you require from a simple menu.

And the cost of using MicroLink? Just £3 a month. Plus small additional access charges which are fully detailed in our information pack. To obtain your copy, just tick the appropriate section of the coupon on Page 61.

* Telecom Gold is the trademark of British Telecommunications plc.

Experience the thrill of a REAL arcade game at home!



No matter how many video games you've played, you've never seen anything like QIX. And no matter how many times you play QIX, you'll never play the same game twice because there are thrillions of possible patterns to play with.

This is the game every Atari user ought to have by his machine – so we're offering our readers £2 off the normal price.

£7.99

You don't just play QIX-you FEEL it!

Use the order form on Page 61

A message from ENGLISH SOFTWARE,

to all owners of
ATARI, COMMODORE 64, BBC B,
ACORN ELECTRON and AMSTRAD Computers...

Software companies grow on trees ... at least that's the way it seems from the number of new companies springing up every week!

ENGLISH SOFTWARE was launched three years ago with a smashing little game for Atari Computers called **AIRSTRIKE 1**, which quickly became one of the most popular U.K. programmed games for the Atari.

Then, as now, Atari Computers were amongst the most advanced on the planet, but they were a **TRIFLE expensive!**But we knew that prices would come down, and that more people would soon appreciate the great range of Atari software produced by **ENGLISH SOFTWARE.**But Atari owners **used** to be a funny lot, being heard to utter such gems as:

"It can't be any cop, if it costs less than £20"
Honestly, that's what they used to say! Anyway, in the face of this rather strange attitude, we went ahead and committed the ultimate sin:

ATARI GAMES AT £9.95!

We expected some slight resistance to these prices from Atari owners who only equated high quality with high prices, but we were wrong: Everybody thought the prices were great, **and** the games too!

We even produced the fantastic **ATARI.CASSETTE ENHANCER** at £7.95, a superb utility program for **BASIC** programmers.

So now, for those of you who might have missed out on **all** our excellent Atari titles, we are releasing something very, very special:

ATARI SMASH HITS Volumes 1, 2 and 3 from ENGLISH SOFTWARE.

Five great games on one cassette for only £14.95, or on disk at £17.95!

Each cassette features our top-rated **JET-BOOT JACK** plus four other popular titles. So now you have no excuse to miss out on the best range of U.K. produced Atari 400/800/600XL/800XL software for 32K machines. If your dealer does not yet have them in stock, ask him to order them from his nearest Atari wholesaler. It will be the best Atari buy **YOU** will make all year!

We have also just released **COLOSSUS CHESS 3.0,** the best chess program available anywhere for Atari 400/800/600XL/800XL computers with 48K. Very powerful, with lots of excellent features.

For our good friends with other home computers, our programmers are busy producing original games for you as well. They are all illustrated on this page. **HENRY'S HOUSE** on the Commodore 64, and **JET-BOOT JACK** on the Electron are now available at selected branches of **W.H. SMITH.**

Selected English Software titles are available at: HARRODS and selected branches of: LASKY'S, BOOTS, GRANADA COMPUTER STORES, CO-OP STORES, THE SILICA SHOP Mail Order and Retail and all good software stores.

THE ENGLISH SOFTWARE COMPANY

1 North Parade, Parsonage Gardens, Manchester M60 1BX

TRADE ENQUIRIES WELCOME: 061-835 1358

















New deal on prices promised

A NEW deal for Atari users world-wide has been pledged by Jack Tramiel, the American entrepreneur who recently took control of the ailing corporation.

The man who turned Commodore International into a billion dollar success story has now predicted he will achieve the same for Atari.

And, along the way, he has promised continuing price benefits for the 21 million users of the corporation's products.

"I place my money where my

ON the day he started out

in business more than 25

years ago, Jack Tramiel

devised his own work

ethic. And he has fol-

lowed it religiously every

things the way they were

done in the past, always

'Never settle for doing

day since. It is this:

DRIVE FOR EFFICIENCY

mouth is", he insists.

"Since I acquired the Atari Corporation, prices of our computers have been nearly halved. And that is entirely as it should

"We're in the business of people's technology. And as Henry Ford said before me, 'For every dime you remove from the cost pyramid a whole new stratum of buyers are revealed'.

"I believe it and that's how this business is going to be from now on".

find new ways to do

things better, more effic-

iently. Our customers are

mature and intelligent

people; we must give

them the best for their

hard earned money

because, if we don't, they

will know we have

cheated them".

The reason for giving a public

undertaking to his customers is that Jack Tramiel is angry about what has been going on in the personal computer marketplace.

"Too many people have got too fat out of this business", he insists. "But the consumer is catching on".

Warning

And he also took time out to issue a warning to the would be competition here in the UK that Big Jack Tramiel has them in his sights.

"There are one or two people who think they can outsell or out-produce me", he says. "Well, let me tell you that just one of my worldwide plants churns out more than the next top three UK companies put together.

"Technology is what this decade is about", he adds. "I've given this notion to my factories out in the Far East. They're gonna produce it at the price the man next door can afford".



Massimo Ruosi, Atari's European general manager

Big sales ahead

ATARI'S newly-appointed European general manager, Italian Massimo Ruosi, has forecast spectacular results for his "patch" during 1986.

"Next year the European market is going to be bigger than the States", he claims. "It should top around six million units".

All aboard the Atari Y leading high street bandwagon gup to board the Atari

MANY leading high street retail chain stores are lining up to board the Atari bandwagon once the ST range starts rolling off the production line this summer.

Among the big names likely to be stocking the new Atari lines are W.H. Smith, Boots, Curry's and Lasky's.

All four have expressed interest in, or have been engaged in negotiations about, the Atari ST range.

John Rowland, computer merchandising controller at W.H. Smith, was very enthusiastic about the Atari's chances when interviewed recently on TV.

He said he would be selling

the ST range in his retail outlets first, "then if it proves itself and lives up to its promise I think we'll put it into our business centres as well".

A Lasky's spokesman said: "It seems very likely that we'll be stocking the new computers, but then we are a bit biased as we already sell more Ataris than Spectrums.

"The Atari 800XL has done extremely well and we expect the same from the new products, judging by their specifications".

Boots confirmed it was discussing the possibility of

stocking the new range with Atari, and Curry's merchandising operations director Simon Williams said: "The product looks extremely interesting.

"We are hopeful about stocking it and at the moment are in the process of finalising our negotiations with Atari".

Meanwhile Atari chief Jack Tramiel maintains his company will have captured a quarter of the British home computer market by the end of the year if not sooner.

He predicts sales of 200,000 Atari ST computers here in the next 12 months.

SOFTWARE ON THE WAY

AN impressive list of software houses is working on products for the ST range, according to reports from the US.

Heading the list is Microsoft, which is said to be converting its range of Macintosh software to take advantage of the ST's superior colour display.

Several of the country's top games companies have taken to the ST – among them renowned producer of flight simulators Sublogic, leading education software house Spinnaker, graphics specialist Penguin Software, and Microprose whose games have been brought to Britain by US Gold.

May 1985 ATARI USER 17

Atari Logo nominated for top award

gram Atari Logo has been nominated for the British Microcomputing Awards 1985 in two major categories.

It has been shortlisted for both the Home Software class and Thames Television's Database Home Software of the Year award.

Recognised as the Oscars of the computer industry, the **British Microcomputing Awards** this year attracted more than 1,000 entries.

Organised by Personal Computer World, The Sunday Times and Thames Television, the awards seek to define technological excellence and value for money for the consumer.

All the shortlisted products are to go before a panel of judges who will then select the top three finalists in each category and ultimately the outright winner.

Judges for this year's awards include Robin Bradbeer, David Fairbairn, director NCC, Dr Ewan Page, president BCS, Janet Rothwell, NCC, John Turnbull, NCC, Philip Virgo, manager NCC Microsystems Centre, and Ian Werblow, president Computing Services

The winners will be announced at a ceremony hosted by Sir Alastair Burnett in The Park Lane Hotel, London, in

At that time each finalist will receive a framed certificate, with specially designed award trophies for the eventual win-

The proceeds of a souvenir brochure to commemorate the ceremony are to go to the Concerned Micros in Education and Training charity.

ATARI technology is helping Britain's dairy farmers manage their herds more efficiently.

The 800XL is at the heart of a computerised animal husbandry system designed by milk yield monitoring and feeding technology experts Hunday Electronics.

The £1,495 Hunday Baby system - which includes computer, printer and software - is for dairymen with small herds of 20 or more cows who can't afford more expensive technology.

Hunday says it provides 90 per cent of the benefits of larger computerised dairy management packages and should pay for itself inside two years.

Efficient

The system, linked to electronically operated feeders, monitors yield and feed for each cow, enabling the farmer to set the most efficient feed supply for his animals individually.

It provides herd summaries showing cow performances, feed requirements and margin over concentrates, individual cow records and action lists for day-to-day herd management.

Hunday managing director Nick James told Atari User: "We chose the 800XL because we wanted a machine with a high level of programming language and a variety of software.

"In other words, the farmer is able to also run business software like accounts and word processing from sources other than ourselves.

"An additional bonus with the Atari is that while the farmer can use our system to manage his dairy herd more efficiently, the computer is also a family entertainment source on which his kids can play games when it isn't being used to monitor the herd".

Now link up with Prestel

THE 300,000 pages on Prestel have at last been fully opened up for Atari owners by modem manufacturer Miracle Technology.

The new Multi-Viewterm/ Datatari modem interface and software package makes all Prestel facilities available to Atari users who previously have had to make do with the limited access afforded by the 850 interface. Now the older interface - restrictive because of its inability to handle split baud rates - is no longer necessary.

The package allows baud rates of 1200/75, 75/1200, 300/300 and 1200/1200 and includes both Atari 13-way peripheral port plug and standard 25-way plug to fit the world standard modem from Miracle themselves, as well as many other modems.

The Datatari interface and

Multi-Viewterm disc-based software also give the Atari owner access to other previously inaccessible viewdata systems, electronic mail, telex, database and user-user communications, plus telesoftware downloading.

The package can be used with Atari models 400, 800, 600XL, 800XL, 65XE, 65XEM and 130XE and costs

Does your micro go bump in the night?

IT seems that Atari computers along with ghoulies and ghosties - may be among the things that go bump in the night.

A scientific body which normally investigates strange phenomena ranging from the Loch Ness monster to UFOs has turned its attention to the machines.

Roger Morgan of the Association for the Scientific Study of Anomalous Phenomena (ASSAP) has written to Atari User for help with his research.

"Can I appeal to readers for any information, at first or second hand, no matter how bizarre, concerning unexplainable malfunction or unexpected output?" he asks.

Contacted at his London home, he explained: "We are looking for things like strange messages suddenly appearing on screens".

ASSAP, founded three years ago, has some 300 members across the country who devote much of their spare time to serious investigation of the paranormal and related fields.

It was recently called in to investigate reports of hauntings at Marylebone magistrates court and has developed an infra red video recorder to assist in its

Why has ASSAP suddenly become interested in com-

'We feel they are a valid subject in the light of the fact we have collected some very interesting data from things run on electricity", says Roger Morgan.

Secretary of ASSAP is Dr Hugh Pincott who also believes computers may well act as for psychic vehicles phenomena.

"A particular interest of mine is regressive hypnosis where people reveal what apparently happened to them in past lives.

'Now one of the areas under investigation is the possibility of a cosmic database - a sort of big computer in the sky".

ST range on schedule

ATARI has scornfully dismissed Sir Clive Sinclair's claims that its ST range may never reach the market-place. In a recent interview Sir Clive said: "I'll bet you £100...£10...10-1...not a chance. I don't think it will appear at all".

But Atari UK product manager Jon Dean countered: "He's a great one to talk about products not being delivered on time.

"There is no foundation for Sir Clive's comments whatsoever. The product will be available here late June or early July as we have said all along".

Dean also scoffed at Sir Clive's comment that the ST ''doesn't have any software''. He recalled that Atari boss Jack Tramiel said as long ago as January that "by May we will have 25 to 30 ST software packages ranging from graphics to entertainment". That still holds.

And Dean added that so far 50 of the \$4,500 development machines have been supplied to US software houses and would soon be available in the UK.

Chat show goes live on Prestel

MICRONET has launched a major innovation in interactive viewdata – the first live programme on Prestel to be scheduled on a regular weekly basis.

Celebrity Chatline gives micro owners their first chance ever to interview well known personalities direct from their home computers over the Micronet system.

The service is a development of the highly successful Late Night Chatline which is second only to Micronet itself in the Prestel Top Ten of most popular areas accessed.

Celebrity Chatline is similar to Late Night Chatline's CB-style on-screen chat facility, except that Micronet editor David Babsky travels to the homes of selected celebrities.

As Micronet members electronically send questions on special message frames, the night's celebrity replies on-line straight away via his own home computer.

One of the first guests on Celebrity Chatline was Derek Meakin, managing editor of Atari User who commented: "It was gratifying for Database Publications to be chosen to help launch this exciting new development.

"This is yet another example of the pioneering spirit behind the Micronet operation and helps to explain why micro users are joining in ever-increasing numbers".

Celebrity Chatline is on Micronet 800 every Wednesdav between 7 and 8pm.

Minding the store

ATARI computers play a vital role in the day-to-day operations of leading mail order house Maplin Electronics.

An 800XL ensures efficient stock control in each of the firm's five high street branches.

And another Atari "minds the store" at weekends down at the company's Essex HQ.

Software for the system was custom designed by Keith Watterson, stock controller at the Manchester branch.

He told Atari User: "Although it's written in plain old Basic, the software runs fast enough for our needs and has been a big help in terms of efficiency.

"All the items in stock carry a code and every Friday we check the shelves to see what we're low on. A list of what we need for the following week is compiled and sent via our 800XL and modem to our mainframe at Rayleigh.

"The PDP computer at headquarters also handles orders placed directly by clients who own 300/300 baud modems and use our Cashtel facility.



THE Atari starter pack, which offers £200 worth of value for only £129.95 is creating record sales.

The pack combines an 800XL 64k computer with a 1010 program recorder and cassette versions of Invitation to Programming, Pole Position and a graphics demo.

Recognising that many customers want to use the greater flexibility and durability of disc drives compared with cassettes – but at prices they can afford – Atari also combined an 800XL with the 1050 disc drive and two discs containing Home Filing Manager along with The Pay-off game and graphics demonstrations.

At £249.99 this means a

Pack hits jackpot

saving of £115 on the individual prices.

Atari UK marketing manager Rob Harding commented: "We believe that the first-time consumer is no longer satisfied with anything less than a 64k machine. They also require a package that can be used immediately — like our starter packs.

"A major Atari objective this year is to increase disc drive penetration of the market because of their superior performance".

Rotterdam HQ for European operation

A MAJOR reorganisation of Atari Corporation was undertaken before the European launch of the new range of personal computers.

This has included centralisation of all European warehousing, distribution and administration functions in Rotterdam.

Atari Corporation chief Jack Tramiel explained: "From now on we are treating the European market in exactly the same manner as we treat the United States – that is as one single market.


"We believe the market will be dominated by multi-national companies achieving world wide economies of scale and with access to world-wide resources. Our structure will reflect that objective with the most modern, efficient and cost effective central distribution and administration system capable of handling volume sales".

Simon Westbrook, UK managing director, said: "All the other European operations of Atari have now adopted this pattern, with the UK being the

last to do so.

"The requirements of our trade customers in terms of deliveries will be met through computerised call-off procedure linking factory production with the Rotterdam warehouse.

"In this way inventory control will be extremely tight and will slash inventory carrying, and therefore total costs".



Attack Squash is just one of over 20 games listed in "The Atari Book of Games" by Mike James, S.M. Gee and Kay Ewbank. We're grateful to Granada Publishing for permission to reprint it here.

18 REM ATTACK SQUASH

15 DIM B\$(4)

28 GRAPHICS 1+16

48 CH= (PEEK (186) -8) *256

58 CHORG= (PEEK (756) *256)

60 FOR I=0 TO 511

78 POKE CH+I, PEEK (CHORG+I)

88 MEXT I

98 GOSUB 1588

100 H=0

118 HT=8

128 D=19

130 BALL=0

148 C=2

150 GOSUB 450

198 X=18

200 BALL=BALL+1

210 IF BALL>10 THEN GOTO 890

228 A=18+INT (RND (8) *6)

238 B=2

248 V=1

258 W=1

268 Y=D

270 DOCTTTON

270 POSITION 3,21 286 PRINT #6;"BALL ";BALL;

290 GOSUB 1010

300 POSITION X,Y:PRINT #6;B\$

310 POSITION 12,21

328 PRINT #6;"HIT ";HT

340 G05UB 620

360 IF B+W()Y THEN Y=D:GOTO 298

378 GOSUB 2588

388 POSITION X,Y

390 PRINT #6;" ";:REM 3

400 GOSUB 620

410 POSITION A, B:PRINT #6;" "

428 IF D(19 THEN D=D+1

438 H=8

448 GOTO 288

458 REM COURT

480 FOR I=0 TO 19

498 POSITION I, 0: PRINT #6; "5";

500 NEXT I

518 FOR I=0 TO 19

528 POSITION 8,I

538 PRINT #6;"\$"; 548 POSITION 19.1

550 PRINT #6;"\$";

568 NEXT I

578 RETURN

620 REM BOUNCE

650 POSITION A.B

660 PRINT #6;" "

678 A=A+V

688 B=B+W

698 IF A=18 OR A=1 THEN V=-V:GOSUB 200

9

700 IF B=1 THEN W=-W:GOSUB 2000

710 IF B+W=Y THEN GOTO 770

748 POSITION A,B

750 PRINT #6; CHR\$ (5+128)

760 RETURN

770 R=A-X

788 IF R(8 OR R)2 THEN GOTO 748

screen - which makes returning the ball more difficult. If you then miss a shot the ball will move back one position, making it

the

me,

the

or

ted

t of

vou

ets

tart

will hat

nich

bat

and

left

t by

OW

the

. It

the


It.

You score a point for every hit and you will be served a total of 10 balls. Information about the number of balls played and hits scored is displayed on the screen continuously.

This program is a fairly straightforward application of the Atari's user-defined graphics. Only two new characters are defined - the solid block for the court sides and the round ball shape - so you should be able to follow the details quite easily.

Another feature to note is the way the sound is used to make the bounce of the ball seem more positive.

If you want to see the effect of leaving the sound out change line 2000 to RETURN.



SUBROUTINES

- 15 Sets up variables and graphics characters. Sets up court and balls. 150
- 200 Main play loop.
- 450 Draws court.
- 620 Bounce routine.
- 770 Moves bat up screen.
- 890 End of game prints final score and offers another game.
- 1010 Subroutine to move bat. 1200
- Blanks left of bat. 1250
- Blanks right of bat. 1500
- Defines graphics character for solid block. 1600
- Defines graphics character for ball. Change to RAM character set. 1700
- 2000 Sound routine for hit. 2500 Sound routine for miss.

798 W=-W 888 GOSUB 2888 819 H=H+1 820 HT=HT+1 838 IF H()1 THEN GOTO 728 848 H=8 850 IF D)3 THEN D=D-1 860 POSITION X,Y 870 PRINT #6;" ";:REM 3 888 GOTO 768 898 FOR Z=1 TO 1000: NEXT Z 988 GRAPHICS 8: POSITION 18,18 918 PRINT "You Scored ";HT 950 PRINT "ANOTHER GAME Y/N "; 960 DIM A\$(1) 978 INPUT AS 988 IF A\$="Y" THEN RUN 998 PRINT "" 1888 END 1848 IF K=7 AND X 16 THEN GOTO 1288 1858 IF K=6 AND X>1 THEN GOTO 1258 1060 RETURN

1200 POSITION X,Y

1219 PRINT #6;" "; 1228 X=X+1 1249 RETURN 1250 POSITION X+2, Y 1260 PRINT #6;" "; 1270 X=X-1 1290 RETURN 1500 POKE CH+ (ASC ("\$") -32) *8+0, 255 1510 POKE CH+ (ASC ("\$") -32) *8+1,255 1520 POKE CH+ (ASC ("\$") -32) *8+2,255 1530 POKE CH+ (ASC ("\$") -32) *8+3, 255 1548 POKE CH+ (ASC ("\$") -32) *8+4, 255 1550 POKE CH+ (ASC ("\$") -32) *8+5, 255 1568 POKE CH+ (ASC ("\$") -32) *8+6, 255 1578 POKE CH+ (ASC ("\$") -32) *8+7,255 1688 POKE CH+ (ASC ("X") -32) *8+8,68 1618 POKE CH+ (ASC ("X") -32) *8+1, 126 1620 POKE CH+ (ASC ("X") -32) *8+2, 255 1630 POKE CH+ (ASC ("X") -32) *8+3, 255 1649 POKE CH+ (ASC ("X") -32) *8+4,255 1650 POKE CH+ (ASC ("X") -32) *8+5, 255 1668 POKE CH+(ASC("X")-32)*8+6,126 1670 POKE CH+ (ASC ("X")-32)*8+7,68

1700 POKE 756, CH/256

1710 POKE 752,1 1720 B\$="\$\$\$" 1730 RETURN 2000 SOUND 8,80,10,8 2018 FOR T=1 TO 10: NEXT T 2828 SOUND 8,8,8,8 2030 RETURN 2500 FOR I=1 TO 10 2510 SOUND 0,160,10,10 2520 GOSUB 2000 2530 NEXT I 2540 RETURN



Programming is easier than you think — and doubly so if you follow MIKE BIBBY's crystal clear guide through the micro jungle

I DON'T know who you are. You might be a wife whose Atari owning husband is away at work, or a father who is trying to come to terms with his daughter's Christmas present. Alternatively you might be a teacher who has just been "computerised".

Whoever you are, the fact that you are reading this article tells me your guilty secret: You want to be able to program the Atari micro.

But how to begin? You must have noticed that some people take to computing like ducks to water, or an output port to an interface, as they would say.

Words like byte, strings and user-defined functions flow freely from their lips. They pass parameters and handle interrupts with ease, then get their hands on the peek and poke in a way that beggars belief!

You, I take it, are not like that. You are not a computer "natural". But you would dearly like to be. Well fear not, this series is for you, and it was written by one of your kind.

I, too, have sat at a keyboard, watching the cursor without having any idea of what to do next (or even knowing it was called a cursor).

I also know what it's like to have someone explain something to me in the "simplest possible terms" and still find it way above my head. Yet I now programme reasonably well...and so can you. Read on!


Let's assume for a start that you are seated in front of the computer which is already plugged in, connected to the TV and tuned in correctly.

Some versions of the earlier Ataris



will need a Basic cartridge plugging into the left cartridge slot. If your Atari is of this sort, make sure the cartridge is in. And that is the end of our assumptions.

The "On" switch is a rocker switch at the rear of the computer on the left. Reach over and switch on (and the TV if necessary). You'll hear some buzzing from the speaker of your TV and then the message READY will appear, together with a rectangular blob, the cursor.



If you're lucky enough to have a disc drive attached, keep it switched off for the moment – you won't need it.

The READY message is called the prompt. This indicates that the micro

is ready for you to type in some information. Try typing in two or three letters – just part of the alphabet for the moment, please.

You should soon see that the cursor indicates the position at which the next letter will be printed on the screen.

Before we type any more, let's examine the keyboard. Fundamentally, it is a standard typewriter keyboard surrounded by several additional keys. Notice that the computer has a O (zero) key and another key for the letter O.

You must keep the two separate: 0 for numbers, O for words. I guarantee that a lot of your early errors in programs will be caused by typing O instead of 0!

On the same lines, notice that there is a 1 (one) key. Make sure you do not use I. (Incidentally, a lot of your other early errors in your computing career will be from misreading 1 as I and vice-versa.)

Other keys are labelled by words such as Shift, Esc and Return. Let's

introduce a convention to make life easier: If I want you to press the key labelled Return, for instance, I will ask you to press:

[Return]

If I ask you to type RETURN you have to type **R**, then **E**, then **T** and so on. The symbols [] enclosing a word indicate that you are to press one key with that word on it. You do not spell it out.

Now Return is quite an important key. We use it in a similar manner to the return key on an electric typewriter, to ensure that the typing continues on a new line. It is far more important than that, though. Return not only gives you a new line but also sends the message typed into the computer to be acted upon.

If you have been following so far, you should have typed a few letters on your screen so that it looks something like:



If not, type a few letters now. Next, press [Return]. Odds on, you'll get a message back from the computer saying:



Don't worry about the ERROR message. You can't hurt the computer by accidentally mistyping something, so feel free to experiment.

All that ERROR means is that the computer doesn't understand the words you've just sent it. You see, it needs to be spoken to in its own language, which is called Basic.

However learning Basic isn't like learning a genuinely foreign language. Basic is very similar to English but it only allows selected English words – called keywords – to make things simpler for the computer.

This, by the way, is the reason I

As far as the computer is concerned "end" and "END" are different words...

said that it was odds on you would get ERROR returned from the computer.

You might, by chance, have hit on a Basic word. For example, in Basic you can mark the end of a program with END. The people who designed Basic could have chosen the word FINISH to do this. Type:

END

and press [Return]. Then try:

FINISH

and press [Return]. Note the difference:



Admittedly, END doesn't accomplish very much – after all, you haven't anything in there to end, have you? – but at least the computer doesn't hurl the message ERROR at you as it did with FINISH. This is because END is a Basic word, while FINISH isn't.

So far, your typing should have been appearing in upper case, that is capitals, only. Let's investigate.

If you look at the lower right-hand corner of the keyboard you will see the keys Caps and Shift. All the letters of the alphabet that you type will appear in capitals, unlike a typewriter which prints in lower case unless you hold down the shift key.

In this state, which we call "Caps Locked", pressing a key with two characters marked on it will cause the lower character to appear on the screen. To obtain the upper character, press the key while at the same time

holding Shift down. For example, pressing:



will give you 6 on the screen while pressing:



and [Shift] will give you & on the screen.

Here I introduce a convention: If I want you to press two keys at the same time, I join these keys with +. To enable the keyboard to function as a normal typewriter press [Caps]. If you type now, you will find that the alphabet appears as lower case unless you press [Shift] down with it, when it will appear as capitals. Remember, if you want to get onto a new line, just press Return and ignore any resulting ERROR message.

If you press [Caps] once more you'll be back to the situation when you switched on, with the alphabet appearing in upper case whether you press [Shift] or not.

Press [Caps] once more and the letters will once more appear in lower case until shifted, and so on.

At the moment the keyboard should be acting like a typewriter – giving upper and lower case. If not, press [Caps] once more.

Get onto a new line by pressing [Return] and type:

end [Return]

You should get ERROR, which proves that, as far as the computer is concerned "end" and "END" are

different words. It recognises "END" as the Basic keyword but not "end". This is the reason for the Caps key. If you have this on, you automatically type in letters of the alphabet in capitals, so preventing you from mistakenly entering "end" instead of "END". For the present I am going to assume that all your typing is done with Caps on. If it is not on at the moment (which it won't be if you have been following), just press that key once to rectify the situation.

You've probably noticed that holding a key down for more than a fraction of a second causes that letter to repeatedly type itself out on the screen. If you haven't try it now. This behaviour is known as the autorepeat.

By now you will have probably filled up a screenful of text and seen the scrolling action demonstrated. If not, press [Return] several times in succession or, more sophisticatedly, hold [Return] down and let the auto-repeat do the work for you. As

you'll soon see, scrolling is when the top of the screen rolls up to allow more typing at the bottom.

You could, if you wanted, clear the screen like this, by keeping [Return] down until everything scrolls off the screen.

An easier way to do this is to press the [Shift] key together with the key marked [Clear], which you'll find in the top row of keys on the right. Try it

You can achieve the same effect by using the [Control] key instead of [Shift]. So [Control] + [Clear] will see the screen off, too.

[Control] is quite an important key. Just as we can combine shift and the alphabet keys to alter what we get in the screen (capitals instead of lower case), so we can combine [Control] and other keys to give special effects.

Try [Control] + 2. The micro should beep at you. We'll look at other uses of Control later.

To conclude this preliminary examination of the keyboard, I

suggest that you clear the screen if necessary, then type in a few letters (without pressing [Return]). Now press [Delete] once. The last letter you typed should disappear, its position being taken by the cursor.

If you keep [Delete] down, the auto-repeat will function and erase your whole line. You can use this to correct typing errors. Simply erase back to the mistake and retype.

This is just one form of what is called screen editing. There are other ways, involving the →, ←, ↑, ↓ and [Insert] keys, but these can wait a while.

Right, it's a computer so let's get it to compute. But don't worry, this isn't going to turn into a mathematical treatise. After a brief but necessary foray into simple sums, this article is thoroughly non-mathematical.

Before we start, let me give you a warning. The computer will do exactly as you tell it but only what you tell it. It's a very literal machine and in this respect is like my daughter on a

High Quality - Low Cost

ATARI 400, 800, 600XL & 800XL

SOFLOW software

162 Leicester Road, Narborough, Leicestershire. Tel: (0533) 863310



WHY NOT...

Learn with your Atari?

Your Computer is a superb Teacher - look at our range of EDUCATIONAL SOFTWARE _____

SOFTSWOT *MATHS 1 - GEOMETRY ENGLISH*

£9.50 nine programs four programs

'O' Level revision/learning aid.

With voice soundtrack

TARITEACH

£6.50

GEOGRAQUIZ 1 - Great Britain & Ireland

2 - United States of America

3 - Europe

4 - Asia

HISTORY MAKERS

Learn the famous names

FAMILY FUN

£6.50

DOODLEBUG 4 LETTER WORD Drawing fun for all ages "Mastermind" type word game

Write or phone for further details.

All games are available on cassette only and require 16K Ram and BASIC cartridge.

Free post and packing. Trade enquiries welcome.

WEE!!

GIVE YOUR COMPUTER LIFE! MAKE IT TALK TO YOU WITH A SPEECH SYNTHESISER

ALLOPHONE BASED WITH INFINITE VOCABULARY PROG. INFLECTION PLUS MANUAL PITCH CTL C/W WITH DEMO SOFTWARE AND EXTENSIVE MANUAL. only £29.95

CASSETTE INTERFACE - use with standard recorder instead of 1010/410. Includes remote ctl. relay and audio channel (for stereo recorders). State whether 5 pin DIN or min. jack plugs. £18.95

PRINTERFACE - drives CENTRONICS type printers from AtariWriter and BASIC/ASS. LPRINT, LIST P., PRINT#etc. Uses 1 joystick port only. C/W 1 metre lead & autoboot software on cassette. £29.95

MAINS CONTROLLER - each unit switches two standard 3-pin MAINS sockets (1 kw each). Two units cascade for 4 independent switched sockets from 1 joystick port. Manual override and opto-isolation protect you and your ATARI computer £44.95

EXPANSION UNIT and plug in modules available for 600/800XL

Prices inc. VAT & p/p. Large SAE for details

W.E. ELECTRONICS,

19, North Street, Emsworth, HANTS Tel: 02434 77613

Beginners

mischievous day:

if

rs

er

ts

10

se

to

se

is

er

it

't

al

ry

is

a

it.

is

a

When asked to put on her pyjamas for bed she did exactly as she was told. Of course, I hadn't asked her to take her other clothes off first, had I? You can imagine the results...

Similar things happen with the computer. Say we want the computer to calculate 2+2. Not only do we want it to do the sum but we want it to tell us the answer when it's done it.

We instruct the Atari to write things on the screen with the Basic word PRINT. This is a relic from the days when the computer's output, as it is called, was actually printed out on paper rather than on the screen as it is now.

So, to see the answer to 2+2, type:

PRINT 2+2 [Return]

Note that you don't need the = sign as you do on a calculator. [Return] takes care of that. Before continuing try a few simple additions.

Just as the computer does not allow you to use O for O, so it does not permit you to use x for multiply. The computer uses the symbol * instead. For example try:

PRINT 4*3 [Return]

Minus (–) is straightforward. You'll find it sharing a key with an underline character and a vertical arrow. Divide, however, is not ÷ but an oblique - stroke (/).

For example, 12:4 becomes:

PRINT 12/4 [Return]

Though this may seem at first a little odd to you, you have met it when dealing with fractions: $3 \div 4$ is equivalent to the fraction 3/4.

Try:

PRINT 3/4 [Return]

From now on I am going to assume that you accept that before the micro can act on your instructions, they must be sent to it by [Return]. I may therefore omit [Return] from my examples. Make sure that you don't.

Before experimenting with further sums of your own devising, I'd like you to try the following sequence:

> PRINT 2+8-3 PRINT 4*8/2 PRINT 4*8+2 PRINT 4*(8+2)

If you think carefully about the results you'll see that the computer

interprets sequences of sums in the order you learned at school. You do whatever is inside brackets first, then mutiplication and division, then finally addition and subtraction.

Now try:

PRINT 2/3 PRINT 10000*10000*10000 PRINT 1/1000

If you have done this correctly, your screen should display:

PRINT 2 / 3 0.66666666 READY PRINT 18888 + 18888 + 18888 IE+12 READY PRINT 1 / 1888 1.8E-83

The point to stress here is that the computer works to a limit of accuracy. For example, 2/3 is not exactly 0.666666666. The error is well under a millionth, though. Still, it must be borne in mind.

Similarly, with especially large or small numbers, the computer saves space by storing them using a scientific notation called exponent format. Here, for example, instead of printing out the answer to 10000*10000*10000 as 1000000000000, it prints out the result as 1E+12.

For E, which stands for exponent, you should read "multiplied by 10 to the power of". For example, 1E+12 means "1 multiplied by 10 to the power of 12" which, if your maths is up to it, gives you the correct answer.

Similarly, the answer for 1/1000 was returned as 1.0E–03 which reads as "1 multiplied by 10 to the power of –3" which is 0.001, the correct answer.

If you don't follow all of this, don't worry. I've only covered it to warn you about odd looking results to your sums which might pop up and confuse you.

Now let's try to get the computer to print out some words. Let's get it to print out **Hello.** If you cast your mind back to your schooldays (and for some of us that's an awful long throw), you'll remember that when someone says something you surround what that person says with quotation marks (or quotes, for short), such as: He said, "Hello".

In Basic, of course, we don't say

words, we PRINT them, but we do surround them by quotes. We omit, however, the comma and full stop. Try:

PRINT "Hello" [Return]

and the computer should print out **Hello.**

Notice that the quotes are not printed. So to get the Atari Basic to print out a message on its screen we just use PRINT followed by the message surrounded by quotes.

The message inside the quotes is called a string — since the micro considers it to be just a string of letters—or a string literal. The latter is because the computer prints out literally, or exactly, what is between the quotes.

So:

PRINT "Hello" PRINT "Hello" PRINT "Hello"

give different outputs since in each, different numbers of spaces precede the **Hello**.

Actually, strings do not have to be words. They can be any combination of symbols, including numbers. Just keep them in quotes:

Try the following:

PRINT "4*3" PRINT 4*3

This should convince you that the computer does print out strings – that is what is between the quotes – literally. When the calculation is in quotes the computer simply echoes the sum on the screen. When the calculation is not in quotes, the computer prints out the answer.

Experiment with printing out various messages on the screen. How long can you make them? Try lower case words as well.

At the moment the computer is responding to our commands as soon as we send them by pressing [Return] but in a calculation or task requiring several steps this can be rather tedious.


It would be more satisfactory to give the computer a whole sequence of instructions that it could get on with rather than spoon-feed it step by step.

This is possible.

Such a sequence of instructions is called a program and next month we will begin writing some.







in the dark, often underground or in unlit rooms. Obviously you need to get a lamp or torch or at least some matches.

ard

lev

se.

he

rst

i it

us

ain

n-

to

ur

as

es

e-

re

nd

he

ut

ne

ur

or

en

ts

n

re

of

to

Should you come across one in your travels always check to see if you can light it first. Do you need matches or batteries or oil if it's an oil lamp?

If you do end up in PITCH DARKNESS, try and reverse the move you have just made. If that proves fatal, try and find the lamp and the means of lighting it before you re-visit that location.

If you've got the lamp, try LIGHT LAMP or ON or anything else you can think of before moving.

A few other things that might help you which should be obvious are to do with shovels, scenery and ropes.

If you find a shovel it's a good bet that you will have to DIG somewhere, either to find a treasure or to get an object that will help you somewhere else in the adventure.

Examine your surroundings. If you are in a forest, can you climb a tree? Or if you've got an axe, can you chop that tree down? Can you climb a wall, or a statue?

If you find a rope it's likely

either to climb something or perhaps to pull something.

An object that is too heavy to lift might be pulled if you TIE ROPE and PULL the object.

There are some general tips that are applicable to all adventures.

If the program allows you to save the game – that is, allows you to return to the location you have reached should something you do prove fatal – then use it before you enter any suspicious places, or before trying anything dangerous.

If something doesn't work, such as taking a bucket stuck in the mud by keying in TAKE BUCKET, then try doing it a couple of times.


These programmers are a crafty bunch, and sometimes make you do a thing a few times before you succeed.

Always read the room descriptions very carefully. Sometimes clues are hidden here. Always EXAMINE everything.

I hope you now have an idea of what adventuring is all about.

You never know, maybe we'll be seeing you staggering into the computer club with bleary eyes sometimes.





£19.50


Adventures with the Atari - Design and write your own Adventure games. Packed with tips and techniques, with six actual programs you can study, key in and play.

£17.20

DESIGNS FROM YOUR MIND with ATARI GRAPHICS Tom Rowley



Designs from your Mind - This graphics tutorial will show you how to release those creative urges and turn you into a computer artist.



Games & Recreations -You'll learn a lot about programming and play some great games too with the help of this book.

£6.95

The VisiCalc Book - A special Atari edition of the book that takes the mystery out of VisiCalc - the classic spreadsheet.

DONALD LL.BEIL

£19.50

BOOKSHOP



vley

Homework Helper

 A collection of useful programs with the accent on education, including early learning games. £18.35

A+Programming
in Atari Basic –
Learn to program
in Atari Basic with
the help of this
classroom-tested
book

£8.00



£8.00

41½ Fun Projects - There's lots to keep you occupied and plenty of ideas for you to develop in this storehouse of fun.



ORDER FORM

A+ Programming Adventures with the Atari 7040 £18.35 £19.50 7041 £17.20 Designs from your Mind 7042 41 Fun Projects £8.00 7043 Games & Recreations £6.95 7044 Homework Helper VisiCalc Book £8.00 7045 £19.50 7046 TOTAL

Payment: please indicate method ()

No. ______ Barclaycard/Visa

No. ______

Cheque/PO made payable to Database Publications Ltd.

Name _____ Signed _____

Send to: Atari User, FREEPOST, Europa House, 68 Chester Road, Hazel Grove, Stockport SK7 5NY. (No stamp needed if posted in UK) Please allow 28 days for delivery

YOU CAN ALSO ORDER BY PHONE:

061-480 0171 (24 hours)

Don't forget to quote your credit card number and full address. AT5

IF you have toddlers who are just starting to spell, the delight they show when you run this program will amply repay the effort of keying it in.

The idea is that you use a crane to pick up letters being carried by the Alphabet Train in order to spell the word displayed at the bottom of the

Because the word is on-screen the whole time, even children who are not yet ready for spelling can gain important practice at shape matching.

Only a portion of the train shows at any one time, but the letters are arranged in alphabetical order. Moving the joystick from side to side or pressing either of the cursor arrow keys - the ← or → without using Shift or Control - moves the train across the screen.

Press the joystick button or the Space bar and the crane lifts up the

Learning to spell can be fun when you load up the...

letter, which it then deposits on a waiting dumper truck. It's possible to pick up an incorrect letter, but the efficient workers won't let it drop on to the truck.

Once the word has been built up, the truck rolls off to the word factory to the accompaniment of a merry

Alphabet Train was written by Stan Ockers who contributed it to the Oregon ACE public domain library. We've made a couple of changes to the original, including the facility to use the keyboard instead of the iovstick.

The words are held in the DATA statements of the subroutine which

starts at line 1008 so it's not too difficult for you to include your own words of special significance to your children.

If you replace any of ours or add your own, make sure the number after the RND(0)* in line 1010 corresponds with the total number of words in the data statements. If the number is smaller than the number of words. the words on the end of the list will never get chosen.

More importantly, if the number is bigger than the number of words, the program may crash with an ERROR 6 otherwise known as OUT OF DATA.

Also, don't include a word which has any letters repeated because the Alphabet Train only has one of each.

Alphabet Train has already become a firm favourite with our toddlers. If they play with it for much longer they'll never get the next issue of Atari User off to the printers!

PROGRAM STRUCTURE

142-149 159-272 280-330 350-390 400-470 480

> 490 500-900 500-550

Dimension strings and read DATA for various characters.

Map uppercase alphabet letters A\$, into PM area. Initialise player missiles (PM).

Map SCR\$ onto screen.

Moves truck in from right.

Main loop to control train and manipulate alphabet. Test for stick or keypress then set direction of train. Prints random word. Move train left or right, test for fire or space bar.

Pick up selected letter.

560-610

Drop if incorrect. Word correct, move truck out. 620-680 690-780

Put correct letters back. 790-810

1020-1047 Data for words. 820-900

MAJOR VARIABLES

W\$(6) DIR PM K

S

SCR TRN1\$ TRN2\$

TRN3\$ TRK1\$ TRK2\$ TRK3\$

VVTP X XP

XR OFFS HI LO

Random word from 100. Relative change in direction of train. Player missile page address.

Keyboard status. Joystick status.

Upper-left corner screen address.

Contain train's graphics

Contain truck's graphics.

Points to variable value table. X location of train. X position of PM2.


X position of PM3.

General memory pointers.

SUBROUTINES

910 Moves the character set. 1010 Picks a random word.

1050 Prints truck. 2040 Plays tune.



100 REM ****************

110 REM * Alphabet Train

120 REM *Atari Computer Enthusiasts*

130 REM * Stan Ockers

140 REM ***************

142 REM ** DEFINE STRINGS **

144 OPEN #1,4,0,"K:"

vn ur

dd er sds er s, ill

is e 6

h

148 GRAPHICS 18:POSITION 4,4:PRINT #6;
"AlPhabet train":POSITION 4,5:PRINT #6

149 PUSITION 5,8:PRINT #6;"INITIALISIN

159 DIM A\$(1),5CR\$(1),B\$(12),TRM1\$(130),TRN2\$(180),TRN3\$(180),TRK1\$(28),TRK2\$(28),TRK3\$(28),W\$(6)

160 DIM L\$(10):L\$(10)=CHR\$(0):L\$(1,1)= CHR\$(0):L\$(2)=L\$:DIM BL\$(10):BL\$=L\$

170 DIM P\$(8):RESTORE 180:FOR J=1 TO 8
:READ A:P\$(J, J)=CHR\$(A):NEXT J

180 DATA 1,3,7,255,255,7,3,1

190 DIM R\$(8):RESTORE 200:FOR J=1 TO 8 :READ A:R\$(J, J)=CHR\$(A):NEXT J

200 DATA 128,192,224,255,255,224,192,1

210 RESTORE 220:FOR J=1 TO 12:READ A:B \$(J, J)=CHR\$(A):NEXT J

228 DATA 24,36,66,129,129,129,129,129, 129,129,66,8

230 TRN1\$(180)=" ":RESTORE 232:FOR J=1 TO 24:READ A:TRN1\$(J, J)=CHR\$(A):NEXT J:TRN1\$(25)=TRN1\$

232 DATA 77,84,84,0,84,84,205,212,212, 128,212,212,13,20,20,0,20,20,141,148,1 48,128,148,148

248 TRN2\$(180) =" ":RESTORE 242:FOR J=1 TO 24:READ A:TRN2\$(J, J) = CHR\$(A):MEXT J:TRN2\$(25) = TRN2\$

242 DATA 0,32,32,32,32,32,0,96,96,96,9 6,96,0,160,160,160,160,0,224,224,2 24,224,224

250 TRN3\$(180)=CHR\$(0):TRN3\$(1,1)=CHR\$
(8):TRM3\$(2)=TRN3\$:FOR J=10 TO 160 STE
P 6:TRN3\$(J,J)=CHR\$(J/6+95):NEXT J
260 RESTORE 262:FOR J=1 TO 28:READ A:T

RK15(J, J)=CHR5(A):NEXT J

264 RESTORE 266:FOR J=1 TO 28:READ Δ:T RK2\$(J,J)=CHR\$(Δ):NEXT J

270 RESTORE 272:FOR J=1 TO 28:READ A:T RK3\$(J,J)=CHR\$(A):NEXT J

278 REM ** SET ASIDE PM AREA **

280 GRAPHICS 7:POKE 186,PEEK(106)-5:PM = PEEK(186)+1:POKE 54279,PM:GRAPHICS 18 :GOSUB 910

290 RESTORE 300:FOR J=704 TO 712:READ A:POKE J,A:NEXT J

300 DATA 32,255,18,82,50,255,34,52,57 310 POSITION 5,1:PRINT #6;CHR\$(142);CH R\$(142);CHR\$(142):POSITION 6,6:PRINT #

Early Learning

320 POSITION 0,10:FOR I=1 TO 20:PRINT #6; CHR\$ (171) ; : NEXT I 338 POKE 559, 46: POKE 53277, 3 340 REM ** MAP AS ONTO PM AREA ** 350 UUTP=PEEK (134) +PEEK (135) *256: STARP =ADR (AS) 388 OFF5=PM#256+512-STARP:HI=INT(OFF5/ 256):L0=0FF5-HI*256 390 POKE UUTP+2,LO:POKE UUTP+3,HI:POKE UVTP+5,2:POKE UUTP+6,8:POKE UUTP+7,2 392 REM ** MAP SCR\$ ONTO SCREEN AREA * 400 5CR=PEEK (88) +256*PEEK (89) : OFF5=5CR -STARP:HI=INT(OFF5/256):L0=0FF5-HI*256 420 POKE UVTP+18,LO:POKE VUTP+11,HI 438 POKE UVTP+12,5:POKE VVTP+13,1:POKE UUTP+14,5:POKE VUTP+15,1 448 Y=68:Z=88:X=50 458 A\$(Y,Y+11)=B\$:POKE 53248,Z:FOR J=1 TO 59:A\$(J, J)=CHR\$(24):NEXT J 468 A\$(280, 287) =P\$: XP=64: POKE 53250, XP 470 A\$ (408,415) =R\$: XR=158: POKE 53251, X 478 REM ** TRUCK COMES IN FROM RIGHT * 480 FOR J=1 TO 15:XT=J:GOSUB 1050:50UN D 8,100,4,XT/2:FOR K=1 TO 20:NEXT K:NE XT J:POKE 77, 0:POKE 764,255 488 REM ** PRINT WORD ** 498 GOSUB 1018:POSITION 10-LEN(W\$)/2,1 1:PRINT #6:W\$ 491 REM ** LOOP TO MOVE TRAIN ** 588 S=STICK(8):K=PEEK(764):IF 5=7 OR K =7 AND X)6 THEN X=X-1:DIR=-1:POKE 764, 255 518 IF 5=11 OR K=6 AND X (156 THEN X=X+ 1:DIR=1:POKE 764,255 520 IF 5(15 THEN 560 538 IF INT(X/6)=X/6 THEN 568 540 IF DIR -- 1 THEN X=X-1 558 IF DIR=1 THEN X=X+1 558 REM ** MOVE TRAIN ** 568 5CR\$(181,200)=TRM1\$(X,X+19) 578 SCR\$(161,188)=TRN2\$(X,X+19) 578 REM ** SOUND IF TRAIN COMING ** 588 5CR\$(141,168)=TRN3\$(X,X+19) 598 IF X=SX THEN SOUND 0,0,0,0 688 IF X (>5X THEN SOUND 8,188,4,6:5X=X 610 IF STRIG(8)=1 AND K()33 THEN 500 618 REM ** PICK UP LETTER ** 628 C=ASC(TRN3\$(X+4)):IF C=8 THEN 588 630 FOR J=1 TO 11:Y=Y+1:A\$(Y,Y+11)=B\$: SOUND 0, (Y+100)*(Y/3=INT(Y/3)),10,6:F0 R K=1 TO 20:NEXT K:NEXT J 648 C5=57344+256+8*X/6:FOR J=1 TO 8:L\$ (J+1, J+1) = CHR\$ (PEEK (C5+J-1)) : MEXT J 550 A\$(129+Y,139+Y)=L\$:POKE 53249,Z 660 P=4+X:TRM3\$(P,P)=CHR\$(0):5CR\$(141, 168) =TRN3\$ (X, X+19) 678 FOR J=1 TO 58:Y=Y-1:A\$(Y,Y+11)=B\$: A\$(129+Y,139+Y)=L\$:50UND 8, (Y+188)*(Y/ 3=INT(Y/3)),10,6:FOR K=1 TO 10 680 MEXT K: MEXT J: 50UND 0,0,0,0: FOR J= 1 TO 8:XP=XP+1:POKE 53250, XP:NEXT J 688 REM ** IF LETTER NOT CORRECT DROP IT ** 690 IF C-32()ASC(W\$(LTR+1)) THEN GOSUB

780 FOR J=1 TO 32+8*LTR:Z=Z+1:XP=XP+1: POKE 53250, XP: POKE 53249, Z 718 SOUND 8, Y+188*(XP/3=INT(XP/3)),18, 6:NEXT J:LTR=LTR+1 728 FOR J=1 TO 15:Y=Y+1:A\$(129+Y,139+Y)=L\$:50UND 0,Y+100,10,6:NEXT J:A\$(129+ Y,139+Y)=BL\$ 738 P=16+LTR: TRK3\$(P,P)=CHR\$(X/6+96):5 CR\$ (67,88) = TRK3\$ (XT, XT+13) : POSITION (Z -48)/8,1:PRINT #6;CHR\$(142) 740 FOR J=1 TO 30:50UND 0,100+100*RND(9),8,(30-J)/3:NEXT J 750 XP=XP-1:POKE 53250, XP:50UND 0, Y+10 0*(XP/3=INT(XP/3)),10,6:IF XP)64 THEM 758 768 Z=80:POKE 53249, Z:Y=Y-15 778 FOR J=1 TO 39:Y=Y+1:A\$(Y,Y+11)=B\$: SOUND 0, Y+100, 10,6: NEXT J 780 SOUND 8,8,8,8:IF LTR(LEN(W\$) THEN POKE 764,255:GOTO 500 788 REM ** WORD CORRECT - MOVE TRUCK O UT ** 790 FOR J=15 TO 1 STEP -1:XT=J:G05UB 1 050:50UND 8,100,4,XT/2:FOR K=1 TO 20:N EXT K:NEXT J 795 GOSUB 2040 880 POSITION 7,11:PRINT #6;" " FO R J=18 TO 168 STEP 6:TRN35(J, J)=CHR5(J /6+95) : NEXT J 818 LTR=0:FOR J=17 TO 22:TRK3\$(J, J)=CH R\$(0):NEXT J:POSITION 8,1:PRINT #6;" ":60T0 488 818 REM ** ROUTINE FOR PUTTING INCORRE CT LETTER BACK ** 820 FOR J=1 TO 14:50UND 0,50+50*(XP/3= THT (XP/3)) . 10.6 838 Z=Z+1:XP=XP+1:XR=XR-4:POKE 53249,Z ": POKE 53250, XP: POKE 53251, XR: MEXT J: 50 UND 8.8.8.8 848 FOR J=1 TO 14:Z=Z-1:XP=XP-1:XR=XR-1:POKE 53249, Z:POKE 53250, XP:POKE 5325 1, XR: NEXT J 850 FOR J=1 TO 8:XP=XP-1:XR=XR+2:POKE 53250 XP: POKE 53251 , XR: Y=Y+1: A\$ (129+Y, 139+Y)=L\$:A\$(Y,Y+11)=B\$:NEXT J 860 FOR J=1 TO 27:XR=XR+2:POKE 53251,X R:Y=Y+1:A\$(129+Y,139+Y)=L\$:A\$(Y,Y+11)= B\$:50UND 0, Y+100, 10, 8: MEXT J 878 FOR J=1 TO 15:50UND 8,Y+100,10,8:Y =Y+1:A\$(Y,Y+11)=B\$:A\$(129+Y,139+Y)=L\$: MEXT J:TRM3\$(P,P)=CHR\$(C) 888 FOR J=1 TO 38:50UND 0,188+188*RND(0),8,(30-J)/3:NEXT J 898 5CR\$(141,160)=TRN3\$(X,X+19):A\$(129 +Y,139+Y)=BL\$:FOR J=1 TO 11:Y=Y-1:A\$(Y . Y+11) =B\$: NEXT J 900 SOUND 0,0,0,0:POKE 764,255:GOTO 50 988 REM ** MACHINE LEVEL - MOVE CHARAC TER SET ** 918 POKE 756, PM 928 DIM MU\$(23):RESTORE 938:FOR J=1 TO 23:READ A: MUS (J, J) = CHR\$ (A) : NEXT J 930 DATA 104,104,133,204,104,133,203,1 84,133,286,184,133,285,168,8,177,283,1 45,205,136,208,249,96

948 C5=57344+512:NC5=PM*256:A=USR(ADR(

MU\$1.05.NC5) 958 FOR J=NC5 TO NC5+7:POKE J,0:NEXT J 968 C5=57344+256:NC5=PM*256+256:A=U5R(ADR (MUS) . CS . NCS) 978 FOR J=NC5 TO NCS+7:POKE J,255:NEXT 980 NC5=PM*256:RESTORE 990:FOR J=160 T O 167:READ A:POKE NC5+J, A:NEXT J 998 DATA 0,8,60,102,219,219,102,60 1888 POKE 756, PM: RETURN 1988 REM ** PICK A WORD SUBROUTINE ** 1010 RESTORE 1020:FOR J=1 TO INTIRNDIO)*100)+1:READ WS:NEXT J:RETURN 1828 DATA DOG, CAT, BIRD, HAND, COM, HORSE, PET. FROG. FLY. ARM 1030 DATA HAIR, TOE, FINGER, LEG, FACE, EAR , MOUTH, BAT, HORK, PLAY 1848 DATA MAGON, BIKE, CAR, VAN, TYRE, CHAI N, BRAKE, GEAR, HORN, PEDAL 1841 DATA BAT, WICKET, PITCH, BAIL, NET, CL UB, SCORE, WIN, BOWL, BOUNCE 1842 DATA TEA, MILK, SUGAR, SAUCE, GRAVY, W ATER, SPICE, HONEY, FRUIT, CAKE 1843 DATA SUN, RAIN, WIND, CLOUD, SHINE, SM OW, HAIL, ICE, FROST, SHOWER 1044 DATA FLOWER, ROSE, ROCK, THORN, BUSH, STONE, LEAF, PETAL, BRANCH, BARK 1845 DATA RAT, MOUSE, CAMEL, LION, DOG, CAT , HORSE, PIG, TIGER, COW 1046 DATA ONE, THO, FOUR, FIVE, SIX, EIGHT, TEN. FORTY. ZERO, HALF 1847 DATA HAT, COAT, BELT, SHIRT, VEST, BLO USE, SHOE, SOCK, JUMPER, TIE 1848 REM ** PRINT TRUCK SUBROUTINE ** 1050 5CR\$(107,120)=TRK1\$(XT,XT+13):5CR \$ (87,100) = TRK2\$ (XT, XT+13) : 5CR\$ (67,80) = TRK3\$(XT, XT+13) : RETURN 2030 REM ** TUNE SUBROUTINE ** 2032 DATA 91,6,121,1,91,2,121,1,91,2,8 1,1,72,8,91,8,68,6,68,1,91,4,81,4,72,8 ,0,4 2834 DATA 91,6,121,1,91,2,121,1,91,2,8 1,1,72,8,91,4,72,2,72,1,72,4,81,4,81,4 ,72,4,81,8 2848 RESTORE 2832:FOR J=1 TO 29:READ P ,T:IF P=8 THEN FOR K=1 TO 28*T:NEXT K: GOTO 2878 2050 SOUND 0,P,10,8:50UND 1,2*P,10,6:F OR L=1 TO 12*T 2060 MEXT L:50UND 0,0,0,0:50UND 1,0,0, 2078 NEXT J:RETURN



人人ATARI® ZOMSOFT

SOFTWARE SPECIALIST

ARCADE	cart		
Pacman	9.95		
Pengo	9.95		
Jungle Hunt	9.95		
Centipede	9.95		
Donkey Kong Junior	14.95		
Ms Pacman	14.95		
Robotron	14.95		
Joust	14.95		
Dig Dug	14.95		
Jawbreaker	14.95		
Miner 2049er	12.95		
Oil's Well	18.95		
BC's Quest for Tyres	18.95		
Bounty Bob Strikes Back	49.95		
	cass	disk	
Ghostbusters	N/A	14.95	
Drop Zone	9.95	12.95	
F-15 Strike Eagle	12.95	12.95	
Solo Flight	12.95	12.95	
Nato Commander	8.45	11.45	
Spitfire Ace	8.45	11.45	
Bruce Lee	12.55	12.55	
Blue Max	8.45	N/A	
Conan the Barbarian	9.95	14.95	
Fort Apocalypse	8.45	N/A	
Snokie	8.45	N/A	
Computer War	8.45	N/A	
Encounter	8.45	11.45	
Mr Robot	N/A	14.95	
Oil's Well	14.95	14.95	
BC's Quest for Tyres	14.95	14.95	
Boulder Dash	14.95	15.95	
Bandits	N/A	17.95	
Attack of the Mutant Camels	6.95	N/A	
Shadow World	8.45	11.45	
Slime	8.45	11.45	
Claim Jumper	9.95	12.95	
Pitfall II	9.95	N/A	
Decathlon	9.95	N/A	
Space Shuttle	9.95	N/A	
Mr Dig	6.50	N/A	
Dig Dug	9.95	14.95	
Pole Position	9.95	14.95	
Super Huey	11.95	14.95	
Lode Runner	N/A	29.95	
Summer Games	N/A	32.95	
Drol	N/A	31.95	

HARDWARE	
Atari 800XL	109.95
1010 Recorder	34.00
Atari 800XL/1010 Recorder	127.95
Atari 800XL/1050 Disk Drive + software	247.95
U.S. Doubler	79.95
The Protect	9.95
Koala Pad	79.95
Touch Tablet	49.95
Track Ball	19.95

N

Atari is a trademark of Atari Corporation

ADVENTURES		
Cutthroats	N/A	32.50
Hitch Hikers Guide	N/A	32.50
Suspect	N/A	39.95
Deadline	N/A	43.95
Enchanter	N/A	43.95
Infidel	N/A	43.95
Planetfall	N/A	43.95
Seastalker	N/A	36.95
Sorcerer	N/A	43.95
Starcross	N/A	36.85
Suspended	N/A	43.95
Witness	N/A	43.95
Zork I	N/A	35.15
Zork II	N/A	35.15
Zork III	N/A	35.15
Ultima III	N/A	49.95
Dark Crystal	N/A	29.95
Mission Asteroid	N/A	18.95
Ultima II	N/A	39.95
Snowball	9.95	N/A
Return to Eden	9.95	N/A
Colossal Adventure	9.95	N/A
Adventure Quest	9.95	N/A
The Return of Hercules	N/A	29.95
Mask of the Sun	N/A	32.95
Blade of Blackpool	N/A	19.95
The Institute	N/A	28.95
Asylum	N/A	28.95
SIMULATIONS		
50 Mission Crush	N/A	36.95
Battle of Shiloh	N/A	36.95
Broadsides	N/A	36.95
Carrier Force	N/A	52.95
Computer Ambush	N/A	54.95
Cosmic Balance II	N/A	36.95
Cytron Masters	N/A	36.95
Eagles	N/A	36.95
Fortress	N/A	31.95
Rails West	N/A	36.95
Reforger 88	N/A	53.95
The Cosmic Balance	N/A	
War in Russia	N/A	71.95
Combat Leader	14.95	14.95
Tigers in the Snow	14.95	14.95
Battle for Normandy	14.95	14.95 14.95
Knights of the Desert	N/A	41.95
Flight Simulator II	N/A	27.95
Colossal Chess 3.0	14.95	17.95
Castle Wolfenstein	N/A	25.95
Millionaire	N/A	45.95
Tycoon	N/A	45.95
T	14/14	10.00
Total - Francist - 14/-1-		

UTILITIES	cass	disk
Graphics Arts Department	N/A	29.95
Arcade Construction Set	N/A	29.95
M.M.G. Basic Compiler	N/A	89.95
Basic Debugger	N/A	29.95
Basic Commander	N/A	29.95
Disk Collector	N/A	9.95
Music Box	N/A	35.95
Sparta Dos	N/A	39.95
Music Composer	cart	22.95
Dancing Feats	N/A	26.95
DATA Perfect	N/A	89.95
Letter Perfect	N/A	89.95
Net Worth	N/A	74.95
Visicalc	N/A	49.95
Run for the Money	N/A	39.95
Homeword	N/A	54.95
Songwriter	N/A	40.95
Basic XL	cart	76.95
Action	cart	76.95
Mac 65 (with OS+A)	N/A	67.95
Mac 65	cart	79.95
Mac 65 Toolkit	N/A	39.95
Action Toolkit	N/A	39.95
S.A.M. (Speech)	N/A	41.95
Teletari	N/A	31.95
PM Animator	N/A	28.95
Atari Writer	cart	39.95
Microsoft Basic 2	cart	49.95
Assembler Editor	cart	22.95
Data Manager	N/A	39.95
Logo + Manuals	cart	59.95
Macro Assembler	N/A	19.95
Home File Manager	N/A	24.95
Touch Typing	12.95	N/A
A.C.E. enhancer	7.95	N/A
Master Type	N/A	36.95
Bank Street Writer	N/A	62.95
The Home Accountant	N/A	64.95

ATARI PROGRAMMERS

Original games and utility programs wanted for the Atari home computer. Top royalties paid. We can distribute your software world wide. For further information please write or telephone.

Night Mission Pinball	N/A	27.95				-
Colossal Chess 3.0	14.95	17.95			-	-62
Castle Wolfenstein	N/A	25.95			1	020.
Millionaire	N/A	45.95			123	1
Tycoon	N/A	45.95		-	1.01	1
Trade Enquiries Welcom	ne.			-11.7	el. SICE	//
Trado Enquirios Wolcon				MM	84	//
			and	on	///	//
		-	IS LO		TAL	/
		-	IEMS	///	101	
	_	worth.	THE	//		/
Night Mission Pinball Colossal Chess 3.0 Castle Wolfenstein Millionaire Tycoon Trade Enquiries Welcom	Jun	54	//,	/ .		//
46	Shi		//	· S	/	/
COFI	N		/ .	101	//	/
OMSTANT	"	1	JuelP.		//	//
0.20	/	LOGUE	ched	//	/	//
20st	CAT	BOX CIOS	20/	1855	//	/
P CP	EFTICH	1000	Man. Mac	, /	//	

Get in the right Mode for screen displays

First in DAVE RUSSELL's series on graphics modes

IN this series we'll be looking at the Atari's various graphics modes and seeing what each is capable of displaying.

You may have read some of this information before, or you may have discovered some of it by accident. If you think you've found something that nobody else knows, write and share it with your fellow readers.

If we're going to look at the Atari's graphics modes, we might as well start as the machine itself does – with Mode O.

This is the *default* mode, the one which appears when the machine is switched on and no program is present. It's a large blue rectangle with a black border, and text appears on it in light blue.

Although Mode 0 is one of the graphics modes and is invoked by the command GRAPHICS 0 (or GR.0), it is more usually thought of as a text mode. It is used mostly for entering and displaying the letters and numbers which make up text, although it does have some 'graphic' capabilities as we'll see later in this series.

The blue rectangle can be thought of as the piece of paper on which you write your text. Unlike ordinary paper, though, you can't write freely across the screen.

In fact, it's more like graph paper, divided up into little boxes. Many forms that we have to fill in these days have rows of boxes where you write your information, and usually there is an instruction to write only one character in each box.

A text screen is like that, and Mode 0 has 24 rows of boxes, with 40 boxes in each row. However, you may have noticed that the word READY doesn't appear at the leftmost edge of the screen.

Unless you do something to alter it, the default setting is for only 38 characters in a row. The 'missing' two

10 FOR A=1 TO 4
20 PRINT "1234567890";
30 NEXT A

Listing 1

10 GRAPHICS 0
20 FOR A=0 TO 15
30 SETCOLOR 2,A,8
40 FOR DELAY=1 TO 300:NEXT DELAY
50 NEXT A
60 GRAPHICS 0

Listing II

characters form a margin down the left hand side of the screen.

If you want to count the boxes on a row, type the numbers 1234567890 repeatedly. As you type the fourth 8 the cursor moves to the beginning of the next row.

Alternatively, type in Listing I and Run it. This will print the numbers for you, and we'll use it again in a few moments.

It's quite easy to give yourself the full 40 characters. The size of the left margin is held in memory location 82 and you can see how big it is normally by typing:

PRINT PEEK(82)

and pressing Return. This should print the value 2 on the screen.

We can alter the contents of a memory location using the POKE command, as long as we specify what number to enter there. So if you type:

POKE 82,0

and press Return, the word READY will appear at the very edge of the screen.

If you entered Listing I, it should still be in memory unless you've since typed New. Run the program again, and this time the 40 numbers will fit neatly across the screen.

We can work the same magic on

Graphics

the right hand margin using memory location 83. If you enter:

PRINT PEEK(83)

this will usually return the value 39, indicating the rightmost column. Remember, counting starts at 0, which is why location 83 doesn't contain the value 40.

If you enter:

POKE 83,10

and press Return, this will set the righthand margin to column 10. Assuming that location 82 still holds the value 0 that you Poked in earlier, the effect of this poke to location 83 is to give you a screen which is effectively only 11 columns wide.

The blue rectangle stays the same size—it's just that you can't type on so much of it now. To see the effect, try running Listing I again.

If you've been playing about with locations 82 and 83 and want to get back to the default values, you can always press the Reset key. This will (literally!) re-set the values without losing any program you had in memory.

Before leaving the text aspect of Mode 0, try:

POKE 755,4

Normal service can be resumed as soon as you return location 755 to its more usual value of 2 – or press Reset if you find it hard to type in Outback Model

The Atari has several registers which hold information about various things. Five of these contain information on colours. They are numbered from 0 to 4, and colour register 2 holds the colour in which the Mode 0 screen appears.

We could POKE particular locations to change the colour, but Atari Basic offers us a more elegant method – the SETCOLOR command.

To use this command we need to know three things: the register number which we want to affect, the colour number which we want to put there, and how bright we want the colour to be.

These three parameters must follow the command in the order in which I've given them.

The default colour for register 2 is colour 9, the blue you know and love. To change this colour, all we need to do is key in:

SETCOLOR 2,4,4

If you've just entered this, your screen is now aglow with colour 4, or

pink as we call it. If you want to get rid of colour altogether, try:

SETCOLOR 2,0,0

This produces a very dark grey and the Mode O screen blends with the border to give the effect of a much larger screen. Of course, text can still only be entered in the area which is usually coloured.

If you enter Listing II and Run it, you'll see the screen cycle through the range of 16 colours available before returning you to the default colour. Notice that because Listing II uses the same line numbers as Listing I, it will overwrite it in memory.

Only the second parameter, the one controlling the screen colour, is varied. The luminance remains at value 8 for each colour displayed.

Incidentally, the purpose of line 40 is simply to keep each colour on the screen long enough for you to see it. If you remove line 40 and run the program your screen will appear to

6 Thank Atari for a decent reset function which many other micro owners would envy 9

flash as the colours are displayed at very high speed.

The colour information for the Mode 0 border is held in register 4 and we can alter this in the same way as the text screen. Enter:

SETCOLOR 2,0,0

and you will have a completely black screen. Now try entering:

SETCOLOR 4,9,4

This alters the register controlling the border colour so that it now contains colour 9 – the colour we usually associate with the text portion of the Mode 0 screen.

Well, we've had upside-down text so we might as well have the usual colour relationships reversed too! Reset will restore the registers to their default values... or maybe you prefer having white text on a black background.

We can make the border cycle through the available colours by simply changing line 30 in Listing II to read:

30 SETCOLOR 4, A, 8

That is, by changing the colour in

register 4, we alter the border colour rather than the screen colour.

The brightness of the letters on the screen is controlled by the contents of register 1. However the colour of the letters is always the same as the colour of the text screen.

If we set the luminance parameter of register 1 to a bigger number than the luminance parameter of register 2, then we (probably) get 'light' text on a 'dark' background.

If we set register 1's luminance to a smaller number than register 2's, we (probably) get 'dark' text on a 'light' background.

To see this effect, press Reset and then enter:

SETCOLOR 2,1,8

This produces a gold screen with paler text. If you now enter:

SETCOLOR 1,1,4

the screen stays the same but the text changes to a darker colour.

So why use the word 'probably'? The luminance parameter can range from 0 to 14, but only even numbers are valid. If you enter an odd number, the luminance is set to the number you entered minus 1.

This means that if you set register 1's luminance to 9 and register 2's luminance to 8, then both are effectively set to 8.

If you change line 30 in Listing II to read:

30 SETCOLOR 1,1,A

and run the program you'll see the text cycle through the luminance values. Strictly speaking you should change line 20 to read:

20 FOR A=0 TO 14 STEP 2 but it won't do any harm if you don't bother. Each luminance will be

bother. Each luminance will be displayed for twice as long as each colour was displayed previously.


For the final disappearing act, enter:

SETCOLOR 1,1,4

Assuming you were back in the blue, the luminance in register 1 is now the same as that in register 2. This means that the text is now displayed at the same brightness as the background.

Unfortunately, the practical effect of this is that the text is rendered invisible. Unless you enjoy flying blind, press Reset once again.

And while you're pressing it, say a quiet 'thank you' to Atari for a decent reset function which many other micro owners would envy.



HEXER is a hexadecimal loader. It is a very useful utility that allows you to enter, display and execute machine code routines.

Once the program is RUN, a menu will be displayed with five options. They are:

- 1. Enter code
- 2. Examine code
- 3. Alter code
- 4. Run code
- 5. End program

The choice is now up to you. To select one of the options press the corresponding number key.

Option 1 allows you to enter a series of hexadecimal bytes into memory. The first question you'll be asked is:

Start address?

You should now enter the address where your routine begins in hexadecimal without the \$ sign - this is true for all hex numbers entered.

A default address (\$4000) will be selected if you press Return without an address or enter a hex number greater than \$FFFF.

\$4000 is a safe area of memory and should be used to accommodate your first experimental programs.

After the start address has been entered you will be prompted with:

byte?

Here the program is asking you for the hexadecimal number that you want to store in memory, starting at the address you've just selected.

Now you can begin entering your program, one byte at a time, pressing Return after each byte.

After each number is entered the 'byte?' prompt is repeated, indicating that the previous byte has been entered into memory and that the memory address has been incremented by one. The program is now

It sounds like
the Black Arts
... and you'll
find something
magical about
KEVIN EDWARDS
helpful utility
for displaying
and executing
machine code
routines ...

ready to accept another byte.

When you've entered your program you can exit by entering S in response to the byte? prompt. This will return you to the menu.

If you enter an invalid hex number – such as 40G1, where G is not a hex digit – the message 'Invalid HEX!' will be displayed. After which you will be returned to the menu.

Option 2 allows you to examine memory eight bytes at a time.

Again, the first question you will be asked is: 'Start address?'.

If you simply press Return it will default to \$3FF8.

Let's assume that we've entered 4000. A row of eight bytes will be displayed. Here is a possible output:

4000 A9 20 8D 20 40 68 60 00

The four digit hex number corresponds to the memory address of the first byte in the row – the A9.

The next byte in the row, 20, is the contents of location \$4001. And from this I'm sure that you can see that \$4002 contains 8D, \$4003 contains 20 and so on.

If you wish to see another row of bytes press any key other than S, as S returns you back to the menu.

Option 3 works in a similar way as Option 1. The difference being that the memory location being altered is displayed along with its contents.

As with Option 1 the prompt 'byte?' indicates that the program is ready for a byte. Now you can begin entering numbers in the same way as Option 1.

Option 4 allows you to execute one of your own programs.

Again, a start address will be requested. This is the address that will be executed.

Since this option can prove deadly a further prompt will ask you if you are

sure that you want to execute the program at the address entered.

Pressing any key other than Y aborts the option and returns to the menu.

If your reply is Y, the message 'In M/C routine' is displayed. Your routine is then called.

If the program returns successfully the message 'Out of M/C routine' will be displayed. After which the menu is re-displayed.

If for some reason the second message doesn't occur and your micro appears to have 'locked up' your routine has failed.

Almost certainly the cause of this is a byte left on the 6502 stack, thus upsetting the return address of the program. If you're wondering how the byte got there in the first place the answer is given by the Basic ROM.

Hexer uses the command USR to call the machine code routine. The syntax of USR is:

X=USR(address,b1,b2...bn)

There is an option to pass data to the routine by additional parameters (b1, b2 . . . bn). These parameters are pushed onto the stack in the order bn...b2, b1.

Therefore, the number at the top of the stack is b1 and the last is bn - the

8 REM HEXER	658 A=PEEK(START):G05UB 2000
8 REM (C) ATARI USER	660 ? ;" byte ";:INPUT NUMB\$
O REM	670 IF NUMB\$="5" OR NUMB\$="" OR LENCH
0 GRAPHICS 0	MB\$)>2 THEN ? "Terminated":RETURN
0 DIM A\$(10), NUMB\$(10)	680 A\$=NUMB\$:G05UB 1000
0 OPEN #1,4,0,"K:"	690 IF RES) 255 THEN ? :? "Terminated"
00 ? :? "You may:-":?	RETURN
18 ? "1. Enter code"	700 POKE START, RES
20 ? "2. Examine code"	710 START=START+1
30 ? "3. Alter code"	720 GOTO 630
40 ? "4. Run code"	800 ? "Start Address";
50 ? "5. End program"	810 INPUT AS
69 ?	820 G05UB 1000
78 GET #1,A	830 ? :? "Are you sure (Y/M) ?"
88 IF A(ASC("1") OR A)ASC("5") THEN G	
TO 178	850 IF A()ASC("Y") THEN ? :? "Aborted
90 ? CHR\$(A):A=A-48:DFLAG=0	:RETURN
00 ON A GOSUB 300,400,600,800,220	
10 GOTO 100	
	870 START=RES:A=USR(START)
20 CLOSE #1:END	880 ? :? "Out of M/C routine"
00 ? "Start Address";	890 RETURN
10 INPUT AS	1800 REM EVALUATE A HEX NUMBER
	1018 IF AS="" AND DFLAG=0 THEN RES=16
	84:? :? "5tart =\$4000":? :GOTO 1110
40 IF NUMB\$="5" OR NUMB\$="" OR LEN(NU	
B\$))2 THEM ? "Terminated":RETURN	
	1828 IF LEN(A\$) >4 THEM ? :? "Too many
60 IF RES>255 THEN ? :? "Terminated":	
ETURN	1030 RES=0:FOR L=1 TO LEN(A\$)
70 POKE START, RES	1040 NUM=ASC(A\$(L,L))
80 START=START+1:GOTO 330	1050 IF NUM(48 OR NUM) 70 THEN GOTO 10
00 ? "Start Address";	0
10 INPUT A\$:DFLAG=1	1868 IF NUM (58 THEN NUM=NUM-48:GOTO 10
20 GOSUB 1000:START=RE5	90
30 A=INT(START/256):G05UB 2000	1070 IF NUM>64 THEN NUM=NUM-55:GOTO 10
40 A=START:GOSUB 2000	90
50 FOR LOOP=0 TO 7	1989 PRINT :PRINT "Invalid HEX !":POP
60 ? ;" ";	:POP :RETURN
78 A=PEEK(START+LOOP):GOSUB 2000	1090 RES=RES+(NUM*(16^(LEN(A\$)-L)))
	1100 MEXT L
90 START=START+8	1110 RETURN
00 GET #1,A	2000 A=((A/256)-INT(A/256))*256
	2010 SAFE=A:A=INT(A/16):GOSUB 2040:A=
20 RETURN	AFE
	2028 IF A>15 THEN A=A-16:60T0 2028
	2030 GOSUB 2040: RETURN
10 INPUT AS	2040 TF 0(9.5 THEN 0-0+48:00T0 2060
10 IMPUT A\$ 20 GOSUB 1000:START=RES	2040 IF A(9.5 THEN A=A+48:GOTO 2068
10 IMPUT A\$ 20 GOSUB 1000:START=RE5 30 A=INT(START/256):GOSUB 2000	2040 IF A(9.5 THEN A=A+48:GOTO 2068 2050 A=A+55 2060 PRINT ; CHR\$(A);

VARIABLES USED IN HEXER

NUMB\$

Contains the hex number which is to be evaluated by the routine at line 1000. Contains the hex byte which is to be entered into memory.

DFLAG

A\$

ie

at

IS

of

S

SE at is

ot

is

in

as

ne

at

ly re

General purpose variable. A flag indicating whether or not the examine mode is in operation. 1=yes, 0=no. This is

used to change the default address to

\$3FF8 instead of \$4000 when return is pressed in response to the Start address

L,LOOP NUM

RES

START

General loop variables.

Ascii code of the hex digit being evaluated. Result of the hex conversion.

Current memory address being accessed.

low byte of the parameter is pushed before the high byte. And below all of these bytes is the return address of the routine.

The naughty thing about USR is that an additional byte containing the number of parameters passed is pushed onto the stack just before the routine is jumped to, even if no parameters are specified (when it contains 0).

Thus, even though you've pulled your parameters from the stack when the ReTurn from Subroutine (RTS – \$60) is executed, the return address is incorrect and the 6502 jumps to the wrong area of memory.

The remedy to this is to pull a byte off the stack with PLA before executing the RTS – to remove the offending byte.

So the end of all your routines should have the following two bytes:

68 - PLA (remove the extra byte) 68 - RTS (return back to hexer)

Without these bytes your programs will almost certainly hang up.

Option 5 allows you to exit from

And that completes the description of Hexer's commands. Now we'll have a look at the program itself.

The problem with Atari Basic is that it has no command to evaluate or print hexadecimal numbers.

The subroutine starting at line 1000 and ending at 1110 evaluates a hexadecimal number held in the variable A\$ and returns with the result in the variable RES.

For example, if A\$="C" and the routine is called, the variable RES will contain 12 on exit.

If you remember, pressing Return without entering a hex number causes the program to default to location \$4000. Line 1010 of the subroutine is responsible for this. If the string A\$ contains nothing ("") RES is set to 16384 (\$4000) and the routine is exited.

Another check the routine performs is to see if the hex number has more than four digits. If it has the routine nulls A\$ and jumps to line 1010, which in turn sets RES to 16384 and exits. This is done because the 6502 micro-processor

character and	result after
ASCII code	subtract
0 48	8
1 49	1
2 50	2
3 51	3
4 52	4
5 53	5
6 54	6
7 55	7
8 56	8
9 57	9
A 65	10
B 66	11
C 67	12
D 68	13
E 69	14
F 78	15

Table I

can only address location 0 to \$FFFF.

Now the number must be validated. This is done by scanning through each character in the string checking to see if it is a valid hex digit (0-9, A-F).

If an invalid hex digit is found a message is displayed indicating so. The FOR TO loop and GOSUB address are then POPped off the Basic stack and the routine RETURNs to the menu – see line 1080.

As each character is accepted a number is subtracted from its Ascii code. The number depends upon the character.

If it is a numeric character, 0-9 (Ascii codes 48 to 57), 48 is subtracted – to get a result in the range 0-9. If it's an alphanumeric character, A-F (Ascii codes 65 to 70), 55 is subtracted – to get a result in the range 10-15.

All this does is change Ascii

	16^2 256s		15	
1	2	C	2	(decimal)
1	3	12	2	(hex)

Diagram I

characters 0-9 and A-F into their corresponding numeric values. See Table I.

The result of this is then multiplied by 16 to the power of the LENgth of the string, A\$, minus the actual position, minus 1 – the most significant digit is at the start of the string and not the end.

Have a look at Diagram I.

So from the diagram you can see that \$13C2 = (1*4096) + (3*256) + (12*16) + (2*1).

This is exactly what the program does with the hex digits in A\$.

On exit from the routine RES has the result.

The other important routine outputs a byte in hexadecimal – lines 2000-2070.

On entry, the variable A contains the number to be printed. This is split into two nybbles (two 4 bit numbers). The top four bits of A make one nybble (the upper nybble) and the lower 4 bits make the other (the lower nybble).

Splitting the byte in this way allows us to print two hex digits because each nybble directly corresponds to a hexadecimal digit.

Now all we have to do is print the Ascii character that corresponds to each nybble.

If the nybble is between 0 and 9 we add 48 to it to get an Ascii character 0-9. If the nybble is between 10 and 15 we add 55 to it to get an Ascii character A-F. This is all done by another subroutine which starts at line 2040.

Line 2010 extracts the upper nybble from A and prints it. The same is done in line 2020 and 2030 for the lower nybble.

The main body of the program is responsible for prompts and simple validation.

If you're wondering what line 60 in the program does the simple answer is it OPENs a keyboard file for input. This is done to allow us to wait for a key depression by issuing a GET#1,A command. After which the variable A holds the Ascii code of the key pressed.

Anyway, it's time for you to try out your own programs using Hexer.

Happy Coding!



SOFTWARE WORLD

12 ETHEL STREET, BIRMINGHAM B2 Tel: 021-643 7559

THE MIDLANDS LARGEST STOCKISTS OF ATARI



SOFTWARE AT AMAZING PRICES! (ie. Atari from £4.00)

ATARI COMPUTERS 800XL/1050 DISK DRIVE PACK

inc. Home Filing Manager Pay off: Text Adventure Sound & Graphics Demo

£249.99

800XL/1010 RECORDER PACK

inc. Pole Position Inv to Programming Sound & Graphics Demo

£129.99

800XL COMPUTER

inc. Joystick

£99.99

ALL LATEST ATARI SOFTWARE INCLUDING V.C.S. CARTRIDGES, IN OUR NEW 1ST FLOOR ATARI CENTRE

SEND S.A.E. FOR FREE LISTS

(Specify Machine)

ATARI BOOKS & MAGAZINES

ANTIC ANALOG PAGE 6 ATARI USER (inc BACK ISSUES)

PLACE YOUR REGULAR ORDER WITH US NOW

MANY ATARI BOOKS IN STOCK

Please phone to check stock availability before sending money

REMEMBER

IF WE DO NOT HAVE WHAT YOU REQUIRE IN STOCK WE CAN NORMALLY 'OBTAIN IT' FAST!

U.K. & AMERICAN SOFTWARE IS AVAILABLE

Mail Order U.K. post free (excluding books and magazines) Goods despatched by return post, send for up to date lists

BACK IN STOCK

DAON IN OTOOK	- 1
Atari Technical Ref. Notes	. 17.00
De-Re Atari	. 17.00
Atari Roots	17.20
Your Atari Computer	. 17.50

ATARI STOP PRESS!

M.P.P. Printer I/Face	9.99
R-Verter RS 232 I/Face	9.99
U.S. Doubler	
(converts 1050 to d/d)	
Minor Miracles WS2000 Modem 14	19.99
Miner 2049'er (cart) 1	7.95
Bounty Bob Strikes Back (cart) 4	19.95
Ghostbusters (disk) 1	4.95
Dropzone (c/d) 9.95/1	4.95
Pole Position (c/d) 9.95/1	4.95
Mr Do (c/d) 9.95/1	4.95
Spiderman w. Graphics (d)	

ATARI SELECTED CARTRIDGES

e.g. STAR RAIDERS, PAC-MAN £8.50 each £15.00 for two Please £18.00 for three

ATARI INTERFACE **Iodem WS 2000:** NOW AVAILABLE!

Modems aren't just for . businessmen.

A Modem WS2000 from Miracle Technology can put you and your home computer in touch with the

world. Here's how:

₩Multi-speed, multi-standard Modem WS2000 not only gives you instant access to Prestel, Micronet,

bulletin boards, public and private databases and electronic mail, but also lets you communicate with other computers around the world.

₩WS2000 is suitable for use with just about any home computer, and we can supply the necessary software for most.


算WS2000 offers more add-ons than other modems.

For example, autodial and autoanswer options (now undergoing approval testing with BABT), and direct computer software control of the modem.

Wi Because we appreciate that not everyone's an expert, our Customer Services and Technical Departments are happy to give help and advice.

爾With BT telephone lead, mains power supply and comprehensive operating manual, WS2000 costs only £129.95 exc (£154.73 inc VAT & UK delivery). You may also need a computer lead (£10.35 inc). Specify

computer when ordering. Talk to us BEST today: tomorrow you'll be talking to BUY the world.



To: Miracle Technology (UK) Ltd, St Peters Street, Ipswich IP1 1XB (Tel 0473 50304)

Please send me WS2000 modem(s) (a £154.73 inc + computer lead(s) (a £10.35 inc for mycomputer(s), Total I enclose PO/cheque payable to Miracle Technology. Or charge my Visa/Access card no ...

Please send me details of Miracle Technology's full data comms range.

Registered No 1756137. VAT No 368 4535 21



WELCOME to the first in a series of articles in which we hope to take the mystery out of understanding the fundamentals of the Atari's workings.

All too often even competent Basic programmers tend to shy off such topics as binary coding, hexadecimal and assembly language because it seems too "mathematical".

This is a great pity, because the Atari is so constructed that a little knowledge in these fields allows you to take full advantage of its advanced facilities.

The mathematical aspects of the subject aren't at all deep – certainly anyone who can follow Basic should be able to cope with this series.

If you feel that despite our best efforts we still haven't explained something fully enough, please write in and tell us — we'll try to rectify the situation in later articles.

First we are going to look at binary code – a way of handling numbers essential to our understanding of what goes on inside a computer.

Binary is just a way of coding numbers in a way particularly suitable for computers. It's actually quite simple. What often confuses beginners is the fact that the binary system codes numbers in a way that can look extremely like the way we normally code numbers.

For example, if you were presented with a number 100, you would probably decode it in your normal way and say it was "one hundred".

That, however, is just one way of interpreting it. If you decided to decode it as a binary number, you would interpret 100 in a completely different way and say it meant the number "four." (Never mind exactly how you arrived at that conclusion for the moment.)

This is what often causes problems – people are so used to dealing with their numbers in the normal way that 100 is always "one hundred" to them, and they can't make the shift necessary to decode it in binary as "four".

Actually it is rather ambiguous. Presented with 100, do you interpret it as "one hundred" or "four"? Our rule will be, if you mean our usual way of dealing with numbers (the hundreds, tens and units you learnt at school – or put it more formally, the

It all adds up to binary code

Part One of MIKE BIBBY's easy-to-follow series looks at the number system at the heart of your Atari

denary system) you write the number in the normal way.

If you wish the number to be decoded as a binary number you put the symbol % in front of it - 100 means "one hundred" while %100 means "four".

So far so good. We now have a marker (%) to warn us that we have to decode the number in a special way as a binary number.

However, before you decode you need a rule for decoding – so how do you get the number "four" from %100? What's the rule?

Let's take a detour for the moment, and think about the coins we use every day. Our currency consists of these coins:

50p, 20p, 10p, 5p, 2p and 1p. We can combine them to give any sum we wish: For example:

75p is 50p + 20p + 5p or 50p + 10p + 10p + 5p and so on. We are all familiar with this – often we use multiples of coins to make up a sum. For example, 5p can be 2p + 2p + 1p

Using the same coin twice, though, often means that we end up carrying unnecessary amounts of change, and I for one don't like doing that.

Sometimes, however, with our present coinage system we have to use the same coin twice to obtain certain sums. You cannot, for instance, make up the sum of 4p without doubling up on coins. To avoid repeating coins we would have to invent a 4p coin!

Let's do that; in fact, let's invent a coinage system where you never have to use the same coin twice.

First of all we would need a **1p** coin and, of course, a **2p** coin, because we cannot use **1p** + **1p** for

2p - it breaks the rule!

Now 3p can be made up of 1p + 2p, but for 4p we'll have to invent a 4p coin.

Equipped with that we can make 5p (4p + 1p), 6p (4p + 2p), and 7p (4p + 2p + 1p). In obtaining 7p we used all our available coins, so now we have to invent an 8p coin. If you work it out (and I suggest you have a go) you will find that with the coins you have at your disposal (8p, 4p, 2p, 1p) you can make any sum up to 15p. Then you would have to invent a new coin, 16p.

Notice how the coins we have created have doubled in value: 1p, 2p, 4p, 8p, 16p. No prizes for quessing what the next one is.

Let's summarise our results in a table (Figure I). Here I have used the columns to show the coins available and the rows to show how the various totals are made up. A 1 in a particular column means that we use that column's coin, and 0 means that we don't use it. Look at the row for 5p. It has 101 on it. According to our rule, this means we pick out the coins 4p and 1p (and NOT 2p) to make up the 5p total.

Now let's get back to computers by dropping all this talk about coins and redraw Figure I to show the same information but without referring to money – just numbers. Figure II is the new table.

As you can see, there is little change, and we can use this table to encode numbers in general, not just coins. We call this method of encoding the binary system.

Remember, to show that we mean

a binary number we precede it with %. So if you see, for example, %101 means:

that is we add together the values of the columns containing 1. Look at row 5 of the table to check it. Similarly, %1101 would mean 13 in the denary system since

By now you should be able to work out for yourself why %100 represents four. From the table, or by using the addition method I've just illustrated, see if you can decode the denary values of the following binary numbers:

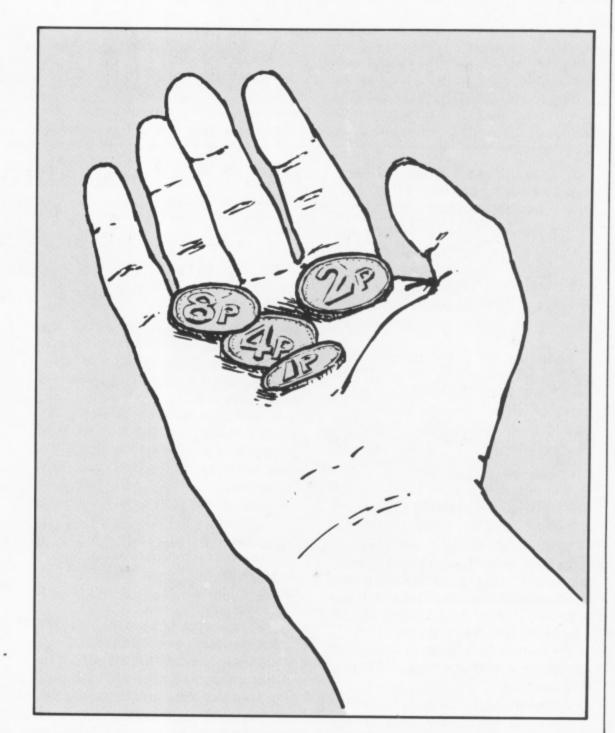
You can use the program accompanying this article to check your results. You've probably noticed by now that in the binary system you only use two symbols, 0 and 1, to encode numbers – hence binary, bifor two as in bicycle.

е

е

to

You can encode any number that you want in binary – just use more



		CO	INS	
	8p	4р	2p	1 p
1р				1
2р			1 .	0
3р			1	1
4р		1	0	0
5p		1	0	1
6р		1	1	0
7p		1	1	1
8p	1	0	0	0
9p	1	0	0	1
10p	1	0	1	0
11p	1	0	1	1
12p	1	1	0	0
13p	1	1	0	1
14p	1	1	1	0
15p	1	1	1	1

_						
F	In	11	F	0	- 1	1
, ,	9	и	,,	5		

OTA

Denary Value	Column o	or Bit Value	2	1 1	Binary Value
1				1.	%1
2			. 1	0	%10
3			1	1	%11
4		1	0	0	%100
5		1	0	1	%101
6		1	1	0	%110
7		1	1	1	%111
8	1	.0	0	0	%1000
9	1	0	0	1	%1001
10	1	0	1	0	%1010
11	1	0	1	1	%1011
12	1	1	0	0	%1100
13	1	1	0	1	%1101
14	1	1	1 '	0	%1110
15	1	1	1	1	%1111

Figure II

Bit Wise

columns (or "bits" as we say in computer jargon), remembering that each new bit is worth double the preceding bit.

However it does get terribly cumbersome. For example, 100 (denary) encoded in binary is %1100100 since:

It is much easier to handle the number in our normal system. To a computer this presents no problem, and the fact that binary only uses two symbols is a bonus because you can represent numbers with a sequence of "switches".

Switches are what we call "two state" – they're either ON or OFF. If we have a sequence of four switches together we can encode numbers by having them either ON or OFF. We could use ON to mean a 1, and OFF to mean a 0 in a particular column:

Each of these "switches" represents a bit, and a computer memory is full of bits. The 6502, which is the microprocessor at the heart of the Atari system, deals with many thousands of them.

To make things simpler the 6502 handles the bits in groups of eight bits at a time – the group of eight being called a byte.

With this type of organisation the largest number you can store in a byte is 255 since:

Of course the computer can handle

larger numbers (and not just whole numbers) but to do so it must use more than one byte.

Converting a byte from binary to denary is fairly straightforward. Simply write it down under the appropriate column (or bit) values and add together the value of all the columns in which a 1 occurs. For example, given %10010101 you translate as follows:

Going from denary to binary is not at all difficult, but is rather hard to put into words. You do it by subtracting from the number you want to encode the value of each column in turn, starting with the highest (i.e. 128, 64, 32 and so on).

If you can subtract a particular column value you put a 1 in that column and continue to subtract the next lower column value from the remainder.

If you cannot manage the subtraction you put a 0 in that column and try to repeat the subtraction with the next lower column number.

So, starting with the highest column number (128 in our case), you:

 Attempt to subtract the relevant column number (highest first).

2. IF you succeed THEN put a 1 in that column number and continue to subtract other columns from the remainder. Otherwise, put a 0 in that column.

Figure III should make it clearer.

In practice, when faced with encoding a number from denary to binary I tend to do it in my head, seeing which column values will add together to make the sum required, starting with the highest first.

For example, if I were to encode 161 in binary I would say, "Well, I can use 128, so that leaves me 33 to find. 33 can be made up of 32 and 1 so that does it: 128+32+1=161. So I encode it as:

After a while you'll find this way quite simple.

To finish off, I'll leave you with a program to print out the binary value of a number between 0 and 255 (i.e. that can be stored in one byte). Try it with various values and see if you can

```
10 TRAP 190
20 GRAPHICS 0
30 OPEN #1,4,0,"K:"
48 ? CHR$ (125)
50 POSITION 5,5
68 PRINT "Number";
78 INPUT NUMBER
80 IF NUMBER 255 OR NUMBER (8
OR INT(NUMBER) (> NUMBER THEN
GOTO 40
98 POSITION 5,10
100 FOR LOOP=7 TO 0 STEP -1
110 ANSWER=NUMBER-2^LOOP
128 IF ANSWER >-1 THEN NUMBER=
ANSMER: ? "1"; : GOTO 148
130 ? "0";
148 NEXT LOOP
158 POSITION 5,28
169 ? "ANY KEY FOR NEXT NUMBER"
178 GET #1, DUMMY
180 GO TO 40
190 CLOSE #1
```

accept the results.

The program itself uses one or two ideas that may not be too familiar to you as yet.

Worry not, future articles in Atari User will cover them. Watch this space . . .

149		128	64	32	16	8	4	2	1
-128	128 goes - set to 1	1							
-128 21	64,32 can't go - set to 0		0	0					
	16 goes - set it to 1				1				
<u>-16</u>	8 can't go - set to 0					0			
4	4 goes - set to 1						1		
1	2 can't go - set to 0							0	
1	1 goes — set to 1								
0		% 1	0	0	1	0	1	0	1

Figure III



National Micro Centres

Save

£65

Mail Order Division 061-429 8080 (24 hrs)

Unbeatable value in Atari starter packs!



Normal price £194.96 Now £129.99

Contains FREE Data Recorder, Sound and Graphics demonstration program, Invitation to

Programming software and thrilling Pole Position aracade game

It's here!

Atari 800XI.

disc drive starter pack Normal price £364.96

Now £249.99

Contains FREE Disc Drive and disc operating system, Sound and Graphics demonstration program, Home Filing Manager and

The Payoff adventure game.

Atari 130XE

The computer we've all been waiting for – and it comes with a massive 128k of RAM power at a really incredible price! It retains full compatibility with earlier Atari

computers but gives a huge increase in performance for memory intensive programs such as word processing or spreadsheets.

The 130XE is the first of a brand new family of Atari computers – yet it's compatible with the widest range of software in the world!


£169.99

Carriage: Add £7 for computers and printers and £1 for joysticks.
All prices include VAT.

Atari 4 colour printer/plotter

ONLY

£99.95



only

£13.50

We stock a wide range of disc aggrette and

of disc, cassette and cartridge software for all makes of microcomputers.

ORDER FORM

Access/Barclaycard No.

Post to: NATIONAL MICRO CENTRES, 36-38 St. Petersgate, Stockport SK1 1HL.

Please supply the followin	id:		10	nai
em Please supply the Jollowin	. (Qty	£	р
		-		
-4		= $ $:		
Allow 28 days for delivery	Ca	miage .		
Prices guaranteed until June 30, 1985	T	OTAL		
Please indicate method of payment:	Name			
Cheque payable to National Micro Centres	Address			

Tel. No.

Signed ..

PETE BIBBY examines the Atari's sound chip and reports, regretfully . . .

AS you'll already know, your Atari micro is a clever little beast. One of the cleverest things about it is the sound chip it contains which allows all manner of wonderful (and not-so-wonderful) noises to accompany your programs.

However there's always a fly (or is it a bug?) in the ointment of microcomputing. With Atari sound it's the fact that, at first sight at least, using the sound facilities needs an IQ somewhere near genius.

In point of fact, when you take the time and trouble to get to know it you'll find that although the sound chip is complex, using it needn't be all that complicated. You just have to take it one step at a time.

However, at first sight all the PEEKs and POKEs and registers can be quite offputting to the would-be Atari musician. This is a pity because you can achieve a fair command of Atari sound using just one simple Basic command, the aptly named SOUND command. This is the one we'll be exploring in this article.

The SOUND command takes the form:

SOUND channel, pitch, distortion, volume

Don't worry too much about the parameters following the SOUND. We'll deal with those later in the article. For the moment, thrill to the sound of your Atari by typing:

SDUND 8,288,18,8

and pressing Return.

Unless you're deaf, you'll notice two things. The first is that the note produced comes from the television. If you don't believe me, try turning the TV's volume control and hear the difference.

The second thing you (and the rest of the family) will become aware of is the fact that the note carries on. And on. And on.

A quick glance at our formula for

It sounds easier than it looks

the SOUND command shows that there is no parameter controlling the length of the note it produces.

Other micros have a duration parameter. The Atari has none. So when you enter a SOUND command directly into the micro the note just carries on.

By this time the note produced by:

SOUND 8,288,18,8

will probably be getting on your nerves. There are three ways to stop it, not counting a sledgehammer. The first two are either to switch off the micro or hit the Reset button. The trouble is that these are a bit drastic.

A much more elegant solution is to use:

SOUND 8,8,8,8

which in effect tells channel 0 to shut up. But now I'm getting ahead of myself, as we haven't met channels yet.

As you'll know from some of the games you've played, your Atari isn't limited to playing just one note at a time. It can produce some quite complex harmonies using up to four notes simultaneously.

This is possible because the Atari's sound chip has four channels, each channel being able to produce a separate note.

The channels are numbered from 0 to 3 and we select which channel a SOUND command uses by putting the appropriate number in its channel parameter. So (ignoring the other

parameters which we'll come to shortly):

SOUND 0, 200, 10,8

used channel 0 while

SOUND 3,200,10,8

plays its note on channel 3. Notice that to switch off the sounds, you have to use:

SOUND 8,8,8,8

for channel 0 and:

SOUND 3,8,8,8

for channel 3.

The more suspicious of you may think I'm cheating. After all the note was the same on both channel 0 and channel 3. Maybe there's only one channel.

For the Doubting Thomases among you I'll jump ahead a little and use some of the other SOUND parameters to play a chord using notes on all four channels.

SOUND 0,243,10,8 SOUND 1,193,10,8 SOUND 2,162,10,8

SOUND 3,128,18,8

Now do you believe me? If you switch off the notes with:

SOUND 0,0,0,0 SOUND 1,0,0,0 SOUND 2,0,0,0 SOUND 3,0,0,0

you'll not hear the four channels, if you see what I mean.

So to sum up, we've found that we

can use the SOUND command to make a noise on one or more of four sound channels. This noise carries on until we switch it off with the appropriate:

SOUND channel, 0, 0, 8

where channel takes a value from 0 to 3.

Incidentally, have you tried using other channel numbers such as 5 or –1? It's not allowed. You'll find you get an error 3 message.

When we played our four note chord earlier you may have noticed that each SOUND command had a different pitch parameter. Channel 0 had a pitch parameter of 243, channel 1 had one of 193 and I leave it to you to figure out the pitch parameters for the remaining two channels.

It's the pitch parameter that decides how high or low the note is going to be. It can take values from 0 to 255. The bigger the number the lower the note produced, the smaller the number the higher the note. Enter:

SOUND 2,248,18,8

and, after a short delay:

0

u

te

nd

ne

es

nd

D

ng

SOUND 2,16,10,8

and you'll hear what I mean.

For the musically inclined, the range of values from 0 to 255 gives over three octaves with middle C being equal to 121.

The trouble is that there is no standard increment or decrement in the pitch parameter which corresponds to a semitone. You either have to look them up in a table or play them by ear. I prefer the second technique.

There is one rule that the pitch parameter does follow, and that is the rule of octaves. If you halve the value of a pitch parameter you get the same note an octave above. If you can't follow that, or don't know what an octave is, playing:

SOUND 8,200,18,8

followed successively by:

SOUND 0,100,10,8 SOUND 0,50,10,8 SOUND 0,25,10,8

should show you.

The more inquisitive may wonder what happens if you carry on the above experiment and enter:

SOUND 8, 12.5, 18,8

Try it and see. The Atari expects

whole numbers in the pitch parameter. In this case it rounds 12.5 up to 13.

As we've said, the pitch parameter can vary from 0 to 255, with 255 giving the lowest note, 1 the highest and 0 silence. What happens if we wander outside this range?

If we use a negative pitch parameter, the micro doesn't like it and comes back to you with an error 3 message. However if we use a number higher than 255 then, rather than bring things to a halt, the micro keeps on taking 256 away from the excessive pitch parameter until it is within range. More technically, it takes the pitch parameter MOD 256.

SOUND 2,388,18,8

produces the same note as:

SOUND 2,44,18,8

and:

Hence:

SOUND 2,556,10,8

even though the pitch parameters involved are vastly different.

Now that we've got halfway through the parameters of the SOUND command, let's use them in a program such as Program I. Type it in and Run it.

18 REM PROGRAM I

28 SOUND 8,243,18,8

30 SOUND 1,193,10,8

48 SOUND 2, 162, 18,8

50 SOUND 3,128,10,8

Not very exciting, is it? It's all over in a flash.

What has happened shows us the way the SOUND command differs according to the circumstances in which it is used. When it's entered directly into the micro, as we were doing up until Program I, the notes produced just carry on and on until we stop them or play another note on that channel.

However when we use them in a program the notes produced last only as long as that program. When the

program ends, so does the note.

Try extending the life of Program I with a delay loop such as:

60 FOR DELAY=1 TO 1000: NEXT DELAY

and you'll hear the chord.

This is the method of getting round the afore-mentioned lack of a duration parameter. Crafty use of varying delay loops can ensure that the notes produced by a SOUND command are as long or short as we desire.

But enough of this making up for a parameter we lack, there are still two parameters we haven't discussed yet, involving distortion and volume.

The distortion parameter actually distorts the sound played by a channel. Taking values that range from 0 to 14 in steps of 2, it's the distortion parameter that allows tha Atari to produce all the special effects sounds like explosions and machine guns.

Program II will let you hear it at work. Try it out with notes of pitch other than 200 and hear its effect.

10 REM PROGRAM II

28 FOR DISTORT=8 TO 14 STEP 2

30 PRINT DISTORT

48 SOUND 8,200, DISTORT, 15

58 FOR DELAY=1 TO 1888: NEXT DELAY

60 NEXT DISTORT

You'll notice that a distortion of 10 gives an almost pure note, hence I've been using it in the examples so far. A distortion of 14 is also acceptable as an unadulterated tone.

As before, if you use a negative distortion you're rewarded with an error 3 report for your pains. If you use values outside the range you'll find that the Atari uses the distortion MOD 16. This means that:

SOUND 0, 200, 26, 15

produces the same note as:

SOUND 0, 200, 10, 15

The final parameter in the SOUND

ERROR 3

If we use a negative pitch parameter the micro doesn't like it

IF you've enjoyed Pete Bibby's introduction to the SOUND command, here's a program to give you some ready-made sounds.

We've included 12 sounds, but you can easily alter them to suit

The names displayed in the your own tastes. menu can be altered in lines 130-160 and the sounds themselves are identified by a REM statement. They start at line 400 and are pointed to by the ON ... GOSUB in line 180.



10 REM SOUNDS INTERESTING 70 DIN US (5) 88 US=CHR\$ (156) 100 GRAPHICS 0:POKE 752,1:POKE 710,195 :? CHR\$(125);:POKE 712,170:COLOR 32:PL OT 2,0:POKE 789,15 110 POSITION 17,2:? "50UMD"; 128 POSITION 13,3:? "DEMONSTRATION" 125 POKE 82,10 130 POSITION 10,7:? "1) BOUNCING BALL ":? "2) COMPUTER THINKING":? "3) JAC K HAMMER": ? "4) FOOTSTEPS" 140 ? "5) CAR HORN":? "6) OCEAN":? " 7) GUNSHOTS" 150 ? "8) BIRDS":? "9) AMBULANCE":? "10) POLICE CAR":? "11) FALLING MISSIL 160 ? "12) POWER GENERATORS" 170 TRAP 200: POSITION 0,22:? U\$;U\$;CHR \$(127);"OPTION";:INPUT A:IF A(1 OR A)1

188 ON A GOSUB 499,450,580,550,600,658

From Page 47

statement governs volume and it ranges in value from 0 to 15. The loudest note is given by a value of 15, the quietest by a value of 1 (unless you count 0, which gives silence, as the quietest).

A negative volume brings the old familiar error 3 report, while volumes of 16 and over just produce silence.

One point to remember is that the 0 to 15 range is relative. The actual loudness of the note produced depends on how loud you have the volume on your TV. If you don't follow that, try turning the TV sound down very low and playing:

SOUND 1,100,14,15

and then turning the volume up. The note gets louder even though the volume parameter is still the same.

And that's more or less the end of our exploration of the SOUND command. Table I sums up the values that the parameters can take.

As you've seen, and heard, it's not that hard to grasp, and simple tunes should be within the scope of beginners to programming.

And if you can't be bothered to write your own tunes Program III, a random music generator, will do it for you. What seems utter rubbish at first becomes surprisingly soothing as you listen to it.

If you're feeling adventurous, try distortions other than 10. You could become a big noise in the world of Atari sound!

18 REM PROGRAM III

4 OR A() INT (A) THEN 170

,700,750,800,850,900,950

190 GOTO 100

20 FOR X=1 TO 100

38 CHANNEL=INT(RND(8)+4)

48 PITCH=INT (RND (8) +256)

58 VOLUME=INT (RND (8) +16)

68 DELAY=INT(RND(0)+1000)

78 SOUND CHANNEL, PITCH, 18, VOLUME

88 FOR LOOP=1 TO DELAY: NEXT LOOP

98 NEXT X

Program III

channel	pitch	distortion	volume
0 to 3	0 to 255	0 to 14 (in 2's)	0 to 15

Table I: SOUND parameter values



200 ? CHR\$ (253) : 60TO 170 400 REM BOUNCING BALL

485 FOR T=1 TO 6:FOR X=1 TO 5

410 SOUND 0,120,14,4

415 NEXT X

420 SOUND 8,8,8,8

430 FOR Y=1 TO 500: MEXT Y

435 NEXT T

440 RETURN

450 REM COMPUTER THINKING

460 FOR Z=1 TO 100

478 SOUND 8, INT (RND (8) *75), 18,8

475 NEXT Z

488 SOUND 8,8,8,8

490 RETURN

588 REM JACK HAMMER

510 FOR Z=1 TO 200

528 SOUND 2,188,6,4

530 NEXT Z

548 SOUND 2,8,8,8

545 RETURN

550 REM FOOTSTEPS

552 FOR TIME=1 TO 10

554 SOUND 0,6,13,8

555 FOR A=1 TO 255 STEP 5

556 SOUND 1,0,8,8

558 FOR X=1 TO 180: NEXT X

568 SOUND 8,8,8,8

565 SOUND 1,11,13,8

578 FOR X=1 TO 188: NEXT X

575 SOUND 8,8,8,8

588 NEXT TIME

598 SOUND 1,8,8,8

595 RETURN

600 REM CAR HORN

618 SOUND 0,68,10,8

620 SOUND 1,70,18,8

630 SOUND 2,10,8,2

640 FOR X=1 TO 700:NEXT X

2,0,0,0

646 RETURN

650 REM OCEAN

655 FOR Z=0 TO 10

660 SOUND 2,Z,8,4

665 FOR I=1 TO 30

679 NEXT I: NEXT Z

677 SOUND 2, Z, 8, 4

689 FOR I=1 TO 100: MEXT I

685 MEXT 7

690 SOUND 2,0,0,0

700 REM GUNSHOTS

705 FOR T=1 TO 3

710 SOUND 8,88,8,11

715 FOR Z=1 TO 200: NEXT Z

725 FOR Z=1 TO 300: MEXT Z

748 SOUND 8,8,8,8

755 FOR J=1 TO 10

760 FOR I=1 TO 20

765 SOUND 2, I, 10,8

770 NEXT I

798 SOUND 2,8,8,8

795 RETURN

800 REM AMBULANCE

885 FOR A=1 TO 18

810 SOUND 0,50,10,8



645 SOUND 0,0,0,0:SOUND 1,0,0,0:SOUND

675 FOR Z=10 TO 0 STEP -1

695 RETURN


720 SOUND 8,0,8,8

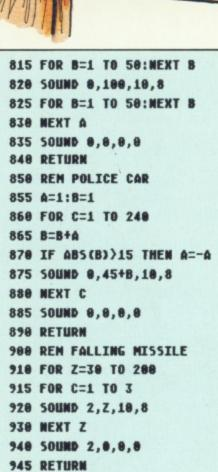
730 WEXT T

745 RETURN

750 REM BIRDS

780 NEXT J





947 RETURN

970 NEXT A

985 RETURN

950 REM GENERATORS

955 FOR A=1 TO 500

960 SOUND 0,70,12,8

965 SOUND 1,71,12,8

975 SOUND 0,0,0,0

980 SOUND 1,0,0,0



ENGLISH Software has released three volumes of Atari Smash Hits, but we've only had Volumes 2 and 3 sent for review so I won't be saying much about Volume 1.

All three volumes contain Jet-Book Jack, probably the best-known of the games. In fact, if you haven't already got Jet-Boot Jack it might be worth buying one of these volumes to fill the hole in your collection.

In addition to being a good game it has several features which other manufacturers would do well to copy, like the facility to set the skill level and the option to skip lower levels.

As well as Jack, Volume 2 contains four other games to keep you amused. They're not all arcade games either.

Stranded is an adventure game in which you play the part of Special Agent Sid – even if you are a woman! You've been dumped on a strange planet and your mission is to return home safely.

The game uses fairly simple line drawings on the top half of the screen, with the location descriptions and commands appearing on the lower half.

There's a Help facility if you're stuck, although the hints aren't always very useful, and the game can be saved and reloaded at any point.


Meanwhile, back at the joystick, *Diamonds* casts you in the role of Digger Dan the prospecting man. Your task is to collect all the diamonds while avoiding such characters as Brian the Blob and Phil the Filler.

There are 16 levels so it will keep you busy for some time. There's a pause facility which I found essential so I could have a wrist-rest, because the game seems to be very slow at reading the joystick — as though it's written in Basic! This resulted in my applying extra pressure, hence the need for a break.

The Adventures of Robin Hood is not actually an adventure game. Robin's task is to collect the bags of silver and kiss Maid Marian while avoiding the arrows of the Sheriff's men.

He moves along a horizontally scrolling landscape and

SMASH HITS 3 COLLECTS THE LOLLIPOP



has an amazing ability to climb up trees and buildings. As the levels increase, so do the number of bags of silver to be collected. The skill level can be selected.

I must admit I got bored very quickly with this one, despite the interesting Olde English computer music.

Citadel Warrior, the last of the five on Volume 2, is a two-dimensional scrolling maze which you must explore in order to defuse the cyclotron bombs. Since only part of the maze is visible on the screen, you've got to remember where the fuel dumps are.

Your fuel is used up at an alarming rate — a bit like driving a Range Rover. Also, coming into contact with the walls uses more fuel, and there

are security robots to avoid.

It's a familiar theme, reasonably well implemented. The only thing which spoiled the game for me was the fact that when you come in contact with the wall, the whole screen judders. After a while, this had a horrible effect on my eyes. Still, I'll play it a bit and risk one eye!

After the obligatory Jet-Boot Jack, Volume 3 gets under way with Airstrike 2 (by Rocket Raid, out of Scramble). Unlike some versions, this one gives you a limited supply of missiles and bombs.

It's a good game if you like that sort of thing – which I do. What a pity the demo mode cheats by flying through every obstacle, otherwise you might have gleaned some hints on strategy. Still, it's nice to see what evil awaits you at the farther reaches.

Batty Builders was a delightful surprise since I hadn't encountered it before. It sounds simple — you have to build a wall by catching bricks as they fall off a conveyor belt.

However, to be successful requires speed, accuracy and some strategic thinking. The bricks drop quite fast and are deadly if they hit you. In order to catch them, you must be directly below with your arms raised.

There are four shades of brick and in order to maximise points you must build the wall in a set pattern. If you don't throw the bricks accurately, they don't always end up where you intended and may

well spoil the pattern.

You must also consider the pattern in deciding whether to catch any particular brick, or be quick to move out of its way.

On level 1 you only have the bricks to contend with. On higher levels – there are eight altogether – there are boxes of TNT moving around your legs to make life difficult.

The TNT makes level 2 a lot harder than level 1 – I would have preferred a more gradual transition between levels. Even so, it's still a good game.

By including Breath Of The Dragon, Volume 3 uses a technique borrowed from the record industry. It's not uncommon for a 'greatest hits' album to contain one previously unreleased track, so why should software houses be any different?

The game is a sort of adventure game but requires arcade-type skills. You are trapped in the inner circle of a double maze which you must explore in order to find enough provisions to see you through the outer maze — always assuming you can find the door.

The dragon is just one of the hazards to be avoided as you roam around. The walls and ceilings are fatal to the touch, as are the mobile false teeth, the giant spiders and other assorted nasties.

It's one of those games which take a while to develop as you learn the various skills—like jumping over the rubbish without hitting the ceiling.

The instructions leave you to work out the various possible movements and it was a while before I realised I could lie down...not like me

It

to

ks

It.

ul

nd

re

er

De

se

all

ay

Once you get the hang of it there are six selectable skill levels to keep you busy into the night.

Finally on Volume 3, Neptune's Daughters await rescue by an intrepid aquaman who absorbs oxygen "through the gills on the side of his neck". I suppose if you're going to have gills, you might as well have them there.

You are armed (or should I say finned?) with an unlimited supply of harpoons with which

to do battle. The foes include sucker plants, an octopus which only gets stunned by the harpoons, and killer amoebae.

The action obviously takes place off-shore from Sellafield because the amoebae are as big as the aquaman himself. Biology aside, though, the game is challenging enough to

be fun.

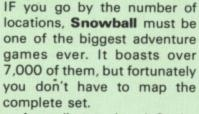
The cassette version of each volume costs £14.95 with the equivalent discs being £17.95. Of the two volumes I've looked at here, I prefer Volume 3 and would consider it much better value. It contains five games that I'd play again, which works out at

about £3 a game on the tape.

I'd only go back to four of the games on Volume 2, but because it contains a "traditional" adventure it might well appeal more to some people than Volume 3. Either way, you pay your money and you get a fair bit of choice.

Dave Russell

The Silicon Dream gets off to a pretty good start



According to Level 9, the action takes place aboard a starship that could actually work. Not having the facilities to check this statement, I'll take their word for it.

The Snowball is an aptlynamed interstar freezer ship containing two million frozen colonists. You play the part of Special Agent Kim Kimberley, woken while the ship is in transit.

The fact that you've been woken means that something is wrong. It's your job to find out what's happened and save the lives of the passengers.

Being based on a 'working model', the problems to be solved in Snowball are logical rather than magical. However, as the manual suggests, some of the technology used might be described as magical in 1980's terms.

You start the game in your coffin and your first problem is to get out of it. Pretty soon you

encounter the Nightingales, a lethal variety of robot that polices the starship mortuaries.

The game follows the classic adventure style in that you are awarded points for certain actions. There is a maximum score of 1,000, but you can complete the game with a less than perfect score so it's not like having to collect a given number of 'treasures'.

Level 9 have developed a powerful parsing system, so your input can be a bit more than Get Sword or Kill Dragon. You can even use IT to refer to the object of the previous command, which saves a lot of time in the long run.

Having said that I noticed some anomalies. If you want a break from the game itself, find a safe location and try typing in the alphabet a letter at a time.

Some care has obviously

gone into creating the character of Kim because even with a picture on the cover of the manual and a personality profile inside, it's not clear whether Kim is male or female. This means that no

matter who is playing the



game they can think themselves into the role.

I really appreciate this aspect — you've no idea how fed up I am of pretending to be a hairy-armed yobbo.

In fact I really enjoyed playing Snowball and would recommend it to anyone who likes a good adventure and is fed up with dwarves and swords.

My only complaint is that BBC Micro owners get a better deal. Presumably by the use of some clever interrupt programming, the Beeb version of the tape plays a lovely tune while loading.

Given that the official Atari tape-deck has an audio channel as well — which the 'conversational' series of language tutorials put to good use — Level 9 could have included the tune without even needing the clever programming.

Snowball is the first of a Silicon Dream trilogy. The second in the series, Return to Eden is now available and if it's as enjoyable as Snowball I'll be out of circulation for the next few weeks.

Elisabeth Dennis

ONE of the best measures of a good arcade game is the crowd that builds up around you while you're playing it.

Every time I loaded **Drop Zone** from U.S. Gold, people gathered around me in the office and wanted to play it. Some of them even scored more than me, which meant I had to keep playing just one more time.

The object of the game is to protect the men on the planet from the invading aliens and return them one by one to the Dropzone where the landing pad is located.

As the press release admitted, the game comes out of the Defender mould. Instead of the usual space-ship, though, you have a Jetpac type of character who shoots from the navel!

The 3-D landscape looks like it was constructed from the pictures that the Mariner (or was it Voyager?) mission sent back. It's a Martian red, and it scrolls beautifully as you zoom around.


Not that you get much chance to zoom around once the alien hordes catch sight of you. The explosion when they catch you is what the blurb calls a "volcano" — like an expensive firework — and had several of the onlookers asking me to get killed off so they could see it again.

Beneath the landscape is your "high speed scanning viewer" – a sort of radar on which you can see where the aliens are. I decided it's called "high speed" because unless I looked at high speed the aliens caught me while I was still taking the information in.

You need to sit close to the keyboard in order to make use of the cloak and strata bombs. Although you have unlimited fire-power, the cloak runs out quite quickly and you only get three bombs.

Score over 10,000 points and you get another life and another bomb. The cloak is replenished as you complete each level.

You'll need to exceed 10,000 to get in the hall of fame too, but it's worth the effort to see the colour display Life gets hectic when Drop Zone is running



as you enter your initials.

If you're an arcade freak like me, you'll love Drop Zone. It will set you back £14.95 for the disc version or £9.95 for cassette, and you need at least 48k. I fail to see why the disc should cost £5 more, but the tape is worth it if you can stand the 10-minute wait while it loads.

Come to think of it, you might as well use the loading time to relax – life will be pretty hectic once Drop Zone is up and running.

Cliff McKnight



I THINK it's true to say that there aren't that many games around where you can bounce off a 90 foot high camel while trying to blast it with your spaceship's neutron cannon.

If there are other games in which you can do this, chances

are that they come from Jeff Minter's Llamasoft, as does Attack of the Mutant Camels.

This is a simple shoot-emup arcade game, simple in concept if not in play. You have to shoot the six camels before they overrun the sector, It's the difficulties which make it a challenging, and therefore enjoyable, game.

For a start, control of your spaceship is not easy. Moving the joystick to one side turns the ship and starts it accelerating in the corresponding direction. Trouble is, once it is moving the ship has inertia. Suffice to say that control takes a bit of practice.

The camels need shooting more than once, and they shoot back. If you collide with one, you bounce off with tremendous force. If you're between two camels when you collide, you can be bounced back and forth. Bouncing is not to be recommended because it depletes your shield.

If you can clear the six camels you then enter hyper-drive. Whereas in most games this would simply lead to the next level, in Mutant Camels the hyperdrive is a challenge in itself.

After a warning, you start to accelerate across the land-scape and a rocket barrage comes toward you. If you don't successfully dodge all the rockets you lose a ship and must clear the same sector again.

Before play starts you can choose from six levels of difficulty ranging from "Real Cool" to "Like Wow". The colour of the landscape reflects the level, from an icy blue to a scorching crimson.

Attack of the Mutant Camels is a difficult game to master even at the lower levels, and I enjoyed trying. The tape costs £7.50 and as far as I know it isn't available on disc.

Tony Larkin



HAVING seen the Commodore 64 version of **Hover Bovver**, I jumped at the chance to review it for *Atari User*. Maybe my expectations were too high, but I have to say I didn't like it.

I loved the storyline and the introductory cartoon, the music was fine (for the first hour anyway), it's just that I found the game almost unplayable. It didn't seem to respond to the joystick, so much so that I even began to think my joystick was faulty.

But as soon as I loaded another game the joystick seemed fine, so I have to conclude it was Hover Bovver.

The game is set in the English garden where Gordon Bennet is trying to mow his lawn. He's borrowed his neighbour's machine, and the neighbour wants it back.

There's a whole strategy to be worked out based on the behaviour of the various people, the tendency of the mower to overheat, and the necessity to keep an eye on the Dog Loyalty and Dog Tolerance displays at the bottom of the screen.

I still think the idea of Hover Bovver is good and I can appreciate the strategic elements even though I barely got chance to try them out.

The package boasts "You've never played a game like this before", and I have to agree! At £7.50 you should try before you buy.

Pat Cookson

PACKAGES - POWER WI

n RFC DER + SO

Instead of just buying a 64K Atari 800XL for £129, who buy it with a 1010 Program Recorder (RRP £34.99), Position cassette (RRP £9.99) and Invitation to Programming (RRP £19.99) for the same price?! Or buy your Atari 800XL (RRP £19.99) with a 1050 Disk Drive (RRP £199.99), Home Filing Manager (RRP £24.99) and The Payoff (RRP £9.99) for only £269! That is what these two hardware packages offer you, the chance to buy a real value for money starter pack which will give you a good introduction to the world of computers. Furthermore, if you buy your pack from Silica Shop, you can be assured of after sales service and information, a FREE Owners Club and an extra 12 month guarantee on your 800XL computer, FREE OF CHARGE!

ATARI 800XL & 1010 RECORDER PACK 64K Atari 800XL £129.99 1010 Program Recorder £34.99 Pole Position + Demo Prog (C) £9.99 Invitation to Programming 1

Saving

£19.99 Total (if purchased separately) £194.96 £65.96 PACKAGE PRICE (XLC 1010) £129.00 ORDER YOUR PACK NOW USING THE CUT OUT COUPON BELOW

ATARI 800XL & 1050 DISK DRIVE PACK 64K Atari 800XL £129.99 1050 Disk Drive £199.99 Home Filing Man. (D) £24.99 The Payoff + Demo Prog (D) £9.99

Total (if purchased separately) £364.96 Saving £95.96 PACKAGE PRICE (XLC 1050) £269.00

GRADE YOUR OLD STYL


If you currently have an old style Atari 800 and want to purchase the new Atari 1050 Disk Drive, Silica are offering a unique upgrade facility. If you purchase a 1050 Disk Drive at £199 Silica will swop your old Atari 800 for a new 64K 800XL totally free of charge. In addition we will give you all of the constituent items in the Disk Drive Pack, i.e. a free Home Filing Manager program and the Payoff and Demo programs all on disk. The total price of the 800XL, 1050 and the programs if purchased seperately would be £364.96. You can have them all for the part exchange price of only £199. If you are interested in using our upgrade facilities, please send your old style Atari 800 to us (in working order and reasonable condition) along with £199 payment for the 800XL and Disk Drive pack. Providing we are satisfied with the condition of your old 800, we will despatch the 800XL and Disk Drive to you by return post and packing free. Please note that your new 800XL already has Basic built-in, so you should return your old Basic cartridge with the 800. In addition you should also return the Basic Reference Manual and the operators manual. You should however keep any programming books such as Atari Basic by Albrecht/Wiley or Inside Atari Basic by Carris. Use the order form below, to ensure a speedy service.

We are pleased to be able to offer you some top arcade titles on ROM cartridge at amazingly low prices. Previously priced at £29.95 each, the five cartridges we have on offer are all high quality licensed reproductions of top arcade games. Manufactured by Parker, FROGGER, O'BERT, SUPER COBRA and POPEYE are all suitable for use with the new 600XL and 800XL machines as well as the old style Atari 400 and 800 computers. Astrochase however, will not run on the XL machines but is compatible with the old style Atari 400 and 800. Astrochase and Frogger are priced at £7.95 with Popeye, O'bert and Super Cobra at £9.95. Brief game descriptions are given below and you may order cartridges using the coupon below. In addition to these special offers, we have a range of over titles for Atari Computers, on Cassette, ROM Cartridge and Diskette, with prices starting at £1.99. Write, telephone, or complete the coupon for a copy of our latest price list.

FROGGER ROM Home may look like it's only a hop, skip and a jump away, but looks can be deceiving. First, there's a dangerous highway to hop across, full of cars and trucks. Then there's a swirling river to leap, full of frog-eating creatures. How will frogger get home safely? By letting you help him on his way. Guide Frogger home safely through this perilous journey based on the highly successful arcade game. The object of the game is to hop as many frogs to safety as you can-scoring points along the way! Frogger's journey takes him from the sidewalk across a busy highway to the riverbank and across the river to a home bay and safety. You'll start the game with 5 frogs and the game ends when all frogs have been lost.

ASTROCHASE ROM

This is a fast flying race through space. Your mission is to save the earth from destruction. Blast off and blaze across a scrolling, star studded galaxy. Seek out and explode mega mines that close in on you as they orbit the earth. But keep an eye out for attacking enemy vessels, they'll pursue you to the far corners of space! Fire your lasers or activate your shields and ram the enemy. You have got single thrust propulsion which is an amazing feature which lets you fire in one direction whilst speeding off in another. Save the earth from total doom and there is a secret reward waiting for you. This game gives spectacular graphics and requires both craft and strategy if you are to succeed in your, mission.



POPEYE

ROM £9.95 You are Popeye and your goal is to catch all of Olive's hearts, notes, and cries for Help before they hit the water and sink - or before Brutus, the Sea Hag or a Vulture knock you overboard. Each time you complete a round, you will automatically proceed to the next and more difficult level. Popeye can gain strength during the game by eating spinach. He is then able to knock Brutus overboard for bonus points. An accurate reproduction of the popular arcade game, Popeye is for 1 or 2 players.

Q*BERT ROM The object of Q*bert is to score as many points as possible by changing the colour of the cubes on a pyramid from a starting colour to a destination colour. You'll do this by hopping Q*bert from cube to cube while avoiding the nasty characters who will try to stop him. A faithful reproduction of the original, Q*bert requires nerves of steel!

SUPER COBRA ROM

£9.95 Based on a top arcade game, Super Cobra provides a test for the most skilled and daring player. Guide your helicopter gunship through 10,000 miles of mountains, skyscrapers and subterranean passages. Only then can you pick up the booty and make your getaway. You'll have missiles coming at you from all directions, determined to shoot you down. The course comprises 11 sections of terrain, each more difficult than the last.

WE ARE THE UK'S No1 ATARI SPECIALISTS

Since the introduction of Atari Video Games into the UK six years ago, we have been selling Atari products and supporting Atari owners with a specialist mailing service which we believe is unbeatable. We stock over 1,000 Atari related product lines and have a mailing list including over 300,000 Atari 2600 VCS owners and over 50,000 Atari Home Computer Owners. Because we specialise in Atari, we aim to keep stocks of all available Atari hardware, software, peripherals and accessories. We also stock a wide range of Atari dedicated books and through us, the owners on our list can subscribe to several American Atari dedicated magazines. We can provide a full service to all Atari owners and are now firmly established as the UK's No1 Atari specialists. ce the introduction of Atari Video Games into the UK

RECOGNISED ATARI SERVICE CENTRE

We are an approved Atari Service Centre and able to repair any Atari equipment on site, no matter where it was purchased. This means that if your machine develops a fault, we can normally repair it ourselves, without having to send it away and perhaps wait weeks for its return. On average, repairs are carried out within five days (including continuous soak testing), so customers are without their machine for the shortest possible time. We have competitive prices for repairs on machines which are out of the warranty period (remember you get an extended 2 year guarantee on your new Atari 800XL if you buy it from Silica Shop). All repair work carries a 3 month guarantee

FREE POST AND PACKING ON MAIL ORDERS

There is no charge for delivery within the UK and BFPO. Small packets are despatched by 1st class post and larger items by the Post Office or other national carriers. Approximately 80% of all the orders sent to the Silica Shop mail order department at Sidcup are processed through our computer and despatched to the ner on the same day that the order is recieved by us. This service is provided FREE OF CHARGE.

П

FREE OWNERS CLUB & INFORMATION SERVICE

Service is a keyword at Silica and therefore we are keen NOT to make you the subject of a 'quick sale' with no subsequent support. We would rather continue to communicate with you via our mailing facilities. When you make a purchase from Silica, your name and address will be taken and added to one of our FREE computer or video game clubs. We don't limit our after sales services only to those people who bought their hardware from the our door accounts. from us, our doors are open. So, if you own a video game o home computer, or are interested in buying one, do let us know.

YOU GET THE BEST PRICES AT SILICA SHOP

With an annual turnover of £2 million, we are often able to keep our buying prices low by bulk purchasing and it is our policy to pass on part of these savings to our customers. Because of this, we believe our prices to be lower than any of our competitors. However, if you should find a better offer, please contact us. We will aim to beat that price and in accordance with our usual policy, send the goods to you post and packing free. For full details of our credit facilities and a written quotation, please contact our sales office.

SILICA SHOP LTD, 1-4 The Mews, Hatherley Road, Sidcup, Kent, DA14 4DX Tel: 01-309 ORDER NOW-OR JOIN OUR FREE ATARI OWNERS CI

□ I own a Videogame □ I own a Mr/Mrs/Ms: Initials: Surname	Compute
Mr/Mrs/Ms: Initials: Surname	
Address:	
Postcode:	
ORDER REQUEST:	

y old style 800. com £199 plete & working) ALL PRICES QUOTED ARE INCLUSIVE OF VAT - POSTAGE & PACKING IS FREE OF CHARGE □ I enclose Cheque/P.O. payable to Silica Shop Limited for the following amount £

CREDIT CARD - Please debit my Access/Barclaycard/Visa/American Express/Diners Club Card Number

UNBEATABLE BARGAINS!! SJB SUPERSAVERS

ATARI 800XL + ATARI 1050 DISK DRIVE Only £234.95

(including Home Filing Manager (disc) and Pay-Off Adventure (disk)

ATARI 800XL + ATARI 1010 RECORDER
Only £124.95

(including Pole Position (cass) and Intro to Programming (cass)

BLANK DISCS

Single side/Double density

Double side/Double density

 Scotch/3M
 £14.95

 Dysan
 £17.95

 Memorex (with free case)
 £12.95

SJB SUPERSAVERS!!

50 Memorex Single side/Double density Blank Disks in a perspex storage box

only £64.95

50 Memorex Double side/Double density Blank Discs in a perspex storage box

only £79.95

All prices inclusive VAT P&P is FREE in UK

Please send Cheques/PO's to:

SJB DISK SUPPLIES

DEPT. (A.1.), 11 OUNDLE DRIVE, WOLLATON PARK, NOTTINGHAM NG8 1BN Tel: (0602) 782310





5502

MIKE COOK takes you on a conducted tour of the Atari micro's power house

LIFT the bonnet of many Formula 1 racing cars and you are likely to see the same engine. OK the chassis is different, the suspension, gearbox and body are all different, but most of the engines are the same.

This is also true with personal computers. The microprocessor, the power house of your computer, is the same on many different models. So let's take a look at it and see how it shapes the rest of our machine.

There are two microprocessors which go to make the vast majority of computers – the Z80 and the 6502. In the Atari range the 6502 is used.

This is the same microprocessor as used in the Apple II, Pet, BBC and Electron, to name a few. They all share the same engine.

A beginner is often puzzled why they don't all share the same software. Well the answer is simple. They all have different electronic "bodies" wrapped round them, just like the racing cars.

This makes software written for one machine totally incompatible with any other machine. Let's see how this comes about by looking a little deeper into the structure of the 6502.

The 6502 microprocessor was first manufactured by MOS Technology in the early '70s so it is now well over 10 years old. However that does not mean that it is out of date or old technology, as some so-called experts think. The processor was so advanced when it was designed that only recently has technology been able to make full use of all its features.

It was designed as an improvement on the Motorola 6800 and made some radical changes. The improvement which was to prove the key to its success was not the power of its software instructions but the ease in which it could be made into a system. That is, it could be made into a computer with the addition of very few extra chips.

This made it the natural choice for early computers like the Apple I (yes it really did exist) and the Apple II. Eventually the company that made it were bought out by Commodore, the makers of the Pet.

Given this foothold of popular computers using the processor, quite a number of people became very proficient at programming it and so they chose it for the next generation of computers.

This was possible because the software instructions the processor obeys have turned out to be remarkably powerful. These instructions are known as the instruction set, and ultimately govern the power of the machine because everything the computer does must eventually be broken down to these basic instructions. The fewer instructions you need to express a problem the faster the machine will go.

These instructions are very simple, involving operations like moving data from one place to another or adding up two small numbers. Most real things you want to do need lots of these "mini" instructions.

Take, for example, a program to print "Hello" on the screen. It is likely that this would take about 20 instructions. To see why this is so we will need to look at how the microprocessor views the outside world.

To a 6502 the rest of the world looks like lots of different pigeon

holes or memory locations. It can only cope with one of these at a time.

It signals to the electronics surrounding it which location it wants to access by setting the address of the location on 16 signal wires.

Each signal wire can be in one of two states, with a voltage on it (5 volts) or with no voltage on it (0 volts). We call these states one or zero. Yes, 5 volts is called one! You see, if we called it 5 then that would imply there was 4, 3, 2 and 1.

These voltage levels cannot exist in the circuit. The circuit can only be in one of two states – that's why we call it a binary condition.

As there are 16 of these address signal wires there are a lot of combinations of zero and one that they can be in. In fact if you work it out this comes to 65,536, or as we say in the jargon 64k. This is because 1k is 1024, a sort of baker's dozen version of 1000.

So anything connected to the microprocessor must fit into this 64k of address space. The wires that signal this address are known collectively as the address bus.

Up till quite recently 64k was a vast amont of memory, quite over and above anything that was practicable or affordable.

I remember in 1978 getting a memory board for one of my computers containing 4k of memory which cost twice as much as the Atari 800.

Even so I was impressed at how cheap it was, as it represented quite a big breakthrough at the time.

Nowadays you can get 64k of memory in just two chips, so you see

that technology has only recently caught up with the capabilities of this microprocessor.

The microprocessor examines the memory locations by means of eight signal wires. These carry information to and from the locations in the same sort of binary (one and zero) signals used on the address bus.

As these wires carry the information or data they are known collectively as the data bus. So if the microprocessor wants to look at a memory location it puts the address onto the address bus and reads the contents off the data bus.

Conversely, if it wants to store some information it again places the address on the address bus and the data it wants to write onto the data bus.

It is up to the electronics surrounding the processor to service its needs by taking or placing the data on the bus.

So the processor sees everything simply as memory locations. All the devices that make up the computer have to be allocated their own unique address or range of addresses.

This applies to the keyboard, the screen, cassette recorder, joysticks and whatever else goes to make up your particular computer. If designers choose to put these components in different places, or have a different mix of components, then inevitably software becomes incompatible.

As well as the external memory locations, the processor has inside it some internal memory locations. These are called registers, and each one is not given a numbered address but a name.

Admittedly they are not very imaginative names, but they suffice. They are called A (or the accumulator) X, Y, PC (program counter), S (status) and SP (stack pointer).

Each has its own use and every instruction that the processor can execute involves one or more of these registers. They are shown in Figure I. Let's take a look at what they are used for.

The program counter is the only 16 bit register, and it is used to hold the address of the next instruction. The processor puts this out onto the address bus and fetches the data in that location.

This is in the form of a coded

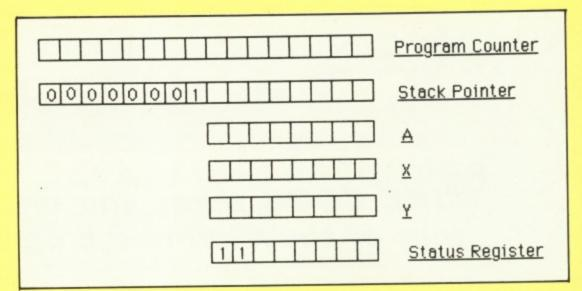


Figure 1: The 6502 registers

instruction but before that instruction is executed the program counter is incremented to point to the next instruction.

This can be complicated by the fact that a complete instruction can be stored in one, two or three successive memory locations.

The first part of the instruction contains the information concerning how many other locations are involved. In this way the program counter looks after itself without any intervention from the programmer.

If any data needs to be moved or manipulated then the accumulator is used. There are instructions to move data from a memory location to the

6 If the microprocessor wants
to look at a
memory location
it puts the
address onto the
address bus 9

accumulator and from the accumulator to memory. Data cannot be moved directly between memory locations.

While data is in the accumulator it can be manipulated. This can mean having a value added, subtracted or having individual bits changed. The instruction set also allows multiplying or dividing by two. All other

operations have to be derived from these.

The X and Y registers are known as index registers and are used to point to other memory locations. This means that the program can calculate the memory locations to operate on instead of them being fixed when the program was written. This gives the instruction set most of its power.

The way the address of memory to work with is arrived at is known as the addressing mode. The 6502 has quite a few of these and they are at the root of its power.

The stack pointer is a bit like the program counter, only it points to an area of memory used for temporary storage. It is restrained in that it can only cover 256 memory locations at a fixed address. This register looks after itself most of the time and can usually be left alone.

The status register is different from the rest in that it does not contain numbers as such but a collection of bits. Each bit has its own name and significance.

Whenever any operation takes place the individual bits in the status register change to reflect it. Suppose, for example, we subtract two numbers and the result is zero, then the zero flag (single bit of the register) would be set.

The point is that all the conditional instructions work off this status register. For example, if you want to skip a section of code if two numbers are the same, you would use a "Branch if Equal" instruction which causes a specified number of address

locations to be skipped if the zero flag is set. This then alters the program counter and causes the next instruction to be fetched from further down the program.

The art of using the instruction set to get the computer to do anything is guite involved, and many books have been written concerning machine code programming.

Let's finally look at some of the other features of the 6502 microprocessor.

There are three signal pins on the processor which can interrupt the program currently being executed. With two of these signals the program can recover and continue executing as if nothing had happened. These are known as the interrupt signals.

The simplest unrecoverable interrupt is the reset. Whenever this is triggered the processor will go to a certain address location and look for a

number.

This number it will take as the address to start fetching and obeying instructions. This is the restart address

The reset line is automatically pulsed on power up by the surrounding electronics. As the reset is told where to go by a memory location we say the interrupt is vectored.

Two other interrupts are also vectored, the IRQ (interrupt request) and the NMI (non maskable interrupt). The difference is that the NMI is always obeyed whereas the IRQ can be ignored if the processor has executed an instruction to set a certain bit in the status register, the interrupt inhibit flag.

These interrupts on earlier computers were ignored, but they can be made to make the computer appear to be doing many things at the same

For example, suppose we want to

see if a key has been pressed on the keyboard. We can arrange the program to keep looking at the memory location where the keyboard is located. Alternatively we can arrange for pressing a key to generate an interrupt, and then the program comes to see what key is pressed. Therefore we do not need to waste time looking at the keyboard when no key has been pressed.

The video display can generate interrupts to assist the smooth animation found in so many good games. Also the interrupt can be regularly triggered to keep track of time by implementing a real time clock.

Well that's a brief look at the engine inside your computer, the device that gives it the power. However remember it is the surrounding electronics that make your computer unique and give it the many added features not found on others.

BARGAIN SOFTWARE

For the Atari Computers (400, 600XL, 800, 800XL)

ART ATARI (16k). Create graphic masterpieces with your Atari. Up to 80 different colours can be displayed at once. Pictures can be saved to tape. Demonstration picture provided. £2.95.

"Superb hi-res pictures can be composed"... Page 6 issue 11)

BLACKJACK (16k). Features realistic Hi-Res card display. Can you break the bank? £1.95.

ny" Page 6 issue 11 PICTURE PUZZLE (32k). Watch the picture jumble itself up. Can you recreate the original picture? Two pictures to choose from. Original picture recall.20 difficulty levels. £2.95

"The program will give many hours of enjoyment"... Page 6 issue 11) PICTURE TORMENT (16k) The picture is split into horizontal and vertical columns which are rotated "Rubik style". It is then up to you to sort it out! Single or double column (very difficult) option. Original picture recall. 20 different levels. Includes bonus program to design your own pictures for use in the puzzle. £2.95.

Page 6 issue 12) FRUIT SALAD (16k) Mastermind type game using colourful graphic "FRUITS". The game is not only a challenge for adults but with the "Fun Graphics" and 'Total Joystick Input" it is also an instructive entertainment for younger children. For 1 or 2 players. £2.95.



FRUIT PICKIN In the latest program from P.F. Software you have the job of picking fruit from the orchard whilst avoiding the various nasties. (Telephones, potted plants,

cheeseburgers and more). Total M.L. game action with super smooth movement. Even the worst games players can't lose at this price. £2.95.

Prices include p&p.

Cheques and P.O.'s to: P.F. Software, 14, Kirkstall Avenue, Littleborough, Lancs OL15 9JA.

York Computer Centre SPECIAL OFFERS!!!

Atari 800XL £99.95 Atari 1050 Disc Drive £175.00

Atari Cassette Package

Includes 800XL Computer, Cassette Recorder + two pieces of software.

ONLY £129.00

Atari Disc Package

Includes 800XL Computer, 1050 Disc Drive, Home Filing Manager Disc, The Pay-Off adventure and demo disc.

ONLY **£249.00**

100's OF SOFTWARE TITLES IN STOCK Ring for availability of the latest titles.

Dropzone, US Gold. tape £9.95 disc £14.95 Bounty Bob Strikes Back, Psychedelia

Infocom series of Zork I, II, III disc only £29.95 each Encounter tape £9.95

Scott Adams Adventure Series: £7.95 each (cass.) Enquiries welcome for any Atari requirements.

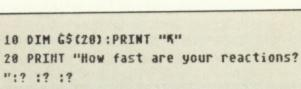
YORK COMPUTER CENTRE 7 Stonegate Arcade, York YO1 2QQ. Tel: (0904) 641862

Micro Scope

IN an occasional series we shall be taking a line-by-line look at a short program and finding out how it works.

We kick off with a program which uses the internal clock to time your reactions.

No. 1 Reaction



38 PRINT "When a letter appears in the centre":? :? "of the screen, press an y key":? !? "as FAST as you can.":? :? 12

40 PRINT "Press any key to start." .

58 IF PEEK (764) = 255 THEN GOTO 50

69 POKE 754,255

78 POKE 752,1

88 PRINT "K": A=INT(RNP(0) *1880+1800)

98 FOR DELAY=1 TO A: NEXT DELAY

100 POKE 764,255

110 POSITION 20,10:PRINT "X"

120 POKE 18,0:POKE 19,0:POKE 20,0

138 IF PEEK (764) = 255 THEN GOTO 138

148 TIMER=(PEEK(18) *65536+PEEK(19) *256

+PEEK (20))/68

150 POKE 764,255

168 PRINT "K": POSITION 4,4: PRINT "YOU

took "; TIMER; " seconds.":? :?

178 PRINT "Another go";: INPUT G\$

180 IF G\$(1,1)="Y" OR G\$(1,1)="y" THEN

198 IF G\$(1,1) (>"N" AND G\$(1,1) (>"n" T

HEN GOTO 170

200 GRAPHICS 0:END

10	Dimensions	the	string	G\$	and	clears	the
	screen.						

20-40	Present	instructions.

50 Waits for a key-press.

Clears out the value of the key pressed. 60

Inhibits the cursor so that it doesn't make the 70

display messy.

Clears the screen and pick a random number 80

between 1000 and 2000.

Waits for a delay determined by the size of 90 the random number. If you wait for the same amount each time, people can quickly anticipate the onset of the signal and artificially reduce their reaction time.

A precautionary clear-out of the key-press 100 location in order to avoid cheating.

Prints the signal letter in the middle of the 110 screen.

Sets the clock to zero. 120

Waits for a key-press. 130

Looks at the clock locations and calculates 140

the elapsed time.

Clears out the key-press again. 150

Clears the screen and gives the reaction 160

Offer another go. Assume that if the reply 170-190 starts with the letter Y (upper or lower case) then the answer is "yes", and if it starts with an N (upper or lower case) the answer is "no". If it starts with anything else, ask the

question again.

200 Exits politely. AFTER my micro has been sitting undisturbed for some time, why does my television begin cycling through a series of colours? – Steve Temple, New Eltham, London.

This cycling through a series of colours is called the "attract mode". This term is a left-over from the coinoperated games where it was primarily used to attract customers.

Atari incorporated this feature, not to attract, but rather to protect the television screen from being permanently "burned" by any bright stationary image, which could only happen after many hours of displaying an image.

Atari decided to ensure your screen would be protected by including this feature in the design.

Thus, if you do not press a key for approximately nine minutes (even if you are using other inputs, for example joysticks), your system will automatically initiate the attract mode and your screen will begin cycling through a series of colours.

This will not occur with Atari programs that only utilise input from the joystick or paddle controllers. These have been designed to go into the attract mode only if there is no joystick or paddle activity within the nine minutes.

Cleaning up the heads

DO I need to clean the heads of my disc drive? If so, how do I do it? — P. Jones, Bedford.

The heads of your Atari disc

What makes a micro get on its bike ...

drive can be damaged by some disc head cleaning kits. We advise owners of these disc drives not to use any head cleaning discs.

Clean the head much as you would the head of a tape deck. Gently wipe the head with a bit of cotton, soaked in denatured alcohol.

Let it dry for 30 minutes before using the drive.

Unattractive attract

IF I have designed my own game, how can I eliminate the annoyance of the attract mode when I am only inputting into the system via the joystick or paddle controllers? – Quentin Brooks, Desborough, Northants.

• All you need to do is periodically reset the attract mode clock so that it never reaches the end of its nineminute count. To do this, simply add a line with POKE 77,0 at various points in your programs.

Since this feature is an important one, you should not eliminate the attract mode entirely. Instead, you should include a routine in your program like the following pair of lines to determine if a

joystick has been used recently.

These two lines should be included at various points in your program.

100 IF STICK(0) = 15 THEN 100 110 POKE 77,0

The first line checks to see if the joystick is in the upright position (in other words, unmoved). If it is, the program will remain on this line and, after nine minutes, the attract mode will begin and thus protect your television screen.

If you have moved the joystick, the program will continue automatically to the next line. This line resets the counter so the attract mode will not begin for another nine minutes.

Random selection

I READ somewhere that the argument to the random function can be anything — it's a "dummy" argument. If this is the case, why does everyone use RND(0)? — Shaun Williams, Canterbury, Kent.

You're right, the argument is a dummy so you could have RND(99) or even RND(BLOB). Using a zero is purely convention, but it does have the advantage that it's quick to type, being on the same key as the right-bracket that you need to contain the argument.

It doesn't blind you

MY mother keeps telling me that I'm getting too close to the television screen. She says that it will make me go blind. Is this true? — Kevin Black, Orpington.

 Only if you keep banging your head on the screen, Kevin. To be serious, you shouldn't get too near as you could suffer eyestrain. Of course, the knob on the side of your TV can be used to control brightness. As with everything, moderation is to be recommended.

Testing, testing

I'M a bit confused about my 800XL's self test programs.

When I type BYE and put the memory test on, only 40 little green boxes appear under the word RAM. But the handbook says I should see 48.

Does this mean that some of my RAM is no good, and should I take my micro back to the shop where I bought it? – Jim Cannell, Prescot, Merseyside.

Your RAM probably isn't bad because if you type BYE you are already using some of it – the "missing" eight blocks are taken up by the Basic language which is built in to your 800XL.

To see the full 48 blocks tested, use the other method which the manual gives by turning your micro on while holding down the Option key. This will produce 48 green blocks — unless some of the RAM really is bad, in which case the block will be red.

If this is the case, you should take the micro back to the shop where you bought it.

User group hints

I THOUGHT your readers might be interested in a few little tips I picked up recently at the local user group.

The clicking sound from the

ATARI USER

Mailbag

WE welcome letters from readers — about your experiences using the Atari micros, about tips you would like to pass on to other users . . . and about what you would like to see in future issues.

The address to write to is:

Mailbag Editor
Atari User
Europa House
68 Chester Road
Hazel Grove
Stockport SK7 5NY

TV each time you press a key can be suppressed with:

POKE 731,255

You can turn it back on again with:

POKE 731,0

To activate the international character set use:

POKE 756,204

To see the set displayed on screen, hold down Control as you press each key. To turn it off and return to normal use:

POKE 756,224

To slow down the rate at which the text screen scrolls, type in:

POKE 622,255:GR.0

To turn it to normal, use:

POKE 622,0

You can alter the speed at which the cursor auto repeats as follows:

POKE 730,1 Super fast POKE 730,3 Fast POKE 730,5 Normal

I hope your readers can find some use for these. – David Eckersley, Tadley, Hants.

Instant eradication

I WAS delighted to hear about the forthcoming magazine and wish you well. I decided to try and be one of the first people to write to you, but news spreads fast so perhaps I am being a little ambitious.

I thought you might be interested in this little routine I wrote to enable unwanted lines to be deleted from a program.

The lack of a DELETE command on the Atari is a bit of a pain, and I've found this program (below) very useful.

All you do is attach it to the end of your listing by loading it

Curses, no flashing cursor-

I AM a BBC Micro owner but my son has an Atari and I quite often dabble on his machine. I am used to having a flashing cursor on the screen so I came up with this routine to put one on the Atari.

I've had a good look round and this machine seems to be the only one without. — P. Jones, Bradford, Yorks.

Thanks for your offering. When testing it we also noticed that any inverse video characters also blinked away quite merrily, which should give readers a hint about what you're doing.

If you want to make this into a subroutine, don't forget

30000 Y=0:I=0:RESTORE 30050
30010 READ X:Y=Y+X
30015 IF X=-1 THEN GOTO 30030
30020 POKE 1536+I,X:I=I+1:GOTO 30010
30030 IF Y=8959 THEN A=U5R(1536):END
30040 ? "BAD DATA":END
30050 DATA 104,162,6,160,0,132,205,160,19,169,8,133,206,169,7,32,92,228,96,7
2,138,72,165,206,240,39,230,205
30060 DATA 165,205,197,206,208,25,169,0,133,205,165,204,208,10,169,2,141,243,2,133,204,76,59,6,169,0,141,243
30070 DATA 2,133,204,104,170,104,76,98,228,169,2,141,243,2,76,59,6,-1

to change the END in line 30030 to RETURN.

in from cassette or disc, and then enter GOTO 32000.

You'll obviously have to increase the line numbers if they are not higher than those of your program.

Type in the first and last line numbers that you want deleting and the program does the rest – instant eradication.

You can, of course, use it to delete itself once you have finished but the last two lines will have to be removed manually. — George Pickering, Long Eaton, Notts.

Breaking a bad habit

CONGRATULATIONS on the new magazine — I heard about it at the User Group. Can I be your first letter? I've got a problem that I didn't like to admit to the whizz kids at the group.

I'm a newcomer to computing and am having difficulty with the keyboard. Not being a typist, I wanted to do a bit better than the usual two-finger job so I've been trying to touch-type properly.

The trouble is I keep hitting the Break key by mistake when I mean to hit Return. Why do they put it (the Break key) so close to the other keys? It would have been much better away from everything else, wouldn't it?

Is it worth me making a cover for the Break key to stop me hitting it, or does someone sell one already? — John Cavanagh, Swinton, Manchester.

 Sorry, you can't be our first letter - the grapevine is obviously very efficient in these parts.

Your problem will be solved once you've learned to touchtype, so keep practising. In the meantime, the following routine incorporated into your programs will disable the Break key so that its accidental use won't jump you out.

10 X=PEEK(16) 20 IF PEEK(16) (128 THEN 50

38 POKE 16, X-128

40 POKE 53774, X-128

50 REM Start program here

You can still use the Reset key to jump out of a program, but you're not likely to hit that one accidentally.

If your program changes

graphics mode or writes to a disc drive or printer you'll need to execute this routine again in order for the Break key to stay disabled.

If you do need to execute it several times, use the Gosub...Return command to save repeating the lines.

As far as we know, nobody markets a cover for the Break key – if you move quickly you could corner the market!

Noisy messages

HERE'S a little program that prints out your messages one letter at a time in Mode 0,1 or

The printing is also accompanied by some weird

It isn't anything sparkling but the routine might come in useful for someone.

18 DIM A\$(15)

20 GRAPHICS 1

30 A\$="ATARI RULES O.K"

40 FOR I=1 TO 15:? #6;

A\$(I,I);

50 S=PEEK (53770)

60 SOUND 0,5,10,14

70 FOR DELAY=1 TO 100: NEXT DELAY

80 NEXT I

James Ryder (14), Liss,
 Hants.

32000 GRAPHICS 0
32010 ? CHR\$(125):? "ENTER FIRST LINE"
;:INPUT FIRST
32020 ? "ENTER LAST LINE";:INPUT LAST
32030 FOR LINE=FIRST TO LAST:? CHR\$(12
5):POSITION 2,6:PRINT LINE
32040 POSITION 0,0:POKE 842,13:POSITIO
N 2,7:PRINT "CONT":POSITION 2,4:STOP
32050 POKE 842,12:NEXT LINE:GOTO 32000



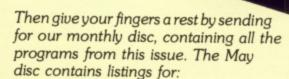
Take out a subscription and make sure you keep right up to date with all the exciting things now happening in the ever-expanding world of Atari!

SAVE £2

with this introductory offer Subscribe NOW and pay only £10 instead of the normal £12

This special offer is only valid until June 29, 1985

Keying in long programs too much of a chore?



Alphabet Train: The combination of colour, sound and animation makes this early learning game a winner with the children.

Sounds Interesting: Drive your neighbours potty with these readymade sounds.

Hexer: Enter, display and run machine code programs with this hexadecimal loader.

Attack Squash: A fast-action game to keep you on your toes.

Reaction Timer: See how fast your reactions really are.

Binary: Use this program to convert denary numbers to binary notation.

Make the most of your Atari!

We'll bring you special offers at special prices – month after month!

Look what's coming!

- ★ Lots of easy-to-follow features on everything to do with Atari computing. Whether you're a beginner or an expert, you'll always find something to delight and intrigue you.
- ★ In-depth independent evaluations of all the new hardware add-ons now being developed to make your Atan much more powerful and much more versatile.
- ★ Reviews of all the very latest games, educational and business programs now being produced for the Atari.
- ★ PLUS lots of listings you will be able to key in yourself games, utilities, graphics.

	D	n	1			$oldsymbol{\cap}$	D	M
U	$oldsymbol{n}$	v	EF	1	4	J	n	V

All prices include postage, packing and VAT and are valid to June 29

Please enter your requirements by ticking boxes £

Annual EIRE £13 Subscription Overseas (Sur

UK £10* 7001 EIRE £13 (IR £16) 7002 Overseas (Surface) £20 7003 Overseas (Airmail) £40 7004

* Special Overseas (Airmail)
introductory
offer Commence with

__issue TOTAL

7017

Monthly Disc £5.95 (UK & Overseas)

May issue

TOTAL

Miracle Modem

£195 7033 |

Including software and interface

TOTAL

Software Offers

£7.99 7034 Disc starter pack £19.99 7030 £19.99 Conversational French 7035 Conversational German £19.99 7036 Conversational Italian £19.99 7037 Conversational Spanish £19.99 7038 TOTAL

Atari Disc Drive

£164

TOTAL

TOTAL

MicroLink

Tick box to receive an application form for further information. No charge.

7039

7032

Payment: please indicate method ()

Access/Mastercard/Eurocard

No.

Barclaycard/Visa

No. ______ Cheque/PO made payable to Database Publications Ltd.

Name ____

Signed _

Address_

Send to: Atari User, FREEPOST, Europa House, 68 Chester Road, Hazel Grove, Stockport SK7 5NY.

(No stamp needed if posted in UK) Please allow 28 days for delivery

YOU CAN ALSO ORDER BY PHONE:


061-480 0171 (24 hours)

Don't forget to quote your credit card number and full address. AT5

Join the Club now and receive the best Club Magazine in Britain. Send a £4.00 cheque or P.O. made payable to the 'U.K. Atari Computer Owners Club' which entitles you to

Magazine. The U.K. Atari Computer Owners Chib (Bapt.AU!) Independent Boor Group P.O. Bax 3, Rayloigh, Essax.

4 issues of the quarterly Club



SUNARO SOFTWARE **BEST FOR ATARISOFTWARE** Order any two titles deduct £1 extra

ROM Atariwriter Robotron 2084 Miner 2049er 16K CASS Zaxxon Lone Raider Ace Cass Enhancer Encounter Any S. Adams Adventure	37.95 14.25 11.50 13.25 9.50 6.95 8.75 6.95 7.85	32K CASS Smash Hits Vol. 1 Smash Hits Vol. 2 Smash Hits Vol. 3 Bruce Lee Boulder Dash Warlok 48K CASS Dropzone 747 Flight Simulator Pole Position	13.25 13.25 13.25 13.25 13.25 13.25 13.25 8.75 8.75	DISK The Payoff Smash Hits Vol. 1 Smash Hits Vol. 2 Smash Hits Vol. 3 F-15 Strike Eagle Solo Flight Conan Boulder Dash Warlok Dallas Quest	9.50 15.95 15.95 15.95 13.25 13.25 13.25 13.25 13.25
Any S. Adams Adventure Caverns of Khafka O'Riley's Mine Attack Mutant Camels	6.95 7.85 8.75 6.75	747 Flight Simulator Pole Position Colossus Chess F-15 Strike Eagle		****	

New titles available immediately on release

Cheque/PO to: SUNARO SOFTWARE (AU) PO Box 78 Macclesfield, Cheshire SK10 3PF

MASSIVE DATABASE Poolswinner is a sophisticated Pools

on aid. It comes complete with the largest database a - 22000 matches over 10 years. The database updates automatically as results come in

PREDICTS Not just SCOREDRAWS, but AWAYS, HOMES and NO SCORES.

SUCCESSFUL SELEC guarantee that Poolswinner performs significantly better than chance.

ADAPTABLE Probabilities are given on every fixture – choose as many selections as you need for your bet. The precise prediction formula can be set by the user – you can

develop and test your own unique method.

SIMPLE DATA ENTRY All English and Scottish team names are in the program. Simply type in the reference numbers from the screen. Or use FIXGEN to produce fixture list automatically (see below).

DISC/MICRODRIVE COMPATIBLE All versions (except Apple and IBM) are supplied on tape, with simple instructions for conversion to disc/microdrive operation.

(This seasons results are supplied with the package so that predictions can start immediately.)

AVAILABLE FOR Spectrum (48K), Commodore 64, VIC 20 (+16K), AMSTRAD CPC 464, BBC B, Atari (48K), ZX81 (16K), Dragon, Apple II, IBM pc, ELECTRON

PRICE £15.00 (all inclusive)

FIXGEN 84/5 AT LAST: No more struggling for hours to get the fixture list into the computer. FIXGEN has been programmed with all English and Scottish fixtures for 1984/5. Simply type in the date, and the full fixture list is generated in seconds. Fully compatible with Poolswinner.

POOLSWINNER with FIXGEN £16.50 (all inclusive)

Fixgen alone £5.50 (yearly updates available)

Coursewinner is designed to allow you to develop and test your own unique winning system. Using information from daily newspapers or 'Sporting Life', the most important factors can be input and analysed. The program is supplied with a database detailing best trainers and jockeys, and effect of the draw for all British courses. (Flat & National Hunt.) AVAILABLE FOR Spectrum (48K), Commodore 64, RBC (B), AMSTRAD CPC 464, Alari (48K), Apple II

PRICE £15.00 (all inclusive)



phone 24 hrs

AVAILABLE (RETURN OF POST) FROM .

SOFTWARE

37 COUNCILLOR LANE, CHEADLE, CHESHIRE. 28 061-428 7425

NEED ATARI USERS MAGAZINE MORE? STILL GOING STRONG Published bi-monthly. **Subscriptions:** £7.00 U.K. £10.50 Europe to PAGE 6 Magazine P.O.BOX 54. STAFFORD, ST16 1DR Tel. 0785 41153 Our Guarantee: Subscribe NOW. If when you receive your first copy you do not think PAGE 6 is worth having, write and tell us and we will refund your

subscription in full (you can keep the copy received). With a promise like that we must be confident that

PAGE 6 is good. Thousands of our existing sub-

WOOTTON COMPUTERS

		Our Price	
900VI SA Computer	£129.99	£108.00	
	£34.99	£32.99	
	£199.99	£175.00	
+ Pole Position + 5 blank cassettes		£129.00	
PONY - 1050 Disc Drive + Home Filing Manager			
+ Pay Off Adventure + Game Master Disc (£9.95)	£269.99	£260.00	
HCS PERIPHERALS			
	£99.99		
Mannesmann Tally MT 80 + (400cps)	£249.55		
CX77 Touch Tablet + Atari Art Soft	£49.99	£46.99	
	£9.99		
QIX			
Space Invaders			
Dankey Kong Jnr.	£9.99	19.45	
All Assisate authorse quallable at discount prices I	Please phone f	or	
full details of stocks.	nease prome		
	Space Invaders Donkey Kong Jnr. All Atarisoft software available at discount prices. I	1010 Program Recorder	\$\text{800XL 64 Computer} & £129.99 & £108.00 \\ 1010 \text{Program Recorder} & £34.99 & £32.99 \\ £1050 \text{Disc Drive + DOS 3} & £199.99 & £175.00 \\ \text{800XL} & + 1010 \text{cass.} + \text{Invit. Prog.} \\ + \text{Pole Position + 5 blank cassettes} & £129.00 \\ \text{800XL} & - 1050 \text{Disc Drive + Home Filling Manager} \\ + \text{Pay Off Adventure + Game Master Disc (£9.95)} & £269.99 & £260.00 \\ \text{H.C.S. PERIPHERALS} & £99.99 & £249.55 \\ \text{CA77 Touch Tablet + Atari Art Soft} & £49.99 & £249.55 \\ \text{CX77 Touch Tablet + Atari Art Soft} & £49.99 & £46.99 \\ \text{LC.S. SOFTWARE} & £9.99 & £9.45 \\ \text{Chess} & £9.99 & £9.45 \\ \text{Galaxian} & £9.99 & £9.45 \\ \text{Chess} & £9.99 & £9.45 \\ \text{Chess} & £9.99 & £9.45 \\ \text{Cohess} & £9.99 & £9.45

EDUCATION/PROGRAMMING

ssembler Editor onversational French/or Spanish onversational German/or Italian

Maths 'O' Level Course. Year 1-4 Maths 'O' Level Course. Year 5 Revision	(cass) £9.95 (cass) £9.95		15 (disc) 15 (disc)
Inv. to Programming 1 (cass)		19.99	£9.45 £20.99
Inv. to Programming 2 (cass) Inv. to Programming 3 (cass)		24.99	£23.45
Logo + Manuals	£	59.99	£55.00
Microsoft Basic (cart)		49.99	£46.99
Touch Typing (cass)	£	12.99	£11.99
HOME/BUSINESS	6	39.99	£37.99
Atari Writer (cart)		24.99	£14.99
Home Filing Manager (disc) Kingdom (cass)		£9.99	£6.99
C.D.C. Discs (SS/DD) 10 in box			£16.99
Memorex Discs (SS/DD) 10 in box			£19.99
Cumana Disc 10 in Library Case			£19.99
Blank Cassettes 10 of C20 Trak Ball	£	19.99	£5.00 £17.99


1 your disc costs use the B.side. Disc Notcher £5.99

All Subject to availability. All prices inc. VAT P&P extra please enquire.

116 EDLESTON ROAD, CREWE, CHESHIRE, 0270-214118

scribers think so too.

\geq	AMSTRAD BB	C CBM6	4 SPEC	IKUM N	<u> MEMOTE</u>	CH ENIEKP	'RISE ATA	RI MS
1	n adventure game	14.4	g an adventure	game	evela	ormer best Ferry Jones It also	ien out of ten for add res graphics, challenging, st standards wrote its	World his to a
빌	program the program that I'd new that I'd new that I'd new that I was at two addicted to adventure addicted to adventure addicted to adventure addicted to a staring my	Despite for you haller	IL MOY COLET	20.		I crry Jones. It also feature to the be Mosaic, Return	of len for	Be Warne
7	Gnally happen nev	games, waran	nteed to ke gar	me to try, I do	d me to irst adventure on't think	And is extremely of Level to the be Mosaic. 9, who P. M. B. Eg. D. M. B. Eden		ictive or get
J	It finally hap I'd new that I do not have addicted to adventure addicted to ask at two addicted I was at there I was at there I was at the morning, staring how of the last how how on the last how	in the ma	- t - t t - 100 m	- Guid De	a	Return to Eden follow-up to their to their that the second to their thei	wrote standards C	
l	saying to advertise addicted to as at two addicted twas at two there I was at two there I was at two there I was at the two two addicted to addict the two addicted to addict the two addictions and the two addictions and the two addictions and two addictions an	television eff	ort becau choi	ny reply. The ice is Colossa	obvious	Ollow Co. Co. Con	IA TOP UN	F. Yell
	addicte I was blead there is staring blead there is staring blead there is staring blead there is staring blead the is staring blead the is staring to make the is staring to the individual to	n earth obly	et a great rom	Level 9	Adventure	Ceree to	B P' AL D MAY	
	" Joseph Joseph III		Adva	- " of Dian		and the second basilicon Dream trilog	adventurely /	- 4
	SUI - at Das	- +iON Av. 1	ement, Scott	Adams may	original	trilog.	y, of the	Sente the s
	in your mothing in d	Langle and	cial fe Adva	programa	have been	Popular Popular also includes solems which are Lo	100	Section 20
	The game in the Column The	I didn therefore,	n the micros	onto a	owly fit ar pr	oblan full occludes		
	Lords houselli	ng, shance	Dut his	Puler /+L	Toom	which the fru	raphice Vre "ty	beine gania
	The state of the s	11 4	of soft	"ie genra	and the	puting, are Li	vel son aday	Delives in Sold of the Same Sold of the
	44	100	hr America	vare Written		brigh MACOUNT	only adventing a	Solvesi BOOD fanta The Banne's For this sol Succeed so
	micros Time Los their	adven	Woods	Crowth-	, at,	omehow the	of Level 9 in the maring by 1 the however and the home well and th	e o lane
	computi all all and	TOUIS - COLLAS	at the	Dack in 10	ne pe	out that	add erestenila	Thane a
	text-only Ack Biller	USILL LIKELA	tot scare	ys memory w nd very experient was haile	78. In ta	trum 7	ood of sente	Or HOOKS
	enter (by ture play and i	it's quite Level 9. h will be Level 9. h will be Level 9 ran ey produce a ran ey produce a ran ey produce diffe	nge Adam's f	nd very expere eat was haile hort of mires	sive, so s, th	versions of hice but h	Ster anon ther	Ucces to
	and contain the answer	ay produced ci	Neverily SI	of of min	- 92 VIO 6	graphics but h	er lise of a	182 608 PS
	and con at the do the	tently you dille	stands in t	hort of miraciess, in my bo Pete Austin's	ulous. mes	the 484 and	ing - the	e each and
	the prose	ie ian. I	shade.	ess, in my bo Pete Austin's	ok he dven	the 464 as we colourful and they are too.	PANTO PA T	Pop, avail
	various latest Level	f reviewing the	Gue Aus	tin Laure	Dunge	fans they ad for L	of Lade World	Olar III
1	marke This	particula- With	things with - a technique English to	tin, Level 9's done wonder! text compress	head fiction	ressional ar	has played on the has played on the has played on the has played on the has been as a second of the has been as a	70 0
	marks something since it's the adventure with	of a landmark	Englist	e for pripies	Sio.	yone Au	stin's act it is the	he W.
ł	NORT much with	graphic evel 9	less men H	Broi	- PIC	k of	all avent and	Janes
	NORT much to my surp doesn't suffer adversion des	ersely C. same	one byte.	persone adve	inture the	week Schness		
	shorter then des	scripe	the nm	persons of tar	the the enture fans and ste and dis-	then of		
	easy. assured there is	and the same			The second second second	The state of the s	100	
	still h The	CRASH MA	🛮 BEST 1	FXT-0	MIVADI	ENTURF	and puzzling is a world in this is a world in this is a world in this is a world in the humans and many to humans have to creatures have of creatures in trying in the control of the cont	In-
•	end Showball and	Awards		EXT-0	ALI ADV	NOWB Problem Problem Property		
1	start the Planet Ec	the age of				Probles	this is and and	oda Pot
ı		Winner	1		S	NOWB bound,	to humatures have	o suite e-
•	of the would 2.	ACT W	'	by	LEVEL 9 CO	OMPUTI KNOWN	or create trying d	ifficuse b
	the keep you be					plants	rties ninutes rolling	B Live
1	the keep you busy for man The game is full puzzles, some hor	n hour.	dventu	res still repr	esent a large	prop	this is and to humans and to humans have or creatures have or creatures have is dirties. Just trying the minutes rolling ten minutes rolling evel 9 keep rolling avy dice on you avy few resurred avy few resurred to finishing you are finishing your	par per
	devices, some hor	tricky	Level	9 one of the	most respec	CHURCOL THE	ever on tre	cho
- 12	devious. You gain solving the adventure collecting treasure.	points for	this	ad to are thic		test release	avy few res you	oulsives me
100	The ill treasure.	101 101	bl	*CLSU!	Applia down	with	avy dice on resurred was few resurred to the firm's other just as well as a sive now the	works he
É	multicolour mode an	drawn in	en, another brains adventure from the sequel to has not sequel to has not seen tarion inches or seen tarion inches	Levels	he app	pearance of a new	Old Haus Othe	is to he
I	Office of the Pier of	re well	another fro	mall. 1		m from Lavel 9 13 a	he firm well at	they Pruch
à	Quickly all, they're	ice plan Ede	another from adventure from adventure from the sequel to has presentation include the game the game history black to	changed	and flag-d		the firm's well and just as well selves now the selves now the won't be selved the next few the next and the	ping hs.
60	quickly. The game is panied by a very good instrumental and the usual of	accom-	ng sequel to has	des locasplas	adventures		selves be sie	montial.
Model	for a free the usual a	iruction of all	ng advent Sno nd sequel to has nd sequel to has presentation inclu- the game yellor graphics, yellor graphics, black b	word and ar	noid, a sign			
B 16	Overall, excellent value in my view, is unsurpage	has has	he game yello	wwordund and background feath. That feath	against the	inevitable moment	The aric	TUE
	in my view, is unsurpass any other software house	which,	graphico black	That text	when I go	rampaging through	he spiriter	nes in his
ľ	any other software house country. Buy it and enjoy.				re the flat, a v	vild look in my eyes,	EACOUNDE BY	wing incs
	be pos	A.W. E	w title from Leve	19 is	muttering	ferociously about	tole of perend	aPractichen
	be pos the fran Fle	COLUMN	AN LOCKOLING TO	frow sein	50 bricklay	ing birds, nudistand the like. Since	el (act in the	ADCC Was
	game by the fran Fle	en glider and	Pete Austin groun	proint them		Eden, the sequel to	In colling ully	16 1 114 AB
	be positive franchise game by the been franchise work before we excellent ac steals a steal stea	ratoglides and find in R	anything to disasteturn to Eden -	which also	s h Return to	is out, the cat may b	R Toolige Willes	oon fund.
•	excellent ac steals the a						R to Briefy,	standees
١	MSX compu			sette Disk £11.95 .95 BBC/CBM64		A CHEQUE/PO FO ASSETTE (£6.95 FO	R Magrielia	aise slacti
ŀ	Level 9 make no se Level 9 make no se of their own 'a code' used of their own 'a code' used in Snowball and boast	COLOSSAL ADVENT				SLE) OR £11.95 PER	16 Levels	stellar ti
1	Level 9 11 code, used of their own 's code, used of their own 's code, used wise Snowball and boast used increasing library of or increasing library as a library of company to the code, used to their c	mainframe game, with ADVENTURE QUEST:			DISK		o the way	of human
A	of their own all and boast wise Snowball and boast wis	journey through Middl	lle Earth.		My name:		The all go	es well
	wise Snowbas library of which increasing library of the likes of Return techniques are matigate the likes games are call. These games and the library of the	find and 100+ puzzles			My address:		aunl.	Starts with
p	ression the likes are	SNOWBALL: Immense game with 7000+ locat						
	den. These might and	RETURN TO EDEN: V					Obviously you have es	something
	restigate the line ames are natigate the lines games and the length you might expet the length you might expet the length you might expet with a well-written game and lines addition, user-friendly, addition, and lines are lengthed.	(Amstrad, CBM 64, MS versions have 240 pict	SX and Spectrum				must the	now b
	a well-writish user-friendly addition, user-friendly and image intelligent and atmosph	LORDS OF TIME: Ima	aginative romp	7 0	My micro is		back tendeau	our to
	acion and an annual	through world History			(one of those	listed below with a	t dimed auto	pilot as will
	intelliger descript	hook for Ameterd DD	C, Commodore 64	7		64K for MSX graphic	aimed the shi	p at a star
	Illian GOOD - atmost	and Spectrum only. All	with 100+ pictures.		MORGON CO.			
	with good a non atmosph	and Spectrum only. All	Cass		games). Send	coupon to:	evel 9 are to	is devious
The state of the s	with good atmost	and Spectrum only. All	Cass £6.	sette .95	LEVEL	9 COMPUTING	riting are to	be com
The state of the s	intelligend description with good and strong one of the play one of the usual Level 9 flair, denesque and from I.	and Spectrum only. All	Cass £6. asy adventure for all c. Commodore 64,		Dept A1 22		riting such ar	be congrat



AVAILABLE FROM W.H. SMITHS, BOOTS, WOOLWORTHS AND MOST COMPUTER RETAILERS OR FROM LLAMASOFT 49 MOUNT PLEASANT, TADLEY, HANTS (TEL. 07356 4478) SAE FOR CATALOGUE & NEWSLETTER THE NATURE OF THE BEAST!