
A Database Publication



# Explore the catacombs of Zork!

Start of a great series of adventure maps

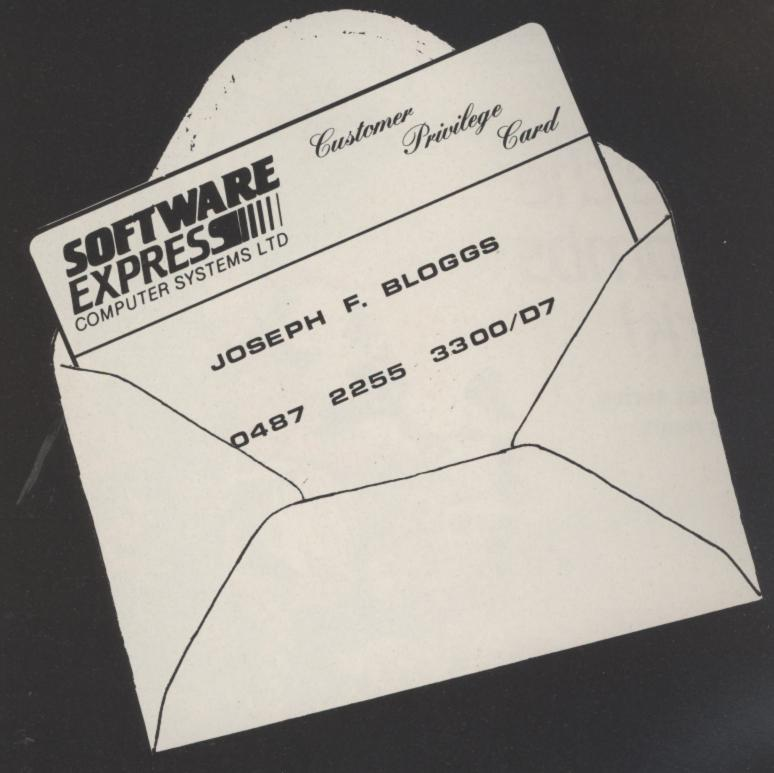
**Construct a cheap Centronics interface** 

Design your own character sets

Gauntlet: The inside story



### This could be on its way to YOU!



### It will save you POUNDS!

### CALL FOR DETAILS

Dealer and Overseas Enquiries Welcome

514-516 Alum Rock Road,

HOTLINE 021-328 3585

### Contents

5

11

14

17

21

22

24

29

37

41

43

45

53

	ATARI USER	
. I	Explore the catacombs of Zork!	
	American and a second and a sec	

Vol. 2 No. 12 April 1987

Managing Editor: Derek Meakin

Features Editor: André Willey

Production Editor: Peter Glover

Art Editor: Heather Sheldrick

Reviews Editor: Christopher Payne

> News Editor: Mike Cowley

Advertisement Manager: Tony Nowell

> Advertising Sales: John Snowden

Editorial: 061-456 8383 Administration: 061-456 8383 Advertising: 061-456 8500 Subscriptions: 061-480 0171 Telecom Gold: 72:MAG001 Telex: 265871 MONREF G Quoting Ref. 72:MAG001 Prestel Mailbox: 614568383

> Published by: Database Publications Ltd, Europa House, 68 Chester Road, Hazel Grove, Stockport SK7 5NY.

ABC 33,573 January-June, 1986

Subscription rates for 12 issues, post free:

- £12 UK £18 – Europe
- £30 Overseas

"Atari User" welcomes program listings and articles for publication. Material should be typed or computer-printed, and preferably double-spaced. Program listings should be accommpanied by cassette tape or disc. Please enclose stamped, selfaddressed envelope, otherwise the return of material cannot be guaranteed. Contributions accepted for publication by Database Publications Ltd will be on an all-rights basis.

© 1987 Database Publications Ltd. No material may be reproduced in whole or in part without writen permission. While every care is taken, the publishers cannot be held legally responsible for any errors in articles, listings, or advertisements.

"Atari User" is an independent publication and Atari Corp (UK) Ltd are not responsible for any of the articles they contain or for any of the opinions expressed.

News trade distribution: Europress Sales and Distribution Limited, Unit 1, Burgess Road, Ivyhouse Lane, Hastings, East Sussex TN35 4NR. Tel: 0424 430422.

### News

Catch	up	with	the	ever-	chang	ing	world	of	the	8	bit	Atari.

#### Game

Type in Torpedo! and sink the invading enemy fleet.

### Autoboot

We show how to give your programs the professional touch. NEW SERIES

### **Reviews** We take a long look at Vietnam, The Archers, Super 3D Plotter II, Robot Knight, Tomahawk, Crumble's Crisis.

### **Competition** More than 70 chances to win in our exciting MicroProse competition.

#### Interview André Willey meets the programming team that produced Gauntlet.

### I/O Channels

Part 4 of our series on the Atari's input/output facilities.

### Adventuring

Dungeon master Brillig helps more of you escape from you adventure-related problems. Plus three-page Zork I map.

### Gadgets

Build your own Epson interface with Len Golding's help.

### Game

Fast and furious arcade game featuring an under-fire skate boarder.

### Five Liners

More of your £25 mini programs.

#### Utility

Stephen Williamson introduces his Advanced Character Editor.



### Mailbag

Your queries and answers, moans and praise.

FULL and part-time writers are urgently needed by Database Publications, publishers of Atari User and its companion, Atari ST User. If YOU know the Atari or Atari ST inside out, can express your ideas on paper – and want to become part of the exciting future that lies ahead for Atari machines, then write now to: The Managing Editor, 68 Chester Road, Hazel Grove, Stockport SK7 5NY. Please include your phone number.

# MicroLink

### in association with TELECOM GOLD

Join MicroLink - and use your micro to send and receive electronic mail, telexes, telemessages, go teleshopping, book theatre and rail tickets, read the latest micro news, form your own exclusive closed user group ... even go via satellite to the USA to chat in real time to other users with similar interests as yourself. And it's all as easy as making a phone call! All you need to access MicroLink with your micro is a modem, appropriate software and a telephone. How much does it cost? • Standing charge of £3 a month. • Connect charges of 3.5p a minute (between 7pm and 8am weekdays and all Saturday and Sunday), or 11p a minute during office hours. • Cost of local phone call (London area) or cheap-rate PSS (extra 2.5p a minute).

minute).

These are basic charges. Most MicroLink facilities are free, including sending messages to other people on the system.

Extras are: Telex: 5.5p per 100 characters (UK), 11p per 100 (Europe), 18p per 100 (N. America), £1.25 per 400 (rest of the world), £2.75p per 400 (ships at sea). Plus a once-only telex registration fee of £10.

Telemessages: £1.45 for up to 350 words. An illustrated greetings card (for weddings, birthdays, etc) costs an extra 75p, Delivered anywhere in Britain first post the following day. Overseas mail: 20p (Germany, Denmark), 30p (USA, Canada, Australia, Singapore, Hong Kong, Israel) for first 2,048 characters. For additional 1,024 characters, 10p and 15p.

To join MicroLink simply fill in and return the form below. Within days you will receive your personal mailbox number and password, an easy-to-understand Quick Guide to MicroLink, and the phone number of the Helplineowhere you can get additional assistance should you require it.

### Your personal passport to the wide world of communications

Use your Atari to world! talk to the world!

Арр	lication Form
Name Name	A. Direct Debiting Instruction (Enter full postal address of UK Bank Branch) to:
Position	
Company	
Address	
	I/We authorise you until further notice in writing to charge to my/our account with you on or immediately after 15th day of each month unspecified amounts which may be deited thereto at the instance of Database Publications Ltd – MicroLink by Direct Debit. Bills are issued 10 days before debit is processed.
Postcode Daytime tel:	Name of Account to be debited
Commencement of Service Please indicate month of commencement	Account Number
Allow 7 days for validation of mailbox	B. Please debit my/our Access/Mastercard/Visa/
Date of first payment to be on 15th of month following commencement. Ple complete billing authorisation form A, B or C.	
* Telecom Gold is a trademark of British Telecommunications plc.	I/We authorise you until further notice in writing to charge to my/our account with you on or immediately after 15th day of each month unspecified amounts which may be debited thereto at the instance of Database Publications Ltd – MicroLink.
I/We hereby apply to join MicroLink (✓)□ I enclose my cheque for £5 payable to Database Publications as registration fee to MicroLink	Bills are issued 10 days before charge is applied to your account. Signature Date
( ✓) □ I also wish to use Telex. I authorise you to charge an additional £10 to my initial bill for validation.	<ul> <li>C. Please invoice the company/authority.</li> <li>(✓) □ If you select this option, which is ONLY AVAILABLE to government establishments and Public Limited Companies, we will require an OFFICIAL</li> </ul>
I confirm that I am over 18 years of age.	ORDER to accept unspecified amounts.
□ I confirm that I accept the terms and conditions for the time being in force, copies of which are available on request Send	to: MicroLink, Database Publications, FOR OFFICE USE ONLY:
I intend to use the following computer model	68 Chester Road, Mailbox assigned
Signature	Hazel Grove, Start date Password
Date	Stockport SK7 5NY. Password AT4

News

AN Atari 8 bit software revolution has begun, prompted by a bridge-building exercise from the company to developers and the arrival of the video games machine, the 65XE.

Atari recently acknowits "inadequate ledged support" for programmers in the past and vowed to get it right from now on.


And software houses are responding with more conversions to the 8-bit and a pledge of more new games on cassette and cartridge.

Included in the shake-up to give more support to third parties is the appointment of Roland Whitehouse as man-

A COVERSION of the Star Wars coin-op series is promised for the Atari 8 bit by the end of the year.

In something of a coup, Domark has secured the European rights to produce home computer versions of Star Wars itself, plus The Empire Strikes Back and Return of the Jedi.

Atari Inc, holders of the copyright on these games, granted Domark the rights through their licensing company, the Inter-national Development Group.



### Atari promises much more support for programmers

ager of software marketing. He explained: "My role is to give help and support for software generally, and especially for that about to be launched.

"We need, and are actively looking for, more cartridgebased software for the 65XE.

The response has been excellent. Software houses are really cooperating. We know there was room for improvement and we feel we are turning the tide".

The company was approaching publishers about cooperative software advertising relating particular products to particular machines and everyone he had talked to was willing to help.

Atari told developers that it has set up a team of engineers to test software from developers, and is aiming to cater for the growing demand for better communication between Atari and authors.

A bulletin board has been set up to aid this.

#### Optimistic

Atari technical manager Les Player said: "As far as 8-bit computers and games consoles are concerned, we have revised our sales targets upwards and we are very optimistic about further multiple business.

"We hope this will motivate software companies to develop and market new titles for the 8-bit. This situation would be gratefully received by the existing base of extremely loyal users.

"Atari now offers an

expanding market opportunity", he said.

Tynesoft is already impressed by the share of the market now being claimed by the 8-bit machines.

It began with a conversion of its hit Jet Set Willy and is continuing its move into the market with two more games.

Winter Olympics is a multiload simulation combining five sports, each of which uses 60k of code, and Who Dares Wins II is a conversion of the popular combat and strategy game.

Tynesoft's head of development, Dave Croft said: "We feel that considering the price of the 8-bit micro and the share of the market it is now



A VERY warm welcome to the first exclusively 8-bit edition of Atari User. Now that our ST fledgling has flown the coop we will be devoting all of our pages to you, the Atari 8-bit owner.

From now on you'll be able to read even more of your favourite articles, type in more games listings and find out more facts than ever before.

We've been looking carefully through your comments on the magazine to date via the recent Reader Survey, and it is encouraging to see how many of you enjoy our balance of features. We've got lots of exciting plans for the coming months, including our second birthday in May, but for now we have no less than three great new features starting this issue. Look what we have to offer.

Two of our most popular writers, Len Golding and Stephen Williamson, present the first instalments of their new series - Len's long awaited tutorial on autobooting your Basic programs, and Steve's advanced character-set editor.

We also take you behind the scenes on the development of one of the most sought after arcade conversions of the year – US Gold's Gauntlet, the massive Atari arcade hit of 1986. In addition, Brillig's adventuring column has had a complete face lift and boasts a massive monthly adventure map.

All of our regular features are

here as usual, of course, with not just one but two great games this month.

Len Golding's Gadgets column covers one of the most requested topics from the mailbag - that of how to construct your own printer interface to run a Centronics printer without spending a small fortune on the extra hardware.

André Willey will be continuing to look at the workings of the central input/output system, and this month considers how to add your own data handlers.

A final word on contributions. If you want to see your own work in Atari User turn to Page 52 for some useful tips on how best to go about it.

# Atari 8 - bit business booming – Sam Tramiel

A CLAIM that the Atari 8-bit range is coming back to life in a very big way was made by company president Sam Tramiel at the Hanover Show recently.

News

He singled out Atari's new 8-bit video games machine, the 65XE, as being the new flagship of the games machine range.

"We are particularly happy about the initial response, and now have the financial muscle to ensure that Atari becomes once again the leader in the 8-bit computer world", he said.

Atari is indeed in the best of financial health. The corporation's latest results show a remarkable

Software

shake-up

claiming, that it has to be a

decided to support the

machine. It seems the way to

games has actually taken us

"The demand for our Atari

And Mastertronic reports

"The Atari games we have published have done very

that it is increasing its range

well", said a spokesman. We

feel happy continuing to

support the 8-bit, especially

which has published a con-

version for the 8-bit, said that

her company was talking to

Atari about more games. The situation is "under consider-

Code Masters' David Dar-

ling said conversions for the

8-bit had sold well. "We feel

there is a good market in

Britain for 8-bit games - and

this can lead into the world

with the arrival of the 65XE". Pat Bitten of Mirrorsoft,

therefore

have

From Page 5

winner.

"We

by surprise"

ation"

of 8-bit products.

turn around with sales up 82 per cent.

The major part of this came in the last quarter of 1986 when the company broke all records. In those three months they notched up sales of \$92,667,000 against \$65,350,000 for the same period in 1985.

The year's sales totalled just over \$258 million against almost \$142 million, an increase of 81.8 per cent. This left the net income for 1986 at about \$23 million.

"We are now in a healthier financial position than Commodore ever was", said Jack Tramiel, the man who built Commodore into a billion dollar company and has now dragged Atari off its knees.

"Our strong performance in 1986 is the result of a resurgence in demand for video games systems and a growing consumer awareness of the value of the rest of our products.

"We are operating from a position of strength now. We are not only virtually debt-free, having paid off everybody, but we have \$70 million in the bank", he said.

The introduction of the XE video game system and other major Atari products would drive the company's growth in 1987, said Tramiel.

### **Publishing drive**

ATARI plans to get back into software publishing in a big way. The company believes that British software is equally as good as anything which can be produced in the US.

"We are looking for British programs which we can market around the world", a spokesman said. Star Trek with its digitised sound and impressive graphics was cited as a perfect example of homegrown programming.

Atari is also looking to market British-written business software.

### Multiples move Atari's way


STAND by for an Atari explosion in the High Street this year. The company is at an advanced stage of discussions with several leading chains about putting its 8-bit and ST machines on their shelves.

Among the multiples Atari has targeted are W H Smith, Dixons, Boots, Laskys, Comet and Woolworths.

There are plans to test market the ST range at three of them in May and this will be followed by the games machines – the new 65XE, 2600VCS and ever-popular 130XE – in September. Atari spokesman Peter Walker said the company is confident it can place its machines in the Big Six multiples, some of which handled its early 8 bit models.

"Negotiations are nearing completion but we don't want to jump the gun by announcing deals before they are fully signed, sealed and delivered", he told *Atari User*.

"The people we are dealing with are well aware that the ST range is a sure seller and that our 8-bit machines have no competition where software availability is concerned". Travel by rail to London for the Atari Computer Show, then visit the theatre, stay the night at a top hotel – and all for an incredibly low price!



London April 24-26

All-in-one package includes return rail fare from anywhere in Britain, accommodation at a leading hotel (including private bathroom and full English breakfast), plus a ticket for a top West End show and entrance to the Atari Computer Show.

You can choose from: Les Liaisons Dangereuses at the Ambassadors, No Sex Please We're British at the Duchess, Woman in Mind at the Vaudeville or Run For Your Wife at the Criterion. For an additional £4 you can see 42nd Street at the Theatre Royal, Cabaret at the Strand, High Society at the Victoria Palace or Wonderful Town at The Queens.

The cost of the complete package is:

Zone	Adult	Under 16*
A	£50	£21
B	£55	£24
C	£59	£26
D	£67	£28
E	£73	£31
G	£84	£37
H	£86	£38
J	£94	£42
* If sha	aring with	2 adults.

- A Beds, Berks, Bucks, Essex, Herts, Kent, London, Surrey.
   B Cambs, E. Sussex, Hants,
- B Cambs, E. Sussex, Hants, Leics, Northants, Oxon, Suffolk, W.Midlands, W.Sussex, Warwicks, Wilts.
- C Avon, Cheshire, Clywd, Derbyshire, Dorset, Glos, Gtr. Manchester, Hereford & Worcs, Lancs, Merseyside, Norfolk, Notto, Salon, Staffo.
- Norfolk, Notts, Salop, Staffs.
   Devon, Dyfed, Gwent, Gwynedd, Lincs, Mid Glamorgan, Powys, S.Glamorgan, S.Yorks,
- Somerset, W.Glamorgan. E Cornwall, Cumbria, Humberside, N.Yorks,
- W.Yorks. G Central, Cleveland, Dumfries & Galloway, Durham, Northumberland, Strathclyde,
- Tyne & Wear. H Borders, Fife, Lothian, Tayside.
- J Grampian, Highland.



market", he said.

### Don't miss this launchpad for all that's new in Atari computing



10am-6pm 10am-6pm 10am-4pm

Friday, April 24 Saturday, April 25 Sunday, April 26

Champagne Suite, Novotel, Hammersmith, London

On display for the first time in the UK will be new Atari products that are set to rock the micro world.

Star of the show will be Atari's IBM PC compatible, offering a radically new design at a price that will revolutionise the PC marketplace. There, too, will be the latest models in the ST range - the Mega ST workstations. Plus the remarkable Atari laser printer, the machine that has broken the price barrier in desktop publishing.


All of these - along with breakthroughs for the ever-popular 8-bit range and hundreds of new software packages - will be on display at the April Atari Computer Show.

> Send for your advance tickets now – and SAVE £1 a head!

Advance ticket order	68 Chester
Please supply:	AT
Adult tickets at £2 (save £1)£	
Under-16s tickets at £1 (save £1) £	COMP
TOTAL £	SH
Cheque enclosed made payable to Database Publications Ltd.	Name
Please debit my credit card account:	Address .

MORE arcade game ORE bargain offers business software





Admission at door: £3 (adults), £2 (under 16s) Atari Computer Show Tickets, Europa House, toad, Hazel Grove, Stockport SK7 5NY

**)RE graphics packages** 



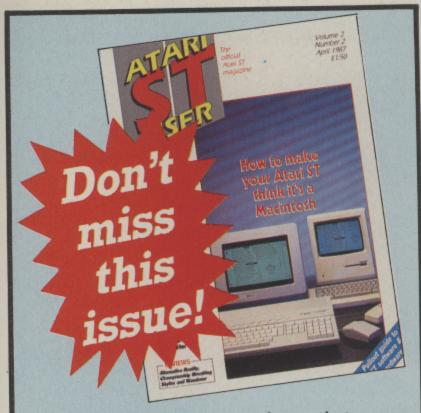
Champagne Suite, Novotel, Hammersmith, London April 24-26, 1987

. . . . . . . . . . . . . . . . . .

ORE hardware add-ons ORE hardware add-ons ORE utility programs ORE utility programs noRE adventures

Signed ...

PHONE ORDERS: Show Hotline: 061-480 0171 PRESTEL ORDERS: KEY \*89, THEN 614568383 MICROLINK ORDERS: MAILBOX 72:MAG001 Please quote credit card number and full address + Ref AT4



From our reader survey we know that many dedicated 8 bit owners also have a strong interest in the exciting new world of 16 bit computing with the Atari ST range. Whether you are thinking of buying an ST, or curious to know much more about Atari's pioneering role in the 16-bit world, make sure you don't miss reading your copy of our companion publication, Atari ST User.

The April issue, out now, includes the following features:

- Mac Emulator: We cast a critical eye over the add-on card which turns your ST into a Macintosh or does it?
  Up to the minute news from the Hanover Fair including information on the new Mega STs, the Atari PC, the desktop publishing package and all the latest software.
  First part of a fascinating new tutorial series on programming in the Gem environment. This first instalment helps you to make the best use of Alert and File Selector boxes.
- File Selector boxes.
- We put CAD-3D to the test in an unusual software test. Is it capable of helping to design the new headquarters for Atari ST User?
- First Word printer drivers explained: At last you can customise the First Word package to make the most of your own type of printer.
- your own type of printer. Ascii table desk accessory. This useful little program for you to type in will create a desk accessory to help to to work out those important Ascii codes. Software reviews, including The Alternative, Wanderer, Championship Wrestling, Skyfox, and Alternate Reality. Plus many other features your letters, £25 winning five liners, LX-86 printer and Microdeal clock card reviews, and lots lots more
- and lots, lots more.

Available NOW from your newsagent or larger computer dealers. Or why not fill in the subscription form below to be sure of always keeping yourself up to date with all the latest developments in the Atari ST world.

issues of Atari ST User for £15.	card/Visa Expiry date
Card No.	
Cheque/PO made payable to Atari ST	User.
Name	
Signed	
Address	
Post to: Atari ST User,	Europa House, , Stockport SK7 5NY.

BULK	DISKS	AI	CK	AZY	ľK	ICE		
5.25" S/S D/D D/D 96TPI Coloured All disl envelo	£9.5 £10.5 £14.5 ks are suppli opes. Coloure	99 £22 99 £31 ed with v ed disks	1.99 £44 2.99 £44 1.99 £65 write/prote	5.99 £1 5.99 £1 ect tabs, l y disk dr	200 91.99 92.99 25.99 abels ive eit	and		
3.5"         25         50         100         200         25           D/S 135 TPI         £35.99         £71.99         £135.99         £255.99         £295.9           S/S 135 TPI         £33.99         £68.99         £128.99         £242.99         £255.9           All disks come with a full lifetime guarantee and are made to TOP international standards.         Remember all prices include VAT & Delivery								
SPECIA	L OFFER	BOX	CT	LOCK				
receive l box all a	5.25" disk ockable st t special p 254.99	orage	5.25" £9.95 £8.95 £1.49	Hold 10 50 10	ds 0 )	3 £9. £8. £1.		
			ITEC	NO.		VISA		
	06	89-	619	47				
18 Cres	cent Way,			en, Orp	ingto	n Ke		
18 Crescent Way, Green St. Green, Orpington Kent BR6 9LS Please call for bulk and trade prices								
	Flease ca	in tor bu	ik and th	aue prie				
	Flease Ca							
	Flease Ca							
STON Q.	ELANK DIS			PRICES	11 % error fi	90. 2		
All disks made by for 1 replacemen	BLANK DIS to p manufacture to n any faulty disk pros. Trackers can	SCS - AT	F LOWEST 8 side notche	PRICES! certiled 100 /4" have reinf d. Mimics are	% error fr forced or e manufa	ee. 2 FWI ctured		
All disks made by for 1 replacemen style super hub ri for double sided sleeves. UNBRANDED	BLANK DIS y a top manufactur ton any faulty disk ings. Trackers can use on single sided	SCS - AT other than b be supplied d drives. All c	LOWEST standards, all y mis-use. 51 B side notche some with write 50	PRICES! certified 100 /4* have rein d. Mimics are a protects, lai 100	% error fr forced or e manufa bels, and 10 in 1 Librar	Plastic y case		
All disks made by for 1 replacemen style super hub ri for double sided is sleeves. UNBRANDED SS 48 tpi DS 48 tpi SS 96 tpi	BLANK DIS to p manufacture to nany faulty disk ings. Trackers can use on single sideo 10 £6.75 £7.25 £7.25	CCS - AT er to highest other than b be supplied d drives. All c 25 £12.95 £13.95 £13.95 £13.95	LOWEST standards, all y mis-use. 51 B side notche come with write 50 £24.95 £26.45 £26.45	PRICES! certilied 100 /4" have reini d. Mimics ard protects, lai 100 £44.95 £47.45 £47.45 £47.45	% error fr forced or a manufa bels, and 10 in 1 Librar £7 £8	Plastic y case .75 .25 .25		
All disks made by for 1 replacement style super hub ri for double sided to sleeves. UNBRANDED SS 48 tpi DS 48 tpi	BLANK DIS y a top manufacturi t on any faulty disk ings. Trackers can use on single sideo 10 £6.75 £7.25 £7.25 £7.25 £7.25 £7.25 £7.25 £7.25 £7.25 £7.25 £7.25 £7.25 £7.25 £7.25 £7.25 £7.25 £7.25 £7.25 £7.25	CS - AT CCS - AT be supplied d drives. All c 25 £12.95 £13.95	LOWEST standards, all y mis-use. 51 B side notche come with write 50 £24.95 £26.45	PRICES! certified 100 /4* have rein d. Mimics ard a protects, lai 100 £44.95 £47.45	% error fr forced or a manufar bels, and 10 in 1 Librar £7 £8 £8 £8 £8	ee. 2 FUJI ctured Plastic y case 7.75 0.25		
All disks made by for 1 replacement style super hub in for double sided in sleeves. UNBRANDED SS 48 tpi DS 48 tpi DS 96 tpi DS 96 tpi TRACKER DS 9 MIMIC DS 96 tpi COLOURED DIS	BLANK DIS y a top manufacturi t on any faulty disk ings. Trackers can use on single sideo 10 £6.75 £7.25 £7.25 £7.25 £7.25 £7.25 £7.25 £7.25 £7.25 £7.25 £7.25 £7.25 £7.25 £7.25 £7.25 £7.25 £7.25 £7.25 £7.25	CS - AT CCS - AT er to highest to ther than b be supplied d drives. All c 25 £12.95 £13.95 £1	LOWEST standards, all y mis-use. 51 B side notche come with write 50 £24.95 £26.45 £26.45 £26.45 £27.95 £33.95 £43.00 colour (10's ca	PRICES! certilied 100 /4" have rein/ d. Mimics are a protects, lai 100 £44.95 £47.45 £47.45 £47.45 £49.95 £59.95 £78.00 n be supplied	% error fit forced or a manufat bels, and 10 In I Librar 27 28 28 28 28 210 210 20 eac	Plastic y case 75 25 25 3.55 3.95 3.95 5.95 5.95 5.95 5.95 5.9		
All disks made by for 1 replacement style super hub in for double sided in sleeves. UNBRANDED SS 48 tpi DS 48 tpi DS 96 tpi DS 96 tpi TRACKER DS 9 MIMIC DS 96 tpi COLOURED DIS	BLANK DIS y a top manufactur ton any faulty disk ings. Trackers can use on single sided 10 £6.75 £7.25 £7.25 £7.25 £7.55 6 tpi £7.95 £9.45 \$KS supplied in sp in, 5 red and 15 be	CS - AT CCS - AT er to highest to ther than b be supplied d drives. All c 25 £12.95 £13.95 £1	LOWEST standards, all y mis-use. 51 B side notche come with write 50 £24.95 £26.45 £26.45 £26.45 £27.95 £33.95 £43.00 colour (10's ca	PRICES! certilied 100 /4" have rein/ d. Mimics are a protects, lai 100 £44.95 £47.45 £47.45 £47.45 £49.95 £59.95 £78.00 n be supplied	% error fi forced or e manufar bels, and 10 in 1 Librar £6 £6 £6 £10 d 2 of eac 10 in Librar £9 £10 £10 £10 £10 £10 £10 £10 £10 £10 £10	ee. 2 FWI ctured Plastic y case 7.75 1.25 1.25 1.25 1.25 1.25 1.25 1.25 1.2		
All disks made by for 1 replacement style super hub ri for double sided is sleeves. UNBRANDED SS 48 tpi DS 48 tpi DS 96 tpi TRACKER DS 9 MIMIC DS 96 tpi COLOURED DIS 25 can be 5 gree UNBRANDED C SS 48 tpi DS 48 tpi DS 96 tpi DS 96 tpi DS 96 tpi	BLANK DIS y a top manufactur ton any faulty disk ings. Trackers can use on single sided 10 £6.75 £7.25 £7.25 £7.25 £7.55 6 tpi £7.95 £9.45 SKS supplied in sp in, 5 red and 15 be col. 10 £8.95 £9.95 £10.95	CCS - AT er to highest other than b be supplied d drives. All c 25 £12.95 £13.95 £14.95 £14.95 £14.95 £14.95 £17.95 £22.95 wits of 5 per c ige. Other co 25 £19.95 £21.95 £21.95 £21.95 £23.95	LOWEST standards, all y mis-use. 51 B side notche come with write 50 £24.95 £26.45 £26.45 £27.95 £43.00 colour (10's ca klours are blue 50 £37.95 £40.95 £40.95 £40.95 £43.95	PRICES! certilied 100 /4" have rein/ d. Mimics are protects, lai 100 £44.95 £47.45 £49.95 £77.45 £78.00 n be supplied, and grey. 100 £71.95 £75.95 £75.95 £81.95	% error fr forced or a manufar bels, and 10 in 1 Librar £6 £6 £6 £10 d 2 of eac 10 in Librar £10 £10 £11 £11 £11 £11 £11 £11 £11 £11	ee. 2 FUI ctured Plastic y case 7.75 1.25 1.25 1.25 1.95 1.95 1.95 1.95 1.95 1.95		
All disks made by for 1 replacemen style super hub ri for double sided sleeves. UNBRANDED SS 48 tpi DS 96 tpi DS 96 tpi COLOURED DIS 25 can be 5 gree UNBRANDED C SS 48 tpi DS 48 tpi DS 96 tpi DS 96 tpi DS 96 tpi DS 96 tpi SS 96 tpi DS 96 tpi	BLANK DIS y a top manufactur t on any faulty disk ings. Trackers can use on single sided 10 £6.75 £7.25 £7.25 £7.25 £7.25 £7.25 £7.25 £9.45 SKS supplied in sp in, 5 red and 15 be col. 10 £8.95 £9.95 £9.95 £10.95	25 21.95	LOWEST standards, all y mis-use. 51 B side notche some with write 50 £24.95 £26.45 £26.45 £26.45 £27.95 £33.95 £43.00 solours are blue 50 £37.95 £40.95 £40.95 £40.95 £43.95 sks and get a	PRICES! certified 100 /4* have rein/ d. Mimics are a protects, lai 100 £44.95 £47.45 £47.45 £49.95 £59.95 £78.00 n be supplied and grey. 100 £71.95 £75.95 £75.95 £81.95 notcher world XERs £24.9	% error fr forced or a manufac bels, and 10 in 1 Librar £7 £8 £8 £8 £10 d 2 of eac 10 in 1 Librar £10 £10 £11 £11 £15 £10 £10 £11 £15	Plastic y case 7.75 1.25 1.25 1.55 1.95 1.95 h). ie Plastic y case 0.75 1.95 1.95		
All disks made by for 1 replacement style super hub in for double sided in sleeves. UNBRANDED SS 48 tpi DS 48 tpi DS 96 tpi TRACKER DS 9 MIMIC DS 96 tpi COLOURED DIS 25 can be 5 gree UNBRANDED C SS 48 tpi DS 48 tpi DS 96 tpi SS 96 tpi SS 96 tpi SPECIAL OFFE LOCKING DISK	BLANK DIS y a top manufactur ton any faulty disk ings. Trackers can use on single sided 10 £6.75 £7.25 £7.25 £7.25 £7.55 6 tpi £7.95 5KS supplied in sp in, 5 red and 15 be col. 10 £8.95 £9.95 £10.95 # 1!! order any bal BOXES – HOLD HOLD	CCS - AT er to highest other than b be supplied d drives. All c 25 £12.95 £13.95 £13.95 £14.95 £17.95 £22.95 bits of 5 per c ige. Other co 25 £19.95 £21.95 £21.95 £21.95 £21.95 £21.95 £23.95 tch of 100 dis 50 £9.45 - 100 £11.95 -	LOWEST standards, all y mis-use, 51 B side notche xome with write 50 £24.95 £26.45 £27.95 £33.95 £43.00 xolour (10's ca blours are blue 50 £37.95 £40.95 £40.95 £43.95 \$43.95 \$43.95 \$43.95	PRICES! certilied 100 /4" have reind d. Mimics are a protects, lai 100 £44.95 £47.45 £47.45 £49.95 £78.00 n be supplied and grey. 100 £71.95 £75.95 £75.95 £75.95 £75.95 £81.95 notcher world XERs £24.95	% error fr forced or a manufac bels, and 10 in 1 Librar £7 £8 £8 £8 £10 d 2 of eac 10 in 1 Librar £10 £10 £11 £11 £15 £10 £10 £11 £15	ee. 2 FUI ctured Plastic y case 7.75 1.25 1.25 1.25 1.95 1.95 1.95 1.95 1.95 1.95		
All disks made by for 1 replacemen style super hub ri for double sided sleeves. UNBRANDED SS 48 tpi DS 96 tpi DS 96 tpi TRACKER DS 9 MIMIC DS 96 tpi COLOURED DIS 25 can be 5 gree UNBRANDED C SS 48 tpi DS 48 tpi DS 96 tpi SS 96 tpi SPECIAL OFFE LOCKING DISK DISK NOTCHEF 8 BIT SOFTWA DISK SECTOR 1 TINYTEXT 2.1 - UTILITY DISK N	BLANK DIS y a top manufactur ton any faulty disk ings. Trackers can use on single sided 10 £6.75 £7.25 £7.25 £7.55 6 tpi £7.95 £9.45 SKS supplied in sp in, 5 red and 15 be col. 10 £8.95 £9.95 £10.95	CCS - AT er to highest tother than b be supplied d drives. All c 25 £12.95 £13.95 £13.95 £14.95 £17.95 £22.95 kins of 5 per c ige. Other cc 25 £19.95 £21.95	LOWEST standards, all y mis-use. 51 B side notche some with write 50 £24.95 £26.45 £26.45 £27.95 £33.95 £43.00 colour (10's ca blours are blue 50 £37.95 £40	PRICES! certilied 100 /4" have reint d. Mimics are protects, lai 100 £44.95 £47.45 £49.95 £78.00 n be supplied and grey. 100 £71.95 £75.95 £75.95 £81.95 notcher wortl CXERs £43.9 CXERs £43.9 CXERs £43.9	% error fr forced or a manufac bels, and 10 in 1 Librar £7 £8 £8 £8 £10 d 2 of eac 10 in 1 Librar £10 £10 £11 £11 £15 £10 £10 £11 £15	ee. 2 FUI ctured Plastic y case 7.75 0.25 0.25 0.95 0.95 0.95 0.95 0.95 0.95 0.95 0.9		
All disks made by for 1 replacemen style super hub ri for double sided sleeves. UNBRANDED SS 48 tpi DS 96 tpi DS 96 tpi TRACKER DS 9 MIMIC DS 96 tpi COLOURED DIS 25 can be 5 gree UNBRANDED C SS 48 tpi DS 48 tpi DS 96 tpi SS 96 tpi SPECIAL OFFE LOCKING DISK DISK NOTCHEF 8 BIT SOFTWA DISK SECTOR 1 TINYTEXT 2.1 - UTILITY DISK N	BLANK DIS y a top manufactur ton any faulty disk ings. Trackers can use on single sided 10 £6.75 £7.25 £7.95 £0.45 £0.45 £0.45 £0.45 £0.95 £0.95 £10.95	CCS - AT er to highest tother than b be supplied d drives. All c 25 £12.95 £13.95 £13.95 £14.95 £17.95 £22.95 kins of 5 per c ige. Other cc 25 £19.95 £21.95	LOWEST standards, all y mis-use. 51 B side notche some with write 50 £24.95 £26.45 £26.45 £27.95 £33.95 £43.00 colour (10's ca blours are blue 50 £37.95 £40	PRICES! certilied 100 /4" have reint d. Mimics are protects, lai 100 £44.95 £47.45 £49.95 £78.00 n be supplied and grey. 100 £71.95 £75.95 £75.95 £81.95 notcher wortl CXERs £43.9 CXERs £43.9 CXERs £43.9	% error fr forced or a manufac bels, and 10 in 1 Librar £7 £8 £8 £8 £10 d 2 of eac 10 in 1 Librar £10 £10 £11 £11 £15 £10 £10 £11 £15	ee. 2 FUI ctured Plastic y case 7.5 1.25 1.25 1.25 1.25 1.95 1.95 1.95 1.95 1.95 1.95 1.95 1.9		
All disks made by for 1 replacemen style super hub ri for double sided i sleeves. UNBRANDED SS 48 tpi DS 48 tpi DS 96 tpi TRACKER DS 9 MIMIC DS 96 tpi COLOURED DIS 25 can be 5 gree UNBRANDED C SS 48 tpi DS 96 tpi DS 96 tpi DS 96 tpi DS 96 tpi DS 96 tpi DS 96 tpi SPECIAL OFFE LOCKING DISK DISK NOTCHEF 8 BIT SOFTWA DISK SECTORS TINYTEXT 2.1 - UTILITY DISK N disassembler, a ATARI HARDW 520 STFM 520 STFM 520 STFM 520 STFM & SM 1040 STF & SM	BLANK DIS a top manufactur ton any faulty disk ings. Trackers can use on single sided 10 £6.75 £7.25 £7.25 £7.25 £7.55 6 tpi £7.95 SKS supplied in spin n, 5 red and 15 ber col. 10 £8.95 £9.95 £10.95 col. 20.95 £10.95 col. 10 £8.95 £9.95 £10.95 col. 20.95 £10.95 col. 20.95 £10.95 col. 10 £8.95 £10.95 col. 20.95 £10.95 col. 20.95 £10.95 col. 20.95 £10.95 col. 20.95 £10.95 col. 20.95 col. 20.95 co	CCS - AT er to highest other than b be supplied d drives. All of 25 £12.95 £13.95 £14.95 £13.95 £14.95 £13.95 £14.95 £22.95 Mits of 5 per of ige. Other co 25 £19.95 £21.9	LOWEST standards, all yr mis-use, 51 B side notche come with write 50 £24.95 £26.45 £27.95 £43.95 £43.95 £40.95 £40.95 £40.95 £40.95 £40.95 £40.95 £40.95 £40.95 £40.95 £43.95 sks and get a a with 25 TRAC EANING KIT £ and Print sect lilent features & creator, disk 0 and others & mouse) mouse) and mouse) mouse) R	PRICES! certified 100 /4" have reini d. Mimics are a protects, lai 100 £44.95 £44.95 £47.45 £49.95 £79.95 £78.90 n be supplied and grey. 100 £71.95 £75.95 £75.95 £81.95 cKERs £43.5 cKERs £43.5 cKERs £43.5	% error fi forced or a manufa bels, and 10 in 1 Librar £6 £6 £10 £10 £10 £11 £15 £15 55	ee. 2 FUI ctured Plastic y case .25 .25 .25 .25 .25 .25 .25 .25 .25 .25		
All disks made by for 1 replacemen style super hub ri for double sided isleeves. UNBRANDED SS 48 tpi DS 96 tpi DS 96 tpi TRACKER DS 9 MIMIC DS 96 tpi COLOURED DIS 25 can be 5 gree UNBRANDED C SS 96 tpi DS 96 tpi DS 96 tpi DS 96 tpi DS 96 tpi DS 96 tpi DS 96 tpi SS 96 tpi DS 96 tpi DS 96 tpi SS 96 tpi DS 96 tpi DS 48 tpi DS 96 tpi DS 48 tpi DS 96 tpi DS 96 tpi SS 96 tpi DS 48 tpi DS 96 tpi DS 48 tpi DS 96 tpi DS 8 SECTOR 5 TINYTEXT 2.1 - UTILITY DISK NOTCHEF 8 BIT SOFTWA DISK SECTOR 5 TINYTEXT 2.1 - UTILITY DISK N 520 STFM 520 STFM 520 STFM 520 STFM & SM 1040 STF 5 S0 STFM & SM 1040 STF 5 S0 STFM & SM 1040 STF 5 S0 STFM & SM	BLANK DIS y a top manufactur ton any faulty disk ings. Trackers can use on single sided 10 £6.75 £7.25 £7.25 £7.25 £7.55 6 tpi £7.95 E9.45 SKS supplied in sp in, 5 red and 15 be col. 10 £8.95 £9.95 £10.95 Col. 10 £8.95 £9.95 £10.95 Col. 10 £8.95 £9.95 £10.95 Col. 20 8 Col. 10 £8.95 £9.95 £10.95 Col. 10 £8.95 £9.95 £10.95 Col. 10 £8.95 £9.95 £10.95 Col. 20 KS Supplied in sp in, 5 red and 15 be col. 10 £8.95 £9.95 £10.95 Col. 20 KS Supplied in sp in, 5 red and 15 be Col. 10 £8.95 £9.95 £10.95 Col. 20 KS Supplied in sp in 5 red and 15 be Col. 10 £8.95 £9.95 £10.95 Col. 10 (12 mg ram + 1/2 (12 mg r	CCS - AT er to highest other than b be supplied d drives. All of 25 £12.95 £13.95 £13.95 £14.95 £17.95 £22.95 bits of 5 per of ige. Other co 25 £19.95 £21.9	LOWEST standards, all y mis-use, 51 B side notche come with write 50 £24.95 £26.45 £26.45 £27.95 £43.00 colour (10's ca klours are blue 50 £37.95 £40	PRICES! certified 100 /4" have reini d. Mimics are a protects, lai 100 £44.95 £44.95 £47.45 £49.95 £79.95 £78.90 n be supplied and grey. 100 £71.95 £75.95 £75.95 £81.95 cKERs £43.5 cKERs £43.5 cKERs £43.5	% error fi forced or a manufa bels, and 10 in 1 Librar £6 £6 £10 £10 £10 £11 £15 £15 55	ee. 2 FUI ctured Plastic y case .25 .25 .25 .25 .25 .25 .25 .25 .25 .25		
All disks made by for 1 replacemen style super hub ri for double sided sleeves. UNBRANDED SS 48 tpi DS 48 tpi DS 48 tpi DS 96 tpi TRACKER DS 9 MIMIC DS 96 tpi COLOURED DIS 25 can be 5 gree UNBRANDED C SS 48 tpi DS 96 tpi DS 96 tpi SPECIAL OFFE LOCKING DISK DISK NOTCHEF 8 BIT SOFTWA DISK SECTOR 3 TINYTEXT 2.1 - UTILITY DISK N disassembler, a ATARI HARDW 520 STFM 520 STFM 520 STFM & SM 1040 STF & SM 520 STFM & SM 1040 STF & SM 1040 ST	BLANK DIS a top manufactur ton any faulty disk ings. Trackers can use on single sided 10 £6.75 £7.25 £7.25 £7.25 £7.25 £7.55 6 tpi £7.95 SKS suppled in spi n, 5 red and 15 be col. 10 £8.95 £9.95 £10.95 £	CCS - AT er to highest other than b be supplied d drives. All of 25 £12.95 £13.95 £13.95 £13.95 £13.95 £13.95 £13.95 £22.95 bits of 5 per of ige. Other co 25 £19.95 £21.95 £21.95 £23.95 £21.95 £21.95 £23.95 £21.9	LOWEST standards, all y mis-use. 51 B side notche some with write 50 £24.95 £26.45 £26.45 £27.95 £33.95 £43.00 colours are blue 50 £37.95 £40.	PRICES! certified 100 /4* have reind d. Mimics are a protects, lai 100 £44,95 £47,45 £49,95 £78,95 £78,95 £78,95 £75,95 £75,95 £75,95 £81,95 notcher worlt CKERs £24,9 CKERs £43,9 CKERs £	% error fi forced or a manufactor bels, and 10 in l Librar £7 £8 £8 £10 d 2 of eac 10 in l Librar £9 £10 d 2 of eac 10 in l Librar £9 £11 d 2 of eac 10 in l Librar £9 £10 £10 £10 £10 £10 £10 £10 £10 £10 £10	2479.9 2479.9 259.95 255 255 255 255 255 255 255 2		

### News

# Show features

## games arcade

A VEIL of secrecy hangs over Atari's plans for a play-ityourself games arcade at the coming Atari Computer Show.

More than 20 machines running the latest 8 bit software will be available in the arcade, but the company is remaining tight-lipped as to which games visitors will be able to play.

"We'd like to keep the details under wraps until the last minute", said a spokesman.

Chosen as the UK launch pad for the company's new IBM PC compatible and Mega ST workstations the three-day show opens at London's Novotel in Hammersmith on April 24.

More than 70 exhibitors will be attending the exhibition and many will be unveiling new releases.

Three new games will be available from Red Rat Software – Asteroid, Death Racers and Forbidden Island – all costing £7.95 on tape, £9.95 on disc.

Tynesoft will be offering a range of budget titles on its new Micro Value label, all priced at less than a pound.

The Atari Computer Show

takes place at the Novotel, Hammersmith, London from April 24 to 26.

Doors open at 10am each day and close at 6pm on Friday and Saturday, 4pm on Sunday.

A money-saving advance ticket order form can be found on page 7.



Atari games machines are go



AMERICA's leading supplier of hard disc drives for Atari machines is to jet over to London to exhibit at the April show.

The Supra Corporation is to share a stand with its UK distributor, Frontier Software of Harrogate, North Yorkshire.

It will mean that Atari users will get their first opportunity to see Supra's revolutionary 20Mb 8 bit hard disc.

Supplied with MyDos disc operating system,

cables, power supply and interface unit, the drive plugs into the parallel bus at the rear of the 800XL and the 130XE.

Though priced at £799.95, this drive is likely to be much sought after by software writers and developers anxious to capitalise on the boom in the Atari 8 bit market.

Supra is well established in the United States, with its drives currently outselling their counterparts from Atari by a ratio of three to one.

All the drives supplied by Frontier will come with boot and utility programs and carry a 12 month guarantee.

"The Supra range of hard discs bring previously unheard of speed and capacity to the Atari market", says Dave Fields, Frontier's sales manager.

"We are excited about bringing them into the country, where we're sure they'll prove as popular as they are in the States".

### Prestel via MicroLink

ATARI comms enthusiasts may soon be able to access Prestel's massive 300,000 page database through MicroLink.

British Telecom is merging the messaging services of Prestel and Telecom Gold, with which MicroLink is associated. This will immediately create a 130,000-strong user base of micro owners able to exchange messages with each other.



Repair service launched

A REPAIR service for owners of 8 bit Atari machines has been launched by Heywoodbased company Midcomm.

Offering a professional service and using the latest diagnostic and test equipment available, the company has already attracted customers worldwide.

Says managing director lan Catherall: "We consider our company to be an extension of the good name of Atari and as such we offer the quality of service they would expect".

### **ATTENTION ALL 1050 DISK DRIVE OWNERS!!**

#### Announcing the all new ULTIMATE drive enhancement

This Drive enhancement consists of a plug-in PCB, which can easily by fitted with our simple to follow instructions.

The 1050 IS PLATE Disk Drive enhancement offers many features never before available in one UNIT:

- Improved Drive speeds up to TWICE normal loading speeds (Depending on disk format used)
- \* Reduction of Drive WEAR and TEAR: now whole tracks can be stored in the internal 16k RAM.
- The IS PLATE can READ/WRITE a whole track in the time it takes a standard 1050 drive to READ/WRITE a single sector (up to FIVE times standard speed).
- \* Supports double, Dual and Single Densities.
- Sector SKEW is now no longer required to obtain Hi-speed as with US Doublers.
- Other Special features are: Slow down, Fast write, Fast read, Drive write lock, Skew on/off, Fast formatting.
- Fast write with verify. This system is faster than other systems which write without verify.
- \* A double sided operating system disk is supplied which offers the following: IS Doubler, US Doubler, Standard 1050 and Archiver emulation. Track Tracer, Diagnostic tester, 48k and 128k Disk Backup utilities.
- The PLATE can be made invisible to software detection by either Slow down or 1050 emulation.
- \* Supplied with detailed information regarding software drive control to allow you to access the full potential of the PLATE.
- \* Will run all available disk operating systems (Dos) Including: Spartados, Happy warp speed Dos, and other HIGH speed systems.
- \* With this system, up to sixteen drives can be connected and used.
- A comprehensive 30 page bound manual is supplied. This includes fitting instructions.
- \* All registered owners will be supplied with any software updates etc for the price of Disk and return postage.
- \* All this is available for ONLY £99.95 inc post/ packing and Twelve months guarantee. Whilst every effort is made to ship the product by return, please allow 21 days for delivery.

Now available exclusively for the Ultimate Drive Enhancement:

THE ISP GREMLIN GRABBER The comprehensive hi-speed back-up utility disc, complete with manual Price: £14.95 Inc P&P

NEW 3 **GREMLIN GRABBER II** (Existing owners please contact manufacturers for update)



53 Rugby Road, West Worthing, Sussex BN11 5NB Tel: (0903) 40509 (24hrs) (0903) 503711 (Bulletin Board 300/300 24hrs)

### **COMPUTER REPAIRS**

### INTERMINE Communications and **Computer Specialists**

Midcomm International Ltd is a company that specialises in computer repairs and can offer you the following 5 STAR service.

- Repairs carried out to manufacturers requirements. using the most up to date diagnostic and test equipment available
- Skilled technical staff
- Modern customised workshops \*
- 4 hour soak test on rack repair. \*
- ★ All repairs guaranteed.

For a fast, efficient, reliable and professional service, call with or send your computer together with a brief description of fault to: (If the computer is to be sent by mail please insure It at the Post Office)

Midcomm International Ltd. Unit F, Birch Industrial Estate, Whittle Lane, Birch, Heywood, Lancashire OL10 2RB.

Telephone: 0706 625 166



### YORK COMPUTER CENTRE

THE ATARI SPECIALIST IN YORKSHIRE

MAIL ORDER FAST DELIVERY

### **GET A YORKY**

256k plug in memory upgrade for your \*600/800XL or 130XE. Fully compatible with DOS 2.5 and disc, and other programs which use bank switched ram only £79.95

Unlike other add on expansions our Yorky is designed to be added to easily and cheaply, e.g. Parallel printer interface and multiple operating systems. Ring for details. 600 XL to 64k internal upgrade kit £39.95. \*600XL needs 64k upgrade. Plus a large range of Atari Hardware, plus very extensive range of Atari Software at 10% Discount off R.R.P. for cash sales, plus monitors, printers, books and magazines SS D/D 5.25 £6.99 For 10 Lockable disc boxes 100 x 5.25 £9.95

### CALL FOR DETAILS AND PRICES

No. 9 Davygate Arcade York Tel: 0904 641862

(24 Hr Hotline)

PRESTEL MBX: 904641862 TELECOM GOLD MBX: 72:MAG90526



### Game

By GARY TINSLEY

"ENEMY boats on sonar Captain!" "OK, Battle stations! Torpedo bay: Load torpedos .... Up periscope ...."

MRP

Enemy ships have finally invaded our territorial waters, and your mission is to sink as many as possible. You are armed with a large number of deadly high explosive torpedoes but your mission is limited by the length of time your air supply will let you stay submerged.

Can you score enough points to enable you to be awarded the rank of Admiral – or will you be thrown out of the Navy?

Type in the listing, and check it out with our Get It Right! checksum routine. When you're happy with it, SAVE a copy and then type RUN to start the game.

Press Select or move your joystick to choose between the three difficulty levels. The number on the sub will show the level number selected. Now press START or the joystick fire button to begin the game.

During the game you can press Start to quit, Option to pause and

Select to return from pause mode.

An extra 40 points are added if a boat is destroyed in foggy conditions.

The "Air low" warning will sound to tell you when the game is nearly over, so hit as many boats as you can!

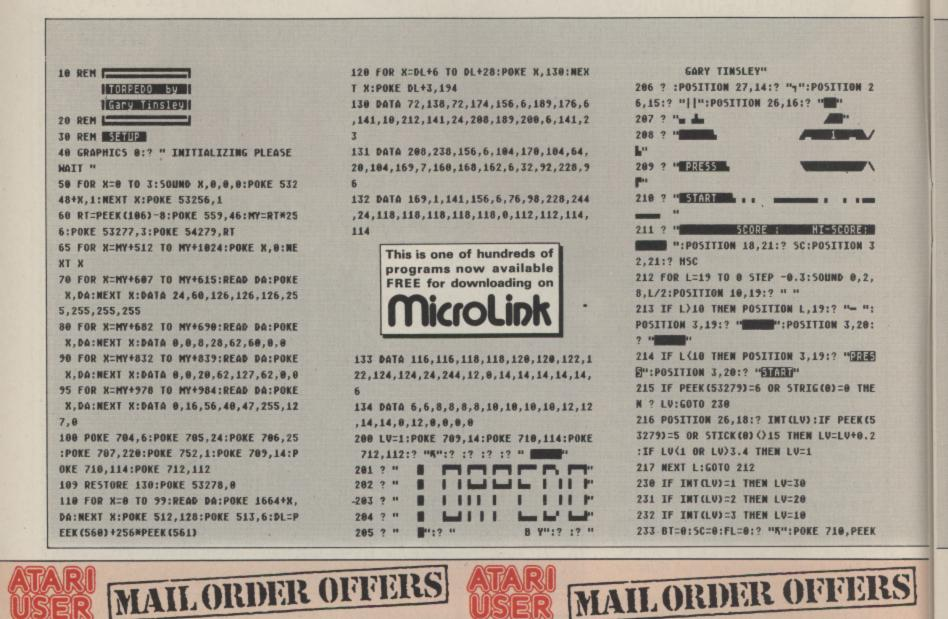
### WHAT YOU SCOREBoat on the horizon:25 pointsBoat mid-sea:15 pointsBoats just off shore:1 point

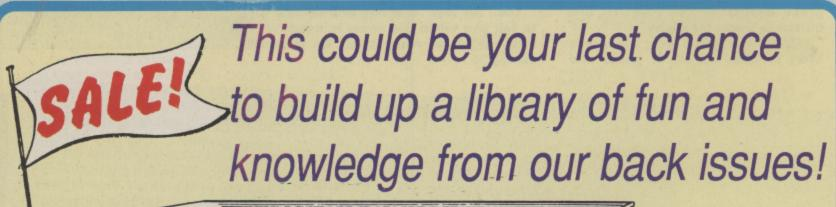
### PROGRAM BREAKDOWN

are POKEd into Page 6. This routine first appeared in Analog magazine and it enables each screen line of ANTIC 2 mode (Graphics 0) to be a different colour, and the text a differ- ent luminance. Try changing some of the numbers in lines 133 & 134. Driet title screen check for Start or Lines 500-620 Test regist any o has h score set N make	Lines 40-200	Set up player missile graphics, create the boat shapes, clear sound registers, change each Graphics 0 line to mode 130 (ANTIC 2+128, for DLIs). The DLI routine and its colours		check screen button reache colour
Paul Paul Paul Paul Paul Paul Paul Paul		are POKEd into Page 6. This routine first appeared in Analog magazine and it enables each screen line of ANTIC 2 mode (Graphics 0) to be a different colour, and the text a differ- ent luminance. Try changing some of the numbers in lines 133 & 134.	Lines 500-620	Test for register any of has hi score, set NI make
fire button to be pressed – also check next for joystick movement or Select to be pressed for level change. back	Lines 200-217	Print title screen, check for Start of fire button to be pressed – also check for joystick movement or Select to be pressed for level change.		Pause next t be pr back
Lines 230-239       Set air deterioration rate (LV), reset score and boats hit, choose random FOG duration, choose initial boat positions, zero numbers of boats hit.       Lines 800-891       End DLIs         Lines 230-239       Set air deterioration rate (LV), reset score and boats hit, choose random FOG duration, choose initial boat positions, zero numbers of boats hit.       Lines 800-891       End DLIs		Set air deterioration rate (LV), reset score and boats hit, choose random FOG duration, choose initial boat positions, zero numbers of boats hit.	Lines 800-891	End of DLIs numb boats type
Lines 240-280 Draw the game loop – adjust air level Lines 900-930 Air		Main came loop - adjust air level	Lines 900-930	Air lo conti

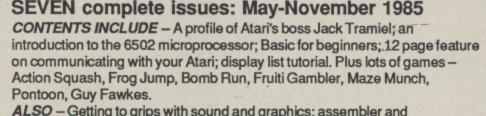
	base and
	move submarine, move boats and check positions. If boats move off- screen then reset, check for fire button and if so fire torpedo. If ML
	reaches FOG then darken boat
)	Test for a hit – check player collision
	any of these contain 4 then a torpedo has hit a boat. Add to score, set hi-
	score, set score, set boats hit (BT), set NB1 NB2 NB3, flash screen and
	make explosion noise.
5	Pause routine. Flash GAME HELD
	be pressed (for return), then loop back to line 70
1	End of game. Clear screen, disable DLIs (54286), print score, print
	number of hoats hit and individual
	boats hit, print new rank, make sonar type noise, return to title screen.
	type noise, return to title screen.

Air low warning. Print Air low and continue with game.





0



ALSO – Getting to grips with sound and graphics; assembler and disassembler; 68000 addressing modes and operating environment; list processing with Logo; 130XE Ram-Disc utility; Adventure hints and tips; Hex/Ascii dump utility and – much much more.

### **Only £4**.90\*

Need a binder for your magazines? We'll send one for £3.95

> \*Inc Postage & Packing UK only

### TO ORDER TURN TO THE FORM ON PAGE 61

### Game



(1712) : POKE 709. PEEK (1736) : X=USR (1693) :POKE 54286,192 235 5X=INT(RND(0)\*100+50):FOG=INT(RND( 0)\*16+20):FOG1=FOG-INT(RND(0)\*15+1) 236 B1=INT(RND(0)\*100+50):B2=INT(RND(0 )\*78+78):B3=INT(RND(8)\*88+88) 237 H=INT(RND(0)\*1+1):IF H=1 THEN HH=4 238 IF H=2 THEN HH=-4 239 NB1=0:NB2=0:NB3=0 240 POSITION 0,0:? " AIR: E ====--------- F TORPEDO READY -NO FOG - AIR O.K. " 250 POSITION 0,22:? " SCORE:0 BOA TS:0 HI-SCORE:0 " 260 POSITION 0,23:? " TORPEDO BY G.TIN SLEY STATUS: GAME +++" :? ....... 5:? """ " 280 POSITION 34,3:? " \_\_\_\_ ":POSITION 34 ,4:? "POSITION 35,5:? """:50U ND 0.2.0.2 300 REM MAIN LOOP 310 FOR ML=36 TO 8 STEP -1: FOR 5L=0 TO LV 320 IF STICK(0)=11 THEN 5X=5X-3:IF 5X( 50 THEN 5X=190 321 IF STICK(0)=7 THEN 5X=5X+3:IF 5X>1 **90 THEN 5X=50** 325 POKE 53248, 5X: POKE 53249, B1: POKE 5 3250, B2: POKE 53251, B3: POKE 77,0 330 B1=B1+2:B2=B2+WW:B3=B3-4:IF B1)198 **THEN 81=52** 332 IF B3(52 THEN B3=198 334 IF B2(90 THEN HM=4 335 IF B2>150 THEN WH=-4 340 IF FL=0 AND STRIG(0)=0 THEN FL=1:T X=INT(5X-42)/4:TX1=5X:TY=19:G05UB 500 350 IF FL=1 THEN GOSUB 500 355 IF PEEK(53279)=3 THEN G05UB 700 357 IF PEEK(53279)=6 THEN GOTO 800 360 NEXT SL 370 IF ML=FOG THEN POKE 705,4:POKE 706 ,2:POKE 707,10:F=1:POSITION 19,1:? " F 06 " 380 IF ML=FOG1 THEN POKE 705,24:POKE 7 06,25:POKE 707,220:F=0:POSITION 19,1:? "NO FOG" 390 POSITION ML,0:? " " 395 IF ML=14 THEN GOSUB 900 400 NEXT ML 410 GOTO 800 500 REN HIT BOAT ?

505 IF PEEK(53253)=4 OR PEEK(53254)=4

OR PEEK (53255) =4 THEN 550 510 TY=TY-1: IF TY <7 THEN FL=0: POSITION TX,7:? " ":POSITION 1,1:? "TORPEDO RE ADY ":RETURN 520 POSITION TX, TY:? "|":POSITION TX, T Y+1:? " ":POSITION 1,1:? "LOADING TORP EDO": SOUND 0.2.0. TY/2-2: RETURN 550 FOR L=0 TO 3:50UND L,0,0,0:MEXT L: SOUND 1,2,0,2:BT=BT+1:POSITION TX,TY:? .. .. 560 IF PEEK(53253)=4 THEN 5C=5C+25:POK E 53249.1:NB1=NB1+1 565 IF PEEK (53254) =4 THEN SC=5C+15:POK E 53250.1:NB2=NB2+1 578 IF PEEK(53255)=4 THEN 5C=5C+1:POKE 53251.1:NB3=NB3+1 580 IF F=1 THEN SC=SC+40 590 IF SC>HSC THEN HSC=SC 591 POSITION 33,22:? HSC;"+++":POSITIO N 7.22:? SC:POSITION 20.22:? BT:"\*\* 600 FOR X=1 TO 10:POKE 54286,64:POKE 7 10,50:50UND 1,60,8,14:50UND 2,90,8,14: FOR X1=1 TO 10:MEXT X1 605 POKE 54286, 192: POKE 710, 244: SOUND 1,60,8,6:50UND 2,90,8,6:FOR X1=1 TO 10 :NEXT X1:NEXT X 607 POSITION 1.1:? "TORPEDO READY " 610 FOR X=8 TO 0 STEP -0.1:SOUND 1,60, 8.L:IF L(2 THEN SOUND 2.90.8.L-2 615 NEXT X:FOR X=1 TO 3:FOR X1=125 TO 75 STEP -2: SOUND 1, X1, 10, 14: NEXT X1: NE XT X 620 FOR X=0 TO 3: SOUND X, 0, 0, 0: NEXT X: 50UND 1,2,0,2:FL=0:POKE 53278,0:RETURN 700 REN HOLD 705 POSITION 31,23:? " FALL ++":FOR X= 1 TO 50:NEXT X 718 POSITION 31,23:? " HITCH ++":FOR X= 1 TO 50: IF PEEK (53279) =5 THEN POSITION .31,23:? " GAME +++":RETURN 715 NEXT X:GOTO 705 800 REM END OF GAME 810 FOR X=0 TO 3: SOUND X, 0, 0, 0: POKE 53 248+X, 0: NEXT X:? "K": POKE 54286, 64: POK E 710,192:POKE 712,192 820 POSITION 2,0:? "- GAHE OVER -TORPEDO -830 POSITION 5,3:? "You have scored "; SC;" points ": POSITION 11,5:? "You hit ":BT:" boats" 835 FOR X=1 TO 3:POKE 53248+K, 110:NEXT X:POSITION 18,7:? "x ";NB1 836 POSITION 18,12:? "x ";NB2:POSITION 18,17:? "x ";NB3

840 POSITION 2,20:? " Your score giv

```
es you a rank of":?
850 IF SC>490 THEN ? ,"ADMIRAL"
855 IF 5C>350 AND 5C(491 THEN ? ,"CAPT
AIN"
860 IF SC)250 AND SC(351 THEN ? . "CREW
```

MAN

865 IF SC/150 AND SC(251 THEN ? ,"DECK CLEANER"

866 IF SC>100 AND SC(152 THEN ? , "SUBM ARINE COOK"

870 IF SC(101 THEN ? "NONE - HAVE YOU EVER TRIED THE ARMY ?"

890 FOR X1=8 TO 2:FOR X=15 TO 8 STEP -

0.2:50UND 0.90+RND(0)#3.10.X:NEXT X

891 NEXT X1:POKE 53249,0:POKE 53250,0: POKE 53251.0:NB1=0:NB2=0:NB3=0:GOTO 20

900 REM AIR LOH

910 FOR X=1 TO 3: POSITION 27,1:? " ": 50UND 0,80,10,14:FOR X1=1 TO 20

:NEXT X1

920 POSITION 27.1:? " AIR LOW": SOUND 0 ,60,10,14:FOR X1=1 TO 20:NEXT X1:NEXT X:50UND 0,0,0,0

930 RETURN



10 30369	20 6659	30 4485
40 8208	50 10927	60 11673
65 7402	70 15073	80 12807
90 13145	95 13628	100 16564
109 4534	110 16890	120 9355
130 11151	131 11127	132 11385
133 10954	134 7939	200 13146
201 9190	202 6870	203 5520
204 5526	205 8258	206 12662
207 4192	208 9048	209 11298
210 7322	211 27445	212 10128
213 17376	214 15166	215 9144
216 18593	217 3037	230 4344
231 4344 235 12406 238 3315 250 9385 275 7829	232 4344 236 10783 239 3089 260 10856 280 16319	233 15823 237 6603 240 15792 270 8004
310 7082 325 11587 334 3098 350 3903	320 9338 330 7909 335 3689 355 5475	300 7071 321 8941 332 3331 340 13367 357 5333
360 1593	370 14140	380 14781
390 3435	395 4151	400 1581
410 1622	500 7028	505 10326
510 17006	520 20085	550 14073
560 9397	565 9384	570 9329
580 3713	590 4302	591 12531
600 16719	605 15886	607 6202
610 11844	615 14406	620 13336
700 4008	705 10384	710 19396
715 3079	800 7550	810 16872
820 15816	830 18850	835 10989
836 9499	840 12703	850 4881
855 6806	860 7083	865 7701
866 8402	870 10344	890 12193
891 13210 920 15694	900 5563 930 1498	910 13787

OVER the next three months we'll be explaining how to make your Basic and machine code programs load and run automatically, just like commercial machine code software. We'll start by examining cassette systems, then move on to the various disc techniques.

The most obvious reason for using autoboot files is cosmetic – programs look more professional if they load and run automatically – but they have many other advantages which are less apparent.

You can change the screen colour, alter the margins, set new Tab stops, select lower case letters or insert a flashing cursor, all before the READY prompt appears.

You can load new character sets, ready-drawn screen images, or other large blocks of data before Basic takes control. And the autoboot system is the only way of changing MEMLO, which tells Basic where to find its lowest useable memory.

Re-setting this pointer to a higher value will cordon off an area at the low end of ram which Basic can't touch, and which will be in the same place regardless of the host computer's memory size.

The bad news is that autoboot files must be written in machine code. The entire load and run process happens before Basic gets control, so there's no direct way of autobooting a Basic program. However, it is possible to make a machine code file which initialises Basic then calls and runs a Basic program, and the end result is hard to distinguish from a single-stage autoboot operation. We will be giving you several suitable programs as we go along.

The easiest way of explaining how an autoboot file works is to construct one. Program I contains the simplest we can think of – it just changes the screen border to the same colour as the text area and resets MEMLO to protect itself from Basic.

You will need some kind of

# Just like the real thing

### LEN GOLDING shows you how to give your programs that professional touch

assembler, such as the Atari Assembler/Editor cartridge, to make it work in this form, of course. Although it's short, it embodies all the features of a cassette autoboot file, so if you can make this work then there's nothing to stop you writing much more interesting routines.

Let's look at the format step by step. The first six bytes (lines 80 to 110) are a header, containing information which the operating system needs to carry out the autoboot process.

The first byte is always zero, though it isn't used by the OS. The second is the file length, in blocks of 128 bytes, rounded up if necessary.

Next comes a two-byte address which tells the OS where in ram it has to start loading the file.

Finally the last two bytes hold the initialisation address. Control will pass to this address during power-up, and whenever System Reset is pressed. The rest of the file, from COLDST to FINISH, contains all the machine code instructions which we want carried out before Basic gets control.

Here's how the cassette autoboot system works. When you switch the power on with the Start key held down a single beep tells you to press Play on your cassette recorder, then hit any key. The computer begins by reading the first 128 byte record from tape into the cassette buffer starting at 1021 (\$3FD).

It extracts the information from the first six bytes, stores the load address in BOOTAD 578/9 (\$242/3), stores the initialisation address in CASINI (2/3) and makes a note that it's using a cassette-based program by storing 2 in the BOOT? flag (address 9).

It then copies the entire first record (including the header) from the cassette buffer to the load address and works out how many more blocks are needed, then loads them directly from tape to the load area.

When loading is complete, the OS performs a sequence of jumps to various subroutines. First it does a JSR to BOOTAD+6 straight after the header. Because it's a JSR, not a JMP, this section of code must end with an RTS instruction (line 170).

When it returns via the RTS statement the OS checks the 6502 carry flag. If it's set, the autoboot process terminates with an error message, but if it's clear the process can go on to stage two.

This first section must always switch off the cassette motor, clear the carry flag (with a CLC command) and

05 ;PROGRAM 1 - A SIMPLE CASSETTE A	UTOROOT ELLE	0150 STA PACTL	
	UIUDUUI FILE		Teditore entres
10 COLOR4=\$2C8		0160 CLC	Indicate success
0 LOADADR=\$700 Lowest possibl	e address for cassette files	0170 RTS	
0 MENLO=\$2E7		0180 ;	
@ PACTL=\$0302		0190 INIT	
Ø *=LOADADR		0200 LDA #148	Change screen
0;		0210 STA COLOR4	border colour
Ø HEADER		0220 LDA #FINISH&255	Set MEMLO to protect
BYTE Ø	Not used	0230 STA MEMLO	the autoboot file from
Ø .BYTE FINISH-LOADADR+127/128	Number of 128-byte blocks	0240 LDA #FINISH/256	destruction by Basic
100 .WORD LOADADR	Address to start load	0250 STA MEMLO+1	
110 .WORD INIT	Initialisaton address	0260 RTS	Exit to Basic
120 ;		0270 ;	
130 COLDST		0280 FINISH=*	
	Turn off cassette motor	0000 111101	
0140 LDA #\$3C	Turn off casselle motor		

### Autoboot

return via an RTS.

The second jump is another JSR, this time to the initialisation address, copied from the header and now held in CASINI. In Program I, initialisation starts at INIT, and this is where we change the screen border colour, starting with the instruction LDA #148.

Any code between the initialisation address and its RTS instruction will be executed not only during power up but also whenever System Reset is pressed.

If you want to alter any system pointers, such as MEMLO, you must do it here, otherwise pressing Reset will wipe out all your new values. This "initialisation" section must always exit with an RTS instruction.

The final stage of the boot load depends on whether or not a cartridge is waiting to take control. If so, the OS simply does a JMP to the cartridge start address, usually 40960 (\$A000). With Basic installed this produces the familiar READY message.

If no cartridge is present, or if it's a peculiar type that doesn't want to run, the OS will do a JMP to the address contained in a pointer called DOSVEC at 10/11 (\$A/B).

During power up the OS sets this to point to the "blackboard" routine – memo pad mode on 400/800 computers, or self-test mode on XL/XE models.

If your autoboot file is a selfcontained machine code game, or other program which doesn't need support from a language cartridge, you should change DOSVEC to point to the start of your main code. This may be accomplished during either the stage one or stage two machine code segments.

One way of doing this would be to add the following lines before the final RTS in Program I:

> LDA #MAINCODE&255 STA DOSVEC LDA #MAINCODE/256 STA DOSVEC+1

Insert your main program between the final RTS and the label FINISH, and begin it with the label MAINCODE. So long as no cartridge is installed, (and internal Basic is switched off) the final JMP will now pass control to your machine code program instead of to the blackboard routine. The OS will repeat steps two and three whenever System Reset is pressed, which means that you could write an entirely new reset routine and the user would never even know about it. We'll show you how to take advantage of this later on.

Now that we know what an autoboot file looks like and how it works, we still have to get it on to tape somehow. This isn't as simple as it sounds, because autoboot files must be saved in binary form, with short inter-record gaps.

No instruction in the repertoire of Basic or the Assembler/Editor cartridge will produce the correct format automatically, so we need a special routine to do it for us.

Program II is the one to use if you're working in assembly language. The code up to line 490 is the new save routine. It calls CIO directly to write all the data from HEADER to FINISH directly on to tape. It is important to keep this code separate from the data you want written to tape, so we've put it out of the way in page 6.

The rest of Program II is a duplicate

<pre>05 ;PROGRAM 2 - PROGRAM 1 WITH A 10 ;Creates an autoboot cassette</pre>			
20 ; 30 color4=\$2c8		0400 JSR \$E456	Call CIO
40 EOL=\$9B		0410 ;	0000 010
50 PACTL=\$D302		0420 LDX #\$10	Close channel 1
50 LOADADR=\$700		0430 LDA #\$0C	crose channer i
0 MEMLO=\$2E7	-	0440 STA \$352	
30 ;		0450 JSR \$E456	Call CIO
90 ;Start by putting the SAVER ro	utine into page 6.	0460 BRK	Carr C10
3100 ;		0470 ;	· · · · · · · · · · · · · · · · · · ·
0110 *=\$600		0480 CFILE	
0120 ;		0490 .BYTE "C:",EOL	
130 SAVER		0500 ;	
0140 LDX #\$10	Open channel 1 for output		Autoboot file starts here.
0150 LDA #\$03		0520 ;	toroboot frite starts here.
0160 STA \$352		0530 *=LOADADR	
0170 LDA #\$08		0540 ;	
0180 STA \$35A		0550 HEADER	
190 LDA #\$80	Short IRG mode	0560 .BYTE 0	Not used
0200 STA \$35B		0570 .BYTE FINISH-LOADADR+127/	
0210 LDA #CFILE&255	Point to file name (C:)	0580 .WORD LOADADR	Address to start load
0220 STA \$354		0590 .WORD INIT	Initialisation address
0230 LDA #CFILE/256		0600 ;	
0240 STA \$355		0610 COLDST	
0250 JSR \$E456	Call CIO	0620 LDA #\$3C	Turn off cassette motor
J260 ;		0630 STA PACTL	
0270 ;Now write the entire file t	o cassette	0640 CLC	Indicate success
0280 ;		0650 RTS	
0290 LDX #\$10	Use channel 1	0660 ;	
3300 LDA #\$0B		0670 INIT	
0310 STA \$352		Ø680 LDA #148	Change screen
320 LDA #LOADADR&255	Get start address	0690 STA COLOR4	border colour
0330 STA \$354		0700 LDA #FINISH&255	Set MEMLO to protect
348 LDA #LOADADR/256		0710 STA MEMLO	<ul> <li>the autobbot file from</li> </ul>
0350 STA \$355		0720 LDA #FINISH/256	destruction by Basic
0360 LDA #FINISH-LOADADR&255	Number of bytes	0730 STA MEMLO+1	
0370 STA \$358		0740 RTS	Exit to Basic
0380 LDA #FINISH-LOADADR/256		0750 ; .	
0390 STA \$359		0760 F	

Program II

of Program I. When you have typed everything in, assemble it then enter DEBUG mode and type G 600 to run the machine code at address \$600. Set the tape to record and press the Return key and the data will be written to the tape in the correct autoboot format.

Autoboot

If you don't have an assembler, Program III will do virtually the same thing. As the DATA statements contain machine code they must be absolutely correct or your computer will probably lock up - so make sure you save a copy before you try running this program.

Type RUN to start things off, then follow the same procedure. Only the code at lines 150 and 160 will be written to the cassette file. We'll be using this program again next month, so keep a copy safely.

To load the resulting file, switch off the computer, rewind the tape and switch on again, holding down START (but not Option). Press Play when the beep sounds and hit any key. After the usual leader delay, you'll hear the autoboot file being loaded, then if all

```
5 REM PROGRAM 3 - BASIC version of Pro
                                              70 REM Load the program temporarily in
gram 2
                                              to the reserved buffer space
10 REM Writes the data at line 150 int
                                              80 X=0:RESTORE 150
o an autoboot cassette file.
                                              90 READ D:IF D=-1 THEN 120
20 BFR=(PEEK(106)-24)*256:REM reserve
                                              100 POKE BFR+X,D:X=X+1:GOTO 90
a safe area at the top of RAM as a tem
                                              110 REM Now read the data from the tem
porary buffer
                                              porary buffer into an Autoboot cassett
30 FOR X=0 TO 46:READ D:POKE 1536+X,D:
                                              e file
                                              120 OPEN #1,8,128,"C:"
NEXT X:REM Load the new SAVE routine i
                                              130 X=USR(1536,BFR,PEEK(BFR+1)*128)
nto page 6
40 DATA 104,104,133,204,104,133,203,10
                                              140 END
                                              150 DATA 0,1,0,7,13,7,169,60,141,2,211
4,133,206,104,133,205,162,16,169,11,15
7,66,3
                                              ,24,9
50 DATA 165,203,157,68,3,165,204,157,6
9,3,165,205,157,72,3,165,206,157,73,3
60 DATA 32,86,228,96,67,58,155
                                              160 D
                                              -1
```

Program III

is well the screen colour will change before READY is printed.

As an experiment, try changing the border colour back to its default value by POKE 712,0. Now press System Reset, and you'll see the new colour is restored as the OS performs its JSR through CASINI.

 Next month we'll be explaining how to make your own Basic programs into autoboot cassette files.

	16	et	3	
	,141,31,2,		9,29	,2,

ignt!

,96,

LINE	CHSUM	LINE	CHSUM	LINE	CHSUM
5	9637	10	16793	20	21121
30	18348	40	12019	50	10982
60	4362	70	17536	80	2898
90	4317	100	5005	110	21671
120	3015	130	5780	140	836
150	9872	160	5551		

### RICK HANSON FOR THE ATARI XL/XE WITH DISC DRIVE. 5 BRILLIANT. £14.95 ADVENTUROUS PEOPLE LOVE ROBICO

3 Fairland Close, Llantrisant, Mid Glamorgan. CF7 8QH Tel (0443) 227354 Devon: C&F Associates 02373 619 North Humberside: Fees Distribution 0724 857652 West Yorkshire: R&R Distribution 0977 795544 Kent: S.D.L. 01-309 0300 Midlands: Software Express 021 328 3585

### Software

### Crafty plotter

Program: Super 3D Plotter II Price: £29.95 (disc only) Supplier: Demon Software, 91 Fleetwood Avenue, Westcliff, Essex SS0 9RE. Tel: 0702 333007

EVER since I bought my first computer I've always regarded the prospect of 3D imaging on-screen – with the opportunity to rotate the image in any directon and dump it down to printer – as being well beyond my programming capabilities.

Well, with Super 3D Plotter II, I can not only do just that but much more at a fraction of the time and cost it would have taken me.

Disc based, the program auto-boots without Basic. It can display complex drawings in low, medium and high resolutions. Menu driven, the first options enable you to Load or Create.

Luckily the program has plenty of images stored on disc. Until you get used to the complex array of instructions for creating your image, the best way to changed to either low or high resolution at the touch of a button.


The main feature of Super 3D Plotter II is its ability to rotate in any direction. Using a combination of keystrokes, left to right movement can be combined with up and down direction to achieve a really impressive display of bit-mapped graphics.

Each time the image moves all the lines that make up the display change position so as to give the impression of basic animation.

The speed at which your display rotates can be altered and at any time you can freeze the image to take a closer look at the display or dump the screen to printer.

Any image can be viewed in a range of perspectives by using the freeze button selectively, thus allowing the image to continue moving in one direction – say left to right while the up/down movement is frozen.

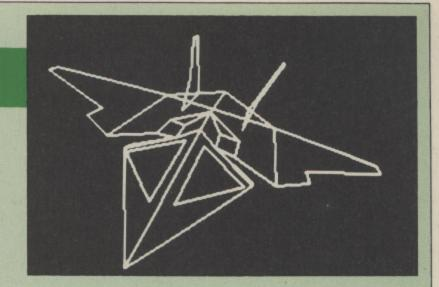
If you want to get closer to



see what Super 3D Plotter II can do is to load an existing image. Having made your choice another three options are engaged: Display, Edit and Save current image.

Images are loaded into memory in medium resolution mode and can be the image, just hit the magnify button until you achieve the desired result. Your image can also be enlarged/ reduced and kept in true perspective at the same time.

You can produce hard copies at any time providing you set up the printer con-



trol before loading up the main program.

Super 3D Plotter II is automatically configured for Epson and compatibles only, although by adapting the printer configuration file it should work for the 1029 Dot Matrix printer. More comprehensive dumps can be obtained by displaying the image in hi-res mode.

Other useful facilities are screen save, which will save the entire screen in a 62sector MicroPainter format called Picture.

And if you really want to get creative, you can overlay a screen.

Just think of it – your favourite picture as a background with your 3D image displayed as the foreground.

Further designs can be achieved by image trailing: Instead of lines being erased and redrawn when your image is moving, you can alter the functions to leave old lines on the screen and still have the computer draw new ones.

Creating images is somewhat harder than controlling a screen display, but a tutorial is written into the manual which eases you into the intricacies of creating your own masterpieces.

There are two methods of data input: The Interactive Graphic Editor lets you use the joystick to define and position coordinates, draw connecting lines and link the whole image into a 3D drawing.

The safest way to plot your designs is to use the old-fashioned system of pencil and graph paper, then either type in the coordinates or move the joystick around the screen until you reach the desired position.

The other method of data input is the Image Data Editor – all the commands are entered from the keyboard. In some respects this method can be easier to use once you understand the philosophy of 3D design.

Whichever method you use there are plenty of commands available to edit and retry positions before saving the image to disc.

Using the joystick input routine I entered the coordinates for the cube image tutorial and within 10 minutes had the design rotating around the screen.

I was surprised at the ease of constructing an image, although the more complex the design, the greater the need to use graph paper and pencil.

The manual is 56 A5 pages printed on yellow paper – an extremely important part of the package. You also get an A5 Help card which outlines the function of each key. All this is packaged in a sturdy plastic box.

In conclusion, I was surprised that such complex images could be so easily produced. The author has obviously put an immense amount of time and effort into this and should be congratulated.

Whether you're a budding graphic artist or just a plain doodler this program wouldn't go amiss in anybody's collection.

Alan Goldsbro
Presentation 6
Graphics 10
Ease of use 8
Value for money 9
Overall 8

### **Fuzzy** problems

Program: Crumble's Crisis Price: £7.95 (cassette) £9.95 (disc) Supplier: Red Rat, 11-15 Fennel Street, Manchester M4 3DU. Tel: 061-835 1055

THE Director of the Intergalactic Zoo is rather less than pleased with you, Crumble. It seems that you were in charge of closing the zoo last night – and you didn't set the time locks on the Fuzzies' cages properly.

During the night they all escaped into the depths of the Multiverse and you are going to have to track down and recapture them.

To help you get around you'll have a jet-pack – just press the joystick button to fly. That's all you'll need, oh, and a steady hand and a modicum of coordination – these Fuzzies can get into some pretty awkward corners.

Altogether 30 Fuzzies

have escaped and you should find six in each of the five levels of the Multiverse. Just go up to them and pop them into your cage, they shouldn't struggle.

You'll be able to see through the bars of the cage how many of the perishers you've caught, so even you won't lose count.

You can always tell a Fuzzy by its inane grin and chortling shoulders, rather like a cross between Dick Dastardly's Muttley and Edward Heath. They aren't actually vicious, but they are rather devious and cunning, so watch your step.

No shirking now Crumble. Time Lightning starts sparking all over the place if you loiter for too long, so don't get waylaid by some of the rather pretty locations.

If you find you're getting tired, just look for the Energy Packs. One rather important tip, don't touch the walls or ceilings. They're



composed of anti-matter and it's pretty bad news if you come into contact with that stuff.

Oh, before you go, you know I said the Fuzzies were basically harmless? Well, there are some rather more unfriendly creatures around, ghosts, goblins, evil weevals and such like. Keep your eyes peeled and don't try catching any for the Director will you?

Right, that's about the lot. It should be enough to keep you busy for a good while, so I don't want to see you again until all 30 Fuzzies are back under lock and key. Stop complaining Crumble, all that running about through the levels of the Multiverse seems pretty good fun to me – if you don't pop your clogs along the way that is.

More fun than I'm going to have anyway – I've been lumbered with mucking out the Megapotamus' cage while you're away!

**Niels Reynolds** 

Sound	7
Graphics	
Playability	
Value for money	
Overall	8

### **Platform for two**

Program: Robot Knight Price: £7.95 (cassette), £9.95 (disc) Supplier: Red Rat, 11-15 Fennel Street, Manchester M4 3DU. Tel: 061-835 1055

AS an introduction to Robot Knight you are given a history lesson to explain the task ahead – quite good reading it makes too.

The villain of the piece is Otto. Living in a serene and easy-living Futureworld, he constructed his evil plans for world domination. His plot, however, was uncovered and he was thrown in prison. But it wasn't long before he hatched an escape plan.


Feeling bitter and twisted that his penchant for famine, disease and poverty wasn't appreciated in Futureworld, he resolved to go back to a time where these qualities were a daily fact of life.

This was not Maggie's Britain in the late 20th century, but Europe in the 13th.

Finding an isolated chateau, he built a laboratory in which to perfect the ultimate being, to unleash it on an unsuspecting Futureworld.

So far he's met with only limited success and zombielike rejects roam the lower reaches of the chateau, deterring all but the most hardy of double glazing salesmen. It is your task to find Otto and destroy him before he perfects the final monster.

You materialise in the chateau and must battle through various dungeons and chambers, past the skeletal zombies and their



fireballs, collecting energy packs on the way.

The ultimate goal is Otto's laboratory, where the monster is about to awake.

Essentially a platform game, Robot Knight has a feature which makes the game much more interesting. When starting you have a choice of two knights?

Either knight can be used in a one-player game. In a two-player game both are used simultaneously and you can choose to act as allies or enemies.

It is the rather fun twoplayer option that lifts Robot Knight out from being just another platform game. If you play your computer games with a friend this would be a good buy. If not, I'm sure it's still sufficiently tricky to appeal to some.

**Niels Reynolds** 

	Sound
8	Graphics7
	Playability 8
	Value for money 8
	Overall 8

### Real high flyer

Program: Tomahawk Price: £6.95 (cassette), £14.95 (disc), minimum 64k Supplier: Digital Integration, Watchmoor Trade Centre, Watchmoor Road, Camberley, Surrey GU15 3AJ. Tel: 0276 684959

FLIGHT simulators for home computers just can't compare with the real thing, but they can give you some of the flavour, and Tomahawk excels at that.

In fact I am constantly amazed at just how much can be crammed into a 64k, 8 bit computer – regardless of make.

On the Atari, Tomahawk scores very highly. I have read how Tomahawk is jerky and unresponsive on other micros, but I found no such problems with this version.

Tomahawk's presentation immediately reminded me of Digital Integration's other flight simulator, Fighter Pilot. However, while that is strictly an air-to-air fixedwing simulation for the F15 Eagle, Tomahawk is a simulation of the Mcdonnell Douglas (Hughes) AH-64A Apache Advanced Attack Helicopter.

As such, it includes both air-to-air and ground attack combat simulations.

Although there is no music, sound effects add to the feeling of realism without being too harsh. They include the launching of missiles and gunfire, explosions, engine and rotor whoosh.

The rotor sounds really stand out when the chopper is at rest, after turning off the engines.

You control the machine using a combination of joystick and keyboard input – an optional second joystick doubling as the rudder and collective lever.

Flying, it seems, is relatively straightforward. Pushing forward on the stick both increases speed and reduces the altitude depending on how much angle of attack you have set on the rotors, via the collective lever.

You pull back the stick to gain height and reduce speed, and the automatic stablilisers return you to level flight.

Landing is achieved by reducing lift and pulling back on the stick. You can land with up to 50 knots of forward speed and at -12ft/ sec - coming in for a sliding landing on one of the helipads is demanding, but very rewarding.

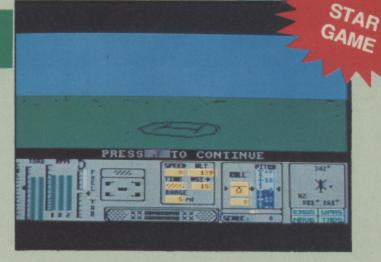
You can land anywhere, but you will only be refuelled, rearmed and repaired on a friendly helipad.

You are equipped with eight hellfire missiles, 38 2.75in missiles and a 30mm chain gun with 1,200 rounds.

Weapons are aimed and controlled via TADS, the Target-Acquisition and Designation System. The chain gun can knock out an enemy helicopter, but won't even dent a tank.

There are three combat missions, one for training, in which the enemy forces don't return fire.

Mission two involves clearing just four sectors of allied territory of hostile forces. While in mission




three you must clear the entire map of enemy forces, and in the fourth you help allied troops push back the enemy front line.

You are also provided with a map, similar to the one used in Fighter Pilot but used to a much better advantage. It is divided into squares which change colour according to their allegiance.

Beacons and helipads are also shown, and facilities exist to help you find these without the map if necessary.

The cockpit display is fairly comprehensive, with a monitor to display targets identified by the TADS computer, which are also colour coded to help you distinguish between allied and enemy forces.

The normal digital instruments are all there, including attitude, altitude, and rate of climb indicators. There are also meters for power consumption, rotor



angle and remaining fuel. These all take up the lower part of the screen; the

Software

map and cockpit window use the top portion. Colour is generally used to fairly good advantage, although rather lacking in some departments. All the ground is green for instance, and I think a little

shading would not have

gone amiss. However, Digital has crammed a lot of features into the simulation. Having flown the RAF's Jaguar simulator which uses three hangars full of relief map and a very expensive hanging camera technique to achieve exceptionally realistic visuals, I can understand the limitations imposed by a 64k home micro.

My only negative comment is that ground features – mountains, buildings and targets – are all line drawings. These are fast to replot, but don't give a very good illusion of height – keep one eye on the altimeter at all times.

Overall, this is one of the best programs I've seen in a long time – it's well worth checking out.

Enough basic flying instructions are included to get you off the ground, and particular attention is paid to the use of the collective lever.

Tomahawk is thoroughly recommended for would-be helicopter pilots.

**Rob Anthony** 

Sound	6
Graphics	8
Playability	9
Value for money	9
Overall	9

### Thoughtful warfare

Program: Vietnam Price: £14.99 (disc) Supplier: US Gold, Units 2/3 Holford Way, Birmingham B6 7AX. Tel: 021-356 3388

WAR gamers will welcome this latest simulation from those acknowledged experts in the genre, Strategic Simulations. Although it has been available in the USA for about two years, it has only just reached these shores courtesy of US Gold.

The program allows you to re-enact some of the most bitter warfare of modern times. You control the combined US and South Korean forces against the Viet Cong and the North Vietnamese army.

The single display is a message area below a detailed map of the particular terrain where the action takes place. The map can be scrolled in any of the four cardinal directions and is used to move your forces and direct operations.

The documentation refers to the game as Nam (the original US title) and clearly describes the rules for playing. There are six historical scenarios to choose from, each of which can also be played as a non-historical (randomised troop deployment) episode.

Each scenario can take from 15 to 30 turns to play and each turn is divided into 10 consecutive phases. Most of the play involves moving a large square cursor around the map.

In the observation phase, the cursor can be moved on to friendly units to reveal their characteristics (firepower, range, assault factor, movement potential, armoury and strength). You can also dig in units in this phase.

Next, artillery and airstrike impact areas are targeted, following which the enemy fires at all your units that are in range and



then moves its forces.

After this, your troops can move and fire at the enemy. A second exchange of fire then takes place, followed by the artillery fall phase in which the earlier plotted targets are struck.

The final phase shows the comparative state of both sides, with points being gained for the number of units eliminated. A victory indication is also given – questionable, minor, major or decisive. At the end of each complete turn, an opportunity is given to save the game.

The graphics are clear and

adequate and sound effects are used to good effect. The simulation is easy to get into and the documentation is both lucid and detailed.

Vietnam is a program that should appeal to the dedicated wargamer and any one who like games that require a liberal dose of strategic planning and thinking.

**Bob Chappell** 

Cound
Sound
Graphics7
Playability 8
Value for money 8
Overall

### Ze fly be on ye turnip

Program: The Archers Price: £9.99 Supplier: Mosiac, 187 Upper Street, London N1 1RQ Tel: 01-226 0828

Rumpty-tumpty-tumptytum, Rumpty-tumpty-tum-tee, Rumpty-tumptytumpty,tum, Rumpty-tiddly-tum.

Oo, arr, me old pals, me old beauties. Now just you put down them there mangelworzels and harken to old Walter Gabriel 'ere. Mine's a pint of Shires while you're up.

Our scriptwriters and them there clever-sticks down at Level 9 have gone and taken the story of us everyday country folk, the Archers, and stuck it on one of them new-fangled computery machines.

Seems the idea is that you be a trainee scriptwriter and have to plot decisions about four of us loveable folk here at Ambridge: Jack Wooley, Elizabeth Archer, Eddie Grundy and Nelson Gabriel.

Course, if you be going and making decisions that make us folk look as boring as a wet weekend, then them ratings are going to fall.

Spice it up a bit though (watch out, Mrs Perkins!) and them Controller fellas up at the BBC might have something to say, I shouldn't wonder.

What you get on your TV is a picture and a load of writing, telling you what be going on. Every so often, you must choose from a list of three options as to what to do next.

You don't have to do any

writing yourself – just keep pressing any of those three numbers whenever you be told. Now even old Walter could do that.

Unless it's the Shires playing tricks (and I'll have another while you're about it Jack), seems like I remember this sorta thing from way back in another Mosaic game about a dairy and a mole called Adrian.

Now, me old turntops, don't go thinking that the game is the same every time you play it 'cos it b'aint be so. Like Sid Perks' Shires (don't mind if I do, Jack), it's a little different every time you try it.

The game is as nigh on as big as a haystack and so has to be forked in in several parts. The pictures are pretty but don't knows as how I go much on 'em. Still, you can always turn 'em off. Well, me old cabbages, if you be a fan of us old codgers down here in Ambridge, then sure as compost is compost, you going to love this here game.

As for me, I be the only one of the Ambridge clan I can stand for more than 10 minutes at a time and so would as soon jump in a threshing machine as listen to their doings, whether it be on the crystal set or on a computer machine.

Each to his own tastes, is what I say – and speaking of tastes, my glass is empty, Jack, me old beauty.

Brillig

A REAL PROPERTY AND A REAL	
Soundn/	a
Graphics	
Playability	9
Value for money	7
Overall	7

### Contest





IF you had asked any dedicated game-a-holic last year what the arcade smash hit of 1986 was, you would more than likely have been given the answer: Gauntlet.

As far removed as imaginable from the straightforward zap-attack space games which seem to dominate the arcades, this unlikely success was a multi-player graphic strategy affair based on the dungeons and dragons theme.

At long last, this amazing game has been converted for home computers, and the Atari 8 bit version was in the final stages of development when I went along to U.S. Gold's Birmingham headquarters to meet the programming team who have had number one chart hits with every new version they've completed.

First of all I wanted to see what all the fuss had been about, so Kevin

### ANDRÉ WILLEY meets the US Gold programming team

Bulmer, graphic designer of the team, took me down to the warehouse to see the original Atari arcade machine in action.

I'd often seen crowds of people huddled over these strangely designed machines, but I'd never quite had the nerve to try and play one on my own – it all looked so complex.

However, I quickly found myself getting the hang of it and an hour later I was blessing the fact that the coinbox was deactivated.

Gauntlet has four main characters – the heroes – for you to choose from, each with their own special powers and abilities.

There's Thor the Warrior, very strong, but with no magic powers to speak of, and Thyra the Valkyrie, not so good in combat but with some ability in magic.

If you want real spell-casting power you should select Merlin the Wizard, but don't get him into hand-to-hand combat with one of the nasties. The same applies to Questor the Elf, but what he loses in magic he gains in weaponry.

The characters must find their way



The main title screen as seen on an 130XE

around a series of complex dungeons, in which live hoards of deadly ghosts, demons, grunts and other adversaries. They may be shot at, fought hand-to-hand or killed with magic spells which you collect as you travel.

Also in the dungeons are keys to get through locked doors, food and drink to increase your health rating, treasure to boost your score and ghost generators which regularly create more nasties if you don't blow them up in time.

There many other things to collect or destroy, but I'll leave you to find out about them for yourselves . . .

Often you will need more than one player to complete a level successfully, with perhaps Merlin casting a spell to clear the way for the others to get through a door. He is the only one who can make full use of the magic potions you see, but he is very vulnerable to attack.

Any player may start at any time by dropping a few coins into the slot – there isn't any obvious start and finish to the game. The early stages are certainly easier, but as your skill develops you will find yourself moving into higher and higher levels.

Technically the game is fantastic, with stereo sound and speech and some amazing graphic action controlled by a 68000 processor with 4Mb of ram.

It has two main graphics chips at its disposal – with one, known by the unlikely name of Slapstick, responsible for generating the 24 by 24 pixel sprites in up to 16 colours from a palette of 4096.

The sound effects are generated by a chip with which most of you will be familiar since it is sitting inside your faithful 8 bit Atari.

Gauntlet actually uses a standard Pokey chip to generate its amazing sound, with a separate 6502 keeping track of what it and the dedicated speech chip are up to. The whole thing is then separated out into stereo – but don't ask me how they manage it.

The Atari connection goes still further, because the whole Gauntlet concept was based on an old 8 bit

### Interview

Atari APX title called Dandy Dungeons, written by John Palevitch, the man responsible for Deep Blue C, among other things.

Having seen the arcade machine in all its glory we went back to meet the rest of the team. I've already mentioned Kevin Bulmer, the artist of the group, who designed the title graphics, characters, monsters and so on.

Tony Porter developed many of the utility programs used for all versions of the game, and also wrote the Spectrum, Amstrad and MSX versions.

Bill Allen was responsible for the sound and music on all the conversions, and he developed special routines to allow programming to be carried out on a central TDI Pinacle multi-user system and then downloaded to each machine in turn.

The final member of the team is Bob Armour, who was in charge of the Commodore and Atari 8 bit versions.

Bob was also responsible for developing a special machine code monitor program for the Atari to allow the Pinacle to transfer its data via the second joystick port – considerably faster than a disc drive could. An entire 22k block of program data could be transferred in about 10 seconds.

Logically enough then, it was Bob who took me through some of the differences between the arcade and home versions of Gauntlet.

The first obvious and necessary alteration is the fact that only two characters can function at a time, as opposed to the original arcade machine's four controller system.

The only home computer capable of working with four joysticks is the Atari 400/800, but it wasn't considered viable to make a special four player version considering the limited number of these still in circulation – not to mention the lack of any more processor time and memory – Gauntlet needs a minimum of 64k to run.

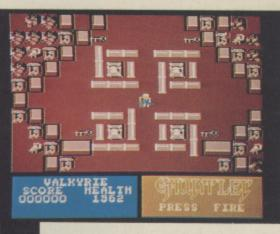
You can, in fact, play a completely solo game, but there's almost no way to get through some of the higher levels without a friend's help.

You can choose your characters at the start of the game, or the second player can start at any other time and the computer will randomly select a persona.

The Atari version loses out somewhat in terms of colour range, and it really shows the lack of a 16 colour high resolution screen on the 8 bit machine.

The team opted for maximum detail rather than colour – the result is a four colour playfield. That said, there is so much going on that you don't really Thyra the Valkyrie searches the vast dungeons for treasure, using keys to open up new sections





'E' marks the exit to the deeper dungeons. Notice, too, the cider bottle which adds 100 points to your health rating.

have time to think about graphics or colour – you can be attacked by up to 192 ghosts at once.

Much of the development work for all the home versions was completed on an 8 bit Atari, including the character sets, sprites and title screens.

These were then transferred to the Pinacle development system for later downloading into the other machines. On the other hand, the game graphics, maps and sound effects were developed on an Amstrad and transferred in the opposite direction.

The arcade game had some 128 dungeons to explore, but you have 512 to work your way through, loaded at random after the first seven standard screens.

This means that no two games are ever likely to be the same, and even if you do somehow manage to get through them all, U.S. Gold will soon be releasing a disc and tape containing another 512 rooms . .


Some of these convoluted challenges have been designed by the main programming team, but others have been sent in by players of some of the other home computer versions following the guidelines given with the package.

This kind of interaction with the players is typical of the game, and something which the programmers have encouraged whenever possible.

Gauntlet is almost certainly set to be the best selling 8-bit game of the year, and from what I've seen no gamer's collection will be complete without it.

It combines a frantic arcade shootem-up with the strategic importance of obtaining and using the various keys, potions and spells you'll find as you explore. Once you start playing, you won't be able to put it down.

Right then Merlin, where's that amulet got to ...



The Atari programming team. Kev Bulmer and Bill Allen at the back, and Bob Armour in front

WE looked last month into the details of the CIO command system, and armed with that information the question I left you with should have been a doddle.

If you remember, I asked you why it wasn't feasible to use the XIO command to perform the Binary Put and Binary Get operations from Basic.

There are actually two reasons, both related to the parameters which XIO passes to the operating system. The command number is obviously no problem, but in addition XIO passes three other pieces of information to CIO – the values of ICAX1 and ICAX2 (the first two auxiliary bytes) and the address of a string containing the filespec information.

Unfortunately the Binary Put and Get commands need to be supplied with a buffer address, not a filespec address – though at a push that could be overcome by using a long string.

However, XIO has no facility at all to send the length bytes ICBLL/H, without which the binary transfer operations can't function. In fact, XIO actually corrupts any existing values, which means you can't POKE them in beforehand.

Now that we've covered the operation of CIO from the end-user's point of view let's take a look at how the operating system handles the command block we've provided. Perhaps the easiest way to do this would be to follow the OS through the CIOV vector at \$E456 and see what happens next.

Firstly, all the operating system has to work with is the value in the X register, which tells it which ICOB to use. We've re-printed the table of IOCB addresses as Figure I, and let's assume in the example that we are using IOCB one, at address \$350.

The X register will therefore contain the value \$10 (16 in decimal), which is

	and the second	the state of the
IOCB Zero	\$340	(832)
IOCB One	\$350	(848)
IOCB Two	\$360	(864)
IOCB Three	\$370	(880)
IOCB Four	\$380	(896)
IOCB Five	\$390	(912)
IOCB Six	\$3A0	(928)
IOCB Seven	\$3B0	(944)

Figure I: IOCB Start Addresses

# Delving into data transfer

Part 4 of André Willey's series on the Atari's input/ output facilities

the offset from the start of the IOCB tables – 16 on from \$340 being \$350.

Using the X register as an offset, the OS now copies all of the relevant information into a special work area in page zero. Known as the Zero page Input/Output Control Block, or ZIOCB, it sits at \$20 (32 decimal), and needs to contain the same information as IOCB one did. ICCOM becomes ICCOMZ, ICAX1 becomes ICAX1Z, and so on.

The next thing the OS must decide is just what type of device you want to access – cassette, disc, printer, screen or whatever. It finds this information by checking the buffer address, which in turn points to your filespec string containing the device identifier (C:, D:, P:, S: and so forth).

Once it has this device specifier (for argument's sake, let's say it was P:) it must decide which piece of code is appropriate to handle the data, and where in memory it may be found.

You may remember Figure II from the first part of this series, in which we described the various types of device that the OS could access, and it is to this Handler Address Table that the OS goes next.

In fact, it starts looking for the name P: at the end of HATABS rather than the beginning. This rather useful fact means that adding a new handler to take over from an existing one is very easy – you simply tack it on to the end of the list and the OS search will find and use your new entry before it reaches its own original version.

Once the device name has been found the OS knows that the next two bytes will contain an address for the

and a hold put the	Suprains	Wash Store	
HATABS + 0	Р	\$E430	(58416)
HATABS + 3	С	\$E440	(58432)
HATABS + 6	E	\$E400	(58368)
HATABS + 9	S	\$E410	(58384)
HATABS + 12	К	\$E420	(58400)
HATABS + 15	D	\$07CB	(1995)
HATABS + 18	R	\$226D	(8813)
HATABS + 21	-	\$0000	
HATABS + 24	-	\$0000	
HATABS + 27	-	\$0000	
HATABS + 30	-	\$0000	
HATABS + 33	-	\$0000	
NB: Assumes Dos Unused entries ar			? handler present.

Figure II: The Handler Address Table at \$31A (794) handlers associated with it, as shown, in Figure II. In the case of our P: example this would be \$E430 (58416) – high inside the machine's rom.

So have we at last found the address of the machine code which will transfer our data to the printer? Well, not quite. What we actually find when we look at \$E430 is yet another table.

This one, the Handler Vector Table, contains six two-byte addresses of the machine code routines to be used for each possible command we might have required. These are similar to the commands we talked about last time, and consist of Open, Close, Get Byte(s) Put Byte(s), Get Status and Special.

The addresses given in the table are in fact one byte lower than the actual beginning of the machine code routines, so if you want to call any of them for yourself don't forget to add one to the location given.

The reason for this is rather complex and involves the 6502 JSR and RTS operations, so unless you want to delve further, it's probably best to take it at face value.

There are five of these vector tables in all – one each for the editor, screen, keyboard, printer and cassette – and each is 16 bytes long. The first is located at \$E400 (58368), and then every sixteen bytes thereafter. The first 12 bytes in each table contain the six vectors mentioned, leaving us with four bytes per table so far unused.

The first three of these contain a machine code jump instruction to the initialisation code for the device, and the last byte is unused.

The first five commands (Open, Close, Get, Put and Status) are obvious, but the Special vector needs some clarification. This points to the machine code which handles all of the hardware-specific functions of a given device not covered by the normal I/O commands – basically all those operations with an ICCOM number greater than 13.

These include the disc commands (such as Rename, Erase, Protect, Unprotect and so on), the RS232 commands, the screen drawing commands and any others which apply to a specific device only.

In some cases – such as our printer example – no extra functions are available, so this command will do nothing but return an error 146 via the Y register – Function not Implemented.

Don't forget that when Atari modified the operating system for the XL/XE range it moved a lot of the machine code around in memory.

	Device	Open	Close	Get	Put	Status	Special	JMP to
\$E400	E:	F3FB	F633	F63D	F6A3	F633	F63C	F3E4
\$E410	S:	F3F5	F633	F592	F5B6	F633	FCFB	F3E4
\$E420	К:	F633	F633	F6E1	F63C	F633	F63C	F3E4
\$E430	Ρ:	EE9E	EEDB	EE9D	EEA6	EE80	EE9D	EE78
\$E440	C:	EF4B	F02A	EFD5	FOOF	F027	EF4A	EF41

Figure III: The rom based Handler Vector Tables (old 400/800 OS)

Thus, while the rom-based Handler Tables will always be found at the same locations in any Atari, the contents of those tables will be completely different for an XL or XE when compared to those of a 400 or 800.

Figures III and IV show the values in both cases, but should Atari do another major re-write of the OS for a future machine, they could all change again.

You will notice that neither Figure III nor IV contain any vectors for the disc or RS232 handlers. These are both special cases which load themselves into memory from the unit in question.

On disc this handler is the Dos system which you place on your boot disc. It obviously has no rom based vector table, and so must contain its own.

When Dos loads it places an entry in the Handler Address Table (HATABS) which points to a similar block of vectors within its own code in ram. Since there is no rule that a vector table must be in rom, we'll be using this same technique next time to add our own device driver.

Now the OS has at last found the actual address of the routine it requires. It does a JSR to the relevant piece of code and the handler itself takes over, looking up the information it needs from the zero-page IOCB.

We won't be going any deeper into the I/O system at this point because here the Serial Input Output system (SIO) takes over in order to pass our data to the peripheral in question.

I/O Channels

Once the data transfer is complete the handler updates the information in the ZIOCB, such as modifying the length count to the actual number of bytes transferred and updating the status variable.

All it then needs to do is place the error code back in the Y register and return control to CIO.

CIO now does a little housekeeping of its own. It places the original value back in the X register and moves the modified contents of the ZIOCB back into the calling IOCB – in our example that would be IOCB one.


Finally, before returning to the calling program, it checks the Y register, and if its value is anything other than 1 (1 being the code for no error) it sets the minus flag in the 6502 to indicate that the user should look into the error condition.

So now you know what the operating system gets up to when you do a simple JSR CIOV. The whole operation takes time, of course, but is very flexible indeed.

You can see this time delay for yourself by sending 1000 bytes of data to a disc or tape using multiple PUT commands, and then by using the Binary Put program from last month. • Have a think about the difference in execution times and see if you can explain it – I'll let you know the answer next month, when we'll begin to put together our own device driver program.

	the second s			and the second se				
	Device	Open	Close	Get	Put	Status	Special	JMP to
\$E40	0 E:	EF93	F22D	F249	F2AF	F21D	F22C	EF6E
\$E41	0 S:	EF8D	F22D	F17F	F1A3	F21D	F9AE	EF6E
\$E42	0 K:	F21D	F21D	F2FC	F22C	F21D	F22C	EF6E
\$E43	0 P:	FEC1	FF06	FEC0	FECA	FEA2	FECO	FE99
\$E44	0 C:	FCE5	FDCE	FD79	FDB3	FDCB	FCE4	FCDB

Figure IV: The rom based Handler Vector Tables (Current XL/XE OS)



The new 520 STFM from ATARI has been an instant hit since its ST and STM machines and the result is a practical and superbly engineered computer that will easily find its place in your home as well as in your business.

#### MEMORY:

The basic 520 STFM has 192K bytes of ROM, an optional 128K bytes of plug-in ROM cartridges and 512K of RAM. The MEGAPAC 520 STFM has bigger memory — a full ONE MEGABYTE of RAM, like the 1040 STF.

#### DISC DRIVES:

The basic 520 STFM has a built-in single-sided disc drive. The MEGAPAC 520-STFM comes with two drives, one internal and one external. The latter is double-sided, offering twice the capacity (720K) of the built-in drive (360K). Your disc bill can be cut by almost half when compared with that of basic 520 STFM users.

#### **PROCESSOR:**

The Central Processor unit (CPU) is a Motorola 16/32 bit 68000 chip, running at a clock speed of 8 MHz. It is further enhanced by Atari's own custom ICs providing a Direct Memory Access (DMA) channel for fast data transfer with other peripherals such as the ATARI SH204 Winchester drive or the Atari Laser printer (available soon) and a real time clock.

#### **DISPLAY:**

The 520 STFM can display 40 or 80 column text on any domestic TV or colour monitor such as the Philips CM8533 or the dedicated ATARI SM125 high resolution monochrome monitor. Graphic is 600 × 400 pixels on the SM125, 600 × 200 pixels in 4 colours or 320 × 200 pixels in 16 colours on a colour monitor or TV. The colour palette contains 512 possible colours. Some ATARI software indeed uses the exceptional display hardware to produce stunning graphics with up to 256 colours at once.

#### **MIDI INTERFACE:**

The 520 STFM has 3 programmable sound voices and a Musical Instrument Digital Interface (MIDI) to allow direct connection to a wide range of musical organs and synthesizers such as the Casio CZ230S

#### **MOUSE:**

hardware

The 520 STFM has its own dedicated mouse as part of its standard

#### **PERIPHERAL CONNECTORS:**

The 520 STFM can be easily expanded by plugging in 'add-ons' through its ports. They will accept printer (Centronics port), Modem (RS232 port), musical instruments (Midi port), sensors (joystick port) and fast intelligent devices such as network, Winchesters, laser printer etc (SCSI port).

#### **BUILT-IN SOFTWARE IN ROM:**

The 520 STFM has 192K bytes of permanent software in ROM. This comprises GEMDOS, the disc operating software which is now becoming the dominating standard for 16 bit computers, and GEM, the Graphic Environment which uses pictures and drawing instead of cryptic messages to communicate with the user and the electronic Mouse in place of the keyboard to enter the user's commands.

#### **SOFTWARE ON 5 DISCS:**

The MEGAPAC 520 STFM comes with 5 discs, containing an impressive collection of software by any standard: Disc number 1: contains the BASIC language. Disc number 2: contains LOGO, + DOODLE + MEGAROIDS, and STWRITER a WORDPROCESSOR program. Disc number 3: contains Neochrome, a painting program and demo pictures. Disc number 4: contains CPM utilities. Disc number 5: contains the CP/M emulator.

### A ATARI 720K **DOUBLE SIDED** SECOND DRIVE

A ATA



## £539.9 also ava

### **FULL ONE YEAR GUARANTEE**

### :

#### **ATARI COMPUTERS:**

1 520 STM computer keyboard, external PSU, 512K RAM,	
	265.00
2 520 STFM computer keyboard, internal PSU, internal sin	ale
	371.00
	£464.00
4 520 STFM+ computer keyboard as above but with	
	\$439.00
5 520 STFM+ with monochrome (SM125) monitor £	533.00
	\$539.00
7 MEGAPAC 520 STFM with monochrome monitor	633.00
8 1040 STF computer keyboard, internal PSU, internal	
	£556.00
	£649.00
10 MEGAPAC 1040STF (twin double sided drives)	£655.00
11 MEGAPAC 1040 STF with monochrome monitor	

#### MONITORS:

1 SM125-12" high resolution (600 × 400) B/W	
monochrome	£135.00
2 SC 1224-12" medium resolution (600 × 200) colour	
monitor	£372.00
monitor	£299.00
4 NEC Multisync-14" colour monitor, can replace SM12	5
and SC1224 to display hi-res monochrome and colour	£699.00

#### DISC DRIVES:

1 SF354 single sided disc drive with PSU, 360K	
2 SF314 double-sided disc drive with PSU, 720K	185.50
3 A.S.&T. 1000C double sided disc drive for STF or STFM,	00 000
uses ST's PSU	.£99.00
4 Stand-alone PSU for the above if required (eg 520 ST)	£25.00
5 Twin 1000C with PSU for 520 ST	199.00
6 A.S.&T. 1000F - 51/4", double-sided disc drive, 720K,	
alternative choice to SF314 or A.S.&T. 1000C but with	
40/80 track switch for IBM PC and compatible discs 1	124.00
7 Stand-alone PSU for the above if required	£25.00
8 SH 204 - 20 Megabyte hard disc (Winchester) £	640.00
9 SH 204 - 40 Megabyte hard disc (Winchester)	,149.00

#### **PRINTERS:**

ATARI SMM 804 printer, 80 cps	£199.00
2 STAR NL-10 compatible printer. 120 cps in draft mode	
and 30 cps in near letter quality (NLQ). All control codes	
are EPSON FX compatible	£269.00
3 STAR NX-15 compatible printer. 120 cps wide	
carriage	£385.00
4 STAR NB-15 compatible printer. 300 cps draft. Near	
Letter Quality and Letter quality printer. Top of the range.	
Special offer for limited period (you save £243.00)	£699.00
5 JUKI 5510 printer. 180 cps in draft, 407 cps in near	
letter quality	£329.00
6. MP165 compatible printer. 165 cps in draft mode.	
40 cps in near letter quality. Exceptional value	£219.00
7 JUKI 6100 daisy wheel printer. 20 cps	
8 Black ribbon for all dot matrix printers from	£5.00
9 Different faces Daisy Wheels from	£15.00
10 Fanfold paper 11" × 9.5", 60 gsm, 2000	£14.00
11 Fanfold paper 11" × 9.5", 100 gsm, 2000	

#### BOX OF 10 DISCS:

1 Sony 3.5" single sided, double density 2 Sony 3.5" double sided, double density

#### CABLES:

RGB video leads for Sony or Grundig TV with Euro connector, Philips CM8533	£15.00
Atari drive leads	
Printer leads	£15.00
Modem leads	£15.00
BABT APPROVED MODEMS	
1 WS4000	
2 WS3000	
3 Fastcom terminal software, supports also Prestel	£49.9

.£22.00 £29.00

4 BBS Version 2.0 for Bulletin Boards £49.95

#### **MIDI INSTRUMENTS:**

1	Casio CZ230S	£295.00
2	Easy Track Midi software	.£59.95





SC1224 12" MED RES COLOUR

### **TV OUTPUT**

**16 EXTRA RAM** 

**TWO MANUALS** 

ATAA

RI

3

JR

### . 99 INC. VAT CE IS RIGH

**5 DISCS** 

### **GREAT VALUE** — ONLY FROM A.S.&T.

520 STEM

A.S.&T. has been the leader in memory and disc drives for the ST computers, right from the beginning. We are also ATARI main dealers, an ATARI approved service centre and the largest ATARI agent in Essex. Count on us to provide you with proper guarantee, support and service for your ST system, on every level. A.S.&T. MEGAPAC 520STFM is quite simply very good value for money. We add all the goodies to an already superb computer before you have it. This cuts costs. If for example, more RAM is to be added later to the 520 STFM, extra steps will have to be taken such as check-in and check-out and the work will be carried out on a one-off basis. It will therefore cost more.

ATARI

more.

Buying an A.S.&T. MEGAPAC instead of a basic 520 STFM means that you will have a complete system with everything added right from the beginning. After all, why should you make do with half the memory and put up with swapping discs with just one disc drive?

#### **OUR PRICE PROMISE:**

Some of our competitors promise you a price-match. All that means is overcharging you in the first place. The A.S.&T. MEGAPAC offers such outstanding value that we do not have to promise — and all the phone calls and frustration are cut out straight away.



### SOFTWARE

VIP Professional£194.35 Text/£2	28.85 Gem
Accountants+£199.95 Sa	ge software
ST Accounts	£172.50
General Ledger Synsoft	£59.95
DBMAN	
PC Board Designer	£199.95
PC Intercomm	£124.00
PRO Fortran 77	£148.35
Megamax C	£157.55
Modula II	
Trimbase	
Degas Elite	
Typesetter Elite	£34.95
Thunder	
K-Word	£49.95
K-Graph II	£49.95
K-Spread II	£79.95
K-Ram	
Brataccas	£34.95
CAD 3D	£49.95
Colour Space	£19.95
Leaderboard	£24.95
Little Computer People	
The Pawn	
Psion Chess	
Silent Service	
Star Glider	
Sundog	
Terrestrial Encounter	
Time Bandit	
Winter Games	
World Games	
Karate Kid II	
Art Directors	
Film Directors	
Make it Move	£39.95

### BOOKS

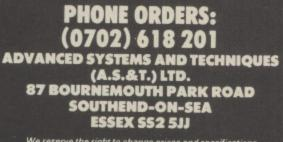
The Concise Prog. Ref. Guide The Anatomy of Atari ST Atasri ST Tricks & Tips Gem on the Atari ST	.£12.95
Graphics & Sound on The Atari ST	£12.95
Grapic Applications for the Atari ST	£11.95
Machine Language on the Atari ST	£11.95
Atari ST Explored 68000 Assembly Language	£8.95
Programming	£19.95
The C Programming Language	
Atari ST Companion Working with the Atari ST	

#### **ORDERING:**

All prices quoted (except on books) include VAT at 15%. We accept payment by cheques, bank drafts, bank or giro transfer, postal orders, registered cash and credit cards (Access and Visa). All payments should be made out to A.S.&T. LTD. Only cheques require 7 days clearance. We accept orders from Government and Educational Authorities. All prices do not include postage or shipping charges.

#### POSTAGE:


1 Small items up to 1 kilo sent by recorded post	.£2.00
2 Motol coop books ato up to E hiles	.12.00
2 Metal case, books etc up to 5 kilos	
sent by parcel post	.£3.00
3 Disk drives, moderns & midi inst	£5.00
4 Computers, printers & monitors,	. 20.00
2/3 day	£7.00
E as A had a set of a	
5 as 4 but next day	£9 00



We reserve the right to change prices and specifications

in association with TELECOM GOLD

MicroLink



A REVOLUTIONARY support package for business and communications software users which includes membership of MicroLink has been launched by systems consultancy and software design firm Interlex.

It will provide previously unavailable support for the lower-priced - generally under £150 - software packages.

In addition, MicroLink will provide Interlex users with the bonus of electronic mail, telex and other comunications facilities and databases.

Interlex managing direc-tor Mike Lane said:"As the trend toward low cost hardware and software has gathered momentum, the traditional dealer netmoved has work upmarket.

"Consequently the bulk of new business micro users have been left totally unsupported because the High Street and volume sellers supplying them are not geared up for the task.

"Interlex will fill the vacuum by supplying support at a price the new generation of users can afford.

"Initially this will be provided through a telephone hotline, but we are pushing ahead with plans for an Interlex bulletin board on MicroLink to extend the service to comms users"

### MicroLink on the rates Link will give us the means

BRITAIN'S 105-year-old Rating and Valuation Association has taken a giant stride into the 20th Century with the help of MicroLink.

ILTE

Previously, the professional organisation for property experts in local government and private practice depended on phones and letters to communicate. It didn't even have telex.

Now its 5,000 members town hall finance and

Japan

Salop

comes to

housing administrators, and chartered surveyors and valuers - will benefit from not only telex, but also electronic mail and Telemessages.

The Association conducts a four year course leading to professional exams, provides an information service, publishes text books, and holds between 70 and 80 conferences a year.

Assistant Julian Price said:"Micro-

"It will also help us organise our conferences, book hotels and speakers and make travel arrangesecretary ments for delegates" MICROLINK was the cata-

lyst for language school proprietor Duncan Baker's latest venture - teaching Japanese to British business people. The new addition to the

curriculum at Lydbury English Centre in Shropshire developed from a sociable electronic mail exchange on MicroLink with antiquarian bookseller

to speed up our organis-

ational communications,

moving documents to and

and fro between our

Council members who are

located all over the coun-

try, contacting our mem-

bers and exchanging infor-

mation with our affiliates

in the US.

Tony Swann. Swann revealed a long cherished ambition to study Japanese and suggested that Baker organise a course.

This has now been done, and after being advertised on MicroLink half the places were filled within a week.

### High peak, low tech in Ti

ACCORDING to crack mountaineer Chris Bonington, "it's only a small trip compared to climbing Everest and I'm looking forward to coming home and getting to grips with MicroLink"

He was speaking a few days before leaving for Tibet, hoping to add the unconquered peak of Menlungste to his own collection of Himalayan 'scalps"

When he's not climbing mountains Bonnington can often be found at a computer keyboard writing one of his numerous books and articles or simply mastering the latest micro technology.

A self-confessed computer buff, he has joined MicroLink because it will help him organise his expeditions.

"The telex facility will be absolutely invaluable in this respect", he said. "At present I have to rely on the generosity of my accountant and use his office telex machine if I want to send and receive messages, but obviously this isn't always convenient for either of us.

"Transmitting text to

my publishers is a definite possibility. They are a rather old-fashioned firm. but who knows, I may be able to convert them to Email. As a newcomer to MicroLink I'm also looking forward to exploring its many sections just for the fun of it.

"Unfortunately I won't be able to use MicroLink to keep in touch with home while I'm in Tibet. Where I'm going is so remote that my messages will have to be carried by runner for three days before they reach the nearest road".

YOUR chance to join MicroLink – turn to Page 4



The postbag continues to bulge, and still the greatest number of cries for help are regarding The Payoff. In many shops The Payoff was thrown in as an extra goody with each new Atari micro bought, so this probably accounts for its apparent popularity.

Since I can't hope to answer every query that comes in about it, and also because The Payoff has been around quite a long time I've decided this month to give you a simplified and condensed solution to the whole adventure.

There are many different ways of solving The Payoff, so this solution is just one. But be warned - it does not aim to encompass all the nuances.

It doesn't always tell you what items to drop and when, so you might sometimes find you're carrying too much. However it shouldn't be too hard to work out which items can be disposed of once they've served their purpose.

Also this solution doesn't give all the required directions to get to a given location - you should be able to fill in the gaps here by exploring and referring to your own map as it is built up.

Well, you can't have it all on a plate, you know!

Before I leave The Payoff, you might be amused to hear that Marc Jones of the Wirral, Merseyside shortened the command "Break Window" to "Break Wind" and received the cheeky

## By Brillig One way to make **The Payoff**

response, "That's better!".

Now to some more of your worries. Among others, Jason Kirwan of Hackney and Richard Coughlin of Luton are having trouble with the decoder listing in Basic that comes with Level 9's solution sheet to Worm In Paradise.

I have checked the listing and it definitely works, so perhaps you have mistyped part of the listing? Make sure that you haven't mistaken the number 1 for the letter I or zero for the letter O and vice-versa.

Perhaps someone can help Darren Amis of Leicester, who is experiencing a little difficulty with the pygmy in Mordon's Quest and the maze in Adventureland.

Playing the Golden Baton, Mr A S Smith from Havant can't see in the dark hole and is unable to light the oil rag.

K. Rennison wonders how to sur-



#### THE PAYOFF

Read note : Go counter : Place bet : Drop all : Climb pipe : Go up : Get hoist : Go down : Go ledge : Open window : Go window : Go South until you reach the street then Go East : Go tent : Get sledgehammer Go North, West, North, North : Smash door : Go office : Get ashtray : Rub ashtray : Feel painting : Open safe : Look safe : Get control : Drop sledgehammer : Go to bathroom : Get can, razor, pills : Go to kitchen : Drop hoist : Get gloves and wear them : Go back to tent : Go down : Cut yellow wire : Drop gloves and razor : Go up : Go to newstand : Get newspaper : Go to garage : Go pit : Get bits : Go to costumiers : Hit costumier : Go East : Climb fence : Drop all : Climb fence and return to office then kitchen : Look fridge : Get meat : Look cupboard : Get treacle : Get hoist : Return to courtyard and climb fence again.

Get pills : Drug meat : Give meat Get can, newspaper and control : Up to the fire escape : Go ledge : Spread treacle and stick newspaper on the window : Jump : Drop all : Down : Go shed : Look toolbox : Get stool, hammer, screwdriver and drill : Go East : Get bits : Up to fire escape : Drop stool : Get can : Stand stool : Open and then spray alarm : Go ledge : Smash window : Go window : Move cabinet : Unbolt, open and go firedoor : Get pills and control : Go to security desk and drug coffee : Go to secretary's office and get umbrella : Go North and drop umbrella : Phone guard (he will wake and drink the drugged drink) : Get guard : Go lift : Press button : Press control : Go chamber : Press palm (of guard) : Get list from desk: Return to secretary's office: Look typewriter : Look plug : Get fuse : Fit fuse into drill : Go to storeroom : Go firedoor : Down : Get hoist : Return to manager's office.

Drill floor : Get umbrella and put it in hole (put umbrella) : Open umbrella : Drill floor again : Rig hoist : Go hoist : Drill box (number found on list) : Open box : Get gem Go hoist : Return to storeroom : Go firedoor : Down : Climb fence : Go to carpark : Give gem (and receive key) : Unlock car : Go car : Get briefcase : Go carpark : Go West, West, West, North, North, North and up : Climb gutter : Go down and West : Give briefcase. Voila! The game is finished!

vive underwater in Red Moon.

The Bugblatter Beast from Traal in Hitch-Hikers Guide to the Galaxy is causing Ken White and many others to come to grief. Some relief is afforded to all these woes in this month's Hints 'n' Tips section.

Laura Haston of Canterbury has got a fair way into The Pawn, but needs to know how to get past the dragon for maximum points. To the rescue comes Barnabas Townshend, of the romantically named Dick Turpin's Cottage in Buckinghamshire, whose solution is given below. (Do any other readers live at addresses that are particularly appropriate for adventurers? If so, let's hear from you).

D. Edwards of Crosby, Liverpool has written in with the method to get past the trapdoor in Waxworks. This problem has been troubling several readers, among them J.D. Astbury and G. Bell of Gorton. What you have to do is go to trapdoor in the roof and

#### LIFELINE

THESE readers would like their names to be added to the Lifeline postal contact list:

Allan J. Palmer, 97 Packenham Road, Basingstoke, Hants RG21 1YA: Adventureland, Pirate Adventure, Mission Impossible, Voodoo Castle, The Count, Strange Odyssey, Mystery Funhouse, Pyramid Of Doom, Ghost Town, Savage Island I, Zork 1, Zork II, Zork III, Deadline.

Andrew Lewis, 26A Hanover Square, Leeds LS3 1AW: Jewels Of Darkness trilogy, Silicon Dreams trilogy, Mercenary 1 and 2.

Mr C. Leighton, 34 Bonnington Crescent, Sherwood, Nottingham NG5 3EY : The Price Of Magik, Red Moon, Lords Of Time, Dungeon Adventure

#### HINTS 'N' TIPS

MORDON'S QUEST Pygmy proving a pest? EPIP WOLB HTIW YMGY PLLI KNEH TSEI RREB DNAN ROHT OOBM ABHT IWEP IPWO LBEK AM

ADVENTURELAND Stuck in the pits? "YAW A"YA SDNA GURN OTIS

GOLDEN BATON Have you got a light, mac? PMAL LIOR EPOR PATE GOTE LTSA CEHT OTTA OMEH TMIW STSU MUOY RED MOON

Can't breathe underwater?

GNIB UTDN AKSA MSAG KSAL FEHT DEEN UOY HITCHHIKERS' GUIDE Beast baffling you? 1. LAIR OMEM ENOT SDNA SEHT TAKO OL 2. ?EMA NRUO YROF UOYK SATS AEBE HTSE ODYH W 3. DAED YDAE RLAE RAUO YTAH TMIH ECNI VNOC THE PAWN Dragon blocking your way? 1. SWOD AHST AKOO L 2. SEPA HSTA ETIH WENI HS 3. SEPA HSTA TNIO P

4. HTRO NOG

simply Fix Beam. You return and just walk over it. Easy when you know how.

The diehard adventurers among you might be interested in a sample magazine I've been sent called Adventure Probe, privately published and aimed solely at adventure players.

This monthly publication features reviews, tips, articles, maps and sundry other adventure-related material. By the looks of the issue sent to me, Adventure Probe is well worth buying. If you're interested in getting a copy, or taking out a subscription, you can contact the editor, Sandra Sharkey, at 78 Merton Road, Highfield, Wigan, WN3 6AT.

Following my Christmas declaration of my favourite top twenty adventures, Allan Palmer of Basingstoke wondered why Infocom's Deadline wasn't included. He says that although it is one of Infocom's earlier games, he still finds it a well-executed implementation which has paved the way for greater interaction with other characters in an adventure.

I'm inclined to agree with him and

think that I must have left it out by oversight. Of all the whodunnit adventures, Deadline and Suspect are the best, and the interaction of the player with the characters is superbly done. Trouble is, what adventure can I drop out if I am to substitute Deadline? An embarrassment of riches, that's the problem.

While we're on the subject, why not write in with your own top ten adventure lists? I'd be fascinated to find out what other people enjoy playing and why, and might publish some of the lists in a future issue.

On the subject of your letters, my mailbag grows ever larger each month and although I can't guarantee a personal reply to everyone, your chances of getting one are much improved if you can enclose a stamped self-addressed envelope with your query.

Brillig can turn base metal into gold, but unfortunately my local Post Office steadfastly refuses to take 100 ton gold nuggets!

'Till next time ... exciting adventuring!

### **GLITCHES OF THE MONTH**

Martin Walsh of Ripon has found two nice glitches in **The Pawn**. He has found that it is possible to tear the paper wall with the immovable hook in the cupboard. He has also discovered that although you can't normally take the pedestal, you can if you put something on it. Good work, Martin!


Mr. A. Phule of Berkshire has discovered an amazing hidden backdoor which, it seems, is resident in all recent Infocom adventures. Starting with the **Enchanter** trilogy, if you type in the command SAY LIRPA at the input prompt the entire text will be dumped on to the screen page by page.

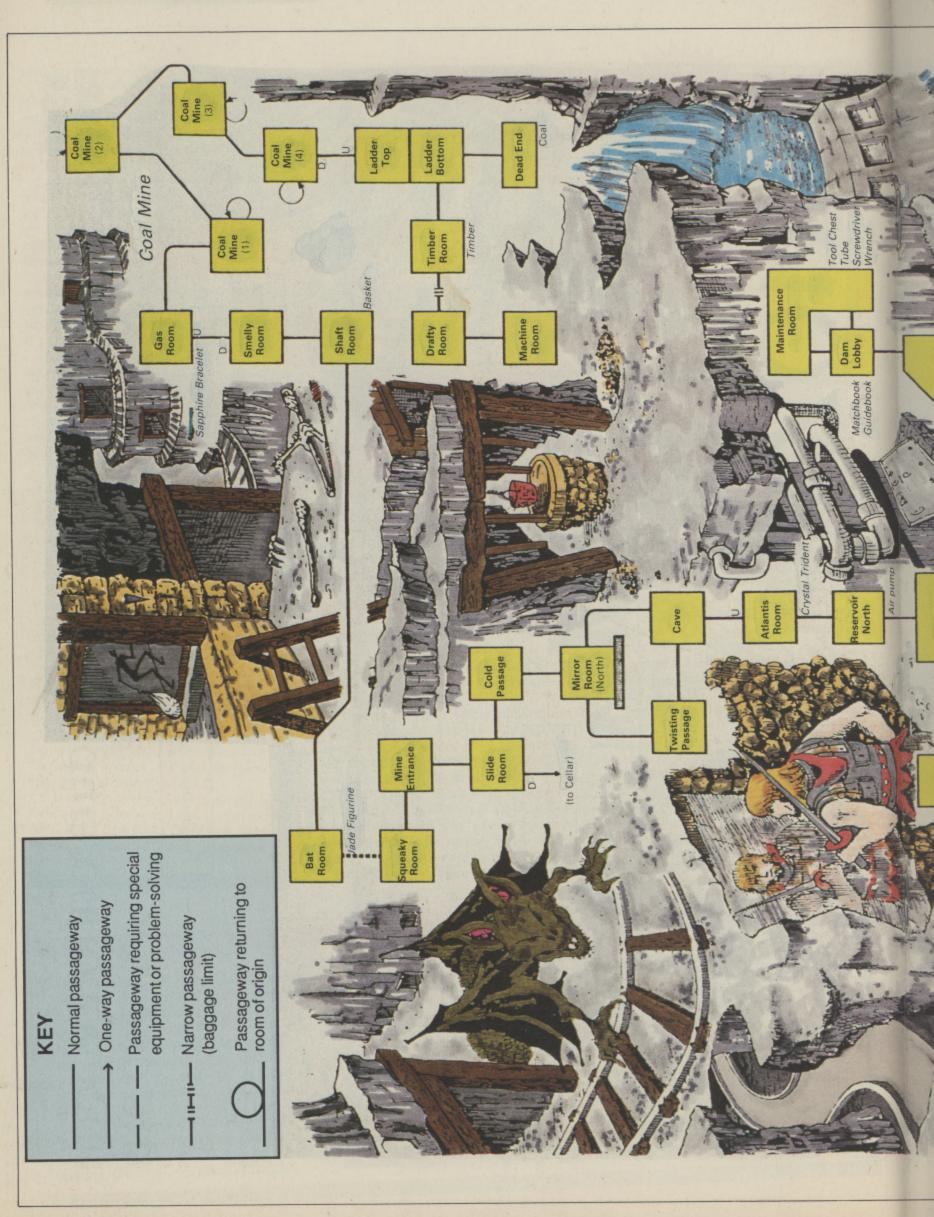
If you have a printer you can direct the output to it instead by using the command SAY LOOF, or SAY LOOF LIRPA to dump to both screen and printer.

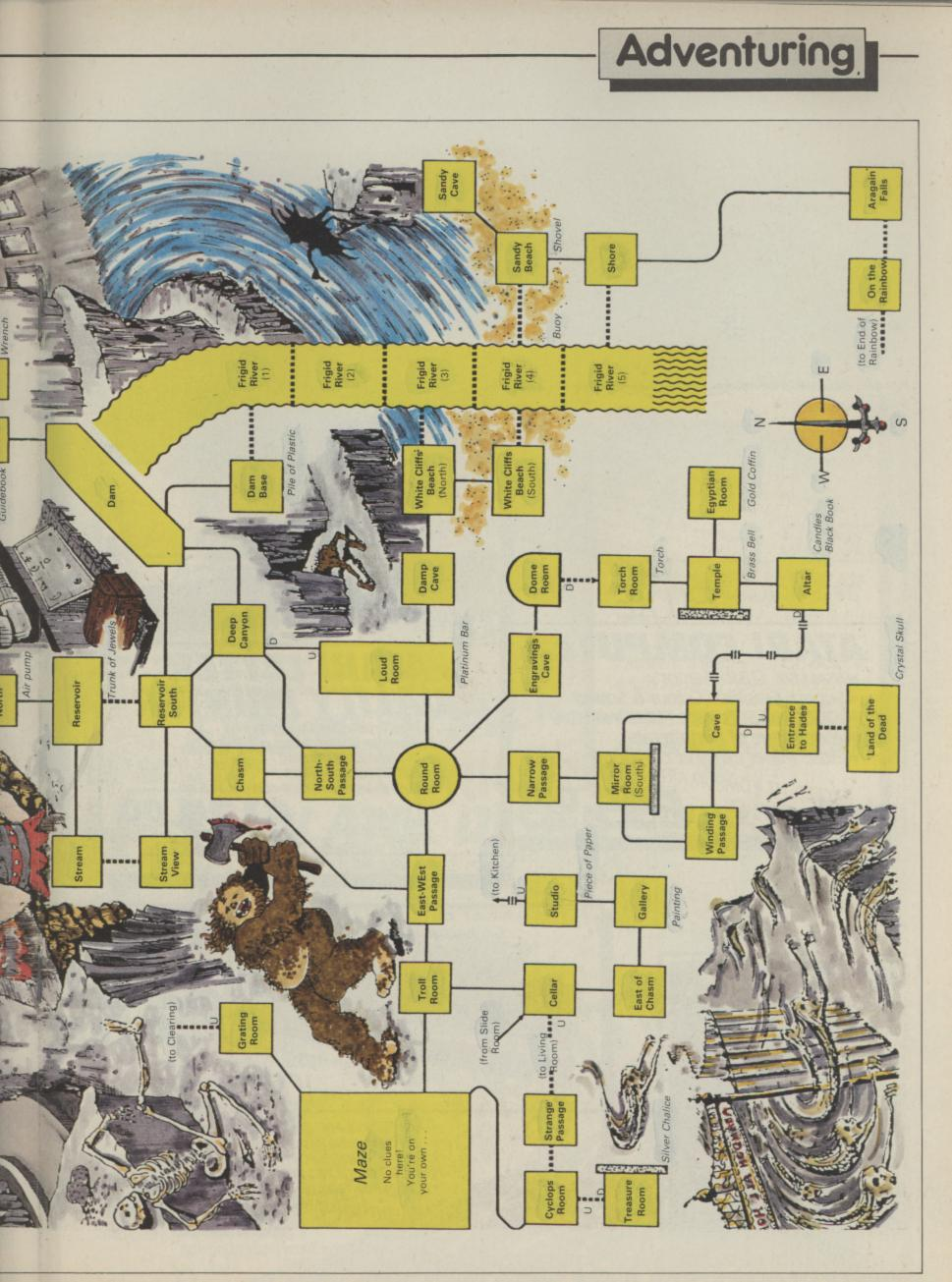
This was discovered by using a machine code dissassembler pro-

gram, and it is likely that this Open Sesame-style code was left in by the developers to assist with speedy debugging of returned faulty or corrupt discs.

Obviously no one playing the games was ever expected to type such odd words, so now if you're really stuck on an Infocom offering you can virtually find the complete solution. What a boon for solving those really tricky puzzles like the Babel Fish.







# YOU NEED A GOODS TO BUY FROM WITH OUR LOW PRICES YOU'LL BE

# ALL PRICES INC. VAT AT 15% PRICES and DELIVERY SUBJECT TO AVAILABILITY

The Leading UK Atar Hardware Supplie Compumart 130 XE 1027 Massive 128K Memory Superb Graphics, Colour & Sound IOOO's of Software Titles available True Typewriter Quality print Wide range of Peripherals Prints at 20 Characters per Second = FREE Miner 2049'er cartridge Bi-Directional printing EXCELLENT COMPUMART = Full 80 Column width Built-in Interface, plug straight in & go VALUE ONLY ... EXCELLENT +£3p&p VALUE ONLY ... +£3p&p FREE 'Atariwriter Plus' word pro'disk WORTH £40



# **D** SENSE OF HUMOUR A COMPUMART... BE LAUGHING ALL THE WAY TO THE BANK!



Build your own Epson interface

### Part 10 of LEN GOLDING's series on using your Atari to control devices

in machine code, loads and runs automatically on power-up and it is System Reset proof so you can forget all about it once it's loaded into ram.

Unlike some commercially available joystick printer interfaces, this one leaves page 6 free and it will work with any language cartridge, including AtariWriter.

Let's look at the hardware first. You will need two joystick extension cables and a 36-way Centronics-type plug with solder terminals – not the

	Joystick pin	Joystick function	Centronics pin	Printer function
	1	BIT 0	2	DATA 1
J	2	BIT 1	3	DATA 2
0	3	BIT 2	4	DATA 3
S	4	BIT 3	5	DATA 4
JOYSTI	5	POT B	- 39	_
C K	6	STRIG0	11	BUSY
	7	+5V *		_
0	8	OV	16	GROUND
	9	POT A	-	_ ***
	1	BIT 4	6	DATA 5
J	2	BIT 5	7	DATA 6
JOYSTI	3	BIT 6	8	DATA 7
S	4	BIT 7	1	STROBE
	5	POT B		_
CK	6 .	STRIG1	32	FAULT
	7	+5V *	_	_
1	8	OV	33	GROUND
	9	POT A	_	_
	—	_	9 **	DATA 8
	-	_	30	GROUND

EPSON printers have always been recommended by Atari as an alternative to their own own low-cost and

relatively limited machines. But they, together with Epson-compatible types produced by other manufacturers, all suffer from one big disadvantage – you can't plug them into the Atari's serial port with your other

If you want to drive this kind of

You could pay out £99 for an Atari 850 interface module (plus a further

£20 for the printer cable), or around

£60 for a third party hardware

gadget can be built for under £12

(LPRINT, LIST "P:" and so on) just like

a hardware interface, but it needs no

separate power supply and very little

The driver program, written entirely

Alternatively this software-driven

It will handle all printer commands

interface such as the Graphix.

can go wrong with it.

printer you will need some form of interface which can send out data in

peripherals.

parallel form.

complete.

Not used unless buffer board fitted

\*\* Connect permanently to ground at pin 30

Table I: Connecting the joystick leads to the printer's Centronics plug insulation displacement (IDC) type. Test the cables first, using a standard joystick, then cut them to a length of 1.5 metres or less, and discard the socket ends.

Table 1 shows how everything should be connected together to suit Epson and other compatible printers. Remember to link Centronics pin 9 to pin 30 inside the plug.

Soldering this type of connector can be a bit fiddly, and it is a good test of soldering skill. If you don't fancy doing it yourself you can buy a ready built and tested cable assembly from RH Design for not much more than its component parts would cost.

The software is less than 150 bytes long but is quite complicated to understand, so unless you're happy with machine code you can ignore programs 1A and 1B, and skip straight to our discussion of the Basic listings.

Still with us? OK, the interface works by inserting a new printer handler which intercepts the normal OS routine and diverts all output to the joystick ports, where it appears in parallel form.

Adding a new handler is fairly straightforward and is being covered in more detail in Andre Willey's series on using CIO – See page 14.

When the computer is instructed to print a block of data to the printer, CIO sends out one byte at a time via the 6502 Accumulator. Thus at the start of the PUTBYTE routine, register A will contain the next character to be printed, as provided by CIO.

PUTBYTE first checks that the printer is ready to receive data, by looking at the Busy line (STRIGO). If it is high (5 volts) it means the printer is working on some other task, so the routine pauses until STRIGO goes low again.

Then it checks to see whether the character in register A is an Atari endof-line (155), and if so translates it into the normal Ascii Carriage Return (code 13). This code instructs the printer to start printing the characters in its buffer and also produces a line

Gadgets

provide the second s		
85 ; PROGRAM 1A: PRINTER INTERFACE - DISK VERSION	0540 LDA STRIGO	Check Busy line
10 CR=\$0D	0550 BEQ PROK	
20 DOSINI=\$0C	0560 DEX	If low, printer is connected
30 E0L=\$9B		If not, try again up to 256
40 HATABS=\$31A	0570 BNE PRTEST	times and if still no joy
50 LOADADR=\$1000	0580 LDY =\$8A	generate error code 138
	0590 RTS	then abort.
60 MEML0=\$2E7	0600 PROK	
70 PACTL=\$D302	0610 LDX =\$FF	All joystick pins to be outputs
80 PORTA=\$D300	0620 JMP PORTSET	
90 STRIG0=\$D010	0630 ;	
0100 *=LOADADR	0640 CLOSE	
0110 ;	0650 LDX =\$0	All joystick pins to be inputs
0120 ;Header is added automatically on assembly	0660 PORTSET	
0130 ;Format is: 255,255,Load Address, end Address	0670 LDA =\$38	Configure joystick ports
0140 ;	0680 STA PACTL	and gave joyeeter ports
0150 INIT	0690 STX PORTA	for input (\$FF) or output (\$00)
0160 LDA DOSINI Force the original value	0700 LDA =\$30	ion import (priv or output (pbb)
0170 STA WARMST+1 held in DOSINI into the	0710 STA PACTL	
8180 LDA DOSINI+1 operand of JSR OLDINIT	0720 LDA =\$80	
0190 STA WARMST+2	0730 STA PORTA	
0200 JMP WMST2		T-11 610 -11 6K
0210 ;	0740 LDY #1	Tell CIO all OK
0220 WARMST	0750 RTS	
	0760 ;	
0230 JSR OLDINIT	0770 PUTBYTE	
0240 WMST2	0780 LDX STRIGO	Wait for Busy to clear
0250 LDA #FINISH&255 Reset MEMLO to reserve	0790 BNE PUTBYTE	
0260 STA MEMLO a protected area at	0800 CMP #EOL	If character is Atari End-of-Line
0270 LDA #FINISH/256 the low end of RAM.	Ø810 BNE PB1	
0280 STA MEMLO+1	0820 LDA #CR	change it to an Epson Carriage Return
0290 LDA #WARMST&255 Change the value in	0830 PB1	
0300 STA DOSINI DOSINI to ensure that	0840 ORA #\$80	Make sure Strobe is high
0310 LDA #WARMST/256 SYSTEM RESET won't	0850 STA PORTA	Send character to joystick ports
0320 STA DOSINI+1 destroy the interface.	0860 JSR DELAY	Wait a few microseconds
0330 LDA #NEWTAB&255 Change the printer handler	0870 AND #\$7F	Send Strobe low
0340 STA HATABS+1 address in HATABS, so	0880 STA PORTA	
0350 LDA #NEWTAB/256 that it points to our new	0890 NOP	for about 1 microsec
0360 STA HATABS+2 handler table at NEWTAB.	0900 ORA #\$80	Then send it high again
0370 OLDINIT	0910 STA PORTA	inch send it nigh again
0380 RTS	0920 LDY #1	Tell CIO all OK
0390 ;	0930 RTS	Terr CTO dri OK
0400 NEWTAB	0940 ;	1 1 1 1 1 1 1 1 1 1 1 1 1 1 1 1 1 1 1
0410 ;This table contains the addresses of our new handler routines		functions and not inclusively
0420 .WORD OPEN-1	0750 ; The following	functions are not implemented:
0430 .WORD CLOSE-1	0960 ;	
0440 .WORD GETBYTE-1	0970 GETBYTE	
8450 .WORD PUTBYTE-1	0980 GETSTAT	
	0990 SPECIAL	
8460 WORD GETSTAT-1	1000 LDY #\$92	Generate error code 146
0470 .WORD SPECIAL-1	1,010 DELAY	
0480 ;	1020 RTS	
0490 ;New handler routines start here	1030 ;	
0500 ;	1040 FINISH	
0510 OPEN	1050 *=\$2E0	
0520 LDX #0	1060 .WORD INIT	Insert disk initialisation address
0530 PRTEST		

Program IA: Printer Interface, Disc version

feed, provided you have selected 'automatic line feed' on its internal DIP switches.

Sending the character to the joystick ports is easy – we just store it at PORTA (\$D300), whereupon bits 0 to 3 appear at port one, and bits 4 to 7 at port two, as shown in Table 1.

The printer won't actually do anything with the data until its strobe line goes low, and here we have a problem. Only eight output lines are available from the two joystick ports, and we need them all to carry an eight bit character. So what can we connect the strobe line to?

The answer is that we cheat, by stealing the eighth bit (bit 7) from the character, and connecting it to the Strobe line. Since normal characters use only bits 0 to 6 (Ascii codes 0 to 127), this doesn't matter for most purposes.

By masking bit 7 on or off we can now send the strobe line high or low at will, without affecting the character data. The printer expects to receive eight-bit characters so we can't just ignore its Data-8 line. Instead we connect it permanently to ground via Centronics pin 30. The printer therefore sees an eight-bit character whose eighth bit is always low.

Back to the source listing. PB1 first makes sure that bit 7 is high, then sends all eight bits to the joystick ports. JSR DELAY wastes about six microseconds, which gives the data lines plenty of time to stabilise, then bit 7 is switched off, sending the strobe line low, and the printer responds by loading the character into its buffer.

05 ; PROGRAM 1B: PRINTER INTERFACE - CASSETTE VERSION	0190 INIT
10 CR=\$0D	
20 DOSINI=\$0C	0200 LDA #\$3C Stop cassette motor 0210 STA PACTL
30 E0L=\$9B	
40 HATABS=\$31A	0220 CLC Indicate successful boot
50 MEMLO=\$2E7	0230 RTS
60 PACTL=\$D302	0240 ;
	0250 WARMST
70 PORTA=\$D300	0260 LDA #FINISH&255 Reset MEMLO to reserve
80 SECTORS=FINISH-LOADADR+127/128	0270 STA MEMLO a protected area at
90 LOADADR=\$700	0280 LDA #FINISH/256 the low end of RAM
0100 STRIG0=\$D010	0290 STA MEMLO+1
0110 *=LOADADR	0300 LDA #NEWTAB&255 Change the printer vector
0120 ;	0310 STA HATABS+1 in HATABS so that it points
.0130 HEADER	0320 LDA #NEWTAB/256 to our new list of handler
0140 .BYTE 0 Boot file format	0330 STA HATABS+2 routines at NEWTAB
0150 .BYTE SECTORS	0340 RTS
0160 .WORD LOADADR	0350 ;
0170 .WORD WARMST	0400 NEWTAB
0180 ;	0410 ;Lines 410-1040 as per disk version

Program IB: Printer Interface, Cassette version

After a further six microseconds the strobe line is sent high again, and the routine exits to CIO, using the Y register to indicate a successful data transfer.

This process continues until all the data has been printed, then CIO calls the CLOSE routine and hands control back to Basic, or whatever other language cartridge is installed.

Program 1B shows the alternative initialisation code for the cassette version. It's different from the disc code because we will be using autoboot format to load the interface program. This ensures that it is invisible to the user, loads rapidly, doesn't need to occupy page 6, has no worries about memory size and can be used with any language cartridge. Also it looks more professional that way.

In both versions, the code ahead of NEWTAB contains initialisation routines which make sure the program loads correctly into a safe area of ram, and is System Reset proof. The cassette version uses a standard autoboot format, so the run address is contained in a header, and the Atari's own boot handler protects the code against System Reset.

More information on autobooting in general is contained in the article on autorunning Basic programs on page 14.

The disc version loads into an AUTORUN.SYS file, which is a lot friendlier and easier to handle than a disc autoboot. With this system the header is different, and extra code is needed to protect the interface program against System Reset.

Also the disc version needs to insert a run address during the load process, and this appears as a footer after FINISH. The code from NEWTAB to FINISH is identical in both versions.

The cassette version loads into ram at \$700 (1792 decimal), but the disc version has to leave room for Dos and a few other things, so it starts at \$1D00 (7424 decimal). If you have an assembler you can put the program anywhere you like in ram, but once assembled the code is not re-locatable.

That's the end of our machine code interlude. Basic programmers can re-join us now. Programs II and III are completely self-contained. They need to be RUN just once to create the appropriate autoload file, and can then be discarded.

Bear in mind that machine code has to be typed in absolutely correctly or it will probably lock up the computer. Always be sure to SAVE a temporary copy before you try to RUN it.

For the disc version, insert a disc which doesn't already contain an AUTORUN.SYS file, then type RUN and hit Return. The file will be created in a few seconds, and it will load and run automatically whenever you switch on with that disc inserted.

To make the cassette version, insert a blank cassette which has been fully rewound, then type RUN and hit

	6 REM PROGRAM 2: PRINTER INTERFACE - D
	ISK VERSION
	10 REM Creates an AUTORUN.SYS file fro
	m the data which start at line 70
	20 OPEN #1,8,0,"D:AUTORUN.SYS"
	30 X=0
	40 READ D: IF D=-1 THEN END
	50 PUT #1,D:GOTO 40
	60 REM Line 70 contains the header dat
	a (file type, load address, end addres
	s). 80 onwards contain the interface.
	70 DATA 255,255,0,29,133,29
	80 DATA 165, 12, 141, 14, 29, 165, 13, 141, 15
	,29,76,16,29,32,44,29,169,134,141,231
	90 DATA 2,169,29,141,232,2,169,13,133,
	12,169,29,133,13,169,45,141,27,3,169
	-,,-,-,-,-,-,-,-,-,-,-,-,-,-,-,-,-,-,-
-	

100 DATA 29,141,28,3,96,56,29,74,29,13 0,29,97,29,130,29,130,29,162,0,173 110 DATA 16,208,240,6,202,208,248,160, 138,96,162,255,76,77,29,162,0,169,56,1 41 120 DATA 2,211,142,0,211,169,60,141,2, 211,169,128,141,0,211,160,1,96,174,16 130 DATA 208,208,251,201,155,208,2,169 ,13,9,128,141,0,211,32,133,29,41,127,1 41 140 DATA 0,211,234,9,128,141,0,211,160 ,1,96,160,146,96,224,2,225,2,0,29,-1 150 REM the last six bytes are a foote r which stores the Run address into RU NAD (736

		Get	2
LINE	CHSUM	LINE CHSUM	LINE CHSUM
6	9535	10 17729	20 5165
30	583	40 4681	50 2875
60	28894	70 3984	80 10891
00	10770	100 10449	110 11441
90	10730		
90	10723	130 11343	140 10631

Program II: Creates an AUTORUN.SYS file on disc

Gadgets

6 REM PROGRAM 3: PRINTER INTERFACE - C ASSETTE VERSION 10 REM Creates an Autoboot cassette fi le from the data which start at line 1 60 20 BFR=(PEEK(106)-24)\*256:REM reserve a safe area at the top of RAM as a tem porary buffer 30 FOR X=0 TO 46:READ D:POKE 1536+X,D: NEXT X:REM Load the Autoboot creator p rogram into page 6 40 REM Lines 40 to 60 contain the prog ram which will create an autoboot cass ette file. 50 DATA 104,104,133,204,104,133,203,10 4,133,206,104,133,205,162,16,169,11,15 7,66,3 60 DATA 165,203,157,68,3,165,204,157,6 9,3,165,205,157,72,3,165,206,157,73,3 70 DATA 32,86,228,96,67,58,155 80 REM Load the interface program temp orarily into the reserved buffer space 90 X=0:RESTORE 180 100 READ D: IF D=-1 THEN 130 110 POKE BFR+X,D:X=X+1:GOTO 100

Program III: Creates an auto boot cassette

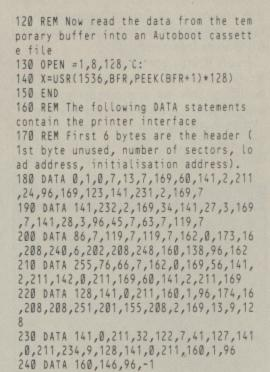
Return. Press Play and Record as usual in response to the two beeps, and hit any key. The file will be written in about 20 seconds.

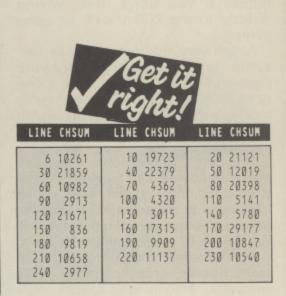
Whenever you want to load the interface, make sure the tape is fully re-wound then switch the computer on while holding down the Start key.

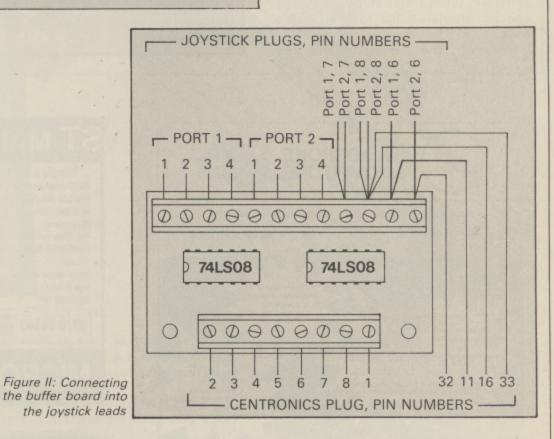
XL and XE owners should *not* hold down Option since you want Basic to be present for programming. Press Play when you hear the single beep then hit any key. When the READY prompt appears on screen your interface is loaded and ready to use.

A word now about Epsoncompatible printers. This description generally means that the control codes are identical, or nearly so, to the Epson range, but the internal hardware may be very different. So occasionally you could come across a printer which won't respond correctly to the raw signal from the joystick ports.

This applies mainly to printers which have internal "pull-up"





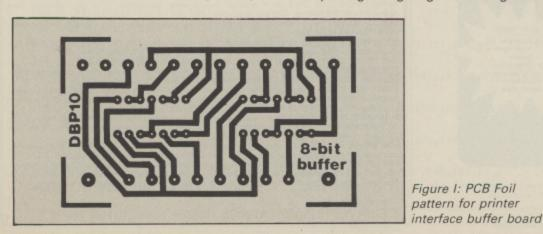


resistors less than about 3 kohms on their data lines. These can stop the output signals going low enough to be

recognised as logic 0 by the printer.

Most printers use pull-up resistors of 3.3 kohms or more, and this type should respond correctly. If you happen to be unlucky it's easy enough to get round the problem by using our buffer board (DBP10) to clean up the signals.

Each data line is run through an AND gate, wired as a non-inverting buffer, and this gives an unambiguous logic 1 or logic 0 output. Figure I shows the PCB pattern, in case you want to etch your own, but a ready-



etched and drilled board is available as usual from RH Design.

Gadgets

Figure II shows how to construct the buffer and fit it onto the printer lead. You can dispense with the terminal blocks if you don't mind wiring directly to the PCB tracks or using veropins.

A software interface isn't as versatile as its expensive hardware counterpart, and it does have a few drawbacks. It can't handle inverse characters, since they use the eighth bit which we have commandeered for the strobe line.

This isn't a great problem because most machines can't print inverse characters anyway, but Ascii codes 128 onwards are sometimes used for italics and other special typefaces - so you'll have to sacrifice those facilities.

For the same reason, this interface can't handle graphic image data correctly. Also it won't work with commercial autoboot disc or cassette software, unless that software makes special provision for loading extra code.

However, the simplicity and low

cost of this gadget make it attractive despite its limitations. It will handle the majority of home programming tasks, so you may never need to buy a hardware interface.

Even if you are planning ultimately to get an 850 module, it's worth building this as a stopgap measure, and keeping it as a backup system.

Alternatively you can easily convert the lead for permanent use with an 850 by fitting a 15 pin D-type plug (the

### Parts required for Printer Interface

- Joystick extension leads available from larger Tandy stores, or most computer shops, price around £3.50 each.
- 36 way Centronics plug (solder 1 type) eg Maplin FJ61R, price around £4.00.

A ready built and tested cable assembly is available, price £12.85 (inc. VAT and postage) from: R H Design, 137 Stonefall Avenue,

Harrogate, North Yorkshire. Tel: 0423 880520.

850 manual shows how to wire it). This saves the cost of a new printer cable and leaves you with two joystick plugs which can be used for other gadgets.

### Parts required for Buffer Board

### Maplin

- order code 74LS08 AND gate chips YF06G 2
- 14 pin DIL IC sockets 2 **BL18U**
- 12 way PCB terminal block 1
- (optional) RK47R 8 way PCB terminal block 1
- (optional) RK38R
- Suitable box, eg Vero 301 LL12N

All these parts, or equivalents, are readily available from most suppliers. Cost should be around £1.60 without terminal blocks, or £3.20 with.

Printed circuit board (DBP10), available from RH Design, price 95p (plus 25p postage if not ordered with joystick cable assembly).

## ADBROKE 80% OMPUTING ATAR INTERNATIONAL DIRECT AMERICAN IMPORTS FROM OUR U.S.A. BRANCH PLUS BULLETIN BOARD WITH PUBLIC DOMAIN DOWNLOAD SOFTWARE Covers Full XL rai 130 XE' USA br MAIL ORDER (0772) 27236-10:00am = 6:00pm BULLETIN BOARD (0772) 27236 · 6:00pm = 9:00am 33. ORMSKIRK ROAD PRESTON PR1 20P TEL: (0772) 21474 VISA & ACCESS WELCOME



and P.O's f K.E. DAVIS, 10 Ingram Avenue, Holmer, Hereford HR4 9RD

Game

## **By MARK RILEY**

**L**raz

Skate

CAN you survive all six levels of our fast and furious arcade game Skate Crazy? You control a small man on a skate board who must manouevre his way along a wall while being attacked by various flying objects.

The six walls are festooned with combinations of solid and moving blocks and moving conveyor belts, which annoyingly move your man away from the right hand end of the wall.

If you are skilful enough, the man can make use of the sky hook which moves across the top of the screen in the higher levels. It can carry him over blocks and other hazards which would otherwise be impossible.

Can you get a bonus by making it through all six levels? Can you find the hidden cheat mode which will allow you to skip the most difficult levels?

Find out by typing in Listing I. Save the program on to disc or cassette and then test it with our Get It Right! checksum program.

Alternatively, you can download Skate Crazy from MicroLink. Happy skate boarding!

5,126,56,56,0,0,0,34,85,34,0,0,0,0 1020 DATA 0,0,0,0,0,0,0,0,0,0,0,120,25 2,254,255,255,255,255,0,0,0,0,62,63,62 ,34,85,34,0,0,0,0 1040 POKE 54279, MO+8: POKE 53277, 3 1050 MY=1719:FOR A=0 TO 31:READ B:POKE MY+A, B:NEXT A 1060 MY=1751:FOR A=0 TO 31:READ B:POKE MY+A, B:NEXT A 1100 POKE 706,175:POKE 704,92:POKE 705 .40:POKE 707.30 1110 POKE 53260,85 2000 DATA 255,87,87,255,255,117,117,25 2010 DATA 60,255,235,235,235,235,255,6 2020 DATA 125, 125, 125, 125, 125, 125, 125, 125 2030 DATA 170,255,171,174,186,234,255, 170 2040 DATA 0,0,0,192,243,127,29,0

2070 DATA 255,255,235,235,235,235,255, 255 2080 DATA 0,0,0,255,0,0,0,255 2090 DATA 234,186,174,171,171,174,186, 234 2100 DATA 170,170,170,255,255,170,170, 170 2105 DATA 171,174,186,234,234,186,174, 171 2110 DATA 238,136,232,40,238,0,0 2120 DATA 151,146,242,146,151,0,0,0 2125 DATA 96,96,96,96,96,248,254,254 2126 DATA 255,105,190,105,105,190,105,

2055 DATA 0,20,211,244,112,16,0,0

2060 DATA 170,170,170,170,170,54,70,14

255 2127 DATA 213,117,93,87,213,117,93,87

2130 MY=M0\*256

2140 FOR A=0 TO 143:READ B:POKE A+MY+C

2050 DATA 0,0,3,207,253,116,16,0

Game

2150 FOR A=0 TO 464:POKE A+MY,PEEK(A+5 7344):NEXT A 3000 DATA 104,104,133,2,104,133,1,104, 133,4,104,133,3,104,133,5,104,170

59\*8) . B : NEXT A

3010 DATA 160,0,224,0,240,17,177,1,145 ,3,200,202,192,0,208,242,230,4,230,2 3020 DATA 76,150,6,169,0,197,5,240,5,1 98,5,76,24,6,96

3030 FOR A=0 TO 52:READ B:POKE A+1666, B:NEXT A

3500 DATA 104,56,173,247,6,233,4,201,4 6,208,2,169,198,141,2,208,141,247,6,56 ,169,246.237,247,6,141,248,6,96 3510 DATA 104,238,249,6,173,249,6,201, 8,16,4,141,250,6,96,201,15,16,1,96,24, 169,22,237,249,6,141,250,6 3520 DATA 201,0,208,3,141,249,6,96 3530 DATA 201,0,208,3,141,249,6,96 3530 DATA 104,173,251,6,206,251,6,141, 4,212,201,0,208,5,169,7,141,251,6,96 3540 DATA 104,169,0,160,0,153,0,44,153 ,0,45,192,255,240,4,200,76,91,6,96 3550 DATA 72,169,50,141,10,212,141,24, 208,169,14,141,10,212,141,23,208,169,0 ,141,77,0,104,64

3570 FOR A=1536 TO 1665:READ B:POKE A,

This is one of hundreds of programs now available FREE for downloading on **MicroLipk** 

### B:NEXT A

3810 DATA 60,126,255,0,255,255,126.60 3820 DATA 153, 153, 153, 153, 255, 126, 8, 8, 4,34,28.8 3830 DATA 24,60,126,255,219,153,153,25 5,102,126,66,90,60,24 3840 POKE 1629, NO+14: POKE 1632, NO+15:A =USR(1622):POKE 1629, MO+11:A=USR(1622) :POKE 1629, MO+12:POKE 1632, MO+13:A=USR (1622)3850 MY= (H0+14) \*256: FOR A=0 TO 7: REAL B:POKE A+MY+104.B:NEXT A 3860 MY= (M0+15) \*256: FOR A=0 TO 11: READ B:POKE A+MY+68, B:NEXT A 3878 MY=(M0+11)\*256:FOR A=0 TO 27 STEP 2:READ B:POKE A+MY+140,B:POKE A+MY+14 1, B:NEXT A 4000 GRAPHICS 12: POKE 756, MO: POKE 752, 1:POKE 559,0:POKE 623,48:POKE 512,106: POKE 513,6:POKE 54286,192 4005 POKE 16,64:POKE 53774,64 4010 FOR A=13 TO 18 4020 POSITION 0,A:? #6;"[[[[[[[[[[[[[[[[[[[[[ " 4030 NEXT A 4035 POSITION 0,19:? #6;"[[[[[[[[""""" 4040 POSITION 0, 3:? #6;" ............... \*\*\*\*\*\* 4050 POSITION 39,9:? #6:"\":POSITION 3 9,10:? #6;"]":POSITION 39,11:? #6;"]" 4060 DL=PEEK (560) +PEEK (561) \*256 4070 POKE DL+15, 36: POKE DL+17, 20: POKE DL+6,2:POKE DL+25,198:POKE DL+24,5 4080 POSITION 0,1:? #6;"ATARI USERATAR I USERATARI USERATARI USER"

,0

```
4100 SETCOLOR 1,8,5:SETCOLOR 2,0,10:SE
 TCOLOR 3,0,15:SETCOLOR 0,2,5
 5000 LE=1:5C=0:LI=4
 5010 7 464
                           LIVES
              ";HI:? "++"
  4
 5070 POKE 54277,7:POKE 54276,0:H0=0:IF
 LE=2 OR LE=5 THEN HO=1
 5072 IF LE=6 THEN H0=2
 5075 POSITION 0,12:? #6;"[[[[[[[[[[[[[
 5080 IF LE>2 THEN POSITION 0,12:? #6;"
 10000
 5090 POSITION 0,11:? #6;"
                           ____;
                 -C.--
 5095 IF HO=1 THEN POSITION 0,11:? #6;"
  11
              1/
                          1/ "
 5100 POSITION 0,6:? #6;"
 5110 IF LE>3 THEN POSITION 0,6:? #6;"
       11 11
                                11"
 5114 POSITION 0,9:? #6;"
 5115 IF HO=2 THEN POSITION 0,9:? #6;"
               ...
                       ....
 R A=1 TO LI:? """; :NEXT A:? " "
 ++"; SC
5900 D=0:X=48:Y=92:JM=0:POKE 1785,0:PO
KE 1787,7:POKE 1783,198
 5910 POKE 559.62
5920 A=USR(1622)
5950 FOR A=0 TO 3: POKE A+53252, 0: NEXT
0
6000 IF JM=0 AND STRIG(0)=0 THEN JM=1
6010 IF JM=1 THEN Y=Y-4:IF Y=92-16 THE
N JM=2:W=9
6020 IF JM=2 THEN W=W-1: IF W=0 THEN JM
=3
6030 IF JM=3 THEN Y=Y+4:IF Y=92 THEN J
MER
6031 D=- ( NOT D) : IF JM()0 THEN D=0
6035 A=USR(1666,1719,(M0+12)*256+Y+D.3
2) : A=USR (1666, 1751, (H0+13) *256+Y+D, 32)
6040 JY=15:IF JM=0 THEN JY=STICK(0)
6041 IF LE>2 AND JY=15 AND JM=0 THEN J
Y=11
6042 IF JM=2 AND X=PEEK(1784) THEN JY=
6043 IF JY=11 AND X>48 THEN X=X-4
6044 IF JY=7 THEN X=X+4
6045 POKE 53248, X: POKE 53249, X
6849 IF LE>2 THEN A=USR(1682)
6050 IF HO()1 THEN A=USR(1565): POKE 54
277.7-PEEK(1786)
6070 A=USR(1536): IF HO(1 THEN POKE 178
4,200
6080 POKE 53251, PEEK (1784) : POKE 53278,
0:50UND 0, PEEK (1783) ,8,5:50UND 1, (92-Y
>*10,10,10
6090 IF X=200 THEN 7000
6100 IF PEEK(53252) OR PEEK(53260)-2()
0 THEN 7100
6110 IF PEEK (53279) =0 THEN 7000
6120 GOTO 6000
7000 SC=SC+1000:LE=LE+1:IF LE=7 THEN 7
030
7010 SOUND 1,0,0,0:FOR A=0 TO 20 STEP
0.5:50UND 0, A, 10, 10: NEXT A: SOUND 0, 0, 0
```

7020 GOTO 5070 7030 SOUND 1,0,0,0:FOR G=0 TO 20 7050 ? "\* ++"; SC: SC=SC+1000 7060 FOR S=0 TO 10:50UND 0,5,10,10:NEX T S:NEXT G:SOUND 0,0,0,0 7065 IF LI(4 THEN LI=LI+1 7070 LE=1:60T0 5070 7100 POKE 53255,116:POKE 53254,120:POK E 53253,124:POKE 53252,128 7110 LI=LI-1:50UND 1.0.0.0 7120 IF LI=0 THEN 7200 7130 FOR A=15 TO 0 STEP -0.1: SOUND 0,1 0,10,A:NEXT A 7140 GOTO 5120 7288 ? "tt 600 OVER 4 "; 7210 IF SC>NI THEN HI=SC:? "+++++++++ ++++++++++";HI 7220 FOR A=15 TO 0 STEP -1:FOR 8=0 TO 10: SOUND 0, B, 8, A: NEXT B: NEXT A 7230 IF STRIG(0)=1 AND PEEK(53279) (>6 **THEN 7230** 7240 GOTO 5000



LINE CHSUM	LINE CHSUM	LINE CHSUM
1 7159	2 7954	3 17128
4 871 100 7099	10 882	15 4449
100 7099 130 9754	110 9650 140 4943	120 4453
160 3488	170 7077	150 6503 180 1794
1000 15681	1020 13028	180 1794 1040 5100
1050 8677	1060 8661	1100 8459
1110 2351	2000 5517	2010 5478
2020 5561	2030 5616	2040 4210
2050 4195	2055 4381	2060 5475
2070 5621	2080 3906	2090 5631
2100 5565	2105 5611	2110 4660
2120 4688	2125 4976	2126 5552
2127 5064	2130 1877	2140 8372
2150 8349	3000 9754 3030 7458	3010 10453
3020 7468		3500 15503
3510 14617	3520 4770	3530 10581
3540 10170	3550 13063	3570 7514
3810 5005	3820 6488	3830 8430
3840 20542 3870 14464	3850 10419	3860 10158
3870 14464 4010 2409	4000 17185	4005 4449
4010 2409	4020 16580 4040 15365	4030 1329
4060 4453	4040 15565	4050 13480
4100 11531	5000 2722	4080 20311 5010 7365
5070 10056	5072 3080	5075 15843
5080 14579	5090 12799	5095 8519
5100 7138	5110 8814	5114 6503
5115 8310	5120 8567	5130 4263
5900 9670	5910 1973	5920 2007
5950 6214	6000 5728	6010 8027
6020 6633	6030 6747	6031 5406
6035 11824	6040 5494	6041 6822
6042 6368	6043 5067	6044 3396
6045 4537	6049 4398	6050 8739
6070 7141	6080 13956	6090 3007
6100 7635	6110 4396	6120 1858
7000 6441	7010 12987	7020 1884
7030 4831	7050 6127	7060 10487
7065 3724 7110 3736	7070 2790	7100 10390
7110 3736 7140 1867	7120 2920	7130 7982
7220 11360	7200 6059 7230 7147	7210 6625
1220 11300	1230 1141	7240 1856

five-liners, Atari User, Five-liners, Atari Chee Europa House, Stockport SK7 5NY. Hazel Grove, Stockport SK7 5NY. Send your

### LANDSCAPE SCROLLER from JEFF DAVIES


OUR five liner this month will allow you to use scrolling landscapes for a 3D effect in your games.

The routine produces an effect that has been utilised in a number of commercial games - a landscape scrolling towards the viewer adds a sense of movement to the display.

The machine code portion of the program resides in page 6 of memory and sets up a vertical blank interrupt. The vertical blank routine automatically changes the design of the character representing Control+A.

Since the display list has been modified, you should not alter DL+24 onwards.

The Control+A character is changed into a single horizontal bar which is



### Figure I

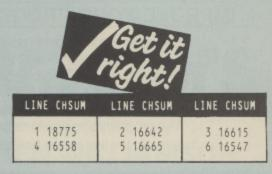
then scrolled downwards in its block of character set memory, as shown in Figure I. The lower quarter of the screen is POKEd with these characters and the 3D effect is achieved.

Some joystick control is possible by altering line 4, but had to be limited to obtain a small program. If the 26th and 27th values in line 4 (50 and 240) are changed to 14 and 208, scrolling is achieved by forward movement of the joystick. The third value in line 6 determines scrolling speed. The higher the value, the slower the scroll.

VIEW

If any of you can design a Basic game around this routine, why not send it in for consideration for publication?

**Five liners** 



1 FOR X=0 TO 166:READ D:POKE 1552+X,D:NEXT X:POKE 708,164:POKE 709,162:A=USR(1552):DATA 104,173,48,2,133,176 2 DATA 173,49,2,133,177,160,24,162,4,189,167,6,145,176,200,202,16,247,160,4,177,176,24,105,32,133,178,200,177,176 3 DATA 105,3,133,179,160,0,169,65,145,178,200,192,161,208,247,162,6,160,103,169,7,32,92,228,169,172,141,0,2,169 4 DATA 6,141,1,2,169,192,141,14,212,162,7,189,159,6,157,8,6,202,16,247,96,173,120,2,201,50,240,45,206,158,6,173 5 DATA 158,6,208,37,162,0,189,8,6,157,0,6,232,224,8,208,245,162,0,189,0,6,157,9,6,232,224,7,208,245,189,0,6,141,8 6 DATA 6,169,2,141,158,6,76,98,228,2,170,170,170,85,85,85,85,85,55,5,4,4,130,72,169,4,141,10,212,141,9,212,104,64

SOFTWARE COMP	UTE	RWARE	DISCO	
PO BOX 318, 5	STOKE	- ON - TRENT, ST	6 6UX	
Sector of the sector sector				
All items Usual	lly Des	patched Within 24	Hrs!!!	
TITLE Cass	Disc	TITLE	Cass	Disc
Alternate Reality 2 -	15.00	Molecule Man	1.70	-
Battalion Commander —	12.50	Monkey Magic	2.50	-
BMX Simulator 1.70	-	Ninja	2.50	-
Boulderdash 2 8.00	12.00	Ninja Master	1.60	-
Bounty Bob 2.50	-	Nuclear Nick	2.50	4.00
Bubble Trouble 1.80	-	Ollies Follies	2.50	-
Caverns of Eriban 1.70	-	Olympic Skier	2.50	-
Crystal Raider 1.70	-	Pawn	-	16.00
Despatch Rider 1.80	-	Raid Over Moscow	8.00	12.00
Decision in the Desert 12.50	-	Red Max	1.70	-
Excelsor 1.70	-	Shoot em Ups	8.00	-
Fields of Fire —	12.50	Silent Service	8.00	-
Fight Night 8.00	-	Smash Hits Vol 5	8.00	12.00
Football Manager 7.50	-	Smash Hits Vol 6	8.00	12.00
Ghostbusters 8.00	-	Smash Hits Vol 7	8.00	12.50
Go Forth —	21.00	Solo Flight 2	8.00	-
Greatest Hits 8.00	12.00	Spellbound	2.50	
Green Beret 7.50	-	Spitfire 40	8.00	11.00
Gun Law 1.80	-	Spiky Harold	1.80	-
Hard Ball 8.00	-	Spy V Spy	7.50	12.00
House of Usher 2.50	-	Starquake	7.50	10.50
Hulk 2.50		Steve Davis Snooker	7.50	-
International Karate 5.50		Super Huey		12.00
Jewels of Darkness 12.50	12.50	Sun Star	7.50	12.00
Jet Set Willy 6.50	11.00	Swat	1.70	-
Knockout 2.50	-	Tomahawk	8.00	-
Last V8 2.50		Trailblazer	8.00	12.00
Leaderboard 8.00	12.50	Trivial Pursuit	12.50	16.00
Master Chess 1.80		Ultima 4	-	15.00
Mercenary Compendiutt2.50	15.00	USAAF	_	20.00
Movie Maker	14.00	Warhawk	1.70	-
Montezuma's Revenge 8.00	12.00	Winter Olympics	6.50	8.50
Prices include post and pack	king (Orde	rs of less than £5.00 plea	se add 5	0p).

Overseas add £1.00 for 1st item then 50p for each additional item. Subject to availability, all software is normally despatched within 24 Hrs. Please make cheques payable to \* COMPUTERWARE

HOMEVIEW VOME For ST Hardware & Software see other ad in Atari ST User

Atari 400, 800, 600XL, 800XL, 130XE, 520ST, 1040ST (callers welcome)

### SOFTWARE **BLANK DISCS 5.25** Cass Disc Winter Olympic £9.75 Hub rings Guaranteed, notched for double Montezumers Revenge sided use. Blank Discs 5.25 £12.95 for 10 DOS 2.5 Send Disk + 50p for FREE TRANSLATOR £13.95 £9.50 Silent Service Star Raiders II £14.75 £14.75 Raid Over Moscow £9.50 £14.75 The Tail Of Beta Lyrae £9.75 £14.75 AUTO LABELLER FOR EPSON PRINTER For DOS 2, 2.5, 3, Long John DOS, Multi Boot etc. Plus mailing labeller just £9.95 Leaderboard £14.75 International Karate Trivial Pursuit £12.50 £18.95 \$6.50 £14.95 Super Huey Green Beret £14.95 £8.75 Spin Dizzy See other advert in Atari ST User for details of Printers £8.95 Jet Set Willy £7.50 £9.50 HARDWARE ALL LATEST SOFTWARE STOCKED We cannot list all the items we stock. Lots of new software, ring for details. Muppet Learning Keyboard for 800XL, Comm 64 Only £19.95 (limited stocks) BUSINESS SOFTWARE Cass Touch Tablet 130 XE Starter Pack £45.00 Disc AtariWriter Plus Phone £37.95 130XE + Disk/D Starter Pack N/A £49.95 Phone Synfile £120.00 WS 2000 Syncalc Paperclip NA £49.95 N/A £39.95 WS4000 £163.00 UTILITIES Datari Interface inc Software £55.00 **XOS** Ultimon £49.95 Printers, Interfaces etc. Enquiries Superchip £39.95 Tripler £22.95 Welcome Call in or phone with any problems for friendly advice regardless of where purchased Phone orders sent same day – open 7 days a week: Mon, Tues, Wed, Fri and Sat Open till 8.00pm Thurs till 6.30pm. Sun 11am-3pm. 24 Hour Answer Service HOMEVIEW BBs 01-692 7767 10pm-10am 300/300 1200/1200 8bit none parity 1 stop bit Prices include VAT and FREE P&P -Overseas orders welcome CALL FOR BEST PRICES, CREDIT CARD HOTLINE AND ENQUIRIES

01-691 0207 RING HOMEVIEW NOW 296 BROCKLEY ROAD, BROCKLEY, LONDON SE4 2RA

VISA

### The Atari Mail Order Service

### DUAL OPERATING SYSTEM

This will allow you to run all known software written for the Atari 400/800 Computers on your XL/XE computer. **\$29.95** 

Graphix A.T. Atari printer interface Jaystick printer interface
Joystick RS232 Printer interface
Computers/peripherals dust cover 1029 Dot Matrix Printer
1027 L.Q. Printer
cpson LX86 + Tractor Feed
Brother 1109 NLQ Printer
1050 disk drive with software
Repair charges/(out of guarantee)
Computers
Disk Drives

 ES7.95
 NEW II
 NEWII
 NEWII

 519.95
 529.95
 52.99
 52.99
 52.99
 52.99
 52.99
 52.99
 52.99
 52.99
 52.99
 52.99
 52.99
 52.99
 52.99
 52.99
 52.99
 52.99
 52.99
 52.99
 52.99
 52.99
 52.99
 52.99
 52.99
 52.99
 52.99
 52.99
 52.99
 52.99
 52.99
 52.99
 52.99
 52.99
 52.99
 52.99
 52.99
 52.99
 52.99
 52.99
 52.99
 52.99
 52.99
 52.99
 52.99
 52.99
 52.99
 52.99
 52.99
 52.99
 52.99
 52.99
 52.99
 52.99
 52.99
 52.99
 52.99
 52.99
 52.99
 52.99
 52.99
 52.99
 52.99
 52.99
 52.99
 52.99
 52.99
 52.99
 52.99
 52.99
 52.99
 52.99
 52.99
 52.99
 52.99
 52.99
 52.99
 52.99
 52.99
 52.99
 52.99
 52.99
 52.99
 <td

For full details of utilities and games send large s.a.e. to:

### IMPEX ELECTRONICS 3 Francis Ward Close, Hill Top, West Bromwich, West Midlands B71 2PY Telephone: 021-502 1702

### **IMPROVE YOUR PROGRAMMING**

If you need to learn or improve your ATARI BASIC this is for you. Try this unique service, a correspondence course in ATARI BASIC. All lessons tailor made to your own requirements. Also programming problems solved. For details and the first lesson free send stamped addressed envelope to:-

> Roy Goring, RJG Programming Goring Grange, Brockhampton Road, Havant. Hants. PO9 1NT

### ATARI ONLY\*

### SUPPORTING THE EIGHT BIT

STOCKSOFT

### **1050 DUPLICATOR REV 4**

Based on a 6502 chip, is a replacement board for your 1050 drive. Easy 15 minute installation, compatible with both XL and XE. Gives – read and write to B/sectors, custom formats, double sectors, also true double density, and turbo-drive giving up to 18 times faster read and write. Comes complete with all hardware, software, fitting instructions. £199. Rush your order now! Or send large S.A.E. for further information.

1050 Drive with Dupe fitted only £350 POST FREE

REV 4 UPGRADES for 1050 DUPE now in stock £15

\* ABOVE ENHANCEMENTS SOLD SUBJECT TO NOT INFRINGING COPYRIGHT PROGRAMS.

BLANK DISCS Due to huge bulk purchase we are able to pass on to you these fantastic savings! Not to be confused with unlabelled manufacturers rejects as sold elsewhere these are branded "Goldstar" disks. All

100% tested & certified by manufacturer error free. 5.25 D/D £8 a box of 10 post free 3.5 S/S £16 a box of 10 post free 3.5 D/S £20 a box of 10 post free

FREE 22 PAGE CATALOGUE of all our programs both games and utilities for both tape or disk. Send large S.A.E. ORDER NOW!

## \*\*SPECIAL OFFER\*\*

The following double sided disks only £3 POST FREE

- (1) XE High Res Designer
- (2) Fig Forth (with instructions)
- (3) Sounds Amazing (digitized sounds demo)
- (4) Sexy Girl (sounds and pictures)
- (5) Icon Designer (art utility)
- (6) U-Paint (like Micro Painter) (7) Digitalised B/W Pictures Demo
- (8) Graphics Demo Disk

### SPRING SALE

All below games on disk -NEW BT & firms like US GOLD, ACTIVISION, DATABYTE – this month only £10 POST FREE

Beach Head, Mig Alley, Tapper, Kennedy Approach, Super Zaxon, Pole Pos, Bruce Lee, Goonies, Zorrow, Blue Max 2001, Knights of Desert, Crusade Europe, Raid Over Moscow, Ball Blazer, Rescue Fractilus, G.A. Road Race, Hacker, Boulder Dash 2 Mr Robot, S-V-S Island, Betaltar, Aztec, Polor Pierre, Databyte Hits

Please if possible give second choice as stocks are limited.

ATARI ONLY \* MAIL ORDER ONLY (All software and hardware sold subject to not infringing copyright.) For free 20 page catalogue of tapes and disks send large SAE STOCKSOFT 15 Woodbrooke Road, Birmingham B30 1UE

**SUNARO** 

SOFTWARE

## ARE YOU MISSING OUT? MONITOR MAGAZINE IS JUST WHAT YOU NEED!

### Filled from cover to cover with:

- Galvanising Games
- Tantalising Tutorials
- Mind-boggling Machine Code
- Lotsa Listings
- Topical Tips
- Realistic Reviews
- 16-Bit and 8-Bit Coverage

Send a cheque/P.O. for  $\pounds$ 4-00, made payable to the 'U.K. Atari Computer Owners Club', for your four issues subscription now. Or send  $\pounds$ 1-30p (which includes P&P) for a sample copy, to see what the magazine offers.

### Don't delay do it today!!

THE U.K. ATARI COMPUTER OWNERS CLUB AT4 P.O. Box 3, Rayleigh, Essex, SS6 8LR Independent User Group

A CONTRACTOR OF A CONTRACT OF	Cass	Disk		
Archers	8.50	_	Alternate Reality	Disk
Atari Aces	8.50	_	Fields of Fire	16.95
Aztec	8.50	12.75	Flight Simulator II	12.75
Boulderdash Con Kit	8.50	12.75	Graphic Arts Dept.	39.95
Crumbles Crisis 64k	6.95	8.95	Hollywood Hi Jinks	19.95
Fight Night	8.50	12.75		21.95
Fighter Pilot	8.50	10.95	Moonmist	21.95
Football Manager	8.50	10.35	Movie Maker	14.95
Gauntlet	8.50	12.75	Pawn 64k	16.95
Ghostbusters	8.50	12.75	Rick Hanson	12.75
Green Beret	7.95	12.75	Superscript	59.95
Hardball	8.50	12.75	Ultima IV	16.95
International Karate	5.95		U.S.A.A.F.	26.95
Jet Set Willy	6.95	10.95		
Jewels of Darkness 64k	12.75	40.75	Budget Cassettes	
Kennedy Approach	8.50	12.75		
Leaderboard		12.75	Alley Cat	2.95
Mecenary Compendium	8.50	12.75	Beer Belly Burt	2.95
Montezumas Revenge	12.75	14.95	Bounty Bob Strikes 64k	2.95
Platform Perfection 64k	8.50	12.75	Bubble Trouble	2.95
Raid Over Moscow	8.50	_	Caverns of Eriban	1.95
Robot Knights	8.50	12.75	Canems of Khafka	2.95
Second Knights	6.95	8.95	Collapse	1.95
Screaming Wings Shoot em Ups	6.95	8.95	Crystal Raider	1.95
Silent Service	8.50	-	Dimension X	2.95
	8.50	12.75	Dropzone	2.95
Silicon Dreams	12.75	12.75	Excelsor	1.95
Smash Hits 5	8.50	12.75	Filget	2.95
Smash Hits 6	8.50	12.75	Gunlaw	1.95
Smash Hits 7	8.50	12.75	House of Usher	2.95
Solo Flight II	8.50	12.75	LA. Swat	1.95
Spindizzy	8.50	12.75	Masterchess	1.95
Spitfire 40	7.95	10.95	Molecule Man	
Spy V Spy I	8.50	12.75	Ninia	1.95
Spy V Spy II	8.50	12.75	Ninja Master	2.95
Spy V Spy III	8.50	12.75	Thrust	1.95
Star Quake	7.95	10.95	11100	1.95
Steve Davis Snooker	8.50	10.95	PSION	
Sun Star	6.95	10.95	PSION	
Super huey	8.50	12.75	Organiser II CM	07.00
Technicolour Dream	8.50	10.95	Organiser II XP	97.50
Tomahawk 64k	8.50	_	Finance Pack	135.00
Trailblazer	8.50	12.75	Maths Pack	26.95
Trivial Pursuit	12.75	16.95	Spelling Checker Pack	26.95
Winter Olympics	6.95	8.95	Datapak 16k	26.95
				18.95
Orders over	111LES AVA TEL 25 include po	EPHONE stage plea	T software available IMEDIATELY ON RELEASE (0625) 25228 use add 50p to orders of £5 or under ue/PO's to:	
	SUNAD	0 900	TWADE /ALD	

MAIL ORDER ONLY

## Utility

HAVE you ever wanted to create Olde Worlde script to add atmosphere to your adventures? Or design graphics characters for games (the popular wargame Eastern Front uses a map made up entirely from redefined characters)?

Now you can, both quickly and easily, with my Advanced Character Editor (ACE) program – a comprehensive tool for redefining all or part of the Atari character set.

ACE is in three parts. Part 1, the main program section, is listed this month and will run as it stands. It provides a set of basic options for editing characters.

Parts 2 and 3 will be published over the next two months. These sections are in the form of subroutines to be added to the main program. The full three part program uses most of the Atari's available ram, so will only operate on machines with a mimimum of 48k.

If you are typing in the listing it is essential to use the exact line numbers as they appear in the listing, as well as entering all REM statement lines, otherwise you may experience problems when adding the next two sections.

When you have typed in the program save it to tape with the command LIST "C:" or to disc with LIST "D:ACE1". Do not use the SAVE command as this will prevent the merging of the other sections with the main program.

List ACE1 to tape or disc before running it. The Character Editor Program POKEs around a lot in the Atari's Operating System – a mistyped POKE could crash the whole machine and ruin all your hard typing work.

Part 2 will add a data command that lists the bit-mapped numbers that represent characters, as well as the facility to save and load character set data to tape, disc or printer for later inclusion in your own programs.

Part 3 is a graphic designer and animator module used to design large shapes made up of more than one redefined character. The animation section is used to create cartoon "movies" and animation sequences.

The Character Editor screen display is split into four sections called Menu, Character Set, Graphics and Pad.

The top of the screen displays the menu of valid commands. The Data, Save, Load, Animate, Colour, and Pad commands are listed in ACE Part 1, but are only used in Parts 2 and 3 of the program. If you try to access any of these commands you will not crash the program but hear a buzzer sound which is used by ACE to indicate that

# The ACE way to design your own characters

F A NEW Shows how SERIES your own character

an invalid key has been pressed.

Commands are accessed by pressing a single key, as indicated by the inverse character at the beginning of each option.

The option currently being accessed is highlighted in inverse letters on the menu.

All prompts, information or additional commands associated with each option appear at the right hand side of the menu screen.

To exit an option press the Esc key. There are one or two exceptions to this rule, but they only occur in the Pad and Animation sections.

The next part of the screen display shows the character set. When the program is first run the character set is the standard Atari set which includes letters, numbers, punctuation, graphic symbols and other symbols such as # and +. The display does not include inverse characters.

The one exception to the standard Atari set is the symbol \* which has been redefined by the program as a rectangle that acts as a cursor during the Pad module, (in Part 3 of this series). Because of this it is not recommended that you edit this symbol.

ACE supports three text modes – Graphics 0, 1 and 2. The display shows the current character in all three modes. Graphics 0 is the normal text mode on powerup with 40 characters to the line. Graphics 1 and 2 each use larger text on 20 character lines.

Graphics 1 and 2 normally support only 64 characters and exclude the lowercase and graphic symbols.

### STEPHEN WILLIAMSON shows how to create your own custom-built character set

Because of this, if you choose to edit a symbol excluded from Graphics 1 or 2 then that part of the display will be blank.

Graphics 0 is a one colour mode while Graphics 1 and 2 are five colour modes (four character colours and the background). The Graphics 1 and 2 characters are therefore displayed in four colours. A subroutine will be added next month to alter these colours.

The bottom section of the screen display is used in conjunction with the Pad and Animation options (in Part 3) to create multi-character designs and animated sequences.

### EDITING COMMANDS E: EDIT

The Edit command is the default mode, and when exiting from other options the program will return to Edit mode.

The current character is displayed on the right hand side of the Menu screen, with the CHR\$ code shown as the AtAscii character code. When the program is first run the current character is A with an AtAscii code of 65. If you use the statement:

### PRINT CHR\$(65)

then the letter A will be displayed on the screen. The AtAscii code is a slight variation on the normal Ascii codes used by most computers and communcations technology.

The SC. Code shown is the screen

-

code that is associated with the PEEK and POKE commands. If you POKE this number into screen ram the appropiate character will appear. For example, switch on your Atari and

### POKE 40100.33

type in direct mode:

The letter A will again be displayed on the screen, since address 40100 is a location within the screen ram of a 48k machine.

There is actually another set of codes – the key handler codes – which are used solely by the keyboard handler routines, and are thus not listed here.

The edit grid in the centre of the Menu display is an enlarged version of the current character. A cursor is moved around the grid by the joystick. To edit a character, press the fire button to plot or unplot single pixel blocks on the grid.

Any changes made on the edit grid are reflected in the current character. The standard Atari design for the current character remains fixed on the menu display but the character as displayed in the character set, the graphics and, if appropiate, the Pad display will be altered.

To change the current character press key E and, when prompted, enter another character by pressing the chosen key. All characters except inverse ones will be accepted, though lowercase and control key graphic characters will not be displayed in Graphics 1 or 2.

### F: FETCH

Fetch changes the current character shape to that of another character. For example, if the current character is B, then choosing character C when prompted during the Fetch option makes the shape of character B a duplicate of character C, but leaves character C intact.

### I: INVERT

This option inverts the current character.

### M: MIRROR

Provides a mirror image of the current character.

### R: RESTORE

Restores the current character to the original Atari character set design.

### W: WIPE

Clears the edit grid and erases the current character design.

### Cursor keys: MOVE

Simply use the cursor keys – without pressing Control or Shift – to move the current character shape one pixel up, down, léft or right.

Now you know how to use the basic editor functions you can type in the program and start using it.

• Next month we'll be giving you extra routines to allow you to load and save your new character sets, and also to create DATA sets for inclusion within your own Basic programs. Don't forget to order your copy of the May issue now to avoid disappointment.

> Full listing starts on Page 48

### **ATARI** OWINIERS WHAT ARE YOU MISSING?

At PAGE 6 Magazine we recently had a readers survey. Here's what some of our existing readers said.

Freat Britain"	"More appealing than any Page 3!" "Well set out - programs I have tried have been good quality" "A very well published magazine - easy reading" "Excellent and informative" "Every Atari user shouldn't be without it" "Please continue to the same quality standard"	"The mag all owners of the best com- puters should get" "Page 6 is simply the best magazine available - well done" "A well balanced and informative magazine. I may have lost interest without it!" "Indispensable!" "A very fine magazine, keep it up!" "Brill! I look forward to it"	"Just keep up the good work and long live Page 6 and Atari" "A first class magazine dedicated to Atari owners" "A good magazine and getting better" "Great magazine!" "Good value for money and full of good articles, etc." "Without doubt, the only Atari magazine worth its salt"	"It is the best magazine I have ever read (I'm not creeping, I'm just honest)" "Page 6 is marvellous, great! It is of highest possible standard - I could never miss it" "Brilliant and getting better with each issue" "The best Atari magazine for beginners" "I think it is an excellent magazine
agazine - it has helped szine that I look for- ing"	have been good quality" "A very well published magazine - easy reading" "Excellent and informative" "Every Atari user shouldn't be without it" "Please continue to the same quality standard"	available - well done" "A well balanced and informative magazine. I may have lost interest without it!" "Indispensable!" "A very fine magazine, keep it up!"	Atari owners" "A good magazine and getting better" "Great magazine!" "Good value for money and full of good articles, etc." "Without doubt, the only Atari	"Page 6 is marvellous, great! It is of highest possible standard - I could never miss it" "Brilliant and getting better with each issue" "The best Atari magazine for beginners"
ue!" agazine - it has helped azine that I look for- ing"	easy reading" "Excellent and informative" "Every Atari user shouldn't be without it" "Please continue to the same quality standard"	magazine. I may have lost interest without it!" "Indispensable!" "A very fine magazine, keep it up!"	"Great magazine!" "Good value for money and full of good articles, etc." "Without doubt, the only Atari	highest possible standard - I could never miss it" "Brilliant and getting better with each issue" "The best Atari magazine for beginners"
azine that I look for-	"Every Atari user shouldn't be without it" "Please continue to the same quality standard"	"Indispensable!" "A very fine magazine, keep it up!"	"Good value for money and full of good articles, etc." "Without doubt, the only Atari	each issue" "The best Atari magazine for beginners"
ing"	without it" "Please continue to the same quality standard"	"A very fine magazine, keep it up!"	good articles, etc." "Without doubt, the only Atari	"The best Atari magazine for beginners"
ing"	"Please continue to the same quality standard"			beginners"
d mension with	standard"	"Brill! I look forward to it"		"I think it is an excellent manazing
d manazina with	"Dage & is a well surt togeth as			and I look forward to it"
veryone from beginner	"Page 6 is a well put together magazine which has been of great use to me as an Atari user"	"Page 6 is a very interesting and enlightening magazine"	"Worth every penny!" "Wouldn't do without it - very	"Excellent magazine - I have got every one"
	"Very interesting and useful"	"Super mag"		"Good value for the money - a good read from cover to cover"
	"The reviews are very interesting and informative"		magazine I buy. Please keep up the good work"	"Excellent for reviews, games,
	"I think Page 6 is the best magazine on the market today"	ing the needs of Atari owners. It has all the ingredients of a true users	"Excellent magazine - keep up the good work"	tutorials, etc would not like to be without it. Always excited by its arrival"
own in Australia"	"A well belowed execution on and	C. The P. C. L. & Balance T. St.	"How can you improve on	"I wish I had known of its existence
	quality smudge free paper. Excellent	"Brilliant, comprehensive and very useful"	perfection?"	earlier. Keep on going, you're doing splendidly"
	"It cares for every aspect of Atari	"It is the best magazine available	"Every one a collectors item, since issue one"	"A great reader's friendly mag with a patient, equally friendly, staff"
	g, improves with each alance of content" uri mag on the market" own in Australia" agazine - very good good articles, reviews, "	ag, improves with each alance of content" "The reviews are very interesting and informative" "I think Page 6 is the best magazine on the market today" "A well balanced magazine on good quality smudge free paper. Excellent value!" "It cares for every aspect of Atari computing from beginner to expert"	"Super mag" "Super mag" "Wery interesting and useful" "The reviews are very interesting and informative" "I think Page 6 is the best magazine on the market today" "One can only praise Page 6 for fill- ing the needs of Atari owners. It has all the ingredients of a true users magazine - very good good articles, reviews, "A well balanced magazine on good quality smudge free paper. Excellent value!" "I to cares for every aspect of Atari computing from beginner to expert" "I to large for every aspect of Atari	"Very interesting and useful" "The reviews are very interesting and informative" "The reviews are very interesting and informative" "Wouldn't be without it" "Mouldn't be without it" "One can only praise Page 6 for fill- ing the needs of Atari owners. It has all the ingredients of a true users magazine, so please do not change it "A well balanced magazine on good quality smudge free paper. Excellent "I cares for every aspect of Atari computing from beginner to expert" "I to are so incomputing from beginner to expert" "Only one a just been en interesting "Only one a just been en interesting "It is the best magazine available "Only one a just been en interesting "Only one a just been en interesting "Only one a just been en interesting "It is the best magazine available "Only one a just been en interesting "It is the best magazine available "Only one a just been en interesting "Only one a just been en interesting "It is the best magazine available "It is the best

You should find PAGE 6 at your local Atari specialist but if you subscribe, we'll tell you about the special offers, disk library and much more available only to subscribers.

PAGE 6 - COMPLIMENTING AND EXPANDING THE

Annual Subscription (bi-monthly): UK £7.00 Europe £10.50 Elsewhere (Surface) £10.50 (Air) £16.00. Sample copy (UK only) £1.

e (Surface) ST16 1DR Tel. 0785 213928

P.O.BOX 54

**STAFFORD** 

WORLD OF ATARI





# Lose yourself in the magical world of Kerovnia!


MAIL ORDER OFFERS

This fascinating adventure features the most sophisticated parser around: You can type complex sentences and interact with the many characters, including some very intelligent animals.

This superb package includes a 44-page novel and a cryptic help section.

# SAVE UP TO £10

MAIL ORDER OFFERS



"The program took three man years of programming time to produce – and it shows. The Pawn is the stuff from which cults are made." – Anthony Ginn, writing about the Atari ST version in the May 1986 issue of the Atari User



Suitable for	RRP	Special reader offer	YOU SAVE	Offer including subscription	YOU SAVE
Atari 800/130 with minimum 64K plus 1050 double density disc drive	£19.95	£14.95	£5	· £21.95	£10

## TO ORDER TURN TO THE FORM ON PAGE 61

10 REN ADVANCED CHARACTER EDITOR 20 REM for Atari User 30 REA by Stephen Hilliamson 40 REM ACE PART 1 50 REM DIRITALISE 68 DIM SP\$(14), ST(8), IN\$(7), SM(11) 70 DIN ORDER(10), NAME\$(12), FILE\$(20) 80 FOR I=0 TO 10:ORDER(I)=0:NEXT I 90 REM 100 OPEN #1.4.0."K:": TRAP 5000 110 FOR L=0 TO 38:READ A:POKE 1740+L,A :NEXT L 120 START=256\*(PEEK(106)-28) 130 A=USR(1740, START, 23) :REM CLEAR SCR EEN DATA RAM AREA 140 CHAR=65:LW=30110:FTLE5="D:" 150 GRAPHICS 0: SETCOLOR 2.8.0 160 GOSUB 30000: RESTORE 580 170 SCREEN=1: SP\$=" ":REM 12 SPACES 180 POKE 752,1:REN SWITCH OFF CURSOR 190 FOR L=0 TO 62:READ A:POKE 1536+L.A :NEXT L 200 FOR L=1 TO 7:READ A:INS(L,L)=CHRS( A) : NEXT L 210 FOR L=0 TO 36:READ A:POKE 1700+L,A :NEXT L

220 POKE 209,1:POKE 1548,M

230 POKE 512,0:POKE 513.6 240 POKE 54286, 192: REM SWITCH ON DLI 250 SM=PEEK (88) +256\*PEEK (89) 260 5=PEEK(106)-21:5T=5\*256 270 FOR I=0 TO 8:5M(I+1)=5T+I#320:NEXT I 230 A=USR(1700):REM SWITCH ON VBI 290 B=0 300 SF=PEEK(559):POKE 559,0:REM SHITCH OFF SCREEN 310 CUR=SM+57:POKE CUR,84:GR=CUR:CUR1= 320 REM SET UP DISPLAY LIST 330 DLIST=PEEK (560) +256\*PEEK (561) 340 FOR I=0 TO 31:POKE 1600+I,PEEK (DLI ST+I) :NEXT I 350 DLIST=1600 360 POKE DLIST+15,130:POKE DLIST+19,13 8 370 POKE DLIST+20,6:POKE DLIST+21.7 388 POKE DLIST+22,66 390 HIBYTE=INT(5M(1)/256) 400 LOBYTE=SM(1)-HIBYTE\*256 410 POKE DLIST+23, LOBYTE: POKE PLIST+24 , HIBYTE 420 POKE 1650, HIBYTE: POKE 1651, LOBYTE 430 FOR I=25 TO 31:POKE DLIST+I,2:NEXT I

440 POKE DLIST+32,65:POKE DLIST+33,64 450 POKE DLIST+34,6 460 POKE 560,64:POKE 561,6 470 POKE 756.224 480 REM SET UP SCREEN DISPLAY 490 GOSUB 1630 500 GOSUB 2960 510 GOSUB 3120 520 POSITION 2,3:? "------530 REN CLEAR MEMORY DATA 548 DATA 104, 104, 141, 226, 6, 104, 141, 225 .6.104.104.141.254 550 DATA 6,160,0,162,0,169,0,157,78,36 ,232,208,248,204,254,6,240 560 DATA 7,200,238,226,6,76,220,6,96 570 REH DLI DATA 580 DATA 72,138,72,169,0,141,10,212,14 1.24.208 590 DATA 169.156.141.9.212 600 DATA 165,209,201,2,240,8,169,2,133 ,209,104,170,104,64 610 DATA 169,14,141,22,208,169,94,141, 23, 208, 169, 52, 141, 24, 208, 169, 186, 141, 2 5,208 620 DATA 169,0,141,26,208 630 DATA 169,1,133,209,104,170,104,64 549 REN DO DATA 658 DATA 104,162,16,76,86,228,96

### WHAT? FREE SOFTWARE!

Yes a whole disk of never before seen or heard of digitized sound and pictures for the full Atari range of computers

> Digidisk 1 for 1050 Drive Digidisk 1 ST range (1/2 or 1 meg)

Please send just £2.99 towards cost of Disc and Postage (State drive when ordering)

### SPECIAL LIMITED OFFER . . . 10 X 3.5" SS Disks. . . Only £14.95

Order now and we will fill 2 disks with public domain software (free P+P!)

Also available 1 meg memory upgrades for 520 STFM's... best price available!! Full range of hardware, software and peripherals

at amazing discounts!!!

### OUT OF THIS WORLD DEALS CHARRWOOD DUWBUTERS At down to earth prices

Please send cheques P/O to Charnwood Computers (Dept AU) 71 Gracedieu Road, Loughborough, Leics. LE11 0QF. Tel: (0509) 239892/239965

### SUPER 3D PLOTTER II By: R. Constan ©1985

### ※ 米 BEYOND BELIEF! 米 米

If you have any interest in 3D computer animation and image design, get ready to watch your so-called "game machine" out-perform every 8-bit machine on the market today! SUPER your so-called "game machine" out-perform every 8-bit machine on the market today! SUPER 3D PLOTTER II is a complete 3D image design, display, and animation package for your Atari computer. Thanks to some new and very powerful "natural" algorithms developed by Elfin Magic, detailed hi-res images can be rotated and manoeuvred at an amazing projection rate of 3 to 6 screens per second! This is the kind of animation that was considered impossible for an Atari. Believe it!! THIS PROGRAM ALLOWS MORE REAL TIME CONTROL THAN ANY CURRENTLY AVAILABLE 3D SYSTEM FOR ANY 8-BIT MACHINE. SUPER 3D PLOTTER II also contains two full-deatured memory-resident editors: Enter your images via numeric data Il also contains two full-featured, memory-resident editors: Enter your images via numeric data, or right on the screen with a joystick! Here are just *some* of the truly amazing features of this package.

- \* UNSURPASSED 3D PROJECTION SPEED \* TRUE HIDDEN SURFACE ELIMINATION AND SOLID (COLOR-FILL) PROJECTION. \* SUPER HI-RES PRINTOUT TURNS YOUR DOT-MATRIX PRINTER INTO A PEN

ONLY \$39.95

- PLOTTER \* PRICE:
- UTILITIES. FOR ULTIMATE DESIGN FLEXIBILITY

★2 EXTENSIVE EDITORS, PACKED WITH

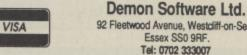
- PLEXIBILITY \* EASY DISK FILE SAVING. LOADING AND MERGING OF IMAGES. \* SCREEN 'OVERLAY' AND 'SAVE" FEATURES FOR INFINITE IMAGE EXTENSION. AND TOTAL COMPATIBILITY WITH MOST DECAMING DECOGOANS DRAWING PROGRAMS
- N.Y. RESIDENTS ADD SALES TAX. Don't be fooled by the low price! This package is usable in professional 3D C.A.D. applications, and this ad does not permit space for a fair description! Send S.A.S.E. for more into, or send check or money order to:

Elfin Magic 23 Brook Place, E. Islip, NY 11730 FOR ALL 8-BIT ATARI COMPUTERS



- SOFTWARE WITH IMAGINATION -

Available in UK and Europe only from



92 Fleetwood Avenue, Westcliff-on-Sea, Essex SS0 9RF Tel: 0702 333007 UK price £29.99 inc P&P Outside UK add £1.00 P&P. All payments in Sterling.



48 ATARI USER April 1987

## Utility

660 REN VBI DATA 670 DATA 104,169,6,160,174,162,6.76,92 ,228,173,116,6,201,1,208,17,173,114 680 DATA 6,141,87,6,173,115,6,141,88,6 ,169,0,141,116,6 690 DATA 76,95,228 700 POKE 559.5F:KEY=65:G05UB 1160:REM SWITCH ON SCREEN 710 FOR I=0 TO 7:READ D 720 POKE CHBASE+(10\*8)+1.D:NEXT I 730 DATA 255,129,129,129,129,129,129,2 55 740 REM MAIN LOOP 750 IF STICK(0) ()15 THEN POKE 77.0:605 **UB 1360** 760 POKE 694.0:POKE 702.64 770 IF PEEK(209)=2 THEN POKE 209,1:REM SYNCHRONISE DLI/UBI 780 POKE CUR, 84: FOR DEL=1 TO 2: POKE CU R.B 790 IF STRIG(0)=0 THEN GOSUB 1440 800 KEY=PEEK(764): IF KEY (>255 THEN GOS UB 820 810 GOTO 750 828 REM KEY PRESSED 830 POKE 764,255:1F PEEK(209)=2 THEN P OKE 209.1 840 IF KEY=42 THEN GOSUB 1030:605UB 10 70:KEY=255 850 IF KEY=46 THEN GOSUB 1030:GOSUB 18 80:KEY=255 860 IF KEY=56 THEN GOSUB 1030:605UB 20 60:KEY=255 890 IF KEY=40 THEN GOSUB 1030:GOSUB 28 50:KEY=255 900 IF KEY=13 THEN GOSUB 1030:GOSUB 31 90:KEY=255 910 IF KEY=37 THEN GOSUB 1030:GOSUB 33 10:KEY=255 920 IF KEY=14 THEN GOSUB 1030:GOSUB 34 90:KEY=255 930 IF KEY=15 THEN GOSUB 1030:GOSUB 36 88:KEY=255 940 IF KEY=6 THEN GOSUB 1030:GOSUB 370 0:KEY=255 950 IF KEY=7 THEN GOSUB 1030:GOSUB 388 0:KEY=255 1000 IF KEY () 255 THEN ? "[]" 1010 GOSUB 2960:GOSUB 2550:POSITION 2, 3:? " 605UB 1630 **1020 RETURN** 1030 REM VALID KEY PRESSED SOUND 1040 SOUND 0.128.10.15 1050 FOR DEL=0 TO 5:NEXT DEL 1060 SOUND 0.0.0.0:RETURN 1070 REM (0)1 1080 GOSUB 2550 1090 POSITION 2,3:? "..... 1100 POSITION 27,7:? "CHAR.?" 1110 POKE 764,255 1120 GET #1, KEY: IF KEY=255 THEN 1120 1130 IF KEY)154 AND KEY(160 THEN POSIT ION 27,8:? "GCHARACTER": POSITION 27,9: ? "NOT VALID":RETURN :REM ESC/CTRL/2 1140 IF KEY>127 THEN POSITION 27.8:? " GINVERSE NOT": POSITION 27,9:? "VALID": FOR DEL=1 TO 100:NEXT DEL:RETURN 1150 IF KEY=27 THEN GOSUB 1030:GOSUB 2

550:RETURN

1170 GOSUB 2550 1180 GOSUB 1630 1190 GOSUB 1820 1200 REM PLOT ENLARGED CHARACTER 1210 REM IN GRID 1220 CHDAT=CHBASE+(CH\*8) 1230 FOR LINE=0 TO 7 1240 DAT=PEEK(CHDAT+LINE) 1250 IF DAT-128)-1 THEN POKE GR+(LINE\* 40).128:DAT=DAT-128 1260 IF DAT-64>-1 THEN POKE GR+(LINE\*4 0)+1.128:DAT=DAT-64 1270 IF DAT-32)-1 THEN POKE GR+(LINE\*4 0) +2.128:DOT=DOT-32 1280 IF DAT-16>-1 THEN POKE GR+(LINE\*4 0)+3.128:DAT=DAT-16 1290 IF DAT-8>-1 THEN POKE GR+(LINE\*40 )+4,128:DAT=DAT-8 1300 IF DAT-4>-1 THEN POKE GR+(LINE\*40 )+5,128:DAT=DAT-4 1310 IF DAT-2>-1 THEN POKE GR+(LINE\*40 )+6,128:DAT=DAT-2 1320 IF DAT-1>-1 THEN POKE GR+(LINE\*40 )+7,128:DAT=DAT-1 1330 NEXT LINE 1340 B=PEEK (CUR) **1350 RETURN** 1360 REM MOVE CURSOR 1370 ST=STICK(0) 1380 VERT=(ST=13)-(ST=14) This is one of hundreds of programs now available FREE for downloading on licroLid 1390 HORIZ=(ST=7)-(ST=11) 1400 IF PEEK(CUR+(40\*VERT)) ()96 THEN P OKE CUR. B: CUR=CUR+(40\*VERT) : B=PEEK(CUR 1410 IF PEEK(CUR+HORIZ) () 96 THEN POKE CUR, B:CUR=CUR+HORIZ:B=PEEK(CUR) 1420 POKE CUR, 84: POKE CUR, B 1430 RETURN 1440 REM PLOT BLOCKS IN GRID 1450 REL AND UPDATE CHARACTER DATA 1460 REM DIN RAN 1470 IF PEEK(CUR)=0 THEN B=128:GOTO 14 90 1480 IF PEEK(CUR)=128 THEN B=0

1490 POKE CUR, B:FOR DELAY=1 TO 20:NEXT

1500 LINE=INT((CUR-GR)/40):ROW=LINE\*40

1520 IF PEEK (ROW) =128 THEN TOT=TOT+128

1530 IF PEEK(ROW+1)=128 THEN TOT=TOT+6

1540 IF PEEK (ROW+2)=128 THEN TOT=TOT+3

1550 IF PEEK(ROW+3)=128 THEN TOT=TOT+1

1560 IF PEEK (ROH+4)=128 THEN TOT=TOT+8

DELAY

1510 TOT=0:605UB 1030

+GR

6

1160 CHAR=KEY

1570 IF PEEK (RON+5)=128 THEN TOT=TOT+4 1580 IF PEEK(ROH+6)=128 THEN TOT=TOT+2 1590 IF PEEK(RON+7)=128 THEN TOT=TOT+1 1600 POKE CHBASE+ (CH#8)+LINE, TOT **1610 RETURN** 1620 REM POKE NEW CHARACTER TO SCREEN 1630 POSITION 27,5:? 5P\$:POSITION 27,6 :? SP\$ 1640 POSITION 27,5:? "CHR\$ ";CHAR:POSI TION 38.5:? CHR\$(CHAR) 1650 CH=PEEK (5M+238) 1660 POSITION 27.6:? "SC.CODE ":CH 1670 POKE SH+576, CH 1680 POKE 5M+580, CH 1690 POKE 5M+584.CH 1700 POKE SM+588, CH 1710 IF CH>64 THEN CH=0 1720 POKE 5M+607.CH 1730 POKE 5M+609, CH+64 1740 POKE SM+611, CH+128 1750 POKE 5M+613.CH+192 1760 POKE SM+626,CH 1770 POKE 5M+628, CH+64 1780 POKE 5M+630.CH+128 1790 POKE 5M+632, CH+192 1888 CH=PEEK(SH+238) **1810 RETURN** 1820 REM ERASE BLOCKS IN GRID 1830 FOR LINE=0 TO 280 STEP 40 1840 FOR COL=0 TO 7 1850 POKE GR+LINE+COL,0 **1860 NEXT COL:NEXT LINE 1870 RETURM** 1880 REM 1105 1890 GOSUB 2960: POSITION 30.0:? "DET" 1900 GOSUB 2000 1910 IF KEY()89 THEN RETURN 1920 CHDAT=CHBASE+(CH\*8) 1930 GOSUB 1820 1940 FOR I=0 TO 7 1950 POKE CHDAT+I,0 1960 NEXT I 1970 GOSUB 2970 1988 B=PEEK(CUR) 1990 RETURN 2000 REM SURE Y/N 2010 POSITION 27,8:? "ARE YOU": POSITIO N 27,9:? "SURE (Y/N)? " 2020 GET #1.KEY 2030 IF KEY()89 THEN GOSUB 2540:GOSUB 2970 2040 GOSUB 1030 2050 RETURN 2060 REM ..... 2070 GOSUB 2970 2080 POSITION 2,4:? " 2090 POSITION 27,7:? "CHAR ?"; 2100 GET #1, KEY 2110 IF KEY=27 THEN GOSUB 1030:GOSUB 2 550:RETURN 2120 IF KEY>127 THEN POSITION 27,8:? " GINVERSE NOT": POSITION 27,9:? "VALID": FOR DEL=1 TO 20:NEXT DEL:RETURN 2130 ? CHR\$(KEY) 2140 COPY=PEEK (SN+313) 2150 POSITION 26,7:? 5P\$

2160 FOR I=0 TO 7 2170 POKE CHBASE+(CH#8)+I, PEEK(CHBASE+ (COPY\*8)+I) 2180 NEXT I 2190 60508 1820 2200 GOSUB 1180 2210 GOSUB 2960 2220 POSITION 2,3:? "------2230 RETURN 2540 REM ERASE RIGHT HAND 2550 FOR I=4 TO 10 2560 POSITION 26, I:? SP\$; : POSITION 38, I:? " "; 2570 NEXT T 2580 RETURN 2850 REM 250033 2860 ATBASE=57344 2870 GOSUB 2960 2880 POSITION 2.9:? " 2890 FOR I=0 TO 7 2988 POKE CHBASE+ (CH\*8) +I, PEEK (ATBASE+ (CH\*8)+I) 2910 NEXT I 2920 GOSUB 1820 2930 GOSUB 1180 2940 GOSUB 2960 2950 RETURN 2960 REM UALID COMMANDS 2970 POSITION 2,0:? "[MIMATE"

2980 POSITION 2.1:? "@OLOUR" 2990 POSITION 2,2:? "DATA" 3000 POSITION 2,3:? "@DIT" 3010 POSITION 2,4:? "@ETCH" 3020 POSITION 2,5:? "UNVERT" 3030 POSITION 2,6:? "DOAD" 3040 POSITION 2,7:? "GIRROR" 3050 POSITION 2,8:? "DAD" 3060 POSITION 2.9:? "DESTORE" 3070 POSITION 2,10:? "GAVE" 3080 POSITION 30,0:? "TIPE" 3898 POSITION 38,1:? "TELCHOVE" 3100 POSITION 27,3:? "SCREEN "; SCREEN **3110 RETURN** 3120 REM SCREEN DISPLAY 3130 POSITION 16,0:? "\*\*\*\*\*\*\*\* 3140 FOR Y=0 TO 8:POSITION 16,Y:? "4": POSITION 25, Y:? ". WEXT Y 3150 POSITION 16,9:? "\*\*\*\*\*\*\*\*\* 3160 POKE 82,0 3170 POSITION 0,11:FOR I=0 TO 26:? CHR \$(I) ; :NEXT I 3180 FOR I=32 TO 124:? CHR\$(I)::WEXT I :RETURN 3190 REM TRUERT 3200 CHDAT=CHBASE+(8\*CH) 3210 605UB 2960: POSITION 2,5:? "CURNIN 3220 FOR I=0 TO 7

3230 ST(I)=PEEK(CHDAT+I) 3240 NEXT I 3250 FOR T=0 T0 7 3260 POKE CHBASE+ (8\*CH) +1, 5T (7-1) 3270 NEXT I 3280 GOSUB 1820 3290 GOSUB 1180 3300 RETURN 3310 REM MIREDE 3320 GOSUB 2960: POSITION 2.7:? "DERUS 11 3330 TOT=0 3340 FOR LINE=0 TO 7:ROW=LINE\*40+GR 3350 IF PEEK (ROW) =128 THEN TOT=TOT+1 3360 IF PEEK(ROW+1)=128 THEN TOT=TOT+2 3370 IF PEEK (ROW+2)=128 THEN TOT=TOT+4 3380 IF PEEK (ROM+3)=128 THEN TOT=TOT+8 3390 IF PEEK(ROW+4)=128 THEN TOT=TOT+1 6 3400 IF PEEK(ROW+5)=128 THEN TOT=TOT+3 2 3410 IF PEEK(ROW+6)=128 THEN TOT=TOT+6 3420 IF PEEK (ROW+7)=128 THEN TOT=TOT+1 28 3430 POKE CHBASE+ (CH#8) +LINE. TOT 3440 TOT=0 3450 NEXT LINE 3460 GOSUB 1820

### 2 BIT SYSTEMS: MUSIC PRODUCTS FOR THE 48K ATARI

### REPLAY

Replay is a complete sound sampling system that allows you to produce real speech/music on any 8-Bit ATARI: Features:

- Sample rate selectable from 6Khz to 21Khz
- Sample playback through TV/Monitor Allows samples to be used in your own
- Basic programs Supplied on cartridge, no user memory
- lo Records from Hi-Fi or external recorder
- New V2.0 Replay program with bigger option

Also included in the REPLAY PACKAGE

Digidrum: Digital drum sequencer (no ardware required), allows you to create your own Drum rhythms using 8 sampled drum sounds.

Digisynth: Simple sample sequencer (no hardware required) allows you to play tunes using sampled sounds (dog barks, guitars, voices etc.)

Echo: A real time Echo program to create special effects. Delay variable between 2ms to 1 sec.

Prices

REPLAY system (cartridge, software, Digidrum and Digisynth) only £39.95



### MIDI MASTER

A full feature MIDI interface for your ATARI, allows you take full control of synths etc.

### Features

- MIDI in/out cables for easy connection 8 Track Real time sequencer with tempo correction
- Casio CZ series voice editor (allows you
- to edit and store voices on Disk/Tape) \* Yamaha DX 100/21 series voice editor
- Music player program (allows you to play Music composer or AMS2 files, via MIDI)
   Now includes DX7 voice editor
- .
- CZ menu and split program

NB: We will be producing other voice editors for different synths, so if you own a different synth, get in touch.

### FUTURE RELEASES

To enhance MIDI MASTER to include a 16 track polyphonic sequencer.

### PRICES

MIDI MASTER (interface CABLE plus software) only £29.95

### ORDER FORM lease send me:

Replay System(s) on Disk/Tape\* Digidrum II on Disk/Tape\* Midi Master Interface(s) on Disk/Tape\* Percussion Master System(s) Disk only I enclose a Cheque/Postal Order\* (Payable to 2 Bit Systems) for £

\*Delete as applicable Send to: 2 Bit Systems, 44 Morcom Road, Dunstable, Beds LU5 4EG

### PERCUSSION MASTER

A high quality professional drumkit for the ATARI:

Features: \* External D/A and filter to ensure high quality sound, which plugs into joystick ports 1 & 2.

- 9 sampled drum sounds Polyphonic Rhythm editor using pull down
- menus and windows Capability to load new drum sounds from
- disk Includes enhanced version of REPLAY

software, allowing REPLAY owners to sample sounds with a far greater resolution. Includes digital echo program for use with the REPLAY cartridge.

- 3 Channel polyphonic 100 song entries
- Audio output via hi-fi

Name.

Address

Postcode

PRICE

PERCUSSION MASTER hardware & software £29.95

### DIGIDRUM II

A digital drum machine/sample sequencer that requires no extra hardware

### Features:

- 9 sampled drum sounds
- .
- step time pattern entry Capability to load Replay samples into any of the 9 sample positions \* KITS can be loaded or saved to disk or
- cassette
- 2 Channel polyphonic (any two drums)
- \* 100 Song entries (with complex looping) \* 32 Patterns (4-32 Beats/Bar)

PRICES DISK £6.95 **TAPE £5.95** 

## Utility

3470 605UB 1180 3480 RETURN 3490 REM HOVE UP ONE PIXEL 3500 GOSUB 2960:POSITION 30,1:? " OVE 3510 CHDAT=CHBASE+(CH\*8) 3520 FOR LINE=0 TO 6 3530 IF PAD=0 AND PEEK(84)=8 THEN POKE 84.0:POKE 85.0 3540 POKE CHDAT+LINE, PEEK (CHDAT+1+LINE э 3550 NEXT LINE 3560 POKE CHDAT+7.0 3570 G05UB 1820 3580 G05UB 1180 3590 RETURN 3600 REM MOVE DOWN ONE PIXEL 3610 GOSUB 2960:POSITION 30,1:? "==431 OVE" 3620 CHDAT=CHBASE+(CH\*8) 3630 FOR LINE=7 TO 0 STEP -1 3640 POKE CHDAT+LINE, PEEK (CHDAT-1+LINE **3650 NEXT LINE** 3660 POKE CHDAT,0 3670 GOSUB 1820 3680 GOSUB 1180 3690 RETURN 3700 REM HOVE ONE PIXEL LEFT 3710 GOSUB 2960:POSITION 30,1:? "==+13; DUE" 3720 CHDAT=CHBASE+(8\*CH) 3730 FOR LINE=0 TO 7:ROH=LINE\*40+GR 3740 TOT=0 3750 IF PEEK (ROW+1)=128 THEN TOT=TOT+1 28 3760 IF PEEK(ROW+2)=128 THEN TOT=TOT+6 3770 IF PEEK (ROW+3)=128 THEN TOT=TOT+3 2 3780 IF PEEK (ROW+4)=128 THEN TOT=TOT+1 3790 IF PEEK (ROM+5)=128 THEN TOT=TOT+8 3800 IF PEEK (ROW+6)=128 THEN TOT=TOT+4 3810 IF PEEK (ROW+7)=128 THEN TOT=TOT+2 3820 POKE CHBASE+(CH\*8)+LINE, TOT 3838 TOT=8 3840 NEXT LINE 3850 GOSUB 1820 3860 G05UB 1180 3870 RETURN 3880 REM HOVE ONE PIXEL RIGHT 3890 GOSUB 2960:POSITION 30,1:? "ETEL OUR" 3900 FOR LINE=0 TO 7:RON=LINE\*40+GR 3910 TOT=0 3920 IF PEEK (ROND =128 THEN TOT=TOT+64 3930 IF PEEK (RON+1)=128 THEN TOT=TOT+3 3940 IF PEEK(ROW+2)=128 THEN TOT=TOT+1 6 3950 IF PEEK(ROM+3)=128 THEN TOT=TOT+8 3960 IF PEEK (ROM+4)=128 THEN TOT=TOT+4 3978 IF PEEK (ROW+5)=128 THEN TOT=TOT+2 3980 IF PEEK(ROW+6)=128 THEN TOT=TOT+1 3990 POKE CHBASE+(CH\*8)+LINE.TOT 4000 TOT=0 4010 NEXT LINE 4020 IF PAD>0 AND FLG=0 AND SHF=0 THEN CE=74

4030 GOSUB 1820 4040 GOSUB 1180 4050 RETURN 30000 REM LOAD CHARACTER SET 30010 DIM ML\$(40) 30020 M=PEEK(106)-4 30030 POKE 106,M-1



INE	CHSUM	LINE	CHSUM	LINE	CHSUP
10	16031	20	16186	30	17390
40	6959	50	7490	60	5117
70	5569	80	5853	90	871
100	4527	110	7556	120	4415
130	9963	140	4768	150	5035
16Ø 19Ø	4533	170	6564	180	6583
220	7534 4021	230	7674 3769	210 240	7528 5943
250	4432	260	4189	270	6619
280	5935	290	539	300	8550
310	7104	320	12921	330	5468
340	8471	350	1960	360	6573
370	5995	380	3079	390	3985
400	4723 6790	410 440	8429 6357	420	6574
450	3923	440	2117	430	2982
490	1964	500	1994	510	1945
520	5663	530	11478	540	7882
550	9166	560	5041	570	6429
580	6468	590		600	8126
610	11694	620		630	5194
64Ø 67Ø	5510	650		660	6435
700	10593 9668	680	7761 3605	69Ø 72Ø	2560 5456
730	- 5652	740	7071	750	7500
760	3956	770	10774	780	7435
790	5336	800	7485	810	1635
820	7883	830	7632	840	8418
850	8479	860	8445	890	8450
900	8426	910	8456	920	8446
930 000	8452 4142	940 1010	8049 11706	950 1020	8097 1498
030	14829	1040	2893	1050	4517
060	3975	1070	4037	1080	1973
090	5663	1100	4513	1110	2121
120	5484	1130	20902	1140	21188
150	8624	1160	1826	1170	1973
180	1964	1190	1967 3580	1200	14712
210	12726 4136	122Ø 125Ø	8949	1230	2829
270	9181	1280	9204	1290	9261
300	9243	1310	9235	1320	9232
330	2227	1340	2208	1350	1498
360	8094	1370	2170	1380	3775
390	3780	1400	13814	1410	12782
420	4462	1430	1498	1440	16181
45Ø 48Ø	16492 4596	146Ø 149Ø	14424 7961	1470 1500	6526 6922
510	3082	1520	6498	1530	6311
540	6293	1550	6309	1560	6071
570	6059	1580	6055	1590	6055
600	5039	1610	1498	1620	17461
630	7500	1640	10309	1650	2871
660	5698	1670 1700	2863	1680	2852
690 720	286Ø 2863	1700	2868 3174	1710 1740	3070 3367
750	3368	1760	2863	1770	3174
780	3367	1790	3368	1800	2871
810	1498	1820	13195	1830	4521
840	2674	1850	3544	1860	3872

1

1

```
30040 CHBASE=256*(M)
30050 GRAPHICS 0:5EYCOLOR 2,0,4
30060 RESTORE 30090:FOR L=1 TO 36:READ
A
30070 ML$(L,L)=CHR$(A):NEXY L
30080 A=USR(ADR(ML$),M):POKE 756,M
30090 DATA 104,104,104,133,204,169,224
,133,206,162,0,160,0,177,205,145,203,2
00,208,249
```

30100 DATA 164,204,200,132,204,164,206 ,200,132,206,232,224,5,208,232,96 30500 RETURN

LINE CHSUM LINE CHSUM LI	INE CHSUM
1870         1498         1880         4041         1           1900         1928         1910         4547         1           1930         1967         1940         2092         1           1960         1345         1970         1999         1           1990         1498         2000         6660         2           2020         1876         2030         6857         2           2050         1498         2060         4361         2           2080         6145         2090         4530         2           2110         8624         2120         20963         2           2140         3385         2150         3741         2           2200         1969         2210         1994         2           2200         1969         2210         1994         2           2850         4595         2860         2092         2           2860         7695         2860         2092         2           2910         1345         2920         1967         2           2940         1994         2950         1498         3         3	INE         CHSUM           890         7776           920         3580           950         2858           980         2208           010         10567           040         1940           070         1999           100         1876           130         1972           160         2092           190         1967           220         5663           550         2278           580         1498           870         1994           900         7519           930         1969           960         10021           990         4401           020         4401           020         4401           020         3648           230         3842           240         3648           230         3842           240         3648           230         3842           240         3648           250         9336           350         6124           380         6067           410         6331     <



WANT to see your name into print? If you would like to write for us here are a few hints and tips which will give you a better chance of being accepted:

• Whatever you send us should be of general interest to other Atari users. You may find a program to tell you when your rabbit needs feeding of use, but it's doubtful that there will be a mass market for such a piece of software.

• When submitting anything always send both your article and/or program on tape or disc, rather than just on paper. If you have a printer a listed output would be preferable to a typed one. We can't accept handwritten programs, no matter how good they might be.

• Don't forget that the same applies to articles. Please send a copy of the text on tape or disc, as we use a method of typesetting directly from Atari micros.

• Avoid using non-standard tape or disc formats such as Dos 3, Spartados or increased baud rate tapes. If there is absolutely no way you can send a disc or tape of your text, you should type it clearly, double spaced on white paper. If your work stands out as being good enough we could then get it transcribed on to computer.

• While we can't guarantee the return of material sent in to us, if you enclose a stamped self-addressed envelope we will endeavour to see that your work is returned.

• Make sure that your name and address and the title of the article or program is on everything you send, including the tape or disc and each sheet of text. A phone number – preferably daytime as well as evening – would also be useful.

 Please state clearly that the submission is your own work, and that it is being offered for publication in Atari User and has not been previously submitted elsewhere.

• We prefer articles to run to between two and four pages (at about 1,000 words a page, less with diagrams and listings), or to be broken down into separate parts if they are much longer. Rates are paid per final printed word, not by how much material you actually send, so make your article clear and concise.

 If you are submitting a program you should explain fully how it works, preferably with a rough line/variable breakdown. Point out any problems which may occur during typing, and how they can be overcome.

• Aim to make your programs readable, with plently of REMs to indicate what is going on. However, never jump to a REM statement, as many people like to leave them out when typing in a listing.

• Try your program out on an unsuspecting friend. This will often throw up a problem you hadn't even considered.

• Try to avoid graphics and machine code placed in strings. Unless there is no alternative, put your machine code into data statements since Control-key graphics are very hard to enter correctly.

 Above all, remember that your submission should be interesting, informative, useful or fun, and clearly laid out.

The address to write to is: Features Editor, Atari User, Europa House, 68 Chester Road, Hazel Grove, Stockport SK7 5NY.

## HSV COMPUTER SERVICES LIMITED

### All our prices include carriage & VAT - No extras to pay!

QTY

### CONTINUOUS STATIONERY

	250	500	1000	2000	
9.5" X 11" 60 GSM Micro Perf All Edges	£2.95	£4.95	£8.95	£14.95	
TRUE A4 90 GSM Micro Perf All Edges	£5.25	£8.75	£14.95	_	
TRUE A4 100 GSM VELLUM Micro Perf All Edges	£6.50	£9.95	£16.25	-	
TRUE A4 100 GSM VELLUM Micro Perf All Edges					
(Cream, Blue or Grey	£7.25	£13.50	£25.50	-	
LABELS 3.5" X 1.5" (1 across)	-	£2.95	£4.95	£9.50	
LABELS 4.0" X 1.5" (1 across)	-	£3.25	£5.50	£10.50	
LABELS 4.0" X 1.5" (2 across)	-	£3.75	£6.50	£11.95	
LABELS 2.75" X 1.5" (3 across)	-	£2.75	£4.50	£8.50	
PRINTER RIBBONS EACH				EACH	
CANON PW1080/1186 £2.95 (	OKI MICROLI	INE 80/82/8	3	£1.50	
FROON FYANY OVAN	PANASONIC			£3.95	
EPSON LX80 £2.95 \$	SEIKOSHA G	P80		£2.75	
EPSON MX100 £2.95 \$	SEIKOSHA G	P100		£2.75	
JUKI 6100 S/S £1.50 \$	SHINWA CP8	0		£3.95	
	STAR SG10 /	SG15		£1.50	
MANNESMANN TALLY MT80/80+ £3.95 T	AXAN KAGA	1		£2.95	
Colours available: Red, Blue, Greek	n, Brown, Pur	ple and On	ange		
Drandad Dises Athense					
		1 / 100			

### Branded Discs Athana and Maxell (Boxes of 10)

MAXELL 3.5" 3.5" 5.25" 5.25" 5.25"	SSDD DSDD SSDD DSDD DSQD	£23.95 £31.95 £11.95 £14.95 £17.95	ATHANA 3.5" 3.5" 5.25" 5.25" 5.25"	SSDD DSDD SSDD DSDD DSDD DSQD	£21.95 £26.95 £7.95 £8.95 £13.95
---	--------------------------------------	--	---	--	--

### UNBRANDED LIFETIME GUARANTEE

1. 1. 1. 1								
1		QUANTITY	10	20	30	40	50	100
3.5	SS/DD	135TPI	15.50	30.00	44.00	57.00	70.00	135.00
	DS/DD	135TPI	17.50	34.00	50.00	65.00	80.00	155.00
	SS/DD	48TPI	5.95	11.00	16.00	21.00	25.00	45.00
5.25	DS/DD	48TPI	6.95	13.00	19.00	25.00	30.00	55.00
(mark	DSIQD	96TPI	7.95	15.00	22.00	29.00	35.00	65.00

### ALL DISKS SUPPLIED IN CARDBOARD BOXES WITH WRITE PROTECT TABS, LABELS AND ENVELOPES AND COME WITH OUR NO QUIBBLE MONEY BACK OR REPLACEMENT GUARANTEE.

DISKETTE STORAGE BOXES	EACH
50 X 5.25* HINGED LID	6.95
50 X 5.25* HINGED LID LOCKABLE	7.95
100 X 5.25" HINGED LID LOCKABLE	11.95
120 X 5.25" HINGED LID LOCKABLE	12.95
40 X 3.5" HINGED LID LOCKABLE	8.95
80 X 3.5" HINGED LID LOCKABLE	12.95
10 X 5.25" LIBRARY CASE	1.25
10 X 3.5: LIBRARY CASE	1.25



### HSV COMPUTER SERVICES LIMITED, 40-42 NEW MARKET SQUARE, BASINGSTOKE, HANTS RG21 1HS

HSV-

Data Preparation

**Computer Supplies** 

## Mailbag

CAN you mix the GTIA graphics modes, such as modes 9 and 11, on one screen? This is a problem to me, as they all have the same Display List code – 15.

Do I have to use a Display List Interrupt to change modes, and if so what location do I have to write to to tell Antic that I have changed modes?

I am looking for a mixed mode display like the one in Technicolour Dream. – Paul Gower, Littlehampton, West Sussex.

• As you have correctly guessed, the GTIA modes are all represented by the same Display List number – that for a Graphics 8 line.

The change in mode is effected by using location 623. If this is zero the screen will show as Graphics 8. If you POKE it with 64 you will get a Graphics 9 screen, 128 will give Graphics 10 and 192 gives Graphics 11.

This address is a "shadow" location, meaning that its value is read 50 times a second by the OS and placed into the relevant hardware register.

This means that the mode will only change between successive TV frames, thus avoiding messy glitches in the display.

To change the display "on the fly", as you want to do, you must obviously use the hardware register direct – you want to alter the mode more often then 50 times a second.

This register is located at 53275 (\$D01B), and takes the same range of values.

You can alter it during a DLI if you wish, generating the kind of mixed mode screen you want.

Don't forget that the OS will place the shadow value from 623 into this hardware register during the Vertical Blank, so each screen will begin with the mode specified in 623 until it reaches your DLI.

## Broken joysticks

DO you know anyone that sells spare parts for joysticks? I have had a number of these and it seems to be the same part that goes on all of them.

It's a shame to throw a joystick away if it can be repaired.

I would also like to know if any readers have had the same problem as me in

## Short of loose change

I RECENTLY bought a cassette version of Activision's Ghostbusters. Although the game loads and plays to a certain extent on my 800XL, there seem to be one or two abnormalities.

For instance, I am not given an account number at any stage of the game, so even when I manage to make more money than I started with, I lose it all.

Also there does not seem to be any way of getting back to the equipment section without restarting the game, and hence losing your money? – L.K. Gorton, Fife.

• You must make more than 10,000 dollars profit before you are given an account number, so perhaps you haven't got that far yet?

Once you have an account number you may use it each time you start a game to allow you to buy more equipment.

The number is personalised to your name, so make sure you type both correctly each time. trying to join the US Gold club. I wrote to the address given on one of the games twice, but have never had a reply.

dream come true

A technicolour

It seems a complete waste of time to join the club if they aren't going to bother to reply to your letters. – J.J. Smith, Leeds.

 Atari used to sell joystick repair kits, but we don't think that they are available any more.

Try contacting either Atari or one of their service centres for the part you require, which we suspect is the white plastic insert which goes between the stick itself and the printed circuit board.

Have you tried phoning US Gold about their seeming lack of response? If you haven't had any return for your 90p a quick phone call may well sort the problems out.

# Thwarting cousins . . .

I HAVE written my own text adventure game. To load it I use the CLOAD command. When my cousin comes round, he likes to play my games but he can list the program and change everything, and this annoys me.

I would like to load my games using the Start and Option keys so that they will autorun.

You have printed a program in your February 1987 issue which makes autorun. discs and I wondered if you could print one for autorunning cassettes? – Garry Hegate, Corringham, Essex. To restore family peace in Essex, just take a look at page 14. This is the first of a three part series tackling exactly the problem you outline.

You could also encode the data in your adventure programs so that your cousin won't be able to alter them so easily, or encrypt the whole program using the methods described in André Willey's article in the August 1985 Atari User.

# Assembly snags

I AM learning assembly language, and surprisingly finding it not as difficult as I thought. However, there are a few things which I don't understand. For example:

255 LDA #0 260 LDY #0 300 LOOP STA (CURPAG),Y 310 DEY 320 BNE LOOP

These few lines were taken from a program which clears several pages of memory. Could you please explain line 300?

Also the Y register is decremented below zero, so how will this clear 256 locations?

Lastly, how about a series on advanced sound techniques. All your topics covering Atari computers have been excellent, but you only covered sound very briefly in the early issues.

Incidently, anyone learning assembly language should read Assembly Language Programing for the Atari Computers by Mark Chasin, it is an excellent book. Keep up the high standards. – B. Fowler, Pen-Y-Fai, Glamorgan.

If you used the command

STA 710 the contents of the A register are stored at memory location 710.

You could, of course, replace this number 710 with a label, such as COLBAK for example. Thus, STA COLBAK could mean the same as STA 710.

The STA command can be modified in a number of ways, and indexing – which you mention – is just one of them.

This simply means that before the store command is executed, the value in the Y register is added to the address you've given.

If Y contained the number 10, for example, then STA COLBAK,Y would mean store the A register in location 720 – or 710 plus 10.

In the case you mention, Y is set to a value of zero, and as it can only contain numbers between 0 and 255 it must become 255 when it is decremented by one with the DEY command.

This means that the page of memory is cleared in the order 0, 255, 254, 253 and so on until Y is zero again and the program drops out of the loop at the "Branch if Not Equal to zero" (BNE) statement.

In this particular case, the address CURPAG is enclosed in brackets, which simply means that the location CURPAG itself contains a further address which the command will then use.

If we tried it with our COLBAK example, then the A register would not be stored in location 710, but rather in an address given at location 710.

If 710 contained the address \$1000, for example, then that location would have the value of A stored in it.

Don't forget that addresses are always stored in two bytes using the 6502's normal lo-hi format, so both CURPAG and CUR-PAG+1 will contain part of the address value to use.

Thanks for the book suggestion. Now that we have more editorial space, we'll certainly look into the possibility of running more articles on sound commands.



WE welcome letters from readers – about your experiences using the Atari micros, about tips you would like to pass on to other users... and about what you would like to see in future issues. The address to write to is:

Mailbag Editor Atari User Europa House 68 Chester Road Hazel Grove Stockport SK7 5NY

# Freezing colour

I HAVE just bought an Atari 800XL and I am not sure how to stop the colours from changing when I leave the machine alone for a while.

l am also looking for a program to store names and addresses along with phone numbers. Is such a program available on cassette? – I.J. Colquhoun, Aldershot, Hants.

• The colour change you mention is a feature called *Attract Mode*, and can be halted by pressing any key.

The database is more difficult, as there aren't any such items on cassette – mainly because the cassette system is too slow to make the idea really feasible.

That said, keep looking through the small ads in *Atari User* and other publications in case some enterprising programmer devises one.

## Pictures off screen

I HAVE an Atari 800XL and a 1029 printer. Please could you tell me how to take screen shots or to make screen dumps.

I have tried taking pictures of games from the TV, but it never works as there is always a reflection when I use a flash and it's too dark if I don't use a flash. – Neil Richardson, Camberley, Surrey.

• You can do screen dumps on to a 1029, but most of the programs that enable this (including the one we published in the September 1985 issue) work from Basic, and thus are only useful to dump your own screens and pictures.

Your best bet if you want to record your high scores, or just take pictures of the game screens to study at your leisure, is to take screen photographs. These can work very well (as you can see from our games review section), but you must follow a few simple rules.

Firstly, don't use a flash – you want to capture the image on the screen, not the pane of glass in front of it.

Secondly, remove as much outside light as possible. This means closing all the curtains and turning off all the lights.

Set up your camera on a tripod or a steady table top and line up the TV screen in the centre. Try to keep your camera the same height as the TV set and square on to the screen.

If you can freeze the game screen you should use an exposure time of between half a second and a second, but if you can't you must try to use a time of 1/15th, or better still 1/25th if your camera has that speed. Adjust the exposure (f-stop) according to the camera's light meter, or leave it on automatic.

Once you've done all that, focus the camera accurately and use a cable release to avoid any camera shake when you take the picture. You will find that practice quickly makes perfect.

# Printer comparison

I WILL hopefully be getting a printer soon. Could you tell me the difference between the 1029 and 1027 printers?

Also I would like to congratulate you on Atari User. I haven't missed one issue. – Andrew Follows, Hassocks, Sussex.

• The 1029 is a dot matrix machine, which means that its characters are made up of lots of tiny dots. The 1027, on the other hand, is a letter quality printer which works more like a typewriter – its characters are printed by an impact barrel.

The 1027 is great for sending correspondence, but is very slow (about 10 characters a second), while the 1029 is much faster but has a much poorer text quality. Also the 1029 can print graphics, which the 1027 can't.

# Monthly discs

I HAVE noticed that you no longer advertise or indeed supply discs or cassettes of programs published in Atari User. I do not subscribe to MicroLink as I cannot afford a modem at present.

Is there any way that I might obtain the discs? I am tired of typing! – H.Cowell, Hemel Hempstead, Herts.

• We stopped producing the monthly discs and tapes because there was not enough demand for them.

We might consider bringing them back if enough of you write in and ask for them. What do other readers think?



### YOUR HINTS AND TIPS

### CHIMERA

I THINK I can help James Kelly of Settle, who had a problem with the game Chimera where he was not able to open the doors.

It's quite easy. After having disposed of the first warhead you must guide the robot down the two parallel passages leading in a long straight line downwards, past the hourglass in a grey room.

You will eventually reach a wall at the bottom with a toaster blocking an entrance in it. Follow the passageway around until you get to a gap joining the two parallel passages.

There, if you have not already eaten it, you will find a loaf of bread. Take the loaf (do not eat it) and make your way back to the toaster.

Stand against the toaster and eliminate it. In the toaster's place a life saving drink will appear. Leave this and carry on along the passage until you come to another toaster. Eliminate it and this time press the button to eat the bread. Take and drink the life-saving drink that appears there.

Go back to the other life-saving drink and drink it. Enter the room and you will find a key, with which you can eliminate all four doors.

When you have finished with the key the second warhead can be made by taking the key to the padlock and picking up the padlock. It must then be taken to one of the four blue rooms. – **Robert Lane, Chaddesden, Derby.** 

### CRYSTAL RAIDER

I DISCOVERED a trick when playing Crystal Raider. If you hold down the joystick button and press Start, you can go round the screens and plan your route without getting killed by the nasties. – Mark Hodge, Slough, Berkshire.

### STARQUAKE

I THOUGHT that your readers might be interested in the following game tips.

The nearest teleport to

the planet's core in Starquake is called Whole. If a key-shaped object can be found, it will allow Blorb to open the vertical doors.

The credit card allows Blorb to enter Cheop's pyramid and also allows access to part of the game beyond the security doors.

Many people seem to be stuck at the point in Mediator where the skeletal horse appears, but I have finally made it past this screen.

The exact solution is almost impossible to explain, but it involves a lot of doubling back and moving downwards, until a horse is lined up correctly with the tree.

Here are some spells to help those stuck in Scrolls of Abadon: Walk: Allows the player to walk against the arrows.

*Ice:* Freezes the nasties momentarily.

**Resurrection:** This will give one extra life when the "game over" message is displayed. **Sparks:** This surrounds the player with an energy field which is fatal to the nasties. Flight: Jump to the next level.

Vissa: Highlights the magic discs.

Mappa: Type this then press the space bar to view the map of the whole area. – Danny Platt, Bolton, Lancs.

### MERCENARY

I HAVE just been playing Mercenary on my 800XL. I went into the elevator cage at 9:05, got the poweramp and went through a two-way transporter and arrived in a yellow hangar with two doors.

I went through the transporter again, went back to the hangar and took off. I then took the gold to the exchequer and got a big reward.

Then I had a look around in the desert outside the city and found an elevator cage with a craft inside. I kept the poweramp and went E90 in the air.

After 105,000 feet on the altimeter it wouldn't go any higher. Did I escape from Targ? – Andrew Whittock, Preston, Lancs.

## Function keys

FOR some months now I have been reading your excellent magazine and whereas I am finding it very helpful and full of information, I have one slight criticism.

The space dedicated to 8 bit users appears to be being slowly eroded by the by the ST section. I know that this is also a concern of other 8 bit users who subscribe to Atari User.

I am also having problems programming the function

keys on the 130XE. According to the Silica Shop literature, this is possible. Can you help? – J. Hayes, Borehamwood, Herts.

• As you can see, Atari ST User has this month become a separate magazine, following an overwhelming response from both ST and 8 bit owners who filled in the survey which we printed in February.

We hope that you enjoy the new Atari User and Atari ST User magazines.

As for the function keys, you can check for the Start, Select and Option keys by PEEKing location 53279 (\$D01F). You will find a number between 0 and 7 here, with 7 meaning no buttons pressed and 0 all buttons.

Bit 0 represents the Start button, bit 1 the Select and bit 2 the Option. Thus the combinations are as follows:

- 0 Start, Select and Option
- 1 Select and Option
- 2 Start and Option
- 3 Option
- 4 Start and Select
- 5 Select
- 6 Start
- 7 None

The Help key on XL and XE machines can be read by PEEKing 732 (\$2DC). A value of 17 means Help has been pressed, 81 means Shift + Help and 145 means Control + Help.

As this register holds the last pressed value, you must clear it after checking it by using POKE 732,0

# Cartridge software

ON the 800XL, what is the cartridge slot for? Can it be used for games? – R.K. Bond, Borehamwood.

 Cartridges have always been an alternative way for developers to provide software for micros. They simply contain programs in rom form rather than on disc or tape.

In fact, on the old Atari 800 there were two cartridge slots, but as this extra slot was rarely used the more recent machines have had only one.

Rom cartridges have the advantage of loading instantly and being almost indestructible. However they are more expensive to produce.

Most of the early games came on cartridge, including PacMan, Star Raiders, Missile Command, Donkey Kong – plus such things as AtariWriter, Logo, Action! and Basic XE.

Recently the cost has proved prohibitive for many games companies, but with the 65XE on the horizon we may once again see an upsurge of cartridge based software.

# Speedy service

HOW about this for service? Friday afternoon January 23 I sent for a copy of BMX Simulator for my Atari 800XL from Miles Better Software.

Imagine my surprise when there it was first post Monday morning January 26th I expected to wait at least week. Incidently, BMX Simulator is excellent. – B.G. King, Christchurch, Dorset.

# Compilations please

WHILE browsing through some very old PCWs I found a Dragon listing in a 1984 issue by one of your, in my opinion, best software reviewers – Bob Chappell. You are forgiven, Mr. Chappell, if this was indeed you!

Why not release a compilation tape and disc with all the best programs from Atari User back issues?

Finally, do you or anyone else know where I can buy copies of Thank God It's Friday and Shamus II? – Mark Kernaghan, Nottingham.

• We all have a history in this industry and Bob's no exception – whether he tries to live it down or not we aren't quite sure. At least he has a good number of years of experience at his keyboard.

What do other readers think of the compilation idea, then?

Shamus II will be out on the Americana label, or look around for an old Synapse import copy. As for the other title, we're not too

## PEN PALS

Stefan Georgsson, Kriuholar 4, 111 Reykjavik, Iceland.

loanidis Nikos, Monastiriou 979, Thesaloniki, 54698. Greece.

Raymond D. Swan, 913 N. 6th Street, Chillicothe, Illinois 61523. U.S.A.

(See also Raymond's letter elsewhere in these pages)

sure whether it has been released on the Atari. Can any other readers help?

# Keep your secrets

HERE'S a way of disguising your disc files to prevent unauthorised access.

You first have to modify the DOS.SYS file so that you can use control characters in your filenames, then you simply include the Clear Screen and the printer Cancel Line codes in your file name.

First, boot your Dos disc with Basic and then use:

### POKE 3818,0 POKE 3822,127

You may now save the modified version typing DOS, then using I for format disc and H to write out the new Dos files.

With the new Dos installed, load the file you want to protect and save it using a file name that ends with CHR\$(125) and CHR\$(24). These characters may be produced by Esc/ Shift+Clear and Control+X.

Now type DOS then A and two Returns and see what happens – amusing isn't it! If you have a printer then type \*.\*,P: when asked for the filespec information. Then just watch your printer churn out sector sizes but nothing else for your protected files.

You can still load the files

## PAL is no friend in the USA

I JUST wanted to write and let you know that I think your magazine is excellent. I have family in Great

Britain, so I have them keeping an eye out for anything to do with Atari. I was very excited when I received my first copy of Atari User – Volume 1, Issue 6.

After looking at your magazine I knew that I had to see more. I now have a copy of every issue, and I have also started a friend receiving your publication, and we have also shared our copies with other users. In fact, Atari User is fast becoming an American favourite.

I have recently visited Great Britain and was a bit disappointed in the availability of Atari software and magazines, although I must admit that things are not much better in the States.

l did notice that there are imported American Atari magazines available – do you ever plan on Atari User being available in the United States?

I have experienced a problem with some British software that I bought, and was wondering if you might be able to offer any help or suggestions.

I own an 800, and the programs that I have been having problems with are Zone-X and One Man and His Droid.

They both look like good games, and when I load them the title screens are fine – but when I try to play them the graphics bounce up and down, making play impossible.

We have tried them on other Ataris but experience the same problem. A friend suggested that the problem is within our television system, rather than in the games themselves.

Otherwise, we have found British software for the most part to be of excellent quality.

I especially enjoy your software reviews and the amount of space you provide for readers letters in the mailbag section. Thank you, Atari User, and please don't ever outgrow us dedicated 8 bit users. – Raymond D. Swan, USA. It's nice to hear from our overseas readers – keep on enjoying the magazine.

Your problem with the tapes is almost certainly to do with the TV system you use. Some American games don't run over here correctly, so the reverse is bound to also be true.

The problem is that in the UK we use a system called PAL which has 50 frames per second with 625 lines per frame.

You use NTSC, which has 60 frames per second, but with only 525 lines.

Thus, although the amount of information displayed per second is roughly the same, any program which relies on the 50 Hz timing signal will work at a different speed in America – and sometimes it won't work at all if the timing is a critical part of the program.



in the normal way yourself, so, long as you use the filename complete with the control characters – so keep a note of the names handy.

You can't alter the file names DOS.SYS, DUP.SYS or AUTORUN.SYS as those are special names that the disc system recognises.

It should be possible to modify other versions of Dos, but the POKEs will probably be different. – David Golding, Harrogate, North Yorkshire.

## Port pin outputs

PLEASE could you help me by printing the diagrams for the pin outputs on the Atari 800XL I/O ports? – Neil Richardson, Camberley, Surrey.

Although we have answered this one before, we still get a lot of people asking about these connections. You should have been keeping up with your back issues, because we have covered this issue in the gadgets series. However, just for you, here are the pin-outs one more time:

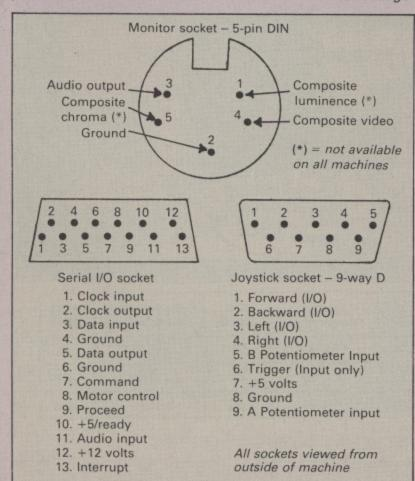
## Cartridge capers

IN REPLY to L.P. Arnold's letter in the March issue of Atari User concerning software compatibilty, I recently upgraded my 800XL (which cost £169 – yes, a victim who bought it 10 days before Atari slashed their prices) to a 130XE (which cost £50 brand new).

I have had no problems with cassettes or discs, but I have had problems with cartridges. Atari's own fit OK, but I also have Carnival Massacre on rom from Creative Sparks, and this will not fit in the cartridge port. I would therefore imagine that most if not all Creative

Sparks cartridges will be manufactured to the same specifications, and therefore will not fit. I don't know if any other third party cartridges have this problem or not.

Luckily, after visiting the Christmas Atari User Show and discussing this with a representative from Atari, he suggested removing some of the plastic casing which I did and the cartidge



now fits.

However, I cannot understand why Atari changed the location of the cartridge socket on the XE machine. It would be much better above the keyboard as in the XL model.

Finally, what is the best method for cleaning the drive head in a disc drive – are the special cleaning discs available any good, or should I get it serviced by a reputable dealer. – N. Henderson, Worksop, Notts.

• Tackling your cartidge problem first, the casings of the Creative Sparks cartridges are slightly larger than most, certainly, and Atari's suggestion is one way around the problem.

However, all Creative Sparks software is now available on budget cassette rather than cartridge, so you shouldn't have any further problems.

As you say, the port is very inconvenient on the XE, and we can only assume that this was done to clean up the design of the machine – and to make it a little bit cheaper to produce.

Cleaning drive heads is not the easiest job in the world, but the "wet" type of cleaning disc would be best. Otherwise, drop it back into a dealer who can do a full service at the same time.

## Computer courses

I WAS reading in the March issue of Atari User about the Hampshire man, Mr. Roy Goring, who is running a computer correspondence course.

I have a daughter who is eleven years old and I would like her to have lessons in programming her Atari 800XL computer. She has had it 14 months now, and has certainly not programmed it to its full extent.

She has tried to type in some of the programs from your magazine but has not had a lot of success. If possible, could you please let us know Mr. Goring's address so I could write to him about a possible course for her?

Also, we have bought your magazine since January 1986, but we get it delivered from our local newsagent. Does this qualify us as an Atari User subscriber, and thus for the special reader offers? – Robert Courtney, Thongsbridge, Huddersfield.

Roy Goring can be contacted at RJG Programming, Brockhampton Road, Havant, PO9 1NT. Tel. 0705 451214. He should be able to help you out with your typing problems too.

Unfortunately, the special offers are only available with our subscription orders, so you don't qualify at the moment.

That said, if you compare the cost of subscribing with the cost of ordering each issue from a newsagent, you will find you have been paying more for each issue than you needed. Subscription copies can also arrive up to a week before many newsagents have theirs on the shelves.

# Running the gauntlet

COULD anyone tell me when Gauntlet is coming out for the 8 bit Ataris? – Mark Hodge, Slough, Berkshire.

• That's simple – by the time you read this Gauntlet should be out. See our feature article on the game elsewhere in this issue.

## MicroLink

ALL program listings in Atari User are now available for free downloading on MicroLink, the UK's fastest growing electronic mail service. They join hundreds of programs already available on Britain's national on-line database.



Robico

oftwa

© 1986

**RICK HANSON** 

A Machine Code Adventure

## A classic adventure - available on the 8 bit Atari for the very first time!

Rick Hanson met with universal acclaim when it was released for the BBC Micro and Electron. Now it's available on disc for your Atari. As Rick Hanson, Special Agent, your mission is to assassinate the evil General Garantz.

MAIL ORDER OFFERS

NDIUM EDITK

With 230 locations, 70k of text, and a more advanced parser, this top-quality adventure is better than ever!

Save £10

Special offer price £9.95 - a saving of £5!

## Now - the COMPLETE Mercenary Compendium

MAIL ORDER OFFERS

Here's all you need to get the last ounce of fun and excitement out of one of the most talked-about games of 1986. This is what this package contains:

Escape from Targ. A unique combination of flight simulation, adventure and arcade action, PLUS high speed 3D vector graphics! You crash-land on planet Targ's Central City and you have but one aim - to escape!

Targ Survival Kit. For help when you need it most. Includes maps of Central City and its subterranean complexes. And a novelette, "Interlude on Targ", with more hints and tips.

The Second City. Thought you'd got away? Then load in this extra data set and think again! No hints or clues this time - you're on your own!

Suitable for	Product	Format	RRP	Special reader offer	YOU	Offer including subscription	YOU SAVE
Atari XL/XE	Rick Hanson	Disc	£14.95	£9.95	£5	£18.95	83
Atari XE/XL*	Mercenary Compendium	Таре	£14.95	£12.95	£2	£17.95	63
Atari XE/XL*	Mercenary Compendium	Disc	£17.95	£14.95	£3	£19.95	£10

## TO ORDER TURN TO THE FORM ON PAGE 61

This is the game you'll want to play . . . and play . . . and play . . .

RS

MAIL ORDER OFFERS

(And with 3,000+ questions, it'll keep you happy for months!)



MAIL ORDER OFFERS



Only for the Atari 400/800XL, 130XE



At last – the world's most fashionable board game comes alive on your Atari. And it makes the most of the Atari's sound and graphics to take on an entirely new dimension. Now it can ask you to Name that Tune. Easy? Not when it's played backwards! Order through this special offer and you'll save £2 off the recommended retail price. Take out a subscription at the same time and save £5.

Suitable for	Product	Format	RRP	Special reader offer	YOU SAVE	Offer including subscription	YOU SAVE
Atari XL/XE	Trivial Pursuit GENUS EDITION	Tape	£14.95	£12.95	£2	£21.95	£5
Atari XL/XE	Trivial Pursuit GENUS EDITIO	Disc	£19.95	£17.95	£2	£26.95	£5

TO ORDER TURN TO THE FORM ON PAGE 61


## Two top adventure trilogies for you to play

Award-winning software house Level 9 has extensively re-written some of its best-selling adventures, and released them in two trilogies: Jewels of Darkness and Silicon Dreams.

MAIL ORDER OFFERS

In the Jewels of Darkness trilogy you start with Colossal Adventure, containing all the treasures, creatures, rooms and puzzles of the mainframe original.

In Adventure Quest you must discover the Old Roads to the Dark Tower, Fortress of the Demon Lord. Only there can you defeat him. There's magic in the air in Dungeon Adventure. Can you discover the treasure while facing the perils of skeletons, carniverous jellies and orcs?





MAIL ORDER OFFERS

You save £6 when you buy one of these packs or £14 if you buy both

The first adventure in the Silicon Dreams trilogy is Snowball. You awake from suspended animation to find your spaceship on a collision course with Eden. In Return to Eden you must prevent the defence robots from destroying your ship. You have lost your memory in the Worm of Paradise, and you may have to join the governing party to regain it.

### Each features:

- Over 600 illustrations
- New language interpreter
- Huge 1,000 word vocabulary
- Multi-command sentences
- Ultra fast response times
- 64 page novel and 12 page guide

Suitable for	Product	Format	RRP	Special reader offer	YOU SAVE	Offer including subscription	YOU
Atari 800 (disc requires minimum 64k plus 1050 double density drive)	Jewels of Darkness	Disc	£14.95	£11.95	£3	£20.95	£6
	Jewels of Darkness	Таре	£14.95	£11.95	£3	£20.95	£6
	Silicon Dreams	Disc	£14.95	£11.95	£3	£20.95	£6
	Silicon Dreams	Таре	£14.95	£11.95	£3	£20.95	£6
	Both	Disc	£29.90	£21.90	83	· £27.90	£14
	Both	Таре	£29.90	£21.90	83	£27.90	£14

## TO ORDER, PLEASE USE THE FORM ON PAGE 61

S ATARO USER MAIL ORDER OFFERS	ATARI				
<text><text><text><text><text></text></text></text></text></text>	Use of the second se				
Annual subscription       (*) £ p         New       UK & EIRE (sterling only) £12 7001 Europe £15 7003 Overseas (Airmail) £30 7004         Commence with       issue         Renewal       UK & EIRE (sterling only) £12 7002 Europe £15 7701 Overseas Airmail £30 7702         Back Issues       1986 Mar 7015 Apr 7016 May 7401 June 7402 July 7403 Aug 7404 Sept 7405       1987 Jan 7409 Feb 7410 Mar 7411         £1.25 UK & Eire £1.75 Europe £1.75 Europe £1.75 Europe £3.25 Overseas       New	p       Jewels of Darkness/ Silicon Dreams       with Without         sub*       sub         Jewels of Darkness Disc       £8.95       £11.95       7035/7036         Jewels of Darkness Tape       £8.95       £11.95       7037/7038         Silicon Dreams       Tape       £8.95       £11.95       7041/7042         Both       Disc       £15.90       £21.90       7043/7044       Image: Disc         Both       Tape       £15.90       £21.90       7045/7046       Image: Disc         See page 60 for format       *       *       Only if accompanied by a subscription order or renewal         One product:       Add £3 for Europe £5 for Overseas       Both:       Add £6 for Europe £10 for overseas         Both:       Add £6 for Europe £10 for overseas       Image: Disc       £6.95       £9.95       7047/7048       Image: Disc         Atari XL/XE Disc       £6.95       £9.95       7047/7048       Image: Disc       Image: Disc       Image: Disc         * Only if accompanied by a s				
Back Issue Magazine Bundle £4.90 UK May 1985 -Nov 1985 7032 £5.90 Europe £13.90 Overseas Airmail	Trivial Pursuit       With Without         sub *       sub         Atari XE/XL       Tape       £9.95       £12.95       7089/7090         Disc       £14.95       £17.95       7091/7092         * Only if accompanied by a subscription order or renewal         Add £2 for Europe/£4 for Overseas				
Dust Cover         £3.95 UK         £4.95 Europe/Overseas         800XL         7060         Binder         £4.95 UK; £6.95 Europe; £11.95 Overseas Airmail         7029	Mercenary Compendium With Without sub * sub Atari XE/XL Tape £5.95 £12.95 7083/7084 Disc £7.95 £14.95 7085/7086 * Only if accompanied by a subscription order or renewal Add £2 for Europe/£4 for Overseas TOTAL				
Send to: Database Publications, FREEPOST, Europa House, 68 Chester Road, Hazel Grove, Stockport SK7 5NY. (No stamp needed if posted in UK) Please allow 28 days for delivery Order at any time of the day or night Telephone Orders: 061-429 7931 Orders by Prestel: Key *89, then 614568383 MicroLink/Telecom Gold 72:MAG001	Payment: please indicate method (  Payment: please indicate method (  Access/Mastercard/Eurocard/Barclaycard/Visa  No.  No.  Cheque/Eurocheque made payable to Database Publications Ltd.  Name Signed  Address				
Don't forget to give your name, address and credit card number ENQUIRIES ONLY: 061-480 0171 9am-5pm	Post Code Tel AT4				

### **Brand NEW Atari SOFTWARE!**

WORLD CHAMPIONSHIP BOXING - Disk ONLY 29.95 (The best boxing game we have yet seen) (M/C)

GALACTIC CRESTA – Cass. £5.50 Disk £6.50 (Excellent cross between Phoenix and Cresta) (M/c)

Two game pack: SPACE GUNNER + MUTANT BATS. Space game and breakout type game. Cass. £2.50 - Disk £4.00 (M/C)

Special tape copy utility, left in basic, so you can alter text, examine adventures etc Cass. or disk £4.99

FREE MACHINE CODE GAME WITH ORDERS OVER \$10.00

Make Che ques/P.O.s payab C. THOMASSON 6 Wilmslow Avenue, Astley Bridge, Bolton BL1 7AX Send SAE for full lists

## **BARGAIN TIME !!**

HUGE DISCOUNTS ON ALL ATARI HARDWARE AND SOFTWARE

ST's FROM £230 inc VAT (With 5 FREE games, utilities & demo disks)

> Contact **ONLINE SYSTEMS**

Unit 1, Causeway Industrial Units, Maldon, Essex CM9 7LJ

Phone: 0621 58676 or 891074 Anytime FOR YOUR BARGAIN PACKAGE

### **PROM PROGRAMMER**

Universal model programs 2732 (21v and 25v), 2764, 27128 and 27256 (21V and 12.5V). Fast programming algorithm on 2764 and above. Commands to read, program, verify, checksum, check empty, save to and recall from disc and to examine and edit the contents of proms. £90.00. UV eraser £30.00.

### **CENTRONICS PRINTER INTERFACE**

Buffered printer interface works with all known word processors etc. The buffer frees you to get on with other work as well as actually speeding up the printing process. Available in three buffer sizes 7K £69.00, 15K £79.00 and 23K £89.00 (7K is about enough for 3 pages).

### **NEW FAST LOADER**

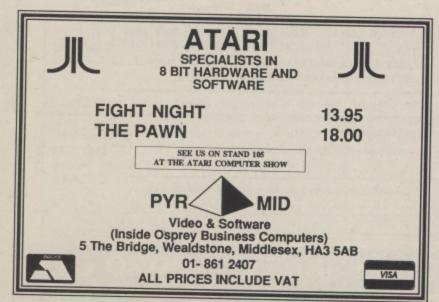
Reduce the loading time of nearly all of your tapes by re-recording them at a faster data rate (up to 52% faster). Totally new significantly enhanced program. £9.00,

### HARDWARE UTILITIES

Blank cartridge boards (normal and bank switched), cartridge simulators and other utility boards also Prices fully inclusive. All products suitable for the 800/XL/XE range. Send SAE for further details.

S. TERRELL


17 Cock Close Road, Yaxley, Peterborough PE7 3HJ.



### 62 ATARI USER April 1987

## **ADVERTISERS INDEX**

2 DIT OVOTEMO	
2 BIT SYSTEMS	
A5 & I	26 & 27
LENTEC	-
CHARNWOOD COMPUTERS	48
CHIPS	
COMPUMART	248.05
CUMPUTERWARE	10
CUT PRICE SUFTWARE	00
K.E. DAVIES	62
K.E. DAVIES. DEMON SOFTWARE.	
HSV COMPUTER SERVICES	
HOMEVIEW VIDEO	
LADBROKE COMPUTING	
MICRO MEDIA	
MICROMAII	
MIDCOMM INTERNATIONAL	
MILES BETTER SOFTWARE	10
MONITOR	4.4
ONLINE SYSTEMS	
PAGED	40
PYRAMID VIDEO	00
RJG PROGRAMMING	
REDESIGN	00
RUBICO SOFTWARE	
SILICA SHOP	
SOFTWARE EXPRESS	64
STOCKSOFT	2
STORTSOFT	
SUNARO SOFTWARE	8
S TERRELI	
S. TERRELL	62
C. THOMASSON	62
YORK COMPUTER CENTRE	10



### LET US REVITALISE YOUR ATARI !!

Give your 8-bit Atari new powers control with our exclusive range Designed for versatility, with easy- only by your imagination. Featured in the popular ATARI USE TESTED AND GUARANTEED – sim Ideal presents for the computer b applications for children or han 10 DAY MONEY BACK GUARAN	e of quality to-write sof ER Magazin ply plug in uff who has dicapped i	gadgets. tware, their applications are limite e series – now available BUILT, CA and GO III swanthing and with many	ed
Light switch 2-channel Mains controller Programmable keypad Musical stylus keyboard Model controller – 2 channel	\$9.50 \$32.50 \$22.95 \$18.50 \$17.50	Model controller – 4 channel 16-channel digital interface Sound operated Joystick switch Joystick printer interface	\$25.00 £10.50 £15.00 £13.50
Also available In KIT FORM. Prices I details of these and other unusual AVAILABLE ONLY FROM OURSELVE TAKE IN ARTWORK	hardware	and Postage Send SAE for Ill alt	ated

Telephone: 0423 880520

RINTED CIRCUIT BOARD DESIGN, MANUFACTURE AND ASSEMBLY

<b>THEOREM AND AND AND AND AND AND AND AND AND AND</b>	PRINTER RIBBONS         Mixed types for quantity breaks         1 off if ordered with other products         2+ 5+ 12+         Atari XMM & SMM         1029         3.70         3.10         290	MM 100
Unbranded 5½/4″ Discs         Certified lifetime warranty         hub rings, envelope, labels         Prices per 10 Discs         10+       30+       50+         SS/DD       6.50       6.00       5.50         DS/DD       7.50       7.00       6.50         SM 5½/4″       Lifetime Guarantee       SS/DD       10.30       9.90       9.60         DS/DD       12.50       12.20       11.90       14″ Monitors £12.00       14″ Monitors £15.00         M 3½″       Lifetime Guarantee       SS/DD       20.50       20.30       20.00         DS/DD       25.50       25.30       25.00       14″ Monitors £15.00         Unbranded 3½″       Discs       SS/DD       17.00       16.00       15.00         DS/DD       19.00       18.00       17.00       16.00       15.00	Red Brown Blue Green         4.90         4.60         4.20           Canon PW1156/1080         3.20         2.70         2.50           Red Brown Blue Green         4.70         4.20         3.90           Centronics GLP         3.50         3.00         2.80           Red Brown Blue Green         4.95         4.65         4.25           Epson FX/MX/RX 80         2.80         2.40         2.20           Red Brown Blue Green         4.00         3.30         3.10           LX 80         2.80         2.40         2.20           Red Brown Blue Green         4.00         3.30         3.10           Juki 5510         2.80         2.40         2.20           Red Brown Blue Green         4.00         3.30         3.10           Juki 5510         2.80         2.40         2.20           Red Brown Blue Green         4.00         3.30         3.10           6100 MS         2.30         1.90         1.70           Kaga KP 810/910         3.20         2.70         2.50           Red Brown Blue Green         4.70         4.20         3.90           Shinwa CP 80         3.80         3.00         2.80           Star Ge	MM 50 MM 80
Disc CareDiscs with 15ml cleaning solution5¼" Head Cleaner5,003½" Head Cleaner5,005¼" Disc DoublerUtilise reverse side of single sideddiscsAccurate position guide£5.50Dept. ATA.Next day delivery available.Please ask for details.All prices inc. of P & P UK only.Please add 15% VAT.	Plain, fanfold, micro perf edges           Size         Weight1000's         Price per bax           gsm         per box 1 box 2 bxs+           11 x 91/2         60         2         14.40         13.60           80         2         17.80         16.30           EXACT A4         70         2         24.00         21.30           11/2/s x 91/4         90         1         15.20         12.70           Computer Labels         Price per 1000         Sprocketfed         1.000         2.000+           70 x 36         4.20         3.80         3.90	MM 40 Disc Boxes MM 100 51/4 x 100 11.70 MM 50 51/4 x 50 8.70 MM 80 31/2 x 80 11.90 MM 40 31/2 x 40 8.50 All MM boxes anti-static with lock All MM boxes anti-static with lock 0707 52698

MILES	BET	TER	SO	TW	ARE
221	Cannock R	oad, Chad	smoor, C	annock.	

	innoon i	rouu,	ondusinoor	, canno
Stat	ffs WS1	1 2DD	. Tel: (05435	5) 79099

US GOLD	Cass.	Disc	DIC
Platform Perfection	8.95		Fig
Hardball + Asylum	6.00		Tor
Asylum + Super Zaxxon	6.00		
Beer + Dropzone +Caverns	6.00		NO
Atari Aces	8.95		Me
Shoot 'em up	8.95		Sec
Solo Flight 2	8.95	10.95	Me
Summer Games	0.00	10,95	
Arcade Classics	7.95		DA
Silent Service	9.00	10.95	Bou
Temple of Apshai Trilogy	0.00	11.95	Spy
Ultima IV		16.95	Gra
Questron		11.95	Azt
Decision in the Desert	11.95	16.95	Gre
Raid Over Moscow	7.95	11.95	Spy
Hardball	6.95	10.95	Mo
Fight Night*	7.95	11.95	Bou
Beach Head II	1.85	11.95	
Leaderboard	7.95	11.95	Spy IM/
Super Huey	8.95	11.95	Gre
Battalion Commander	0.90	11.95	INF
Field of Fire		11.95	
Vietnam			Hite
Gauntlet*	0.05	11.95	Hol
Alternate Reality II*	8.95	11.95	MA
ENGLISH SOFTWARE	0	16.95	Kic
Smash Hits Vol. 5	Cass.	Disc	Vaç
Smash Hits Vol. 6	8.95	12.95	Las
Smash Hits Vol. 7	8.95	12.95	Nin
ACTIVISION	8.95	12.95	S.V
Decathlon	Cass.	Disc	Mol
Ghostbusters	8.95		Cry
CODE MASTERS	8.95		Gur
BMX Simulation	Cass		RA
Red Max	1.99		Jew
DOMARK	1.99	-	Silic
Trivial Pursuit	Cass	Disc	The
ELECTRIC DREAMS	12.95	16.95	GR
	Cass.	Disc	Trai
Spindizzy ARIOLASOFT	8.95	12.95	BUI
	Cass.	Disc	Star
Pinball Construction Set Music Construction Set		10.95	SYS
		10.95	Inte
Cut N Paste		22.95	P.S
Touch Down Football		12.95	The
Paperclip		40.00	AUI
Racing Destruction Set	0	12.95	Swi
MIRRORSOFT	Cass.	Disc	SEC
Spitfire 40	8.95	11.95	Zax
*Phone for availability			Poo

Staffs \	<b>NS11</b>	2DD.	Tel: (05435) 79099			
IGITAL INTEGRATION ighter Pilot omahawk	Cass. 8.95 8.95	Disc 10.95 12.95	TYNESOFT Jet Set Willy	Cass. 7.95	Disc	NOVAGEN
			Winter Events Rally Speedway ROM only	7.95	10.95 8.95	Phantasie I PSION
OVAGEN	Cass.	Disc	ST SOFTWA	DE		3D Chess
lercenary econd City	7.95 5.35	10.95			-	MIRRORSO
lercenary Comp. Pack	12.95	14.95	ARIOLASOFT Print Master	Cass.	Disc	Strike Force
reicenary comp. Fack	12.95	14.95	Sky Fox		27.00	Art Director
ATABYTE	Cass.	Disc	BATTERIES INCLUDED		22.95 Disc	SIERRA
oulderdash	8.95	12.95	Degas		34.95	Kings Ques Black Caulo
by V Spy II	7.50	12.50	Degas Elite		69.95	SYSTEM T
iraphics Art Dept	1.00	19.00	BAINBIRD	Cass	Disc	Internationa
ztec	7.95	12.95	The Pawn	Cass	22.95	FIRST SOF
ireatest hits	8.95	12.95	Star Glider		22.95	dBase II
py V Spy I	8.95	12.95	Jewels of Darkness		17.95	OD000 II
ontezuma's Revenge	7.95	12.50	Silicon Dreams		17.95	
oulder Dash Construction Kit	8.95	12.95	INFOCOM		Disc	520 \$
py V Spy III* MAGINE	8.95	12.95	Hitchhikers Guide to the Galaxy		22.95	520 \$
	Cass.	Disc	Leather Goddess of Phobus		24.95	1
reen Beret	£7.95	-	PSYGNOSIS		Disc	E
FOCOM	Cass.	Disc	Arena		25.95	
itchhikers Guide to the Galaxy ollywood Hi Jinks	/	22.95 22.95	Deep Space		29.95	
ASTERTRONIC	Cass.	Disc	Brataccus MICRODEAL		29.95	
ick Start	1.99	Disc	MICRODEAL Time Bandits Major Motion Karate Kid II		Disc	Ata
agas Jackpot	1.99		Major Motion		24.95 17.95	
ast V8	2.99		Karate Kid II		22.95	
linia	2.99		Shuttle II		22.95	
WAT.	1.99		SUBLOGIC		Disc	
Iolecule Man	1.99				39.95	Roa
rystal Raiders	1.99		Flight Simulation II COMPUTER CONCEPTS Back Pack		Disc	noe
lún Law	1.99		Back Pack		45.00	
AINBIRD	Cass	Disc	Fast Basic		79.00	(
ewels of Darkness	12.95	12.95	GLENTOP	Cass.	Disc	
ilicon Dream	12.95	12.95	GFA Basic		£55.95	
he Pawn	-	16.95	ACTIVISION		Disc	All prices are
REMLIN GRAPHICS	Cass.	Disc	Music Studio		27.95	Discost
rail Blazer	7.95	11.95	Little Computer People		29.95	Please a
UBBLE BUS	Cass.	Disc	Paintworks		32.95	Please make
tarquake YSTEM 3	7.50 Cass.	11.95	US GOLD		Disc	'MIL
ternational Karate	5.50	Disc 10.95	Winter Games		22.95	mit
.S.S.	Cass.	Disc	Leaderboard Leaderboard Tournament	0.05	22.95	Phone or writ
heatre Europe	Ca33.	12.95	Silent Service	8.95		I HOIR OF HIT
UDIOGENIC	Cass.	Disc	Super Huey		22.95 17.95	ANLESS
wift Spread sheet	ouoo.	22.95	Championship Wrestling		22.95	-
EGA	Cass.	Disc	Alternative Reality		22.95	
axon	7.95	7.95	World Games		22.95	2
boyan	7.95	7.95	Super Cycle		22.95	Т
			oopar ofaro		22.00	

	-
2	
OVAGEN ercenary Compendiums	Disc
hantasie II	22.95 22.95
SION Cass. D Chess	Disc 22.95
IRRORSOFT	
trike Force Harrier rt Director	22.95 44.95
IERRA	
ings Quest II lack Cauldron	27.95 27.95
YSTEM THREE SOFTWARE ternational Karate	19.00
RST SOFTWARE	
Base II	109.00
HARDWARE 520 STFM + Mono Monitor £499	~
520 STFM +Colour Monitor £699	.00
1040 STF Now only £599.00 Epson LX86 Printer £247.25	
XC12 cassette unit £34.00	Carl Marrie
Atari 1027 Printer £125 Atari 1029 Printer £125	
Atari 1030 XE Computer £99.9	9
SPECIAL OFFER	
Atari 1050 Disc Drive +	
Beach Head II disc + Road over Moscow disc £125.0	0
520 STFM only £399.00	
(includes FREE Int Karate)	
prices are correct at time of going to pres or Visa orders welcome.	s. Access
Please add £1 per item for overseas on lease make Cheques or Postal Orders pay	ders
	form with range
'MILES BETTER SOFTWARE'	
none or write for comprehensive stock list and ST software + hardware	for Atari
WHILE	ISA
STOCKS LAST	
TRADE ENQUIRIES WELCOME	
PHONE FOR DETAILS	

Ł

## IEMORY 12Kbytes RAM (520ST-M, FM) 024Kbytes RAM (1040ST-F) 92Kbytes ROM 28Kbytes external plug-in ROM optio

- ARCONTECTURE Motorole 68000 Central Processing Unit (CPU) with a clock speed of 8MHz 16-bit acternal date bus 32-bit internal date bus 24-bit address bus 8-32-bit date & address registers 7 levels of interrupts 56 instructions 14 addressing modes 5 data types

- data types MA (Direct Memory Acces al time clock as standard

## RAPHICS ull bit-mapped display elette of 512 colours

pelette of \$12 colours
 Using Atart Monitors (on 520 & 1040):
 640-400 high resolution - monochrome
 640-200 medium resolution - 4 colours
 320-200 low resolution - 16 colours
 80 column text display (40 col low res)
 Using Domestic TV (on 520):
 640-200 medium resolution - 4 colours
 320-200 low resolution - 4 colours
 320-200 low resolution - 4 colours
 40 columns × 25 line text display

- Sound And the text display Sound And the sound channels frequency programmable 30Hz 125KHz programmable volume wave & dynamic envelope shaping programmable attack, decay, sustain, release Musical Instrument Digital Interface (MIDI) \*MiDI allows connection of synthesisers etc.
- high precision 2 button control free with 520ST-FM/1040ST-F non slip bell motion sensor non slip bell for easy cleani

**IOUSE** 

MIDI out (5 MIDI in (5 V DC (active low) 3 RS232C 50 to 19 2 11.3 M lge port tput (520ST-FM)

- RF output (52051-+ W **DPERATING SYSTEM** TOS with GEM environment in ROM hierarchical file structure with sub-directories and path names user interface via GEM, with self user interface via GEM, with self
- , command functions windows + icons esizing, re-positioning and era n menus (selected by mouse) ial device interface

## RS-232C serial modem port 8-bit parallel printer port MIDI port (also for networkin VIS2 temport

### KEYBOARD

ad + cursor key & key click resp reduces CPU o

## STANDARD SOFTWARE \* GEM desktop + TOS operating syst \* ST BASIC interpreter/language syst

## **ONLY FROM SILICA**

is situated in Sidcup and we have 4 retail outlets at Sidcup, Orpington, Lion House Court Rd) and Selfridges (Oxford Street). We have eight years experience of Atari products any other UK company, and are well established as the UK's No.1 Atari specialist. With 1 er of over SS million and in excess of 70 staff, we provide unbeatable service and support. Wr call facilities which you will find invaluable during your Atari computing life and most of these available ONLY FROM SILICA. We suggest that you read through what we have to offer ecide where to purchase your Atari ST.

before you decide where to purchase your Atari ST. FREE STARTER KIT - Only From Silica When you purchase any Atari ST keyboard, you will not only receive the best value for money computer on the market, but you will also roceives the following from Atari Corporation as part of the package. "BASIC Language Disk" BASIC Manual 'ST Owners Manual 'TOS/GEM on ROM If you buy your ST from Silica Shop, you will also roceive: "McCohrome - colour graphics program" 'Ist Word - Word Processor in addition, we at Silica would like to see you get off to a flying start with your new computer, so we have put together a special ST STARTER KIT worth over £100, which we are giving away FREE OF CHARGE with every ST computer purchased at our normal retail prices. This kit is available ONLY FROM SILICA with a dis aimed at providing users with a valuable introduction to the word of computing. We are continually upgrading the ST Starter Kit, which contains public domain and other licensed software, as well as books, megazines and accessories all relevant to ST computing. Heturn the coupon below for full details.

Integratines and accessiones all relevant to ST computing. Return the coupon below for full details. DEDICATED SERVICE department of five full time Atari trained technical staff. This has is totally dedicated to service department of five full time Atari trained technical staff. This is of the highest standard. A standard of servicing which we believe you will find ONLY FROM SILICA. In addition to providing full servicing facilities for Atari ST computers. TMD RAM UPGRADE: Our upgrade on the standard Atari 520ST-FM keyboard will increase the memory from 512K to a massive 1024K. It has a full 1 year warranty and is available from Silica at an additional retail price of only 566.95 (+VAT = 5100).

Increase the memory from 512K to a massive 1024K, it has a full 1 year warranty and is available from Silica at an additional retail price of only £86.96 (+VAT = £100). **TV MODULATOR UPGRADE:** Silica can upgrade the 1040ST-F to include a TV modulator so that you can then use it with your TV set. This is an internal upgrade and does not involve any untidy external boxes. A cable to connect your ST to any domestic TV is included in the price of the upgrade which is only £49 (inc V4T). The upgrade is also available for early \$20ST computers at the same price. **THE FULL STOCK RANGE - Only From Silica** We aim to keep stocks of all Atari related products and our warehouse carries a stock of £14 million. We import many software titles direct from the USA and you will find that we have new releases in advance of which is only is something you will find is available ONLY FROM SILICA. **AFTER SALES SUPPORT - Only From Silica** Reat assured that when you buy your ST from Silica Shop, you will be fully supported. Our free mailings give news of releases and developments. This will help to keep you fully up to date with what's happening we have the in addition, our sales staff are at the end of a talephone line to etchical advorce of news of releases and developments. This will help to keep you fully up to date with what's happening we have the two dire addition, our sales staff are at the end of a talephone line to esvice all of your Attri requirements. If you purchase an ST from Silica and would like any programming or technical advice, we have that shaff and the systems specifically decicated to providing after sales service on Atari ST received ONLY FROM SILICA. **FREE CATALOGUES - Only From Silica** 

In the both the state and updates and states enjoy an exceptionally high level of support. This can be cerved ONLY FROM SILICA. **TREE CATALOGUES - Only From Silica**Silica Shop, we recognise that serious users require an in-depth information service, which is why we all free newstetters and price lists to our ST owners. These are up to 49 pages long and are crammed the technical details as well as special offers and product descriptions. If you have already purchased an 1 and would like to have your name added to our mailing list, please complete the coupon & return it to a 1 and would like to have your name added to our mailing list, please complete the coupon & return it to a the information service is available ONLY FROM SILICA. **PREE OVERNIGHT DELIVERY - From Silica**Not orders are processed through our computer within 24 hours of receiving them. Most hardware dreas are sent by the overnight METRO couries revice FREE OF CHARGE to customers within the UK, his method helps to ensure minimum delay and maximum protection. **PRECE MATCH - Only From Silica**If the sales support, will be enough to make you buy your Atari equipment from Silica Shop. If however, are is something you wish to purchase, and you find one of our competitor's name, address an adeptore provider you with our competitor's name, address an adeptore provide you with our competitor's name, address an adeptore provide you with our normality match the offer (on a 'same orduct - same price' hasi's and still provide you with our normal free delivery. We realise that we are not see only company who will match a competitor's price. HUCA well will receive ONLY FROM SILCA. We don't and you to go anywhere else for your Atari products. So shop at Silica, the UK's No1 Atari Specialist.

SIDCUP (& Mail Order) 1-4 The Mews, Hatherley Road, Sido	01-309 1111
LONDON	
Lion House (1st floor), 227 Tottenham	Court Rd, London, W1
Selfridges (1st floor), Oxford Street	-629 1234 ext 3677 London, W1A 1AB

computers is reflected in the pri-is a mere £259 (inc VAT). This v AAM, as well as a modulator an iomestic TV. The price does not you buy your 5205T-M from S Silica 'ST Starter Kit'. During 19 512K RAM, as e. If you wish to take advantage of the massive range offware available for the ST range, you will need to purchase vice. Attri have two floppy disk drives available, a 's Mbyte (49 and a 1Mbyte model S199. Full details of these drives, the Attri 20Mbyte hard disk are available on request. If re a later date, the mouse may be purchased separately. If required

ATAR



The \$205T-FM with \$12K RAM and free mouse, represents a further breakthrough by Atari Corporation in the world of high power, low cost personal computing. This model is the latest addition to the ST family, and is not only powerful, but compact. It is priced at only 2399 (inc V4T) a level which brings it within the reach of a whole new generation of computer enthusiasts. When purchased from us, it comes with the FREE Silica 'ST Starter Ki's ee paragraph on the left. To make the 520ST-FM ready for use straight away, Atari have built into the keyboard a '6 megabyte disk drive for information storage and refrieval, allowing you easy access to the massive range of disk based software which is available for the ST. This new computer comes with all the correct cables and connections you will need to plug it straight into any standard domestic television set. You do not therefore have to purchase an Atari monitor. If you do require a monitor however, these are available with the 520ST in the following money saving packages:

### 520ST-FM Keyboard Without Monitor 520ST-FM Keyboard + High res mono mo 520ST-FM Keyboard + Low res colour mo 520ST-FM Keyboard + Med res colour mo - £399 (inc VAT) onitor - £499 (inc VAT) onitor - £599 (inc VAT) onitor - £599 (inc VAT)

se the 520ST-FM has its own power and, there are no measy external ad oard, there are no messy external adaptors to clutter up your space. You are left with only one mains lead, serving both the drive and the computer. You couldn't ask for a more stylish and

Mr/Mrs/Ms: Initials: Sumame:

The 104 unless

MOST-F Keyboard + Low res col monitor MOST-F Keyboard + Med res col monitor te 1040ST-F Keyboard + Med res col monitor te 1040ST-F Compared with a mouse controller RAM. It has a 1Mbyte double sided disk mer, both built into the keyboard to give a is with only new series land. £799 () £899 ()

