

ATARI ASBR

Vol. 3 Vol. 8

December 1987

£1.25

RIGHT ON TARGET?

The latest launch from Atari is put to the test

UTILITY: Colour highlight your text cursor

GAME: Face the challenge of the Christmas maze

DIY: Liven your party with Atari-controlled disco lights

ACTION · EXCITEMENT · DESTRUCTION IT IS THE WAY OF THE



DISTRIBUTED BY: N.M.C. LTD., 2 IFFLEY ROAD, LONDON W6 0PA. TEL: 01-846 9701



For subscription details please send a S.A.E. to:

KONAMI SOFTWARE CLUB

Bank Building, Bank Street, Newton Abbot, Devon TQ12 2JL.

KONAMI HELPLINE 0626 56789

Contents



Vol. 3 No. 8 December 1987

Managing Editor:

Derek Meakin

Group Editor:

Alan McLachlan

Features Editor:

Peter Davidson

Production Editor:

Peter Glover

Editorial Assistant:

Neil Fawcett

News Editor:

Mike Cowley

Technical Editor:

André Willey

Advertisement Manager:

Tony Nowell

Advertising Sales:

John Snowden

Nora Lawton

Editorial: 061-456 8383

Administration: 061-456 8383

Advertising: 061-456 8500

061-480 0171 Subscriptions:

Telecom Gold: Telex:

72:MAG001

265871 MONREF G

Quoting Ref. 72:MAG001

Prestel Mailbox: 614568383

Published by: Database Publications Ltd, Europa House, 68 Chester Road, Hazel Grove, Stockport SK7 5NY

ABC | 33,573 January-June, 1986

Subscription rates for 12 issues, post free:

£18 - Europe (incl. Eire)

£33 - Overseas (Airmail)

ISSN 0266-545X

"Atari User" welcomes program listings and articles for publication. Material should be typed or computer-printed, and preferably double-spaced. Program listings should be accommpanied by cassette tape or disc. Please enclose stamped, selfaddressed envelope, otherwise the return of material cannot be guaranteed. Contributions accepted for publication by Database Publications Ltd will be on an all-rights basis

© 1987 Database Publications Ltd. No. material may be reproduced in whole or in part without writen permission. While every care is taken, the publishers cannot be held legally responsible for any errors in articles, listings, or advertisements.

"Atari User" is an independent publication and Atari Corp (UK) Ltd are not responsible for any of the articles they contain or for any of the opinions expressed.


News trade distribution: Europress Sales and Distribution Limited, Unit 1, Burgess Road, Ivyhouse Lane, Hastings, East Sussex TN35 4NR. Tel: 0424 430422.

News All the latest from the ever-changing world of the 8 bit Atari. Top Twenty An up-to-date guide to the month's top-selling Atari software. Coloured cursor Quickly find your cursor on the screen with this useful utility. 13 Reviews Our evaluation team takes a look at the latest software releases. Star Trak An in-depth evaluation of a brand new concept in games control. Snowball 19 Can you help Snowy the snowball escape from the devious maze? Printshop Companion 23 Enhanced printing at your fingertips with this Broderbund upgrade. USR functions 25 The final part of our explanation of the powerful USR command. Hints and Tips *30* Get more enjoyment out of your games with valuable readers' help. XE Games System We take a look at Atari's latest additions to the 8 bit range. Gadgets 34 Have festive fun with disco lights controlled by your Atari. 39 Keystick How to make joystick movements look like keyboard entries. Rouloc More amazing exploits with our resident Atari adventurer. Five Liners Prize-winning mini programs sent in by our clever readers. Mailbag The chance to get your news, views and name in print. 53 Software Solutions Our resident expert helps to solve your programming problems. Get it Right II! 56 The machine code secrets behind last month's superb utility.

It operates at 4 million instructions per second.

It's the world's fastest microcomputer.

It has been voted the 1987 microcomputer of the year.



- At an operating speed of 4 million instructions per second just about everything you do happens instantly. With this kind of power at your fingertips the advantages are enormous.
- Already Archimedes* has won the British Microcomputer of the Year award, a clear winner against the other two finalists, the Amstrad 1512* and the Amiga 500*

- In addition to BBC Basic V, high level languages such as 'C' and 'Pascal' can be used for specialist applications fully exploiting the computer's outstanding power, graphics
- The huge potential of Archimedes doesn't stop there. The 310M with its built-in PC emulator can run Lotus 1.2.3* D BASE III* MS-WORD* and other popular business programs available under MS-DOS*
- With prices starting at £749 exc. VAT for the 305 with mono monitor and rising to £1035 exc. VAT for the 310M with colour monitor, the Archimedes 300 series represents unparalleled value for a computer system of such capability.

Please send me an information with a list of dealers.	REQUEST — — — — — — — — — — — — — — — — — — —
Name:	
Address:	
Postcode:	
Postcode:	
Tel: Tick here for written detail	ting dealers.
Tel: Tick here for written detail	

Written quotation available on request from participating dealers who are licenced credit brokers.

ATARI UK caused a big stir at the MotorFair in Olympia by setting up a computer games stand.

Centrepiece of the stand, which embarrassed show organisers admitted was the best visited in the whole exhibition, was a line of racing cars inside which youngsters could play Pole Position.

An Atari spokesman said: "We believe that many of the 300,000 people who go to the show are fathers with children under 10. We saw this as a perfect opportunity to introduce our games system to these youngsters, many of whom might never have seen them before.

"The organisers said we had one of the most exciting exhibits. It became virtually an entertainment area for the youngsters.

"We believe the introduction of the new games machine this Christmas has opened up a new market place to us. The youngsters of that market place certainly responded enthusiastically at this show", said the spokesman.

Atari in top gear at Motor £1.3 million deal brings big Email expansion

A MASSIVE expansion of MicroLink, Britain's fastestgrowing electronic mail service, is now being planned following the completion of a £1.3 million contract with Telecom Gold.

MicroLink - which has a section specifically for Atari users - was launched in April 1985 as a means of encouraging people to start exploring the exciting new world of electronic communications.

It became an instant success - and not only in Britain. Computer users in

Europe, the Middle East and Australasia call the Micro-Link service, which is housed on a Prime 750 computer in Telecom Gold's top security London head-

As part of the new deal, the service is being transferred to a machine that is four times more powerful the Prime 9955.

"The phenomenal development of MicroLink has meant that we have now outgrown the computer that has served us so well in the last two and half years", said MicroLink chairman

Derek Meakin.

"The new machine will give us much greater flexibility. It will allow us to provide a much faster service, introduce a variable charging structure to meet the different needs of our users, and make possible the installation of many new and exciting facilities"

Parallel interface for Ataris

A LEADING supplier is aiming to make Atari 8 bit users fall in love with its new internal add on.

The Computer House Universal Parallel Interface Device, or Cupid, will cost £39.95 and could open up the 8 bit machine to the world.

A series of handlers will be produced by Computer House (01-731 1276) to enable the interface to work with modems, printers and Midi, using a standard 25-way D socket. With a rom support system, the interface will be fully programmable.

Cupid is just one of a number of products on the cards as Computer House steps up its support for the 8 bit range.

A Help menu will be on offer which allows the user to put all the instructions about a program in a form which can be pulled up by a single keystroke.

CH boss John May said the company was importing a growing selection of software from the US.

A 130XE high resolution designer is on the cards which will work very well with CH's Snapshot.

Also to be released is Word Magic, which John May describes as a word processor with built-in graphics. It will cost £17.99.



Pictured after signing the £1.3 million deal are Telecom Gold general manager Clem Jones (seated left) and head of MicroLink Derek Meakin. Looking on, from left, are MicroLink sales and marketing manager Mike Hayes, Telecom Gold sales and marketing head Philip Madden, MicroLink joint managing director Michael Meakin, MicroLink marketing director Peter Brameld, Telecom Gold northern sales manager David Bromley and Micro-Link systems manager Tim Clarkson.

Software developers rapped

ATARI 8 bit micro users are being given a raw deal by some software developers according to Essex-based retailer Clive Pulman.

His firm, Trybridge, has sold computer software for more than four years and Pulman says he has had particular difficulty getting a regular supply of new titles for Atari 8 bit machines.

"The amount of new programs coming available is pathetic", said Pulman. "The machines have so much potential it is a pity that software houses are not picking up on them the way they should"

Pulman says that although Americans have about 2,000 Atari 8 bit programs to choose from, Britain is limited to "a few hundred - of which many are re-issues of old titles that don't fully utilise the machines' capabilities".

One major software house was quick to deny the situation is as grim as Pulman describes it. US Gold marketing and product manager Richard Tidsall told Atari User: "Currently we have 65 games available on licence from America, which isn't bad for just one publisher.

'American buyers may have a greater choice, but what is suitable for them may not be suitable for us"

But there is good news for users - Atari UK is back in the software market itself with Twilight Zone and has another 20 rom cartridge games due for release.

SOFTWARE EXPRESS Ltd.



NEW RELEASES!!!

ALTERNATE REALITY (THE DUNGEON)	DISK	£19.99
GUILD OF THIEVES	DISK	£19.95
KNIGHT ORC	CASS	£14.95
KNIGHT ORC	DISK	£14.95
DRUID	CASS	£7.95
DRUID	DISK	£12.95
THE LIVING DAYLIGHTS	CASS	£9.95
THE LIVING DAYLIGHTS	DISK	£14.95
THE LIVING DATLIGHTS	CASS	£8 95
ARKANOID	DICK	C14 05
ARKANOID	DISK	214.95
DARG	CASS	23.99
DARG	DISK	£7.99
IOE & THE NUCLEAR CAVERNS	CASS	£3.99
JOE & THE NUCLEAR CAVERNS	DISK	£7.99
002		

SPECIAL OFFERS!!!

CONVERSATIONAL FRENCH	ASS ASS SK ART ART ART ISK ISK
ONLY £5.00 EACH !!!	ISK
POLE POSITION	SS

TRIVIAL PURSUIT

THE ULTIMATE COMPUTER BOARD GAME FOR THE ATART C/D £14.95/£19.95

XLENT SOFTWARE 10-PRINT-ALLOWS YOU TO PRINT, EDIT FONTS AND DUMP GRAPHIC 8 SCREENS-TO A 1029 PRINTER.....(DISK) £14.95

THE FIRST XLENT WORD PROCESSOR
"ANTIC" MAGAZINE AWARD WINNER FOR 1987....... (DISK) £29.95

MAGAZINES - BACK ISSUES STILL AVAILABLE - PHONE FOR DETAILS

ATARI 130XE COMPUTER/XC12 DATA RECORDER PACK INCLUDING JOYSTICK AND 6 PROGRAMES!...... £139.9.

DAILOIME (Property	- ADVANCED SPREADSHEET	£19.95 £49.95
SYNFILE (DISK)	- ULTIMATE FILING SYSTEM	£49.95

THE ONE STOP ATARI SHOP


This Advert was typeset on an Atari ST using Fleet Street Publisher, and output to a Qms PS800+ Laser Printer.

O.S.S PRODUCTS

THE WRITERS TOOL (ROM)	£69.00
BASIC XL (ROM)	£59.00
BASIC XE (ROM)	£79.00
MAC/65 (ROM)	
BASIC XI. TOOLKIT	£29.95



ATARI ST'S AVAILABLE FROM £259.00 PHONE



SEND OR PHONE FOR OUR LATEST PRICE LIST ATARI V.C.S /XL/XE 520/1040 (PLEASE SPECIFY)

BOOKS

DE RE ATARI - A GUIDE TO EFFECTIVE PROGRAMMING	£17.00
ATADI TECHNICAL REFERENCE NOTES	£17.00
ATARI 130XE HANDBOOK (XL/XE BASIC MANUAL)	£8.95


OTHER BOOKS AVAILABLE - PHONE WITH REQUIREMENTS



DEALER and OVERSEAS Enquiries Welcome

514-516 Alum Rock Road, Alum Rock, Birmingham. Telephone: 021 328 3585 212-213 Broad Street, Birmingham. Telephone: 021 643 9100

News



Be a back seat

BACK seat driving takes on a new dimension in Speed Run, one of a series of Christmas releases from Red Rat.

Unlike most racing games, the player's point of view is behind an animated driver who turns corners and changes gear on command.

Red Rat (061-835 1055) says it is the most ambitious motor driving game ever written for an 8 bit machine.

The object is to complete the various stages of a motor rally in a Ford Sierra RS Cosworth with its fivespeed gearbox.

The company also has two double packs ready for release.

In the first, Planet Attack is paired with Mad Jax.

driver

The former is a multispeed, 3D scrolling shoot 'em up in which the player must guide a craft on a mission to destroy a series of outposts guarded by vicious aliens.

Mad Jax gives a bird's eye view of an armoured tank which must negotiate a desert road and a city, taking on all opponents along the way.

The second double pack features platform adventures Burglar Bill and Pothole Panic.

All Red Rat pre-Christmas releases are being sold at £7.95 on cassette and £9.95 on disc.

Colour-coded discs

A RANGE of 5.25in coloured discs for Atari computers has been announced by Centec.

The discs, which come in five colours, have been produced as a result of customer demand for an easier way to identify their data discs from program or back-up discs.

John Taylor, managing director of Centec (0689 35353), told Atari User: "Single colour discs have been causing problems for our customers. Now that they have a choice of colours it is possible for them to store data on red discs, back-up discs on green and program

discs on blue.

"With the addition of yellow and black it gives the customer greater flexibility in storage identification".

DTP PACKAGE

A £20 desktop publishing package for Atari 8 bit machines is scheduled for release in the new year.

US software house XLent – now half-owned by Software Express (021-328 3585) – has put together on disc Typesetter and Rubber Stamp.

Typesetter helps with page layout, while Rubber Stamp is essentially a font designer.



Ξ	Ε		
THIS	LAST	TITLE (Software House)	PRICE
1		DECATHLON Firebird	1.99
2	6	FEUD Mastertronic	1.99
3	2	180 Mastertronic	2.99
4	16	DIZZY DICE Players	1.99
5	4	GAUNTLET US Gold	9.95
6		MONKEY MAGIC Alternative	1.99
7	3	MILK RACE Mastertronic	2.99
8	5	ON CUE Mastertronic	2.99
9	•	HOVVER BOVVER Mastertronic	1.99
10	15	LEADERBOARD US Gold	9.95
11	V	STORM Bulldog	1.99
12	3	SILENT SERVICE Microprose/US Gold	9.95
13	•	DRUID Firebird	9.95
14	•	RED MAX Code Masters	1.99
15	14	BOULDER DASH II First Star/Prism	2.99
16	•	INVASION Mastertronic	1.99
17	•	FOUR GREAT GAMES Micro Value	3.99
18	•	FOOTBALL MANAGER Addictive	1.99
19	Y	LIVING DAYLIGHTS Domark	9.95
20		FOUR GREAT GAMES 2 Micro Value	3.99
		Compiled by Gallup/Microscope	

Decathlon retains the first position for another month, but there are eight new and re-entries in the chart. The highest entry is the new Monkey Magic from Alternative. Watch out for Micro Value's two compilations which also enter the

chart in time for Christmas.

HOW many times have you been editing a program on screen, then looked away for a minute, looked back and couldn't find the cursor? Well here's a program that tracks the normal cursor with a coloured player missile.

It will help you find it in a screen full of text or you could even use the cursor to indicate an INPUT from the keyboard by changing its colour after each entry.

The new cursor shows up particularly well in reverse video strings, where it is often easily lost during editing. It's visible on any Graphics 0 screen in Basic, Dos or Assembler, and will also appear in the text window. It will remain even if you press Break or System Reset.

There are two versions of the program: Program I creates an AUTORUN.SYS file on any Dos disc, while Program II creates an AUTOBOOT cassette. Type in the program you need and use the Get it Right II! checksum to correct any typing errors.

If you use disc save your program as a master, then Run it. It will proceed to create a .SYS file to disc which will boot into memory on power-up.

Tape users should save a copy of the program as a master, put a cassette in the recorder, rewind it and press Record and Play together. Run the program and, when you hear two beeps, press Return to save your autoboot version to tape. When the program ends, switch the computer off and rewind the cassette.

Getting the coloured cursor is now just like booting a game: Press Play, hold down Start and switch on. When you hear the beep, press Return, and after about 15 seconds the coloured cursor will appear. Remember to stop the cassette.

The cursor colour is initially set to orange/red, but you can alter this in either program by changing the 240 – line 1050 of Program I, line 1040 of Program II – to any number from 1 to 255. Some of the colours available are given in the panel below If you want to

POKE	COLOUR
710,1	Black
710,54	Pink
710,64	Purple
710,94	White
710,164	Green
710,242	Red/Brown

Pokes to give different colour to the cursor

Lost in your listings?

Colour your cursor with this superb utility from David Steele

change the cursor colour once the program is loaded it is controlled by poking 705 with an even number from 0 to 254. For even better effects, try altering the text colours by poking 709 and 710.

If you wish to use player-missile graphics in your program, switch off the coloured cursor and when you have finished with them enter POKE 54279,4:POKE 53277,3 before switching them back on.

The coloured cursor boots from disc or cassette into page 6 and the program itself occupies the lower half of of this area of memory. The upper half is used as player 1 in double-line resolution mode. For machine code enthusiasts, Program III is the assembler source listing of the disc version. Program IV shows the changes necessary for cassette booting.

The program is protected against the Reset button and the Break key meaning that once installed the only way to totally disable it is to turn the power off. If at any time you lose the colour of the cursor press Reset to bring it back.

The cursor can be affected be poking directly into the code that controls it. Some useful ones are given in panel above.

Listing I: Program to create AUTORUN.S YS disc file.

10 REM COLOURED CURSOR 11 REM BY GLOBAL COMPUTER SERVICES 12 REM (c) ATARI USER 13 REM DISC AUTOBOOT 20 GRAPHICS 0: POSITION 9,11 30 ? "Setting up AUTORUN.SYS" 40 OPEN #1,8,0,"D:AUTORUN.SYS" 50 RESTORE 1000 60 READ D: IF D<0 THEN 80 70 PUT #1, D:GOTO 60 80 CLOSE #1 90 POSITION 15,13:? " ALL DONE ": END 100 REM --1000 DATA 255,255,0,6,127,6,165 1010 DATA 12,141,22,6,165,13,141 1020 DATA 23,6,169,21,133,12,169 1030 DATA 6,133,13,76,24,6,32 1040 DATA 0,0,169,4,141,7,212 1050 DATA 169,3,141,29,208,169,240 1060 DATA 141,193,2,173,36,2,141 1070 DATA 126,6,173,37,2,141,127 1080 DATA 6,169,7,162,6,160,60 1090 DATA 76,92,228,216,169,0,168 1100 DATA 153,128,6,200,16,250,173

1110 DATA 240,2,208,50,169,46,141

1120 DATA 47,2,169,4,205,191,2 1130 DATA 240,6,166,87,208,34,240 10 CP1 (Y) 100 CUS (1) 1110 GU5 (X) 1000 EE8 (L) 11 CT1 (0) 1120 GVD (T) 12 CX1 (X) 1010 EY3 (S) 1130 HHU (K) 1140 G9A (S) 13 D21 (0) 1020 FQN (M) 20 RUK (6) 1030 FQQ (3) 1150 GJ8 (8) 30 DOG (4) 1040 DPA (Y) 1160 FEW (Q) 40 RF7 (2) 1050 P1Y (2) 1170 HK2 (7) 50 TCW (H) 1060 FJH (V) 1180 GW2 (W) 60 FWK (N) 1070 GW5 (5) 1190 ENO (A) 70 4AM (F) 1080 FWK (6) 2000 CXP (G) 80 LV6 (A) 1090 HY9 (K) 2010 DOP (A) 90 8H1 (G) 1100 N2H (0) 2020 D2P (G)

POKE	ACTION		
752,1	Cursor off		
752,0	Cursor on		
53277,0	Remove colour		
53277,3	Restore colour		

Pokes that affect the cursor

Listing II: Program to create
AUTOBOOT cassette file.

Ø REM COLOURED CURSOR

10 REM COLOURED CURSOR 11 REM BY GLOBAL COMPUTER SERVICES 12 REM (c)ATARI USER 13 REM CASSETTE AUTOBOOT 20 GRAPHICS 0:POSITION 9,11 30 ? "Setting up CASSETTE BOOT" 40 OPEN #1,8,128,"C:" 50 RESTORE 1000 60 READ D: IF D<0 THEN 80 70 PUT #1,D:GOTO 60 80 CLOSE #1 90 POSITION 15,13:? " ALL DONE ": END 100 REM ---1000 DATA 0 1010 DATA 1,0,6,13,6,169,60 1020 DATA 141,2,211,24,96,169,4 1030 DATA 141,7,212,169,3,141,29 1040 DATA 208,169,240,141,193,2,173 1050 DATA 36,2,141,115,6,173,37 1060 DATA 2,141,116,6,169,7,162 1070 DATA 6,160,49,76,92,228,216 1080 DATA 169,0,168,153,128,6,200 1090 DATA 16,250,173,240,2,208,50 1100 DATA 169,46,141,47,2,169,4 1110 DATA 205,191,2,240,6,166,87 1120 DATA 208,34,240,6,169,24,166 1130 DATA 123,240,26,24,101,84,10 1140 DATA 10,168,162,3,169,60,153 1150 DATA 131,6,136,202,16,249,165 1160 DATA 85,10,10,105,46,141,1 1170 DATA 208,76,-1 2000 REM --2010 REM The '240' in line 1040 is 2020 REM the initial cursor colour



8									
9	10	CP1	(Y)	100	CUS	(P)			
9	11	CT1	(0)	1000	L1X	(5)			
3	12	CX1	(X)	1010	CYW	(F)	1110	ENJ	(P)
8	13	D21	(0)	1020	F2R	(K)	1120	GUV	(1)
į	20	RUK	(6)	1030	F5E	(0)	1130	F7S	(J)
8	30	4HX	(2)	1040	R25	(P)	1140	GVU	(8)
3	40	313	(N)	1050	G08	(V)	1150	PGH	(G)
3	50	TCW	(7)	1060	FJD	(3)	1160	FCS	(0)
3	60	FWK	(2)	1070	HDX	(E)	1170	YHK	(H)
3	70	4AM	(5)	1080	HMV	(6)	2000	CXP	(N)
3	80	LV6	(W)	1090	GF4	(T)	2010	DOP	(H)
ı	90	8H1	(R)	1100	FJV	(N)	2020	DZP	(N)
и	100								

PROGRAM BREAKDOWN 20-50 Set up screen and open file Copy program data to file Close file, report all done Close file, report all done

MACHINE CODE 470-690 Install coloured cursor into the disc or cassette init vector. This protects against Reset 730-930 Define the player-missile area and turn it on. The cursor colour is set here, but it can be changed at any time. The position of the player is set during Vblank, so that routine is installed 970-1060 Erase the cursor from its current position 1080-1090 Check whether the coloured cursor is required 1110-1120 Force the player-missile to appear, and also set double-resolution mode. This is done in every Vblank because a change of graphics mode will alter SDMCTL without warning 1170-1300 Test to see if a GR.O screen, GR.O text window or if no GR.0 screen showing at all. Also decide the vertical position of the player-missile 1360-1560 Draw the cursor into the player, and position it horizontally. The final exit is to any other Vblank code that may have been

```
Listing III: MAC65 Source code.
                                          0280 VVBLKD = $0224
                                          0290 SDMCTL = $022F
10 ; LIST#D: SOURCE LISTING
                                          0300 BOTSCR = $02BF
20 ;
                                          Ø31Ø PCOLR1 = $Ø2C1
30;
     Coloured cursor for XL/XE
                                          0320 RUNADR = $02E0
40 ;
           DISK VERSION
                                          0330 CRSINH = $02F0
50 ;
                                          0340
60;
     By David Steele
                                          0350 HPOSP1 = $0001
70 ;
      (c)ATARI USER
                                          0360 GRACTL = $0010
80 ;
                                          0370 PMBASE = $0407
90
                                          0380
0100 ; This program will create an
                                          0390 SETVBV = $E450
0110; AUTORUN.SYS file on a Dos
                                          0400
Ø120 ; format disc.
                                          0410
0130
                                          0420
0140 ;
                                          0430 PLAYER = $0680
0150 ;
                                          0440 ;
0160
         .OPT NO LIST
                                          0450
                                                   *= $0600
0170 ;
                                          0460 ;
0180
    ; BEGIN
                                          0470 ; Program runs here when loaded
0190
                                          0480
0200; <This is a MAC65 source file>
                                          0490 START
0210
                                          0500 ;
0220 DOSINI = $0C
                                          0510 ; Intercept DOS init vector to
0230 ROWCRS = $54
                                          0520 ; re-enable cursor after Reset
0240 COLCRS = $55
0250 DINDEX = $57
0260 SWPFLG = $7B
                                                              Turn to Page 10 ▶
```

Utility

10 Atari User December

```
;enable players
                                           1110
                                                    LDA #$2E
                                                                                               Listing IV: Modifications to

◆ From Page 9

                                                    STA SDMCTL ; in single res
                                           1120
                                                                                               Listing III to create a
                                            1130 ;
                                                                                               cassette AUTOBOOT file.
                                            1140 ; (any GR. alters SDMCTL so it
                                            1150 ; is constantly restored here)
0530 ;
                                                                                             10 ; LIST#D: PROGRAM3.LST
                                            1160 ;
0540
         LDA DOSINI+0
                                                                                             20 ;
                                                     LDA #4
0550
         STA RESET+1
                                            1170
                                                     CMP BOTSCR ;4/24
                                                                                             30 ; Coloured cursor for XL/XE
                                            1180
         LDA DOSINI+1
0560
                                                                                                       CASSETTE VERSION
                                                                                             40 ;
                                                     BEQ WINDOW ; text window ?
                                            1190
         STA RESET+2
0570
                                                                                             50 ;
                                            1200 ;
0580 ;
                                                                                             51 ;*THESE PROGRAM LINES REPLACE THE*
                                                     LDX DINDEX ;full screen but
0590
         LDA # <RESET
                                            1210
                                                                                             52 ; * CORRESPONDING LINES IN PROGRAM2 *
                                                     BNE VBI.OUT ; not GR.0 ?
0600
         STA DOSINI+Ø
                                            1220
                                            1230 ;
         LDA # >RESET
0610
                                                                                             0320 PACTL = $0302
                                            1240
                                                     BEQ DRAW
                                                                 ;always branch
0620
         STA DOSINI+1
                                                                                             0410 ;----
                                            1250 :
0630 ;
                                                                                             8420 ;
                                            1260 WINDOW
         JMP INIT
0640
                                                                                             0430 PLAYER = $0680
                                                     LDA #24
                                            1270
0650 ;
                                                                                             0440;
0660 ; Comes here after Reset
                                            1280 ;
                                                     LDX SWPFLG ; cursor in main
BEQ VBI.OUT ; GR. screen ?
                                                                                                      *= $0600
                                                                                             0450
                                            1290
0670
                                                                                             0460 ;
                                            1300
                                                                                              0470 LOAD
                                            1310 ;
                    ; old DOSINI
0690
         JSR Ø
                                                                                              0480 ;
                                            1320 ; Cursor is in:
0700 ;
                                                                                              0490 ; Header data for cassette boot
                                            1330 ; main GR.Ø screen (A= 4)
0710 ;---
                                                                                             0500 ;
                                                                   (A=24)
                                            1340 ; text window
0720
                                                                                                       BYTE Ø
                                                                                              0510
                                                                                                                   ;unused
0730 INIT
                                            1350
                                                                                              0520
                                                                                                       .BYTE 1
                                                                                                                   ;# records
         LDA #4
                                            1360 DRAW
0740
                                                                                                       .WORD LOAD ; load addr
                                                                                              0530
                                                   CLC
                                            1370
          STA PMBASE ;player area is
0750
                                                                                                       .WORD INIT ; init addr
                                                                                              0540
                                            1380
                                                     ADC ROWCRS
0760 ;
                      ;pages 4..7
                                                                                              0550 ;
                                            1390
                                                     ASL A
0770
          LDA #3
                                                                                              0560 ;Boot continuation
                                            1400
                                                     ASL A
0780
          STA GRACTL ; show player
                                                                                              0570;
0790 ;
                                            1410
                                                      TAY
                                                                  ; vertical pos
                                                                                                       LDA #$30
                                                                                              0580
                                                                                                                   ;stop motor
                                            1420 ;
          LDA #SFØ
0800
                                                                                              0590
                                                                                                       STA PACTL
                                                     LDX #3
                                            1430
          STA PCOLR1 ; cursor colour
0810
                                                                                                                    ;boot OK
                                                                                              0600
                                                                                                       CLC
                                                      LDA #$3C
                                                                  ; cursor data
                                            1440
0820 ;
                                                                                              0610
                                                                                                       RTS
                                            1450 ;
0830 ;Player cursor will follow real
                                                                                              0620 ;
                                            1460 DRAW.LOOP
0840 ; cursor during deferred Vblank
                                                                                              0630 ;
                                                    STA PLAYER+3,Y
                                            1470
0850 ;
                                                                                              0640
 0860
          LDA VVBLKD+0 ; keep existing
                                            1480
                                                     DEY
                                                                                              0650 ;
 0870
          STA VBI.OUT+1 ; Vblank stuff
                                            1490
                                                     DEX
                                                                                              0660 ;
                                            1500
                                                      BPL DRAW.LOOP
          LDA VVBLKD+1
 0880
                                                                                              0670 ;
                                            1510 ;
          STA VBI.OUT+2
 0890
                                                                                              0680 ; O.S. inits here after boot
                                            1520
                                                      LDA COLCRS
 0900
          LDA #7
                                                                                              0690 ;
                                                                                                               & on every Reset
                                                      ASL A
 0910
          LDX # >VBI ; install ours
                                            1530
                                                                                              0700 ;
                                                                  ;(CLC)
          LDY # <VBI
                                             1540
 0920
                                                                                              0710 ;
          JMP SETVBV ;RTS
                                             1550
                                                      ADC #46
 0930
                                                      STA HPOSP1 ; horizontal pos
                                             1560
 0940 ;
                                             1570 :
 0950 ;-
                                             1580 VBI.OUT
 0960 ;
                                             1590
                                                      JMP Ø
                                                                  ;exit to other
 0970 VBI
                                                                  ; Vblank stuff
                                             1600 ;
                       ;might be in
 0980
          CLD
                                             1610 ;
 0990 ;
                      ; DECIMAL mode
                                                      .IF *>PLAYER
 1000
          LDA #Ø
                                             1620
                                                       .ERROR "Code hit Player"
                                             1630
 1010
          TAY
                                                        .ENDIF
                                             1640
 1020 :
                                             1650 ;
 1030
      ERASE.LOOP
          STA PLAYER, Y ; erase cursor
                                             1660 ;-
 1040
                                             1670 ;
 1050
          INY
                                                      *= RUNADR
                                             1689
          BPL ERASE.LOOP
 1060
                                             1690 ;
 1070 ;
                                                      .WORD START
          LDA CRSINH ; cursor
BNE VBI.OUT ; inhibited ?
                                             1700
 1080
                                             1710 ;
 1090
                                             1720 ; END
 1100 :
```

DEDICATED? so are we!

Don't get confused. PAGE 6 is a totally independent magazine for Atari users that will compliment and expand your Atari world.

- * Long program listings not just games but also utilities, applications, education and more in both BASIC and machine code
- * Programming articles, hints and tips
- * In depth reviews would you believe we once devoted four pages to one review! That's in depth!
- * Comprehensive ST section

We also have a complete collection of PD software, books and accessories available to subscribers.

CHECK US OUT - you won't regret it.

£1 will get you a sample copy. £7 will get you a years worth (6 issues) and a lot more besides!

Overseas subscriptions £10.50 Air Mail Europe £16.00 Air Mail or £10.50 Surface outside Europe

PAGE 6, P.O.BOX 54, STAFFORD, ST16 1DR



SUBSCRIPTION HOTLINE 0785 213928





ATARI Specialist ATARI Dealer



CADBROKE

33 Ormskirk Road Preston, Lancs. Tel: (0772) 21474 (1 line) (0772) 203166 (5 lines) Bul/Board 27236 6pm to 9am



This Company has given years of full support to ATARI users Countrywide from their retail shop premises at Ormskirk Road, Preston. Now from their NEW Mail Order Depot they can offer the same Excellent service to all Mail Order Customers.

All Software and Hardware is fully tested prior to selling. This ensures Customers receive working items so that returned goods, and all the attendant frustration are a thing of the past. All Hardware is supported by our own 'ON SITE' engineers, therefore quick turn round on all repairs is Guaranteed. All prices quoted are fully VAT inc. and there are no 'hidden extras', what you see is what you get. Delivery included in price. Please ring for latest prices, new releases, etc.

130XE Computer	2119.00
Disk Drive	
XC12 Recorder	





31/2	D/S	51/, D/S
-	D/D	51/ ₂ D/S D/D 46TPI
Per Disk£1	.99	£0.80
10 Disks£16	.00	£6.50
10 Disks+Plastic		
library case£17	.50	£7.50
100 Disks£150	00.0	£60.00
500 Disks£650	00.0	£280.00

All Disks are covered by an unconditional lifetime guarantee.



Our ATARI trained engineers will repair all Hardware in minimum time at competitive rates. Please ring for a quotation. All repairs carry a 90 day warranty.

PRINTERS

Dot Matrix	
Star NL10	£240.00
NL10 Sheetfeeder	£55.00
National Panasonic	PHONE
MP165	PHONE
MP135	PHONE
LX86 Tractor Feed	£19.00
LX86 Sheetfeeder	£55.00
LQ800 24pin D/M	£525.00

All Printers, Disk Drives etc supplied with cables etc. NO HIDDEN EXTRAS

TO ORDER: Simply send, or phone your order, stating Full Name, Address, Visa or Access Nos, Cheque or Money order. Make payable to Ladbroke Computing International, 33 Ormskirk Road, Preston, Lancs. PR1 2QP.

DUST COVERS

Computers	£3.99
Monitors	
Disk Drives	
Printers	





We have a complete range of Software in stock and fully tested.

IF IT'S AVAILABLE we have it! Send SAE for full catalogue.

Any Software problems? Queries? give us a ring we usually have the answer

All Dedicated books and mags in stock

FOR MORE INFO CALL ON THE ABOVE NUMBERS OR SEND SAE AND STATE FULL REQUIREMENTS

COMPUTERWARE

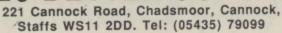
PO BOX 318, STOKE-ON-TRENT, ST6 6UX

Brand New Software, Normally Despatched Within 24Hrs!! Up to 20% Discount on latest titles!!


TITLE	Cass	Disc	TITLE	Cass	Disc	TITLE Cass	Disc	TITLE Cass	Disc
180		-	Essex		20.00	Micro Rhythm1.80	-	Spindizzy	12.50
221B Baker Street		12.50	Excelsor		_	Mutant Camels1.80	-	Spiky Harold1.80	-
4 Great Games		-	Feud		_	Master Chess1.80	-	Spiderman2.70	-
4 Great Games 2		_	Fight Night		12.50	Mercenary Compendium12.50	15.00	Stratosphere1.80	-
Action Biker			Fidget		-	Missing One Droid2.70	-	Strip Poker	-
Alternate Reality 2		16.00	Flight Simulator 2		38.00	Mini Office 2	16.00	Steve Davis Snooker7.50	-
Alley Cat		-	Footballer of the Year	8.00	12.50	Mindwheel	20.00	Storm	-
Arkanoid		11.00	Football Manager		-	Monkey Magic2.70	-	Survivors2.70	-
Astromeda		11.00	Four Star Compilation Vol 1	6.50	8.00	Montazuma's Revenge	12.00	Super Zaxxon 8.00	-
Atari Aces			Four Star Compilation Vol 2		8.00	Moonmist	20.00	Superman	-
Auto Jewel		16.00	Frenesis		-	Moon Patrol8.00	-	Submarine Commander1.80	-
Battalion Commander		12.50	Gauntlet	8.00	12.50	Molecule Man1.80	-	Swat1.80	-
Battle of Antietnam		24.00	Gernstone Warrior		16.00	Music Construction Set	12.50	Tank Commander	-
BMX Simulator		24.00	Gnome Ranger		-	New York City2.70	-	Table Footbell1.80	-
Boulderdash 2	2 70		Greatest Hits Vol 1		12.50	Ninja	-	Tomahawk	12.50
Bounty Bob Strikes Back	2 70	_	Green Beret		-	Ninja Master	-	Trailblazer8.00	12.00
Brimstone		24.00	Grid Runner		_	Ogre	16.00	Trivial Pursuit	16.00
Broadsides		24.00	Gun Law		-	Olympic Skier2.70	-	Ultima 4	15.00
Bubble Trouble		24.00	Guild of Thieves		16.00	One Man & His Droid1.80	-	Universal Hero1.80	-
Caverns of Eriban			Hard Ball		12.50	On Cue	-	USAAF	25.00
Casino Roulette		12.50	Henry's House		-	Pawn	16.00	Vegas Jackpot1.80	-
Carrier Force		24.00	House of Usher		_	Panik2.70	-	Vietnam	12.50
Chimera		24.00	Hover Bover		_	Phantasie 2	16.00	Warship	24.00
Chicken Chase			Hollywood Hi Jinx		20.00	Philosophers Stone	12.50	Wargame Construction Set	16.00
Colony			Hulk	2.70	20.00	Phantom	8.00	Warhawk1.80	-
Conflict in Vietnam		16.00	International Karate	5.50	10.50	Pirates of Barbary Coast	8.00	War in Russia	24.00
Colonial Conquest		24.00	Invasion		-	Platform Perfection	-	Who Dares Wins 2	8.00
Colossus 4 Chess		12.50	Jewels of Darkness	12.50	12.50	Powerdown1.80	-	Winter Olympics6.50	8.50
Computer Ambush		24.00	Joe & Nuclear Caverns		7.00	Preppie	-	Wizards Crown	16.00
Crystal Raider		24.00	Kampgruffe		24.00	Print Shop	32.00	Winter Wally	-
Darg		7.00	Kennedy Approach		12.50	Raid over Moscow8.00	12.00	World Cup Manager8.00	11.50
Despatch Rider		7.00	Kikstart		-	Red Max	-	Zaxxon8.00	
Death Race			Knight Orc		12.50	Shoot Em Ups8.00	12.50	Zork 3	23.00
Decathlon	1.00	_	Last V8		=	Silent Service	12.50	Joysticks	
Decision in the Desert	12.50		Leaderboard		12.50	Silicon Dreams 12.50	12.50	Quickshot II £9.00 Quickshot II Turbo £12.50	
Deeper Dungeons		6.50	Leaderboard Tournament		6.00	Smash Hits Vol 5	12.50	Cheetah 125 £8.50 Phasor One £12.50	
Dimension X	2.70	0.50	Living Daylights		12.50	Smash Hits Vol 68.00	12.50	Competition Pro 5000 £14.00 Arcade £17.00	
Dizzy Dice		_	Loco		12.30	Smash Hits Vol 7	12.50	Suncom (Model EJS019) Only £5.50	
Drop Zone	2 70		Mech Brigade		24.00	Solo Flight 2	12.50	Geos Mouse	
Druid	9.00	12.50	Milk Race	1.80	24.00	Spellbound2.70	-	RRP £39.95 OURS £32.00	
								of loss than 66 00 in total pla	

All software consists of genuine, brand new, original titles. Prices include post & packing (Orders of less than £6.00 in total please add 50p). Europe add £1.00 for 1st item then 50p for each additional item. Subject to availability, all software is usually despatched within 24 Hrs. Please make Cheques/Pos payable to COMPUTERWARE





1.99



CTIVISION	Cass.	Disc
CTIVISION hostbustersODE MASTERS MX Simulation	8.95	
ODE MASTERS	Cass	
MX Simulation	1.99	
ed Max	1.99	
OMARK	Cass	Disc
wing Daylighte	8 95	12.95
rivial Pursuit	12.95	16.95
rivial Pursuit LECTRIC DREAMS pindizzy IGITAL INTEGRATION	Cass.	Disc
oindizzy	8.95	12.95
IGITAL INTEGRATION	Cass.	Disc
ighter Pilot	8.95	10.95
omahawk	8.95	12.95
		Disc
OVAGEN fercenary	7.95	10.95
econd City	5.35	8.95
econd City fercenary Comp. Pack	12.95	14.95
ATABYTE	Cass.	Disc
PATABÝTE py V Spy II	7.50	12.50
raphics Art Dept		19.00
ztec	7.95	12.95
py V Spy I	8.95	12.95
Joulder Dash Construction K	it 8.95	12.95
MAGINE/OCEAN	Cass.	Disc
MAGINE/OCEAN lead Over Heels*	8.95	12.95
rkanoid	7.95	11.95
Propon Reret	7.95	
NFOCOM Station Fall	Cass.	Disc
station Fall		22.95
litchhikers Guide to the Gala	axy	22.95
urking Horror		22.95
MASTERTRONIC On Cue		Disc
MASIERIKONIC	2.00	Disc
on Cue	1.00	
Storm		
80		
maurote		
Universal Hero		
(ick Start		
ast V8		
Vinja		
3.W.A.T		
Molecule Man	1.99	

Frensis	1.99	
Hower Bower	1.99	
RAINBIRD	Cass	Disc
RAINBIRD Jewels of Darkness	12.95	12.95
Guild of Thieves		16.95
Silicon Dream	12.95	12.95
The Pawn		16.95
BUBBLE BUS	Cass.	Disc
Starquake	7.50	11.95
GREMLIN GRAPHICS	Cass.	Disc
Trail Blazer	7.95	11.95
The Pawn BUBBLE BUS Starquake GREMLIN GRAPHICS Trail Blazer Footballer of the Year	8.95	12.95
SYSTEM 3 International Karate SEGA Zaxxon + Pooyan	Cass.	Disc
International Karate	5.50	10.95
SEGA	Cass.	Disc
Zaxxon + Pooyan	9.95	9.95
TYNESOFT Who Dares Wins II	Cass.	Disc
Who Dares Wins II	6.95	8.95
Rally Speedway ROM only		8.95
Phantom	6.95	8.95
DATABASE	Cass.	Disc
Phantom DATABASE Mini Office II		18.50
MICROPROSE Silent Service	Cass.	Disc
Silent Service	8.95	10.95
F-15 Strike Eagle	8.95	10.95
Solo Flight II	8.95	10.95
Battalion Commander		10.95
Docision at the Desert	11.95	16.95
Conflict in Vietnam	12.95	16.95
C.D.S. SOFTWARE	Cass.	Disc
Brian Clough's Football	12.95	16.95
Conflict in Vietnam C.D.S. SOFTWARE Brian Clough's Football Collosus Chess IV	8.95	12.95
OBICIN	Case	Disc
ORIGIN Autodeal	Cass.	17.95
Ogre		16.95
Ultima III		16.95
Ultima IV		16.95
Oltima IV	0	Disc
ATARI SOFTWARE Star Raiders II	Cass.	12.95
Star Raiders II	-1-1-1	12.95
Ca	rtriages	8.95
Joust		
Tennis		8.95
RED RAT SOFTWARE	Cass.	Disc
Compilation 1	6.95	8.95
Compilation 2	6.95	8.95
Astro Droid	6.95	8.95
Space Lobster	6.95	8.95
Sprong	6.95	8.95
Sprong		



	Gumbles Crisis
	Screaming Wings
sc	SUBLOGIC . Disc
95	Flight Simulator II
95	San Francisco
95	Japan 21.95
95	
80	BUDGET TITLES
95	Cass. Disc
8C	Colony1.99
95	War Hawk1.99
.95	Football Manager2.99
sc	Master Chess
.95	Micro Rhythm1.99
sc	MICO PHYDIN
.95	HARDWARE
sc	Sega System £95.00
.95	Nintendo System £95.00
.95	Atari 520ST FM £299
.95	Epson LX800 £249.00
sc	Ferguson CM805 Monitor/TV £209.00
.50	XC12 cassette unit + green beret £34.00
80	65XE Console incl. software & joystick £75.00
.95	65XE Computer incl. joystick & lightgun
.95	£110.00
.95	130XE Computer pack incl. Computer XC12
.95	software & joystick £135.00
.95	XF 551 D-S Disc-Drive £175.00
.95	XM M 801 Printer £180.00
isc	CX77 Touch Tablet £49.00
.95	PHONE FOR LATEST
.95	ST PRICES
Isc	31 PRICES
.95	For full list of ST
.95	Software see our advert in
.95	the Atari ST User
.95	All prices are correct at time of going to press.
lsc	Access or Visa orders welcome.
.95	- Please add £1 per item for overseas orders
	Please make Cheques or Postal Orders payable to:
.95	'MILES BETTER SOFTWARE"
.95	Phone or write for comprehensive stock list for Atari
isc	and ST software + hardware
3.95	WHILE
.95	STOCKS VISA
3.95	LASI
3.95	TRADE ENQUIRIES WELCOME
3.95	PHONE FOR DETAILS

Graphics galore

Program: Blazing Paddles Price: £26.95

Supplier: Baudville/ABC Holdings, 53 Cambridge Street, Aylesbury, Buckinghamshire HP20 1RP. Tel: 0296 27165

OVER the last year there has been an increase in the amount of budget software available for the Atari micros.

The popularity of these programs seems to have overshadowed the full capabilities of the micro, so it was with interest that I viewed Blazing Paddles.

This graphics package offers you more than 250 colours, a range of predrawn shapes stored on disc, three variations of text, four different input drawing devices and an icon-driven menu of commands.

You load the program with Basic switched off and the first thing to appear is the Drawing Device menu. This is where you choose your drawing tool - joystick, paddles, touch tablet or trackball.

I found the joystick easiest to use, as the scrolling and medium pace takes you around the screen comfortably, if a little jerkily.

The Touch Tablet requires a Koala Pad - I tried to use my Atari Touch Tablet but as I moved the stylus up, the crosshair cursor moved down. As a result I stuck with the joystick option.

Moving on to the drawing mode, the menu icons are placed across the screen at the top and bottom. This effectively leaves you with only half a screen for your drawing.

Blazing Paddles has the usual range of drawing commands - Clear screen, Text, Lines, Ovals, Solid box, Outline box, Dots, Spray can, Fill and Zoom. Attached to these are the pre-drawn shapes and window features.

The majority of commands are selected by placing the screen crosshair cursor on top of an icon and pressing the fire button. Some of the commands speak for themselves, but others will benefit from a brief explanation.

Window is a visual cut and paste routine. By dragging a dotted outline around a portion of the drawing you want to cut you can send it to a buffer.

This allows you to move a chosen segment around the screen by simply picking the spot and hitting the fire button.

Text can be selected in three sizes and each is double the height of the last, with the smallest similar to the standard Atari character

There are two additional styles - italic and bold. But only one style at a time can reside in memory.

Also on disc are three files

containing various predrawn shapes. When first loaded the program defaults to a set of six shapes which includes buildings and vehicles.

These can be moved using the cursor, flipped from side to side and rotated in 60 degree increments before placing with the fire button. There is also a file of more than 30 musical symbols ready for pasting.

The Colour Selection menu displays 16 colours with up to 16 variations of shade in each. You choose a colour by selecting a playfield register - 0,1,2 or 3 - then you must decide on a main colour and finally on a. shade. This procedure is a little time-consuming.

If you take advantage of the six pre-set pattern boxes found at the base of the colour palette screen you


can also mix two colours for the patterns. These are a mixture of horizontal and vertical lines in a checkerboard design.

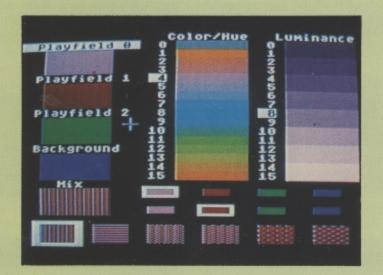
The Spray command produces a stippled effect using a defined colour although there doesn't seem any method of modifying the nozzle pattern.

A more useful method of drawing is provided by the seven different painting brushes, and a mixture of these can give a very nice effect to your picture.

The Fill option is linked to the colour spectrum and allows you to flood an area with a colour or pattern.

Zoom works by splitting the screen in two The top half is a normal representation of the picture while the bottom shows an expanded view. You can then carry out





◄ From Page 13

close detail work on enlarged area of the picture.

It's essential that an art package allows you to save your creations, and this one has a reasonable Load and Save feature - which allows you to process pictures, or windows, shapes and character sets.

There are also facilities to view a disc directory, erase a file and format a data disc - all the options you need are included.

Each picture is stored as a 62 sector uncompacted file which is compatible with the Micropainter art pack.

The windowing feature is handy for storing any size blocks of a picture. By cutting a section from your drawing and storing it in the buffer you can move directly to the disc operations and save the block to disc.

This procedure also works

in reverse so blocks can be cut from disc and pasted to the screen. Probably one of the most useful features available is the Undo key, which will cancel your last command and revert to the original display.

A Help file that can be viewed at any time is also included on the disc, but only gives very brief information.

There is one sample picture file and a useful Basic program with a short machine code routine to enable you to display pictures from within your own programs.

Printing your picture is all part of the fun of painting programs, and Blazing Paddles has drivers for Epson, Gemini 10X, Panasonic and Okidata.

Unfortunately the 1029 dot matrix printer is not supported, but as the picture file is saved in the 62



sector format you can always print it out by using the listing for the 1029 printer published in the July 87 issue of Atari User.

Overall, Blazing Paddles will be of limited use to experienced Atari users as only four colours can be displayed at any time and it doesn't have the range of commands that the Graphics Art Department boasts. Its saving grace is the ease of use, the predrawn shapes and the standard 62 sector format.

Blazing Paddles is a good art package. Though not ideal for experienced computer artists, it is a great introduction to art - and superb for children of all ages.

Alan Goldsbro

Devilish fun

Program: Little Devil Price: £9.95 (disc), £7.95 (cassette). Supplier: Red Rat Software, 11-15 Fennel Street, Manchester M4 3DU. Tel: 061-835 1055

THE Little Devil in question is trapped in the very bowels of Hades.

Now I had always thought that such a place would be the natural sort of habitat for devils of all sizes, but for some reason Old Nick's protege wants out.

To escape his eternal torment in this fiery furnace he must release the scores of lost and lonely souls suffering down below. Having done that he must rescue Linarta, the daughter of Earl Mordred.

If successful, he moves in to further realms, taking him nearer to the Castle Despair where the fair Linarta awaits rescue.

The diminutive demon materialises at the bottom corner of the screen and by jumping and dodging must collect the souls stuck in Limbo.


Out to prevent him are a collection of ghastly ghouls, ghosties and gremlins, which defend their domain with diabolic devotion.

He has the additional problem, of lack of time strange considering he is stuck in eternity.

An indication of the time elapsed is shown on the souls of the unfortunates, counting down from seven to zero and he will be hard pushed to clear a screen within one lifespan.

Lucifer's demons jealously guard the lost souls. Some home in on him, while others wander around at random or follow set paths.

Also floating around is an energy pill which gives your Bouncing Beelzebub an



extra life if you touch it. You are able to gain extra lives a number of times on each screen.

The power pill can occasionally disable the gremlins and ghosties, allowing them to be destroyed for a short period of time - in much the same way as in Pac Man.

The graphics are pleasantly drawn, movement is smooth and game play reasonably paced. The sound effects are adequate, which is more that I can say about the tune.

I quite enjoyed what I saw

of Little Devil, although I only had a pre-release copy and only the first level was available for inspection.

Even on that rather limited basis I am sure this game will appeal to platform addicts, although bearing the music in mind, perhaps with the proviso that they are tone deaf.

Niels Reynolds

Sound6
Graphics7
Playability7
Value for money7
Overall7

King-sized

Program: Knight Orc Price: £14.95 (cassette and disc) Supplier: Rainbird Software, First Floor, 74 New Oxford

First Floor, 74 New Oxford Street, London WC1A 1PS. Tel: 01-240 8838

KNIGHT Orc is Level 9's latest release under the Rainbird label and is a major step forward in adventure sophistication.

The game is large – so much so that it is split into three separate parts. Because it is so big, there is no room left for graphics – for Atari 8 bit owners this version is text only.

In most adventures the role of the hero or heroine is normally taken over by the player. Not so in Knight Orc. True, you do play the main part, but in this case the star is an ill-smelling, cowardly Orc by the name of Grindle-auts.

Orcs have been persecuted by adventurers for generations – is it possible that you now have a chance to get your own back?

The game starts in splendid style with you being challenged to a fight by a human knight. Only trouble is someone has tied you to your horse so you can't run away, much as you'd like to.

Apparently your erstwhile Orc chums did this to you while you were intoxicated, volunteering you as their champion while you snored

Because you're a yellowstreaked, somewhat repellent streak of Orcanity, you'll be spending much of your time running away from potential duffings-up. It seems at times as if the entire population has got a personal grudge against you.

And that's possibly one of the drawbacks with the game. Although a generous helping of personalities is to be desired in an adventure, there are so many characters in Knight Orc (over 70, I believe) that at times you become a little bewildered by all the to-ing and fro-ing, fighting and fleeing.

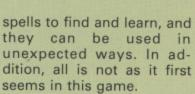
The huge cast list includes such notables as Rapunzel, the Green Knight, the Annihilator, Brunhilde, Green Sleeves, Jabberwock, Kris the Ant Warrior, Mrs Wallop, Synonym the Wizard and Professor Nutter. Not to be taken too seriously, you see.

Another unusual feature is that no mapping is required. You need simply state where you want to go (major locations are mentioned in the text), and the program will take you step by step along the appropriate route. Go, run and find are the main commands for movement – you can also use them to locate objects which you have previously seen or mislaid.

Characters can be talked to, commanded, followed and even ambushed – the powerful parser allows you to carry out such interesting actions as "Wait for the innkeeper and attack him".

Simultaneous action is possible. For example, you can instruct a character to go off and find something. At the same time as that person is carrying out your instructions, you can continue with your own business.

Magic is also at work in Knight Orc. There are 21



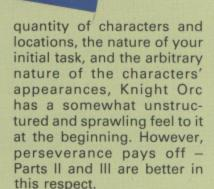
A Kind of Magic
Hordes of the Mountain Kir

Although the plot casts you in the role of an oppressed Orc whose prime objective in Part I is to stay alive long enough to collect enough lengths of rope to cross a bridge into Part II, once there, the notion may slowly dawn on you that something very strange is going on.

There's a neat twist to this adventure, but you'll have to discover it for yourself.

As well as a large cast list, Knight Orc has a vast number of locations. Many are fairly predictable (a wide range of similar arboreal spots in Part I, for example).

In this respect, the game could have done with a bit of tightening up. Given the



As well as detailed and stimulating text, a powerful parser and a massive vocabulary, the game also has the usual save and restore features including ram save and restore.

Knight Orc has its flaws, the too-large cast list and the too frequent random appearances of the characters being chief among them.

But having said that, the adventure has a lot to offer and is certainly one of the most sophisticated around.

On strict value for money terms, you get a great deal of high quality material, entertainment and play for your cash.

Knight Orc can be a little frustrating and unsatisfying in its early stages but the game is so big and complex that if you persevere, you'll be well pleased with this addition to your adventure collection.

Bob Chappell

Presentation	8
Atmosphere	7
Puzzlement	
Value for money	8
Overall	8

COMING SOON...

To further augment your adventure library you should be on the look out for two new titles from Rainbird. They are offering the more adventurous of you Time and Magik, and Jinxter.

Time and Magik is from the Level 9 team of Mike and Pete Austin. Indeed Level 9's heroine, Ingrid Bottomlow, will be making her adventuring debut any day now in her first role as the Gnome Ranger.

Plundered Hearts, and Nord and Bert Couldn't Make Head Nor Tail Of It, the two new Infocom titles, are also on the edge of release. Ruoloc is looking into them.

No jump for joy

Program: Leapster Price: £9.95 (disc), £7.95 (cassette)

Supplier: Red Rat Software, 11-15 Fennel Street, Man-

11-15 Fennel Street, Manchester M4 3DU. Tel: 061-835 1055

I HAD high hopes for Leapster as it loaded. The introductory screen was rather attractive and a nicely harmonised little tune was playing at a fair lick.

I pressed fire to start as instructed. I was greeted by a street scene, a little naive in its rendition perhaps, but inoffensive enough.

The jaunty tune had slowed to a turgid drone, and this was to get progressively more annoying as the game wore on.

Jimmy the Leapster was standing in the middle of the road on the way to school. Someone's mum hadn't taught him the Highway Code that's for sure.

He is apparently on his way to school to free his headmaster.


Anyway there he is, under your control, looking like some demented leprechaun, bowling down the street heading towards onrushing motor cars.

Looking at the houses you see various objects shown fleetingly at one of the four windows in which they may appear.

Jimmy must jump on to the cars, riding them until next to a window with something in it, and then leap at it to grab the object and be awarded points.

He needs to collect objects to progress to the next level.

As you have probably guessed, the level after the High Street is the Nuclear



Missile Site - most kids stroll through one on their way to school don't they?

After the missile site there is the Haunted Cemetery and then the school itself.

The pace is on the slow side and once the leaping on to car bonnet stunt is mastered there is little to offer a challenge.

I am afraid that I found the story line a little disjointed, but maybe Red Rat will alter this in the production copy. The company has tried to make a dull game more interesting by including supposedly exciting locations but I'm sorry to say that it doesn't work, and I was left with the feeling that here was a game merely bashed out in time for Christmas.

Red Rat is capable of producing better than this.

Niels Reynolds

Sound	5
Graphics	7
Playability	5
Value for money	
Overall	5

Don't nod off...

Program: Nightmares
Price: £9.95 (disc) £7.95
(cassette)
Supplier: Red Rat Software,
11-15 Fennel Street, Manchester M4 3DU.
Tel: 061-835 1055

YAWN, it was two in the morning and I was feeling pretty drowsy. The disc drive whirred quietly and my eyes blurred. I'm not entirely sure what happened next, but it was pretty weird.

I looked at my TV screen and there I was, posing like some errant fairy godmother, with a lovely pair of golden wings flapping behind me.

Then things started happening. Blue Airflits started buzzing round me like wasps around a jam pot, sapping my energy as they touched.

Fortunately my magic wand was loaded and I opened fire to try to persuade them to buzz off – but they kept on coming.

Things were to improve however, as I slowly became accustomed to my surroundings. Somewhere deep in my subconscious I had the feeling that I must collect five little pink fairies in order to get into the next level of this strange experience.

Unaccustomed as I am to going round picking up fairies, I nonetheless steeled myself and set off on my quest – although quite what the ultimate aim of it was I still didn't know.

Suddenly out of the ground emerged two Grunts. They were ugly beasts, looking like giant eggs on legs.

These monsters spat globs of energy sucking venom at me and, to make matters worse, they were totally unaffected by my puny magic wand bolts.

Luckily I had noticed that every now and then the



wand would shoot out a bomb which really cracked them up, so some defence was at least possible.

This particular task was made more difficult by the fact that the Grunts would usually survive a direct hit. This was partly compensated by their falling to bombs dropping a short way ahead of them.

Having picked up the fairies and despatched sufficient Airflits and Grunts, I bolted for the doorway to the next level. Here I was confronted by enormous red dragons and long-nosed flying sea horses which needed repeated shooting

in order to kill them.

The Grunts or the dragons would get me more often than not, but I kept coming back for another go.

I woke up with a start. In front of me lay a pre-release copy of Nightmares, a new title from Red Rat.

It was four in the morning and I was feeling pretty drowsy. The disc drive whirred quietly and my eyes blurred...

Paul Mills

Sound	8
Graphics	7
Playability	
Value for money	
Overall	8

JOYSTICKS can cause endless problems – they don't move quickly enough and they also wear out rapidly. Star-Trak is a small handheld pad which puts all possible stickposition and firebutton combinations on to individual keys to overcome these problems. So, for example, you can select "up-left" or "up-left-plusfire" with a single touch.

It's not the first keypad to hit the market, and some of the others have left a lot to be desired, so I was initially sceptical about testing this one. However, after playing with it for an hour or two, I found myself getting hooked, and wondering why no-one has marketed anything quite like this before.

The first thing you notice is that the pad is easy and comfortable to use. It is equally suitable for left or right-handed players, and the buttons have a crisp, positive feel to them.

I expected that it would take an hour or two to get used to the key layout, but in fact I was blasting away at full speed after only about 15 minutes – which was when I noticed how much it reduces wear and tear on the wrist and trigger finger.

The next thing that hits you is the pad's responsiveness. You know how tricky it can be to get Bounty Bob into precisely the right position before he jumps? Well it's a doddle with this controller – you can move him a couple of millimetres at a time, simply by touching the key briefly. Far more accurate and sensitive than a joystick.

The pad also eliminates a major bane of the arcade-game player's life: Unreliable diagonal movement. Conventional sticks are prone to this problem, because they contain only four switches: Up, down, left and right.

To get diagonal movement, two adjacent switches must be levered down simultaneously, and if you get the stick position slightly wrong, only one of the two gets pressed. The result is horizontal or vertical rather than diagonal movement – very frustrating on games which give you limited space to manoeuvre.

With the Star-Trak pad this can't happen, since there is only one key to press for diagonal movement. An electronic decoder generates the correct signal, so you can't get it wrong.

Another useful feature is a central extra fire button which has three functions controlled by a slide switch. With this switch set to normal, a single touch on the central button produces a single shot which will always deliver,



GEORGE O'DONNELL takes a look at an alternative joystick

no matter how briefly you press the button.

Set the switch to Auto, and you get conventional auto-fire which blasts away without your touching any key.

But there's also a centre position which gives you Burst action – press the button and you get auto fire, release it and firing stops.

Where this controller really scores, though, is on the latest generation of sports simulations – Karate and Olympics clones – which rapidly hammer joysticks to death and require complex position and/or fire button combinations.

It has now been extensively consumer tested – by me, my wife, two children and the cat – and, with one furry exception, all participants managed to beat their previous high scores on several arcade games, so we're very happy with it.

The controller isn't perfect for every program, though. Conventional joysticks give a more authentic feel on flight and driving simulations, and one or two games involve rotating the joystick rapidly around its eight positions, which is very tricky to do with Star-Trak

It's worth hanging on to your old joystick for games like these, but for many others, especially the latest generation, the new pad appears to have a definite edge. There are also two other things worth mentioning.

First, it comes complete with a three-metre lead which plugs into the pad rather than being wired permanently in place. You can use this lead with conventional joysticks, or paddles, or anything else that plugs into a joystick port – including Len Golding's gadgets. Nice bonus, that.

Second, the pad is made entirely in this country, and it is evident from the design and construction – yes, I took the back off – that it is built to last.

The switches are all genuine keyboard "click" types – not a rubber membrane in sight – and the rest of the mechanism is solid-state, so there's very little to go wrong. In fact the manufacturers guarantee it for 12 months, which is a good measure of their confidence.

All this makes the price tag of £18.85 look quite reasonable – if it outlasts two joysticks, you've made a profit! And I can see these controllers turning up in a great many Christmas stockings this year.

Product: Star-Trak

Price: £18.85

Supplier: RH Design, 137 Stonefall Avenue, Harrogate, North Yorkshire HG2 7NS.

Tel: 0423 880520

Link your Atari to the outside world with...

Microlink

Electronic mail – The cheapest and fastest form of communication possible. It costs the same to send a message to one mailbox as to 500!

Telex – Link up with 96,000 telex subscribers in the UK and 1.5 million worldwide. You can even send and receive telexes after office hours or while travelling.

Telemessages – Type in your message before 8pm and delivery is guaranteed by first post the next day (except Sunday), anywhere in the UK and USA.

Tele-booking – Reserve train and theatre tickets, check flight details worldwide, or order from a vast range of products – from flowers to floppy discs.

Telesoftware – Download directly into your Atari any program from the ever-growing library now available on MicroLink – both games and utilities.


Company searches – Obtain facts about any British limited company in seconds, and fully analysed financial information on over 100,000 major companies.

Translation – Access the biggest and most up-to-date multi-lingual dictionary in the world, with over 380,000 words.

News – Use the powerful search commands to pinpoint vital business information from the world's leading news services, newspapers and periodicals.

Radiopaging – If you also have a pocket radiopager you'll be alerted each time an urgent message arrives in your mailbox. So you're always in touch.

Gateways – Get through to New York in just five seconds – or key into the EEC computer in Luxembourg, which links you to 600 databases throughout Europe. When you join MicroLink you've got the world of communications at your fingertips – 24 hours a day. You'll have immediate access to ALL the facilities offered by Telecom Gold ... and a great deal more besides.



Two recommended packages

If you have an 850 interface:
Pace Nightingale manual modem
+ cable (£116.15) PLUS Mini
Office II (£19.95).
Total price: £136.10.

If you don't have an interface:
Miracle WS2000 V21, V23 modem
+ Datatari interface + cable +
Datatari software.
Total price: £149.95.

With either combination you can also log on to other databases and bulletin boards all round the All you need – apart from your Atari – is a modem, which plugs into your telephone wall socket, plus suitable communications software.

We have provided two possible options on the left.

Whichever equipment you use, you will be able to call MicroLink, open your mailbox, save to disc any messages waiting for you, and disconnect in as little as two minutes.



More than 90 per cent of subscribers can connect to the MicroLink computer at local call

TO FIND OUT MORE
Fill in the coupon and
send it to the address
below. You will receive
full details of services
and costs, together with
an application form.
Complete this and
within days you and
your Atari will be able
to use all the services of
MicroLink and Telecom
Gold.

Please send me full details	about MicroLink, and information
sheets about the following	hardware and software options
(please tick):	

_	P3			
_	Pace	nackage	Miracle	nackade
_	ace	package	□ Miracle	package

Address.

Postcode_

Name____

Send to: MicroLink, Europa House, 68 Chester Road, Hazel Grove, Stockport SK7 5NY.

ATU12

SNOWBALL.

HERE is a fascinating puzzle game where you take the part of Snowy, a small white snowball trapped inside an ice maze. You want to get outside to play in the snow, but to do this you must solve the secrets of the maze as you look for the solitary secret exit.

To move Snowy you can either use a joystick plugged into port one, or the keyboard. The keys to use are Y for up, B for down, G left and H right. If you get stuck at anytime during the game press the spacebar to melt Snowy and start again.

As you roll around the maze you will notice that Santa has dropped some of his presents and you can pick them up. Each will allow you to traverse a different segment of the maze and may help or hinder you – but this is for you to figure out.

While you're empty-handed you leave a trail of snow behind you and this freezes creating an invisible barrier. Once you've picked up a present the trail becomes coloured.


Santa has also left these clues:

- Do you need all my presents?
- Think where you want to go.
- Some ice is melting.
- What colours are my presents?
- Merry Christmas!

When you type in the program be sure to use Get it Right II! to ensure that you have entered it correctly.

And don't forget to save a copy before you run it as the program uses DLIs which may crash the computer if you make an error.

Turn to Page 21 ▶



Office



WORD PROCESSOR

Compose a letter, set the printout options using embedded commands or menus, use the mail merge facility to produce personalised circulars - and more!

SPREADSHEET

Prepare budgets or tables, total columns or rows with ease, copy formulae absolutely or relatively, use a wide selection of mathematical and scientific functions, recalculate automatically - and more!

GRAPHICS

Enter data directly or load data from the spreadsheet, produce pie charts, display bar charts side by side or stacked, overlay line graphs - and more!

DATABASE

Build up a versatile card index, use the flexible print-out routine, do powerful multi-field sorting, perform all arithmetic functions, link with the word processor - and more!

COMMS MODULE

Using a modem you can access services such as MicroLink and order a wide range of goods from flowers to software, send electronic mail, telex and telemessages in a flash - and more!

LABEL PRINTER

Design the layout of a label with the easy-to-use editor, select label size and sheet format, read in database files, print out in any quantity - and more!

		DET	JUNE 18	
Diana	 	N. 4::	Office	TT

Please send me Mini Office II for the Atari 400/800/XL/XE (48k required), on 51/4" disc for £19.95

ORDER FORM

I enclose cheque made payable to Database Software, or debit my Access/Visa card:

au a a l a a a a l u a a a l a a a l Exp. date

ORDER HOTLINE: TEL: 061-480 0171

SEND TO: Database Software, Europa House, 68 Chester Road, Hazel Grove, Stockport SK7 5NY.

DATABASE SOFTWARE Europa House, 68 Chester Road, Hazel Grove, Stockport SK7 5NY

Europa House, 68 Chester Road,

590 REM MAIN LOOP

PROGRAM BREAKDOWN

60 - 140 Title
Character set redefined
150 - 220 DLI to flash title
230 - 280 Draw maze and presents
590 - 990 Main loop
Escape from the maze routine

VARIABLES

Coordinates of snowball XM, YM Movement of the snowball C, D, P What the snowball is on NO, OBJ Presents the snowball has collected **SWF** Melting snow CH Type of snow trail A, A\$ Key input DL Display list pointer RT, RM Character set pointers

: NEXT I

10 REM SHOWBALL 20 REM BY MATTHEW BERNSTEIN 38 REM AND CASPIAN PRINCE 48 DEM (C) ATART HISER 50 GRAPHICS 17: POKE 16,64: POKE 53774,6 4:POSITION 6,22:POKE 731,1:POKE 711,0 60 REM TOTLE SCREEN 70 G05UB 140:POKE 756,RT 88 ? #6;" REM INV CTRL-F,CTRL -G, CTRL-H, CTRL-I, CTRL-J, CTRL-K, CTRL-L, 98 FOR I=0 TO 15:50UND 0,255,6,1:50UND 1,0,8,1:POKE 711,1:FOR J=1 TO 20:NEXT J: NEXT I 100 FOR I=15 TO 0 STEP -1:50UMD 0,255, 6,I:50UND 1,0,8,I:POKE 711,I:FOR J=1 T 0 20: MEXT J: NEXT I 110 POKE 559,0 120 GOTO 280 130 REM INITIALISE SCREEN 148 POKE 559.8 150 REM REDEFINE CHARACTERS 160 REM (ENTIRE NEW SET!) 170 RT=PEEK (106) -8:RM=RT*256 188 DATA 8.8.8.8.8.8.8.8.8.182,68,126, 126,60,102,0,0,0,24,231,231,0,231,231, 0.16,108,108,0,108,108,108 198 DATA 8,102,68,126,126,68,102,8,8,6 0,122,126,126,126,60,0,63,127,192,254, 127.31.254.252 200 DATA 99,115,123,127,127,111,103,99 ,62,127,127,119,119,127,127,62,99,107, 107,127,127,127,119,99 210 DATA 126,127,119,126,127,119,127,1 26, 28, 62, 127, 119, 99, 127, 127, 99, 112, 112 ,112,112,112,112,127,127 220 FOR I=0 TO 103:READ D:POKE RM+I.D: MEXT T

230 REM SET UP A DLT

12,141,22,288,184,64

248 DATA 72,173,18,218,181,28,141,18,2

260 DL=PEEK (560) +256*PEEK (561) :POKE DL +24,134:POKE 512.0:POKE 513.6:POKE 542 86,192:POKE 559,34 270 RETURN 280 POSITION 0,0 290 REM DRAW SCREEN 300 ? #6;"!!!!!!!!!!!!!!!!!!!! 310 ? #6;"!E ! X ! 1"; 320 ? #6;"!!! ! ! 330 ? #6;"! !! !!!!! !! !"; 348 ? #6;"! ! !!! ! 4 350 ? #6;"!!!!!! 1111; !"; 369 ? #6;"! !!! ! ! ! ! ! 378 ? #6;"! ! !!\$! ! ! 1"; !"; 380 ? #6;"! ! ! 91 141; 400 ? #6;"! ! !!!: 1"; 410 ? #6:"! ! ! 420 ? #6;"! ! ! !!!!!!!!!! !"; 438 ? #6;"! ! 1"; 448 ? #6;"! !!!!!\$!! ! ! ! !"; 450 ? #6;"! 19 1 1111 1 1"; 460 ? #6;"! !! !! ! ! ! ! !!"; 470 ? #6;"!!!! !! ! ! ! | ! !"; 480 ? #6;"! 11 1111; 490 ? #6;"!!!!!!!!!!!!!!!!!!!! 500 REM Lines 270 & 310 : CTRL-C 510 REM Lines 340 & 400 : CTRL-B 528 REM Line 388 : Control-, 538 POKE 789,52:POKE 710,198:POKE 711, 134: POSITION 6.22 540 ? #6;"&'()*+,,":REM INV CTRL-F,CTR L-G, CTRL-H, CTRL-I, CTRL-J, CTRL-K, CTRL-L .CTRL-L 550 POKE 756, RT: POKE 708, 0: POKE 559, 34 568 FOR I=8 TO 15:50UND 8,255,I,15-I:P OKE 708.I:FOR J=1 TO 20:MEXT J:MEXT I 570 X=9:Y=1:C=7:D=0:SWF=0 580 OPEN #1.4.0."K:":DIM A\$(1):D=7

258 FOR I=1536 TO 1549:READ D:POKE I,D

688 POKE 77,8:IF PEEK (764) (>255 THEN G ET #1, A: A\$=CHR\$ (A) : GOTO 630 610 IF STICK(0) (>15 THEN A\$="":GOTO 63 628 GOTO 688 630 IF A\$="Y" OR STICK(0)=14 THEN YM=-1:XM=0:GOTO 698 640 IF A\$="B" OR STICK(0)=13 THEN YM=1 :XM=0:60TO 698 650 IF A\$="G" OR STICK(0)=11 THEN YM=0 :XM=-1:GOTO 698 660 IF A\$="H" OR STICK(0)=7 THEN YM=0: XM=1:60T0 698 578 IF AS=" " THEN RUN 688 GOTO 688 698 NO=0:LOCATE X+XM, Y+YM, P:IF P=33 OR P=193 THEN 848 700 IF P=2 THEN D=1:60TO 850 710 IF P=162 THEM D=2:60T0 850 720 IF P=130 THEN D=3:GOTO 850 738 IF P=3 THEM D=4:60TO 858 740 IF P=0 THEN D=5:GOTO 850 750 IF P=163 AND C=4 THEN D=6:GOTO 850 760 IF P=160 AND C=5 AND OBJ=6 AND SWF THEN 1828 778 IF P=160 THEN NO=1:60TO 850 780 IF P=32 OR P=131 THEN NO=1:GOTO 85 798 IF P=1 AND (C=2 OR C=6) THEN NO=1: COTO 858 800 IF P=129 AND C=1 THEN NO=1:60TO 85 818 TF P=128 AND C=4 THEN NO=1:60TO 85 820 IF P=36 AND C=6 THEN SMF=1:NO=1:60 TO 859 830 IF P=161 AND C=5 THEN NO=1:GOTO 85 840 SOUND 0,0,4,8:SOUND 1,255,4,8:FOR I=1 TO 60: NEXT I: SOUND 0,0,0,0: SOUND 1 .0.0.0:GOTO 600 850 IF C=1 THEN CH=1:GOTO 920 869 IF C=2 THEN CH=161:GOTO 920 878 IF C=3 THEN CH=129:GOTO 928 880 IF C=4 THEN CH=1:60T0 920 890 TF C=5 THEM CH=128:60T0 920 900 IF C=6 THEN CH=161:GOTO 920 910 IF C=7 THEN CH=128:60T0 920 920 FOR I=14 TO 0 STEP -2:50UND 0,8,8, I:MEXT I 930 POSITION X, Y:? #6; CHR\$ (CH); : X=X+XM :Y=Y+YM:POSITION X,Y:? #6;"%";:C=D 940 IF P=131 THEN OBJ=0BJ+1:FOR I=255 TO 0 STEP -16:50UND 0, I, 10, 6: NEXT I:50 UND 8.8.8.8 950 IF NO=0 THEN OBJ=OBJ+1:IF C()5 THE M FOR I=255 TO 0 STEP -16:50UND 0,1,10 ,6: NEXT I: SOUND 8,8,8,8 968 IF RND(0) (8.98 THEN 688 970 SOUND 0,243,10,6:SOUND 1,121,10,6: SOUND 2,60,10,6:SOUND 3,29,10,6:FOR I= 1 TO 50: WEXT I 988 SOUND 8,8,8,8:SOUND 1,8,8,8:SOUND 2,0,0,0:50HND 3,0,0,0 998 GOTO 688 1000 REM INTELLIGENT HUHAN

Turn to Page 22 ▶

◆ From Page 21

1010 REM FINISHES THE GAME 1020 FOR I=15 TO 1 STEP -1 1030 FOR P=0 TO 255 STEP 20 1848 SOUND 8,P,4,I 1858 POKE 788, I: POKE 789, I+48: POKE 718 , I+192: POKE 711, I+128: MEXT P: MEXT I 1868 GRAPHICS 17:POSITION 6,8:POKE 711 ,8: POKE 756, RT: POKE 788,8 1878 ? #6;"AFT :: REM INV CTRL-F, CT RL-G, CTRL-H, CTRL-I, CTRL-J, CTRL-K, CTRL-L,CTRL-L 1888 ? #6:? #6:? #6;" MERRY CHRISTMAS 111 1090 FOR I=0 TO 15:50UND 0,255,6,1:50U MD 1,0,8,1:POKE 711,1:FOR J=1 TO 20:NE XT J: NEXT I 1100 FOR I=15 TO 8 STEP -1:50UND 0,255 ,6,1:50UND 1,8,8,1:FOR J=1 TO 20:NEXT J:NEXT I 1110 DL=PEEK (560) +256*PEEK (561) : POKE 5 4286.64:POKE DL+6,134:FOR I=1536 TO 15 46:READ D:POKE I,D:NEXT I 1120 DATA 72,169,224,141,10,212,141,9, 212,104,64 1130 POKE 512,0:POKE 513,6:POKE 54286, 192 1140 FOR I=0 TO 3:POKE 708,0:FOR J=0 T 0 10:MEXT J:POKE 708,12+I:FOR J=0 TO 1 8:NEXT J:NEXT I

1150 FOR I=1 TO 30:READ NO,N1,D:SOUND 0, NO, 10, 8:50UND 1, NO+1, 10, 6:50UND 2, N1 ,10,4:50UND 3,N1+1,10,2 1160 FOR J=1 TO D*20:MEXT J:50UND 2,0, 0,0:50UND 3,0,0,0:50UND 2,N1,10,4:50UN D 3.N1+1.10.2:FOR J=1 TO D*20:MEXT J 1178 SOUND 8.8.8.8:SOUND 1.8.8.8:SOUND 2,0,0,0:50UND 3,0,0,0:NEXT I 1180 DATA 91,91,1,68,108,1,68,108,.4,6 0,108,.4,68,108,.4,72,108,.4,81,102,1, 81,102,1,81,102,1,60,96,1,60,96,.4,53

	00000			633,365	10.000		7/18/20	
20 (30 (40 (50 M 60 (70 4	P1 P2 P3 P4 NOT P6 AAX	(Y) (3) (X) (4) (0) (R) (D)	210 220 230 240 250 260 270	XG4 NR4 D7T USD NKW 8CA S26	(F) (X) (K) (S) (O) (P) (X)	410 420 430 440 450 460 470	H9K 4JJ 4GL 4XH 4LP 4QD 4UF	(R) (P) (4) (9) (U) (K) (S)
70 4	AX	(D)	270	\$26	(X)	470	4UF	(8)
80 F	190	(J)	280	Y30	(1)	480	51E	(8)
90 (CSH	(E)	290	DYT	(8)	490	5HC	(8)
100 F	23K	(2)	300	4DA	(1)	500	CUW	(L)
110 5	188	(8)	310	874	(8)	510	CYW	(8)
120 0	287	(R)	320	45J	(X)	520	D3W	(K)
130 0	75	(Q)	330	8L9	(0)	530	3M5	(0)
140 5	YMS	(Y)	340	47C	(F)	540	0EK	(A)
150 1	OGS	(L)	350	4MN	(Q)	550	75V	(C)
160 1	DLS	(X)	360	403	(1)	560	ATJ	(3)
170 F	203	(P)	370	56Q	(T)	570	AG4	(E)
180 1	MY	(C)	380	C4K	(2)	580	ULK	(K)
	040	(N)	390	59J	(E)	590	DYW	(1)
200 1	77	(0)	400	3WF	(8)	600	QAC	(X)

1198 DATA 96,.4,60,96,.4,68,96,.4,72,9 1,1,91,91,1,91,91,1,53,68,1,53,68,.4,5 0,68,.4,53,68,.4,60,68,.4,68,102,1,81 1200 DATA 102,1,91,91,.4,91,91,.4,81,1 82,1,68,91,1.2,72,91,1.4,68,136,5 1218 GRAPHICS 0:POKE 764,255:END

	339/1/20							
616 626 636 646 656 676 686 696 701 711 721 731 741 756 776	9 QSD 4HR 3 3MR 185 896 8 9C1 8 FJD 8 LJA 6 LJA 6 M9F 8 3J2 8 SWV	(V) (C) (O) (4) (6) (K) (O) (K) (T) (9) (A) (W) (8) (8) (M) (L)	810 820 830 840 850 860 870 880 900 910 920 930 940 950 970	75T NRS 76T 6XJ LR9 UPC UXC MH9 VF3 UFD UP4 P7R 9FE HV1 2EV JH6 T3K	(1) (R) (3) (U) (Q) (Y) (U) (U) (U) (U) (U) (U) (U) (U) (U) (U	1050	DON GDM LRL 381 X77 PTW U4V D3Y 7J1 76S USV 767 4T3 HW7 U4E 813 UY4	(E) (P) (P) (S) (D) (S) (D) (S) (V) (K) (O) (F) (G) (H) (T)
750	3 3 J 2 3 SWV 3 RMJ 5 AF 8 N3R	(8) (M)	940 950 960	2EV JH6	(C) (G) (T)	1150 1160	HW7 U4E 813	(E) (H)

21st Software

PRESENTS A SELECTION OF HARDWARE, UTILITIES & SOFTWARE FOR THE ATARI 400/800 XL/XE RANGE

NEW R	ELEASE
Tynes	soft's
MIRAX	FORCE
Cass	€6.50
Disc	€7.95
	-

0100 271		
Activision	Cass	Disk
Ballblazer	7.99	. 12.95
GARR.		. 12.95
Hacker	7.99	. 12.95
Ghostbusters		. 12.95
Int. Karate	5.50	. 10.95
Rescue/Fractulus	7.99	. 12.95
Spindizzy		. 12.95
Decathlon		. 12.95
Eidolon		. 12.95
Hitchhikers Guide		. 20.95
Koronis Rift		. 12.99
Leather Goddess		. 20.95
Lurking Horror		
Sea Stalker		. 20.95
Sorcerer		
Spellbreaker		. 20.95
Starcross		. 20.95
Suspect		
Suspend		
Wishbringer		
Witness		. 20.95
ANIROG		
ARGUS PRESS/BUG E		9.95
ARGUS PRESS/BUG E	SYTE	
Chicken Chase		
Cuest of Eternity	62.95	
Savage Pond	62.95	
Savage Pond	€2.95	
The Payoff	£2.95	
ARIOLASOFT		
Racing Destruction Set		. 11.45
BUBBLE BUS		
Starquake	7.95	. 11.45
CASCADE		
Pirates/Barbary Coast	7.95	7.95
C.D.S		
Colossus Chess 4.0	7.95	. 12.95
Please send me: Cas	☐ Disc	

NEW RELEASES
RED RAT Case Cass Disc £6.50 £7.95 £6.50 £7.95 Little Devils

Space Wars £6.50 £7.95	Spartados. Ready to use £729.95	extra £5.50 for retu
C.D.S. Continued Case Disk	Gremlin Continued Cass Disk	RAINBIRD
Football Fortunes 11.95 15.45	King of the Ring 7.95 11.65	Silicon Dreams
Steve Davis Snooker 7.95 11.45	Trailblazer	The Pawn
C.R.L.	Zone X	Guild of Thieves
Sunstar 6.95 7.95	INFOCOM	RED RAT
DATABYTE	Moonmist	Space Lobster
Boulderdash II	MELBOURNE HOUSE	Sprong
Boulderdash Construction Set7.95 12.95	Mordon's Quest5.95	Gumbles Crisis
Greatest Hits I	MICROPROSE	Screaming Wings
Montezuma's Revenge 7.95 12.95	Autoduel 16.95 16.95	S.T.V.
Spy vs Spy7.95 12.95	Crusade In Europe 12.95 12.95	World Cup Manager
Spy vs Spy II7.95 12.95	Conflict Vietnam 12.95 16.95	Joe + Nuclear Caverns
DITIGAL INT	Decision in Desert 12.95 16.95	TYNESOFT
Fighter Pilot7.95 10.95	F-15 Strike Eagle7.95 12.95	Jet Set Willy
Tomahawk	Kennedy Approach 12.95 15.95	Phantom
DOMARK	Mig Alley Ace7.95 11.65	Who Dares Wins II
Trivial Pursuits7.95 17.95	NATO Commander7.95 12.95	Winter Olympics
Living Daylights7.95 12.95	Silent Service7.95 12.95	Micro Value Pack
ELITE	Solo Flight II	U.S. GOLD
Airwolf7.95	Spitfire Ace11.65	Arcade Classics
ENGLISH SOFTWARE	Hell Cat Ace12.95	Asylum
Elektra Glide	MIRRORSOFT	Atari Aces
Smash Hits I 5.95 8.95	Boulderdash7.95	Battalion Commander .
Smash Hits II 5.95	First Steps Mr. Men7.45	Blue Max 2001
Smash Hits III 5.95	Spitfire 40	Beach Head 2
Smash Hits IV7.95 11.65	NOVAGEN	Brimstone
Smash Hits V	2nd City	Broadside
Smash Hits VI	Mercenary	Bruce Lee
Smash Hits VII	Mercenary Compendium 12.95	Deeper Dungeons
FIREBIRD	OCEAN	Essex
Jewels of Darkness 12.95		Fantastic 4 Part 1
Comet Game 6.95	Arkanoid 7.45 11.85	Fields of Fire
Druid	Green Beret 7.45	Fight Night
GREMLIN	P.S.S.	Fort Apocalypse
Footballer of Year 7.95 12.95	Theatre Europe 12.95	Gauntlet
	ridgefield Avenue, Wilmsow. Cheshire, SK9 2 ES ARE INCLUSIVE OF VAT AND CARR	

FRONTIER SOFTWARE'S

U.S. DOUBLER – expands 1050 disk drive. Two chip set & fitting instruc-tions £27.95 SPARTADOS - 475 page manual construction set disk £27.95 MICROPRINT - Parallel printer int. + built in printer cable £27.95 SUPRADRIVE - 20 Mb hard disk int. + built in power supply, manual & Spartados. Ready to use £729.95

Gremlin Continued	Cass	Disk
King of the Ring	7.95	11.65
Trailblazer		
Zone X	7.95 .	11.65
INFOCOM		
Moonmist	20.95 .	20.95
MELBOURNE HOUSE		
Mordon's Quest	5.95	
MICROPROSE		
Autoduel	16.95 .	16.95
Crusade In Europe		
Conflict Vietnam		
Decision in Desert		
F-15 Strike Eagle		
Kennedy Approach	12.95	15.95
Mig Alley Ace		
NATO Commander		
Silent Service		
Solo Flight II		
Spitfire Ace		
Hell Cat Ace		12.95
MIRRORSOFT		
Boulderdash	7.95	
First Steps Mr. Men		
Spitfire 40	7.95	11.65
NOVAGEN		
2nd City	4.95	7.95
Mercenary		
Mercenary Compendium		
OCEAN		
Arkanoid	7.45	11 85
Green Beret		11.00
P.S.S.	/.45	
Theatre Europe		12.05
Theate Entobe		12.90

Authorised Dealer for Computerhouse

Controller Card with Desktop Master Disk for Atari 800XL €65.95 Controller Card with Desktop Master Disk for Atari 130XE £75.95

For free installation send Compute Recorded Delivery & enclose an extra £5.50 for return P&P & Ins.

RAINBIRD	Cass	Disk
Silicon Dreams	12.95 .	. 12.95
he Pawn		. 16.95
Guild of Thieves		. 16.95
RED RAT		
Space Lobster	6.50 .	7.95
Sprong	6.50 .	7.95
Sumbles Crisis	6.50 .	7.95
creaming Wings	6.50 .	7.95
S.T.V.		
Vorid Cup Manager	7.99 .	9.99
loe + Nuclear Caverns	6.50 .	6.50
YNESOFT		
let Set Willy		
hantom		
Who Dares Wins II		
Vinter Olympics		7.95
Aicro Value Pack	3.99	
J.S. GOLD		
vcade Classics		
lsylum		. 12.95
Itari Aces		
Battalion Commander		
Sue Max 2001		
Beach Head 2		
Brimstone		
Broadside		
Bruce Lee		
Deeper Dungeons	4.99 .	5.99
antastic 4 Part 1		20.99
ields of Fire		. 12.95
ight Night	7.95 .	. 12.95
ort Apocalypse	7.95	
Sauntlet	7.99 .	. 12.99
Tal- (0895 598885)		

ACCESS HOTLINE Ask for Jacqui 0625 528885 24Hr Answer Service

SPECIAL OFFERS £3.95 Each Disks COSMIC: Meltdown at Megapolis, Spid Invasion, The E. Program CREATIVE SPARKS: Desmonds
Dungeon, Computer War, Special Delivery

		_
US Gold Continued Gernstone Warrior	Cass	Disk
Gemstone Warrior		. 16.95
Gettysburg		. 25.95
Ghostbusters	7.95	. 12.95
Goonies	7.95	. 12.95
Hardball	7.95	. 12.95
Knight of Desert		. 12.99
Leaderboard	7.95	12.95
Leaderboard Tournamen	vt 4.99	5.99
Lucifers Realm		. 12.95
Mech Brigade		. 25.95
Mindwheel		. 20.99
Panzer Grenadier		. 20.99
Platform Perfection	7.95	
Pole Position		
		12.99
Questron	7.95	12.95
Smash Hits 5		12.95
Shoot em up	7.99	
Spy Demise		
Spy Hunter		12.95
Strip Poker		
Summer Games		
Super Zaxxon		
Super Huey	7.95	12.95
Temple Asphai		12.95
Tigers in Snow		12.95
Up 'n' Down	7.95	12.95
Ultima 4		
U.S.A.A.F.		
Vietnam		12.05
Video Title Shop		. 12.99
Warriors of Ra	7.95	. 12.95
Wargame Cons Set		. 16.99
Warship		. 25.99
Wizards Crown		. 16.99
Zaxxon	12.95	
Zorro	7.95	12.95
AASI ILI MUSSIG		. 20.95

OVERSEAS ORDERS PLEASE ADD \$1.00 PER ITEM, EDUCATIONAL & GOVT ORDERS V We guarantee all titles are originals. We offer a quick and reliable service.	VELCOME
Please ensure all Access orders quote the cardholders name Please make cheques payable to:	Nam
21st Software Ltd	Add

1		21st Software Ltd
2		Access Send Orders to:
3	2	21st SOFTWARE LTD. Dept AtU
4.	£ ——	15 Bridgefield Avenue, Wilmslow SK9 2JS
	TOTAL E	Tel: Wilmslow (0625) 528885

Name	
Address	
Post Code —	
Tel. No —	

Bargain basement

ALAN GOLDSBRO expands his Atari's DTP capabilities with **The Print Shop Companion**

DESKTOP Publishing is all the rage now, but for many users it was the 8 bit Atari and Print Shop which gave them an insight into this field. Print Shop from Broderbund was made available in late 1985 and ever since then it's been the only usable Atari 8 bit program within the desktop publishing format.

Not to be outdone by its 16 bit cousins where this type of program is very popular, Broderbund has released The Print Shop Companion as the perfect partner for The Print Shop.

Like the Print Shop, the Companion is easy to use, foolproof and a whole lot of fun. It expands the capabilities of Print Shop and adds a series of Editors, new Fonts, Borders and Icons. Even though you can use the Companion as a standalone program, to get the most from it you'll need to have The Print Shop.

To achieve true compatibility, the original Print Shop disc has to be modified by the Companion - this means updating selective files so it can recognise borders and fonts from the Companion, and the Companion copies the set up information from the Print Shop disc to the Companion

Once this has been achieved the original blue background colour of the Print Shop should turn to black.

The Print Shop Companion is as easy to use as the original Print Shop and follows the same menu driven system. Working from the menu, the first option is the Graphic Editor+. This has all the commands of the original editor - with one exception: The wrapround cursor.

The extra commands available make up for this though - four mirror modes, text, and numbers, insert/ delete row/column, flip horizontal or vertical, negative (black) or positive (normal) line commands, rays, boxes and ovals. There is even a locking mode for drawing, plus 17 fill patterns, a flood fill and a very welcome undo

The best feature has to be the Superimpose key. Icons can be placed side by side or top to bottom on the one

MAIN MENU GRAPHIC EDITOR+
BORDER EDITOR
FONT EDITOR
TILE MAGIC
CREATURE MAKER
CALENDAR
SETUP
EXIT PROGRAM USE V A AND (RÉTURN)
TO MAKE SELECTION. OR, USE
JOYSTICK, KOALAPAD, OR TOUCH TABLET

Main menu



Creature maker menu

FONT EDITOR: MAIN CTRL-G GET CTRL-S SAVE CTRL-C CLEAR CTRL-Q QUIT MEMORY USED: 27 % CHARACTER: 1

Manual

For the Atari

Font editor menu

screen, then saved to disc as a complete icon - marvellous!

The best way to visualise this is when when working with the date format. There are 20 number graphics, 0 - 9 in both left and right positions and the four date endings - st, nd, rd and th. All can be superimposed and making a date such as 20th has never been so easy.

There are 50 new border selections to choose from on the Print Shop Companion disc and if you ever get tired of them you can always create your own with the Border editor.

The editing area consists of three edit boxes, representing the four corners, top and bottom, and the sides respectively. There are x and y coordinations to help you in placing the pixels in the grid. As you draw, the border is displayed as a whole unit which gives you an overall view of how the completed unit will look.

You can copy any of the edit boxes

to another one, but unfortunately this does not let you retrieve graphic lcons and place them in the edit boxes.

There are a number of commands available such as Get, Save, Print, Clear and Lock - these are standard features right the way through the Companion disc. Of the other commands, flip horizontal, vertical, or negative are as you would expect, and the bottom and right sections of the border can be flipped to make a mirror image of the top and left sides of the border respectively.

The Companion's Font Editor lets you add your own personalised fonts, either by editing any of the 20 fonts from Print Shop and Companion or by designing your own. The creation of fonts is a complicated and time consuming process which can really test your dedication to computing!

If you wish to edit a font, say to add a £ sign - because its an American

Turn to Page 24 ▶

◆ From Page 23

program there's only the \$ - or perhaps a series of graphical characters instead of text, then load up an existing font and edit away.

To create an entirely new font takes considerable patience and an understanding of how text is created in the first place – the best way is to use the built-in reference font.

This comes in three sizes: Small, medium or large. The larger the font, the greater the memory used – a small font takes up about 27 per cent while a large font can use up to 90 per cent of file memory.

Designing or creating fonts is difficult, but there are plenty of commands available to assist you. Should you begin to master the font editor there is even a command to flip the font backwards.

The Tile magic feature provides an array of 11 moving patterns very similar to the kaleidoscopes in the original Print Shop. Unlike the kaleidoscopes though, these can be saved to disc or passed directly to the Graphic Editor+where you can add your own touches. The tiles can be made to enhance

backgrounds by "flooding" them together before superimposing text on your card and poster layouts.

In similarity, Creature Maker allows you to create original graphics by mixing and matching body parts. There are 1000 possible combinations which can be saved to disc and, like the tile magic, passed instantly to the Graphic Editor+ for personalised touches.

Print Shop Companion has an excellent calendar facility, creating either weekly or monthly calendars with Print Shop graphics and choice of fonts. The calendar has a date range from 1753 to 9999. Graphics can be positioned across the top of the page in two sizes. Text choices are from standard, outlined or 3D and it can be placed in each day to highlight important events, up to a 120 characters for each day in the weekly versions and 112 characters for the monthly one.

Finally, not only can your designs be printed out but they can also be saved to disc and edited as and when required.

There are a couple of mini-features to Print Shop Companion which don't really fit a specific category. For example there are 20 bonus graphics from Broderbund software characters, and you have the opportunity to leave Print Shop Companion and load up the Print Shop disc without rebooting.

Using Print Shop is tremendous fun and with the addition of Print Shop Companion, Broderbund has made an excellent package for the Atari 8 bit market. I feel the Tile magic and Creature maker are mainly for the kids—certainly they won't get used much by me—but on the other hand the calendar is brilliant, the Graphic Editor+ a wondrous improvement on the original and the border and font editors extremely welcome.

If you've already got Print Shop then buying the companion will be money well spent. If you are without, then there's a whole lot of exciting projects out there just waiting for you to try. Your printer will never forgive you for missing it!

Product: The Print Shop Companion Supplier: Broderbund/US Gold, Units 2/3 Holbard Way, Holbard, Bir-

mingham, B6 7AX Tel: 021-356-3388 Price: £29.95

SUNARO

	_			-
	Cass	Disk	Mary the state of the last of	Disk
Arkanoid	7.95	10.95	Alternate Reality II	16.95
Astro Droid 64k		8.95	Autodual	
Atari Aces			Flight Simulator II	30.05
Coloesus Chees IV	. 8 50	12.75	Footballer of the Year	19.75
Conflict in Vietnam		16.05	Guild of Thieves 54k	30 81
Crumbies Crisis 6-6:		8 05	Knight Orc	
Darg		7.95	Lurking Horror	
Druid			Mini Office II	17.05
F15 Strike Engle		40.75		
		10.05	Moonmist	
Fighter Pilot	8.50	10.95	Ogre	
Football Fortunes	12.75	15.95	Pswn 64k	16.95
Four Star Compelation		8.95	Pirates of the Barbary Coast	8.95
Gauntlet 64k		12.75	Wargame Construction Set	16.95
Gauntlet Deeper Dungeons	4.95	6.95	Budget Cassettes	
Gnome Ranger			4 Great Garnes	3.95
Green Beret	7.95		4 Great Games Vol II	3.95
Hardball	8.50	12.75	180	
International Karate	5.95	10.95	Amaurote	
Jeweis of Darkness 64k		12.75	Cassette 50	
Joe & The Nuclear Caverns		6.95	Caverns of Khafka	
Kennedy Approach		12.75	Colony	
Leaderboard			Crystal Raider	1.05
Leaderboard Tournament		30.8	Death Race	
Living Daylights		0.80		
Phantom			Decathlon	
Platform Perfection 64k			Dizzy Dice	1.95
			Escape From Doom World	
Robot Knights		8.95	Football Manager	
Screaming Wings			Henrys House	
Stient Service			Masterchees	1.95
Silicon Dreams			Missing one Droid	2.95
Smash Hits 7			On Cue	2.95
Solo Flight II			Panik	1.95
Space Lobsters			Powerdown	1.95
Spindizzy	8.50	12.75	Storm	1.95
Spitfire 40	7.95	10.95	Survivors	1.95
Sprong		8.95	Table Football	1.95
Star Quake	7.95	10.95	Universal Hero	1.95
Super Huey	8.50	12.75	Zaxxon	
Tomahewk 64k	8.50	12.75		
Traiblazer			COleman Link	
Trivial Pursuit	49.75	10.05	MicroLipk	-
World Cup Manager				
			MAG96023	35 3 1
221B Baker St		16.95	MAG90023	

Large selection of ST software available
NEW TITLES AVAILABLE IMMEDIATELY ON RELEASE
TELEPHONE (0625) 25228
Orders over £5 include postage please add 50p to orders of £5 or under
Send Cheque/PO's to:

SUNARO SOFTWARE (AU)

PO BOX 78, MACCLESFIELD, CHESHIRE SK10 3PF



STORT SOFT

MAIL ORDER SPECIALISTS INCREDIBLE LOW PRICES!

ALL DISKS CARRY A NO QUIBBLE REPLACEMENT GUARANTEE ARE CERTIFIED 100% ERROR FREE & COME WITH LABELS, 51/4" ALSO HAVE SLEEVES & WRITE PROTECTS. FLIP SIDED DISKS HAVE 2 INDEX HOLES AND 2 NOTCHES.

* SPECIAL OFFER !!	
25 SS 48TPI 5 25" DISKS & 100 CAP LOCKING DISK BOX	16.00
50 SS 48TPI 5.25" DISKS & 100 CAP LOCKING DISC BOX	25.00
100 SS 48TPI 5.25" DISKS & 100 CAP LOCKING DISK BOX	39.95
25 DS 48TPI 5.25" DISKS & 100 CAP LOCKING DISK BOX	17.00
50 DS 48TPI 5.25" DISKS & 100 CAP LOCKING DISK BOX	26.50
100 DS 48TPI 5.25" DISKS & 100 CAP LOCKING DISK BOX	42.00

51/," DISKS FROM AS LITTLE AS 33 PENCE

BLANK 51/4" DISKS	- DISK NOTCHER	FREE	WITH EACH	100 DISKS	PURCHASED
UNBRANDED	TRIAL 10	25	50	100	10 in a plastic library case
SS 48TPI	4.50	9.00	17.00	33.00	5.50
DS 48TPI	5.50	11.00	19.00	35.00	6.50
DS 96TPI	6.50	13.00	21.00	37.00	7.50
DS 96TPI FLIP SIDED	7.00	14.00	22.00	38.00	8.00
MIMIC FLIP SIDED DS 9	6TPI 8.95	20.00	38.00	70.00	9.95
MIMIC HIGH DENSITY 1	.6meg 23.00	52.00	100.00	180.00	24.00
COLOURED - mix & r	match or all one o	olour			
SS 48TPI	6.50	12.00	22.00	42.00	7.50
DS 48TPI	7.50	14.00	24.00	44.00	8.50
DS 96TPI	8.00	16.00	28.00	50.00	9.00
SPECIAL PRICE!! DY	SAN DS 48TPI B	ox o	F 10 ONLY		10.95
LOCKING DISK BO	DXES				

Designation of the Party of the			
51/, " HOLDS 50	7.95	51/4" HOLDS 100	9.95
31/2" HOLDS 40	7.95	60/90 (HOLDS 60 3" OR 90 31/2")	9.95

Just write for more information. Cheques etc. payable to STORT SOFT. (international orders add 10% and remit in pounds Sterling by bank draft or intl. money order. Write for quote in any other currency).

ACCESS/MASTERCARD/EUROCARD/VISA accepted
CREDIT CARD ORDER LINE - 0279 89509 24 HOURS A DAY. 7 DAYS A WEEK
V.A.T. & P&P INC. NO HIDDEN EXTRAS - WHAT YOU SEE IS WHAT YOU PAY

18 Crown Close, Sheering, Bishop's Stortford, Herts CM22 7NX

LAST month we looked at USR in its simplest form: X=USR(ADDRESS). But you have probably come across listings which contain far more complex statements such as: X=USR(ADDRESS,100,A,B*5). Let's look how extra numbers and variables like these can be used in your own programs.

No matter how many things there are in the brackets, the first one is always the address of your machine code routine. It can be a real number, a variable name or an expression – such as ADR(A\$) or 256*PEEK(106) – so long as its value is equal to the exact start address of your routine. All the other values in the brackets are called parameters or arguments.

As far as USR is concerned, they are just ordinary numbers, not addresses or machine code instructions or anything else complicated. You can have up to 127 different parameters, and each one can be a real number, a variable name or an expression, so long as its value does not exceed 65535.

The USR function automatically stores these parameters in a form that can easily be retrieved by your machine code routine. So you can use Basic to do calculations which machine code finds difficult – complex arithmetic, for example – then transmit the result to your machine code routine for action.

This simplifies the machine code programming enormously, so it's a worthwhile technique to master. Here's how it works.

The 6502 processor uses a special memory area known as the Stack – think of it as a long, vertical tube, closed at the bottom end. Data can be pushed into it or pulled out of it one byte at a time, but you have access only to the one on top. If you wanted to retrieve, say, the third byte down, you would first have to remove the top two bytes.

Now the first thing USR does is to note its current position in the Basic program, so that it can return later, and pushes this two-byte address onto the stack, low byte first.

Next it takes the parameters in turn, reading from right to left, and converts

10 *=\$600	
20 PLA	Discard 'number of parame
ters' (=1)	
30 PLA	Discard high byte of para
meter (=0)	为关系的数据。在15年间的发展,10年间发展。
40 PLA	Low byte = required scree
n colour	
	Store it in the colour re
gister	
60 RTS	Return to Basic

Program I: Modified screen colour change routine

The USR function

LEN GOLDING concludes his look at this powerful command

each into a two-byte integer. The parameter divided by 256 gives the high byte, and the whole-number part of whatever remains is the low byte.

It pushes each of these two-byte values on to the stack, low byte first,

```
10 FOR X=0 TO 6:READ D:POKE 1536+X,D:N

EXT X

20 DATA 104,104,104,141,198,2,96

30 C=18:REM Desired screen colour, 0 t

0 255

40 X=USR(1536,C)

10 MW6 (6)

20 JVE (7)

30 MHJ (K)

40 SH2 (C)
```

Program II: Basic loader for Program I

and finally puts one more byte on top of the stack, to show how many parameters there were in the USR statement.

Let's look at some examples. Remember our simple colour change routine from last month? It changed the screen from blue to black when you typed X=USR(1536). By adding a parameter and modifying the machine code program slightly you can make

the screen change to any colour you want.

Program I shows the new routine, and Program II is the Basic translation.

The routine is called using X=USR(1536,C), where C is a number from 0 to 255 which will control the screen colour. On execution of this statement, the stack will start off looking like this:

Top of Stack 1 number of parameters C Hi high byte of 'colour' parameter (must=0) C Lo low byte of 'colour' parameter (0 to 255) R Hi high byte of return address R Lo low byte of return address

It is vital to remember that every parameter pushes two bytes on to the stack, even if it's only a one-byte number (less than 255), and that the number of parameters is pushed on to the top of the stack even if that number is zero.

The machine code in program I starts with three PLA instructions. Each of these removes one byte from

Turn to Page 27 ▶

10 CDTMA2=\$228		0170 LDA #START/256	will JSR
20 CDTMV2=\$21A		through this address	
30 CHACT=\$2F3		0180 STA CDTMA2+1	when CDTM
40 *=\$600		V2 counts down to 0	
50 ;This routine is call	ed by: X=USR(1	0190 START	
536, SWITCH, RATE). SWITCH		0200 LDA CONTROL	Flash rou
60; ON/OFF function; RA	TE controls th	tine wanted?	
e flash frequency. Neith		0210 BNE BLINK	Branch if
exceed 255		yes	
70 SETVEC		0220 LDA #2	Else make
BØ PLA	Number of	sure cursor	
parameters (=2)		0230 STA CHACT	is opaque
PØ PLA	High byte		and retur
of SWITCH (=0)		n to Basic	
0100 PLA	Low byte	0250 BLINK	
of SWITCH		0260 LDA CHACT	Read cont
8110 STA CONTROL	= "on" or	ents of 755	
"off" command		0270 EOR #2	Change fr
0120 PLA	High byte	on 2 to 0	
of RATE (=Ø)		0280 STA CHACT	
0130 PLA	Low byte	0290 LDA DELAY	Reset fla
of RATE		sh rate every	
0140 STA DELAY	= desired	0300 STA CDTMV2	time the
flash rate		routine is called	
3150 LDA #START&255	Tell the	0310 RTS	Return to
computer where the		Basic	
0160 STA CDTMA2	"blink" r		
outine starts - it		0330 DELAY *=*+1	

Program III: Modified flashing cursor routine



PRICE INCLUDES VAT. ADD 75p FOR P&P. OVERSEAS CUSTOMERS ADD £1 EXTRA TO COVER P&P.

Instead of the old fashioned joystick, 'ACTION BUTTONS' control direction & fire BUT — this is neat — Star-Trak has a second set of buttons which combine direction AND fire into one! STAR-TRAK'S fingertip control enables even the 'learner' to reach scores old fashioned joysticks can't reach.

What's more, the slim, low profile design means you can use both hands at once!

The good news doesn't end there. STAR-TRAK features a three position fire control switch — OFF, AUTOFIRE and the amazing BURST FIRE mode. With BURST FIRE you get a short or long burst of fire each time you press down either the central fire button or one of the combined direction & fire buttons — it's deadly!

Get your hands on Star Trak today.

DESIGNED AND MANUFACTURED IN THE U.K. BY

R. H. DESIGN

Units 2 & 3, Stonefall Stables Stonefall Avenue, Harrogate HG2 7NR Tel. 0423 880520



ATTENTION ALL 1050 DISK DRIVE OWNERS

The 1050 I.S. Plate.

The ULTIMATE drive enhancement from Innovated Software.

DETAILS

Plug in, high quality, easily fitted PCB with full fitting instructions. Now with full Happy compatibility. Improved drive speeds - up to TWICE normal loading speed. Reduction of drive WEAR and TEAR: whole tracks can be stored in the PLATE's 16K of RAM. Supports Double, Dual and Single densities. Sector SKEW is no longer required to obtain HI-speed. Will run all available disk operating systems, (DOS), including: SPARTADOS, HAPPY WARP SPEED DOS AND OTHER HIGH SPEED SYSTEMS. The PLATE drive can also emulate other drives via its massive on board RAM including: IS/US DOUBLER, STANDARD 1050, ARCHIVER, HAPPY, LAZER AND WARP DRIVE. HI-SPEED reading and writing with special SIO gives an increase in speed by a factor of SIX!! Many special commands have been added to the SIO table.

SOFTWARE DETAILS

Supplied with double sided menu disc and a special HI-SPEED menu. Built in diagnostic tester, sector copier and special backup menu.

MANUAL

A comprehensive 30 page manual is supplied with complete fitting instructions and detailed information regarding software drive control; to allow you to access the full potential of the PLATE.

All registered owners will be supplied with any software updates, etc, for the price of a disk and return postage.

Also supplied with...

GREMLIN GRABBER III

The most comprehensive, HI-SPEED back-up utility disc on the market, complete with manual.

This complete package

NOW ONLY £89.95 inc. Post/Packing and 12 months warranty.
A saving of £24.95 on previous advertised price!

Available only from:



53 Rugby Road, Worthing, West Sussex, BN11 5NB. Tel: 0903-40509 (24 hrs.)

◄ From Page 25

the top of the stack and puts it into the 6502 Accumulator. Line 20 removes the number of parameters byte, which is of no interest to us so we don't do anything with it.

Line 30 takes out the high byte of our parameter, which in this particular case must be 0, since you can't store more than 255 in a colour register. So, again, it is discarded.

The final PLA retrieves the parameter's low byte, which is the true value of C, and line 50 stores it into colour register 2. The RTS instruction at line 60 pulls the two remaining bytes off the stack, converts them into a two-byte address, and terminates the USR routine by jumping to that address in ram.

All being well, this will restore control to your Basic program at the statement immediately following the USR call.

Everything above the return address must be removed from the stack before the final RTS is executed, otherwise the computer will wander off into never-never land and your program will crash.

That's why every USR routine must contain at least one PLA instruction – to remove the number of parameters byte – even if there are no parameters.

Programs III and IV are a bit more interesting: They are based on last month's flashing cursor routine. By using parameters you can gain control over the flash rate, and switch the routine on or off at will.

The variable SWITCH turns the routine off if it's zero or on if it's non-zero, while RATE controls the flash frequency. Neither parameter may exceed 255, so at the start of this routine the stack will look like this:

	Number of parameters High byte of SWITCH (must=0)
SWITCH Lo	Low byte of SWITCH
	High byte of RATE
	(must=0)
RATE Lo	Low byte of RATE
	High byte of return
	address
RLo	Low byte of return
	address

Notice in Program III how the parameters are pulled off the stack in turn, and used by the machine code routine.

Programs V and VI contain a simple routine for wiping a specified area of ram – useful when you're setting up player/missile graphics or page flipping. The example given clears four pages (1024 bytes) of ram starting at address 20000, but you can change

10 FOR X=0 TO 46:READ D:POKE 1536+X,D: NEXT X
20 DATA 104,104,104,141,47,6,104,104,1 41,48,6,169,21,141,40,2,169,6,141,41
30 DATA 2,173,47,6,208,6,169,2,141,243,2,796,173,243,2,73,2,141,243,2
40 DATA 173,48,6,141,26,2,96 50 SWITCH=1:REM Set flash routine ON (
Ø means OFF) 60 RATE=8:REM Set flash frequency (Ø t
o 255) 70 X=USR(1536,SWITCH,RATE)
10 TST (8) 50 HEL (D)

o 255) 70 X=USR(1536					iency	(0))
√Get it ∏ right! ∏	20	MOT	(8) (R) (G) (E)	60		(M)	

Program IV: Basic loader for Program III

the parameters to suit yourself.

In this example the parameter values exceed 255, so both bytes of the integer are relevant. If you can work out how the stack operates in this routine you've mastered the technique of parameter passing.

Having come this far, you will now want to write routines of your own, and this involves translating machine language source code into Basic DATA statements.

Doing this by hand is tedious and error-prone so, as promised last month, Program VII is designed to do all the hard work for you.

First write your source code and check that it assembles correctly. Next

```
; Call by X=USR(1536,A,N)
20 START=SCB
30
   *=$600
40 PLA
                     Number of paramet
ers
50 PLA
                     High byte of A
   STA START+1
70
   PLA
                     Low byte of A
   STA START
80
90 PLA
                     High byte of N (=
0100 STA SIZE+1
                     Number of pages)
0110 PLA
                     Low byte of N (=
0120 STA SIZE
                     remaining bytes)
0130 LDA #0
0140 TAY
0150 LDX SIZE+1
                    Branch if less th
0160 BEQ REMAIN
                     1 page to erase
0170 LOOP
Ø18Ø DEY
                     Erase all complet
e pages
0190 STA (START), Y
0200 BNE LOOP
0210
     INC START+1
0220 DEX
0230
    BMI EXIT
0240 BNE LOOP
0250 REMAIN
0260 LDY SIZE
                     Erase remaining b
ytes
0270 BNE LOOP
0280 EXIT
0290 RTS
                     Return to Basic
0300 SIZE *=*+2
```

Program V: Erase N bytes of ram, starting at address A

store it on disc or cassette in assembled form – this is the object code file. There's a bug in Atari's Assembler Editor cartridge which makes it difficult to assemble a program directly to cassette, so assemble it to ram first, then use SAVE #C: to make the cassette file.

Disc systems do not have this problem: you can use ASM,,#D:[filename] to create the object file in a single operation. Now go back into Basic, run

```
10 FOR X=0 TO 40:READ D:POKE 1536+X,D:
NEXT X
20 DATA 104,104,133,204,104,133,203,10
4,141,42,6,104,141,41,6,169,0,168,174,
42
30 DATA 6,240,12,136,145,203,208,251,2
30,204,202,48,7,208,244,172,41,6,208,2
39,96
40 START=20000:REM Start of RAM area t
o be wiped
50 BYTES=1024:REM Number of bytes to c
lear
70 X=USR(1536,START,BYTES)
```

Program VI: Basic loader for Program V

10 TSF (4)

30 TMC (Y)

20 T40 (S)

right!

40 SAT (T)

50 S1X (E)

70 JYJ (7)

Program VII and follow the instructions as they appear on the screen. Your source code will be turned into DATA statements, complete with line numbers, which you then store in LISTed form so that they can be merged into any Basic program.

Now you have mastered USR, a whole new programming world is waiting. You can use system timers, write vertical blank interrupt routines, experiment with fine scrolling, customise parts of the operating system, talk directly to CIO, produce fast player/missile graphics and much, much more.

In fact you've taken the first step along the road to becoming a fullyfledged machine code programmer.

```
31999 REM PROGRAM 14: Converts object 'code files into DATA statements.
32000 DIM A$(1),B$(16),C$(8),D$(12)
32010 ? CHR$(125):? "Using disk or cas sette? (D or C)":INPUT A$
32020 IF A$="C" THEN B$="C:":C$="casse tte":D$="object file":GOTO 32070
32030 IF A$="D" THEN B$="D:":C$="disk"
:GOTO 32050
32040 GOTO 32010
32050 ? :? "Input name of file":? "con taining object code"
32060 INPUT D$:B$(LEN(B$)+1)=D$
32070 ? :? "Insert ";C$;" containing ";D$:? "and press START"
```

Program VII: Convert code into DATA

Series

◄ From Page 27

32080 GÓSUB 32470 32090 OPEN #1,4,0,B\$ 32100 GET #1,X:GET #1,X 32110 GET #1, X:GET #1, Y 32120 START=X+256*Y:S=START 32130 GET #1, X:GET #1, Y 32140 START=PEEK(106)-32:POKE 106,STAR T:GRAPHICS Ø:START=START*256 32150 ? CHR\$(125):? "START ADDRESS = " :S:? 32160 TRAP 32190:X=0 32170 GET #1,A:POKE START+X,A 32180 X=X+1:GOTO 32170 32190 CLOSE #1 32200 TRAP 32200:POKE 752,1:? :? "NUMB ER OF BYTES = ";X:FINISH=START+X-1 32210 POSITION 2,14:? "Press START to convert code into" 32220 ? "DATA statements for use by Ba 32230 GOSUB 32470 32240 TRAP 32240:? CHR\$(125) 32250 ? "At what line number do you wa nt the":? "DATA statements to start?" 32260 INPUT LINE: LSTART=LINE:? CHR\$(12 32270 BYTE=0 32280 ? :? :? LINE;" DATA "; 32290 ? PEEK(START+BYTE);","; 32300 BYTE=BYTE+1

32310 IF START+BYTE>FINISH THEN GOSUB 32490:GOTO 32350 32320 IF BYTE/80=INT(BYTE/80) THEN GOS UB 32490:LINE=LINE+10:? :GOTO 32280 32330 IF BYTE/20=INT(BYTE/20) THEN ? C HR\$(126):LINE=LINE+10:GOTO 32280 32340 GOTO 32290 32350 ? "Data encoding finished at lin "; LINE 32360 IF AS="D" THEN BS="D:DATAFILE.TM 32370 ? :? "1. Insert new "; C\$;" if ne cessary"
32380 ? :? "2. Press RETURN to create the DATA file 32390 ? :? "DATA statements recorded i n this way" 32400 ? "may then be merged with any e xisting"
32410 ? "program, using the command":? "ENTER"; CHR\$(34); B\$; CHR\$(34) 32420 POKE 752,0:POSITION 2,20 32430 ? "LIST "; CHR\$(34); B\$; CHR\$(34);" "; LSTART;","; LINE: POSITION 2,18 32440 TRAP 32460 32450 END 32460 ? CHR\$(125):? "ERROR "; PEEK(195) :GOTO 32370 32470 IF PEEK(53279)<>6 THEN 32470 32480 RETURN 32490 ? CHR\$(126):? "CONT": POSITION 2, 0:POKE 842,13:STOP 32500 POKE 842,12:? CHR\$(125):RETURN



31999	E3N	(L)	32250	NMF	(S)
32000	MVU	(N)	32260	MA9	(W)
32010	NDW	(H)	32270	TL1	(U)
32020	Q3R	(V)	32280	HTP	(A)
32030	4WX	(N)	32290	RCV	(8)
32040	UC5	(G)	32300	WFD	(5)
32050	XVV	(U)	32310	HX2	(7)
32060	R8D	(S)	32320	CD9	(M)
32070	HLQ	(A)	32330	362	(E)
32080	WUF	(0)	32340	UKN	(7)
32090	5MV	(L)	32350	WDR	(L)
32100	4WR	(T)	32360	E7H	(4)
32110	4XV	(Q)	32370	GJL	(T)
32120	XDN	(2)	32380	YNE	(W)
32130	50V	(G)	32390	ONY	(3)
32140	AY9	(V)	32400	YSN	(N)
32150	MWK	(M)	32410	03V	(9)
32160	D1F	(N)	32420	R16	(L)
32170	MC8	(5)	32430	73T	(G)
32180	5EC	(U)	32440	UTO	(4)
32190	W7X	(5)	32450	HP7	(T)
32200	8GL	(8)	32460	QRR	(G)
32210	8EH	(3)	32470	3HT	(7)
32220	EUL	(0)	32480	YHS	(7)
32230	WTF	(0)	32490	8P8	(5)
32240	MK3	(A)	32500	7YX	(Q)
32570	11110	1117	02700		100

TWO WAYS TO ENSURE YOU GET

ATARI USER EVERYMONTH

- Complete and mail subscription form on Page 51
- 2. Hand this form to your newsagent.

Please reserve me a copy of Atari User magazine every month until further notice.

☐ I will collect

☐ I would like it delivered to my home.

Name.

Address

Note to newsagent: Atari User should be obtainable from your local wholesaler, or contact Frank Everett, Circulation Manager on 0424 430422

STACK COMPUTER PRODUCTS

CENTRONICS PRINTER INTERFACE 400, 800, XL, XE (Any 8 Bit Atari)



TYPE 72000

- ANY CENTRONICS PRINTER
- NO SOFTWARE NEEDED
- ALL CABLES SUPPLIED

- EASY TO USE JUST PLUG IN AND GO
- TRANSPARENT & CONVERSION FEATURES INCLUDED
- FULL YEARS WARRANTY

FREE 40 PAGE CATALOGUE ON REQUEST OR WITH ORDER MEEDMORE LIMITED
28 Farriers Way, Netherton
Merseyside L3O 4XL
Tel: O51-521 22O2



FREE DELIVERY

DEAL

GREAT

PL65 FOR ANY 8 BIT ATARI WITH 48K RAM

A micro-processor program development language designed specifically for the 6502 processor that gives the power and flexibility of assembler without the

PL65 is a procedural structured language that is designed to be used as a replacement for assembler. It is implemented as a single pass compiler which generates pure 6502 machine code output.

KEY LANGUAGE FEATURES

- 4 types of procedure PROC FUNC FUNC\$ and INTERRUPT
- 4 primary variable types BYTE INT POINTER and STRING + absolute, BASED and arrays
- Structured program flow statements IF THEN ELSE ENDIF WHILE DO ENDWHILE REPEAT UNTIL/FOREVER FOR TO/DOWNTO STEP NEXT CASE OF ENDOF ELSE ENDOASE ON GOTO
- + unrestricted GOTO's for those who can't break the habit
- Syntax includes the complete set of 6502 mnemonics which can be intermixed with high level code for those time critical code segments.

PL65 allows you to create fast professional programs with high level statements producing code which is 60-100 times faster than BASIC and with the built in assembler even fast arcade games are possible (no royalties on runtime code).

PL65 is supplied on disk with DOS 2.5 + KED a powerful word-processor style text editor which is packed full of features + Library support files including routines for I/O, graphics, player-missile graphics, sound etc etc + 130 page programming manual.

All this and more for just £19.95

Send cheques or postal orders made payable to:
Noahsoft, 90 LONDON ROAD, DUNSTABLE, BEDS LU6 3EE

TURN YOUR 1029 PRINTER INTO



4 PRINTERS IN ONE

with FONT IV

Replacement character ROM!

Yes 4 character ONLY £24.99 POST FREE sets at the flick of a switch - 3 new sets - all with true descenders.

- Simply replace the old character ROM in your 1029 with FONT IV. No soldering or cutting necessary.
- Fitted in minutes.
- 100% compatible with all existing software.
- Adds new dimensions to your letters & documents. Contains existing Atari character set plus 3 new sets:

NIA

FITTURE

DESCENDER ABCDEFGH

FIBCDEFGH ABCOEFGH

or just descender ROM for only £12.99 POST FREE

If you prefer we can supply just the descender character on a chip at a lower price.

- ☐ Simple to fit no soldering etc.
- 100% compatible with existing software.



USUALLY SAME DAY DESPATCH ON ALL ORDERS

NEW, BETTER



- SAVE £££'s
- Atari 520 STFM Computer
- Built-In 1/2 Meg. Disk Drive
- Built-In 1/2 Meg. RAM Memory
- Built-In T.V. Modulator
- Built-In Power Supply
- Separate Numeric Keypad
- Midi Interface
- 512 Available Colours
- Free Mouse Controller
- GEM on ROM
- Free Atari Language Disk
- 5 Free Disks
- C/PM, Utilities, Demo's etc.

ONLY ...

inc. VAT = £299.00

10 BLANK DISKS

MD 70L STORAGE BOX

MICROBLASTER JOYSTICK

(Total Value of these items - Nearly £40!!!)

Compumart Care MORE...

We now offer a "FREE LOAN MACHINE" (subject to availability) should any delay occur during your Warranty Repairs.

Great Compumart Deals always available on the full range of ATARI ST Hardware, Software and Peripherals.

Dept ATU-Unit 8-Falcon Street Loughborough · Leics · LE11 1EH **2** 0509 - 262259 / 266322 / 233893

(Prices & Delivery Subject to Availability E. & O.E.)

Feud




TO complete the game you must first go to the herb garden and try to collect as many herbs as you can before the gardener comes after you. Then leave as fast as you can because your brother soon follows.

Now go to the cauldron and mix the spells that are complete so you can use them against your brother. – William Gladwin, Doncaster, South Yorks.

Jet Boot Jack

WHILE playing this superb game from the English Software Company, if you are going across the slides and up the lifts push your joystick up then they will move faster. Also play on the practice game as no monsters will appear to get in your way and annoy you. — Christopher Hussey, High Wycombe, Bucks.

Astromeda



THERE is a undocumented feature of the game. If you stop your craft on top of the flashing area then your fuel will increase. – Kevin Campbell, West Lothian.

Atari Tennis

WHEN you are serving from the top of the screen in the one-player game, always serve using a forehand as the opponent will have no chance of returning it. — Dinesh Bhudia, Harlesdon, London.



Alternate Reality

THERE are two healers and they work on alternate hours so, if a healer is out when you arrive, wait until the next hour and try again. It isn't worth fighting the brown mould as it only usually leaves you with a disease.

There is nothing special about the clubs that you join, except that their prices are sky high. The small green dragons and wraiths can be tricked, so you don't need to fight them.

After using the healer his prices will increase, so exit and walk back in again. – Granville Danby, Leeds.

Los Angeles Swat

ONCE you have fought your way to the crossroads you must fight off about four sqauds of men. When the boss and the hostage appear, let them move on to the road. When they are coming from the right, just before the boss gets into your line of fire, shoot and if you time it right and are very accurate, with luck you will kill him and miss the hostage. – Nigel Bowley, Hockley, Essex.

Pole Position



WHEN you start, keep the pause button pressed and this way your finishing time will be around 45 seconds. – Nicholas Atkins, Birstall, Leicester.

Scrolls of Abadon

PLUG a joystick into port two, type POW and after the game has started you can then move the creatures. To change men press fire – David Baxter, Franny, Runcorn.

Krazy Kopter

HOVER above the platform on the right hand side of the screen. This will protect you from being shot by the boat below. If you are very accurate with your bombs you can get extra points by hitting the missile when it appears. – Nigel Bowley, Hockley, Fasex

Mercenary 2 - The Second City

HERE is a tip for getting into the programmer's special cheat rooms. When you start, board the Dominion Dart and fly to a height of over 350 metres then level out. Press 9 and then keep > pressed until you reach a speed of around 1781 kph.

Fire a bullet and as you fly close to it pick it up by pressing T. Then fly back to location 08-08 and pick up the object that you started the game inside.

At this point fly to any elevator – the one at location 08-01 is probably the easiest one to get to.

Go underground and walk to the tri-

angular door. You don't get the usual "locked" reply, and you can walk straight in.

You now have the key to every door and you can get into any hanger, out of prison and amass millions of credits easily. It will also be easy to find the Novadrive and the intergalactic starship and escape.

Final quick tip: In one of the complexes out in the wasteland is a room that is bright white inside. If you walk around the room and along the walls, after a while you will find the bar chart from the exchequers. – Paul Mylet, Woking, Surrey.

Britain's best-selling computer magazines!







Apple User



Atari ST User



Atari User



Amstrad Computer User





Amstrad Professional Computing



Computing with the Amstrad CPC



Computing with the Amstrad PCW



On sale NOW at your newsagents or call



Diamond-**Europress** 0424 430422/422928

NEW LOWER PRICES FREE PLASTIC LIBRARY CASES AND FREE IST CLASS DELIVERY

3-5"Blank Disks



TOP QUALITY BULK PACK 3½" DISKS

- Fully Guaranteed
- Individually Certified
- Tested 100% Error Free
- FREE User Labels FREE Top Quality "SLIMPACK" Plastic Library Case with every 10 Disks



MD 70L - 31/2" DISK STORAGE BOX

- Holds up to 70 Disks
- High Quality
- Impact Resistant Plastic
- Smoked Hinged Lockable Lid (2 Keys)
- Supplied with Dividers

Save your valuable Disks from dust, inc. VAT = £12.95spilt drinks etc. . .

Dept ATU-Unit 8-Falcon Street Loughborough · Leics · LEII 1EH T 0509 - 262259 / 266322 / 233893

(Prices & Delivery Subject to Availability E. & O.E.)



Port Post Por SECURICOR

faulty DELN

DEAL

GREAT

SUPERIOR BACK-UP SERVICE

UNBEATABLE GUARANTEES

FREE DELIVERY



IN nice time for Christmas, here's something new from Atari – the XE Games System. With its low price, it will be at the top of lots of present lists, so let's take a look at how it performs.

This month we'll assess the new hardware, next month we'll delve deeper and reveal how it compares with the rest of the 8 bit range.

The first thing that hit me was the machine's new external design. Atari has put a lot of thought into this and it has paid off. The XE is very pleasing to the eye.

Although there has been little change in the technical specification, both the overall design of the main board and the layout have changed.

Atari is selling the XE games console in several forms (see panel on facing page). The three systems range from one that is only suitable for games up to one that can be used for any micro application and will even suit serious programmers.

We'll take a look at the individual components so you can best choose which system is for you:

The Game console

This is the heart of the system, and a rectangular case houses what I class as the best 8 bit technology on the market. There is a serial port on the rear, two joystick ports, and sockets for cartridge, keyboard and mains. The DIN audio/video output socket found on earlier machines is replaced by two phono sockets.

The parallel bus that featured on all XL micros has gone, and so has the expansion bus that appeared on the 130XE. The cartridge socket, power switch, Option, Start and Select switches are located on the top of the casing making them easy to access.

The switches are coloured in pastel shades and add to the micro's overall looks.

There's an extra bonus built into the console in the form of the old Atari Missile Command game, a classic in its time. The console also has a built-in diagnostic test routine that will check the ram, rom, audio channels, screen display and keyboard switches.

The console comes with 65,536 bytes of ram available to the user and an operating system of around 28k. Contained within the OS is Basic, the game and a self test routine – not bad for a so-called games machine.

Keyboard

A standard qwerty keyboard is supplied, with the control graphics printed on the front of the keys as with the 130XE – this is designed to

save you time constantly referring to manuals.

The keyboard has a lovely feel to it and I found typing at speed very easy. Included is a Help key, usually found with Start and Option on the 8-bit Ataris.

It is detachable, so you can type in whatever position you find comfortable. This adds a very professional feel to the system.

If you POKE 756,204 you will be able to get an international character set if you use the control key in conjunction with key entries.

XC12 Tape recorder

Atari tape units have, with the exception of the very first 410 recorder, been badly designed. The XC12 is a vast improvement in a variety of ways.

The power supply is now taken from the serial lead, and most of the unit is of metal construction and so should last longer than the plastic keys and inserts on the older decks.

The unit complements the system nicely, and will also match the 130XE. When I plugged the tape deck into the back of my disc drive I had trouble loading tapes but when plugged directly into the console it performed perfectly.

Light gun

The gun looks as though it has come straight out of a sci-fi movie and so should appeal to kids of all ages. On a disc in the reviews package was a shoot-'em-up game that uses the gun to plink at bugs on the screen and it worked fine at a fairly long range.

At the moment there is doesn't seem to be any commercial software to take advantage of the gun. However, it is easy to write your own because it works like a light pen.

To get you started here is a short program to demonstrate the techniques used in reading the information sent from the gun to the micro:

10 POKE 752,1:REM TURN OFF CURSOR
20 X=PEEK(564):Y=PEEK(565):REM READ X
AND Y COORDINATES OF GUN
30 PRINT CHR\$(125):PRINT "X=";X,"Y=";Y
:REM PRINT VALUES RETURNED
40 IF STICK(0)=15 THEN SOUND 1,64,6,11
:REM MAKE NOISE IF TRIGGER PRESSED
50 IF STICK(0)=14 THEN SOUND 1,0,0,0:R
EM SWITCH OFF NOISE IF NOT PRESSED
60 GOTO 20:REM REPEAT THE PROCESS

Joystick

The joystick supplied is a standard Atari design that dates back to VCS days. While not being the best unit available it does its job and is fairly sturdy.

When the system is powered up you are presented with the instantly recognisable blue screen with the message READY – Atari Basic is built into the console. This means that all the listings from *Atari User* will work fine. The loading and saving procedures for tape are the same as for the XL/XE micro.

The system was fully compatible with all the commercial software packages I tried on it – and these ranged from Mini Office II to International Karate. All the electronic add-ons tried also worked on the system, including an 850 Interface box, Epson FX80 and Atari 1029 printers.

The system will also support a disc drive – my old 810 and my new 1050 drives worked perfectly when loading games or Dos. Atari is bringing out a new disc drive, the XF-551 and hopefully its design will match the new console to give a very nice looking system.

The console is controlled by a 6502 CPU and has the GTIA custom graphics chip and the POKEY custom sound chip, both being custom chips dedicated to the Atari range.

When these are combined you have at your fingertips some of the best 8 bit electronics to come off the drawing board in the last decade. The computer still has the 6520 PIA chip, and so interfacing techniques are the same.

Programmers have available to them a palette of 256 colours and with a minimum of effort all can be displayed at once. There are 11 graphics and five text modes on offer.

The graphic capabilities are superb and spectacular visual efects can be created using the DLI – Display List Interrupt.

The POKEY sound chip allows you to control four channels independently, with a frequency control ranging from .06Hz to 800Hz – so any sound effects created are quite stunning.

Conclusions

The new design is superb, very sleek and smooth. Picture quality via the TV output has been improved, giving a display that has lost the tendency to drift out of sync.

Including disc software well over 2000 pieces of software will work on the new systems.


- XE Computer Games Console: Includes 65XE, built-in Missile Command and joystick. £79.95.
- XE Computer Games System:
 Includes 65XE, keyboard, light gun, built-in Missile Command and joystick, flight Simulator II

and Bug Hunt games. £119.99.

Starter Pack:

Includes computing tutorial, 130XE, XC12 cassette, centipedes, Star Raiders, Missile Command and Atari Tennis cartridges. £139.95.

Heart of the new machine



His appetite whetted by our evaluation, next month technical editor André Willey will take a detailed look at the fascinating technology behind the launch of the new machine.

He will also assess how it compares with the rest of the 8 bit range and come to his own conclusions as to its future in the market.

It's the Atari disco show!

LEN GOLDING shows how to brighten up the festive season

OUR offering for the party season is a programmable mains disco light controller. It can generate strobes, chasers, random flashes, pre-set sequences and many other instant atmosphere effects which cannot be matched by units available in the shops.

You can even set up your own sonet-lumière displays, switching from one lighting pattern to the next by a single touch on the keyboard.

Each channel can handle up to six 60 watt coloured reflector bulbs, so it's powerful enough for most clubs and school rooms, as well as for any home. And the design uses a special triggering system which eliminates radio interference, so you can use it alongside your VHF tuner – unlike some commercial units.

Figure I shows the circuit. It's rather more complex than might at first seem necessary, but this is because of the need to protect your micro from stray mains voltages, and to minimise RF interference.

If you're into electronics you will probably see how most of it works without much difficulty. IC1 is used to buffer and amplify the tiny currents from the joystick port, making them powerful enough to drive four light-emitting diodes in a quad opto-isolator.

Your micro can see only this section of the circuit – so far as it is concerned, all the high-voltage switching takes place in another universe.

To preserve the isolation, we've powered the rest of the circuit from a small mains transformer (T1). This must be a centre-tapped type, with 6-0-6 volt outputs, capable of delivering at least 50mA.

The outputs from the opto-isolator are fed to the inputs of a four-bit latch (IC3). If pins 4 and 13 of this IC are high, the input pattern is transferred to the four outputs, otherwise changes at the inputs have no effect.

TR1 monitors the mains AC voltage, which swings from positive

to negative voltage and back again 50 times a second, passing through zero volts on each swing. When the downward cycle reaches about 0.6V, the collector of TR1 goes high.

This triggers a monostable made from IC2a and IC2b. Its output goes high for a few microseconds, unlatching IC3 and allowing the input pattern to flow through to the outputs. When the monostable output returns to its low state, IC3 becomes latched, so the outputs remain in their current pattern until the next zero-volt transition.

The combined action of TR1, IC2 and IC3 ensures that the disco lamps cannot switch on or off unless there is practically no voltage across them. This eliminates power surges and consequent RF interference. It also avoids the need for bulky and expensive suppression chokes and capacitors.

IC4 buffers the output signals from

WARNING!
Once the mains supply is connected to the board, triac heat sinks heat on-board on-board and several other on-board components will become live and must not be touched!

high, current can flow - when it is low, current is blocked.

Now on to the construction side of the article. The printed circuit board is available as always from RH Design, who can also supply a ready-built and tested module, for you to connect up to the mains and mount in a suitable case.

Those of you who prefer to etch your own PCBs can use the pattern shown in Figure II. All holes are 1mm, except the mounting holes for the

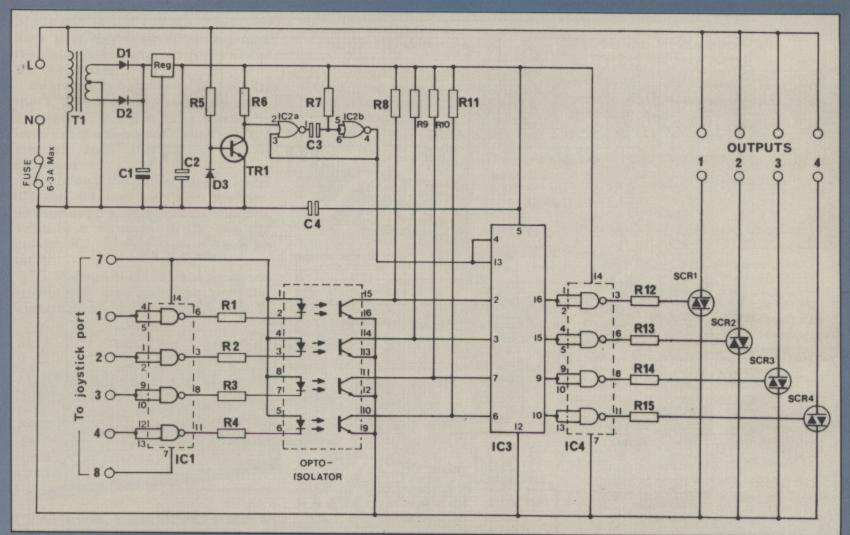


Figure I: The circuit

triacs and the PCB itself (3mm), the fuse clips (1.5mm) and the terminal blocks (1.2mm).

Figure III shows the component layout. Start by fitting the resistors and wire links – they can go either way round. Then fit the three diodes, observing correct polarity as marked by the band at one end. Solder the IC sockets, followed by the voltage regulator, again taking care that this goes the right way round.

Although Figure III shows a fuse onboard, you may prefer to run leads from the pads to a chassis-mounting fuseholder, so that you can change the fuse without dismantling the case. Maplin's type RX96E is suitable.

If you do this, it's easiest to use 1 sq mm solid-conductor mains cable – the kind sometimes used for domestic lighting circuits. You will need to take very great care soldering the wires to the tracks, as any stray blobs of solder could be disastrous. In either case, the fuse should be not more than 6.3 amp rating.

All other connections to and from the board are taken through PCB terminal blocks, which are much easier to solder and safer to use. Solder them in place, then fit C1, C2, C3 and C4, making sure that C1 is the right way round — the negative side is

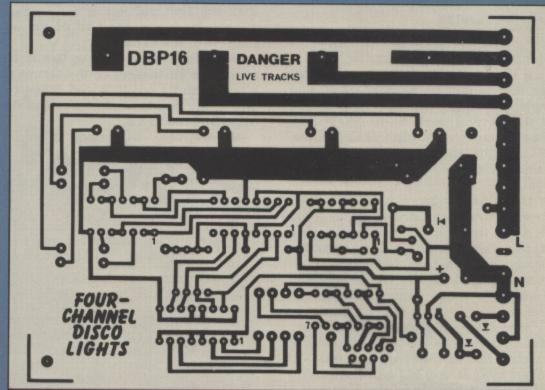


Figure II: The PCB (not actual size)

marked with a broad band containing chevrons and the number 0. Next fit TR1 and the 9-pin D connector which will accept the joystick extension cable.

Finally, fit the triacs. Snip off the centre lead from each, and bend the

remaining ones at right-angles to fit the PCB holes. If your PCB is not roller-tinned, scrape away the etchresist coating under each triac fixing hole, so that the bolt can make good

Turn to Page 36 ▶

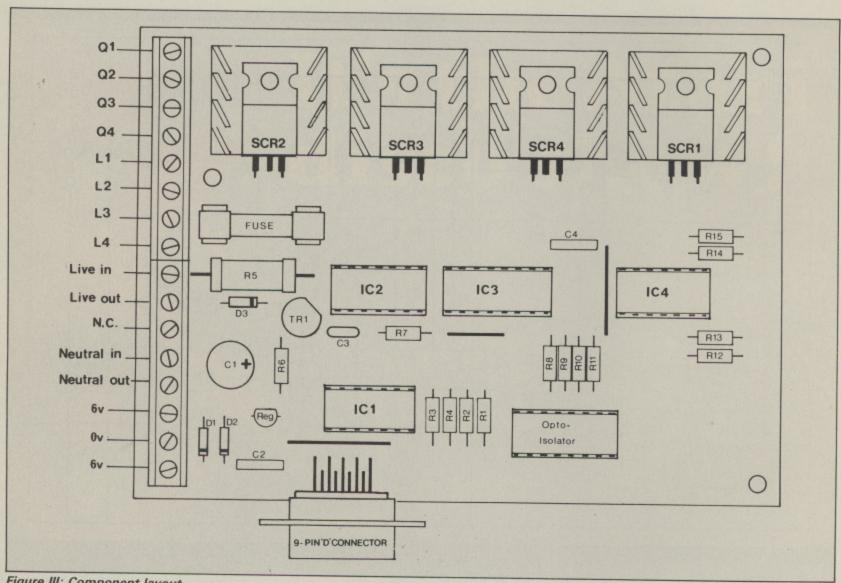


Figure III: Component layout

◆ From Page 35

contact with the track.

If you're planning to run only three or four lamps on each channel, you can dispense with the heat sinks. Otherwise, smear a little heat-sink compound on the back of each triac, fit it to its heat sink and bolt the whole assembly tightly into place on the PCB.

Use 6BA or 3mm bolts, inserted from the reverse side otherwise there is a risk that the fixing nut will bridge across two tracks. Do not solder the leads until you are satisfied that each triac is fitted correctly, and that the heat sink vanes cannot touch each other.

Now it's time to test the board, and for this you will need some kind of meter set to measure around 5V. Start by inserting IC1 and connecting the joystick lead, then plug into port 1 and run Program I. Check each of IC1's outputs - pins 6, 3, 8 and 11 they should all be high (about +5V).

Now type 1 and hit Return. Pin 6 should fall low (0V), while the other three outputs remain high. The same should occur for pins 3, 8 and 11 when you type 2,4 and 8 respectively. If these tests work correctly, it means that the first section is fully operational. Now you need to power-up the rest of the circuit.

The safest way of doing this is to connect a 9V battery to the terminal block, with its positive lead going to one of the points marked 6V, and its negative lead to 0V.

Alternatively, wire your transfor-

mer to the mains via an external terminal block, and fit the secondaries to the PCB. The specified transformer has three secondary wires. Fit the two same-coloured ones to the 6V points - it doesn't matter which way round they go - and the different one to OV.

Check that 5v appears at each IC

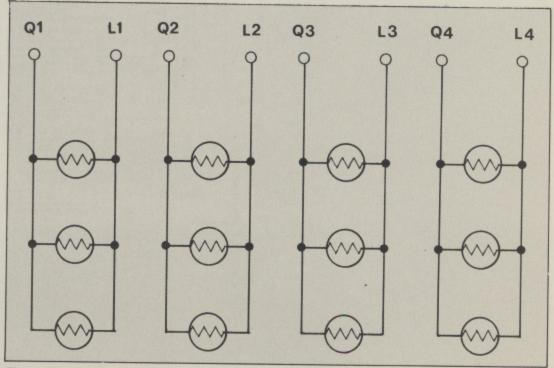


Figure IV: Bulb layout

socket – pins 14 and 7 of IC2, 5 and 12 of IC3 and 14 and 7 of IC4. If not, you have probably inserted the voltage regulator incorrectly, or left out one of the wire links.

Insert the opto-isolator and repeat the 1, 2, 4, 8 testing sequence using Program 1, but this time check the inputs at the socket of IC4 (pins 2, 3, 7 and 6). They should go low in sequence.

Disconnect the power supply, insert IC3 and IC4, and reconnect the low-voltage supply. Temporarily link pins 4 and 14 at the socket of IC2: This will unlatch IC3, so that section 3 can be tested.

Go through the 1, 2, 4, 8 sequence again, this time checking that the triac gates go high in the order 1, 2, 3,

WARNING!

Remember that potentially lethal mains voltages are involved, so great care is needed in construction and testing!

4. If all is well, insert IC2 and attach a 60W or 100W mains lamp to each of the triac outputs, as shown in Figure III.

That's all that can be done without connecting the mains, but if everything is satisfactory so far there should be no further problems.

It's best to mount the board in some sort of case or enclosure – a cardboard box will do – to reduce the risk of touching live components while you're testing. And remember to unplug the unit from the mains before touching the board.

If everything has been wired correctly, the mains lamps should light in sequence when you type 1, 2, 4 and 8. You may like to wire a panel neon in parallel with each output, to act as a monitoring device. These can be wired to the eight-terminal block along with the lamp leads.

You will almost certainly want to design your own display, so there's little point in giving constructional details here. The prototype batten was made from square-section plastic drainpipe, which is very cheap and available from many builders merchants or DIY stores.

You might prefer to make up a number of smaller battens, say with four lamps each, so that they can be distributed around a large room. Whatever method you choose, all the lamps for each channel should be

Turn to Page 38 ▶

Program I: Basic test program

5 REM PROGRAM 1: TEST DISCO LIGHT UNIT 10 POKE 54018,56:POKE 54016,255:POKE 5 4018,60:POKE 54016,0 20 INPUT N 30 POKE 54016,N 40 GOTO 20



5 CAN (S) 10 CRP (Y) 20 PFF (8) 30 S8V (4) 40 KKK (9)

Program II: Basic strobe program

5 REM PROGRAM 2: SINGLE CHANNEL STROBE
10 POKE 54018,56:POKE 54016,255:POKE 5
4018,60:POKE 54016,0
20 POKE 54016,1:REM SWITCH CHANNEL 1 O
N
30 FOR W=1 TO 10:NEXT W:REM "ON" TIME
40 POKE 54016,0:REM SWITCH ALL CHANNEL
S OFF

50 FOR W=1 TO 50:NEXT W:REM "OFF" TIME



60 GOTO 20

5 CAN (S) 10 CRP (Y) 20 1YE (C) 30 MKF (4) 40 1YC (K) 50 MLO (C) 60 KKM (4)

Program III: Basic chaser program

5 REM PROGRAM 3: FOUR-CHANNEL CHASER 10 POKE 54018,56:POKE 54016,255:POKE 5 4018,60:POKE 54016,0 20 RESTORE 70

30 FOR CHAN=1 TO 4 40 READ D:POKE 54016,D

50 FOR W=1 TO 100:NEXT W:REM SET SPEED 60 NEXT CHAN:GOTO 20

70 DATA 1,2,4,8



5 CAN (S) 10 CRP (Y) 20 SYT (C) 30 3CY (U) 40 98P (D) 50 R8D (2) 60 6U4 (E) 70 9KV (W)

Program IV: Basic random flash with equal intervals program

5 REM PROGRAM 4 - FLASHES LIGHTS IN RA
NDOM COMBINATIONS, WITH EQUAL INTERVAL
S BETWEEN CHANGES
10 POKE 54018,56:POKE 54016,255:POKE 5
4018,60:POKE 54016,0
20 SPEED=100:REM Controls the rate of
change (333 is approx 1 second)
30 N=INT(RND(0)*15)+1
40 POKE 54016,N
50 FOR W=0 TO SPEED:NEXT W:GOTO 30



5 CAN (S) 10 CRP (Y) 20 SAQ (F) 30 ACD (K) 40 S8W (S) 50 34H (R)

Program V: Basic flash with random interval program

5 REM Program 5 - FLASHES LIGHTS IN RA
NDOM COMBINATIONS, WITH RANDOM INTERVA
LS BETWEEN CHANGES
10 POKE 54018,56:POKE 54016,255:POKE 5
4018,60:POKE 54016,0
40 N=INT(RND(0)*15)+1:REM Select Rando
m pattern
50 SPEED=INT(RND(0)*200):REM Select ra
ndom delay
60 POKE 54016,N
70 FOR W=0 TO SPEED:NEXT W:GOTO 40



5 CAN (S) 10 CRP (Y) 40 C8G (P) 50 S5T (7) 60 S8Y (F) 70 34L (A)

Program VI: Basic program to control flash from keyboard

10 REM Program 6 - Keyboard controlled sequencer. Press '*' to advance, '+' to go back or ESC to start again 20 X=0:REM Load the DATA into Page 6 30 READ D: IF D=-1 THEN 60 40 POKE 1536+X,D:X=X+1:IF X>255 THEN ? "TOO MUCH DATA": END 50 GOTO 30 60 MAX=X-1 70 POKE 54018,56:POKE 54016,255:POKE 5 4018,60:POKE 54016,0 80 GRAPHICS 2 90 X=0 100 N=PEEK(1536+X) 110 POKE 54016,N 120 POSITION 0,2:? #6; CONTROL NUMBER: 130 POSITION 0,5:? #6; SEQUENCE NUMBER 140 IF X=MAX THEN POSITION 0,7:? #6;"(LAST ONE)" 150 IF X<MAX THEN POSITION 0,7:? #6;" ": REM 12 SPACES 160 IF PEEK(764)=255 THEN 160 170 IF PEEK(764)=7 THEN X=X+1*(X<MAX): GOTO 200 180 IF PEEK(764)=6 THEN X=X-1*(X>0):GO TO 200 190 IF PEEK(764)=28 THEN X=0 200 POKE 764,255:GOTO 100 210 REM Each DATA item represents a pa rticular combination of channels. Up t o 255 may be programmed 220 DATA 0,1,5,3,12,7,2,14,4,15,0,-1



10 CP1 (Y) 90 D49 (D) 160 LDE (N) 20 DKL (E) 100 ODP (G) 170 UA7 (C) 30 9FT (1) 110 SDC (9) 180 K4J (N) 40 RJG (V) 120 YPN (7) 190 TS5 (3) 50 KKM (J) 130 252 (A) 200 CXD (5) 60 KQQ (S) 140 Q6K (W) 210 CYT (8) 70 CRV (S) 150 VHX (K) 220 TAU (C) 80 UWS (V)

Gadgets

					- Contract C	B8888				
11				1	PORT	1				
Num			T	Chan	2	Cha	n.3	Char	1.4	
100000000000000000000000000000000000000	016	Chan.	1		-		FF	OF	F	
	0	OFF		OF			FF	01	FF	
	1	ON		OF	F		OFF	0	FF	
	2	OF	F	0	N			10)FF	
	3	01	N	0	N	1	OFF		OFF	
	4	0	FF	0	FF		ON			
		10	N	1	OFF		ON		OFF	
	5		OFF		ON		ON		OFF	
	6		ON		ON		ON		OFF	
	7				OFF		OFF		ON	
	8		OFF		OFF		OFF		ON	
	9		ON		ON		OFF	=	ON	
	10		OFF				OF	F	ON	
	11		ON		ON		01		ON	
	12		OFF		OF		0		ON	1
	13	3	ON	1	01	FF			10	
	14	4	OF	F	C	N		N	0	
Table I:		5	0	N	(N	(DN		
Output	100000					-				

◄ From Page 37

wired in parallel, as shown in Figure IV.

The lighting effects available are very easily programmed, and we have listed a few ideas to get you started. Table I shows the numbers which must be POKEd into address 54016 to switch on any given combination of channels.

Program II is a simple strobe, acting on one channel and Program III is a four-channel chaser. Program IV flashes lights randomly at a constant rate, while Program V flashes them randomly at random rate. Program VI shows how you can generate a preprogrammed pattern sequence.

The unit can handle 500 watts per channel so long as the load is switched on and off every couple of seconds, and no more than two channels are on at the same time. If the on period is likely to be longer than this, or all channels will be on simultaneously – however briefly – it's best to keep the total power drain to about 300 watts per channel.

		POI	RT '	1		PORT 2			
Pin number	1	2	3	4	1	2	3	4	
Control Number	1	2	4	8	16	32	64	128	

Table II: Switch control numbers

PARTS REQUIRED FOR 4-CHANNEL DISCO LIGHTS CONTROLLER

8-way PCB block (2 off) Fuse clips (2 off) * 6.3A anti-surge fuse Vaned heat sink (4 off) * 1 pack 6BA x ½" RH bolts 1 pack 6BA nuts Silicon grease *	Maplin Code RK38R WH49D RA13P FL58N BF05R BF18U HQ00A
---	---

All the above components are available from:

Maplin Electronic Supplies, P.O. Box 3, Rayleigh, Essex SS6 8LR. Tel: 0702 552911

The printed circuit board (order code DBP16) at £4.88 and joystick extension lead (order code AT111) at £2.99 are available from:

R.H. Design, 137 Stonefall Avenue, Harrogate, North Yorkshire, HG2 7NS. Tel: 0423 508359

* These components may not be needed - see text

switching



WHEN you write programs it is often necessary to provide both cursor key and joystick options to widen their user appeal. If the micro could be fooled into interpreting a joystick input as a predesignated keypress the user would have the best of both worlds and you'd have less programming to do.

This utility allows you to ignore joysticks as you write your program, but still make use of them in the final product. To do this, first type in the listing, remembering to use Get it Right II! and save a copy to disc or tape.

When the routine is run it will set up an interrupt driven machine code program residing in page 6. This new routine will constantly scan joystick port 1 and interpret all joystick movements as key inputs.

It accomplishes this by sampling input from the port, translating it into the required internal key code and writing this information to the keyboard register at regular intervals.

This sampling rate is normally matched to the keyboard auto-repeat, but if the fire button is pressed the time delay between the sampling is shortened. The routine has two modes of operation and you can toggle between them by pressing Option.

When the program is in memory

menu of keyboard inputs against joystick movements. At this point you are asked if you wish to accept the values as they are, or to enter new values.

The program will offer you all eight joystick movements and you enter the corresponding keyboard functions. The fire button is always linked to the spacebar.

At this time you are in the first of the two modes and this ties the Control key to all inputs from the joystick, allowing you on-screen editing features from the joystick.

To indicate that you are in the editing mode a flashing cursor is present and if the fire button is pressed the cursor will whizz around the screen. The second mode is without the link to Control and you simply get standard keyboard entry.

The machine code routine is not directly relocatable since a definite address must be inserted as a vector and the keyboard addressed by direct indexing methods. This means the routine is disabled by pressing Reset, but it can be re-implemented by:

CALL=USR(1536)

If you find this utility useful you may wish to modify it as a non-resettable AUTORUN.SYS file. The routine could then be stored above Dos and below LOMEM leaving page 6 free for other USAS

```
8 REM
1 REM **PROGRAMMABLE JOYSTICK**
2 REN | For cursor editing mode |
         -_or any 8 key group
3 REM |
4 REN | Hritten by B. Woodland, 1987|
5 REM II
             (c) ATARI USER
6 REM
8 REM
10 REM *MAIN PROGRAMS
20 GOSUB 100:REM GODE SETUP
30 GOSUB 300: REM USER PARAHS
40 GOSUB 600: REM EXABLE JOYSTOCK
50 NEW
68 REM
100 REM *Machine Code Setup*
110 DIM KCODE (8)
120 ? CHR$(125):? :? "Please wait..."
130 OPEN #1,4,0,"K":CV=0:A=0:ADD=1536
148 READ DTA
158 IF DTA(1 THEN 188
168 POKE ADD+A, DTA: A=A+1
178 CV=CV+DTA: GOTO 148
```

188 RESTORE 1188 198 FOR LOOP=8 TO 7:READ DTA 200 KCODE (LOOP) = DTA: NEXT LOOP 278 IF CV=11654 THEN RETURN 280 ? "Data Errog.....Recheck!": END 290 REM 300 REM #Get User Designated Keys* 310 ? CHR\$(125):POSITION 13,0 320 ? "XEYCODES":? :? 330 ? "Present key asignment:-":? 348 ? " 1 2 3 4 5 6 358 ? "States Up Dn Lt Rt Lu Ru Ld Rd" 368 ? "Hode 1 44 4":? 388 POSITION 2,14 398 ? "Change Assignment?":GET #1,K 400 IF K=ASC("N") THEN RETURN

Turn to Page 40 ▶

◆ From Page 39

618 CALL=USR(ADD)

410 REM Get Users Keycodes 420 FOR KEY=0 TO 7:POSITION 2,15 430 PRINT "Key "; KEY+1; : GET #1, K 448 KCODE (KEY) = PEEK (754) 450 POSITION 6+(KEY+1)*3,12 468 ? CHR\$ (K) : NEXT KEY: POSITION 2,16 470 REM Check For Edit Validity 488 RESTORE 1100:LOOP=0 498 READ DTA 500 IF DTA()KCODE(LOOP) THEN 530 518 LOOP=LOOP+1: IF LOOP(4 THEN 498 538 ? "NOT SUITABLE FOR MODE 1!" 540 ? "OK? (Y/N)"; :GET #1, KEY 558 IF KEY()ASC("Y") THEN 308 560 REM Users Keycodes To RAM 578 A=A-8:FOR LOOP=8 TO 7 588 POKE ADD+A+LOOP, KCODE (LOOP) 590 NEXT LOOP: RETURN 599 REM 600 REM #∃nable Joystick Routine*

620 ? CHR\$(125):POSITION 6,18 630 ? "Joystick control now active," 690 REM 1000 REM Machine Code Data 1818 DATA 184,169,17,141,48,2,169,6,14 1,41,2,169,1,141,26,2,56 1020 DATA 72,138,72,173,31,208,201,3,2 08,13,205,31,208,240,251,173,110 1038 DATA 6,73,128,141,118,6,238,26,2, 173,132,2,208,5,173,110,6 1040 DATA 208,14,169,6,141,26,2,173,13 2,2,208,4,169,33,208,21,162 1050 DATA 7,173,120,2,221,111,6,240,5, 202,16,248,48,9,189,119,6 1868 DATA 77,118,6,141,252,2,169,2,174 ,110,6,240,5,169,3,77,243 1878 DATA 2,141,243,2,184,178,184,96,1 28 1888 REM Joystick Codes Table 1898 DATA 14,13,11,7,18,6,9,5 1188 REM Keyboard Codes Table 1110 DATA 14,15,6,7,47,46,63,62 1120 DATA -1

LINE CHSUM	LINE CHSUM	LINE CHSUM
Ø CAH (V) 1 CAJ (1) 2 CAK (Y) 3 CAL (0) 4 CAM (R) 5 CAN (1) 6 CAP (U) 8 CAR (G) 10 CP1 (H) 20 S2P (L) 30 SAQ (H) 40 SPR (P) 50 DCW (M) 60 CP6 (D) 100 CUS (2) 110 WCT (F) 120 OYW (L) 130 1LP (T) 140 VK5 (4) 150 5A5 (9) 160 DP9 (G) 170 9WG (R) 180 XEM (X) 190 ULR (D) 200 YH5 (J) 270 V9U (6)	280 RL9 (P) 290 DYT (Y) 300 CUU (L) 310 N41 (Y) 320 DH8 (1) 330 T8R (9) 340 DYF (N) 350 SLM (1) 360 1FD (F) 370 16J (H) 380 Y5L (8) 390 NV4 (T) 400 X55 (L) 410 CYV (R) 420 XMR (P) 430 T4D (G) 440 AVH (S) 450 SO7 (D) 460 6JE (N) 470 DQV (W) 480 J9S (M) 490 W68 (9) 500 UEX (L) 510 29M (L) 520 QWC (7)	548 PD1 (D) 558 S5F (P) 568 DLW (Y) 578 EUL (9) 588 X4L (X) 598 L9U (K) 599 EJW (X) 608 CUX (Q) 618 O5V (Q) 628 NL4 (R) 638 FHX (S) 648 RPA (M) 698 DYX (S) 1888 CXN (Y) 1818 W36 (D) 1828 C3N (2) 1838 Y3J (S) 1848 1QF (4) 1858 XWN (F) 1868 1ZT (S) 1878 TUD (H) 1888 DFN (M) 1898 EY1 (L) 1108 DZN (N) 1118 FO6 (W) 1128 MMX (G)



THE CONTROLLER CARD DESKTOP MANAGEMENT SYSTEM EXCLUSIVELY FOR THE ATARI 130/65XE AND 800XL COMPUTERS

儿 儿儿 儿 儿儿 ESKTO PANDESK 儿 儿 儿 PRINTOUT PRODUCED WITH 川 SHOTH PRINTOUT PRODUCED WITH NO SHOT PORMAT SUSTEM

For more information please write to . . .

Computerhouse, 14 Romily Court, Landridge Road, Fulham, London SW6 4LL. Tel: 01-731 1276 40 Atari User December 1987

Green witches and lurking bugs

PHEW! Never thought I was going to make it in time for this month's issue. There I was in Tervania (a small village – turn left just past Outer Mongolia and it's first on the right) surrounded by a thousand slavering orcs. I'd have preferred to have thwacked a couple of hundred or so before I took my leave, but time was pressing.

Unfortunately, my transportation spell came out a bit wonky for some reason I still can't fathom. I said Pockstorp at the place in the incantation where I should I should have said Stockport and found myself in an aborigine's hut somewhere in the Australian outback.

Since then my spell has become a little depleted in power so I had to fly back across the world on a broomstick – old-fashioned and undignified but at least it worked.

Still, it's an ill wind and all that. On the way back, I stopped off for a quick oil change on the broomstick and bumped into my old friend Brillig from Atari ST User – he had just popped into the same garage for a rebore job on his wand.

We got chatting and he happened to mention that he'd found a bug in Infocom's The Lurking Horror and thought my readers might also be interested.

If you have the brass hyrax ring, take it into the terminal room where the hacker sits and drop it. Then say "Wear ring" and the program will respond by asking whether you mean the hacker's keyring or the hyrax ring.

If you then indicate that you want the keyring, the program tells you that you can't wear it. But examine your inventory and you'll find you've got it – green keys, yale keys and all the rest. Nice bug, even if it's not much use to you.

Hot news from Rainbird – its next Magnetic Scrolls adventure called Jinxter is well under way and should be available soon – it may even be out by the time you read this.

Featuring the same superb graphics and sophisticated parser as The Pawn

and Guild of Thieves, Jinxter is a modern and humorous tale set in Aquitania.

The green witches are gaining power in Aquitania, thanks to the dispersal of the pieces of a lucky charm bracelet. Your task is to retrieve all seven pieces and link them together to stop the witches taking over.

The interesting thing is that you can't get killed while your luck holds out. Instead, if you have a lethal encounter, you're dumped just past the hazard, thus allowing you to continue further into the adventure. Now that really sounds like good news for all accident prone adventurers.

The mailbag has been groaning ever louder of late and I'm afraid that I've a little catching up to do. Don't despair if you don't get a mention or have to wait a while before your name pops up in this column – I get so many letters it is simply not possible to find room to include all of them.

But rest assured that Ruoloc reads every single one of your missives with great interest and admiration – and very grateful he is, too. The thought of

by Rouloc

getting back to read the latest batch of letters has more than once spurred me to greater efforts to escape from ratinfested dungeons in foreign climes.

My thanks this month go to Adam



Adventuring

◄ From Page 41

Marshall of Penrith in Cumbria for his tips on The Price of Magick and Alternate Reality. I especially liked one of his tips for the latter – he advises that whenever you get the chance, always try to trick giants as they are very thick and very rich!

Paul Clark in Positano was grateful for our map of Worm In Paradise in the August 1987 issue of Atari User, but is still having trouble with the Basic listing because using the Eden transport system he keeps getting a Dim error.

I thought the program was correct and that the error must be caused by Paul's typing, but is anyone else having the same problem?

I may have got his first name incomplete, but Ty Hays of Nuneaton was not impressed with the same map – but at least it gave him the incentive to get stuck back into the game.

He does mention one peculiarity of Worm which I haven't yet had time to check out for myself. He says that if you go to the police station, type "give me" then "examine all", the program will list out all the items in the game.

Ty also wonders what race I come from. Well, you've seen my handsome picture printed on the previous page fairly regularly so you should have no trouble in guessing that I am a dwarf of the magical variety.

My feet really are that big – I do a lot of walking on account of my regular faulty recitation of transportation spells – and I have to have all my shoes specially made by the Seven League Boot and Shoe Company.

Speaking of small folk, Level 9 has written an adventure about one of my old flames – a young bossy gnome by the name of Ingrid Bottomlow. The adventure is called Gnome Ranger and it's a corker – watch these pages for a review.

Finally, in the hints and tips, I am pleased to be able to help Andrew Blair of Glasgow with Mordon's Quest, Bob Stacy of Cardiff with The Lurking Horror, Peter Goulden of Lincoln with Arrow Of Death Part II, Mike Proctor of Shrewsbury with The Pawn, and Dean Reynolds of Solihull with Leather Goddesses of Phobos. For these and many other readers, help is always at hand.

I'll try not to get lost next month – I plan to buy a new transportation spell. If I do manage to get here without a hitch, maybe I'll let you have a list of how all the points in The Pawn are awarded. How's that for a treat? Until then, exciting adventuring!

Hints & tips

LEATHER GODDESSES OF PHOBOS

• Having a tough time in the cage with the gorilla?

Throw the chocolate into the cage before being strapped down. Once in the cage, eat the chocolate and you'll be strong enough to pull the bars and get out.

• Sultan's riddle solution eluding you?

The answer is "riddles".

Can't get into the igloo?

Put the baby in the basket, put the basket on the stoop, hide and wait for the baby to be taken into the orphanage.

Coded message a mystery?

Replace each letter by its third previous one in the alphabet, for example replace E by B and B by Y. Then read the whole message backwards.

THE PAWN

• Five points adrift?

Don't forget to ask the Devil "What is the wristband for?"

MORDON'S QUEST

Cannibal pygmy a problem?

Make a blowpipe using the bamboo, thorns and berries and kill the pygmy with it.

Now you've defeated the pygmy, you've got something to feed to the meat-eating plant – gruesome stuff!

THE LURKING HORROR

• Horrible monster keeps flying off with the hand?

Drive the creature away by throwing the stone at it inside the dome, go down to the skyscraper roof and do it again.

ARROW OF DEATH Part II

• Want to go somewhere from the bridge?

Hold on to the support rope and cut it – then you'll really be swinging! Make sure you've got a soft landing – fluffy leaves?



PARI USER Classifieds

Has upgrading your computer given you hardware you no longer need? Or have changing interests left you with unwanted software? Then THIS is the place to advertise your surplus items. Atari User readers are always on the lookout for a bargain and this is the first place they look!

An added bonus!

Your advert will also be automatically displayed on MicroLink, the electronic mail service operated in association with Telecom Gold. This means it will be seen by thousands of computer enthusiasts who can send an instant response.

- Forty cassettes and twenty discs, all originals for sale 1/2 price, compatible XL/XE, lists. Tel: 0703 775717.
- Atari 800XL year old data recorder plus 15 games £80. Tel: 01 940 4217 Mr Hollyoak 7pm.
- Atari 800XL, disc drive, 1029 printer, data recorder, lots of software £200. Tel: 0708 48477.
- Atari 1029 printer plus descender rom £90, duplicating technologies 1050 duplicator board Rev 4.0 £100. Stocksofts disc cracker £10 other original software half price. Tel: 0424 882284.
- Cassettes budget and full priced only £1 or £2. Tel: 051
- Atari 130XE, 800XL, 1050 (US Doubler) 1029, joysticks, recorder, discs, cassettes, carts, books, mags etc £425 o.v.n.o. Tel: 0905 779290 after 6pm.
- For sale 130XE 1050 disc drive, 850 interface £165. Tel: Robin Holland 0308 862426.
- Disc drive with Archiver £85 o.n.o. 1029 printer £90 o.n.o. either c/w speech sampler. Tel: 021 747 3618 evenings.
- To sell Gauntlet Summer

Gamesl, Trailblaze disc only £8.50 each. Also Quickshot, Voltmace, joysticks £7 each, extension leads 6+ foot £4.75 each. Tel: 0733 266366.

- 800XL for sale £30. Tel: Oxford 52270 ask for Hugh.
- For sale or trade Silicon Dreams, Jewels Darkness, Ultima3, Ultima4, Mercenary Compendium, Realm Impossibility, original discs. Mr J Munro, 68 Stockbridge Cres, Kilbirne, Ayrshire, Scotland, KA25 7HE
- Atari 800XL, 1050 disc drive, 1010 cassette over forty games on disc, cassette, cartridge, 10 blank discs. All dos'os, joysticks, leads, hundreds of mags £250. Vectrex for sale as well. Tel: 01 739 2676.
- Atari 130XE, XC11 cassette, joystick, keypad, software, magazines, books £90. Tel: 0689 30489.
- Wanted 1050 disc drive. Tel: 0625 28583 evenings.
- 800XL 1050 disc drive, 1029 printer, joystick plus software and books/magazines as new in original packaging £350 o.n.o. Tel: 0752 895323 weekends


Classified advertisements will be accepted under the following conditions:

- This service is EXCLUSIVELY for the use of private readers. No trade ads will be allowed.
- To avoid encouraging software piracy, all ads will be carefully vetted before they are accepted.
- Ads can only be accepted on this form (or a photocopy of it).
- There is no maximum to the number of words you include in your ad. If there is insufficient room on the form, continue on a separate sheet of paper.
- The cost is 20p per word, with a minimum of
- We GUARANTEE your ad will appear in the January issue (on sale December 23) providing it is received by November 27.
- Atari 800XL, 1050 disc drive, 1010 tape rec, discs, tapes £200. Tel: Dan 0202 696497.
- Atari touch tablet and software £19. Write: Philip Conibere, 21 Durleigh Road, Bridgwater, Somerset, TA6 7HX.
- For sale Atari 800XL, 1050 disc drive, cassette recorder with 150 titles including Ultima IV, Trivial Pursuit, leaderboard/ tournament, Autoduel micro league baseball complete quauterbook and many more £250 o.n.o. Write or Call Mr A M 10 Molescombe, Fairwater, Cwmbran, Gwent. Tel: Cwmbran 66420.
- Dragons tail, toolkit, integrated library, 3DS discs £15. Tel: 0664 822835.
- 130XE 1050 disc drive, 1029 printer, touch tablet and games. Ex condition £280. Tel: 0767
- For sale two 800XLs one 1050 disc drive, one 1010 recorder, three discs, four cartridges, seventeen cassettes £250. Tel: 01 743 6879.

- working or not. Tel: Dave (Chertsey) 561469.
- Wanted: Books, ABC's of Atari, Atari Roots. Also 850 or PR connection. Tel: Derryck 0923 673719.
- Atari 130XE, XCII data recorder, Quickshot II joystick, popular games, cassettes and text books £200. Tel: 01 882 4384
- Two Atari 800XL, 1050 drive, recorder, software, Mapping the Atari, De re Atari, other books £220 o.n.o. Tel: Huddersfield 0484 533087.
- Atari assembler editor, make machine code at £15. Tel: 0952 641147
- 130XE + mags, games, utils, books, 3 joysticks, touch tablet + software, XCII £275 o.n.o. Tel: (0252) 512792.
- Original disc adventures for sale, prices from £5. Diskey disc utility £7. Star Raiders cartridge £7. Tel: 0502 66026.
- Software and hardware for sale including Rambo XL, ARII, Druid etc. Tel: Lichfield (0543)

now for the next

	wanted 1010 recorder 252187.
	10 words £2.00
	15 words £3.00
	20 words £4.00
	25 words £5.00
	30 words £6.00
I certify that any software offered for sale is original and not a copy Signed	NameAddress
	ropa House, 68 Chester Road, Hazel Grove, Stockport SK7 5NY.





CAPS LOCKS INDICATOR from Matthew Bernstein

HAVE you ever had problems with the Atari's CAPS key? This five line program provides a cure by giving a visual indication of whether the computer is in uppercase, lowercase or control lock.

The utility places an extra line of text at the top of the screen which will indicate the state of the CAPS lock mode and this is shown in an abbreviated form on screen:

CAPS uppercase LOWR lowercase CTRL control lock

The routine is executed by A=USR(1624) and will work in any graphics mode. When you change modes the line will be lost so you must re-call it again with the USR command.

The program contains its own check routine so it will not start the machine code routine if the totals do not match.

This prevents the program from crashing the micro if you make a mistake as you type in the program.

The machine code sets up a VBI (vertical blank interrupt) which will scan location 702 every fiftieth of a second, so the program appears to be working instantly, but it only alters the screen display when the keyboard handler registers are changed.

1 DATA 112,70,7,6,1,0,0,0,0,0,0,35,33,48,51,0,44,47,35,43,26,35,33,48,51,0,0,0
2 DATA 173,190,2,201,128,208,5,162,8,7
4,160,4,189,76,6,153,19,6,232,136,208
3 DATA 246,76,98,228,51,48,33,35,50,55
4,74,44,44,50,52,35,174,48,2,232,232,14
4 T=0:FOR I=1536 TO 1650:READ D:POKE I
A error, please check again.":END
5 I=USR(1624):DATA 162,6,142,49,2,76,2



1 82L (7) 2 DOS (F) 3 CMC (Y) 4 UW1 (E) 5 YND (1)

SCROLLING MESSAGE WINDOW from Eric McGough

HERE is a simple Basic program which you can adapt to suit your own needs. It prints a scrolling message in a window on a Graphics 0 screen. It is 2 just an example to fire your imagination and you could, for example, adapt it to print a number which would rise or fall depending on which way the joystick is moved and is then selected as an input when fire is pressed.

PROGRAM BREAKDOWN

Selects Graphics Mode 0 and dimensions A\$. The string is then defined. The spaces on either side 4 of the message determine the gap between the blocks of words as

they pass through the window. B and C are then set to the portion of the string you wish to display which is a chunk of 10 characters starting at the first in the string in this case. The line ends with a POKE which switches off the cursor, otherwise it will flash when

the message is printed. Beginning of the loop to display window. The FOR..NEXT loop is set to 600 to it keep running until the fire button is pressed and going back to the loop causes a slight blip. The window is then positioned where you want it on screen. Next, the required portion of the message is printed. There is also a short loop to slow the scroll. Checks to see if the pointer (B,C) has come to the end of the string. If it has, it resets it to the beginning. Checks to see if the fire button has been pressed: If it has we would

then GOTO the desired action, in

this case the scrolling will stop. Increments B and C so that the message keeps moving to the left and then returns to the beginning of the loop. When it has reached 600 it starts again by going to line 2. The loop will keep going until the fire button is pressed.

1 GRAPHICS Ø:DIM A\$(39):A\$="
HAPPY CHRISTMAS ":B=1:C=1
Ø:POKE 752,1:SETCOLOR 2,0,0
2 FOR A=1 TO 600:POSITION 15,12:? A\$(B
,C):FOR W=1 TO 60:NEXT W
3 IF B=29 THEN B=1:C=10
4 IF STRIG(0)=0 THEN END
5 B=B+1:C=C+1:NEXT A:GOTO 2



1 85V (0) 2 JKF (A) 3 72E (W) 4 D2W (2) 5 KDE (9) IF you've written any useful or interesting five line programs why not send them to us to grace our pages?

We pay £25 for each one published.

You should give a full description of the routine and any other details that

Win £25

are relevant. And remember if you want your material returning please enclose a suitably stamped package.

Simply send a copy of the program on disc or tape together with the documentation – preferably as a word processed file – to:

Atari User, Europa House, 68 Chester Road, Hazel Grove, Stockport, SK7 5NY.

JET BIKE from Daniel Welch

THIS is a version of the Light Cycle sequence in the Tron film. The rules of the game are as for the film: If you crash your cycle in to your opponent's trail you will die and the same applies if you crash into the electrified walls that enclose the playfield.

The most remarkable thing about the game is the fact that you have a computer opponent racing against you – and all this is achieved in five lines.

The program uses data statements to control the movement of the computer and uses Boolean statements to control movement of the player with the joystick. The advantage of using these statements are that they are fast and do not take up much space in the program.

VARIABLES

P, Q Position of computer
DP, DQ Directions of computer
R Locate value of computer
X, Y Position of player
DX, DY Direction of player
Z Locate value of player
S Stick(0) value

1 P=1:Q=19:X=78:Y=19:DX=-1:DY=0:GRAPHI
CS 21:COLOR 1:PLOT 0,0:DRAWTO 79,0:DRA
WTO 79,39:DRAWTO 0,39:DRAWTO 0,0
2 READ DP,DQ:IF DP=0 AND DQ=0 THEN RES
TORE :GOTO 1:DATA 0,1,1,0,0,-1,-1,0,0,0
3 SOUND 0,200,12,2:LOCATE P+DP,Q+DQ,R:
IF R<>0 THEN 2
4 S=STICK(0):IF S<>15 THEN DX=(S=5 OR
S=6 OR S=7)-(S=9 OR S=10 OR S=11):DY=(
S=13)-(S=14)
5 LOCATE X+DX,Y+DY,Z:IF Z=0 THEN RESTO
RE :X=X+DX:Y=Y+DY:P=P+DP:Q=Q+DQ:COLOR

2:PLOT X,Y:COLOR 3:PLOT P,Q:GOTO 3



1 GYN (5) 2 CJS (1) 3 4D2 (E) 4 NTD (S) 5 KWY (4)

CHRISTMAS MESSAGE from Gary Cheung

THIS five liner is a simple program to demonstrate the graphics capabilities of Atari computers and it also sends a seasonal greeting. The program draws a Christmas tree with lights and flashes them on and off.

PROGRAM BREAKDOWN

10 Sets up graphics Mode 7, sets up colours for the background and the tree. Makes the cursor invisible and sets the left margin. The dummy PRINT statement enables the new left margin value to come into effect straight away when the message is printed in line 40. This combination enables the message in line 40 to be positioned without the POSITION command and thus reduces the length of the line.

20 Draws the Christmas tree.

30 Draws the tree lights using the colour in colour register 709.40 Prints the Christmas message in

the text window.

The tree lights are made to flash by changing the value of the colour register 709. This register also affects the message and the text flashes with the lights. Poking 709 with 56 gives a dull red and 15 gives a bright white.

10 GRAPHICS 7:POKE 708,196:POKE 712,10 :POKE 710,8:POKE 752,1:POKE 82,9:? :X=

30 COLOR 2:FOR Y=10 TO 50 STEP 10:FOR I=X-Y/2 TO X+Y/2 STEP 2:PLOT I,Y+20:DR

40 PLOT X,9:DRAWTO X,11:PLOT X-1,10:DR
ANTO X+1,10:? "** MERRY CHRISTMAS **
from ATARI USER"

50 POKE 709,56:FOR I=1 TO 380:NEXT I:P OKE 709,15:FOR I=1 TO 180:NEXT I:GOTO



Two discs crammed with the most popular programs from your favourite magazine!

These two exciting compilations bring together some of the very best listings from the pages of Atari User.

Whether you like games or prefer more serious pursuits there's something here for you - and you can also learn a great deal from examining and modifying the Basic listings.

Ten of the Best Games

Chopper Rescue — Take command of a helicopter to

Des Bells - Rescue Esmerelda by negotiating the

spacemaze – Fly your spacecraft through the deadly Mazemunch — Guide your munch monster around the

maze, avoiding its deadly inhabitants Moneybags – Gobble up all the money but beware of

Frank the Fruit Fiend - Help Frank eat his favourite

Duck Dash - Dash round and chase up all the ducks

FrogJump - Direct the frog across the busy road in this

Doctor Boris - Help the doctor build the new hospital, but watch out for mad Norman

PLUS the latest Get It Right! program to help you correctly type in listings in Atari User.

Bounder was the game you liked best of all. Now, in BOUNDER PLUS, we've made it even better - with SIX exciting new screens to test your dexterity. Bounce up and down on the springy trampoline to hit the many targets while avoiding the balloons. (XL and XE only.)

Ten of the Best Utilities

DiscError – Make sense of those Basic error numbers by DiscEdit - Modify those hidden sectors with this superb

DiscView — Take a look at all the useful information

Dump 15 – Make prints of your favourite pictures on your

ArtShow - Load your AtariArtist pictures and create your

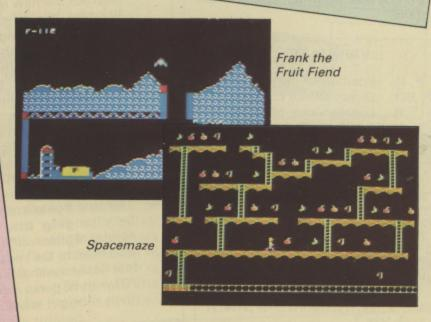
AutoDirectory – Gain instant access to disc directories

DiscRenumber – Renumber your Basic listings with this Fullprint - Print out any resident character set in full to

DataEditor - Manipulate data with ease whether on

80 Column – Generate a very impressive 80 column text

PLUS the latest Get It Rightl program to help you correctly type in listings in Atari User.



... or just £1.95 each when you take out a new subscription to Atari User - or if you renew your existing subscription.

TO ORDER PLEASE USE THE FORM ON PAGE 51

I AM starting to learn Atari Basic and have written a program to draw and fill triangles in different colours. But I have come across a problem.

After drawing a red, orange, blue and green triangle in Graphics Mode 7 I found that when I tried to use different colours they didn't work. Can you explain why this is? - James Cox, Mowbray, Leicestershire. Age 11.

Depending on graphics mode you choose to work in, you are restricted to the allowed number of colours - this is usually proportionate to the resolution of the mode.

For example, in Graphics Mode 7 you have a screen resolution of 160 by 96 in four colours on a full screen.

But in Mode 11 you have a resolution of 80 by 192 pixels in 16 colours, and this will take up roughly 8k of memory before you start. But a Mode 7 display will only take up around 4k.

When deciding what

Basic route to colourful triangles

colour you wish a pixel to be on screen you must first know the limitations of the mode you are working in.

It is also possible to alter the screen display by using the SETCOLOR command. This will change depending on what mode you are using and full details can be found in any Atari Basic manual.

Here are the effects created on a Graphics Mode 0 text screen:

SETCOLOR 1,A,B will alter the intensity of characters on screen. SETCOLOR 2,A,B will alter the screen colour. SETCOLOR 4,A,B will alter the border colour.

A is the colour you want, and can be a number from 0

to 15. B is the brightness or luminance of the colour and is an even number from 0 to

So by playing around with the COLOR and SETCOLOR commands you can produce various patterns shades.

Packing in a word processor

IN my first few computer lessons on a BBC Micro I noticed there is a built-in word processor. Is it possible for me to fit one to my Atari 800XL in the same way? - A. Faulkner, Barnstaple, North Devon.

 The BBC Micro has space inside for several roms. These work in a similar way to cartridges on your Atari, but you can have more than one present at once. So a cartridge-based word processor such as AtariWriter is the equivalent of a built-in

Getting it right

IN the November 1987 issue of Atari User you published Get it Right III. Are the checksums that you published for the old Get it Right! still compatible with this new super high speed version? - Brenda Tennyson, Sandbach, Cheshire.

 The new Get it Right creates a different checksum to the old program and so makes the two incompatible. We considered

STARTING next month we will award £10 prizes for the most interesting letters sent to us.

So now there's more reason than ever to contribute to our lively mailbag pages.

Get your pens out, start writing and you could be one of the winners. The address:

Mailbag Editor Atari User **Europa House** 68 Chester Road Hazel Grove Stockport SK7 5NY

keeping the numbers the same, but decided that the advantages that could be gained by a completely new program outweighted the advantages of compatibility.

For example, a feature that the new program has that the old one didn't is a running cumulative checksum.

Tweened cartoon

AFTER typing in the excellent Tweening program from the November 1987 issue of Atari User I drew a cartoon character and tweened him between

Turn to Page 48 ▶

Looping into trouble

I WAS playing around with my Atari 400 and wrote this simple program:

10 FOR F=1 TO 255 20 PRINT CHR\$(F);

30 PRINT F

40 FOR N=1 TO 200:NEXT N

50 NEXT F

When I ran it the computer seemed to go haywire and refused to do what it was supposed to do. Is my computer broken? And if not, can you explain what exactly is happening? - G. Abott, Glenrothes, Fife.

 Firstly, your computer is not broken. The answer is very simple: As the program goes through its loop and prints CHR\$(F) to screen it is encountering Ascii control codes.

These codes will cause

various different things to happen as shown in the table below. As you can see, the control codes are scattered throughout the loop that you defined and the best way for you to view them is individually.

Ascii code	Effect
27 32 125 155 253	Escape Blank space Clear screen EOL or Return Keyboard beep

If you add 128 to the Ascii of a character it will appear in inverse video. For example, ?CHR\$(65) will give you A, but if you add 128 then give ?CHR\$(193) you will get an inverse capi-

◆ From Page 47

two positions. I then printed out the individual screens of the animation using the OS Controller card screen dump utility.

Next I stuck the dumps together in book form and if I flick the pages quickly I have a simple animated cartoon.

Thank you for a superb utility - I'm sure that with a little patience I could make a full length cartoon using it. -Philip Marston, Armitage, Wadd Soft.

No trivial pursuit

IN my experience the majority of companies today consider customer relations to be a triviality. I am very pleased to say that there is a company that can be bothered to be polite and helpful - Noahsoft.

When I bought a product called the PL65 compiler from them I had trouble including library files that contain other library files on to my data disc. I contacted the company and they replied with the solution to my problem in a very efficient and helpful way. - Lee Fuller, Romford, Essex.

Missing locations

I RECENTLY bought a tape version of International Karate. I enjoy sport simulations and I was very keen to play the game.

The instructions say that you fly to eight different locations around the world and fight in each, but when I started to play I found, to my horror, that I only have two locations to fight in.

Later I went to visit a friend who has a disc drive and I was surprised to find



WE welcome letters from readers - about your experiences using the Atari micros, about tips you would like to pass on to other users . . . and about what you would like to see in future issues.

The address to write to is:

Mailbag Editor Atari User **Europa House** 68 Chester Road **Hazel Grove** Stockport SK7 5NY

that his version has the eight locations.

Why is it that tape owners always seem to lose out on games? - Mark Haddon, Hertford, Hertfordshire.

 The problem with the tape version of International Karate concerns loading time. The game constantly loads new location screens, which is easy on a disc version, but if you were to load a new screen from tape the game would take far too long to complete.

Assembler required

BEING new to computing and very willing to learn, I was attempting to follow the I/O channels article by André Willey. But, try as I may, I just keep getting stuck.

I don't know how to disable Basic and input the machine code program which you published in the March 1987 issue of Atari

The article doesn't explain how to do this and so I was wondering if you could answer this for me? - M. Kloss, Tamworth, Staffs.

 To enter any machine code program you need an assembler language such as the Atari Assembler/Editor

cartridge or Mac/65 from Optimised System Software. These, and others, are available from several of the advertisers in Atari User.

Cardsharp cornered

SOME people might have noticed something odd about the Knockout Whist program in the September 1987 issue of Atari User.

Apart from the first round the computer always seems to win when random trumps are chosen. I checked through the program and spotted where the problem occurred and corrected it with the following changes:

8010 RET=0:IF CHOO=0 THEN TR= INT(RND(0)*4)+1:GOTO 8030

8020 GOTO 8080

This solves the problem of biased trumps. - Simon Bawyer, Winchester, Hants.

Sound of silence

I OWN an Atari 400 and was wondering how to turn off the noisy beeping sound I get whenever I save or load.

I use my computer mostly at night when everyone is in bed and the beeping keeps waking them up.

I was told that POKE 65.1 will turn this noise off on all Ataris, but when I tried it the beep was still there. Could you tell me how to get rid of this annoying sound? - L. J. Hawkes, Southend, Essex.

 The beep that comes from from an XL/XE computer is generated through the TV speaker. But on an Atari 400 there is a small speaker inside the micro.

This can easily be turned off by unplugging the wire from the board altogether or placing a switch between it and the speaker.

Nice line in language

I RECENTLY bought Turbo Basic from Stortsoft and was stunned by the quality of the product. The package contains the Basic with a compiler and although it doesn't contain all the commands that you get with other Basics, say for example Basic XL, it does leave the old Atari Basic language standing.

So if you feel like a new language for your Atari I would recommend you try it. - A. Griffith, Wimborne,

Printing out a document

I HAVE had Mini Office II for four months now and think it's a great package, but I do have one small problem with the spreadsheet.

When I save data from that module and then try to load it into the word processor to print it out in a document all I get is a mess of characters. Am I using the package wrongly? - Monica Harris, Maidstone, Kent.

 You're using the package correctly, but I'm sorry to say that the spreadsheet only integrates with the graphics package. You could print out the part of the spreadsheet you want and then print the document.

Card for the 65XE

AFTER reading the review for the OS Controller card in the November issue of Atari User I decided to buy one and have it fitted to my 130XE by Computerhouse, where I obtained very prompt and professional service.

I am about to buy a new 65XE games console to add to my collection of Atari computers and was wondering if the card will plug into it. — Keith Pattison, Middlesbrough, Cleveland.

 The card you bought is designed to work on your 130XE only, but Computerhouse is planning to bring one out that will fit inside the 65XE

Doctor Boris diagnosis

I TYPED in the program Doctor Boris from the October 1987 issue of Atari User and checked it very carefully but I still get an Error 8 at line 1020.

If I take out this line the program runs, but not correctly. Is there an error in this line? — Michael Cain, Beeston, Nottingham.

 The listing that appeared in the magazine contained no errors. The message for Error 8 is:

INPUT/READ type mismatch error: Attempting to enter a non-numeric value for a numeric variable.

Check your data statements between lines 1040 and 1510. You will probably find that your mistake is

Cruel to edge connections

FOR a while now I have been programming using OSS's Mac/65 cartridge to write routines that can be called from Basic.

In order to test them I have to remove my Mac cartridge and reboot the system with Basic. All this removing and replacing isn't exactly beneficial to the cartridge edge connector.

Do you or any of your readers know of an edge connector extension that could be fitted to save wear and tear?

Or better still a device that could be fitted between the cartridge port and the cartridge that would allow me to switch the cartridge out without having to remove it? – A. Crawford, Laceby, North Grimsby.

If you own a 130XE the supra hard disc interface would give you a vertical slot for your cartridge. This will reduce wear and tear on the port on the computer. to receive teleprinter signals on my radio and pass them to my 800XL so I can view them on the screen and finally print them out? – Sid Thompson, Leyland, Lancs.

• We don't know of any programs or add-on that will do what you want, but the Radio Society of Great Britain may be able to tell you of a product to solve your problem. Their address is: Radio Society of Great Britain, Lambda House, Potters Bar, Herts

Adding on to the 800XL

A LOT of computers these days seem to have the expansion capabilities necessary for adding a second processor, the most common of which is the Z-80. Is there such an add-on for my 800XL? – Steve Ward, Newcastle-Upon-Tyne.

Ouite a while ago Atari did mention that it was about to bring out a second processor for the 8 bit computers. The package was called the Atari CP/M Module and was an external microprocessor upgrade that would allow CP/M software to be used on all 8-bit Atari computers.

This add-on plugs into the serial port and offers the following features:

Z-80 microprocessor

 4.0 MHz processing speed

• 64k ram

CP/M 2.2 operating system

 40/80 column video output (switchable)

Serial input/output port

Monitor output

Unfortunately, Atari never released this package in Britain, which is a pity because it would have been popular on a market that is always crying out for more.

somewhere there.

It may well be that you have a letter instead of a number, a comma at the end of a line, full stop instead of a comma or an extra comma were there shouldn't be one.

Pokes for games

IS it possible for you print some pokes for Atari games like those I've seen for other computers? Or is there something unusual about games on the Atari that makes this impossible? – Sean Canningh, London.

With a lot of computers the games are loaded using a Basic loader routine. This can often be modified or pokes can be entered first and remain active as the program runs. But on the Atari, machine code games are loaded using a procedure called Boot.

This is done by a combination of the Start, Option and Select keys being held down as the computer is switched on. This causes the game(s) to be loaded directly into memory so there is no way you can

enter a poke. Also most games software on the market today require you to switch Basic off, which makes it very difficult to give you any pokes on the Hints and Tips page.

Helpful review

I OWN a Panasonic KPX-1081 printer and was very interested in the review you published on this model in the October 1987 issue of Atari User.

After reading it I proceeded to experiment with my printer and discovered a lot of interesting features. Thank you for a superb review, keep them coming. — Mike Barstow, Birchwood, Cheshire.

Amateur radio

THERE must be thousands of amateur radio operators worldwide who, like me, are also Atari computer fans.

But could you tell me if there is a program or interface that will enable me


Enter the magical world of Kerovnia!

This fascinating adventure features the most sophisticated parser around: You can type complex sentences and interact with the many characters, including some very intelligent animals.

This superb package includes a 44-page novel and a cryptic help section.

The program took three man years of programming time to produce - and it shows. The Pawn is the stuff from which cults are made.

- Anthony Ginn, Atari User, May 1986







Guild of Thieves - it's a steal!

Guild of Thieves is the long-awaited follow-up to the award-winning adventure, The Pawn.

You're back in the fantasy world of Kerovnia, in the role of a novice thief who has applied to become a member of the illustrious Guild. To prove your worthiness you must ransack an island of all its treasures.

There are 29 beautiful illustrations, a massive vocabulary, and a text parser which is claimed to be more sophisticated than the parser in the Infocom adventures.

> This is an absorbing, funny and tantalising adventure and guaranteed to be another sure-fire winner for Rainbird.

> > - Bob Chappell, Atari User, October 1987

Suitable for	Product	Format	RRP	Special reader offer	YOU SAVE	Offer including subscription	YOU SAVE
Atari 800/130 with 1050	The Pawn	Disc	£19.95	£14.95	£5	£24.95	£10
disc drive	Guild of Thieves	Disc	£19.95	£14.95	£5	£24.95	£10

TO ORDER, PLEASE USE THE FORM ON PAGE 51

П

П

Protect your Atari.



with this luxury dust cover for your Atari XE or XL. It's made of clear, waterresistant vinyl and bound with strong cotton

Only £3.95

. and your Atari Users

A year's supply of Atari User can be kept in this handsome chocolate brown binder Only £4.95



Secure storage for

your discs

The ideal storage medium for your 5.25in discs.

The luxury padded PVC boxes are strongly made to protect your valuable discs and can be packed flat when not in use.

Box holds up to 60 5.25in discs



Disc Storage Box NEW Holds up to 60 5.25" discs £4.95 Dust Cover £3.95 UK 130XE 7031 £4.95 Europe/Overseas Atari User Binder £4.95 UK; £6.95 Europe; £11.95 Overseas Airmail 7029 Send to: Database Publications, FREEPOST, Europa House, 68 Chester Road, Hazel Grove, Stockport SK75NY.

061-429 7931 Key *89, then 614568383 72:MAG001

Don't forget to give your name, address and credit card number

Order at any time of the day or night

ENQUIRIES ONLY: 061-480 0171 9am-5pm

(No stamp needed if posted in UK)

by subscrip	ce if accompanied ption or renewal			alid /12/	
	stage, packing and VAT		(4)	£	
	nual subscription UK£15 7001 Europe (incl. Eire)£18 7003		(*)		P
Annual su	ubscription				
New					
	Overseas (Airmail)£33	7003			
	nence with	_ issue			
Renewal	UK£15	7002			
	Europe (incl. Eire)£18	7701			
	Overseas (Airmail)£33	7702			
Back Issues	S January 1987 February 1987	7409 7410			
£1.50 UK	March 1987	7411			
£2.00 Europe & Eire	April 1987	7412			
£3.25 Overseas	May 1987 June 1987	7413 7414			
	July 1987	7415			
*	August 1987	7416			
	September 1987 October 1987	7417 7418			
	November 1987	7418			
Add £2 for Europe/£5	(48k required) for Overseas				
Add £2 for Europe/£5 The Sound	Master (see page 61)	NEW	-		
The Sound	5 for Overseas	NEW 7012			
The Sound NOT suit Add £2 for Europe in Ten of the B (see page 46)	Master (see page 61) table for Atari 400 £14.95 ac Eire/£7 for Overseas Best Games	EW			
The Sound NOT suit Add £2 for Europe in Ten of the B (see page 46) D Add £1 Europe inc Ein Gee page 46) D Add £1 Europe inc Ein Guild of Thi	Master (see page 61) table for Atari 400 £14.95 ac Eire/£7 for Overseas Best Games Disc ★£1.95 £4.95 701 re/Overeseas Best Utilities Disc ★£1.95 £4.95 701 re/Overeseas	EW			
The Sound NOT suit Add £2 for Europe in Ten of the B (see page 46) D Add £1 Europe inc Ein Ten of the B (see page 46) D Add £1 Europe inc Ein Guild of Thi Atari 800/130	Master (see page 61) table for Atari 400 £14.95 nc Eire/£7 for Overseas Best Games Disc ★£1.95 £4.95 701 re/Overeseas Leves (see page 50) Disc ★£9.95 £14.95 701	EW 3/7014			
The Sound NOT suit Add £2 for Europe in Ten of the B (see page 46) D Add £1 Europe inc Ein Ten of the B (see page 46) D Add £1 Europe inc Ein Guild of Thi Atari 800/130 The Pawn (see	Master (see page 61) table for Atari 400 £14.95 nc Eire/£7 for Overseas Best Games Disc ★£1.95 £4.95 701 re/Overeseas Leves (see page 50) Disc ★£9.95 £14.95 701	EW 7/7014			
The Sound NOT suit Add £2 for Europe in Ten of the B (see page 46) Add £1 Europe inc Ein Ten of the B (see page 46) D Add £1 Europe inc Ein Guild of Thi Atari 800/130 The Pawn (see Atari 800/130 Readers in Europe add £4 per item to	Master (see page 61) table for Atari 400 £14.95 nc Eire/£7 for Overseas Best Games Disc ★ £1.95 £4.95 701 re/Overeseas Best Utilities Disc ★ £1.95 £4.95 701 re/Overeseas ieves (see page 50) Disc ★ £9.95 £14.95 701 e page 50)	EW 3/7014 EW 7/7018 NEW 9/7020			
The Sound NOT suit Add £2 for Europe in Ten of the B (see page 46) Add £1 Europe inc Ein Ten of the B (see page 46) D Add £1 Europe inc Ein Guild of Thi Atari 800/130 The Pawn (see Atari 800/130 I Readers in Europe	Master (see page 61) table for Atari 400 £14.95 nc Eire/£7 for Overseas Best Games Disc ★£1.95 £4.95 701 re/Overeseas Best Utilities Disc ★£1.95 £4.95 701 re/Overeseas ieves (see page 50) Disc ★£9.95 £14.95 701 e page 50) Disc ★£9.95 £14.95 702 e (inc Eire) add £2. Overseas	EW 3/7014 EW 7/7018 NEW 9/7020	TAL =		
The Sound NOT suit Add £2 for Europe in Ten of the B (see page 46) Add £1 Europe inc Ein Ten of the B (see page 46) D Add £1 Europe inc Ein Guild of Thi Atari 800/130 The Pawn (see	Master (see page 61) table for Atari 400 £14.95 ac Eire/£7 for Overseas Best Games Disc ★£1.95 £4.95 701 re/Overeseas Best Utilities Disc ★£1.95 £4.95 701 re/Overeseas Leves (see page 50) Disc ★£9.95 £14.95 701 e page 50) Disc ★£9.95 £14.95 702 e (inc Eire) add £2. Overseas unless otherwise indicated	EW 3/7014 EW 7/7018 NEW 9/7020			
The Sound NOT suit Add £2 for Europe in Ten of the B (see page 46) Add £1 Europe inc Ein Ten of the B (see page 46) D Add £1 Europe inc Ein Guild of Thi Atari 800/130 The Pawn (see Atari 800/130 I Readers in Europe add £4 per item u	Master (see page 61) table for Atari 400 £14.95 ac Eire/£7 for Overseas Best Games Disc ★£1.95 £4.95 701 re/Overeseas Best Utilities Disc ★£1.95 £4.95 701 re/Overeseas Leves (see page 50) Disc ★£9.95 £14.95 701 e page 50) Disc ★£9.95 £14.95 702 e (inc Eire) add £2. Overseas unless otherwise indicated	EW 3/7014 EW 7/7018 NEW 9/7020 33/7034 TO' Expiry			
The Sound NOT suit Add £2 for Europe in Ten of the B (see page 46) Add £1 Europe inc Ein Ten of the B (see page 46) D Add £1 Europe inc Ein The Pawn (see Atari 800/130	Master (see page 61) table for Atari 400 £14.95 ac Eire/£7 for Overseas Best Games Disc ★£1.95 £4.95 701 re/Overeseas Best Utilities Disc ★£1.95 £4.95 701 re/Overeseas Leves (see page 50) Disc ★£9.95 £14.95 701 e page 50) Disc ★£9.95 £14.95 702 e (inc Eire) add £2. Overseas unless otherwise indicated	EW: 3/7014 EW: 7/7018 NEW: 9/7020 33/7034 TO' Expiry Date			
The Sound NOT suit Add £2 for Europe in Ten of the B (see page 46) Add £1 Europe inc Ein Ten of the B (see page 46) D Add £1 Europe inc Ein The Pawn (see Atari 800/130	Master (see page 61) table for Atari 400 £14.95 ac Eire/£7 for Overseas Best Games Disc ★£1.95 £4.95 701 re/Overeseas Best Utilities Disc ★£1.95 £4.95 701 re/Overeseas ieves (see page 50) Disc ★£9.95 £14.95 701 e page 50) Disc ★£9.95 £14.95 703 e (inc Eire) add £2. Overseas unless otherwise indicated ethod (/) ard/Barclaycard/Visa	EW: 3/7014 EW: 7/7018 NEW: 9/7020 33/7034 TO' Expiry Date			
The Sound NOT suit Add £2 for Europe in Ten of the B (see page 46) Add £1 Europe inc Ein Ten of the B (see page 46) D Add £1 Europe inc Ein Guild of Thi Atari 800/130 The Pawn (see Atari 800/130 Readers in Europe add £4 per item to the page 46 for Europe add £4 per item to the page 46 for Europe add £4 per item to the page 46 for Europe add £4 per item to the page 46 for Europe add £4 per item to the page 46 for Europe add £4 per item to the page 46 for Europe add £4 per item to the page 46 for Europe add £4 per item to the page 46 for Europe add £4 per item to the page 46 for Europe add £4 per item to the page 46 for Europe add £4 per item to the page 46 for Europe add £4 per item to the page 46 for Europe Atari 800/130 The Pawn (see	Master (see page 61) table for Atari 400 £14.95 ac Eire/£7 for Overseas Best Games Disc ★ £1.95 £4.95 701 re/Overeseas Best Utilities Disc ★ £1.95 £4.95 701 re/Overeseas Leves (see page 50) Disc ★ £9.95 £14.95 701 C (inc Eire) add £2. Overseas Unless otherwise indicated Sthod (*) ard/Barclaycard/Visa	EW: 3/7014 EW: 7/7018 NEW: 9/7020 33/7034 TO' Expiry Date			
The Sound NOT suit Add £2 for Europe in Ten of the B (see page 46) Add £1 Europe inc Ein Ten of the B (see page 46) D Add £1 Europe inc Ein Ten of the B (see page 46) D Add £1 Europe inc Ein The Pawn (see Atari 800/130 The Pawn (see	Master (see page 61) table for Atari 400 £14.95 ac Eire/£7 for Overseas Best Games Disc ★£1.95 £4.95 701 re/Overeseas Best Utilities Disc ★£1.95 £4.95 701 re/Overeseas ieves (see page 50) Disc ★£9.95 £14.95 701 e page 50) Disc ★£9.95 £14.95 703 e (inc Eire) add £2. Overseas unless otherwise indicated ethod (/) ard/Barclaycard/Visa	EW: 3/7014 EW: 7/7018 NEW: 9/7020 33/7034 TO' Expiry Date			
The Sound NOT suit Add £2 for Europe in Ten of the B (see page 46) Add £1 Europe inc Ein Ten of the B (see page 46) D Add £1 Europe inc Ein Guild of Thi Atari 800/130 The Pawn (see Atari 800/130 Readers in Europe add £4 per item to the page 46 for Europe add £4 per item to the page 46 for Europe add £4 per item to the page 46 for Europe add £4 per item to the page 46 for Europe add £4 per item to the page 46 for Europe add £4 per item to the page 46 for Europe add £4 per item to the page 46 for Europe add £4 per item to the page 46 for Europe add £4 per item to the page 46 for Europe add £4 per item to the page 46 for Europe add £4 per item to the page 46 for Europe add £4 per item to the page 46 for Europe Atari 800/130 The Pawn (see	Master (see page 61) table for Atari 400 £14.95 ac Eire/£7 for Overseas Best Games Disc ★£1.95 £4.95 701 re/Overeseas Best Utilities Disc ★£1.95 £4.95 701 re/Overeseas ieves (see page 50) Disc ★£9.95 £14.95 701 e page 50) Disc ★£9.95 £14.95 703 e (inc Eire) add £2. Overseas unless otherwise indicated ethod (/) ard/Barclaycard/Visa	EW: 3/7014 EW: 7/7018 NEW: 9/7020 33/7034 TO' Expiry Date			

Special Christmas Package

"Darg" "World Cup Manager"

"Joe and the **Nuclear Caverns**"

3 Disks only £10 inc P&P (save over £18)

3 Cassettes only £6 inc P&P (save over £11)

Single game £5 disk, £3 cassette

Cheque or PO to STV Software

9, Chiswick Walk Birmingham B37 6TA

ATARI HARDWARE-GAMES-UTILITIES AT DISCOUNT PRICES

74			
TitleCassette	Disk	Title Cassette	Disk
Arkanoid7.50	10.95	Mini Office II	15.95
221B Baker Street	11.95	Moonmist	20.00
Atari Aces 8.50	_	Panzer Grenadier	21.95
Battalion Commander 8.00	11.95	Pawn	
Broadsides	22.95		15.95
		Platform Perfection 8.95	-
Colossus Chess 4.0 8.00	11.95	Silent Service8.00	11.95
Fighter Pilot8.50	10.95	Spindizzy 8.00	12.50
Flight Simulator II	37.95	Spltflre 40 8.50	10.95
Gauntlet 8.00	12.50	Summer Games	12.95
Gettysburg	25.95	Tomahawk8.00	12.50
Green Beret 7.50	_	Trivial Pursuits 12.50	15.95
Hardball8.95	11.95	II C A A E	
Jewels of Darkness 12.50	12.50	U.S.A.A.F	24.95
		Ultima III	17.95
Kennedy Approach 8.00	12.50	War in Russia	24.00
Leaderboard 7.95	11.95	Wargame Construc. Set	17.95
Leaderboard Tourn 4.95	6.95	Warship	24.00
Living Daylights8.00	10.95	Winter Olympics 6.95	8.50
Mech Brigade	24.00	Music Construction Set	12.95
Mindwheel	20.00	Vietnam8.95	
		VIOITICITI	12.95

(Many more titles available - phone for prices)

AVAILABLE NOWI 65XE Computer Games Systems – 130XE Starter Packs – full range of XL/XE Peripherals – Phone for Pricesi

CONSIDERING UPGRADING TO AN ST? All ST models (Including discounted packs) + full range of ST Software available – many discounts – Phone for Latest Prices

DISK-10-DISK UTILITY TURBOCHARGER XL/XE THE ALCHEMIST ACTION (OSS) BASIC XE (OSS) BASIC XL (OSS)	- helps you design and create games
--	-------------------------------------

All above software is for the XL/XE machines – all genuine, original, brand new titles – FREE U.K. postage – overseas please add £2 to total order. Discount ST software also available – Phone for prices. Mall Order Only – Subject to availability. Cheques or P.O.'s payable to:

J. R. DAVIS

(Dept AU), 10 Ingram Avenue, Holmer, Hereford HR4 9RD. Tel: (0432) 50836

truth

How much does it cost to go on Telex?

You could go the conventional way and buy a dedicated Telex machine. The cheapest will cost you £1,604 (the Whisper), the dearest £2,892 (the Cheetah). You will also need a separate telephone line, costing £101 to install, plus £404 a year rental. That's a total outlay over the first year of a minimum of £2,109. (All prices include VAT.)

Or you could do what more and more Atari users are doing – use your micro to double as a Telex machine. And just use your ordinary telephonel

How do I turn my Atari into a Telex machine?

All you need is a modem and appropriate communications software (see the advertisements in this issue), a telephone, and a subscription to MicroLink. Telex is just one of a growing number of services available to Atari users on

MicroLink. With MicroLink you can also read the news as it happens, go teleshopping, create your own closed user group, send telemessages and electronic mail right round the world, download free telesoftware programs directly into your micro . . . and much more.

But why use Telex?

Because it's a standard means of instant communication between businesses. Today there are 150,000 Telex machines in use in Britain – and more than 2 million worldwide. It's used to dramatically speed up business communications – just as quick as using the phone but far more efficient, because you have a hard copy of every "conversation" for your records.

But there's a big bonus you get when you use MicroLink for Telex that the conventional way doesn't offer.

With MicroLink you don't HAVE to be in your office to send or receive Telex messages. You can just as easily use your computer at home (or even a portable). So now you can check whether there are any Telex messages waiting for you anywhere, anytime. How's that for your business efficiency?

How to join: See Page 18

SOFTWARE Solutions

Your programming problems solved by ANDRÉ WILLEY

I'VE had a tremendously varied set of questions from you this month, starting with a problem from Timothy Harrington from Portsmouth who's having trouble with his memory.

Atari User since 1985 and now have quite a library of your games on disc, together with a menu selection program which runs them. I have slightly modified each program so that when I have finished playing the game I can press an exit key to re-run the menu program where any of the games can be selected and run.

Generally this works efficiently, but if the previous game has used Player/ Missile Graphics or machine code routines — which many do — vertical lines of squares are left flickering across the screen. These can only be cleared by pressing the System Reset key. Sometimes the following game will not run at all, or the screen display is corrupted, and often the only way to cure this is to power off and restart from scratch.

Obviously data is being left behind in the memory by the preceding program and this is interfering with the next one. For example, if I run Cubes in Space after Chopper Rescue I usually find that once I have completed the first screen of Cubes nothing happens, or only the bottom of the screen moves to the left. Is there a routine – it will probably have to be written in machine code to be fast enough – to clear out any left behind data? It is awfully inconvenient to have to re-power every time.

Well Timothy, there are actually a number of problems to be considered to allow you to freely move between Basic game programs. Firstly, as you have noticed, Pla /er/Missile Graphics don't clear themselves properly when you have finished with them.

Secondly you might find that some Vertical Blank or Display List Interrupt routines are still running. Finally the program might have adjusted some of the OS or Basic work variables – such as the Display List pointer or the top of memory indicator.

To clear the PMG data is slightly more complex than just POKEing the enable register to off with the command POKE 559,34. This will stop the ANTIC graphics chip from getting bytes of player data from memory, but will leave GTIA – the display generator – free-running with random data giving the flickering vertical stripe you have noticed.

You can tell GTIA to stop reading new data by using POKE 53277,0 and the stripe becomes solid, which is at least some form of improvement. GTIA in fact contains a number of temporary registers which hold the incoming PMG data until it can be processed, and since these haven't been specifically zeroed they will still contain the last byte of data received from ANTIC – hence the solid stripe based on that data.

The four player registers are located at 53261-53264 (\$D00D-\$D010), and the single missile register is at 53265 (\$D011). These must all be set to zero, and while we're doing that we might as well re-set the PMG position and size registers at 53248-53260 (\$D000-\$D00C) and the PRIOR and VDELAY bytes at 53275 (\$D01B) and 53276 (\$D01C).

Now that we've dealt with the PMGs let's turn off any user-defined interrupts which may be running. The DLI vector is at 512,513 (\$200,\$201) and the Immediate and Deferred mode Vertical Blank Interrupts (VBI's) are at 546,547 (\$222,\$223) and 548,549 (\$224,\$225) respectively.

The normal contents of these registers will depend on the age of your machine and the type of OS it contains. The easiest way to find out what number to POKE into them is to use PEEK to find the original value of each location **before** you run any programs at all, and change lines 1120 to 1140 accordingly. I've used the standard 130XE values, but make sure they are set correctly for your machine or it could be goodbye program time.

One point to note here is that you can't just POKE the new values straight in since the OS may want to use any of the vectors at any time, even after you've changed one byte but not the other. Thus you should make sure to turn off all interrupts with POKE 54286,0, then POKE the new values into place and only then turn the VBI system back on with POKE 54286,64.

Next you should re-set the RAMTOP high memory pointer in case the previous program has tried to reserve space at the top of memory by adjusting it. This can be achieved by using POKE 106,160 for a machine with more that 40k of memory. Again, you can find out the normal contents by turning the computer off and on again and then using the command PRINT PEEK(106).

Finally, just to be sure, you should do a GRAPHICS command to set the Display List back to its normal location. I'm not saying that these measures will cure every possible problem

```
REM CLEAR MEMORY AFTER PROGRAM.
   REM ADD THESE LINES AT END OF
30 REM OFFENDING PROGRAM.
40 REM MAY BE RE-NUMBERED.
50 REM ADJUST LINES 1120, 1130,
60 REM 1140 & 1210 ACCORDING TO
70 REM YOUR COMPUTER'S NORMAL
80 REM VALUES FOR THE LOCATIONS
90 REM 1000 REM CLEAN-UP PMG REGISTERS
1010 POKE 559,34
1020 FOR BYTE=53275 TO 53277
1030 POKE BYTE, 0 1040 NEXT BYTE
1050 FOR BYTE=53248 TO 53265
1060 POKE BYTE, 0
1070 NEXT BYTE
1100 REM RESET INTERRUPT VECTORS
1110 POKE 54286,0
1120 POKE 512,206:POKE 513,192
1130 POKE 546,226:POKE 547,192
1140 POKE 548,138:POKE 549,194
1150 POKE 54286,64
1200 REM RESET RAMTOP/DLIST
1210 POKE 106,160
1220 GRAPHICS Ø
```

Listing I: Memory clearing routine

Turn to Page 54 ▶

Programming

◆ From Page 53

you might encounter – games programmers are a perverse bunch at the best of times. However, Listing I should cure most of the common faults, and at least give Basic and the OS a fighting chance to do their job correctly.

Merging Basic programs

Now let's move on to another problem. **Mr K.R. Henwood** from Pembroke Dock, Dyfed writes:

for an 800XL and 1050 disc drive in which I want to interchange different blocks of DATA statements from within the main program – using the ENTER command. For example:

100 ON I GOSUB 500,600,700
110 REM REST OF THE PROGRAM
500 ENTER "D:DATA1.LST": RETURN
600 ENTER "D:DATA2.LST": RETURN
700 ENTER "D:DATA3.LST": RETURN

This works fine, but when the new segment has been loaded into the computer execution of the program stops and the READY prompt appears. Can the 800XL be re-programmed to continue execution of the main program automatically after the extra lines have been ENTERed from the disc? At the moment I have to restart the program every time with a direct GOTO command in order not to wipe out other data which is stored in arrays.

There is an answer to your problem, and one which may prove useful in solving many other programming difficulties too.

As you have correctly stated, the ENTER command was designed to work in direct mode rather than as a program statement. So it returns control to the editor rather than to the currently resident program. What is needed is a way to control the editor's operation from within a program...

Impossible? No, not really. You need to use a trick often known as 'Return-Key Mode', in which you are able to print whatever commands you like onto the screen and have the Basic interpreter execute them just as if you have pressed Return at the end of each line – hence the name.

Listing II is a small program to illustrate the technique, but you could expand it to do much greater things – including allow a program to modify itself directly. Here's how it works:

Lines 10 to 110 set up a string which contains the main portion of the filename. Assuming you use a single number to indicate each separate file then all you need to do is alter that byte within the string – in this case character number 7. Thus line 110 replaces the lowercase X in the string with the number contained in NUMB.

Next comes a GRAPHICS 0 command to avoid corruption from any old lines of text which may still be on the screen. The POKE 559,0 simply turns off the display while the clever stuff goes on – omit it if you want to watch the system in action.

Next lines 130 and 140 print the two instructions which we want to execute in immediate mode. The two blank PRINTs between each line are to allow for Basic's READY message which will be printed after each immediate mode task is finished.

Since we want to print a quotes symbol and this can't be done from within a string I have used it's Ascii value – CHR\$(34) – instead. Thus line 130 will print

ENTER "D:DATAx.LST

Once the two lines have been printed the cursor is placed just above the first command to be executed and Return-Key mode is enabled using POKE 842,13. Immediately after this the STOP command temporarily halts the program with the message STOPPED AT LINE 140.

Since Return-Key Mode has been set the screen editor won't wait for you to type a command and hit Return — it will instead go straight on to execute the first line it comes to, which will in this case ENTER the new lines for you. Then it will carry on and find the CONT command which will re-start your program.

The line immediately after CONT should always be POKE 842,12 to disable Return-Key Mode before you continue with the rest of your program. I've also added a GRAPHICS 0 to turn the screen back on.

This method can be used to do almost anything you want, but it's always best to experiment until you get it just right – some commands such as LIST and the graphics oriented instructions would not be suitable.

```
10 DIM FILE$(20)
20 REM NUMB WILL BE 1,2,3 or 4
30 REM TO INDICATE FILE NUMBER
100 FILE$="D:DATAX.LST"
110 FILE$(7,7)=CHR$(NUMB)
120 GRAPHICS(0):POKE 559,0
130 ?: ?: ?"ENTER ";CHR$(34);FILE$
140 ?: ?: ?"CONT"
150 POSITION 0,0
160 POKE 842,13
170 STOP
180 POKE 842,12
190 GRAPHICS 0
200 REM NEW LINES ARE NOW LOADED
```

Listing II: Return-Key Mode demonstration

Before I disappear for another month there's just time to mention a letter I've received from Chris Simon from Mold in Clwyd who has just typed in Get It Right II! from the November issue of Atari User. Not realising that we'd be printing the full source listing this month he went ahead and disassembled it for himself, and found various messages within the code, such as:

SELECTION MENU FOR D2

2) INIT DRIVE

3) CHANGE DRIVE #

4) SET NEW OFF

He wondered if this is an extra utility provided for more experienced users, and if so how it might work.

Well, sorry to disappoint you, Chris, but it's not an extra utility. If you look at the machine code program on Page 57 you will see that there is a 256 byte buffer defined near the end of the listing. As with most other assemblers, my own MAC/65 cartridge creates this space by simply skipping the relevant number of bytes, leaving any existing memory contents intact.

In order to configure my 1050 to work correctly with my hard disc and SpartaDos I have set up an AUTORUN file which re-programs the system to my requirements at boot time, and it is a portion of this code that inadvertently slipped into the GIR II object file. These bytes could just as easily be zeros, of course, as all they do is pad the boot file out to the required length.

Next time we print the Basic version I'll modify it to skip that area completely and thus save you about 10 lines – although it won't affect the size of the machine code version. Anyway, well spotted Chris. I hope that the listing in this issue will be of interest to you.

Ah well, that's about it for another month. All that remains is for me to wish you all the very best for a great Christmas – and wait for the deluge of mail which will come in from all those new Atari XE games console owners early in the New Year.

Merry Christmas all.

Are you having problems getting your programs to work? Write to Software Solutions, Atari User, Europa House, 68 Chester Road, Hazel Grove, Stockport SK7 5NY. We will answer as many as we can within the pages of Atari User but, unfortunately we cannot give personal replies.

TELECOM GOLD

Email is good business

BOOKSELLERS Graeme Roberts and Tony Swann, who first got in touch through MicroLink's bulletin board, are finding electronic mail makes for good business.

Graeme made a 12,900 per cent profit on a battered copy of Sowerby's Exotic Mineralogy he sold to Tony, a director of natural history specialists Wheldon & Wesley.

"I bought the book for £1 from a local junk shop after seeing Wheldon & Wesley's advertisement on the MicroLink BB", said Graeme. "I thought it was probably worth more than I paid, but had no idea I would get as much as

£130"

Tony Swann was equally delighted with the deal. "After a couple of hours hard work with a soft rubber I was able to remove the accumulated dust and grime of 175 years and turn it into a quite reasonable copy which I sold on the phone to a collector in America for £240 the same day", he said. "The three of us are very happy, and it's all thanks to MicroLink".

The aged scientific tome was a change of theme for Graeme who specialises in out-of-print science fiction, fantasy and horror and is currently expanding into supplying dealers and

collectors in the US. His main reason for joining MicroLink is its "enormous potential for speeding communications" with his clients.

Tony also considers MicroLink an extremely useful business tool. "It isn't just because of increasing sales and purchases", he says. "I travel a lot around Britain and Europe and find the Official Airlines Guide saves me much time at the travel agency. Telex and the British Rail timetables come in handy too.

"Overall I'm delighted with the system and it's certainly beginning to pay for itself".

Cut the cost of fashion

PEOPLE can now dress themselves from head to toe in the latest fashions with the help of MicroLink.

London company Twillfine is using the system to advertise High Street chain store fashion wear at a fraction of normal retail prices.

The garments aren't seconds – they're ware-house stock which has to be cleared to make room for new lines.

Twillfine's prices are as low as £4 for blouses usually priced £14.99 and £1.50 for shirts which normally retail at more than £13.

YOUR chance to join MicroLink — Page 18

New board for chess

MICROLINK subscriber Keith O'Connell has challenged the world to a giant electronic game of chess.

Playing on the MicroLink bulletin board he says he is willing to take on anyone of average standard.

"I don't mind how many games I play at once", he said. "Anyone who wants to take part can just mailbox me with their moves in response to my game on the bulletin board.

"All I ask is that my opponents play for themselves, and don't just use a computer chess program to decide their moves. I want to play people, not a computer—I can do that on my own at home".

MICROLINK subscriber Theo van der Meer has launched a search for software authors with experience of writing for peripherals.

He wants them to help him develop a device which allows people with severe muscular problems to use computers.

Theo's company, Preston Communications, is UK distributor for a Dutch product that links a muscle

Micro muscles

or several muscles to a joystick, allowing people with all kinds of muscular diseases to control a micro.

The device, which takes over the five joystick functions, has just completed clinical trials in Holland and is now being tested here.

"Our problem is that all

the programs to control the device are currently written for the Commodore and we need to have them re-written for other machines such as the BBC Micro, IBM PC and compatibles, Atari, Apricot, Apple and Macintosh", said Theo. "We will of course gladly pay for this work".

TWO years after finding himself out of a job at the age of 56, Yorkshireman Philip Gibbs is boss of his own company and poised for success.

With the help of his computer and MicroLink he has launched Sheffield Skyhook to manufacture self-erecting towers for closed circuit TV systems.

Now his project is

Tower triumph

nearing completion he is also receiving financial support from British Steel, British Coal and the Department of Industry prior to going into full production.

Philip has been using MicroLink to improve his communications with the various agencies he deals with, and has also found the Kompass Online directory of UK companies invaluable as a source of potential customers.

"At the moment we are using MicroLink mainly for telex", said Philip. "But when we finally get going full swing we'll be making use of Email as well".

LAST month's Basic program is quite sufficient to generate all the checksums you will ever need, but we are now going to look at the machine code version.

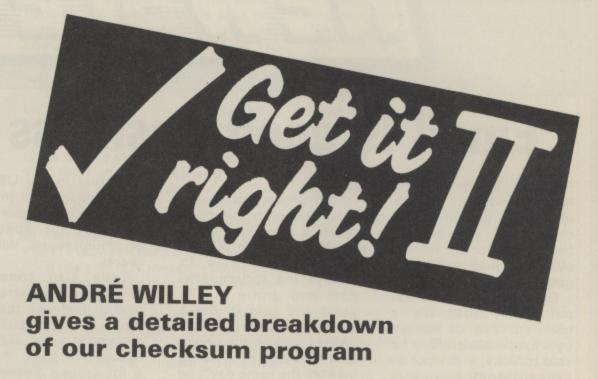
This will allow experienced programmers to tailor it to their own needs, but you should note that you don't need to understand the inner workings of either version in order to use Get It Right II! to check your

The program is written in pure machine code, with a simple Basic routine to make to boot tape or disc. So, unlike the original Get It Right!, there's no easy way for you to see what's going on when you use it.

Get It Right II! is a fully re-locating piece of machine code - which means that it can place itself anywhere in memory adjusting automatically to take account of its new position. Even its work space is internal, so it won't interfere with anything else you may have loaded, including page 6 space.

If you want to write your own code to interface with ours then you will require a non-relocating version, and that's what we've printed here.

You can specify a new origin



address simply enough by changing the *=\$0700 definition on line 140, but once you've assembled it for a given address it must always be loaded

Listing I is the assembly code for the cassette version, and contains all the necessary information to make a boot

If you want to make a disc version, first type in the listing using an assembler/editor and then enter the extra lines given in Listing II. These will overwrite any cassette-specific

PROGRAM BREAKDOWN

180 - 210Only applicable to the cassette version and contain the six boot header bytes. 230 The first line of code to be run - simply jumps to the setup code starting at line 250 - 320The handler vector table for CIO use -

refer to the recent series on I/O Channels for more information.

360 - 450Define the ten internal work bytes used for data storage and condition flags. 470 - 690

Perform the CIO Open command. Firstly the buffer pointer and cumulative checksum digit are cleared, then the zero page IOCB is accessed to find the address of the filespec buffer. This should contain either "G:S" or "G:P", and the OUTVEC flag is set accordingly - or if neither is found an error 139 is generated. As with all CIO commands, the routine is normally exited by setting the Y register to a value of one and performing an RTS instruction (lines 770 and 780).

710, 730 and 750

800 and 810

Perform the CIO Status, Special and Close functions - all of which simply return with the Y register set to one. Used to return an error 137 if the line length is over 255 characters (the maximum buffer length). Using Basic this should never happen, but it's always best to check for all possibilities.

Return an error 146 should the user

830 and 840

860 - 930

950 - 1110

mistakenly try to GET bytes from the G: handler.

Contain the Put-byte routine. This dumps the byte into a buffer area, increments the buffer pointer and returns. If the byte is 155 - the End-Of-Line marker - then the routine jumps to the CALC section of the program which is where the actual checksum is created.

Output a single Ascii character to the screen or printer, depending on the value of OUTVEC. The address of the relevant Put-byte routine within the Operating System is retrieved from the appropriate CIO vector table and this is then pushed onto the stack. The byte to be printed is stored in the A register and the routine is called by executing an RTS.

This method works because a JSR instruction places the return address on to the stack in the same way we placed the Put-byte address. When an RTS is found the address to return to is always pulled back off the stack - and so in this case it jumps to our Put-byte routine.

This is a cheating way to generate an indirect JSR instruction, which is not included in the standard 6502 instruction set.

1150 - 1940

Use this character output routine to print out the checksum line. Firstly the line number is printed - stopping at the first space found - then lines 1430 to 1490 get and print the first digit, lines

lines with the appropriate disc instruc-

Once the disc version is assembled it can be used as an AUTORUN.SYS file, or just a straightforward binaryload if required.

The program breakdown shows how it all works. But remember, the listing printed in last month's Atari User is functionally identical to this assembler version, but obviously has some practical differences due to its ability to locate itself anywhere in memory.

This is achieved partly by increased use of relative branch instructions but mainly from the use of a relocation table near the end of the load space. This ensures that any position dependent instructions are modified as they are moved from the load address of \$3000 to their new location just above the original LOMEM.

So now you have Get It Right II! in two versions - a user version and one that you can modify to suit your own requirements. We'd be very interested to hear your comments on the new system, and of any modifications or additions which you dedicated programmers might come up with.

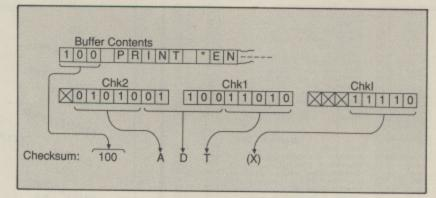


Figure 1: Calculating the checksum digits

```
Listing I: Get-it-Right cassette version
                                              0180 START .BYTE 0
                                              0190
                                                       .BYTE [FIN-START+127]/128
10 ;GET IT RIGHT V/2.0
                                              0200
                                                       .WORD START
20
                                              0210
                                                       .WORD INIT
30
   ; WRITTEN BY ANDRE WILLEY, 1987
                                              0220 ;
40
                                              0230 RUN JMP SETUP
50
   ; N.B. NON-RELOCATING CASS VERSION
                                              0240
60
                                              0250 VECTAB ;
                                                                    HANDLER VECTORS
70 HATABS = $031A
                                              0260
                                                       .WORD OPEN-1
80 ZIOCB =
                                              0270
90 EDVEC = $E400
                                                       .WORD CLOSE-1
                                              0280
                                                       .WORD GET-1
0100 PRVEC = $E430
                                              0290
                                                       .WORD PUT-1
            $9B
0110 EOL =
                                              0300
                                                       .WORD STATUS-1
0120 SPACE = 32
                                                       .WORD SPECIAL-1
                                              0310
0130 ;
                                              0320
                                                       JMP EXIT
0140
         *= $0700
0150;
                                                                 Turn to Page 59 ▶
0160 ; CASSETTE HEADER BLOCK
```

1500 to 1660 print the second and lines 1670 to 1710 the third.

Five bits of data are used for each digit, giving a number between 0 and 31 (see Figure I). This number is then used as an index into the table of valid letters and numbers (lines 3060 and 3070). Note that letters such as I, O and Z are missing to avoid any confusion with the numbers 1, 0 and 2.

Finally lines 1740 to 1940 print the cumulative digit, surrounded by brackets, and then a Carriage Return. The buffer is then cleared ready for the next line and CIO is exited via an RTS

instruction.

The part that actually calculates the checksum itself. When a Carriage Return is detected the buffer is scanned, character by character, adding up the coded values for each byte. When the line is completed, or when a rem is encountered, the print-out routine starting at line 1150 is called. The process used is quite complicated and is best understood in flow chart form - as shown in Figure II.

3010 and 3020

1960 - 2990

Contain the text strings for rem and data to allow for testing and setting flags accordingly.

3060 and 3070

Contain the list of valid characters which may be used for the checksum printouts.

3090 - 3420

Provide the initialise code required for correct system reset handling. This includes looking for a blank entry in the OS's handler address table (HATABS) and inserting the address for our own G: driver, then setting MEMLO, LOMEM and APPMHI to tell the system where our code ends. After zeroing the temporary work space the INIT code returns control to the OS, which in turn re-starts Basic.

3440

Defines the 256 byte text buffer used for storing program lines until their checksum has been printed.

3470 - 3700

Executed from the boot loader to set the CASINI (or DOSINI) vector to point to our initialise routine. For disc users, they also set up an extra JSR within the INIT code to execute the original DOSINI vector in order to maintain DOS's own pointers.

This setup routine does two other things - it prints the "Loaded OK" message and it sets Basic's Load in Progress flag (location 202) to a value of one. This has the effect of making Basic do a cold-start which will reset its pointers with the new LOMEM values to leave space for our code.

Since this portion of machine code will only be needed at boot time it is placed outside the LOMEM protected area, which means that it will be erased after it has done its job.



LIGHTSPEED

-SOFTWARE

60 High Street, Hanham, Bristol BS15 3DR Tel: (0272) 225604

24 HOUR ANSWER PHONE FOR ALL QUERIES

	Title		
			8.25
95 6.9	5 Sun Star	7.95	6.25
95 6.5	Tapper	9.95	8.25
25 7.5	5 Technicolor Di	eam 9.95	8.25
25 7.5			8.25
			8.50
95 8.			7.95
55 A			12.50
00 R			8.25
			6.25
			8.25
05 B			7.00
	Worm in Para	tise 0.05	8.25
05 A			8.25
			8.25
00 7			0.23
44 1			
75 6.		ATARI A BIT DICC	
95 8.	SO Asha David		0.50
90 0.			8.50
99 8.			10.75
95 8.			12.50
			12.50
			8.50
			15.00
			8.25
			12.50
95 8.			12.50
95 11.			12.50
95 7.	90 Laser Hawk	9.95	8.25
95 6.	75 Leaderboard	14.95	12.50
99 8.	25 Mercenary	14.95	10.95
95 7.	95 Mercenary C	ompendium 17.95	14.50
			17.50
			8.25
			8.25
			8.25
00 B			10.25
			17.00
			12.50
			12.50
			12.50
VD B.	SO SONO PROPRIEST.	0.05	8.25
42 B.	20 2000e ropale	9	8.50
			9.95
			9.95
			19.00
			9.95
	50 The Pawn	19.95	16.75
			12.50
		19.95	16.25
	0.5	Steve Davis Sn Stev	Steve Davis Snooker 9.95

Also available large range of ATARI ST titles. ALL PRICES CORRECT AT TIME OF PRINT, IF TITLES ARE DELAYED THEY WILL BE SENT AT TIME OF RELEASE. ALL PRICES ARE INCLUSIVE OF VAT AND DELIVERY INSIDE THE UK. PLEASE MAKE CHEQUES P.O.s PAYABLE TO LIGHTSPEED SOFTWARE. ALL ORDERS DESPATCHED WITHIN 24 HOURS, BUT PLEASE ALLOW 7 DAYS

Attention Atari Adventurers!





Wargames Adventure Simulation Specialists!

Run by Enthusiasts, for Enthusiasts!

We Stock: (DISC) Atari/ST – Apple II Commodore/Amiga IBM/Amstrad PC

Mail order anywhere or visit our retail store Send £1 for catalogue (refunded with 1st order)



Call in for a coffee and a chat!



COMPUTER ADVENTURE WORLD

1A Charing Cross, Birkenhead, L41 6EJ, England Telephone: 051-666 1132 (Mon/Sat. 10am-5pm)



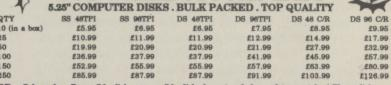
Send a cheque/P.O. for £4-00, made payable to the 'U.K. Atari Computer Owners Club', for your four issues subscription now. Or send £1-30p (which includes P&P) for a sample copy, to see what the magazine offers.

Don't delay do it today!!

THE U.K. ATARI COMPUTER OWNERS CLUB AT12 P.O. Box 3, Rayleigh, Essex, SS6 8LR

Independent User Group





CR = Coloured or Reversible disks - reversible disks have two holes and two notches! These disks are packed with a protective jacket (envelope) and come with a full user set, including a label and a write protect tab. The disks are manufactured to top international standards and have a hub ring for added protection.

3.5" COMPUTER DISKS BULK PACKED with labels etc.

BULK	PACKED with I	abels etc.
QTY	SS 135TPI	DS 135TPI
10 (in a box)	£14.95	£16.95
25	£29.95	£35.95
50	£55.95	£62.95
100	£105.95	£119.95
150	£149.95	£169.95
250	6030 OF	20.00.05

STORAGE BOXES THE BEST RANGE!

	Lockable Stora	ge Boxes from Centec
3.00"	Lockable-Holds	25£7.99
3.00"	Lockable-Holds	60£9.95
3.50"	Lockable-Holds	40£7.99
3.50"	Lockable-Holds	90£9.95
5.25"	Lockable-Holds	50£7.99
5.25"	Lockable-Holds	100£9.95
5.25"	Lockable-Holds	120£12.95

50 5.25" DSDD 96TPI Disks with lockable storage box	£24.95
50 3.50" DSDD 135TPI Disks with lockable storage box	£64.95
10 3.00" CF2 Disks for Amstrad	£18.99
5 3.00" CF2 Disks for Amstrad	£9.99

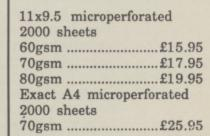
PRINTER STAND



Paper feed and refold positioned one above the other. Dial controlled paper feed ensures smooth flow and automatic re-feeding.

80 col£32.95 132 col£39.95

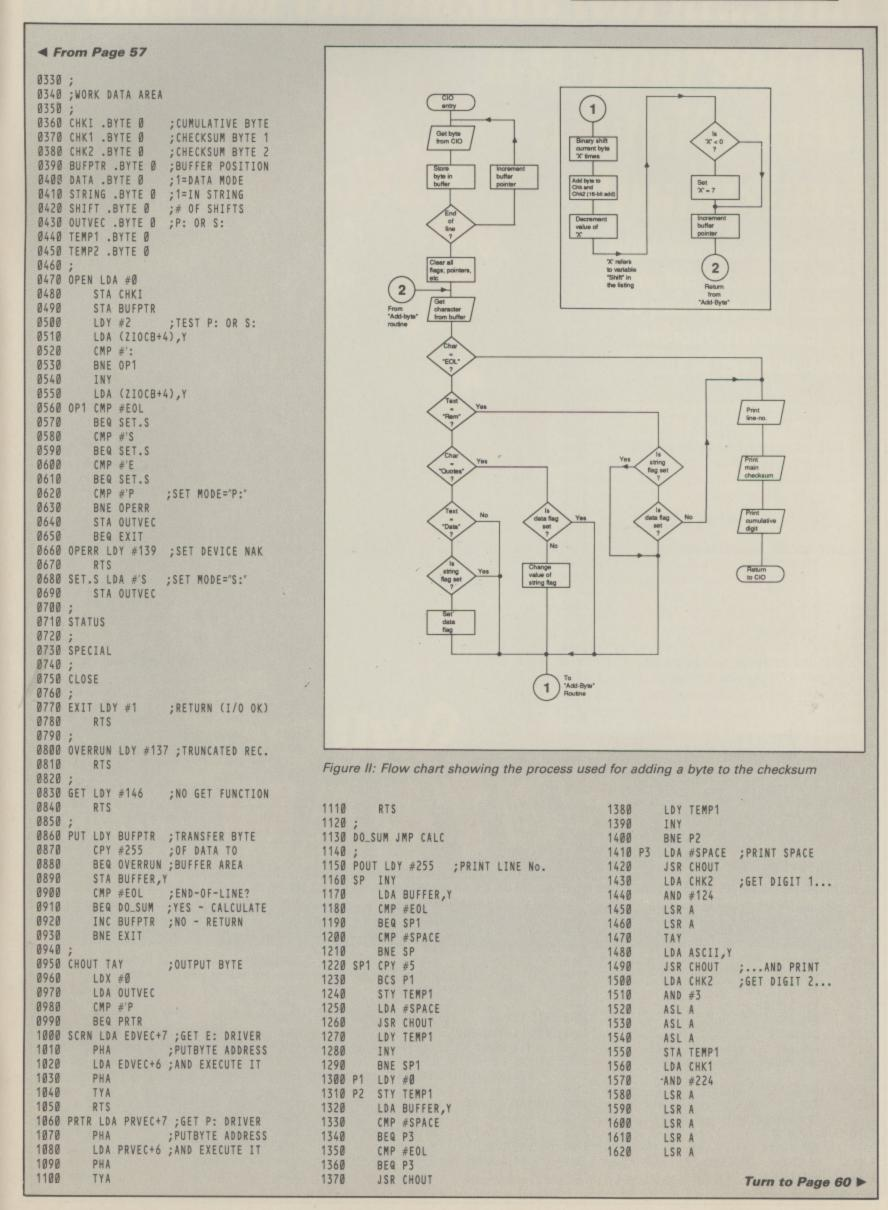
LISTING PAPER





CENTEC ELECTRONIC SYSTEMS LTD
UNIT 3, THE METRO CENTRE,
BRIDGE ROAD, ORPINGTON, KENT BR5 2BE
TEL: (0689) 35353 (6 Lines) (24 hours)
Remember - all prices include VAT and delivery!
There are no hidden extras to pay!





Utility

```
2410
                                                        LDA STRING ; SET STRING FLAG
                                                                                             3210 FOUND LDA #VECTAB&255 ; ADD ENTRY
◀ From Page 59
                                              2420
                                                        EOR #1
                                                                                                      STA HATABS+1, Y
                                                                                             3220
         ORA TEMP1
                                              2430
                                                        AND #1
                                                                                             3230
                                                                                                      LDA #VECTAB/256
                                                        STA STRING
1640
         TAY
                                              2440
                                                                                             3240
                                                                                                      STA HATABS+2, Y
        LDA ASCII,Y
1650
                                              2450
                                                        BNE ADD
                                                                                             3250
                                                                                                      LDA #'G
         JSR CHOUT ;...AND PRINT
                                              2460 ;
                                                                                             3260
                                                                                                      STA HATABS, Y
                                              2470 TEST3 TYA ; IS TEXT 'DATA'?
         LDA CHK1 ;GET DIGIT 3...
                                                                                             3270 ;
1680
                                               2480
                                                       PHA
         AND #31
                                                                                             3280 SET_MEM LDA #NEW_LOMEM&255
1690
         TAY
                                               2490
                                                        DEY
                                                                                             3290
                                                                                                      STA $02E7 ; SET NEW LOMEM
         LDA ASCII,Y
1700
                                               2500
                                                        DEY
                                                                                                      STA SØE
                                                                                             3300
1710
         JSR CHOUT ;...AND PRINT
                                               2510
                                                       DEY
                                                                                             3310
                                                                                                      STA 128
1720
        LDA #SPACE
                                               2520
                                                       DEY
                                                                                             3320
                                                                                                      LDA #NEW_LOMEM/256
1730
        JSR CHOUT
                                              2530
                                                       LDA BUFFER,Y
                                                                                             3330
                                                                                                      STA $02E8
1740
        LDA #'(
                                              2540
                                                       CMP #':
                                                                                             3340
                                                                                                      STA SOF
1750
         JSR CHOUT
                                              2550
                                                        BEQ T3
                                                                                             3350
                                                                                                      STA 129
        LDA CHKI
                                                                                             3360 ;
                     ;GET CUMULATIVE
                                              2560
                                                        CMP #SPACE
                                                                                                      LDX #9
1770
         AND #31
                                              2570
                     ;DIGIT ...
                                                        BNE ADD1
                                                                                             3370
                                                                                                                   ; ZERO WORK SPACE
                                              2580 T3 LDX #4
1780
         TAY
                                                                                             3380
                                                                                                      LDA #Ø
                                              2590 T3A INY
1790
         LDA ASCII,Y
                                                                                             3390 IN3 STA CHKI,X
1800
         JSR CHOUT ; ... AND PRINT
                                                        LDA BUFFER,Y
                                                                                             3400
                                                                                                      DEX
                                                        CMP TEXTD-1,X
        LDA #')
                                              2610
                                                                                             3410
                                                                                                      BPL IN3
1820
         JSR CHOUT
                                                       BNE ADD1
                                              2620
                                                                                             3420
                                                                                                      RTS
1830
         LDA #EOL
                     ; CARRIAGE RETURN
                                              2630
                                                       DEX
                                                                                             3430
1840
         JSR CHOUT
                                              2640
                                                        BNE T3A
                                                                                             3440 BUFFER .DS 256 ; BUFFER SPACE
                                                                                             3450 NEW_LOMEM ; END OF DRIVER
1850
         TYA
                                              2650
                                                        LDA STRING
1860
                                                       BNE ADD1
         PHA
                                              2660
                                                                                             3460
         LDA #0
                     ; CLEAR BUFFER
1870
                                              2670
                                                       LDA #1
                                                                    ; SET DATA FLAG
                                                                                             3470 MESS .BYTE $9B, GET-IT-RIGHT-II -
1880
         TAY
                     ; READY FOR NEXT
                                              2680
                                                       STA DATA
                                                                                             Loaded OK", EOL, EOL, Ø
1890 WIPE STA BUFFER, Y ; LINE OF DATA
                                              2690 ;
                                                                                             3480 ;
                                                              ; ADD BYTE TO
                                                                                             3490 SETUP LDA #$3C ;STOP CASSETTE
1900
        INY
                                              2700 ADD1 PLA
1910
         BNE WIPE
                                               2710
                                                      TAY
                                                                                             3500
                                                                   ; CHECKSUM
                                                                                                      STA $0302
                                              2720 ADD LDA #0
1920
         PLA
                                                                                             3510
                                                                                                      LDY #Ø
                                                                                                                  ; PRINT "LOADED"
1930
         TAY
                                               2730
                                                      STA TEMP2
                                                                                             3520 R1 TYA
1940
         RTS
                   ; RETURN TO CIO
                                              2740
                                                        LDA BUFFER,Y ;GET BYTE
                                                                                             3530
                                                                                                      PHA
1950 ;
                                              2750
                                                       STA TEMP1
                                                                                             3540
                                                                                                      LDA MESS,Y
                                                       LDX SHIFT ; SHIFT 1-8 BITS
1960 CALC LDY #0
                                              2760
                   ; CLEAR WORK DATA
                                                                                             3550
                                                                                                      BEQ R2
         STY BUFPTR
1970
                                               2770
                                                        BEQ A3
                                                                                             3560
                                                                                                      JSR CHOUT
1980
         STY CHK1
                                               2780 A1 ASL TEMP1
                                                                                             3570
                                                                                                      PLA
1990
                                                        ROL TEMP2
         STY CHK2
                                              2790
                                                                                             3580
                                                                                                      TAY
2000
        STY SHIFT
                                              2800 A2 DEX
                                                                                             3590
                                                                                                      INY
2010
        STY DATA
                                              2810
                                                        BNE A1
                                                                                             3600
2020
         STY STRING
                                              2820 A3 LDA CHKI
                                                                                             3610 R2 PLA
                                                                                             3620 ;
2030 :
                                              2830
                                                        EOR TEMP2
2040 MORE LDA BUFFER, Y ; GET CHARACTER
                                              2840
                                                        EOR TEMP1
                                                                                                      LDA #INIT&255 ; SET CASINI
                                                                                             3630
        CMP #EOL ; END-OF-LINE?
BNE TEST1
2050
                                              2850
                                                       STA CHKI
                                                                                             3640
                                                                                                      STA $02
2060
                                              2860
                                                       LDA CHK1
                                                                                             3650
                                                                                                      LDA #INIT/256
2070
         JMP POUT
                                              2870
                                                       CLC
                                                                                                      STA $03
                                                                                             3660
2080 ;
                                              2880
                                                       ADC TEMP1
                                                                                                                  ; COLDSTART BASIC
                                                                                             3670
                                                                                                      INC 202
2090 TEST1 TYA
                    ; IS TEXT "REM" ?
                                              2890
                                                       STA CHK1
                                                                                             3680 ;
       PHA
2100
                                              2900
                                                       LDA CHK2
                                                                                             3690
                                                                                                                  ;DO INIT
2110
        DEY
                                               2910
                                                       ADC TEMP2
                                                                                             3700 FIN RTS
2120
                                              2920
        DEY
                                                       STA CHK2
                                                                                             3710
                                                                                                      -END
2130
        DEY
                                              2930 :
         LDA BUFFER,Y
2140
                                              2940 NEXT INY
2150
        CMP #':
                                              2950
                                                      DEC SHIFT
                                                                                             Listing II: Disc modifications
2160
         BEQ T1
                                              2960
                                                       BPL MORE1
                                              2970
2170
         CMP #SPACE
                                                       LDA #7
         BNE TEST2
                                                       STA SHIFT
                                                                                             50 ; N.B. NON-RELOCATING DISC VERSION
2180
                                              2980
2190 T1 LDX #3
                                              2990 MORE1 JMP MORE
                                                                                             0140 *= $2200 ; AFTER DOS RAM
2200 T1A INY
                                              3000 ;
                                                                                             0160 ;
                                                                                            0180;
0190; AUTORUN.SYS FILE, SO NO NEED
                                              3010 TEXTR .BYTE "MER" ; REM
3020 TEXTD .BYTE "ATAD" ; DATA
2210
         LDA BUFFER, Y
         CMP TEXTR-1,X
2220
        BNE TEST2
                                              3030 ;
2230
2240
        DEX
                                              3040 ; PRINT DIGITS FOR CODES 0-31
                                                                                             0210
2250
                                              3050 ;
                                                                                             3085 INIT
         BNE T1A
2260
        PLA
                                              3060 ASCII .BYTE "0123456789ACDEF"
                                                                                             3086 OLD_DOSINI JSR 0 ; (DUMMY VALUE)
2270
                                              3070
         TAY
                                                       .BYTE "GHJKLMNPQRSTUVWXY"
                                                                                             3090 IN1 LDY #0 ;ADD G: TO TABLE
                                              3080 ;
2280
         LDA STRING
                                                                                             3490 SETUP
                                                                                             3500 ;
2290
         BNE ADD
                                              3090 INIT LDY #0
                                                                    ; ADD G: TO TABLE
                                              3100 LOOK LDA HATABS,Y
2300
        LDA DATA
                                                                                                      LDA SØC
                                                                                             3621
                                                                                                                  ;STORE ORIGINAL
                  ;NO - ADD VALUE
;YES - PRINTOUT
2310
        BNE ADD
                                              3110
                                                       BEQ FOUND
                                                                                                      STA OLD_DOSINI+1 ; VALUE FOR
                                                                                             3622
        JMP POUT
2320
                                              3120
                                                       CMP #'G
                                                                                             3623
                                                                                                      LDA $00 ; DOSINI INTO OUR
2330 ;
                                                                                                      STA OLD_DOSINI+2 ; INIT CODE
                                              3130
                                                       BEQ SET_MEM ; ALREADY EXISTS
                                                                                             3624
                                                                                             3625 ;
2340 TEST2 PLA
                     ; INSIDE QUOTES?
                                              3140
                                                       INY
2350
        TAY
                                              3150
                                                       INY
                                                                                                      LDA #INIT&255 ; SET DOSINI
                                                                                             3630
         LDA BUFFER,Y
2360
                                              3160
                                                       INY
                                                                                             3640
                                                                                                      STA SOC
2370
         CMP #"
                                              3170
                                                       CPY #33
                                                                                             3660
                                                                                                      STA SOD
2380
         BNE TEST3
                                              3180
                                                       BNE LOOK
                                                                                             3680
                                                                                                      JMP IN1
2390
         LDA DATA
                                               3190
                                                       JMP SET_MEM ; NO SPACE LEFT
                                                                                             3690 FIN *= $02E0
2400
        BNE ADD
                                              3200 :
                                                                                             3700
                                                                                                     .WORD RUN
```



Please send me the SoundMaster for my: BBC B, B+ BBC Master Acorn Electron Amstrad CPC (stereo sound!) Atari 8 bit (excluding Atari 400) Cheque enclosed payable to Database Electronics Please debit my Access/Visa no: SEND TO: Database Electronics, Europa House, 68 Chester Road, Hazel Grove, Stockport SK7 5NY. Order Hotline: 061-480 0171 Orders by Prestel: Key *89 then 614568383 MicroLink/Telecom Gold: 72:MAG001

CUT PRICE SOFTWARE LTD

AT ST SOFTWARE	RRP	OUR	ATA	RI 800 TOP 20 TITLES	CASS	niec
Guild of Thieves	24.95	15.95	(11)	Gauntlet	7.05	0130
Trivial Pursuit	19.95	14.05	126	Tomobiost		11.95
Alt World Games		12.05	(2)	Class Canica		11.95
		13.95	(0)	Seera Service		11.95
Indiana Jones		13.95	(4)	Football Manager	7.25	N/A
Gauntlet 1 or 2		15.95	(5)	International Karate	6.50	10.95
Subbattle Sm	24.99	15.95	(6)	Pole Position		N/A
Barbarian	24.95	15.95	(7)	The Pawn		15.05
Terrorpods	24.95	15.95	(8)	Silicon Dreams		14.05
Strip Poker		9.95	(0)	Jesus e of Darkmans	11.90	14.95
Leaderboard		15.05	(10)	Jewels of Darkness		14.95
T.N.T.		13.83	1107	Strip Poker		N/A
Mercenary Comp.		13.95	(11)	Mercenary + Second City	9.95	N/A
		15.95	(12)	Trivial Pursuit	11.95	17.95
Psion Chess		16.95	(13)	Leaderboard	7.25	11.95
Sentinel	19.95	13.95	(14)	Zaxxon		7.26
Eagles Nest	19.95	13.95	(15)	Winter Olympiics		10.05
Airball	24.95	15.95	(16)	Footbeller of the Year	7.35	10.95
Balance of Power		18 05	19.25			11.95
Goldrunner		15.05	link	Green Beret	7.25	11.95
Bridge Player 2000		10.90	(10)	F15 Strike Eagle	7.25	11.95
		13.95	(19)	Hardball	7.25	11.95
Kriight Orc	24.95	15.95	(20)	Arkanoid	6.95	11.95

ne products Postage FREE U.K. mainland only. Oversaas orders add £1.00 per item. Airmail £2.50 per item. Price list available please send S.A.E.). Cheques/Postal Orders (STERLING ONLY PLEASE) made payable to:

CUT PRICE SOFTWARE LTD (Dept 5) Unit 6, Stort House,

Riverway, Harlow, Essex, CM20 2DW
Tel: (0279) 24433 (24 Hr. Answerphone) or 31956 During office hours. Visa or Access Welcome). (Sega games machines now available only £99.95 including next day delivery U.K. Plus free game, full range of software and price list available)





8-BIT YOU, SIR (USER)

TASKMASTER

soth utilities have full instructions, handle Single, Multi-stage, Long-block etc. up to 40k and are suitable for 64k 600XL, 800XL and 130XE. We help, answer queries and update software. Quoted prices are inclusive. Send SAE for full details or P/O Theque payable to:-

RAMBIT 16 THE GREEN, THURLBY, BOURNE, LINCS. PE10 OHB

ADVERTISERS INDEX

21st Software	4 58 26 40 12 62 61 20 58 52 52	Meedmore Distribution 28 MicroLink 18 Miles Better Software 12 Monitor 58 Noahsoft 29 Page 6 11 Pathrich 62 Pyramid 62 Rambit 62 Red Rat 64 R.H.Design 26 Silica Shop 63 Software Express 6 Stortsoft 24 STX Software 52
Lightspeed Software		Sunaro Software 24

UTILITY SOFTWARE for all 8 bit ATARI computers

LETTER WRITER - Produce professional business or personal letters quickly and easily. In addition to an easy to use editor (wordprocessor) this package automatically formats your letters adding your letterheading, address, references, the date, subscripts and other features £9.50 (compatible with other wordprocessors).

LABEL WRITER - Simple to use yet produces very effective invitations, advertisements, labels and notices. A must for anyone involved in fund raising events. The package contains a full screen editor, file management utilities and label printing routines. £9.50.

THE TOOL – A versatile package for anyone with an interest in machine code, assembler, disk files, cassette files or games. Allows you to load from any medium into memory, edit the memory and then restore back to any medium. Contains assembler, disassembler, hex dump, page dump, memory editor, file loader/saver, sector read/write, print routines and other useful features £9.50

For more details or a large list of other utility software packages and low cost hardware kits send a large SAE. All prices are fully inclusive.

Pathrich Limited

25 Wade Park Avenue, Market Deeping, Peterborough PE6 8JL

RRP Our Price Conversational French (5 tapes) - £7.95 Pitfall II (Tape)£14.95 £5.95 Spy vs Spy (Tape)£9.95

The Comet Game£9.95

Memorex C15 Blank Cassette 42p

Platinum 5.25" D/SD/D Disks Box of 10 £5.95

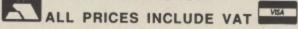
While stocks last Please add 50p postage per item



Video & Software

(Inside Osprey Business Computers)

5 The Bridge, Wealdstone Middlesex, HA3 5AB 01-861 2407





How to get your Atari to talk to a BBC Micro

(or a Spectrum or a Commodore or an Amstrad or an IBM . . . or ANY other computer).

Language problems become a thing of the past when you join MicroLink. Now you can use your Atari (plus your telephone) to send messages to any other computer user, with no restriction on make of machine

or even on distance.

MicroLipk electronic mail and much, much more!

Details from 061-456 8383



a dan additional retails price of only £86.96 (*WAT * £100).
MODULATOR UPGRADE: Silica can upgrade the 1040ST-F to include a TV modulator you can then use it with your TV set. This is an internal upgrade and does not involve any until rnal boxes. A cable to connect your ST to any domestic TV is included in the price of the upgrade is also available for early 520ST computers at the same price.

The state of the s

This information service is available ONLY FROM SILICA.

REE OVERNIGHT DELIVERY - From Silica
st orders are processed through our computer within 24 hours of receiving them. Most hardware
ers are sent by the overnight GROUP 4 courier service FREE OF CHARGE to customers within the
. This method helps to ensure minimum delay and maximum protection.

RICE MATCH - ONLY From Silica

reales support, will be enough to make you buy your Atari equipment from Silica Shop. If however,
re is something you wish to purchase, and you find one of our competitors offering it at a lower price,
n please contact our sales department, providing us with our competitor's name, address and
phone number. If our competitor has the goods in stock, we will normally match the offer (on a 'same
duct - same price' basis) and still provide you with our normal free delivery. We realise that we are not
only company who will match a competitor's price. However, if you come to us for a price match, you

SIDCUP (& Mail Order)
1-4 The Mews, Hatherley Road, Sidcup, Kent, DA14 4DX

LONDON
Lion House (1st floor), 227 Tottenham Court Rd, London, W1P OHX

LONDON O1-629 1234 ext 3914
Selfridges (1st floor), Oxford Street, London, W1A 1AB

ATARI 520ST-FM NOW 520ST-FM with 512K RAM & mono monitor £399 (inc VAT) ONLY £260 (+VAT=£299 Upgrade from 512K RAM to 1024K RAM £100 (inc VA

PLEASE	SEND ME FREE LITERATURE ON THE ATAR	I S
Mr/Mrs/Ms:	Initials: Surname:	
Address:		
	Postcode:	


ATARIXL | XE

RedRat cassette £7.95

MONSIROUSLI

Exciting Games!

Two brand new all-action games featuring arcade Demons from Hell, Lost Souls and Giant Monsters that snarl and move in amazing nightmarish animation!



AND COMING SOON !!! **DOUBLE PACK No.1 & DOUBLE PACK No.2** TWO GAMES FOR THE PRICE OF ONE!

Obtainable from your local software store or in case of difficulty, direct from

11 FENNEL STREET, MANCHESTER M4 3DU Telephone 061-834 4941