Historic, archived document

Do not assume content reflects current scientific knowledge, policies, or practices.



6239

MAR 3 1 1936 1.

U. S. Department of Agriculture

ADAMS NURSERY

MIXED

NC

1936

多数的的多数的的多数的的的

TUIP TIME

We want you to come and enjoy our Bulb Garden at Tulip Time. Thousands will be in full bloom.

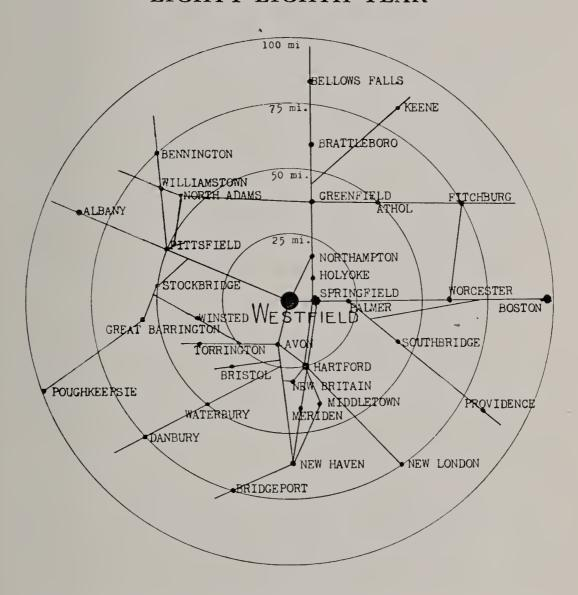
This riot of color was created for your pleasure.

You may go where you please and stay as long as you like. You will not be disturbed unless you express a desire for service.

Adams Nursery, INC.

WESTFIELD, MASSACHUSETTS

EIGHTY-EIGHTH YEAR



We are located centrally in New England. Our office, nursery and storehouses are located on the Springfield-Westfield road, Route No. 20, six miles from Springfield and two miles from Westfield. Busses pass the Nursery at frequent intervals.

POST OFFICE

SPRINGFIELD

TELEPHONES
Springfield 6-0443
Westfield 863

Information

GUARANTEE

Three Months Guarantee:—We aim to deliver nursery stock in first class condition so that with proper after-care losses will be reduced to a minimum. Should any stock purchased at regular prices fail to grow, we stand ready to re-supply the same without charge provided the account is paid within thirty days of date of invoice and such failure to grow is reported within ninety days of purchase.

We will cheerfully re-supply any plant found not true to name, or we will refund the amount paid for the same, but it is mutually understood that at no time shall we be held responsible for a greater sum than the purchase price.

Shipping Methods:—Shipments will be forwarded as purchasers direct, but in the absence of instructions we will use our best judgment and forward plants by shortest and safest route.

Quantity Rates:—Plants offered in this catalog will be furnished at the annexed price only when the quantity specified shall be taken. Twenty-five at the hundred rate and five at the ten rate.

Terms:—We are glad to extend thirty day terms to established accounts. Also to open new accounts, via references, if order amounts to \$10 or more. On first orders, for less than \$10 please send cash. Our guarantee is void on overdue accounts.

Shipping Season:—Our spring shipping season usually begins early in April and until about the first of June everything can be transplanted. Perennials and stock dug with a ball of earth can be moved at anytime during the summer. Our fall season starts with the digging of evergreens in August, followed in October by Deciduous trees and shrubs.

To Our Customers:

Plans and Estimates:—We maintain a staff of competent men, trained and experienced to assist home owners in selecting the proper plants for their proper locations. We shall be glad to submit plans and estimates, there being no obligation connected with this service, and no charge if plant material is purchased from us.

Display Garden:—We cordially invite you to visit our display garden where we have planted hundreds of different varieties for the purpose of giving our customers an opportunity to study and become familiar with the better hardy varieties. You may go where you please and stay as long as you like. You will not be approached unless you express a desire for service.

Cash and Carry:—During the spring and fall plantings season we freshly dig with a ball of earth many plants for our cash and carry trade. Visit our nurseries often and take advantage of these special values.

Deliveries:—During the planting seasons our trucks frequently pass most points within a radius of twenty miles from Westfield. Deliveries will be made at no additional charge within this radius when they may be incorporated on our regular trips. There will be a charge for special delivery service, and long distant truck delivery can be arranged at actual cost.

Garden Clubs:—We will gladly supply an experienced lecturer during the winter and summer months. A small fee will be charged to cover only the cost.

Planting Service:—For the convenience of our customers we can supply an experienced and responsible planting service. These same experienced men are available during the summer and winter to do your trimming. A very essential operation for the appearance and well being of any successful planting.

Prices:—Prices in this book supersede all previous lists and are subject to change without notice.

INDEX OF COMMON NAMES

of Trees and Shrubs

Common Names

Botanic Names

Common Names

Botanic Names

EVERGREENS

Arborvitæs see Thuja Douglas Fir Pseudotsuga Firs **Abies Hemlocks** Tsuga **Pines Pinus** Retinospora Chamæcyparis

Spruces Picea

Yews Taxus

EVERGREEN SHRUBS

Christmas Rose see Helleborus

Nigra Calluna Heather 66 Japanese Holly Hex

Spurge Pachysandra

Mountain

Pieris Andromeda

Mountain

Ash

Beech

Kalmia Laurel Periwinkle Vinca

TREES

see Fraxinus

Fagus

Birch Betula Cherries " Prunus Crabs Malus 66 Cypress Taxodium 66 Dogwoods Cornus Elm Ulmus Fringe 66 Chionanthus Hawthorn Cratægus Honey Locust Gleditsia Horse Chestnut **Æsculus** Judas Tree Cercis Larch Larix Lilac Syringa Tilia Linden Locust Robinia Maiden Hair Ginkgo Maple Acer Mountain Ash Sorbus Mulberry Morus " Oak **Ouercus** Plum Prunus Oxydendron Sourwood Tulip Tree Liriodendron Varnish Tree " Koelreuteria Willows Salix Yellow-wood Cladrastis

SHRUBS

Acacia see Robinia Almond **Prunus** u Althea **Hibiscus** Aralia Acanthopanax Viburnum Arrowwood Bayberry Myrica **Beauty Bush** Kolkwitzla Blueberry Vaccinium **Bridal Wreath** Spirea **Butterfly Bush** Buddlela Chokeberry Aronla Coralberry Symphoricarpos Cranberry Viburnum Dogwood Cornus Elder Sambucus Golden Bell Forsythia Honeysuckle Lonicera Jet Bead Rhodotypos Lilac Syringa **Mock Orange** " Philadelphus " Viburnum Nannyberry Pearl Bush Exochorda Plum Prunus **Privet** Ligustrum Quince, flower-Cydonia ing Enkianthus Redvein Smoke Bush Rhus Snowball Viburnum

Snowberry Symphoricarpos Benzoin Spice Bush St.John's Wort Hypericum

Sumac Rhus Summer Sweet " Clethra

Sweet Pea

Witch Hazel

Shrub Desmodium Sweet Shrub Calycanthus Syringa Philadelphus Wayfaring Tree " Viburnum

Winterberry Hex

Yellowroot Xanthorhiza

Hamamelis

EVERGREEN TREES

In recent years evergreen trees have increased in popularity to such an extent that no home is complete without them. They add charm and color to the landscape, especially in winter. The dwarf types are most suitable for planting about the foundation of buildings and their use in such places adds an air of beauty and distinction unrivaled by any other class of plants.

Our evergreens are grown especially for landscape planting where well developed plants are necessary for finished effects.

They have been frequently transplanted so as to develop sufficient root growth to enable moving successfully, and have been pruned to produce a thick symmetrical growth.

ABIES concolor

WHITE FIR

A rapid growing tree of majestic proportions when mature. The color varies from a light green to almost blue. One of our finest specimen lawn trees.

	Each	10	100
18 to 24 in	\$1.50	\$12.50	\$120.00
2 to 3 ft	2.25	21.00	200.00
3 to 4 ft	3.75	35.00	300.00
4 to 5 ft	4.50	40.00	380.00
5 to 6 ft	6.00	50.00	
6 to 7 ft	8.00	75.00	
7 to 8 ft	10.00	90.00	

fraseri FRASER FIR

A compact pyramidal grower. The foliage, which is fragrant, is a lustrous, dark green and is a bluish-white beneath. Resembles closely the Balsam fir.

2 to 3 ft\$2.00	\$18.00	
3 to 4 ft 3.00	27.00	\$250.00
4 to 5 ft	35.00	325.00
5 to 6 ft 5.00	45.00	400.00
6 to 7 ft 7.00	60.00	550.00
7 to 8 ft	70.00	600.00

homolepis (brachyphylla)

NIKKO FIR

This is a tall growing tree from the mountains of central Japan. The dark green leaves are silvery white beneath. A handsome lawn tree.

2½ to 3 ft\$2.00	\$17.50	
3 to 4 ft	22.50	
4 to 5 ft	27.50	\$250.00
5 to 6 ft	35.00	300.00
6 to 7 ft 5.00	45.00	400.00
7 to 8 ft	50.00	
8 to 9 ft 7.00	65.00	

veitchi VEITCH FIR

The most rapid growing of all the Firs. Symmetrical in shape with dark green foliage, silvered on the under side.

$2\frac{1}{2}$ to 3 ft	\$2.50 \$22.50
3 to 4 ft	3.50 33.00
4 to 5 ft	4.50 42.00
5 to 6 ft	6.00
6 to 7 ft	8.00
7 to 8 ft	9.00

CHAMAECYPARIS — RETINOSPORA

pisifera	SEWARA	RETINO	SPORA
$1\frac{1}{2}$ to 2 ft. 2 to $2\frac{1}{2}$ ft. $2\frac{1}{2}$ to 3 ft. 3 to 4 ft.	$ \begin{array}{cccc} & 1.50 \\ & 2.00 \end{array} $	$\begin{array}{c} \$ & 7.50 \\ 12.00 \end{array}$	100
	SEWARA iage. \$0.85 1.25 1.50	\$ 7.50 11.00 12.50	SPORA
p. filifera 18 to 24 in. 2 to 3 ft. 3 to 4 ft. 4 to 5 ft.	2.25 3.00	\$13.50 21.00 28.00	SPORA
p. plumosa PLUMED CY 18 to 24 in. 2 to 2½ ft., sheared. 2½ to 3 ft., sheared. 3 to 4 ft., sheared.	\$1.00 1.75 2.50	$\begin{array}{c} \$ & 7.50 \\ 16.00 \\ 22.50 \end{array}$	SPORA .
p. plumosa aurea GOLDE 18 to 24 in 2 to 2½ ft., sheared 2½ to 3 ft., sheared 3 to 4 ft., sheared	\$0.88 1.78 2.50	5 \$ 7.50 5 16.00 0 22.50	SPORA
JUNIPERUS — Many valuable aids to landscap he Junipers, with their varied form ypes make beautiful specimens a ffects. The prostrate varieties are ngs, ground covers and in rockerie	pe planting ms and color and are inva e widely us	are found rs. The py aluable for	ramidal r formal
chinensis 2 to 2½ ft. 2½ to 3 ft. 3 to 4 ft. 4 to 5 ft. 5 to 6 ft.	\$2.50 3.00 4.00 5.00	INESE JU	INIPER
chinensis albo-variegata 2 to $2\frac{1}{2}$ ft	\$2.50	\$22.50	NIPER
chinensis columnaris 2½ to 3 ft. 3 to 4 ft. 4 to 5 ft. 5 to 6 ft. 6 to 7 ft.	\$2.50 3.00 4.50 6.00	$\frac{27.00}{40.00}$	NIPER

JUNIPERUS—continued

chinensis pfitzeriana	PFITZER JUNIPER
orable conditions, growing well foliage is a bluish green and its best foundation evergreens for sides of steps. 18 to 24 in spread	It will thrive under very unfaving full sun as well as shade. The habit is spreading. One of the planting under windows and at Each 10 100 \$1.50 \$12.50 \$120.00 \$1.50 \$12.50 \$120.00 \$1.50 \$20.00 \$120.00 \$1.50 \$12.50 \$120.00 \$2.10 \$20.00 \$20.00 \$3.00 \$27.50 \$250.00 \$4.00
Juniper chinensis procum	bens TRAILING JUNIPER
A dense, robust creeping July 12 to 15 in. spread	2.50 20.00
c. depressa SP	READING NATIVE JUNIPER
$2 \text{ to } 2\frac{1}{2} \text{ ft. spread.} \dots$ $2\frac{1}{2} \text{ to } 3 \text{ ft. spread.} \dots$ $3 \text{ to } 3\frac{1}{2} \text{ ft. spread.} \dots$ $4 \text{ to } 5 \text{ ft. spread.} \dots$	3.00 27.00 35.00
c. hibernica	IRISH JUNIPER
2 to 3 ft	\$1.00 \$ 9.00
$3 \text{ to } 3\frac{1}{2} \text{ ft.} \dots \dots$	$egin{array}{llllllllllllllllllllllllllllllllllll$
4 to 5 ft	
c. prostrata aurea GOI	DEN PROSTRATE JUNIPER
18 to 24 in spread	\$2.00 \$17.50
$2 \text{ to } 2\frac{1}{2} \text{ ft spread} \dots$ $2\frac{1}{2} \text{ to } 3 \text{ ft. spread} \dots$	
3 to 4 ft. spread	
c. suecic a	SWEDISH JUNIPER
A compact upright variet	y similar to the Irish Juniper in d of a lighter color. A very useful
tree for formal uses in lawns an	nd gardens.
$2\frac{1}{2}$ to 3 ft	
4 to 5 ft	
excelsa stricta	GREEK JUNIPER
	shaped plant with bluish-green
foliage which turns to a steel-b 15 to 18 in	
18 to 24 in	
$ \begin{array}{cccccccccccccccccccccccccccccccccccc$	
japonica	JAPANESE JUNIPER
Variety closely resembles the foliage is much heavier. A for use in groupings.	the Savin Juniper in form but beautiful plant as a specimen or
18 to 24 in. spread	\$2.50 \$22.50
	" _
$2 \text{ to } 2\frac{1}{2} \text{ ft. spread.}$ $2\frac{1}{2} \text{ to } 3 \text{ ft. spread.}$ $3 \text{ to } 3\frac{1}{2} \text{ ft. spread.}$	$\begin{array}{cccccccccccccccccccccccccccccccccccc$

JUNIPERUS—continued

sabina	SA	VIN JU	NIPER
15 to 18 in. spread	1.50 2.50 3.00	10 \$10.00 12.50 22.50 27.50 37.00	100
		RIX JUI	
One of the dwarf, creeping varieties forms a compact mat of bluish-green, which out the entire year. An excellent plant bankings and rockeries. 15 to 18 in	$\begin{array}{c} ext{h color} \ ext{t for} \end{array}$	it holds th	arough-
squamata meyeri A dense growing upright variety wit 2 to 3 ft			foliage.
virginiana N	ATIV	E RED C	EDAR
3 to 4 ft	\$2.00	\$18.00	
4 to 5 ft		$27.00 \\ 33.00$	
6 to 7 ft	4.50	42.00	
7 to 8 ft		$55.00 \\ 75.00$	
9 to 10 ft		$85.00 \\ 95.00$	
10 to 12 ft	12.50	120.00	
14 to 16 ft		140.00 190.00	
v. cannarti	20.00	100.00	
A fine, pyramidal compact grower heavily tufted foliage. Some of the brandroop.	with nches l	deep rich engthen c	green, out and
3 to 4 ft			
4 to 5 ft			
6 to 7 ft			
v. glauca			
Foliage blue gray, slender upright gr 4 to 5 ft		_	ractive.
5 to 6 ft		55.00	
v. schotti			
It makes a compact symmetrical tr well. The bright green foliage holds its entire year.			
2 to 3 ft			
3 to 4 ft			

Adams Evergreen Trees are guaranteed. Common Names will be found on page 4.

PICEA — SPRUCE

PICEA	canadensis	V	VHITE	SPRUCE
		Each	10	100
$1\frac{1}{2}$	to 2 ft	\$0.50	\$ 4.50	
	3 ft		6.50	
	4 ft		9.00	
	5 ft		17.50	
	6 ft		27.50	
	7 ft		37.50	
1 to	8 ft	5.50	50.00	
c. alb	ertiana ¹ I	BLACK	HILLS	SPRUCE
One	of the hardiest spruces. S	Symmetric	cal, con	npact and
	rith grayish-green foliage.	·	,	•
4 to	5 ft	\$4.00	\$35.00	
	6 ft		45.00	
	7 ft		55.00	
7 to	8 ft	\dots 7.50	65.00	
excels	a	NOI	RWAY	SPRUCE
2 to	3 ft	\$0.75	\$6.50	
	4 ft		9.00	
4 to	5 ft	2.00	18.00	
	6 ft		32.50	
	7 ft		47.50	
7 to	8 ft	7.00	65.00	



Pygmy Spruce

e. pygmaea PYGMY SPRUO	CE
This little tree of dwarf and compact habit, makes an ide	eal
plant for rockeries.	
6 to 8 in\$1.25 \$11.00 \$100.	.00
8 to 10 in 1.50 13.50	
10 to 12 in	
12 to 15 in	
glauca conica	
A charming, compact, cone-shaped little tree of very slo	ow
growth which makes it useful in rockeries. The foliage is den and of a bluish-green color.	ıse

12 to 1	15 in	 	 	\$2.	00
15 to 1	18 in	 	 	2.	50 \$22.50
18 to 2	24 in	 	 	3.	00 - 27.50

PICEA—continued

pungens COLORADO SPRUCE Symmetrical in shape with foliage varying in color from	n
light green to blue. Stands exposure well and will succeed in locations where many varieties fail. Each 10 100 2 to $2\frac{1}{2}$ ft\$1.00 \$ 9.00	1
2½ to 3 ft. 1.50 12.50 3 to 4 ft. 2.50 22.50 \$200.00 4 to 5 ft. 3.00 27.00 250.00	
5 to 6 ft. 3.50 33.00 300.00 6 to 7 ft. 4.50 42.00 400.00 7 to 8 ft. 6.00 55.00 500.00	0
p. glauca COLORADO BLUE SPRUCH One of the most attractive evergreens of the same character	${f \Xi}$
as the preceding but having blue foliage. 18 to 24 in\$2.00 \$18.00	1
2 to 2½ ft	
4 to 5 ft)
p. kosteri KOSTERS BLUE SPRUCE The bluest of the spruces. Its attractive color and symmetri	
cal shape make it an ideal specimen tree for the lawn. $2 \text{ to } 2\frac{1}{2} \text{ ft.} \dots \dots$	
2½ to 3 ft. 6.00 55.00 3 to 3½ ft. 7.50 70.00	
$3\frac{1}{2}$ to 4 ft	
4½ to 5 ft. 14.00 5 to 6 ft. 15.00 6 to 7 ft. 20.00	
PINUS — PINES	
flexilis LIMBER PINE	
A hardy, low branched Pine with spreading branches, which are densely covered with dark green foliage. A good variety for rocky bankings.	ı r
3 to 4 ft	
montana SWISS MOUNTAIN PINI	£
18 to 24 in. \$2.00 \$18.00 2 to 2½ ft. \$2.50 \$23.00 2½ to 3 ft. \$3.00 \$27.00	
montana mughus DWARF MOUNTAIN PINI	
One of the best dwarf evergreens for rocky banks, terrace and border plantings. The variety we offer is the true dwarf growing, many stemmed, compact type.	_
12 to 15 in. spread	0
2 to 2½ ft. spread)

PINUS—continued

nigra (austriaca)

AUSTRIAN PINE

A tall, massive tree with spreading branches heavily plumed with long, stiff, dark green needles. A satisfactory tree for seashore planting and for city planting as well, for it shows remarkable resistance to coal gas and smoky atmospheres.

,	,	
Each	10 100	}
3 to 4 ft\$3.00	0 \$27.00	
4 to 5 ft 4.00	0 - 36.00	
5 to 6 ft 5.50	0 - 50.00	
6 to 7 ft		
7 to 8 ft	0	
8 to 9 ft	0	

resinosa RED PINE

An extremely fast growing variety of open habits and erect growth. The needles are long and a lustrous green.

2 to 3 ft\$1.00	\$ 9.00	ř
3 to 4 ft	18.00	\$160.00
4 to 5 ft	27.00	250.00
5 to 6 ft 4.50	40.00	360.00
6 to 7 ft 6.00	55.00	480.00
7 to 8 ft 8.50	80.00	750.00
8 to 9 ft	90.00	
14 to 16 ft		

strobus WHITE PINE

Common pine of New England. Desirable for mass planting and forestry.

2 to 3 ft\$1.00	\$ 9.00	
3 to 4 ft	18.00	\$150.00
4 to 5 ft	27.00	240.00
5 to 6 ft	42.00	400.00
6 to 7 ft 6.00	55.00	500.00
7 to 8 ft 8.00	75.00	700.00
8 to 10 ft	90.00	850.00
10 to 12 ft	140.00	
12 to 14 ft 22 00		

sylvestris

SCOTCH PINE

The rapidity of growth, great hardiness and its adaptability to almost all soils make this variety very popular. The needles are silvery green.

2 to 3 ft\$1.00	\$ 9.00
3 to 4 ft	18.00
4 to 5 ft	27.00
5 to 6 ft 4.00	35.00
6 to 7 ft	65.00
7 to 8 ft 8.00	75.00
8 to 10 ft	90.00

PSEUDOTSUGA douglasi

DOUGLAS FIR

Large, very rapid growing tree forming a dense pyramid. The foliage is a soft bluish green.

2 to 3 ft\$1.80	\$16.50	\$150.00
3 to 4 ft		
4 to 5 ft	27.50	250.00
5 to 6 ft	37.50	350.00
6 to 7 ft 5.50	52.50	500.00
7 to 8 ft		

TAVIIS canadoneis

TAXUS — YEW

No class of evergreen is more effective in a planting than the Yews with their rich and luxuriant foliage. Of extreme hardiness, they adapt themselves to many unfavorable conditions and do exceedingly well in the shade. Being rather slow in growth and withstanding shearing well they are most valuable in base or foundation plantings.

CANADIAN VEW

TAXUS canadensis CANADIAN YEW
Low spreading shrub with pale green foliage. Preferable
for shady plantings. Each 10 100
15 to 18 in. spread\$1.50 \$14.00 \$130.00
18 to 24 in. spread
Especially adapted for a dwarf edging for gardens or border
plantings.
8 to 10 in
10 to 12 in
12 to 15 in
15 to 18 in 3.00 25.00
cuspidata SPREADING JAPANESE YEW
This variety of Yew is probably used more than any other.
It is of spreading habit, growing in its younger stages about
twice as wide as high. It is extremely hardy and may be best
used in the foundation planting where an informal effect is
desired or in shady places, such as under awnings and in corners.
15 to 18 in. spread\$1.50 \$14.00 \$130.00
18 to 24 in. spread
2 to 2½ ft. spread 3.25 32.00 300.00
$2\frac{1}{2}$ to 3 ft. spread
3 to $3\frac{1}{2}$ ft. spread specimens 7.50 72.50
$3\frac{1}{2}$ to 4 ft. spread specimens 9.50 92.50
4 to $4\frac{1}{2}$ ft. spread specimens12.50 120.00
$4\frac{1}{2}$ to 5 ft. spread specimens18.00
cuspidata capitata UPRIGHT JAPANESE YEW
Considered the most beautiful of the Yews for almost every
type of planting, where an erect spreading tree is desired. It
tolerates shade and holds its rich dark green color well throughout
the winter. Can be trimmed into a neat, compact and sym-
metrical plant, which makes it one of the best hedge plants.
18 to 24 in\$2.50 \$22.50 \$200.00
$2 \text{ to } 2\frac{1}{2} \text{ ft.} \dots 3.50 33.00 300.00$
$2\frac{1}{2}$ to 3 ft
$3 \text{ to } 3\frac{1}{2} \text{ ft.} \dots 6.50 62.50$
$3\frac{1}{2}$ to 4 ft
$4 \text{ to } 4\frac{1}{2} \text{ ft.} \dots 9.50 90.00$

specimens, prices on application.

100.00

115.00

140.00

cuspidata nana (brevifolia) DWARF JAPANESE YEW Without doubt this is one of the most useful and desirable of the dwarf evergreens for foundation groupings, whether planted in sun or shade. It is very slow growing and its deep, rich green foliage lies close to its short branchlets. The growth is rather unsymmetrical which makes it very picturesque.

	disjinited to the state of the	
12 to	15 in. spread\$1.90	\$17.50 \$150.00
15 to	18 in. spread 2.50	22.50 200.00
18 to	21 in. spread 3.75	35.00
21 to	24 in. spread 6.00	55.00

TAXUS—continued

cuspidata intermedia columnaris

COLUMNAR YEW

During the past decade many new varieties of Taxus have been produced. From these new sorts, after careful trials, we consider the COLUM-NAR yew, because of its distinct habits of growth a most valuable addition to the hardy yews. grows extremely upright and narrow like the Irish juniper and can be used in many places where a narrow tree is desired and for a formal hedge, where compact line is required it has no equal. For foundation plantings it will be found most valuable.



Columnar Yew

	Each	10	100
15 to 18 in	.\$1.50	\$13.50	\$120.00
18 to 24 in	. 2.00	18.00	150.00
$2 \text{ to } 2\frac{1}{2} \text{ ft.}$		22.50	200.00
$2\frac{1}{2}$ to 3 ft	. 3.50	33.00	300.00
$3 \text{ to } 3\frac{1}{2} \text{ ft.}$		45.00	
$3\frac{1}{2}$ to 4 ft	. 7.50	65.00	
4 to 5 ft	. 8.50		
5 to 6 ft	. 10.00		

media Hatfieldi

HATFIELD'S TAXUS

A compact conical plant of handsome pyramidal form. Absolutely hardy with dark green foliage that does not burn. The Arnold Arboretum considers this variety the best of the Taxus hybrids.

media Hicksii

HICK'S TAXUS

Erect columnar growth similar to the Irish Yew, but quite hardy.

12 to 18 m	\$2.50
2 to 3 ft	5.00
3 to $3\frac{1}{2}$ ft	7.50 70.00
$3\frac{1}{2}$ to $\overline{4}$ ft	9.00 85.00

TAXUS—continued

c. intermedia

别儿一

INTERMEDIATE YEW

A form between the Japanese and Dwarf Japanese. The growth is compact and the foliage is a beautiful dark green. Useful for planting with broad-leaved evergreens in foundation grou

upings.	Each	10	100
12 to 15 in. spread	\$2.00	\$18.00	\$150.00
15 to 18 in. spread	. 2.50	22.50	200.00
18 to 24 in. spread		33.00	300.00
24 to 30 in. spread		42.00	375.00
30 to 36 in. spread	5.50	50.00	

PYRAMIDAL YEW c. intermedia capitata

An outstanding variety with dark green foliage, broadly pyramidal in form. Very compact and moderately rapid in growth. After several years trial we are convinced it is the best of all the pyramid yews.

one best of all the pyramia years.	
Each	10
12 to 18 in\$2.50	\$20.00
18 to 24 in 3.50	30.00
$2 \text{ to } 2\frac{1}{2} \text{ ft.} \dots 5.00$	48.00
3 to 4 ft. specimens 8.00	75.00
4 to 5 ft. specimens12.00	-115.00

THUJA — ARBORVITÆ

AMERICAN ARBORVITÆ THUJA occidentalis

This is the best known of all the arborvitæs and indispensable for hedges and screens.

C-Aper.	10	TOT HOUSES WITH BUT COINS!		
2 t	to	3 ft\$.90	\$ 8.00	
3 t	to	4 ft	14.00	\$120.00
4 t	to	5 ft 1.75	16.00	150.00
", 5 t	to	6 ft 2.75	25.00	230.00
\sim 6 t	to	7 ft 4.00	37.50	350.00
7 t	to	8 ft 6.00	55.00	
8 t	to	9 ft 7.00	60.00	
9 t	to	10° ft 9.00	80.00	
10	tc	o 12 ft	90.00	

occidentalis nigra DARK AMERICAN ARBORVITÆ This evergreen, introduced by us several years ago, has proven superior to the native variety in many ways. It is more hardy; color is darker green, and holds well throughout the winter. The growth is more compact and it requires very little shearing

·····		
18 to 24 in\$1.00	\$ 9.00	\$ 80.00
2 to 3 ft	16.00	150.00
3 to 4 ft	21.00	200.00
4 to 5 ft	27.00	250.00
5 to 6 ft 5.00	45.00	400.00
6 to 7 ft 6.00	55.00	
7 to 8 ft. 7 50		

DOUGLAS ARBORVITÆ occ. douglasi pyramidalis

Dense and pyramidal in form, with short, closely set fernlike branches. Holds its dark green color well throughout the entire year.

5 to 6 ft\$5.50	\$50.00
6 to 7 ft	65.00
7 to 8 ft 8.00	75.00

THUJA—continued

occ. elegantissima GOLDEN TIPPED ARBORVITÆ

The tips of the new growth are golden yellow during summer and autumn.

	Each	10	100
$2\frac{1}{2}$ to 3 ft	\$2.00	\$18.00	\$160.00
$3 \text{ to } 3\frac{1}{2} \text{ ft.}$	2.75	25.00	200.00
$3\frac{1}{2}$ to 4 ft	3.50	30.00	250.00

occ. globosa

GLOBE ARBORVITÆ

Seldom attaining a height of over three to four feet. Round, bushy and compact it makes a good variety for bordering foundation plantings.

15 to 18 in\$.85	\$ 7.50	
18 to 24 in 1.00	9.50	\$ 90.00
$2 \text{ to } 2\frac{1}{2} \text{ ft.} \dots 1.50$	14.00	130.00
$2\frac{1}{2}$ to $\bar{3}$ ft		

occ. lutea

GEORGE PEABODY ARBORVITÆ

A	\mathbf{a}	ıst	nn	et	g	50	10	te	n	t	y	p	e	(10]),	yl	ra	n	n	10	la	u	out	lin	ie.	
4	to	5	ft.										٠										• •	₽.	32.50	\mathbf{c}	\$22.	00
5	to	6	ft.																	•					3.50)	30.	00
6	to	8	ft.																					•	4.00)	35.	00

occ. Little Gem

LITTLE GEM ARBORVITÆ

One of the few arborvitæs which is a true dwarf. The foliage is dark green. An ideal dwarf evergreen for the rock garden.

6 to 9 in	 \$1.00	\$ 9.00
9 to 12 in	 1.50	12.50

occ. pyramidalis

PYRAMID ARBORVITÆ

This is one of the best arborvitæs. It is very densely branched, of a distinct columnar growth and maintains its color, which is a rich, dark green, throughout the winter.

,,	W 111011 10	a rion,	dank groom,	uniougnous	UIIC WIIIUC	L •
2	to 3 ft			\$1.25	\$11.00	\$100.00
3	to 4 ft			1.50	14.00	130.00
4	to 5 ft			2.00	19.00	180.00
5	to 6 ft			3.00	27.50	250.00
6	to 7 ft	• • • • • • •		4.00	37.50	350.00
7	to 8 ft	• • • • • • •		7.00	65.00	600.00
					75.00	700.00
	to 10 ft				85.00	

occ. rosenthali

ROSENTHAL ARBORVITÆ

One of the best of the pyramid type. It makes a compact, broad, symmetrical pyramid and is very useful for formal plantings and specimens. The foliage, which is a lustrous, dark green, retains its color throughout the entire winter.

THE TEN COICE CHILD AND THE CHILD WILLIAM TO	
$2 \text{ to } 2\frac{1}{2} \text{ ft.} \dots \2.00	\$18.00
$2\frac{1}{2}$ to $\bar{3}$ ft	
3 to 4 ft	
4 to 5 ft 4.50	42.00
5 to 6 ft	55.00
6 to 7 ft 7.50	65.00
7 40 0 54	

7 to 8 ft....... 8.50

THUJA—continued

occ. umbraculifera

CONICAL ARBORVITÆ

A dark, broad, slightly pointed tree with dense, green foliage. Its slow habit of growth makes it a desirable variety for bedding and foundation planting.

	Each	10	100
12 to 15 in	.\$1.00	\$8.00	\$ 75 00
15 to 18 in	. 1.25	11.00	100.00
18 to 24 in	. 1.75	15.00	140.00
2 to 2½ ft	. 3.00	27.50	250.00

occ. vervaeneana

VERVAENE ARBORVITÆ

A very hardy variety which is broad, bushy and pyramidal. The foliage varies from a light gray-green to a yellowish green. On account of its extreme hardiness, it should be used more extensively in foundation groupings having a bleak exposure.

2 to 3 ft\$1.	00 \$ 8.50 \$ 75.00
3 to 4 ft	00 18.00 175.00
4 to 5 ft	50 22.50 210.00
5 to 6 ft 4.0	00 37.50 350.00
6 to 7 ft 6.0	00 55.00

occ. wareana

SIBERIAN ARBORVITÆ

Conical in outline, it forms a broad, dense bush. The foliage is much different from other Arborvitæs, being much heavier and deeply crested. It is one of the hardiest and its slow habit of growth makes it useful for foundation planting.

2 to 2½ ft\$1.25	\$10.00
$2\frac{1}{2}$ to $\bar{3}$ ft	21.00
3 to 4 ft 3.00	27.00

occ. woodwardi WOODWARD GLOBE ARBORVITÆ 15 to 18 in.....\$1.00 \$ 9.00 \$ 75.00

TSUGA — HEMLOCK

TSUGA canadensis

CANADIAN HEMLOCK

Most graceful tree with loose open growth and rich green foliage. It may be kept small for years if sheared. One of the few evergreens that will grow satisfactorily in the shade. A good foundation evergreen for this condition. Prefers moist soil.

18 to 24 in\$1.00	\$ 9.00	\$ 80.00
$2 \text{ to } 2\frac{1}{2} \text{ ft.} \dots 1.50$	13.50	120.00
$2\frac{1}{2}$ to 3 ft	17.00	150.00
3 to 4 ft 2.25	21.00	200.00
4 to 5 ft	32.50	300.00
5 to 6 ft 5.00	45.00	420.00
6 to 7 ft	70.00	
7 to 8 ft		
8 to 9 ft		
9 to 10 ft		

caroliniana CAROLINA HEMLOCK

18 to 24	: 1n	\$2.50	\$22.00
2 to $2\frac{1}{2}$	ft	3.50	30.00

TULIP TIME

We want you to come and enjoy our Bulb Garden at Tulip Time. Bring your friends. Bring your neighbors. Thousands of blooms. A sight you wont forget.

EVERGREEN SHRUBS

Broad-Leaved Evergreen Shrubs hold their rich green foliage all the year round. Many varieties make a beautiful showing with their magnificent blooms. Most varieties are shade-loving plants which make them ideal for foundation plantings where there is little sun. Broad-leaved evergreens are most successful when planted in groups. A mulch of Peat Moss or leaves should be maintained the year round to keep the roots, which are close to the surface, moist.

CALLUNA vulgaris		HEATHE	ER
	Each	10 100)
6 to 8 in	\$0.50 \$	4.50	
8 to 10 in	.75	6.00	

DAPHNE cneorum

GARLAND FLOWER

A dwarf, bushy plant of spreading habit that does not grow over 8 to 12 inches high. It produces a great profusion of beautiful rose-pink flowers, delicately perfumed, in May and June. The flowers completely cover the plant not only in the spring, but again in early autumn. It grows well in sun or in partial shade. Makes a splendid edging plant in front of evergreens and is unequalled for the rock garden. It also forms a nice low hedge along garden walks and around flower beds.

5 to 7 in. spread\$.50	\$ 4.50	\$ 37.50
6 to 9 in. spread	5.25	45.00
9 to 12 in. spread	7.50	67.50
12 to 15 in. spread	9.00	80.00
15 to 18 in. spread		125.00

EUONYMUS

One of the most useful groups of broad-leaved evergreens. They are particularly desirable on account of their dense evergreen foliage, their willingness to grow in partial shade and their extreme hardiness. Useful for edging evergreen beds, walks, borders and as trailing plants in rockeries, and as climbing vines on stone-work they are most useful.

vines on stone-work they are most	userui.
radicans	WINTERCREEPER
One of our best low, spreadi	ng evergreen ground-covers.
The leaves are small and a dull gre	een with whitish veins.

		 ~			_	 		 	
2	yrs	 	 	 		 	\$0.35	\$ 3.00	\$ 25.00
							.50		
							.60		40.00
							.75		45.00

r. argenteo-marginatus SILVEREDGE Similar to Radicans in form and habit, except that the

leaves are edged with white about a green center.

2 yrs.....\$0.50 \$ 4.50 \$ 36.00

2 yrs	\$0.50	\$ 4.50	\$ 36.00
3 yrs	60	5.50	50.00

r. carrieri GLOSSY WINTERCREEPER

A stronger and bushier grower than Radicans, and one of the larger leaved varieties. It is upright in habit and may be used as a specimen bush, as an evergreen hedge, or as a climber if given a little support.

2 yrs\$0.50	\$ 4.50	\$ 40.00
3 yrs	6.00	50.00
4 yrs 1.00	8.00	70.00
5 yrs 1.25	1100	100.00

EUONYMUS—continued

r. colorata

A variety with bronze colored leaves in the winter.

10 \$ 5.00 100

2 yrs.... . \$0.60

BABY WINTERCREEPER r. kewensis

The smallest Euonymus. The leaves are about ¼ inch wide and a little longer. As a low evergreen ground-cover it forms a perfect mat of green. A fine variety for the rock garden, low walls, low slopes and edge of pools.

3 yrs.....\$0.35 \$ 3.00 \$ 27.00

r. vegetus BIG LEAF WINTERCREEPER
This variety is sometimes called the Evergreen Bittersweet, because of the orange-red berries which it carries during the winter. It is the largest and strongest grower, after it becomes

established.

2 yrs.....\$0.35 \$ 3.00 \$ 25.00 3 yrs..... 4.50 .50 40.004 yrs..... 5.5045.00.65

HELEBORUS NIGER

CHRISTMAS ROSE

Large, white solitary flower, sometimes flushed with purple. Excellent in shady places. Leaves evergreen. 1 foot. Blooming period February-March. Strong field plants.

2 year old plants.....\$1.00 3 year old plants..... 1.25 11.00

crenata bullata

JAPANESE HOLLY

A hardy variety of Japanese holly recently introduced in this country. Very bushy with box-like foliage of dull green.

8 to 10 in.\$1.00 \$ 9.00 enata LITTLELEAF JAPANESE HOLLY

Very small, tough leaves, borne in profusion. $2 \text{ to } 2\frac{1}{2} \text{ ft.} \dots \4.00

INKBERRY glabra

An upright, bushy shrub with narrow leaves which are a dark and shiny green above and pale beneath. In the fall it is covered with fine black berries. One of the best and hardiest of the broad-leaved evergreens.

15 to 18 in....\$2.50 \$22.50 18 to 24 in. 3.00 2 to 2½ ft. 3.50 27.00 32.50

KALMIA LATIFOLIA

MOUNTAIN LAUREL

A bushy shrub that blooms profusely in May and early June, producing large and showy clusters of rose-colored flowers at the ends of the shoots. One of its best uses in foundation plantings is to bank it in front of Rhododendrons or use it in

combination with Azaleas.

Bushy Nursery Grown Plants

15 to 18 in....\$1.25 \$10.00 \$90.00 18 to 24 in..... 1.50 14.00 125.00 $2 \text{ to } 2\frac{1}{2} \text{ ft.} \dots 2.00$ 17.50 160.00 27.00 250.00

Prices on application.

> Adams Evergreen Shrubs are guaranteed. Common Names will be found on page 4.

LEUCOTHOE catesbaei DROOPING LEUCOTHOE

Rather open growing plant with fine white flowers borne on long pendulous racemes. The heavy leaves are a glossy green in summer, and a purplish-red tint in late fall.

	Each	10	100
12 to 18 in	. \$1.50	\$13.00	\$110.00
18 to 24 in	. 2.00	17.00	150.00
2 to 2½ ft	. 2.50	22.00	200.00

MENZIESIA polifolia. Tiny, heatherlike shrub with drooping, bell-shaped flowers. Very desirable for rock gardens.

Pot Grown Plants.....\$0.75 \$6.50 \$55.00

MUHLENBECKIA nana

This is a little known ground-cover plant of outstanding merit. A slow-growing, minutely shrubby mat, 2 to 3 inches high, of thread-fine, black stems, clothed with tiny, round, blackish green foliage.

Pot grown plants......\$0.50 \$ 4.50 \$ 40.00

PACHISTIMA canbyi CANBY PACHISTIMA 4 to 6 in., field grown \$0.60 \$ 4.50 \$ 35.00 6 to 8 in., field grown .75 6.00 50.00

PACHYSANDRA terminalis JAPANESE SPURGE

One of the best evergreen ground-covers. It does equally well in sun or shade. In both winter and summer it retains its glossy, deep green foliage. A good border for evergreen beds and for planting in places where grass will not grow. Plants should be set 6 inches apart each way.

2 yrs., po	t-grown	\$0.25	\$ 2.10	\$ 15.00
	ot-grown			20.00

PIERIS floribunda MOUNTAIN ANDROMEDA

A low growing, compact evergreen shrub with small dark green leaves. The buds are formed in the fall and open early in the spring. White flowers, resembling the Lily of the Valley, on the ends of the branches.

12 to 15 in. spread\$1.75	\$15.00	\$135.00
15 to 18 in. spread	20.00	180.00
18 to 24 in. spread 3.00	28.00	270.00
2 to 2½ ft. spread	42.00	

Japonica. A more robust plant, with larger and more erect clusters of flowers.

12 to 15 in\$1.50	\$13.50
15 to 18 in 1.75	16.00
18 to 24 in	21.00

RHODODENDRON carolinianum CAROLINA RHODO.

The leaves are small and narrow, being dark green above and covered with brownish dots beneath. Clusters of clear rosepink flowers appear in May, before the new shoots start their growth. Its bushy growth makes it a good variety for planting in front of taller Rhododendrons.

12 to 15 in\$0.90	\$ 8.50	\$ 75.00
15 to 18 in 1.50		
18 to 24 in 2.00	17.50	145.00
$2 \text{ to } 2\frac{1}{2} \text{ ft.} \dots 2.50$		200.00
$2\frac{1}{2}$ to $\bar{3}$ ft	33.00	300.00

RHODODENDRON—continued

c. album	WI	HITE	CAR	OLI	NA	RHOL	OD	ENDRON
		_	_					

Flowers are white but otherwise similar to Carolina.

	Each	10	100
12 to 18 in	\$2.50	\$22.50	\$200.00

18 to 24 in..... 3.25 30.00

RHODODENDRON catawbiense CATAWBA RHODO.

One of the most beautiful and hardiest of the Rhododendrons. It is a prolific bloomer, the flowers are borne in very large, round trusses and are of various shades of pink. The foliage is the most handsome of any of the Rhododendrons. A fine variety for groups and mass plantings.

 $3 \text{ to } 3\frac{1}{2} \text{ ft.} \dots 7.00$

EXTRA BUSHY SPECIMENS

Each 10 2 to 2½ ft.....\$4.75 \$45.00

RHODODENDRON catawbiense compacta

Very compact in growth, desirable for borders.

 $2 \text{ to } 2\frac{1}{2} \text{ ft.} \dots 4.50 \quad 40.00$

RHODODENDRON maximum ROSEBAY RHODO.

The foliage is very thick, smooth and large. Growing a little taller than most varieties it is used extensively as a background plant. The flowers, which vary in color from pure white to delicate shades of pink, appear in late June and July. This variety, like all other Rhododendrons, should be planted close together so that their foliage can shade the soil, as their roots are close to the surface.

HYBRID RHODODENDRONS—Named Varieties

We will be pleased to quote on many varieties of Hybrid Rhododendrons, although we do not consider them very hardy in this locality.

HYBRID RHODODENDRONS—Seedlings

VINCA MINOR MYRTLE or COMMON PERIWINKLE

A handsome evergreen trailing-plant with showy bright blue flowers borne freely in early spring. A good shade-growing ground-cover plant.

\$0.25 **\$**2.00 **\$**15.00

DECIDUOUS TREES

The increasing demand for deciduous trees during the last few years has been very pronounced. The public has awakened to the realization that trees enhance the value of property, and for shade and ornamental effects they are indispensable.

ACER SILVER MAPLE dasycarpum A rapid-growing Maple thriving in any soil. The foliage is light green and silvery beneath. Each 10 100 8 to 10 ft.....\$1.00 \$ 9.00 \$ 75.00 10 to 12 ft...... 1.50 14.00 120.00 12 to 14 ft..... 20.00 150.00 25.00 14 to 16 ft..... 3.00 WEIR'S CUT-LEAF MAPLE dasycarpum weiri \$ 9.00 \$ 75.00 6 to 8 ft.....\$1.00 120.00 8 to 10 ft..... 1.50 14.00 10 to 12 ft..... 20.00150.00 25.00 200.00 42.00 400.00 16 to 18 ft..... palmatum atropurpureum BLOODLEAF JAP. MAPLE Leaves blood-red in spring and early summer, assuming striking tints of red in the autumn. A most effective variety to contrast with evergreens. 15 to 18 in....\$2.00 \$17.50 18 to 24 in..... 2.50 22.50 2 to $2\frac{1}{2}$ ft. specimens...... 4.00 NORWAY MAPLE platanoides A handsome, round-headed tree with broad, smooth, deep green foliage which lasts late into the fall, when it changes to golden yellow. 6 to 8 ft.....\$1.25 \$11.00 \$100.00 14.00 120.00 18.00 160.00 10 to 12 ft..... 27.00250.0012 to 14 ft..... 3.00 36.00 14 to 16 ft...... p. schwedleri SCHWEDLER MAPLE The leaves are bright red when they first appear, changing later in the season to a purplish green. \$150.00 6 to 8 ft.....\$1.75 \$16.00 22.50200.0032.5010 to 12 ft..... 3.50 300.0042.50

rubrum RED MAPLE

Common swamp maple so much admired in the spring for the fragrant scarlet flowers, and followed in the autumn with gorgeous tinted foliage.

10 to 12	ft	 			٠						. 6	\$4.00
12 to 14												5.50

ACER—continued

saccharum	ROCK	OR S	SUCAR	MAPLE
The large leaves assume a				
fall. It is higher headed than t				
trunk. One of the best maples				
		Each	10	100
8 to 10 ft		\$1.50	\$13.50	\$125.00
10 to 12 ft		2.50	22.50	
12 to 14 ft		3.50	33.00	300.00
14 to 16 ft	• • • • • • •	4.50	42.00	400.00
10 to 18 to	• • • • • • •	0.00	50.00	
AESCULUS carnea.	RED	HOR	SE CHI	ESTNUT
Light red or pink flowers.				
6 to 8 ft		\$5.00	\$47.50	
hinno conta unum	WILLIE	HOD	CE CIII	TOTALLIT
hippocastanum				
Excellent shade tree, which very large showy white flowers				
4 to 6 ft		-		rcu.
6 to 8 ft				
ARALIA spinosa			KGULE	S CLUB
6 to 8 ft				
BETULA alba	EUROPI	EAN '	WHITE	BIRCH
A tall, graceful tree with spr	aylike bra	nches	and silv	ery bark.
8 to 10 ft		\$1.50	\$14.00	
10 to 12 ft		2.00	18.00	
alba fastigiata	p	YRA	MIDAL	BIRCH
alba fastigiata Erect and columnar in sh				
alba fastigiata Erect and columnar in sh Poplar in habit.				
Erect and columnar in sh	nape, rese	mbling		BIRCH ombardy
Erect and columnar in sh Poplar in habit.	nape, rese	$rac{mblin}{2.50}$		
Erect and columnar in she Poplar in habit. 4 to 5 ft	nape, rese	mbling \$2.50 3.00	g the L	ombardy
Erect and columnar in she Poplar in habit. 4 to 5 ft	nape, resen	mbling \$2.50 3.00 F WE	g the LEEPING	ombardy BIRCH
Erect and columnar in she Poplar in habit. 4 to 5 ft	nape, resent the same state of	mbling \$2.50 3.00 F WE eeping	g the LEPING g trees.	ombardy BIRCH It is tall
Erect and columnar in she Poplar in habit. 4 to 5 ft	nape, resentations and resentations. CUT-LEAD all the wooping bra	mbling 3.50 3.00 F WE eeping	g the LEPING g trees. The	ombardy BIRCH It is tall foliage is
Erect and columnar in she Poplar in habit. 4 to 5 ft	cut-LEAD all the working brackets	mbling 3.50 3.00 F WE ceeping ches	EPING g trees. The	ombardy BIRCH It is tall foliage is
Erect and columnar in she Poplar in habit. 4 to 5 ft	tape, reserved\$ CUT-LEA all the way oping brack livery whit	mbling 32.50 3.00 F WE eeping nches e. An	EPING g trees. The attracti	ombardy BIRCH It is tall foliage is
Erect and columnar in she Poplar in habit. 4 to 5 ft	cut-LEA all the work oping bra lvery whit	mbling 32.50 3.00 F WE eeping nches e. An 22.00 2.50	EPING g trees. The attracti	ombardy BIRCH It is tall foliage is
Erect and columnar in she Poplar in habit. 4 to 5 ft	cut-LEA all the work oping bra lvery whit	mbling 32.50 3.00 F WE eeping nches e. An 22.00 2.50	EPING g trees. The attracti	ombardy BIRCH It is tall foliage is
Erect and columnar in she Poplar in habit. 4 to 5 ft	cut-LEA all the work oping bra lvery whit	3.00 3.00 F WE eeping nches e. An 2.00 2.50 3.00	EPING g trees. The attracti \$15.00 22.50 27.50	BIRCH It is tall foliage is ive speci- \$120.00
Erect and columnar in she Poplar in habit. 4 to 5 ft	CANOE with a lo	S2.50 3.00 F WE eeping nches e. An 2.50 3.00 OR ose, g	EPING g trees. The attracti \$15.00 22.50 27.50 PAPER raceful l	BIRCH It is tall foliage is ive speci- \$120.00 BIRCH nead and
Erect and columnar in she Poplar in habit. 4 to 5 ft	CANOE with a locark in its	Example 19 Second 19 Secon	EPING g trees. The attracti \$15.00 22.50 27.50 PAPER raceful l	BIRCH It is tall foliage is ive speci- \$120.00 BIRCH nead and
Erect and columnar in she Poplar in habit. 4 to 5 ft	CANOE with a loomes white	mbling 3.50 3.00 F WE eeping anches e. An 3.00 OR ose, grearly e.	EPING g trees. The attracti \$15.00 22.50 27.50 PAPER raceful h	BIRCH It is tall foliage is ive speci- \$120.00 BIRCH nead and
Erect and columnar in she Poplar in habit. 4 to 5 ft	CANOE with a loomes white	3.00 F WE eeping nches e. An 2.50 3.00 OR ose, gearly ee.	EPING g trees. The attracti \$15.00 22.50 27.50 PAPER raceful ligrowth i	BIRCH It is tall foliage is ive speci- \$120.00 BIRCH nead and
Erect and columnar in she Poplar in habit. 4 to 5 ft	CANOE with a loomes white	3.00 3.00 F WE eeping nches e. An 32.00 2.50 3.00 OR ose, greatly e. 31.20 1.50	EPING g trees. The attractive street. \$15.00 22.50 27.50 PAPER raceful ligrowth in street.	BIRCH It is tall foliage is ive speci- \$120.00 BIRCH nead and
Erect and columnar in she Poplar in habit. 4 to 5 ft	CANOE with a loored in its comes white	3.00 3.00 F WE eeping ches e. An 32.00 2.50 3.00 OR ose, grearly e. 31.20 1.50 1.75	EPING g trees. The attracti \$15.00 22.50 27.50 PAPER raceful h growth \$10.00 12.00 15.00	BIRCH It is tall foliage is ive speci- \$120.00 BIRCH head and is a dark
Erect and columnar in she Poplar in habit. 4 to 5 ft	CANOE with a loork in its comes white	mbling 2.50 3.00 F WE eeping nches e. An 2.50 3.00 OR 5 early e. 61.20 1.50 1.75	EPING g trees. The attractive street. \$15.00 22.50 27.50 PAPER raceful ligrowth in street.	BIRCH It is tall foliage is ive speci- \$120.00 BIRCH head and is a dark
Erect and columnar in she Poplar in habit. 4 to 5 ft	CANOE with a loork in its comes white	mbling 2.50 3.00 F WE eeping nches e. An 2.50 3.00 OR 5 early e. 61.20 1.50 1.75	EPING g trees. The attractive street. \$15.00 22.50 27.50 PAPER raceful ligrowth in street.	BIRCH It is tall foliage is ive speci- \$120.00 BIRCH head and is a dark
Erect and columnar in sheepolar in habit. 4 to 5 ft. 5 to 6 ft. alba laciniata One of the most popular of and slender, with graceful dro delicately cut and the bark is silmen tree. 5 to 6 ft. 6 to 8 ft. 8 to 10 ft. papyrifera A very desirable lawn tree large handsome leaves. The babrown, but as it develops it because to 6 ft. 6 to 8 ft. 8 to 10 ft. CATALPA bignonioides nate The dense, round, umbrella stem.	CANOE with a loark in its comes white	mbling 3.50 3.00 F WE eeping nches e. An 3.00 OR 5.50 3.00 OR 5.50 1.50 1.75 IBRE is car	EPING g trees. The attracti \$15.00 22.50 27.50 PAPER raceful ligrowth in \$10.00 12.00 15.00 LLA CA	BIRCH It is tall foliage is ive speci- \$120.00 BIRCH head and is a dark
Erect and columnar in she Poplar in habit. 4 to 5 ft. 5 to 6 ft. alba laciniata One of the most popular of and slender, with graceful dro delicately cut and the bark is silmen tree. 5 to 6 ft. 6 to 8 ft. 8 to 10 ft. papyrifera A very desirable lawn tree large handsome leaves. The babrown, but as it develops it because to 6 ft. 6 to 8 ft. 8 to 10 ft. CATALPA bignonioides nature the dense, round, umbrellastem. 1 year heads.	CANOE with a loor white the with a loor white the white	mbling 2.50 3.00 F WE eeping nches e. An 2.00 2.50 3.00 OR 1.50 1.50 1.75 IBRE 1.50 1.50 1.75	sthe Land EPING trees. The attraction \$15.00 22.50 27.50 PAPER raceful ligrowth in \$10.00 12.00 15.00 LLA CARried on \$13.50	BIRCH It is tall foliage is ive speci- \$120.00 BIRCH head and is a dark
Erect and columnar in sheepolar in habit. 4 to 5 ft. 5 to 6 ft. alba laciniata One of the most popular of and slender, with graceful dro delicately cut and the bark is silmen tree. 5 to 6 ft. 6 to 8 ft. 8 to 10 ft. papyrifera A very desirable lawn tree large handsome leaves. The babrown, but as it develops it because to 6 ft. 6 to 8 ft. 8 to 10 ft. CATALPA bignonioides nate The dense, round, umbrella stem.	CANOE with a loor white	3.00 3.00 F WE eeping chese. An 3.00 OR 3.00 OR 3.00 OR 3.00 I 50 1.50 1.75 IBRE 3.50 2.00	EPING g trees. The attracti \$15.00 22.50 27.50 PAPER raceful ligrowth in \$10.00 12.00 15.00 LLA CA	BIRCH It is tall foliage is ive speci- \$120.00 BIRCH head and is a dark

CATALPA—continued

CATALFA—continued
A rapid growing tree, with large heart-shaped leaves, producing fragrant blossoms of purple and white in pyramidal
clusters a foot long. Each 10 100 8 to 10 ft. \$1.00 \$8.00 10 to 12 ft. 1.25 10.00 12 to 14 ft. 2.00 18.00 14 to 16 ft. 3.00
A medium growing tree, branching close to the ground. The leaves are heart-shaped, green on the upper side and silvery beneath. The foliage is dense and in the fall it turns a brilliant yellow. 4 to 5 ft. \$1.75 5 to 6 ft. 2.50 6 to 8 ft. 3.00
CERCIS canadensis RED BUD OR JUDAS TREE
Very conspicuous in early spring for its profusion of pinkish-red flowers before the leaves appear. 4 to 5 ft\$1.25
5 to 6 ft
CHIONANTHUS virginica WHITE FRINGE Low growing tree with lacy, snow-white flowers which droop in panicles 4 to 6 inches long, and appear in May. 3 to 4 ft. \$1.00 \$ 9.00 4 to 5 ft. 1.50 12.00 5 to 6 ft. 2.25 20.00
CLADRASTIS lutea (virgila) Large graceful tree, bearing white pea-like blossoms in drooping panicles similar to the wistaria in May. 4 to 5 ft. \$1.25 \$11.00 5 to 6 ft. 1.75 15.00
CORNUS florida WHITE FLOWERING DOGWOOD
In early spring, before the leaves appear, this beautiful tree produces large, showy white flowers. In the fall, the grayish green foliage turns red or scarlet. The brilliant red berries which appear in September are attractive to the birds.
3 to 4 ft. : \$1.00 \$ 9.00 \$ 85.00 4 to 5 ft 1.50 13.50 5 to 6 ft. 2.50 22.50 6 to 8 ft. 3.50 8 to 10 ft. 5.00 10 to 12 ft. 10.00
f. rubra PINK FLOWERING DOGWOOD
One of the finest flowering trees, producing early in the spring deep rose-colored flowers.
2 to 3 ft. \$1.25 \$11.00 \$100.00 3 to 4 ft. 1.85 18.00 175.00 4 to 5 ft. 2.60 25.00 225.00 5 to 6 ft. 3.75 36.00 350.00 4 to 5 ft. specimens 3.50 32.50 300.00 5 to 6 ft. specimens 4.00 37.50 360.00
6 to 7 ft. specimens

CRATAEGUS cordata Tall growing Hawthorn with l followed by brilliant red fruit.			
3 to 4 ft	1.25 2.00	10 \$ 7.50 11.00 17.50 20.00	100
oxyacantha albo-plena Fragrant white flowers in May fall.	WHITE, and bright		
oxy. rosea Pink flowers in May.	PINK	HAWT	THORN
oxy. splendens PAUL'S Very double, deep crimson flow We offer the above varieties as	vers with a		
3 to 4 ft	1.75		\$100.00 130.00 150.00
FAGUS americana The American Beech which purch desired. 5 to 6 ft. 6 to 7 ft. 7 to 8 ft.	oroduces the\$3.50 5.00 7.50		BEECH nuts so
8 to 10 ft	10.00		
sylvatica A compact tree which holds it Makes a fine variety for a tall hed	EURC ts foliage un		BEECH winter.
•	EURC ts foliage un ge \$1.25 2.50 3.50		
A compact tree which holds it Makes a fine variety for a tall hed 2 to 3 ft	EURC ts foliage unge. \$1.25 \$1.50 4.50 FERN arrow toother	til early \$11.00 22.50 33.00 42.50 VLEAF	winter. BEECH
A compact tree which holds it Makes a fine variety for a tall hed 2 to 3 ft	EURO ts foliage un ge\$1.25 2.50 3.50 4.50 FERN arrow toothe\$2.50	til early \$11.00 22.50 33.00 42.50 VLEAF	winter. BEECH
A compact tree which holds it Makes a fine variety for a tall hed 2 to 3 ft	EURO ts foliage un ge\$1.253.504.50 FERN arrow toothe\$2.503.50 PURPLE y summer, clamer. It is opecimen\$2.50\$3.50	\$11.00 22.50 33.00 42.50 VLEAF ed and of	BEECH deep cut BEECH to dark
A compact tree which holds it Makes a fine variety for a tall hed 2 to 3 ft. 3 to 4 ft. 4 to 5 ft. 5 to 6 ft. s. heterophylla A variety remarkable for its n foliage. Very bushy in its growth. 2 to 3 ft. 3 to 4 ft. s. purpurea Deep wine red foliage in early green with a tinge of red in late sun habit and makes a beautiful lawn states and makes a beautiful lawn states at 18 to 24 in. 2 to 3 ft. 3 to 4 ft.	EURO ts foliage un ge\$1.25 2.50 3.50 4.50 FERN arrow toothe\$2.50 3.50 \$2.50 3.50 3.50 \$2.50 \$2.50 3.50 \$2.50	\$11.00 22.50 33.00 42.50 VLEAF ed and of the street of the	BEECH deep cut BEECH to dark ranching

GINKGO biloba	MAIDENHAIR TREE
A very picturesque, pyramidal tree trunk and fan-shaped leaves, which re	semble the Maidenhair
Fern. 6 to 8 ft	
10 to 12 ft	
GLEDITSIA triacanthos The common honey locust with	
feathery foliage. Valuable for sandy s 6 to 8 ft	soil. \$1.25 \$10.00
HALESIA tetraptera	SILVER BELL
Sometimes called snowdrop tree. bearing small white bells in great profusi 3 to 4 ft	Medium-sized tree on in the spring. \$1.00 \$ 9.00 1.25 12.00
	VARNISH TREE
Early in July it produces immense p flowers, followed in the autumn with long 4 to 5 ft	g pods or seed vessels. \$2.00 \$18.00
LARIX europaea A deciduous cone-bearing tree of py 6 to 8 ft	\$2.00
leptolepis .	JAPANESE LARCH
A handsome, slender, pyramidal branches.	tree with horizontal
8 to 10 ft	
LIRIODENDRON tulipifera	TULIP TREE
6 to 8 ft	2.00 17.50
MAGNOLIA soulangeana	SAUCER MAGNOLIA
A picturesque tree of moderate size in early spring when it is covered with la	which is much admired
2 to 3 ft	
3 to 4 ft	3.50 32.00
5 to 6 ft	
M. Stellata	STAR MAGNOLIA
Double white fragrant flowers, very	
$\begin{array}{c} 18 \text{ to } 24 \text{ in.} \dots \dots$	4.00 37.50
$2\frac{1}{2}$ to $\overline{3}$ ft	
Adams Deciduous Trees are	ouaranteed

Adams Deciduous Trees are guaranteed Common Names will be found on page 4.

MALUS

FLOWERING CRAB

Flowering Crabs have a rugged, picturesque habit of growth and lend themselves readily to mass planting, groups or for single specimens. In addition to the flowers, which are of various shades of pink, many varieties produce ornamental fruit which lasts well into the winter and which attract the birds.

floribunda

JAPANESE FLOWERING CRAB

Deep pink flowers appear with the leaves in great profusion.

floribunda atrosanguinea

CARMINE CRAB

Flowers almost crimson. A taller grower than most crabs.

ioensis plena

BECHTEL CRAB

One of the most beautiful Flowering Crabs, producing double, fragrant flowers of delicate pink resembling small roses.

niedzwetzkyana

RED VEIN CRAB

A most conspicuous variety producing leaves and bark of a reddish or purple color and flowers of a beautiful pink followed by fruit of the darkest purplish red.

parkmani

PARKMAN CRAB

Bright, rose-red double flowers are borne on long slender stems.

sargenti

SARGENT CRAB

A spreading variety producing abundance of white flowers with yellow anthers.

scheideckeri

SCHEIDECKER CRAB

An early flowering tree of pyramidal habit. The flowers which are produced in great profusion are small and bright rose.

Prices all varieties crabs.

Each	10	100
2 to 3 ft\$0.75	\$ 7.00	
3 to 4 ft	9.50	
4 to 5 ft	11.00	
5 to 6 ft 2.00	15.00	
6 to 7 ft		

MORUS alba pendula

WEEPING MULBERRY

Forms a perfect umbrella-shaped head with long slender branches drooping to the ground. The light green foliage completely hides the stem. One of the best small lawn trees.

a. tatarica

This variety forms a large, spreading tree, with showy flowers. The fruit is attractive to the birds.

4	to	6 ft		• •		٠		۰						٠	\$1.00
6	to	8 ft				٠	٠	٠				٠			1.75

OXYDENDRON arboreum

SOURWOOD

Slow growing graceful little tree producing spiky panicles of greenish-white flowers late in summer, followed by orange and scarlet foliage of great brilliancy in the autumn.

	 0		
2 to 3 ft	 	\$2.00	\$18.00
3 to 4 ft		2.50	

POPULUS eugenei (monolifera) CAROLINA POPLAR Rapid-growing variety, giving shade quickly.
Each 10 100
6 to 8 ft
8 to 10 ft
nigra italica LOMBARDY POPLAR
It is very satisfactory for screen planting and also for
formal effects on account of its.columnar form.
6 to 8 ft\$0.60 \$ 5.00 \$40.00
8 to 10 ft
12 to 14 ft
PRUNUS pissardi PURPLE LEAF PLUM
A small tree with deep purple foliage that will stand the
hot summer weather without burning or fading.
4 to 5 ft\$0.75 \$ 6.00 5 to 6 ft
newport NEWPORT PLUM
The foliage is dark red. It provides a pleasing contrast when planted with other trees or shrubs.
4 to 5 ft\$0.90 \$ 7.50
5 to 6 ft
PRUNUS JAPANESE FLOWERING CHERRIES
The Japanese Cherry trees can be adapted to many uses in the garden. Their habits of growth vary from pyramid to vase- shaped, while some of them are of the weeping type. Most varieties are tinted pink. They cover a long season of bloom with the single varieties flowering first. In summer their glossy green leaves make them attractive as a lawn tree.
kansan Double deep pink.
kofugen Crimson buds opening to double pink.
shirofugen Large, double pinkish-white flowers.
yeodensis yoshino Single pink, fading to white. A fast-growing tree of spreading
habit. Prices of above cherries.
3 to 4 ft\$1.50 \$12.00
4 to 5 ft
5 to 6 ft
double pink weeping cherry
The weeping, slender branches are covered in early spring
with a multitude of double, light pink flowers. 1 year heads\$2.00 \$18.00 2 year heads
single pink weeping cherry
Like the above but producing single blossoms in abundance.
1 year heads

One of the fastest growing Oaks. drained soils or wet location. 8 to 10 ft	Will g	grow well	TE OAK in well- 100
3 00 10 10			
coccinea A handsome tree with spreading open head. The foliage turns to brilliant to 6 to 8 ft	g branc nt scarle \$2.50	t in the fa \$22.50	rounded all.
macrocarpa	MC	SSY CU	JP OAK
Rapid grower with corky bark. 6 to 8 ft	\$3.00		
		n i	INI OAV
palustris This beautiful variety, with its finely divided dark green leaves is par and avenue planting. The foliage turn rapid grower and prefers moist soil.	ticularly	ng branc adapted	to lawn
6 to 8 ft. 8 to 10 ft. 10 to 12 ft. 12 to 14 ft. 14 to 16 ft.	4.00 5.00 7.50	\$27.50 36.00 48.00	\$250.00
14 to 16 16	10.00		
rubra	#0 00		D OAK
6 to 8 ft	4.00	\$28.00 36.00 47.50	\$250.00
			O OTTOM
ROBINIA globosa Has attractive lacy foliage and f		LOBE L	
shaped top. Desirable for lawns and sm	all park	s.	or globe
6 to 8 ft., 1 yr. heads			\$170.00
Graceful tree with whip-like by ground. BABYLOR whip-like by	N WEE	PING W weeping	to the
6 to 8 ft			\$100.00
blanda WISCONSII 6 to 8 ft. 8 to 10 ft.	\$1.00	PING W \$ 8.50 12.50	### 15.00
elegantissima THURLOW's Beautiful variety of upright grown branches. A fast grower, very desire	th and s	lender pe	endulous
or for lawn specimens. 6 to 8 ft. 8 to 10 ft. 10 to 12 ft.	1.60	\$11.00 15.00 18.00	\$100.00
pentandra This variety with its thick, glossy most desirable, especially for new proceeded quickly. A hardy variety for substitution of the fit. 5 to 6 ft. 6 to 8 ft.	green lea lantings eashore \$0.75	aves is on where s planting. \$ 6.00	e of the shade is \$ 50.00
0 10 8 10	1.25	11.00	100.00

SALIX—continued

vitellina Showy, yellow-bark tree, which is handsome at all seasons, but particularly conspicuous in winter and early spring before the leaves appear. Each 10 100
5 to 6 ft. \$0.75 \$ 6.00 6 to 8 ft. 1.00 7.50 8 to 10 ft. 1.25 11.00
SORBUS americana AMERICAN MOUNTAIN ASH Brilliant clusters of bright red berries in the fall. 4 to 5 ft. \$1.00 \$ 8.00 5 to 6 ft. 1.50
aucuparia EUROPEAN MOUNTAIN ASH
A very attractive small lawn tree, with graceful, compound leaves which turn orange-red in the fall. Clusters of scarlet berries are borne in great abundance from July until winter. 6 to 8 ft
aucuparia pendulaWEEPING MOUNTAIN ASHAn umbrella-shaped variety with graceful drooping branches.2 years
quercifolia OAK LEAF MOUNTAIN ASH The leaves of this variety resemble those of the oak. 6 to 8 ft\$2.00
8 to 10 ft
8 to 10 ft
SYRINGA japonica A tree-like form with glossy, leathery leaves. The yellowish-white flowers come after all other Lilacs are through blooming. 3 to 4 ft. \$1.00 \$ 9.00 4 to 5 ft. 1.50 \$12.50 5 to 6 ft. BALD CYPRESS Like the Larch this tree resembles an evergreen when in leaf, but sheds the foliage in the fall. Attains great height and dignity with age.
SYRINGA japonica A tree-like form with glossy, leathery leaves. The yellowish-white flowers come after all other Lilacs are through blooming. 3 to 4 ft
SYRINGA japonica A tree-like form with glossy, leathery leaves. The yellowish-white flowers come after all other Lilacs are through blooming. 3 to 4 ft. \$1.00 \$ 9.00 4 to 5 ft. \$1.50 \$ 12.50 5 to 6 ft. \$2.00 TAXODIUM distichum BALD CYPRESS Like the Larch this tree resembles an evergreen when in leaf, but sheds the foliage in the fall. Attains great height and dignity with age. 4 to 5 ft. \$1.25 \$10.00 TILIA americana AMERICAN LINDEN
SYRINGA japonica A tree-like form with glossy, leathery leaves. The yellowish-white flowers come after all other Lilacs are through blooming. 3 to 4 ft. \$1.00 \$ 9.00 4 to 5 ft. \$1.50 \$ 12.50 5 to 6 ft. \$2.00 TAXODIUM distichum BALD CYPRESS Like the Larch this tree resembles an evergreen when in leaf, but sheds the foliage in the fall. Attains great height and dignity with age. 4 to 5 ft. \$1.25 \$10.00
SYRINGA japonica A tree-like form with glossy, leathery leaves. The yellowish-white flowers come after all other Lilacs are through blooming. 3 to 4 ft. \$1.00 \$ 9.00 4 to 5 ft. \$1.50 12.50 5 to 6 ft. \$2.00 TAXODIUM distichum BALD CYPRESS Like the Larch this tree resembles an evergreen when in leaf, but sheds the foliage in the fall. Attains great height and dignity with age. 4 to 5 ft. \$1.25 \$10.00 TILIA americana RAMERICAN LINDEN Rapid growing, spreading tree with large heart shaped leaves. Flowers white in June. 6 to 8 ft. \$2.00
SYRINGA japonica A tree-like form with glossy, leathery leaves. The yellowish-white flowers come after all other Lilacs are through blooming. 3 to 4 ft
SYRINGA japonica A tree-like form with glossy, leathery leaves. The yellowish-white flowers come after all other Lilacs are through blooming. 3 to 4 ft
SYRINGA japonica A tree-like form with glossy, leathery leaves. The yellowish-white flowers come after all other Lilacs are through blooming. 3 to 4 ft. \$1.00 \$ 9.00 4 to 5 ft. \$1.50 12.50 5 to 6 ft. \$2.00 TAXODIUM distichum BALD CYPRESS Like the Larch this tree resembles an evergreen when in leaf, but sheds the foliage in the fall. Attains great height and dignity with age. 4 to 5 ft. \$1.25 \$10.00 TILIA americana Rapid growing, spreading tree with large heart shaped leaves. Flowers white in June. 6 to 8 ft. \$2.00 8 to 10 ft. \$2.50 Cordata LITTLE LEAF EUROPEAN LINDEN 6 to 8 ft. \$2.50 \$22.50 \$200.00 8 to 10 ft. \$2.50 \$20.00

TILIA—continued

vulgaris A beautiful, symmetrical tree of ra		PEAN I	
light in color and the leaves are dark screen, as it can be closely trimmed.	green.	Often u	sed as a
	Each	10	100
6 to 8 ft	. 3.50	\$22.00 30.00 42.50	\$200.00 275.00
ULMUS americana	\mathbf{A}	MERICA	N ELM
One of the best of our native trees a majestic tree when given room to dev		specimen	it forms
8 to 10 ft		\$11.00	\$100.00
10 to 12 ft		$15.00 \\ 18.00$	135.00 165.00
12 to 14 ft		$\frac{18.00}{27.00}$	250.00
16 to 18 ft		40.00	200.00
$2\frac{1}{2}$ to 3 in. cal	. 6.00	55.00	
3 to 4 in. cal	. 7.50	70.00	
americana molini		MOLIN	E ELM
An attractive new variety of e	erect p	yramidal	growth,
becoming more spreading as it develops green foliage.	s. Large	e, handso	me, deep
8 to 10 ft		\$13.00	\$120.00
10 to 12 ft		18.00	160.00
12 to 14 ft		$27.00 \\ 40.00$	250.00
14 to 16 ft		55.00	
10 00 10 10	. 0.00	00.00	
americana vase-shaped			SE ELM
This is a typical spreading variety value clean stem, quick growth and uniform	shape.	ge foliage	, straight
This is a typical spreading variety value clean stem, quick growth and uniform 8 to 10 ft	shape. 3 .\$1.50	ge foliage,	\$125.00
This is a typical spreading variety value of the stem, quick growth and uniform a stem to 10 ft	shape. .\$1.50 . 2.00	ge foliage \$14.00 18.00	\$125.00 160.00
This is a typical spreading variety value clean stem, quick growth and uniform 8 to 10 ft	shape. . \$1.50 . 2.00 . 3.00	ge foliage,	\$125.00
This is a typical spreading variety value of the stem, quick growth and uniform a stem to 10 ft	shape. .\$1.50 . 2.00 . 3.00 . 4.50	\$14.00 18.00 27.00 40.00	\$125.00 160.00 250.00
This is a typical spreading variety value of the stem, quick growth and uniform a stem to 10 ft. 10 to 12 ft. 12 to 14 ft. 14 to 16 ft. wheatley hybrid	shape. .\$1.50 . 2.00 . 3.00 . 4.50	\$14.00 18.00 27.00 40.00	\$125.00 160.00 250.00
This is a typical spreading variety velean stem, quick growth and uniform 8 to 10 ft	shape\$1.50 . 2.00 . 3.00 . 4.50 W m Holla th med	\$14.00 18.00 27.00 40.00 HEATLE	\$125.00 160.00 250.00 2Y ELM ttractive
This is a typical spreading variety velean stem, quick growth and uniform 8 to 10 ft	shape\$1.50 . 2.00 . 3.00 . 4.50 W m Holla th med	\$14.00 18.00 27.00 40.00 HEATLE	\$125.00 160.00 250.00 2Y ELM ttractive
This is a typical spreading variety value of the stem, quick growth and uniform a stem of the stem, quick growth and uniform a step of the stem of the	shape\$1.50 . 2.00 . 3.00 . 4.50 W m Holla th med\$1.50 2.50	\$14.00 18.00 27.00 40.00 HEATLE and. An a lium size	\$125.00 160.00 250.00 2Y ELM ttractive d glossy
This is a typical spreading variety value of the stem, quick growth and uniform 8 to 10 ft. 10 to 12 ft. 12 to 14 ft. 14 to 16 ft. wheatley hybrid Our variety originally imported from rapid-growing, round headed tree will leaves. 6 to 8 ft. 8 to 10 ft.	wm Hollath med . \$1.50 . 2.00 . 3.00 . 4.50 Wm Hollath med . \$1.50 . 2.50	\$14.00 18.00 27.00 40.00 HEATLE and. An a lium size	\$125.00 160.00 250.00 CY ELM ttractive d glossy
This is a typical spreading variety value of the stem, quick growth and uniform a stem of the stem of	shape\$1.50 . 2.00 . 3.00 . 4.50 W m Holla th med . \$1.50 . 2.50 E OR S suitable han tha ly in N	\$14.00 18.00 27.00 40.00 HEATLE and. An alium size SIBERIA e for dry at of the Aliew Engli	\$125.00 160.00 250.00 2Y ELM ttractive d glossy
This is a typical spreading variety velean stem, quick growth and uniform 8 to 10 ft. 10 to 12 ft. 12 to 14 ft. 14 to 16 ft. wheatley hybrid Our variety originally imported from rapid-growing, round headed tree will leaves. 6 to 8 ft. 8 to 10 ft. pumila CHINES A remarkably rapid growing tree, locations. The foliage is much smaller than and quite dense. It is perfectly hard will grow into a mature tree in very show the stem of the stem o	shape. \$1.50 . \$1.50 . 3.00 . 4.50 Was Holla th med 1. \$1.50 . 2.50 E OR Salatable han the lay in Nort time	\$14.00 \$18.00 \$27.00 \$40.00 HEATLE and. An alium size SIBERIA e for dry at of the Alew English.	\$125.00 160.00 250.00 2Y ELM ttractive d glossy AN ELM or moist American and, and
This is a typical spreading variety velean stem, quick growth and uniform 8 to 10 ft. 10 to 12 ft. 12 to 14 ft. 14 to 16 ft. wheatley hybrid Our variety originally imported from rapid-growing, round headed tree will leaves. 6 to 8 ft. 8 to 10 ft. pumila CHINESI A remarkably rapid growing tree, locations. The foliage is much smaller to and quite dense. It is perfectly hard will grow into a mature tree in very show 6 to 8 ft.	shape\$1.50 . 2.00 . 3.00 . 4.50 W m Holla th med . \$1.50 . 2.50 E OR S suitable han tha ly in N ort time . \$1.00	\$14.00 18.00 27.00 40.00 HEATLE and. An alium size SIBERIA e for dry at of the Aliew Engli	\$125.00 160.00 250.00 2Y ELM ttractive d glossy
This is a typical spreading variety velean stem, quick growth and uniform 8 to 10 ft. 10 to 12 ft. 12 to 14 ft. 14 to 16 ft. wheatley hybrid Our variety originally imported from rapid-growing, round headed tree will leaves. 6 to 8 ft. 8 to 10 ft. pumila CHINESI A remarkably rapid growing tree, locations. The foliage is much smaller than and quite dense. It is perfectly hard will grow into a mature tree in very show 6 to 8 ft. 8 to 10 ft. 10 to 12 ft.	shape\$1.50 . 2.00 . 3.00 . 4.50 W m Holla th med . \$1.50 . 2.50 E OR 3 suitable han tha ly in N ort time . \$1.00 . 1.25 . 1.75	\$14.00 18.00 27.00 40.00 HEATLE and. An a lium size of the A lium	\$125.00 160.00 250.00 2Y ELM ttractive d glossy N ELM or moist American and, and \$75.00 100.00 130.00
This is a typical spreading variety variety variety variety of the story of the sto	shape\$1.50 . 2.00 . 3.00 . 4.50 Washington Holla th med . \$1.50 . 2.50 E OR S suitable han the ly in N ort time . \$1.00 . 1.25 . 1.75 . 2.25	\$14.00 18.00 27.00 40.00 HEATLE and. An a lium size of the A lium size size size size size size size size	\$125.00 160.00 250.00 2Y ELM ttractive d glossy AN ELM or moist American and, and \$75.00 130.00 175.00
This is a typical spreading variety variety variety variety of the story of the sto	shape\$1.50 . 2.00 . 3.00 . 4.50 Wm Holla th med . \$1.50 . 2.50 E OR S suitable han the ly in N ort time . \$1.00 . 1.25 . 1.75 . 2.25 . 3.00	\$14.00 18.00 27.00 40.00 HEATLE and. An alium size SIBERIA e for dry at of the Alium size \$ 9.00 11.00 15.00 20.00 27.00	\$125.00 160.00 250.00 2Y ELM ttractive d glossy N ELM or moist American and, and \$75.00 100.00 130.00
This is a typical spreading variety variety variety variety of the story of the sto	shape\$1.50 . 2.00 . 3.00 . 4.50 Wm Holla th med . \$1.50 . 2.50 E OR S suitable han the ly in N ort time . \$1.00 . 1.25 . 1.75 . 2.25 . 3.00 . 3.50	\$14.00 18.00 27.00 40.00 HEATLE and. An a lium size of the A lium size size size size size size size size	\$125.00 160.00 250.00 2Y ELM ttractive d glossy AN ELM or moist American and, and \$75.00 130.00 175.00

DECIDUOUS SHRUBS

Deciduous shrubs occupy a most important place in the beautification of the home grounds. They present a wide field of variety in color, season of bloom, and habit of growth. Brilliant colored foliage, bright berries and colored bark, make many varieties interesting during the fall and winter.

ACANTHOPANAX pentaphylla	FIVE 1	LEAF A	RALIA
A tall growing shrub with stout, green, glossy foliage.	prickl	y stems	, bright
	Each	10	100
2 to 3 ft		\$3.75	\$35.00
3 to 4 ft			40.00
4 to 5 ft	.60	5.00	
ARONIA arbutifolia	RED (CHOKE	BERRY
Densely branched shrub bearing clus May followed by masses of red berries.			
2 to 3 ft		\$ 4.50 6.50	\$40.00
melanocarpa BL	ACK (CHOKE	BERRY
Similar to the above but fruit is glos			
2 to 3 ft	-		
3 to 4 ft			
AZALEA arborescens	SV	VEET A	ZALEA
The flowers, which are white, tinge			
June and July. Very fragrant.		P,,	
12 to 18 in	\$2.00	\$18.50	
$1\frac{1}{2}$ to 2 ft			
calendulacea (lutea)	FL	AME A	ZALEA
The gayest and most brilliant of the			
of orange-yellow or flame-red, which app			
15 to 18 in	\$2.00	\$17.50	\$150.00
$\frac{1\frac{1}{2} \text{ to } 2 \text{ ft.}}{2 \text{ to } 2^{\frac{1}{2}} \text{ ft.}}$	2.50	22.50	200.00
2 to 21/6 ft	3.00	27.50	250.00
			<1 H 1 H 1 H 1
$2\frac{1}{2}$ to 3 ft	3.50	32.50	300.00
$2\frac{1}{2}$ to 3 ft			ZALEA
canescens A vigorous growing variety with pale	PIEDM	IONT A	ZALEA
canescens A vigorous growing variety with pale Very fragrant.	PIEDM pink or	ONT A whitish	ZALEA flowers.
canescens A vigorous growing variety with pale Very fragrant. 15 to 18 in	PIEDM pink or \$1.50	IONT A whitish \$14.00	ZALEA flowers. \$135.00
canescens A vigorous growing variety with pale Very fragrant. 15 to 18 in. 18 to 24 in.	PIEDM pink or \$1.50 2.00	**TONT A whitish \$14.00 18.00	ZALEA flowers. \$135.00 165.00
canescens A vigorous growing variety with pale Very fragrant. 15 to 18 in	PIEDM pink or \$1.50 2.00 2.50	IONT A whitish \$14.00	ZALEA flowers. \$135.00 165.00
canescens A vigorous growing variety with pale Very fragrant. 15 to 18 in. 18 to 24 in. 2 to 3 ft. 3 to 4 ft.	PIEDM pink or \$1.50 2.00 2.50 3.50	\$14.00 18.00 24.00 30.00	\$135.00 165.00 225.00
canescens A vigorous growing variety with pale Very fragrant. 15 to 18 in. 18 to 24 in. 2 to 3 ft. 3 to 4 ft.	PIEDM pink or \$1.50 2.00 2.50 3.50	**STATES TOOLS AND STATES AND STA	**TALEA flowers. \$135.00
canescens A vigorous growing variety with pale Very fragrant. 15 to 18 in. 18 to 24 in. 2 to 3 ft. 3 to 4 ft. pontica Flowers are freely produced in orange.	PIEDM pink or \$1.50 2.00 2.50 3.50 GH ge and p	**STATES TOOLS TOO	**TALEA flowers. \$135.00
canescens A vigorous growing variety with pale Very fragrant. 15 to 18 in. 18 to 24 in. 2 to 3 ft. 3 to 4 ft. pontica Flowers are freely produced in orang 2 to 3 ft.	PIEDM pink or \$1.50 2.00 2.50 3.50 GF ge and p	\$14.00 \$14.00 \$18.00 \$24.00 \$30.00 HENT A	**TALEA flowers. \$135.00
canescens A vigorous growing variety with pale Very fragrant. 15 to 18 in. 18 to 24 in. 2 to 3 ft. 3 to 4 ft. pontica Flowers are freely produced in orange.	\$1.50 2.00 2.50 3.50 GH ge and p 3.50 4.50	\$14.00 \$14.00 \$18.00 \$24.00 \$30.00 HENT A oink shad \$32.50 \$42.50	**TALEA flowers. \$135.00
canescens A vigorous growing variety with pale Very fragrant. 15 to 18 in. 18 to 24 in. 2 to 3 ft. 3 to 4 ft. pontica Flowers are freely produced in orang 2 to 3 ft. 3 to 4 ft. kaempferi	PIEDM pink or \$1.50 2.00 2.50 3.50 GH ge and p 3.50 4.50	\$14.00 \$14.00 \$18.00 \$24.00 \$30.00 HENT A sink shad \$2.50 \$42.50	### AZALEA flowers. ### \$135.00
canescens A vigorous growing variety with pale Very fragrant. 15 to 18 in. 18 to 24 in. 2 to 3 ft. 3 to 4 ft. pontica Flowers are freely produced in orang 2 to 3 ft. 3 to 4 ft. kaempferi A handsome tall-growing variety we from orange-red to salmon-pink.	PIEDM pink or \$1.50	\$14.00 \$14.00 \$14.00 24.00 30.00 HENT A sink shad 32.50 42.50 ORCH A	### AZALEA flowers. ### \$135.00
canescens A vigorous growing variety with pale Very fragrant. 15 to 18 in. 18 to 24 in. 2 to 3 ft. 3 to 4 ft. pontica Flowers are freely produced in orang 2 to 3 ft. 3 to 4 ft. kaempferi A handsome tall-growing variety was a series of the series of th	PIEDM pink or \$1.50 2.00 2.50 3.50 GH ge and p 3.50 4.50 TO with flow \$2.50	\$14.00 \$14.00 \$14.00 24.00 30.00 HENT A sink shad 32.50 42.50 ORCH A	### AZALEA flowers. ### \$135.00

AZALEA—continued			
mollis CHINESE AZALEA			
Flowers in shades of red, yellow and orange are produced in large clusters. A very hardy variety. We offer this variety in			
mixed colors only. Each 10 100			
15 to 18 in			
mol. Louisa Hunnewell			
Improved mollis hybrid. Flowers beautiful salmon red.			
15 to 18 in\$3.00 \$25.00 \$220.00 18 to 24 in			
mucronulata MONGOLIAN AZALEA			
Quick growing shrub from Asia producing a mass of violetrose flowers of exquisite texture.			
15 to 18 in\$2.50 \$22.00			
18 to 24 in 3.00 27.00			
nudiflora PINXTER AZALEA			
Rosy-pink or whitish blooms, of sweet fragrance are pro-			
duced in great profusion. Attractive fall foliage. 12 to 18 in\$1.50 \$14.00			
1½ to 2 ft			
poukhanensis A low-growing variety, producing pale, lilac-purple flowers			
in great profusion. 2 to $2\frac{1}{2}$ ft. spread\$5.00 $2\frac{1}{2}$ to 3 ft. spread			
schlippenbachi ROYAL AZALEA			
A Korean variety producing large, pale rose pink flowers,			
spotted brown. 2 ft\$5.00			
vaseyi PINKSHELL AZALEA			
Clear pink flowers, appearing before the leaves.			
15 to 18 in			
viscosa SWAMP AZALEA			
The last of the Azaleas to bloom, producing in late June			
or July, fragrant pink and white flowers. $1\frac{1}{2}$ to 2 ft\$1.25 \$11.50			
2 to 3 ft 2.00 18.50			
3 to 4 ft 3.00 27.50			
BENZOIN aestivale SPICE BUSH			
Bright yellow, fragrant flowers appear in early spring			
before the leaves. In the fall it is covered with scarlet berries and the leaves turn yellow.			
2 to 3 ft\$0.50			
3 to 4 ft			

BERBERIS Thunbergi Pluriflora Erecta

TRUEHEDGE COLUMNBERRY

U. S. Plant Patent No. 110 Propagation Rights Reserved

ERECT COMPACT HEDGES with LITTLE TRIMMING

Truehedge Columnberry is so perfectly upright and so beautifully pyramidal in shape that upon planting "Immediate Effect" hedges are attained—whereas from three to four years are required to build a satisfactory hedge from common Japanese Barberry.



Under natural growth this new plant is decidedly more dense and heavier with foliage than the common Japanese Barberry. The leaves also appear larger and thicker and of a much deeper, glossier and healthier shade of green. Foliage is distributed evenly and densely right to the ground. Truehedge Columnberry takes on richer and deeper fall colorings than the common variety.

Fruiting

Berries are very similar in color and size and hang on about the same length of time as on Thunbergi. If anything, this new Berberis appears heavier in fruit.

	Each	10	100
9 to 12 in	. \$0.30	\$2.50	\$18.50
12 to 15 in	40	3.20	25.00
15 to 18 in	50	4.00	32.50
18 to 24 in	60	5.00	40.00

BERBERIS thunbergi	JAPANESE BARBERRY
One of the best slow-growing borders. The foliage is a rich green beautiful scarlet in the autumn. If the plants throughout the winter.	een in summer and turns a
3	Each 10 100
12 to 15 in. 15 to 18 in. 18 to 24 in. 24 to 30 in.	$\begin{array}{cccccccccccccccccccccccccccccccccccc$
thunbergi atropurpurea R	ED-LEAVED BARBERRY
Of the same habit as the preceis a red throughout the summer.	
$12 \text{ to } 15 \text{ in.}$ $15 \text{ to } 18 \text{ in.}$ $18 \text{ to } 24 \text{ in.}$ $2 \text{ to } 2\frac{1}{2} \text{ ft.}$	$\begin{array}{cccccccccccccccccccccccccccccccccccc$
thunbergi nana	BOX BARBERRY
A very dwarf, compact, bushy a Boxwood. A good variety for edging	grower, somewhat resembling
9 to 12 in	\$0.35 \$ 3.00 \$ 27.00
BUDDLEIA alternifolia CHIN	
Very distinct and showy cluster 2 years	rs of lilac-purple flowers.
davidi magnifica OX Fragrant rose-purple flowers, drooping panicles. Blooms about 2 year	with orange eye, in dense, the middle of August.
Ile de France Splendid new form of the useful Its long, heavy sprays are densel purple flowers, each illuminated by the finest of all Buddleias becaus brilliant color. Plants are easy to hardy as the usual type. Field grown plants	ul Summer Lilac or Buddleia. y covered with small violet a brilliant golden eye. Easily e of its massive spikes and grow, free-flowering, and as
d. veitchiana (improved) Bears long sprays of compact summer and persisting until frost. 2 years	
CALYCANTHUS floridus This old-fashioned shrub producthocolate color, which have a spicy	SWEET SHRUB ces in June double flowers of a
2 to 3 ft	\$0.50 \$ 4.00 \$ 30.00
A very hardy tall shrub with g small yellow pea-shaped flowers in	June.
2 to 3 ft	
Adams Dociduous Shrul	he are dyamenteed

Adams Deciduous Shrubs are guaranteed. Common Names will be found on page 4.

CLETHRA alnifolia Fragrant white flowers are borne in properties. It thrives in shady, damp place	
	ach 10 100 .40 \$ 3.50 \$ 30.00
An erect growing shrub with clean blood-red branches. An attractive shrub in 2 to 3 ft	foliage and bright, winter35 \$ 3.25 \$ 30.00
3 to 4 ft	
Bright yellow flowers in early spring scarlet fruit. 3 to 4 ft\$1	, followed by bright
Has clusters of white flowers in spring with white berries on red stems.	
2 to 3 ft\$0 3 to 4 ftstolonifera flaviramea GOLDEN	.60 5.00
Bright yellow bark. Very attractive. 2 to 3 ft	
COTONEASTER divaricata SPREADINA A spreading variety with arching braare produced in June and bright-red fruit 2 to 3 ft	nches. Pink flowers in September.
A low shrub with horizontal branch green leaves. The flowers are pinkish-whoright red. A desirable variety for planting Field-grown stock does not transplant safe excellent plants from pots. 5 in. pots, 6 to 9 in	nite and the fruit is g in the rock garden. ely, so we offer only .60 \$ 5.00 \$ 45.00 .75 7.00 60.00
CYDONIA japonica FLO One of our best early shrubs. Brigh	WERING QUINCE
borne in great profusion in early spring. 18 to 24 in. 2 to 3 ft. 3 to 4 ft.	.40 \$ 3.50 \$ 30.00 .50 4.50 40.00
DAPHNEmezereumFEIA small hardy shrub blooming long beformThe stems are closely set with rosy purple, 12 to 15 in.\$0 15 to 18 in.1 18 to 24 in.1 2 to $2\frac{1}{2}$ ft.1	fragrant flowers. .50 \$ 4.50 \$ 40.00 .75 7.00 60.00 .00 9.00 85.00

DEUTZIA gracilis SLENDER DEUTZIA
A dwarf growing variety, forming a round, compact mass of
white in June. Each 10 100
12 to 18 in\$0.40 \$ 3.50
18 to 24 in
lemoinei LEMOINE DEUTZIA
A rather slow-growing variety, with narrow bright green
foliage, producing large clusters of graceful white flowers. $2 \text{ to } 2\frac{1}{2} \text{ ft.} \dots \$0.40 \$ 3.50 \$ 30.00$
$2\frac{1}{2}$ to 3 ft
scabra PRIDE OF ROCHESTER
A vigorous grower and early bloomer. The flowers are
double white and tinged with pink.
2 to 3 ft\$0.40 \$ 3.50 \$ 30.00 3 to 4 ft
DESMODIUM formosum SWEET PEA SHRUB Rosy purple or reddish flowers are borne on graceful pendu-
lous branches in late summer. Very free flowering, a tall grower.
2 years\$0.60
ENKIANTHUS campanulatus RED VEIN ENKIANTHUS
A beautiful ornamental shrub, with drooping racemes of
short, yellowish or pale orange flowers which hang in clusters, during the month of May. The foliage is brilliant red in autumn.
It grows best on sour soil.
18 to 24 in\$2.00 \$18.00
2 to 3 ft
EUONYMUS alatus WINGED EUONYMUS
A most desirable shrub of compact habit with yellowish
flowers that are followed by scarlet berries. It has a peculiar corky bark and the leaves which are small and oval turn a
beautiful crimson in autumn.
2 to 3 ft
4 to 5 ft
yedoensis YEDDO EUONYMUS
Remarkable for its brilliant red foliage and abundance of
scarlet berries in the fall. 2 to 3 ft\$0.75 \$ 6.50
3 to 4 ft
4 to 5 ft
EXOCHORDA grandiflora PEARL BUSH
One of the finest May flowering shrubs. The pure white flowers are produced in loose clusters.
2 to 3 ft\$0.60 \$ 5.00
3 to 4 ft
1 00 0 10
Adams Daciduous Shrubs are sugranteed

Adams Deciduous Shrubs are guaranteed.
See our guarantee on page 2.



Euonymus Alatus Compacta

a. compacta	DWARF WINGED EUONYMU	
A very choice dwarf, of	compact shrub which is unquestionab	ly
one of the best deciduous	shrubs for growing in the shade. For	or
a low, wide hedge this var	riety has no equal.	

Each	n 10	100
12 to 18 in\$0.40	\$ 3.50	\$ 30.00
18 to 24 in		
$2 \text{ to } 2\frac{1}{2} \text{ ft.} \dots$	6.50	60.00

FORSYTHIA intermedia BORDER, GOLDEN BELL A tall, slender shrub with golden yellow flowers which appear before the leaves. One of our earliest flowering shrubs.

¹ 2 to 3 ft	\$0.30 \$	2.50 §	\$ 22.00
3 to 4 ft			
4 to 5 ft	50	4.00	36.00
5 to 6 ft	60	5.00	45.00

intermedia spectabilis SHOWY BORDER FORSYTHIA

Flowers more profusely than the original type, and richer in color. Regarded by many as the finest of the forsythias.

2 to 3 ft	\$0.50	\$ 4.00	\$ 36.00
3 to 4 ft	60	5.00	45.00
4 to 5 ft		6.50	60.00

suspensa WEEPING FORSYTHIA

A valuable shrub for planting on banks. In April, when this variety is in bloom, the branches droop like arches of gold.

ico, io in Sicolin, one Sicultures			
2 to 3 ft	 .\$0.45	\$ 4.00	\$ 36.00
3 to 4 ft			40.00

suspensa fortunei FORTUNE'S FORSYTHIA

The bark is bright yellow and the growth is very vigorous and erect. Masses of golden-yellow flowers in April.

4	CI CCU.	TYLABBOB C	n gorden-	y clion ilon c	TO III ZEPA	AA+	
	2 to 3	ft			\$0.30 \$	2.50 \$	22.00
	3 to 4	ft			.40	3.50	30.00
	4 to 5	ft			.50	4.00	36.00
	5 to 6	ft			.60	5.00	45.00

HAMAMELIS virginiana	WITCH HAZEL
A native shrub with queer yellow flower November after the leaves have fallen.	rs which appear in
Each	
2 to 3 ft\$0.50 3 to 4 ft	
HIBISCUS syriacus (Rose of Sharon)	ALTHEA
Sturdy tree-like shrubs which bloom in lat We offer the following colors: Double Pink, 2 to 3 ft\$0.50 3 to 4 ft	Red and White. \$ 4.50 6 6.50
HYDRANGEA arborescens	SNOW HILL
Blooms much earlier than Pee Gee. The	
pure white and average 4 to 5 inches in diame 18 to 24 in\$0.35	
2 to 3 ft	$\begin{array}{cccccccccccccccccccccccccccccccccccc$
paniculata grandiflora PEE GE	
The old-fashioned common variety with white flowers in late summer which turn a bright	ght pink in the fall.
2 to 3 ft\$0.35 3 to 4 ft50	
Tree Form	4.00 40.00
4 to 5 ft	
	г. JOHNSWORT
Medium sized shrub bearing a profusion flowers in mid-summer.	n of bright yellow
$ \begin{array}{cccccccccccccccccccccccccccccccccccc$	
	WINTERBERRY
A very ornamental shrub with light upright branches. Its bright scarlet berries a and remain on the branches until mid-winter	re very decorative
$1\frac{1}{2}$ to 2 ft\$0.50	\$ 4.50 \$ 40.00
2 to 3 ft	$\begin{array}{cccc} 5.00 & 45.00 \\ 7.00 & 65.00 \end{array}$
	INGLE KERRIA
Pale green leaves. Flower bright, single Bark green.	e yellow in May.
18 to 24 in\$0.50	\$ 4.50
* 1	OUBLE KERRIA
A green-branched shrub with fine cut I globe-shaped flowers which are in bloom from J	leaves and yellow June until October
18 to 24 in\$0.50	\$ 4.50
2 to 3 ft	
J 00 I 10	0.00
1	

Consult our Landscape Department for suggestions and estimates. We shall be glad to help you.

KOLKWITZIA amabilis **BEAUTY BUSH** One of the finest of the newer shrubs, producing long sprays of graceful foliage. The flowers are a delicate pink, similar in shape to those of the Weigelia, but much smaller. Although a rapid grower, it does not flower profusely until it becomes thoroughly established. Each 10 100\$ 40.00 18 to 24 in....\$0.50 \$ 4.50 2 to 3 ft...... .60 5.00 45.00 3 to 4 ft......... .75 6.50 55.00 8.50 .90 LIGUSTRUM amurense AMUR PRIVET A very hardy variety with glossy green foliage. hedge plant. $1\frac{1}{2}$ to 2 ft.....\$0.15 \$ 1.25 8.00 2 to 3 ft..... 1.65 12.00 3 to 4 ft...... .30 2.0015.00ibolium IBOLIUM PRIVET The most satisfactory of all the Privets for hedges. It has the large glossy foliage of the California variety and the spreading habit and hardiness of the Ibota. We believe that this variety will soon supplant the California which is not always dependable. $1\frac{1}{2}$ to 2 ft.....\$0.15 \$ 0.80 2 to 3 ft..... .20 10.003 to 4 ft..... .251.50 12.00 .35 4 to 5 ft..... 2.0015.00 **IBOTA PRIVET** ibota The branches are Useful for mass plantings or hedges. somewhat spreading. It produces fragrant white flowers in June. $1\frac{1}{2}$ to 2 ft.....\$0.15 \$ 1.20 \$ 10.00 12.00 2 to 3 ft..... .20 1.75 3 to 4 ft..... .30 2.50 15.00 20.00 4 to 5 ft...... .40 3.00 ibota regelianum REGAL PRIVET A low shrub with branches that are almost horizontal. It has dense foliage and its graceful habit of growth makes it a fine variety for foundation and border planting as well as for hedges. 12 to 18 in....\$0.35 \$ 3.00 3.50 30.00 $1\frac{1}{2}$ to 2 ft..... .40 35.00 $2 \text{ to } 2\frac{1}{2} \text{ ft.}$.45 4.00 $2\frac{1}{2}$ to $\bar{3}$ ft..... .504.7545.00 ovalifolium CALIFORNIA PRIVET 4.00 6.00 1.50 .25 3 to 4 ft....... .8.00WINTER HONEYSUCKLE LONICERA fragrantissima Thick growing shrub which retains its rich green foliage until mid-winter. \$ 4.50 2 to 3 ft.....\$0.50

5.00

LONICERA—continued		
korolkowi floribunda BROAD BLUELEAF	HONEYS	HCKLE
Flowers light pink; fruit bright red.		
Each 3 to 4 ft\$0.75		100
morrowi MORROW	HONEYS	UCKLE
A very decorative variety with wide sp The flowers are white and fruits, which last late fall, are red.	from Aug	ust until
2 to 3 ft\$0.40 3 to 4 ft	\$ 3.75 4.50	
ruprechtiana MANCHURIAN I		
A tall growing shrub of graceful habit, foliage that is grayish beneath. Yellowish-whi and red berries in autumn.	with dar te flowers	rk green s in June
2 to 3 ft\$0.40 3 to 4 ft50	\$ 3.75 4.50	\$ 35.00 40.00
syringantha wolfi LILAC l		
Branches spreading; dwarf in habit. Flower blooming nearly all summer. 18 to 24 in\$0.75	-	osy lilac,
tatarica TATARIAN I		HCKIE
In June this shrub is covered with beau which are followed by an abundance of light re-	tiful pinked berries.	flowers
2 to 3 ft\$0.40 3 to 4 ft		
t. alba WHITE TATARIAN I	HONEYS	UCKLE
A white-flowered form of Tatarian. 2 to 3 ft	\$ 3.75 4.50	\$ 35.00 40.00
t. grandiflora rosea	. 1	
Flowers delicate pink, slightly larger than 2 to 3 ft. \$0.40 3 to 4 ft	\$ 3.75 4.50	\$ 35.00 40.00
MYRICA caroliniensis	BAY	BERRY
	waxy ber	il. The ries.
	0.00	DANCE
PHILADELPHUS coronarius A tall growing shrub which will grow well In June it is a solid mass of pure white, del	l in partia	al shade.
flowers. 3 to 4 ft	\$ 3.75 4.50	\$ 35.00 40.00
cor. foliis aureis GOLDEN-L		
A dwarf variety with bright yellow foliag color throughout the summer.	e which l	nolds its
$\begin{array}{cccccccccccccccccccccccccccccccccccc$	\$ 4.00 5.00	\$ 35.00 45.00

PHILADELPHUS—continued

grandiflorus	BIG SCENTLESS	SYRINGA
A vigorous growing shrub in June.		
3 to 4 ft		
lemoine	LEMOINE	SYRINGA
A choice variety with fragratin clusters in June. 2 to 3 ft	\$0.50 \$ 4.	•
virginalis		
A handsome erect shrub with flowers in June. The tips of the tinuously throughout the summe the large flowered varieties.	ne new shoots bear	flowers con-
2 to 3 ft	60 5.	50 \$40.00 00 00
PHYSOCARPUS	N	NINEBARK
A strong growing shrub wi along the stems. A good variety 3 to 4 ft	for shady places	
PRUNUS glandulosa rosea	DOUBLE PINK	ALMOND
One of the most charming every double, rose colored flow spring.	arly-flowering shrub	s, producing
2 to 3 ft	6.	00 \$ 40.00 00 50.00
g. sinensis	DOUBLE WHITE	ALMOND
A white form of the precedi 2 to 3 ft	\$0.60 \$ 5.	00
tomentosa	NANKING	CHERRY
Covered in spring with tiny which later turn white and are the birds soon remove. 3 to 4 ft	e followed with red	nt regularity fruit which
triloba		NG PLUM
Small shrubby tree which quilled bright pink flowers before 3 to 4 ft	is covered with some the leaves appeared \$\\$0.75 \\$ 6.6	mall double r. 50
RHODOTYPOS kerrioides		JETBEAD
A shrub of medium height, are followed by shiny black fr winter.	with single, white flouit which lasts thro	owers which oughout the
2 to 3 ft		50 \$40.00 00 45.00

RHUS canadensis	FRAGRANT SUMAC
A spreading shrub with clusters of which appear before the leaves. The turns dark crimson in autumn.	
	Each 10 100
2 to 3 ft	
copallina	SHINING SUMAC
Beautiful shining foliage which becofall. A good variety for planting on ban	mes very brilliant in the ks or in dry places.
2 to 3 ft	\$0.50 4.50
cotinus	SMOKE TREE
Small tree-like shrub bearing rather by peculiar greenish-purple film of smoke	e covering the seed.
2 to 3 ft	
4 to 5 ft	
	FERN-LEAF SUMAC
The leaves are as beautifully cut as The foliage assumes most brilliant colori	
2 to 3 ft	\$0.50 \$ 4.00
3 to 4 ft	
ROBINIA hispida Showy shrub covered with drooping	ROSE ACACIA
colored blossoms in May and June.	
2 to 3 ft	.75 6.50
ROSA hugonis GOLDI	EN ROSE OF CHINA
Delicate single yellow flowers in le May, along with the lilacs. It develops 2 to 3 ft	ong, arching sprays in into a bush 6 feet high. \$0.60 \$ 5.00 \$ 45.00
rugosa	RUGOSA ROSE
An upright shrub densely covered single flowers are purplish-red and very	fragrant. The foliage,
which is immune to insects, is heavy and $1\frac{1}{2}$ to 2 ft	
2 to 3 ft	
	ITE RUGOSA ROSE
$\frac{1}{2}$ to 2 ft	
	ERING RASPBERRY
A shade-growing variety with very large-purple blossoms. 2 to 3 ft	
SAMBUCUS nigra aurea	GOLDEN ELDER
A conspicuous golden-leaf shrub.	
2 to 3 ft	

SPIRAEA arguta GARLAND SPIREA
A low growing variety of graceful habit with feathery
foliage. White flowers are abundantly produced early in May.
Each 10 100
2 to 3 ft
bumalda BUMALDA SPIREA
Of the same general character and habit of Anthony Waterer,
except that the flowers are a lighter pink. 18 to 24 in\$0.40 \$ 3.60
$2 \text{ to } 2\frac{1}{2} \text{ ft.} \dots \dots$
b. anthony waterer ANTHONY WATERER SPIREA
A dwarf plant seldom exceeding 2 feet in height. The
flowers are of a bright crimson and are produced in broad, flat
heads. 18 to 24 in\$0.40 \$ 3.60
$2 \text{ to } 2\frac{1}{2} \text{ ft.}$
b. froebeli FROEBEL SPIREA
Similar to the well-known Anthony Waterer, but grows
taller and is less compact. The flowers, which are bright crimson, last the entire summer.
18 to 24 in\$0.40 \$ 3.60 \$ 30.00
2 to 3 ft
prunifolia BRIDAL WREATH
A well-known and long popular shrub producing in May,
masses of small, double white flowers along the stems. 2 to 3 ft\$0.50 \$ 4.50
3 to 4 ft
thunbergi THUNBERG SPIREA
Medium growing shrub with feathery foliage. One of the
earliest to bloom. 18 to 24 in\$0.40 \$ 3.50 \$ 30.00
18 to 24 in
trichocarpa KOREAN SPIREA
One of the newer Spireas, similar in habit to Van Houtte
but flowering a few weeks later. A very desirable variety.
2 to 3 ft
4 to 5 ft
vanhouttei VAN HOUTTE SPIREA
The finest of all Spireas for either massing or specimens.
Its branches are slender and droop gracefully under a load of
white flowers, in clusters, the last of May. 2 to 3 ft\$0.35 \$ 3.00 \$ 25.00
3 to 4 ft
4 to 5 ft
STEPHANANDRA flexuosa CUT-LEAF STEPHANANDRA
A graceful shrub with a fountain-like habit of growth. The
leaves are finely and delicately cut. 2 to 3 ft\$0.50 \$ 4.50

Adams Deciduous Shrubs are guaranteed.

Common Names will be found on page 4.

SYMPHORICARPOS chenaulti

	10	100
A newer and improved Coralberry.		
2 to 3 ft\$0.50	\$ 4.50	
3 to 4 ft	5.00	

racemosus . SNOWBERRY

A bushy shrub with ornamental leaves and graceful, drooping branches, which in the autumn are covered with white, waxy berries about the size of marbles. Grows well in partial shade.

TOS ASSOCIO SIL	de of man brob.	arons non m	Jul dui biluut.
2 to 3 ft		\$0.40	3.50 \$ 30.00
3 to 4 ft		50	4.50 40.00

vulgaris CORALBERRY

A valuable variety for planting on banks as it has a heavy root system. The flowers are greenish-white and are followed by clusters of dark, purplish-red berries. Grows well in the shade.

TOLD OF GENTLEY	Par privar	100	00111001	012011011	O11 111	orro primaro.	
2 to 3 ft				\$0.35	\$ 3.	.00 \$ 25.0	0
3 to 4 ft				40	3.	.50 30.00	0

SYRINGA LILAC

NAMED LILACS

These beautiful Lilacs are adapted to large or small lawns.

These beautiful Lilacs are adapted to large or small lawns. They require very little care and attention and can be depended upon each year for a profusion of colorful, fragrant panicles of bloom. The varieties we offer are hybrid sorts, possessing all the charm of the old-fashioned Lilacs and present a range of colors from white to richest purple in single and double forms.

SINGLE-FLOWERED VARIETIES

Amelia Dupret,	Light Blue
Charles X,	Reddish-Purple
Congo,	Dark Crimson
De Marabel,	Single Violet
Dr. von Regel,	Lilac, Pinkish buds
Justi,	Bluish
Marie Legraye,	White
Mont Blanc,	White
Professor Sargent,	Deep Lilac
Rubra de Marly,	Purple
Reaumur,	Dark Red
Souv. de Ludwig Spaeth,	Dark Red

DOUBLE FLOWERED VARIETIES

Alphonse Lavallee,	Light Blue
Belle de Nancy,	Satin-Pink
Dr. Maillot,	Pinkish-Lilac
De Masters,	Violet
Doyen Keteleer,	Light Pink
Marliensis Pallida,	Reddish-Purple
Michel Buchner,	Clear Lilac-Purple
Mme. Casimir Perier,	White
Mme. Lemoine,	White
Obelisk,	White
President Grevy,	Blue
Renoncule,	Light Lilac
Ville de Troyes,	Dark Purple
18 to 24 in	\$0.45 \$ 4.00 \$ 36.00
2 to 3 ft	
3 to 4 ft	75 6.50 55.00
4 to 5 ft	

SYRINGA—continued

This variety is a tall grower, having open heads of violet blue flowers in June.
Each 10 100 2 to 3 ft. \$0.50 \$ 4.00 \$ 36.00 3 to 4 ft60 5.00 40.00 4 to 5 ft70 6.50 48.00
japonica—See Trees
josikaea A sturdy tree of vigorous growth with dark shiny leaves. Bluish-purple flowers. 2 to 3 ft\$0.50 \$ 4.50
3 to 4 ft
persica More slender in growth than the common variety. The flowers are very fragrant, pale purple and are borne in broad panicles.
2 to 3 ft
villosa LATE LILAC A tall grower with very large leaves. The flowers are light purple in bud opening to rosy-white. A late bloomer. 3 to 4 ft. \$0.50 \$ 4.50 4 to 5 ft. .60 5.40 5 to 6 ft. .75 6.50
vulgaris COMMON PURPLE LILAC The old-fashioned common purple lilac. 2 to 3 ft. \$0.40 \$ 3.00 \$ 25.00 3 to 4 ft. .60 5.00 40.00
vulgaris alba COMMON WHITE LILAC
The flowers are single, fragrant and pure white. $1\frac{1}{2}$ to 2 ft. $$0.40 $ 3.00 $ 25.00$ 2 to 3 ft. $$60 $ 5.00 $ 40.00$ 3 to 4 ft. $$75 $ 6.50 $ 55.00$
TAMARIX africana Light feathery foliage and long slender racemes of pinkish flowers in June. 2 to 3 ft. \$0.40 \$ 3.50 3 to 4 ft
VACCINIUM corymbosum HIGHBUSH BLUEBERRY Valued for its fall coloring as well as its fruit. \$0.75 \$ 6.50 12 to 18 in. \$0.75 \$ 6.50 18 to 24 in. \$1.00 \$ 8.50 2 to 3 ft. \$1.50 \$ 12.50

Customers are always welcome at our Display Gardens. You will not be approached unless you express a desire for service.



Viburnum Carlesi

VIBURNUM carlesi MAY-FLOWERING VIBURNUM

Resembling its namesake, the Mayflower, in fragrance and blossom, this shrub is a favorite wherever it is planted. The flowers appear with the leaves in early May. It is a rather low-growing shrub, of dwarf habit and is especially desirable in the garden or shrub border. We grow this variety in large quantities and offer strong, well developed plants.

the garden or shrub border. We grow this		in large
quantities and offer strong, well developed pla	ints.	
Each	10	100
18 to 24 in\$0.75	\$ 6.50	\$ 60.00
$2 \text{ to } 2\frac{1}{2} \text{ ft.} \dots 1.00$	9.00	75.00
$2\frac{1}{2}$ to $\bar{3}$ ft	11.00	100.00
3 to 4 ft	13.50	125.00
americanum AMERICAN	I CRAN	BERRY
A handsome decorative and ornamental		
A handsome decorative and ornamental a of open growth.		
of open growth.	red-berri	
_	red-berri	ed shrub
of open growth. 2 to 3 ft\$0.50 3 to 4 ft	\$ 4.50 5.00	ed shrub \$ 36.00
of open growth. 2 to 3 ft\$0.50	\$ 4.50 5.00	ed shrub

VIBURNUMS—continued

dentatum	AR	ROW WOOD
A tall native shrub, with slender and clusters of very dark blue fruit.	branches,	smooth twigs
tille ordiness of very dark wide frame.	Each	10 100
2 to 3 ft	.\$0.45 \$	4.25 \$ 39.00
3 to 4 ft		5.40 45.00
4 to 5 ft	75	6.50 52.00
lantana	WAYFA	RING TREE
A large growing shrub with soft, h	eavy leav	es. The large
clusters of flowers in May are followed turn black as they ripen.		
18 to 24 in		3.50 \$ 30.00
2 to 3 ft		4.00 36.00 5.00 40.00
4 to 5 ft		6.00
1 00 0 10		0.00
lentago		NNYBERRY
A vigorous shrub with fragrant, creations foliage is a glossy green and the fruits a	amy-white	e flowers. The
2 to 3 ft		
3 to 4 ft		6.00
ELIDODE AN	CD AND	EDDV DUCU
•		ERRY BUSH
Handsome, broad foliage of a shi changes to rich coppery tints. The flo		
fruit, which hangs in long, pendant clust	ers, is bril	liant scarlet.
2 to 3 ft	\$0.45 \$	4.00 \$ 36.00
3 to 4 ft	50	4.50 42.00
o. nanum	DWARF	VIBURNUM
A very dwarf shrub of compact hal	bit which	is very useful
for a low hedge or formal border. 8 to 10 in	\$0.30 \$	2.50 \$ 22.50
10 to 12 in		3.00 ψ 22.30 25.00
12 to 15 in		4.00 36.00
o. sterile CO	OMMON	SNOWBALL
The old-fashioned snowball which b		
2 to 3 ft	\$0.60	\$5.00 \$45.00
3 to 4 ft	.75	6.50 54.00
tomentosum SINGLE JA	PANESE	SNOWBALL
The same general character of the	double-flo	wered variety,
except that the flowers are single.	4 0.60 4	5 50
2 to 3 ft		6.00
t. plicatum DOUBLE JA		
The bush grows in a picturesque ma at right angles to the main stem. The	nner, witt flowers ar	the pranches often
3 inches across. The foliage is crimped a	and a dark	green.
2 to 3 ft	\$0.75 \$	6.50
WEIGELA candida	SNOW	WEIGELIA
A white variety with unusually larg		
2 to 3 ft		5.00 \$ 45.00
3 to 4 ft	.75	

WEIGELA—continued

Eva Rathke A remarkably free bloomer. reddish purple, are very showy.	EVA RATH The flowers,		
	Each	10	100
2 to 3 ft	\$0.50	\$ 4.50	
rosea	PI	NK WE	IGELIA
A tall growing variety with a completely cover the plant in Jun	fine rose-color		
2 to 3 ft	\$0.50	\$ 4.20 5.00	\$ 39.00
rosea variegata	VARIEGAT	ED WE	IGELIA
A dwarf sort with white man pink and white.	rgined leaves.	The flo	wers are
1½ to 2 ft	\$0.50	\$ 4.80 5.50	\$ 45.00 50.00
ZANTHORHIZA apiifolia	7	ELLOW	-ROOT
A slender, low-growing shrul It produces clusters of small sta in April. The fall coloring is a gor	r-shaped, plui		
10 to 12 in		\$ 3.50	\$ 33.00

Lovely Berry Bearing Shrubs which Attract the Birds

Amania Obalala a	
Aronia. Chokeberry	page 31
Benzoin. Spice Bush	" 32
Berberis. Barberry	" 34
Cotoneaster. Rockspray	" 35
Cornus. Dogwood	" 35
Euonymus alatus. Corkbark	" 36
Euonymus yedoensis. Yeddo Euonymus	" 36
Ilex verticillata. Winterberry	" 38
Ligustrum ibota. Ibota Privet	" 39
Ligustrum regelianum. Regal Privet	" 39
Lonicera Morrowi. Morrow Honeysuckle	" 40
Malus atrosanguinea. Carmine Crab	" 26
Rhodotypos. Jetbead	" 41
Sambucus. Elder	" 42
Symphoricarpos. Snowberry	" 44
Viburnum opulus. Cranberry	" 47

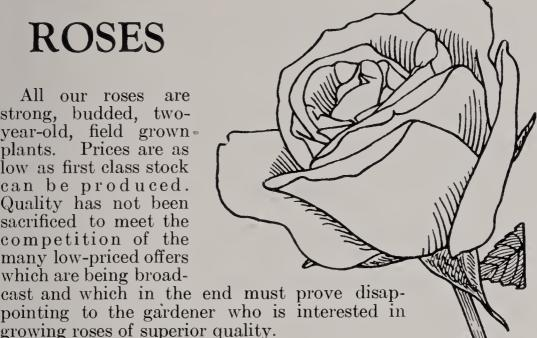
VINES AND CLIMBING PLANTS

ACTINIDIA arguta	BOWER ACTINIDIA
A vigorous Japanese climber	with thick shiny leaves.
White flowers with purplish centers	
2 vrs	Each 10 100
2 yrs	
AMPELOPSIS quinquefolia	
Very large five-parted leaves whin the fall.	
2 yrs	50 4.00 36.00
	ENGELMANN IVY
Similar in appearance to Virgini foliage is smaller and more dense. 2 yrs	
3 yrs	36.00
tricuspidata (veitchi)	JAPAN CREEPER
A rapid grower which clings to b	orick or stone walls without
artificial fastening. The foliage is a summer, changing to crimson and year	
2 yrs	\$0.50 \$ 4.50 \$ 40.00
$3 ext{ yrs.} \dots \dots$	$\begin{array}{cccccccccccccccccccccccccccccccccccc$
	DUTCHMAN'S PIPE
A very rapid-growing vine with are very large and retain their color from Peculiar brownish flowers which reserved to 18 in	n light green leaves which om early Spring to late Fall. while a miniature pipe\$0.75 \$ 6.50
BIGNONIA radicans	TRUMPET VINE
Trumpet shaped flowers in Aug 2 yrs	ust. \$0.50
BOSTON IVY See Ampelopsis	Tricuspidata
CELASTRUS orbiculatus ORI	ENTAL BITTERSWEET
Very vigorous vine, producing k fruit on long, slender branches, most	
2 yrs	\$0.50 \$ 4.00
scandens CO	MMON BITTERSWEET
This vine produces the colorfucrimson berries so popular and attrac 3 yrs	tive for home decoration.
CLEMATIS paniculata SWEE	T AUTUMN CLEMATIS
Glossy foliage. The flowers a fragrant. They bloom in September in flower.	re white, star-shaped and
2 yrs	\$0.35 \$ 3.00 \$ 25.00
3 yrs Potted plants	1 1.50 1.50 1.50 1.50

CLEMATIS—continued
HYBRID LARGE-FLOWERING VARIETIES
These beautiful and attractive vines cannot be excelled where brilliant color effects are desired.
Henryii. Large, creamy white. Jackmani. The popular purple variety.
Mme. Edouard Andre. Bright red. Each 10 100
2 yrs\$1.00 \$ 9.00
EUONYMUS—See Evergreen Shrubs
HEDERA helix An evergreen vine for protected walls. Potted plants\$0.50 \$ 4.50 \$40.00
HYDRANGEA petiolaris. CLIMBING HYDRANGEA
A rare and choice vine. Once established it climbs rapidly, clinging like ivy. Foliage bright green, with an abundance of flat white, deliciously fragrant flowers in early Summer. From
4-in. pots, 75c each.
LONICERA JAPANESE HONEYSUCKLE japonica halleana
A strong grower and constant bloomer. The flowers are an
intermingling of white and yellow, and are extremely fragrant. 2 yrs\$0.40 \$ 3.60 \$ 36.00
Potted plants
TELLMANNIANA GOLDEN GIANT HONEYSUCKLE A strong growing, new, hardy climber with large pale green leaves and long, giant, tubular flowers of an intensely rich golden yellow tipped with bronzy red. Blooms in June.
\$0.75 \$ 6.50
sempervirens SCARLET TRUMPET HONEYSUCKLE A half-climbing vine with dark green foliage. Orange-yellow or scarlet flowers. 2 yrs
sempervirens magnifica
A magnificent new Honeysuckle with coral colored blooms of large size and beautiful blue-gray-green foliage. The brilliant and cheerful flowers freely produced; a worthwhile novelty. \$0.65 \\$ 6.00
LYCIUM chinense MATRIMONY VINE
A vigorous woody vine of great value for trellises or embankments. The flowers are small and purple. 2 yrs\$0.50 \$ 4.00
POLYGONUM auberti SILVER LACE VINE
A rapid-growing vine producing foamy sprays of creamy white flowers during summer and fall months. 2 yrs\$0.60 \$ 5.00
WISTERIA sinensis PURPLE CHINESE WISTERIA
Wisterias grown from seed are often late in coming into flower. The plants we offer are from layers taken from flowering plants.
2 year layers
4 year layers, heavy 1.50 s. alba WHITE CHINESE WISTERIA
A white-flowered form.
3 year\$0.75 \$6.50

ROSES

All our roses are strong, budded, twoyear-old, field grown plants. Prices are as plants. Prices are as low as first class stock can be produced. Quality has not been sacrificed to meet the competition of the many low-priced offers which are being broad-



pointing to the gardener who is interested in growing roses of superior quality.

Hybrid Tea Roses

Guaranteed to Bloom

\$6.00 DOZ. \$45.00 PER 100 \$0.60 EACH

AUTUMN. Gorgeous flowers which blend together the autumnal shades of russet brown, bronzy red and rich yellow. Free bloomer.

One of the darkest red va-AMI QUINARD. rieties. Extremely dark, velvety crimson-maroon, a vigorous grower.

BETTY UPRICHARD. Semi-double, salmon pink flowers stained with copper — pink on the outside.

CALEDONIA. One of the best whites, a good grower with clean foliage, long buds, and large, full, lasting flowers.

Extra large, glistening rose-pink, long stems. COLUMBIA.

Strong grower, double blooms of rich crimson-red. CRUSADER.

New. The most striking pink rose DAME EDITH HELEN. of recent years. Enormous, very double, pure pink blooms,

continually produced. Strong growth.

DUCHESS OF ATHOL. Light bronze, vividly splashed with orange and old gold.

EDITH NELLIE PERKINS. Buds of rich orange, salmon pink on interior, turning to golden shaded blooms. New.

EDITH KRAUSE. Pure white, long buds and large blooms on strong stems. A strong grower with dark green healthy foliage. New introduction.

E. G. HILL. Dazzling scarlet shading to deeper red, very double.

ETOILE DE FRANCE. Deep crimson with cerise-red center. ETOILE DE HOLLANDE. The world's leading red rose with brilliant blooms of magnificent size.

We recommend dormant roses for early spring planting and up to about April 20th. After that date place your order for our potted roses. Delivery will be made when thoroughly established about May 20th. They will be in full foliage and guaranteed to bloom.

\$0.75 each. \$8.50 per doz.

FEU JOS. LOOYMANS. Profuse, continuous bloomer, with long buds and fairly full flowers of lasting yellow shade.

GENERAL MacARTHUR. Very fragrant flowers of bright scarlet-crimson.

GRUSS AN TEPLITZ. Profuse, fragrant blooms of dark velvety scarlet.

JOANNA HILL. Light yellow, with bronze shadings in center. Excellent for cut flowers.

JONKHEER J. L. MOCK. Outside of petals carmine, inside flesh pink.

JULIEN POTIN. Rich golden yellow. Does not fade. Very fragrant.

KAISERINE AUGUSTA VICTORIA. Cream, slightly shaded lemon. Very fragrant.

KILLARNEY PINK. Flesh, shaded white, suffused pale pink. A lovely variety.

LADY FORTEVIOT. Delightfully sweet-scented rose, saffron yellow, flushed with carmine and orange.

LADY MARGARET STEWART. Large, deep yellow flushed orange-red.

LOS ANGELES. Long pointed buds and full flowers of flame pink, toned coral and gold at the base.

McGREDY'S SCARLET. A beautifully formed, double, high-centered variety of brilliant red, borne on long stems.

MEV. G. A. VAN ROSSEM. Buds yellow, veins orange-brown, full, double, fragrant flowers open lighter.

MISS ROWENA THOM. Enormous, double, rose shaded old gold.

MME. BUTTERFLY. Similar to Ophelia but larger flower; color bright pink, gold and apricot which are blended.

MME. CAROLINE TESTOUT. Beautiful silvery-rose. Excellent in every way.

MME. EDOUARD HERRIOT. Coral or brick-red. Greatly admired.

MRS. AARON WARD. Color Indian yellow, shading to lemoncream at the edges of the petals.

MRS. CHAS. BELL. Shell pink

MRS. E. P. THOM. One of the best yellows. A very free, continuous bloomer.

MRS HENRY BOWLES. Very large, double, lasting blooms of rosy pink shaded salmon on long, strong stems.

MRS. PIERRE DU PONT. Reddish gold buds turn to lasting and fragrant blooms of deep golden yellow.

"Better Roses for New England"

A booklet especially prepared for you. Beautifully illustrates in color, many of the old and new introductions best suited for this climate. Our regular customers will receive a copy later. Tell your interested friends about it. We will gladly send them a copy on request.

HYBRID TEA ROSES—continued

OLYMPIAD. New. Reddish pink flowers with orange undertone.

OPHELIA. Salmon-flesh, shading to rose.

PADRE. Novel in coloring; long petals of coppery scarlet flushed with yellow.

PRESIDENT HERBERT HOOVER. An outstanding novelty of maroon, orange and gold; a perfect rose for the florist or the home garden.

RADIANCE. Soft carmine-pink. Double; sweet-scented; free.

RED RADIANCE. A crimson sport of radiance.

REV. F. PAGE-ROBERTS. Golden yellow stained copper, with reddish buff overlaying its outer petals.

SOUVENIR DE CLAUDIUS PERNET. The best and one of the few really yellow, with a pointed bud and glossy foliage.

TALISMAN. Most vividly colored rose, apricot shading to yellow at base, strong grower, free bloomer.

WHITE KILLARNEY. A pure white rose. Identical with Killarney as to shape of bud, petalage and blooming qualities.

We recommend dormant roses for early spring planting and up to about April 20th. After that date place your order for our potted roses. Delivery will be made when thoroughly established, about May 20th. They will be in full foliage and guaranteed to bloom.

\$0.75 each. \$8.50 per doz.

Hybrid Perpetual Roses

CAPT. HAYWARD. Well formed blooms of light crimson.

FRAU KARL DRUSCHKI. Pure paper white; large and free flowering.

GENERAL JACQUEMINOT. Brilliant crimson color; large and fragrant.

GEORGE ARENDS. The Pink Druschki. Soft pink; and free blooming. Distinct.

J. B. CLARK. Large, double full deep scarlet. Very vigorous.

MAGNA CHARTA. Bright pink overspread with carmine.

MRS. JOHN LAING. A constant blooming hardy rose. Color brilliant shell pink.

PAUL NEYRON. A hardy variety bearing large pink blossoms.

PRINCE C. de ROHAN. Deep velvety maroon-crimson.

ULRICH BRUNNER. Blossoms are a bright cherry red, and very fragrant.

\$0.60 each, \$6.00 doz., \$45.00 per 100

Rose Novelties

We are licensed Distributors of these Patented Roses

"Better Roses for New England"

A booklet especially prepared for you. Beautifully illustrates in color many of the old and new introductions best suited for this climate. Our regular customers will receive a copy later. Tell your interested friends about it. We will gladly send them a copy on request.

ALEZANE

Plant Patent No. 116 A Rose of the most astonishing colors – reddish brown in the bud, gradually evolving to apricot with a yellow circle in the center. \$1.50 each, \$15 per doz.

AMELIA EARHART. H.T.
Plant patent No. 63. Large bud, cream with blushes; flowers graduating from a deep yellow center to an outer collarette of large cream petals with a blush overtone, extremely fragrant, strong grower, free bloomer, \$1.50 each, \$15 per doz.

BETTER TIMES. H. T.

Plant Patent No. 23. The brilliant cerise flowers are large, double and delicately fragrant. Being produced on long strong stems, they are excellent for cutting; a very free bloomer.

\$1.50 each, \$15 per doz.

CARRIE JACOBS BOND

Plant Patent No. 158. Double blooms of ideal form carried singly on long, upright stems. A rich deep rose color, enhanced by a luminous coral sheen. Combines vigor, size of bloom and strong habit to an unusual degree. \$1.50 ea.

CARILLON

Plant Patent No. 136 It is cheerful, yet restful, with its blossoms of soft, yet brilliant flame and coral tones. is branching, so that when planted in mass the whole bed is blanketed with glossy foliage upon which rest the many blooms. \$1.50 each, \$15 per doz.

COUNTESS VANDAL. H. T.

Plant Patent No. 38. The sensation of the shows. The most popular variety at the Century of Progress. A lovely coppery pink and gold, extra long pointed buds. \$1 each, \$10 per doz.

GLOAMING

Plant Patent No. 137. The color is a soft satiny pink heavily laden with salmon and amber. Delightfully fragrant.

\$1.50 each, \$15 per doz.

MARY HART. H. T.

Plant Patent No. 8. A striking red sport of Talisman. bud is maroon red, opening to well formed blossoms of deep velvety blood-red with an overglow of amber.

\$1 each, \$10 per doz.

MATADOR

Plant Patent Pending. Plant Patent Pending. Blossoms are large, full, with the scarlet-crimson and sheen of the matador's cape. It brings the fire and flash of the toreador to your garden. Sturdy grower.

\$1.50 each, \$15 per doz.

NIGRETTE. H. T.

Plant Patent No. 87. "The Black Rose of Sangerhausen." Flowers are intensely deep maroon with blackish velvet sheen and are deliciously fragrant. It is the darkest of roses—appearing almost black from a little distance.

\$1.50 each, \$15 per doz.

ROSE NOVELTIES—continued

RHEINGOLD

Plant Patent No. 138. Double golden yellow, large fragrant \$1.50 each, \$15 per doz.

ROCHESTER.

Plant Patent No. 131. Blossoms of clear two-tone pink, deeper in center with coppery tinges. Vigorous, free bloomer. \$1.50 each, \$15 per doz.

SOUVENIR. H. T.

Plant Patent No. 25. The Golden Talisman. A rich deep golden yellow, and it is a prolific producer of fragrant flowers for cutting. \$1 each, \$10 per doz.

SYMPHONY (Pink Frau Karl Druschki)

Plant Patent No. 79. Everblooming Hybrid Perpetual, bearing massive blooms of perfect form often 6 inches in diameter. The buds are blush pink opening to lovely pale rose with deep pink in \$1.50 ea. the center.

TOKEN. H. T.

Plant Patent No. 95. A single toned sun ripened apricot, a unique color. A free bloomer and has an upright growth in the \$1.50 each, \$15 per doz.

WHITE BRIARCLIFF

Plant Patent No. 108. The first and only absolutely pure white Hybrid Tea Rose—the goal of hybridizers for years. A supreme white Rose. A vigorous, bushy plant. Tremendous producer and ideal for cutting. \$1.50 each, \$15 per doz.

FIVE OUTSTANDING CLIMBING ROSES

BLAZE (Everblooming Paul's Scarlet Climber)
Plant Patent No. 10. Seedling of Paul's Scarlet Climber and Gruss an Teplitz. A marvelous, hardy, everblooming scarlet-red \$1.50 each \$1.25 ea. rose.

DOUBLOONS. Plant Patent No. 152.

A vigorous climber with heavy wood and handsome glossy foliage. When in bloom, the whole plant is literally covered with clusters of large golden blooms. Buds ovoid, deep saffron yellow, flower large, double, cupped; rich gold, fading but little, fragrant. Gives two liberal crops six weeks apart if the first spring blooms have not been cut. \$1.50 each, \$15 per doz.

GOLDEN CLIMBER (Mrs. Arthur Curtis James)

Plant Patent No. 28. A full semi-double yellow rose averaging four to five inches in diameter. Blooms of hybrid tea type and quality, on stems often eighteen inches or longer. It is very hardy, \$2.00 each \$1.50 ea. being able to withstand sub-zero temperatures.

NEW DAWN. (Everblooming Dr. Van Fleet)

Plant Patent No. 1. The first really worthwhile everblooming hardy climber. The shell pink flowers are of good size and exquisite form, with a rich fragrance. Produced on long stems and almost constantly in flower from June until frost. \$1.50 each

PRINCESS VAN ORANGE

Plant Patent No. 106. The most-talked-about Climber in Europe today. A dazzling new color in Climbing Roses. Branches literally covered with masses of brillant orange-scarlet flowers, imparting an unusual radiant glow. \$1.50 each, \$15 per doz.

Climbing Roses

AMERICAN PILLAR. Chaste pink; single blossoms.

BONFIRE. One of the freest flowering of Dorothy Perkins type but with great trusses of cherry crimson flowers; an early bloomer.

CLIMBING AMERICAN BEAUTY. Rose pink; fragrant; good foliage.

CRIMSON RAMBLER. Large clusters of crimson flowers.

DR. VAN FLEET. Flesh pink. Flowers are full, double and fragrant. Choice.

DOROTHY PERKINS. Soft shell-pink.

EMILY GRAY. Long tapering golden yellow buds.

EXCELSA. Intense crimson-maroon. Healthy foliage. Very fine.

GARDENIA. Yellow buds fading to near white with yellow center.

JACOTTE. Flower large, semi-double, coppery yellow, tinted coppery red.

MAX GRAF. Hybrid Rugosa

Its flowers are large, single, bright pink with prettily crimped petals. For planting on a steep bank or for trailing over a stone wall, it has no equal.

MARY WALLACE. Well formed, semi-double flowers of a bright clear rose-pink with salmon base to the petals, flowers large, generally exceeding 4 inches in diameter, very free flowering.

PAUL'S SCARLET CLIMBER. Vivid scarlet, semi-double flowers of medium size, which do not burn or fade in the sun. Produced in large clusters in great profusion. Extremely hardy.

PRIMROSE, YELLOW RAMBLER

In color light primrose-yellow which is maintained until the petals drop. Its flowers are borne in trusses of from 2 to 5, on long stems, about $2\frac{1}{2}$ inches in diameter.

SILVER MOON. Clear, silvery-white. Foliage is mildew-proof. Fragrant.

WICHURIANA. A fine ground cover with clusters of starry white flowers.

\$0.50 each, \$5.00 doz. \$40.00 per 100

Baby Rambler Roses

ELLEN POULSEN. Pink flowers in clusters on long stems. Very lasting and fragrant; profuse bloomer.

GLORIA MUNDI. Brilliant orange scarlet flowers in large clusters.

GOLDEN SALMON SUPERIOR. Large clusters of reddish orange blooms. Improvement on Golden Salmon.

\$0.50 each, \$5.00 doz., \$40.00 per 100

Adams roses are guaranteed To Bloom.

Miscellaneous Hardy Roses

BLANC de COUBERT. An extra fine double white Hybrid Rugosa.

\$0.50 each, \$5.50 per doz.

F. J. GROOTENDORST

A cross of Rosa Rugosa and Baby Rambler. A strong, shrubby grower like the Rugosa, which it resembles in foliage as well. The flowers are produced in large clusters like the Crimson Baby Rambler.

Two year plants, \$0.60 each, \$6.00 doz.

PINK F. J. GROOTENDORST

Pink variety of the above.

\$0.60 each, \$6.00 doz.

HANSA

A hardy Hybrid Rugosa with dark wine-red flowers. \$0.50 each, \$5.50 per doz.

ROSA HUGONIS

Golden Rose of China. Delicate single yellow flowers in long, arching sprays in May along with the lilacs. It develops into a bush 6 feet high and 6 feet wide. A rare rose named for Father Hugo, who discovered it in China. Plant it wherever a delicate showy, flowering shrub is needed.

\$0.60 each, \$6.00 doz.

ROSA ROULETTI

This dainty little pink rose blooms continuously. It grows about 3 to 5 inches high and is an excellent plant for rock gardens. Pots \$0.50 each, \$5.00 doz.

SKYROCKET.

A beautiful new Rose—the forerunner of a distinct new race. A real everblooming Pillar Rose producing a great profusion of truly enormous flower clusters thoughout the whole season. Makes a very showy display with its large clusters of medium-sized, brilliant rich red blooms. Of straight, upright habit which makes it most desirable and valuable either as a Pillar Rose or planted at the back of the shrubbery border.

\$1.00 each, \$10.50 per doz.

TRI-OGEN

A complete rose protection against plant insects and diseases. Conquers mildew. Controls black spot. Assures luxuriant foliage and bloom.

One Kit for \$1.50

Makes sixteen quarts

Applied once a week

Protects 12 to 20 Roses for the season

HARDY PERENNIALS

6 PERENNIALS OF ONE KIND ARE ENTITLED TO THE DOZEN, AND 25 TO THE HUNDRED RATE

ACHILLEA YARROW

The Pearl

Pure white, double flowers all summer. Prized for cutting.

MONKSHOOD ACONITUM

Fischeri (Azure Monkshood)

September to October. $1\frac{1}{2}$ to 2 feet.

4 feet. Napellus. Blue. July.

Sparks Variety. Deep blue flowers, July and August. 3 feet tall. All Aconitums, \$0.35 each

PERSIAN CANDYTUFT AETHIONEMA PERSICUM. Spikes of rosy pink flowers in June-July. Excellent rock plant.

AJUGA BUGLE

Reptans Rubra

Deep purplish blue flowers. Grows 3 to 4 inches high.

ROCK MADWORT

Saxatile compactum

Broad masses of bright yellow flowers in early spring. An excellent plant for the rockery or front of borders.

ANEMONE WINDFLOWER

Alba. White. August and September. 2 feet. Hupehensis. Pink. September and October. 2 feet.

Lilac blue flowers early in spring, prefers dry Pulsatilla. location in full sun. Fine rock plant.

Queen Charlotte. Double pink. September and October. 2 feet.

September Charm. New. Rosy pink flowers, Sept. 15. Erect habit and free flowering.

Whirlwind. Double White. September and October. 2 feet.

ANCHUSA **BUGLOSS**

Rich blue. July. 4 feet. Italica.

Myosotidiflora

A distinct, dwarf variety with clusters of charming blue flowers resembling forget-me-nots. An effective rock plant for shady places. 1 foot. May.

AQUILEGIA COLUMBINE

Showy perennials, with delicate colored flowers; excellent plants for the rockery. 2 to 3 feet. May, June.

Alpina. Dwarf, short spurred, blue flowers.

California Hybrids. All colors. May. 2 feet.

Coerulea. Blue. May. $2\frac{1}{2}$ feet. Mrs. Scott Elliott Hybrids. Wonderful pastel colors with very long spurred flowers.

Plants on this page \$0.25 each, \$2.50 dozen, \$18.00 per 100, except as noted

> Adams Perennials are guaranteed See our guarantee on page 2.

ARABIS **ROCK CRESS**

Alpina. White. Early spring. 6 inches.

Alpina Flore Pleno. Same as above but with double white flowers.

ARMERIA THRIFT

Maritima (Thrift or Cushion Pink)

3 to 6 inches. May and June. Valuable for edging; flowers fine purple; foliage grass-like, evergreen.

ARTEMESIA

WORMWOOD

Lactiflora

A tall growing plant of fine foliage and heads of small white flowers in August and September, which fill the garden with fragrance.

Silver King. Striking white foliage. Great value as a filler for bouquets.

ASCLEPIAS

BUTTERFLY WEED

Tuberosa

Very attractive native plants, flowering during July and August, and growing about $2\frac{1}{2}$ feet high. Umbels of bright orange colored flowers.

ASTER (New Dwarf Varieties)

This collection we feel will fill a long felt want in providing a race of dwarf, compact, free flowering plants blooming in September, at a season when there is a scarcity of low growing plants. Unsurpassed for borders and the Rock Garden.

Countess of Dudley. Clear pink with contrasting llow eye. Bushy habit, free flowering and grows 9 yellow eye. inches high.

Lady Henry Maddocks. Pale pink. Flowers produced freely. Grows 12 inches high.

Marjorie. Compact habit, bearing large flowers of

bright rose pink.

Nancy. Bushy plants completely covered with pale flesh pink flowers. Height 12 inches.

Ronald. Pleasing shade of bright lilac pink following rose pink buds. 12 inches high.

Victor. The most dwarf of all with clear lavender blue flowers.

Any of the above \$0.35 each, \$3.50 per dozen.

ASTER

MICHAELMAS DAISY

Alpinus Rubra. Rock plant 6 to 10 inches. Rose purple flowers. May and June.

Blue Gem

Double, dark blue. 3 to 4 feet. September and October. Climax. Light bluish lavender.

Mrs. Raynor. Deepest red of all asters.

Novae-angliae rosea. Very showy pink flowers.

Peggie Ballard. Large sprays of double rosy mauve flowers. 3 feet.

Queen Mary. Choice large brilliant blue flowers. 3 feet. Royal Blue. Mass of rich deep blue flowers.

St. Edgwin. Bright pink.

Plants on this page \$0.25 each, \$2.50 dozen, \$18.00 per 100, except as noted

ASTER—continued

Subcoerulea, Wartburg Star.

Dwarf, blooms in June. Large blue flowers $2\frac{1}{2}$ " across.

Ypres. Neat compact growth. Rosy red flowers. 2 to 3 feet.

White Lady. Large white flowers.

ASTILBE DEUTSCHLAND.

Pure white. Great improvement over Gladstone.

AUBRIETIA

RAINBOW ROCK CRESS

Dwarf, suitable for rockery. Sheets of various colored flowers in spring.

BAPTISIA AUSTRALIS

FALSE INDIGO

Dark blue, pea shaped flowers in June. 2 feet tall.

BOLTONIA

Asteroides

Pure white, aster-like flowers, in great profusion. 4 to 5 feet. August, September.

Latisquama

Similar to the preceding, with pinkish lavender flowers. 4 to 5 feet. August, September.

CAMPANULA

BELLFLOWER

Carpatica

Harebell. Flowers large, erect, light blue. 5 to 7 inches. July, August.

Alba. A white form of the above.

Persicifolia. Peach-leaved Bellflower. Large, cup-shaped, blue flowers. 2 feet. June, July.

Rotundifolia. Blue Bells of Scotland. Blue, bell-shaped flowers; fine rock plant. 1 foot. June to August.

CANTERBURY BELLS

An old favorite. Blue, rose or white. 2 feet. June. Calycanthema. Cup-and-Saucer Canterbury Bell. In blue, lilac, rose and white.

Garganica. Low spreading variety. Covered in June with starry light blue flowers. A gem for the rock garden.

CALLIRHOE INVOLUCRATA

POPPY MALLOW

Trailing plant. Saucer shaped crimson flowers all summer.

CATANANCHE COERULEA

LOVE PLANT

Heads of pretty blue flowers. Excellent cut flowers.

CENTAUREA

CORNFLOWER

Montana. July to September. Blue flowers, 2 feet tall.

CEPHALARIA

ROUNDHEADS

Alpina. When fully established attains a height of 6 feet, bearing in June and July delicate sulphur-yellow flowers, not unlike the flowers of Scabiosa.

CERASTIUM

SNOW-IN-SUMMER

Tomentosum. A low-growing plant having silvery white foliage and producing an abundance of snow-white flowers. Especially suitable for rock or border purposes.

CHEIRANTHUS ALLIONI SIBERIAN WALLFLOWER Fiery orange flowers. May to July. 12 inches high.

CHELONE

TURTLEHEAD

Lyonii. A pretty perennial, growing 2 feet tall and bearing snapdragon-like flowers.

CHRYSANTHEMUMS (Hardy Garden Varieties)

Aladdin. Coppery bronze. Early August. Alice Howell. Orange yellow. Early.

Plants on this page \$0.25 each, \$2.50 dozen, \$18.00 per 100. except as noted

CHRYSANTHEMUM—continued

Astrid. The first of a new Chrysanthemum family. Delicate soft pink shaded apricot. Absolutely hardy with 3 inch flowers. Blooms Oct. 1st. \$0.50 each, three for \$1.25, \$4.50 per dozen.

Double yellow. Early. Barbara Cummings.

Brown Bessie. Pompon. Reddish bronze.

Carrie. Light yellow.

Cavalier. Rich vermilion red. Oct. 15.

Crimson Splendor. Rich crimson maroon. 4 inches across. Late Sept.

Daybreak. Single, shell pink. 3 inches across. Early Bronze. Bronze yellow. Very early.

Excelsior. Bright yellow. Mid October.

Francis Whittlesey. Dwarf bronze and garnet. October.

Glory of Seven Oaks. Large yellow. Early. One of the Best.

Golden PomPon. Yellow.
Granny Scovill. Large coral bronze. Oct. 10.
Jean Treadway. Large pink, darker center. Sept. 30. L'Argenteuillais. Bronzy flowers tipped with gold.

Model. Light yellow pompon. Mrs. Nellie Kleris. Deep pink. Early. Large white. Japanese. Oct. 15. Oconto.

October Girl. Semi-double pink. Early.

Old Homestead. Large pink.

Clear ivory white. Ruth Hatton. Oct. 10.

Golden yellow button. Oct. 20.

Tennison. Large chestnut brown. Button.

Vivid. Rosy crimson. Oct. 1st.

Korean Hybrids. A new distinct type of chrysanthemum that blooms earlier, adds new color and new hardi-Can be used where winter killing has been a serious objection.

Combination of bronze, red and gold. Apollo.

Combination of yellow and soft coppery Ceres. bronze.

Dwarf habit, deep carmine rose.

New shade of pink. Daphne.

Rose pink and soft salmon.

Fortuna. Medium height, oxblood red.

Hestia. Semi-double rose pink. Juno. Dwarf, single coppery red.

Mars. Deep amaranth red.

Mercury. Single bronze red flowers 3 inches across.

Dwarf, white with yellow discs.
Tall, clear rosy lilac. Niobe.

Nysa.

Medium height, shell pink. Psyche.

Sappho.

Dwarf, pure yellow. Medium height, bright orange. Thalia.

Vesta. Deep golden orange.

50 cents each, \$5.00 per doz.

One each of six varieties \$2.50 Three each of six varieties 6.00 One each of 16 varieties 5.00

Plants on this page \$0.25 each, \$2.50 dozen, \$18.00 per 100, except as noted

COREOPSIS Lanceolata

Golden yellow. Flowers from June to frost time.

LARKSPUR **DELPHINIUMS**

Beautiful hardy plants, grown in borders for their stately habit and the handsome spikes of flowers, gorgeous in coloring. Excellent for cutting, and a mass planting.

Light sky blue. Belladonna.

A dark blue of the type of Belladonna.

Choice Mixed English Hybrids. From seed of famous named sorts.

Chinense. A very pretty variety, with fine feathery foliage and intense gentian blue flowers in open panicles.

Chinense album. A pure white form of the above.

DIANTHUS. Hardy Pinks. Interesting and useful, blooming in early spring. Most of them grow 10 to 12 inches high. May, June.

Barbatus

Sweet William. In separate colors: red, white and rose.

Crimson King

New and outstanding, exceptionally hardy Carnation. Dazzling crimson flowers. A great plant for the border and for cutting.

\$0.35 each, \$3.00 per dozen

Plumarius semperflorens. Flowers fragrant, varying from pink to white, with fringed petals.

Deltoides (Maiden Pink)

A beautiful little plant with narrow leaves and bearing a profusion of small, crimson flowers during June and July. Easily grown on rockery.

Rose de May. Dwarf pink. Semi-double. Fragrant.

DICTAMNUS

GAS PLANT One of the most satisfactory hardy plants, both on account of splendid flowers and its rich, durable foliage.

Fraxinella rubra. Fraxinella alba.

DIELYTRA, or **DICENTRA**. A hardy perennial with heartshaped rose-colored flowers in drooping spikes.

Eximia. Handsome, reddish purple flowers and delicate foliage.

Plant about one foot high. May to August.

Spectabilis (Bleeding Heart, or Seal Flower)

An old-fashioned favorite; its long racemes of graceful heart-shaped pink flowers are always attractive. \$0.50 each, \$5.00 dozen

DIGITALIS FOXGLOVE

The flower heads are over 3 feet long, crowded with big, bell-shaped blossoms. Colors range from white and shell-pink to deepest rose, many attractively dotted with crimson or chocolate.

DIANTHUS BARBATUS ALPINA COMPACTA DWARF SWEET WILLIAM

Very showy compact border, or rock plant not over 6 inches tall. Broad flat flowers in a wide assortment of mixed colors. Very choice and new.

30 cents each, \$3.00 doz., \$22.00 per 100

Plants on this page \$0.25 each, \$2.50 dozen, \$18.00 per 100, except as noted

DORONICUM Plantaginum LEOPARDBANE

excelsum. Large bright yellow flowers. Early spring flowering. Effective as a single plant, or in a hardy border. Splendid for cutting.

ECHINOPS GLOBE THISTLE

Ritro. Interesting and showy thistle-like plants with globular heads of deep metallic blue flowers, which can be dried and remain attractive for a long time. 2 to 3 feet.

ERYNGIUM SEA-HOLLY

Planum. Branching heads of steel-blue flowers; stems and bracts of a glistening metallic sheen; about 30 inches high. At its best in July and August.

EUPATORIUM COELESTINUM HARDY AGERATUM Light purple flowers similar to Ageratum. Flowers from Aug. to frost.

FUNKIA Media Picta. Variegated leaf, used extensively as a border plant.

Subcordata. Old-fashioned Day Lily.

GAILLARDIA Grandiflora. BLANKET FLOWER June to frost. Center dark red-brown, petals crimson-orange and vermilion.

GEUM Mrs. Bradshaw
Double flowers of bright red. Blooms all summer.

AVENS

GYPSOPHILA

BABY BREATH

Rristol Fairy

A double Gypsophile of greater vigor pro-

Bristol Fairy. A double Gypsophila of greater vigor, producing larger panicles of flowers.....\$0.50 each

Paniculata. Its flowers are nearly white, borne in panicles, and give a very charming effect, either in the border or when used in bouquets.

Repans. A creeping variety with tiny white flowers in graceful panicles. A good rockery plant.

Gypsophila repens Bodgeri

A new dwarf double flowering Baby's Breath. Tinted pink and blooms two weeks earlier. Desirable for either garden display or for cutting.

\$0.50 each three for \$1.25 \$4.50 per dozen.

HELEBORUS NIGER
Pot-grown Plants.....\$1.00 each
See Evergreen Shrubs

HELENIUM SNEEZEWEED

Autumnale superbum. Broad heads of deep golden-yellow flowers in late summer. Grows 5 to 6 feet high.

Autumnale rubrum. A splendid new variety; deep ox-blood red, changing to terra cotta. 5 to 6 feet. September.

Riverton Gem. New. Old gold, suffused with bright terra cotta, changing to wallflower red. August to October.

HELIOPSIS FALSE SUNFLOWER

Pitcheriana

A desirable variety. The flowers are deep golden-yellow, about two inches in diameter, of very thick texture. A useful cut flower.

Plants on this page \$0.25 each, \$2.50 dozen, \$18.00 per 100 except as noted

HELIOPSIS—continued

Scabra Excelsa

Rich, almost double, chrome-yellow flowers, turning to a bright yellow as they mature. 3 feet high. Blooms from mid-July to the end of August.

HEMEROCALLIS

DAY LILY

Lemon Lilies, or Hemerocallis, have long been favorites.

LEMON LILY Flava

Sweet-scented, clear full yellow. $2\frac{1}{2}$ feet. Flowers in June.

TAWNY DAY LILY **Fulva**

July. Copper orange, shaded crimson.

JAPANESE DAY LILY Thunbergi

Much like Flava but flowers in July, a month later.

CORAL BELLS HEUCHERA

Sanguinea. Dwarf, compact, bushy plants with coral colored flowers 1 to $1\frac{1}{2}$ feet high.

Sanguinea Splendens. Same habit as above with fiery salmon pink flowers.

HIBISCUS Pink, red and white. Colors mixed.

HOLLYHOCKS ALTHEA ROSEA

Old garden favorites. One of the most stately, picturesque and beautiful plants.

Double

Separate colors, red, maroon, white, yellow, pink. Newport pink, bright rose.

Single red, white, pink, mixed.

CANDYTUFT

Evergreen Candytuft. A profuse, white-Sempervirens. blooming, hardy perennial, coming in flower early in the spring; much used for cemeteries, rockeries, etc.; 1 foot.

IRIS Siberica

SIBERIAN IRIS

ROSE MALLOW

Emperor. Large clear dark blue flowers.

Flowers ivory white. Snow Oueen.

IRIS CRISTATA.

CRESTED IRIS

A dainty creeping species excellent for rockeries. Flowers blue. May.

IRIS GERMANICA

GERMAN IRIS

It is probable that the greatest range of color is found in this section — from pure white through all shades of mauve to blue and dark purple; the flowers are regular orchids in beauty and structure.

Bluish violet; falls deep purple. Alcaza.

Ambassadeur. Lavender; falls deep red violet.

Argonaut. Crispy lavender-blue.

Pale Pink. Aurora.

Chinese violet. Caprice. Cecil Minturn. Rose pink.

Florentine alba. Large fragrant white flowers.

Dark blue. Gertrude. Her Majesty. Rose pink.

James Boyd. Blue and violet.

Lavender and white. Japanesque.

Khedive. Soft lavender.

Lieut. A. Williamson. Soft lavender violet; falls royal purple.

Plants on this page \$0.25 each, \$2.50 dozen, \$18.00 per 100, except as noted

IRIS—continued

Lord of June. Large lavender-blue, falls rich violet purple. Falls marine blue veined with white and bordered with yellow.

Deep violet mauve. Mandraliscea.

White, edged blue. Venetian blue. Massasoit.

Mme. Chobaut. Buff and wine.

Mrs. Newbronner. Deep golden yellow.
Niblungen. Fawn yellow, falls blue.
Paxatawny. Violet and yellow.
Pocahontas. White, penciled lavender, nearly double.
Prospero. Lavender standards; purple falls.

Prospero Catorina Resembles Mother of Pearl Queen Caterina. Resembles Mother of Pearl.

Roseway. Deep pink. Rhine Nix. White and blue. San Souci. Golden yellow.

Seminole. Violet rose and crimson.

Shekinah. Pale yellow. Swatara. Blue and violet.

During the spring season we often offer special perennial cash and carry items. Visit our nurseries frequently and take advantage of these exceptional values.

IRIS KAEMPFERI

JAPANESE IRIS

All the colors of the rainbow seem to have been gathered together in them in the most fascinating combinations.

All double flowering varieties

\$0.35 each, \$3.50 dozen, \$25.00 per 100

Blue Danube. Deep indigo blue with violet shadings and vellow center.

Gold Bound. Pure white, yellow markings.

Gekko-no-nami (Waves under moonlight). Double. Pure white with yellow blotches.

Hercule. Clear lilac blue.

Iphigenie. Coloring deep Chinese lilac.

Kuro-Komo. Purple overlaid with dark blue; yellow blotches.

Mahogany. Large, mahogany red. Late.

Purple and Gold. Violet purple.

Uchiu. Blue with golden center, and white.

LAVANDULA

LAVENDER

Vera

This is the true Sweet Lavender; grows about 18 inches high; delightfully fragrant blue flowers in July and August.

LIATRIS Pycnostachya

BLAZING STAR, or GAY FEATHER

Showy and attractive native plants succeeding anywhere, producing large spikes of light, rosy-purple flowers. August to October. 5 feet.

Adams perennials are guaranteed.

See guarantee on page 2.

Plants on this page \$0.25 each, \$2.50 dozen, \$18.00 per 100 except as noted

FLAX LINUM perenne

Flowers pale blue on slender graceful stems.

LILIES LILIUM

Lily-of-the-Valley

Clumps.....

Auratum

Gold banded......\$0.40 each; \$4.00 doz.

Candidum (Madonna Lily)

A most beautiful and well-known fragrant lily. Clear white. \$0.30 each; \$3.00 doz.

Lancifolium Rubrum

White, shaded with rose and spotted with red.

\$0.40 each; \$4.00 doz.

Lancifolium Album

Same as above in form; white flowers..\$0.40 each; \$4.00 doz.

Phillippinense formosanum

Large pure white blooms tinted rose on the outside. Same size, form and fragrance as the Easter Lily. Perfectly hardy, blooming in August and September.....\$0.30 each; \$3.00 doz.

Regale

One of the most beautiful garden lilies. The large trumpetshaped, delicately scented flowers, which are produced freely, are ivory white, shaded pink, tinged with canary-yellow at the base of the petals......\$0.25 each; \$2.50 doz.

Tigrinum Flore pleno.

Bright orange-scarlet, with dark spots. \$0.20 each; \$2.00 doz.

LOBELIA

CARDINAL FLOWER

LUPINE

CAMPION

Cardinalis

Long, dense spikes of handsome rich cardinal-red flowers.

Syphilitica

Similar in growth to Cardinalis but the flowers are blue.

LUPINUS

Polyphyllus (Lupine) Deep blue pea-shaped flowers on long spikes. June to September. 2 to 3 feet.

Polyphyllus Albus

Pure white.

Polyphyllus rosea. Beautiful shade of rose pink.

LYCHNIS Arkwrighti

Salmon to orange, scarlet. May. 2 to $2\frac{1}{2}$ ft. high.

Chalcedonica (Maltese Cross)

Brilliant scarlet flowers in close heads. June to September.

Viscaria Splendens fl. pl.

Bright rose; double flowers in spikes.

PURPLE LOOSESTRIFE Lythrum roseum

Rosy purple spikes about $2\frac{1}{2}$ feet high. Splendid for banks of streams.

MAZUS Rugosus

A low border plant with attractive blue flowers somewhat like the annual lobelia.

MERTENSIA BLUE BELLS

An early spring flowering native plant. 1 to $1\frac{1}{2}$ feet high with blue flowers turning to pink.

MONARDA BEE BALM

Didyma, Cambridge scarlet. Brilliant crimson-scarlet flowers from June until August.

Didyma rosea. Variety of above with rose colored flowers.

Plants on this page \$0.25 each, \$2.50 doz., \$18.00 per 100, except as noted

MYOSOTIS

FORGET-ME-NOT

Palustris Semperflorens

A variety that is hardly ever out of flower; useful in a shady spot in the border.

NEPETA Mussini

CAT MINT

Dwarf, compact plant producing masses of bloom of a beautiful shade of lavender all spring.

OENOTHERA

EVENING PRIMROSE

Fraseri. Pale yellow flowers on 12 inch stems from June till Oct.

Youngii. Bright lemon yellow flowers, 24 inches tall. June till Aug.

Missouriensis. Low species. Fine for rockeries. Yellow flowers, 4 inches across, June till Aug.

PAPAVER

POPPIES

Oriental Poppies.

Beauty of Livermere. The finest dark crimson with black blotch.

Mrs. Perry. Soft salmon rose pink.

A beautiful species and among the most desirable of our herbaceous plants.

Yellow. This is a particularly attractive shade of yellow.

Gibson's Giant. New. Extra large orange flowers.

Coonara. Pink.

PENTSTEMON

BEARD TONGUE

Barbatus Torreyii. Scarlet.

PÆONIA

PEONIES

Strong roots containing three or more eyes. \$0.50 each, \$5.00 doz., except as noted

Adolphe Rousseau. Large, semi-double flowers of purple-Tall. One of the darkest pæonies. garnet.

Alba Superba. Creamy white.
Albatre. White, flecked red. Very fragrant.

Baroness Schroeder

Flesh color, changing quickly to white; creamy center. oule de Neige. Milk white. Tall, erect. Free bloomer. Boule de Neige.

Duchess de Nemours. Sulphus white. Edulis Superba. One of the best early flowering pinks. Felix Crousse. Brilliant red with flame center.

Festive Maxima. Pure, waxy white with occasional flecks of crimson on the central petals.

Karl Rosenfield. One of the best reds. Midseason.

Mikado. Japanese single, crimson with gold center. \$1.00 each

Mons Jules Elie. Fine early dark pink.

Mons Martin Cahuzac. A superior dark red.

Officinalis Rubra. Dark red; fragrant. Very early. \$0.75 Officinalis Sanguinea plena. Very early dark red. In bloom \$1.00 each for Memorial Day.

PHLOX DIVARICATA

A variety of early flowering blue phlox.

Plants on this page \$0.25 each, \$2.50 doz., \$18.00 per 100, except as noted

Don't forget Holland Bulbs for your spring garden. Best to order when they are in bloom. Plant in the fall.

PHLOX PANICULATA

Phlox are among the very showiest and most valuable of all hardy plants, and, by growing a complete collection, they can be had in bloom from early June until late fall. 2 to 3 feet.

B. Comte. French purple.

Betty Lou. New attractive glowing orange scarlet.

Bright red.

Caroline Vandenburg. New. Enormous trusses of violet

blue. The nearest to blue in phloxes.

Comus. New. Clear cherry-red, overspread bright scarlet. E. I. Farrington. Soft salmon pink. An improved Elizabeth Campbell.

Enchantress. Salmon pink. Much better than E. Campbell.

Europe. White; decided crimson eye. Feuerbrand. Brilliant crimson-scarlet.

Jeanne d'Arc. Pure white; late. Jules Sandeau. Dwarf pure pink. La Vague. Mauve with carmine eye.

Leo Schlageter. New. Its brilliant scarlet blooms seem to glow with fire. Has a decided orange cast. Splendid habit. The best red Phlox in existence today.

Miss Lingard. White with pale pink center. Early.

Mrs. Jenkins. Beautiful clear white.

Mrs. Milly van Hoboken. New. Large soft pink.

Nichalas Flammel. Beautiful new red. Large flammel.

Nicholas Flammel. Beautiful new red. Large flowers. Bright carmine lake with crimson eye.

Painted Lady. Silver pink with red eye.

Pantheon. Brilliant rose, very effective.
R. P. Struthers. Bright, pinkish salmon, crimson eye.
Rheinlander. Beautiful salmon-pink.
Rijnstroom. Color of Paul Neyron rose; very large.

Riverton Jewell. Very deep pink with dark red eye. About 18 inches high.

Rosenkavalier. New. Large trusses of rose red. Does not fade. Mildew resistant.

Special French. Beautiful clear pink.

Thor. Deep salmon-pink.

Von Hochberg. Deep crimson.

PHLOX SUBULATA MOSS, or MOUNTAIN PINK

An early spring-flowering type, with pretty moss-like evergreen foliage, which, during the flowering season, is hidden under the masses of bloom. An excellent plant for the rockery, the border, and invaluable for carpeting the ground.

Alba. Pure white.

Alba. Pure white. G. F. Wilson. Soft lavender blue.

Rosea. Rose pink.

Vivid. Bright rosy red.

PHYSOSTEGIA FALSE DRAGON-HEAD

One of the most beautiful of our mid-summer flowering perennials, forming dense bushes 3 to 5 feet high, bearing spikes of delicate tubular-shaped flowers.

Virginiana. Bright but soft pink.

Vivid. New dwarf variety with deep pink flowers.

PINKS, Hardy Garden (See Dianthus)

Plants on this page \$0.25 each, \$2.50 doz., \$18.00 per 100, except as noted

PLATYCODON

BALLOON FLOWER, or JAPANESE BELL-FLOWER Grandiflorum. Deep blue cupped star-shaped flowers. Grandiflorum Album. A white-flowered form of the above.

PLUMBAGO LARPENTAE

LEADWORT

Dwarf and spreading. Covered with deep blue flowers during late summer.

POLEMONIUM reptans

JACOBS LADDER

Dwarf bushy plants with showy blue flowers in early spring.

PRIMULA PRIMROSE

Veris (Invincible Giant). Yellow. June and July. 18 inches. Japonica (Japanese Primrose). White, lilac, bright rose, deep pink. June and July. 18 to 24 inches.

Denticulata. Neat, hardy species from Himalaya. Flowers early. Pale violet. 9-12 inches tall.

Polyantha. Excellent strain with a fine range of color.

PULMONARIA saccharata.

LUNGWORT

Similar to Mertensia with pink flowers in early spring. Beautiful silvery spotted foliage. 12 inches high.

PYRETHRUM ROSEUM

PAINTED LADY

Hybridum. Red, pink, lavender, yellow. June. 3 to 4 feet.

Uliginosum (Giant Daisy)

Grows 3 to 4 feet high and is covered with large white daisylike flowers, 3 inches in diameter, from July to September.

RUDBECKIA

CONEFLOWER

Purpurea

Giant purple coneflower. Peculiar reddish purple flowers, with a very large brown cone-shaped center. July to October.

SALVIA

MEADOW SAGE

Azurea

A Rocky Mountain species. Grows 3 to 4 feet high, producing, during August and September, pretty sky-blue flowers in the greatest profusion.

SANTOLINA

LAVENDER COTTON

chamaecyparissus

Dwarf, sweet smelling plant with silver white foliage.

SAPONARIA

SOAP WORT

Ocymoides Splendens

A very useful plant for the rockery or the border, producing from May to August masses of attractive small bright rose flowers; 8 inches.

SCABIOSA

BLUE BONNET

Caucasica

A soft and charming shade of lavender. June to September.

SEDUM

STONECROP

Sieboldi

Tidy individual plants with broad grey leaves and showy pink flowers during August and September. Height, 6 inches. Spectabile "Brilliant"

Grows 18" tall, blooms late summer, being a bright amaranth-red.

Plants on this page \$0.25 each, \$2.50 doz., \$18.00 per 100, except as noted

ROCK SEDUM

The creeping forms are ideal for massing as a ground-cover in dry, exposed locations where other plants will not thrive, or for rock planting, while the Spectabile are effective in the open border or as a bedding subject.

Acre (Gold Moss)

Low, spready ground-cover completely obscured by a mass of golden yellow flowers during late May and June.

Album. A dwarf, spreading plant with thick, waxy foliage.

Pure white flowers in July.

Hispanicum. A neat and pretty little species. Tiny growths

with pink flowers.

Kamtschaticum. (Orange Stonecrop) Succulent, bright green foliage. Golden yellow clusters of flowers during July and August. Height, 6 to 9 inches.

Murale. A pretty and graceful dwarf species. Neat white flowers, pink center. Dark foliage.

More rapid-grow-(Stringy Stonecrop) Sarmentosum.

ing than S. acre, bright yellow flowers. June, July.

Sexangulare. (Hexagon Stonecrop) Very much like S. acre but with brown foliage. Vivid yellow flowers.

Prices for Rock Sedum \$0.15 each, \$1.50 per doz.

SEMPERVIVUM

HOUSELEEK

Interesting plants forming rosettes of succulent leaves.

Alberti. Bright red flowers of medium size. Height, 8 inches. Arachnoideum. (Spider Houseleek) Rosettes cobwebbed. Flowers pale purple.

Globiferum. (Globe Houseleek) Pale Very neat-growing habit. Height, 6 to 9 inches. Pale yellow flowers.

All Sempervivums, \$0.15 each, \$1.50 per doz.

SHASTA DAISIES

Chrysanthemum Maximum Alaska.

Large snowy-white flowers, in bloom continuously throughout the entire summer and fall.

SPIREA	ASTILBE
Betsy Cuperius	
Tall white flowers with pink center	.\$0.35 each
Ceres	
Spikes of a rosy lilac color	.\$0.35 each
Freule Van Den Bosch	
Compact flower spikes of a dark pink color	.\$0.35 each
Grandis Rosea Maxima	
Creamy white with pink centers. 6 feet	.\$0.35 each
Marguerite Van Rechteren	
Bright red, tinged with dark lilac	.\$0.35 each
Meta Immink	
A delightful pink color	.\$0.35 each
Salland	

Stems of a fine red color, growing over 6 feet high. A very decorative novelty. Award of merit R. H. S. of Holland. \$0.50 each.

STATICE latifolia GREAT SEA LAVENDER Immense heads of purplish blue flowers, July and Aug.

STOKESIA CYANEA CORNFLOWER ASTER Cærulea Beautiful light blue.

SWEET WILLIAM

Assorted Crimson, scarlet, white, pink, etc. June.

Plants on this page \$0.25 each, \$2.50 doz., \$18.00 per 100, except as noted

THERMOPSIS caroliniana CAROLINA LUPIN Yellow, pealike flowers about 2 feet tall in June and July.

WOOLLY THYME CREEPING THYME WHITE MT. THYME lanuginosus serpyllum serpyllum album serpyllum coccineum

Plants are covered with crimson flowers.

TRADESCANTIA virginica **SPIDERWORT** Blue flowers all summer. Does well in shade.

TRITOMA RED-HOT POKER Pfitzeriana Orange-scarlet. August to October. 3 feet.

TROLLIUS GLOBE FLOWER

\$0.35 each, \$3.50 dozen

Large, bright yellow, globular flowers. Europæus

Fine yellow blooms.

Ledebori Rich orange.

Ledebori Golden Queen. Golden flowers with yellow centers.

Orange Globe. Orange yellow, buttercup-like blooms. May to August.

VALERIANA SPURRED FLOWER

Officinalis (Hardy Garden Heliotrope)

Produces showy heads of rose tinted white flowers during June and July, with strong heliotrope odor.

VIOLAS

TUFTED PANSIES

Beauty of Larone. New. Extremely large, deep violet flowers 2 inches across. Bushy, compact habit. Ideal for rockeries.

Potted Plants 35 cents each. \$3.50 per doz.

Imperial Blue. Large flower in profusion on long stems.

Wedgewood. Dark blue. Large flower on long stem.

Jersey Gem. 8 inches. An improved variety with showy violet-blue flowers which are produced more freely and over a longer season than most kinds.

VERONICA SPEEDWELL

filiformis Is an evergreen flowering ground-cover. rich, fluffy masses of light-green foliage; small, rounded leaves; small, starry, white-and-china-blue flowers.

Flowers blue in July. Foliage white and woolly. Incana. Fine rock plant.

Longifolia subsessilis

A pretty species with blue flowers produced on spikes 1 to $1\frac{1}{2}$ feet long, continuing in bloom the entire summer.

Rupestris. Rock Speedwell

A fine rock plant 3 to 4 inches high. Covered in June with bright blue flowers.

Spicata Fine border plant, about 18 inches high, producing spikes of bright blue flowers in summer.

Plants on this page \$0.25 each, \$2.50 doz., \$18.00 per 100, except as noted



PERENNIALS FOR ROCK GARDENS

Ajuga reptans Alyssum saxatile Anchusa myosotidiflora Anemone Hupehensis Arabis alpina Armeria maritima Aubretia deltoides Campanula carpatica Campanula rotundifolia Cerastium tomentosum Cheiranthus Allioni Chrysanthemum Glory of Seven Oaks Dianthus deltoides Dianthus plumarius Dicentra eximia Geum, Mrs. Bradshaw Gypsophila repens Heuchera sanquinea Iberis sempervivum Iris cristata Linum perenne Lychnis viscaria splendens

Mazus rugosus Myosotis palustris semperflorens Nepeta Mussini Papaver, Iceland Pulmonaria saccharata Phlox divaricata Phlox subulata Polyanthus, yellow Primula japonica Primula yeris Saponaria ocymoides Scabiosa japonica Sedum acre Sedum album Sedum murale Sedum sexangulare Statice latifolia Thymus Veronica filiformis Veronica incana Veronica pectinata rosea Viola, Jersey Gem

EVERGREEN SHRUBS for the ROCK GARDEN

COTONEASTER

(Rock Spray) DAPHNE cneorum

ANDROMEDA floribunda EUONYMUS radicans kewensis PACHISTIMA canby PACHYSANDRA terminalis VINCA minor

EVERGREEN TREES for ROCK GARDENS

JUNIPER. Chinensis Procumbens JUNIPER, Hibernica JUNIPER, Stricta JUNIPER, Tamariscifolia PICEA, Excelsa Pygmea PICEA, Glauca Conica

TAXUS, Canadensis Stricta TAXUS, Columnaris
TAXUS, Cuspidata Nana
TAXUS, Media Hicksii
THUYA, Little Gem
THUYA, Umbraculifera

FRUIT TREES

APPLES	Standard	Each	10
2 yr.,.		\$0.90	\$ 8.00
3 yr.,.		1.00	9.00
Prices for quantity on application.			

SUMMER VARIETIES

Red Astrachan. Red, large. August. Yellow Transparent. Pale yellow, good. August.

AUTUMN VARIETIES

Fall Pippin. Greenish yellow, large. November. Fameuse or Snow. Crimson. November to January. Gravenstein. Red-striped, large. October. Porter. Yellow. Sweet Bough. Yellow. Wealthy. Deep red, white flesh.

WINTER VARIETIES

Baldwin. Red, large.
Cortland. A beautiful red; larger than McIntosh and ripening a month later.
Delicious. Large, red.
McIntosh Red. One of the best, red; November, February.
Northern Spy. Yellow and red; large.
Rhode Island Greening. Greenish yellow; large.
Roxbury Russet. Medium to large. December to June.
Talman Sweet. Yellow, medium size. November to April.

DWARF APPLES

Dwarf apple trees have the advantage of growing low, fruiting early, may be planted as close as 8 feet apart each way.

Each 10

3 years old.....\$1.00 \$9.00

Cortland McIntosh
Fall Pippin R. I. Greening

CRAB APPLES

6 to 7 feet.....\$1.00 **Hyslop.** Dark crimson; large. **Transcendent.** Red.

CHERRIES

	Each 10
6 to 7 feet	\$1.00 \$ 9.00
SWEET	SOUR
Bigarreau. Black.	Early Richmond. Red.
Black Tartarian. Black.	Montmorency. Red.
Gov. Wood. Red on white.	
Windsor. Dark.	
Yellow Spanish. White.	

PEACHES

Each -10 5 to 6 feet.....\$0.5 Varieties: In the order of their ripening.\$0.50 \$ 4.50

Carman. White with red cheek.

Champion. White and red.

Crawford Early. Yellow.

Belle of Georgia. White with red cheek.

Golden Jubilee. Yellow.

Elberta. Yellow.

J. H. Hale. Yellow. Crawford Late. Yellow.

PLUMS

No. 1 Grade.....\$1.00 \$ 9.00

JAPANESE PLUMS

Abundance

One of the best Japanese plums. Medium size, rich, bright cherry red with distinct bloom and highly perfumed. Flesh yellow, juicy, tender and excellent quality.

Burbank

Large, nearly globular; clear cherry-red with a thin lilac bloom; flesh deep yellow, sweet, meaty, and quite firm; tree vigorous.

Red June

Fair size and quality. Vermilion tinted. Productive. Ripens before Abundance.

EUROPEAN PLUMS

Bradshaw

Very large, dark violet-red. Flesh yellowish-green, juicy and pleasant.

Damson

Medium size; blue; flesh juicy, tender, sweet; reliable grower. Fine for preserving.

German Prune

Medium, oval, purplish-blue. Flesh rich, juicy and of high flavor.

Lombard

Violet-red. Fruit juicy and Medium, roundish-oval. pleasant, adhering to the stone.

PEARS

PEAR TREES Standard

No. 1 Grade.....\$1.00 \$ 9.00

Anjou. Winter.
Barlett. Late Summer.
Bartlett. 3 yr..........\$1.75
Clapp's Favorite. Summer.

Seckel. Fall.

Sheldon.

Beurre Bosc

5 to 6 feet.....\$1.50

PEARS Dwarf

3 years old.....\$1.00 \$ 9.00

Bartlett, Clapp's Favorite, Seckel.

GRAPE VINES

Each 10 2 year.....\$0.35 \$3.00 3 year........................50 4.00

Brighton. Red.

Caco. Red.

Concord. Black.

Delaware. Red. Diamond. White.

Green Mountain. White.

Moore's Early. Black.

Niagara. White. Worden. Black.

ASPARAGUS

WASHINGTON

2 year (\$10.00 per 1000)............ \$0.25 \$1.50

About 150 plants make a good bed for the average family. Plant 1 foot apart, in rows 3 feet apart. Dig trenches 15 inches apart, putting manure in bottom. Plant 8 inches below the surface and cover 3 inches deep. Hill up next year.

BLACKBERRIES

12 100 \$1.00 \$6.00

Eldorado. Extra fine and very hardy, large, sweet berry.

Mersereau.

Extra large; brilliant black, retaining that color, sweet, rich and melting, without core; remarkably strong grower; producing stout, stocky canes.

Snyder.

Medium size; sweet and melting, with no hard, sour core.

RASPBERRIES

 12
 100

 Transplants.....
 \$1.00

 \$6.00

Chief.

Early, very hardy and most productive of red raspberries. Fruit is firm and the flavor is delicious:

Columbian. Purple fruit, delicious for table.

Cuthbert. Medium to large, red, sweet.

Cumberland. Black cap.

Herbert.

A commercial Raspberry. Large, oblong; bright red and handsome; very sweet and juicy.

Latham.

This variety is a strong grower, hardy and very productive. Fruit is of large size, deep red in color and of delicious flavor.

St. Regis Everbearing.

Producing abundantly throughout the summer; large, bright crimson berries.

RHUBARB

STRAWBERRIES

GREEN MOUNTAIN EVERBEARING STRAWBERRY

A New Improved Everbearing Strawberry Patent Received from United States Patent Office. Produces an enormous crop throughout the summer and fall. A dark red berry of excellent flavor, fruiting continuously. The flavor improves as the season advances. A quart basket picked on Oct. 5th of field run size contained forty berries showing its large size. Plants fruit heavily in the fall between Sept. 15 and Oct. 15, berries measuring $1\frac{1}{2}$ to $1\frac{5}{8}$ inches long. A strong grower, healthy and immune from disease. The best Everbearing Strawberry for the home garden.

\$1.50 per 25 4.00 " 100 \$25.00 " 1000

AGRICULTURAL LIME

Lime is used to correct soil acidity. Most plants with the exception of broad-leaved evergreens thrive best in a neutral soil. Apply agricultural lime when the soil is sour.

50 lb. bag 100 lb. bag 1 ton \$ 0.75 1.00 16.00

ANCO BRAND LAWN GRASS SEED

Past experience with this grass seed has demonstrated that there is no better lawn grass sold. Clean seed means a clean lawn. A good lawn is a pride to any home owner.

1 lb. package, 3 lb. package, 5 lb. package,	\$0.40 1.10 1.75 100 lb. bag,	10 lb. bag, 20 lb. bag, 50 lb. bag, \$26.00	\$ 3.25 6.00 14.50
FANCY WHITE CLOVER			

\$0.60 3 lb. package, \$1.60 SYLVAN SHADY SPOT

1 lb., \$0.65 3 lbs., 1.75

1 lb. package,

BONE MEAL

10 lbs.,	\$0.50	50 lbs.,	\$1.75
25 lbs.,	1.00	100 lbs.,	3.00

PEAT MOSS

For Garden, Home, Nursery and Greenhouse

1/4 bale, 1/2 bale, \$1.25 1.75 1 bale, 10 bales, 3.00 27.50

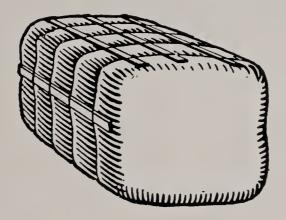
Approximate Areas Covered by Ground Peat Moss

1 bale covers

1 inch deep '250 sq. ft.

2 inch deep 125 sq. ft.

3 inch deep 80 sq. ft.



HINSDALE LEAF MOULD

A Fine Textured Humus which is neither alkaline or acid. Free from weed seeds and any odor which makes it pleasant to handle. Prevents heavy soil from baking and consolidates sandy soils so that they retain moisture. A fine material to top-dress your lawn with.

1 bag— $2\frac{1}{2}$ bushels 20 bags

\$2.50 2.30 ea.

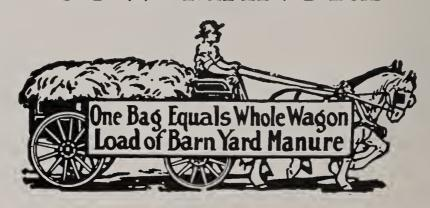
PREMIER POULTRY MANURE



A very valuable natural manure, easy to handle, put up in bags in dry pulverized form ready for lawn and garden work. Free from weed seeds.

25 lb. Bags, \$1.00 500 lbs., \$14.00 50 lb. Bags, 1.75 1000 lbs., 27.00 100 lb. Bags, 3.00 2000 lbs., 50.00

WIZARD BRAND COW MANURE



Cannot be excelled for mulching and top-dressing lawns, perennial beds and shrubbery on sandy soil. Safe and effective wherever plant food and humus are needed.

25 lb. Bag,	\$ 1.00
50 lb. Bag,	1.75
100 lb. Bag,	3.00
$\frac{1}{4}$ Ton,	14.00
$\frac{1}{2}$ Ton,	25.00
1 Ton,	48.00



We recommend this well-known brand of genuine Sheep Manure. Highly concentrated, sterilized, with all weed seeds killed in the drying process.

5 lb. carton,	\$0.35	100 lb. bag,	\$ 3.00
10 lb. carton,	.60	$\frac{1}{4}$ ton,	12.00
25 lb. bag,	1.00	$\frac{1}{2}$ ton,	23.00
50 lb. bag,	1.75	1 ton,	45.00

VIGORO Complete plant food

VIGORO is a scientifically formulated plant food. It gives your grass, flowers, shrubbery, trees and garden plants the necessary nourishments in just the right proportion to produce the maximum growth and beauty.

-	
100 lb. bag,	\$4.50
500 lbs. or more, per 100 lbs.,	4.00
50 lb. bag,	2.75
25 lb. bag,	1.60
10 lb. carton,	.85
5 lb. carton,	.50
12 oz. carton,	.10

INSECTICIDES AND FUNGICIDES

Those insecticides marked * can be shipped parcel post. All others must be sent express or freight collect, unless within our truck delivery limits.

Ant Traps

25 cents each 4 for 89 cents



Destroys
Sweet
and Grease
Eating Ants

BLACK LEAF 40 (Sulphate of Nicotine)

Destroys aphis, thrips, etc., without injury to foliage. Dilute 1 oz. in 6 gals. or ½ lb. in 50 gals. of water. Paint roosts in hen houses to destroy the deadly lice.

1 oz., \$0.35 1 lb., \$ 2.25 5 ozs., 1.00 10 lbs., 10.75

BOWKER'S ARSENATE OF LEAD (Paste)

For killing all external-chewing insects. Use two to four pounds of the paste to fifty gallons of water.

1 lb., \$0.30 25 lbs., \$4.00 5 lbs., 1.25 50 lbs., 6.50 100 lbs., \$10.00

BOWKER'S POWDERED BORDEAUX MIXTURE

A powerful fungicide for control of blights, rusts and rots on vegetable crops. Fine, light and fluffy, Bowker's Bordeaux mixes easily and completely. Covers evenly and sticks well to foliage. 8 level teaspoons to the quart, or 8 lbs. to 50 gals. of water gives a standard 4-4-50 mixture.

1 lb., \$0.25 4 lbs., \$0.80 24 lbs., \$4.32

*CUTWORM KILLER

A sweetened, cereal base material which, spread on the ground near the young plants, is attractive but sure death to the cutworms.

1 lb., \$0.25 $2\frac{1}{2}$ lbs., \$0.60 5 lbs., \$1.10

POMO GREEN WITH NICOTINE

A prepared "Massey Dust" of a leaf green color with nicotine to control the prevalent aphis, black spot and mildew on Roses, and rust on Carnations and Snapdragons.

1 lb., \$0.75 5 lbs., \$3.00

Effective against Aphids, Leaf Hoppers, Cucumber Beetles, Cabbage Worms, Thrips, Cut-worms, Caterpillars, Mexican Bean Beetles — in fact, most chewing or sucking plant insects.

Economical — The most highly concentrated Pyrethrum Soap Spray on the market. Assuring low cost per spray gallon.

Non-poisonous — Harmless to man, pets, livestock and birds. Non-toxic to soil — may be used freely on tender foliage — no unpleasant odors or dangerous fumes — will not clog nozzles.

*RED ARROW

Being non-poisonous, when used on fruits and vegetables eliminates the expensive washing process.

Ounce,

\$0.35

3½ ozs.,

\$1.00

Dilution 1-200: For Harlequin Cabbage Bugs, Japanese Beetle, Mealy Bugs, Red Spider.

Dilution 1-400: For Asparagus Beetle, Aster Beetle, Cucumber Beetle, Mexican Bean Beetle, Rose Chafer, Squash Bug.

Dilution 1-600: For Leaf Hoppers, Thrips, Flies.

Dilution 1-800: For Plant Lice.

To Kill Fleas on Cats and Dogs. Add 1½ teaspoonfuls of Red Arrow per gallon of warm water and wash thoroughly with any good toilet soap. Rinse with clean water. Red Arrow is perfectly harmless and is actually soothing to the skin.

TRI-OGEN

A complete Rose protection against plant insects and diseases. Conquers mildew. Controls black spot. Assures luxuriant foliage and bloom. One Kit for \$1.50. Makes sixteen quarts.

Applied once a week

Protects 12 to 20 Roses for the season

VOLCK

Insects and diseases that have been successfully controlled with VOLCK are Red Spider, Cyclamen Mite, White Fly, Aphis (Green Fly), Thrips, Mealy Bugs, Scales, Chrysanthemum Midge, Mildews and Rusts.

VOLCK is packed in convenient sizes:

 $\frac{1}{2}$ pt. cans, \$0.35 1 qt. cans, \$1.00 1 pt. cans, .75 1 gal. cans, 3.00



All-Leather DIRT-PROOF Durable
SOFT AS KID Easy to Wear WASHABLE

Being all-leather, Eezy Wear gloves give complete protection against dirt, scratches, bruises, stains, infection. Yet their amazing softness and pliability, the result of a special processing, make them extra comfortable. Cling to the hands and practically give you BAREHAND FREEDOM.

Economical, too—outwear 6 pairs of ordinary fabric gloves, are washable and can be used the year round for GARAGE, HOUSE-WORK, PAINTING, YARD, FURNACE, ETC. Sizes for WOMEN (small, medium, large) and MEN (small, medium, large). A real value at 75 cents a pair, postpaid. (2 prs. \$1.40.)



