
### Historic, archived document

Do not assume content reflects current scientific knowledge, policies, or practices.

. .

# **Ornamental Plants**

# FOR IMMEDIATE EFFECTS



### PRICE LIST For the Spring of 1939

## GARDENS OF THE BLUE RIDGE

E. C. ROBBINS, Nurseryman

ASHFORD, McDowell County, NORTH CAROLINA

#### NATIVE DECIDUOUS TREES AND SHRUBS

NOTE: XX for Specimens. All stock will be balled and burlapped where necessary.

WHATA HACASSATA.			
	Each Rate 1-14	100 Rate 15-249	1,000 Rate 250 & Over
ACER DASCARPUM. Silver Maple			
7 to 8 ft	.90	.65	
$1 \text{ to } 2 \text{ ft.} \dots \dots$	.35	.20	
$2 \text{ to } 3 \text{ ft.} \dots \dots$		.36	
AESCULUS OCTANDRA. Yellow Buckeye	• 20	.00	
$1 \text{ to } 2 \text{ ft.} \dots \dots$	.25	.15	.12
2  to  3  ft.	.40	.25	.21
3  to  4  ft.		.35	
ALBIZZIA JULIBRISSIN. Silk Tree			
3 to $4$ ft	.60	.45	
$4 \text{ to } 6 \text{ ft.} \dots \dots$	.80	.60	
$6 \text{ to } 8 \text{ ft.} \dots \dots$	1.00	.70	1 05
8 to 10 ft	1.60	1.35	1.25
ALNUS VIRIDIS. European Green Alder	65	50	
2 to 3 ft	.65	.50	
AMELANCHIER LAEVIS. Allegheny Shadblo		15	
4 to 12 in	.22	.15	
1 to 2 ft	.30	.24	.21
2 to 3 ft	.45	•35	
4 to 6 ft	.80	.65	
ARONIA MELANOCARPA. Black Chokeberry			
$1 to 2 ft. \ldots \ldots \ldots \ldots$	.35	.24	
2 to 3 ft	.45	<b>.</b> 38	.34
3 to 4 ft. X Strong	.65	.50	
AZALEA ARBORESCENS. Sweet White Azale			
18 to 24 in. X heavy clumps B&B	1.85	1.60	
2 to 3 ft. XX heavy clumps B&B	2.70		
3 to 5 ft. XXX heavy clumps B&B	4.90		
AZALEA ATLANTICA. Dwarf Coast Azalea			
6 to 12 in. B&B	.60	.45	
AZALEA CALENDULACEA. Flame Azalea			
9 to 18 in	•55	•45	.40
18 to 24 in. X heavy clumps B&B .		1.00	.90
2 to 3 ft. X heavy clumps B&B	1.50	1.30	1.20
3 to 4 ft. XX heavy clumps B&B		1.70	
2 to 4 ft. Strong Collected B&B		.85	.80
Cut-back clumps (Roots) for growing on.	.36	.24	.21
BARGAIN ASSORTM		<b>₽ĊᲝ</b> Ŧ <b>₼</b> Ň	
100 Trees and Shru			
AZALEA CANESCENS. Piedmont Azalea			
1 to 2 ft. clumps B&B	1.20	• 90	.80
2 to 3 ft. X Clumps B&B	1.60	1.40	1.30
Cut-back clumps (Roots) for growing		.40	.36
on.			
AZALEA NUDIFLORA. Pinxter Bloom			
6 to 12 in	. 60	.45	.40
1 to 2 ft. Clumps B&B		.90	.85
2 to 3 ft. Clumps B&B	•	1.20	
Cut-back clumps (Roots) for growing c		.28	.24

1

(2)

V

C

ş

· ✓ ✓

1	Each Rate		
AZALEA VASEYI. Pink-shell Azalea	1-14	15-249	250 & Over
6 to 12 in.	.45	.30	.26
1 to 2 ft. Strong Plants B&B	1.00	.80	• 20
2 to 3 ft. X Heavy B&B	1.75	1.40	1.30
3 to 4 ft. X Heavy B&B	2.25	1.85	1.75
4 to 5 ft. XX Heavy B&B	3.60	2.90	<b>T</b> •10
AZALEA VISCOSA. Small White Swamp Aza		2.30	
1 to 2 ft. Clumps B&B		05	
BENZOIN BENZOIN. Spice Bush	1.00	.85	
	45	.35	~
1 to 2 ft	.45	.00	
	1 95	•90	
6 to 8 ft	1.25		
BETULA LUTEA. Yellow Birch	2.00	1.60	
	00	Ro	
4 to 6 ft	.90	•70	
CARPINUS CAROLINIANA. American Hornbe			
8 to 10 ft	2.30		
CERCIS CANADENSIS. American Redbud	45		
$2 \text{ to } 3 \text{ ft.} \dots \dots$	.45		
6 to 8 ft	1.35		
CHIONANTHUS VIRGINICA. White Fringe T			
6 to 12 in	.30	.20	.16
1 to 2 ft	.50	.36	.33
	.75	.60	
	1.25	1.00	
$4 \text{ to } 6 \text{ ft.} \dots \dots \dots \dots \dots \dots \dots$	1.45	1.25	
CLETHRA ALNIFOLIA. Summersweet			
2 to $3$ ft	.65	.50	
3 to $4$ ft	•90		
COMPTONIA ASPLENIFOLIA. Sweetfern			
18 to 24 in	•50	.35	
CORNUS FLORIDA. Flowering Dogwood			
3 to $4$ ft	1.00	.90	
4°to 5 ft	1.50	1.30	
5 to $6$ ft B&B	1.85	1.60	
6 to 8 ft. B&B	3.00	2.70	
8 to 12 ft. Heavy B&B	5.00	4.50	
CORNUS FLORIDA RUBRA. Red-flowering D	-		
$4 to 5 ft. B\&B \ldots \ldots \ldots \ldots$	2.50	2.25	
5 to 6 ft. B&B	3.75	3.25	
6 to 7 ft. B&B	5.25	4.60	
7 to 8 ft. B&B	7.50	7.00	
8 to 10 ft. B&B	10.00	9.00	
10 to 12 ft. B&B	14.00		
CRATAEGUS COCCINEA. Thicket Hawthorn			
2 to 4 ft	.50		
CRATAEGUS PUNCTATA. Dotted Hawthorn			
$1 to 2 ft. \ldots \ldots \ldots \ldots \ldots$	.45		
CYTISUS SCOPARIUS. Scotch Broom			
2 to 3 ft. B&B	.90	.70	
$3$ to $4$ ft. B&B $\ldots$ $\ldots$ $\ldots$		1.20	
DIERVILLA SESSILIFOLIA. Southern Bush			
3 to $4$ ft	.75	.55	
DIERVILLA TRIFIDA. Dwarf Bush Honeysu			
6 to 12 in	.35	.25	
FORSYTHIA SUSPENSA. Weeping Forsythia			
$3$ to $4$ ft. X Strong $\ldots$	.70	.55	
2 to 3 ft	.60	.40	

	Each Rate	100 Rate	1,000 Rate
	1-14	15-249	250 & Over
HALESIA TETRAPTERA. Silver Bell			
5 to 6 ft	.90	.65	
HAMAMELIS VIRGINIANA. Common Witch-Haze			
4 to 6 ft			
HYDRANGEA ARBORESCENS GRANDIFLORA. Hill			
	.45	.27	
HYDRANGEA PANICULATA GRANDIFLORA. Large		-	
1 to 2 ft. Strong			.18
2 to 3 ft. X Strong	50	.40	.36
HYDRANGEA RADIATA. Silverleaf Hydrangea		. 20	.00
2 to 3 ft		.45	
HYPERICUM DENSIFLORUM. Common St. John'		. 490	
l to 2 ft		10	15
		.18	.15
2 to 3 ft	.50	.35	.30
HYPERICUM PROLIFICUM. Shrubby St. John			
1 to 2 ft		.15	.12
2 to 3 ft		.30	.22
3 to $4$ ft	.50	.35	.30
ILEX MONTICOLA. Mountain Winterberry			
3 to 4 ft			
4 to 6 ft. X heavy	1.50	1.30	
ILEX VERTICILLATA. Common Winterberry			
6 to 12 in	.35	<b>.</b> 25	•
4 to 5 ft	<b>.</b> 85		
LARIX LARACINA. American Larch			
4 to 6 ft. B&B	1.25	.90	
6 to 8 ft. B&B		1.30	
8 to 10 ft. B&B			
LYONIA LIGUSTRINA. He-Huckleberry			
	•70	.50	
MAGNOLIA ACUMINATA. Cucumber-Tree	••••		
1 to 2 ft	.40	.30	
2 to 3 ft	.65	.50	
OSTRYA VIRGINIANA. American Hop Hornbea			•
6 to 8 ft	1.40		
PHOTENIA SERRULATA. Low Photenia	1.410		
$3 \text{ to } 5 \text{ in.} \dots \dots \dots \dots \dots \dots \dots \dots$	.40	.27	.24
OXYDENDRUM ARBOREUM. Sourwood	. 10	• 61	• 6 *
	50	75	.30
$2 \text{ to } 3 \text{ ft.} \dots \dots$	.50	.35	
	.60	.45	.40
4 to 5 ft	.90	.70	
5 to 6 ft	1.00	.80	
6 to 8 ft	1.50	1.30	
PRUNUS MARITIMA. Beach Plum			
3 to $4$ ft	.70		
QUERCUS ALBA. White Oak			
6 to 12 in	.20	•09	•08
1 to 2 ft	.36	.22	.20
2 to 3 ft	.45	•35	.32
QUERCUS PHELLOS. Willow Oak			
1 to 2 ft	.35	.21	
2 to 3 ft	•50	.40	
3 to 4 ft	.70	•55	
QUERCUS PRINUS. Chestnut Oak			
2 to 3 ft	.60	.45	
RHODORA CANADENSIS. Rhodora			
9 to 12 in	.60	.45	
6% Discount, Including Free			q
of procents' Incruiting LIS	- THOUTHR	on orgit order.	<b>.</b>

HARDY PLANTS	OF THE BLUE	RIDGE MOUN	TAINS 4
	Each Rate 1-14	100 Rate 15-249	•
RHUS CANADENSIS. Fragrant Sumac			
1 to 2 ft	.45	•36	
2 to 3 ft. Strong	•65	•50	
4 to 5 ft. X Strong	•90		
RHUS COPALLINA. Shining Sumac	50		
2 to 3 ft	.50	.35	
3 to 4 ft	.75	00	00
1 to 2 ft. Collected RHUS GLABRA. Smooth Sumac	.20	•09	•08
$2 \text{ to } 3 \text{ ft.} \dots \dots \dots \dots$	.45		
RHUS TYPHINA. Staghorn Sumac	• •		
6 to 8 ft	.80	• 60	
ROBINIA HISPIDA. Rose Acacia			
1 to 2 ft	.45	<b>.3</b> 0	
2 to 3 ft	.60	.45	• 40
ROSA CAROLINA. Swamp Rose			
2 to 3 ft. X Heavy	•65	•50	
ROSA SETIGERA. Prairie Rose			
2 to 3 ft	.35	.25	.20
RUBUS ODORATUS. Flowering Raspberry			
1 to 2 ft	.25	.16	4
2 to 3 ft	.35	.24	
SORBUS AMERICANA. American Mountain		40	
$1 \text{ to } 2 \text{ ft} \dots \dots$	•50 65	• <b>4</b> 0	
2 to 3 ft	•65 •90	•50 •70	
4  to  5  ft.	1.20	1.00	
STEWARTIA PENTAGYNA. Mountain Stewar		1.00	
1 to 2 ft	.60	•40	
2 to 3 ft	.90	.70	
3 to 4 ft. B&B	1.20	.90	
4 to 5 ft. X heavy B&B	2.00	1.70	
VACCINIUM PALLIDUM. Blue Ridge Bluet	oerry		
1 to 2 ft. Clumps	.60	•45	.40
2 to 3 ft. Heavy clumps B&B	•75	.55	.50
3 to 4 ft. X Heavy clumps B&B.	• 90	•65	.60
VACCINIUM STAMINEUM. Deerberry	<u>co</u>		
18 to 24 in. B&B	.60		
VIBURNUM CASSINOIDES. Withe-rod 2 to 3 ft	.60	.45	.40
3 to 4 ft. X heavy.	.90	.70	. 10
4 to 6 ft. X heavy	1.10	.80	
6 to 8 ft. X heavy	1.50	1.20	
VIBURNUM DENTATUM. Arrowwood.			
1 to 2 ft	.35	.20	.18
2 to 3 ft. X Strong	.45	.25	.22
3 to 4 ft. X Strong Bushy	.55	.40	.35
4 to 5 ft. XX clumpy	.65	.50	.40
VIBURNUM LENTAGO. Nannyberry			
2 to 3 ft	•55	.42	
3 to 5 ft. X Strong	•65	.50	
WEIGELA EVA RATHKE. Red Weigela	40	<b>7</b> 0	
$1 \text{ to } 2 \text{ ft.} \dots \dots$	.40	.30	
2 to 3 ft. Strong	.50	.40	
WEIGELA ROSEA. Pink Weigela 2 to 3 ft.	.50	.40	
3 to $4$ ft. X Strong.	.60	.50	
A AO Z TA® Y DATOURS			

5 E. C. ROBBINS, ASE	FORD, NORTH	CAROLINA	
	Each Rate	100 Rate	1,000 Rate
		15-249	
ZANTHORHIZA APIIFOLIA. Yellow-root		20 - 20	
	.20	•08	.07
6 to 12 in. Strong		.22	.20
12 to 18 in. Strong Clumps		.40	.36
HARDY NATIVE EVER	GREEN TREES	AND SHRUBS	
ABIES CONCOLOR. White Fir		10	
6 to 12 in		.12 .25	.23
1 to 2 ft	.40 1.20	.90	.80
$3 \text{ to } 4 \text{ ft. } B\&B \ldots \ldots \ldots \ldots$		1.25	•00
ABIES FRASERI. Fraser Fir	1.00	1	
6 to 12 in. Seedlings	.10	.04	.03
2 to 3 ft. B&B		.70	.60
$3 \text{ to } 4 \text{ ft. } B\&B \ldots \ldots \ldots \ldots$			
4 to 6 ft. B&B			1.60
6 to 8 ft. B&B	3.00	2.60	2.50
8 to 10 ft. B&B			
AZALEA HINODEGIRI. A Compact Evergre			ers
6 to 8 in. Strong clumps	-		
BUXUS SEMPERVIRENS. Common Box			
12 to 18 in. B&B	1.45	1.20	
18 to 24 in. Heavy B&B		2.40	
2 to 3 ft. XX Heavy B&B		4.00	
3 to 4 ft. XX Heavy B&B	7.50	7.00	
BUXUS SUFFRUTICOSA. Old English Box			
6 to 9 in. X Stocky	<b>.</b> 85	.70	.60
9 to 12 in. X Stocky B&B	1.75	1.55	1.45
12 to 18 in. XX Stocky B&B	3.20	2.90	
18 to 24 in. XX Stocky B&B	4.50	4.00	
CEDRUS DEODARA. Deodar			
5 to 6 ft. B&B	3.75		
6 to 8 ft. B&B	7.50		
CHAMAEDAPHNE CALYCULATA. Leatherleaf			
18 to 24 in	•60	.40	
ILEX GLABRA. Inkberry			
1 to 2 ft. B&B		1.20	1.10
2 to 3 ft. B&B	1.85	1.60	
ILEX OPACA. American Holly	0E	50	
$1 \text{ to } 2 \text{ ft.} \dots \dots$	•65	.50	
2 to 3 ft. B&B	1.50	1.25	
3  to  4  ft. B&B	3.50	3.00	
4 to 6 ft. B&B	4.75	4.25	
8 to 10 ft. B&B	10.00		
JUNIPERUS HIBERNICA. Irish Juniper	15.00		
	1.00	90	
$4 \text{ to } 5 \text{ ft. } B \& B \qquad \dots \qquad$	3.50	.80 3.00	
$5$ to 6 ft. B&B $\ldots$	<b>4.</b> 50	0.00	
6 to 8 ft. B&B	5.00		
8 to 10 ft. B&B	7.00		
JUNIPERUS PFITZERIANA. Pfitzer's Jun			
12 to 18 in. B&B	1.70		
	2.00	1.70	
2 to 3 ft. B&B.		2.60	
JUNIPERUS SABINA. Savin		~~~~	
12 to 15 in. B&B	.50		

	Each Rate	100 Rate	1,000 Rate
	1-14	15-249	250 & Over
ALMIA ANGUSTIFOLIA. Lambkill		<u> </u>	
12 to 18 in. B&B	.70	•60	
$4 \text{ to } 6 \text{ in.} \dots \dots \dots \dots \dots \dots$	.30	.18	.16
6 to 12 in. Bushy	.40	.24	.21
4 to 12 in. Strong Collected	.10	.06	.05
Seedlings.	•=•	•••	
12 to 18 in. X Heavy Clumps B&B	1.10	<b>.</b> 85	.75
18 to 24 in. XX Heavy Clumps B&B.	1.35	1.00	.90
2 to 3 ft. XX Heavy Clumps B&B	2.25	1.70	1.60
3 to 4 ft. XXX Heavy Clumps B&B .	2.75	2.30	2.20
to 2 ft.Strong Collected Clumps Ba		• 65	.50
to 3 ft. X Heavy Collected Clumps B&B	1.10	.80	.70
to 4 ft. XX Heavy Collected Clumps B&B		1.40	1.30
to 5 ft. XX Best quality Collected Clumps B&B	1 2.75	2.00	1.90
ARLOAD BARGAIN OFFER: 500 Kalmia I lumps. Spread equal to height and	well feather		
EIOPHYLLUM BUXIFOLIUM. Box Sand My 4 to 6 in. Strong Clumps B&B	•40	.30	.27
6 to 9 in. X Strong Clumps B&B.	.50	.40	.35
12 to 18 in. Heavy Clumps B&B	.90	.70	
EIOPHYLLUM BUXIFOLIUM PROSTRATUM.			
4 to 6 in. Strong Clumps B&B	.50	.35	.30
6 to 12 in. X Strong Clumps B&B.	.60	.40	
EUCOTHOE AXILLARIS. Downy Leucotho			
6 to 12 in	•55	.36	
EUCOTHOE CATESBAEI. Drooping Leuco		00	10
6 to 12 in	.30	.20 .45	.18 .40
2 to 3 ft. X Heavy Clumps B&B .	.60 1.10	•40	•+0
Extra quality Cut-back (Roots) for		.24	.20
growing on.			
IGUSTRUM LUCIDUM. Glossy Privet			
3 to 4 ft. Heavy	1.35	1.20	
AGNOLIA GLAUCA. Sweetbay			
1 to 2 ft	.35	.25	.22
2 to 3 ft. X heavy B&B	1.50		
3 to 5 ft. X heavy B&B	2.00		
AGNOLIA GRANDIFLORA. Southern Magno			
3 to 4 ft. X heavy B&B ANDINA DOMESTICA. Japanese Nanding	2.50		
$6 to 12 in \dots $	.45	.35	
1 to 2 ft. B&B	.75	.55	
2 to 3 ft. X heavy B&B	1.35	1.00	
3 to 4 ft. XX heavy B&B	1.75	1.45	
PIERIS FLORIBUNDA. Mountain Andromed			
8 to 12 in. Clumps B&B	1.10	.85	
12 to 18 in. Heavy Clumps B&B	1.60	1.40	
18 to 24 in. Heavy Clumps B&B	2.00	1.65	
XX Cut-back clumps (Roots) for	.75	.60	•50
growing on. Already established in	Nursery.		
and the second sec			
PICEA CANADENSIS. White Spruce			
PICEA CANADENSIS. White Spruce   3 to 4 ft. B&B.   4 to 6 ft. B&B.	1.25 1.70	1.00 1.40	

#### HARDY PLANTS OF THE BLUE RIDGE MOUNTAINS

7 HARDI PLANIS OF THE B	LUE RIDGE M	CALL AT MO	
•	Each Rate	100 Rate	1,000 Rate
	1-14		250 & Over
DIGEN EVOETCA Normon Common	7-74	10-013	
PICEA EXCELSA. Norway Spruce	40	70	05
1 to 2 ft	.40	.30	.25
$2$ to $3$ ft. B&B $\ldots$ $\ldots$	.75	•55	.50
3 to 5 ft. B&B	1.25	1.00	.90
5 to 6 ft. B&B	1.50	1.30	1.20
6 to 8 ft. B&B	2.50	2.00	
PICEA MARIANA. Black Spruce			
6 to 12 in	.20	.08	.07
2 to 3 ft. B&B	.75	.60	.50
	1.25	• 90	•••
5 to 6 ft. B&B	1.50	1.30	
PICEA PUNGENS. Colorado Spruce			
	.20	•09	.08
1 to 2 ft	.45	.36	.30
$2 \text{ to } 3 \text{ ft. } B\&B \ldots \ldots \ldots$		1.40	1
$3 \text{ to } 4 \text{ ft. B&B} \dots \dots \dots$	2.25	1.90	
PINUS STROBUS. White Pine			
5 to 6 ft. B&B	1.50	1.00	.90
6 to 8 ft. B&B	2.50	2.00	1.90
8 to 10 ft. B&B	5.00	4.50	4.30
10 to 12 ft. B&B		5.50	5.25
12 to 15 ft. B&B		7.50	• • • •
NOTE: CARLOAD BARGAIN OFFER. 150 Pi			· \$390.00
Nurser	y Grown B&B		
RETINOSPORA PISIFERA . Sawara Cypre	88		
4 to 6 ft. B&B	2.50	2.00	
TAXUS CANADENSIS. Canada Yew			
6 to 12 in	.40	•30	.26
	.80	•60	.55
THUJA OCCIDENTALIS. American Arborvi			
2 to 3 ft. B&B	.50	•40	.35
3 to 5 ft. B&B.	.90	.70	.60
5  to  6  ft. B&B.	1.25	.90	.80
6 to 8 ft. B&B	1.75	1.20	1.00
8 to 10 ft. B&B	2.50	2.20	
NOTE: BARGAIN CARLOAD OFFER. 300 Th	uja Occident	talis, 6 to	8 ft. \$270.00
Good Quality N	-	•	
THUJA OCCIDENTALIS GLOBOSA. Globe Ar			
18 to 24 in. B&B	1.60		
2 to 3 ft. B&B	2.25		
TSUGA CANADENSIS. Canada Hemlock	N • 50		
6 to 12 in	.20	•09	.08
			•
18 to 24 in. $B \times B$	.75	.60	.50
$2 \text{ to } 3 \text{ ft. } B\&B \ldots \ldots \ldots$	1.25	1.00	.90
$3$ to $4$ ft. B&B $\ldots$	1.75	1.40	1.30
$4$ to $5$ ft. B&B $\ldots$	2.25	1.80	1.70
5 to 6 ft. B&B	3.25	2.75	2.65
6 to 7 ft. B&B	5.50	5.00	
7 to 8 ft. B&B	6.50	6.00	
8 to 10 ft. B&B	12.50	11.50	
10 to 12 ft. B&B	14.00	13.00	
12 to 15 ft. B&B	16.00		
15 to 18 ft. B&B	21.00		
	NT OU		Fas

NOTE: 6% Discount, Including Free Packing on Cash Orders

		ومشعدة متهينا فيعني حويد بإراجاركما	ده به به بر منه و در بر است – را به وی مفتر از برای خوار است از با مربو هم ا	
		Each Rat	• 100 Rate	1,000 Rate
		1-14	15-249	•
	TSUGA CAROLINIANA. Carolina Hemlock			
	9 to 18 in	.45	.25	.20
	12 to 18 in. B&B	•60	.45	•40
	18 to 24 in. B&B	.85	•65	•55
	2 to 3 ft. Extra quality B&B	1.25	1.00	.90
		2.00	1.60	1.50
	4 to 5 ft. Extra quality B&B		2.40	2.25
	5 to 6 ft. B&B.		3,50	3.25
	6 to 8 ft. B&B		4.00	3.70
	8 to 9 ft. B&B	6,50	5.60	5.25
	BARGAIN CARLOAD OFFER. 200 Tsuga Car			
/	NURSERY GROWN. 300 Tsuga Car			
	RHODODENDRON CATAWBIENSE. Catawba Rh.			
	4 to 8 in. Strong.	.25	.16	14
				.14
	8 to 12 in. X Strong		.24	.21
	12 to 18 in. Strong Bushy B&B		.65	•60
	1 to 2 ft. X Heavy clumps B&B		1.00	•90
		2.30	1.90	1.80
~	3 to 4 ft. XX Heavy clumps B&B .	4.00	3.50	
( <b>3</b> )	XX Cut-back Clumps (Roots)	•45	<b>.3</b> 5	.30
$\sim$	4 to 12 in. Collected Seedlings.	.10	•06	.05
	2 to 3 ft. Collected clumps B&B.	2.00	1.70	1.60
	3 to 4 ft. Collected clumps B&B.	3.20	2.70	2.60
	4 to 5 ft. Collected clumps B&B.	4.75	4.35	
	RHODODENDRON CATAWBIENSE COMPACTA. C	ompact va	riety of Cata	wba Rhododendro
	6 to 12 in. Bushy	.50	.40	<b>.</b> 35
	9 to 12 in. Strong Clumps B&B.		•70	.60
	12 to 18 in. X Heavy clumps B&B .	1.50	1.10	1.00
	18 to 24 in. XX Heavy clumps B&B.	2.25	1.70	1.60
	X Cut-back Clumps (Roots)	.60	.45	.40
	RHODODENDRON CAROLINIANUM. Carolina			• = •
	6 to 12 in. Strong Plants	.40	.30	.25
		1.50	1,25	1.15
	1 to 2 ft. Strong Bushy B&B			2.00
	2 to 3 ft. Clumps B&B	2.50	2.10	
	3 to 4 ft. Heavy clumps B&B	3.25	2.70	2.60
Or	2 to 4 ft. Collected clumps	2.50	2.10	2.00
Y.	Cut-back Clumps grown in nursery	<b>•</b> 65	•50	•45
	one year.			
	RHODODENDRON CAROLINIANUM ALBUM. Whi			on
	1 to 2 ft. clumps B&B	2.00	1.65	
	2 to 3 ft. Heavy clumps B&B	2.75	2.40	
	3 to 4 ft. X Heavy clumps B&B	3.50	3.00	
	X Cut-back Clumps (Roots)	.75	.60	•50
	RHODODENDRON MINUS (Punctatum) Piedm	ont Rhodo	dendron	
	2 to 3 ft. X Heavy clumps B&B	2.00	1.70	
	3 to 4 ft. XX Heavy clumps B&B .	2.70	2.40	
	RHODODENDRON MAXIMUM. Rosebay			
	4 to 6 in	.20	.11	.10
	6 to 12 in. Strong Bushy	<b>.3</b> 5	.20	.18
	1 to 2 ft. XX Finest clumps B&B.	1.00	.70	.60
	2 to 3 ft. XX Finest clumps B&B.	1.60	1.30	1.20
	3 to 4 ft. Heavy clumps B&B	2.25	1.70	1.60
	4 to 5 ft. X Heavy clumps B&B.	3.75	3.30	
	2 to 4 ft. Best Collected clumps.	1.60	1.20	1.10
	2 to 4 it. Best conjected clumps. B&B.	1.00	Terr	Teto
		7 00	2 50	0 35
	4 to 5 ft. X Best Collected clumps	3.00	2.50	2.35
	B&B.	D 4 75	4 05	
	5 to 6 ft.Best Collected clumps B&		4.25	<b>A</b>
	4 to 12 in. X Quality Seedlings.	.10	.05	.04
	Cut-back X Quality clumps. These	.40	.30	.25
	have been established in nursery.	A Keal Ba	rgain	

SPECIAL CARLOAD OFFER. 400 Rhododendron maximum, 18 to 36 in. B&B \$295.00 Finest Quality Nursery Grown. Spread equal to height. Feathered to the ground.

	1.1		
HARDY VINES, CLIM	BERS, AND	CREEPERS	
E	ach Rate	100 Rate	1,000 Rate
	1-14	15-249	250 & Over
AMPELOPSIS QUINQUEFOLIA. Virginia Cree	per		
X Strong.	-	.17	.15
BIGNONIA RADICANS. Trumpet Creeper		• = •	
2 to 4 ft	.35	.24	.21
CELASTRUS SCANDENS. American Bitterswe	-	•~1	• ML
6 to 12 in	.15	.09	.08
		.17	
1 to 2 ft. Strong	.30	• ·	.15
2 to 3 ft. X Strong	.45	.26	.24
3 to 5 ft. XX Heavy	•60	•40	.36
CLEMATIS CRISPA. Curley Clematis			
Strong	.25	.15	.12
Light Plants	.15	.07	•06
CLEMATIS PANICULATA. Sweet Autumn Clem	atis		
Х Неаvy	.35	.23	.20
CLEMATIS VIRGINIANA. Virgin's Bower			
Х Неату	.15	.06	.05
DIOSCOREA VILLOSA. Yam			
Strong	.15	.07	.06
EPIGAEA REPENS. Trailing Arbutus	•10	•••	••••
. –	05	15	7.4
Strong Clumps	.25	.15	.14
GALAX APHYILA. Galax	·		
Strong Clumps	.20	.11	.10
GAULTHERIA PROCUMBENS. Wintergreen			
Strong Clumps	.20	.10	•09
HOUSTONIA SERPYLLIFOLIA. Creeping Blue	ts		
Clumps	.25	.17	.15
IRIS CRISTATA. Crested Iris			
X Strong Clumps	.20	.11	•09
IRIS VERNA. Vernal Iris	••		•••
X Strong Clumps	.20	.11	.09
LONICERA JAPONICA HALLIANA. Hall's Hon		• • •	•05
	•	00	07
X Strong first size 3-Year		.08	.07
Strong second size one and two year.		•04	.03
LONICERA SEMPERVIRENS. Trumpet Honeysu			
X Strong 2 to 4 ft. Vines	.35	.21	.18
MITCHELLA REPENS. Partridge Berry			
Heavy Clumps	.20	.12	.10
PACHYSANDRA TERMINALIS. Japanese Pachy	sandra		
Strong Clumpy Plants	.25	.14	.12
Strong one year Plants	.15	.09	•06
PHLOX STOLONIFERA. Creeping Phlox			• •
Strong	.20	.12	.10
PHLOX SUBULATA. Moss Pink	•=•	• 10	•10
Strong Clumps	.20	.12	.10
RANUNCULUS REPENS. Creeping Buttercup		• 16	•10
		07	05
Strong Clumps	.15	.07	.05
SEDUM TELEPHOIDES. Wild Live-forever	00		
Strong Clumps	.20	.14	.12
SEDUM TERNATUM. Mountain Stonecrop			
Strong Clumps	.15	•06	.05
SHORTIA GALACIFOLIA. Oconee Bells			
X Strong Clumps	.25	.14	.12
	.15	.07	.06
NOTE: 6% Discount. Including Free Packi			

NOTE: 6% Discount, Including Free Packing on Cash Orders.

	Each Rate		
VINCA MINOR. Common Periwinkle	1-14	15-249	250 & Ove
	05	7.4	10
X Heavy clumps	.25	.14	.12
Strong plants	.15	.08	.07
Light plants	.10	.04	.03
6 to 12 in. Seedlings WISTERIA SINENSIS. Chinese Wisteria	.20	.11	•09
9 to 18 in. Seedlings	.20	.11	.09
HARDY NA	TIVE FERNS		
ADIANTUM PEDATUM. American Maidenhair			
X Strong clumpy plants ATHYRIUM FILIXFEMINA. Lady Fern	.15	.07	•05
Clumpy plants BOTRYCHIUM VIRGINIANUM. Rattlesnake		•07	•05
		00	00
Strong.		•08	•06
CAMPTOSORUS RHIZOPHYLLUS. Walkingleaf		0.4	
Strong		.24	
Strong	.25	.18	
DICKSONIA PUNCTILOBULA. Hay-scented F			
X Heavy clumps DRYOPTERIS FILIX-MAS. Male Fern	.15	•06	•04
Strong	.25	.15	
DRYOPTERIS CRISTATA. Crested Woodfern X Strong		.20	
DRYOPTERIS GOLDIANA. Goldie Fern			
X Strong.	.25	•18	
DRYOPTERIS HEXAGONOPTERA. Winged Woo Strong.	.15	.09	
DRYOPTERIS MARGINALIS. Leather Woodfe	rn	-	
X heavy clumpy plants	<b>.</b> 15	•08	•06
DRYOPTERIS SPINULOSA. Toothed Woodfer X Strong.	.15	•07	.06
DRYOPTERIS THELYPTERIS. Marsh Fern	•10	•07	•00
Strong	.15	•08	.06
Strong	.35	.20	
ONOCLEA SENSIBILIS. Sensitive Fern		~ -	
X Strong	.15	.07	.06
X Heavy	.20	•08	.06
OSMUNDA CLAYTONIANA. Interrupted Ferr	.20	.08	.07
X Heavy	• 20	•00	•07
XX Finest quality POLYPODIUM VULCARE. Common Polypody	.20	.09	.08
Strong clumps.	.20	.08	•06
POLYSTICHUM ACROSTICHOIDES. Christma		~	
X Strong	.15	•06	.04
PTERETIS NODULOSA. Ostrich Fern Strong clumps	.20	•09	.07
PTERIDIUM AQUILINUM. Bracken	15	05	04
Strong	.15 Fern	•05	.04
X Strong		•09	•0 <b>7</b>
NOTE: 6% Discount, Including Free Pa			-

L. U. RUDDIND,	ASTRURD, NU.	RIN CAROL.		_
SPECIAL COLLECTIONS. OUR SELECTION	500	Assorted	Ferns. \$22.00	
			Ferns. 42.00	
100 Assorted Ferns.\$5.00250 Assorted Ferns.11.50	5,000	Assorted	Ferns. 190.00	
HARDY NATIVE LILIES FOR				
	Each Rate		1,000 Rate	
	1-14	15-249	250 & Over	
LILIUM CANADENSE. Canada Lily				
First size		.11	.09	
Second size	.10	.06	•05	
LILIUM CAROLINIANUM. Carolina Lily	05			
First size		.18	.16	
Second size		•0 <del>9</del>		
LILIUM CATESBAEI. Southern Red Lily		20		
First size.	.30	.20		
LILIUM GRAYI. Gray's Lily	.30	.20	.18	
First size		.20		
Second size	.15 .40	.30	•09	
XX Largest LILIUM PHILADELPHICUM. Orange-cup Lil		.30		
First size	•	.11	•09	
Second size		•06	.05	
LILIUM SUPERBUM. Turk's-cap Lily	•10	•00	.05	
Strong first size	.20	.11	.09	
Second size		.06		
		.04		
XX Largest		.24	.02	
SPECIAL COLLECTIONS. OUR SELECTION.	First size		ha	
100 Assorted, \$10.50; 250 Assorted,				
too Abbortool, Wietoo, Soo Abbortool,	<i>www.co</i> , o		Ju, 410.00	
HARDY AQUATIC	AND BOG PLAN	MIS		
· · · · ·				
ASTER NOVAE-ANGLIAE. New England Aste		••		
Strong.	.20	.10		
ASTER PUNICEUS. Swamp Aster	15	0.6	04	
Strong clumps	<b>.1</b> 5	•06	•04	
CALTHA PALUSTRIS. Marsh Marigold	15	00	00	
Strong CHELONE GLABRA. White Turtlehead	.15	•09	•08	
	.15	09	06	
X Strong	•10	•08	•06	
X Strong.	.15	•08	•06	
CICUTA MACULATA. Spotted Waterhemlock		•00	•00	
Strong.	.15	•06	.04	
CORNUS CANADENSIS. Bunchberry	•10	•00	• • • •	
Strong clumpy plants	•40	.30		
DARLINGTONIA CALIFORNICA. California				
Extra large plants	•65	.45		
DIONAEA MUSCIPULA. Venus' Flytrap	•00	• 10		
Strong.	.30	.17	.15	
HEMEROCALLIS FULVA. Tawny Day Lily		• - (	• 10	
Strong.	.15	•08	•06	
IRIS PSEUDACORUS. Yellow Flag	• • •	••••	•00	
Strong.	.25	.16	.14	
IRIS VERSICOLOR. Blue Flag		• * •	• * 2	
Strong.	.20	•08	.07	
MERTENSIA VIRGINICA . Bluebells		••••	•••	
First size	.15	.11	.10	
Second size	.10	•11	.05	
XX Largest.	.25	.16	.14	
MONARDA DIDYMA. Oswego Bee-Balm			043	
Strong.	.20	.08	•07	
		•••		

#### HARDY PLANTS OF THE BLUE RIDGE MOUNTAINS

	Each Rate	100 Rate 15-249	1,000 Rate 250 & Over
SARRACENIA FLAVA. Trumpet Pitcher Pla	int		
X Strong		.20	.18
SARRACENIA MINOR. Hooded Pitcher Plan	ıt		
Strong	.35	.24	
SARRACENIA PURPUREA. Common Pitcher H	Plant		
Strong	.25 -	.20	.18
SARRACENIA RUBRA. Sweet Pitcher Plant	;		
Strong	<b>.</b> 35	.24	
SAXIFRAGA VIRGINIENSIS. Virginia Saxi	frage		
Strong	20	00	08

The second secon			
Strong	.20	.09	.08
TYPHA LATIFOLIA. Common Cattail			
Strong	.15	.10	•08
SYMPLOCARPUS FORTIDUS. Skunk-cabbage	les -	-	
X Strong	.30	.22	.20
VACCINIUM CRASSIFOLIUM. Evergreen Tr	ailing Blu	eberry	
X Strong plants	.35	.24	.22
VERATRUM VIRIDE. American False Hell			

#### HARDY NATIVE PLANTS FOR ROCK GARDENS

.12

APLECTRUM HYEMALE. Puttyroot			
X Strong.	.15	•08	•06
ARISAEMA TRIPHYLLUM. Jack-in-the-Pulpi			
First size	<b>.</b> 15	•08	.06
CONVALLARIA MAJALIS. Lily-of-the-Valle			
Strong	.15	•07	.06
DICENTRA CANADENSIS. Squirrelcorn			
Strong	.15	•07	.05
DICENTRA CUCULLARIA. Dutchman's-Breech			
Strong	.15	.07	•05
DICENTRA EXIMIA. Fringed Bleeding-Hear			
First size	.30	.22	.20
Second size	.15	•09	.08
ERYTHRONIUM AMERICANUM. American Trout	: Lily		
Strong	.10	•04	•03
NARCISSUS. Daffodil			
Assorted varieties. Strong	.10	.04	.03
TRILLIUM CERNUUM. Nodding Trillium			
First size	.15	•05	.04
TRILLIUM ERECTUM. Purple Trillium			
XX Largest	.15	•07	•06
Strong first size	.10	.04	.03
Flowering second size	.05	.02	.01
TRILLIUM ERECTUM ALBUM. Wax Trillium			
First size	.15	.06	.05
TRILLIUM GRANDIFLORUM. Snow Trillium			
XX Largest	.15	•06	.05
Strong first size. Extra Value.	.10	.04	.03
Flowering second size	.05	.02	.01
TRILLIUM LUTEUM. Yellow Trillium			
First size	.15	.07	•06
TRILLIUM STYLOSUM. Rose Trillium			
XX Largest	.20	.12	.10
Strong first size	.15	.06	.05
Flowering second size	.10	.03	.02
TRILLIUM UNDULATUM. Painted Trillium			
XX Largest	.15	•06	.05
Strong first size. Extra Value.	.10	.04	.03
Flowering second size	.05	.02	.01

12

.10

100 TRILLIUMS, Assorted first size. Our Selection of Varieties \$5.75 1,000 TRILLIUMS, Assorted first size. Our Selection of Varieties 52.50

PLANTS FOR THE ROCK GARDEN

- 5 Leiophyllum buxifolium prostratum. Allegheny Sand Myrtle.
- 10 Sedum ternatum. Mountain Stonecrop. White flowers in early spring.
- 5 Habenaria ciliaris. Yellow Fringe Orchid. Handsome yellow flowers suitable for the rock-garden.
- 5 Dicentra eximia. Fringed Bleeding-Heart. Deep rose flowers and fernlike foliage all summer. Height 10 to 18 inches.
- 5 Campanula divaricata. North Carolina Harebell. Pale blue, bell-shaped flowers in early summer. Height 12 to 18 inches.

- 5 Asclepias tuberosa. Butterfly Weed. Orange or red flowers. Height 15 to 24 inches.
- 5 Heuchera americana. American Alumroot. Greenish White flowers in June. Foliage mottled bronze in late fall.
- 5 Houstonia purpurea. Mountain Houstonia. Purple flowers all summer. Height 6 to 12 inches.
- 5 Xerophyllum asphodeloides. Turkey's-Beard. White flowers on spikes 3 to 5 feet tall.
- 5 Yucca floriosa. Common. White bell-shaped flowers in July and August, on spikes that may be 6 feet or more in height.

Five to 10 plants of each variety (55 plants in all) for only \$6.75

#### HARDY NATIVE ORCHIDS

Each	Rate 1	00 Rate	1,000 Rate
1-14	4 1	5-249	250 & Over
CALOPOGON PULCHELLUS. Grass-pink Orchid			
Strong	5	.09	.08
CYPRIPEDIUM ACAULE. Pink Lady's Slipper			•••
X Strong first size	5	.22	.20
Flowering second size		.07	.05
XX Largest clumps		.40	•••
CYPRIPEDIUM PARVIFLORUM. Small Fragrant Y	-		r
Extra strong first size		.24	
Heavy 4 to 8 crown clumps		.60	
CYPRIPEDIUM PUBESCENS. Common Lady's Slip		• • •	
Extra strong first size		.22	.20
Flowering second size		.09	.07
XX Largest clumps		.40	
CYPRIPEDIUM SPECTABILE. Showy Lady's Slip	per		
Strong 1 to 3 crown plants		.30	
Heavy 4 to 8 crown clumps 1.00	0	•80	
HABENARIA CILIARIS. Yellow Fringe Orchid			
Strong		.14	.12
HABENARIA PSYCODES. Small Purple Fringe 0:	rchid		
Strong	0	.14	
ORCHIS SPECTABILIS. Showy Orchis			
Strong	0	.14	.12
HARDY NATIVE HERBACEOU	US PERENN	IALS	
ACONITUM UNCINATUM. Clambering Monkshood Strong	0	.11	00
Strong	0	•11	•09
Strong	5	.10	00
ACTAEA RUBRA. Red Baneberry	0	•10	•08
Strong	0	.14	
ALLIUM TRICOCCUM. Woodleek	0	• 7.3	
Strong	5	.08	
AQUILEGIA CANADENSIS. American Columbine		•00	
Strong.	5	.11	.09
		• 7 7	•09

#### HARDY PLANTS OF THE BLUE RIDGE MOUNTAINS

	Each Rate 1-14		1,000 Rate 250 & Over
ARUNCUS SYLVESTER. Goat's Beard X Strong.	.15	•08	•06
ASARUM CANADENSE. Canada Wild Ginger			
Strong	linger	.07	.05
X Strong	.20	.14	.12
X Strong		.11	•09
Flowering second size			-
X Strong		•05	•03
Extra strong		.18	.16
CAREX FRASERI. Fraser Sedge		.08	.07
Strong	.20	.15	
CAULOPHYLLUM THALISTROIDES. Blue Col X Strong	•15	٥٥5	.04
CHAMAELIRIUM LUTEUM. Fairywand X Strong	.15	.08	•06
CIMICIFUGA AMERICANA. American Bugbs Strong.		•09	.07
CIMICIFUGA RACEMOSA. Cohosh Bugbane	• = •		-
X Strong	.15	•06	.04
Strong		.07	•05
Strong	.15	.07	•05
COLLINSONIA CANADENSIS. Citronella H X Strong	.15	•08	•06
COREOPSIS LANCEOLATA. Lance Coreopsi Strong.	.15	•07	•05
DIPHYLLEIA CYMOSA. Umbrellaleaf X Strong.	.15	•08	•06
DISPORUM LANUGINOSUM. Fairy Bells Strong.	•15	.08	•06
DODECATHEON MEADIA. Common Shooting-	-Star		
Strong	.20 ally	•11	•09
Strong. EUPATORIUM PURPUREUM. Joe-Pye-Weed	.15	•09	•07
X Strong	.15	•07	•06
Strong	.15	.07	•05
GENTIANA ANDREWSI. Closed Gentian - Strong	.15	.07	•05
GERANIUM MACULATUM. Wild Geranium Strong.	.15	•08	•06
GEUM MONTANUM. Mountain Avens X Strong	•40	.25	
GILLENIA TRIFOLIATA. Bowman's Root Strong.	.15	•06	.04
HEPATICA ACUTILOBA. Sharp-lobed Hepa	tica		
X Clumps HEPATICA TRILOBA. Round-lobed Hepati	ica	•08	.06
Strong,	.20	•09	•08
X Strong	.15	.08	•06

l

		100 Rate 15-249	1,000 Rate 250 & Over
HEUCHERA VILLOSA. Hairy Alum-root X Strong	.15	.07	.05
HOUSTONIA PURPUREA. Mountain Houston		•••	•••
X Strong	.15	•06	.04
Strong first size	.20	.09	•07
Strong second size		•05	•04
X Strong	.20	.11	.09
X Strong. LIATRIS SPICATA. Spike Gayfeather		.09	.07
Strong.	.15	.07	•05
LOBELIA CARDINALIS. Cardinal Flower			
X Strong	.15	•09	•07
X Strong	.15	•09	•07
X Strong.	.15	.07	.05
PANAX QUINQUEFOLIUM. American Ginser	-		
XX Largest.	.50	.38	10
Strong first size	.30 .15	.21 .08	.18 .06
	•05	.03	.08
PARNASSIA CAROLINIANA. Carolina Parn			•02
Strong	.20	.14	.12
Strong.	.20	.11	•09
PHLOX PILOSA. Downy Phlox Strong.	.30	•20	
PODOPHYLLUM PELTATUM. Common May App		• 20	•
Strong	.15	.06	.04
POLYGALA SENEGA. Senega Snakeroot			
Strong POLYGONATUM BIFLORUM. Dwarf Solomon'	.20	.12	•
Strong.	.15	.07	•05
POLYGONATUM COMMUTATUM. Great Solomo		•01	••••
X Strong	.15	•07	•05
POTENTILLA TRIDENTATA. Wineleaf Cinc	-		
Strong	20	.12	
Strong	.15	•06	.04
Strong.	.15	•07	.05
SAXIFRAGA MICHAUXI. Michaux Saxifrag		•••	•••
Strong	.30	.20	
Strong	.15 Seal	•08	•06
Strong	.15 od	•06	•05
Strong	.15	•06	•04
Strong	.15	.09	•07
Strong	.25	.18	
X Strong.	.20	.11	•09
Second size	.10	06	.04

HARDY PLANTS OF THE	BLUE RIDGE	MOUNTAINS	16
	Each Rate	100 Rate	1,000 Rate
	1-14	15-249	250 & Over
STOKESIA LAEVIS. Stokesia			
Strong	.20	.12	
TREPTOPUS ROSEUS. Rosy Twisted Stal	k		
Strong	.20	.12	.10
HALICTRUM DIOICUM. Early Meadowrue			
Strong	.15	•08	•06
HALICTRUM POLYGAMUM. Tall Meadowrue			
Strong	.15	.09	•07
HERMOPSIS CAROLINIANA. Carolina The	rmopsis		
Extra heavy clumps	.25	.18	.16
Strong Seedlings	.10	.04	.02
IARELLA CORDIFOLIA. Allegheny Foam			
Strong	.15	•07	.05
RADESCANTIA VIRGINIANA. (Montana) V	irginia Spi	derwort	
Strong	.15	.07	.05
VULARIA GRANDIFLORA. Big Merrybells			
Strong	.15	•08	•06
VULARIA PERFOLIATA. Wood Merrybells			
Strong	.15	.08	.06
WULARIA SESSILIFOLIA. Little Merrybo	lls		
Strong	.15	.08	.06
ERONICA VIRGINICA. Culver's Physic			
Strong	.15	•08	.06
TOLA BLANDA. Sweet White Violet		•	
X Strong	.15	.08	.06
IOLA CANADENSIS. Canada Violet	110		
X Strong.	.15	.08	.06
TOLA CUCULLATA. Blue Marsh Violet	•10		
	.15	.05	.04
X Strong		•00	•01
Strong.	.15	.06	
TOLA PEDATA. Bird's-foot Violet	•10	•00	
	.15	.06	•05
Strong first size			
Second size	.10	.04	.03
IOLA PEDATA BICOLOR. Two-color Bird			<b>^</b> 5
Strong first size	.15	.06	•05
Flowering second size	.10	•04	.03
TOLA ROTUNDIFOLIA. Round-leaf Yellow		~~	
Strong.	•15	.08	•06
IOLA SAGITTATA. Arrowleaf Violet			
Strong	.15	•08	
ROPHYLLUM ASPHODELOIDES. Turkey's-			0.
X Strong	.20	.14	.12
UCCA FLACCIDA. Weakleaf Yucca			
Strong	.25	.16	.14
UCCA GLORIOSA. (Patens) Moundlily Yu	lcca		
X Heavy	.50	.40	.35
UCCA FILAMENTOSA. Common Yucca			
One year Seedlings	.10	•04	.03
YGADENUS MUSCAETOXICUM. Crowpoison			
X Strong	.15	.08	•06
		A 12 A	

SPECIAL OFFER. 100 Assorted Perennials, furnishing a succession of flowers from early spring to fall, for only \$7.00

#### VISITORS ALWAYS WELCOME

NOTE: 6% Discount and Free Packing on Cash Orders

#### LEAF-MOLD--NATURE'S PLANT-FOOD

This is the food nature provides for Azaleas, Rhododendrons, Kalmias, Leucothoe, Andromedas, Hemlocks, Pines, Ferns, Lilies, Trilliums, Native Orchids, and Perennials. Leaf-Mold gives the proper acid elements to the soil, insuring the best root-systems, foliage and flowers. Valuable for old or new lawns. Leaf-Mold is collected from old Rhododendron beds, without artificial or chemical treatment.

200 lbs. \$2; ton \$12.50; carload (20 tons) \$185

EXTRA SPECIAL COLLECTIONS OUR SELECTION

500 Assorted Plants. Suitable for Semi-Shady places	\$42.50
500 Assorted Plants. Suitable for Sunny places	39.75
500 Assorted Plants. Suitable for Ground Covering	38.60
500 Assorted Plants. Suitable for Wild Garden	33.75
500 Assorted Plants. Suitable for Shady places	32.75
500 Assorted Plants. Suitable for Rock Gardens	34.60

SPECIAL COLLECTIONS OF FOUNDATION PLANT MATERIAL

These collections are valuable to home-owners who are not entirely familiar with Broad-leaved Evergreens. The plants are from my regular stock, and I feel sure they will please you when they arrive--and for many seasons thereafter.

- Special Collection No. 9 Azalea arborescens. Sweet Azalea. Fragrant white flowers in spring and early summer.
- Azalea calendulacea. Flame Azalea. A native species. Color varies from orange to canary.
- Azalea canescens. Piedmont Azalea. Pink and rose.
- Azalea nudiflora. Pinxter Bloom. Deep pink flowers.
  - Five plants of each, 18 to 24 in.
  - (20 plants in all), for only \$17.10

Special Collection No. 10

- Rhododendron carolinianum. Carolina Rhododendron. The earliest flowering variety. Beautiful light to deep pink blossoms.
- Rhododendron catawbiense. Catawba Rhododendron. Vigorous, hardy, free blooming. Color rosy purple.
- Rhododendron maximum. Rosebay. Pinkish white flowers in July. The grandest of all Rhododendrons.

Five plants each, 18 to 24 in. (15 plants in all) for \$13.25

#### Special Collection No. 11

Kalmia latifolia. Mountain Laurel. A lovely native, with pink or rose flowers. Leucothoe catesbaei. Drooping Leucothoe. Flowers creamy white. Pieris floribunda. Mountain Andromeda. White flowers in clusters in April

and May.

Five plants of each, 18 to 24 in. (15 plants in all), for only \$12.60

SPECIAL COMBINATIONS

Collections Nos.	9 and	10	\$28.00	Collections Nos. 10 and 11	\$23.75
Collections Nos.	9 and	$\mathbf{n}$	28.50	Collections Nos. 9,10, & 11	40.00

CARLOAD LOTS A SPECIALTY

WILL APPRECIATE YOUR LIST OF WANTS FOR SPECIAL QUOTATION


Our long experience in the nursery business should recommend your careful consideration before buying elsewhere. SATISFACTION GUARANTERD

6% Discount, Including Free Packing on Cash Orders

Please Use This Order F	orm
GARDENS OF THE BLUE RIDGE	
E. C. ROBBINS, Nurseryman ASHFORD, McDOWELL COUNTY, N. C.	Hardy American Plants and Specimen Evergreens
Post Office	Date
Dear Sir: Enclosed please find \$for the belo GARDENS OF THE BLUE RIDGE.	
Ship to	
••••••	
Give full shipping instructions unless you wish to leave to our be bility after delivery in good condition to carrier. State whether by For further remarks use reverse side of order form. Cash with orde per cent.	est judgment, but we assume no responsi- Freight, Express, Truck or Parcel Post
Send in time to arrive on or before	
•••••••••••••••••••••••••••••••••••••••	•••••••••••••••••••••••••••••••••••••••
•••••••••••••••••••••••••••••••••••••••	
Yours truly,	

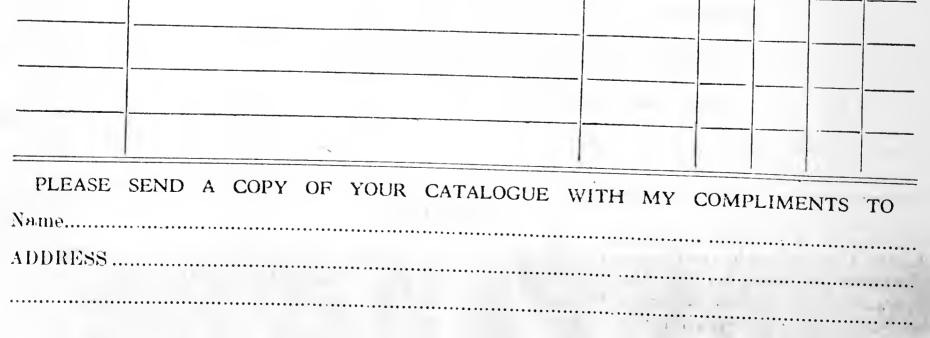
PLANT INSURANCE: No guarantee -- expressed or implied -- is made that stock will grow, whether planted by us or not. As we have no control over after-treatment or weather conditions, the purchaser must assume all risks, after stock leaves our Nursery in good condition. On request, we insure stock for a specified period at a rate covering estimated hazard.

QUANTITY	NAMES OF PLANTS	SIZE	PRICE	TOTAL
1				
				1
	· ·			
	· ·			



TERMS: Cash with order from unknown parties, or satisfactory reference. All accounts 5 percent discount for payment with order, net thirty days. Interest at 6 percent will be charged on overdue accounts. All prices are f.o.b. Ashford, N. C. We reserve rights to change from parcel post to express when we consider it best. Packing will be charged at cost on charge orders.

QUANTITY	NAMES OF PLANTS	SIZE	PRICE	ΤΟΤΑΙ
	BROUGHT FORWARD			
			-	
		•		
	•			4
			· · · · · · · · · · · · · · · · · · ·	
			•	
				-



#### NOTE TO CUSTOMERS

#### OUR LOCATION

Is in the heart of the Blue Ridge Mountains, "the most beautiful mountain region on the continent," in western North Carolina, nearly 4,000 feet above sea-level. My permanent headquarters is Ashford, McDowell County, North Carolina, on the scenic Clinchfield Railroad.

#### QUOTATIONS

This list cancels all previous offers. Do not order from old catalogues All offers of stock are made subject to conditions beyond my control

#### PACKING AND GRADING

Will be done in the most careful way. Orders will be packed to insure arrival in good condition. Shipments will be delivered to the local freight, express, or post office at prices named in this catalogue. Packing will be charged at cost on charge orders. All shipments delivered at cost and risk of customer. Certificate of inspection attached to all shipments. We specialize in carload lots.

#### REMITTANCE OR REFERENCE

Should accompany orders from unknown correspondents. Discount of 6% on cash orders. All bills due and payable 30 days from date of invoice. Interest charged after 30 days.

#### SHIPPING INSTRUCTIONS

Should always be given fully, unless you prefer to leave to our best judgement. In this we assume no risk, our responsibility ceasing upon receipt of signed bill of lading by forwarders. All claims for damages in transit must be handled by consignee.

#### CLAIMS

All claims for errors must be reported upon receipt of goods and will be rectified promptly. Unless this is done we can accept no responsibility of any kind.

No GUARANTEE is made that stock will grow, whether planted by us or not. As we have no control over after-treatment or weather conditions, the purchaser must assume all risks after stock leaves our Nursery in good condition.

In no case shall we be held for damage exceeding original purchase price and only to this extent when proper proof is furnished that stock has been wrongly labeled.

All orders are accepted and filled on these terms, unless otherwise agreed.

FALL SHIPPING SEASON begins in August and extends usually till about December 1, according to weather conditions.

SPRING SHIPMENTS are forwarded according to customer's wishes and subject to conditions beyond our control, February 1 to May 15. PLEASE ORDER EARLY.

NOTE: All stock herein offered, both nursery grown and collected, is good quality. We have no connection whatever with any other nursery. We employ no agents, our entire business being transacted from our office at above address. Quality, Quantity, Unequaled Service, and Low Prices. Beware of peddlers and so-called nurserymen , claiming to represent us and our Nursery Stock.

ALL PRICES ARE F. O. B. ASHFORD, N. C.

PACKING ADDITIONAL AT COST ON CHARGE ORDERS.

#### Send Us Your Want List for Quotations

We have Western Union Telegraph and Long Distance Connection. Wire Orders When in a Hurry, to Avoid Delay.



### SPECIAL NOTE:

We have no connection whatever with any other Nursery. We employ no agents. Our entire business being transacted from our office at Ashford, North Carolina. BEWARE OF PEDDLERS AND SO CALLED NURSERYMEN, CLAIM-ING TO REPRESENT US AND OUR NURSERY STOCK.

### CASH DISCOUNT 6 PER CENT

VISITORS ARE ALWAYS WELCOME, AND ARE INVITED TO INSPECT OUR STOCKS