= 1956=

62.83



GUY S. QUINN

LONE STAR PLANT CO.

Cacti, Agaves, Succulents, Dish Garden Material

LARGEST GROWER AND COLLECTOR OF DESERT FLORA IN THE WORLD

OLDEN, TEXAS



PLANT COLLECTIONS, Postpaid.

All plants labelled with true botanical names, all different, and cultural directions with each shipment.

6	Hardy Cacti	\$1.00
6	Tropical Cacti	\$1.00
6	Succulents	\$1.00
15	Cacti in Hardy and tropical varieties	\$2.00
15	Succulents	\$2.00

PLANT COLLECTIONS, Mail or Express Collect

. II---1- Ca-4*

(All Different, Labelled)

О	Large nardy Cacti	\$1.00
12	Large Cacti, 4 to 10 inch.,	\$3.00
25	Cacti, both hardy and tropical, with 68 page booklet covall cacti and succulent plants with botanical and common	
	names, grafting, seed growing and many other features	

50 Cacti, or Succulents, or mixed as above _____ \$6.00

FOR FLORISTS, GIFT SHOPS, and Other Re-Sale Establishments


100 Equal divisions 15 to 20 varieties, Cacti or Succulents labelled with 68 page booklet _____ \$7.50 collect, or \$10.00 prepaid. These are in nice large plants, suitable for 2½ to 4 inch pots.

100 Cacti, Succulents or Mixed Dish Garden stock_ \$2.50 postpaid


Mixed Echinocereus, Mammillarias, Echinocactus, Ferocactus, Coryphanthas, etc., _____ per 100, \$6.00; per 1000 \$55.00 collect.

Satisfaction or money refunded, Established 30 years. Information on cacti and succulents furnished free to anyone. Books, Sources of supply other than ours. In seeking information on plants, always give botanical name.

fine roots which will decay and cause trouble. Old plants make healthier growth by re-rooting entirely or only saving the unbroken roots that are not dried out; allow any new cuts to callous over before applying moisture. Seedlings may be reestablished without removing roots. Use an oil spray monthly.



Drying out of clay pots may be prevented by (1) Placing one pot within another (2) Plunging the pot in soil or a box of sand



CACTI AND SUCCULENTS
WHAT THEY ARE — WHERE THEY ARE FROM



The thousands of plants known as Succulents include those strangely unique forms which, through evolution, have adapted themselves to resist or survive long periods of drougth. These plants, in the distant past, had leaves and flourished as do other plants living under conditions where the extremes of dryness are not as pronounced. As certain areas became hotter and dryer these plants changed their forms and the leaves were modified into thickened bodies hardly recognizable as leaves. Many plants gave up their leaves altogether and the leaf functions were transferred to swollen stems and were replaced by defensive spines. By reducing the leaf surface, the moisture usually given off was reduced to a minimum. The plant bodies became covered with a waxy coating, hairs, and other specialized evaporation resisting coverings for the protection of these succulents until the next rains, which were readily absorbed and retained through the dry season.

Succulents are found in many plant families growing in all parts of the world, from high barren mountain slopes to arid wastes. Among the succulents is a group of plants called Cactus (cacti, meaning several and pronounced kak-tie). The Cactus family is the only group all of which are succulents. Whereas the other succulents are found in Africa and many other countries, cacti are all native to the Americas, where they have attained a most unusual variety of forms and defensive armour, yet produce flowers which rival to orchids.

Other plants have spines or thorns but a characteristic of the cactus is its spine-cushion bearing spines or bristly hairs. Cacti range in size from the Giant of Arizona weighing tons to the Button Cactus the size of a penny. The diversified forms are interesting for themselves but the beautiful flowers are beyond description. Anyone is challenged to-obtain a few plants and to enjoy the thrill of seeing beauty which can be found in no other form of plant life.

The growing of cacti and the other succulents has long passed the stage of a fad. They have become well-known throughout the world where they thrive and respond to careful treatment, thus proving that cacti are not living in arid deserts because they want to, but from necessity.

HOW TO GROW CACTI

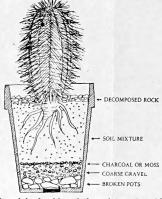
Cacti cannot be grown in pure sand as is generally belived. Even our deserts are rich in leafmold and only require rain to bring forth vegetation. Feed your cacti or they will starve.

A good soil mixture is: one-third garden loam, one-third leaf-

mold, and one thrid coarse sand (not beach sand). To this may be added poultry charcoal, old mortar (crushed), and well

decomposed manure (for seedlings and for such types as Epiphyllums, use more fertilizer and a richer mixture). Water freely during the growing season, which can be observed by new spines, new wool, or a change in the shade of green.

The soil must never remain soggy. Water thoroughly and then allow the plant to become almost dry. The soil should be so porous that the water will drain through the soil within a minute. If the water remains on top of the soil, then



there is not enough sand and leafmold and the mixture is said to be too heavy. Pots should have drainage in the bottom or side. Be sure pots are not too large or the soil may retain too much moisture. Repot every other year to avoid root mealy bugs. Keep ants and sow bugs from entering through the hole in the bottom of the pot.

Give plants as much light as possible without being in full summer sun. Lath placed two inches apart will prevent sunburn. A north window is not suitable.

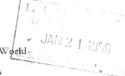
Plants may be rooted in damp sand during warm weather. In setting plants out of doors be sure to protect them from direct sun until they become accustomed to the change. Too much sun will turn some species yellow. After the growing season, cacti, like most plants, need a rest period when they may be kept in airy, cool cellar or in the attic where the temperature does not go below 40 degrees F.


Caution: Be sure that new plants have clean roots without any round globules on them. Remove any infected roots or

GUY S. QUINN

OLDEN, TEXAS

Largest Grower and Collector of Desert Flora in the World Cacti, Agaves, Succulents, Dish Garden Material, Indian-Mexican Pottery, Rocks, Mistletoe, Figures





SUCCULENTS FOR THE AMATEUR—Brown. Introduces one to more than 800 of the best succulents. Clear illustrations show the kinds usually found in collections. Contains 172 pages with 214 illustrations of 400 named plants. This book is especially helpful in naming your succulents. With each book

order we will send absolutely FREE 6 succulents for your garden, all for the price of the book, only \$3.50

CACTUS AND SUCCULENT JOURNAL — A monthly magazine twenty-five years old, that is recognized authority about these plants. Well illustrated articles on exploration, discovery of new plants, classification, culture, and news items. Enjoy your hobby by studying about these plants—read the Journal every month. Current year starts with the January issue; all back issues sent at time of subscription. Free membership in the world-wide Cactus and Succulent Society of America, With all membership applications to the Cactus and Succulent Society of America, which includes the monthly Journal, you will receive free six large flowering size cactus. Make your check payable to the Cactus and Succulent Society for \$3.00 and send with your order, or without, direct to Guy Quinn.

GUY QUINN OLDEN, TEXAS

022211, 1211110		
Please send the following:		
1. "CACTI FOR THE AMATEUR" with 6 free cacti\$3.50		
2. "SUCCULENTS FOR THE AMATEUR" with 6 free succulents\$3.50		
3. "CACTI AND SUCCULENT JOURNAL" for one year\$3.00		
4. 68-page booklet for beginners with cultural, grafting, seedling, growing, etc50c		
5. Special, with 68-page booklet on culture and other features 50 plants all different		
in Cacti and Succulents, labeled with botanical names, well rooted and most of		
them blooming size. This is a complete amateur garden and cannot be excelled		
anywhere; Mail Collect\$6.00		
Name		
Address		
Amount enclosed \$		

-