

# Important to Purchasers.



PRICES-NOTE CAREFULLY. Single rate prices are for les than five of a kind.

Ten-rate prices are for five or more and less than twenty. five of a kind.

Hundred-rate prices are for twenty-five or more and less than 250 of a kind. Thousand-rate prices are for 250 or more of a kind.

We cannot agree to fill small orders for a few of a kind for less than single rates, as it oftentimes takes one over many acres of ground to fill a single order, and the proportionate expense of digging and packing orders must the taken into account.

**SPECIAL DISCOUNTS ON TREES AND PLANTS.** To those who send us orders for less than five of a kind, shipped at the same time, amounting to the following:

Orders amounting to Orders amounting to 5% \$10.00, a discount of

Orders amounting to \$10.00, a discount of 5% Orders amounting to \$30.00, a discount of 10% Orders amounting to \$50.00, a discount of 15% Orders amounting to \$75.00, a discount of 20% Orders amounting to \$100.00, a discount of 25%

Special discounts on larger orders. Send us list for estimates.

These discounts apply to Trees and other Plants only, and not to grass seed, fertilizers, etc.

Trees and Plants individually selected at our nurseries or special quotations will be charged for according to quoted price without discounts.

- Cash in advance from unknown parties who do not furnish satisfactory nce. We send invoice at time of shipment of order, and should any error TERMS. reference. be noticed on receipt of goods notify us immediately and we will do all in our power to rectify it.
- We ship all large trees and other bulky or-HOW ORDERS ARE SHIPPED. ders, which are to go outside the city, by freight, unless otherwise requested. Medium sized orders can be shipped by express to advantage; this is especially advisable where immediate arrival is desired. All orders are delivered free to local freight, express companies and in the city. We are not liable for delays by forwarding parties. If stock is not promptly received notify us and we will trace.
- KING. We make no charge for packing excepting when stock is purchased at hundred-rate prices or in case of large bulky stock, or where we ship with carefully PACKING. preserved balls of earth, etc., which necessitates devoting more time and packing material than is usual. In such instances a charge covering cost is made.
- **W TO REACH US.** Our nursery and office are located at EDGEWOOD, Edgewood Avenue, just beyond Edgewood Park. The Edgewood Avenua cars direct to the nursery from the Railroad Station, and by transfer from HOW TO REACH US. transfer points. Parties autoing, driving or wheeling to the nursery will find West Chapel Street the best route, turning to the right at either Central or Alden Avenue.
- To one familiar with the rush at the packing season, it must EARLY ORDERS. be obvious that it is impossible to fill an order requiring much time in its preparation on short notice without doing an injustice to others who have their orders previously booked. In fairness to all, we have adopted the practice of filling orders in the rotation received, unless orders are received far enough ahead of the packing season, with instructions to ship at a given date, so that we can arrange a special shipping date. So we again say—place your order as far in advance of shipping as you possibly can, stating when you would like stock sent.
- IMPORTANT NOTE. During March, April and May there are intervals when it is quite impossible for us to devote much time to showing parties about the nursery, as this is the most strenuous shipping period of the entire year.
- This pamphlet we are pleased to send of TRANSPLANTING DIRECTIONS. request.

GARDENS.—AFTER CARE. Attractive gardens can only be reasonably expected where the original idea is good, workmanship thorough, materials high grade and necessary after care kept up. We can supply all these necessary features, even the after care, by special arrangement.


### THE ELM CITY NURSERY COMPANY,

EDGEWOOD, Edgewood Avenue, NEW HAVEN, CONN.

FROM SINGLE

RATE PRICES.

### Nursery Department.



Pussy Willows. When the silvery pussies burst from their brown winter shells and defy the frosty nights we are certain that spring time is not far away. We grow and supply the best grade of nursery stock the market affords. Our facilities are very complete, every department being under efficient management. That our methods are meeting with popular favor is evidenced by the rapid growth our business enjoys. By purchasing from our Nurseries you are guaranteed *High Quality* stock. It is grown under most favorable conditions, dug and packed by skilled and careful workmen. Our nursery stock can be depended on to produce maximum results when planted under favorable conditions. The Nurseries are open to the public every day of the year, but positively no business will be transacted Sunday.

## Landscape Department.

Where *best* results are anticipated in Landscape and other Gardening work, experience is a most important factor. Our lansdscape department is under well equipped and expert management. We are glad to offer suggestions and submit sketches for plantings without charge to intend-

ng purchasers, but where landscape problems require special visits, plans, specifiations, etc., a charge is made to cover expenses, etc. We will be pleased to take of this matter more fully with those who are interested.


### Gardening Department.

We maintain a force of competent gardeners who can execute gardening work in a thorough and matical manner. Pruning and otherwise caring for established trees, vines, etc., is a special feature four work, and one that an owner can afford to put into experienced hands only. Many trees whose worth cannot be counted in dollars, which are perishing from neglect, can be restored to health and gren a new lease of life if given proper treatment.

We can refer to many satisfied clients who have approved our planting plans, procured their stock from us and employed us to carry out the work. Genuine economy is many times gained by having all the work incidental to the carrying out of a landscape problem under one contract.

#### IMPORTANT LANDSCAPE PROBLEMS.

It is seldom advisable to attempt to hurry through important landscape problems. Time enough should be given to work out an original idea, thoughtfully get into shape necessary sketches, drawings and specifications so that work can proceed methodically and therefore economically.



Choice specimens near Nursery Office. Acres of well developed stock make our Nurseries a valuable supply center for planters.

THE ELM CITY NURSERY COMPANY, EDGEWOOD, Edgewood Avenue, NEW HAVEN, CONN.

Contents of this catalogue copyrighted, 1911, by The Elm City Nursery Co., New Haven, Conn.



Avenues planted to sturdy trees grow in grandeur each succeeding year. Most of us can enjoy the privilege of planting at least a few trees. Some are fortunate enough to have the opportunity to plant many trees.

## General Descriptive Price List.

THE following lists are so arranged that quick reference can be made to sizes and prices of the stock we have to offer. We have used a popular classification, as follows. **Deciduous Trees.** Pages 2 to 13. Foliage dropping in the Autumn. Example, Maple. **Evergreen Trees.** Pages 14 to 20. Foliage remaining on tree throughout the year. Example Norway Spruce. **Evergreen Shrubs.** Pages 21 to 24. Foliage remaining throughout the year. Example, Rhodo dendrops.

dendrons

dendrons. Deciduous Shrubs. Pages 26 to 37. Foliage dropping in Autumn. Example, Lilac. Hardy Vines. Pages 38 to 41. Example, Wistaria. Hardy Herbaceous Plants. Pages 42 to 54. Hardy permanent roots. Above the ground the growth is renewed annually. Example, Paeonia. Choice Hardy Roses. Pages 55 to 57. Fruit Department. General list of fruit trees, vines, etc. Pages 58 to 63. The Botanical names are inserted alphabetically in THIS TYPE, under their respective classes and refer to the common English names. Examples.—ACER, see Maple; PICEA, see Spruce, etc.

### **Deciduous** Trees.

COMMON AND BOTANICAL NAM	AES.	EACH.	PER 10.	PER. 100.
COMMON AND BOTANICAL NAM ACACIA ROSE (Robina Hispida) Shrub-like tree, flowers rose-pink in racemes ACACIA LOCUST (R. Pseudacacia) Showy racemes of fragrant wistaria-like flowers ACER, see Maple. ACER, see Maple. AESCULUS, see Horse Chestnut. AILANTHUS GLANDULOSA (Tree of Heaven) ANDROMEDA OR SORREL TREE (Oxydendrum	2 to 3 feet 1 to 2 feet 4 to 5 feet 5. 3 to 4 feet 2 to 3 feet Arboreum). Specimens, 5 to 6 feet, \$1.50 tr 4 to 5 feet 3 to 4 feet 2 to 3 feet A rare and charm ing native small tree or shrub, graceful ir outline, foliage of <i>i</i> glossy green, turning	\$ .50 .35 .75 .50 .35 .35 .35 .35 .35 .35 .35 .35 .35 .35	$ \begin{array}{c} 10. \\ \$3.50 \\ 2.50 \\ 6.00 \\ 4.00 \\ 3.00 \\ \\ 11.25 \\ 5.00 \\ 4.00 \\ 4.00 \\ \end{array} $	
Andromeda or Sorrel Tree.	to the most brilliant red imaginable in the fall. Thrives in al- most any location even in the shade of larger trees. Its crowning glory, how- ever, is its waxy- white lily-of-the-val- ley-like flowers, pro- duced in termina- panicles during July and August, when flowering trees are indeed rare. See il- lustration.			

THE ELM CITY NURSER	Co., New	HAVEN,	CONNECTICUT.
---------------------	----------	--------	--------------

April A, see Shrubs.       Specimers, 12 to 15 feet, 52,00 to the American white a mold growing, long-lived 10 to 12 feet, 1.60       \$5,00         All ALERICAN WHITE (Praxinus Americana), many respects to the American white ask.       \$5,00       1.60       \$12,50       \$50         All ALE OPERATION (P. Excelsior var.) many respects to the American white ask.       Specimers, 6 to 8 feet, 83.00 to 5.00       5.00       1.60       \$12,50       \$00         SH BUROPEAN GLOBE-FORM (P. Excelsior var.) Mark and the away the state ask of the state of	entinued.
gif AMERICAN WHITE (Frashmas Americana).       55.00       55.00         The American white ask is a rang Sociamen, 12 to 15 feet, \$2.00 to       55.00       512.50         BT DEuropean ask grows to be a large tree, similar in 10 to 12 feet, \$2.00 to       50.00       51.00         BT DEUROPEAN (P. Excelsior var.)       Specimens, 6 to 8 feet, \$3.00 to       5.00          SH EUROPEAN WEEPING (P. Excelsior var.)       Specimens, 6 to 8 feet, \$3.00 to       5.00          B GREEN (P. Lancolatz)	EACH. 10. 100.
The American white ash is a repideriowing, from Viewel 10 to 12 feet. The Stroportions and is over dearnable shade tree. The Stroportions and is over dearnable shade the shade tree dearnable shade tre	
The American Wills and is a rand-growing, long-lived 10 to 12 feet. The of the proportions and is a were dealable shade tree. If UROPEAN (F. Bracelsier,, Specimens, 12 to 15 feet, 82,00 to thy respects to the American white ask. BUROPEAN GLOBE-FORM (F. Bracelsier var.) Porms compact globe-like heads similar to Catalpa Bungel. If UROPEAN WEEPING (F. Bracelsier var.) A form with drooping branches. Specimens, 5 to 5 feet, 81,00 to Abeautiful tree with glossy green lawres and symmetrical 10 to 12 feet. Head (F. Barcelsier),, Specimens, 5 to 16 feet, 82,00 to Abeautiful tree with glossy green lawres and symmetrical 10 to 12 feet. Head (F. Barcelsier),, Specimens, 5 to 16 feet, 82,00 to Abeautiful tree with glossy green lawres and symmetrical 10 to 12 feet. Head (F. Barcelsier),, Specimens, 5 to 16 feet, 82,00 to Cur native beech is a tree of noble proportions. ESOH AMERICAN (Fague Perrugines). Durative beech is a tree of noble proportions. ESOH AMERICAN (Fague Perrugines). This is a beeath farons in England, where many were to 8 feet. This is a beeath farons in England, where many were to 8 feet. 100 100 11. 11.50	
H ETROPEAN (F. Excelsior)	ng long lived 10 to 10 fast 1 FO 1010 FO 1000 00
H EUROPEAN GLOBE-FORM (F. Excelsior var.) Specimens, 6 to 8 feet, 83.00 to form sompact globe-like heads similar to Catalpa Bunged. HUROPEAN WEEPING (F. Excelsior var.) A form with drooping branches. Specimens, 5 to 8 feet, 81.00 to A beautiful tree with glossy green leaves and symmetrical 10 to 12 feet. HUROPEAN WEEPING (F. Excelsior var.) A to 5 feet. HOUNTAIN, see Mountain Ash. H-PRICKLY (Xanthoxylum Americanum)	
Prome compact globe-like heads similar to Carling, 0.0 a Beet, 53,00 to 5.00	or var.)
HE DEROPEAN WEEPING (F. Excelsior var.) Aform with drecoging branches. Specimens, 5 to 8 feet, 81.00 to Abeautiful three with glossy green leaves and symmetrical 10 to 12 feet. Thabit, rapid growth. Beautiful three with glossy green leaves and symmetrical 10 to 12 feet. Interesting native shrub with attractive foliage. SWOOD, see Linden. CHORDEAN (P. Sylvatica)	Cumens, 0 to 8 teet \$3 00 to 5 00 1
A normOpecimientsO by Side Sides, 1, 00 for A beautiful tree with glossy green leaves and symmetrical at the symmetrical 10 to 12 feet.0.000.00A beautiful tree with glossy green leaves and symmetrical at motion of the symmetrical 10 to 12 feet.1.5012.60A babt, rapid growth. a MOUNTAIN, see Mountain Ash. I-PPICKLY (Xanthoxylum Americanum)	ar.)
A peak the proves is a basis given has seen and symmetrical 10 to 12 feet. The difference of the most effective of our rapid growing native trees. The drakest purple-leaved becch. Its rich coloring to 5 feet. ECH EUROPEAN WEEPING (P. Sylvatica var.)	timens, 12 to 15 feet, \$2.00 to 5.00
H-PEICKLY (Xanthoxyhm Americanum)	Id symmetrical 10 to 12 feet. 1.50 12.00
The set of the section of the actuative for large. SWOOD, see Linden. ECH AMERICAN (P Sayus Ferrugines)	
ECH AMERICAN (Fagus Ferrurines)	oliage. 4 to 5 feet75 6.00
Our native PERAN (F. Sylvatica),, Specimens, S to 12 feet, S2.00 to 10.00 This is the beech famous in England, where many ave- objects of veneration. It seems to thrive equally well in 4 to 5 feet. 1.50 this country. Inquire for prices on lighter sizes for hdges, S to 4 feet 1.00 ECH EUROPEAN NERN-LEAP (F. Sylvatica var.) 4 to 5 feet. 1.00 ECH EUROPEAN PERN-LEAP (F. Sylvatica var.) 4 to 5 feet. 1.00 ECH EUROPEAN NERPLE-LEAP (F. Sylvatica var.) 4 to 5 feet. 1.00 Is to owell hown to need describing. ECH EUROPEAN NURPLE-LEAP (F. Sylvatica var.) 2 to 3 feet. 1.00 Is to well known on purple-leaved beech. Its rich coloring 4 to 5 feet. 1.00 Is to well known on purple-leaved beech. Section 1 feet, \$ 00 to 15.00 The darkest purple-leaved form of the berown. Specimens, 8 to 10 feet, \$ 00 to 15.00 If .00 If .00 I	
This is the Deech, lamous in England, where many ave- mesphaned centuries so, now in their majestical old age are objects of vacuum of the series to higher sizes for hodges. This is a beautiful situation of the European beech and makes a striking object on the lawn. ECH EUROPEAN FIERN-LEAF (F. Sylvatica var.) The well-known purple-leaved beech. ECH EUROPEAN RIVER'S PURPLE (F. Sylvatica var.). The well-known purple-leaved beech. ECH EUROPEAN RIVER'S PURPLE (F. Sylvatica var.). The well-known purple-leaved beech. ECH EUROPEAN RIVER'S PURPLE (F. Sylvatica var.). The darkest purple-leaved form of the bench. ECH EUROPEAN WEEPING (F. Sylvatica var.). Sectimens, 8 to 10 feet, 83.00 to Specimens, 8 to 10 feet, 83.00 to 15.00 Specimens, 12 to 20 feet Sub 10 feet, 1.50 12.50 The well-known bark and very BIRCH KED RIV- BIRCH KED RIV- BIRCH KED RIV- Specimens, 12 to 12 feet. 1.25 10.00 Specimens, 12 to 12 feet. 1.25 10.00 Specimens, 12 to 10 to 12 feet. 1.25 10.00 Specimens, 12 to 10 to 12 feet. Sub 10 feet	$\begin{array}{cccccccccccccccccccccccccccccccccccc$
<ul> <li>mes planted centuries ago, now in their majestic old age are 5 to 6 feet. 1.50 [12:50]</li> <li>mus country. Inquire for prices on lighter sizes for hedges. 3 to 4 feet. 1.25 [10:00]</li> <li>GEH EUROPEAN FERN-LEAP (F. Sylvatica var.) 4 to 5 feet. 2.00</li> <li>This is a beautiful shrub-like form of the European beech. 3 to 4 feet. 1.00</li> <li>BCH EUROPEAN PURPLE-LEAP (F. Sylvatica var.) 4 to 5 feet. 2.00</li> <li>The well-known purple-leaved beech. 1ts rich coloring is too well known to need describing. 2 to 3 feet. 1.00</li> <li>ECH EUROPEAN RIVER'S PURPLE (F. Sylvatica var.) 5 to 6 feet. 3.00</li> <li>The darkest purple-leaved form of the beech. 3 to 16 feet. 5.00 to 15.00</li> <li>The darkest purple-leaved form of the beech. 4 to 6 feet. 2.00</li> <li>The darkest purple-leaved form of the beech. 4 to 6 feet. 2.00</li> <li>The darkest purple-leaved form of the beech. 5 to 6 feet. 2.00</li> <li>The darkest purple-leaved form of the beech. 5 to 6 feet. 2.00</li> <li>The darkest purple-leaved form of the beech. 5 to 6 feet. 2.00</li> <li>This unique form of the beech. 5 to 16 feet. 3.00</li> <li>This unique form of the beech. 5 to 16 feet. 3.00</li> <li>This unique form of the beech. 5 to 16 feet. 3.00</li> <li>This unique form of the beech. 4 to 6 feet. 2.00</li> <li>The well-known purple-leaved form of the beech. 5 to 10 feet. 3.00</li> <li>The well-known purple feet of the term of the European beech is well known hy the sect of the European beech first will known hy the sect of the sect of the part of the term of the sect of the sect</li></ul>	
this country. Inquire for prices on lighter sizes for hedges. 3 to 4 feet. 1.00 8.00 6 This is a beautiful shrub-like form of the European beech 3 feet. 1.00 8.00 17.50 1 and makes a striking object on the lawn. 2 to 3 feet. 1.00 8.00 0 The well-known purple-leaved beech. Its rich coloring 4 to 5 feet. 1.00 9.00 1 Sto 4 feet. 1.00 9.00 1 5 to 6 feet. 3.00 to 15.00 1 5 to 6 feet. 2.50 17.50 1 5 to 8 feet. 2.50 17.50 1 5 to 8 feet. 2.50 17.50 1 5 to 8 feet. 2.50 17.50 1 5 to 9 feet. 1.00 15.00 1 5 to 9 feet. 1.00 15.00 1 5 to 15.00 17.50 1 5 to 15.00 1 5	estic old age are 5 to 6 feet. 1.50 12.50
This is a beautiful shrub-like form of the European beech 3 to 4 feet. 1.50 13.50 and makes a striking object on the lawn. 2 to 3 feet. 1.00 8.00 The well-known purple-leaved beech. Its rich coloring 4 to 5 feet. 1.00 19.60 The well-known to need describing. 2 to 3 feet. 1.00 19.60 The darkest purple-leaved form of the beech. 5 to 6 feet. 3.00 The darkest purple-leaved form of the beech. 5 to 6 feet. 3.00 The darkest purple-leaved form of the beech. 5 to 6 feet. 3.00 The darkest purple-leaved form of the beech. 5 to 6 feet. 2.00 ECH EUROPEAN WEEPING (F. Sylvatica var.). See illustration. 200 Specimens, 8 to 10 feet, 83,00 to 15.00 to 8 to 10 feet. 2.00 This unique form of the European beech is well known by its tortuous out- tin all directions. Pic- tree, which will be- tree, which will be- tree, which will be- tree, which will be- tree, should be more and griden houses can griden houses can griden houses can be 15.00 The well-known white birch of our wards and at the Sto 10 feet. 1.50 1	izes for hedges. 3 to 4 feet 1.00 8.00 60.00
<ul> <li>BCH EUROPEAN PURPLE-LEAF (F. Sylvatica var.) 6 to 8 feet. The well-known purple-baved basch. Its rich coloring 4 to 5 feet. 3 to 4 feet. 1.50 12:50</li> <li>BCH EUROPEAN RIVER'S PURPLE (F. Sylvatica var.) 2 to 3 feet. </li></ul>	Suropean beech 3 to 4 feet. $1.50$ $13.50$ $\ldots$
is too well known to need describing. ECH EUROPEAN RIVER'S PURPLE (F. Sylvatica var.) The darkest purple-leaved form of the beech. ECH EUROPEAN WEEPING (F. Sylvatica var.) Specimens, 8 to 10 feet, \$3,00 to the darkest purple leaved form of the beech. ECH EUROPEAN WEEPING (F. Sylvatica var.) Specimens, 8 to 10 feet, \$3,00 to the too feet. Specimens, 8 to 10 feet, \$3,00 to the too feet. 2:00 i7.50 interval to the feet. 2:00 i7.50 interval 15:00 interval 15:0	lvatica var), 6 to 8 feet 2 50 20 00
ECH EUROPEAN KIVER'S PURPLE (F. Sylvatica var.) Specimens, 8 to 10 feet, \$5.00 to to 6 feet.15.00 3.00The darkest purple-leaved form of the beech.5 to 6 feet.3.00ECH EUROPEAN WEEPING (F. Sylvatica var.) See illustration. Specimens, 8 to 10 feet, \$3.00 to to 6 to 8 feet.15.00Colspan="2">Colspan="2">Specimens, 8 to 10 feet, \$3.00 to to 6 to 8 feet.15.00Get MEUROPEAN WEEPING (F. Sylvatica var.) Specimens, 8 to 10 feet, \$3.00 to to 6 to 8 feet.15.00Get MEUROPEAN WEEPING (F. Sylvatica var.) Specimens, 8 to 10 feet, \$3.00 to the suropean beech is well known by its tortuous out- line, striving up- wards and at the same time drooping in all directions. Pic- turesque arches and garden houses can be created by the skillful use of this tree, Should be more generally planted. Graceful and expressive.15.00BIRCH ELACK SWUE2T(BetulaLen- ta.). 10 to 12 feet.1.5012.50Meeping Beech. graceful. One of the most effective of our rapid growing native trees.15.0010.00BIRCH RED RIV- ER (B. Nigra). Specimens, 12 to 00 feet. BIRCH RED RIV- ER (B. Nigra). Specimens, 12 to 10.0010.001.50Sto 10 feet. the well-known white birch of our out of them woods. Very rapid grower and should be used freely BIRCH RED RIV- ER (B. Nigra). Specimens, 12 to 11.5010.00Sto 10 feet. sto 10 feet. 1.50Specimens, 12 to 10 feet. Specimens, 12 to 11.50	3 to 4 feet. 1.00 9.00
The darkest purple-leaved form of the beech. ECH EUROPEAN WEEPING (F. Sylvatica var.) See illustration. Specimens, S to 10 feet. 2.00 i7.50 · 6 to 8 feet. 2.00 i7.50 · 15.00 · 6 to 8 feet. 2.00 i7.50 · 15.00 · 6 to 8 feet. 2.00 i7.50 · 17.50 · 10 feet. 2.00 i7.50 · 10 feet. 2.00 i7.50 · 10 feet. 1.50 i2.50 · 1.50	. Svlvatica var.)
Specimens, S to 10 feet, \$3,00 to 6 to 8 feet. 2.50 4 to 6 feet. 2.50 17.50 2.00 i7.50 3 to 10 feet. 2.50 4 to 6 feet. 2.50 4 to 6 feet. 2.50 17.50 3 to 10 feet. 1.50 4 to 6 feet. 1.50 4 to 6 feet. 1.50 5 to 10 feet. 1.50 5 to 10 feet. 1.50 1 to 12 feet. 1.50 1 to 10 feet. 1.50	eech. $5 \text{ to } 6 \text{ feet.} 3.00   \dots   \dots$
6 to 8 feet.2.501 to 6 feet.2.501 to 6 feet.2.501 to 6 feet.2.501 to 6 feet.2.501 to 7 feet.1 to 6 feet.2.501 to 7 feet.1 to 1 to	ca var.) See illustration
This unique form of the European beech is well known beech is well known what is draft the same time drooping in all directions. Pic- turesque arches and garden houses can be created by the skillful use of this tree, which will be- come more effective from year to year. BETULA, see Birch. BIRCH BLACK SWEET(Betula Len- ta). 10 to 12 feet. 1.50 12.50 10 to 12 feet. The well-known which end of our northern woods. Very rapid grower and should be used freely BIRCH RED RIV- ER (B. Nigra). Specimens, 12 to 15 feet, 15 feet, 16 feet, 16 feet, 16 feet, 16 feet, 16 feet, 16 feet, 16 feet, 16 feet, 17 feet, 17 feet, 17 feet, 18 feet, 18 feet, 18 feet,	6 to 8 feet. 2.50
beech is well known wards and at the same time drooping in all directions. Pic- turesque arches and garden houses can be created by the skillful use of this tree, which will be- come more effective from year to year. BETULA, see Birch. BIRCH BLACK SWEET(Betula Len- tree, Should be more effective. BIRCH CANOE (B. Papyifera). Speci- mens, 12 to 20 feet 1.50 12.50 BIRCH RED RIV- BIRCH RED RIV- BIRCH RED RIV- Sto 10 feet. 1.50 12.50 10.00 10 foot 12 feet. 1.50 12.50 10.00 15 feet. Sto 10 feet. 1.50 12.50	This unique form
ine, striving up- wards and at the same time drooping in all directions, Pic- turesque arches and garden houses can be created by the skillful use of this tree, which will be- come more effective from year to year. BETULA, see Birch. BIRCH BLACK SWEET(Betula Len- ta). 10 to 12 feet. 1.50 12.50 Koreally planted. Graceful and expres- sive. BIRCH CANOE (B. Papyifera). Speci- mens, 12 to 20 feet mens, 12 to 20 feet morthern woods. Very rapid grower and should be more	beech is well known
same time drooping in all directions. Pic- turesque arches and garden houses can be created by the skillful use of this tree, which will be- come more effective from year to year. <b>BETULA</b> , see Birch. BIRCH BLACK SWEET(BetallaLen- ta). 10 to 12 feet. 32.00 to 15.00 12.50 1.25 $12.501.25$ $12.501.25$ $12.501.25$ $12.501.25$ $12.501.25$ $12.501.25$ $12.501.25$ $10.001.50$ $12.501.25$ $10.001.50$ $12.501.25$ $10.001.50$ $12.501.25$ $10.001.50$ $12.501.25$ $10.001.50$ $12.501.25$ $10.001.50$ $12.501.25$ $10.001.50$ $12.501.50$ $12.501.25$ $10.001.50$ $12.501.25$ $10.001.50$ $12.501.25$ $10.001.50$ $12.501.50$ $12.501.50$ $12.501.50$ $12.501.50$ $12.501.50$ $12.501.50$ $12.501.50$ $12.501.50$ $1.50$ $12.501.50$ $1.50$ $12.501.50$ $1.50$ $12.501.50$ $1.50$ $12.501.50$ $1.50$	line, striving up-
turesque arches and garden houses can be created by the skillful use of this tree, which will be- come more effective from year to year. BETULA, see Birch. BIRCH BLACK SWEET(Betula Len- ta). 10 to 12 feet. A very interesting tree. Should be more generally planted. Graceful and expres- sive. BIRCH CANOE (B. Papyifera). Speci- mens, 12 to 20 feet \$2.00 to 10 to 12 feet. 1.50 12.50 15.00 10 to 12 feet. 1.25 10.00 10 to 12 feet. 1.25 10.00 10 to 12 feet. 1.25 10.00 15 feet, 83.00 to 15 feet, 1.25 10.00 11 feet. 1.50 12.50 11.50 12.50 11.50 12.50 11.50 12.50 11.50 12.50 11.50 12.50 11.50 12.50 11.50 11.50 12.50 11.50 12.50 11.50 11.50 12.50 11.50 11.50 12.50 11.50 11.50 11.50 11.50 12.50 11.50 11.50 12.50 11.50 11.50 12.50	same time drooping
be created by the skillful use of this tree, which will be- come more effective from year to year. BETULA, see Birch. BIRCH BLACK SWEET(Betula Len- ta). 10 to 12 feet. A very interesting tree. Should be more generally planted. Graceful and expres- sive. BIRCH CANOE (B. Papyifera). Speci- mens, 12 to 20 feet \$2.00 to 10 to 12 feet. 1.50 12.50 15.00 12.50 15.00 12.50 15.00 12.50 15.00 12.50 15.00 12.50 15.00 12.50 15.00 12.50 15.00 12.50 15.00 12.50 15.00 12.50 15.00 12.50 15.00 12.50 15.00 11.25 10.00 8 to 10 feet. Reddish brown bark and very strees. RCH WHITE EUROPEAN (B. Alba).	turesque arches and
Tree, which will be- come more effective from year to year. BETULA, see Birch. BIRCH BLACK1.5012.50BETULA, see Birch. BIRCH BLACK1.5012.50Weeping Beech.10 to 12 feet. Berl Licher the well-known white birch of our northern woods. Very rapid grower and should be used freely BIRCH RED RIV- BERCH RED RIV- BERCH RED RIV- Sto 10 feet.15.00 12.50Weeping Beech.1.5012.50Weeping Beech.1.5012.50RCH WHITE EUROPEAN (B. Alba).10.0012.50	be created by the
Come more effective from year to year. BETULA, see Birch. BIRCH BLACK SWEET(Betula Len- ta). 10 to 12 feet. A very interesting tree. Should be more generally planted. Graceful and expres- sive. BIRCH CANOE (B. Papyifera). Speci- mens, 12 to 20 feet \$2.00 to 10 to 12 feet. 1.50 12.50 BIRCH CANOE (B. Papyifera). Speci- mens, 12 to 20 feet \$2.00 to 10 to 12 feet. 1.50 12.50 Sto 10 feet. 1.25 10.00  Weeping Beech. Weeping Beech. graceful. One of the most effective of our rapid growing native trees. RCH WHITE EUROPEAN (B. Alba).	skillful use of this
BETULA, see Birch. BIRCH BLACKBIRCH BLACKSweet (Betula Len- ta). 10 to 12 feet.1.5012.50A very interesting tree. Should be more generally planted. Graceful and expres- sive.BIRCH CANOE (B. Papyifera). Speci- mens, 12 to 20 feet.10 to 12 feet.1.5010 to 12 feet.1.5012.50Weeping Beech.Reddish brown bark and verygraceful. One of the most effective of our rapid growing native trees.RCH WHITE EUROPEAN (B. Alba).	come more effective
SWEET(Betula Len- ta). 10 to 12 feet.1.5012.50A very interesting tree. Should be more generally planted. Graceful and expres- sive.1.5012.50BIRCH CANOE (B. Papyifera). Speci- mens, 12 to 20 feet \$2.00 to 10 to 12 feet.1.5012.50Weeping Beech.Specimens, 12 to 15 feet, \$3.00 to 15	BETULA, see Birch. BIRCH BLACK
A very interesting tree. Should be more generally planted. Graceful and expres- sive. BIRCH CANOE (B. Papyifera). Speci- mens, 12 to 20 feet \$2.00 to 10 to 12 feet. 1.50 12.50 8 to 10 feet. 1.25 10.00 The well-known white birch of our northern woods. Very rapid grower and should be used freely BACH RED RIV- ER (B. Nigra). Specimens, 12 to 15 feet. \$3.00 to 8 to 10 feet. 1.50 12.50 10.00 15 feet. \$3.00 to 8 to 10 feet. 1.50 12.50 10.00 15 feet. \$3.00 to 15 feet. Reddish brown bark and very graceful. One of the most effective of our rapid growing native trees. RCH WHITE EUROPEAN (B. Alba).	SWEET(Betula Len-
generally planted. Graceful and expres- sive. BIRCH CANOE (B. Papyifera). Speci- mens, 12 to 20 feet \$2.00 to 10 to 12 feet. 1.50 12.50 8 to 10 feet. The well-known white birch of our northern woods. Very rapid grower and should be used freely BIRCH RED RIV- ER (B. Nigra). Specimens, 12 to 15 feet. \$3.00 to 15 feet. \$3.00 to 15 feet. \$3.00 to 15 feet. Sto 10 feet. 1.50 12.50 10.00 15 feet. 1.50 12.50 10.00 15 feet. 1.50 12.50 10.00 15 feet. 1.50 12.50 10.00 15 feet. 1.50 12.50 10.00 1.50 12.50	A very interesting
sive. sive. Si	generally planted.
Papyifera). Speci- mens, 12 to 20 feet \$2.00 to \$2.00 to 10 to 12 feet. 1.25 10.00 Weeping Beech. Graceful. One of the most effective of our rapid growing native trees. RCH WHITE EUROPEAN (B. Alba).	sive.
\$2.00 to       15.00         10 to 12 feet.       1.50         10 to 12 feet.       1.50         10 to 12 feet.       1.25         10 to 12 feet.       10.00         10 to 12 feet.       10.00         11 to 12 feet.       1.50         15 feet.	Papyifera). Speci-
The well-known white birch of our northern woods. Very rapid grower and should be used freely BIRCH RED RIV- ER (B. Nigra). Specimens, 12 to 15 feet, \$3.00 to 8 to 10 feet. I.50 graceful. One of the most effective of our rapid growing native trees. RCH WHITE EUROPEAN (B. Alba).	\$2.00 to 15.00
The well-known white birch of our northern woods. Very rapid grower and should be used freely BIRCH RED RIV- ER (B. Nigra). Specimens, 12 to 15 feet, \$3.00 to 8 to 10 feet. I.50 graceful. One of the most effective of our rapid growing native trees. RCH WHITE EUROPEAN (B. Alba).	$\begin{array}{c ccccccccccccccccccccccccccccccccccc$
northern woods. Very rapid grower and should be used freely BIRCH RED RIV- ER (B. Nigra). Specimens, 12 to 15 feet, \$3.00 to 15 feet, \$3.00 to 1.50 ER dish brown bark and very graceful. One of the most effective of our rapid growing native trees. RCH WHITE EUROPEAN (B. Alba).	The well-known
should be used freely BIRCH RED RIV- ER (B. Nigra). Specimens, 12 to 15 feet, %3.00 to 8 to 10 feet. Reddish brown bark and very graceful. One of the most effective of our rapid growing native trees. RCH WHITE EUROPEAN (B. Alba).	northern woods.Very
ER (B. Nigra). Specimens, 12 to 15 feet, \$3.00 to 8 to 10 feet. Weeping Beech. graceful. One of the most effective of our rapid growing native trees. RCH WHITE EUROPEAN (B. Alba).	should be used freely
15 feet, \$3.00 to 8 to 10 feet.         Weeping Beech.         Reddish brown bark and very         graceful.         One of the most effective of our rapid growing native trees.         RCH WHITE EUROPEAN (B. Alba).	ER (B. Nigra).
S to 10 feet. Reddish brown bark and very1.5012.50graceful. One of the most effective of our rapid growing native trees.1.5012.50RCH WHITE EUROPEAN (B. Alba).1.5012.50	15 feet,
graceful. One of the most effective of our rapid growing native trees. RCH WHITE EUROPEAN (B. Alba).	8 to 10 feet. 1,50   12,50
IRCH WHITE EUROPEAN (B. Alba).	bark and very
IKCH WHITE EUROPEAN (B. Alba).	rapid growing native trees.
Specimens, 12 to 15 feet, \$1.50 to 10.00	pecimens, 12 to 15 feet, \$1.50 to 10.00
This White Birch is a European species and grows to be 10 to 12 feet. 1.50 12.50 a large tree, erect habit with drooping branch, bark silvery 8 to 10 feet. 1.00 6.00	s and grows to be 10 to 12 feet. 1.50   12.50   90.

DECIDUOUS TREES-Continued.	EACH.	PER 10.	PER 100.
BIRCH WHITE EUROPEAN CUT- LEAF WEEPING (B. Alba var.) 8 to 10 feet. 6 to 8 feet. A very popular form of preceding with deep-cut foliage and pendu- lous growth to the side branches. BIRCH WHITE YOUNG'S WEEP-	\$1.75 1.00	\$15.00 8.00	
ING (B. Alba var.) 8 to 10 feet, \$2.00 to Foliage and bark like its parent, the European White Birch, but form is drooping, much like the Weeping Beech.	5.00		•••••
BIRCH YELLOW (B. Lutea). 10 to 12 feet. 8 to 10 feet. 6 to 8 feet. Large-growing native tree with silvery bark.	$1.50 \\ 1.00 \\ .75$	9.00 6.00	
BUTTON-BALL or PLANE (Plat- anus Orientalis).	0.50	00.50	
Catalpa Bungei. Trained as a12 to 15 feet. 10 to 12 feet. 8 to 10 feet. 6 to 8 feet.	$2.50 \\ 2.00 \\ 1.50 \\ .75$	$22.50 \\ 17.50 \\ 12.50 \\ 6.00$	$100.00 \\ 50.00$
A fine old world tree of very rapid growth. Very desir- able for avenue planting and is preferable for that purpose to our native button-ball (occidentalis). CARYA, see Hickory. CARPINUS, see Hornbeam. CASTANEA, see Chestnut.			-
CATALPA BUNGEI. 5 to 7 foot stems. Specimens, 2 to 6 year heads, \$1.00 to These trees with bushy heads on straight stems make excellent specimens where formal effects are desired.	10.00	•••••• 	•••••
See illustration on this page. CATALPA SPECIOSA. Rapid growing trees with large heart-shaped foliage and large clusters of showy blooms in June. Very desirable, especially where quick effects are desired. CELTIS, see Nettle Tree. CED ASUS are Charmy	$2.50 \\ 1.50 \\ 1.00 \\ .50$	12.00 9.00 3.50	 20.00
CERASUS, see Cherry.10 to 12 feet.CERCIDIPHYLLUM JAPONICUM.10 to 12 feet.An interesting Japan tree resembling the birches in habit,8 to 10 feet.leaves heart-shaped, very hardy.7 to 8 feet.3 to 4 feet.3 to 4 feet.	$2.50 \\ 2.00 \\ 1.00 \\ .50$	$15.00 \\ 8.00 \\ 4.00$	•••••
CERCIS, see Judas Tree.       3 to 4 feet.         CHERRY DOUBLE PINK (Prunus Cerasifera var.)	$.75 \\ .50 \\ 3.00 \\ 1.50 \\ 1.00 $	$\begin{array}{c} 6.00 \\ 4.00 \\ 25.00 \\ 13.00 \\ 7.50 \end{array}$	· · · · · · · · · · · · · · · · · · ·
CHERRY MAHALEB WEEPING VAR. BOMMII. Specimens, 5 to 7 feet, \$2.00 to CHERRY MONTMORENCY WEEPING. Specimens, 5 to 7 feet, \$2.00 to	$3.00 \\ 3.00$		
CHERRY JAPAN WEEPING (P. Pendula). See illustration. Specimens, 6 to 8 feet, \$2.50 to 4 to 5 feet. 3 to 4 feet.	$5.00 \\ 1.50 \\ 1.00$	 6.00	
A medium-sized tree, delightfully graceful in habit of growth, produc- ing an abundance of delicate pink	******* *****		ų
flowers which lit- erally cover the slender branches, as the new growth is unfolding, giv- ing the whole			
plant an indescrib- able charm. Un- doubtedly one of the finest weeping trees in cultiva- tion. Well adapt-			
ed to small lawns. It is a decided acquisition to our flowering trees and produces a hand-			v
Weeping Japan Cherry.some effect.CHESTNUT AMERICAN SWEET (Castanea Americana).4 to 5 feet.	.75	6,00	-1
Our trees are grown from selected seeds.3 to 4 feet.CHESTNUT JAPAN (C. Crenata).3 to 4 feet.Produces very large nuts, even when trees are young.3 to 4 feet. <b>CLADRASTIS</b> , see Yellow-wood.10 feet.	.50 .75	4.00 6.00	25.00
A rapid-growing tree with large twice pinnate leaves. 6 to 8 feet. 5 to 6 feet.	$\begin{array}{c ccccccccccccccccccccccccccccccccccc$	$\begin{array}{c} 7.50\\ 6.00 \end{array}$	••••
CORK TREE, see Phellodendron. CORNUS, see Dogwood. CRABAPPLE BETCHEL'S DOUBLE (Pyrus Coronaria var.) Double form of the Western Crabapple. Light pink. 3 to 4 feet. 2 to 3 feet.		$\begin{array}{c} 6.00 \\ 4.50 \end{array}$	::::
FOR SPECIAL DISCOUNTS SEE INSIDE FRONT COVER	PAGE.		

FOR SPECIAL DISCOUNTS SEE INSIDE FRONT COVER PAGE.

13 -



This charming, native Dogwood is without a rival in the list of ornamental small growing trees. Is long-lived and thrives under a great variety of conditions.

DECIDUOUS TR	EES—Continued.		EACH.	PER 10.	PER 100.
CRABAPPLE PARKMAN'S (P. Halli Perhaps the most elegant of all apples. CRABAPPLE PINK JAPAN (P. Flo	Specimens, 6 to 8 fee the Japan flowering crab-	t, \$2.00 to 5 to 6 feet. 5 to 5 feet. 5 to 4 feet.		\$12.50 8.00 4.50	· · · · · · · · · · · · · · · · · · ·
Graceful, small trees; pink pend RABAPPLE DEEP ROSE PINK (	ulous flowers. P. Floribunda var.)	to 3 feet.	.50 .75	4.00 6.00	· · · · · ·
TRATAEGUS, see Thorn. YYPRESS BALD (Taxodium Distich The cypress of the South, peri North, thrives in swampy land as OTTISUS, see Golden Chain and Shr	well as in garden soil.	et. \$1.50 to 3 to 10 feet. 3 to 8 feet. 3 to 4 feet.	$5.00 \\ 1.50 \\ .75 \\ .50$	$ \begin{array}{c} \dot{12.50} \\ \dot{6.00} \\ \dot{4.00} \end{array} $	
DOGWOOD JAPAN WHITE (Cornu	s Kousa)	to 4 feet. to 3 feet.	$.75 \\ .50$	$\substack{6.00\\4.00}$	
This beautiful native medium s appreciated that the demand is e form, graceful flowers and brillia some of its features. DOGWOOD RED FLOWERING (C.	Specimens, 6 to 12 fee size tree is now so much normous. Its attractive nt autumn coloring are		$5.00 \\ 1.50 \\ 1.00 \\ .75 \\ .50$	$\begin{array}{c} 12.50 \\ 9.00 \\ 6.00 \\ 4.00 \end{array}$	\$75.00 45.00 30.00
This is a very marked variety wood. In habit it is very similar in the greatest quantities blooms are deep rosy red, making a splend 06WOOD WEEPING (C. Florida	Specimens, 5 to 6 fee of the native white dog- to the type but produces whose showy involucres id display.	et, \$3.50 to 4 to 5 feet. 3 to 4 feet. 2 to 3 feet. 1 to 2 feet.	$5.00 \\ 2.50 \\ 1.50 \\ .75 \\ .50$	$22.50 \\ 12.50 \\ 6.00 \\ 4.00$	• • • • •
Another and a most interest branches gracefully pendant. ZIM AMERICAN WHITE (Ulmus A	Specimens, 4 to 6 fee ing form; leader upright, mericana)	2 to 15 feet.	5.00 2.50	20.00	
Too well-known to need descript such fine avenues.	ion. No other tree forms 10 ELM AMERICAN WEEI	0 to 12 feet. 8 to 10 feet. 6 to 8 feet.	$1.50 \\ 1.00 \\ .50$	$ \begin{array}{c} 12.50 \\ 8.00 \\ 4.00 \end{array} $	30.0
	(U. Americana var.) A very graceful 1( weeping form of the American White Elm. ELM ENGLISH GOLDEN	) to 12 feet.	2.50	20.00	••••
	(U. Campestre var.) ELM ENGLISH PURPL	6 to 8 feet. 4 to 6 feet. E-LEAF	$2.00 \\ 1.50$		••••
1.53	Very beautiful tree with rich foliage. ELM SCOTCH WEEPIN( CAMPERDOWN	8 to 10 feet. 3 or	2.00		2000 192 193
	(U. Scabra var.) Specimens, 6 to 12 fe FAGUS, see Beech. FRAXINUS, see Ash. GINGKO, see Maiden Ha GLEDITSCHIA, see Loci	ir Tree.	15.00	5 7 25	•••••
3	GOLDEN CHAIN (La- burnum Vulgare). See illustration. A graceful medium	5to 6feet.			· · · · ·
Golden Chain or Laburnum.		4 to 5 feet. 3 to 4 feet.		$6.00 \\ 3.00$	25.0

#### SUMMER LANDSCAPE EFFECTS.

By a careful selection of varieties a garden can be so arranged that its MAXIMUM BEAUTY will be at any given season of the year. Gardens for a Summer sea-shore or mountain home require special selections to get most effective results at just the season of the year when they will be most desired.

DECIDUOUS TREES—Continued.	EACH.	PER 10.	PER 100.
GYMNOCLADUS, see Coffee-tree.			*
HALESIA, see Snowdrop-tree.			
HAMAMELIS, see Witch Hazel.	00 75	aa 00	
HICKORY or SHELLBARK (Hicoria Alba)12 to 18 inches.	\$0.75	\$6.00	. • • • •
HOLLY, see Broad-Leaved Evergreens.	50	4 00	
HONEY-LOCUST AMERICAN (Gleditschia Triacanthus) 4 to 6 feet. A tree of picturesque outline and rapid growth. Thrives 3 to 4 feet.		4.00	•••••
on very light soils. Often used for hedges and wind-breaks. 2 to 3 feet.		2.00	\$15.00
Inquire for special prices for hedge purposes.	50	2 50	
HOP-TREE (Ptelea Trifoliata)		$3.50 \\ 3.00$	20.00
attacks.			
HOP-TREE GOLDEN (P. Trifoliata var.)		$\frac{4.00}{3.00}$	30.00
liant yellow, which does not suffer injury by the sunlight.		0.00	20.04
HORNBEAM AMERICAN (Carpinus Caroliniana)		15.00	
Not as tall a grower as the European, graceful and inter- 4 to 6 feet. esting. Its handsome gray bark is effective in winter.	1.50	•••••	
HORNBEAM EUROPEAN (C. Betulus) 12 to 15 feet.	5.00		
This Hornbeam eventually becomes a large tree, making 8 to 10 feet.	1.50	12.50	
a fine appearance. 6 to 8 feet. 4 to 6 feet.		$7.50 \\ 5.00$	• • • • • •
HORNBEAM EUROPEAN WEEPING Specimens, 5 to 6 feet. \$2.00 to		5.00	
HORSE CHESTNUT DWARF (Aesculus Parviflora) 4 to 5 feet.	1.75	15.00	
A shrub-like Horsechestnut, blooming in July. Very de- sirable for massing, also makes a fine single specimen. Very 2 to 3 feet-	$\begin{array}{c} 1.25\\ 1.00 \end{array}$	$9.00 \\ 7.50$	
hardy, long-lived and effective. 1 to 2 feet.	.75	6.00	
HORSE CHESTNUT WHITE (A. Hippocastanum) 10 to 12 feet.	2.00	18.00	
A popular tree, well known for its beautiful foliage and showy flowers. A long-lived tree growing to great size. 6 to 8 feet.	$egin{array}{c} 1.50 \\ 1.25 \end{array}$	$12.50 \\ 10.00$	
4 to 6 feet.	.75	6.00	40.00
HORSE CHESTNUT WHITE DOUBLE (A. Hippo. var.) 10 to 12 feet.	3.00	25.00	
Very desirable. 8 to 10 feet ILEX, see Broad-Leaved Evergreens.	2.50	20.00	
ILEX, see Broad-Leaved Evergreens. JAPAN MAPLES, see Maples.	1	1	
JAPAN MAPLES, see Maples. JUDAS TREE AMERICAN (Cercis Canadensis)	.50	4.00	35.00
Also known as Red-bud. Flowers rosy pink before 4 to 5 feet.		3.00	25.00
leaves. A tree of medium height. JUDAS TREE AMERICAN WHITE (C. Canadensis var.)	1	1 1	1
JUDAS TREE AMERICAN WHITE (C. Canadensis var.) White (new). 2 to 3 feet.	1.50	I J	
JUDAS TREE CHINESE (C. Chinensis) Specimens, 3 to 4 feet, \$2.00 to	5.00		
Shrub like, hardy only in protected situations. 1 to 2 feet. JUGLANS, see Walnut.	.50	4.00	
KOELREUTERIA PANICULATA 6 to 8 feet.	1.50		1
A beautiful medium-sized tree from Japan. Large ter- minal clusters of rich yellow flowers in Julyadd to its attract- 3 to 4 feet.	$\begin{array}{c}1.00\\.75\end{array}$	$9.00 \\ 5.00$	
iveness.			
LABURNUM, see Golden Chain. LARCH AMERICAN (Larix Americana)	1.50	12.00	í .
Native tree of our northern woods, making a very rapid 6 to 8 feet.	1.00	9.00	
growth.	5.00	·	
LARCH EUROPEAN (L. Decidua)Specimens, 12 to 15 feet, \$2.00 to A fine tree, deciduous, belonging to the cone-bearing 8 to 10 feet.	1.50	12.00	
family, foliage turning a warm yellow in fall, very rapid 6 to 8 feet.	1.25	9.00	····
growth, hardy. Ask for special prices for forestry planting. 5 to 6 feet. LARCH EUROPEAN WEEPING (L. Decidua var.)	1.00	7.00	60.00
Specimens, 8 to 10 feet, \$3.00 to	8.00		
LARCH JAPANESE (Pseudo-larix Fortuneii). Specimens, 2 to 8 feet, \$2.00 to	10.00		
A species of Larch from Japan Kare and beautiful			
LARCH JAPANESE (L. Kaempferi) Specimens, 8 to 10 feet, \$2.00 to Native of Japan. Rapid grower, hardy. The most beau- 6 to 8 feet.	$5.00 \\ 1.50$	i2.00	
tiful of the larch family. 4 to bleet.	1.00	7.50	
3 to 4 feet.	.75	6.00	
LARIX, see Larch. LINDEN AMERICAN or BASSWOOD (Tilia Americana). 12 to 14 feet.	2.50		
Basswood, shapely trees with large handsome foliage. 10 to 12 feet.	1.50	12.50 9.00	
All the lindens listed are desirable avenue trees.8 to 10 feet.LINDEN CRIMEAN (T. Dasystyla).10 to 12 feet.Shapely habit, heart-shaped glossy green leaves and8 to 10 feet.	$1.25 \\ 2.50$	9.00	
Shapely habit, heart-shaped glossy green leaves and 8 to 10 feet.	1.75	15.00	
smooth reddish-yellow bark. This linden is one of the 6 to 8 feet. finest trees for a lawn or street tree.	1.25	10.00	
LINDEN EUROPEAN BROAD-LEAF or LIME (T. Platyphyllos).			
Broad-leaved linden or lime of Europe. A splendid 12 to 15 feet. shade tree similar to sugar maple in outline. 10 to 12 feet.	3.00 2.50		
* 8 to 10 feet.	2.00		
LINDEN EUROPEAN SILVER (T. Petiolaris) 10 to 12 feet. Elegant species with a silvery white effect of leaf and 8 to 10 feet.	$3.00 \\ 2.00$		
branch. A noble tree. 6 to 8 feet.	$\frac{2.00}{1.50}$	12.50	
LINDEN EUROPEAN SILVER WEEPING (T. Petiolaris var.) A form of the above with slightly drooping branches. 8 to 10 feet.	2.50		1
Forms a most noble and impressive tree. 6 to 8 feet.	1.75	15.00	
5 to 6 feet.	1.00	8.00	
LINDEN EUROPEAN SMALL-LEAF or LIME (T. Vulgaris). The common lime tree of Europe. An interesting tree 8 to 10 feet.	1.50		
of medium growth. Desirable as a lawn tree. 6 to 8 feet. LIQUIDAMBAR, see Sweet-Gum. 6 to 8 feet.	1.00		
LIRIODENDRON, see Tulip-Tree.			
LOCUST, see Honey-Locust.			
1	1		

It is everybody's privilege and duty to plant shade and fruit trees wherever opportunity affords. Most of us are indebted to generations now gone, who planted many of the stately avenues and the old orchards. If we benefit by their efforts, can we better pay the debt than to keep up the good work?

Magnolia Soulangeana			
			-
DECIDUOUS TREES—Continued.	EACH.	PER 10.	PER 100.
#AGNOLIA ALBA SUPERBA (Hybrid)		•••••	
Specimens, 4 to 5 feet, \$5.00 to Sometimes known as the Star-Magnolia. It is a shrub- 2 to 3 feet. like tree seldom reaching a height of fifteen feet. Plants 1 to 2 feet. but a foot high will often bloom profusely. It is the first 1 foot. strictly hardy magnolia to bloom in the spring and its dainty but showy pure white flowers of delicate fragrance	$15.00 \\ 3.00 \\ 2.00 \\ 1.50$	\$25.00 18.50 12.00	· · · · · · · · · · · · · · · · · · ·
are always welcome. AGNOLIA STELLATA VAR. ROSEA	2.00		
rose pink.       Very rare.         MGNOLIA       HYPOLEUCA			
Native magnolia with spreading habit. Leaves glauces- 2 to .3 feet.	$2.00 \\ 1.00$		 
MAGNOLIA LENNEI (Hybrid)Specimens, 4 to 6 feet, \$3.00 to The latest of the class to bloom and the flowers are the largest and of a deep rich red on the outside of the petal, 2 to 3 feet. inside a rosy white	$6.00 \\ 2.50 \\ 2.00$	$22.00 \\ 18.50$	
MAGNOLIA SOULANGEANA (Hybrid). See illustration. Specimens, 4 to 6 feet, \$3.00 to This is the very well-known and more common pink mag- nolia. It is a hybrid garden variety and very desir- able. The sine was desard for a variety and very desir- 2 to 3 feet.	2.50 2.00	$22.00 \\ 18.50$	
able.       The pink cup-shaped flowers are very fragrant.         WAGNOLIA SPECIOSA (Hybrid)Specimens, 4 to 6 feet, \$3.00 to         Much lighter in color and some larger than Soulangeana,       3 to 4 feet.         blooms at about the same time.       2 to 3 feet.         WAGNOLIA SWEET-BAY (M. Glauca)	$ \begin{array}{c} 1.50\\ 1.00\\ .50\\ 5.00\\ 3.00\\ 2.00 \end{array} $	$ \begin{array}{r}     22.00 \\     18.50 \\     \overline{} \\     7.50 \\     4.00 \\     \overline{} \\     \overline{} \\     \overline{} \\     \overline{} \\     18.00 \\     12.00 \\   \end{array} $	

"The trees you shipped us some time ago have reached us all O. K. in good shape. you very much for the careful packing." We thank

A rare magnolia of great beauty. Those marked with \* bloom early before leaves appear.

 $\begin{array}{c} 6.00\\ 2.50\\ 2.00\\ 1.50\\ 1.00\\ .50\\ 3.00\\ 2.00\\ 1.50\\ 1.75\\ 1.00 \end{array}$ 

.75

3.00

4 feet.

8 to 10 feet. 4 to 6 feet. 4 to 3 to


3 to 4 feet.

 $\begin{array}{c} \cdot \cdot \cdot \cdot \\ 25.00 \\ 18.00 \\ 12.00 \\ 15.50 \\ 7.50 \\ 6.00 \end{array}$ 

. • •

FOR SPECIAL DISCOUNTS SEE INSIDE FRONT COVER PAGE.

DECIDUOUS TREES—Continue	d.	EACH.	EACH. 10.	
SALIS Biloba Spec	N HAIR TREE or SBURIA (Gingko ), See illusiration. cimens, 12 to 15 feet, \$3.00 to 10 to 12 feet. 6 to 8 feet. conderful tree with haped leaves, and maiden hair tree ow-		\$17.50 12.00 <b>8.</b> 00	•••••
the mai effect o duces. MAPLE BOX	ELDER (Acer Ne-			Á
Vigoro making Bark sm	). to 15 feet, \$2.00 to 10 to 12 feet. 8 to 10 feet. us growing Maples medium-sized trees. ooth and foliage a light green.	$4.00 \\ 1.75 \\ 1.00$	$15.00 \\ 7.50$	\$60.00
MAPLE ASH-LEAF GOLDEN (A. Negundo var. Aureu		1.50	12.00	
MAPLE ASH-LEAF VARIEGATED (A. Negundo var. MAPLE COLCHICUM (A. Laetum var. Rubrum). Specie Maple from Japan with very beautiful habit and foli	8 to 10 feet. 6 to 8 feet. mens. 12 to 15 feet.	$1.50 \\ 1.00 \\ 5.00 \\ .75$	12.00 9.00	•••••
MAPLE CORK-BARK (A. Campestre) Dwarf trees of interesting habit and brilliant fall foli	6 to 8 feet	$1.00 \\ .75$	$7.50 \\ 6.50$	• • • • •
MAPLE GINNALA (A. Ginnala)Specimens, ( Another shrub-like Maple from northern China and J It is a beautiful little tree whose dainty foliage turns a brilliant color in the fall; very hardy.	to 10 feet, $3.00$ to apan. 4 to 5 feet.	$5.00 \\ 1.00 \\ .50$	8.50 3.50	25.0
MAPLE MOUNTAIN (A. Spicatum) This is a dwarf tree and thrives well in shady places. MAPLE NORWAY (A. Platanoides). See illustration, p	age 9.	1.25 .75	$\begin{array}{c} 10.00\\ 5.00 \end{array}$	•••••
The Norway Maple is one of the most desirable s trees obtainable, thriving on almost any soil and y standing extreme exposure.	vith- 8 to 10 feet. 6 to 8 feet.	$20.00 \\ 2.00 \\ 1.50 \\ .75$	$18.00 \\ 12.50 \\ 6.00$	90.00 50.00
MAPLE NORWAY CRISP-LEAF (A. Plat. var.) MAPLE NORWAY CUT-LEAF (A. Plat. var.) MAPLE NORWAY GLOBE-HEAD (A. Plat. var.) Spec MAPLE NORWAY REITENBACH'S PURPLE-LEAF ( A form of the Norway Maple with rich amber-red fol	8 to 10 feet. imens, 8 to 10 feet. A Plat var)	2.00 2.00 2.00 4.00	·····	
holds its rich color well throughout the season. MAPLE NORWAY SCHWEDLER'S PURPLE-LEAF (	10 to 12 feet. 8 to 10 feet.	$3.00 \\ 2.00$	$25.00 \\ 18.00$	•••••
This deep amber-leaved Norway Maple (Schwedler's) or it first develops in the Spring is the most intense ar red imaginable, changing as the season advances to a rich green much the same as the copper beech.	nber 8 to 10 feet. deep 6 to 8 feet.	$8.00 \\ 4.00 \\ 3.00 \\ 1.50$	$25.00 \\ 12.50$	
<ul> <li>MAPLE RED or SOFT (A. Rubrum)Specimens, 12 Of medium growth, compact and shapely in form, perfectly hardy, a valuable lawn and avenue tree.</li> <li>MAPLE RED SANGUINEUM (A. Rubrum var.)</li> </ul>	and 10 to 12 feet. 8 to 10 feet. 8 to 10 feet.	20.00 2.00 1.50 2.00	15.00 12.50	90.00
Variety of the Red Maple, with very brilliant fall fol MAPLE SILVER (A. Saccharinum) Specimens, 15 The most rapid-growing bf all the Maples and is a much planted tree for avenues. The habit is graceful owes its name, Silver Maple, to the silvery foliage.	to 20 feet \$2 00 to	$\begin{array}{c} 1.50 \\ 10.00 \\ 1.50 \\ 1.25 \\ 1.00 \end{array}$	$12.50 \\ 12.50 \\ 9.00 \\ 7.50$	75.00 50.00
MAPLE SILVER FERN-LEAF (A. Sacchar. var.) Specimens, 12 Form of the Silver Maple with effective foliage.	to 20 feet, \$2.50 to 10 to 12 feet. 8 to 10 feet. 6 to 8 feet.	$10.00 \\ 2.00 \\ 1.50 \\ 1.00$	····· ···· 7.50	
MAPLE SILVER LONG-LEAF (A. Sacchar. var.)	8 to 10 feet. 6 to 8 feet.	$2.00 \\ 1.50$		
MAPLE SILVER TURNER'S (A. Sacchar. var.) Specimens, 12 A new and interesting form similar to Weiri. MAPLE SILVER WEIR'S CUT-LEAF (A. Sacchar. var	to 18 feet, \$2.50 to 10 to 12 feet.	$\begin{smallmatrix}10.00\\1.50\end{smallmatrix}$	i2.50	· · · · · ·
Form of the Silver Maple with drooping branches finely laciniated foliage. A beautiful lawn tree. MAPLE STRIPED BARK or MOOSE-WOOD (A. Pan	to 15 feet, \$2.00 to and 10 to 12 feet. 8 to 10 feet.	$10.00 \\ 1.75 \\ 1.25$	$15.00 \\ 10.00$	80.00
pleasing, bright green. Bark dark green, marked stripes.	ge a 6 to 8 feet.	$1.50 \\ .75 \\ .50$	$10.00 \\ 6.00 \\ 3.00$	· · · · · · · · · · · · · · · · · · ·
	to 25 feet, \$5.00 to	25.00		
The most popular Maple tree in the East as a shade avenue tree. Of rapid and symmetrical growth, thri on a variety of soils and producing beautiful brilliant age effects in Autumn. We have a fine lot of trees to so from.	ving 10 to 12 feet.	$2.00 \\ 1.50 \\ 1.00 \\ .75$	$\begin{array}{c} 17.50 \\ 12.50 \\ 7.50 \\ 5.00 \end{array}$	$150.00 \\ 100.00 \\ 50.00 \\ 35.00$
MAPLE SYCAMORE (A. Pseudo-Platanus) Forms a large spreading tree with handsome foliage.	10 to 12 feet. 8 to 10 feet.	$2.00 \\ 1.50$		



Norway Maple. One of the most sturdy and desirable of street and lawn trees. This illustration also shows a nice example of well trained Privet hedge. Note how the hedge increases the general attractiveness of this picture.

		-	
DECIDUOUS TREES—Continued.	EACH.	PER 10.	PER 100.
MAPLE SYCAMORE PURPLE-LEAF (A. Pseudo-Plat. var.) 10 to 12 feet. This is a form of the Sycamore Maple of which the under- side of the leaves and leaf stems are of a rich amber-purple, giving the tree a very rich color effect.			 
MAPLE TATARICUM (A. Tataricum).       8 to 10 feet.         Shrub-like tree, has brilliant autumn coloring, hardy and very desirable.       6 to 8 feet.         WAPLE JAPAN (Type) (Acer Polymorphum).       4 to 6 feet.	$\substack{1.50\\1.00\\.75}$		· · · · · · ·
Specimens, 5 to 7 feet, \$2.00 to 4 to 5 feet. A graceful shrubby grower, foliage beautifully tinted in spring and very brilliant in the fall. The hardiest and best 2 to 3 feet.		$\begin{array}{c} 10.00 \\ 6.00 \\ 3.00 \end{array}$	• • • • • •
of the Japan Maples. MAPLE JAPAN GOLDEN BROAD-LEAF. Specimens, 3 to 5 feet, \$3.00 to A variety with light yellow palmated leaves. Compact, 3 to 4 feet. upright grower. 2 to 3 feet. MAPLE JAPAN GREEN CUT-LEAF WEEPING.	3.00	$25.00 \\ 17.50$	
Specimens, 2 to 6 feet, \$3.00 to MAPLE JAPAN GREEN NARROW-LEAF. Specimens, 3 to 5 feet, \$3.00 to 2 to 3 feet.	10.00		
<ul> <li>MAPLE JAPAN RED BROAD-LEAFSpecimens, 3 to 6 feet, \$3.00 to Broad handsome leaves of the most intense blood-red when they unfold in the Spring time, hold a deep maroon red all the summer.</li> <li>MAPLE JAPAN RED NARROW-LEAFSpecimens, 3 to 5 feet, \$3.00 to 2 to 3 feet.</li> </ul>	$ \begin{array}{c} 10.00 \\ 3.00 \\ 2.00 \\ 1.00 \\ 10.00 \end{array} $	$ \begin{array}{c}     25.00 \\     17.50 \\     8.00 \\     17.50 \\     17.50 \\   \end{array} $	
MAPLE JAPAN RED WEEPING CUT-LEAF. Specimens, 3 to 5 feet.         State         An interesting variety with a spreading habit, whose foliage is so minutely dissected as to give the plant a very         It to 2 feet.         graceful fern-like appearance.         JAPAN MAPLES of weird and grotesque forms imported from	$\begin{smallmatrix} 10.00 \\ 2.00 \end{smallmatrix}$	17.50 17.50 9.00	· · · · · ·
Japan. Inquire for list. MORUS, see Mulberry. MOUNTAIN ASH EUROPEAN (Sorbus Aucuparia) 10 to 12 feet. Well known tree producing clusters of white flowers in May and June, followed by brilliant red berries in the Fall. 6 to 8 feet.	1.00	$12.50 \\ 8.00 \\ 6.00$	·
Wery hardy and will endure great exposure.         8 to 10 feet.           MOUNTAIN ASH OAK-LEAF (Sorbus Aucuparia var.)         8 to 10 feet.           A variety of the above with the same habit of growth but         8 to 10 feet.	1.25	9.00	
With dark lobed leaves.         8 to 10 feet.           MULBERRY DOWNING (Morus Rubra var.)			


#### AFTER THE FALL FROSTS.

A garden of tender plants is a sorrowful mass of wreckage after the first fall frost. Far from so with the garden where permanent hardy plants predominate. If judiciously arranged, the frosts only add a seasonable splendor by accentuating the glory of autumn coloring.

#### WHEN REAL WINTER COMES.

The garden arranged for winter effects now shows out with agreeable conspicuousness. Broadleaved evergreens, shrubs with bright red, brilliant green and rich twigs and berries stand out now in rich relief against the more sombre surroundings, an oasis of rich, warm color. The city gardens should be so arranged as to make the winter effects attractive.

DECIDUOUS TREES—Continued.		EACH.	PER 10.	PER 100,
MULBERRY TEA'S WEEPING (M. Alba var.)Specia	mens. \$1.50 to	\$10.00		
A weeping form grafted on stems 5 to 7 feet high.				
Its long slender branches droop to the ground, forming beautiful tent of green. A weeping tree suitable for eith	er			
large or small grounds and transplants easily.		3.00		
NETTLE TREE (Celtis Occidentalis). Eventually becomes a large tree. Foliage resembles the	10 to 12 feet.	2.50		
Elm somewhat. Thrives especially well at the seashore. <b>NYSSA</b> , see Sour-gum.	8 to 10 feet.	1.75	\$15.00	•••••
OAK CHESTNUT (Quercus Prinus)	10 to 12 feet.	3.00	••••	•••••
A tall growing tree, a very distinct species. OAK DWARF or SCRUB (Q. Ilicifolia) Interesting shrub; grows well on very sandy ground.	4 to 5 feet.	.75	6.00	•••••
OAK ENGLISH (Q. Pedunculata) Well known tree of spreading habit, which lives to a	10 to 12 feet. 8 to 10 feet.	$3.00 \\ 2.00$	17.50	••••
great age and is a noble tree.	6 to 8 feet.	1.50	12.50	
OAK ENGLISH GOLDEN-LEAF (Q. Pedunculata var.) One of the best yellow foliaged trees.	8 to 10 feet. 6 to 8 feet.	$3.00 \\ 2.50$	22.00	••••
OAK ENGLISH PVRAMID FORM (O. Pedunculata var.)	10 to 12 feet.	2.50 2.50		
This form of the English oak is quite pyramidal and	8 to 10 feet. 6 to 8 feet.	$1.50 \\ 1.25$	iö.öö	•••••
makes a striking form in contrast with other forms.	12 to 15 feet	3.00	25.00	•••••
OAK PIN (Q. Palustris). See illustration, page 11 The Pin Oak is by far the most planted of all the native	10 to 12 feet 8 to 10 feet	$\begin{array}{c} 2.50 \\ 2.00 \end{array}$	$\begin{array}{c} 20.00 \\ 15.00 \end{array}$	•••••
oaks. Graceful in form, glossy, deeply-pinnated foliage, changing from green to rich crimson in the autumn	6 to 8 feet	1.50	12.50	100.00
OAK RED (Q. Rubra) Native tree attaining commanding proportions.	10 to 12 feet.	2.00	••••	••••
OAK SCARLET (O. Coccinea)	8 to 10 feet.	1.75	15.00	
Grows to be a large tree of grand proportions. Leaves resemble the Pin Oak somewhat in form and coloring, but less deeply divided. Brilliant Fall coloring.	$\begin{array}{c} 6 \text{ to } 8 \text{ feet.} \\ 5 \text{ to } 6 \text{ feet.} \end{array}$	$\substack{\textbf{1.25}\\.75}$	$\begin{array}{c}10.00\\6.00\end{array}$	90.00 50.00
OAK WHITE AMERICAN (Q. Alba) One of America's most noble trees.	$\begin{array}{ccc} 4 \text{ to } & 6 \text{ feet.} \\ 3 \text{ to } & 4 \text{ feet.} \end{array}$	.75 .50	$\substack{6.00\\ 4.00}$	•••••
OAK WHITE WATER (Q. Bicolor)	10 to 12 feet. 8 to 10 feet.	$3.00 \\ 2.00$		· · · · · )
Native tree that grows to noble proportions.	6 to 8 feet.	1.50		
OXYDENDRON, see Andromeda.				
PAEONIA MOUTAN, see Paeonia list. PAGODA TREE (Sophora Japonica)	5 to 6 feet.	1.50	12.50	
Medium-sized tree of graceful habit, bark a peculiar deep sea-green, foliage of lighter shade, blooms freely in large terminal clusters of a creamy white in August.	3 to 4 feet.	.75	6.00	•••••
PAGODA TREE WEEPING (S. Japonica var.)		F 00		
Grafted on stems 6 to 8 feet high. One of the most beau- tiful pendulous trees in cultivation.	teet, \$3.00 to	5.00	••••	•••••
PAULOWNIA IMPERIALIS. A tree with stout spreading branches, with very large,	3 to 4 feet.	.50	4.00	•••••
heart-shaped leaves. PEACH DOUBLE CRIMSON (Prunus Persica var.)	4 to 6 feet.	. 50	3.50	
A form of the Peach with beautiful double crimson	3 to 4 feet.	.35	2.50	
flowers, a charming tree. PHELLODENDRON AMURENSE (Cork Tree), Specim	nens, \$3,00 to	15.00		
Chinese tree with spreading habit. Rapid grower and	10 to 12 leet.	2.00	17.50	
foliage produces a very spicy odor when bruised.	8  to  10  feet. 6  to  8  feet.	$1.50 \\ 1.00$	$\begin{array}{c c} 12.50 \\ 9.00 \end{array}$	
		1		E.



"The two dogwoods and the Actinidia came promptly and in the most beautiful condition. They are as fine looking stock as I have ever seen."

"The Magnolia arrived this A. M. in fine condition. Thank you very much for sending so quickly."

THE ELM CITY NURSERY CO., NEW HAVEN, CONNECTICUT.

DECIDUOUS TREES—Continued.		EACH.	PER 10.	PER 100.
PLANE, see Buttonball.				
PLATANUS, see Buttonball.	· ·			
PLUM BEACH (Prunus Maritima). Of shrub-like growth, with white flowers produced in early spring. Does well right down to the salt water. Very effective for sea-side planting.	2 to 3 feet. 1 to 2 feet.	\$ .50 .35	$     \begin{array}{r}         \$3.50 \\             2.50         \end{array}     $	\$20.00
PLUM DOUBLE PINK FLOWERING (P. Triloba).				
See illustration on page 12. Effective, large, clear, pink, double blooms before the leaves appear; a very beautiful shrub-like tree.	2  to  3  feet. 1 to 2 feet.	.35	$3.00 \\ 2.00$	
PLUM MOSER'S DOUBLE WHITE PURPLE LEAF	· · · · ·			
(P. Cerasifera var.). A beautiful new variety, double white flowers and rich purple foliage, very effective.	3 to 4 feet. 2 to 3 feet.	.75 .50	$5.00 \\ 3.50$	•••••
PLUM PISSARD'S PURPLE LEAF (P. Cerasifera var.) Brilliant, amber-red foliage, becoming more pronounced as the season advances; very beautiful when in bloom and the fruit very good quality.	$\begin{array}{rrr} 6 \text{ to } 8 \text{ feet.} \\ 4 \text{ to } 6 \text{ feet.} \\ 3 \text{ to } 4 \text{ feet.} \end{array}$	$1.00 \\ .50 \\ .35$	$7.50 \\ 4.00 \\ 2.50$	· · · · · · ·
POPLAR CAROLINA (Populus Deltoides). Specimens, 15 to 20 A much-used tree where quick results are required; of very rapid growth under varying conditions, with glossy clean foliage.	12 to 15 feet. 10 to 12 feet. 8 to 10 feet.	$1.50 \\ 1.25$	12.509.007.505.00	$     \begin{array}{c}             75.00 \\             55.00 \\             30.00 \end{array}     $
POPLAR CAROLINA VAN GEERT'S GOLDEN (P. Deltoide: A most desirable golden foliage tree, which holds its color well throughout the season, as vigorous as preceding.	s var.) 12 to 14 feet. 10 to 12 feet.	$2.00 \\ 1.50$	$17.50 \\ 12.50$	
POPLAR LOMBARDY (P. Nigra var.) A favorite tree where striking pyramidal masses of foli- age are required. Used in creation of formal garden effects.	8 to 10 feet. 12 to 15 feet. 10 to 12 feet. 8 to 10 feet.	1.50	$7.50 \\ 17.50 \\ 12.50 \\ 7.50$	60.00
POPLAR WHITE BOLLES' UPRIGHT (P. Alba var.)	6 to 8 feet.	.50	4.00	30.00
Specimens, 12 to 15 Resembles the Lombardy poplar in shape, but has the rich colored bark and downy white leaves of the white pop- lar.	5 feet \$2.00 to 10 to 12 feet. 8 to 10 feet. 5 to 7 feet.	$\substack{1.50\\1.00}$	9.00 6.00	40.00
POPLAR WHITE EUROPEAN (P. A!ba) Rapid grower, spreading habit. Leaves dark green above and very downy beneath.	6 to 8 feet.	,75	5.00	
POPLAR WHITE MAPLE-LEAF (P. Alba var.) Beautiful form of the white poplar, leaves maple-shaped, dark green above and velvety white beneath. Makes most effective masses and by cutting back occasionally can be treated as a shrub; splendid for seashore.	12 to 15 feet. 10 to 12 feet. 8 to 10 feet. 6 to 8 feet. 5 to 6 feet.	$2.00 \\ 1.50 \\ 1.00$	$20.00 \\ 17.50 \\ 12.50 \\ 7.50 \\ 5.00$	
POPLAR WILLOW-LEAF (P. Trichocarpa).				
Specimens, 15 to 18 Very narrow, shiny, willow-like, fragrant leaves, very graceful tree and of vigorous growth.	feet, \$3.00 to 8 to 10 feet 6 to 8 feet	1.00	7.50	



13 x

Pin Oak. A native tree of great beauty. The formal plants in tubs to the left are Bay Trees, see page 25, and the hedge, Japanese Barberries, see page 27.

### Roots of Plants.

We seldom hear much said about the root system of a tree or plant; in fact, if the top of the plant looks shapely, little is thought of it otherwise by the usual buyer; but the fact is, its root system is an all important feature in its economy. If a plant is to be transplanted successfully it is of great importance that its roots have been suitably trained, and this applies especially to the larger trees and all evergreens. Appreciating this, we regularly root prune our trees, with the result that the stock we send out is in the best of condition, both under and above ground, for successful transplanting.


FOR SPECIAL DISCOUNTS SEE INSIDE FRONT COVER PAGE.

H

DECID	UOUS TREES—Continued.	EACH.	PER 10.	PER 100.
	POPULUS, see Poplar.			
	PRUNUS, see Plum.			
	PTELEA, see Hop-tree.			
A State of the second	PYRUS, see Crabapple.			
	QUERCUS, see Oak.			
the later	RED-BUD, see Judas Tree.		1	
	ROBINIA, see Acacia.			
	SALISBURIA, see Maiden-Hair Tree.			
	SALIX, see Willow.			
	SNOW-DROP TREE (Halesia Tetraptera). Small tree-like shrub bear- 10 to 12 feet.	\$1.50	\$12.00	
	ing snow-drop-like blossoms. 8 to 10 feet.	1.00	7.50	
	SOPHORA, see Pagoda Tree.			
	SORBUS, see Mountain Ash.			
	SORBUS, see Mountain Ash. SORREL TREE, see Andromeda. SOUR-GUM or TUPELO (Nyssa Sylvatica).			
A CONTRACTOR	Also known as Pepperidge. 2 to 3 feet.	.75		
	Wonderfully attractive tree. 1 to 2 feet.	.35	3.00	
	STUARTIA PENTAGYNA, see Deciduous			
	Shrubs. SWEET GUM (Liquidambar Styraciflua).			
	Symmetrical form. Leaves 8 to 10 feet.	2.50		
	star shape and glossy, turn- 6 to 8 feet.	1.50		
and the second second	ing to the most brilliant crim- 4 to 6 feet.	1.00	9.00	
	son in the fall.			
	SYCAMORE, see Buttonball. <b>TAXODIUM</b> , see Cypress. THORN COCKSPUR (Crataegus Crus-galli). Decorrive creates ricture 4 to 5 feet			
	THORN COCKSPUR (Crataegus Crus-galli).	1 00	0.00	
	Decorative species, pictur- 4 to 5 feet. esque habit, foliage glossy. 2 to 3 feet.	$1.00 \\ .50$	8.00	
	Decorative species, pictur- 4 to 5 feet. esque habit, foliage glossy. 2 to 3 feet. THORN ENGLISH HAWTHORN (C. Oxy-	.00	.3.50	•••••
	$t_{to 5 feet.}$	.50	3.50	
<b>1 1 1 1 1 1 1 1 1 1</b>	THORN ENGLISH DOUBLE CRIMSON or	1 50	10.00	
Double Pink	Paul's (C. Oxy. var.) 5 to 6 feet. Also known as Paul's crim- 4 to 5 feet.	$1.50 \\ 1.00$	$12.00 \\ 9.00$	••••
Flowering Plum.	son double hawthorn. One 3 to 4 feet.	.75	6.00	
5	of the most desirable and			
	showy medium-sized trees.			
AD interacting form	BLE WHITE (C. Oxy. var.) 5 to 6 feet.	1.50	12.00	
white flowers flushed w	of Hawthorn with corycombs of 4 to 5 feet.	$1.00 \\ .75$	$9.00 \\ 6.00$	• • • • •
HORN ENGLISH WEE	ith pink as the blossom matures. 3 to 4 feet. PINGSpecimens, 5 to 6 feet, \$2.00 to	3.00		
LIA, see Linden.				
REE OF HEAVEN, see	Ailanthus. E-WOOD (Liriodendron Tulipifera).			
Chillen of Willing	12 to 15 feet, \$3.50 to	10.00		
Majestic native tree	belonging to the magnolia family; 10 to 12 feet.	2.50	20.00	
very rapid growth, cle	an shapely foliage. Much used for 8 to 10 feet.	1.75	15.00	• • • • •
JLIP-TREE VARIEGA	TED-LEAF (L. Tuilipifera var.) 6 to 8 feet. 8 to 10 feet.	1.00 3.00	8.00	• • • • •
<b>UPELO.</b> see Sour-Gum.	autre (u. rumphera var.) o to 10 leet.	0.00	••••	
LMUS. see Elm.				
<b>IRGILIA LUTEA</b> , see ALNUT BLACK (Juglat	Yellow-wood.	1 50		
Lofty tree of fine pro	ns Nigra) 12 to 15 feet. oportions. Nuts esteemed for their	1.50	• • • • •	• • • • •
rich flavor.				
ALNUT CORDIFORMI	S (J. Cordiformis)	.35	3.00	
A valuable nut tree t	rom Japan. Fruit in pendant clus-			
icis, Similar to IOnowin	Sieboldiana)	1.00	7.50	
ALNUT SIEBOLD'S (I.				
ters, similar to followin VALNUT SIEBOLD'S (J. Vigorous trees from walnut in habit of grow	Japan similar to our native black 6 to 8 feet. wth. Nuts fine quality. 4 to 6 feet.	.75	$5.00 \\ 3.00$	20.00

UST why our nursery stock gives better results than most others is, after all, very simple. We know how to grow good stock; we have favorable soil to grow it in; we dig all orders with great care; we pack and ship with equal care.


Trees are living things and cannot be handled in a careless and ignorant manner and live. This not only applies to the nursery, but to the planter as well.



Parkman's Japan Crabapple, see page 5.

FOR SPECIAL DISCOUNTS SEE INSIDE FRONT COVER PAGE.

. PER 10.	PER 100.
n	
$\begin{array}{c cccc} 0 & 12.50 \\ 0 & 8.00 \\ 5 & 3.00 \end{array}$	\$20.00
$\begin{array}{c ccccc} 0 & 7.50 \\ 0 & \\ 0 & 12.50 \\ 0 & 7.50 \\ 0 & 3.50 \\ 0 & 8.00 \\ 5 & 6.00 \\ 0 & 4.00 \end{array}$	25.00  25.00
$\begin{array}{c cccc} 0 & 4.00 \\ 5 & 3.00 \\ 5 & 6.00 \end{array}$	20.00
5 3.00 0 10.00	· · · · · · · · · · · · · · · · · · ·
0   12.50	
$\begin{array}{c c c c c c c c c c c c c c c c c c c $	30.00
$\begin{array}{c ccccccccccccccccccccccccccccccccccc$	
503 5005050753 753 753 052 750 05050 CECt C	$ \begin{array}{cccccccccccccccccccccccccccccccccccc$



Weeping Willow. A well-known and most effective tree.

Our nurseries are a genuine storehouse of just the kind of good things that can be made to produce almost any landscape effect desired and do it quickly, if one prefers right away effects. Many acres are devoted to developing beautiful specimens which take up with balls of earth and transplant just as successfully as the smaller sizes.

FOR SPECIAL DISCOUNTS SEE INSIDE FRONT COVER PAGE.



The above illustration shows a handsome White Pine (Pinus Strobus) about 12 feet high, with ball of earth carefully secured with burlaps, just dug from a nearby block of fine specimens. We have a splendid lot of specimen evergreens, which have been so frequently transplanted that large balls of earth can be taken up with each tree. Immediate effects can be gained by using these specimen trees.



Weeping Norway Spruce. No end of attractive effects can be procured with this evergreen.

### Choice and Rare Evergreens.

Evergreens are a specialty with us and our collection includes many rare and beautiful specimens as well as a large stock of the more common sorts. We are fortunate in having soil conditions very favorable for their development, both of top and root. We transplant and root prune all our evergreens frequently, which practically insures their successful transplanting, even of the larger specimens.

### How to Ship Evergreens.

We recommend hauling by teams when delivery is within economical distance. Small orders to distant points can be boxed for shipping by freight or express, but where a number of specimen trees are to be sent, we advise shipping in bulk in car lots; this saves the cost of boxing and insures their arrival without injury. We gladly advise, if requested, the shipping method we recommend for individual shipments.

### Prices of Evergreens.

See following pages for prices of the usual sizes. The prices of specimens will vary with each plant, as they vary greatly in individual merit. It is desirable to visit the nursery and make a personal selection, but where this is not practicable, we will gladly make selections for a customer.

"Your last shipment of evergreens arrived in fine shape and I am well pleased with them."

Weeping green.

A rare form of thi

like head

three feet Globul

tinge and ARBORVITA

Pyram where a form is a that very Compa a rich gre ARBORVITA Brillian fan-shape ARBORVITA More u very brill ARBORVITA From BALSAM FI BIOTA, see A BLUE SPRU CEDAR (Red OHAMAECY CYPRESS, J. The foll nature as and for gr not excelle specimens specimen. CYPRESS J CYPRESS JA A very ance, me CYPRESS JA CYPRESS JA CYPRESS JA Low fo CYPRESS JA The ge

The ge age. T famous CYPRESS J. Like th tipped w

"I received the Hemlocks all in good shape and am well pleased with them."

"The evergreens arrived all right; they are splendid stock. Enclosed find check for them."


FOR SPECIAL DISCOUNTS SEE INSIDE FRONT COVER PAGE.

#### Evergreen Trees.

We have followed the popular arrangement in making up this list; the botanical names you will also find alphabetically arranged.

		EACH	PER 10.	PER 100.
	ABIES, see Fir. ARBORVITAE AMERICAN, (Thuya Occidentalis). Specimens, carefully trained, 3 to 20 feet, \$1.00 to Also known as 6 to 7 feet.	\$25.00 2.00	\$17.50	
	White Cedar. All 5 to 6 feet. things considered this 4 to 5 feet. native evergreen and 3 to 4 feet. its numerous varieties 2 to 3 feet. is among our most 8 to 12 inches. useful of evergreens. Very easy to transplant and thriving	$\begin{array}{c} 2.00 \\ 1.50 \\ 1.25 \\ 1.00 \\ .75 \\ .35 \end{array}$		
	on a great variety of soils, it is nat- urally in very great demand. Our stock, especially in the small and medium sizes, is very large. Special prices for hedge plant grades. ARBORVITAE AMERICAN VAR. GEO. PEABODY.			
Blue Spruce nd charming popular ever-	Specimens, 4 to 7 feet, \$2.00 to One of the best 3 to 4 feet. golden forms, very 2 to 3 feet. striking. ARBORVITAE AMERICAN VAR. GLOBE.		12.50 7.50	•••••
quite dwarf, seldom ligh. AMERICAN VAF	Specimens, 2 to 3 feet, \$2.50 to Develops into globe- 18 to 24 inches. a getting to be more than 12 to 18 inches. 8 to 12 inches.	1.50	12.50 7.50 3.50	25.00
in form; foliage l	Specimens, 3 to 4 feet, \$3.00 to ight green with a golden 2 to 3 feet.		•••••	••••
	Specimens, 5 to 10 feet, \$2.00 to reen foliage. Very useful 3 to 4 feet p green is required. This 2 to 3 feet hedges, as its habit is such 1 to 2 feet	$1.50 \\ 1.00$	$ \begin{array}{c} 12.50 \\ 7.50 \\ 6.00 \end{array} $	50.0 40.0
and dense of foliag n throughout the ye	R. SIBERIAN. Specimens, 2 to 8 feet, \$2.50 to ge, the color remains quite 3 to 4 feet ar. One of the best. 2 to 3 feet tya or Biota Orientalis).	1.50	12.50 7.50	
evergreens with clo appearance.	Specimens, 4 to 10 feet, \$2.00 to se ascending branches of a 2 to 3 feet			••••
	<ul> <li>ELEGANTISSIMA. Specimens, 3 to 5 feet, \$3.00 to 1, the tips of new growth</li> </ul>	10.00	•••••	
2 STANDISH'S (Th pan. Makes a very	nuya or Thuyopsis Japonica). Specimens, 5 to 6 feet, \$3.00 to graceful medium-size tree. 2 to 3 feet 1 to 2 feet	1 2.00		
, see Fir. borvitae. E, see Spruce. see Juniper. ARIS, see Cypress	(Japan).			
PAN (Chamaecypar wing are of moderate o never grow more th uping, where a mass . We have a large	is or Retinispora). 2 growth and some of them so dwarf in thei an 2 or 3 feet tall. All are perfectly hardy 5 of low evergreen foliage is desired, they ar and varied collection, including many rar	e e		
um size, remaining ng forms of this spec	<i>i direct.</i> ki Cypress). Specimens, 3 to 5 feet, 2.00 t vergreen of refined appear-2 to 3 feet green through the winter. 1 to 2 feet <i>ies are all very desirable.</i>	1.00	12.50	50.0
AN ( <i>Obtusa</i> ) VAR. to the above but th AN ( <i>Obtusa</i> ) VAR.	AUREASpecimens, 2 to 4 feet, \$2.00 t e foliage is a rich yellow. 1 to 2 feet LYCOPODIOIDES 18 to 24 inches moss-like effect. 12 to 18 inches NANASpecimens, 2 to 4 feet, \$3.00 t t form and deep green foli- 18 to 24 inches	1.50	$ \begin{array}{c c} 8.00 \\ 12.50 \\ 7.50 \end{array} $	
varfs (chabo-hiba).	Imported and nursery 8 to 12 inches me of great age.	1.00	17.50	150.0
PAN (Obtusa) VAR	NANA AUREA 18 to 20 inches at the foliage is light green 15 to 18 inches	$ \begin{array}{c}     2.00 \\     1.50 \end{array} $		60.0

THE CONTRACT OF CONTINUED		PER	PER
EVERGREEN TREES—Continued.	EACH	10.	100.
	<b>#0</b> 00	010.00	
CYPRESS JAPAN (Pisifera) (Sawara Cypress)		\$18.00	
The pea-fruited species of the Japan Cypress. Very 24 to 30 inches.	.75	$9.00 \\ 6.00$	••••
hardy and graceful, medium size trees. CYPRESS JAPAN ( <i>Pisifera</i> ) VAR. AUREA. Specimens, 3 to 4 feet, \$3,00 to	8.00	0.00	• • • • •
Foliage light green tipped with golden yellow. 2 to 3 feet. CYPRESS JAPAN ( <i>Pisifera</i> ) VAR. NANA VARIEGATA. 12 to 18 inches.	1.75	15.00	
CYPRESS TAPAN (Pisifera) VAR. NANA VARIEGATA. 12 to 18 inches.	1.50		
A very dwart form with a mixture of white.	***		
CYPRESS JAPAN ( <i>Pisifera</i> ) VAR. FILIFERA5 to 15 feet, \$5.00 to Interesting form with thread-like branchlets, forming a 3 to 4 feet.	50.00 2.00	17.20	
Interesting form with thread-like branchlets, forming a 3 to 4 feet. shower-like effect of green. One of the best, developing 2 to 3 feet.	$\frac{2.00}{1.50}$	$17.50 \\ 12.50$	¢ 00 00
republic into a beautitut plant I to Z teet.	1.00	7.50	
CYPRESS JAPAN ( <i>Pisifera</i> ) VAR. FILIFERA AUREA 3 to 4 feet.	$\hat{4}.00$		00.00
A rare and beautiful golden form of preceding. 2 to 3 feet.	3.00	25.00	
18 to 24 inches.	2.00	18.00	
CYPRESS JAPAN (Pisifera) VAR. LEPTOCLADA.	1 00		
Specimens, 1 to 3 feet, \$1.00 to	4.00		
Dwarf and very distinct; bluish above.			- R.
CYPRESS JAPAN ( <i>Pisifera</i> ) VAR. PLUMOSA. Specimens, 2 to 10 feet, \$2.50 to	50.00		
Dwarf green form: very bushy and, if trimmed, can be 18 to 24 inches.	2.00		
made almost any form. Very much used in formal garden 12 to 18 inches.	1.50	12.50	
made almost any form. Very much used in formal garden 12 to 18 inches. work. Its graceful, delicate foilage appeals to everyone. 8 to 12 inches.	.75	5.00	40.00
0 to 8 inches.	.50	3.50	25.00
CYPRESS JAPAN ( <i>Pisifera</i> ) VAR. PLUMOSA ARGENTEA Specimens, 15 to 18 inches, \$2.00 to	4.00		
Very like preceding, but even more compact. New 12 to 15 inches.	1.50	$\begin{array}{r}12.50\\6.00\end{array}$	
growth silver tipped, producing a strong contrast with the 8 to 12 inches.	1.00	6:00	40.00
older growth 6 to 8 inches.	.50	3.50	25.00
CYPRESS JAPAN ( <i>Pisifera</i> ) VAR. PLUMOSA AUREA.			
Specimens, 2 to 15 leet, \$2,50 to		10.10	
Similar to the two preceding forms, but with a rich, 18 to 24 inches. warm golden foliage. 12 to 18 inches.	1.50	12.50	
warm golden foliage. 12 to 18 inches. 8 to 12 inches.	$^{1.00}_{.75}$	$7.00 \\ 5.00$	40.00
CYPRESS JAPAN (Pisifera) VAR. PLUMOSA VARIE-	.10	5.00	40.00
(2 A/P A 10 CHES)	1.50	12.50	
Similar to the three preceding forms in habit of growth; 12 to 18 inches.	1.00	7.00	
deep green freely mixed with fine white. 8 to 12 inches.	.75	6.00	40.00
CYPRESS JAPAN ( <i>Pisifera</i> ) VAR. SQUARROSA VEITCHII. Specimens, 2 to 5 feet, \$1.50 to	10.00		`c
Charming form, with a compact, feathery growth of a 18 to 24 inches.	$10.00 \\ 1.00$	8.00	•••••
bluish-green color.	1.00.75	6.00	40.00
FIR AMERICAN BALSAM (Abies Balsamea) 15 to 18 inches.	.75	6.00	+0.00
Prized for its delightful aroma.			
FIR EUROPEAN SILVER (Abies Picea). Specimens, 5 to 8 feet, \$3,00 to	15.00		
FIR MT ENOS (Abjes Cephalonica) Specimens, 2 to 4 feet, \$1,50 to	5.00		• • • • •
FIR NORDMAN'S ( <i>Abies Nordmanniana</i> )Specimens, 5 to 8 feet, \$3.00 to Lustrous, deep green foliage and symmetrical form. 24 to 30 inches.	$20.00 \\ 3.00$	••••	• • • • •
Lustrous, deep green foliage and symmetrical form. 24 to 30 inches. One of the grandest and best of the silver firs. 18 to 24 inches.	1.50	12.50	
One of the grandest and best of the silver ms. 10 to 21 menes. 12 to 18 inches.	1.00	8.00	60.00
FIR MANCHURIAN BALSAM (Abies Veitchii)			50.00
Specimens, 3 to 5 feet, \$3.00 to	6.00		
Very hardy, rapid grower, rich green foliage, similar to 2 to 3 feet.	1.50		
preceding, foliage delightfully fragrant.	1 00	7 50	
FIR SPANISH(Abies Pinsapo) 1 to 2 feet. FIR WHITE (Abies Concolor)Specimens, 4 to 6 feet, \$3.00 to	1.00 10.00	7.50	• • • • •
A beautiful spruce of rapid growth and withstands 3 to 4 feet.	3.00	25.00	•••••
exposure to heat and drought better than any other ever- 24 to 30 inches.	2.50		
green we have. Its general appearance is so striking that 18 to 24 inches.	$\tilde{2}.00$	17.50	
it commands attention.			
FIR WHITE VAR. VIOLACAE Specimens, 2 <sup>1</sup> / <sub>2</sub> feet to 8 feet, \$3.00 to	20.00	•••••	
A variety of the above with deep blue color and very			
long needles. A most striking lawn tree.			- 900



Red Cedar, 1 to 20 ft. Japan Cypress, 1 to 8 ft. Douglas Spruce, 1 to 10 ft. Arborvitae, 1 to 15 ft.

Such beautiful specimens as these are the product of years of care and training. Both tops and roots have been frequently trimmed and trained so as to produce a maximum degree of beauty and certainty of successful transplanting.

THE ELM CITY NURSERY CO., NEW HAVEN, CONNI	ECTICUT.		17
EVERGREEN TREES—Continued.	EACH.	PER 10.	PER 100.
HEMLOCK AMERICAN ( <i>Tsuga Canadensis</i> )	$\begin{smallmatrix}1.25\\1.00\end{smallmatrix}$	\$9.00 7.50 4.00 2.00	\$60.00 35.00 15.00
HEMLOCK AMERICAN VAR. PENDULA (Sargent's). Specimens, 3 to 6 feet, \$3.00 to Most unique, branches drooping, very ornamental. 18 to 24 inches.	2.00	15.00	
HEMLOCK CAROLINA ( <i>Caroliniana</i> ) Specimens, 4 to 6 feet, \$3.50 to Graceful species, perfectly hardy, and quite different 12 to 15 inches from <i>Canadensis</i> .	$\begin{array}{c}15.00\\.35\end{array}$	3,00	
HEMLOCK JAPANESE (Sieboldia)Specimens, 3 to 4 feet, \$3.00 tr This hemlock has slender branches and bright glossy foli-2 to 3 feet are and is very rare and beautiful.	2.00	$     \begin{array}{r}             17.50 \\             12.50         \end{array}     $	
JUNIPER CANADIAN or COMMON ( <i>Juniperus Communis</i> ). Specimens, 3 to 8 feet, \$2.50 to Our stock is grown from the form native in this vicinity 2 to 3 feet which has a flat habit, making spreading bushes. 1 to 2 feet	. 1.00	4.50	• • • • •
JUNIPER DOUGLAS' GOLDEN (Juniperus Communis var.) Specimens, 2 to 3 feet, \$2.00 tr Very fine golden form of the above. 8 to 12 inches 8 to 12 inches	5.00 1.00 .50	$7.50 \\ 4.50$	
<ul> <li>JUNIPER CHINESE (Juniperus Chinensis). Specimens, 2 to 3 feet, \$2.00 the Foliage light green; especially rich in the winter.</li> <li>JUNIPER CHINESE GOLDEN (Juniperus Chinensis var.) Specimens, 2 to 6 feet, \$2.00 the specimens, 2 the specimens</li></ul>			
JUNIPER IRISH ( <i>Juniperus Communis var. Hibernica</i> ). Specimens, 3 to 5 feet, \$2.00 t The well-known Irish Juniper, pyramidal in form and of 2 to 3 feet a striking silvery gray foliage. 1 to 1 <sup>1</sup> / <sub>2</sub> feet	1.25 	6.00 4.50	
JUNIPER NEABOREAN (Juniperus Macrocarpa). Specimens, 3 to 6 feet, \$3.00 t Shrub-like and resembling our native red cedar. Very			
hardy. JUNIPER PROSTRATE ( <i>Juniperus Sabina var.</i> )	t. 1.50 1.00	12.00 9.00	
JUNIPER RED CEDAR (Juniperus Virginiana). Nursery grown specimens, 4 to 10 feet, \$1.50 t Our native red cedar, well known for its striking form and beautiful color. Carefully collected native stock from two to twenty feet at special prices.	t75	6.50 5.00 3.50	40.00 20.00
JUNIPER RED CEDAR (Blue type) (Juniperus Virginiana var.) Specimens, 4 to 8 feet, \$3.00 f A silvery form of the preceding. 2 to 3 fee	to 15.00 t. 1.50	12.50	
JUNIPER RED CEDAR (Weeping type) (Juniperus Virginiana var.) Specimens, 4 to 8 feet, \$3.00 the This variety has long gracefully drooping branches.	to 15.00		•••••
JUNIPER SWEDISH (Juniperus Communis var.)2 to 3 feeOne of the best upright varieties, very similar to the Irish1 to 2 feeJuniper.			• • • • •
PIOEA, see Spruce.         PINE AUSTRIAN (Pinus Laricio)Specimens, 4 to 10 feet, \$1.00         Well known and much planted. Very rapid growth of pleasing color. Does very well at the seashore.         2 to 3 fee	to 20.00 t. 1.50 t75	12.00	90.00 50.00




Stone Pine, 1 to 10 ft. Blue Spruce, 1 to 10 ft. Norway Spruce, 1 to 20 ft. White Spruce, 1 to 15 ft.

The above illustrations are taken from stock at our Nursery. They show what splendid balls of earth cling to the roots when we take them up for transplanting. Immediate effects are gained by using this specimen stock.

FOR SPECIAL DISCOUNTS SEE INSIDE FRONT COVER PAGE.


EVERGREEN TREES—Continued.	EACH.	PER 10.	PER 100.
PINE AUSTRIAN DWARF (P. Lar. Var. Compacta). 8 to 12 inches. Dwarf,forming a com- pact cushion of green. Rare.	\$3.00	•••••	•••••
PINE BOTAN (P. Ex- celsa). Specimens, 4 to 8 feet, \$3.00 to 3 to 4 feet. 2 to 3 feet. Very rapid growing pine resembling the na- tive white pine some- what; the foliage is very much longer.	$15.00 \\ 2.00 \\ 1.00$	***** \$7.50	••••
mitch longer. PINE BULL (P. Pon- derosa). Specimens, 4 to 8 feet, \$3.00 to \$ to 4 feet. 2 to 3 feet. Sturdy and rapid grower. A western species and strong and effective in outline.	$\begin{array}{c} 2.00\\ 1.50\end{array}$	17.50 12.50	••••• •••• •
PINE LIMBER (P. Flex- ilis). 2 to 3 feet. 15 to 18 inches. 12 to 15 inches. A charming, spread- ing pine from high in the Rocky Mountains. Very graceful.	$2.50 \\ 1.50 \\ 1.00$	9.00 7.50	 \$50.0
PINE MUGHO $(P, Montana)$ . Specimens, 2 to 4 feet, $\$2.00$ to 18 to 24 inches. 12 to 18 inches. 12 to 18 inches. 8 to 12 inches.	15.00 1.50 1.00 .50	6.00 4.00	 40.00 30.00
ground plant. Specimens, 4 to 6 feet, \$2.00 to Very ornamental and extremely hardy. 2 to 3 feet.	$6.00 \\ 1.75 \\ 1.50$	16.00	



Hemlock Hedge, Norway Maple to the left, see page 8. Silver Maple to the right, see page 8.

THE ELM CITY NURSERY CO., NEW HAVEN, CONNECTICUT.

EACH.	PER 10.	PER 100.
\$5.00		
$\begin{array}{c} 10.00\\ 1.50\end{array}$	\$12.50	••••
$\begin{array}{c} 3.00\\ 2.00 \end{array}$	iš.00	
25.00 1.50 $1.00^{\circ}$ .75 .50	8.00 6.00 3.50	\$60.00 40.00 25.00
5.00		•••••
5,00		
4.00	$\begin{array}{c} & & & \\ & 5.00 \\ & 4.00 \\ & & \\ 35.00 \\ & 25.00 \\ & 20.00 \\ & 15.00 \end{array}$	40.00
$1.50 \\ 1.25 \\ 1.00 \\ .50 \\ 4.00 \\ .75 \\ 5.00$	12:50 9:00 7:50 3:50 6:00	60.00 40.00 20.00
	\$5.00 10.00 1.50 3.00 2.00 25.00 1.50 1.00 .75 .50 5.00 5.00 25.00 1.50 .75 .50 25.00 1.50 25.00 1.50 .75 .50 25.00 1.50 .75 .50 25.00 1.50 .75 .50 25.00 1.50 .75 .50 25.00 1.50 .75 .50 25.00 1.50 .75 .50 25.00 1.50 .75 .50 25.00 1.50 .75 .50 25.00 1.50 .75 .50 25.00 1.50 .75 .50 25.00 1.50 .75 .50 25.00 1.50 .75 .50 25.00 1.50 .75 .50 2.500 2.	EACH.         10.           \$5.00            10.00            1.50         \$12.50           3.00            150         \$12.50           3.00            1.50         \$12.50           3.00            1.50         \$8.00           .75         6.00           .50         3.50           5.00            5.00            25.00            4.00         35.00           25.00            7.75         5.00           1.50            7.75         9.00           1.50         12.50           2.00         15.00           2.00         15.00           1.00         7.50           .50         3.50           .50         3.50           .50         3.50



Private drive bordered by specimen evergreens so arranged as to show their indi-vidual charms most effectively. Specimens which will produce immediately such results as these may be obtained at the nursery.

FOR SPECIAL DISCOUNTS SEE INSIDE FRONT COVER PAGE.

THE ELM CITY NURSERY Co., NEW HAVEN, CONNECTICUT.


20 I HE ELM CITY NURSERY CO., NEW HAVEN, COMM		PER	PER
EVERGREEN TREES—Continued.	EACH.	10.	100.
<ul> <li>SPRUCE ALCOCK'S (<i>Picea Bicolor</i>)Specimens, 4 to 8 feet, \$2.50 to European species, leaves green above and silvery-blue beneath. Very compact in habit of growth.</li> <li>SPRUCE COLORADO BLUE (<i>Picea Pungens</i>).</li> </ul>	\$15.00	••••	•••••
Specimens, 1 to 8 feet, \$3.00 to Perhaps the most popular evergreen now planted in the east and the demand, especially for the blue speci- mens, is equal to the supply. We have a large stock of splendid trees, all several times transplanted. SPRUCE COLORADO BLUE (Koster's) ( <i>P. Pungens Kosterii</i> ).	$2.00 \\ 1.50 \\ 1.00 \\ .75$	\$15.00 12.00 8.00 6.00	**************************************
Specimens, 3 to 10 feet, \$5.00 to A strain, with the brightest blue color yet obtained. Unquestionably the most beautiful of the Spruces for garden or lawn. Our stock is the bluest strain, being plants grafted from the original Koster's variety. SPRUCE COLORADO BLUE WEEPING ( <i>P. Pungens Pendula</i> ). Specimens, 4 to 8 feet, \$3.00 to		$\begin{array}{c} 64.00\\ 45.00\\ 28.00\\ 20.00\end{array}$	•••••
A new and beautiful form with drooping branches. SPRUCE DOUGLAS' ( <i>Pseudotsuga Douglasii</i> ).			
Specimens, 3 to 8 feet, \$2.50 to A graceful evergreen partaking somewhat of the char- acter of our native hemlock in this respect. It is a most rapid grower. SPRUCE DOUGLAS' (blue form) (P. Douglasii Var. Glauca). Slower growing than the above, foliage bluish green.	$10.00 \\ 2.00 \\ 1.50 \\ 1.00$	$15.00 \\ 9.00 \\ 7.50$	•••••
Specimens, 2½ to 3 feet, \$3.00 to SPRUCE ENGELMAN'S ( <i>Picea Engelmanii</i> ) 2 to 5 feet, \$2.00 to Closely resembling the Colorado Blue Spruce, making	$\begin{array}{c}10.00\\5.00\end{array}$	•••••	•••••
a very ornamental tree. SPRUCE ORIENTAL ( <i>Picea Orientalis</i> )Specimens, 2 to 3 feet, \$2.00 to A genuine gem among evergreens. Hardy and attract- 20 to 24 inches. ive.	$\substack{\textbf{6.00}\\\textbf{1.50}}$	i2.50	•••••
SPRUCE NORWAY (Picea Excelsa)Specimens, 6 to 20 feet, \$3.00 toVery rapid growth of a pleasing dark green.Makesa fine specimen and is valuable for windbreak purposes.5 to 6 feet.Makes a compact hedge, especially where one more than ten feet high is desired.Inquire for special prices for to 2 feet.hedge purposes.1 to 2 feet.	$30.00 \\ 2.50 \\ 2.00 \\ 1.50 \\ 1.00 \\ .50$	$\begin{array}{c} 22.50 \\ 17.50 \\ 12.50 \\ 7.50 \\ 4.00 \end{array}$	100.00 60.00 30.00
SPRUCE NORWAY VAR. CONE-LIKE (Var. Conica). Specimens, 18 to 36 inches, \$2.00 to 12 to 18 inches.	$5.00 \\ 1.00$	·7.00	•••••
SPRUCE NORWAY VAR. COLUMNAR (P. Ex. Var. Columnaris). Specimens, 3 to 5 feet, \$2.00 to An attractive, upright, compact form. 2 to 3 feet. SPRUCE NORWAY VAR. GOLDEN (P. Ex. Var. Aurea).	$5.00 \\ 1.50$	12.50	•••••
Specimens, 3 to 6 feet, \$3.00 to With golden yellow foliage, vigorous grower. 2 to 3 feet. SPRUCE NORWAY VAR. GREGORY'S ( <i>P. Ex. Var. Gregoriana</i> ).	$\begin{smallmatrix}10.00\\2.00\end{smallmatrix}$	•••••	•••••
Very dwarf, round-headed, most unique. Specimens, 1 to 4 ft., \$2.50 to SPRUCE NORWAY VAR. PYRAMIDAL ( <i>P. Ex. Var. Pyramidalis</i> ).	10.00	•••••	•••••
Specimens, 3 to 6 feet, \$2.00 to Striking form of very rapid growth and upright habit. 2 to 3 feet. SPRUCE NORWAY VAR. WEEPING (P. Ex. Var. Pendula).	5.00 1.50	12.50	•••••
Specimens, 5 to 12 feet, \$4.00 to A pendulous variety, foliage rather larger than that of 2 to 3 feet. the species. Desirable as a novelty and makes a very 1 to 2 feet. striking tree.	$20.00 \\ 1.50 \\ 1.00$	· ·8.00	••••• •••••
SPRUCE WHITE (Picea Alba) Specimens, 4 to 10 feet, \$3.00 to This fine compact native spruce resembles the Norway Spruce excepting that it is much more compact and a slower grower. It is also very much hardier.       3 to 4 feet.         SPRUCE WHITE VAR. GOLDEN (P. Alba Var. Aurea).       1 to 2 feet.	$20.00 \\ 1.50 \\ 1.00 \\ .50$	$12.50 \\ 7.50 \\ 4.00$	$     \begin{array}{c}                                     $
SPRUCE WHITE VAR. GOLDEN (P. Aloa Var. Aurea). Specimens, 4 to 6 feet, \$2.00 to tipped golden. FAXUS, see Yew. FHUYA, see Arborvitae. TSUGA, see Hemlock.	10.00		
YEW AMERICAN (Taxus Canadensis). Specimens, 18 to 24 inches, \$2.00 to	3.00		
Specimens, 18 to 24 inches \$2,00 to	10.00		
A rare and beautiful, low-growing evergreen from Ja- pan. It is as hardy as an oak and remains a deep green through the winter, even where exposed to the sun and wind. It is a very slow grower. 12 to 15 inches. 8 to 12 inches. 6 to 8 inches.	$1.75 \\ 1.50 \\ 1.00 \\ .75$	$\begin{array}{c} 15.00 \\ 12.50 \\ 7.50 \\ 6.00 \end{array}$	 40.00

### DISTINCTIVE GARDENS.

Many who have employed us to lay out their gardens now have distinctive ones. A practical familiarity with what can be done with a given garden area, together with a broad experience with what others have accomplished, both in this country and abroad, make our services of peculiar value to those who have garden problems to solve.

FOR SPECIAL DISCOUNTS SEE INSIDE FRONT COVER PAGE.

## Broad Leaved Evergreen Shrubs.



Rhododendrons produce most charming effects when planted in liberal masses.




THE great beauty of the broad leaved evergreens makes them most valuable for gardening purposes. Many are among our most spectacular and gorgeous flowering shrubs, while their broad, attractive leaves show out most effectively during the portion of the year when many trees and plants are without foliage. There is practically no end of the charming results that can be gained by the liberal use of this class of plants. Groupings generally give most attractive effects and the plants themselves do much better when planted this way.

Good, fertile loam should always be used in preparing for this class of plants. Sufficient water should be supplied at least until they become well established so that they will not suffer from dryness. This does not necessarily mean frequent watering.

	EACH.	PER 10.	PER 100.
NROMEDA CATESBAEI, see Leucothoe. This charming low-growing Evergreen is most fitting. 15 to 18 inches. as a fore- 12 to 15 inches. ground for Rhododendron plantings and rockery work. Its dainty little white lily-of-the-valley-like flowers are produced in terminal clusters. It is among the early spring terminal clusters of the shrubs to bloom. Thrives well under conditions favorable to Rhodo- dendroms. ANDROMEDA JAPONICA (Pieris)		\$15.00 12.50 7.50 15.00 12.50 7.50 7.50 6.00 3.50	· · · · · · · · · · · · · · · · · · ·


FOR SPECIAL DISCOUNTS SEE INSIDE FRONT COVER PAGE.

Rhododendron Everstianum.



Daphne Cneorum. The Hardy Sweet Evergreen Daphne.

BROAD LEAVED EVERGREEN SHRUBS-Continued.	EACH.	PER 10,	PER 100.
<ul> <li>AZALEA AMOENA (A. Indica var.)Specimens, 2 to 3 feet, \$3.00 to This Azalea produces an abundance of rich small glossy 15 to 18 inches.</li> <li>evergreen leaves which in the winter turn to exquisite bronzy tints. Flowers a rich wine color produced in such profusion as to quite envelop the plant when in bloom. Most effective as a foreground for Rhododen- drons, thriving in similar conditions luxuriantly.</li> </ul>	$1.50 \\ 1.00$		\$30.00
AZALEAS, also see Deciduous Shrubs.3 to 4 feet.BARBERRY HOLLY-LEAF (B. Ilicifolia)3 to 4 feet.One of the best almost evergreen shrubs.2 to 3 feet.BAY TREES, see page 25.2 to 3 feet.		6.00	
BERBERIS, see Mahonia. BOX BORDER (Buxus Sempervirens) 4 to 6 inches, per 1,000, \$75.00 Very popular border plant3 to 4 inches, per 1,000, 50.00 2 to 3 inches, per 1,000, 35.00	.75		
BOX, Trained Specimens, see page 25. COTONEASTER, see Deciduous Shrubs. DAPHNE CNEORUM or HARDY SWEET DAPHNE. We have a large stock of this rare hardy Daphne. Forms a bushy clump of attractive foliage and produces terminal clusters of clear pink flowers of the most exquis- ite fragrance in June, blooming more or less continuously through the summer. This plant is most happy grown	.75 .50	$5.00 \\ 4.00$	35.00
in the open border on in rockeries. DAPHNE CNEORUM VARIEGATED-LEAFBushy plants. A form of the preceding and similar to it except in the	.75	5.00	•••••
variegation of its leaf. EUONYMUS RADICANS		$3.00 \\ 2.00$	25.00 15.00
desired. EUONYMUS RADICANS VARIEGATED-LEAF 12 to 18 inches. Similar to the preceding with the exception of the foli- 8 to 12 inches.		3.00 2.00	$\substack{25.00\\15.00}$
age, which is beautifully variegated with white. EUONYMUS RADICANS ERECT FORM		$\begin{array}{c} 4.00\\ 2.00\end{array}$	$\substack{30.00\\15.00}$



.

Mountain Laurel or Kalmia Latifolia. One of our most charming native evergreen flowering shrubs.

BROAD LEAVED EVERGREEN SHRUBS-Continued.	EACH.	PER 10,	PER 100.
EUONYMUS, also see Deciduous Shrubs.         HOLLY AMERICAN ( <i>Ilex Opaca</i> )         This interesting tree, whose branches are so freely used         at Christmas time, is quite hardy in most sections of New England.	$\$1.00 \\ .75 \\ .50$	\$6.00 4.00	
<ul> <li>HOLLY ENGLISH (Ilex Aquifolia). Specimens, see page 25.</li> <li>HOLLY JAPAN (Ilex Crenata)</li></ul>	$\begin{array}{c} 5.00 \\ 1.25 \end{array}$	10.00	\$90.00
<b>ILEX</b> , see Holly. <b>KALMIA</b> , see Laurel. LAUREL MOUNTAIN (Kalmia Latifolia). See illustration, page 22. One of our most beautiful native Nursery grown stock, 24 to 30 inches. evergreen shrubs. Leaves of a Nursery grown stock, 20 to 24 inches. rich warm green color and attrac- tive form. Blooms are most at- tractive, produced in terminal clusters of the clearest rich pink to white.	$2.00 \\ 1.50 \\ 1.00$	$15.00 \\ 12.50 \\ 9.00$	
This very desirable native shrub can be planted in generous masses effectively. While thriving with reasonable luxuriance in shade, it will bloom far more profusely in a sunny location. We have special facilities for collecting native stock. <i>Price collected plants same as for collected Rho-</i> <i>dodendron Maximum, see page 24.</i>			
LAURUS NOBILIS, see Bay trees, page 25. LEUCOTHOE CATESBAEI	.35	3.00	25.00
<ul> <li>Rhododendrons.</li> <li>MAHONIA (Berberis Aquifolium)</li></ul>	$2.00 \\ .50 \\ .35 \\ .20$	$3.50 \\ 3.00 \\ 1.50$	25.00 20.00 10.00
to make an effective evergreen cover. MAHONIA FESICULARISSpecimens, 2 to 3 feet, \$1.50 to Similar to the preceding, foliage, however, is much	3.00		
more deeply toothed. MAHONIA JAPONICA	. 50	$12.50 \\ 3.50 \\ 2.00$	 15.00
PIERIS, see Andromeda. <b>RHODODENDRONS</b> , Hardy HybridsSpecimens, 3 to 10 feet, \$5.00 to 30 to 36 inches. 24 to 30 inches.	4.00	35.00 25.00	200.00 150.00
In the following hardy varieties. 20 to 24 inches. ALBUM ELEGANS. Tall, white. 15 to 20 inches. ATROSANGUINEUM. Intense blood-red. Hardy. CATAWBIENSE-ALBA. Vigorous. Blush to white. CATAWBIENSE GRANDIFLORA. Lilac rose. CHARLES DICKENS. Dark scarlet. Hardy. CHARLES DICKENS. Dark scarlet. beoutiful foliage		18.00 12.50	100.00 95.00
CHAS. S. SARGENT. Fine bright scarlet, beautiful foliage. DELICATISSIMA. Vigorous. White, flesh tint in bud. EDWARD S. RAND. Rich scarlet. EVERSTIANUM. DWarf. Rosy-pink. LADY ARMSTRONG. Pale rose. MEMOIR. Blush white, fine foliage and habit.		-	•
MRS. CHAS. SARGENT. Pink, fine truss and foliage. RHODODENDRON PUNCTATUM	$1.25 \\ 1.00$	10.00 8.00	60.00




Rose-bay (Rhododendron Maximum). Our most charming broad leaved evergreen. See page 24 for describiion.

FOR SPECIAL DISCOUNTS SEE INSIDE FRONT COVER PAGE.

THE ELM CITY NURSERY CO., NEW HAVEN, CONNECTICUT.

24



Rose-Bay (Rhododendron Maximum.)

This native broad-leaf strictly hardy evergreen affords splendid opportunity for no end of chaming effects. In large public parks and private estates they can be used by thousands, and even within the more restricted area of the usual city lot many chances for their liberal use are sure to arise. This beautiful Rhododendron is not only perfectly hardy but thrives luxuriantly even in the shady comer and under trees, and in June is a mass of lovely soft pink flowers similar in color to our well-known mountain laurel. It will develop into a nice individual specimen, but is most happy and effective when planted in generous masses. Our stock is collected high up on the table lands of the Allegheny Mountains in Pennsylvania, where it is so very cold and exposed to such severe weather conditions that even the native trees are dwarfed in growth.

		ED FROM NURSERY.	
Selected specimens, 5 to 7	7 feet	\$5.00 to \$25.00	, according to individual merit.
Each.	Per 10. Per 10	0.	Each. Per 10. Per 100.
<b>4</b> to 5 feet\$4.50	\$43.00 \$400.0		
3 to 4 feet 3.00	28.00 $250.0$	0 1 to 2 feet	. 1.00 9.00 80.00
	SHIPPED DIREC	T FROM THE MOUNT	AINS.
Only in car lots	of 100 or more, in as	sorted sizes if preferred.	100 to 400 to a car.
5 to 6 feet $\ldots$	Per 100, \$300.0	3 to $4$ feet	Per 100, \$125.00
4 to 5 feet	Per 100 200 (	0 2 to 3 feet	Per 100 75.00

The freight rates per car vary with the distance of destination from the collecting grounds. The rate to New Haven, Conn., is \$27.50. We will promptly quote charges to any given point upon request.



Attractive arrangement under old established trees of Rose-Bay or Rhododendron Maximum, showing what can be done to create immediate effects. THE ELM CITY NURSERY CO., NEW HAVEN, CONNECTICUT.

Spec	imen Formal Trees and S	hrubs.
	In Pots, Tubs and Balls of Earth.	2000 V. V. T.
	THE popular demand for formal trained trees and plants is now very great. We have gathered together from various European sources a large collection of splen- did specimen Bay trees, Box, Holly and other plants adapt- able to this special purpose.	
	Bay Trees (Laurus Nobilis).	
Elen por or	These dignified stately plants are without rivals for many formal uses. They will stand almost every summer exposure and several degrees of frost without injury.	
1	Standard. Prices.	
	Diameter of Head.         Each.         Per Pair.           33 to 35 inches.         \$15.00         \$28.00	
	30  to  33  inches 12 50 24 00	
	28  to  30  inches 10.00 19.00	
	25 to 28 inches	
	Pyramid. Prices.	
	Height. Diameter. Each. Per Pair. 65 inches30 inches\$15.00 \$28.00	Contraction of the second s
Section 1	65 inches30 inches\$15.00         \$28.00           60 inches25 inches10.00         19.00	
	55 inches	
b. Salar	50 inches	
Standard.	Also some very large specimens. Inquire for special list with prices.	Pyramid.
Dramadia	Everyon Den Tuind C	I yramau.

#### Evergreen Box. Trained Specimens.

These interesting evergreens lend themselves kindly to severe trimming and shape up into attract-ive forms. They are hardy, but if planted in a location much exposed to winter wind and sun, it is desirable to protect them.


	Standard.	Pr		Pyramid.		Pr	ices.
1	Diameter of Head.	Each.		Height. D		Each.	Per Pair.
1	30 to 36 inches						\$11.00
1	24 to 30 inches			55 inches26	inches	5.00	9.00
	20 to 24 inches			50 inches22			8.00
ļ	18 inches	3.00	5.50	45 inches20	inches	3.50	6.00
ł	Also specimens trained into r	ound hea	ds, birds,				5.00
ì	etc. Prices quoted on applicat	ion.		30 inches20	inches	2.50	4.50

### European Hollies, Yews, Laurels and Hydrangeas.

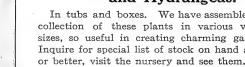
In tubs and boxes. We have assembled a splendid collection of these plants in various varieties and sizes, so useful in creating charming garden effects. Inquire for special list of stock on hand at any time, or better, visit the nursery and see them.

#### **Rare and Beautiful Specimens** from Japan.

Mr. Coe has been in Japan during the past winter and has assembled a large collection of typically Japanese Evergreens, Maples, etc., many of rare beauty and all most interesting. A list of this stock will be sent on inquiry, or better, visit the nursery and see them.




Looking toward office down one of the nursery drives. Many rare specimens for immediate effects are shown along this drive.






	Deciduous			
-	Flowerin	ng S		
		EACH.	PER 10.	
	ACACIA, see Deciduous Trees. ACANTHOPANAX, see Aralia. ALMOND PINK FLOWERING (Prunus Amygdalus). Well known early 2 to 3 feet. dwarf shrub. Dou- 1 to 2 feet. ble clear pink little roses so freely produced as to festoon the stems so they bend	\$.50 .35	\$4.00 3.00	· · · · · · · · · · · · · · · · · · ·
Hardy Azaleas are very brilliant, elegant flowering shrubs blooming in the spring; of easiest culture.	ALMOND WHITE FLOWER- ING (P. Amygdalus var.) White form of 2 to 3 feet. preceding, otherwise 1 to 2 feet. identical to it. AMELANCHIER, see Shad Bush. AZALEA, Evergreen Kinds, see	.50 .35	4,00 3,00	·····
These are garden hybrid Azaleas great profusion of dazzling bloom of crimson through all possible shades Charming effects are produced by pla	Assorted colors, well budded. of bushy form producing in June a ranging from white to the deepest of orange, scalet, pink and red. anting in groups and masses.	.75	12.50 9.00 6.00	100.00 75.00 50.00
CARMINE. CLEAR ORANGE. PINK. AZALEA SINENSIS (Mollis) Varietie Varieties to Standards, bushy tops on 2 to 3 foot Very bushy in habit of growth; even when quite small, flowering befo	PURE WHITE. SOFT PINK. VIOLET RED. Specimens, \$2.00 to os to color, bushy and well budded. color, less bushy and well budded. Assorted colors, budded. stems, covered with buds, \$3.00 to blooming with greatest profusion, ore the leaves appear.	$5.00 \\ 1.50 \\ 1.00 \\ .75 \\ 5.00$	12.50 9.00 6.00	75.00 50.00
Varietie BRIGHT RED. DARK RED. AZALEA NUDIFLORA. Our native pink Azalea or Honeyst AZALEA. VISCOSA (White Azalea). A late blooming species with white AZALEA. ZODA GAEVA or NARCISSI Forms a sturdy robust bush two bloomer in the early spring. Blooms lilac and very fragrant. ALTHEA or ROSE OF SHARON, see for AMORPHA, see Indigo Shrub. AMYGDALUS, see Almond.	ORANGE. YELLOW. 	.75 .35	6.00 4.50 6.00 2.00 18.00	30.00 
<u> </u>	ALTHEA or ROSE OF		··· .	. 1
	SHARON (Hibiscus Syria- cus). Specimens, 4 to 6 ft., \$1 to 3 to 4 feet. 2 to 3 feet. 1 to 2 feet. This is a popular garden shrub. The varieties listed are all very desirable and cover a great range of color and form. Flowers double unless otherwise noted.	$3.00 \\ .75 \\ .50 \\ .35$	5.00 3.50 2.50	35.00 25.00 17.50
	Varieties. BICOLOR. Flower variega- ted rose and pink. COELESTIS. Single pleasing shade of blue. JEANNE D'ARC. New Vari- ety, fine foliage, blooms pure white. LUTEOLA PLENA. Cream white and double, quite dwarf. PAEONIAFLORA. Rosy pur- ple. SPECIOSA. Good form, light			5 - 19 10
Althea or Rose of Sharon.	pink. Torus Albus Simplex. Dwarf, single, purest white. VARIEGATA. Foliage varie- gated. Flower buds deep crimson.	acad mith	them."	

The shrubs which you sent me are very satisfactory. I am very much pleased with them.



Japanese Barberry Hedge. A more charming hardy shrub could hardly be imagined for hedge purposes. What a refreshing, charming and restful avenue this illustration depicts and almost wholly it is dependent upon the trees and shrubs to create this effect.

DECIDUOUS FLOWERING SHRUBS—Continued.	EACH.	PER 10.	PER 100.
ARALIA or HERCULES CLU (Aralia Chinensis.) 3 to 4 fee Prickly stems, im- 2 to 3 fee mense compounded 1 to 2 fee lea ves. Produc- ing terminal heads of whi flowers during August and Set tember, followed by attractiv	t. \$0.75 t50 t35 te o- ze		••••• ••••
clusters of fruit, which the fa migrating birds enjoy. ARALIA PENTAPHYLLA (Acanthopanax) Specimens, 5 to 7 feet, \$1.00 Very graceful 4 to 5 fee shrub, dark shin- 3 to 4 fee a beautiful and de- fensive hedge, as the growth thorny.	to 4.00 t75 t50 t35	5.00 3.50 3.00	\$25.00 20.00
Branch showing the fruits of the	et50 et35 te 11.	4.00 3.00	25. <b>00</b>
Japanese Barberry. These remain on throughout the winter and are of the intense brilliant red and con- trast effectively with the duller win- ter colors. BARBERRY COMMON (Berber Vulgaris). Specimens, 5 to 7 feet, \$1.00 Familiar to all 3 to 4 fee and is really one 2 to 3 fee of the most use- ful and graceful shrubs. Show fruit in the Fall.	to 5.00 et75 et50 et35	6.00 3.50 2.50	20.00
BARBERRY COMMON PURPLE-LEAF (B. Vul. var.) Specimens, 4 to 7 feet, \$1.00 A graceful upright-growing form of the common barberry 3 to 4 feet with rich amber purple folioge	et75	5.00 3.50 2.50	$     \begin{array}{c}             25.00 \\             20.00         \end{array}     $
BARBERRY JAPAN (B. Thunbergii)Specimens, 3 to 4 feet, 75c.         Forms a compact growth seldom over four feet. Makes         a splendid specimen, groups well with other shrubs, and         15 to 18 inch         as a hedge plant where a low informal hedge is required	to es50 es35		20.00
nothing can rival it. For Hedges, vigorous but grown closer in the nursery 18 to 24 inch for this purpose15 to 18 inches, per 1,000, \$100. 12 to 15 inches, per 1,000, 75. 8 to 12 inches, per 1,000, 50.	00	$2.00 \\ 1.50 \\ 1.00 \\ .75$	$\begin{array}{c c}15.00\\12.00\\8.00\\6.00\end{array}$
<ul> <li>BAYBERRY (Myrica Cerifera)</li></ul>	es35	6.00 3.00	25.00
Autumn load of brilliant red berries. BLACK ALDER JAPAN (I. Serrata)	et35	3.00	25.00
berries. BURNING BUSH, see Euonymus. BUTTON-BALL BUSH (Cephalanthus Occidentalis) 3 to 4 fe Attractive native shrub. Prefers moist location, though 2 to 3 fe does well in a good garden soil.	et75 et50		



Lemoine's Deutzia. One of the best of the low-growing hardy shrubs.

			5
DECIDUOUS FLOWERING SHRUBS—Continued.	EACH.	PER 10.	PER 100.
CALIFORNIA PRIVET, see Privet. CALYCANTHUS FLORIDUS or SWEET SHRUB. Specimens, 5 to 6 feet, \$1.00 to Prized for its fragrant blooms. Is a desirable shrub for general planting, making graceful masses. 1 to 2 feet. 1 to 2 feet.	$.75 \\ .50$	\$6.00 3.50 2.50	30.00
CARAGANA, see Pea Shrub. CEANOTHUS, see New Jersey Tea. CEPHOLANTHUS, see Button Ball Bush. CHAMAECERASUS, see Honeysuckle (Bush). CHINONANTHUS, see White Fringe.			•••••
CHOKECHERRY RED (Sorbus Arbutifolia)	.50	6.00 3.50	•••••
COLUTEA ARBORESCENS. 2 to 3 feet. Yellow and orange pea-like flowers. CORCHORUS, see Kerria. CORNUS, see Dogwood. CORNUS ELORIDA. see Trees	.35	2.50	 H
<b>CORYLUS</b> , see Hazel-Nut. <b>COTONEASTER HORIZONTALISBushy specimens</b> , \$0.75 to Delightful low-growing shrub with glossy foliage almost 1 to 2 feet. evergreen, and bright red holly-like fruits.	$1.50 \\ .35$	·: 3.00	
COTONEASTER SIMONSII	$.75 \\ .50$	$3.50 \\ 3.50$	
<b>CRATAEGUS</b> , see Thorns, Trees.3 to 4 feet. <b>CURRANT INDIAN RED</b> (Symphoricarpus Vulgaris)3 to 4 feet.Graceful shrub, bearing long wreaths of coral red berries2 to 3 feet.which remain on into winter. Very desirable for planting1 to 2 feet.under the shade of other shrubs and trees.1 to 2 feet.	$\substack{.35\\.25\\.15}$	$2.00 \\ 1.50 \\ 1.00$	$     \begin{array}{r}       15.00 \\       10.00 \\       6.00     \end{array}   $
CURRANT YELLOW FLOWERING (Ribes Aureum) 3 to 4 feet. Favorite old shrub with spicy pendant flowers and black 2 to 3 feet. glossy fruits, which are quite edible. CYDONIA, see Japan Ouince.	$.75 \\ .50$	$     \begin{array}{r}       6.00 \\       3.50 \\       .     \end{array} $	••••
CYTISUS PUPUREUS.       2 to 3 feet.         Low-growing or trailing shrub, pink pea-like flowers in May.       1 to 2 feet.	.50 .35	$3.50 \\ 2.50$	20.00
<b>DAPHNE</b> , see Evergreen Shrubs. <b>DESMODIUM</b> , see Herbaceous Plants. DEUTZIA DOUBLE PINK (Deutzia Crenata var.) Specimens, 6 to 7 feet, \$1.00 to	4.00		
Tall growing, luxuriant shrub of graceful habit, produc- ing in June double pink bell-like flowers in great profusion. 3 to 4 feet.	.75 .50 .35	$\begin{array}{r} 6.00 \\ 3.50 \\ 2.50 \end{array}$	
DEUTZIA DOUBLE WHITE (D. Crenata var.)	4.00		
Similar to preceding except color of flowers. 5 to 6 feet. DEUTZIA DWARF WHITE (D. Gracilis) 2 to 3 feet. A very popular and desirable low-growing shrub. 18 inches to 2 feet. A most interesting and beautiful plant. 12 to 18 inches. DEUTZIA LEMOINE'S (D. Hybrid). See illustration.	.75 .50 .75 .50 .35	$5.00 \\ 3.50 \\ 5.00 \\ 3.00 \\ 2.00$	35.00 20.00 15.00
Specimens, 2 to 3 feet, \$1.00 to This is a cross between Gracilis and Parviflora. It re- tains much of the dwarf and shapely habit of Gracilis, 12 to 18 inches. but the flowers are in larger clusters.	$3.00 \\ .75 \\ .50$	5.00 3.50	40.00 30.00

THE ELM	City	NURSERY	Co.,	New	HAVEN,	Connecticut
---------	------	---------	------	-----	--------	-------------

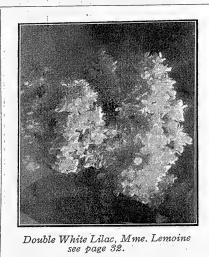
	THE ELM CITY NURSERY CO., NEW HAVEN, CONNECTICUT				
DECIDUOUS FLOWERING SHRUBS-Continued.	EACH.	PER 10.	PER 100.		
DEUTZIA PRIDE OF ROCHESTER (D. Crenata var.) Very beautiful tall form. Flowers double white. DIERVILLA, see Weigela. JIRCA, see Leatherwood.		\$3.50 2.50	\$25.00		
OGWOOD CORNELIAN CHERRY (Cornus Mas).         Specimens, 6 to 8 feet, \$1.00 t.         Tall shrub, yellow flowers before leaves.         OGWOOD GRAY (C. Paniculata).         Interesting medium size native shrub.         Yery effective         2 to 3 feet	75 50 50	$4.50 \\ 3.50 \\ 2.50$	· · · · · ·		
00GWOOD RED-TWIGGED (C. Alba var.)	50 .35 .75	$egin{array}{c} 6.00 \\ 3.50 \\ 2.50 \\ 6.00 \\ 4.00 \end{array}$	25.00 15.00 		
OGWOOD WHITE FLOWERING, see Trees. LDER AMERICAN (Sambucus Canadensis)		$3.50 \\ 2.00$	$25.00 \\ 15.00$		
LDER AMERICAN CUT-LEAF (S. Canadensis var.) (New) A very beautiful variety with graceful fern-like foliage and very rapid growth, forming a bush five to six feet tall and hearing large terminal clusters of forcement average. 1 to 2 feet	50	$\begin{array}{c} 6.00 \\ 4.00 \\ 3.00 \end{array}$	30.00 25.00		
white howers in July, soon followed by jet-black fruits.         LDER AMERICAN GOLDEN-LEAF (S. Canadensis var.)         A popular golden-foliaged form of the preceding, very         useful for massing for color effect	. 50	3.50 2.00	25.0 <b>0</b> 15.0 <b>0</b>		
LEAGNUS or GOUMI (Eleagnus Longipes)	$ \begin{array}{c} .50 \\ 2.00 \\ .75 \end{array} $	$5.00 \\ 4.00 \\ 5.00 \\ 3.50 $	30.00		
LEAGNUS or SILVER THORN (E. Umbellata). Specimens, 5 to 8 feet, \$1.50 t age, spicy blooms and showy edible fruit late in the fall. 2 to 3 feet		6.00 4.00			
UONYMUS AMERICAN or BURNING BUSH (E. Americanus).         Tall, tree-like, brilliant pendant fruits in fall.       4 to 6 feet         UONYMUS BROAD-LEAF (E. Latifolia).       3 to 4 feet         A rare medium growing type with much larger fruits	75	5.00	• • • • •		
than the other forms. Very showy in the fall. UONYMUS EUROPEAN BURNING BUSH or SPINDLE TREE (E. Europeus)Specimens, 8 to 10 feet, \$2.50 t Tall, tree-like; fruit clusters abundant and showy, 5 to 6 fee grows well in shady places. 4 to 5 fee	t. 1.00 t75	5.00			
UONYMUS JAPAN BURNING BUSH (E. Alatus).		3.50	• • • • •		
Specimens, 4 to 6 feet, \$3.00 to 4 fee Fruit and foliage assuming in the fall most intense bril- liant crimson. One of the most important recent addi- tions to our list of shrubs.	t. $2.00$ t75	$5.00 \\ 3.50$	30.00		
CUONYMUS NARROW-LEAF (E. Nanus or Linearis)3 to 4 feeHandsome shrub with pendant or trailing habit. Fine for rockeries and slopes. Slender foliage, and evergreen in protected locations.3 to 2 fee	t35	$3.50 \\ 2.50 \\ 2.00$	15.00		
EXOCHORDA GRANDIFLORA or PEARL SHRUB. Specimens, 5 to 7 feet, \$2.50         Tall shrub, of graceful habit, pearly-white blooms.       3 to 4 fee         FORSYTHIA INTERMEDIA (Hybrid)Specimens, 5 to 7 feet, \$1.00         Hybrid garden form and extremely free blooming.       0 ne         for the best early blooming shrubs.       3 to 4 fee         SORSYTHIA WEEPING (Suspensa) Specimens, 5 to 6 feet, \$1.00         Very useful shrub with a wealth of slender, vine-like       3 to 4 fee         branches and profusion of golden bell-like blooms.       2 to 3 fee         1 to 2 fee       1 to 2 fee	$\begin{array}{cccccccccccccccccccccccccccccccccccc$	$\begin{array}{c} 6.00\\ 6.00\\ 3.50\\ 2.50\\ \\ \\ 6.00\\ 3.50\\ 2.50\end{array}$	20.00 25.00 15.00		
ORSYTHIA SUSPENSA VAR. FORTUNEII. Specimens, 5 to 7 feet, \$1.00 More shrub-like than the preceding, otherwise very like it, and a most desirable shrub, profuse bloomer. 3 to 4 fee	t75 t50	5.00 3.50			
2 to 3 fee         CORSYTHIA SUSPENSA VAR. FORTUNEII GOLDEN-LEAF.         The golden leaves of this form add additional attractions         and can be used effectively in shrub groupings.         3 to 4 fee	t75 t50	2.50 5.00 3.50			
2 to 3 fee		2.50	20.00		
The most common of the Forsythias. Deep green foli- age and branches, does well in partial shade. Sto 4 fee 2 to 3 fee	t75 t50 t35		25.00 20.00		
ENISTA SCOPARIA VAR. ANDREANA 1 to 2 fee Variety of Scotch Broom with rich orange and red blooms.	et35				

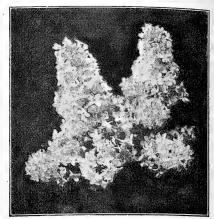
"Enclosed you will find check for the plants which you sent to me. They arrived in good condition and I am much pleased with them. Thank you."

.

"The trees and shrubs set out last spring made a fine growth. I shall always recommend your stock."

FOR SPECIAL DISCOUNTS SEE INSIDE FRONT COVER PAGE.





Single Lilac, Marie Legray, see page 32.

DECIDUOUS FLOWERING	SHRUBS—Continued.		PER EACH.	PER. 10.	PER 100.
GLOBE FLOWER, see Kerria. GOLDEN BELL, see Forsythia. HAZEL-NUT PURPLE-LEAF (Corylus Broad-leaved Hazel-nut with deep to be quite tree-like in time. HEDGE PLANTS, see Privet, Barberry, HEDGE PLANTS, see Arabia	nurnle follage. Grows 2 to	4 feet. 3 feet.	\$ .75 .50	\$5.00 3.50	\$25.0
HERCULES CLUB, see Aralia. HIBISCUS, see Althea.					
HIPPOPHAE, see Sea Buckthorn.					
HONEYSUCKLE ALBERT'S (Lonicera Low shrub with trailing branches, blooms very fragrant and in May; fin HONEYSUCKLE, FRAGRANT BUSH	Spinosa) 18 to 24 leaves bluish green, 12 to 15 for rockeries, etc. 10 to 12	inches.	$.50 \\ .35 \\ .25$	$3.50 \\ 3.00 \\ 2.00$	••••
HONEYSUCKLE MORROW'S (L. Morr Very graceful habit, producing prof	rowii)	4 feet. 5 feet. 4 feet.	$\begin{array}{r} .50\\ 1.00\\ .75\end{array}$	$3.50 \\ 7.50 \\ 5.00$	••••
are quite showy. HONEYSUCKLE TATARIAN (L. Tata Well-known bush or twin Honeysu of upright growth, flowers pink, in	Specimens, 6 to 7 feet, 4 to 3 to	1.00 to 4 feet. 3 feet.	$4.00 \\ .50 \\ .35$	$3:50 \\ 2.50$	 20.0
ornamental, in late summer. HONEYSUCKLE TATARIAN ROSE (I Form of preceding, more showy flo HUCKLEBERRY HIGH BUSH (Vacci A native shrub of great beauty_of	J. Tatarica var.)4 tower.3 to2 to1 tonum Corvmbosum).3 to	5 feet. 4 feet. 3 feet. 2 feet. 4 feet. 3 feet.	.75 .50 .35 .25 .75 .50	5.00 3.50 2.50 2.00 5.00 3.50	15.0
comes in the fall brilliant red. Fru HYDRANGEA ARBORESCENS A native shrub which makes a v with abundant showy panicles of blo	rery attractive plant 2 to	4 feet. 3 feet.	.50 .35	$3.50 \\ 2.50$	30.0 20.0
	This is a won-2 to derful new 1 to shrub. Perfect- ly hardy, enormous he	AND- 4 feet. 3 feet. 2 feet. ads of	$1.00 \\ .50 \\ .35$	$7.50 \\ 4.00 \\ 3.00$	25.00
	growing shrub, 1 to with leaves rich green and silvery white be producing umbels of c white flowers in Jun July.	single nassed larger 3 feet. 2 feet. above neath, reamy te and	.50 .35	4.50 3.00	••••
Hydrangea in Tub.	HYDRANGEA HORTEN Fine specimens in tubs quire for sizes and price	. In-			
HYDRANGEA OAK-LEAF (Quercifolia	)	3 feet.	1.50	· 6.00	

"Shrubs received all right. Very satisfactory."

"The goods shipped by you have arrived in good condition."

30



Hydrangea Paniculata Grandiflora. There is no doubt as to the great value of this hardy shrub for summer effects. Always reliable and never fails to please.

DECIDUOUS FLOWERING SHRUBS-Continued.	EACH.	per . 10.	PER 100.
HYDRANGEA PANICULATA	\$.75	\$5.00	
Shrub erect, the flower heads stand upright. 2 to 3 feet. HVDRANGEA PANICULATA VAR. GRANDIFLORA.	.50	3.50	
Specimens, grown to single stem with bushy tops, \$1.00 to Thriving under a great variety of conditions, it can be 4 to 5 feet.	5.00 1.00	7.50	\$65.00
used in so many ways effectively. As a single plant stand- ing alone it can be trained into a fine specimen. Taken as a whole, it is to-day the most popular shrub for general $2$ to 3 feet.	.50 .35	3.50 3.00	$\begin{array}{c} 30.00\\ 25.00\end{array}$
planting. HYDRANGEA CLIMBING, see Vines. HYPERICUM, see St. John's Wort.			
ILEX, see Black Alder. INDIGO SHRUB (Amorpha Fruticosa)	1.00		
INDIGO SHRUB (Amorpha Fruticosa)	. 50	3.50	25.00
ITEA VIRGINICA or Virginian Willow	.75	$6.00 \\ 3.50$	25.00
minal clusters of bloom, July, desirable. 12 to 18 inches.	$.50 \\ .35$	2.50	20.00
JAPAN QUINCE (Cydonia Japonica)	$.35 \\ .25$	$2.50 \\ 1.50$	12.00
Low-growing shrub with glossy binage and white ter 18 to 24 inches. JAPAN QUINCE (Cydonia Japonica)	.25		12.00
Similar to preceding other than blooms are of a soft. 1 to 2 feet.	.35	$3.50 \\ 2.50$	•••••
delicate pink. JAPAN QUINCE WHITE (C. Jap. var.)	$.35 \\ .25$	$\begin{array}{c} 2.50 \\ 1.50 \end{array}$	12.00
JAPONICA, see Japan Quince.       2 to 3 feet.         KERRIA JAPONICA or Single Globe Flower	.50	4.50	15.00
Graceful shrub with deep green bark and yellow blooms. 1 to 2 feet.	.35 .50	2.50 3.50	$15.00 \\ 25.00$
Form of Kerria with quite double blooms resembling 2 to 3 feet.	.35	2.50	17.50
small yellow roses. 1 to 2 feet. KERRIA JAPONICA DWARF VARIEGATED-LEAF 18 to 24 inches.	25	$egin{array}{c} 1.75 \ 3.50 \end{array}$	$ \begin{array}{c} 12.00 \\ 25.00 \end{array} $
Quite dwart form of Kerria with silvery-like foliage, 12 to 18 miches.	.00	2.50	17.50
blooms single and yellow. 8 to 12 inches. KERRIA JAPONICA NEW CUT-LEAF	$.25 \\ .75$	$2.00 \\ 5.00$	15.00
RERRIA JAPONICA NEW COT-LEAF		3.50	• • • • •
Flowers single like small buttercups. KERRIA IAPONICA NEW GOLDEN-LEAF	.75	5.00	
golden vellow.		3.50	
KERRIA WHITE, see Rhodotypos.       3 to 4 feet         LEATHERWOOD (Dirca Palustris).       3 to 4 feet         Interesting native shrub, grows well in the shade.       2 to 3 feet	.75	5.00	
Interesting native shrub, grows well in the shade. 2 to 3 feet.	.35	3,00	
LIGUSTRUMI, see Privet. LILAC JAPAN TREE (Syringa Japonica)Specimens, 5 to 7 feet, \$1,00 to A stately tree-like shrub, producing large terminal			
clusters of creamy white blossoms in July.			
LILAC LATE BLOOMING BLUE (S. Josikaea). Specimens, 5 to 7 feet, \$1.00 to	3.00		
Tall shrub with glossy foliage, bloom a clear, deep blue 3 to 4 feet	50	$4:50 \\ 3.00$	
LILAC OLD CARDEN PURPLE (S. Vulgaris)		0.00	
Specimens 5 to 7 feet. \$1.00 to	5.0050	3.50	
Old garden favorite, it is most happy planted in large 3 to 4 feet masses or as a hedge. We have a large stock of it to offer. 2 to 3 feet Hedge grade		2.50	15.00
2 to 3 feet 1 to 2 feet	.20	$1.50 \\ 1.00$	

FOR SPECIAL DISCOUNTS SEE INSIDE FRONT COVER PAGE.

d

32 THE ELM CHI NORDERT CON THE EMPLOY			
DECIDUOUS FLOWERING SHRUBS—Continued.	EACH.	PER 10.	PER 100.
LILAC OLD GARDEN WHITE (S. Vulgaris var.) Specimens, 5 to 7 feet, \$1.00 to The old White Lilac, growing oftentimes to tree-like proportions. This is a really desirable shrub for hedges. Rolicer remains on well into the winter. Bother and the shrub for hedges.	5.00 .50 .35	\$3.50 2.50	\$30.00
2 to 3 feet. 1 to 2 feet.	$\overset{.25}{.20}$	$\substack{2.00\\1.50}$	$\begin{smallmatrix}15.00\\12.00\end{smallmatrix}$
LILAC NEW GARDEN VARIETIES (S. Vulgaris var.) Specimens, 4 to 5 feet, \$1.00 to These new varieties of lilacs are all very beautiful, desir- able and quite as hardy as the older kinds. ALPHONSE LAVALLE. Double. Very large panicle, beautiful blue,	$5.00 \\ .75 \\ .50 \\ .35$	$6.00 \\ 4.50 \\ 3.00$	$     50.00 \\     35.00 \\     25.00 $
shaded violet. LEMOINE FL. PL. (Renoncule). Double light blue, free bloomer. MARIE LEGRAY. Large panicles of white flowers. Valuable for forcing. The finest white lilac.			
MME. LEMOINE.       Double and of the purest white.       We consider it the best double white.         PRES. GREVY.       Double, light blue, very large truss.         PYRAMIDALIS.       Double, beautiful rosy blue.       Large truss, free bloomer.         LILAC PERSIAN or FRENCH (S. Persica).       Specimens, 5 to 7 feet, \$1.00 to Graceful lilac with beautiful blooms.       A very valuable 4 to 5 feet.         hardy shrub.       2 to 3 feet.       LILAC PERSIAN WHITE (S. Persica var.).       Specimens, 4 to 6 feet, \$1.00 to 4 feet.	$3.50 \\ .75 \\ .50 \\ .35 \\ 3.50 \\ .75$	5.00 3.00 2.50 5.00	25.00 20.00 40.00
other very desirable shrub with a refined graceful habit. 2 to 3 feet. 1 to 2 feet. LILAC PINK LATE BLOOMING (S. Villosa) Specimens, 4 to 5 feet, \$1.00 to Erect shrub bearing large clusters of a pleasing rose pink, fragrant blooms in June at about the same time as Lilac Josikaea. 2 to 3 feet.	.50 .35 3.00 .75 .50	$3.50 \\ 2.00 \\ 5.00 \\ 3.50 $	30.00 15.00
LONICERA, see Honeysuckle.         MAHONIA, see Broad-Leaved Evergreens.         MOCK ORANGE, see Syringo.         MYRICA, see Bayberry.         NEILLIA OPULIFOLIUS, see Spiraea.         NEW JERSEY TEA (Ceanothus Americanus)         Forms a cluster.1 to 2 feet high of willow-like leaves with terminal panicle of white blooms in July.         NINEBARK, see Spiraea.         OLEASTER, see Eleagnus.         PAEONIA MOUTAN, see Paceonia List.         PEA SHRUB SIBERIAN (Caragana Arborescens)         A sturdy attractive shrub of extreme hardiness. Light pea-green, locust-like foliage, yellow blooms in June.         5 to 6 feet.         3 to 4 feet.         2 to 3 feet.	.50 1.50 1.00 .75 .50	3.50 7.50 6.00 4.50	30.00 ,
PEA SHRUB SIBERIAN WEEPING (C. Arb. var.) Specimens grafted 5 feet high, \$1.75 to Desirable weeping form of preceding. Makes a beau- tiful specimen grafted on straight stems.	6.00		• • • • •
PHILADELPHUS, see Syringo.       5 to 6 feet.         PHOTINA VILLOSA.       5 to 6 feet.         A tall tree-like shrub. Glossy rugose foliage. Clusters of flowers abundantly produced in June, followed by brilliant red fruit and foliage in the autumn.       5 to 6 feet.         PHYSOCARPUS, see Spiraea.       5 to 6 feet.	1.00	7.50	




This is not an illustration of an old Italian garden, by any means, but a very new one. Similar results can be reasonably anticipated within a year's time after the structure work is completed, if well advanced planting material is used. Our nurseries are well stocked with just this class of planting material.

FOR SPECIAL DISCOUNTS SEE INSIDE FRONT COVER PAGE.




"Among the 600 Privet I purchased of you I am unable to find one that is not doing well."




Hedge of California Privet. A more attractive plant for hedge purposes could hardly be imagined. Our plants pro-duce results like the above.

DECIDUOUS FLOWERING SHRUBS—Continued.	EACH.	PER 10.	PER 100.
<b>PRIVET CALIFORNIA</b> (Ligustrum Ovalifolium). Specimens, 4 to 8 feet \$1.00 to	\$10.00		
Hedge grades, per 1,000		••••	••••
This shrub is now in universal demand as a 36 to 40 inches, \$70.00 hedge plant. It will grow everywhere, even in 30 to 36 inches, 60.00		\$1.50	\$10.00
guite a shady location, in a crowded city atmos- 24 to 30 inches, 50.00	.15 .10	1.25	8.00
phere or on the seashore. Leaves are bright glos- The most popular grade			
sy green and almost evergreen. Transplants 18 to 24 inches, 40.00 without loss and can be trimmed into any desired 12 to 18 inches, 30.00	.08	.60 .50	$5.00 \\ 4.00$
shape, "How to plant a Privet Hedge" is a special	.00		4.00
circular we send out. Ask for it.			1
PRIVET CALIFORNIA GOLDEN-LEAF (L. Ovalifolium) var.) Form of the preceding with a distinct golden yellow varie- 2 to 3 feet.	.50	3.50	
gation. Ouite attractive as a specimen. 1 to 2 feet.		2.50	
PRIVET CALIFORNIA VARIEGATED-LEAF (L. Ovalifolium var.) Similar to the preceding, but the variegation in the leaves 3 to 4 feet.	.50	3.50	
is white 2 to 3 feet.	.35	2.50	
PRIVET CHINESE (L. Ibota)			
Very hardy shrub of upright habit. Much more hardy 4 to 5 feet. than California Privet. 3 to 4 feet.		$   \begin{array}{r}     6.00 \\     4.50   \end{array} $	
2 to 3 feet.	.35	2.50	
"1 to 2 feet.	.20	1.50	10.00
PRIVET CHINESE WEEPING (L. Ibota var. Regelianum). Specimens, 3 to 5 feet, \$1,00 to	10.00		
Very graceful form of preceding. One of our most desir- 3 to 4 feet.	.50	4.00	
able shrubs, either as a striking specimen or planted in 2 to 3 feet. groups. Similar in form to the Japan barberry and equally <i>Hedge grade</i> .	.35	3.00	20.00
desirable for hedges. This hardy privet is becoming very 2 to 3 feet.	.20	1.50	13.00
popular, and we highly recommend it. 1 to 2 feet.	.15	1.25	10.00
PRIVET ENGLISH OR PRIM (L. Vulgaris) Specimens, 4 to 6 feet \$1 to This is the "Prim" of the English gardens, is a very de- 3 to 4 feet.	.5.00 .35	2.50	20.00
sirable shrub and very hardy. Excellent for hedges. 2 to 3 feet.		2.00	15.00
Abundant glossy black fruit. Very attractive in the fall.			
PRIVET ENGLISH YELLOW-FRUIT (L. Vulgaris var.) Specimens, 4 to 6 feet, \$1.00 to	5.00		
Similar to preceding other than fruit, which is yellow. 3 to 4 feet.	.35	2.50	20.00
2 to 3 feet.	.25	2.00	15.00
		1	1



Charming garden effects are gained by clipped hedges, creating attractive contrasts with the less formal surroundings.



Van Houtte's Spiraea. One of the hardiest, most graceful and altogether charming of hardy shrubs. Not only a graceful tumbling mass of purest white while in bloom, but an equally charming shrub throughout the year. Of easiest culture and in every way recommended.

ËACH.	PER 10.	PER 100.
et75 et50 to 3.00	\$6.00 4.00	· · · · · · · · · · · · · · · · · · ·
	2.50	\$20.00
	$\frac{4.50}{3.00}$	· · · · · · ·
	$\begin{array}{c} 4.50\\ 3.00\end{array}$	••••
	$\begin{array}{c} 6.00\\ 3.50\end{array}$	•••••
	$7.50 \\ 3.50$	••••
	0 to         \$3.00           vet.         .75           .et.         .50           .to         3.00           .eet.         .50           .eet.         .35           .eet.         .50           .eet.         .50	EACH. $10.$ $0$ to         \$3.00 $$



Cut-leaf Staghorn Sumach. The soft airy graceful effect of this shrub during the summer time is most interesting, but its spectacular charm is in the fall when the autumnal tintings are without a rival in brilliancy.

THE ELM CITY NURSERY CO., NEW HAVEN, CONNECTICUT.

THE ELM CITY NURSERY CO., NEW HAVEN, CONNE	CTICUT.		35
DECIDUOUS FLOWERING SHRUBS—Continued.	EACH.	PER 10.	PER 100.
SMOKE TREE, see Sumach. SNOWBALL COMMON, see Viburnum. SNOWBALL JAPAN, see Vi- burnum. SNOWBALL JAPAN, see Vi- burnum. SNOWBALL JAPAN, see Vi-			
(Symphoricarpus Race- mosa). 3 to 4 feet. 2 to 3 feet. 1 to 2 feet. Slender shrub, bearing clusters of waxy white fruits late in the fall. Grows well in partial shade. SORBUS, see Chokecherry. SPICE BUSH (Benzoin Odo-	\$0.50 .35 .25		\$20.00 15.00
SORBUS, see Chokecherry. SPICE BUSH (Benzoin Odo- riferum). 3 to 4 feet. Interesting native shrub; yellow flowers before leaves. SPINDLE TREE, see Euon- ymus Europeus. SPIRAEA ARGUTA.	. 50	4.50	
Sweet Syringo. This good old-fashioned shrub is dear to the hearts of all garden lovers.	$4.00 \\ .50 \\ .35$	$3.50 \\ 2.50$	20.00
SPIRAEA ARGUTA VAR. DWARF.       2 to 3 feet.         Similar to preceding but quite dwarf in form. Origi-       1 to 2 feet.         nated here at our Nursery.       SPIRAEA BRIDAL WREATH (Prunifolia var. Fl. Pl.)	.75 .50	5.00 3.50	
Specimens, 4 to 6 feet, $\$1.00$ to A fine old garden shrub, foliage in the fall very brilliant. 3 to 4 feet.	3.00 .50 .35 .35	$3.50 \\ 2.50 \\ 3.00$	$20.00 \\ 25.00$
SPIRAEA BULLATA (Crispifolia)       1 to 2 feet.         Very dwarf, crinkled dark green foliage; flowers deep rosy pink.       1 to 2 feet.         SPIRAEA BUMALDA.       Specimens, 3 to 4 feet, \$1.00 to Dwarf bushy type with rosy pink flower heads.         SPIRAEA BUMALDA VAR. A. WATERER.       Specimens, 3 to 4 feet, \$1 to New form of preceding with very deep red blooms. Is 2 to 3 feet.         very desirable, having the same habit of blooming all to 2 feet.       1 to 2 feet.	3.00 3.00 .75 .50 .25	$5.00 \\ 3.50$	40.00 25.00
SPIRAEA JAPAN WHITE (Albiflora)	$\begin{array}{c} .25 \\ 1.00 \\ .50 \\ .50 \\ .35 \\ 2.00 \end{array}$	1.75 3.50 3.50 2.50	
are single and produced in abundance in early spring. SPIRAEA ROTUNDIFOLIA		$5.00 \\ 3.50$	
SPIRAEA THUNBERGII.       3 to 4 feet.         Charming spiraea with graceful form and abundant bloom. Its delicate foliage turns quite brilliant in the fall. One of our most desirable shrubs.       3 to 4 feet.         SPIRAEA VAN HOUTTEI.       Specimens, 4 to 7 feet, \$1.00 to 3 to 4 feet.         Perhaps the most beautiful of all the spiraeas, both in leaf and in bloom. Form is graceful and the blooms 2 to 3 feet.       3 to 4 feet.	.75 .50 .35	$5.00 \\ 3.50 \\ 2.50$	$35.00 \\ 25.00 \\ 20.00$
outce       outce       and       <	.75	5.00 3.50 -2.00 6.00 3.50 2.50	25.00 15.00  17.50
SPIRAEA or NINEBARK (Physocarpus Opulifolius). A vigorous growing, attractive shrub, especially val- uable for shady places. SPIRAEA or NINEBARK GOLDEN-LEAF (P. Opul. var.)	.50 .35	$3.50 \\ 2.50$	 20.00
Golden-leaved form of preceding. Very useful in cre- ating strong color effects in gardens. 3 to 4 feet.	.75	$5.00 \\ 3.50$	30.00
STEPHANDRA FLEXUOSA	.35	$3.50 \\ 2.50$	$25.00 \\ 15.00$
STUARTIA PENTAGYNA	3.00 .75	6.00	
well-known riee-inke sinth, pronsery plained with a very plained with a ver	.50 .35 .75 .50	$\begin{array}{c} 3.50 \\ 2.50 \\ 6.00 \\ 3.50 \\ \\ 5.00 \end{array}$	25.00
Autumnal tintings very striking.3 to 4 feet.SUMACH SHINING (R. Copallina).2 to 3 feet.Beautiful native shrub, glossy foliage, and the foliage1 to 2 feet.in the fall is very brilliant.1 to 2 feet.	. 50	$\begin{array}{c} 6.00 \\ 3.50 \\ 2.50 \end{array}$	


FOR SPECIAL DISCOUNTS SEE INSIDE FRONT COVER PAGE.

35

DECIDUOUS FLOWERING SHRUBS—Continued.	EACH.	PER 10.	PER 100.
SUMACH STAGHORN CUT-LEAF (R. Typh- ina var.) 4 to 5 feet. 3 to 4 feet. 2 to 3 feet. This remarkable new va- riety of our native sumach has the same rapid growth	.50	\$6.00 3.50 2.00	····. ····.
of the common form, pro- ducing the same showy cones of bright red fruit, but the leaves are so beau- tifully formed that they rival the most delicate ferm in their intricacy. Massed with other foliage shrubs the effect is very striking. This shrub will thrive on the poorest of soils.			
SWEET PEPPER BUSH (Clethra Alnifolia). 24 to 30 inches. 18 to 24 inches. 12 to 18 inches. Fragrant white blooms in July and August. SWEET SHRUB, see Caly- canthus.	.50 .35 .25	$3.50 \\ 3.00 \\ 2.00$	\$25.00 15.00
Viburnum Plicatum or Japan Snowball. SymphoricARPUS, see Snowberry, also Currant.			
<ul> <li>SYRINGA, see Lilac.</li> <li>SYRINGO or MOCK ORANGE (Philadelphus Hybrida var.) Specimens, 6 to 10 feet, \$1.50 to Favorite old garden form, often growing 18 to 20 feet</li> <li>tall, Large, showy white blooms; not very fragrant. A tall, Large, or blo christian</li> </ul>	$5.00 \\ .75 \\ .50 \\ .35$	5.00 2.50	20.00
really grand and noble shrub.3 to 4 feet.SYRINGO BOULE D'ARGENT (P. Hybrida var.)3 to 4 feet.Graceful slender habit producing double pure white flow- ers in such great profusion as to fairly bend down the bush to the ground while in bloom. Wonderful new variety.3 to 4 feet.	$\substack{1.00\\.75\\.50}$	$5.00 \\ 3.50$	•••••
SYRINGO CANDELABRA (P. Hybrida var.) Specimens, 4 to 5 ft., \$1.00 to Another very desirable form. Branches gracefully bend under their weight of bloom. 3 to 4 feet. 2 to 3 feet.	$3.00 \\ .75 \\ .50$	$6.00 \\ 4.00$	 35.00
SYRINGO LEMOINE'S (P. Hybrida var.)Specimens, 3 to 5 feet, \$1.00 to It retains all the fragrance and freedom of the old sweet 2 to 3 feet. syringo but is far more graceful, the foliage is more glossy 18 to 24 inches. and of more delicate form.	$3.00 \\ .50 \\ .35$	$\begin{array}{c} 4.00\\ 3.00\end{array}$	25.00
SYRINGO MT. BLANC (P. Hybrida var.)3 to 4 feet.A new and very beautiful form. A veritable ball of white flowers.3 to 4 feet.1 to 2 feet.	$1.00 \\ .75 \\ .50$	$5.00 \\ 3.50$	
SYRINGO SPECIOSISSIMUS (P. Hybrida var.) Specimens, 5 to 7 feet, \$1.00 to One of the best syringos, growing 6 to 10 feet, branching freely and producing great wreaths of fragrant white blooms with rich orange centers. 3 to 4 feet. 2 to 3 feet.	$3.00 \\ .75 \\ .50 \\ .35$	$5.00 \\ 3.50 \\ 2.50$	25.00 20.00
SYRINGO SWEET (P. Coronarius)	.50 .35	$\substack{4.00\\3.00}$	••••
SYRINGO SWEET DWARF (P. Coronarius var.)	$^{.35}_{.25}$	3.00 2.00	15.00
SYRINGO SWEET GOLDEN-LEAF (P. Coronarius var.) 3 to 4 feet. Golden-leaf form of the old Sweet Syringo. Similar to it in other respects. Proves to be a very useful plant for massing or as a single specimen. 3 to 2 feet. 1 to 2 feet.	$.75 \\ .50 \\ .35$	$5.00 \\ 3.50 \\ 3.00$	 25.00
TAMARIX AFRICANA (Tamarix Parviflora) Specimens, 4 to 7 ft., 50c. to Shrub with very graceful willow-like habit, producing its profusion of delicate pink blooms in early June.       3 to 4 feet.         TAMARIX CASPIAN (T. Odessana)	2.00 .75 .50 .75 .50	$5.00 \\ 3.50 \\ 5.00 \\ 3.50 \\ 3.50 \\ 2.00$	25.00 17.50
flowers in large terminal clusters from July to September.       1 to 2 feet.         VACCINUM, see Huckleberry High Bush.       4 to 5 feet.         VIBURNUM CASSINOIDES or Withe Rod       4 to 5 feet.         A very desirable native species and much used in park planting.       3 to 4 feet.         2 to 3 feet.       2 to 3 feet.	$\begin{array}{c} .25 \\ 1.00 \\ .50 \\ .35 \\ 1.00 \end{array}$	4.00 2.50	
VIBURNUM DENTATUM or Arrow-Wood	$1.00 \\ .50 \\ 3.00 \\ .50 \\ .50 \\ .50 \\ .0$	4.00 3.50	· · · · · ·
by fruits changing from green to red and black.       2 to 3 feet.         VIBURNUM LENTAGO or Sheep-Berry	.35 .75 .50 4.00	2.50 6.00 3.50	20.00
Much like the following, but flower heads are flat with 4 to 5 feet. but an outside row of sterile flowers; fruits showy. 3 to 4 feet.	$\begin{array}{c} .50\\ .35\end{array}$	$3.50 \\ 2.50$	• • • • •


THEF	LM CITY	NURSERY	Co.,	New	HAVEN,	Connecticut.

THE ELM CITY NURSERY CO., NEW HAVEN, CONNECTICUT. 3			
DECIDUOUS FLOWERING SHRUBS—Continued.	EACH.	PER 10.	PER 100.
VIBURNUM OPULUS VAR. or Old Fashion Snowball       3 to 4 feet.         The old fashion snowball known to all lovers of old fash- ioned shrubs and even now very popular.       3 to 3 feet.	$^{\$.75}_{.50}$	$3.00 \\ 3.00$	
VIBURNUM OPULUS NANA. Bushy, desirable	$\begin{array}{c} .50 \\ .35 \end{array}$	$3.50 \\ 2.50$	
VIBURNUM SIEBOLDIISpecimens, 5 to 7 feet, \$2.50 to A rare and beautiful snowball from Japan. 3 to 4 feet.	$4.00 \\ .75$		· · · · · ·
VIBURNUM TOMENTOSUM or Japan Single Snowball. Specimens, 4 to 6 feet, \$2.00 to a most beautiful shrub for planting on the lawn as a sin- gle specimen or for grouping with other shrubs. The habit 2 to 3 feet. is bushy and compact, the foliage is most beautifully 1 to 2 feet. crimped or plicated, and the flowers produced in great pro- fusion, envelop the whole shrub in June. The foliage in the fall turns to the most brilliant amber.	6.00 .75 .50 .35	$6.00 \\ 4.00 \\ 3.00$	$50.00\ 35.00\ 25.00$
VIBURNUM TOMENTOSUM VAR. PLICATUM or Japan Double SnowballSpecimens, 4 to 6 feet, \$2.00 to This variety is now very generally known as the double flowering Japan Snowball and is in universal demand. 2 to 3 feet. WAYFARING TREE, see Viburnum Lantana.	$6.00 \\ .75 \\ .50 \\ .35$	$6.00 \\ 4.00 \\ 3.00$	$50.00 \\ 35.00 \\ 25.00$
WEIGELA AMABILIS (Diervilla Hybrida var.)	.50 .35	$3.50 \\ 2.50$	• • • • • • • • • •
WEIGELA AMABILIS ALBA (D. Hybrida var.)	$.75 \\ .50$	$5.00 \\ 4.00$	
WEIGELA CANDIDA (D. Hybrida var.)	.75 .50	$6.00 \\ 3.00$	
WEIGELA EVA RATHKE (D. Hybrida var.) 3 to 4 feet. One of the best deep red flowering Weigelas. Medium dwarf in habit. Foliage rich in color and blooms produced in great abundance of the deepest red. This shrub when vigorous produces more or less flowers throughout the en- tire summer. Is excellent as a foreground plant.	$.75 \\ .50 \\ .35$	$5.00 \\ 3.50 \\ 2.50$	20.00
WEIGELA ROSEA (D. Hybrida var.)	$.50 \\ .35 \\ .25$	$3.50 \\ 2.50 \\ 2.00$	20.00 15.00
WEIGELA ROSEA VARIEGATA (D. Hybrida var.) 3 to 4 feet. Variegated-leaved form of the preceding, one of the most beautiful variegated shrubs. 1 to 2 feet.	$.50 \\ .35 \\ .25$	$3.50 \\ 2.50 \\ 2.00$	20.00 15.00
WHITE FRINGE (Chionanthus Virginiana).       2 to 3 feet.         More correctly a low-growing tree.       Flowers white in 1 to 2 feet.         drooping panicles.       Makes a splendid specimen.         WINTER-BERRY, see Black Alder.       1	.50 .35	$3.50 \\ 3.00$	$\substack{30.00\\20.00}$
WITHE ROD, see Viburnum Cassinoides.2 to 3 feet.XANTHOCERAS SORBIFOLIA2 to 3 feet.Beautiful and rare shrub, leaves mountain-ash shaped.1 to 2 feet.XANTHORRHIZA, see Yellow-root.1	$.75 \\ .50$	5.00 3.50	•••••
YELLOW ROOT (Xanthorrhiza Apiifolia)Large clumps, \$1.00 to A low-growing shrub with very attractive foliage as- suming rich tints in the autumn. Much used as a cover plant in the shade, especially under trees. 6 to 8 inches.	.50	$4.00 \\ 2.50 \\ 1.75$	25.00 20.00 15.00



	Hardy			
	Flowering	V	ines	5.
		EACH.	PER 10.	PER 100,
	ACTINIDIA ARGUTA or Silver Vine. Specimens, 3 to 8 feet, \$2 to 2 to 3 feet. 1 to 2 feet. Very rapid growing vine, desirable for arbors, per- golas, etc. Its habit of growth is twisting similar to Wistaria, sending out graceful arm-like branches	\$5.00 .75 .50	\$5.00 3.50	\$25.00
	giving it a strong charac- teristic expression. AKEBIA QUINATA. 4 to 5 feet. 3 to 4 feet. 2 to 3 feet. One of the best vines for arbor or screen. Hardy, vigorous and almost ever- green. The leaves are five	.75 .50 .35	$5.00 \\ 3.50 \\ 2.00$	$35.00 \\ 25.00 \\ 15.00$
This is a remarkable example of an old spruce tree completely embowered by the Woodbine or Virginia Creeper and will be remembered by many as standing in the fore-court of the Graduates' Club on Chapel St., New Haven. The vine on the building is also a fine specimen of the English Ivy.	Iobe and immune from the attack of insects.AMPELOPSISACONITI- FOLIA.4 to 6 feet. 3 to 4 feet.A handsome vine of very rapid growth, similar to the native Woodbine in general habit.The leaves, however, are more grape-	.50 .35	3.50 2.50	•••••
AMPELOPSIS HETEROPHYLLA VAR. EL. This graceful, delicate appearing vine, v	with variegated 3 to 4 feet.	$.50 \\ .35$	$3.50 \\ 2.50$	
foliage and deep cobalt blue berries, is n AMPELOPSIS TRICUSPIDATA or Boston Iv Also known as "Ampelopsis Veitchii," b valuable vine which will cling to stone or duced from Japan. Too well known to n AMPELOPSIS TRICUSPIDATA VAR, PUPU	y. (See illustration below). by far the most 2 to 3 feet. wood. Intro- 1 to 2 feet. eed describing. 8 to 12 inches.	$.50 \\ .35 \\ .25$	$3.50 \\ 2.00 \\ 1.50$	$25.00 \\ 15.00 \\ 10.00$
A very robust type of preceding, your amber purple. AMPELOPSIS QUINQUEFOLIA or Woodbing	ng growth rich 2 to 3 feet. 1 to 2 feet.	$.75 \\ .35$	$5.00 \\ 2.50$	$\begin{array}{c} 40.00\\ 20.00\end{array}$
	cimens, 6 to 10 feet, \$0.75 to per is a hand- 4 to 6 feet.	$1.50 \\ .50 \\ .35$	$3.50 \\ 2.50$	$25.00 \\ 15.00$
	is rich and fertile it will make a very rapid growth. The foliage in the fall turns intense red and scarlet. <b>ARISTOLOCHIA</b> , see			
	Dutchman's Pipe. BITTERSWEET (Celastrus Scandens). 3 to 4 feet. 2 to 3 feet. Native vine of great	$.50 \\ .35$	$\substack{3.50\\2.50}$	$25.00 \\ 15.00$
	beauty, very hardy. BITTERSWEET JAPAN (C. Articulatus). Trimmed in shrub form, 2 to 3 feet, \$1.00 to 3 to 4 feet. 2 to 3 feet. 1 to 2 feet. Beautiful hedges are made bykeeping this plant within bounds by trim- ming. The brilliant red	$3.00 \\ .75 \\ .50 \\ .35$	$\begin{array}{c} 6.00\\ 3.50\\ 2.50\end{array}$	$     \begin{array}{r}       40.00 \\       25.00 \\       15.00     \end{array} $
Many a building wall and pillar is much en- hanced in beauty by the judicious use of vines. These showing conspicuously in this illustration are the Boston Ivy or Ampelopsis Tricuspidata and Crimson Rambler Rose.	ruit in the fall adding an- other attractive feature. BOSTON IVY, see Ampe- lopsis Tricuspidata. <b>CELASTRUS</b> , see Bitter- sweet. <b>CLEMATIS FLAMMULA</b> . Strong, 3 years. Strong, 2 years. Similar to Paniculata, and a good companion for it. Its growth, however, is not quite as tall and it blooms several weeks ear- lier.	.50 .35	4.00 2.50	30.00 20.00

"All the vines and shrubs purchased of you are growing finely and I never miss an opportunity to say a word in praise of your stock."




Many people of refinement are spending thought, time and money now-a-days in their gardens. It is quite evident that we are awakening to the possibilities of beauty out-of-doors. The garden offers a field for the play of the imagination and in its development no end of fascinating and healthful recreation. Similar attractive treatments to the one here illustrated can be worked out within even limited restrictions. In this instance the vines on the arbors are grapes. Conspicuous in the foreground are spikes of Larkspurs, Shasta Daisies and Achillea, all hardy perennial plants.

HARDY FLOWERING VINE	S—Continued.	EACH.	PER 10.	PER 100.
CLEMATIS HYBRIDS LARGE VARIETIES. HENRYII. Large white JACKMANII. Large deep royal purple MADAM ANDRE. Large deep wine red RAMONA. Large light lavender		\$ .75 .75 .75 .75	5.005.005.005.005.005.005.005.0005.000	· · · · ·
	CLEMATIS PANICULATA or Japan Sweet Clematis. (See illustration, page 41.) Clumps, 4 years. Strong, 3 years. Strong, 2 years. Strong, 1 year.	.75 .50 .35 .25	$\begin{array}{c} 6.00 \\ 4.00 \\ 2.50 \\ 2.00 \end{array}$	\$30.00 20.00 15.00
	Nothing finer than this clematis has apperared for years. Its foliage is clean and glossy. Its flowers are delicate, star-like, purely white, and fragrant. CLEMATIS R E CT A, see Herbaceous Plants.			
	CLEMATIS SCARLET (Viorna var.) 3 years. This is the type produc- ing brilliant scarlet fleshy nodding flowers on wiry stems throughout the sum- mer.	.35	2.50	20.00
Climbing Hardy Hydrangea. This little known hardy climbing shrub bids fair to be very popular.	DOLICHOS or Kudzu Vine. from pots A popular vine owing to its extremely rapid growth and attractive green foli- age. If the ground is made rich and favorable established plants will sometimes make a phe- nominal growth of 50 feet in a single season. In this climate it dies to the ground each season, spring- ing anew from the root. Useful for covering up trellises or growing upon trees where a rapid growth is desired.		4.50	30.00

FOR SPECIAL DISCOUNTS SEE INSIDE FRONT COVER PAGE.

39

HARDY FLOWERING VINES—Continued.		EACH.	PER 10.	PER, 100.
DUTCHMAN'S PIPE (Aris chia Sipho) 3 to 4 2 to 3 1 to 2 Leaves like great Mor Glory foliage; curious p like flowers. A splendid of extreme hardiness and characteristic foliage.	feet. feet. feet. ning Dipe- vine	\$1.00 .75 .50		
HEDERA, see Ivy.	_			
HONEYSUCKLE CHINES (Lonicera Japonica var.) 3 to 4f 2 to 3 f Rich, dark foliage.	feet.	.35 .25	$\begin{array}{c} 2.50 \\ 1.75 \end{array}$	\$15.00
HONEYSUCKLE GOLD LEAF (L. Japonica var.) 3 to 4 f 2 to 3 f Honeysuckle with gol leaves; very desirable vari The hardiest of the Ja Honeysuckles.	eet. lden ety.	.35 .25	$\begin{array}{c} 2.50 \\ 1.75 \end{array}$	20.00 15.00
The large showy flowers of these Clematis are quite remarkable for their spectacular brilliancy. The dark royal purple, the very	ar.) eet. eet. kle, yel- age	$.35 \\ .25 \\ .15$	$2.50 \\ 1.75 \\ 1.25$	$20.00 \\ 15.00 \\ 10.00$
<ul> <li>Individual in the dark robut pure white, all be- ing very attractive.</li> <li>conditions and is uniformly satisfactory.</li> <li>grandy slopes and embankments where grass will not thrive.</li> <li>HYDRANGEA CLIMBING (Schizophragma Hydrangeoides) (See illustration page 39)from pots 2 to 3 fe Rare and very beautiful vine from Japan clinging to the 1 to 2 fe</li> </ul>	sir- ion. ing dry	1.00	$7.50 \\ 5.00$	•••••
trunks of trees and to stone like English Ivy. While slow in growth when young, it eventually grows to be a large and beautiful vine. It is strictly hardy and will become popu- lar as soon as better known. We are fortunate in having a fine stock of plants well established in pots		. 70	5.00	••••
<ul> <li>IVY ENGLISH (Hedera Helix)</li></ul>	et.	5.00 .35 .25	$\begin{array}{c} 2.50\\ 1.75\end{array}$	20.00 15.00
LYCIUM, see Matrimony Vine. MATRIMONY VINE (Lycium Chinense)	et.	.50 .35	$3.50 \\ 3.00 \\ 0.00 \\ $	
PERIPLOCA, see Silk Vine. 1 to 2 fe PUERARIA, see Dolichos.	et.	.25	2.00	•••••

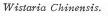


Clematis Paniculata or Sweet Japan Clematis. No vine is to-day more popular than this, and justly so. Its usefulness is not confined to the porch or arbor. It is most effectively trained on fences, walls, etc. It is of value to know that calle will not browse on its foliage. If you wonder why, taste of the leaf some time. This special immunity makes it especially valuable for covering fences. See page 39.


					•
HARDY FLOWERING	EACH.	PER 10.	PER 100.		
SILK VINE (Periploca Græca) A rapid growing vine with clean ef like leaves.	fective glossy willow-	2 to 3 feet.	\$.35	\$2.50	•••••
TECOMA, see Trumpet Creeper. TRUMPET CREEPER (Tecoma Radica One of the most desirable vines a during July and August, when its i like flowers in clusters are displayed	nd especially notable prilliant red trumpet- so effectively against	age 40. 3 to 4 feet. 2 to 3 feet.	.50 .35	$\substack{4.00\\2.50}$	•••••
the deep contrasting green of the fo TRUMPET CREEPER JAPAN (T. Gra This Trumpet Creeper has larger greater freedom than the American like and more bushy in habit.	ndiflora) flowers and borne in	2 to 3 feet.	.50	4.00	•••••
VIRGINIA CREEPER, see Ampelopsis. VIRGIN'S BOWER, see Clematis. VITIS, see Ampelopsis. WISTARIA CHINENSIS PURPLE. (1)					
	bot grown, 4 ft. specim before leaves appear. vine can be used to	ens, \$2.00 to 4 to 6 feet. 3 to 4 feet. 2 to 3 feet.	$.75 \\ .50$	$5.00 \\ 3.50 \\ 2.50$	\$20.00
White form of the preceding. Ver	ry effective.	3 to 4 feet. 2 to 3 feet. 1 to 2 feet.	.75	$7.50 \\ 5.00 \\ 3.50$	25.00
The sease as an	VISTARIA MULTIJU( Specimens, tree for Racemes of flow- ers three to four feet long. Purple.	rm, \$3.00 to 4 to 6 feet.	$\substack{10.00\\1.50\\.75}$	6.00	
T	VISTARIA SPECIOSA Wistaria This Wistaria blooms after the leaves are	3 to 4 feet.	.50	$\substack{3.50\\2.50}$	
W	developed. VOODBINE, see Amp quefolia.	elopsis Quin-			

# Let's Talk It Over.

Are you contemplating garden changes? If so, let us talk it over with you. Years of practical experience, coupled with extensive travel, including many foreign countries, give us a familiarity with what the world is doing and has done with gardening problems. This experience is at your service.



# Hardy Herbaceous Plants





Japan Anemone, "Whirlwind."

PLANTS whose roots are hardy and remain alive from year to year and whose tops die annually to the ground are clas-sified under this heading. It includes such splendid garden plants as Pæonies, Iris, Larkspurs, etc. The great ease with which these plants can be grown and their great variety of color and form and season of bloom makes them indispensable for the garden. Of late years, there has been a steadily increas-ing demand for this class of plants as well as a great imporve-ment in the varieties, so that they now make an important feature in the business of many nurserymen. We are making them a specialty at the nursery, growing them in large quantities out in the open fields under the most favorable conditions. The classification is the one adopted by Prof. L. H. Bailey in the Cyclopedia of American Horticulture.

Description of height at flowering season and time of blossom-ing, general color of bloom, and very brief descriptions only are attempted in this abridged list.

In arranging this list, we have used the popular or common names as far as seemed consistent.

# Alphabetical List.

ACHILLEA, see Yarrow. ACONITUM, see Monkshood.

ACONITUM, see Monkshod. ADAM'S NEEDLE, see Lilies. ACONITUM, see Monkshod. ADAM'S NEEDLE, see Lilies. AEGOPODIUM PODAGRARIA VARIEGATA. One foot. Splendid for covering the ground under trees. Will grow anywhere, even in shady places. ALTHEA, see Hollyhock. ALYSSUM SAXATILE (Golden tuft). ½ to 1 foot. May and June. Forms a clump of velvety foliage and flowers are the richest yellow and fragrant. \*AMSONIA ANGUSTIFOLIA. 2 to 4 feet. May. Glossy, willow like leaves, forming an attract-ive bush of foliage, turning rich yellow in the fall. Flowers deep blue. ANEMONE JAPONICA. 2 to 4 feet, September and October. Graceful and charming in every way. Thrives best in well drained soil and protected exposure. Alba. Pure white petals, yellow center. Bubra. Light rose petals. Queen Charlotte. Semi-double, pink. \*ANEMONE PENNSYLVANICA. 1 to 1½ feet. June. Large, single, pure white, semi-double. \*ANEMONE PENNSYLVANICA 1 to 1½ feet. June. Large, single, pure white, otherwise similar to the following, both being very desirable and of easiest culture. ANTHEMIS TINCTORIA ALBA. 2 to 3 feet. July to October. Brilliant yellow daisies in great masses, splendid for cutting and for the border garden. AGUILEGIA, see Columbine. ARABIS, see Rock-Cress. ARENARIA, see Sandwort. ARMERIA, see Thrift. ARTHEMIS TINCTORIA WART. ARTHEMIS TINCTORIA MARCHEMARY. ARABIS, see Rock-Cress. ARENARIA, see Thrift. ARENARIA Harde Harden Mathemas.

The above Hardy Herbaceous Plants are offered in three sizes, as follows, unless other-e noted. The very heavy field clumps can only be supplied in the sorts marked with wise noted. Th a \* to the left.

Very strong Field Clumps (Express or Freight) Strong Field Grown, usual size (Express recommended). Smaller size (mostly field grown)	250	Per 10. \$4.00 2.00 1.25	Per 100. \$35.00 15.00 10.00
---	-----	-----------------------------------	---------------------------------------

ARUNCUS, see Spiraea.
ARUNDO DONAX, see Grasses.
ASCLEPIAS, see Butterfly-weed.
ASPERULA ODORATA (Sweet Woodruff). 6 to 8 inches. May and June. White.
ASTER ALPINA. 6 to 8 inches. May to June. Low growing plant; fine for borders; effective for rockery. Flowers bright purple, rich yellow center.
\*ASTER NOVAE ANGLIAE VAR. ROSEA. 2 to 5 feet. October and November.

\*ASTER NOVAE ANGLIAE VAR. ROSEA. 2 to 5 feet. October and November.
A variety of our native New England aster, with very large flowers in the greatest profusion. Color, clear rosy red with rich golden center.
ASTER STOKE'S (Stokesia Cyanea). 1 to 2 feet. July to September. Double, light pleasing blue. Very desirable.
ASTLEE, see Spiraea.
BABY'S BREATH (Gypsophila Paniculata). 3 to 4 feet. July to October. Produces a mass of small white flowers so disposed as to form a veritable cloud of bloom. Keeps



Shasta Daisy.

BEARD TONGUE, see Penstemon.

July to October. Produces a mass of small white flowers so disposed as to form a veritable cloud of bloom. Keeps well when cut. BABY'S BREATH (Double). 3 to 4 feet. July to October. A new form and very desirable. BABY'S SLIPPER, see Lotus. BALLOON FLOWER, see Platycodon. \*BAPTISIA AUSTRALIS (False Indigo). 4 to 6 feet. June and July. Clear blue. Foliage effective and lasts well through the season. \*BEE BALM (Monarda Didyma Var. Superba). 2 to 3 feet. July to October. One of the plants which will ever be popular. Brilliant red foliage and flowers of spicy fragrance. One of the old garden BELEMCANDA CHINENSIS, see Lily Blackberry.

BERGAMOT, see Bee Balm.

BETONY, see Stachys Betonica.

BLACK-EYED SUSAN, see Rudbeckia.

BLANKET-FLOWER, see Gaillardia.

BLEEDING-HEART, see Dicentra.

BLUEBELLS, see Campanula.

BLUEBELLS, see Campanula.
\*BOCCONIA CORDATA (Tree Calamdine). 5 to 8 feet. August and September. Spikes of feathery white. Splendid background plant.
\*BOLTONIA ASTEROIDES. 6 to 8 feet. August and September. Tall plant, producing great masses of aster-like flowers, white with yellow center.
\*BOLTONIA LATISQUAMAE. 6 to 8 feet. August and September. Similar to above excepting color of bloom, which is light lavender, deep yellow center.
\*BOLTONIA LATISQUAMAE NANA. 12 to 15 inches. August to September. Advarf form of the above. A new and desirable form.
BUTTERCUP (Double) (Ranunculus Repens Var. Fl. Pl.). 6 to 12 inches. May and June. Of the brightest yellow. Foliage very glossy green.
BUTTERFLY-WEED (Ascleptas Tuberosa). 2 to 3 feet. July and August. Orange. A very showy native plant and very desirable.

BUTTERFLY-WEED (Asclepias Tuberosa). 2 to 3 feet. July and August. Orange. A very showy native plant and very desirable.
CAMOMULE, see Anthemis.
CAMPANULA CARPATICA. ½ to 1 foot. June to October. Blue.
Like the other Campanulas, the flowers are bell-shaped. In this species they are produced singly on delicate wiry stems, and are deep blue. One of the best dwarf plants.
CAMPANULA CARPATICA VAR. ALBA. ½ to 1 foot. June to October.
CAMPANULA CARPATICA VAR. ALBA. ½ to 1 foot. June to October.
CAMPANULA PERSICIFOLIA. June to October.
This species produces its flowers on stems 2 to 3 feet high. The flowers are in loose clusters, and are very effective. Color blue.

Color blue. CAMPANULA PERSICIFOLIA VAR. ALBA. June to October. Pure white.

\*CAMPANULA GLOMERATA. ½ to 2 feet. June to October. Blue spikes. Fine border plant and if naturalized among shrubs will remain vigorous for years.

CANDYTUFT (Hardy) (Iberis Sempervirens). 6 to 12 inches. April and May. White; evergreen foliage. Makes a nice fore-ground border plant.

CARDINAL FLOWER, see Lobelia Cardinalis.


\*CENTAUREA, see Dusty Miller.

CERASTIUM TOMENTOSUM (Snow in Summer). May and June. 6 inches. Light silvery foliage, masses of white bloom.

\*CHRISTMAS

bloom. IRISTMAS ROSE (*Heleborus Niger*). 6 to 12 inches. October to March. This interesting pink and white plant really produces its flowers in the winter, out of doors. Daintily colored begonia-like blooms almost hidden in a clump of glossy evergreen leaves. It is best to select a place for this plant which is sheltered from the winds in winter and where it can remain for years undis-turbed. With a light, temporary frame

(Continued on next page).




Christmas Rose or Heleborus Niger.


The above Hardy Herbaceous Plants are offered in three sizes, as follows, unless other-e noted. The very heavy field clumps can only be supplied in the sorts marked with a wise noted. \* to the left.

	Each.	Per 10.	Per 100.
Very strong Field Clumps (Express or Freight)	50c.	\$4.00	\$35.00
NUTURE FIELD LATOWIN INSING SIZE (HACARESS RECOMMENDED)	20C.	2.00	15.00
Smaller size (mostly field grown)	15c.	1.25	10.00

RISTMAS ROSE—*Continued from preceding page.* placed over the plants so as to protect from the snow and ice, the blooms develop far more freely and per-CHRISTMAS ROSEfectly. Christmas Rose Hybrids. APOTHEKER BOGREN. Rose purple. Very large. DR. SCHLEICHER. Large. White inside, green outside. F. C. HEINEMANN. Large. Deep purple, mottled. FRAU IRENE HEINEMANN. Rose purple outside, greenish white inside. WM. SCHMIDT. Small white flowers. CHRYSANTHEMUM LEUCANTHEMUM HYBRID-UM, see Daisy. \*CHRYSANTHEMUM ULIGINOSUM (The Giant Daisy). 4 to 5 feet. plant for tall effects. CHRYSANTHEMUM HARDY GARDEN. Pompons. The hardy garden types are most valuable for late fall flowers. The plants we offer are well established in pots and will flower abundantly the first season. Price per pot, 25 cents; per 10 pots, \$2.00; per 100 pots, \$18.00. VARIETIES. Cerise Queen. Striking shade of cerise pink. Dundee. Bright scarlet maroon. Eldorado. Bright golden. Open center. Gloire de France. Exquisite silver pink. Janet. Silver, bronze and rose. Julia Lagravere. Crimson maroon. Nellie Bly. Blush pink. Prince of Wales. Pure white. Queen of Bul. Beautiful violet rose. Queen of Bul. Beautiful violet rose. Queen of Whites. Large, creamy white. Rhoda. Delicate shade of silver pink. Sunset. Bright golden bronze. CLEMATIS RECTA. 2 to 4 feet. June. Pure white. COLUMBINE ROCKY MOUNTAIN BLUE (Aqui-legia Coerulea). The beautiful western species with the long spurs. COLUMBINE ROCKY MOUNTAIN YELLOW (A. Chrysantha). Similar to preceding other than color. VARIETIES.



Dictamnus or Gas-Plant.



xil i

Hardy Chrysanthemums. The kinds which live out-of-doors and bloom without the protection of glass houses. bloom

CDLOW (A.
r than color.
COLUMBINE ROCKY MOUNTAIN WHITE (A. Chrysantha Alba). White form of preceding.
COLUMBINE EUROPEAN WHITE (A. Vulgaris). A beautiful type of purest white.
CONE-FLOWER, (Purple), see Echinacea.
CONVALLARIA MAJALIS, see Lily-of-the-Valley.
CORAL-BELLS, see Heuchera.
\*COREOPSIS LANCEOLATA (Tickseed). 2 to 3 feet. June to October. One of the best golden yellow flowers for the garden. Star-like blooms produced on wiry stems. Excellent for cut flowers.
\*COREOPSIS ROSEA. 8 to 12 inches, July to September. Rosy-pink, yellow center. Dark green cut leaf foliage, interesting foreground plant.
CORONILLA, see Crown Vetch.
CREEPING JENNY, see Lysimachia Nummularia.
\*CROWN VETCH (Coronilla Varia). June to August. A rampant creeper, with handsome globular heads of showy bright pink to white sweet pea-shaped flowers; a useful plant for the border and especially for covering banks, for the rockery and for naturalizing along the roadside.
\*DAISY SHASTA (Burbank's) (Chrysanihemum Leucanthemum Hybridum). June to August. I to 2 feet. Ray-flowers are of the purest glistening white, center golden yellow, bloom about four inches in diameter.

eter. **DAY-LILY**, see Lilies. **DELPHINIUM**, see Larkspur. \*DESMODIUM PENDULIFOLIUM (Pea-Shrub). Sep-tember and October. While it is a true herbaceous plant the growth is so full and shrub-like that by Fall it has made a bushy plant from 3 to 5 feet high. Covered with wine red, pea-shaped bloom, which makes it very attractive. It is effective planted in masses where it has room to develop, grouped with shrubs or in the herbaceous border. A few large clumps at 75c. each, smaller sizes same prices as other herbaceous plants.

Pinks.

each, see Pinks plants, see Pinks DICENTRA EXIMIA. ber. Pink. 1 to 2 feet. May to Septem-

DICENTRA DAIMIA. I we have a second ber. Pink.
A beautiful Bleeding Heart of dwarf habit, producing graceful spikes of pendant blooms and very graceful foliage.
\*DICENTRA SPECTABILIS (Bleeding Heart). 2 to 3 feet. May and June. Rose and white. An old favorite. Very desirable. Keeps well as a cut flower.

The above Hardy Herbaceous Plants are offered in three sizes, as follows, unless other-onoted. The very heavy field clumps can only be supplied in the sorts marked with to the left. wise noted. a \* to the left.

Very strong Field Clumps ( <i>Express or Freight</i> ) Strong Field Grown, usual size ( <i>Express recommended</i> ) Smaller size (mostly field grown).	250	Per 10. \$4.00 2.00 1.25	Per 100. \$35.00 15.00 10.00



Hardy Ferns.

\*DICTAMNUS ALBUS FRAXINELLA (Gas-plant or Artillery plant). 2 to 3 feet. June and July. Fragrant, white.
\*DICTAMNUS ALBUS VAR. RUBRA. 2 to 3 feet. June and July. Rose color, otherwise similar to above.
DIGTTALIS, see Fox-Glove.
\*DUSTY MILLER (Centaurea Gymnocarpa). Velvety white fern-like foliage, used for borders and foregrounds.
\*ECHINACEA PURPUREA (Purple Cone-flower). 3 to 5 feet. June 2014

July to September. July to September. The following Epimedium are all charming low-growing plants producing spikes and clusters of their attractive flowers in May and June. The foliage forms a cluster effective both in form and color. Especially useful for rockery planting. The following are distinct forms.

and color. Espectanty useful for rockery presents.
\*EPIMEDIUM ALPINUM VAR. RUBRUM. 12 to 15 inches. June to July. Crimson.
\*EPIMEDIUM DIPHYLLUM ROSEUM. 10 to 15 inches. April to May. Rose.
\*EPIMEDIUM LILACINUM. 1 to 2 feet. May to June. Beautiful lilac flowers.

 Beautiful lilac flowers.
 \*EPIMEDIUM MACRANTHUM NIVEUM. 10 to 12 inches. May to June. White.
 EREMURUS (King's Spear) 3 to 6 feet. July to September. Noble perennials belonging to the Lily family. Need pro-tection in the early spring tection in the early spring.

#### VARIETIES.

ELWESII. Pale rose-colored......Each, \$2.50 HIMALAICUS. Flowers creamy-white..... "1.50 Robustus. Flowers soft flesh....... "1.50

ERIANTHUS RAVENNAE, see Grasses. ERYNGIUM PLANUM, see Sea Holly. EULALIA, see Grasses.

\*EUPHORBIA COROLLATA (Spurge). 1 to 2 feet. July to October. White, very freely produced. Splendid border plant. FALSE INDIGO, see Baptisia.

FERNS HARDY. Charming native plants. Inquire for special list.

FESTUCA GLAUCA. 1 to 1<sup>1</sup>/<sub>2</sub> feet. Silvery blue foliage grass; very effective.

FLAGS, see Iris.

\*FLAX PERENNIAL (*Linum Perennum*). 1 to 2 feet. June to September. A very desirable hardy garden plant, producing quantities of deep blue bell-shaped flowers on graceful delicate statistic FORGET-ME-NOT (Myosotis Palustris). The true variety which blooms all summer. A delightful light blue.

FOX-GLOVE (Digitalis Purpurea). 3 to 5 feet. July and August. Old-fashioned garden favorite of easiest culture.


FOX-GLOVE (Digitalis Ambigua) 2 to 3 feet. June to August. Very hardy. Creamy white. FRAXINELLA, see Dictamnus.

FUNKIA, see Lily Day.

GAILLARDIA ARISTATA (Blanket Flower). splashes. Very desirable garden order plant. 2 to 3 feet. July to October. Bright red, yellow GARDEN HELIOTROPE, see Valeriana.

GAS-PLANT, see Dictamnus.

GERMAN IRIS, see page 46.



Double Hollyhocks.

\*GEUM HELDRECHI. 10 to 12 inches. May to August. Pretty border plant, producing beautiful orange-red flowers in great profusion.

\*GEUM HELDREICHI VAR. SPLENDENS. New variety even more showy than preceding.

GIANT REED, see Grasses.

\*GLOBE-FLOWER (*Trollius Asiaticus*). 1 to 1½ feet. May. Re-semble beautiful double buttercups, rich clear yellow. With deep orange

GLOBE-FLOWER VAR. FIRE GLOBE. blooms. One of the best varieties:

\*GLOBE-FLOWER VAR. ORANGE GLOBE. A variety with deepest orange color.

GOLDEN-GLOW, see Rudbeckia.

GOLDEN-ROD (Solidago), in variety.

GOUTWEED, see Aegopodium.

GRASSES ORNAMENTAL. The following are all desirable.

ARUNDO DONAX or Giant Reed. 6 to 12 feet. Very effective. ERIANTHUS RAVENNAE. ANTHUS RAVENNAE. 6 to 8 feet. Resembles the true Pampas grass and is perfectly hardy.

\*MISCANTHUS SINENSIS (Eulalia Japonica). 6 to 8 feet. This and the next following are what are generally known as Japan plume grasses. They are very ornamental in growth. In Fall This plume grasses. They showy plumes appear.

(Continued on page 51).


#### TWELVE MONTHS A YEAR OF GARDEN CHARM.

Gardens can be so designed that they are beautiful every month of the year, even the winter ones. Such gardens are, after all, the only really economical ones.

The above Hardy Herbaceous Plants are offered in three sizes, as follows, unless other-noted. The very heavy field clumps can only be supplied in the sorts marked with wise noted. T a\* to the left.

Very strong Field Clumps (Express or Freight)	Each.	Per 10.	Per 100.
	50c.	\$4.00	\$35.00
Very strong Field Clumps (Express or Freight) Strong Field Grown, usual size (Express recommended) Smaller size (mostly field grown)	25c. 15c.	2.00 1.25	$\begin{array}{c} 15.00 \\ 10.00 \end{array}$

\*German Iris (Iris Germanica) (Fleur-de-Lis).



These splendid garden plants have been favorites for years and are so hardy and easily grown and produce such a bounti-ful display of beautiful flowers that they can be considered one of the most important of our garden plants. They are of easiest culture, requiring no special treatment, and will remain for years, even enduring neglect, and produce regularly each year their fine display of blooms.

#### VARIETIES.

VARIETIES.
AURIOLE. Late, medium dwarf, very similar to Sans Soud in form and color, beautifully penciled deep velvety purple.
BLUE-BIRD. Medium to tall and quite early, full, incurved, of a clear deep blue color.
BRIDESMAID. Medium to tall, mid-season; very full and incurved, light rosy blue, changing to deeper blue on the margins, which are exquisitely penciled.
CANDICANS. Mid-season and medium size of growth; very little incurved and of the clearest pale blue; freely veined with splashes of pure white. Very distinct.
CELESTE. Mid-season to late; clear pale blue, shaded darker, large fine form.
DR. THEMENT. Mid-season to late, medium to low; rosy-red, base white, changing to deep rosy-red veined deeper red.
EDITH COOK. Medium to low grower, mid-season to late, of strong vigorous habit; of the clearest deep yellow, freely splashed rosy purple.
ERNEST BERNOT. Early to mid-season, medium to tall, very free bloomer; delicate orange exquisitely suffused rosy purple.
CAPEUELD. Tall medium to late, light blue, changing to rest

purple. GARFIELD. GARFIELD. Tall, medium to late, light blue, changing to rosy lilac on margins; light beard. JACKMANII. Tall and late, robust, of splendid habit; old gold, changing to a rich yellow buff beautifully suffused and shaded with down round time.

with deep rosy tints. LA VALETTE. Tall late, good full form, very full, incurved; general color, clear pale blue suffused with rosy tints. MAD. CHEREAU. Late and tall, of beautiful and unique form; pale blue and penciled with darker blue on margin. MAD. MODESTE. Medium to late. Incurving, pale blue

Incurving, pale blue

MAD. MODSTE. Medium to late. Incurving, pale blue splashed and margined purple.
 PALLIADA. Very late and tall. Resembles the early Florentine in its full large form. Color rich blue, being suffused with velvety royal purple.
 POND POINT. Tall, very vigorous, very large and handsome, color rest doep blue.

clearest deep blue. QUEEN OF GYPSIES.

EEN OF GYPSIES. Tall and late, rich, old gold, delicately suffused and penciled with rosy lilac; with beautiful pencil-

QUEEN OF MAY (Maxomosata). Medium to late, tall, perfect form, clearest rose slightly buff at base, shading into clear rose-veined with darker rosy-red.
SANS SOUCI. Medium to late season, clearest intense yellow, incurrent with the season, clearest intense yellow.

German Iris. first unfolding is of the softest pale blue, white at maturity LNERI. Mid-season and medium grower, clear light blue suffused with royal purple.


WALNERI.



Nothing in our nursery is more beautiful than the German Iris during their period of bloom.

The above Hardy Herbaceous Plants are offered in three sizes, as follows, unless other-noted. The very heavy field clumps can only be supplied in the sorts marked with wise noted. \* to the left. Per 100. Each.

Per 10. \$4.00 2.00 \$35.00 Very strong Field Clumps (*Express or Freight*)..... Strong Field Grown, usual size (*Express recommended*)..... Smaller size (mostly field grown)..... 50c. 25c. 15.00 10.00 15c. 1.25



\*Iris Pumila (Hybrids).

This is a new race of charming Iris, intermedi-ate between the early Pumila and Germanica, in time of blooming and size of flower. The range of color is marvelous. By planting these new hybrids freely the Iris blooming season can'be extended several weeks, as they begin blooming as early as May 1st, continuing up to the time the German Iris begin. They are perfectly hardy and will endure cheerfully no end of hardships. The following varieties are all very beautiful:

ATROVIOLACEA. 6 to 10 inches. Medium dwarf, early to mid-season. Violet mauve to maroon red, paling to light on the margin.

 BRIDE. 12 to 15 inches. Mid-season. Clear ivory white, veined with green and yellow.
 BRIDESMAID. 10 to 15 inches. Clear white, slightly splashed with light blue, veined with wollow and more with light blue, veined with yellow and green.

CYANEA.

ANEA. 6 to 10 inches. Deep velvety blue, painted with white veinings. CELSA. 8 to 12 inches. Clearest deep yel-low, with slight maroon splashings beauti-fully veined. RY. 10 to 15 inches. Pale blue to white, freely splashed with varying shades of blue from faint to the deepest blue. EXCELSA.

FAIRY.

MOSA. 6 to 12 inches. Royal blue to deep-est velvety royal purple, orange at base. FORMOSA.

EA. 10 to 15 inches. M ings of blue and maroon. LUTEA. Mid-season. Clear yellow to deeper yellow splashed with attractive mark-

"The Dwarf Iris (Pumila) blossomed finely this spring. hope to get more another season." I regard them a distinct acquisition and

## \*Japanese Iris.

#### (Iris Kaempferi or Laevigata.)

This splendid type of Iris is one of the most important of our strictly hardy per-manent garden plants. For effective habit and gorgeous display of color it stands alone at its blossoming season, which is June 20th to July 20th.

The plants form strong clumps of effect-ive narrow flag-like foliage, one to three feet high. The flower stems are slender and graceful, lifting the flower heads well above the foliage.

#### VARIETIES.

BLUE JAY. Late, medium tall, vigorous, very large, splendid form; deep yellow at base, changing to a soft azure blue.

DINAH. Mid-season, very tall, medium to large, double, deep blue suffused with royal purple.

 with royal purple.
 Wonderfully varied in color and form.

 FRANCELLA. Early medium tall, medium size, segments uniform size and broad, almost white at base, changing to deep rose at margins, effective.
 GOLD-BOUND. Medium, tall, pure double white.

 KATHRYN. Early, tall and vigorous; broad, pale, blue, beautifully veined royal purple.
 KUMO-NO-SHO. Double, mid-season, tall, good size, white at base, freely veined rose, which suffuses the segment at the outer margin.

 KUMO-NO-NEL. Late, double, splendid form, richest velvety royal blue, suffused slightly with royal purple, brilliant yellow throat.
 SHOKUN. Double, early, very tall and branching, flower large and showy, segments rich blue penciled deeper blue with white radiating lines.

 PYRAMID. Early to late, very strong grower and free bloomer, of largest size and splendid form, segments light blue at base, to deep blue on margin, suffused with royal purple.

 ROSY-MORN. Mid-season, tall and graceful, white at base, shading to deep rose.


 URC-IN. Double, mid-season, tall and much branched, flower large, pale blue white, changing to rich clear blue.

 \*IRIS PSEUDACORUS. 3 to 5 feet. June. Very robust, flowers of medium size, intense clear,

\*IRIS SIBERICA. 2 to 3 feet. June. Robust growers, foliage somewhat like the Japan Iris. Flowers borne on slender stems, well up above the foliage; color, clear rich blue. Flowers are somewhat larger than our native field Iris. In bloom with the late German Iris. Very desirable and especially so for naturalizing.
\*IRIS SIBERICA ALBA. Similar to preceding but white.
\*IRIS SIBERICA FL. PL. Double form. Blooms late with the Japan Iris.
\*IRIS SIBERICA VAR. ORIENTALIS. 2 to 3 feet. June. A beautiful Iris of the most vivid velvety deep blue, of medium size and blooming with great freedom.
IRIS KAEMPFERI, see page 46.
The above Harder Y.

The above Hardy Herbaceous Plants are offered in three sizes, as follows, unless other-noted. The very heavy field clumps can only be supplied in the sorts marked with wise noted. T a \* to the left.


<b>T</b>	Each.	Per 10.	Per 100.
Very strong Field Clumps (Express or Freight) Strong Field Grown, usual size (Express recommended)	50c.	\$4.00	\$35.00
strong Field Grown, usual size (Express recommended)	25c.	2.00	15.00
Smaller size (mostly field grown)	15c.	1.25	10.00



Pyramid Japanese Iris. Wonderfully varied in color and form.

# Lilies (Hardy Garden).

The family of lilies includes some of our most beautiful garden flowers and fortunately some of the most beautiful of them are perfectly hardy. There are many of them of easiest culture and even the less easy ones to succeed with, bountifully repay for any extra attention they may exact.



Speciosum Lilies.

\*ADAM'S THREAD AND NEEDLE (Yucca Filamentosa). One of the most valuable plants in cultivation for general garden and landscape planting. Its dagger-like foliage, which is evergreen, forms an attractive clump of foliage, from which appear, in July and August, tall and stately spikes 3 to 6 feet high, bearing large panicles of white lilles, which are most picturesque and decorative.

orative. BLACKBERRY LILY (Belemcanda Chi-nensis). 2 to 3 feet. June and July.

 ACKBERA 1 nensis). 2 to 3 feet. June Yellow.
 Y LILIES (Funkia). These charming garden lilies are very useful in the hardy border, as a foreground to shrubbery groups and about the foundations of buildings, etc. Their clusters of heart- shaped leaves and graceful flower heads showing effectively. They thrive well in partial shade, as well as in full sunshine. The following varieties are all very de- desirable:
 \*FORTUNES DAY LILY. 2 to 3 ft. July. Rare type. Large, glaucous, heart-shaped leaves, pale lilac.
 \*OVATE-LEAF DAY LILY. 2 to 2½ feet. July to September. Larger foliage than the preceding and flower stems taller. Pale lav.
 Larger to liage than the preceding and flower stems taller. Pale lav.
 DAY

\*SIEBOLD'S DAY LILY. 1 to 2 feet. July and August. Another Flowers pale lilac.

beautiful sort with silvery blue tint to foliage.

\*VARIEGATED DAY LILY (*Undulata*). 8 to 12 inches. July and August. A very popular variety; leaves variegated white and green.
\*WHITE DAY LILY (*Subcordata*). 1 to 2 feet. July and August. Large light green leaves,

Government white.
 CORAL LILY (Siberian) (L. Tenuijolium). One of the most delicate and charming species. 1 to 2 feet high, with 1 to 15 or more nodding rich scarlet flowers.

ELEGANS LILY (L. Elegans). These hardy lilies are very showy and of easiest culture, producing, during the early summer, their brilliant flowers very freely. The following are all attractive varieties.

VAR. AURORA. Deep rich orange, suffused scarlet. VAR. BICOLOR. Bright red flushed orange, very showy and large.

AR. LEONARD JOERG. Rich apricot spotted; very fine. VAR.

VAR. PAINTED CHIEF. Bright flame color.

VAR. ROBUSTA. large flower; ora black. Magnificent orange spotted

VAR. SANGUINEUM. Very rich dark red with few spots.

AR. WALLACEI. One of smaller and later forms; a reliable one for general use. VAR. One of the a very

reliable one for general use. GOLDEN-BANDED LILY (*L. Aurat-um*). This is a most popular lily. No species ever had so much general favor. Flowers white, with a central golden band and numerous deep purple spots. Height, 2 to 6 feet. July and August. HANSON'S LILY (*L. Maculatum*). At-tains a height of 3 feet. Flowers red-dish orange, six to ten in a cluster; petals thick and durable. A rare Jap-anese lily.

- ADUNNA LILY (L. Candidum). Handsome, large, fragrant, pure white flowers. Easy of culture; does best when left undisturbed after planting. August and September are the best months to plant. EECIOSUM MADONNA
- SPECIOSUM LILY WHITE (L. Speci-osum Album). One of the best garden lillies; purest white. Very hardy.

Elegans Lily.

The above Hardy Herbaceous Plants are offered in three sizes, as follows, unless other-e noted. The very heavy field clumps can only be supplied in the sorts marked with wise a \* to the left.

Very strong Field Clumps ( <i>Express or Freight</i> ) Strong Field Grown, usual size ( <i>Express recommended</i> ) Smaller size (mostly field grown)		Per 10. \$4.00 2.00 1.25	Per 100. \$35.00 15.00 10.00
--	--	-----------------------------------	---------------------------------------

SPECIOSUM LILY, RED (*L. Speciosum Rubrum*). One of the most showy of lillies of medium height and not difficult to grow in any good garden soil. Like the preceding other than color, which is rosy red, beautifully marked with deeper red.

TIGER LILY VAR. SPLENDENS (L. Tigrinum). This is improved Tiger Lily and a most beautiful lily for general use.

TIGER LILY (Double). Similar to above other than the flowers, which are quite double. Very desirable.

TORCH LILY (*Kniphofia Aloides*). 2 to 3 feet. August to October. Orange and scarlet. Known as the Red Hot Poker. A desirable border plant. TURK'S CAP LILY (L. Superbum). This native lily is one of the finest and most hardy of all lilies.

Yellow Garden Lilies. Hemerocallis.

It often attains a height of 6 feet, and produces a large number of flowers. Its flowers are bright orange in color with dark spots.

# Yellow Garden Lilies

## (Hemerocallis).

These beautiful and fragrant golden lilies are of the easiest culture, succeeding in almost any garden soil. They are remarkably free from the enemies that so unfortunately beset so many of our garden favorites. By a selec-tion from the following list, these beautiful lilies can be had in flower from May to August. The leaf growth starts very early in the spring, adding a pleasing light green to the border where they are used. This growth quickly shoots up into a graceful clump of flowing rich green foliage, which lends its attraction to the garden border. Springing from this growth graceful flower spikes appear, liberally supplied with flowers and buds for several weeks. The color is from soft lemon to rich-est apricot yellow and deep orange, varying with the variety. Fragrance delightful. No other one class of strictly hardy garden lilies can be depended on to do more towards de-lightful permanent garden effects. These beautiful and fragrant golden lilies

VARIETIES OF YELLOW GARDEN LILIES. (See illustration).

AURANTIACA VAR. MAJOR (*Hemerocallis*). Orange yellow, new and rare. 2 to 2½ feet. June and July. Large and rich. 50c. each.
 \*EARLY LEMON LILY (*H. Minor*). 1 to 2 feet. Early June. Striking lemon yellow,

fragrant.

\*EARLY YELLOW LILY (*H. Dumortierii*). 1 to 1<sup>1</sup>/<sub>2</sub> feet. fragrant, quite dwarf and makes a splendid foreground plant. June, Deep yellow and June and July. Clear lemon yellow; fragrant.

- fragrant, quite dwarf and makes a splendid foregrou
  \*LEMON LILY (H. Flava). 2 to 3 feet. June and This old garden lily is a great favorite.
  \*MIDDENDORF'S LILY (H. Middendorfiana). 1 to 2 feet. June to July. Deep golden yellow.
  \*ORANGE MAN LILY (H. Orange Man). 1 to 2 feet. July and August. Rich deep orange; very beautiful.
  \*ORANGE LILY (H. Fulva). 2 to 4 feet. July and August. This grand old lily is now much in demand. It is splendid for naturalizing in large masses. Large quantities at special prices for naturalizing along

- Juy and August. July and August. July and August. Inis grand old lily is now much in demand. It is splendid for naturalizing in large masses. Large quantities at special prices for naturalizing along drives, etc.
  ORANGE LILY VAR. KWANSO. Rich orange red; semi-double; very effective and desirable.
  ORANGE LILY VAR. VARIEGATA. A form of the orange lily with variegated green and white foliage, which forms a very striking effect.
  \*THUNBERG'S LEMON LILY (*H. Thunbergii*). Late blooming Lemon Lily. 2 to 3 feet. July and August. Fragrant and very desirable. Rich lemon yellow.
  \*LILY OF THE VALLEY (*Convollaria Majalis*). A popular favorite and once planted increases in beauty for many years. Pips (single crowns), each 5c.; per 100, \$4.00. Clumps of roots, see price below.

"Your goods were received in good order, and planted within one-half hour from arrival. They went right along growing as if they had never been disturbed."



The above Hardy Herbaceous Plants are offered in three sizes, as follows, unless other-noted. The very heavy field clumps can only be supplied in the sorts marked with wise noted. Th a \* to the left.

	Each.	Per 10.	Per 100.
Very strong Field Clumps (Express or Freight)	50c.	\$14.00	\$35.00
Strong Field Grown, usual size (Express recommended)	25c.	2.00	15.00
Smaller size (mostly field grown)	15c.	1.25	10.00
Smaller size (mostly field grown)	15c.		

# Paeonies (Herbaceous).



Festiva Maxima Paeonia magnificent white, see description below.

The Paeony is to-day without a rival as a hardy garden favorite, and quite naturally so, as no other hardy garden plant thrives with as little special care and produces as fine a display of gorgeous blooms. The great diversity of color and form which can now be obtained in the new and improved varieties very much increases their value.

#### Selected List of Varieties.

- very large, c

- Selected List of Varieties.
  NOTE. The number to the left of the variety indicates the sizes we have to offer of that variety.
  1, 2, 3, 4. Ambroise Verschaffelt. Dazzling red. Large cup-shaped. Late.
  1, 2, 3, 4. Andre Lauries. Free grower, very large, deep pink. One of the latest sorts.
  1, 2, 3, 4. Atrosanguinea. One of the best double reds. Deep, full and broad bloom.
  2, 3, 4. Boule de Neige. White, lightly sulphured. Center bordered with carmine.
  1, 2, 3, 4. Canari. White, with yellow center, \$1.00, 75c., 50c.
  1, 2, 3, 4. Cleopatra. Violet rose, rich yellow stamens. Single. \$1.50, \$1.00, .75c.
  1, 2, 3, 4. Delachei. Dark red, fine, very late. One of the best, with very upright stems.
  1, 2, 3, 4. Duke of Wellington. Sulphury white sort, of fine form, recently sent out. Very vigorous grower and free bloomer.
- 1, 2, 3, 4. 1, 2, 3, 4.
- of the best, with very upright stems.
  1.2, 3, 4. Duke of Wellington. Sulphury white sort, of fine form, recently sent out. Very vigorous grower and free bloomer.
  Stilds, S, 100, 75c., 50c.
  Duchess de Nemours (white). A wonderfully beautiful form. \$1.00, 75c., 50c.
  Elegans. Outer petals rose; center full with curving and twisting petalets, shading from light rose to white. Tall, vigorous grower and free bloomer.
  Festiva Makima. By many considered the best white yet introduced, both in color and form. Of the purest white, splashed with a few streaks of crimson. Our stock is the true strain which is so difficult to obtain. \$1.25, \$1.00, 75c., 50c.
  Fragrantissima. Early and very free bloomer. Outer rows of petals clear rose, inner petals very numerous. Medium to low grower.
  Francis Ortegal. Deep maroon red, broad glossy petals, shows yellow center.
  Fujisomegino. Deep wild rose changing to pale pink. Single.
  Golden Harvest. Nearest to yellow and splendid form. \$1.50, \$1.00, 75c.
  Golden Harvest. Nearest to yellow and splendid form. \$1.50, \$1.00, 75c.
  Madam de verneville. On strong stem; very well formed, conpact, full imbricated blooms, literally packed with overlapping petals; sulphur white, center delicate rosy white with an accidental touch of carmine. \$1.50, \$1.25, \$1.00, 75c.
  Madam de varies previde rose there in for cutting.
  Mont Blanc. Guards pure white, petals one ing sulphury white, center delicate rosy white with an accidental touch of carmine. \$1.50, \$1.25, \$1.00, 75c.
  Maria Blanc. Being Petals. Light rose, heautiful fower, very late.
  Mont Blanc. Guards pure white, petals one ing sulphury yellow fading to creamy white.
  Officinalis Alba Mutabilis. Very early, double, light pink, changing to lighter rose.
  Officinalis Alba Mutabilis. Very early, double, light pink, changing to lighter rose.
  Officinalis Alba Mutabilis. Very early, double, lig 1, 2, 3, 4. 1, 2, 3, 4.
- 1, 2, 3, 4.
- $1, 2, 3, 4. \\2, 3, 4. \\1, 2, 3, 4. \\2, 3, 4. \\2, 3, 4. \\1, 3, 4. \\1, 4. \\1, 4, 4. \\1, 4, 4. \\1, 4, 4. \\1,$
- $\begin{array}{c} 3, 3, 4, \\ 2, 3, 3, 4, \\ 1, 2, 3, 3, 4, \\ 1, 2, 3, 3, 4, \\ 1, 2, 3, 3, 4, \\ 1, 2, 3, 3, 4, \\ 1, 2, 3, 3, 4, \\ 1, 2, 3, 3, 4, \\ 1, 2, 2, 3, 3, 4, \\ 1, 2, 2, 3, 4, \\ 1, 2, 2, 3, 4, \\ 1, 1, 2, 2, 3, 4, \\ 1, 1, 2, 2, 3, 4, \\ 1, 1, 2, 2, 3, 4, \\ 1, 1, 2, 2, 3, 4, \\ 1, 1, 2, 2, 3, 4, \\ 1, 1, 2, 2, 3, 4, \\ 1, 1, 2, 2, 3, 4, \\ 1, 1, 2, 2, 3, 4, \\ 1, 1, 2, 2, 3, 4, \\ 1, 2, 2, 3, \\ 1, 2, 2, 2, \\ 1, 2, 2, 2, 2, \\ 1, 2, 2, 2, \\ 1, 2, 2, 2, \\ 1, 2, 2, 2, \\ 1, 2, 2, 2, \\ 1,$

We have many other varieties on trial which will be listed as they prove desirable.

## Prices for Herbaceous Paeonies, except where otherwise noted.

Numbers to the left of the variety indicate the sizes of that variety we have to offer.

No. 2. No. 3.	Extra size, very heavy Strong blooming size Well established Divided roots	Each, .75 Each, .50	Per 10, \$9.00 Per 10, 6.50 Per 10, 4.50 Per 10, 2.00	Per 100, \$80.00 Per 100, 50.00 Per 100, 35.00 Per 100, 15.00
------------------	---	------------------------	--	--

# Special Collection, our selection only.

1st size, 10 varieties. \$9.00 1st size, 20 varieties. 17.50 2d size, 10 varieties. 6.50	2d size, 20 varieties. \$12.00 3d size, 10 varieties. 4.50 3d size, 20 varieties. 8.00	4th size, 10 varieties \$2.00 x 4th size, 20 varieties 3.75
--	--	--

## Tree Paeonies.

A distinct type of Paeonies which makes a shrub-like growth. Quite hardy after they are estab-lished. They bloom before herbaceous varieties.

Varieties.

Moutan. Mixed, Elizabeth. Double, red. Established plants, \$1.00. Heavier plants, \$2.00 to \$3.00.

GRASSES ORNAMENTAL—Continued from page 45. \*MISCANTHUS SINENSIS VAR. VARIEGATUS. 6 to 8 feet. Foliage striped with white, otherwise like preceding. \*MISCANTHUS SINESIS VAR. ZEBRINUS. 6 to 8 feet. Foliage with yellow bars. \*MISCANTHUS SINENSIS VAR. GRACILLIMUS. 6 to 8 feet. White mid-rib. PHALARIS ARUNDINACEA VARIEGATA. 2 to 3 feet. (Ribbon Grass) PHALARIS ARUNDINACEA VARIEGATA. 2 to 5 lect. (Ribbon Grass).
 UNIOLA LATIFOLIA. 2 to 2 feet. Graceful grass with graceful nodding heads.
 GROUND IVY (Nepeta). A ground cover vine. Splendid for covering embankments and for the rockery.
 \*GYPSOPHILA, see Baby's Breath.
 \*HELENIUM AUTUMNALE, see Sneezeweed. HELIANTHUS, see Sun-Flower. \*HELIOPSIS LAEVIS. 4 to 5 feet. July to November.
 Splendid hardy plant with rich yellow daisy-like flowers
 in great profusion. Very vigorous and will thrive under unfavorable conditions; splendid for cut flowers, lasting for 1


weeks. HELEBORUS.

weeks. **PELEBORUS**, see Christmas Rose. **HEMEROCALLIS**, see Lilies. **HEUCHERA SANGUINEA** (Coral Bells). 1½ to 2 feet. July to October. The leaves are circular, with delicately fringed edges and of an attractive grayish marbled green and evergreen. Flowers coral red, small, and produced in loss clusters. loose clusters.

HIBISCUS, see Mallow.

HOLLYHOCKS. Always a popular garden plant and while they are grown from seed it takes one sea-son of growth before they will bloom. There is always, therefore, a demand for plants of a bloom-ing size. Following colors: Double Red, White, Yellow, Pink, Maroon, Salmon rose; Doublemixed: Allegheny-semi-double, Pink.

- - 7 Larkspur.



Miss Lingard. Hardy White Phlox, one of the best early white.

IBERIS, see Candytuft.

- \*JACOB'S LADDER (*Polemonium Coeruleum*), 10 to 12 inches. May and June. A favorite old gar-den plant, producing a quantity of attractive blue blooms.
- JAPAN IRIS, see page 47.

KANSAS FEATHER, see Liatris.

KNIPHOFIA ALOIDES, see Lily Torch.

- LARKSPUR (Bee) (Delphinium Elatum). feet. June to August. Deepest blue. 3 to 6 A most desirable plant.
- LARKSPUR (Delphinium Formosum). 3 to 6 feet. June to August. This type of Larkspur is su-perb. Color, soft porcelain blue; produced on perb. Cold tall spikes.

LATHYRUS LATIFOLIUS, see Pea (perennial). LEMON LILY, see Lilies.

LIATRIS PYCNOSTACHYA (Kansas Gay Feather) 4 to 6 feet. July to August. Most showy and attractive plants, producing spikes of rosy-pur-ple flowers.

LINUM PERENNUM, see Flax.

- LINUM PERENNUM, see Flax.
  LOBELIA CARDINALIS (Cardinal Flower). 2 to 3 feet. August and September. Rich, fiery red flowers, handsome for the border.
  \*LOTUS CORNICULATUS (Baby's Slippers). July to November. Bright yellow; spreading on the ground. Good foreground border plants.
  \*LYCHNIS CHALCEDONICA. (Scarlet Lightning.) 1 to 2 feet. May and June. Very fine border plant.

plant.

- plant.
  LYNCHNIS CHALCEDONICA VAR. ALBA. 2 to 3 feet. June to July. White flowered form.
  \*LYCHNIS VISCARIA VAR. ALBA. 12 to 15 inches. May and June. White. A very dainty plant with evergreen foliage.
  \*LYCHNIS VISCARIA VAR. SPLENDENS. (Ragged Robin). 12 to 15 inches. May and June. Produces masses of very brilliant rose colored flowers, resembling Scotch Pinks.
  \*LYSIMACHIA BARYSTACHYS. 1 foot. June to August. Flowers white.
  LYSIMACHIA NUMMULARIA (Creeping Jenny)

- \*LYSIMACHIA BARYSTACHYS. 1 foot. June to August. Flowers white.
  LYSIMACHIA NUMMULARIA (Creeping Jenny). June and July. A splendid cover plant. Bril-liant, showy, yellow flowers.
  LYTHRUM ROSEUM (Loosestrife Purple). 3 to 4 feet high. July and August. Long branching spikes of attractive pink flowers.
  \*MALLOW (*Hibiscus Mocheutos Rosea*) (Swamp Rose Mallow). A tall thrifty plant, desirable for sunny place. Flowers large, rose colored and very showy.

The above Hardy Herbaceous Plants are offered in three?sizes, as follows, unless other-noted. The very heavy field clumps can only be supplied in the sorts marked with wise noted. a\* to the left.

Very strong Field Clumps (Express or Freight).	Each.	Per 10.	Per 100.
	50c.	\$4.00	\$35.00
Strong Field Grown, usual size (Express recommended). Smaller size (mostly field grown)		$2.00 \\ 1.25$	$15.00 \\ 10.00$

\*MALLOW VAR. CRIMSON EYE. Pure white, with deep crimson eye. Very choice and new. Perfectly hardy either in common garden soil or very wet place.
 MARSH-MALLOW, see Mallow.
 MEADOW RUE, see Thalictrum.
 MEADOW SWEET, see Spiraea.
 MISCANTHUS, see Grasses.
 MONARDA see Ree. Reim

MONARDA, see Bee-Balm. MONKSHOOD (Aconitum Autumnale). 5 to 6 feet. September, October. Deep blue and a stately, showy plant. MONKSHOOD (Aconitum Fisheri). 4 to 6 feet. August and September. Ligh MONKSHOOD (Aconitum Napellus). 3 to 4 feet. June to July. Deep blue. MONKSHOOD (Aconitum Napellus). 3 to 4 feet. July and August.


Light blue.

Blue, mottled with

MONKSHOOD (Aconitum Napellus Bi-Color). 3 to 4 feet. July and August. Blue, mottled with white.
MONKSHOOD (Aconitum Wilsonii). 4 to 6 feet. August and September. Deep blue.
MONKSHOOD (Aconitum Wilsonii). 4 to 6 feet. August and September. Deep blue.
MONKSHODD (Aconitum Wilsonii). 4 to 6 feet. August and September. Deep blue.
MOSS-PINK, see Phlox.
MYOSOTIS PALUSTRIS, see Forget-me-not.
\*MYRTLE BLUE (Vinca Minor). In 4 inch pots. 25c. each. \$2.00 per 10. \$18.00 per 100. One of the best evergreen plants for covering the ground and is a success in quite shady places, provided the ground is fertile.
\*MYRTLE WHITE (Vinca Minor Var. Alba).
A pure white variety of preceding.
OENOTHERA, see Primrose.
\*PACHYSANDRA TERMINALIS. 6 to 8 inches. Foliage evergreen and very much resembles our interesting native wood plant, Princess Pine. It is perfectly adapted to the shade under trees or the shady side of a building, and will form a solid evergreen covering where grass will not grow. We now have a large stock of it and will gladly quote special prices by the thousand. Samples showing the evergreen character of the foliage mailed without charge, on request.
PAPAYER, see Poppy.
\*PEA PERENNIAL VAR. ALBA. A white variety of preceding.
\*PEA PERENNIAL VAR. ALBA. A white variety of preceding.
\*PEA PERENNIAL VAR. ALBA. A white variety of preceding.
\*PEA PERENNIAL VAR. ALBA. July and August. 2 to 3 feet. Nodding white fox-glove-like flowers on graceful open panicles.
\*PENSTEMON BARBATUM. July and August. 2 to 3 feet. Brilliant red tube-like flowers in loose panicles.

\*PENSITEMON BARBATUM. July and August. 2 account panicles.
PERIWINKLE, see Myrtle.
PHALARIS ARUNDINACEA, see Grasses.
\*PHLOX AMOENA. 3 to 5 inches. April and May. Very desirable for carpeting the ground and for rockeries. Bright pink.
PHLOX DIVARIACATA (Wild Sweet William). 6 to 8 inches. April and May. Lilac, showy; very attractive and desirable.
PHLOX DIVARIACATA (Wild Sweet William). 6 to 8 inches. April and May. Lilac, showy; very attractive and desirable.
PHLOX, Paniculata, Tall Garden Varieties.
Hardy Phloxes are now among the most popular of hardy garden flowers and justly so. Perfectly hardy, easy to make thrive, and producing gorgeous color effects. The following list has been selected from our large collection as comprising the cream of the distinct colors. Other varieties can also be supplied.

Selected from our large conection as comprising the cream of the distinct colors. Other varieties can also be supplied. CARAN D'ACHE. A large flower, rosy carmine color, center violet tinged with rose. COUELICOT. As brilliant as an Oriental poppy; orange-scarlet, one of the best. F. G. VON LASSBURG. Medium, largest and purest white in cultivation. GENERAL VON HEUTSZ. Medium, scarlet, shaded rose with crimson-red eye; a very desirable variety.



Oriental Poppy. The most dazzling gorgeous garden flower.

HERMINE. Very dwarf, pure white. INDEPENDENT. Tall grower, late bloomer, fine large creamy white flowers flowers.

L'EVENEMENT. Dwarf, bright, soft pink, tinted salmon, very showy. LE MAHDI. Tall, deep reddish-velvet with darker eye, very fine. LUMINEAUX. Tall, light red, lighter towards center, crimson eye, very large flowers, one of the best. Best crim-

MADAME BEZANSON. son, very large.

ISS LINGARD. White with very light pink eye, long panicles, very early, MISS LINGARD. PANTHEON. Tall, bright rose, flowers very large.

RICHARD WALLACE. Tall, pure white with bright crimson center, large flowers in immense panicles.

VON HOCHBERG. Tall, the ideal Crimson Phlox, the richest of its color. the ideal

PHLOX OVATA. 5 to 6 inches. mat of evergreen foliage. I pink. May. Low Flowers rosy

SUBULATA (Moss Pink). 3 to 4 May Forms low, flat masses of PHLOX Forms low, flat masses of ge. When in bloom preinches. May. Forms low, evergreen foliage. When sents a solid mass of color.

\*VAR. ALBA. A white form of the above.

\*VAR. ATRO-RUBRA. Clear deep claret.

\*VAR. SADIE. White, shaded with lilac.

The above Hardy Herbaceous Plants are offered in three sizes, as follows, unless otherwise noted. The very heavy field clumps can only be supplied in the sorts marked with a \* to the left.

Verstering Di 11 Class (Dans Dans dans	Each.	Per 10.	Per 100.
Very strong Field Clumps (Express or Freight)	50c.	\$4.00	\$35.00
DUDIE FIELD TIDWIL USUAL SIZE (H.C. DROSS Recommended)	05-	2.00	15.00
Smaller size (mostly field grown)	15c.	1.25	10.00

 THE ELM CITY NURSERY Co., NEW HAVEN, CONNECTICUT.
 53

 \*PHYSOSTEGIA VIRGINICA (False Dragon Head). 3 to 4 feet. July and August. Effective spikes of clear pink flowers.
 50

 \*PHYSOSTEGIA VIRGINICA VAR. ALBA. 3 to 4 feet. July to August. A white form.
 \*PINKS, MAIDEN (Dianthus Deltoides). 6 to 10 inches. May to July. Small fragrant pink flowers. Evergreen bluiks green folage.

 \*PINKS, SCOTCH (Dianthus Plumarius). 9 to 12 inches. May and June. Pink, fragrant. grant. As large and finely formed as a carnation pink.
 \*PINKS, SCOTCH (VAR, HER MAJESTY. 9 to 12 inches. May to July. Beautiful double white and very fragrant.

 \*PINKS, SCOTCH VAR, HER MAJESTY. 9 to 12 inches. May to July. Beautiful double white and very fragrant.
 \*PINKS, SCOTCH (NAR, WHITE RESERVE. 9 to 12 inches. May to July. Beautiful double white and very fragrant.

 \*PINKS, SWEET WILLIAMS (Dianthus Barbatus). 1 to 2 feet. July to September. Dear to the heart of many a flower lover, the literature of the old-time garden teems with pleas-ant references to this splendid plant. Perfectly hardy and easily grown, its bulliant flowers lasting for many weeks.

 \*PLATYCODON GRANDIFLORUM (Baltom Flower). 2 to 3 feet. June to October. Resembles the Campanulas, The largo Flower). 2 to 3 feet. June to October.

 \*PLATYCODON GRANDIFLORUM WAR. ALB UNA. Alb UNA. 2 to 5 feet. June to October.

 \*PLATYCODON GRANDIFLORUM WAR. ALB UNA. Alb UNA and Buyst. White.

 \*POPPY, ICELAND (Papawer Mutacate). 1 to 2 feet. June to November.

 These interesting little poppies with their smooth bluish green folage and bright golden to orange flowers produced at inter

POTENTILLA (Garden Hybrids). May to September. 6 to 12 inches. Very desirable border plant. Handsome foliage, brilliant rose-like flowers.

#### VARIETIES.

GOLD KUGEL. Clear yellow LAURIUM. Yellow and red. Clear yellow.

NIGRA PLENA. Dark, almost black. VERSICOLOR. Yellow and red.

PRIMROSE EVENING (Oenothera Serrulata). 1 foot. May and June. One of the best clear yel-low flowers of low growth, especially showy in the early evening and on cloudy days.
 PRIMROSE (Oenothera Missouriensis). 6 to 12 inches. July. Mat of bright foliage and large brilliant yellow flowers.
 PYRETHRUM ROSEUM (Pink Daisy). 2 to 3 feet. June to August. Rose. Desirable plants with a growth similar to our field daisy.
 PYRETHRUM ULIGINOSUM, see Chrysanthemum.

PYRETHROM ULIGINOSOM, see Chrysantnemum.
 RAGGED ROBIN, see Lychnis.
 RANUNCULUS, see Buttercup.
 RIBBON GRASS, see Grasses.
 ROCK CRESS (Arabis Albida). <sup>1</sup>/<sub>2</sub> to 1 foot. April. A beautiful low-growing plant with velvety foliage, which is evergreen. Mass of snow-white in April, making it one of the earliest plants to the second statement.



Spiraea Chinensis or Astilbe.

\*RUDBECKIA LACINIATA (Cone flower) 6 to 10 feet. July to September. Gold Golden vellow.

en yellow, \*RUDBECKIA LACINIATA VAR. FL. PL. 6 to 10 feet. July to September. This is the extremely popular Golden-Glow. It is one of the most desirable tall-growing hardy plants ever intro-duced. The blooms, of a rich golden yellow, are produced with great freedom and resemble double cactus dahlas. PUDBECKIA MAXIMA 2 to 3 feet. Au-

RUDBECKIA MAXIMA. 2 to 3 feet. A gust and September. Golden yellow. \*RUDBECKIA SPECIOSA VAR. NEW Au-

RUDBECKIA MARIAN, 200 Order vellow.
\*RUDBECKIA SPECIOSA VAR, NEW-MANII. 2 to 3 feet. July and August. Pure yellow, dark disk.
\*RUDBECKIA SUBTOMENTOSA (Black-Eyed Susan). 2 to 3 feet. July to October. Yellow, dark cone.
SANDWORT (Arenaria Grandiflora). 6 inches. May. Close-growing evergreen plant, forming a carpet of verdure. Very desirable for rock work; pure white.
\*SAXIFRAGA CRASSIFOLIA (Rockfoil). 1 to 2 feet. May. Rose lilac.
SCABIOSA CAUCASICA (Mourning Bride). 18 inches. June to October. Light blue.
SEA HOLLY (Eryngium Planum). 3 to 4 feet. July to August. Finely cut shiny foliage with thistle-like flowers of amethystine blue. thystine blue.

SEA LAVENDER, see Statice.

The above Hardy Herbaceous Plants are offered in three sizes, as follows, unless other-noted. The very heavy field clumps can only be supplied in the sorts marked with wise noted. That a \* to the left.

-	Each.	Per 10.	Per 100.
Very strong Field Clumps (Express or Freight)	50c.	\$4.00	\$35.00
VIULE PIELO LATOWA IISTIC STRA (HNARPSS RECOMMENDED)	ADC.	2.00	15.00
Smaller size (mostly field grown)	15c.	1.25	10.00

SEA PINK, see Thrift.
\*SEDUM ACRE (Stone Crop). Fine for rockeries. 2 to 3 inches. June and July, Yellow.
\*SEDUM ALBUM. 3 to 4 inches. July and August. White, red center.
\*SEDUM OPPOSITIFOLIUM. 3 to 4 inches. July. White flower. Opposite leaved.
\*SEDUM SIEBOLDII. 3 to 4 inches. August to September. Flowers bright pink.
\*SEDUM SPECTABILE (Showy Sedum). 1 to 2 feet. September and October. A splendid garden plant, the showy flat panicles of rosy pink being very effective.
SEMPERVIVUM PYRENAICUM (Houseleek) (Hen and Chickens). 6 inches. July and August. Fine for rockeries. Habit and blooming very attractive and interesting.
SHASTA DAISY, see Daisy.
\*SNEEZE WEED (Helenium Autumnale). 6 to 7 feet. August and September. One of the best tall-growing garden plants. Flowers golden yellow; in large masses.
\*SNEEZE WEED VAR. GRANDICEPHALUM CUPREUM. 3 to 4 feet. July to September. This new variety of Helenium produces coppery red flowers of a rich shade.
SNEEZE WEED VAR. RIVERTON GEM. 4 to 5 feet. July to September. Similar to preceding but of deepest bronzy red.

This new variety of Helenium produces coppery red flowers of a rich shade.
SNEEZE WEED VAR. RIVERTON GEM. 4 to 5 feet. July to September. Similar to preceding but of deepest bronzy red.
SPIEEDWELL, see Veronica.
SPIDERWORT, see Tradescantia.
\*SPIRAEA ARUNCUS (Aruncus Sylvester). 5 to 6 feet. May and June. Creamy white.
\*A desirable, strong-growing plant, fine for backgrounds to herbaceous borders.
\*SPIRAEA FILIPENDULA FL. PL. (Ulmaria Filipendula). 2 to 3 feet. May and June. Beautiful fern-like foliage which remains fresh and green throughout the Summer. Flowers are produced on spikes and are white and very graceful and double.
\*SPIRAEA PENTAPETALA (Double) (U. Pentapetala Var. Fl. Pl.) 2 to 3 feet. May and June. Old garden plant; pure white flowers on spikes and very attractive.
\*SPIRAEA PALMATA (U. Purpurea Var. Elegans). 2 to 3 feet. May and June. Light pink.
\*SPIRAEA PALMATA VAR. RUBRA (U. Purpurea Var. Rubra). 2 to 6 feet. May and June. Deep rose red.

Deep rose \*SPIRAEA C

Deep rose red. \*SPIRAEA CHINENSIS (Astilbe Chinensis). 2 to 3 feet. June. Pink to rose. Very desirable. See illustration, page 53. \*SPIRAEA JAP. VAR. GRANDIFLORA. 1 to 2 feet. May and June. Creamy white. STACHYS BETONICA (Betony). 1 foot. June. Attractive, clear pink spikes. \*STACHYS LANATA (Wooly Woundwort). 1 to 1<sup>‡</sup> feet. July and August. Valuable for its very pearly, velvety foliage and ruby red flowers on spikes. \*STATICE LATIFOLIA (Sea Lavender). 1 to 2 feet. August and September. A beautiful plant producing a cluster of broad evergreen leaves from 4 to 8 inches long, bearing small blue flowers in profusion. Thrives at seashore. STOKESIA OYANEA, see Aster.

small blue flowers in protusion. Infrives at seasure.
STOKESIA CYANEA, see Aster.
STONE OROP, see Sedum.
SUNFLOWER (Graceful) (*Helianihus Orgyalis*). 5 to 7 feet. October and November. The tall flower spikes of the plant produced so late in the season with their medium sized, sunflower-like blooms, disposed all along the stems, make it especially useful.
SUNFLOWER (Maximilian) (*H. Maximiliani*). 4 to 6 feet. August to October. Fine golden yellow, valuable late flowering plant.
SUNFLOWER (Miss Mellish) (*H. Rigidus Var.*) 1 to 3 feet. July to September. Sparingly branched; rough; flowers rich yellow. One of the best.
SUNFLOWER (Pearl) (*H. decoptalus Multiflorus Fl. Pl.*) 2 to 4 feet. August to October. Resembles a golden double dahlia.
SWEET WILLIAM, see Pinks.
THALICTRUM AQUILEGIAFOLIA (Feathered Columbine). 1 to 3 feet. May to July. White. THALICTRUM MINUS VAR. ADIANTIFOLIUM. 1 to 2 feet. July and August. Foliage delicately arranged and graceful.
THALICTRUM POLYGONUM (Rue Anemone). 2 to 3 feet. July and August. White.
A very graceful native plant which thrives well in the garden.
THRIFT (*Armeria Maritima Splendens*). 9 inches. July and August. Evergreen tufts of bright green foliage, from which innumerable flowers appear in dense heads. Pink.
\*THYMUS CITRIODORA AUREA (Golden Thyme). Very trailing. Orange scented.
\*THYMUS SERPHYLLUM (White Mt. Thyme). May. Forming dense mats of dark green foliage with white flowers.
\*TRADESCANTIA VIRGINICA ALBA. White form, and very attractive.

X

\*TRADESCANTIA VIRGINICA (Spider Wort). I to 2 feet. June to August. Blue; grass-nke foliage.
 \*TRADESCANTIA VIRGINICA ALBA. White form, and very attractive.
 **TRITOMA or TORCH LILY**, see Lilies.
 TROLLIUS. see Globe Flower.
 TUNICA SAXIFRAGA (Rock Tunica). 1 to 2 feet. July and August. Small clear pink flowers. produced in such an abundance as to give a pleasing effect.
 ULMARIA, see Spiraea.

UNIOLA, see Grasses

\*VALERIANA OFFICINALIS (Garden Heliotrope). 4 to 6 feet. June and July. White, fragrant. An old garden favorite.
\*VERONICA SPURIA (Amethystina) (Speedwell). 1 to 2 feet. May and June. Blue; in spikes.
\*VERONICA LONGIFOLIA VAR. SUBSESSILIS. 2 to 3 feet. July and September. Spikes of showy flowers of the deepest clear blue make this plant very desirable.
\*VERONICA INCANA (Hoary Speedwell). 1 to 2 feet. July to September. Blue.
VINCA. see Myrtle

\*VERONICA INCANA (Hoary Speedwell). 1 to 2 feet. July to September. Blue.
\*VERONICA INCANA (Hoary Speedwell). 1 to 2 feet. July to September. Blue. **VINCA**, see Myrtle. **VIOLE**, crested (Viola Cornuta) Hybrida. Beautiful pansy-like violets with glossy foliage; blooms all summer. Variety of color.
VIOLET, CRESTED (Viola Cornuta) Hybrida. Beautiful pansy-like violets with glossy foliage; blooms all summer. Variety of color.
VIOLET, CRESTED WHITE (V. Cornuta Var. Alba). Like the preceding; with pure white flowers.
VIOLET, BNGLISH (V. Odorata Var. Fl. Pl.) The true double, sweet-scented English hardy violet. Color is of the deepest blue.
VIOLET, ENGLISH DOUBLE WHITE (V. O. Var. Alba Fl. Pl.) Another beautiful form. Flowers double white, very large, tinted with pale blue.
\*VARROW, THE PEARL (A. Ptarmica Var. Fl. Pl.) 1 to 2 feet. May to October. Double white. A very effective plant, especially when in bloom. Much prized as a cut flower.
\*YARROW, RED (A. Millefolium Var. Rubra). 1 to 3 feet. June to October. Aromatic, fern-like foliage, which is very ornamental. Wine red.
\*YARROW, WOOLY (A. Tomentosum). 8 to 10 inches. June and July. Bright yellow flowers. **YUCCA**, see Lily.

The above Hardy Herbaceous Plants are offered in three sizes, as follows, unless other-e noted. The very heavy field clumps can only be supplied in the sorts marked with wise noted. That a \* to the left.

Very strong Field Clumps (Express or Freight) Strong Field Grown, usual size (Express recommended) Smaller size (mostly field grown)		Per 10. \$4.00 2.00 1.25	Per 100. \$35.00 15.00 10.00
--	--	-----------------------------------	---------------------------------------

# **ROSES--Choice Hardy Garden.**

ROSES FOR GARDENS are a specialty at the nursery, our sales amounting to many thousands annually. The plants are strong, field-grown bushes, large enough to make a sturdy growth and produce a profusion of bloom right away. This grade of plants is very popular with our customers.


Our roses should not be confounded with the department store articles often offered. Our roses are all selected strong field-grown dormant plants dug fresh from the open ground and securely packed for each order.



The love of roses is universal and fortunate it is that the most beautiful ones live out of doors and thrive in ordinary gardens. Be liberal with the fertilizer in preparing your rose gardens; they will return many fold in the way of luxuriance and profusion of blooms.

# Garden Hybrid Roses.

Strictly Hardy.



Frau Karl Druschki, a charming white rose

This class of roses blooms profusely in June and at intervals throughout the Summer and Fall. The popular hardy garden roses mostly belong to this class and are always satisfactory.

Do not allow roses to suffer from want of plenty of fertilizer, as they are gross feeders, and only when they have plenty to feed on can they be expected to produce best results.

- Alfred Colomb. Brilliant crimson. Very large full form. Extremely fragrant.
- \*Anne De Diesbach. (Syn. Glory of France). Carmine, a beautiful shade; very large. A superior garden sort; fragrant.

Baby Rambler, see hybrid teas.

If in doubt as to the varieties of roses wanted for any special purpose we will be glad to assist by making selections for you.

Prices of All Roses.

Very strong field grown.	Each. 30	Per 10, \$4.50	Per 100, <b>\$30.00</b>
Medium grade, field grown.		Per 10, 2.75	Per 100, <b>20.00</b>
*Also in 5 in. pots, ready Juné 1st		Per 10, 4.50	Per 100, <b>40.00</b>



This wondrously beautiful rose arch is the marvelous development of plants purchased at the nursery just thirteen months before photo was taken. Such new climbing roses as Dorothy Perkins, Lady Gay and Hiawatha can be depended upon to create such effects in this short time under reasonably favorable conditions.

Even the restricted city garden can be made wonderfully beautiful by the free use of these charming climbing roses, planted along fences and trained over pergolas and arches.

# Garden Hybrid Roses—Continued.

Baron De Bonstetten. Rich velvety maroon; large; full. A splendid sort.
\*Clio. Flowers large, of fine globular form, flesh color, shaded in the center with rosy pink; growth vigorous.

color, shaded in the center with rosy pink; growth vigorous.
Earl of Dufferin. Rich brilliant velvety crim-son, shaded with dark maroon; large, full, finely formed; delightful fragrance.
\*Francois Levet. Cherry pink; medium size; well formed; vigorous habit.
\*Frau Karl Druschki. Flowers very large, beau-tiful, pure white. This is one of the best white hybrid perpetuals yet introduced.
\*General Jacqueminot. Brilliant crimson; not full, but large and extremely effective: fra-

\*General Jacqueminot. Brilliant crimson; not full, but large and extremely effective; fra-grant, and of excellent habit.
 Jules Margottin. Carmine rose, fine in open flower and in bud.
 \*Madame Gabriel Luizet. Pink, distinct, very

large, cup-shaped.

of white single howers, show, for that's single last all winter. **Philadelphia Rambler.** The blooms are larger than the Crimson Rambler and full to the center and of a deeper crimson color.

\*Magna Charta. Pink, suffused with carmine; full globular. Excellent rose. Margaret Dickson. Of magnificent form;

Margaret Dickson. Of magnificent form; white, with pale flesh center; petals very large, shell shaped. Marshall P. Wilder. Large, well formed;

**P. Wilder.** Large, well formed; cherry-carmine and very fragrant. **hn Laing.** Soft pink; produced on color \*Mrs. John

\*Mrs. John Laing. Soft pink; produced on strong stems.
\*Mrs. R. G. Sharman Crawford. Rosy pink, outer petals shaded with pale flesh, white at base of petals; of perfect imbricated form.
\*Paul Neyron. Deep rose color; by far the largest variety in cultivation.
\*Prince Camille de Rohan. Deep velvety crimson; large, moderately full.
\*Ulrich Brunner. Brilliant cherry red, a very effective color; flowers of fine form.
\*Victor Verdier. Bright rose, with carmine center, a very clear shade of color.

# Rambler Roses other Hardy Climbing Roses

Alberic Barbier. Creamy white, canary yellow in center. Attractive foliage.
Baltimore Belle. Pale blush, becoming nearly white; compact and fine.
\*Crimson Rambler. This wonderful Japanese Rose is one of the most important and valuable acquisitions of recent years.
\*Dorothy Perkins. Very double and are borne in clusters of ten to twenty. The color is a clear shell-pink.
\*Hiawatha. Single, bright ruby red, white center with dark yellow anthers.
\*Lady Gay. Similar to the popular Dorothy Perkins, but lighter in color.
Manda's Triumph. Double pure white in clusters, very vigorous.
Multiflora. A charming species. Great clusters of white single flowers, showy red fruits which last all winter. These are all splendid pillar and arbor roses; are also very effective for planting along fence lines, etc.

Pink Rambler. Flowers medium size, pink, in clusters, very pretty.

Prairie Queen. Bright rosy red, extra.

tigera. The Michigan or Prairie Ros Large single flowers, of a deep rose color. \*Setigera. The Rose.

th Orange Perfection. Double flowers in great profusion; color soft blush pink. South Orange

Sweet Brier. Old favorite, fragrant foliage.

HYBRID SWEET BRIER.

Anne of Gerstein. Dark crimson. Brenda. Peach, bright yellow anthers.

**r.** Creamy white with dark yellow anthers and are borne in large clusters. Trier.

Universal Favorite. Double, clear rose clusters, very vigorous, beautiful foliage. rose in \*Wichuriana. Memorial rose, trailing species,

pure white single. William C. Egan. Bloom is large, very full, clear flesh-color.

If in doubt as to the varieties of roses wanted for any special purpose we will be glad to assist by making selections for you.

Very strong field grown Medium grade, field grown *Also in 5 inch pots ready June 1st	Each, .30	Per 10. 2.75	Per 100, \$30.00 Per 100, 20.00 Per 100, 40.00
---	-----------	--------------	--



Rose Gardens form conspicuous parts in most garden layouts. Formal effects like this one are in strong contrast to the illustration on page 55; both equally charming in their Formal effects like special way.

# Rosa Rugosa and Its Hybrids.

Rosa Rugosa in its several forms not only makes an effective individual plant, but is very desirable for hedges and generous masses.

\*White of Coubert. Semi-double, pure white, long pointed buds, very desirable.
Madame Geo. Bruant, In the bud state the flowers are long and pointed, when open, semi-double; pure white and fragrant and produced freely.
Nova Zembla. This is a pure white, beauti-

fully formed rose, very fragrant, vigorous and free blooming.
\*Rugosa Alba. Single pure white flowers, highly scented; a splendid shrub-like rose.
\*Rugosa Rubra. Flowers single, of a most beautiful rosy red, succeeded by large ber-ries of a rich orange red color.

### ries of a rich orange red color.

# **Other Choice Hardy Garden Roses.**

Austrian Yellow. A good old garden rose sel-

Austrian Fenow. A good old garden rose ser-dom seen now-a-days.
Blanche Moreau. (Moss). Pure white, large, full, and of perfect form.
Blanda. Single pink flowers, followed with showy bright red fruits.

Showy bright red fruits.
Damask. Popular old-time rose of delightful fragrance and delicate almost tea rose like delicacy in the opening buds. Pink.
Harrison's Vellow. Golden yellow, medium size; semi-double. A free bloomer.

size; sem: Lucida Alba.

**ida Alba.** Beautiful white form of one of our pretty low native roses. **dam Plantier.** Pure white. Produced in great abundance; vigorous, bushy habit. Madam

\*Persian Yellow. Bright yellow, small, nearly full.

- Full.
  Salet. (Moss). Deep pink colored buds, surrounded with a mossy fringe and crest. A fragrant and very beautiful moss rose.
  Spinosissima. (Scotch). Dainty little roses, seldom getting more than two feet. Flowers light rose pink to white. This is a splendid little rose for naturalizing and will grow in very dry rocky places.
- very dry rocky places. York and Lancaster. Handsome large semi-double blooms, splashed and striped, bright red, white and yellowish tints.

# Hybrid Tea Roses.

Very free bloomers; hardy with slight protection.

\*Baby Rambler. Dwarf rose with great clusters

Standard Charles and the second standard sta

velvety crimson, very fragrant.

\*Hermosa. Soft pink, cupped, fine bloomer, very reliable old rose.
\*Killarney. A charming pink rose.
\*Kaiserin Augusta Victoria. An extra fine

\*Kaiserin Augusta vietoria. An extra line white variety; perfect in form.
 \*La France. Delicate silvery rose, changing to silvery pink; very large, full.
 \*Maman Cochet. Large, full, clear carmine.
 \*White Maman Cochet. Pure white, tinged


pink.

Tree or standard roses, grafted on 3 to 4 ft. stems, in red, white and pink, 75c. to \$1.00 each.

If in doubt as to the varieties of roses wanted for any special purpose we will be glad to assist by making selections for you.

Very strong field grown	Each 30	Per 10, \$4.50	Per 100, \$30.00
Medium grade, field grown		Per 10, 2.75	Per 100, *20.00
*Also in 5 inch pots, ready June 1st		Per 10, 4.50	Per 100, <b>\$40.00</b>

# Fruit Department.





Dwarf Apple, 4 years old. Second year after planting.

Dwarf Pear, 4 years old. Second year after planting.

'c

# Dwarf Fruit Trees.

These interesting dwarf trees have commercial possibilities, but it is to the amateur and home gardener that they appeal especially. Practically every garden offers opportunities for their successful culture. Where too limited areas are available to make ordinary fruit trees practicable these dwarf forms are most acceptable. They can be planted along the garden fence or walls, on either side of the garden paths and can be made to add an additional feature to many a flower garden border. Training them flat or to special forms is popular with many; others prefer to keep them in natural shaped trees, only in miniature. Dwarf trees fruit freely, often after the second year bearing abundantly fruits of the largest size and finest quality. (See illustration).

DWARF FRUIT TREES, by F. A. Waugh, is a valuable book on this subject which we recommend. Price 50 cents. With order for dwarf fruit trees amounting to \$10.00 we will be pleased to include a copy of this book without extra charge.

# Apples.

## Summer Apples.

d. Devonshire Quarrenden. Medium size. and September.
d. Duchess of Oldenburg. Medium, yellow Forther However, Data rollow tort torder Early red, firm, juicy. Abundant bearer. August

- s. d. d.
- sd.
- $\frac{s.}{d}$ .
- Buchess of Oldenburg. Medium, yellow, streaked, juicy. August to September.
  Early Harvest. Pale yellow, tart, tender, with a fine flavor.
  Lady Sudley. Large striped red, handsome. August to September.
  Mr. Gladstone. Medium, dull red, crisp, juicy. Early.
  Red Astrachan. Large, nearly covered with deep crimson; juicy, tart, and a good bearer.
  Sweet Bough. Large, yellow; sweet, tender and juicy.
  Worcester Pearmain. Medium, red, crisp., juicy. August to September.
  Yellow Transparent. Pale yellow when ripe; flesh tender, juicy, sub-acid; a free grower and early bearer.

#### Autumn Apples.

- d.
- d.

sd.

s. sd.

- s. d.
- s. d.
- Autumn Apples. Allingtown Pippin. Fruit medium size with streaks of red on the sunny side. Flavor excel-lent. Growth vigorous. Abundant bearer. November to January. Charles Ross. Large, very handsome. November. Fall Pippin. Large, roundish oblong; yellow; flesh tender, rich and delicious. October to December. Gravenstein. Large, pale yellow, crisp. October to December. Maiden's Blush. Large; pale yellow, red cheeks; flesh tender and pleasant. September to October. Peasgood's Nonsuch. Large, green-yellow flushed red. September to November. Pound Sweet. Very large, yellow, very good flavor, esteember to November. Professor. Medium, pale yellow, free bearer. September to November. Professor. Medium, pale yellow, flaxed crimson. September to November. November to January. The Queen. Large, green-yellow,tender, juicy. September to November. Winter Apples d.
- d.

### Winter Apples.

- sd.
- d.
- d.
- sd.
- s.
- Winter Apples. Anne Elizabeth. Large, green, streaked russet, December to February. Baldwin. Large, bright red; crisp, juicy and rich; very productive. Ben Davis. A large, handsome, striped apple of good quality. Blenheim Pippin. Large, sweet, red streaks, juicy. December to February. Cox's Orange Pippin. Greenish yellow. Medium size, handsome. Richly flavored. Heavy bearer. Fine dessert apple. November to February. James Grieve. Medium, fine flavor, first rate bearer. King. A superb red apple of the larges size and finest quality; good bearer; vigorous grower. November to January. McIntosh Red. Medium, deepest crimson, finest quality. Newtown Pippin. Large; striped; flesh juicy, crisp and aromatic. Red Bietigheimer. Large, yellow, freely splashed red, juicy. Rhode Island Greening. Well-known and popular; fruit rather acid; excellent both for dessert and cooking. sd. Rhode Island Greening. Ton Another Standard and a long keeper. and cooking. Roxbury Russet. Medium size; crisp, juicy, sub-acid; hardy and a long keeper. Seek-no-further. Medium size, handsome. Abundant bearer. Of best quality. January. "s" to left of name indicates standard only. "d" to left of name indicates dwarf only. "sd" to left of name indicates both standard and dwarf.
- sd.
  - October to

#### Prices of Apples---Standard.

Available list of the transplanted sizes sent on request. 6 to 9 ft., transplanted, each \$1.00 to \$3.00. 5 to 6 ft., selected, each 75 cts.; per 10, \$6.00; per 100, \$45.00. 4 to 5 ft., each 50 cts.; per 10, \$4.50; per 100, \$35.00.

#### Prices of Apples---Dwarf.

- to 7 ft., bearing size, \$1. to 3.00 each. to 6 ft., extra size, 75 cts. each; \$6.00 per 10; \$50.00 per 100. to 3 ft., selected, 50 cts. each; \$4.00 per 10, \$35.00 per 100.

## Crabapples.

Hyslop. Hyslop. Large; deep crimson; very popular; late.
 Transcendant. Tree immensely productive, carly bearer Excellent for sauces and pies. Juicy and crisp; skin yellow, striped with red. Prices same as standard apples.

## Pears.

#### Summer Pears.

- sd.
- Bartlett. Buttery, very juicy and highly flavored; bears early and abundantly. Clapp's Favorite. Very large; yellowish and melting; flushed red on sunny side. Osbands' Summer. Medium size, yellow, red cheek. Melting, excellent flavor. Wilder. One of the best early pears of fair quality. Productive.

- Autumn Pears. Duchess d'Angouleme. Very large, Greenish yellow. Buttery, juicy. Very excellent flavor. Clairgeau. Large, very showy. Yellow, red cheek. Juicy. Great bearer. Howell. Large, yellow, red cheek. Rich, sweet, melting, aromatic. Kieffer's Hybrid. An early and very prolific bearer; wonderfully showy. Louis Bonne de Jersey. Medium size. Richly colored. Finely flavored fruit. Melting and luscious. October. d
- d.
- s. d.
- and luscious. October. sd. Seckel. Small, yellowish brown when fully ripe; flesh very fine grained, sweet, exceedingly juicy,
- Seckel. Small, yenowish brown when tury type, and the seckel. Small, yenowish brown when tury type, and the seckel, superfine the seckel, brown when tury type, and the seckel, brown to be seckel. Similar to Seckel, but more vigorous grower, equally as fine flavor. IT S.

  - d.
  - S.

### Winter Pears.

- Large, greenish, sprinkled with russet; flesh buttery, melting, with a rich flavor. 20. Yellow, covered with brown dots; flesh whitish, buttery, rich, aromatic. "s" to left of name indicates standard only. "d" to left of name indicates dwarf only. "sd" to left of name indicates both standard and dwarf. sd. Anjou.
  - Lawrence.

- **Prices of Pears---Standard.** 6 to 8 feet, transplanted, each \$1.00 to \$3.00. Write for available list of transplanted sizes. 5 to 6 feet, selected, each 75 cts.; per 10, \$6.00; per 100, \$50.00.

**Prices of Pears---Dwarf.** Extra selected, 3 to 4 feet, 75 cts. each; \$6.00 per 10; \$50.00 per 100. Selected, 2½ to 3 feet, 50 cts. each; \$4.50 per 10; \$40.00 per 100.

# Cherries.

#### Sweet Varieties.

Black Tartarian. Very large; bright purplish black; tender, juicy and of rich flavor. Gov. Wood. Large; nearly white, with red cheek; rich and juicy. One of the best. Windsor. Large; dark red; flesh remarkably firm, sweet and of fine quality; productive.

#### Tart Varieties.

Dyehouse. Large; red, fine flavor. English Morello. Medium to large; blackish red; rich, juicy and good; very productive. Early Richmond. Dark red; melting, juicy, with sprightly flavor. One of the best. May Duke. Large; dark red; juicy and rich flavored; very early Montmorency. Large; red; very productive.

### Prices of Cherries.

Transplanted, each \$1.00 to \$3.00. Write for available list of transplanted sizes. 6 to 7 feet, each, \$1.00; per 10, \$8.00.

5 to 6 feet, each, 75 cts.; per 10, \$6.00; per 100, \$50.00.

# Peaches.

Champion. Early, large size; sweet, rich, juicy, delicious; white with red cheek. Crawford Early. Fruit large, oblong; skin yellow, red cheek; flesh deep yellow, juicy. Crawford Late. Large size, skin yellow; with a dark red cheek; flesh deep yellow, juicy. Elberta. Large; yellow, with red cheek; flesh yellow and of delicious flavor. Greensboro. Large; juicy, white, very early.

Mountain Rose. Large; roundish; skin whitish, almost covered dark rich red; flesh white, Old Mixon. Skin yellowish white, with deep red cheek; flesh white, red at the stone. Smock. Very large; yellow, fine quality, productive, late.

Stump the World. Large; white, with bright red cheek; ]flesh white, juicy.

#### Prices of Peaches.

6 to 7 feet, extra selected, each, 50 cts.; per 10, \$3.50. 4 to 6 feet, each, 25 cts.; per 10, \$2.00; per 100, \$18.00.



Champion Quince. The third year from the nursery. Quince trees take up very little room in the garden and not only bear very de-licious fruits but are quite decorative, both in fruit and in growth. Mr. Chillingworth, who appears in this picture, is an enthusiastic and successful gardener and produces quite a quantity of most delicious and beautiful fruits within the restrictions of a small city garden. garden.

# Quinces.

ole or Orange. Large, roundish; bright golden yellow, cooks tender; excellent flavor. Apple **Champion.** The tree is a prolific and con-stant bearer; fruit larger than the orange.

Bently. Large and handsome, after the orange quince type.

Rea's Mammoth. Very large and a prolific bearer.

#### Prices of Quinces.

5 to 7 feet, transplanted, each 75 cts. to \$3.00. Write for available list of transplanted sizes. 3 to 4 feet, each, 50 cts.; per 10, \$4.00; per 100, \$35.00.

## Plums.

indance. (Japan). Amber; flesh yellow; juicy, tender, sweet; productive. September. Abundance. Bradshaw.

**dshaw.** A very large and fine early plum; dark violet red; juicy and good. bank. (Japan). Large; clear cherry red; an abundant bearer. September. Burbank.

German Prune. A popular plum, bearing large

purple fruits.


Golden Drop. Large size, oval, color light yel-low, tender and sweet. Last of September.

Lombard. Medium size; oval; violet red; flesh yellow; vigorous; great bearer. September. Niagara. Dark red; medium size; fine quality.

October Purple. (Japan). Fruit large and uniform in size; color a reddish purple. Red June. (Japan). Purplish red; handsome; flesh yellow, good quality; very early. Washington. Very large, color green splashed with red, juicy, sweet. One of the best. Wickson. (Japan Hybrid). Large; carmine; firm, sugary, delicious; vigorous. September.

#### Prices of Plums.

6 to 8 feet, transplanted, each 75 cts. to \$3.00. Write for available list of transplanted sizes. 5 to 6 feet, 50 cts.; per 10, \$4.50; per 100, \$40.00.




New Grape, Campbell's Early.


# VARIETIES OF GRAPES .-- Hardy Garden Grapes.

- BACCHUS. (Black). The wine grape, very rapid grower, fruit rich, sprightly flavor, berries small in compact clusters.
  BRIGHTON. (Red). Bunches large and well formed; berries medium to large, of good flavor. Excellent early grape.
  CAMPBELL'S EARLY. (Black). This superb new grape is fulfilling the promises made for it remarkably well. It forms large and handsome clusters, thickly set with large round berries. Flavor is rich, sweet and delightful. Very early.
- bernes. Flavor is rich, sweet and delightful. Very early. **CATAWBA.** (Red). This excellent table and wine grape has round berries; when fully ripe they are a dark copper color. **CONCORD.** (Black). The fine market leader, with large, handsome clusters of large, lus-cious berries. Entirely hardy, productive and reliable.

- EATON. (Black). Very large, a most delicious table grape of highest quality.
  DIAMOND. (White). This handsome and valuable grape is a seedling of Concord, has the same sturdy qualities of vine, and ripens its fruit several weeks earlier.
  NIA GARA. (White). Its clusters are large and handsome, compactly filled with large berries and having a thin but tough skin. Flesh is slightly pulpy, tender, sweet and delightful. ful
- ful. **POCKLINGTON.** (White). Clusters and ber-ries large, light golden yellow when fully ripe; sweet and tender, with little pulp. **WORDEN.** (Black). This seedling of Concord is larger than the type in bunch and berry, of better flavor, earlier, as hardy and healthy in every way.

Prices. .. Each, \$.50 .. Each, .35 Extra selected, 3 years..... Per 10, \$4.50 Per 10, 3.00 Per 100, \$20.00 . . . . . . .





To be able to pick from one's own berry patch fresh fruits in the fullness of perfect maturity is a privilege worth the little time and trouble it costs. You save the exquisite taste and delightful aroma which are as fleeting as the fragrance of a flower. Both are usually gone from the berries obtained at the fruit stand.


# **Raspberries.**

hbert. Red; a reliable variety; berries are large, conical and of a rich crimson color; flavor rich and luscious; hardy and productive; mid-season to late. Cuthbert. umbian. Purple; very large, moderately firm; and one of the best for canning; bush remarkably strong and productive. Columbian.

Cumberland. Black; very large; similar to Gregg in quality and firmness; mid-season. Gregg. Black; the leading market berry of its class; firm and of good quality; ripens late. Golden Queen. Yellow; equal in size to Cuthbert; very hardy; very prolific.

#### Prices of Raspberries.

Strong canes..... Each, \$0.15



A few currant bushes down the walk or along the fence will produce fruit enough for the win-ter supply of jams and jellies and plenty fresh fruit for the table.

Per 10, \$1.25 Per 100, \$8.00

Currants.

Black Champion. ck Champion. Very large, unsurpassed for wine, jams and jelly. rry. Red, a well-known and popular Cherry.

variety variety.
Fay's Prolific. Color deep red; great bearer; stems longer than the old Cherry Currant.
Perfection. A splendid new red currant of fine quality. 2 years, each 25 cts.; per 10, \$2.25.
White Grape. Very large; yellowish white; sweet or very mild acid.
Wilder Red. A splendid currant, vigorous, of best quality.

#### Prices of Currants.

Extra strong (except Perfection), 2 years each, 25 cts.; per 10, \$2.00. Usual size (except Perfection), 2 years, each 15 cts.; per 10, \$1.25; per 100, \$9.00.

## **Blackberries.**

Eldorado. Berries are large, jet black; large clusters; sweet, melting, fine flavor. Snyder. Medium size, very hardy and enor-mously productive; has no hard core. Rathbun. Fruit borne on long stems in clusters; berry very large; sweet and clusters; luscious.

#### Prices of Blackberries.


K

Each, 15 cts; per 10, \$1.00; per 100, \$7.00.

## Gooseberries.

Downing. Fruit large, roundish, light green, juicy. Each, 15 cts.; per 10, \$1.25. Houghton. Medium size; fruit red; bears abundantly. Each, 15 cts.; per 10, \$1.00. Industry. Berries of large size; dark red, excellent quality. Each, 25 cts.; per 10, \$2.00. Red Jacket. 10, \$1.75. Red; resembles Houghton, but the fruit is larger; bush vigorous. Each, 20 cents.; per

## Strawberries.



With a small patch of strawberries in one's garden a surprisingly large quantity of berries can be picked during the fruiting season. Fresh berries from the garden are very su-perior to the ordinary fruit stand berry, both in appearance and deli-cacy of flavor.

Varieties marked (P.) are pistillate; (S.) stami-nate. Every fifth row or about every fifth plant in the row should be a staminate variety to get the heav-iest yield of fruit.

#### VARIETIES.

Brandywine. (S.) Of immense size, firm, solid and shapely. Flesh red to the core and delicious. Of remarkable vigor.
Gandy. (S.) The leading late variety. Very robust habit, large, firm and good quality.

Haverland. (P.) A fine grower, very productive. One of the leading early market sorts.

ter Lovett. (S.) A giant in growth and extra late. Quality of a high, rich flavor, and with delightful aroma. Lester Lovett.

McKinley. (S.) Vigorous, healthy and great yielder, delicious fruit. Ripening in midseason.

season.
Nic Ohmer. (S.) Fine berry, very large. Deep red all through. Highly flavored and delicious.
President. (P.) Strong grower. Fruit very large and round, of solid texture and rich quality. Ripening in mid-season.
Rio. (P.) Very early, being the first really good berry to ripen. Medium size.
Senator Dunlap. (S.) Large, regular and attractive berry. Deep red. Excellent in quality. Early. ity. Early.


liam Belt. (P.) Early season. Luxuriant grower and very productive. Fruit often of enormous size. Rich colored, firm, of the William Belt. best quality.

Prices of Strawberries.

Selected layers..... Each, \$.05 Per 10, \$.25 Pot grown plants ready August 1st.

## Asparagus.

Barr's Mammoth. A new and popular variety. One of the Dest. Conovar's. A well-known and popular variety. Palmetto. A new variety, producing enormous and delicious sprouts. Extra strong, 2 years, per 10, 30 cts.;



A good generous planting of Aspara-gus in one's garden gus in one's garaen is always a good in vestment.


Extra strong, 2 years, per 10 per 100, \$2.00; per 1,000, \$8.00. Extra strong, 1 year, per 10, 14 100, \$1.00; per 1,000, \$5.00. 10, 15 cts.; per

## Rhubarb.

large, Linnaeus. Leaf-stalks tender. juicy, produced quite early. Each, 15 cts; per 10, \$1.00. roots, each, 25 cts.; per 10, \$2.00. Larger

Other Garden Herbs and Hardy Roots.

Catnip. Each, 15 cts.; per 10, \$1.25.
Chives. (Clumps). Each, 15 cts.; per 10, \$1.25.
Fennel. (Pot grown). Each, 15 cts.; per 10, \$1.25.
Hop-Vine. Each, 15 cts.; per 10, \$1.00; per 100, \$6.00.
Horseradish. (Sets). Each, 5 cts.; per 10, 40 cts.; per 100, \$2.50.
Peppermint. Each, 15 cts.; per 10, \$1.25.



Per 100. \$1.00

A few plants of Rhu-barb or Pie Plant will furnish abundance of timber f: delicious pies and scuces at the sea-son of the year when it is most acceptable.

Sage. Spearmint. Meadow Mint. Each, 15 cts.; per 10, \$1.25. Tansy. Each, 15 cts.; per 10, \$1.25.

Tarragon. Each, 15 cts.; per 10, \$1.25. Orange Scented. Each, 15 cts.; per Thyme. 10, \$1.25. Wormwood. (Artemesia). Each, 15 cts.

"In connection with work done, permit me to express our sense of satisfaction with the manner in which the work under your direction was done. The grounds, even at this season of the year, are a delight to the eye, and I feel that with the coming of Spring the attractiveness of the premises will be very greatly enhanced."

FOR SPECIAL DISCOUNTS SEE INSIDE FRONT COVER PAGE


63

# Rustic Cedar Garden Work.



The growing popularity of the formal garden has created an increased interest in everything that tends to add to its attractiveness. Of these the Rustic house and Pergola lend an attractive feature to the garden and grounds.

We carry in stock and build to special design and order all sorts of rustic cedar garden structures, including Gardenhouses, Pergolas, Seats, Fences, Bridges, etc. We are pleased to have parties interested see what we have on hand and examine the workmanship. We will gladly submit special designs for any special work of this class.





	Pa	ıge
Abies		15
Acacia	2,	26
Acanthopanax		26
Acer.		<b>2</b>
Achillea		42
Aconitum		42
Actinidia. Adam's Needle .4		38
Adam's Needle .4	2.	48
Aegopodium		42
Aesculus		<b>2</b>
Ailanthus		2
Akebia		38
Almond		$\overline{26}$
Althea	6.	42
Alyssum	-,	$\overline{42}$
Amelanchier		$\tilde{26}$
Amorpha		$\tilde{26}$
Amorpha		$\overline{38}$
Amsonia.		42
Amsonia Amygdalus Andromeda		$\hat{26}$
Andromeda	2.	$\overline{21}$
Anemones		$\overline{42}$
Anthemis.		$\hat{42}$
Anthemis		$\overline{59}$
Aquilegia		42
Arabis		$\overline{42}$
Aralia	з.	$\overline{27}$
Arborvitae		15
Arenaria		$\tilde{42}$
Armeria		$\tilde{42}$
Armeria Aristolochia	•••	$\hat{38}$
Arrow-wood		27
Artillery-plant		$\overline{42}$
Aruncus	•••	$\tilde{43}$
Aruncus. Arundo 4	3	$\frac{10}{45}$
Asclepias	.0,	$\frac{10}{43}$
Ash.		- 3
Asparagus		63
Asperula	• •	43
	• •	10

# Index.

Page           Aster	Celast Celtis Centa Cerast Cercis Cercis Cham Cham Cherri Chost Chost Chrive Chost C
Buttercup	Cydor Cypre Cytisu Daisy Daph Day I Decid

Pa	ige
Celastrus	38
Celtis	4
Centaurea	43
Cephalanthus	28
Celastrus Celtis Centaurea. Cephalanthus Cerastium Cerasus. Cercis	43
Cerasus	4
	$\frac{4}{4}$
Chamaecerasus	$28^{\pm}$
Chamaecvparis	15
Chamaecerasus Chamaecyparis Cherries4, Chestnut Chionanthus Chokaehorry	<u>60</u>
Chestnut	4
Chionanthus	28
Chives	63
Chives Chokecherry Christmas Rose Chrysanthemum	28
Christmas Rose	43
Chrysanthemum	$\frac{44}{4}$
Clamatic 28	$44^{4}$
Clethra	$\frac{14}{28}$
Coffee Tree	4
Columbine	$4\overline{4}$
Colutea	$\overline{28}$
Cone-flower	44
Convallaria	44
Coral Bells	44
Chrysanthemum. Cladrastis. Clematis	$\frac{28}{44}$
Cork-tree	-4
Cornus 4	$28^{-1}$
Coronilla	44
Corylus.:	$\overline{28}$
Cotoneaster 22,	28
Crabapple 4,	59
Crataegus 5,	28
Creeping Jenny	$\frac{44}{44}$
Currents 28	$62^{44}$
Cydonia.	$28^{-10}$
Cypress	$\overline{15}$
Cytisus 5,	28
Daisy	44
Daphne 22,	28
Day Lily 44, Decid. Shrubs26-	$\frac{48}{27}$
Decid Trees	-37 -13
Decid. Trees2- Delphinium28,	44
Desmodium. 28	44
Coroneaster. 22, Crabapple. 4, Crataegus. 5, Creeping Jenny. Crown Vetch. Currants. 28, Cydonia. Cypress. 5, Cytisus. 5, Daisy. Daphne. 22, Day Lily. 44, Decid. Shrubs. 26- Decid. Trees. 2- Delphinium. Desmodium. 28, Deutzia. Dianthus Dicentra. Dictamnus. Diervilla. Digitalis. Dirca.	$\overline{28}$
Dianthus	44
Dicentra	44
Dictamnus	45
Digitalia	29
Direa	$\frac{45}{29}$
	49

· D.	
I C	age
Pa Dogwood5, Dolichos Dusty Miller Echinacea Elder Elder Elm Epimediums Eranthus Eryngium Eulalia Euonymus22, Euphorbia Evergreens Evergreens Evergreens	29
Dolichos	39
Dusty Miller	45
Dusty miller	
Dutchman's Pipe.	40
Echinacea	45
Elder	29
Fleamus	29
Dicaginus	
Elm	5
Epimediums	45
Eremurus	45
Erianthus	45
Dilaittiius	45
Eryngium	
Eulalia	45
Euonymus	29
Euphorhia	45
Euphorbia	-20
Evergreens14-	-20
Evergreen Shrubs,	
21-	-24
Exochorda	29
Exochorda. Fagus. False Indigo. Fennel. Perns, Hardy. Festuca. Fir. Flags. Flax.	5
ragus	
False Indigo	45
Fennel	63
Ferns Hardy	45
Festuco	$\overline{45}$
D'estuca	
E1r	16
Flags	45
Flax	45
Flax Forget-me-not. Formal Shrubs Formal Trees. Forsythia. Fox Glove Fra xinella	45
Formal Shawba	25
Pormai Sinubs	
Formal Trees	25
Forsythia	29
Fox Glove	45
Fraxinella	45
Duration	
Fraxinus	5
Fruits	-63
Funkia Gaillardia Garden Heliotrope Gardening Dept Carden Roots	45
Gaillardia	45
Cardon Holiotrope	
Garden Henouope.	1
Gardening Dept	1
Garden Roses 55-	63
Garden Roses. 55-	-57
Gas Plant	$\overline{45}$
Camiato	29
Gemsta	49
German Iris45,	46
Geum	45
Giant Reed	45
Cingleo	5
GIUGKU	2
Gleditschia	5
Garden Koses. 55- Gas Plant	45
Golden Bell.	30
Golden Chain	5
Goldon Glow	45
Golden Bell, Golden Chain, Golden Glow, Golden Rod,	45
Gooseberries	62
Gooseberries Gout Weed	45
	-0


# THE ELM CITY NURSERY CO., NEW HAVEN, CONNECTICUT.

INDEX—Continued from page 64.

	INDEA-Continu	leu nom page 04.	
Page	Page	Page	Page
1	Linum	Potentilla	Stone Crop 54
	Liquidambar 6		Strawberries 63
Grasses 45, 51		Primrose	
Ground Ivy 51		Privet	Strawberry Shrub 35 Stuartia 12. 35
Gymnocladus 6	Lobelia 51	Prunus 12, 34	Stuartia 12. 35
Gypsophila 51	Locust 6	Pseudotsuga 19	Sumach 35
Halesia 6	Lonicera 32, 40	Ptelea 12	Sunflower 54
Hamamelis 6	Lotus 51	Pueraria 40	Sweet Gum 12
Uardy Ferns 45	Lychnis 51	Pumila Iris 47	Sweet Pepper Bush, 36
Hardy Roses55-57	Lycium 40	Pyrethrum 53	Sweet Shrub 36
Hazel-nut 30	Lysimachia 51	Pyrus 12	Sweet William 54
Hedera 40	Lythrum 51	Quercus 12	Sycamore 12
Hedge Plants 30	Magnolia	Quinces 60	Symphoricarpus 36
Heage Flants 51	Mahonia 23, 32	Ragged Robin 53	Syringa
Heleborus 51	Maiden-hair Tree 8		Syringo
Helenium 51	Mallow 51		Tamarix
Helianthus 51		Raspberries 62	
Heliopsis	Maple 8	Red Bud 12	Tansy 63
Hemerocallis 49, 51	Marshmallow 52	Retinisporas 19	Tarragon 63
Hemlock	Matrimony Vine 40	Rhododendron 23	Taxodium 12
Herbac. Plants. 42-54	Meadow Rue 52	Rhodotypos 34	Taxus 20
Hercules Club 30	Meadow Sweet 52	Rhubarb 63	Tecoma 41
Heuchera	Miscanthus 45, 51	Rhus 34	Thalictrum 54
Hibiscus 30, 51	Mock Orange 32	Ribbon Grass 53	Thorns 12
Hickory 6	Monarda	Ribes	Thrift
Hickory	Monkshood 52		Thuya
Hippophae 30			Thuma 69
Hippophae		Rock Cress 53	Thyme
Hollyhocks 31	Morus	Rosa Rugosa 34	1 nymus 54
Honey-locust 0	Mountain Ash 9	Rose Bay 24	11112
Honevsuckles. 30, 40	Mulberry 9	Rose of Sharon 26	Torch Lily 49
Hop Tree	Myosotis 52	Roses	Tradescantia 54
Hop Vine 63	Myrica 32	Rubus 34	Tree of Heaven 12
Hornbeam	Mvrtle	Rudbeckia 53	Tree Paeonia 50
Horse Chestnut 6	Neilla	Sage 63	Trees, Fruit 58
Horseradish 63	Neilla	Salisburia 12	Tritoma 54
	New Jersey Tea 32	Salix	Trolling 54
Huckleberry 30 Hydrangeas25, 30, 40	Ninebark		Trollius 54 Trumpet Creeper. 41
Hydrangeas25, 30, 40			Trumpet Creeper 41
Hypericum 31	Nyssa 10	Sandwort 53	Tsuga
I borid O	Oak 10	Saxifraga 53	Tulip Tree 12
Ilex	Oenothera 52	Scabiosa 53	Tunica 54
Indigo Shrub 31	Oleaster 32	Sciadopitys 19	Tupelo
Iris 46, 47	Oxydendrum2, 10	Sea Buckthorn 34	Ulmaria 54
Itea	Pachysandra 23, 52	Sea Holly 53	Ulm115
Ivy 40	Paeonia 10, 50	Sea Lavender 53	Uniola 51, 54
-1vy	Pagoda Tree 10	Sea Pink	Vaccinum 36
Jacob's Ladder 51		Sedum	Valeriana
Japan Iris 47		Sempervivum 54	Veronica
Japan Ivy 40	Paulownia 10 Peaches 10, 60		Viburnum
Japan Maples6, 9 Japan Quince 31	Peaches 10, 60	Shad Bush 34	
Japan Quince 31	Pea Perennial 52	Shasta Daisy 54	Vinca
Japonica 31	Pears 59	Sheepberry 34	Vines
Judas Tree 6	Pea Shrub 32	Shrubs	V101a
Juglans 6	Penstemon 52	Silk Vine 41	Violet 54
Juniper 17	Peppermint 63	Silver Thorn 34	Virgilia 12
Kalmia 23	Periploca 40	Silver Vine 38	Virginia Creeper41
Kansas Feather 51	Periwinkle	Smoke Tree 35	Virgin's Bower 41
	Phalaris 51, 52	Sneezeweed 54	Vitis 41
Kerria	Phellodendron 10	Snowball	Walnuts
Kniphofia49, 51 Koelreuteria	Phellodendron 10 Philadelphus 32	Snowberry 35	Walnuts
Koelreuteria 0			Weigela
Kudzu Vine 40	Phlox 52	Snowdrop Tree 12	
Laburnum 6	Photinus 32	Sobaria 35	White Fringe 37
Landscape Dept 1	Physocarpus 32	Sophora 12	Willows 13
Larch 6	Physostegia 53	Sorbus	Wind Flower 54
Larix 6	Picea 17	Sorrel-tree 12	Winterberry 37
arkspur 51	Pieris 23	Sour Gum 12	Wistaria 41
Lathyrus	Pines 17	Spearmint 63	Witch Hazel 13
	Pinks	Speedwell	Withe Rod 37
Laurel			Woodbine 41
Laurus 23			Wormwood 63
Leather-wood 31	Plane 10		Yonthonooner 97
Lemon Lily 51	Platanus 10	Spindle Tree 35 Spiraea 35, 54	Xanthorceras 37
Leucothoe 23	Platycodon 53	Spiraea 35, 54	Xanthorrhiza 37
Liatris 51	Plums 11, 60	Spruce 20	Xanthoxylum 13
Ligustrum	Polemonium 53	Stachys 54	Yarrow
Lilac	Polygonum 53	Statice 54	Yellow Root 37
Lilies 48 40	Poplar 11	Stephanandra 35	Yellow Wood 13
Lilac		St. John's Wort 34	Yew 20, 25
Linden	Poppy	Stokesia	Yucca
Linden 6	1 opulus 14	DURCSIA	- 4004 01



依



pe allowance. Date	wance of shipping date as practicable. Whi s not always possible in the rush of shippin	g seasons	amount i Order,	to fill hurry e have a rea enclosed. \$ \$	orde sonab
ounty		Cash,	(At send	k, \$ \$ er's risk.) \$.	
Forward by State whether wanted by Freight or Express. If no route is specified we will ship by usual lines. Total,					
line through ei If in doub	nt of a variety being out of stock when order which, in our opinion, is similar and equ ther. It just what varieties to select, if you will ex- he selection to us, we can materially assist	r bladm to		NO.	
Juantity.	ARTICLES ORDERED.	and the second se	Size.	PRIC \$	E. ct
			a a dama da a sa ana sa a da ana da		
		***	te analosaterat Ganades attadys an		
a			terne systematic que arr		
an a	n ter under Kristersen understen ist eine die sich die der Schulter under State ist ander sich sterne sich die der Schulter ersten er Jahren.		an tomar and advant theorem of		
	an so som soverne var at soverne var at teleforste state med at at at state over at a soverne at an attendar, med at a soverne at a				
	a distance, i sun autoritati si di dista tanàn inana ina antara dia amin'ny dista dia amin'ny dista dia dia dia				
enterference finação mais responsa e a concerto a concerto a		1	A Nonlaw wildcard, into the Phalascent of Hose		
			alalar. Ha a' sanada ing asawala da sini p		
	n ar 2 m. un un analogue anglesande anglesande anglesande an an an anglesande anglesande anglesande anglesande				
			ward field J-law strains, California		
			na permetantene pa descritenen a persona		n har or canal fig a
14 - Alashina Millioning Ingu Anno 1994 - 1995 - 1995 - 1995 - 1995					
Angeneticy 1976/ - Austin control - Antoneous de antoneous de la control - La control - La control - La control			ى ئىلىغۇر بىلىغۇر بىلىغۇر يېرىنى بىلىغۇر يېرىغۇر يېرىغۇر يېرىغۇر يېرىغۇر يېرىغۇر يېرىغۇر يېرىغۇر يېرىغۇر يېرىغ		
				-	
					2.
			974 (.) (2.1) (1		
- 20 (200) 2010 - 2010 2010 - 2010	$\gamma(1) = \gamma(1)$		annis dan Shiribit	n an	enta Edore
1					
1	Amount forwa				

THE ELM CITY NURSERY COMPANY.					
Quantity.	ARTICLES ORDERED.	Size.	PF \$	CTE Cts.	
	Amount brought forward,	artina 1915		Care C	
				ay . Mara air	
				. morZee	
		-		Contraction	
	and define the			100	
	and a subscription of the state	The first and the second			
unter für biller annannt und darm i biere				۲	
anagagaha, ataunan selakita gunayaka hagi guna da shakar			The second s		
				a na	
				Ř	
				lange.	
			and a second strain the second s	ann an Sain Saint (an Saint (an Saint (an Saint)) Saint (an Saint (an Saint))	
Northe Fails I'm affil a Malain Northgeannaig allow					
anna ta ann an ann an Anna ta Marata Anna A					
			a constant and the second seco		
a and a summary of a star of the star	Total,	an a		-34	

When ordering, we will consider it a tayor if you will note below, the names of acquaintances who you believe would like to receive a copy of our Catalogue; we will show our appreciation in a substantial manner. Transplanting Instruction booklet sent free on request.

.