
# Historic, archived document

Do not assume content reflects current scientific knowledge, policies, or practices.



2,63

OUR HATH SEASON



GREENSBORO, N. C.

# Ornamentals and Fruit Trees

OUR LOCATION. Near Airport, 6 miles west of city limits, out West Market St., on highway 421 to Winston-Salem, or straight out Friendly Road.

Retail Catalogue SPRING 1956

The Picture Is

LIG. LUCIDUM RECURVIFOLIUM

Many other varieties of this popular family of plants.



# INDEX

		Pa	age
Broadleaf Evergreens	2	to	12
Coniferous Evergreens	13	to	16
Rose Bushes	Back	Co	ver
Trees	17	to	19
Shrubs	20	to	23
Fruit Trees	24	to	26
Grape Vines			27
Berry Plants			28

In addition to the trees and plants mentioned in the following pages, we have quite a lot of other varieties in small quantities and in a number of cases, larger sizes than quoted herein. So if you have special items or sizes different from this list, let us know your needs and the chances are that we can supply. If we do not have it, perhaps we can locate with some of our connections.

Write us about any trees or plants you have in mind.

- PRICES in this catalog cancel all previous lists and quotations. Prices are subject to change without notice.
- "3 TO 4 FEET" means that the tree or plant will be 3 feet or over, but under 4 feet; and throughout the list the same.
- STOCK SPECIALLY SELECTED by customers at the Nurseries will be charged according to the value of the stock chosen, irrespective of catalog price.
- VISITORS WELCOME. You are invited not only to visit the office, but to go over the extensive grounds as well. There are more than 500 acres in the farm.
- OUR LOCATION. Near Airport, 6 miles west of city limits, on highway 421 to Winston-Salem. Our shipping point is Guilford College, N. C.
- TERMS, CASH WITH ORDER, except to persons who satisfy us as to their responsibility, when for their convenience accounts will be opened.
- AUTO-TRUCK DELIVERIES, based on actual cost, if no Government regulations to interfere, are made within a reasonable distance of our Nurseries. The advantages of truck delivery are many. Boxing is eliminated, stock arrives in much better condition, and the goods are landed on the ground within a short time after being dug.
- GUARANTEE: We exercise great care to keep our varieties true to name, and are willing at all times to resupply any stock that may prove otherwise, or to refund the amount paid us therefor (at our option) provided: the account was paid promptly, and we are advised within five years; it is mutually agreed that our responsibility ends with such action. No warranty as to productiveness of any tree or plant we sell is given. Orders shall be void should unavoidable injury befall the stock.
- REPLACEMENTS: When stock has been properly cared for, and the account paid promptly as a greed, any plants that fail to grow the first season will be resupplied once at half list price at our warehouse or equal value of other items; transportation and planting costs, if any, extra.

  ("Replacements" refer to retail sales only.)
- OFFICIAL INSPECTION. We furnish with each shipment a certificate that our Nurseries have been examined by the State Entomologist of North Carolina and found free from contagious diseases.

# BROAD-LEAF EVERGREENS

This class of plant material is suited to the Piedmont section better than almost anything else, as you can have plants that are evergreen, and many of them bloom and berry, while some lend themselves to formal pruning. We are very fortunate in being privileged to live with such plants around us. They almost all stand shearing well.

Pink Beauty.       Shell or coral pink, deeper at center; single, 1 inch.       Midseason.         6 to 8 ins.       2.50         8 to 10 ins.       3.00         10 to 12 ins.       4.00
AZALEA HINODEGIRI (Kurume)
Brilliant ruby red-scarlet, profuse bloomer; single, 1-1/4 inch. Midseason. Deep green rounded foliage; usually broader than high. 6 to 8 ins. spread
AZALEA HINOMAYO (Kurume)
Soft light pink, 1-1/4 inch single, lasting.
Midseason. Small narrow leaves, rather
upright. 12 to 18 ins. slender 4.00
AZALEA LAVENDULA (Ledifolia)
Lavender purple, splotched. Single, 3 inch.
Late. Strong plant with leathery foliage.
15 to 18 ins 3.00
18 to 21 ins 4.00
AZALEA MACRANTHA
Deep rose red, single, 2 inch. Very late.
Glossy dark green small foliage; low, spread-
ing. 6 to 8 ins. spread 2.50
AZALEA PINK PEARL (Kurume)
Deep tinted pink, 1-1/4 inch, semi-double.
Midseason. New foliage light green; strong.
6 to 8 ins 2.50
8 to 10 ins
AZALEA SNOW (Kurume)
White flowers, semi-double. Early midseason
Compact; foliage light green.
6 to 8 ins

3
ABELIA GRANDIFLORA
Glossy Abelia. Pinkish white bell-shaped
flowers from June till frost. Medium growth.
Attractive bronze foliage in the fall.
1½ to 2 ft
2 to 3 ft. heavy
3 to 4 ft. heavy
ABELIA GRANDIFLORA SHERWOODI
Dwarf Abelia. Flowers similar to above; the
bush quite dwarfish. Has a tendency to revert
and such shoots should be removed near the
ground. $1\frac{1}{2}$ to 2 ft. spread 4.00
ABELIA EDWARD GOUCHER
Decided pinkish flowers; bush quite compact.
2 to 2½ ft. heavy 5.50
$2\frac{1}{2}$ to 3 ft. heavy 6.50
=/ <b>2</b>
AUCUBA JAPONICA VARIAGATA
Gold Dust Plant. Green leaves splotched with
yellow. Does well in full shade.
15 to 18 ins., 2-3 canes, Pots 3.00
18 to 24 ins., 2-3 canes, Pots 4.00
24 to 30 ins., 2-3 canes, Pots 5.00
BERBERIS JULIANAE
Green leaves that turn scarlet in fall, prickly
foliage. Yellow flowers early spring; purple
berries. 15 to 18 ins 4.50
1½ to 2 ft
$2 \text{ to } 2\frac{1}{2} \text{ ft.} \dots \dots$



# BUXUS JAPONICA

Japanese Boxwood. Bright shiny foliage,
larger than other Buxus; inclined to make
spread as it gets older.
15 to 18 ins 5.00
18 to 21 ins 6.50



### BUXUS SEMPERVIRENS


American Boxwood. A well known slow growing plant with relatively small leaves. 18 to 21 ins. . . . . . 21 to 24 ins. 10.00

12.50

# BUXUS SUFFRUTICOSA

24 to 27 ins.

Old English Dwarf Boxwood. Quite slow growing, aristocratic, small leaves. . . 6.00 12 to 14 ins. . . . . . . . . . . . . . . 14 to 16 ins.



### CAMELLIA JAPONICA

Greensboro Red. Dark green shiny foliage, a good grower, very hardy; grown in open fields here. The flower is semi-double, red with golden stamens. 11/2 to 2 ft

2	to	21/2	ft.									7.50

### ELAEAGNUS FRUITLANDI

Medium size green leaves slightly gray above with silver underside; pinkish white berries in the spring; fragrant flowers in fall.

$1\frac{1}{2}$ to 2 ft.									4.00
2 to $2\frac{1}{2}$ ft.									5.00
$2\frac{1}{2}$ to 3 ft.									6.50
3 to 4 ft.									


ELAEAGNUS PUNGENS REFLEXA
Small green leaves, very brown scaly under- neath, edges waved but little. Crimson ber- ries in the spring, small fragrant flowers in
the fall.
1½ to 2 ft
2 to 2½ ft
2½ to 3 ft 6.50
3 to 4 ft
ELAEAGNUS SIMONI
Leaves gray-green in summer, darker in win
ter. Semi-upright without the long runners;
no spikes. $1\frac{1}{2}$ to 2 ft 4.00
2 to 2½ ft
2½ to 3 ft 6.50
¥ **
A A
(1) (1) (1) (1) (1) (1) (1) (1) (1) (1)
The second of th
EUONYMUS PATENS (KIAUTSCHOVICA)
Bright green foliage, greenish white flowers
in the spring; red berries in fall. Semi-
evergreen except in protected localities.
Medium growth.
$1\frac{1}{2}$ to 2 ft 3.50
2 to 2½ ft
Write for quantity rates
HEDERA HELIX
English Ivy. Evergreen vine.
2-1/4" Pots (100-\$30,00)
HEDERA HELIX GRACILIS
Small-leaf English Ivy.
2-1/4" Pots (100-\$30.00) 40

# ILEX AQUIFOLIUM

English Holly. Shiny foliage with coarse spiny teeth. Flowers in early summer followed by red berries on the previous year's growth.  $1\frac{1}{2}$  to 2 ft. . . . . . . . . 5.00

# ILEX CASSINE

Dahoon Hol	ly.		S	m	al	1 1	or	ig	ht	r	e d	l b	e	rr	iе	s;	
leaves sma	11,	r	ıa	rr	0	w,	S	m	00	otł	1 6	e d	ge	s.		U	pright
grower.																	
$1\frac{1}{2}$ to 2 ft.																	4.00
2 to $2\frac{1}{2}$ ft.																	5.00
21/ +0 2 5+																	1 50



# ILEX CORNUTA COMPACTA

Chinese Holly. Spiny foliage,	large red
berries. Medium to vigorous	growth.
2 to 2½ ft	7.00
$2\frac{1}{2}$ to 3 ft. heavy	



### ILEX CORNUTA BURFORDI

Burford Holly. The leaves are practically without spines, except at the tip; vigorous growth; red berries.

growin,	reu	U	6 1	. 1	re	э.						
11/2 to 2	ft.											. 5.50
2 to 21/2	ft.				٠.							. 7.00
$2\frac{1}{2}$ to 3	ft.											. 8.50
3 to $3\frac{1}{2}$	ft.											10.00

Write for quantity rates

ILEX CORNUTA BURFORDI       Specimens         2 to 2½ ft.       8.50         2½ to 3 ft.       10.00
ILEX CRENATA (I. FORTUNEI)  Japanese Holly. The parent plant of all the varieties. Grows rather upright, medium spread; the leaves light green, oval to oblong, wavy toothed, about 7/8" by 5/16"; black berries.  1½ to 2 ft
3 to 4 ft. heavy
ILEX CRENATA MICROPHYLLA  Very small (tiny) leaves; rather tall, upright growth, only medium spread.  1½ to 2 ft 4.50 2 to 2½ ft 5.50
THE FOLLOWING THREE SORTS ARE ALL DWARFISH, COMPACT PLANTS, SUITABLE FOR LOW WINDOWS, ETC.
ILEX CRENATA CONVEXA (BULLATA)  Small convex leaves, nearly round, about 5/8" x 1/4"; dwarfish, spreading. Easily pruned to roundish shape.  12 to 15 ins. spread
ILEX CRENATA GLOBOSA  Dwarfish and compact, and thicker foliage, leaves about 3/4" x 3/8"; rounded at ends; easily pruned to globe shape.  12 to 15 ins. spread 4.00 15 to 18 ins. spread 5.00
ILEX CRENATA ROTUNDIFOLIA  The foliage is rounded at the end and something like 7/8" x 7/16"; the plant is fairly dwarfish, compact and can be trained to desired rounded
shape. 15 to 18 ins

ILEX HUMEI No. 1
Hume Holly. Dark green leaves, nearly smooth
edge; medium airy growth; red berries.
2 to 3 ft 4.00
3 to 4 ft
4 to 5 ft 7.50
ILEX HUMEI No. 2
Large, spreading; dark green prickly leaves.
Bears heavily, most attractive red berries.
2 to 3 ft 4.00
3 to 4 ft. heavy 6.50

ILEX OPACA American Holly. See page 18

9.00



### ILEX VOMITORIA

4 to 5 ft. heavy

Yaupon. Oblongish gray-green leaves about 11/2 inches long, margins slightly wavy-toothed. Bushy. Scarlet berries. Strong grower.  $1\frac{1}{2}$  to 2 ft. . . . . . . . . . . 3.50 . . . 4.50 2 to  $2\frac{1}{2}$  ft. 5.50  $2\frac{1}{2}$  to 3 ft. . Write for quantity rates

# JASMINUM FLORIDUM

Everblooming Jasmine. Bright green foliage and stems; golden yellow flowers all summer. Low spreading, rambly growth; leaves alter-

-		-	-					
nate; semi-evergree	en.							
$1\frac{1}{2}$ to 2 ft. spread .								3,50
2 to 3 ft. spread								
3 to 31/2 ft spread								6 50

9
LAUROCERASUS CAROLINIANA
Carolina Cherry Laurel. Shiny green leaves;
easily pruned. Tall, upright grower.
2 to 3 ft
3 to 4 ft 6.50
LAUROCERASUS OFFICINALIS
English Laurel. Large leaves; heavy grower.
2 to 2½ ft 6.00
LIGUSTRUM AMURENSE

Amur Privet. Small leaves, rapid growing. The following sizes are heavy, well branched, broad, and will make a screen immediately. Dug B&B.

Dug B&B.										
4 to 5 ft.		٠		٠				٠	٠,	5.00
5 to 6 ft.										6.00
6 to 7 ft.										7.50
7 to 8 ft.										9.00



# LIGUSTRUM JAPONICUM

Japanese Privet. Tall, medium narrow vigorous growth. Broad green leaves, creamy white flowers; clusters of purple berries.

### MULTIPLE STEMS.

2 to 3 ft.	 	2.50
3 to 4 ft.	 	3.00
4 to 5 ft.	 	4.00
5 to 6 ft.	 	5.50
6 to 7 ft.	 	7.00
7 to 8 ft.	 	8.00

Write for quantity rates

# LIGUSTRUM LUCIDUM

Lucidum Privet. Wax or black-leaf. Medium growth, thrifty; prunes easily. Thick, dark
green glossy foliage, blue berries.
$1\frac{1}{2}$ to 2 ft
$2 \text{ to } 2\frac{1}{2} \text{ ft.} \dots 4.00$
$2\frac{1}{2}$ to 3 ft 5.00
3 to 4 ft., 5 or more canes 6.00
Write for quantity rates



# LIGUSTRUM LUCIDUM RECURVIFOLIUM

Crinkly-leaf Privet. Medium grower, spreading, compact. Leaves dark green, shiny recurved, wavy or ripply. The general appearance is similar to the above, except slightly dwarfish in comparison.

The last two sizes are about as wide as high.

$1\frac{1}{2}$ to 2	ft.															3.50
2 to $2\frac{1}{2}$	ft.														٠.	4.50
$2\frac{1}{2}$ to 3	ft.															5.50
Write for quantity rates																

## LIGUSTRUM LUCIDUM LAURIFOLIA

# LIGUSTRUM LUCIDUM MICROPHYLLUM

11	
LIGUSTRUM LUCIDUM NOBILIS  Upright; dark green foliage.  1½ to 2 ft	
LIGUSTRUM NEPALENSE (Indicum)  Nepal Privet. Graceful spreading growth;  wider than high. Small bright green leaves.  1½ to 2 ft	

### NANDINA DOMESTIGA

 $2\frac{1}{2}$  to 3 ft.

Heavenly Bamboo. Foliage and berries turn
red in fall, the berries in large clusters.
Creamy white flowers spring.
$1\frac{1}{2}$ to 2 ft
2 to 2½ ft. 4.00

Write for quantity rates

# OSMANTHUS AQUIFOLIA

Holly Osmanthus. Glossy dark green holly-like leaves; small fragrant white flowers in the early fall; blue berries. Does well in semi-shade.  $1\frac{1}{2}$  to 2 ft. . . . 5.00 2 to 21/2 ft. 6.50

OSMANTHUS FORTUNEI  A cross between O. fragrans and O. aquifoliur Leaves spiny toothed, 3 to 4 ins. long, ovalish to narrow; medium, upright growth. Heavy. 2 to $2\frac{1}{2}$ ft
PHOTINIA GLABRA Somewhat spreading growth; the new leaves a distinct reddish cast, turning green. 2 to 3 ft 5.00
PYRACANTHA CRENULATA  Dark green oblong leaves, wavy toothed; more dense than some other Pyracanthas - perhaps the best sort from the standpoint of foliage, but the red berries are not as plentiful as some of the other varieties.  2 to 3 ft
PYRACANTHA GRABERI Smaller leaves than P. yunnanensis, larger and redder berries, but ripening in the early fall; strong semi-spreading growth.  1½ to 2 ft
PYRACANTHA LALANDI  Laland Firethorn. White flowers spring, orange berries in the fall on 2nd year wood. Tall, open growth. 2 to 3 ft
RAPHIOLEPIS INDICA.  1½ to 2 ft
PYRACANTHA LALANDI  Laland Firethorn. White flowers spring, orange berries in the fall on 2nd year wood. Tall, open growth. 2 to 3 ft

# CO-NIF-EROUS EVERGREENS

Some locations around the home grounds just seem to call for coniferous evergreens, in some form, either upright, medium or spreading growth, as they lend richness and dignity as no other class of plants can.

# CEDRUS DEODARA

# JUNIPERUS CHINENSIS PFITZERIANA



# JUNIPERUS CHI. PFITZERIANA COMPACTA

Compact Pfitzer Juniper. A lighter green than preceding; more compact in habit of growth. Finer foliage.

15 to 18 ins, spread . . . . . . . . . . . . . . . . 3.50  $1\frac{1}{2}$  to 2 ft. spread . . . . . . . . . . . . 4.50

Write for quantity rates

### JUNIPERUS COMMUNIS ASHFORDI

Ashford Juniper. Foliage very similar to Irish Juniper, slightly more open growth; narrow, columnar.

1½ to 2									•	3.50
2 to 21/2	ft.			٠						4.00



#### 

Write for quantity rates

JUNIPERUS EXCELSA STRICTA	
Spiny Greek Juniper. Blueish green foliage.	
Medium growth.	
$1\frac{1}{2}$ to 2 ft	)
2 to $2\frac{1}{2}$ ft 4.50	)
$2\frac{1}{2}$ to 3 ft 6.00	0
JUNIPERUS HORIZONTALIS DOUGLASI	

#### 

6.00

7.50



# RETINOSPORA PISIFERA

 $2\frac{1}{2}$  to 3 ft. . . . . . . . . .

 $3 \text{ to } 3\frac{1}{2} \text{ ft.} \dots$ 

Sawara Retinospora. Rich blueish green foliage branchlets flattened and slightly drooping. Somewhat pyramidal, medium vigorous growth which stands shearing well.

Write for quantity rates

11/2	to 2	ft.			٠						3.50
2 to	21/2	ft.									4.50

# RETINOSPORA PLUMOSA

Plumed Retinospora. Dense conical habit, dark green foliage of fine texture. Medium grower, easily pruned.


1	/2	to 2	II.			٠			•		٠	3.50
2	to	21/2	ft.									4.50

### RETINOSPORA PLUMOSA AUREA

# RETINOSPORA PLUMOSA VIRIDISSIMA

Fine feathery green foliage. Dwarfish, compact; low to medium tall, but rather broad growth.  $1\frac{1}{2}$  to 2 ft. . . . . . . . . . . . . . . 4.00

THUJA OCCIDENTALIS GLOBOSA. WOODW'I
Woodward Globe American Arborvitae.
Slightly broader than the regular Globe, but
almost round; compact, dwarfish; symmetrical
deep green in summer.
15 to 18 ins. spread 3.50
18 to 21 ins. spread 4.00
THUJA OCCIDENTALIS HOVEYI
Hovey Arborvitae. Bright green foliage in the
spring; broad, roundish.
2 to 2½ ft 5.00
$2\frac{1}{2}$ to 3 ft 6.50
THUJA OCCIDENTALIS NIGRA
Dark American Arborvitae. A compact dark
green form of the regular American Arborvitae; broadly pyramidal.
1½ to 2 ft
$\frac{1\frac{1}{2}}{2}$ to 2 ft 4.00
2 to 2½ ft 4.50
THUJA OCCIDENTALIS PYRAMIDALIS
Pyramidal Arborvitae. Usually more columnar
than pyramidal. Medium vigorous growth.
$2 \text{ to } 2\frac{1}{2} \text{ ft.} \dots 4.50$



5.50

6.50

# TSUGA CANADENSIS

 $2\frac{1}{2}$  to 3 ft.

3 to 31/2 ft.

Canadian Hemlock. Tall growth, spreading horizontal branches; dark green needles. Will grow in shade. Makes a handsome tree, but takes shearing well, hence suitable for hedges, screens, etc. 2 to 2½ ft. . . . . . . . . . 5.00 2½ to 3 ft. . . . . . . . . . 6.50

# TREES Shade, Street, Ornamental

	ACER DASYCARPUM
1	Silver Maple. Silvery, scalloped leaves. Rather
	rapid grower.
	10 to 12 ft 6.00
1	ACER PLATANOIDES
	Norway Maple. Produces a wide, rather
	round head. Dense dark green foliage.
	Vigorous growth in early spring.
	6 to 7 ft 5.00
	A CER CA COMA RAIM
4	ACER SACCHARUM Sugar Maple. Tall, stately; rich red and yellow
	fall foliage. One of the very best shade trees.
	6 to 7 ft
	7 to 8 ft 6.25
	8 to 10 ft
	10 to 12 ft 9.00
,	CHERRY, FLOWERING
,	Kwanzan. Large double pink flowers. Growth
	similar to fruiting Cherry.
	4 to 5 ft. well branched 7.50
(	CORNUS FLORIDA
	Flowering Dogwood. Large single white flowers,
	spring. Rather open growth, up to 20 ft.
	Orange-red foliage in the fall, and also red
	berries. If B & B add 1.00 each.
	2 to 3 ft
	3 to 4 ft 4.00
-	CORNUS FLORIDA RUBRA
,	Pink-flowering Dogwood. Large single flowers,
	pink to red.
	2½ to 3 ft

18
Native American Holly. Makes trees to 40 ft. Prickly foliage. The following are males (no berries) or trees with sex unknown, and may or may not berry.  2 to 3 ft. B & B
ILEX OPACA FEMINA  American Holly. Berry-bearing. Prickly foliage; tree form, but irregular outline.  2 to 3 ft. B & B 8.00  3 to 4 ft. B & B 9.00  4 to 5 ft. B & B
MAGNOLIA GRANDIFLORA  Southern Magnolia. Large, shiny, evergreen leathery leaves. Large fragrant white flowers. Large growth.  2 to 3 ft. B & B 6.00  3 to 4 ft. B & B
MALUS ELEYI  Eley Purple Crab Apple. Shiny deep reddish- purple foliage; buds deep purplish red, flowers wine red, mid-season; fruit purplish red. 4 to 5 ft 4.00
MALUS FLORIBUNDA  Japanese Flowering Crab Apple. Single, buds tinted red. changing to light pink; white when

Japanese Flowering Crab Apple. Single, buds tinted red, changing to light pink; white when open. Mid-season. Yellow fruit, green foliage. 4 to 5 ft. . . . . . . . . . . . 4.00

# MALUS HOPPI

Hopa Crab Apple. Reddish foliage; upright vigorous growth. Buds purplish red, large deep pink single flowers; mid-season.

4 to 5 ft. 4.00

	Y	
M	ALUS NEIDZWETZKYANA	
	Leaves tinted red; flowers deep red; fruit	;
	purplish red. Vigorous. 4 to 5 ft.	4.00
	4 10 5 11.	4.00
M	ALUS SCHEIDECKERI	
IVL	Buds tinged red; flowers deep red. Gree	n foliage
	4 to 5 ft	
		-•
PF	EACH	
	Double-flowering. Grows like an ordinar	y peach
	tree, but has large double red flowers.	
	4 to 6 ft	4.00
PI	LATANUS OCCIDENTALIS	
	American Sycamore. Tall growing, rath	er open;
	large, scalloped leaves.	/ FO
		6.50
	8 to 10 ft	7.50
10.1	LUM	
F	Purple leaf.	
	4 to 5 ft	4.00
		1,00
Qt	UERCUS PALUSTRIS	
	Pin Oak. Medium large scalloped leaves	
	what pendulous branches. Fast growing.	
	what pendulous branches. Fast growing. fall foliage.	Reddish
	what pendulous branches. Fast growing. fall foliage. 5 to 6 ft	Reddish
	what pendulous branches. Fast growing. fall foliage. 5 to 6 ft. 6 to 7 ft.	Reddish 6.00 7.50
	what pendulous branches. Fast growing. fall foliage. 5 to 6 ft. 6 to 7 ft. 7 to 8 ft.	Reddish 6.00 7.50
	what pendulous branches. Fast growing. fall foliage. 5 to 6 ft. 6 to 7 ft. 7 to 8 ft.	Reddish 6.00 7.50
	what pendulous branches. Fast growing. fall foliage. 5 to 6 ft. 6 to 7 ft. 7 to 8 ft.	Reddish 6.00 7.50
QI	what pendulous branches. Fast growing. fall foliage. 5 to 6 ft. 6 to 7 ft. 7 to 8 ft.	Reddish 6.00 7.50
ΩŢ	what pendulous branches. Fast growing. fall foliage. 5 to 6 ft. 6 to 7 ft. 7 to 8 ft. 8 to 10 ft.  UERCUS PHELLOS Willow Oak. Narrow leaves - willowlike.	Reddish 6.00 7.50 0.00 2.50
QŢ	what pendulous branches. Fast growing. fall foliage. 5 to 6 ft. 6 to 7 ft. 7 to 8 ft. 1 8 to 10 ft.  UERCUS PHELLOS Willow Oak. Narrow leaves - willowlike. Thick compact medium growth.	Reddish 6.00 7.50 0.00 2.50
ΩŢ	what pendulous branches. Fast growing. fall foliage. 5 to 6 ft. 6 to 7 ft. 7 to 8 ft. 1 8 to 10 ft.  UERCUS PHELLOS  Willow Oak. Narrow leaves - willowlike. Thick compact medium growth. 5 to 6 ft. B & B.	Reddish 6.00 7.50 0.00 2.50
ĮΩ	what pendulous branches. Fast growing. fall foliage. 5 to 6 ft. 6 to 7 ft. 7 to 8 ft. 8 to 10 ft.  UERCUS PHELLOS  Willow Oak. Narrow leaves - willowlike. Thick compact medium growth. 5 to 6 ft. B & B. 6 to 7 ft. B & B.	Reddish 6.00 7.50 0.00 2.50
QŢ	what pendulous branches. Fast growing. fall foliage. 5 to 6 ft. 6 to 7 ft. 7 to 8 ft. 1 8 to 10 ft.  UERCUS PHELLOS  Willow Oak. Narrow leaves - willowlike. Thick compact medium growth. 5 to 6 ft. B & B.	Reddish 6.00 7.50 0.00 2.50
	what pendulous branches. Fast growing. fall foliage.  5 to 6 ft. 6 to 7 ft. 7 to 8 ft. 8 to 10 ft.  UERCUS PHELLOS  Willow Oak. Narrow leaves - willowlike. Thick compact medium growth. 5 to 6 ft. B & B. 6 to 7 ft. B & B. Larger sizes quoted on request.	Reddish 6.00 7.50 0.00 2.50
	what pendulous branches. Fast growing. fall foliage.  5 to 6 ft. 6 to 7 ft. 7 to 8 ft. 8 to 10 ft.  UERCUS PHELLOS  Willow Oak. Narrow leaves - willowlike. Thick compact medium growth. 5 to 6 ft. B & B. 6 to 7 ft. B & B. Larger sizes quoted on request.	Reddish 6.00 7.50 0.00 2.50
	what pendulous branches. Fast growing. fall foliage.  5 to 6 ft. 6 to 7 ft. 7 to 8 ft. 8 to 10 ft.  UERCUS PHELLOS  Willow Oak. Narrow leaves - willowlike. Thick compact medium growth. 5 to 6 ft. B & B. 6 to 7 ft. B & B. Larger sizes quoted on request.  LIX BABYLONICA  Weeping Willow. Long, stringy branches	Reddish 6.00 7.50 0.00 2.50
	what pendulous branches. Fast growing. fall foliage.  5 to 6 ft. 6 to 7 ft. 7 to 8 ft. 8 to 10 ft.  UERCUS PHELLOS  Willow Oak. Narrow leaves - willowlike. Thick compact medium growth. 5 to 6 ft. B & B. 6 to 7 ft. B & B. Larger sizes quoted on request.  LIX BABYLONICA  Weeping Willow. Long, stringy branches narrow leaves.	Reddish 6.00 7.50 0.00 2.50
	what pendulous branches. Fast growing. fall foliage.  5 to 6 ft. 6 to 7 ft. 7 to 8 ft. 8 to 10 ft.  UERCUS PHELLOS  Willow Oak. Narrow leaves - willowlike. Thick compact medium growth. 5 to 6 ft. B & B. 6 to 7 ft. B & B. Larger sizes quoted on request.  LIX BABYLONICA  Weeping Willow. Long, stringy branches	Reddish 6.00 7.50 0.00 2.50
SA	what pendulous branches. Fast growing. fall foliage.  5 to 6 ft. 6 to 7 ft. 7 to 8 ft. 8 to 10 ft.  UERCUS PHELLOS  Willow Oak. Narrow leaves - willowlike. Thick compact medium growth. 5 to 6 ft. B & B. 6 to 7 ft. B & B. Larger sizes quoted on request.  LIX BABYLONICA  Weeping Willow. Long, stringy branches narrow leaves. 5 to 6 ft.	Reddish 6.00 7.50 0.00 2.50
SA	what pendulous branches. Fast growing. fall foliage.  5 to 6 ft. 6 to 7 ft. 7 to 8 ft. 8 to 10 ft.  UERCUS PHELLOS  Willow Oak. Narrow leaves - willowlike. Thick compact medium growth. 5 to 6 ft. B & B. 6 to 7 ft. B & B. Larger sizes quoted on request.  ALIX BABYLONICA  Weeping Willow. Long, stringy branches narrow leaves. 5 to 6 ft.  MBRELLA, TEXAS	Reddish 6.00 7.50 0.00 2.50
SA	what pendulous branches. Fast growing. fall foliage.  5 to 6 ft. 6 to 7 ft. 7 to 8 ft. 8 to 10 ft.  UERCUS PHELLOS  Willow Oak. Narrow leaves - willowlike. Thick compact medium growth. 5 to 6 ft. B & B. 6 to 7 ft. B & B. Larger sizes quoted on request.  ALIX BABYLONICA  Weeping Willow. Long, stringy branches narrow leaves. 5 to 6 ft.  MBRELLA, TEXAS  Round head, quick growing.	Reddish 6.00 7.50 0.00 2.50
SA	what pendulous branches. Fast growing. fall foliage. 5 to 6 ft. 6 to 7 ft. 7 to 8 ft. 1 8 to 10 ft.  UERCUS PHELLOS Willow Oak. Narrow leaves - willowlike. Thick compact medium growth. 5 to 6 ft. B & B. 6 to 7 ft. B & B. Larger sizes quoted on request.  LIX BABYLONICA Weeping Willow. Long, stringy branches narrow leaves. 5 to 6 ft.  MBRELLA, TEXAS Round head, quick growing.	Reddish 6.00 7.50 0.00 2.50 6.00 7.50
SA	what pendulous branches. Fast growing. fall foliage.  5 to 6 ft. 6 to 7 ft. 7 to 8 ft. 8 to 10 ft.  UERCUS PHELLOS  Willow Oak. Narrow leaves - willowlike. Thick compact medium growth. 5 to 6 ft. B & B. 6 to 7 ft. B & B. Larger sizes quoted on request.  ALIX BABYLONICA  Weeping Willow. Long, stringy branches narrow leaves. 5 to 6 ft.  MBRELLA, TEXAS  Round head, quick growing.	Reddish 6.00 7.50 0.00 2.50 6.00 7.50 6.00 4.00

# FLOWERING SHRUBS

CERCIS CANADENSIS  Redbud or Judas Tree. Rosy pink pea-like flowers in clusters; leaves heart shaped. Tall,								
broad, bushy growth.								
3 to 4 ft 2.00								
CERCIS CHINENSIS								
Chinese Redbud. Similar to preceding, but								
dwarfish; free flowering. Requires well drained soil. Heavy stock.								
3 to $3\frac{1}{2}$ ft 2.50								
3½ to 4 ft								
CYDONIA JAPONICA ALBA								
White Cydonia or Flowering Quince.								
$1\frac{1}{2}$ to 2 ft 2.00								
2 to $2\frac{1}{2}$ ft 2.50								
CYDONIA JAPONICA RUBRA								
Red Flowering Japanese Quince. More upright								
than the species. A strong grower.								
$1\frac{1}{2}$ to 2 ft								
2 to 3 ft								
3 to 4 ft 2.50								
DEUTZIA PRIDE OF ROCHESTER								
Flowers tinged pink; late spring. Medium up-								
right grower.								
3 to 4 ft 2.00 4 to 5 ft								
4.00.11								
DEUTZIA ROSEA								
Double light pink flowers in the spring. Medium								
grower.								
3 to 4 ft 2.00 4 to 5 ft 2.50								
4 to 5 ft 2.50								
EXOCHORDA RACEMOSUS (grandiflora) (Pearlbush)								
Tall growth. White flowers in long clusters in								
early spring; globular pearl-like buds.								
2 to 3 ft 2.00								
FORSYTHIA INTERMEDIA								
Border Forsythia. Yellow flowers in the spring								
before the leaves appear. Medium grower.								
2 to 3 ft 1.50								

FORSYTHIA SPECTABILIS  Most profuse bloomer of all Forsythias, large golden showy flowers in the early spring.  Strong grower.  2 to 3 ft	)
HIBISCUS SYRIACUS; ALTHEA  Paeoniflous. Double, pink.  2 to 3 ft	)
HYDRANGEA ARBORESCENS GRANDIFLORA  Snowhill Hydrangea. Flowers large, double white in panicles most of summer. Does well in shade. Low growth. 2 to 3 ft 2.00	
HYDRANGEA PANICULATA GRANDIFLORA  P G Hydrangea. Flowers late summer, white gradually turning to pinkish bronze, very sho Medium growth.  1½ to 2 ft 2.00	wy
ILEX DECIDUA  Possom-Haw. A large shrub or small tree; ours are bush form. Leaves wavy-toothed, spring flowers, red or orange berries. 2 to 3 ft 2.00 3 to 4 ft	
JASMINUM NUDIFLORUM  Winter Jasmine. Bright yellow flowers in verearly spring, at times as early as January.  Low, spreading growth; green stems the year 'round. Small leaves.  2 to 3 ft. spread 1.75	
KOLWITZIA AMABILIS  Beautybush. Blooms late summer, small light pink flowers. Strong upright grower. Quite valuable account season.  3 to 4 ft 2.50	

LAGERSTROMIA INDICA	
Pink Crape Myrtle. Used mainly as large	shruh
but can be trained into trees about 20 ft.	
Flowers with crape-like petals in summe	
	2.00
3 to 4 ft	3.00
LAGERSTROMIA INDICA ALBA	
White Crape Myrtle. Same as above exce	ent
white flowers.	СРЕ
3 to 4 ft	2 00
J 10 4 11	3.00
I A CEDCED OLGA TURES	
LAGERSTROMIA INDICA RUBRA	
Red Crape Myrtle. Same as above excep	t red
flowers.	
2 to 3 ft	2.00
3 to 4 ft	3.00
LAGERSTROMIA INDICA William Toovey	
The brightest red of all.	
3 to 4 ft,	4.00
	1.00
LONICERA FRAGRANTISSIMA	
Winter Honeysuckle. Fragrant white flow	wers
in the very early spring. Medium growth	
Does well in shade. Holds its foliage lat	
making it a semi-evergreen.	-,
	2.00
2 to 3 ft	2.00
TOWERDA HAMADICA	
LONICERA TATARICA	
Tartarian Honeysuckle. Upright to sprea	
growth; pink flowers spring; red berries	late
summer.	
2 to 3 ft	1.50
PHILADELPHUS VIRGINAL	
	m 0 xx-4 h
Semi-double fragrant flowers, slender g	
2 to 3 ft	2.50
SPIRAEA RICHMENSIS	
Rather spreading growth; deep pink flower	ers.
$1\frac{1}{2}$ to 2 ft	1.50
SPIRAEA THUNBERGI	
Thunberg Spirea. Blooms in the early sp	pring
small white flowers before many leaves a	
Golden autumn foliage. Low, graceful gr	
,	
$1\frac{1}{2}$ to 2 ft	1.50

0	PIRALA VANIOUTIEI
	Van Houette Spirea. Clusters of white flowers
	in the spring; graceful, medium pendulous
	growth.
	2 to 3 ft 1.50
	3 to 4 ft 2.00
_	VIDINGA MULCADIO
5	YRINGA VULGARIS
	Lilac. Old Fashioned purple; still good.
	$2\frac{1}{2}$ to 3 ft
	$3 \text{ to } 3\frac{1}{2} \text{ ft.} \dots 3.00$
v	IRBURNUM LANTANA
•	Wayfaring Tree. Dark green wrinkled foliage.
	White flowers late spring; red berries changing
	to black. Does well in partial shade.
	3 to 4 ft 2.50
v	IRBURNUM SETIGERUM (Theiferum)
Ĭ	Large dark green leaves. White flowers, red
	berries. Strong grower. Does well in partial
	shade.
	3 to 4 ft 2.50
	4 to 5 ft
3.7	TTEV MACDODINI I A
٧	ITEX MACROPHYLLA
	Lilac Chaste Tree. Vigorous, free flowering;
	but smaller growing than Vitex Agnuscastus;
	better bloomer; spikes of blue flowers in the
	summer, making it valuable account time of blooming.
	2 4- 2 44
	2 to 3 ft 2.00
	TOTAL A DOCTA (D. 1 ar. )
W	EIGELA ROSEA (Pink Weigela).
	Showy pink bell-shaped flowers late spring,
	last to bloom. Roundish large leaves. Medium
	growth.
	2 to 3 ft 1.50

SPIRAEA VANHOUTTEI

### PEACH TREES

# MAYFLOWER

Earliest; medium size; skin creamy white, mottled red all over; flesh greenish white, tinged red; tender, juicy, good. Showy flowers, Cling. Ripens 50-60 days before Elberta.

# CARMAN

Large, round-oval; skin creamy white, overspread with light red; flesh white, red at pit, juicy, tender, sweet, good. Nearly free. Has a very large pink bloom that withstands cold; ornamental; fruitful. 35-40 days before Elberta.

# DIXIEGEM

Medium size; skin with red blush, attractive; flesh yellow, fine texture, excellent flavor. Freestone when fully ripe. Ripens 32-36 days before Elberta.

### GOLDEN JUBILEE

Medium to large; well-colored; flesh yellow, tender, juicy, sweet, of fine quality; reddish, hardy blossom. Freestone. Ripens 25-30 days before Elberta.

# BELLE OF GEORGIA

Large; skin white with red cheek; flesh white, tinged with red, juicy, tender, sweet, good. Freestone. Ripens 4-6 days before Elberta.

# EARLY ELBERTA

Medium size, quite roundish; skin golden yellow with light reddish blush; light yellow flesh of excellent quality. Large pink ornamental blossoms. Freestone. Ripens 3-4 days before Elberta.

### ELBERTA

Large; skin golden yellow slightly striped with red; flesh same, juicy, firm but tender, good. Freestone.

# △J. H. HALE

Large, round; skin lemon yellow, overspread with dark red; flesh firm, yellow, red around pit, juicy, sweet, sprightly, good. Freestone. Ripens 3-4 days after Elberta.

# APPLE TREES

. . . . \$1.50 4 to 5 ft. Listed in approximate ripening order.

# YELLOW TRANSPARENT.

Medium size, skin pale yellow; flesh white tender, juicy, sub-acid. June.

# EARLY HARVEST.

Medium size; skin pale waxen yellow; flesh white, fine, crisp, tender, juicy, sub-acid, mild.

# ARED JUNE.

Medium size, skin dark red; flesh white, fine, tender, juicy, brisk sub-acid.

# HORSE.

Large; skin yellow, with occasional blush next to the sun. An old time favorite. August.

# GRIMES GOLDEN.

Medium size; both skin and flesh a rich yellow; fine flavor, Fall.

# YELLOW DELICIOUS.

Large size; yellow skin and flesh; late fall.

# DELICIOUS, RED.

Large size; red and yellow skin; flesh fine grained, juicy. Late fall-early winter.

# STAYMAN.

Medium to large; skin yellow and red with dots; flesh yellow, firm, tender, crisp, juicy, aromatic, sprightly, pleasantly sub-acid.

# WINESAP.

Medium size; skin red on yellow; flesh yellow, firm, crisp, sprightly, sub-acid, universally good. Winter.

### PEAR TREES

4 to 5 ft. . . . . . . . . . . . . . . . 2.50

# BARTLETT

Large, russet; flesh fine grained, melting, juicy, very good. SECKEL

Small size; skin yellow; flesh fine grained, very juicy, melting; aromatic. August.

### KEFFER

Large size, productive; skin yellow with vermillion cheek; flesh yellowish; very juicy; good when ripened to perfection. Late.

### PINEAPPLE

Blight-resisting. Large and handsome, with a pleasing odor when ripe.

# PLUM TREES

4 to 5 ft 2.00
RED JUNE  Early; medium size. Pointed; red skin; yellow flesh.  ABUNDANCE  Medium roundish; skin yellow purplish-crimson;
flesh yellow. Juicy. Sub-acid.
SHROPSHIRE DAMSON
CHERRY TREES
4 to 5 ft 2.50 TARTARIAN
Large dark red, nearly black. Sweet. GOVERNOR WOOD
Large; light yellow. Sweet.  MONTMORENCY
Large; rich red, Tart.
MULBERRY
BLACK ENGLISH
5 to 6 ft
A quick-growing tree, with scaly brown bark;
leaves 4-6 ins. long. Fruit dark purplish red,
much liked by many farm animals, and espe-
cially the birds.
FIG BUSHES
2.00
2 to 3 ft 2.00  BROWN TURKEY
Size medium to large; color coppery-brown;
flesh white or slightly amber colored, shading to pink about the seed; flesh solid, excellent.
CELESTE
Small to medium, skin violet color; flesh light to rose at center; juicy, sweet, excellent.
PECANS
3 to 4 ft 4.00
3 to 4 ft
STUART
Produces a strong tree. Nuts are large, med-
ium thin, good quality. Stands cold better than most Southern varieties.
SCHLEY
Medium to large, with very thin shell and highest quality, often referred to as "Paper Shell".

### GRAPE VINES

Bunch So	rts, 2	year										1.00
----------	--------	------	--	--	--	--	--	--	--	--	--	------

# MOORE EARLY

Medium size; black. Very similar to Concord except earlier.

# → FREDONIA

Very fine quality, black, and should be planted in every collection.

# PORTLAND

Another new sort with us, white, and of the best quality.

# LUTIE

Small bunches, medium to large berries; skin brownish red; flesh pale green, juicy.

# NIAGARA

Bunches medium, berries large; skin light green; juicy, tender; mid-season; keeps well.

# CONCORD

Large bunches and berries; glossy blue-black; flesh solid, juicy, fine grained.

# CATAWBA

Coppery red; large bunches, medium size berries; juicy, sprightly, sweet and rich.

# SCUPPERNONG OR MUSCADINE FAMILY Strong Plants . . . . . . 1.50

# 1 HUNT

Earlier than Scuppernong. One of the best black varieties; large berries of excellent flavor.

# SCUPPERNONG

Bronze colored skin; flesh juicy, musky, sweet, sprightly; excellent quality

# TOPSAIL

Rated as being better quality than Scuppernong; crisp, fine sweet flavor; pearly green color.

Later.

# JAMES

Largest berries of the family; black; flesh meaty, quality medium. Late ripening.

# BURGAW (Double Purpose)

There has been originated at the Willard Test Farm new varieties of this family of grape, sorts that not only bear fruit without a male, but they themselves pollenize other varieties. This Burgaw is one of the best of this class; it is highly productive; black shiny berries of fine quality.

# BERRY PLANTS

WRITE US ABOUT YOUR NEEDS IN
ALL SORTS OF BERRY PLANTS,
AND WE SHALL BE GLAD TO GIVE
FULL INFORMATION.

STATE ABOUT HOW MANY OF EACH SORT YOU ARE INTERESTED IN.
PRICES VARY GREATLY ON
QUANTITIES.

# ROSES, EVERBLOOMING

Strong field grown. Each \$1.50

#### RED

### CRIMSON GLORY

Large flowers, semi-double, buds long pointed, very fragrant, deep velvety crimson with shadings; profuse bloomer. Foliage leathery.

### ETOILE DE HOLLANDE

Large deep bright red; velvety, lasting fragrant flowers.

### POINSETTIA

Flowers large, double, open, slightly fragrant, bright unfading scarlet; glossy foliage, vigorous, compact; abundant continuous bloomer.

### RED RADIANCE

Bud large, flowers very large, double, light red, fragrant; vigorous and hardy.

#### WHITE

# KAISERIN AUGUSTE VIKTORIA

Creamy white in bud, flowers snow-white with slight tint at center, medium size, double, lasting, slightly fragrant.

#### PINK

### EDITOR MCFARLAND

Clear, brilliant pink; bud pointed; fragrant, long lasting.

#### RADIANCE

Cameo pink. Bud large, flowers very large, globular, cupped, and double; extremely lasting.

### TWO-TONED

# BETTY UPRICHARD

Delicate salmon-pink, reverse carmine. Verbena Fragrance.

### TALISMAN

Orange, golden-yellow, copper, rose-red. Flowers medium size, double, lasting.

# YELLOW

### MRS, DU PONT

Yellow tinged with reddish gold.

### ECLIPSE

A very pleasing color; wonderful in bud.

# CLIMBERS AND RAMBLERS CLIMBING ETOILE DE HOLLANDE CLIMBING TALISMAN

Similar to the bush type described above so far as blooms are concerned.


#### BLAZE

The everblooming Pauls Scarlet, which we are offering instead of that sort.



BURFORD

LINDLEY
NURSERIES
Inc.
Greensboro, N. C.



SPECIMENS